

19-13 Overall, 11-9 Big Ten

3 FINAL FOURS | 8 BIG TEN CHAMPIONSHIPS | 3 BIG TEN TOURNAMENT TITLES | 28 NCAA TOURNAMENTS

IOWA (19-13) vs. AUBURN (20-12)

March 16, 2023 // Birmingham, Alabama // Legacy Arena // 5:50 p.m. (CT)

IOWA HAWKEYES (Previous Game Starters)

Pos.	No.	Name	Ht.	Wt.	Yr.	Hometown	Statistical Summary
G	1	Ahron Ulis	6-3	190	Jr.	Chicago, III.	6.2 ppg, 1.6 rpg, 2.2 apg
G	11	Tony Perkins	6-4	225	Jr.	Indianapolis, Ind.	12.5 ppg, 4.1 rpg, 2.8 apg
F	24	Kris Murray	6-8	220	Jr.	Cedar Rapids, Iowa	20.4 ppg, 7.9 rpg, 1.2 apg
F	30	Connor McCaffery	6-6	215	Sr.++	Iowa City, Iowa	6.5 ppg, 4.0 rpg, 3.7 apg
F	0	Filip Rebraca	6-9	230	Sr.+	Sombor, Serbia	14.1 ppg, 7.6 rpg, 2.0 apg
11000	Camah	· Franch As Caffan · /Dana	10701.11	th Cana		/2C1 17Fl. 27th Compa	- Ourand (F12 2F2)

Head Coach: Fran McCaffery (Penn, 1979); 13th Season at Iowa (261-175); 27th Season Overall (512-352)

NCAA TOURNAMENT FIRST ROUND STORYLINES

- lowa is one of 10 teams in the country to make the last four NCAA Tournaments, and one of only three Big Ten teams to accomplish the feat (Purdue, Michigan State).
- Iowa and Auburn will meet for the first time on Thursday.
- Iowa won 10 games over NCAA Tournament teams this season: Iowa State, SE Missouri State, Indiana (twice), Rutgers (twice), Maryland, Northwestern, Illinois and Michigan State.
- lowa has placed fifth place or better in the Big Ten standings seven of the last nine years.
- lowa and Michigan State had 13 wins over teams in the top two quadrants, second most in the Big Ten (Purdue, 19).
- Fran McCaffery has guided seven players to first team All-Big Ten status eight of the last 10 seasons, including Kris Murray (unanimous by the media) this year.
- lowa had six players recognized with postseason Big Ten honors: Kris Murray (first team), Filip Rebraca (third team), Tony Perkins (honorable mention), Connor McCaffery (honorable mention), Payton Sandfort (Sixth Man of the Year), and Patrick McCaffery (sportsmanship).
- lowa finished the regular season tied for fifth place in the Big Ten standings, its fifth consecutive upper division Big Ten finish and 10th over the last 11 seasons. Iowa is the only Big Ten team to have first-division finishes each of the past five seasons.
- The Hawkeyes boasted a Big Ten-best 7-3 record and percentage (.700) against the top half of the conference standings during the regular season. Furthermore, Iowa went 9-4 (.692) against teams starting Big Ten Tournament play Thursday or Friday.
- lowa has won 10 or more Big Ten games eight of the last nine seasons.
- lowa is one win from its fifth consecutive 20-win season and ninth overall under head coach Fran McCaffery. The last time the Hawkeyes posted five straight 20-win seasons was 1995-99 under head coach Tom Davis.
- Connor McCaffery ranks first in the country in assist-to-turnover ratio (3.93) this year. He also led the nation in 2020 (4.6). He has amassed 524 career assists, sixth most in program history. McCaffery has played in 111 wins, tying Jordan Bohannon for most in program history.
- Kris Murray, who is an Oscar Robertson and Wooden Award semifinalist and Sporting News Third Team All-American, is one of only two Division I players to average 20+ points, 7.5+ rebounds, and have made 60+ 3-pointers this season (Jalen Wilson, Kansas). Murray surpassed 900 points career points on March 5, 2023.
- Filip Rebraca has reached double digits in scoring a team-best 27 times. He is one of nine players nationally to average 14+ points, 7.5+ rebounds, 1+ blocks, while shooting 57 percent or better from the field.
- lowa leads the Big Ten and is 18th nationally in scoring offense (80.2). The Hawkeyes have led the league in scoring seven of the last 11 seasons, including the last six.
- lowa is third in the country in assist-to-turnover ratio (1.67), 12th in fewest turnovers per game (9.9), 13th in assists per game (16.6), and 31st in fewest fouls per game (14.7).
- The Hawkeyes are 12-2 this season when making nine or more 3-pointers in a game.

MULTIMEDIA GAME INFORMATION

TELEVISION

TNT

Jim Nantz (PxP) Bill Raftery / Grant Hill Tracy Wolfson (sideline)

RADIO

- Hawkeye Radio Network
- XM 201 | SXM App 964 Gary Dolphin (PxP) Bob Hansen (analyst)

LIVE STATISTICS

StatBroadcast

hawkeyesports.com

2022-23 SCHEDULE/RESULTS

<u>Date</u>	Op _l	onent (TV)	<u>Time</u>
Nov. 7	' Betl	nune-Cookman	W, 89-58
Nov. 1	.1 Nor	th Carolina A&	T W, 112-71
Nov. 1	.6 at S	eton Hall^	W, 83-67
Nov. 2	1 Om	aha	W, 100-64
Nov. 2	.5 vs.	Clemson#	W, 74-71
Nov. 2	6 vs.	TCU#	L, 66-79
Nov. 2	.9 Geo	orgia Tech%	W, 81-65
Dec. 6	VS.	#15 Duke	L, 62-74
Dec. 8	#20	Iowa State	W, 75-56
Dec. 1	.1 Wis	consin	L, 75-78 (OT)
Dec. 1	.7 SE N	Missouri State	W, 106-75
Dec. 2	1 East	tern Illinois	L, 83-92
Dec. 2	.9 at N	Iebraska	L, 50-66
Jan. 1	at P	enn State	L, 79-83
Jan. 5	#15	Indiana	W, 91-89
Jan. 8	at R	utgers	W, 76-65
Jan. 12	2 Mic	higan	W, 93-84 (OT)
Jan. 1	5 Mai	ryland	W, 81-67
Jan. 2	1 at C	hio State	L, 77-93
Jan. 20	6 at N	Aichigan State	L, 61-63
Jan. 29	9 Rut	gers	W, 93-82
Jan. 31	1 Nor	thwestern	W, 86-70
Feb. 4	Illin	ois	W, 81-79
Feb. 9	at#	1 Purdue	L, 73-87
Feb. 1	2 at N	/linnesota	W, 68-56
Feb. 1	6 Ohi	o State	W, 92-75
Feb. 1	9 at N	Iorthwestern	L, 60-80
Feb. 2		Visconsin	L, 52-64
Feb. 2		higan State	W, 112-106 (OT)
Feb. 2		15 Indiana	W, 90-68
March		raska	L, 77-81
March	19 vs.	Ohio State*	L, 69-73
March	16 vs.	Auburn \$ (TNT)	5:50 p.m.

all times listed are central

- ^ -- Gavitt Games
- # -- Emerald Coast Classic (Niceville, Florida)
- % -- ACC/Big Ten Men's Basketball Challenge
- ~ -- played at Madison Square Garden (New York)
- + -- Iowa Corn Cy-Hawk Series
- * -- Big Ten Tournament Chicago
- \$ -- NCAA Tournament Birmingham, Alabama

PRONUNCIATION GUIDE

Dasonte Bowen	duh-SAHN-tae
Dante Eldridge	DAHN-tae
Luc Laketa	LUKE Luh-KET-uh
Amarion Nimmers	uh-MAR-ee-on
Josh Ogundele	Oh-GOON-duh-lay
Filip Rebraca	Reh-BRAH-chuh
Ahron Ulis	YOU-liss

IOWA IN NCAA NET RANKINGS

Quad 1:	4-7
Quad 2:	9-3
Quad 3:	1-2
Quad 4:	5-1





INSIDE TH	E NUMI	BERS
	IOWA	AUBURN
Scoring Average	80.2	72.7
Scoring Defense	74.4	67.1
Scoring Margin	+5.8	+5.7
FG%	.454	.441
FG% Defense	.474	.407
FT%	.739	.702
3-PT FG%	.343	.314
3-PT FG% Defense	.366	.288
Rebound Margin	+1.8	+1.2
Assists Per Game	16.6	14.2
Turnovers Per Game	9.9	12.5
Steals Per Game	6.6	8.0
Blocks Per Game	3.4	5.1

MISCELLANEOUS STATS

Double-Figure Scoring Games Player 18-19 19-20 20-21 21-22 22-23 Career							
Player	18-19	19-20	20-21	21-22	22-23	Career	
Filip Rebraca	9	26	25	5	27	92	
Kris Murray				16	26	42	
Patrick McCaffery			6	21	11	42 38 30 23	
Tony Perkins '				10	20	30	
Tony Perkins Connor McCaffery Payton Sandfort	/ 3	6	2	3	9	23	
Payton Sandfort				6	13	19	
Ahron Ulis				2	5	7	
Dasonte Bowen					1	1	
Josh Dix					1	1	

20-Point Scoring Games								
Player Filip Rebraca Kris Murray	18-19	19-20	20-21	21-22	22-23	Career		
Filip Rebraca		6	8		5	19		
Kris Murray				2	15	17		
Payton Sandfort				1	5	6		
Tony Perkins Patrick McCaffery				1	5	6		
Patrick McCaffery					5	5		

Double-Figure Rebounding Games Player 18-19 19-20 20-21 21-22 22-23 Career									
Player	18-19	19-20	20-21	21-22	22-23	Career			
Filip Rebraca	3	14	5	3	10	35			
Kris Murray				1	6	7			
Connor McCaffery	/	1			2	3			
Tony Perkins Patrick McCaffery				1	1	2			
Patrick McCaffery					1	1			

Double-Doubles						
Player	18-19	19-20	20-21	21-22	22-23	Career
Filió Rebraca	1	12	5	1	9	28
Kris Murray				1	6	7
Connor McCaffer	/				2	2
Tony Perkins Patrick McCaffery				1	1	2
Patrick McCaffery					1	1

4+ Three-Pointer Games								
Plaver	18-19	19-20	20-21	21-22	22-23	Career		
Payton Sandfort				2	4	6		
Kris Murray					5	5		
Connor McCaffer	/		1	2		3		
Patrick McCaffery				1	1	2		
Tony Perkins					ī	ī		

5+ Assists Games								
Player	18-19	19-20	20-21	21-22	22-23	Career		
Connor McCaffery	/ 9	8	10	2	8	37		
Tony Perkins				4	7	11		
Ahron Ulis				5	1	6		
Josh Dix					2	2		
Payton Sandfort					1	1		
Filip Rebraca					2	2		
Kris Murray					1	1		

3+ Steals Games						
Player	18-19	19-20	20-21	21-22	22-23	Career
Connor McCaffery	1	5	1	2	5	14
Tony Perkins '				3	5	8
Patrick McCaffery				1	2	3
Kris Murray				1	2	3
Ahron Ulis'				1		1
Josh Ogundele					1	1
Josh Ögundele Filip Rebraca					1	1

3+ Blocks Games						
Plaver	18-19	19-20	20-21	21-22	22-23	Career
Filip Rebraca	2	2	1		4	9
Kris Murray				1	3	4
Riley Mulvéy				1		1

UI CAREER BIG COACHING WINS

1.	126	Tom Davis	1986-99
	126	Fran McCaffery	2010-

UI CAREER COACHING WINS

1.	271	Tom Davis	1986-99
2.	261	Fran McCaffery	2010-

UI ATHLETIC COMMUNICATIONS

S300 Carver-Hawkeye Arena, Iowa City, IA 52242 <u>hawkeyesports.com</u> • <u>hawkeyebasketball.com</u>

MBB CONTACT: MATTHEW WEITZEL

office: 319-335-6590 • cell: 319-430-8176 email: matthew-weitzel@hawkeyesports.com Twitter: @BigWeitz

MARGIN OF VICTORY/DEFEAT												
Points	1	2	3	4	5	6	7	8	9	10+	15+	20+
Wins	0	2	1	0	0	1	0	0	1	4	5	5
Losses	0	1	1	3	0	0	0	0	1	4	2	1

THE SETTING

Iowa (19-13) earned the No. 8 seed in the Midwest Region in the 2023 NCAA Tournament and will square-off against ninth-seeded Auburn (20-12) on Thursday at Legacy Arena in Birmingham, Alabama (5:50 p.m. CT). Top-seeded Houston (31-3) will play No. 16 seed Northern Kentucky (22-12) at approximately 8:20 p.m. CT, with the two winners meeting on Saturday (time TBD).

ON THE AIR

Radio: Iowa games in the NCAA Tournament are broadcast on the Hawkeye Radio Network, Sirius/XM, and Westwood One Sports. Gary Dolphin handles the play-by-play, along with color commentator Bob Hansen. The network includes more than 40 stations that blanket the state of lowa and include portions of Illinois, Nebraska, Minnesota, Missouri, and Wisconsin. The Hawkeye Radio Network coverage includes a 60-minute pregame show.

TV: Thursday's NCAA First Round contest will be televised nationally on TNT. Jim Nantz, Bill Raftery, Grant Hill, and Tracy Wolfson will call the action.

6 HAWKEYES EARN POSTSEASON BIG TEN RECOGNITION

Kris Murray was selected as a first-team All-Big Ten honoree by both the media and coaches. Filip Rebraca was a third team pick by the media and honorable mention by the coaches. Connor McCaffery and Tony Perkins were honorable mention selections by both the media and coaches. Payton Sandfort was chosen as the conference's Sixth Man of the Year by the Big Ten by the coaches. Patrick McCaffery earned the team's Big Ten Sportsmanship Award for the second straight season.

Murray was a unanimous selection by the media, marking the fourth straight year a Hawkeye has been a unanimous first team selection (Keegan Murray in '22; Luka Garza in '20 and '21).

Head coach Fran McCaffery has coached a first-team All-Big Ten honoree in eight of the last 10 seasons, matching the most over a 10-year span in program history (1939-48). The eight honorees under Coach McCaffery equal the total combined first-team all-conference selections under head coaches Todd Lickliter, Steve Alford, Tom Davis and George Raveling.

Murray averages a team-best 20.4 points, 7.9 rebounds, and 1.18 block per game. He has scored 30+ points four times this season, 25+ points nine times, and 20+ points 15 times.

Rebraca ranks second on the squad in points (14.1) and rebounds (7.6) per game, first in field goal accuracy (.571), blocks per contest (0.96) and free throws made (104) and attempted (155).

Connor McCaffery leads the nation in assist-to-turnover ratio (3.93). He has played in 111 wins, tying former teammate Jordan Bohannon for most in program history. McCaffery is averaging 6.5 points, four rebounds and a team-best 3.7 assists per game this year.

Perkins ranks third on the team in points (12.5) and rebounds (4.1) per game (12.5), first in steals (45) and second in assists per game (2.8). His 87 free throws made are second most on the team. He has reached double figures in scoring 20 times this season, including six of the last seven games.

Sandfort becomes the fourth Hawkeye to earn Sixth Man of the Year accolades, joining Doug Thomas (2006), Gabriel Olaseni (2015) and Nicholas Baer (2017). Sandfort averages 10 points, 1.75 3-pointers, 4.0 rebounds, and 1.4 assists.

2022-23 IOWA HAWKEYES ROSTER

No.	Name	Pos.	Ht.	Wt.	Yr.	Hometown (Last School)
0	Filip Rebraca	F	6-9	230	Sr.+	Sombor, Serbia (Univeristy of North Dakota)
1	Ahron Ulis	G	6-3	190	Jr.	Chicago, III. (Marion Catholic)
2	Amarion Nimmers	G	6-2	173	Fr.	Rock Island, III. (Rock Island)
4	Josh Dix	G	6-5	192	Fr.	Council Bluffs, Iowa (Lincoln)
5	Dasonte Bowen	G	6-2	174	Fr.	Boston, Mass. (Brewster Academy)
10	Dante Eldridge	G	5-9	170	Jr.	North Liberty, Iowa (Iowa City West/Kirkwood CC)
11	Tony Perkins	G	6-4	205	Jr.	Indianapolis, Ind. (Lawrence North)
14	Carter Kingsbury	G	6-4	225	R-Fr.	Ponca, Neb. (Brewster Academy)
20	Payton Sandfort	F	6-7	215	So.	Waukee, Iowa (Waukee)
22	Patrick McCaffery	F	6-9	210	R-Jr.	Iowa City, Iowa (West)
23	Josh Ogundele	С	6-10	275	Jr.	London, England (Worcester Academy)
24	Kris Murray	F	6-8	220	Jr.	Cedar Rapids, Iowa (Prairie/DME Academy)
25	Luc Laketa	G	6-5	180	So.	Concord, Mich. (Winchendon School)
30	Connor McCaffery	G/F	6-6	215	Sr.++	Iowa City, Iowa (West)
44	Riley Mulvey	С	6-11	245	So.	Rotterdam, N.Y. (St. Thomas More)

Head Coach: Fran McCaffery

Assistant Coaches: Sherman Dillard, Courtney Eldridge, Matt Gatens



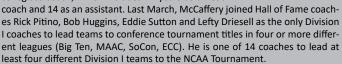


HEAD COACH FRAN McCAFFERY

Fran McCaffery, who is signed through the 2028 season, is in his 13th season as the head basketball coach at the University of Iowa and his 27th year overall as a college head coach. McCaffery has reached the 20-win plateau 11 of the previous 15 seasons, including four straight.

McCaffery spent five seasons (2005-10) as the head coach at Siena, six years at UNC-Greensboro (1999-2005) and three seasons at Lehigh (1985-88) before joining the Hawkeyes.

McCaffery has nearly four decades of Division I coaching experience. He is in his 41st season as a collegiate coach, which includes 27 years as a head



McCaffery, 63, won his 500th game as a head coach on Dec. 8, 2022 and win No. 250 at Iowa on Dec. 17, 2022. He holds a career mark of 512-352 (.593) and guided his teams to 16 postseason appearances (12 NCAA & four NIT). Iowa likely would have competed in another NCAA Tournament in 2020, if not for the NCAA canceling the postseason due to COVID-19. He is 261-175 (.599) at lowa; the second winningest coach in program history. McCaffery led lowa to wins in four of the last seven NCAA Tournaments (2015, 2016, 2019, and 2021).

Since taking over the Iowa program in 2010, Iowa has earned 10 postseason tournament bids (7 NCAA, 3 NIT). McCaffery coached Iowa to a Big Ten Tournament title and 26 wins in 2022, the second-most win total in program history. McCaffery has guided seven players to first team All-Big Ten status eight of the last 10 years, including the 2020 & 2021 National and Big Ten Player of the Year,

McCaffery has posted upper division finishes in 10 of the last 11 seasons at lowa and 22 of 27 seasons as a head coach. The Hawkeyes have finished fifth or better in the Big Ten standings seven of the last nine years. He has posted 20 wins or more 11 of the last 15 seasons, including eight of the last 10 years at lowa (2013, 2014, 2015, 2016, 2019, 2020, 2021, and 2022). Iowa's 205 victories between 2013-21 are the most over a 10-year span at lowa since 1987-96 (207).

McCaffery and the Hawkeyes boast a 167-43 (.795) home record the last 12 seasons, which includes a school-record 18 wins in 2014 and 13 consecutive victories in 2019-20. Iowa has won 14+ games in Carver-Hawkeye Arena each of the last five seasons (2019, 2020, 2021, 2022, and 2023).

McCaffery's five years at Siena were the best in its 70-year history. He led the Saints on an incredible run that ended with three straight Metro Atlantic Athletic Conference championships and NCAA Tournament appearances.

McCaffery's Saints owned a 112-51 (.687) record in his five years with the program. He guided the Saints to four consecutive 20-win seasons. McCaffery's achievements earned the head coach Siena Hall of Fame recognition in 2017.

The 2009 MAAC Coach of the Year and 2010 District I Coach of the Year is the third winningest coach, by percentage, in league history (68-22, .756). He is the only coach to guide a MAAC program to two NCAA Tournament wins. McCaffery led his 2008 and 2009 teams to first round NCAA Tournament victories over Vanderbilt and Ohio State, respectively.

In his final two seasons at Siena, he coached the Saints to back-to-back 27win campaigns and boasted a combined 39-3 (.929) record against MAAC opponents, which included MAAC Tournament contests.

McCaffery began his coaching career as an assistant at Penn (1982-83) and Lehigh (1983-85). After three seasons as head coach at Lehigh, he spent 11 seasons as an assistant at Notre Dame (1988-99).

McCaffery played basketball at Wake Forest his freshman year (1977-78) and concluded his playing career at Penn his final three seasons (1979-82).

He earned his B.S. degree in Economics from The Wharton School (Penn) in 1982. McCaffery also earned a Master of Education from Lehigh in 1985.

COACHING HONORS

NABC District I Coach of the Year, 2009-10 MAAC Coach of the Year, 2008-09

HEAD COACHING EXPERIENCE

Lehigh (1985-88):	49-39 (.557); 8-6 (.571) League
UNC-Greensboro (1999-05)	90-87 (.508); 49-47 (.510) League
Siena (2005-10)	112-51 (.687); 68-22 (.756) League
Iowa (2010-present):	261-175 (.599); 126-119 (.514) League

THE McCAFFERY FILE

Born: May 23, 1959

Hometown: Philadelphia, Pennsylvania

High School: LaSalle, 1977

College: B.S. in Economics, The Wharton School (Penn), 1982

Master of Education, Lehigh, 1985

Family: Wife, Margaret

Sons, Connor, Patrick and Jonathan Francis

Daughter, Marit Katherine

Brother, Jack (sportswriter in Philadelphia area)

Coaching Honors

MAAC Coach of the Year, 2009

NABC District I Coach of the Year, 2009-10

Coaching History (40 years)

1983	Assistant Coach, Penn
1984-85	Assistant Coach, Lehigh
1985-88	Head Coach, Lehigh

1988-99 Assistant Coach, Notre Dame 1999-05 Head Coach, UNC-Greensboro

2005-10 Head Coach, Siena

2010-present Head Coach, University of Iowa

Coaching Chart

Overall (27 seasons): 512-352 (.593) At Iowa (13 seasons): 261-175 (.599)^ At Siena (five seasons): 112-51 (.688)^ At UNCG (six seasons): 90-87 (.508)^ At Lehigh (three seasons): 49-39 (.557)^ NCAA Tournament (11 appearances*): 6-10

NIT (four appearances): 6-4

*McCaffery is the first coach to bring three different programs from one-bid leagues to the NCAA Tournament

^ McCaffery is one of five coaches to lead teams to conference tournament titles in four or more different leagues

McCaffery in Postseason Play

1988	NCAA Tournament Lehigh
1989	NCAA Tournament Notre Dame
1990	NCAA Tournament Notre Dame

1992 NIT - - Notre Dame 1997 NIT - - Notre Dame

2001 NCAA Tournament -- UNC-Greensboro

NIT - - UNC-Greensboro 2002 NCAA Tournament -- Siena 2008 2009 NCAA Tournament -- Siena 2010 NCAA Tournament -- Siena

2012 NIT -- Iowa 2013 NIT -- Iowa

2014 NCAA Tournament -- Iowa 2015 NCAA Tournament -- Iowa 2016 NCAA Tournament -- Iowa

2017

2019 NCAA Tournament -- Iowa

2020 NCAA Tournament postponed (COVID-19)

2021 NCAA Tournament -- Iowa 2022 NCAA Tournament -- Iowa 2023 NCAA Tournament -- Iowa

Playing Experience

Wake Forest, 1977-78 Penn. 1979-82







Big Ten Standings/Schedule

Team	Big Ten	Pct.	Overall	Pct.
Purdue	15-5	.750	29-5	.853
Northwestern	12-8	.600	21-11	.656
Indiana	12-8	.600	22-11	.667
Michigan Stat	e 11-8	.579	19-12	.613
IOWA	11-9	.550	19-13	.594
Maryland	11-9	.550	21-12	.636
Illinois	11-9	.550	20-12	.625
Michigan	11-9	.550	17-15	.531
Rutgers	10-10	.500	19-14	.576
Penn State	10-10	.500	22-13	.629
Nebraska	9-11	.450	16-16	.500
Wisconsin	9-11	.450	17-14	.548
Ohio State	5-15	.250	16-19	.457
Minnesota	2-17	.105	9-22	.290

Thursday, March 16

(9) Maryland vs. (8) West Virginia, 11:15 a.m. (CBS) (9) Illinois vs. (8) Arkansas, 3:30 p.m. (TBS)

(9) Auburn vs. (8) IOWA, 5:50 p.m. (TNT)

(10) Boise St vs. (7) Northwestern, 6:35 p.m. (truTV) (10) Penn State vs. (7) Texas A&M, 8:55 p.m. (TBS)

Friday, March 17

(10) USC vs. (7) Michigan State, 11:15 a.m. (CBS) (16) Texas Southern/FDU vs. (1) Purdue, 5:50 p.m. (TNT) (13) Kent State vs. (4) Indiana, 8:55 p.m. (TBS)

All times are central

	National !	Rank	cings
AP I	Poll	USA	Today Poll
Mai	rch 13	Mar	rch 13
1.	Houston	1.	Houston
2.	UCLA	2.	Alabama
3.	Kansas	3.	Purdue
4.	Alabama	4.	Marquette
5.	Purdue	5.	Kansas
6.	Marquette	6.	UCLA
7.	Texas	7.	Texas
8.	Arizona	8.	Arizona
9.	Gonzaga	9.	Gonzaga
10.	Baylor	10.	Virginia
11.	Connecticut	11.	Baylor
12.	Kansas State	12.	Connecticut
13.	Virginia	13.	Kansas State
14.	Miami	14.	Xavier
15.	Xavier	15.	Miami
16.	Saint Mary's	16.	Duke
17.	Tennessee	17.	Texas A&M
18.	Texas A&M	18.	San Diego Stat
19.	Indiana	19.	Saint Mary's
20.	San Diego State		Indiana
21.	Duke	21.	Tennessee
22.	TCU	22.	Creighton
23.	Kentucky	23.	TCU
24.	Creighton	24.	Missouri

2022-23 IOWA CAPTAINS

Iowa captains are Connor McCaffery and Filip Rebraca.

NCAA TOURNAMENT NOTEABLES

- Fran McCaffery is taking his seventh lowa team to the NCAA Tournament. Among lowa's head basketball coaches McCaffery ranks second in tournament appearance behind Tom Davis (9). Davis (271) is Iowa's all-time winningest coach, while McCaffery (261) is second.
- The Big Ten and Southeastern Conference lead all conferences with each placing eight teams in the NCAA Tournament. Joining Iowa from the Big Ten are Indiana, Illinois, Maryland, Michigan State, Northwestern, Penn State and Purdue. SEC teams include Alabama, Auburn, Arkansas, Kentucky, Mississippi State, Missouri, Tennessee and Texas A&M.
- lowa is one of 10 NCAA Tournament teams that have five players average double figures in scoring (Arkansas, Arizona, Boise State, Colgate, College of Charleston, Creighton, Providence, Utah State and Xavier).
- Iowa is making its 29th NCAA Tournament appearance, only 15 schools playing in this tournament have competed in more. The Hawkeyes are the overall 32nd seed.
- lowa is 25-22 against current members of the Southeastern Conference. Iowa has never played Auburn and did not meet a SEC team during the 2022-23 season.

SCOUTING AUBURN

- Auburn (20-12) lost to Arkansas 76-73 in the first round of the SEC Tournament. Auburn posted a 10-8 conference record to place seventh during the regular season.
- Auburn is making its 12th overall appearance in the NCAA Tournament, its fourth berth in the last five tournaments. Auburn is 18-11 in the NCAA Tournament, including 6-3 under head coach Bruce Pearl. Pearl led the Tigers to the 2019 Final Four.
- Auburn has dropped a number of close games throughout the season, including losses by three or fewer points to USC, West Virginia, Tennessee, Vanderbilt and Arkansas. The Tigers lost by five points to Texas A&M and to Alabama (in OT), the overall top seed in the tournament.
- The Tigers hold a 3-10 record in Quad 1 games, and a 6-1 record in Quad 2, with just one additional setback outside of the top two quadrants.
- The Tigers rank between 26-32 in the predictive metrics of the NET, KenPom, BPI, and Sagarin. Auburn's highest metric comes in the Sagarin Ratings (26), and its lowest is 32nd in the NET rankings.
- Auburn head coach Bruce Pearl was a former assistant coach at Iowa. Pearl was an assistant coach under Tom Davis from 1986-92. The Hawkeyes posted a 129-63 record during that span, including an 8-5 mark in five NCAA Tournament appearances. Pearl is in his ninth season at Auburn and his career mark stands at 636-255.
- Johni Broome is Auburn's leading scorer and rebounder at 14 ppg and 8.4 rpg. Broome also leads the team in field goal percentage (.529) and averages 2.9 blocks per game.
- Auburn features a balanced scoring attack, as Wendell Green Jr. (13.8), Jaylin Williams (11.1) and Allen Flanigan (10.1) average in double figures. Williams (35.8 percent) leads the team in 3-point accuracy.
- Auburn averages 72.7 points per game, shooting 44 percent from the field, 31 percent from 3-point range and 70 percent from the foul line. Auburn allows 67.1 points per game and holds a +1.1 rebounding advantage.
- Auburn was also in the NCAA Tournament a year ago, completing a 28-6 overall season with a loss in the second round.

20-POINT CLUB

lowa has had a player average 20+ points per game each of the last three seasons, which is a program best. Luka Garza averaged 23.9 in 2020 and 24.1 in 2021, while Keegan Murray averaged 23.5 in 2022.

Kris Murray, twin brother of Keegan, is currently averaging 20.4 points per game. If he continues his scoring pace, the Hawkeyes will have a player average 20+ four consecutive years.

12 FOR 30

Twelve different Hawkeyes have netted 30 or more points in a game under Fran McCaffery: Luka Garza (13), Keegan Murray (5), Peter Jok (5), Kris Murray (4), Devyn Marble (3), Matt Gatens (2), Jordan Bohannon (2), Jarrod Uthoff, Isaiah Moss, Joe Wieskamp, Tony Perkins, Filip Rebraca.



25. Florida Atlantic



25. Missouri

Noteable Comebacks (2007-Present)

Feb. 25, 2023: Michigan State at Iowa

Michigan State led by 11 points with 55 seconds left in the 2nd half Iowa won, 112-106 (OT)

(ties the second largest comeback in Division I history with under one minute remaining)

Jan. 12, 2023: Michigan at Iowa

Michigan led by 7 points with 1:50 left in the 2nd half Iowa won, 93-84 (OT)

Jan. 5, 2023: Indiana at Iowa

Indiana led by 21 points with 13:32 left in the 1st half Iowa won, 91-89

Jan. 27, 2020: Wisconsin at Iowa

Wisconsin led by 12 points with 7:56 left in the 2nd half Iowa won, 68-62

March 24, 2019: Tennessee vs. Iowa

NCAA Tournament - Second Round

Tennessee led by 25 points with 4:22 left in the 1st half Iowa forced OT but ultimately lost, 83-77

Feb. 10. 2019: Northwestern at Iowa

N'western led by 15 points with 4:15 left in the 2nd half Iowa won, 80-79

Jan. 11, 2018: Iowa at Illinois

Illinois led by 20 points with 3:53 left in the 1st half Iowa won, 104-97 (OT)

Jan. 2, 2016: Iowa at Purdue

Purdue led by 19 points with 2:21 left in the first half Iowa won, 70-63

Feb. 17, 2013: Minnesota at Iowa

Minnesota led by 16 points with 12:57 left in the 1st half Iowa won, 72-51

Nov. 23, 2013: Xavier vs. Iowa

Battle 4 Atlantis

Xavier led by 15 points with 15:56 left in the 2nd half Iowa won, 77-74

Nov. 17, 2012: Gardner-Webb at Iowa

Gardner-Webb led by 23 points with 0:13 left in the 1st half Iowa won, 65-56

Feb. 5, 2011: Indiana at Iowa

Indiana led by 10 points with 7:47 left in the 2nd half Iowa won, 64-63

Feb. 19, 2008: Northwestern at Iowa

N'western led by 14 points with 12:25 left in the 2nd half Iowa won, 53-51

Dec. 29, 2007: SE Louisiana at Iowa

SE Louisiana led by 14 points with 6:17 left in the 1st half Iowa won, 57-50

Jan. 31, 2007: Iowa at Michigan

Michigan led by 14 points with 5:00 left in the first half Iowa won, 69-62

UI IN THE RANKINGS

NCAA NET	39
KenPom	37
Sagarin3	31
BPI	32

COMEBACK HAWKEYES

Iowa became just the fourth team in Division I history to trail by 11+ points and win with under one minute remaining in the game when it rallied from 11 points with 55 seconds left to upend Michigan State in overtime (112-106) on Feb. 25 in Iowa City. Texas A&M (down 12 with 33 seconds left vs. UNI in 2016), UNLV (down 11 with 59 seconds left vs. SDSU in 2005), Nevada (down 11 with 59 seconds left vs. New Mexico in 2017).

lowa posted its third-largest comeback in school history when it rallied to beat No. 15 Indiana (91-89) on Jan. 5, in Iowa City. The Hawkeyes trailed by 21 points (28-7) early in the first half. Iowa took its first lead with 11:35 remaining in the second half.

Iowa's two largest comebacks were 23 points against Gardner-Webb on Nov. 17, 2022, and 22 points at Illinois on Jan. 14, 1987.

The Hawkeyes rallied from a 10-point second half deficit, including trailing by seven with under two minutes left in regulation, to upend Michigan in overtime on Jan. 12 in Iowa City.

MURRAY EARNS POSTSEASON NATIONAL RECOGNITION

Junior Kris Murray was named Wooden and Oscar Robertson semifinalists, first-team Big Ten (unanimous by the media), third-team All-America by Sporting News, Naismith Midseason Team, a Karl Malone and Lute Olson finalist, and recognized on the Big Ten Preseason All-Big Ten Team.

Kris Murray is one of only two Division I players to average 20+ points, 7.5+ rebounds, and have made 60+ 3-pointers this season (Jalen Wilson, Kansas).

Murray is averaging a team-best 20.4 points and 7.9 rebounds per outing, including 21 points per conference game. Murray has increased his scoring average by 11.7 points per game this season compared to last year. His 20.4 points per contest ranks 20th nationally. Murray did not play in four contests in December (Iowa State; Wisconsin; Southeast Missouri State; Eastern Illinois) due to a lower body injury.

Murray has scored 30+ points four times this season. He is one of 30 players nationally with four or more 30-point performances. Murray is one of four Hawkeyes to score 30+ at least four times in the Fran McCaffery era joining Luka Garza (13), Keegan Murray (5), and Peter Jok (5).

Murray was named the ESPN Men's Basketball National Player of the Week and Big Ten Co-Player of the Week on Dec. 5. He amassed 31 points, 20 rebounds, four assists, four 3-pointers, and two blocks in Iowa's win over Georgia Tech. He is the first Hawkeye to amass 30 points and 20 rebounds in the same game since Bruce King in 1977. Murray is also the only NBA, WNBA, or Division I men's or women's player in the last 20 years to total 30+ points, 20+ rebounds, 4+ assists, 4+ 3-pointers, and 2+ blocks in the same game.

The native of Cedar Rapids, Iowa, returned to the lineup on Dec. 29 at Nebraska, registering game bests in points (17) and blocks (3), while also clearing eight rebounds. He scored a careerbest 32 points at Penn State. Murray totaled 30 points and 10 rebounds in Iowa's win over No. 15 Indiana on Jan. 5. He amassed 17 points and seven rebounds in lowa's road triumph at Rutgers. Murray played all 45 minutes in Iowa's triumph over Michigan, amassing 27 points, eight rebounds, three blocks, three assists, and a steal. He netted 17 of his 19 points in the second half in the win over Maryland. Murray netted a game-best 24 points in the home win over Rutgers and game bests in points (28) and rebounds (14) at Minnesota. He totaled 26 points, seven rebounds, three assists, and two blocks in Iowa's road win at No. 15 Indiana.

LEADER OF THE PACK

Connor McCaffery is Iowa's career leader in assist-to-turnover ratio, amassing a 3.59 ratio in 165 career games (524 assists; 146 turnovers), a full point above second-place Andre Banks (2.53). His career ratio is second best in NCAA history behind Iowa State's Monte Morris (4.65).

His 3.93 assist-to-turnover ratio this season is tops in the nation. Reece Beekman of Virginia ranks second (3.47).

McCaffery's assist-to-turnover ratio last year was 5.0 (did not qualify for national rankings due to not meeting assists per game minimum), while he ranked fourth nationally in 2021 with a 3.73 ratio. In 2020, he led the country with a 4.6 ratio.

PERKINS TAKES THE NEXT STEP

Tony Perkins ranks third on the team in points per game (12.5), first in steals (45), second in assists per game (2.8) and tied for fourth in rebounds per outing (4.0). His 87 free throws made are second most on the team. He has reached double figures in scoring 20 times this season, including six of the last seven games. He scored a career-best 32 points, bolstered by 15-of-16 makes from the free throw line, in Iowa's win over Illinois on Feb. 4. The Indianapolis native made his first 15 free throw attempts, tying the school record for most consecutive free throw makes in a single game (Andre Woolridge vs. Northwestern on March 8, 1997).



IOWA SIGNS 4 PREP STANDOUTS

OWEN FREEMAN // F, 6-11, 225 // Moline, Ill. (Moline HS)

- Transferred from Bradley-Bourbonnais HS to Moline HS for his senior season
- Bradley Bourbonnais record holder in highest field goal percentage in a season (.682), established in 2022
- Named Red Division Player of the Year, first-team all-state, all-area, and all-conference as a junior
- Averaged a double-double as a junior: 18.5 points, 12 rebounds, five assists, and two blocks
- Two-time team Most Valuable Player and team captain
- Led Bradley-Bourbonnais to its first Red Division Conference championship
- Single game career highs: points (32), rebounds (20), blocks (6) & assists (9)
- No. 20 ranked power forward nationally according to Rivals
- Also competed at Mid-Pro Academy with Harding -- the No. 1 ranked independent team in the country -- going 20-0 in 17-under competition
- Pangos All-American

BROCK HARDING // G, 6-1, 160 // Moline, III. (Moline HS)

- Two-time first-team all-state and Western Big 6 honoree
- Metro Player of the Year after leading team to 28 wins and averaging 19.3 points, 5.6 assists, 3.5 rebounds, and 2.8 steals as a junior
- Recognized on the 2022 Pekin Christmas Tournament First Team
- Averaged 16.5 points, 6.9 assists, 3.3 rebounds & 2.6 steals as a sophomore
- Scored over 1,000 points
- Netted a career-high 40 points versus Normal West High School
- Also competed at Mid-Pro Academy with Freeman -- the No. 1 ranked independent team in the country -- going 20-0 in 17-under competition
- Most Valuable Player at the NY2LA Circuit

PRYCE SANDFORT // F, 6-7, 190 // Waukee, Iowa (Waukee Northwest HS)

- Led Class 4A in points, blocks, FG made, 3-pointers made, free throws made and defensive rebounds, and ranked second in total rebounds in 2022
- Led his team as a captain to 20 wins and the state quarterfinals as a junior
- Averaged 26.2 points, 10.3 rebounds, 2.8 assists, and 2.9 blocks, shooting 52.6 percent from the field -- including 40.5 percent from 3-point range -- and 89.2 percent from the foul line his junior season
- Single game career highs: points (42) and rebounds (17)
- Earned first-team all-state (4A) and all-conference honors as a junior
- No. 27 ranked small forward nationally according to Rivals
- Enters his senior season with 1,047 career points
- Helped Waukee HS to the state championship in 2021 as a sophomore, averaging 7.8 points. 2.8 rebounds, 1.8 assists, and 0.7 blocks per outing, shooting 56 percent from the field -- including 50 percent from 3-point territory -- and 79 percent from the foul line
- Averaged 9.3 points, 1.6 rebounds, 2.2 assists, and 0.2 blocks in helping lead Waukee HS to 23 wins and finishing the postseason as state runners-
- Also competed for D1 Minnesota's AAU team, averaging 16.2 points, 6.2 rebounds, and two assists per game
- Three-time academic all-state
- Older brother, Payton, is a sophomore on the Iowa Men's Basketball Team

LADJI DEMBELE // F, 6-9, 250 // Newark, N.J. (St. Benedict's Prep)

- Played the last two years at St. Benedict's Prep
- Averaged 16 points, 12 rebounds, 1.5 steals, 1.3 blocks, and 1.1 assists last season
- Shot the basketball at a 52 percent clip from the field, including 36 percent on 21 made 3-pointers
- Helped St. Benedict's Prep, ranked No. 6 nationally by MaxPreps, to a 25-1 record and a State Prep A championship last season
- St. Benedict's Prep head coach is Mark Taylor
- Also played on the AAU circuit for NY Rens and NY Jayhawks
- Originally from Mali
- Moved to Spain at the age of 13 and the United States at 17
- Played for Mali U-19 team in the 2021 World Cup
- Totaled 17 points & nine boards in a win over Puerto Rico at the World Cup
- St. Benedict's Prep is the same school that former Big Ten Commissioner Jim Delany attended

IOWA FALLS TO OHIO STATE AT BIG TEN TOURNAMENT

Ohio State posted a narrow 73-69 victory over Iowa in the second round of the Big Ten Tournament last week at the United Center in Chicago.

- The game featured 18 lead changes, the most in an Iowa game this season. There were also eight ties.
- Filip Rebraca tallied 20 points and a game-best seven rebounds; he reached 20+ points for the fifth time this year.
- All-American Kris Murray registered 17 points, six rebounds and posted a career-high five assists. Tony Perkins tallied 16 points and also snagged six rebounds and collected a team-best two steals.
- Ohio State forced 11 Hawkeye turnovers, the most by Iowa in a game since committing 15 turnovers on Feb. 19 at Northwestern.
- lowa fell to 4-5 in two-possessions games this season.
- The Buckeyes led by one at halftime (29-28). After shooting 22 percent (2-of-9) from 3-point range in the first half, Ohio State made 56 percent (5-of-9) from long distance over the final 15 minutes.
- Iowa made 23.5 percent (4-of-17) of its 3-point attempts, including 2-of-7 (29 percent) in the second half.

PLAYING BIG

Fifth-year senior Filip Rebraca has taken his game to another level this season. Rebraca, who was tabbed third-team all-league by the media, is one of nine players nationally on a college men's basketball roster over the age of 25. He ranks first on the squad in field goal percentage (.571), and second in blocks (310 and rebounds (7.6) and points per game (14.1). He is pulling down 2.9 offensive boards per outing, fourth best in the Big Ten and 54th nationally. His field goal percentage (.571) ranks 35th in the country. He is one of two players (Payton Sandfort) to see action in all 32 lowa games this season.

Rebraca netted career point No. 1,500 against Eastern Illinois (Dec. 21). He has scored 658 points the last two seasons as a Hawkeye (68 games) and 1,129 points in three seasons at North Dakota. He grabbed career rebound No. 1,000 in Iowa's win over Michigan.

The 6-foot-9 center has netted double figures a team-best 27 times this year and posted a team-best nine double-doubles, fifth most in the league. Rebraca has scored in double figures 24 of the last 26 games. His 0.96 blocks per game rates 13th in the conference.

Rebraca earned Big Ten Player of the Week honors after his career night against Southeast Missouri State (Dec. 17). The senior posted career bests in points (30) and assists (6), while also snagging a gamebest nine rebounds. He missed only one field goal attempt (12-of-13).

MURRAYS JOIN ELITE LIST

Twin brothers Keegan Murray and Kris Murray have earned firstteam All-Big Ten distinction in 2022 and 2023, respectively. The Murrays are one of just four sets of brothers to earn first-team All-Big Ten recognition. The Murrays join Jay/Sam Vincent (Michigan State), Woody/Chad Austin (Purdue) and Taylor Battle (Penn State/Boo Buie (Northwestern).

VALUING THE BASKETBALL

lowa has a 1.67 assist-to-turnover ratio, which ranks third best in the country. The Hawkeyes average 9.9 turnovers per game, which ranks 12th nationally.

The Hawkeyes were tops in the country in assist-to-turnover ratio (1.74); fourth in fewest turnovers per game (9.2); and seventh in turnover margin (+4.4) last season.

DEFENDING HOME COURT

Iowa was 14-3 inside Carver-Hawkeye Arena in 2023. The Hawkeyes have won 14 or more home contests each of the last five years.





IOWA IN BIG TEN/NCAA STATISTICS

	All G	All Games		Only	NCAA	
Category	Stat	Rank	Stat	Rank	Stat	Rank
Scoring Offense	80.6	1st	78.4	1st	80.6	17th
Assists	16.7	1st	16.5	1st	16.7	14th
Assist/TO Ratio	1.70	1st	+1.69	1st	1.70	3rd
Turnover Margin	+3.3	2nd	+2.95	3rd	+3.3	26th
3-Pt. FG Per Game	8.2	3rd	8.45	2nd	8.2	86th
Steals	6.7	4th	6.7	3rd	6.7	141st
Scoring Margin	+6.1	6th	+1.55	6th	+6.1	87th
Field Goal %	.454	7th	.447	7th	.454	132nd
Free Throw %	.737	7th	.755	3rd	.737	102nd
3-Pt. Field Goal %	.346	7th	.351	4th	.346	162nd
Rebound Margin	+1.7	8th	+0.65	6th	+1.7	150th
Blocked Shots	3.4	10th	3.15	10th	3.4	133rd
3-PT FG Defense	.365	14th	.401	14th	.365	314th
Scoring Defense	74.5	14th	76.8	14th	74.5	293rd
FG% Defense	.474	14th	l .498	14th	.474	337th

		All G	ames	NCA	A
Category	Player	Stat	Rank	Stat	Rank
Rebounding	Kris Murray	8.0	5th	8.0	87th
	Filip Rebraca	7.6	6th	7.6	106th
Off. Rebounds	Filip Rebraca	2.90	5th	2.90	49th
	Kris Murray	2.81	6th	2.81	61st
Scoring	Kris Murray	20.5	3rd	20.5	20th
FT%	Tony Perkins	77.1	7th	77.1	271st
	Kris Murray	73.5	8th	73.5	335th
Blocked Shots	Kris Murray	1.15	10th	1.15	143rd
	Filip Rebraca	1.00	13th	1.00	193rd
Assist/TO Ratio	Connor McCaffery	4.19	1st	4.19	1st
Assists p. Game	Connor McCaffery	3.8	10th	3.8	177th
FG%	Filip Rebraca	.571	3rd	.571	36th
	Kris Murray	.487	8th	.487	125th
Min Per Game	Kris Murray	34:40	4th	34:40	92nd

ANOTHER SIXTH YEAR PLAYER

Connor McCaffery returned for his COVID bonus year and sixth season. He has played in 165 career games, second to only Jordan Bohannon (179) in program history. McCaffery has played in 111 games in which Iowa has won, tying Jordan Bohannon for most in school history.

McCaffery, who was named an honorable mention all-conference selection, is averaging 6.5 points, four rebounds, and a team-best 3.7 assists per game this year. He has made a single-season best 37 triples, third most on the team. McCaffery posted 14 points, bolstered by shooting a perfect 8-of-8 from the foul line, in his first start of the season against the Cyclones. He registered his first career double-double versus Georgia Tech (10 points; 10 rebounds) and notched his second double-double versus Wisconsin (17 points, 10 rebounds). McCaffery dished out eight assists (only one turnover) in Iowa's win at Rutgers. He tied a season high with 10 rebounds in the win at Minnesota, and followed up that performance with seven points, six rebounds, and a career-high 13 assists (zero turnovers) in lowa's double-digit win over Ohio State. McCaffery had a game-high nine assists, to go along with eight rebounds, and eight points in Iowa's regular season finale against Nebraska.

He is tops in the country in assist-to-turnover ratio (3.93). McCaffery has had zero turnovers 13 times this season.

McCaffery has only missed seven free throws this season (45-of-52). He made 19 consecutive free throws from Nov. 29 to Dec. 29, before missing his first and only attempt at Penn State on Jan. 1, 2023.

HAWKEYE FASTBREAKS

- Iowa is 1-3 in games contested on neutral courts this season.
- This year marked the third straight year that lowa was a top five seed at the Big Ten Tournament.
- Iowa has made (483) more free throws than its foes have attempted (450). The Hawkeyes have only once before accomplished the feat over the last 25 years (2018-19 season).
- lowa is 145-29 when scoring 80 points or more, the last 13 seasons. The Hawkeyes are 94-3 when holding opponents to fewer than 61 points, the last 13 years.
- Fran McCaffery has amassed 126 Big Ten regular season victories, tying Tom Davis (126) for most in program history.
- Iowa won three Big Ten road games (Rutgers, Minnesota, Indiana).
- Fourteen of Iowa's 19 wins this season have come by double digits.
- Iowa's 22-point win (90-68) over No. 15 Indiana on Feb. 28 matched its largest margin of victory in Bloomington (1947). Iowa's 90 points are the third most the Hawkeyes have scored in a game at Bloomington (91 in 1994 and 104 in 1970).
- Iowa has won four straight games over the Hoosiers, its longest win streak since 2010-11.
- Iowa's bench erupted for a season-high 42 points, 36 of which came from Payton Sandfort (26) and Josh Dix (10), in its overtime win over Michigan on Jan. 12.
- Redshirt senior Connor McCaffery and redshirt junior Patrick Mc-Caffery are one of 22 father/coach and son/player duos in Division I in 2022-23. Of the 22 schools, Iowa and Michigan are the only programs with a father/coach and two sons on the roster.
- Kris Murray and Patrick McCaffery were voted to the Emerald Coast Classic All-Tournament Team. Murray averaged a double-double (10.5 points, 11 rebounds), while McCaffery led the team with a career-high 21 points in Iowa's three-point victory over Clemson.
- Kris Murray is the only Division I player over the last 25 years to have scored 95+ points, grabbed 30+ rebounds, had five or fewer turnovers, shot 60 percent from the field, and 100 percent from the foul line over any four-game span during a season. Murray accomplished the feat in November.
- Iowa has won its last three home games against Michigan State, its longest win streak against the Spartans in Carver-Hawkeye Arena since 1991-93.
- The MSU-lowa game was the highest scoring game in Carver-Hawkeye Arena history (218 points) and was the highest scoring contest in series history, dating back to 1937.
- Kris Murray's 31 points and 20 rebounds versus Georgia Tech are both the most by a Hawkeye in an ACC Challenge game. The 20 rebounds tie Justin Champagnie (Pitt in 2020) for the most by any player in a Challenge game and are the most by any Big Ten player.
- Iowa has won 83 of its last 89 nonleague home games, dating back to 2012.
- Kris Murray and his brother, Keegan, are the only brothers in Division I in the last 20 years to each have a 20-point/20-rebounds performance at the same school.
- After his historic season, Keegan Murray was selected by the Sacramento Kings with the fourth pick in the 2022 NBA Draft, the highest selection by a Hawkeye in program history.
- Iowa has qualified for six NCAA tournaments over the last eight completed seasons (2014-16, 2019, 2021, 2022) and nine postseason tournaments over the last 10 completed seasons (6 NCAA; 3 NIT). The 2020 postseason was canceled due to COVID-19.



FRAN McCAFFERY IN NCAA TOURNAMENT

Year	Opponent	W/L	Score	Site
1987-88 Lehigh	Temple	L	73-87	Hartford, CT
2000-01 UNCG	Stanford	L	60-89	San Diego, CA
2007-08 Siena	Vanderbilt Villanova	W L	83-62 72-84	Tampa, FL Tampa, FL
2008-09	Ohio State	W	74-72	Dayton, OH
Siena	Louisville	L	72-79	Dayton, OH
2009-10 Siena	Purdue	L	64-72	Spokane, WA
2013-14 lowa	Tennessee	L	65-78 (OT)	Dayton, OH
2014-15	Davidson	W	83-52	Seattle, WA
Iowa	Gonzaga	L	68-87	Seattle, WA
2015-16	Temple	W	72-70 (OT)	Brooklyn, NY
Iowa	Villanova	L	68-87	Brooklyn, NY
2018-19	Cincinnati	W	79-72	Columbus, OH
Iowa	Tennessee	L	77-83 (ot)	Columbus, OH
2019-20	Canceled due to		•	nic
2020-21 lowa	Grand Canyon Oregon	W L	86-74 80-95	Indianapolis, IN Indianapolis, IN
2021-22	Richmond	L	63-67	Buffalo, NY
NCAA:	6-11 in 11 appea	arances		

PATRICK MCCAFFERY RETURNS FROM MENTAL PAUSE

Patrick McCaffery took a leave to address anxiety in January. After focusing on his mental health and missing six games, the junior forward returned to action on Jan. 29 versus Rutgers. He totaled 23 points, bolstered by a personal-best 6-of-10 shooting from long distance, in the regular season finale against Nebraska.

"I have been battling anxiety for a while, and recently it has peaked, which has inhibited my preparation and performance on the court, said Patrick. It's not fair to myself or teammates to be on the court when I am not myself. The anxiety has affected my sleep, appetite, and stamina, which has resulted in not having the energy level necessary to compete at my full capabilities. My struggle with anxiety affects every aspect of my well-being and makes it incredibly difficult to function normally. This is what I am battling right now. For this reason, I am taking an indefinite leave to address my situation. It might be two games, it may be four games, it may be more, but I will return when I feel like myself."

McCaffery, who earned the team's Big Ten Sportsmanship Award the last two seasons, is averaging 10 points and 3.5 rebounds this season. He has netted double figures 11 times.

IOWA IN THE NCAA TOURNAMENT

lowa is participating in the NCAA Tournament for the 29th time, including qualifying for the last four. This year marks the third time in program history, and first time since 1997, that the Hawkeyes have earned a No. 8 seed.

In the 1997 NCAA Tournament as a No. 8 seed, Iowa beat Virginia in the first round, but fell to Kentucky in the second round in games played at Salt Lake City, Utah. In the 1985 NCAA Tournament as a No. 8 seed, Iowa lost to Arkansas in the first round contested in Salt Lake City.

Iowa will be traveling to the state of Alabama for the first time in program history.

The Hawkeyes hold an overall record of 31-30 in the tournament, advancing to the Final Four in 1955, 1956, and 1980. The Hawkeyes reached the regional championship in 1987 and lost in the regional semifinal in 1983, 1988, and 1999. Below is a listing of Iowa's seeding in the tournament and the results. Iowa was 6-4 in the tournament before seeding began with Iowa's 1979 appearance:

Seed	Record	Seed	Record
#2	4-2	#7	7-6
#3	0-2	#8	1-2
#4	2-3	#9	1-1
#5	8-5	#10	0-1
#6	2-2	#11	0-2

IOWA'S STATISTICAL COMPARISONS

	All Games	Big Ten	Home Games	Away Games	lowa Wins	lowa Losses
Record	19-13	11-9	14-3	5-10	19-0	0-13
Points	80.2	78.4	89.8	69.3	88.6	68.0
Opp. Pts	74.4	76.8	76.0	72.6	72.0	77.9
FG%	.454	.447	.488	.415	.491	.402
FG Def.	.474	.498	.482	.466	.451	.510
3-PT%	.343	.351	.386	.282	.415	.241
3-pt. Def.	.366	.401	.367	.364	.343	.397
FT%	.739	.755	.746	.728	.757	.698
REB	36.3	34.8	37.4	35.2	37.9	34.0
AST	16.6	16.5	19.1	13.7	18.4	13.8
TO	9.9	9.8	9.8	10.0	9.6	10.4
STL	6.6	6.7	7.2	6.0	6.6	6.6
BLK	3.4	3.2	3.5	3.3	4.1	2.5

SANDFORT TABBED BIG TEN SIXTH MAN OF THE YEAR

Payton Sandfort has been named the 2023 Big Ten Sixth Man of the Year. He averages 10 points, 1.75 3-pointers, 4.0 rebounds, and 1.4 assists. He drained four or more triples in five games, including two of the last four contests. The native of Waukee, Iowa, has scored in double figures 13 times this year.

Sandfort was instrumental in a pair of overtime victories over the state of Michigan. He scored lowa's final seven points of regulation (63 seconds), including a four-point play with 20 seconds remaining to force overtime versus Michigan. Sandfort tallied 24 of his careerhigh 26 points in the second half and overtime against the Wolverines. Sandfort posted 22 points, including sinking a game-tying triple with three seconds left to send Iowa's home game versus MSU to overtime. He was a team-best +18 in lowa's victory over the Wildcats, scoring 20 points, bolstered by making 5-of-7 from long distance. He led all players with a +21, scoring nine points and grabbing six rebounds, in Iowa's home triumph over Illinois.

Sandfort has netted double figures in nine of the last 18 games. Iowa is 11-4 when Sandfort makes multiple triples in a game.

Off the court, Sandfort excels in the classroom earning 2023 Academic All-District honors and Fall Semester Dean's List distinction in 2022.





IOWA NCAA TOURNAMENT RECORDS

Individual

Points 36, Bill Logan vs. Temple, 3/22/1956

36, Luka Garza vs. Oregon, 3/22/2021

FG 15, Chad Calabria vs. Notre Dame, 3/14/1970 **FGA** 31, John Johnson vs. Notre Dame, 3/14/1970 3-pt. FG 6, Dean Oliver vs. Kentucky, 3/17/2001

6, B.J. Armstrong vs. Rutgers, 3/17/1989

9, Adam Haluska vs. Northwestern State, 3/17/2006 3-pt. FGA

9, Dean Oliver vs. Kentucky, 3/17/2001 9, Kent McCausland vs. Arkansas, 3/13/1999 9, B.J. Armstrong vs. Rutgers, 3/17/1989 16, B.J. Armstrong, vs. Florida State, 3/18/1988 20, B.J. Armstrong vs. Florida State, 3/18/1988

FTA Rebounds 18, Bill Schoof vs. Temple, 3/22/1956 **Assists** 10, Andre Woolridge vs. Virginia, 3/13/1997 10, B.J. Armstrong vs. Oklahoma, 3/20/1987

Blocks 8, Acie Earl vs. Duke, 3/21/1992

Steals 5, Chris Street vs. East Tennessee State, 3/14/1991

5, Steve Carfino vs. Utah State, 3/17/1983

<u>Team</u>

FT

Points 121 vs. Notre Dame, 3/14/1970 Pts/Half 75 vs. Notre Dame, 3/14/1970 52 vs. Notre Dame, 3/14/1970 FG **FGA** 100 vs. Morehead State, 3/16/1956 FG% 63.5% vs. Rutgers (33-of-52), 3/17/1989

3-pt. FG 12 vs. UAB, 3/11/1999 3-pt. FGA 23 vs. UAB, 3/11/1999

3-pt. FG% 70% vs. East Tennessee State (7-of-10), 3/14/1991

FT 35 vs. Morehead State, 3/16/1956 **FTA** 52 vs. Morehead State, 3/16/1956 95.2% vs. N.C. State (20-of-21), 3/19/1989 FT%

Rebounds 60 vs. Morehead State, 3/16/1956

25 vs. VCU, 3/6/1980 **Assists Blocks** 10 vs. Duke, 3/21/1992 Steals 13 vs. Santa Clara, 3/13/87

PROFESSIONAL HAWKEYES

A number of recent Iowa basketball graduates are playing professionally: Keegan Murray (NBA Sacramento Kings), Luka Garza (G League Iowa Wolves), Jordan Bohannon (G League Iowa Wolves), Joe Wieskamp (NBA Toronto Raptors), Jarrod Uthoff (Japan), Devyn Marble (Poland), Tyler Cook (G League Salt Lake City Stars), Anthony Clemmons (Turkey), Gabriel Olaseni (Turkey), Ryan Kriener (Matsuyama), Melsahn Basabe (Nicaragua), and Aaron White (Turkey).

MISSING HAWKEYES

Iowa has had a number of players miss games this season due health reasons. Below is the list of players and games missed.

Tony Perkins: Omaha (thigh)

Riley Mulvey: Georgia Tech, Duke (illness)

Kris Murray: Iowa State, Wisconsin, SEMO, Eastern Illinois (Iower body)

Ahron Ulis: Wisconsin (hip contusion) Connor McCaffery: Eastern Illinois (wrist)

Josh Ogundele: PSU, IND, RUT, MICH, UMD, OSU, MSU, RUT, NW, ILL (knee) Patrick McCaffery: IND, RUT, Michigan, Maryland, OSU, MSU (anxiety)

FRAN McCAFFERY CONTINUES TO WIN

- With Iowa's Big Ten Tournament win last March, McCaffery joined Hall of Fame coaches Rick Pitino, Bob Huggins, Eddie Sutton and Lefty Driesell as the only Division I coaches to lead teams to conference tournament titles in four or more different leagues.
- Fran McCaffery has led Iowa to Big Ten upper division finishes 10 of the last 11 years, including this season. Iowa and Michigan State have each recorded a Big Ten-best 10 first division finishes since 2013.
- Fran McCaffery has coached a first-team All-Big Ten honoree seven of the last nine seasons. He has guided lowa to a fifth place or better finish in the Big Ten seven of the last nine years.

On the Road:

Iowa has played 2,938 games since beginning basketball in 1902. Iowa's overall record is 1,736-1,202 (.591). Iowa's 1,736 wins are 36th most among Division I programs. That includes a 1,111-379 (.746) record in home games, a 625-823 (.432) record in contests away from Iowa City, an 824-821 (.501) mark in Big Ten games and a 515-153 (.771) record in Carver-Hawkeye Arena.

IOWA VS. RANKED TEAMS

Iowa is 3-2 against AP ranked opponents this season. The Hawkeyes beat No. 15 Indiana and No. 20 Iowa State at home, and No. 15 Indiana on the road at Assembly Hall. Iowa fell at No. 1 Purdue and versus No. 15 Duke at Madison Square Garden.

The Hawkeyes are 3-22 all-time against No. 1 ranked opponents, including 2-6 when playing on a neutral site. Iowa won its last game against a top-ranked team, beating Michigan State (83-70) on Dec. 29, 2015, in Iowa City. Iowa's other wins include a 70-68 win over Connecticut at Madison Square Garden on Nov. 11, 1999, and an 87-82 triumph over UCLA in Chicago on Jan. 29, 1965.

Below are Iowa's most recent victories over nationally-ranked opponents:

At Home: 91-89 over 15th-ranked Indiana, 1/5/23

75-56 over 20th-ranked Iowa State, 12/8/22 77-73 over 25th-ranked Wisconsin, 3/4/21 79-66 over 25th-ranked Rutgers, 2/10/21 86-71 over 16th-ranked Minnesota, 1/10/21 90-68 over 15th-ranked Indiana, 2/28/23

75-62 over 18th-ranked Ohio State, 2/19/22 73-57 over 4th-ranked Ohio State, 2/28/21 77-62 over 21st-ranked Wisconsin, 2/18/21 77-75 over 14th-ranked Rutgers, 1/2/21 **Neutral Court:** 75-66 over 9th-ranked Purdue, 3/13/22

72-61 over 12th-ranked Texas Tech, 11/28/19 79-72 over 22nd-ranked Cincinnati, 3/22/19 77-69 over 13th-ranked Oregon, 11/15/18



2022-23 GAMEDAY FLIPCARD



#0
FILIP REBRACA
F, 6-9, 230, Gr.



#1 AHRON ULIS G, 6-3, 190, Jr.



#2 AMARION NIMMERS G, 6-2, 173, Fr.



#4 JOSH DIX G, 6-5, 192, Fr.



#5 DASONTE BOWEN G, 6-2, 174, Fr.



#10 DANTE ELDRIDGE G, 5-9, 170, Jr.



#11 TONY PERKINS G, 6-4, 205, Jr.



#14 CARTER KINGSBURY G, 6-4, 225, RS-Fr.



#20 PAYTON SANDFORT G, 6-7, 215, So.



#22
PATRICK MCCAFFERY
F. 6-9. 210. RS-Jr.



#23 JOSH OGUNDELE C, 6-10, 275, Jr.



#24 KRIS MURRAY F, 6-8, 220, Jr.



#25 LUC LAKETA G, 6-5, 180, So.



#30 CONNOR MCCAFFERY G/F, 6-5, 215, Gr.



#44 RILEY MULVEY C, 6-11, 245, So.



FRAN McCAFFERY Head Coach



MATT GATENS Assistant Coach

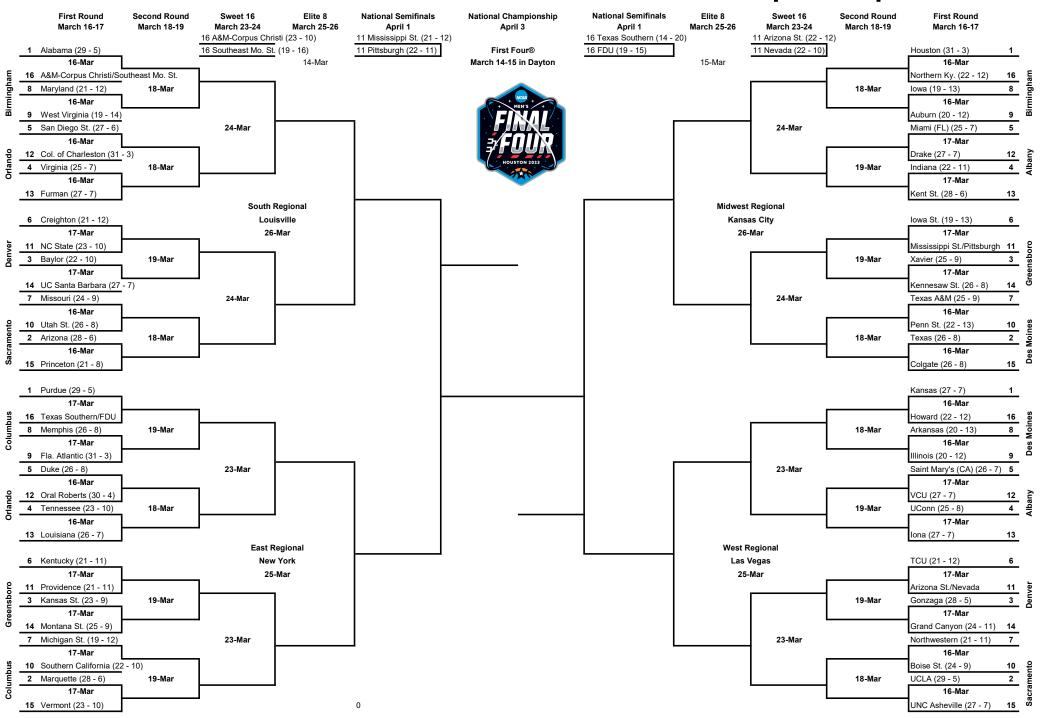


SHERMAN DILLARD Assistant Coach



COURTNEY ELDRIDGE Assistant Coach

2023 NCAA Division I Men's Basketball Championship



IOWA VS. AUBURN



DASONTE BOWEN

#5 • Guard 6-2 • 174 • Freshman Boston, Massachusetts **Brewster Academy (NH)**

SEASON HIGH	HS .
POINTS	12 vs. duke (12/7/22)
FGM	5 vs. duke (12/7/22)
FGA	7, 2x, last vs. duke (12/7/22)
3-PT FGM	2 vs. eastern illinois (12/21/22)
3-PT FGA	3 vs. eastern illinois (12/21/22)
FTM	6 vs. North Carolina A&T (11/11/22)
FTA	8 vs. North Carolina A&T (11/11/22)
REB	4 vs. wisconsin (12/11/22)
AST	4, 3x, last at penn state (1/1/23)
STL	2 vs. Bethune-Cookman (11/7/22)
BLK	1 vs. georgia tech (11/29/22)
MIN	20, 2x, last vs. wisconsin (12/11/22)

CAREER A	6110
POINTS	12 VS. DUKE (12/7/22)
FGM	5 VS. DUKE (12/7/22)
FGA	7, 2x, last vs. duke (12/7/22)
3-PT FGM	2 vs. eastern illinois (12/21/22)
3-PT FGA	3 vs. eastern illinois (12/21/22)
FTM	6 vs. North Carolina A&T (11/11/22)
FTA	8 vs. North Carolina A&T (11/11/22)
REB	4 vs. wisconsin (12/11/22)
AST	4, 3x, last at penn state (1/1/23)
STL	2 vs. Bethune-Cookman (11/7/22)
BLK	1 VS. GEORGIA TECH (11/29/22)
MIN	20, 2x, last vs. wisconsin (12/11/22)

				Tot	al	3-Point	ers	Free tl	nrows	Į.	Rebo	unds	5							
Opponent	Date	GS	MIN	FG-FGA	PCT	3FG-3FGA	PCT	FT-FTA	PCT	OFF	DEF	тот	AVG	PF	Α	то	BLK	STL	PTS	AVG
Bethune-Cookman	11/07/2022		16:33	3-7	.429	0-1	.000	0-0	.000	0	2	2	2.0	1	4	2	0	2	6	6.0
N.C. A&T	11/11/2022		17:53	0-2	.000	0-0	.000	6-8	.750	0	3	3	2.5	0	2	1	0	0	6	6.0
at Seton Hall	11/16/2022		03:04	0-1	.000	0-0	.000	0-0	.000	0	0	0	1.7	0	0	0	0	0	0	4.0
Omaha	11/21/2022		17:58	3-6	.500	0-1	.000	1-2	.500	0	1	1	1.5	3	3	2	0	1	7	4.8
vs Clemson	11/25/2022		11:36	3-3	1.000	1-1	1.000	2-2	1.000	0	0	0	1.2	2	0	2	0	0	9	5.6
vs TCU	11/26/2022		20:33	3-5	.600	0-0	.000	2-2	1.000	1	0	1	1.2	2	1	2	0	0	8	6.0
Georgia Tech	11/29/2022		06:04	1-1	1.000	0-0	.000	0-0	.000	0	0	0	1.0	0	2	0	1	0	2	5.4
vs Duke	12/06/2022		16:35	5-7	.714	0-0	.000	2-2	1.000	0	1	1	1.0	2	1	1	0	0	12	6.3
Iowa St.	12/08/2022		02:54	0-0	.000	0-0	.000	0-0	.000	0	1	1	1.0	0	1	2	0	0	0	5.6
Wisconsin	12/11/2022	*	20:12	1-3	.333	0-1	.000	0-0	.000	1	3	4	1.3	2	4	3	0	1	2	5.2
Southeast Mo. St.	12/17/2022		17:06	2-5	.400	1-2	.500	0-1	.000	1	1	2	1.4	3	1	0	0	0	5	5.2
Eastern III.	12/21/2022		13:15	2-4	.500	2-3	.667	2-4	.500	0	0	0	1.3	1	1	2	0	1	8	5.4
at Nebraska	12/29/2022		11:40	0-4	.000	0-2	.000	1-2	.500	1	0	1	1.2	1	0	0	0	0	1	5.1
at Penn St.	01/01/2023		11:27	0-0	.000	0-0	.000	2-2	1.000	1	0	1	1.2	1	4	0	0	0	2	4.9
Indiana	01/05/2023		10:14	1-4	.250	0-0	.000	0-0	.000	2	0	2	1.3	0	0	1	0	1	2	4.7
at Rutgers	01/08/2023		04:08	1-1	1.000	0-0	.000	0-0	.000	0	0	0	1.2	1	0	2	0	0	2	4.5
Michigan	01/12/2023		05:49	1-2	.500	0-0	.000	0-0	.000	0	0	0	1.1	2	0	0	0	0	2	4.4
Maryland	01/15/2023		06:44	1-2	.500	0-0	.000	0-0	.000	0	0	0	1.1	1	0	1	0	0	2	4.2
at Ohio St.	01/21/2023		08:33	0-0	.000	0-0	.000	0-0	.000	0	0	0	1.0	2	2	2	0	0	0	4.0
at Michigan St.	01/26/2023		03:37	0-1	.000	0-0	.000	1-2	.500	1	0	1	1.0	1	0	1	0	1	1	3.9
Illinois	02/04/2023		02:48	0-1	.000	0-0	.000	0-0	.000	1	1	2	1.0	0	0	0	0	0	0	3.7
at Purdue	02/09/2023		00:24	0-0	.000	0-0	.000	0-0	.000	0	0	0	1.0	0	0	0	0	0	0	3.5
Ohio St.	02/16/2023		00:51	0-0	.000	0-0	.000	0-1	.000	0	0	0	1.0	0	0	0	0	0	0	3.3
at Northwestern	02/19/2023		03:15	1-1	1.000	0-0	.000	0-0	.000	0	0	0	0.9	0	0	0	0	0	2	3.3
at Indiana	02/28/2023		02:45	0-0	.000	0-0	.000	0-0	.000	0	0	0	0.9	0	0	0	0	0	0	3.2
Totals		1	235:59	28-60	.467	4-11	.364	19-28	.679	9	13	22	0.9	25	26	24	1	7	79	3.2

3-PT PCT AVG PF-FO AST TO BLK STL PTS AVG YEAR G/GS FG-A PCT FT-A PCT REB 25/1 28-60 .467 4-11 .364 19-28 .679 22 79 Fresh. 0.9 25-0 26 24 1 7 3.2



SEASON HIGHS

CADEED MICHE

JOSH DIX

#4 • Guard 6-5 • 192 • Freshman Council Bluffs, Iowa **Council Bluffs HS**

POINTS	10 vs. michigan (1/12/23)
FGM	3, 3x, last vs. rutgers (1/29/23)
FGA	
3-PT FGM	3 vs. omaha (11/21/22)
3-PT FGA	5 vs. Bethune-Cookman (11/7/22)
FTM	
FTA	
REB	5 vs. se Missouri St (12/17/22)
AST	5, 2x, last vs. maryland (1/15/23)
STL	
BLK	

MIN......31 vs. michigan (1/12/23)

CAREER HIGHS		Michigan	ı ət.
		at Indian	ia
POINTS	10 vs. michigan (1/12/23)	Nebraska	a
	, , , ,	vs Ohio S	St.
	3, 3x, LAST VS. RUTGERS (1/29/23)	Totals	
FGA 8	S vs. Bethune-Cookman (11/7/22)		
3-PT FGM	3 vs. omaha (11/21/22)		
3-PT FGA 5	VS. BETHUNE-COOKMAN (11/7/22)		
FTM	2, 2x, last vs. michigan (1/12/23)		
FTA 2	, 4x, last vs. maryland (1/15/23)		
REB	5 vs. se Missouri St (12/17/22)		
AST 5,	2x, last vs. maryland (1/15/23))	CART	ern c
STL1	l, 7x, last at nebraska (12/29/22)	CARE	ERS
BLK	1, 3x, last vs. rutgers (1/29/23)	YEAR	G/GS
MIN	31 vs. michigan (1/12/23)	Fresh.	30/0

				Tot	:al	3-Point	ers	Free ti	hrows		Rebo	und	5							
Opponent	Date	GS	MIN	FG-FGA	PCT	3FG-3FGA	PCT	FT-FTA	PCT	OFF	DEF	тот	AVG	PF	Α	то	BLK	STL	PTS	AVG
Bethune-Cookman	11/07/2022		13:26	2-8	.250	0-5	.000	0-0	.000	0	1	1	1.0	0	1	0	0	1	4	4.0
N.C. A&T	11/11/2022		12:30	1-2	.500	1-1	1.000	0-0	.000	0	0	0	0.5	1	0	0	0	1	3	3.5
at Seton Hall	11/16/2022		00:29	0-0	.000	0-0	.000	0-0	.000	0	0	0	0.3	0	0	0	0	0	0	2.3
Omaha	11/21/2022		16:37	3-5	.600	3-4	.750	0-0	.000	0	1	1	0.5	1	1	2	0	0	9	4.0
vs TCU	11/26/2022		11:36	0-0	.000	0-0	.000	1-2	.500	0	0	0	0.4	0	0	0	0	1	1	3.4
vs Duke	12/06/2022		04:08	0-0	.000	0-0	.000	0-0	.000	0	1	1	0.5	0	0	0	0	0	0	2.8
Iowa St.	12/08/2022		10:18	1-1	1.000	0-0	.000	0-0	.000	1	0	1	0.6	0	0	0	0	0	2	2.7
Wisconsin	12/11/2022		15:15	0-1	.000	0-1	.000	0-0	.000	0	1	1	0.6	1	1	0	0	1	0	2.4
Southeast Mo. St.	12/17/2022		12:56	0-2	.000	0-1	.000	0-1	.000	0	5	5	1.1	1	1	0	0	1	0	2.1
Eastern III.	12/21/2022		11:22	0-2	.000	0-1	.000	0-0	.000	1	1	2	1.2	1	1	0	0	1	0	1.9
at Nebraska	12/29/2022		18:07	1-2	.500	1-1	1.000	2-2	1.000	0	0	0	1.1	0	1	0	1	1	5	2.2
at Penn St.	01/01/2023		02:37	0-1	.000	0-0	.000	0-0	.000	0	0	0	1.0	0	0	0	0	0	0	2.0
Indiana	01/05/2023		09:49	1-1	1.000	1-1	1.000	0-0	.000	1	1	2	1.1	1	1	1	0	0	3	2.1
at Rutgers	01/08/2023		01:54	0-0	.000	0-0	.000	0-0	.000	0	0	0	1.0	1	0	0	0	0	0	1.9
Michigan	01/12/2023		31:11	3-5	.600	2-3	.667	2-2	1.000	2	1	3	1.1	1	5	1	1	0	10	2.5
Maryland	01/15/2023		15:49	0-2	.000	0-1	.000	1-2	.500	0	2	2	1.2	0	5	0	0	0	1	2.4
at Ohio St.	01/21/2023		14:31	2-3	.667	2-3	.667	0-0	.000	0	1	1	1.2	1	1	1	0	0	6	2.6
at Michigan St.	01/26/2023		06:18	0-1	.000	0-1	.000	0-0	.000	0	1	1	1.2	1	0	0	0	0	0	2.4
Rutgers	01/29/2023		11:00	3-4	.750	2-3	.667	0-0	.000	0	0	0	1.1	1	1	1	1	0	8	2.7
Northwestern	01/31/2023		06:24	1-2	.500	0-0	.000	0-0	.000	0	0	0	1.1	0	1	0	0	0	2	2.7
Illinois	02/04/2023		06:08	1-2	.500	1-2	.500	0-0	.000	0	0	0	1.0	0	1	1	0	0	3	2.7
at Purdue	02/09/2023		06:22	0-1	.000	0-1	.000	0-0	.000	0	0	0	1.0	0	1	1	0	0	0	2.6
at Minnesota	02/12/2023		02:44	0-0	.000	0-0	.000	0-0	.000	0	0	0	0.9	0	0	0	0	0	0	2.5
Ohio St.	02/16/2023		04:22	0-1	.000	0-1	.000	0-0	.000	0	1	1	0.9	0	1	0	0	0	0	2.4
at Northwestern	02/19/2023		10:31	0-2	.000	0-2	.000	0-0	.000	2	2	4	1.0	0	2	1	0	0	0	2.3
at Wisconsin	02/22/2023		06:04	0-1	.000	0-1	.000	0-0	.000	0	1	1	1.0	1	1	0	0	0	0	2.2
Michigan St.	02/25/2023		07:13	0-1	.000	0-1	.000	0-0	.000	0	0	0	1.0	1	0	0	0	0	0	2.1
at Indiana	02/28/2023		04:13	1-1	1.000	1-1	1.000	0-0	.000	0	0	0	1.0	1	1	1	0	0	3	2.1
Nebraska	03/05/2023		02:53	0-0	.000	0-0	.000	0-0	.000	0	0	0	0.9	0	0	0	0	0	0	2.1
vs Ohio St.	03/09/2023		05:48	1-1	1.000	0-0	.000	0-0	.000	0	1	1	0.9	0	1	1	0	0	2	2.1
Totals		0	282:35	21-52	.404	14-35	.400	6-9	.667	7	21	28	0.9	14	28	11	3	7	62	2.1

 PCT
 REB
 AVG
 PF-FO
 AST
 TO
 BLK
 STL
 PTS
 AVG

 .667
 28
 0.9
 14-0
 28
 11
 3
 7
 62
 2.1
 YEAR G/GS FG-A PCT 3-PT PCT FT-A 21-52 .404 14-35 .400 6-9



IOWA VS. AUBURN



DANTE ELDRIDGE

#10 • Guard 5-9 • 170 • Junior North Liberty, Iowa Kirkwood CC

				Tot	al	3-Point	ers	Free th	rows	F	Rebo	unds	5							
Opponent	Date	GS	MIN	FG-FGA	PCT	3FG-3FGA	PCT	FT-FTA	PCT	OFF	DEF	тот	AVG	PF	A	то	BLK	STL	PTS	AVG
Bethune-Cookman	11/07/2022		02:57	0-0	.000	0-0	.000	0-0	.000	0	1	1	1.0	0	1	0	0	0	0	0.0
Omaha	11/21/2022		02:28	1-1	1.000	0-0	.000	0-0	.000	0	0	0	0.5	0	1	0	0	0	2	1.0
Southeast Mo. St.	12/17/2022		03:27	0-1	.000	0-1	.000	0-2	.000	0	0	0	0.3	0	0	0	0	0	0	0.7
Totals		0	08:52	1-2	.500	0-1	.000	0-2	.000	0	1	1	0.3	0	2	0	0	0	2	0.7

SEASON HIGHS
POINTS2 VS. OMAHA (11/21/22)
FGM1 vs. omaha (11/21/22)
FGA 1, 2x, last vs. se Missouri St (12/17/22)
3-PT FGM
3-PT FGA1 vs. se Missouri St (12/17/22)
FTM
FTA2 vs. se Missouri St (12/17/22)
REB 1 vs. Bethune-Cookman (11/7/22)
AST
STL
BLK
MIN 3, 2x, last vs. se Missouri St (12/17/22)

CAREER HIGHS
POINTS2 vs. omaha (11/21/22)
FGM1 vs. omaha (11/21/22)
FGA 1, 2x, last vs. se Missouri St (12/17/22)
3-PT FGM
3-PT FGA1 vs. se Missouri St (12/17/22)
FTM
FTA2 VS. SE MISSOURI ST (12/17/22)
REB 1 vs. Bethune-Cookman (11/7/22)
AST 1, 2x, last vs. omaha (11/21/22)
STL
BLK
MIN 3, 2x, last vs. se Missouri St (12/17/22)

CAREER STATISTICS

YEAR PCT FT-A PCT REB AVG PF-FO AST TO BLK STL PTS AVG G/GS FG-A PCT 3-PT Fresh. 3/0 1-2 .500 0-1 .000 0-2 .000 1 0-0



CARTER KINGSBURY

#14 • Guard 6-4 · 225 · RS-Fr. Ponca, Nebraska **Brewster Academy (NH)**

		Total		3-Pointers		Free th	s Rebounds													
Opponent	Date	GS	MIN	FG-FGA	PCT	3FG-3FGA	PCT	FT-FTA	PCT	OFF	DEF	тот	AVG	PF	Α	то	BLK	STL	PTS	AVG
Bethune-Cookman	11/07/2022		02:57	0-0	.000	0-0	.000	0-0	.000	0	2	2	2.0	0	0	1	0	0	0	0.0
N.C. A&T	11/11/2022		04:22	1-3	.333	1-1	1.000	1-2	.500	1	0	1	1.5	0	0	0	0	0	4	2.0
Omaha	11/21/2022		02:28	0-0	.000	0-0	.000	0-0	.000	0	2	2	1.7	0	1	0	0	1	0	1.3
Wisconsin	12/11/2022		09:54	1-1	1.000	1-1	1.000	0-0	.000	0	1	1	1.5	0	1	0	0	0	3	1.8
Southeast Mo. St.	12/17/2022		06:09	0-1	.000	0-0	.000	0-0	.000	0	0	0	1.2	0	0	0	0	0	0	1.4
at Nebraska	12/29/2022		01:14	0-0	.000	0-0	.000	0-0	.000	0	0	0	1.0	0	0	0	0	0	0	1.2
at Rutgers	01/08/2023		03:01	0-0	.000	0-0	.000	0-0	.000	0	0	0	0.9	0	1	0	0	0	0	1.0
at Indiana	02/28/2023		01:23	0-0	.000	0-0	.000	0-0	.000	0	0	0	0.8	0	1	0	0	0	0	0.9
Totals		0	31:28	2-5	.400	2-2	1.000	1-2	.500	1	5	6	0.8	0	4	1	0	1	7	0.9

POINTS	4 vs. North Carolina A&T (11/11/22)
FGM	1, 2x, last vs. wisconsin (12/11/22)
FGA	3 vs. North Carolina A&T (11/11/22)
3-PT FGM	1, 2x, last vs. wisconsin (12/11/22)
3-PT FGA	1, 2x, last vs. wisconsin (12/11/22)
FTM	1 vs. North Carolina A&T (11/11/22)
FTA	2 vs. North Carolina A&T (11/11/22)
REB	
AST	1, 4x, last at indiana (2/28/23)
STL	1 vs. Omaha (11/21/22)
BLK	
MIN	10 vs. wisconsin (12/11/22)

CAREER H	IGHS
POINTS	4 vs. North Carolina A&T (11/11/22)
FGM	
FGA	3 vs. North Carolina A&T (11/11/22)
3-PT FGM	
3-PT FGA	
FTM	1 vs. North Carolina A&T (11/11/22)
FTA	2 vs. North Carolina A&T (11/11/22)
REB	2, 2x, last vs.omaha (11/21/22)
AST	
STL	1 vs. Omaha (11/21/22)
BLK	
MIN	10 vs. wisconsin (12/11/22)

CARI	ER ST	ATIST	ICS													
YEAR	G/GS	FG-A	PCT	3-PT	PCT	FT-A	PCT	REB	AVG	PF-FO	AST	то	BLK	STL	PTS	AVG
Fresh.	8/0	2-5	.400	2-2	1.000	1-2	.500	6	0.8	0-0	4	1	0	1	7	0.9



OWA VS. AUBURN



LUC LAKETA

#25 • Guard 6-5 • 180 • Sophomore Concord, Michigan **Hanover Horton HS**

-			Tot	al	3-Point	Free th	Rebounds													
Opponent	Date	GS	MIN	FG-FGA	PCT	3FG-3FGA	PCT	FT-FTA	PCT	OFF	DEF	тот	AVG	PF	Αī	го Е	3LK	STL	PTS	AVG
Bethune-Cookman	11/07/2022		02:57	0-1	.000	0-1	.000	1-2	.500	0	0	0	0.0	0	0	0	0	0	1	1.0
N.C. A&T	11/11/2022		01:32	0-0	.000	0-0	.000	0-0	.000	0	1	1	0.5	1	0	0	0	0	0	0.5
Omaha	11/21/2022		01:15	0-1	.000	0-1	.000	0-0	.000	0	1	1	0.7	0	0	0	0	0	0	0.3
Southeast Mo. St.	12/17/2022		04:20	1-1	1.000	1-1	1.000	0-0	.000	1	1	2	1.0	1	0	0	0	0	3	1.0
Totals		0	10:04	1-3	.333	1-3	.333	1-2	.500	1	3	4	1.0	2	0	0	0	0	4	1.0

SEASON HIGHS POINTS...... 3 vs. se Missouri St (12/17/22) FGM......1 vs. se Missouri St (12/17/22) FGA 1, 3x, LAST VS. SE MISSOURI ST (12/17/22) 3-PT FGM......1 vs. se Missouri St (12/17/22) FTM 1 vs. Bethune-Cookman (11/7/22) FTA...... 2 vs. Bethune-Cookman (11/7/22) REB2 vs. se Missouri St (12/17/22)

MIN......4 vs. se Missouri St (12/17/22)

CAREER HIGHS
POINTS 3, 4x, LAST VS. SE MISSOURI ST (12/17/22)
FGM 1, 4x, last vs. se Missouri St (12/17/22)
FGA 1, 9x, last vs. se Missouri St (12/17/22)
3-PT FGM 1, 4x, LAST VS. SE MISSOURI ST (12/17/22)
3-PT FGA 1, 8x, last vs. se Missouri St (12/17/22)
FTM 1 vs. Bethune-Cookman (11/7/22)
FTA 2 vs. Bethune-Cookman (11/7/22)
REB2 VS. SE MISSOURI ST (12/17/22)
AST1 vs. SE Louisiana (12/21/21)
STL1, 2x, last vs. Michigan State (2/22/22)
BLK
MIN 6 vs. Western Michigan (11/22/21)

CARE	CAREER STATISTICS															
YEAR	G/GS	FG-A	PCT	3-PT	PCT	FT-A	PCT	REB	AVG	PF-FO	AST	то	BLK	STL	PTS	AVG
Fresh.	12/0	3-6	.500	3-5	.600	0-0	.000	2	0.2	1-0	1	3	0	2	9	0.8
Soph.	4/0	1-3	.333	1-3	.333	1-2	.500	4	1.0	2-0	0	0	0	0	4	1.0
TOTALS	16/0	4-9	.444	4-8	.500	1-2	.500	6	0.4	3-0	1	3	0	2	13	0.8



CONNOR MCCAFFERY

#30 • Guard/Forward 6-6 • 215 • Sixth Year Iowa City, Iowa **West HS**

SEASON H	IGHS
POINTS	17 vs. wisconsin (12/11/22)
FGM	6 vs. wisconsin (12/11/22)
FGA	14 vs. wisconsin (12/11/22)
3-PT FGM	3, 2x, last vs. michigan state (2/25/23)
3-PT FGA	8 vs. wisconsin (12/11/22)
FTM	8 vs. iowa state (12/8/22)
FTA	8 vs. iowa state (12/8/22)
REB	
AST	
STL	3, 6x, last vs. nebraska (3/5/23)
BLK	
MIN	41 vs. wisconsin (12/11/22)

CAREER HIGHS	
POINTS	19 vs. Connecticut (11/16/18)
FGM	6 AT MICHIGAN STATE (2/13/21)
FGA	14 vs. wisconsin (12/11/22)
3-PT FGM	5 vs. Northwestern (2/28/22)
3-PT FGA	9 vs. Northwestern (2/28/22)
FTM	9 vs. Connecticut (11/16/18)
FTA	11 vs. Connecticut (11/16/18)
REB	13 vs. Michigan (1/17/20)
AST	13 vs. ohio state (2/16/23)
STL	3, 14x, last vs. nebraska (3/5/23)
BLK	. 1, 8x, last vs. Illinois (3/13/21)
MIN	41 vs. wisconsin (12/11/22)

	Total 3-Pointers		Free throws Rebounds																	
Opponent	Date	GS	MIN	FG-FGA	PCT	3FG-3FGA	PCT	FT-FTA	PCT	OFF	DEF	TOT	AVG	PF	Α	то	BLK	STL	PTS	AVG
Bethune-Cookman	11/07/2022		16:20	2-3	.667	2-3	.667	0-0	.000	0	0	0	0.0	4	1	1	0	1	6	6.0
N.C. A&T	11/11/2022		15:58	2-5	.400	1-2	.500	0-0	.000	3	0	3	1.5	1	3	0	0	1	5	5.5
at Seton Hall	11/16/2022		23:10	1-1	1.000	1-1	1.000	2-2	1.000	0	3	3	2.0	1	0	2	0	2	5	5.3
Omaha	11/21/2022		23:29	4-5	.800	2-3	.667	2-2	1.000	0	2	2	2.0	1	4	3	0	1	12	7.0
vs Clemson	11/25/2022		16:48	0-0	.000	0-0	.000	0-0	.000	2	4	6	2.8	3	1	1	0	0	0	5.6
vs TCU	11/26/2022		21:59	0-3	.000	0-2	.000	0-0	.000	0	1	1	2.5	1	2	0	0	2	0	4.7
Georgia Tech	11/29/2022		30:39	3-4	.750	3-4	.750	1-2	.500	4	6	10	3.6	2	3	0	0	1	10	5.4
vs Duke	12/06/2022		23:29	1-2	.500	0-1	.000	2-2	1.000	0	1	1	3.3	4	1	0	0	1	4	5.3
Iowa St.	12/08/2022	*	35:42	2-7	.286	2-7	.286	8-8	1.000	0	3	3	3.2	2	4	0	0	2	14	6.2
Wisconsin	12/11/2022	*	41:29	6-14	.429	2-8	.250	3-3	1.000	2	8	10	3.9	2	5	3	0	3	17	7.3
Southeast Mo. St.	12/17/2022	*	24:40	2-4	.500	0-2	.000	5-5	1.000	1	4	5	4.0	2	3	1	0	1	9	7.5
at Nebraska	12/29/2022		25:16	2-8	.250	1-6	.167	0-0	.000	0	4	4	4.0	4	2	0	0	3	5	7.3
at Penn St.	01/01/2023		25:44	3-6	.500	2-3	.667	0-1	.000	0	3	3	3.9	4	2	2	0	0	8	7.3
Indiana	01/05/2023	*	36:00	4-9	.444	2-6	.333	6-6	1.000	0	2	2	3.8	2	3	1	0	1	16	7.9
at Rutgers	01/08/2023	*	31:36	2-6	.333	2-6	.333	0-0	.000	0	0	0	3.5	2	8	1	0	1	6	7.8
Michigan	01/12/2023	*	36:59	1-3	.333	1-3	.333	0-0	.000	0	3	3	3.5	3	3	0	0	1	3	7.5
Maryland	01/15/2023	*	39:51	4-5	.800	2-3	.667	2-2	1.000	0	2	2	3.4	4	4	2	0	3	12	7.8
at Ohio St.	01/21/2023	*	27:32	2-7	.286	2-5	.400	0-0	.000	0	2	2	3.3	4	2	0	0	1	6	7.7
at Michigan St.	01/26/2023	*	37:36	2-5	.400	1-4	.250	0-0	.000	2	6	8	3.6	3	2	1	0	2	5	7.5
Rutgers	01/29/2023	*	35:39	3-8	.375	2-6	.333	3-3	1.000	1	2	3	3.6	2	6	0	0	1	11	7.7
Northwestern	01/31/2023	*	36:35	3-6	.500	2-4	.500	3-4	.750	0	3	3	3.5	2	3	0	0	1	11	7.9
Illinois	02/04/2023	*	28:42	0-4	.000	0-3	.000	0-0	.000	0	1	1	3.4	4	2	0	0	0	0	7.5
at Purdue	02/09/2023	*	30:58	1-6	.167	1-4	.250	0-0	.000	1	2	3	3.4	1	8	1	0	3	3	7.3
at Minnesota	02/12/2023	*	32:29	1-4	.250	1-1	1.000	0-0	.000	2	8	10	3.7	3	4	1	0	3	3	7.1
Ohio St.	02/16/2023	*	35:13	2-4	.500	1-3	.333	2-2	1.000	0	6	6	3.8	2	13	0	0	2	7	7.1
at Northwestern	02/19/2023	*	32:46	1-4	.250	0-3	.000	0-0	.000	1	3	4	3.8	3	5	0	0	1	2	6.9
at Wisconsin	02/22/2023	*	34:45	1-6	.167	0-5	.000	0-0	.000	4	4	8	3.9	3	1	3	0	1	2	6.7
Michigan St.	02/25/2023	*	36:38	3-9	.333	3-7	.429	1-3	.333	0	3	3	3.9	5	6	1	0	0	10	6.9
at Indiana	02/28/2023	*	30:55	0-1	.000	0-1	.000	0-1	.000	1	4	5	3.9	3	3	2	0	0	0	6.6
Nebraska	03/05/2023	*	36:20	1-5	.200	1-4	.250	5-6	.833	2	6	8	4.1	4	9	1	0	3	8	6.7
vs Ohio St.	03/09/2023	*	30:03	0-2	.000	0-2	.000	0-0	.000	0	1	1	4.0	3	1	2	0	0	0	6.5
Totals		21	935:17	59-156	.378	37-112	.330	45-52	.865	26	97	123	4.0	84	114	29	0	42	200	6.5

CARE	CAREER STATISTICS															
YEAR	G/GS	FG-A	PCT	3-PT	PCT	FT-A	PCT	REB	AVG	PF-FO	AST	то	BLK	STL	PTS	AVG
Fresh.	4/0	2-3	.667	1-2	.500	3-4	.750	4	1.0	2-0	7	4	0	2	8	2.0
RS-Fr.	34/0	35-97	.361	6-29	.207	73-97	.753	49	1.4	61-0	102	43	3	23	149	4.4
Soph.	31/31	55-160	.344	33-97	.340	50-64	.781	124	4.0	80-2	124	27	3	35	193	6.2
Junior	31/31	33-102	.324	18-65	.277	17-29	.586	97	3.1	81-1	112	30	2	19	101	3.3
Senior	34/4	25-72	.347	22-65	.338	13-18	.722	85	2.5	53-1	65	13	0	17	85	2.5
Sixth Yr	31/21	59-156	.378	37-112	.330	45-52	.865	123	4.0	84-1	114	29	0	42	200	6.5
TOTALS	165/87	209-590	.354	117-37	0 .316	201-264	.761	482	2.9	361-5	524	146	8	138	736	4.5



IOWA VS. AUBURN



PATRICK MCCAFFERY

#22 • Forward 6-9 • 210 • Junior Iowa City, Iowa West HS

SEASON HIGHS

POINTS	24 vs. wisconsin (12/11/22)
FGM	
FGA	16 vs. wisconsin (12/11/22)
3-PT FGM	6 vs. nebraska (3/5/23)
3-PT FGA	10 vs. nebraska (3/5/23)
FTM	7 vs. Омана (11/21/22)
FTA	9 vs. eastern illinois (12/21/22)
REB	13 vs. eastern illinois (12/21/22)
AST	4 vs. eastern illinois (12/21/22)
STL	5 AT PURDUE (2/9/23)
BLK	
MIN	33, 2x, last vs. eastern illinois (12/21/22)

POINTS	24 vs. wisconsin (12/11/22)
FGM	8, 4x, LAST VS. WISCONSIN (12/11/22)
FGA	17 vs. Richmond (3/17/22)
3-PT FGM	6 vs. nebraska (3/5/23)
3-PT FGA	10 vs. nebraska (3/5/23)
FTM	7, 2x, last vs. Omaha (11/21/22)
FTA	10 AT PURDUE (12/3/21)
REB	13 vs. eastern illinois (12/21/22)
AST	4, 4x, last vs. eastern illinois (12/21/22)
STL	5 AT PURDUE (2/9/23)
BLK	2, 4x, last vs. Penn State (1/22/22)
MIN	37 AT PENN STATE (1/31/22)

		Total		3-Point	ers	Free th	irows		Rebo	unds	5									
Opponent	Date	GS	MIN	FG-FGA	PCT	3FG-3FGA	PCT	FT-FTA	PCT	OFF	DEF	тот	AVG	PF	Α	то	BLK	STL	PTS	AVG
Bethune-Cookman	11/07/2022	*	21:41	3-7	.429	3-5	.600	3-6	.500	0	6	6	6.0	1	1	1	0	1	12	12.0
N.C. A&T	11/11/2022	*	25:39	8-15	.533	2-4	.500	3-3	1.000	0	5	5	5.5	0	2	1	0	1	21	16.5
at Seton Hall	11/16/2022	*	21:16	3-8	.375	1-2	.500	4-5	.800	2	3	5	5.3	2	1	2	0	1	11	14.7
Omaha	11/21/2022	*	26:50	4-8	.500	1-3	.333	7-7	1.000	0	5	5	5.3	1	3	1	0	3	16	15.0
vs Clemson	11/25/2022	*	31:26	7-14	.500	1-6	.167	6-7	.857	3	2	5	5.2	0	1	1	1	0	21	16.2
vs TCU	11/26/2022	*	16:25	0-5	.000	0-3	.000	0-0	.000	0	0	0	4.3	1	0	1	0	0	0	13.5
Georgia Tech	11/29/2022	*	26:10	2-8	.250	1-5	.200	4-5	.800	0	3	3	4.1	0	0	1	1	0	9	12.9
vs Duke	12/06/2022	*	21:41	4-8	.500	1-3	.333	3-4	.750	0	4	4	4.1	1	1	3	0	0	12	12.8
Iowa St.	12/08/2022	*	27:59	5-8	.625	3-5	.600	0-0	.000	0	1	1	3.8	1	1	2	0	0	13	12.8
Wisconsin	12/11/2022	*	33:12	8-16	.500	3-8	.375	5-6	.833	2	5	7	4.1	1	0	1	1	1	24	13.9
Southeast Mo. St.	12/17/2022	*	26:21	7-14	.500	3-5	.600	3-3	1.000	2	6	8	4.5	1	1	0	0	1	20	14.5
Eastern III.	12/21/2022	*	32:37	3-15	.200	0-7	.000	6-9	.667	6	7	13	5.2	2	4	0	0	0	12	14.3
at Nebraska	12/29/2022	*	28:17	1-9	.111	1-4	.250	0-0	.000	0	3	3	5.0	0	2	0	0	1	3	13.4
at Penn St.	01/01/2023	*	25:37	1-6	.167	1-4	.250	2-2	1.000	0	2	2	4.8	0	1	0	1	1	5	12.8
Rutgers	01/29/2023		13:03	3-5	.600	3-3	1.000	0-0	.000	1	1	2	4.6	0	2	2	1	1	9	12.5
Northwestern	01/31/2023		09:09	0-0	.000	0-0	.000	1-2	.500	0	0	0	4.3	1	0	1	0	0	1	11.8
Illinois	02/04/2023		13:48	1-4	.250	0-0	.000	1-2	.500	0	0	0	4.1	2	1	0	0	0	3	11.3
at Purdue	02/09/2023		19:57	4-6	.667	1-1	1.000	0-1	.000	1	1	2	3.9	1	2	2	2	5	9	11.2
at Minnesota	02/12/2023		16:32	3-8	.375	0-2	.000	0-0	.000	0	2	2	3.8	0	0	0	1	1	6	10.9
Ohio St.	02/16/2023		20:42	3-8	.375	1-5	.200	2-2	1.000	3	2	5	3.9	0	1	0	0	1	9	10.8
at Northwestern	02/19/2023		16:57	1-5	.200	1-4	.250	1-2	.500	0	3	3	3.9	3	0	2	0	0	4	10.5
at Wisconsin	02/22/2023		18:19	0-3	.000	0-3	.000	0-0	.000	0	0	0	3.7	1	1	0	1	0	0	10.0
Michigan St.	02/25/2023		23:13	3-7	.429	1-4	.250	0-0	.000	1	3	4	3.7	2	1	1	0	1	7	9.9
at Indiana	02/28/2023		15:38	1-2	.500	0-1	.000	0-0	.000	0	0	0	3.5	0	0	2	0	1	2	9.5
Nebraska	03/05/2023		25:20	7-14	.500	6-10	.600	3-4	.750	2	2	4	3.6	1	0	2	0	2	23	10.1
vs Ohio St.	03/09/2023		21:46	4-8	.500	1-4	.250	0-0	.000	1	2	3	3.5	0	0	0	0	0	9	10.0
Totals		14	579:36	86-211	.408	35-101	.347	54-70	.771	24	68	92	3.5	22	26	26	9	22	261	10.0

CAREER STATISTICS

YEAR	G/GS	FG-A	PCT	3-PT	PCT	FT-A	PCT	REB	AVG	PF-FO	AST	то	BLK	STL	PTS	AVG
Fresh.	2/0	3-10	.300	0-4	.000	0-0	.000	5	2.5	2-0	1	0	0	1	6	3.0
RS-Fresh	. 31/0	60-137	.438	13-43	.302	29-41	.707	83	2.7	20-0	28	13	12	11	162	5.2
Soph.	32/32	124-294	.422	33-100	.330	55-77	.714	114	3.6	23-0	50	21	15	19	336	10.5
Junior	26/14	86-211	.408	35-101	.347	54-70	.771	92	3.5	22-0	26	26	9	22	261	10.0
TOTALS	91/46	273-652	.419	81-248	.327	138-188	.734	294	3.2	67-0	105	60	36	53	765	8.4



RILEY MULVEY

#44 • Forward 6-11 • 245 • Sophomore Rotterdam, New York St. Thomas More

SEASON HIGHS

POINTS	4, 2x, last vs. michigan (1/12/23)
FGM	
FGA	5 vs. North Carolina A&T (11/11/22)
3-PT FGM	
3-PT FGA	1 vs. North Carolina A&T (11/11/22)
FTM	1 vs. se Missoouri St (12/17/22)
FTA	2 vs. se Missouri St (12/17/22)
REB	2 vs. North Carolina A&T (11/11/22)
AST	1, 3x, last vs. se Missouri St (12/17/22)
STL	1 vs. michigan (1/12/23)
BLK	1, 5x, last at indiana (2/28/23)
MIN	13 VS MICHIGAN (1/12/23)

POINTS		
FGM	3 vs. Western Michigan (11/22/21)	
FGA	5, 2x, last vs. North Carolina A&T (11/11/22)	
3-PT FGM		
3-PT FGA	1, 3x, last vs. North Carolina A&T (11/11/22)	
FTM	2, 2x, last vs. Western Michigan (11/22/21)	
FTA	2, 2x, last vs. Western Michigan (11/22/21)	
REB	5 vs. Alabama State (11/18/21)	ı
AST		`
STL	1 vs. michigan (1/12/23)	F
BLK	3 vs. Northwestern (3/10/22)	9
MIN	13, 2x, last vs. michigan (1/12/23)	1

				Total		3-Pointers		Free th	rows		Rebo	und	5							
Opponent	Date	GS	MIN	FG-FGA	PCT	3FG-3FGA	PCT	FT-FTA	PCT	OFF	DEF	тот	AVG	PF	Α	то	BLK	STL	PTS	AVG
Bethune-Cookman	11/07/2022		02:57	0-0	.000	0-0	.000	0-0	.000	0	0	0	0.0	0	0	0	1	0	0	0.0
N.C. A&T	11/11/2022		08:51	2-5	.400	0-1	.000	0-0	.000	1	1	2	1.0	0	0	0	1	0	4	2.0
Omaha	11/21/2022		05:27	0-1	.000	0-0	.000	0-0	.000	0	0	0	0.7	0	1	0	0	0	0	1.3
vs TCU	11/26/2022		02:41	0-0	.000	0-0	.000	0-0	.000	0	1	1	0.8	0	0	0	0	0	0	1.0
Southeast Mo. St.	12/17/2022		06:53	0-1	.000	0-0	.000	1-2	.500	1	3	4	1.4	0	1	1	1	0	1	1.0
Indiana	01/05/2023		01:13	0-0	.000	0-0	.000	0-0	.000	1	0	1	1.3	0	0	0	0	0	0	0.8
Michigan	01/12/2023		12:58	2-2	1.000	0-0	.000	0-0	.000	1	1	2	1.4	1	0	0	0	1	4	1.3
Maryland	01/15/2023		01:36	0-0	.000	0-0	.000	0-0	.000	0	0	0	1.3	0	0	0	0	0	0	1.1
at Ohio St.	01/21/2023		05:12	1-1	1.000	0-0	.000	0-0	.000	1	0	1	1.2	1	0	0	1	0	2	1.2
Rutgers	01/29/2023		00:10	0-0	.000	0-0	.000	0-0	.000	0	0	0	1.1	0	0	0	0	0	0	1.1
Illinois	02/04/2023		00:32	0-0	.000	0-0	.000	0-0	.000	0	0	0	1.0	0	0	0	0	0	0	1.0
at Indiana	02/28/2023		01:15	0-0	.000	0-0	.000	0-0	.000	0	0	0	0.9	0	0	0	1	0	0	0.9
Totals		0	49:45	5-10	.500	0-1	.000	1-2	.500	5	6	11	0.9	2	2	1	5	1	11	0.9

CAREER STATISTICS

YEAR	G/GS	FG-A	PCT	3-PT	PCT	FT-A	PCT	REB	AVG	PF-FO	AST	то	BLK	STL	PTS	AVG
Fresh.	17/0	6-12	.500	0-2	.000	4-4	1.000	15	0.9	12-0	2	4	5	0	16	0.9
Soph.	12/0	5-10	.500	0-1	.000	1-2	.500	11	0.9	2-0	2	1	5	1	11	0.9
TOTALS	29/0	11-22	.500	0-3	.000	5-6	.833	26	0.9	14-0	4	5	10	1	27	0.9





WA VS. AUBURN



KRIS MURRAY

#24 • Forward 6-8 • 220 • Junior Cedar Rapids, Iowa Prairie HS

SEASON HI	GHS
POINTS	32 AT PENN STATE (1/1/23)
FGM	13 vs. Omaha (11/21/22)
FGA	27 AT MINNESOTA (2/12/23)
3-PT FGM	5 at indiana (2/28/23)
3-PT FGA	13, 2x, vs. nebraska (3/5/23)
FTM	7, 2x, last vs. illinois (2/4/23)
FTA	9, 2x, last vs. illinois (2/4/23)
REB	20 vs. georgia tech (11/29/22)
AST	5 vs. ohio state (3/9/23)
STL	3, 2x, last vs. michigan state (2/25/23)

BLK......3, 3x, last vs. rutgers (1/29/23) MIN......45 vs. michigan (1/12/23)

CAREER HI	GH5
POINTS	32 AT PENN STATE (1/1/23)
FGM	13 vs. Omaha (11/21/22)
FGA	22 VS. MICHIGAN (1/12/23)
3-PT FGM	5 at indiana (2/28/23)
3-PT FGA	13, 2x, vs. nebraska (3/5/23)
FTM	9 vs. purdue (1/27/22)
FTA	9, 3x, last vs. illinois (2/4/23)
REB	20 vs. georgia tech (11/29/22)
AST	5 vs. ohio state (3/9/23)
STL	3, 3x, last vs. michigan state (2/25/23)
BLK	3, 4x, LAST VS. RUTGERS (1/29/23)
MIN	45 vs. michigan (1/12/23)

			Total		3-Pointe			rows		Rebo	unds	;								
Opponent	Date	GS	MIN	FG-FGA	PCT	3FG-3FGA	PCT	FT-FTA	PCT	OFF	DEF	тот	AVG	PF	Α	то	BLK	STL	PTS	AVG
Bethune-Cookman	11/07/2022	*	22:41	5-8	.625	1-4	.250	3-3	1.000	2	4	6	6.0	3	2	4	1	1	14	14.0
N.C. A&T	11/11/2022	*	23:20	7-11	.636	3-5	.600	5-5	1.000	2	6	8	7.0	1	2	1	0	0	22	18.0
at Seton Hall	11/16/2022	*	36:38	10-20	.500	3-8	.375	6-6	1.000	4	7	11	8.3	3	1	0	1	0	29	21.7
Omaha	11/21/2022	*	29:07	13-17	.765	4-6	.667	0-0	.000	3	4	7	8.0	2	1	0	2	0	30	23.8
vs Clemson	11/25/2022	*	35:22	4-17	.235	0-5	.000	2-2	1.000	4	8	12	8.8	2	0	0	0	1	10	21.0
vs TCU	11/26/2022	*	29:27	4-14	.286	2-6	.333	1-2	.500	2	8	10	9.0	2	1	3	1	1	11	19.3
Georgia Tech	11/29/2022	*	38:34	11-18	.611	4-8	.500	5-8	.625	8	12	20	10.6	1	4	2	2	0	31	21.0
vs Duke	12/06/2022	*	36:20	3-9	.333	0-3	.000	2-4	.500	3	4	7	10.1	1	3	0	0	0	8	19.4
at Nebraska	12/29/2022	*	35:42	6-15	.400	3-8	.375	2-2	1.000	4	4	8	9.9	1	2	2	3	1	17	19.1
at Penn St.	01/01/2023	*	40:00	12-20	.600	3-9	.333	5-8	.625	4	5	9	9.8	3	3	1	1	0	32	20.4
Indiana	01/05/2023	*	40:00	11-18	.611	3-6	.500	5-7	.714	4	6	10	9.8	4	0	1	1	2	30	21.3
at Rutgers	01/08/2023	*	34:11	7-11	.636	3-7	.429	0-1	.000	2	5	7	9.6	2	0	2	1	2	17	20.9
Michigan	01/12/2023	*	45:00	10-22	.455	4-13	.308	3-4	.750	0	8	8	9.5	2	3	2	3	1	27	21.4
Maryland	01/15/2023	*	27:47	8-15	.533	1-4	.250	2-2	1.000	2	1	3	9.0	2	1	1	2	1	19	21.2
at Ohio St.	01/21/2023	*	35:23	9-19	.474	4-9	.444	0-0	.000	2	5	7	8.9	2	4	2	0	0	22	21.3
at Michigan St.	01/26/2023	*	37:55	5-13	.385	0-5	.000	1-3	.333	1	7	8	8.8	3	2	2	0	2	11	20.6
Rutgers	01/29/2023	*	35:33	8-16	.500	1-4	.250	7-9	.778	2	4	6	8.6	2	1	2	3	2	24	20.8
Northwestern	01/31/2023	*	36:11	5-11	.455	2-7	.286	4-5	.800	1	7	8	8.6	3	2	4	2	0	16	20.6
Illinois	02/04/2023	*	35:48	5-11	.455	2-6	.333	7-9	.778	2	5	7	8.5	4	3	0	0	2	19	20.5
at Purdue	02/09/2023	*	36:00	10-16	.625	1-4	.250	3-3	1.000	1	1	2	8.2	1	1	3	0	0	24	20.7
at Minnesota	02/12/2023	*	37:44	12-27	.444	3-5	.600	1-2	.500	7	7	14	8.5	2	2	2	2	3	28	21.0
Ohio St.	02/16/2023	*	38:35	8-13	.615	3-6	.500	1-2	.500	3	2	5	8.3	2	1	3	2	2	20	21.0
at Northwestern	02/19/2023	*	34:49	5-13	.385	0-6	.000	4-5	.800	1	4	5	8.2	0	1	2	0	1	14	20.7
at Wisconsin	02/22/2023	*	26:37	2-10	.200	1-5	.200	0-0	.000	2	3	5	8.0	4	1	0	1	1	5	20.0
Michigan St.	02/25/2023	*	38:30	8-19	.421	2-8	.250	8-11	.727	3	5	8	8.0	3	4	1	1	3	26	20.2
at Indiana	02/28/2023	*	31:48	9-16	.563	5-8	.625	3-5	.600	3	4	7	8.0	3	3	0	2	0	26	20.5
Nebraska	03/05/2023	*	37:08	8-22	.364	3-13	.231	3-5	.600	4	3	7	8.0	1	4	2	0	2	22	20.5
vs Ohio St.	03/09/2023	*	38:16	7-17	.412	2-8	.250	1-1	1.000	1	5	6	7.9	1	5	1	2	0	17	20.4
Totals		28	974:25	212-438	.484	63-186	.339	84-114	.737	77	144	221	7.9	60	57	43	33	28	571	20.4

CARE	CAREER STATISTICS															
YEAR	G/GS	FG-A	PCT	3-PT	PCT	FT-A	PCT	REB	AVG	PF-FO	AST	то	BLK	STL	PTS	AVG
Fresh.	13/0	3-13	.231	0-5	.000	2-2	1.000	8	0.6	3-0	1	2	1	1	8	0.6
Soph.	35/1	124-259	.479	43-111	.387	49-76	.645	149	4.3	87-2	37	27	31	29	340	9.7
Junior	28/28	212-438	.484	63-186	.339	84-114	.737	221	7.9	60-0	57	43	33	28	571	20.4
TOTALS	76/29	339-710	.477	106-30	2 .351	135-192	.703	378	5.0	150-2	95	72	65	58	919	12.1



JOSH OGUNDELE

#23 • Center 6-10 • 275 • Junior London, England Worcester Academy (MA)

SEASON HIGH	HS .
POINTS	6 vs. North Carolina A&T (11/11/22)
FGM	3 vs. North Carolina A&T (11/11/22)
FGA	3 vs. North Carolina A&T (11/11/22)
3-PT FGM	
3-PT FGA	
FTM	1 vs. Omaha (11/21/22)
FTA	3 vs. North Carolina A&T (11/11/22)
REB	5 vs. North Carolina A&T (11/11/22)
AST	
STL	3 vs. Bethune-Cookman (11/7/22)
BLK	1, 4x, last at indiana (2/28/23)
MIN	11, 2x, LAST VS. TCU (11/26/22)

CAREER HIGHS	ı
OINTS7 AT PURDUE (12/3/21)
GM3, 2x, last vs. North Carolina A&T (11/11/22)
GA5 vs. Northwestern (3/10/22)
-PT FGM	-
-PT FGA	-
TM1, 5x, last vs. Omaha (11/21/22)
TA3, 3x, last vs. North Carolina A&T (11/11/22)
EB 5, 2x, last vs. Northwestern (3/10/22)
ST)
TL3 vs. Bethune-Cookman (11/7/22)
LK 2 vs. Illinois (12/6/21)

MIN......16 AT PURDUE (12/3/21)

			Total		3-Pointers		Free throws		ws Rebounds											
Opponent	Date	GS	MIN	FG-FGA	PCT	3FG-3FGA	PCT	FT-FTA	PCT	OFF	DEF	тот	AVG	PF	Α	то	BLK	STL	PTS	AVG
Bethune-Cookman	11/07/2022		11:21	1-2	.500	0-0	.000	0-0	.000	3	0	3	3.0	0	1	1	0	3	2	2.0
N.C. A&T	11/11/2022		08:28	3-3	1.000	0-0	.000	0-3	.000	2	3	5	4.0	1	1	1	0	1	6	4.0
Omaha	11/21/2022		08:52	0-1	.000	0-0	.000	1-2	.500	1	1	2	3.3	2	1	0	1	1	1	3.0
vs Clemson	11/25/2022		03:41	0-0	.000	0-0	.000	2-2	1.000	1	1	2	3.0	0	2	0	0	1	2	2.8
vs TCU	11/26/2022		11:03	0-0	.000	0-0	.000	0-0	.000	0	0	0	2.4	1	1	2	1	0	0	2.2
vs Duke	12/06/2022		07:18	1-1	1.000	0-0	.000	0-0	.000	0	0	0	2.0	0	0	0	0	0	2	2.2
Iowa St.	12/08/2022		02:57	0-0	.000	0-0	.000	0-0	.000	0	0	0	1.7	2	0	2	0	0	0	1.9
Southeast Mo. St.	12/17/2022		06:56	2-2	1.000	0-0	.000	0-0	.000	0	1	1	1.6	2	0	0	1	0	4	2.1
Eastern III.	12/21/2022		02:57	1-1	1.000	0-0	.000	0-0	.000	1	0	1	1.6	0	0	0	0	0	2	2.1
at Purdue	02/09/2023		04:02	1-2	.500	0-0	.000	0-0	.000	1	2	3	1.7	1	0	0	0	0	2	2.1
at Indiana	02/28/2023		04:13	0-0	.000	0-0	.000	0-0	.000	0	2	2	1.7	1	0	1	1	0	0	1.9
Totals		0	71:48	9-12	.750	0-0	.000	3-7	.429	9	10	19	1.7	10	6	7	4	6	21	1.9

CARE	CAREER STATISTICS															
YEAR	G/GS	FG-A	PCT	3-PT	PCT	FT-A	PCT	REB	AVG	PF-FO	AST	то	BLK	STL	PTS	AVG
Fresh.	8/0	3-6	.500	0-0	.000	1-4	.250	8	1.0	5-0	0	0	0	0	7	0.9
Soph.	19/0	13-24	.542	0-0	.000	3-10	.300	24	1.3	19-0	0	9	5	4	29	1.5
Junior	11/0	9-12	.750	0-0	.000	3-7	.429	19	1.7	10-0	6	7	4	6	21	1.9
TOTALS	38/0	25-42	.595	0-0	.000	7-21	.333	51	1.3	34-0	6	16	9	10	57	1.5



IOWA VS. AUBURN



TONY PERKINS

#11 • Guard 6-4 • 205 • Junior Indianapolis, Ind. **Lawrence North**

POINTS	32 vs. illinois (2/4/23)
FGM	11 vs. ohio state (2/16/23)
FGA	16 vs. ohio state (2/16/23)
3-PT FGM	4 vs. michigan state (2/25/23)
3-PT FGA	5, 3x, last vs. michigan state (2/25/23)
FTM	15 vs. illinois (2/4/23)
FTA	16 vs. illinois (2/4/23)
REB	10 AT INDIANA (2/28/23)
AST	8 AT INDIANA (2/28/23)
STL	3, 5x, last vs. nebraska (3/5/23)
BLK	2, 3x, last vs. ohio state (3/9/23)
MIN	44 vs. wisconsin (12/11/22)

CAREER HIGHS

		١,
POINTS	32 vs. illinois (2/4/23)	1
FGM	11 vs. ohio state (2/16/23)	1
FGA	16 vs. ohio state (2/16/23)	
3-PT FGM	4 vs. michigan state (2/25/23)	
3-PT FGA	5, 3x, last vs. michigan state (2/25/23)	
FTM	15 vs. illinois (2/4/23)	
FTA	16 vs. ILLINOIS (2/4/23)	
REB	12 AT ILLINOIS (3/6/22)	
AST	8 AT INDIANA (2/28/23)	Y F
STL	5 vs. Northwestern (2/28/22)	S
BLK	2, 3x, LAST VS. OHIO STATE (3/9/23)	اد
MIN	44 vs. wisconsin (12/11/22)	T

				Tota	ı	3-Point	ers	Free th	irows		Rebo	ounds	;							
Opponent	Date	GS	MIN	FG-FGA	PCT	3FG-3FGA	PCT	FT-FTA	PCT	OFF	DEF	тот	AVG	PF	Α	то	BLK	STL	PTS	AVG
Bethune-Cookman	11/07/2022	*	19:47	7-9	.778	2-2	1.000	0-0	.000	1	1	2	2.0	1	5	1	0	1	16	16.0
N.C. A&T	11/11/2022	*	19:40	3-7	.429	0-1	.000	0-1	.000	0	2	2	2.0	1	6	0	0	2	6	11.0
at Seton Hall	11/16/2022	*	33:54	6-12	.500	0-2	.000	6-8	.750	0	1	1	1.7	2	5	2	0	3	18	13.3
vs Clemson	11/25/2022	*	20:37	1-6	.167	0-1	.000	9-10	.900	0	4	4	2.3	4	2	3	0	2	11	12.8
vs TCU	11/26/2022	*	20:50	7-15	.467	0-2	.000	1-2	.500	0	0	0	1.8	2	0	2	2	3	15	13.2
Georgia Tech	11/29/2022	*	32:37	4-9	.444	0-3	.000	3-6	.500	1	1	2	1.8	2	3	1	1	0	11	12.8
vs Duke	12/06/2022	*	22:16	2-10	.200	1-2	.500	0-0	.000	0	2	2	1.9	2	1	1	0	1	5	11.7
Iowa St.	12/08/2022	*	31:28	3-11	.273	2-4	.500	2-2	1.000	0	6	6	2.4	4	3	1	1	2	10	11.5
Wisconsin	12/11/2022	*	43:38	7-15	.467	1-3	.333	2-3	.667	1	5	6	2.8	3	3	4	0	1	17	12.1
Southeast Mo. St.	12/17/2022	*	19:26	1-5	.200	0-1	.000	1-4	.250	0	1	1	2.6	0	2	2	0	0	3	11.2
Eastern III.	12/21/2022	*	37:03	6-13	.462	2-4	.500	1-2	.500	3	5	8	3.1	4	5	3	0	1	15	11.5
at Nebraska	12/29/2022	*	21:01	1-6	.167	1-1	1.000	0-0	.000	2	0	2	3.0	3	2	0	0	0	3	10.8
at Penn St.	01/01/2023	*	36:02	6-12	.500	1-4	.250	4-6	.667	1	6	7	3.3	3	3	1	0	1	17	11.3
Indiana	01/05/2023	*	29:53	3-12	.250	0-2	.000	4-4	1.000	2	2	4	3.4	1	4	3	0	1	10	11.2
at Rutgers	01/08/2023	*	27:45	2-10	.200	1-5	.200	0-0	.000	4	3	7	3.6	1	2	2	1	2	5	10.8
Michigan	01/12/2023	*	16:01	1-6	.167	0-1	.000	0-0	.000	2	0	2	3.5	0	1	2	1	0	2	10.3
Maryland	01/15/2023	*	37:30	10-13	.769	0-0	.000	2-3	.667	1	3	4	3.5	2	3	3	2	1	22	10.9
at Ohio St.	01/21/2023	*	28:33	2-7	.286	0-0	.000	4-5	.800	2	4	6	3.7	2	1	1	0	1	8	10.8
at Michigan St.	01/26/2023	*	28:10	2-5	.400	0-1	.000	2-2	1.000	0	2	2	3.6	0	0	2	0	2	6	10.5
Rutgers	01/29/2023	*	33:53	2-9	.222	1-1	1.000	6-7	.857	2	5	7	3.8	1	2	2	0	1	11	10.6
Northwestern	01/31/2023	*	30:44	3-7	.429	1-3	.333	5-6	.833	0	2	2	3.7	2	0	1	1	2	12	10.6
Illinois	02/04/2023	*	34:42	8-11	.727	1-2	.500	15-16	.938	1	2	3	3.6	2	2	2	0	2	32	11.6
at Purdue	02/09/2023	*	26:43	4-10	.400	0-0	.000	0-0	.000	0	2	2	3.6	3	1	0	1	2	8	11.4
at Minnesota	02/12/2023	*	37:16	3-12	.250	0-1	.000	1-1	1.000	3	4	7	3.7	4	6	1	0	3	7	11.3
Ohio St.	02/16/2023	*	36:29	11-16	.688	2-3	.667	0-1	.000	1	1	2	3.6	2	3	1	0	1	24	11.8
at Northwestern	02/19/2023	*	28:34	5-9	.556	0-1	.000	1-2	.500	0	5	5	3.7	3	3	2	1	1	11	11.7
at Wisconsin	02/22/2023	*	33:08	4-14	.286	0-5	.000	5-5	1.000	2	0	2	3.6	3	0	2	0	1	13	11.8
Michigan St.	02/25/2023	*	38:23	9-12	.750	4-5	.800	2-3	.667	5	4	9	3.8	3	6	3	0	3	24	12.2
at Indiana	02/28/2023	*	35:50	7-12	.583	1-2	.500	8-10	.800	1	9	10	4.0	0	8	1	0	0	23	12.6
Nebraska	03/05/2023	*	25:16	3-6	.500	0-0	.000	0-0	.000	3	1	4	4.0	1	4	1	0	3	6	12.4
vs Ohio St.	03/09/2023	*	35:47	6-12	.500	1-3	.333	3-5	.600	3	3	6	4.1	1	1	4	2	2	16	12.5
Totals		31	922:57	139-313	.444	22-65	.338	87-114	.763	41	86	127	4.1	62	87	54	13	45	387	12.5

CAREER STATISTICS

YEAR	G/GS	FG-A	PCT	3-PT	PCT	FT-A	PCT	REB	AVG	PF-FO	AST	то	BLK	STL	PTS	AVG
Fresh.	24/0	15-33	.455	1-3	.333	7-15	.467	31	1.3	21-0	16	3	1	5	38	1.6
Soph.	36/15	99-222	.446	17-53	.321	52-65	.800	88	2.4	62-1	59	33	3	32	267	7.4
Junior	31/31	139-313	.444	22-65	.338	87-114	.763	127	4.1	62-0	87	54	13	45	387	12.5
TOTALS	91/46	253-568	.445	40-121	.331	146-194	.753	246	2.7	145-1	162	90	17	82	692	7.6



FILIP REBRACA

#0 • Forward 6-9 • 230 • Fifth Year Sombor, Serbia Univ. of North Dakota

SEASON HIGHS

POINTS	30 vs. se Missouri St (12/17/22)
FGM	12 vs. se Missouri St (12/17/22)
FGA	16 AT NEBRASKA (12/29/22)
3-PT FGM	2 VS. IOWA STATE (12/8/22)
3-PT FGA	2 VS. IOWA STATE (12/8/22)
FTM	7 vs. michigan (1/12/23)
FTA	10, 3x, last vs. michigan (1/12/23)
REB	13 AT NEBRASKA (12/29/22)
AST	6 vs. se Missouri St (12/17/22)
STL	5 vs. eastern illinois 12/21/22)
BLK	4 AT SETON HALL (11/16/22)
MIN	40 AT RUTGERS (1/8/23)

CAREER HIGHS

POINTS	30 vs. se Missouri St (12/17/22)
FGM	12 vs. se Missouri St (12/17/22)
FGA	21 ат Омана (2/26/20)
3-PT FGM	2, 9x, last vs. iowa state (12/8/22)
3-PT FGA	5 AT SOUTH DAKOTA STATE (2/9/19)
FTM	11 vs. Western Illinois (1/29/21)
FTA	12 vs. Western Illinois (1/29/21)
REB	16 AT DENVER (1/2/20)
AST	6 vs. semo (12/17/22)
STL	5 vs. eastern illinois (12/21/22)
BLK	8 AT MILWAUKEE (11/19/19)
MIN	41 vs. North Dakota State (1/16/21)

	•			Total 3-Pointe			ers	Free th		Reho	unds									
Opponent	Date	GS	MIN	FG-FGA	-	3FG-3FGA	PCT	FT-FTA		OFF			AVG	PF	Α	то	BLK S	STL	PTS	AVG
Bethune-Cookman	11/07/2022	*	21:36	4-5	.800	0-0	.000	3-3	1.000	1	9	10	10.0	1	2	0	2	0	11	11.0
N.C. A&T	11/11/2022	*	23:42	4-9	.444	0-0	.000	4-4	1.000	2	3	5	7.5	2	2	0	2	0	12	11.5
at Seton Hall	11/16/2022	*	34:53	3-6	.500	0-1	.000	4-5	.800	4	7	11	8.7	3	1	0	4	2	10	11.0
Omaha	11/21/2022	*	21:18	3-4	.750	0-0	.000	2-4	.500	3	5	8	8.5	0	1	0	1	0	8	10.3
vs Clemson	11/25/2022	*	35:32	3-7	.429	0-0	.000	3-7	.429	3	7	10	8.8	3	2	1	0	0	9	10.0
vs TCU	11/26/2022	*	25:11	3-6	.500	0-0	.000	3-4	.750	3	2	5	8.2	4	2	1	0	0	9	9.8
Georgia Tech	11/29/2022	*	29:51	4-8	.500	0-0	.000	5-10	.500	5	2	7	8.0	3	2	5	1	2	13	10.3
vs Duke	12/06/2022	*	33:04	5-12	.417	0-0	.000	0-3	.000	3	5	8	8.0	1	0	1	3	0	10	10.3
Iowa St.	12/08/2022	*	37:03	9-11	.818	2-2	1.000	2-5	.400	5	6	11	8.3	2	4	2	3	0	22	11.6
Wisconsin	12/11/2022	*	38:13	4-7	.571	0-0	.000	2-3	.667	3	5	8	8.3	4	4	3	1	0	10	11.4
Southeast Mo. St.	12/17/2022	*	26:11	12-13	.923	0-0	.000	6-9	.667	3	6	9	8.4	2	6	3	1	1	30	13.1
Eastern III.	12/21/2022	*	37:03	9-13	.692	0-1	.000	6-10	.600	5	3	8	8.3	2	0	4	1	5	24	14.0
at Nebraska	12/29/2022	*	31:51	8-16	.500	0-1	.000	0-2	.000	4	9	13	8.7	2	2	1	0	1	16	14.2
at Penn St.	01/01/2023	*	31:01	5-9	.556	0-0	.000	3-3	1.000	2	3	5	8.4	2	1	3	1	0	13	14.1
Indiana	01/05/2023	*	37:53	7-11	.636	0-0	.000	5-6	.833	2	8	10	8.5	5	2	1	1	0	19	14.4
at Rutgers	01/08/2023	*	40:00	5-12	.417	0-0	.000	6-9	.667	5	7	12	8.8	3	2	3	3	0	16	14.5
Michigan	01/12/2023	*	32:02	3-9	.333	0-0	.000	7-10	.700	4	8	12	8.9	3	3	0	1	0	13	14.4
Maryland	01/15/2023	*	23:57	1-3	.333	0-0	.000	2-4	.500	0	4	4	8.7	2	1	1	1	1	4	13.8
at Ohio St.	01/21/2023	*	31:44	5-7	.714	0-0	.000	5-6	.833	1	2	3	8.4	2	2	4	0	0	15	13.9
at Michigan St.	01/26/2023	*	37:38	7-15	.467	0-0	.000	2-3	.667	3	8	11	8.5	1	2	1	2	0	16	14.0
Rutgers	01/29/2023	*	19:39	1-3	.333	0-0	.000	5-6	.833	2	4	6	8.4	5	1	3	1	0	7	13.7
Northwestern	01/31/2023	*	32:37	9-13	.692	0-0	.000	2-2	1.000	4	6	10	8.5	3	4	3	1	0	20	14.0
Illinois	02/04/2023	*	38:51	5-11	.455	0-0	.000	3-3	1.000	1	1	2	8.2	2	2	1	0	2	13	13.9
at Purdue	02/09/2023	*	35:58	8-12	.667	0-1	.000	1-1	1.000	1	4	5	8.0	2	3	0	0	0	17	14.0
at Minnesota	02/12/2023	*	33:36	6-12	.500	0-0	.000	4-7	.571	4	4	8	8.0	4	2	0	0	0	16	14.1
Ohio St.	02/16/2023	*	16:49	5-7	.714	0-0	.000	0-0	.000	0	2	2	7.8	3	2	1	1	0	10	14.0
at Northwestern	02/19/2023	*	27:33	4-7	.571	0-0	.000	2-3	.667	3	4	7	7.8	3	0	4	0	1	10	13.8
at Wisconsin	02/22/2023	*	31:00	6-10	.600	0-0	.000	1-4	.250	3	4	7	7.8	4	1	1	0	0	13	13.8
Michigan St.	02/25/2023	*	33:44	6-9	.667	0-0	.000	6-6	1.000	2	1	3	7.6	5	5	2	0	1	18	13.9
at Indiana	02/28/2023	*	30:52	6-8	.750	0-0	.000	4-5	.800	4	4	8	7.6	4	2	1	0	0	16	14.0
Nebraska	03/05/2023	*	37:36	5-14	.357	0-0	.000	0-2	.000	5	2	7	7.6	2	1	0	0	1	10	13.9
vs Ohio St.	03/09/2023	*	36:22	7-12	.583	0-0	.000	6-6	1.000	2	5	7	7.6	2	2	3	0	0	20	14.1
Totals		32	1004:20	172-301	.571	2-6	.333	104-155	.671	92	150	242	7.6	86	66	53	31	17	450	14.1

CAREER STATISTICS

YEAR	G/GS	FG-A	PCT	3-PT	PCT	FT-A	PCT	REB	AVG	PF-FO	AST	то	BLK	STL	PTS	AVG
Fresh.	29/16	96-180	.533	10-28	.357	31-52	.596	172	5.9	75-1	18	43	26	15	233	8.0
Soph.	32/32	190-328	.579	1-9	.111	78-117	.667	285	8.9	79-0	51	75	33	18	459	14.3
Junior	26/26	174-344	.506	15-41	.366	74-122	.607	197	7.6	69-3	31	61	17	16	437	16.8
Senior	36/36	86-161	.534	1-6	.167	35-58	.603	202	5.6	83-1	26	31	24	14	208	5.8
Fifth Yr	32/32	172-301	.571	2-6	.333	104-155	.671	242	7.6	86-3	66	53	31	17	450	14.1
TOTALS	155/142	718-1,314	1 .546	29-90	.322	322-504	.639	1,098	7.1	392-8	192	263	131	80	1,787	11.5



IOWA VS. AUBURN



PAYTON SANDFORT

#20 • Guard **6-7 • 215 • Sophomore** Waukee, Iowa **Waukee HS**

POINTS	26 vs. michigan (1/12/23)
FGM	
FGA	17 vs. michigan (1/12/23)
3-PT FGM	6 vs. michigan state (2/25/23)
3-PT FGA	10, 2x, last vs. michigan state (2/25/23)
FTM	6 AT RUTGERS (1/8/23)
FTA	7 AT RUTGERS (1/8/23)
REB	8 vs. rutgers (1/29/23)
AST	5 vs. northwestern (1/31/23)
STL	2, 3x, last at northwestern (2/19/23)
BLK	2 vs. illinois (2/4/23)
MIN	35 vs. eastern illinois (12/21/22)

POINTS	26 vs. michigan (1/12/23)
FGM	9, 2x, last vs.michigan (1/12/23)
FGA	17 vs. michigan (1/12/23)
3-PT FGM	6 vs. michigan state (2/25/23)
3-PT FGA	12 vs. Alabama State (11/18/21)
FTM	6 AT RUTGERS (1/8/23)
FTA	7 AT RUTGERS (1/8/23)
REB	8, 2x, last vs. rutgers 1/29/23)
AST	5 vs. northwestern (1/31/23)
STL	2, 3x, last at northwestern (2/19/23)
BLK	2 vs. illinois (2/4/23)
MIN	35 vs. eastern illinois (12/21/22)

				Tota	l	3-Pointe	ers	Free t	hrows		Rebo	ound	5							
Opponent	Date	GS	MIN	FG-FGA	PCT	3FG-3FGA	PCT	FT-FTA	PCT	OFF	DEF	тот	AVG	PF	Α	то	BLK	STL	PTS	AVG
Bethune-Cookman	11/07/2022	*	22:38	5-11	.455	3-9	.333	0-0	.000	1	3	4	4.0	0	4	0	0	0	13	13.0
N.C. A&T	11/11/2022	*	22:07	7-10	.700	3-6	.500	0-1	.000	2	3	5	4.5	0	3	0	0	1	17	15.0
at Seton Hall	11/16/2022	*	19:25	0-4	.000	0-2	.000	2-2	1.000	1	1	2	3.7	3	0	0	0	0	2	10.7
Omaha	11/21/2022	*	23:05	3-11	.273	0-4	.000	2-2	1.000	1	5	6	4.3	1	3	0	0	1	8	10.0
vs Clemson	11/25/2022	*	23:16	3-8	.375	1-3	.333	0-0	.000	0	2	2	3.8	2	3	1	1	2	7	9.4
vs TCU	11/26/2022	*	16:18	2-5	.400	0-3	.000	3-3	1.000	3	2	5	4.0	1	3	3	0	0	7	9.0
Georgia Tech	11/29/2022		14:26	2-8	.250	1-5	.200	0-0	.000	1	1	2	3.7	2	2	0	0	0	5	8.4
vs Duke	12/06/2022		13:54	2-7	.286	0-4	.000	0-0	.000	1	1	2	3.5	3	2	0	0	1	4	7.9
Iowa St.	12/08/2022		15:53	2-5	.400	1-3	.333	1-2	.500	0	3	3	3.4	1	1	2	0	0	6	7.7
Wisconsin	12/11/2022		23:07	0-7	.000	0-5	.000	2-2	1.000	0	3	3	3.4	3	0	1	0	1	2	7.1
Southeast Mo. St.	12/17/2022		22:41	9-13	.692	2-6	.333	4-4	1.000	1	6	7	3.7	1	2	1	0	0	24	8.6
Eastern III.	12/21/2022	*	34:58	5-14	.357	3-10	.300	5-6	.833	0	5	5	3.8	4	0	2	1	1	18	9.4
at Nebraska	12/29/2022		09:19	0-9	.000	0-3	.000	0-0	.000	1	0	1	3.6	2	0	2	0	0	0	8.7
at Penn St.	01/01/2023		08:05	0-3	.000	0-2	.000	0-0	.000	1	1	2	3.5	0	1	0	0	0	0	8.1
Indiana	01/05/2023		25:16	4-9	.444	1-4	.250	2-2	1.000	1	3	4	3.5	3	2	1	0	1	11	8.3
at Rutgers	01/08/2023		22:05	6-8	.750	4-5	.800	6-7	.857	0	5	5	3.6	2	1	1	1	1	22	9.1
Michigan	01/12/2023		32:43	9-17	.529	4-9	.444	4-4	1.000	2	5	7	3.8	1	3	1	0	1	26	10.1
Maryland	01/15/2023		19:36	5-7	.714	2-4	.500	0-0	.000	3	4	7	4.0	4	1	1	1	1	12	10.2
at Ohio St.	01/21/2023		20:03	2-7	.286	2-4	.500	0-0	.000	0	3	3	3.9	2	1	0	0	2	6	10.0
at Michigan St.	01/26/2023		13:55	2-7	.286	1-5	.200	0-0	.000	2	1	3	3.9	3	0	0	0	0	5	9.8
Rutgers	01/29/2023		22:03	1-6	.167	1-3	.333	4-4	1.000	3	5	8	4.1	2	0	1	0	0	7	9.6
Northwestern	01/31/2023		23:22	6-8	.750	5-7	.714	3-3	1.000	0	4	4	4.1	1	5	1	0	0	20	10.1
Illinois	02/04/2023		20:56	3-7	.429	3-6	.500	0-0	.000	2	4	6	4.2	4	1	1	2	1	9	10.0
at Purdue	02/09/2023		20:53	2-10	.200	2-6	.333	0-0	.000	0	2	2	4.1	2	3	0	0	0	6	9.9
at Minnesota	02/12/2023		11:03	0-3	.000	0-1	.000	3-4	.750	0	2	2	4.0	1	0	0	0	0	3	9.6
Ohio St.	02/16/2023		23:18	4-9	.444	2-6	.333	0-0	.000	2	3	5	4.0	0	1	1	0	1	10	9.6
at Northwestern	02/19/2023		19:33	3-7	.429	1-5	.200	2-2	1.000	1	3	4	4.0	1	0	2	0	2	9	9.6
at Wisconsin	02/22/2023		26:19	4-9	.444	1-4	.250	1-2	.500	1	2	3	4.0	2	1	0	0	0	10	9.6
Michigan St.	02/25/2023		31:33	7-14	.500	6-10	.600	2-2	1.000	2	3	5	4.0	2	1	0	0	1	22	10.0
at Indiana	02/28/2023		22:26	5-12	.417	5-9	.556	1-2	.500	0	3	3	4.0	3	0	0	0	0	16	10.2
Nebraska	03/05/2023		22:14	3-11	.273	2-9	.222	0-0	.000	2	3	5	4.0	2	0	0	0	1	8	10.2
vs Ohio St.	03/09/2023		15:23	1-3	.333	0-0	.000	2-2	1.000	1	2	3	4.0	3	1	0	1	0	4	10.0
Totals		7	661:53	107-269	.398	56-162	.346	49-56	.875	35	93	128	4.0	61	45	22	7	19	319	10.0

CAREER STATISTICS

YEAR	G/GS	FG-A	PCT	3-PT	PCT	FT-A	PCT	REB	AVG	PF-FO	AST	то	BLK	STL	PTS	AVG
Fresh.	34/0	61-146	.418	34-93	.366	15-16	.938	65	1.9	29-0	22	16	4	5	171	5.0
Soph.	32/7	107-269	.398	56-162	.346	49-56	.875	128	4.0	61-0	45	22	7	19	319	10.0
TOTALS	66/7	168-415	.405	90-255	.353	64-72	.889	193	2.9	90-0	67	38	11	24	490	7.4



AHRON ULIS

#1 • Guard 6-3 • 190 • Junior Chicago, Ill. **Marion Catholic HS**

SEASON HIGHS

POINTS	17 AT MICHIGAN ST (1/26/23)
FGM	8 AT MICHIGAN ST (1/26/23)
FGA	10, 2x, last at michigan st (1/26/23)
3-PT FGM	2, 4x, last vs rutgers (1/29/23)
3-PT FGA	7 vs. eastern illinois (12/21/22)
FTM	4, 2x, last vs. rutgers (1/29/23)
FTA	5, 2x, last vs. rutgers(1/29/23)
REB	7 vs. iowa state (12/8/22)
AST	5 vs. georgia tech (11/29/22)
STL	2, 4x, last vs. rutgers (1/29/23)
BLK	
MIN	36 vs. iowa state (12/8/22)

POINTS	17 AT MICHIGAN ST (1/26/23)
FGM	8 AT MICHIGAN ST (1/26/23)
FGA	10, 2x, last at michigan st (1/26/23
3-PT FGM	2, 4x, last vs rutgers (1/29/23)
3-PT FGA	7 vs. eastern illinois (12/21/22)
FTM	7, 2x, last at Penn State (1/31/22)
FTA	8, 2x, last at Penn State (1/31/22)
REB	7 vs. iowa state (12/8/22)
AST	8 vs. Western Michigan (11/22/21)
STL	3 vs. Illinois (12/6/21)
BLK	1, 4x, last at minnesota (2/12/23)
MIN	36 VS. IOWA STATE (12/8/22)

				Tota	al .	3-Pointers		Free throws			Rebo	und	5							
Opponent	Date	GS	MIN	FG-FGA	PCT	3FG-3FGA	PCT	FT-FTA	PCT	OFF	DEF	тот	AVG	PF	Α	то	BLK :	STL	PTS	AVG
Bethune-Cookman	11/07/2022		22:09	2-6	.333	0-3	.000	0-0	.000	1	3	4	4.0	1	3	0	1	0	4	4.0
N.C. A&T	11/11/2022		15:58	3-7	.429	0-2	.000	0-0	.000	0	0	0	2.0	1	4	0	0	0	6	5.0
at Seton Hall	11/16/2022		27:11	2-6	.333	0-0	.000	4-5	.800	1	2	3	2.3	1	2	1	0	0	8	6.0
Omaha	11/21/2022	*	21:06	2-5	.400	2-4	.500	1-2	.500	0	0	0	1.8	1	4	1	0	1	7	6.3
vs Clemson	11/25/2022		21:42	2-5	.400	1-3	.333	0-0	.000	0	1	1	1.6	1	1	0	1	0	5	6.0
vs TCU	11/26/2022		23:57	7-8	.875	1-1	1.000	0-0	.000	0	2	2	1.7	1	1	1	0	1	15	7.5
Georgia Tech	11/29/2022	*	21:39	0-4	.000	0-1	.000	0-0	.000	0	0	0	1.4	1	5	0	0	2	0	6.4
vs Duke	12/06/2022	*	21:15	2-7	.286	1-3	.333	0-0	.000	0	1	1	1.4	1	2	1	0	0	5	6.3
lowa St.	12/08/2022	*	35:46	2-5	.400	2-2	1.000	2-2	1.000	0	7	7	2.0	0	2	6	0	2	8	6.4
Southeast Mo. St.	12/17/2022	*	22:54	2-4	.500	1-3	.333	2-2	1.000	0	0	0	1.8	0	3	1	0	0	7	6.5
Eastern III.	12/21/2022	*	30:45	2-10	.200	0-7	.000	0-1	.000	0	0	0	1.6	4	3	0	0	0	4	6.3
at Nebraska	12/29/2022	*	17:33	0-4	.000	0-2	.000	0-0	.000	1	2	3	1.8	1	1	0	0	0	0	5.8
at Penn St.	01/01/2023	*	19:27	1-6	.167	0-3	.000	0-0	.000	0	3	3	1.8	2	3	0	0	1	2	5.5
Indiana	01/05/2023	*	09:42	0-1	.000	0-0	.000	0-0	.000	0	0	0	1.7	2	4	2	1	1	0	5.1
at Rutgers	01/08/2023	*	35:20	2-8	.250	2-4	.500	2-2	1.000	0	5	5	1.9	2	3	4	0	1	8	5.3
Michigan	01/12/2023	*	12:17	2-5	.400	1-1	1.000	1-2	.500	0	0	0	1.8	0	0	0	0	0	6	5.3
Maryland	01/15/2023	*	27:10	4-8	.500	1-2	.500	0-0	.000	0	4	4	1.9	0	4	0	0	0	9	5.5
at Ohio St.	01/21/2023	*	28:29	4-9	.444	1-3	.333	3-3	1.000	1	1	2	1.9	1	2	4	0	2	12	5.9
at Michigan St.	01/26/2023	*	34:51	8-10	.800	1-1	1.000	0-3	.000	0	2	2	1.9	1	3	6	0	0	17	6.5
Rutgers	01/29/2023	*	29:00	5-9	.556	2-4	.500	4-5	.800	0	1	1	1.9	1	1	1	0	2	16	7.0
Northwestern	01/31/2023	*	24:58	2-5	.400	0-0	.000	0-0	.000	0	1	1	1.9	2	2	1	0	0	4	6.8
Illinois	02/04/2023	*	17:45	1-2	.500	0-0	.000	0-0	.000	0	2	2	1.9	3	0	1	0	0	2	6.6
at Purdue	02/09/2023	*	18:43	1-6	.167	0-1	.000	2-2	1.000	0	1	1	1.8	2	3	0	0	1	4	6.5
at Minnesota	02/12/2023	*	28:36	2-6	.333	1-3	.333	0-1	.000	1	0	1	1.8	1	3	0	1	1	5	6.4
Ohio St.	02/16/2023	*	23:42	4-7	.571	1-3	.333	3-3	1.000	0	0	0	1.7	1	1	1	0	0	12	6.6
at Northwestern	02/19/2023	*	26:02	3-6	.500	1-3	.333	1-2	.500	0	1	1	1.7	3	2	0	0	0	8	6.7
at Wisconsin	02/22/2023	*	23:48	3-9	.333	1-5	.200	2-2	1.000	0	1	1	1.7	1	2	0	0	0	9	6.8
Michigan St.	02/25/2023	*	15:46	2-4	.500	1-1	1.000	0-0	.000	0	0	0	1.6	2	2	1	0	1	5	6.7
at Indiana	02/28/2023	*	18:42	1-2	.500	1-1	1.000	1-2	.500	0	2	2	1.6	1	1	2	0	0	4	6.6
Nebraska	03/05/2023	*	13:12	0-2	.000	0-1	.000	0-0	.000	0	1	1	1.6	2	0	0	0	0	0	6.4
vs Ohio St.	03/09/2023	*	16:35	0-1	.000	0-0	.000	1-2	.500	1	1	2	1.6	2	0	0	0	1	1	6.2
Totals		26	706:01	71-177	.401	22-67	.328	29-41	.707	6	44	50	1.6	42	67	34	4	17	193	6.2

CAREER STATISTICS

YEAR	G/GS	FG-A	PCT	3-PT	PCT	FT-A	PCT	REB	AVG	PF-FO	AST	то	BLK	STL	PTS	AVG
Fresh.	17/0	5-15	.333	0-3	.000	18-20	.900	15	0.9	8-0	20	6	1	1	28	1.6
Soph.	35/0	34-100	.340	4-12	.333	38-48	.792	69	2.0	41-0	73	32	0	19	110	3.1
Junior	31/26	71-177	.401	22-67	.328	29-41	.707	50	1.6	42-0	67	34	4	17	193	6.2
TOTALS	83/26	110-292	.377	26-82	.317	85-109	.780	134	1.6	91-0	160	72	5	37	331	4.0





GAME-BY-GAME RESULTS

	Overall:	19-13	Big Ten:	11-9	Home:	14-3	Away:	4-7	Neutral:	1-3
	Date	Opponent		Result	Attend.	Top Scorer			Top Rebounder	
	Nov. 7	Bethune-Coo	kman	W, 89-58	9,545	Tony Perkins	, 16		Filip Rebraca, 10	
	Nov. 11	North Carolin	a A&T	W, 112-71	11,296	Kris Murray,	22		Kris Murray, 8	
\$	Nov. 16	at Seton Hall		W, 83-67	8,933	Kris Murray,	29		Murray/Rebraca, 11	
	Nov. 21	Omaha		W, 100-64	9,467	Kris Murray,	30		Filip Rebraca, 8	
~	Nov. 25	vs. Clemson		W, 74-71	1,880	Patrick McC	affery, 21		Kris Murray, 12	
~	Nov. 26	vs. TCU		L, 66-79	1,624	Perkins/Ulis	, 15		Kris Murray, 10	
٨	Nov. 29	Georgia Tech		W, 81-65	10,450	Kris Murray,	31		Kris Murray, 20	
#	Dec. 6	vs. #15 Duke		L, 62-74	17,828	P. McCaffery	/Bowen, 1	2	Filip Rebraca, 8	
+	Dec. 8	#20 Iowa Stat	:e	W, 75-56	14,535	Filip Rebraca	a, 22		Filip Rebraca, 11	
*	Dec. 11	Wisconsin		L, 75-78 (OT)	12,430	Patrick McC	affery, 24		Connor McCaffery, 10	
	Dec. 17	SE Missouri S	tate	W, 106-75	11,240	Filip Rebraca	a, 30		Filip Rebraca, 9	
	Dec. 21	Eastern Illinoi	S	L, 83-92	10,553	Filip Rebraca	a, 24		Patrick McCaffery, 13	
*	Dec. 29	at Nebraska		L, 50-66	14,920	Kris Murray,	17		Filip Rebraca, 13	
*	Jan. 1	at Penn State		L, 79-83	6,060	Kris Murray,	32		Kris Murray, 9	
*	Jan. 5	#15 Indiana		W, 91-89	11,916	Kris Murray,	30		Murray/Rebraca, 10	
*	Jan. 8	at Rutgers		W, 76-65	8,000	Payton Sand	fort, 22		Filip Rebraca, 12	
*	Jan. 12	Michigan		W, 93-84 (OT)	11,498	Kris Murray,	27		Filip Rebraca, 12	
*	Jan. 15	Maryland		W, 81-67	13,376	Tony Perkins	5, 22		Payton Sandfort, 7	
*	Jan. 21	at Ohio State		L, 77-93	13,360	Kris Murray,	22		Kris Murray, 7	
*	Jan. 26	at Michigan S	tate	L, 61-63	14,797	Ahron Ulis, 1	L7		Filip Rebraca, 11	
*	Juii. 23	Rutgers		W, 93-82	13,907	Kris Murray,	24		Payton Sandfort, 8	
*	Jan. 31	Northwesterr	า	W, 86-70	11,667	Rebraca/Sar	dfort, 20		Filip Rebraca, 10	
*	Feb. 4	Illinois		W, 81-79	15,056	Tony Perkins	5, 32		Kris Murray, 7	
*	Feb. 9	at #1 Purdue		L, 73-87	14,876	Kris Murray,	24		Filip Rebraca, 5	
*	Feb. 12	at Minnesota		W, 68-56	10,683	Kris Murray,	28		Kris Murray, 14	
*	Feb. 16	Ohio State		W, 92-75	13,257	Tony Perkins	5, 24		Connor McCaffery, 6	
*	Feb. 19	at Northwest	ern	L, 60-80	7,039	Kris Murray,	14		Filip Rebraca, 7	
*	Feb. 22	at Wisconsin		L, 52-64	16,029	Perkins, Reb	raca, 13		Connor McCaffery, 8	
*	Feb. 25	Michigan Stat	:e	W, 112-106 (OT)	15,056	Kris Murray,	26		Tony Perkins, 9	
*	Feb. 28	at #15 Indiana	a	W, 90-68	17,222	Murray/Perl	kins, 26		Tony Perkins, 10	
*	March 5	Nebraska		L, 77-81	15,056	Patrick McC	affery, 23		Connor McCaffery, 8	
%	March 9	vs. Ohio State	<u> </u>	L, 69-73	15,537	Filip Rebraca	a, 20		Filip Rebraca, 7	

^{\$ -} Gavitt Games





^{~ -} Emerald Coast Classic -- Niceville, Florida

^{^ -} ACC/Big Ten Challenge

^{+ -} Iowa Corn Cy-Hawk Series

^{# -} Madison Square Garden -- New York

^{* -} Big Ten Conference Game

^{% -} Big Ten Tournament -- Chicago



GAME-BY-GAME STATISTICS

Team	Score	FG-A	PCT	3-PT. FG	PCT	FT-FTA	PCT	REB	PF	AST	то	STL	BLK
at Iowa	89	34-67	.507	11-33	.333	10-14	.714	44	12	25	11	10	5
Bethune-Cookman	58	23-66	.348	5-16	.313	7-7	1.000	33	16	11	16	6	2
at Iowa North Carolina A&T	112	41-79	.519	11-23	.478	19-27	.704	42	9	25 7	4	7	3
lowa	71 83	28-67 25-58	.418 .431	9-26 5-16	.346 .313	6-8 28-33	.750 .848	<u>40</u> 38	26 15	10	<u>22</u> 8	<u>3</u> 8	<u>5</u> 5
at Seton Hall	67	23-36	.358	8-22	.364	11-13	.846	40	25	14	16	5	<u>2</u>
at Iowa	100	36-65	.554	12-26	.462	16-21	.762	40	12	24	9	9	4
Omaha	64	28-63	.444	3-14	.214	5-8	.625	29	16	12	14	5	
lowa	74	23-60	.383	4-19	.211	24-30	.800	46	17	12	9	6	3
vs. Clemson	71	26-64	.406	8-26	.308	11-13	.846	32	23	11	10	4	0
lowa	66	26-61	.426	3-17	.176	11-15	.733	28	15	11	15	8	4
vs. TCU	79	34-62	.548	5-14	.357	6-13	.462	41	17	19	15	8	<u>5</u>
at Iowa	81	27-60	.450	9-26	.346	18-31	.581	44	11	21	9	5	
Georgia Tech	65	25-64	.391	7-23	.304	8-10	.800	35	21	13	11_	6	1
lowa	62	25-63	.397	3-16	.188	9-15	.600	35	15	11	7	3	3
vs. #15 Duke	<u>74</u> 75	28-63	.444	7-20	.350	11-14	.786	<u>45</u>	14	<u>13</u> 16	9	3	<u>7</u>
at Iowa #20 Iowa State	75 56	24-48 24-59	.500 .407	12-23 3-22	.522 .136	15-19 5-7	.789 .714	35 29	12 20	16	18 15	6	
at Iowa	<u>56</u> 75	<u>24-59</u> 27-64	.422	7-27	.259	14-17	.824	42	<u>20</u>	18	15	<u>8</u> 8	<u>2</u> 2
Wisconsin (OT)	73 78	33-65	.508	6-22	.273	6-11	.545	33	18	17	11	12	1
at Iowa	106	38-66	.576	8-22	.364	22-33	.667	<u> </u>	13	20	10	4	3
SE Missouri State	75	30-71	.423	8-28	.286	7-8	.875	30	23	13	10	5	<u> </u>
at Iowa	83	28-72	.389	7-33	.212	20-32	.625	38	18	14	11	9	2
Eastern Illinois	92	36-60	.600	6-15	.400	14-22	.636	42	22	20	17	9	2
lowa	50	19-73	.260	7-28	.250	5-8	.625	40	14	12	6	7	4
at Nebraska	66	24-59	.407	8-22	.364	10-14	.714	54	12	14	14	4	7
Iowa	79	28-63	.444	7-25	.280	16-22	.727	34	15	18	7	3	3
at Penn State	83	30-55	.545	9-19	.474	14-16	.875	30	19	12	9	<u> </u>	<u>2</u> 3
at Iowa	91	31-65	.477	7-19	.368	22-25	.880	37	19	16	12	7	
#15 Indiana	<u>89</u>	32-59	.542	8-15	.533	17-26	.654	32	23	21	14	<u>6</u>	<u>7</u>
lowa at Rutgers	76 65	25-56 24-63	.446 .381	12-27 5-18	.444 .278	14-19 12-15	.737 .800	38 36	14 16	17 10	15 12	7 10	
at lowa	93	32-71	.361 .451	12-30	.400	17-22	.773	<u> </u>	13	18	6	4	<u>4</u>
Michigan	84	33-68	.493	14-31	.452	4-6	.667	37	18	18	13	4	5
at Iowa	81	33-55	.600	6-14	.429	9-13	.692	30	15	19	9	7	<u>5</u>
Maryland	67	28-59	.475	5-16	.313	6-9	.667	27	14	8	12	5	0
lowa	77	27-60	.450	11-24	.458	12-14	.857	29	17	15	14	6	1
at Ohio State	93	36-64	.563	8-16	.500	13-17	.765	36	17	15	11	7	3
Iowa	61	25-67	.456	3-17	.176	6-13	.462	38	13	9	13	7	2
at Michigan State	63	24-62	.387	8-20	.400	7-12	.583	37	15	15	10	10	<u>4</u> 6
at Iowa	93	26-60	.433	12-24	.500	29-34	.853	35	14	14	12	7	
Rutgers	82	33-65	.508	6-15	.400	10-14	.714	38	25	23	18	6	5
at Iowa <u>Northwestern</u>	86 70	29-52 27-58	.558 .466	10-21 4-17	.476 .235	18-22 12-14	.818 .857	32 24	9 17	17 11	12 10	3	4
at lowa	81	24-53	.453	7-19	.368	26-30	.867	26	21	12	<u></u>	<u>7</u> 7	<u>4</u> 2
Illinois	79	27-55	.491	7-13 7-22	.318	18-23	.783	37	22	12	14	4	
lowa	73	31-69	.449	5-18	.278	6-7	.857	23	13	22	8	11	<u>5</u> 3
at #1 Purdue	87	33-60	.550	10-27	.370	11-12	.917	43	8	21	17	3	5
lowa	68	27-72	.375	5-13	.385	9-15	.600	44	15	17	5	11	<u>5</u>
at Minnesota	56	23-46	.500	3-9	.333	7-15	.467	33	16	17	14	3	9
at Iowa	92	37-65	.569	10-27	.370	8-11	.727	30	10	23	7	7	3
Ohio State	75	28-49	.571	8-15	.533	11-11	1.000	22	15	11	14	3	3 1
lowa	60	23-54	.426	3-24	.125	11-16	.688	35	18	13	15	6	1
at Northwestern	80	27-55	.491	10-20	.500	16-20	.800	31	17	<u>15</u>	10	9	<u>3</u>
Iowa at Wisconsin	52 64	20-62 25-48	.323 .521	3-28 4-18	.107 .222	9-13 10-18	.692 .556	30 38	19 12	8 11	7 11	3 1	
at lowa	112	<u>25-48</u> 38-75	.507	17-36	.222 .472	19-25	.336 .760	38 34	24	25	9	10	<u>0</u> 1
Michigan State (OT)	112 106	38-75 32-54	.507 .593	17-36 11-15	.472 .733	31-36	.760 .861	34 30	22	25 21	9 15	3	1
lowa	90	30-54	.556	13-23	.565	17-25	.680	39	16	19	10	<u>5</u> 1	<u>+</u>
at #15 Indiana	68	25-58	.431	2-11	.182	16-20	.800	27	20	11	10	8	
at Iowa	77	27-74	.365	12-37	.324	11-17	.647	39	13	18	6	12	0
Nebraska	81	31-53	.585	14-26	.538	5-8	.625	37	17	19	15	1	<u>3</u>
Iowa	69	26-56	.464	4-17	.235	13-16	.813	31	12	11	11	3	5
vs. Ohio State (BTT)	73	29-59	.492	7-18	.389	8-10	.800	29	16	17	8	10	4







SEASON & CAREER BESTS/THE LAST TIME...

Season Bests

Player	Points	3-Pointers	Rebounds	Assists	Blocks	<u>Steals</u>
Dasonte Bowen	12, Duke	2, Eastern Illinois	4, Wisconsin	4, three times	1, Georgia Tech	2, BCU
Josh Dix	10, Michigan	3, Omaha	5, SEMO	5, twice	1, three times	1, seven times
Dante Eldridge	2, Omaha		1, BCU	1, twice		
Carter Kingsbury	4, NCAT	1, twice	2, BCU	1, four times		1, Omaha
Luc Laketa	3, SEMO	1, SEMO	2, SEMO			
Connor McCaffery	17, Wisconsin	3, twice	10, three times	13, Ohio State		3, six times
Patrick McCaffery	24, Wisconsin	6, Nebraska	13, Eastern Illinois	4, Eastern Illinois	2, Purdue	5, Purdue
Riley Mulvey	4, twice		4, SEMO	1, SEMO	1, four times	1, twice
Kris Murray	32, Penn State	5, Indiana	20, Georgia Tech	5, Ohio State	3, three times	3, twice
Josh Ogundele	6, NCAT		5, NCAT	2, Clemson	1, four times	3, BCU
Tony Perkins	32, Illinois	4, Michigan State	10, Indiana	8, Indiana	2, three times	3, five times
Filip Rebraca	30, SEMO	2, Iowa State	13, Nebraska	6, SEMO	4, Seton Hall	5, Eastern Illinois
Payton Sandfort	26, Michigan	6, Michigan State	8, Rutgers	5, Northwestern	2, Illinois	2, three times
Ahron Ulis	17, Michigan State	2, four times	7, Iowa State	5, Georgia Tech	1, four times	2, four times

Career Bests

Player	Points	3-Pointers	Rebounds	Assists	Blocks	<u>Steals</u>
Dasonte Bowen	12, Duke '22	2, EIU, '22	4, Wisconsin, '22	4, three times	1, Georgia Tech	2, BCU, '22
Josh Dix	10, Michigan, '23	3, Omaha '22	5, SEMO, '22	5, twice	1, three times	1, six times
Dante Eldridge	2, Omaha '22		1, BCU, '22	1, BCU, '22		
Carter Kingsbury	4, NCAT '22	1, twice	2, twice	1, four times		1, Omaha '22
Luc Laketa	3, four times	1, four times	2, SEMO, '22	1, SE Louisiana		1, twice
Connor McCaffery	19, UConn, '18	5, N'Western, '22	13, Michigan, '20	13, Ohio State, '23	1, seven times	3, thirteen times
Patrick McCaffery	24, Wisconsin, '22	6, Nebraska, '23	13, EIU, '22	4, four times	2, five times	5, Purdue, '23
Riley Mulvey	8, W. Michigan, '21		5, Alabama St, '21	1, four times	1, four times	1, three times
Kris Murray	32, Penn State, '22	5, Indiana, '23	20, Georgia Tech '22	5, Ohio State, '23	3, four times	3, three times
Josh Ogundele	7, Purdue, '21		5, three times	2, Clemson '22	2, Illinois '21	3, BCU, '22
Tony Perkins	32, Illinois, '23	4, Michigan State	12, Illinois, '22	8, Indiana, '23	2, three times	5, N'Western, '22
Filip Rebraca	30, SEMO, '22	2, nine times	16, Denver, '20	6, SEMO	8, Milwaukee, '19	5, EIU, ' 22
Payton Sandfort	26, Michigan, '23	6, Michigan State	8, twice	5, N'Western, '23	2, Illinois, '23	2, three times
Ahron Ulis	17, Michigan St. '23	2, four times	7, Iowa State, '22	8, W. Michigan, '21	1, five times	3, Illinois, '21

The Last Time a Player . . .

Had 30 or more points

Iowa -- 32, Tony Perkins vs. Illinois, 2/4/23 Opponent -- 31, Tyson Walker, Michigan State, 2/25/23

Made at least 90% of his FGA (10 att.)

Iowa -- .923 (12-13), Filip Rebraca vs. SEMO, 12/17/22 Opponent -- .900 (9-10), Mike Watkins, Penn State, 2/3/18

Made 100% of his FTA (10 att.)

Iowa -- 1.000 (10-10), Jordan Bohannon vs. Nebraska 1/6/19 Opponent -- 1.000 (12-12), Bonzie Colson, Notre Dame, 11/29/16

Had 15 or more rebounds

Iowa -- 20, Kris Murray vs. Georgia Tech, 11/29/22 Opponent --18, Kofi Cockburn, Illinois, 12/6/21

Had 10 or more assists

Iowa -- 13, Connor McCaffery vs. Ohio State, 2/16/23 Opponent -- 13, Paul Mulcahy, Rutgers, 1/29/23

Had 5 or more blocks

Iowa -- 5, Keegan Murray vs. Longwood, 11/9/21 Opponent -- 5, Zach Edey, Purdue, 2/9/23

Had 5 or more steals

Iowa -- 5, Patrick McCaffery at Purdue, 2/9/23 Opponent -- 5, Chris McNeal, Cincinnati, 12/21/19

The Last Time a Team . . .

Scored 100 or more points

Iowa -- 112 vs. Michigan State, 2/25/23 Opponent -- 106 by Michigan State, 2/25/23

Scored 40 or fewer points

Iowa -- 40 at Wisconsin, 3/3/10 Opponent -- 39 by UNC Wilmington, 11/8/13

Won an overtime game

Iowa -- 112-106 (OT) vs. Michigan State, 2/25/23 Opponent -- 78-75 (OT) by Wisconsin, 12/11/22

Made at least 60% of its FGA (20 att.)

Iowa -- .600 (33-55) vs. Maryland, 1/15/23 Opponent -- .600 (36-60), Eastern Illinois, 12/21/22

Made at least 50% of its 3-pt. FGA (8 att.)

Iowa -- .565 (13-23) at Indiana, 2/28/23 Opponent -- .538 (14-26), Nebraska, 3/5/23

Made at least 90% of its FTA (10 att.)

Iowa -- .926 (25-27) vs. Rutgers, 3/11/22 Opponent -- .917 (11-12) by Purdue, 2/9/23







SEASON HIGHS & LOWS/SPECIALITY STATS

CATEGORY			IOWA		OPPONENTS	GAME-	BY-GAME	SPECIA	LTY S	TAT
<u>Points</u>	High	112	NCAT/Michigan State	106	Michigan State	<u> </u>	Pts.			Benc
	Low	50	Nebraska	56	Iowa State/Minnesota		TC		Chance	Point
FG Made	High	41	North Carolina A&T	36	Eastern Illinois/Ohio State	Date Opp	onent			
	Low	19	Nebraska	23	Bethune-Cookman/Minnesota	11/7 Beth	hune-Cookman 2	3 44	6	23
FG Att.	High	79	North Carolina A&T	71	SE Missouri State		th Carolina A&T 2		21	34
	Low	48	Iowa State	46	Minnesota	11/16 at S			11	13
FG%	High	.600	Maryland	.600	Eastern Illinois	11/21 Oma			13	31
	Low	.260	Nebraska	.348	Bethune-Cookman	11/25 vs. 0 11/26 vs. 1			20 11	16 24
3-FG Made	High	17	Michigan State	14	Michigan/Nebraska	11/20 Vs. 1 11/29 Geo			27	17
·	Low	3	five times	2	Indiana		#15 Duke 6		11	22
3-FG Att.	High	37	Nebraska	31	Michigan		Iowa State 2	0 24	9	8
	Low	13	Minnesota	9	Minnesota	12/11 Wis	consin 8	36	12	5
3-FG%	High	.565	Indiana	.733	Michigan State	12/17 SE N	Aissouri State 1	0 54	13	37
	Low	.107	Wisconsin	.136	Iowa State	12/21 East			19	10
FTM	High	29	Rutgers	31	Michigan State	12/29 at N			10	11
	Low`	5	Nebraska	4	Michigan		enn State 8		17	10
FTA	High	34	Rutgers	36	Michigan State	, -	Indiana 1: utgers 1:		10 10	15 24
	Low	7	Purdue	6	Michigan		higan 2		10	42
FT% (min. 10)	High	.880	Indiana	1.000	Ohio State		yland 1		6	15
	Low	.462	Michigan State	.462	TCU	1/21 at O)hio State 8	32	14	14
Off. Reb.	High	21	Nebraska	18	Seton Hall	1/26 at N	Nichigan State 1	0 38	9	6
<u>om nesi</u>	Low	7	Iowa State/Maryland	2	three times	1/29 Rut	-		8	24
Def. Reb.	High	35	SE Missouri State	40	Nebraska		thwestern 1		14	23
Deli Nebi	Low	15	Purdue	15	Northwestern	2/4 Illine			11	15
Total Reb.	High	47	SE Missouri State	54	Nebraska		1 Purdue 14 Innesota 14		12 15	17 9
10tar rest	Low	23	Purdue	22	Ohio State		o State 1		15	19
Assists	High	25	three times	23	Rutgers		lorthwestern 8		7	15
<u> </u>	Low	8	Wisconsin	7	North Carolina A&T		Visconsin 1	3 32	12	10
Steals	High	12	Nebraska	12	Wisconsin	2/25 Mic	higan State 1	7 36	29	29
<u>Stears</u>	Low	1	Indiana	1	Wisconsin/Nebraska		ndiana 1	6 28	12	21
Blocks	High	6	five times	9	Minnesota		raska 2		31	31
<u>DIOCKS</u>	Low	0	Nebraska	0	three times		Ohio State 8		11	<u>15</u>
Turnovors		18	Iowa State	22	North Carolina A&T	AVG.	14	.0 36.1	13.6	18.9
<u>Turnovers</u>	High Low	18 4	North Carolina A&T	8	Ohio State					
Fouls		24	Michigan State	26	North Carolina A&T					
<u>Fouls</u>	High	24 9								
	Low	9	NCAT/Northwestern	8	Purdue					

IOWA AND OPPONENT INDIVIDUAL HIGH PERFORMANCES

CATEGORY		IOWA		OPPONENTS
<u>Points</u>	32	Murray (Penn State)/Perkins (Illinois)	34	Jett Howard (Michigan)
Field Goals Made	13 (13-17)	Kris Murray (Omaha)	12 (12-22)	Jett Howard (Michigan)
Field Goals Attempted	27 (12-27)	Kris Murray (Minnesota)	22 (12-22)	Jett Howard (Michigan)
Field Goal Percentage (min. 5 made)	.923 (12-13)	Filip Rebraca (SE Missouri State)	1.000 (7-7)	Sean McNeil (Ohio State)
3-Point Field Goals Made	6 (6-10)	Sandfort (MSU)/McCaffery (Nebraska)	7 (7-13)	Jett Howard (Michigan)
3-Point Field Goals Attempted	13	Kris Murray (Michigan/Nebraska)	13 (7-13)	Jett Howard (Michigan)
3-Point Field Goals Pct. (min. 5 made)	.714 (5-7)	Payton Sandfort (Northwestern)	.625 (5-8)	three times
Free Throws Made	15 (15-16)	Tony Perkins (Illinois)	12 (12-14)	A.J. Hoggard (Michigan State)
Free Throws Attempted	16	Tony Perkins (Illinois)	14 (12-14)	A.J. Hoggard (Michigan State)
Free Throw Pct. (min. 7 made)	1.000 (8-8)	Connor McCaffery (Iowa State)	1.000 (8-8)	Boo Buie (Northwestern)
Offensive Rebounds	8	Kris Murray (Georgia Tech)	6	Scott (Maryland)/Hawkins (Illinois)
<u>Defensive Rebounds</u>	12	Kris Murray (Georgia Tech)	11	Derrick Walker(Nebraska)
<u>Total Rebounds</u>	20	Kris Murray (Georgia Tech)	14	three times
<u>Assists</u>	13	Connor McCaffery (Ohio State)	13	Paul Mulcahy (Rutgers)
<u>Steals</u>	5	Rebraca (EIU)/McCaffery (Purdue)	4	six times
<u>Blocks</u>	4	Filip Rebraca (Seton Hall)	7	Dylan Brougham (Omaha)
Turnovers	6	Ahron Ulis (twice)	6	Brice Sensabaugh (Ohio State)





2022-23 IOWA RECORD WHEN...

When playing at home: When playing on the road: When playing on a neutral court:	14-3 4-7 1-3	When leading at the h When trailing at the h When tied at the half	nalf: 3-10	When wearing When wearing When wearing When wearing	Black: Gold:	8-2 6-5 5-3 0-3
When lowa scores 100 points or mo When lowa scores 90-99 points: When lowa scores 80-89 points: When lowa scores 70-79 points: When lowa scores under 70 points:	re:	4-0 5-0 6-1 3-5 1-7	lowa field goal per lowa 3-point per lowa 3-point per lowa free throw p	percentage at home:	532-1091 381-918 170-440 88-312 293-393	.488 .415 .386 .282
When opponent scores 100 points of When opponent scores 90-99 points When opponent scores 80-89 points When opponent scores 70-79 points When opponent scores 60-69 points	: : : :	1-0 0-2 3-4 6-4 6-3	On Sunday: On Monday: On Tuesday: On Wednesday:	9ercentage on road: 4-4 2-0 3-1 1-2	190-261	.728
When opponent scores fewer than 6 When lowa shoots at least 50% from When lowa shoots less than 50% from When opponent shoots at least 50% When opponent shoots less than 50% When lowa has higher FG% than opponent shoots less than 50% When lowa has higher FG% than opponent shoots less than 50% When lowa has higher FG% than opponent shoots less than 50% When lowa has higher FG% than opponent shoots less than 50% When lowa has higher FG% than opponent shoots less than 50% When loward less than 50% When les	n the field: m the field: from the fie % from the f		On Thursday: On Friday: On Saturday: On BTN: On CBS: On ESPN:	4-4 2-0 3-2 6-6 0-0 1-1		
When opponent has higher FG%: When FG% is equal: When lowa outrebounds opponent:		8-12 0-0	On ESPN2: On ESPNU: On B1G+: On FS1 On CBS SN: On NBC SN:	4-1 1-0 1-1 4-1 1-1 0-0		
When opponent has more rebounds When rebounds are equal: When lowa shoots at least 80% from When lowa shoots less than 80% from	n the line: m the line:	3-7 0-0 6-4 13-9	Fewest Points, Fir	1-1 0-0 Half: 58 vs. SE Missor rst Half: 21, at Purdue	e	
When opponent shoots at least 80% When opponent shoots less than 80 When lowa shoots more free throws When opponent shoots more free th When free throws attempts are equivalent when lowa has higher FT% than opponent has higher FT%: When FT% is equal:	% from the li s than oppon nrows: al:	ne: 8-9	Fewest Points Allo Most Points, Seco Fewest Points, Se Most Points Allov Fewest Points Allo Largest Halftime A	wed, First Half: 50 vs. wed, First Half: 22 at S and Half: 70 vs. Michi cond Half: 24 vs. Net wed, Second Half: 64 awed, Second Half: 23 Advantage: 21 vs. Oma Deficit: 18 vs. Penn S	Seton Hall igan State oraska vs. Michigan vs. Bethune- aha	
When lowa shoots at least 50% from When lowa shoots less than 50% from When opponent shoots at least 50% When opponent shoots less than 50 When lowa has a higher 3-point FG% When opponent has a higher 3-point When 3-point FG% is equal:	m 3-point ra from 3-poin % from 3-poi 6 than oppor	nge: 2 t range: nt range: 2	3-0 16-13 3-3 16-10 13-0 6-13 0-0			
When lowa has more assists than op When opponent has more assists: When assists are equal:	pponent:		13-3 3-9 3-1			
When Iowa has fewer turnovers that When opponent has fewer turnovers When turnovers are equal: When Iowa has more steals than op When opponent has more steals: When steals are equal:	s:		14-7 3-5 2-1 13-4 5-6 1-3			







IOWA SUPERLATIVES UNDER McCAFFERY

TEAM

Most Points Scored

1. 116 -- Savannah State (11/13/16)
2. 112 -- North Carolina A&T (11/11/22)
112 -- Michigan State (2/25/23)
112 -- Northwestern (3/10/22)
5. 111 -- SIU Edwardsville (11/26/10)
6. 110 -- Maryland (2/10/22)
110 -- Savannah State (12/22/18)

Fewest Points Allowed

36 -- Howard (11/15/12)

39 -- UNC Wilmington (11/8/13) 39 -- Northern Iowa (12/7/10) 40 -- Louisiana Monroe (11/16/10)

41 -- Abilene Christian (11/17/13)

Field Goals Made

eld Goals Made

43 -- Northwestern (3/10/22)
42 -- Savannah State (11/13/16)
42 -- Central Arkansas (12/19/11)
41 -- North Carolina A&T (11/11/22)
41 -- Northern Illinois (12/13/20)
40 -- Coppin State (11/15/15)
39 -- Nebraska (2/13/22)
39 -- Maryland (2/10/22)
39 -- Savannah State (12/22/18)
39 -- Kennesaw State (12/29/19)

Field Goals Attempted

87 -- Savannah State (11/13/16)

79 -- North Carolina A&T (11/11/22)

79 -- Oregon (3/18/12)

78 -- Minnesota (12/25/20) 77 -- Penn State (1/31/22) 77 -- Nebraska (1/7/20) 77 -- Nebraska (1/5/17)

Field Goal Percentage (20 Made)
1. .680 -- Illinois (1/20/19)
2. .643 -- Maryland (2/8/15)
3. .630 -- Indiana (1/29/12)
4. .627 -- Michigan (2/5/15)
5. .623 -- Abilene Christian (11/17/13)

3-Point Field Goals Made

20 -- Alabama State (11/18/21) * 19 -- Northwestern (3/10/22)

19 -- Northwestern (3/10/22) 19 -- Maryland (2/10/22) 19 -- Savannah State (12/22/18) 18 -- Savannah State (11/13/16) 17 -- North Carolina (12/8/20)

17 -- Michigan State (2/25/23)

3-Point Field Goals Attempted

44 -- Alabama State (11/18/21) * 43 -- Nebraska (3/4/21)

43 -- Savannah State (11/13/16) 4. 42 -- Savannah State (12/22/18) 5. 40 -- North Carolina (12/8/20) 6. 37 -- Nebraska (3/5/23)

3-Point FG Percentage (10 Made)
1. .714 (15-21) Illinois (1/20/19)
2. .655 (19-29) Northwestern (3/10/22)
3. .632 (12-19) Wisconsin (2/18/21)
4. .619 (13-21) Northern Illinois (11/17/11)

.615 (16-26) Maryland (2/25/17)

Free Throws Made

39 -- Indiana (2/21/17) 38 -- Omaha (11/10/13)

35 -- NC Central (11/16/21)

34 -- Green Bay (11/11/18) 34 -- Illinois (2/28/18)

6. 33 -- Illinois (1/11/18)

Free Throws Attempted

49 -- Omaha (11/10/13)
 47 -- Indiana (2/21/17)

45 -- Green Bay (11/11/18) 43 -- UM Eastern Shore (11/14/13) 43 -- Michigan State (1/28/14) 41 -- NC Central (11/16/21) 41 -- Illinois (2/28/18)

Free Throw Percentage (10 Made)
1. 1.000 (15-15) Illinois (3/8/20)
1.000 (15-15) Virginia (3/27/13)
3. 1.000 (13-13) Purdue (12/28/16)
4. .944 (17-18) Purdue (1/27/22)

.933 (14-15) Iowa State (12/9/21) .929 (26-28) North Florida (12/22/14) .926 (25-27) Rutgers (3/11/22) .926 (25-27) Penn State (2/28/15)

Most Rebounds

57 -- Western Illinois (12/3/20) 57 -- Western Illinois (12/3/20) 56 -- UNC Wilmington (11/4/13) 56 -- Brown (12/3/11) 56 -- SC State (12/19/12)

55 -- Minnesota (12/25/20)

Most Assists

34 -- Northern Illinois (12/29/17)

33 -- Savannah State (11/13/16)

32 -- Central Arkansas (12/19/11) 31 -- Coppin State (11/15/15)

30 -- Savannah State (12/22/18)

1. 19 – SIU Edwardsville (11/26/10) 2. 16 -- UMBC (12/6/14)

16 -- UMBC (12/6/14)
15 -- Indiana (1/13/22)
15 -- Western Michigan (11/22/21)
15 -- Rutgers (1/31/17)
14 -- Kennesaw State (12/29/19)
14 -- Maryland (1/19/17)
14 -- Marquette (11/19/15)
14 -- Penn (11/22/13)
14 -- Idaho St (12/4/10)
14 -- Chicago St (11/11/11)

Most Blocked Shots

1. 14 -- Drake (12/19/15) * 2. 13 -- Illinois (3/5/13)

12 -- UNC Wilmington (11/8/13) 12 -- Northern Illinois (11/26/14)

11 -- Michigan State (12/29/15)

10 -- Penn State (2/15/14)

10 -- UT-Pan American (11/9/12)

Fewest Turnovers

1. 3 -- Temple (3/18/16) 3 -- Drake (12/19/15) 3. 4 -- North Carolina A&T (11/11/22) 4 -- Illinois (12/6/21) 4 -- Virginia (11/29/21) 4 -- Michigan (1/17/16) 4 -- Northwestern (2/15/15)

* -- denotes school record

INDIVIDUAL

Most Points:

44 -- Luka Garza at Michigan (12/6/19) 42 -- Peter Jok vs. Memphis (11/26/16) 41 -- Luka Garza vs. Southern (11/27/20) 38 -- Luka Garza at Indiana (2/13/20)

37 -- Keegan Murray vs. Nebraska (2/13/22)

36 -- Luka Garza vs. Oregon (3/22/21) 35 -- Keegan Murray vs. Maryland (1/3/22) 35 -- Keegan Murray vs. Utah State (12/18/21) 35 -- Luka Garza vs. Western (Ilinois (12/3/20)

35 -- Peter Jok vs. Indiana (2/21/17)

Field Goals Made

1. 17 -- Luka Garza at Michigan (12/6/19)

17 -- Luka Garza at Michigan (12/6/19)
 15 -- Keegan Murray vs. Nebraska (2/13/22)
 14 -- Keegan Murray vs. Maryland (1/3/22)
 14 -- Luka Garza vs. Oregon (3/22/21)
 14 -- Luka Garza vs. Southern (11/27/20)
 14 -- Luka Garza at Indiana (2/13/20)
 7. 13 -- Kris Murray vs. Omaha (11/21/22)
 13 -- Keegan Murray vs. Utlah State (12/18/21)
 13 -- Luka Garza vs. Minnesota (1/10/21)
 13 -- Luka Garza vs. Iowa State (12/11/20)
 13 -- Luka Garza vs. Vestern Illipois (12/3/20)

13 -- Luka Garza vs. Western Illinois (12/3/20) 13 -- Luka Garza vs. Penn State (1/4/20)

3-Point FG Made

Field Goals Attempted

32 -- Luka Garza at Michigan (12/6/19)

28 -- Luka Garza vs. Penn State (2/29/20) 27 -- Luka Garza at Minnesota (12/25/20) 27 -- Kris Murray at Minnesota (2/12/23) 24 -- Devyn Marble vs. Wisconsin (1/5/14) 24 -- Peter Jok vs. Nebraska (1/5/17)

10 -- Jordan Bohannon at Maryland (2/10/22) *
 8 -- Keegan Murray vs. Indiana (3/12/22) 8 -- Jordan Bohannon vs. Nebraska (3/4/21)

8 -- Peter Jok vs. Memphis (11/26/16) 8 -- Jordan Bohannon vs. Maryland (2/25/17) 7 -- Jordan Bohannon vs. N. Carolina (12/8/20) 7 -- Jordan Bohannon vs. N'western (2/25/18)

7 -- Jordan Bohannon vs Notre Dame (11/29/16)

7 -- Jordan Bohannon vs TCU (3/19/17) 7 -- Devyn Marble vs Oregon (3/18/12)

7 - Matt Gatens vs Wisconsin (2/23/12) 7 – Matt Gatens vs Indiana (2/19/12)

3-Point Field Goals Attempted

1. 16 -- Jordan Bohannon at Maryland (2/10/22) 16 -- Jordan Bohannon vs. N. Carolina (12/8/20)

15 -- Jordan Bohannon at Notre Dame (12/3/16)

14 -- Jordan Bohannon at Syracuse (12/3/19) 14 -- Jordan Bohannon vs. Savannah St. (12/22/18) 14 -- Jordan Bohannon vs. N'western (2/25/18) 13 -- Kris Murray vs. Michigan (1/12/23) 13 -- Kris Murray vs. Nebraska (3/5/23)

Free Throws Made

22 -- Peter Jok vs. Indiana (2/21/17) *
 15 -- Tony Perkins vs. Indiana (2/4/23)
 14 -- Roy Devyn Marble vs. UNI (12/15/12) 14 -- Aaron White vs. Texas (11/20/14)

13 -- Tyler Cook vs. UAB (11/22/17) 13 -- Aaron White vs. Wisconsin (1/19/13)

Most Rebounds:

21 -- Keegan Murray vs. N.C. Central (11/16/21) 20 -- Kris Murray vs. Georgia Tech (11/29/22)

18 -- Keegan Murray vs. N'western (2/28/22) 18 -- Luka Garza vs. Wisconsin (1/27/20) 18 -- Luka Garza at Nebraska (1/7/20) 18 -- Adam Woodbury vs. Wisconsin (2/24/16) 17 -- Luka Garza at Minnesota (12/25/20)

17 -- Aaron White vs. Iowa State (12/13/13)

Most Assists

ost Assists

14 -- Jordan Bohannon vs. Minnesota (1/10/21)

13 -- Jordan Bohannon vs. TCU (3/19/17)

13 -- Connor McCaffery vs. Ohio State (2/16/23)

12 -- Mike Gesell vs. Minnesota (2/14/16)

12 -- Mike Gesell vs. Coppin State (11/15/15)

11 -- Joe Toussaint vs. Alabama St (11/18/21)

11 -- Jordan Bohannon vs. Wisconsin (1/23/18)

11 -- Jordan Bohannon vs. South Dakota (3/15/17)

11 -- Jordan Bohannon vs. Wisconsin (1/23/1 11 -- Jordan Bohannon vs. South Dakota (3/15/17) 11 -- Mike Gesell vs. Michigan (3/5/16) 11 -- Devyn Marble vs. Wisconsin (2/22/14) 11 -- Bryce Cartwright vs. Dayton (3/13/12)

7 -- Eric May vs. SIUE (11/26/10)

6 -- Joe Toussaint at Maryland (1/7/21) 6 -- Jordan Bohannon vs. Pitt (11/27/18) 6 -- Roy Devyn Marble vs. Penn (11/22/13) 6 -- Eric May at Wake Forest (11/30/10)

6 -- Eric May at Wake Forest (11/30/10)
5 -- Joe Toussaint vs. Kennesaw St (12/29/19)
5 -- Nicholas Baer vs. Drake (12/16/17)
5 -- Isaiah Moss vs. Indiana (3/9/17)
5 -- Jarryd Cole at Mich St (3/2/11)
5 -- Matt Gatens vs. Idaho St (12/4/10)
5 -- Aaron White vs. North Florida (12/22/14)
5 -- Mike Gesell at Penn State (2/28/15)
5 -- Filip Rebraca vs. Eastern Illinois (12/121/22)

5 -- Patrick McCaffery at Purdue (2/9/23)

Most Blocks

7 -- Melsahn Basabe vs. Iowa St (12/10/10) 7 -- Gabriel Olaseni vs. Illinois (3/5/13)

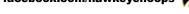
6 -- Nicholas Baer at Nebraska (1/5/17 6 -- Jarrod Uthoff vs. Minnesotà (2/14/16)

6 -- Jarrod Uthoff vs. Michigan State (12/29/15) 6 -- Nicholas Baer vs. Drake (12/19/15)

6 -- Melsahn Basabe vs. Ohio State (1/4/11)

hawkeyesports.com





Game 1 - Iowa 89, Bethune-Cookman 58

Official Box Score Bethune-Cookman vs Iowa Game Totals -- Final Statistics November 07, 2022 at Carver-Hawkeye Arena (Mediacom) - Iowa City



Bet	thune-Cookman 58															
No.	Player	S	Pts	FG	3FG	FT	OR	DR	TR	PF	Α	TO	Blk	Stl	Min	+/-
03	GARRETT, MARCUS	G	13	6-15	1-2	0-0	2	1	3	1	0	4	0	1	31	-33
05	MCENTIRE, DAMANI	G	4	1-5	0-0	2-2	2	2	4	4	1	2	0	0	17	-15
12	DAVIS, KEVIN	G	3	1-9	1-2	0-0	1	5	6	2	1	0	0	1	20	-20
22	ROBERTSON, DYLAN	F	11	5-8	0-0	1-1	1	4	5	1	0	0	0	0	30	-19
30	FRENCH, JOE	G	3	1-5	1-4	0-0	0	2	2	3	0	3	0	2	28	-41
01	HARMON, ZION	G	15	5-18	2-8	3-3	0	1	1	1	7	3	2	1	33	-12
02	GUDAVICIUS, LUKAS	G	5	2-2	0-0	1-1	1	5	6	2	0	1	0	1	17	3
23	CARTER-HOLLINGER, DERRICH	(F	0	0-1	0-0	0-0	1	2	3	1	2	0	0	0	13	-14
32	HULSEWE, ELIJAH	С	4	2-3	0-0	0-0	0	1	1	- 1	0	3	0	0	11	-4
	TEAM						2	0	2	0		0				
	TOTALS		58	23-66	5-16	7-7	10	23	33	16	11	16	2	6	200	
Perio		3FG		FG%	FT	FT%		ibali Re FG: 2ni								

renou		1 0 /6	31 0	31 0 /8		1 1 /0	Last FG: 2nd-00:04
1st Half	13-29	45%	5-10	50%	4-4	100%	Biggest Run: 6-0
2nd Half	10-37	27%	0-6	00%	3-3	100%	Largest lead: By 2 at 1st-19:2 Technical Fouls: None.
Game	23-66	34.8%	5-16	31.3%	7-7	100.0%	
lowa 80							

low	ra 89															
No.	Player	S	Pts	FG	3FG	FT	OR	DR	TR	PF	Α	TO	Blk	Stl	Min	+/-
00	REBRACA, FILIP	F	11	4-5	0-0	3-3	1	9	10	1	2	0	2	0	22	32
11	PERKINS, TONY	G	16	7-9	2-2	0-0	1	1	2	- 1	5	- 1	0	1	20	24
20	SANDFORT, PAYTON	G	13	5-11	3-9	0-0	1	3	4	0	4	0	0	0	23	28
22	MCCAFFERY, PATRICK	F	12	3-7	3-5	3-6	0	6	6	- 1	1	- 1	0	1	22	26
24	MURRAY, KRIS	F	14	5-8	1-4	3-3	2	4	6	3	2	4	1	1	23	35
01	ULIS, AHRON	G	4	2-6	0-3	0-0	1	3	4	1	3	0	1	0	22	16
04	DIX, JOSH	G	4	2-8	0-5	0-0	0	1	- 1	0	1	0	0	1	13	-1
05	BOWEN, DASONTE	G	6	3-7	0-1	0-0	0	2	2	- 1	4	2	0	2	17	2
10	ELDRIDGE, DANTE	G	0	0-0	0-0	0-0	0	1	- 1	0	1	0	0	0	3	-3
14	KINGSBURY, CARTER	G	0	0-0	0-0	0-0	0	2	2	0	0	1	0	0	3	-3
23	OGUNDELE, JOSH	С	2	1-2	0-0	0-0	3	0	3	0	1	- 1	0	3	11	-5
25	LAKETA, LUC	G	1	0-1	0-1	1-2	0	0	0	0	0	0	0	0	3	-3
30	MCCAFFERY, CONNOR	G	6	2-3	2-3	0-0	0	0	0	4	1	- 1	0	1	16	10
44	MULVEY, RILEY	С	0	0-0	0-0	0-0	0	0	0	0	0	0	1	0	3	-3
	TEAM						2	1	3	0		0				
	TOTALS		89	34-67	11-33	10-14	11	33	44	12	25	11	5	10	200	

Game	34-67	50.7%	11-33	33.3%	10-14	71.4%
2nd Half	14-33	42%	4-19	21%	3-5	60%
1st Half	20-34	59%	7-14	50%	7-9	78%
Shooting By Per Period	FG	FG%	3FG	3FG%	FT	FT%

Deadball Rebounds: 3,0 Last FG: 2nd-01:26 Biggest Run: 11-0 Largest lead: By 38 at 2nd-04:17 Technical Fouls: None.

Game Notes: Officials: Kelly Pfeifer, Alfred Smith, Kevin Raher Attendance: 9545	
Start Time: 07:01 PM ET End Time: 08:56 PM ET Game Duration: 1:55	

BC	35	23	
UI	54	35	
BC led for 0:15 Game was tied Times tied: 1	for 1:14.	38:29. hanges: 1	

Points	BC	UI
In the Paint	32	44
Off Turns	11	23
2nd Chance	7	6
Fast Break	10	33
Bench	24	23
Per Poss	0.784 26/74	1.236 39/72

Game 3 - Iowa 83,

Official Box Score Iowa vs Seton Hall Game Totals -- Final Statistics November 17, 2022 at Prudential Center



low	lowa 83															
No.	Player	S	Pts	FG	3FG	FT	OR	DR	TR	PF	Α	TO	Blk	Stl	Min	+/-
00	REBRACA, FILIP	F	10	3-6	0-1	4-5	4	7	11	3	1	0	4	2	35	
11	PERKINS, TONY	G	18	6-12	0-2	6-8	0	- 1	- 1	2	5	2	0	3	34	
20	SANDFORT, PAYTON	G	2	0-4	0-2	2-2	1	- 1	2	3	0	0	0	0	19	
22	MCCAFFERY, PATRICK	F	11	3-8	1-2	4-5	2	3	5	2	1	2	0	1	21	
24	MURRAY, KRIS	F	29	10-20	3-8	6-6	4	7	11	3	1	0	- 1	0	37	
01	ULIS, AHRON	G	8	2-6	0-0	4-5	1	2	3	1	2	1	0	0	27	
04	DIX, JOSH	G	0	0-0	0-0	0-0	0	0	0	0	0	0	0	0	1	
05	BOWEN, DASONTE	G	0	0-1	0-0	0-0	0	0	0	0	0	0	0	0	3	
30	MCCAFFERY, CONNOR	G	5	1-1	1-1	2-2	0	3	3	1	0	2	0	2	23	
	TEAM						1	1	2	0		1				
	TOTALS		83	25-58	5-16	28-33	13	25	38	15	10	8	5	8	200	

Shooting By Period Period	FG	FG%	3FG	3FG%	FT	FT%	Last FG: 2nd-01:36 Largest lead: By 16 at
1st Half	11-33	33%	3-10	30%	9-12	75%	Technical Fouls: #11 PERKINS,T @ 1st - 00:28;
2nd Half	14-25	56%	2-6	33%	19-21	90%	
Game	25-58	43.1%	5-16	31.3%	28-33	84.8%	

Seton Hall 67

No.	Player	S	Pts	FG	3FG	FT	OR	DR	TR	PF	Α	TO	Blk	Stl	Min	+/-
00	RICHMOND, KADARY	G	11	4-8	1-2	2-3	1	2	3	3	3	1	0	2	22	
04	SAMUEL, TYRESE	F	9	3-5	0-0	3-3	4	4	8	3	1	2	0	0	14	
13	NDEFO, KC	F	8	3-7	0-0	2-2	1	1	2	4	2	4	1	0	27	
15	HARRIS, JAMIR	G	11	4-9	3-7	0-0	0	1	1	1	1	0	0	1	25	
21	ODUKALE, FEMI	G	2	1-5	0-0	0-0	1	3	4	3	1	0	0	1	15	
01	JACKSON, TRAY	F	4	1-4	0-0	2-2	0	3	3	4	0	2	0	0	18	
02	DAWES, AL-AMIR	G	6	2-13	2-7	0-0	0	3	3	1	3	- 1	0	1	31	
14	DAVIS, DRE	F	13	5-10	2-4	1-1	2	2	4	3	2	1	0	0	23	
20	SANDERS, JAQUAN	G	0	0-0	0-0	0-0	0	0	0	0	0	1	0	0	2	
22	DAVIS, TAE	F	3	1-6	0-2	1-2	4	3	7	3	1	2	1	0	23	
	TEAM						5	0	5	0		2				
	TOTALS		67	24-67	8-22	11-13	18	22	40	25	14	16	2	5	200	

Gamo	24-67	35.8%	8-22	36 4%	11_13	84 6%	
2nd Half	18-37	49%	5-12	42%	4-6	67%	
1st Half	6-30	20%	3-10	30%	7-7	100%	Technical Fouls: None
Shooting By Period	od FG	FG%	3FG	3FG%	FT	FT%	Last FG: 2nd-03:29 Largest lead: By 8 at

Game Notes: Officials: DJ Carstensen, Kelly Pfelfer, Brian Dorsey Attendance: 8933 Start Time: 12:30 AM

Score	1st 2nd	TOT	
IOW	34 49	83	
SHU	22 45	67	

OW led for 31:25. Same was tied for	
Times tied: 1	Lead Changes: 1

Points	IOW	SHU
In the Paint	38	32
Off Turns	18	10
2nd Chance	11	19
Fast Break	7	6
Bench	13	26
Per Poss	1.258	0.957

Game 2 - #25 Iowa 112, North Carolina A&T

Official Box Score N.C. A&T vs Iowa Game Totals at 00:00 (2nd Period) November 11, 2022 at Carver-Hawkeye Arena (Mediacom) - Iowa City, IA



N.C	C. A&T 71															
No.	Player	S	Pts	FG	3FG	FT	OR	DR	TR	PF	Α	TO	Blk	Stl	Min	+/-
03	WOODS, KAM	G	18	7-19	2-9	2-2	2	5	7	2	3	6	0	0	34	-46
04	WATSON, MARCUS	G	16	7-11	2-4	0-0	1	4	5	4	1	3	1	0	20	-27
12	JOHNSON, AUSTIN	F	9	4-9	0-0	1-2	7	7	14	4	1	2	2	1	31	-27
24	HORTON, DEMETRIC	G	16	6-10	4-6	0-0	1	1	2	2	0	1	0	2	23	-30
25	FILMORE, WEBSTER	F	0	0-0	0-0	0-0	0	2	2	2	0	3	1	0	16	-26
00	DUKE, KYLE	G	4	1-3	0-0	2-2	1	0	1	3	0	1	0	0	14	-9
01	ROBINSON, JEREMY	F	3	1-1	1-1	0-0	0	1	1	1	0	- 1	0	0	7	-14
02	BETTIS, LOVE	G	0	0-3	0-1	0-0	0	2	2	2	1	2	0	0	8	-8
05	ELLIOTT, TYRESE	G	2	1-6	0-3	0-0	0	2	2	3	1	2	0	0	20	-5
20	MCDUFFIE, CHASE	G	0	0-1	0-1	0-0	0	1	1	1	0	0	0	0	6	0
23	HAMILTON, AHMAD	G	0	0-0	0-0	0-0	0	0	0	0	0	0	0	0	0	2
31	POWELL, DUNCAN	F	3	1-4	0-1	1-2	0	2	2	2	0	0	1	0	19	-15
	TEAM						0	1	1	0		- 1				
	TOTALS		71	28-67	9-26	6-8	12	28	40	26	7	22	5	3	199	

Shoo Peri o	ting By Period od	FG	FG%	3	FG	3FG%	FT	FI	г%		adball i			1					
1st	Half	13-35	37%	4-	-11	36%	2-2	100	1%	Big	gest R	un: 5-0							
2nd	Half	15-32	47%	5-	15	33%	4-6	67% Largest lead: By 0 at - Technical Fouls: #05 ELLIOTT.T (Admin Tech							Techr	ical) @			
Gaı	ne	28-67	41.8%	9-	26	34.6%	6-8	75.0	%		- 09:2		#00 L		.,. (10011		
low	ra 112																		
No.	Player			S	Pts	FG	3FG	FT	Ol		DR	TR	PF	Α	TO	Blk	Stl	Min	+/
00	REBRACA	, FILIP		F	12	4-9	0-0	4-4	- 2	2	3	5	2	2	0	2	0	24	37
11	PERKINS,	TONY		G	6	3-7	0-1	0-1	- (0	2	2	1	6	0	0	2	20	38
20	SANDFOR	T, PAYTO	N	G	17	7-10	3-6	0-1	- 2	2	3	5	0	3	0	0	1	22	35
22	MCCAFFE	RY, PATR	ICK	F	21	8-15	2-4	3-3	- (0	5	5	0	2	1	0	1	26	35
24	MURRAY,	KRIS		F	22	7-11	3-5	5-5	:	2	6	8	1	2	- 1	0	0	23	35
01	ULIS, AHR	ON		G	6	3-7	0-2	0-0	(0	0	0	1	4	0	0	0	16	6
04	DIX, JOSH			G	3	1-2	1-1	0-0	-	0	0	0	1	0	0	0	1	12	5
05	BOWEN, I	ASONTE		G	6	0-2	0-0	6-8	(0	3	3	0	2	1	0	0	18	6
14	KINGSBUI	RY, CART	ER	G	4	1-3	1-1	1-2		1	0	1	0	0	0	0	0	4	-3
23	OGUNDEL	E, JOSH		С	6	3-3	0-0	0-3	- 2	2	3	5	1	1	- 1	0	1	8	9
25	LAKETA, L	.UC		G	0	0-0	0-0	0-0	-	0	1	1	1	0	0	0	0	1	-4
30	MCCAFFE	RY, CON	NOR	G	5	2-5	1-2	0-0	. ;	3	0	3	1	3	0	0	1	16	6
44	MULVEY, F	RILEY		С	4	2-5	0-1	0-0		1	1	2	0	0	0	1	0	9	C

Game	41-79	51.9%	11-23	47.8%	19-27	70.4%	recinicar rouis. Ivone.
2nd Half	22-38	58%	6-11	55%	10-16	63%	Largest lead: By 46 at 2nd-01:3 Technical Fouls: None.
1st Half	19-41	46%	5-12	42%	9-11	82%	Biggest Run: 16-0
Shooting By Period	od FG	FG%	3FG	3FG%	FT	FT%	Deadball Rebounds: 2,0 Last FG: 2nd-01:56

Game Notes: Officials: Larry Scirotto, King Whetstone, Mason Siler Attendance: Not Counted Yet	- 1
Start Time: 08:01 PM ET	,

TOTALS

NAT led for 0:00. UI led for 39:23. Game was tied for 0:29. Times tied: 0 Lead Changes:

15 27

112 41-79 11-23 19-27

Points	NAT	UI
In the Paint	30	58
Off Turns	2	22
2nd Chance	11	21
Fast Break	4	17
Bench	12	34
Per Poss	0.922	1.418

Omaha 64 Game 4 - Iowa 100,

Official Box Score Omaha vs Iowa Game Totals -- Final Statistics November 21, 2022 at Carver-Hawkeye Arena (Mediacom) - Iowa City



Gai	ma ,	28-63	44.4%	2	14	21.49	6 5-8	62.5		recnnicai	rouis:	None.						
2nd Half 16-31 52%				- 2	2-7	299	% 2-4	50		Largest le Technical			st-18:	26				
1st	Half	12-32	38%		1-7	149	% 3-4	75	%	Biggest R	un: 4-0							
Shooting By Period Period FG FG%				3	FG	3FG	% FT	FT		Deadball			0					
	TOTALS				64	28-63	3-14	5-8	7	22	29	16	12	14	7	5	199	
	TEAM								0	0	0	0		0				
33	AROP, AKOI	_		F	8	4-7	0-1	0-0	2	3	5	3	0	2	0	1	16	-15
32	OSBURN, TO	YNC		G	5	2-4	1-2	0-0	0	1	1	2	0	0	0	0	13	-23
11	ROBINSON,	LA'MEL		G	7	3-8	1-2	0-0	0	1	1	2	4	4	0	- 1	24	-17
05	GLOVER, JA	'SEAN		G	2	1-1	0-0	0-0	1	0	1	0	2	0	0	1	6	(
04	BROWN, KE	NNEDY		F	6	3-4	0-0	0-0	0	2	2	1	0	0	0	0	14	-19
00	JUNGERS, I	UKE		F	6	3-8	0-2	0-0	0	3	3	0	0	0	0	0	13	-10
23	FIDLER, FR	ANKIE		F	6	2-5	0-0	2-2	0	3	3	2	3	0	0	0	31	-26
14	BROUGHAM	I, DYLAN	I	С	4	2-4	0-0	0-0	1	4	5	2	1	2	7	1	19	-14
10	SUTTON, M.	ARQUEL		F	5	2-5	0-0	1-2	3	2	5	1	1	2	0	- 1	20	-18
02	MARSHALL,	JAEDEN	1	G	9	3-10	1-5	2-4	0	2	2	2	1	0	0	0	27	-19
01	WHITE, JJ			G	6	3-7	0-2	0-0	0	1	1	1	0	4	0	0	16	-19
No.	Player			s	Pts	FG	3FG	FT	OR	DR	TR	PF	Α	TO	Blk	StI	Min	+/
	iaha 64																	

low	ra 100															
No.	Player	S	Pts	FG	3FG	FT	OR	DR	TR	PF	Α	TO	Blk	StI	Min	+/-
00	REBRACA, FILIP	F	8	3-4	0-0	2-4	3	5	8	0	1	0	1	0	21	18
01	ULIS, AHRON	G	7	2-5	2-4	1-2	0	0	0	- 1	4	1	0	1	21	24
20	SANDFORT, PAYTON	G	8	3-11	0-4	2-2	1	5	6	- 1	3	0	0	1	23	21
22	MCCAFFERY, PATRICK	F	16	4-8	1-3	7-7	0	5	5	- 1	3	1	0	3	27	17
24	MURRAY, KRIS	F	30	13-17	4-6	0-0	3	4	7	2	1	0	2	0	29	33
04	DIX, JOSH	G	9	3-5	3-4	0-0	0	1	- 1	1	1	2	0	0	16	11
05	BOWEN, DASONTE	G	7	3-6	0-1	1-2	0	1	1	3	3	2	0	1	18	19
10	ELDRIDGE, DANTE	G	2	1-1	0-0	0-0	0	0	0	0	1	0	0	0	2	1
14	KINGSBURY, CARTER	G	0	0-0	0-0	0-0	0	2	2	0	1	0	0	1	2	1
23	OGUNDELE, JOSH	С	1	0-1	0-0	1-2	1	1	2	2	1	0	1	1	9	7
25	LAKETA, LUC	G	0	0-1	0-1	0-0	0	1	1	0	0	0	0	0	1	-2
30	MCCAFFERY, CONNOR	G	12	4-5	2-3	2-2	0	2	2	1	4	3	0	1	23	27
44	MULVEY, RILEY	С	0	0-1	0-0	0-0	0	0	0	0	1	0	0	0	5	3
	TEAM						2	3	5	0		0				
	TOTALS		100	36-65	12-26	16-21	10	30	40	12	24	9	4	9	199	

OMA led for 0:05. UI led for 36:56. Game was tied for 2:42. Times tied: 1 Lead Changes: 1

		0 00,0		.0.2,0			- / 0
Game Notes:				Score	1st	2nd	TOT
Officials: LaMar Attendance: 946		dwin Young, Cha	d Barlow	OMA	28	36	64
Attenuance. 340	,,			UI	49	51	100
Start Time: 08:0 End Time: 09:43 Game Duration:	PM ET			OMA led for 0		or 36:56.	

Points	OMA	UI
In the Paint	40	40
Off Turns	8	17
2nd Chance	8	13
Fast Break	8	20
Bench	34	31
Per Poss	0.901	1.389







Game 5 - #25 Iowa 74, Clemson 71

Official Box Score Iowa vs Clemson Game Totals -- Final Statistics November 25, 2022 at Raider Arena (Mickey Englett Court) - Niceville



lowa 66

Start Time: 07:00 PM ET Neutral Court;

low	lowa 74															
No.	Player	S	Pts	FG	3FG	FT	OR	DR	TR	PF	Α	TO	Blk	Stl	Min	+/-
00	REBRACA, FILIP	F	9	3-7	0-0	3-7	3	7	10	3	2	1	0	0	36	3
11	PERKINS, TONY	G	11	1-6	0-1	9-10	0	4	4	4	2	3	0	2	21	9
20	SANDFORT, PAYTON	G	7	3-8	1-3	0-0	0	2	2	2	3	- 1	- 1	2	23	2
22	MCCAFFERY, PATRICK	F	21	7-14	1-6	6-7	3	2	5	0	1	1	- 1	0	31	-3
24	MURRAY, KRIS	F	10	4-17	0-5	2-2	4	8	12	2	0	0	0	1	35	8
01	ULIS, AHRON	G	5	2-5	1-3	0-0	0	1	1	1	1	0	1	0	22	-11
05	BOWEN, DASONTE	G	9	3-3	1-1	2-2	0	0	0	2	0	2	0	0	12	4
23	OGUNDELE, JOSH	С	2	0-0	0-0	2-2	1	1	2	0	2	0	0	1	4	0
30	MCCAFFERY, CONNOR	G	0	0-0	0-0	0-0	2	4	6	3	1	1	0	0	17	3
	TEAM						4	0	4	0		0				
	TOTALS		74	23-60	4-19	24-30	17	29	46	17	12	9	3	6	200	

Period	FG	FG%	3FG	3FG%	FT	FT%	Last FG: 2nd-00:35
1st Half	13-30	43%	2-11	18%	6-9	67%	Biggest Run: 7-0
2nd Half	10-30	33%	2-8	25%	18-21	86%	Largest lead: By 14 at 2nd-07:58 Technical Fouls: #20 SANDFORT.P (Admin Technical)
Game	23-60	38.3%	4-19	21.1%	24-30	80.0%	@ 1st - 04:48;

Cle	mson 71															
No.	Player	S	Pts	FG	3FG	FT	OR	DR	TR	PF	Α	TO	Blk	Stl	Min	+/-
01	HUNTER, CHASE	G	21	7-15	2-5	5-5	0	3	3	3	6	3	0	0	28	5
05	TYSON, HUNTER	F	13	4-11	3-5	2-2	3	5	8	3	2	0	0	1	37	-5
10	MIDDLEBROOKS, BEN	С	2	1-2	0-1	0-0	1	2	3	2	0	0	0	0	11	2
11	GALLOWAY, BREVIN	G	6	2-5	2-5	0-0	0	1	1	2	0	- 1	0	1	23	2
12	HEMENWAY, ALEX	G	7	2-8	1-5	2-3	0	2	2	4	2	- 1	0	1	31	5
00	BEADLE, JOSH	G	8	4-12	0-4	0-0	0	3	3	2	1	1	0	1	21	-12
02	HUNTER, DILLON	G	0	0-0	0-0	0-0	0	0	0	0	0	0	0	0	1	-2
04	SCHIEFFELIN, IAN	F	7	3-6	0-1	1-2	1	2	3	2	0	- 1	0	0	26	12
22	GODFREY, RJ	F	7	3-3	0-0	1-1	0	1	1	2	0	- 1	0	0	9	-6
24	HALL, PJ	F	0	0-2	0-0	0-0	3	1	4	3	0	1	0	0	13	-16
	TEAM						2	2	4	0		- 1				
	TOTALS		71	26-64	8-26	11-13	10	22	32	23	11	10	0	4	200	

Shooting By Period Period	f FG	FG%	3FG	3FG%	FT	FT%	Deadball Rebounds: 1,0
1st Half	11-31	35%	2-11	18%	3-4	75%	Biggest Run: 10-0
2nd Half	15-33	45%	6-15	40%	8-9	89%	Largest lead: By 1 at 1st-18:53 Technical Fouls: None.
Game	26-64	40.6%	8-26	30.8%	11-13	84.6%	

Game Notes:	Sco
Officials: Jeff Anderson, Doug Shows, John Gaffney Attendance: 1880	IU
	CU
Start Time: 07:10 PM ET End Time: 09:27 PM ET Game Duration: 2:17	IU led fo
Neutral Court;	Times tie

00	21	
IU led for 34:45. C Game was tied for Times tied: 6	r 5:03.	r 0:12. hanges: 2

Points	IU	CU
In the Paint	30	32
Off Turns	11	5
2nd Chance	20	10
Fast Break	17	11
Bench	16	22
Per Poss	1.121	1.029

Game 6 - TCU 79, #25 Iowa 66

Official Box Score Iowa vs TCU Game Totals at 00:00 (2nd Period) ber 26, 2022 at Raider Arena (Mickey Englett) - Niceville



IOW	/а ьь																	
No.	Player			S	Pts	FG	3FG	FT	OR	DR	TR	PF	Α		Blk	StI	Min	+/-
00	REBRAG	CA, FILIP		F	9	3-6	0-0	3-4	3	2	5	4	2	1	0	0	25	-17
11	PERKIN	S, TONY		G	15	7-15	0-2	1-2	0	0	0	2	0	2	2	3	21	-7
20	SANDFO	ORT, PAYT	ON	G	7	2-5	0-3	3-3	3	2	5	1	3	3	0	0	16	-2
22	MCCAF	FERY, PAT	RICK	F	0	0-5	0-3	0-0	0	0	0	1	0	1	0	0	16	-20
24	MURRA'	Y, KRIS		F	11	4-14	2-6	1-2	2	8	10	2	1	3	1	- 1	29	-12
01	ULIS, Al-	HRON		G	15	7-8	1-1	0-0	0	2	2	- 1	1	1	0	1	24	-8
04	DIX, JOS	SH		G	- 1	0-0	0-0	1-2	0	0	0	0	0	0	0	- 1	12	6
05	BOWEN	, DASONT	Έ	G	8	3-5	0-0	2-2	- 1	0	1	2	1	2	0	0	21	-4
23	OGUND	ELE, JOSH	4	С	0	0-0	0-0	0-0	0	0	0	1	1	2	1	0	11	5
30	MCCAF	FERY, CON	NOR	G	0	0-3	0-2	0-0	0	1	1	1	2	0	0	2	22	-10
44	MULVEY	, RILEY		С	0	0-0	0-0	0-0	0	- 1	1	0	0	0	0	0	3	4
	TEAM								1	2	3	0		0				
	TOTALS				66	26-61	3-17	11-15	10	18	28	15	11	15	4	8	200	
	ting By Perio	ıd													7			
	ting By Perio		FG%	3FG		3FG%	J-17		n, D	eadball	Reboui	ds: 1,0		10	•			
Perio	ting By Perio	FG 14-26	FG% 54%	3FG 2-6		3FG% 33%	FT 4-7	F1 57	<u>r%</u> L	eadball ast FG: i	Rebour 2nd-00:	nds: 1,0 24)		•			
Perio 1st	ting By Perio	d FG				3FG%	FT	FI	r% L % B ∞∠ L	eadball ast FG: iggest R argest le	Rebour 2nd-00: un: 8-0 ad: By	nds: 1,0 24 0 at 1s	t-04:0	07				
Perio 1st	ting By Perio od Half Half	FG 14-26	54%	2-6		3FG% 33%	FT 4-7	F1 57	r% D % B	eadball ast FG: i	Rebour 2nd-00: un: 8-0 ad: By	nds: 1,0 24 0 at 1s	t-04:0	07				
Period 1st 2nd Gai	ting By Period od Half Half me	FG 14-26 12-35	54% 34%	2-6 1-11 3-17	1	3FG% 33% 09% 17.6%	7-8 11-15	57 88 73.3	7% DL % B % To 09	eadball ast FG: : iggest R argest le achnical 5:59;	Reboui 2nd-00: lun: 8-0 ad: By Fouls:	ods: 1,0 24 0 at 1s #00 RE	t-04:0	07 NCA,F	(Class	s A) @) 1st -	
Period 1st l 2nd Gai TC l No.	ting By Period od Half Half me	FG 14-26 12-35 26-61	54% 34%	2-6 1-11 3-17	1 Pts	3FG% 33% 09% 17.6%	7-8 11-15	57 88 73.3	7% D.L. B.	eadball ast FG: : iggest R argest le achnical 5:59;	Reboui 2nd-00: lun: 8-0 lad: By Fouls:	ods: 1,0 24 0 at 1s #00 RB	t-04:t EBRA	D7 ACA,F	(Class	s A) @) 1st -	+/-
Period 1st 2nd Gai TC No.	ting By Period od Half Half me U 79 Player PEAVY,	14-26 12-35 26-61	54% 34%	2-6 1-11 3-17 S	1 Pts 16	3FG% 33% 09% 17.6% FG 7-17	FT 4-7 7-8 11-15 3FG 2-4	57 88 73.3 FT 0-0	7% D.L. 70 B.L. 70 P. 10	eadball ast FG:: iggest R argest le echnical 5:59; DR 8	Rebour 2nd-00: lun: 8-0 lad: By Fouls:	ods: 1,0 24 0 at 1s #00 RE	t-04:0 BRA	TO 1	(Class	Stl 2) 1st - Min 31	9
TCI No. 00	ting By Period od Half Half me U 79 Player PEAVY, MILES, I	14-26 12-35 26-61 MICAH MIKE	54% 34%	2-6 1-11 3-17 S G G	Pts 16 15	3FG% 33% 09% 17.6% FG 7-17 6-12	FT 4-7 7-8 11-15 3FG 2-4 1-4	73.3 FT 0-0 2-6	OR 0	eadball ast FG:: iggest Rargest le echnical 5:59; DR 8	Reboui 2nd-00: un: 8-0 lad: By Fouls: TR 8	ods: 1,0 24 0 at 1s #00 Ri	at-04:0 BRA	07 ACA,F	(Class	Stl 2 2	Min 31 32	9 10
TC No. 00 01 04	ting By Period od Half Half Half Me	FG 14-26 12-35 26-61 MICAH MIKE N, EDDIE	54% 34% 42.6%	2-6 1-11 3-17 s G G	Pts 16 15 8	3FG% 33% 09% 17.6% FG 7-17 6-12 4-6	4-7 7-8 11-15 3FG 2-4 1-4 0-0	57 88 73.3 FT 0-0 2-6 0-2	0 OR 0	eadball asst FG:: iggest Rargest le echnical 5:59; DR 8 3 4	Reboui 2nd-00: Jun: 8-0 iad: By Fouls: TR 8 3	ods: 1,0 24 0 at 1s #00 RE	A 2 5 3	07 ACA,F TO 1 4	(Class	Stl 2 2 0	Min 31 32 23	9 10 24
TC: No. 00 01 04 05	ting By Period Half Half me U 79 Player PEAVY, MILES, I LAMPKII O'BANN	FG 14-26 12-35 26-61 MICAH MIKE N, EDDIE ON, CHUC	54% 34% 42.6%	2-6 1-11 3-17 S G G C	Pts 16 15 8 7	3FG% 33% 09% 17.6% FG 7-17 6-12 4-6 3-4	FT 4-7 7-8 11-15 3FG 2-4 1-4 0-0 1-2	FT 0-0 2-6 0-2 0-0	OR 0 5 1	eadball ast FG: : iggest Rargest leachnical 5:59; DR 8 3 4 3	Rebouii 2nd-00: lun: 8-0 lad: By Fouls: TR 8 3 9	PF 4 1 2 4	A 2 5 3 1	07 ACA,F	(Class Blk 1 0 2	Stl 2 2 0 0	Min 31 32 23 21	9 10 24 6
TC No. 00 01 04 05 11	ting By Period Half Half me U 79 Player PEAVY, MILES, I LAMPKII O'BANN WALKEF	HICAH MICAH MIKE N, EDDIE ON, CHUC R, RONDE	54% 34% 42.6%	2-6 1-11 3-17 s G G C F G	Pts 16 15 8 7 9	3FG% 33% 09% 17.6% FG 7-17 6-12 4-6 3-4 3-7	FT 4-7 7-8 11-15 3FG 2-4 1-4 0-0 1-2 0-1	FT 0-0 2-6 0-2 0-0 3-3	OR 0 5 1 1	eadball ast FG:: iggest R argest le achnical 5:59; DR 8 3 4 3 1	Rebouii 2nd-00: un: 8-0 ad: By Fouls: TR 8 3 9 4	PF 4 1 2 4 3	A 2 5 3 1 2	TO 1 4 1 1 1 1	Blk 1 0 2 0 0	Stl 2 2 0 0 0	Min 31 32 23 21 33	9 10 24 6 6
TC No. 00 01 04 05 11 03	ting By Period od Half Half me U 79 Player PEAVY, MILES, I LAMPKII O'BANK WALKEF HAGGEI	FG 14-26 12-35 26-61 MICAH MIKE N, EDDIE ON, CHUC RT, RONDE! RTY, PJ	54% 34% 42.6%	2-6 1-11 3-17 s G G C F G G	Pts 16 15 8 7 9 3	3FG% 33% 09% 17.6% FG 7-17 6-12 4-6 3-4 3-7 1-1	FT 4-7 7-8 11-15 3FG 2-4 1-4 0-0 1-2 0-1 0-0	FT 0-0 2-6 0-2 0-0 3-3 1-2	OR 0 5 1 1 0	eadball ast FG:: iggest Riggest Rechnical 5:59; DR 8 3 4 3 1	Rebouir 2nd-00: Jun: 8-0 lad: By Fouls: TR 8 3 9 4 2	PF 4 1 2 4 3 0	A 2 5 3 1 2 0	TO 1 4 1 1 2	Blk 1 0 2 0 0 0	Stll 2 2 0 0 0 0 0	Min 31 32 23 21 33 8	9 10 24 6 6 -1
Period 1st 2nd Gar TC No. 00 01 04 05 11	ting By Period od Half Half Half me U 79 Player PEAVY, MILES, I LAMPAIN WALKEF HAGGEI CORK,)	FG 14-26 12-35 26-61 MICAH MIKE N, EDDIE ON, CHUC RT, RONDE! RTY, PJ	54% 34% 42.6%	2-6 1-11 3-17 s G G C F G	Pts 16 15 8 7 9	3FG% 33% 09% 17.6% FG 7-17 6-12 4-6 3-4 3-7	FT 4-7 7-8 11-15 3FG 2-4 1-4 0-0 1-2 0-1	FT 0-0 2-6 0-2 0-0 3-3	OR 0 5 1 1	eadball ast FG:: iggest R argest le achnical 5:59; DR 8 3 4 3 1	Rebouii 2nd-00: un: 8-0 ad: By Fouls: TR 8 3 9 4	PF 4 1 2 4 3	A 2 5 3 1 2	TO 1 4 1 1 1 1	Blk 1 0 2 0 0	Stl 2 2 0 0 0	Min 31 32 23 21 33	9 10 24 6 6

Game	34-62	54.8%	5-1	4	35.7%	6-13	46.2	.2% 05:59; #04 LAMPKIN,E (Class A) @ 2nd - 16:39;							39;		
2nd Half	18-32	56%	3-	7	43%	4-8		50% Largest lead: By 23 at 2nd-04:40 Technical Fouls: #00 PEAVY.M (Class A									
1st Half	16-30	53%	2-	7	29%	2-5	40	1% B	iggest F	un: 10-	0						
Shooting By Peri Period	iod FG	FG%	3F	G	3FG%	FT	F		eadball			0					
TOTAL	S			79	34-62	5-14	6-13	13	28	41	17	19	15	5	8	200	
TEAM								0	4	4	0		2				
21 COLES	, JAKOBE		F	4	2-5	0-1	0-0	4	3	7	1	4	2	0	3	23	12
13 WELLS	, SHAHADA		G	7	3-4	1-2	0-0	0	1	1	0	2	1	0	1	12	10
12 CORK,	XAVIER		F	10	5-6	0-0	0-0	2	U	2	2	U	U	2	U	17	-11

Game	34-62	54.8%	5-14	35.7%	6-13	46.2%
2nd Half	18-32	56%	3-7	43%	4-8	50%
1st Half	16-30	53%	2-7	29%	2-5	40%
Period	FG	FG%	3FG	3FG%	FT	FT%

UI led for 0:00. TCU led for 37:16. Game was tied for 2:44. Times tied: 4 Lead Changes: 0

Points	UI	TCU
In the Paint	42	58
Off Turns	14	22
2nd Chance	11	17
Fast Break	18	12
Bench	24	24
Per Poss	0.930	1.179

Game 7 - Iowa 81, Georgia Tech 65

Official Box Score Georgia Tech vs Iowa Game Totals -- Final Statistics November 29, 2022 at Carver-Hawkeye Arena (Mediacom) - Iowa City



Ge	orgia Tech 65															
No.	Player	S	Pts	FG	3FG	FT	OR	DR	TR	PF	Α	TO	Blk	Stl	Min	+/-
03	COLEMAN, DALLAN	G	12	4-10	2-6	2-3	0	0	0	4	0	1	0	0	30	-16
04	FRANKLIN, JA'VON	F	7	2-6	0-0	3-3	2	5	7	3	4	2	1	1	29	-14
05	SMITH, DEIVON	G	10	5-13	0-1	0-0	3	5	8	3	4	2	0	1	33	-15
13	KELLY, MILES	G	21	8-14	4-8	1-2	1	3	4	2	1	3	0	0	35	-12
14	MOORE, JALON	F	10	4-5	0-0	2-2	4	4	8	3	0	2	0	3	29	-8
00	TERRY, LANCE	G	2	1-6	0-4	0-0	0	2	2	- 1	2	0	0	0	18	-10
01	STURDIVANT, KYLE	G	3	1-5	1-2	0-0	0	1	- 1	3	1	0	0	1	13	-4
11	MAXWELL, TRISTAN	G	0	0-4	0-2	0-0	0	0	0	1	1	0	0	0	9	-2
23	MEKA, JORDAN	F	0	0-1	0-0	0-0	0	0	0	- 1	0	0	0	0	3	1
	TEAM						5	0	5	0		1				
	TOTALS		65	25-64	7-23	8-10	15	20	35	21	13	11	1	6	200	
Shoo	ting By Period							a a d b a ll	Dahau	ada d						

Game	25-64	39.1%	7-23	30.4%	8-10	80.0%	b				
2nd Half	12-31	39%	4-12	33%	8-10	80%		Largest le Technica			
1st Half	13-33	39%	3-11	27%	0-0	0%	6	Biggest F	Run: 9-0)	
Shooting By Period Period	FG	FG%	3FG	3FG%	FT	FT%		Deadball Last FG:			,0
IOIALS			0.	20-04	7-23	0-10	13	20	33	21	13

low	ra 81															
No.	Player	S	Pts	FG	3FG	FT	OR	DR	TR	PF	Α	TO	Blk	Stl	Min	+/-
00	REBRACA, FILIP	F	13	4-8	0-0	5-10	5	2	7	3	2	5	1	2	30	19
01	ULIS, AHRON	G	0	0-4	0-1	0-0	0	0	0	1	5	0	0	2	22	4
11	PERKINS, TONY	G	11	4-9	0-3	3-6	1	1	2	2	3	1	1	0	33	9
22	MCCAFFERY, PATRICK	F	9	2-8	1-5	4-5	0	3	3	0	0	1	1	0	26	8
24	MURRAY, KRIS	F	31	11-18	4-8	5-8	8	12	20	1	4	2	2	0	39	15
05	BOWEN, DASONTE	G	2	1-1	0-0	0-0	0	0	0	0	2	0	1	0	6	6
20	SANDFORT, PAYTON	G	5	2-8	1-5	0-0	1	1	2	2	2	0	0	0	14	6
30	MCCAFFERY, CONNOR	G	10	3-4	3-4	1-2	4	6	10	2	3	0	0	1	31	13
	TEAM						0	0	0	0		0				
	TOTALS		81	27-60	9-26	18-31	19	25	44	11	21	9	6	5	200	

Shooting By Perio Period	FG	FG%	3FG	3FG%	FT	FT%	Deadball Rebounds: 7,0 Last FG: 2nd-00:16
1st Half	14-35	40%	4-18	22%	8-16	50%	Biggest Run: 9-0
2nd Half	13-25	52%	5-8	63%	10-15	67%	Largest lead: By 17 at 2nd-05:06 Technical Fouls: None.
Game	27-60	45.0%	9-26	34.6%	18-31	58.1%	

Score 1st 2nd TOT Start Time: 09:07 PM ET End Time: 11:06 PM ET Game Duration: 1:00

GT	29	36	65	
UI	40	41	81	
GT led for 0:3		36:28.		
Times tied: 2		hanges: 1		

Points	GT	UI
n the Paint	34	36
Off Turns	13	16
nd Chance	15	27
ast Break	5	5
Bench	5	17
or Doce	0.970	1.328

Game 8 - #15 Duke 74, Iowa 62

Official Box Score Iowa vs Duke
Game Totals -- Final Statistics
December 06, 2022 at Madison Square Garden (MSG) - New York



	TOTALS		62	25-63	3-16	9-15	9	26	35	15	11	7	3	3	199	
	TEAM						2	6	8	0		0				
30	MCCAFFERY, CONNOR	G	4	1-2	0-1	2-2	0	- 1	- 1	4	1	0	0	1	23	-4
23	OGUNDELE, JOSH	С	2	1-1	0-0	0-0	0	0	0	0	0	0	0	0	7	5
20	SANDFORT, PAYTON	G	4	2-7	0-4	0-0	1	- 1	2	3	2	0	0	1	14	-2
05	BOWEN, DASONTE	G	12	5-7	0-0	2-2	0	1	- 1	2	- 1	1	0	0	16	3
04	DIX, JOSH	G	0	0-0	0-0	0-0	0	- 1	- 1	0	0	0	0	0	4	3
24	MURRAY, KRIS	F	8	3-9	0-3	2-4	3	4	7	- 1	3	0	0	0	36	-8
22	MCCAFFERY, PATRICK	F	12	4-8	1-3	3-4	0	4	4	1	1	3	0	0	22	-14
11	PERKINS, TONY	G	5	2-10	1-2	0-0	0	2	2	2	1	1	0	1	22	-10
01	ULIS, AHRON	G	5	2-7	1-3	0-0	0	- 1	- 1	1	2	1	0	0	21	-14
00	REBRACA, FILIP	F	10	5-12	0-0	0-3	3	5	8	1	0	1	3	0	33	-19
No.	Player	S	Pts	FG	3FG	FT	OR	DR	TR	PF	Α	TO	Blk	Stl	Min	+;

Game	25-63	39.7%	3-16	18.8%	9-15	60.0%	
2nd Half	13-31	42%	1-7	14%	4-9	44%	Largest lead: By 1 at 1st-16:2- Technical Fouls: None.
1st Half	12-32	38%	2-9	22%	5-6	83%	Biggest Run: 8-0
Shooting By Period Period	FG	FG%	3FG	3FG%	FT	FT%	Deadball Rebounds: 1,0 Last FG: 2nd-00:13

Du	ke 74															
No.	Player	S	Pts	FG	3FG	FT	OR	DR	TR	PF	Α	TO	Blk	Stl	Min	+/-
01	LIVELY II, DERECK	С	2	1-1	0-0	0-0	1	1	2	3	0	1	2	1	13	3
03	ROACH, JEREMY	G	22	8-18	3-6	3-3	1	1	2	0	3	- 1	0	0	37	20
05	PROCTOR, TYRESE	G	8	3-6	1-3	1-2	0	1	1	4	3	0	0	1	29	14
25	MITCHELL, MARK	F	17	6-8	0-1	5-5	0	5	5	0	1	1	1	0	29	14
30	FILIPOWSKI, KYLE	С	12	5-15	1-4	1-3	4	6	10	- 1	1	2	0	1	25	8
00	WHITEHEAD, DARIQ	F	8	3-7	1-3	1-1	1	5	6	2	3	- 1	0	0	21	-5
02	BLAKES, JAYLEN	G	0	0-3	0-1	0-0	0	4	4	0	1	0	0	0	9	-1
13	GRANDISON, JACOB	F	3	1-3	1-2	0-0	1	1	2	1	0	0	1	0	12	2
15	YOUNG, RYAN	С	2	1-2	0-0	0-0	2	9	11	3	1	- 1	3	0	25	5
	TEAM						1	1	2	0		2				
	TOTALS		74	28-63	7-20	11-14	11	34	45	14	13	9	7	3	199	

Period 1st Half 2nd Half	14-27 14-36	52% 39%	6-11 1-9	3FG% 55% 11%	3-5 8-9	60% 89%	Deadball Rebounds: 1,0 Last FG: 2nd-00:13 Biggest Run: 7-0 Largest lead: By 18 at 2nd Technical Fouls: None.
Game	28-63	44.4%	7-20	35.0%	11-14	78.6%	recnnical Fours: None.

Dorsey Attendance: 17828

Start Time: 10:06 PM ET End Time: 12:02 AM ET Game Duration: 1:56 Neutral Court;

Points	IOW	DUK
In the Paint	34	36
Off Turns	6	8
2nd Chance	11	2
Fast Break	8	11
Bench	22	13
Per Poss	0.925	1.138





Game 9 - Iowa 75, #20 Iowa State 56

Official Box Score John Store Jowa St. vs Jowa Game Totals -- Final Statistics December 08, 2022 at Carver-Hawkeye Arena (Mediacom) - Iowa City



	/a St. 56																	
No.	Player			s	Pts	FG	3FG	FT	OR	DR	TR	PF	Α	то	Blk	StI	Min	+/-
02	GRILL, C	ALEB		G	2	1-6	0-5	0-0	0	4	4	0	1	1	0	0	30	-15
03	LIPSEY,	TAMIN		G	11	5-8	1-2	0-0	3	2	5	4	5	2	1	2	33	-15
05	KUNC, A	LJAZ		F	5	1-4	1-3	2-2	1	2	3	4	0	1	0	1	27	-18
13	HOLMES	S, JAREN		G	7	3-12	0-3	1-2	0	1	1	2	2	4	0	2	27	-21
21	OSUNNI	YI, OSUN		С	4	2-4	0-0	0-0	1	0	1	4	- 1	3	0	0	10	-14
04	WATSON	N, DEMAR	ION	G	0	0-1	0-1	0-0	0	2	2	1	0	1	0	0	7	-2
12	JONES,	ROBERT		F	11	5-8	0-0	1-2	4	6	10	2	2	1	0	0	27	-3
22	KALSCH	EUR, GAE	3E	G	12	5-13	1-7	1-1	0	2	2	0	0	2	1	3	33	-2
24	WARD, H	HASON		С	4	2-3	0-1	0-0	0	1	1	3	0	0	0	0	5	-5
	TEAM								0	0	0	0		0				
	TOTALS				56	24-59	3-22	5-7	9	20	29	20	11	15	2	8	199	
Shoo	ting By Period od	f FG	FG%	3	FG	3FG ⁹	% FT	F		Deadball Last FG:			0					
1st	Half	10-31	32%	0-	-11	009	% 0-0	0		Last ⊢G∶. Biggest R								
2nd	Half	14-28	50%	3-	-11	279	% 5-7	71		Largest le Technical								
Gai	me	24-59	40.7%	3-	22	13.6%	6 5-7	71.4		recrimear	i ouis.	INOITO.						
No.	/a 75 Player			S	Pts	FG	3FG	FT	OR	DR	TR	PF	A	то	Blk	StI	Min	
No.	Player REBRAC			F	22	9-11	2-2	2-5	5	6	11	2	4	2	3	0	37	22
No. 00 01	Player REBRAC ULIS, AF	IRON		F G	22 8	9-11 2-5	2-2 2-2	2-5 2-2	5 0	6 7	11 7	0	4	2 6	3 0	0	37 36	22 18
No. 00 01 11	Player REBRAC ULIS, AH PERKINS	IRON S, TONY	Dior	F G G	22 8 10	9-11 2-5 3-11	2-2 2-2 2-4	2-5 2-2 2-2	5 0 0	6 7 6	11 7 6	2 0 4	4 2 3	2 6 1	3 0 1	0 2 2	37 36 31	22 18 18
No. 00 01 11 22	Player REBRAC ULIS, AH PERKINS MCCAFF	IRON S, TONY ERY, PAT		F G G F	22 8 10 13	9-11 2-5 3-11 5-8	2-2 2-2 2-4 3-5	2-5 2-2 2-2 0-0	5 0 0	6 7 6 1	11 7 6 1	2 0 4 1	4 2 3 1	2 6 1 2	3 0 1 0	0 2 2 0	37 36 31 28	22 18 18 11
No. 00 01 11 22 30	Player REBRAC ULIS, AH PERKINS MCCAFF MCCAFF	IRON S, TONY ERY, PAT ERY, CON		F G F G	22 8 10 13 14	9-11 2-5 3-11 5-8 2-7	2-2 2-2 2-4 3-5 2-7	2-5 2-2 2-2 0-0 8-8	5 0 0 0	6 7 6 1 3	11 7 6 1 3	2 0 4 1 2	4 2 3 1 4	2 6 1 2 0	3 0 1 0 0	0 2 2 0 2	37 36 31 28 36	22 18 18 11 11
No. 00 01 11 22 30 04	Player REBRAC ULIS, AH PERKINS MCCAFF MCCAFF DIX, JOS	IRON S, TONY ERY, PAT ERY, CON	NNOR	F G F G	22 8 10 13 14 2	9-11 2-5 3-11 5-8 2-7 1-1	2-2 2-2 2-4 3-5 2-7 0-0	2-5 2-2 2-2 0-0 8-8 0-0	5 0 0 0 0	6 7 6 1 3	11 7 6 1 3	2 0 4 1 2	4 2 3 1 4 0	2 6 1 2 0	3 0 1 0 0	0 2 2 0 2	37 36 31 28 36 10	22 18 18 11 18 0
No. 00 01 11 22 30 04 05	Player REBRAC ULIS, AH PERKINS MCCAFF MCCAFF DIX, JOS BOWEN,	IRON S, TONY ERY, PAT ERY, CON SH , DASONT	NNOR	F G G G	22 8 10 13 14 2 0	9-11 2-5 3-11 5-8 2-7 1-1 0-0	2-2 2-2 2-4 3-5 2-7 0-0 0-0	2-5 2-2 2-2 0-0 8-8 0-0 0-0	5 0 0 0 0 1	6 7 6 1 3 0	11 7 6 1 3 1	2 0 4 1 2 0	4 2 3 1 4 0	2 6 1 2 0 0 2	3 0 1 0 0 0	0 2 2 0 2 0 0	37 36 31 28 36 10 3	22 18 18 11 18 0 2
No. 00 01 11 22 30 04 05 20	Player REBRAC ULIS, AH PERKINS MCCAFF MCCAFF DIX, JOS BOWEN, SANDFC	IRON S, TONY ERY, PAT ERY, CON SH , DASONT ORT, PAYT	NNOR E ON	F G G G G	22 8 10 13 14 2 0 6	9-11 2-5 3-11 5-8 2-7 1-1 0-0 2-5	2-2 2-2 2-4 3-5 2-7 0-0 0-0 1-3	2-5 2-2 2-2 0-0 8-8 0-0 0-0 1-2	5 0 0 0 1 0	6 7 6 1 3 0 1 3	11 7 6 1 3 1 1 3	2 0 4 1 2 0 0	4 2 3 1 4 0 1	2 6 1 2 0 0 2 2	3 0 1 0 0 0 0	0 2 2 0 2 0 0 0	37 36 31 28 36 10 3	22 18 18 11 18 0 2
No. 00 01 11 22 30 04 05	Player REBRAC ULIS, AH PERKINS MCCAFF MCCAFF DIX, JOS BOWEN, SANDFC OGUNDE	IRON S, TONY ERY, PAT ERY, CON SH , DASONT	NNOR E ON	F G G G	22 8 10 13 14 2 0	9-11 2-5 3-11 5-8 2-7 1-1 0-0	2-2 2-2 2-4 3-5 2-7 0-0 0-0	2-5 2-2 2-2 0-0 8-8 0-0 0-0	5 0 0 0 1 0 0	6 7 6 1 3 0 1 3	11 7 6 1 3 1 1 3 0	2 0 4 1 2 0 0 1 2	4 2 3 1 4 0	2 6 1 2 0 0 2 2 2	3 0 1 0 0 0	0 2 2 0 2 0 0	37 36 31 28 36 10 3	22 18 18 11 18 0 2
No. 00 01 11 22 30 04 05 20	Player REBRAC ULIS, AH PERKINS MCCAFF DIX, JOS BOWEN, SANDFC OGUNDE TEAM	IRON S, TONY ERY, PAT ERY, CON SH , DASONT ORT, PAYT	NNOR E ON	F G G G G	22 8 10 13 14 2 0 6	9-11 2-5 3-11 5-8 2-7 1-1 0-0 2-5 0-0	2-2 2-2 2-4 3-5 2-7 0-0 0-0 1-3 0-0	2-5 2-2 2-2 0-0 8-8 0-0 0-0 1-2 0-0	5 0 0 0 0 1 0 0 0	6 7 6 1 3 0 1 3 0	11 7 6 1 3 1 1 3 0 2	2 0 4 1 2 0 0 1 2	4 2 3 1 4 0 1 1 0	2 6 1 2 0 0 2 2 2 1	3 0 1 0 0 0 0 0	0 2 2 0 2 0 0 0	37 36 31 28 36 10 3 16 3	22
No. 00 01 11 22 30 04 05 20	Player REBRAC ULIS, AH PERKINS MCCAFF MCCAFF DIX, JOS BOWEN, SANDFC OGUNDE	IRON S, TONY ERY, PAT ERY, CON SH , DASONT ORT, PAYT	NNOR E ON	F G G G G	22 8 10 13 14 2 0 6	9-11 2-5 3-11 5-8 2-7 1-1 0-0 2-5	2-2 2-2 2-4 3-5 2-7 0-0 0-0 1-3	2-5 2-2 2-2 0-0 8-8 0-0 0-0 1-2	5 0 0 0 1 0 0	6 7 6 1 3 0 1 3	11 7 6 1 3 1 1 3 0	2 0 4 1 2 0 0 1 2	4 2 3 1 4 0 1	2 6 1 2 0 0 2 2 2	3 0 1 0 0 0 0	0 2 2 0 2 0 0 0	37 36 31 28 36 10 3 16	22 18 18 11 18 0 2
No. 00 01 11 22 30 04 05 20 23	Player REBRAC ULIS, AH PERKINS MCCAFF MCCAFF DIX, JOS BOWEN, SANDFC OGUNDE TEAM TOTALS	HRON S, TONY FERY, PAT FERY, CON SH , DASONT DRT, PAYT ELE, JOSH	NNOR E ON H	F G G G G G C	22 8 10 13 14 2 0 6 0	9-11 2-5 3-11 5-8 2-7 1-1 0-0 2-5 0-0	2-2 2-2 2-4 3-5 2-7 0-0 0-0 1-3 0-0	2-5 2-2 2-2 0-0 8-8 0-0 0-0 1-2 0-0	5 0 0 0 0 1 0 0 0 1 7	6 7 6 1 3 0 1 3 0 1 28	11 7 6 1 3 1 1 3 0 2 35	2 0 4 1 2 0 0 1 2 0	4 2 3 1 4 0 1 1 0	2 6 1 2 0 0 2 2 2 1	3 0 1 0 0 0 0 0	0 2 2 0 2 0 0 0	37 36 31 28 36 10 3 16 3	22 18 18 11 18 0 2
No. 00 01 11 22 30 04 05 20 23 Shoo Perio	Player REBRAC ULIS, AH PERKINS MCCAFF MCCAFF DIX, JOS BOWEN, SANDFC OGUNDE TEAM TOTALS	FERNATION S, TONY FERY, PAT FERY, COM SH , DASONT DRT, PAYT FELE, JOSH	NNOR E ON H FG%	F G G G G C	22 8 10 13 14 2 0 6 0	9-11 2-5 3-11 5-8 2-7 1-1 0-0 2-5 0-0 24-48	2-2 2-2 2-4 3-5 2-7 0-0 0-0 1-3 0-0	2-5 2-2 2-2 0-0 8-8 0-0 0-0 1-2 0-0	5 0 0 0 0 1 0 0 0 1 7	6 7 6 1 3 0 1 3 0 1 28 Deadball Last FG:	11 7 6 1 3 1 1 3 0 2 35	2 0 4 1 2 0 0 1 2 0 1 2 0	4 2 3 1 4 0 1 1 0	2 6 1 2 0 0 2 2 2 1	3 0 1 0 0 0 0 0	0 2 2 0 2 0 0 0	37 36 31 28 36 10 3 16 3	22 18 18 11 18 0 2
No. 00 01 11 22 30 04 05 20 23 Shoop Period 1st	Player REBRAC ULIS, AH PERKINS MCCAFF DIX, JOS BOWEN, SANDFC OGUNDE TEAM TOTALS Half	HRON S, TONY FERY, PAT FERY, CON SH I, DASONT DRT, PAYT FELE, JOSH ### FG 13-25	NNOR TE ON H FG% 52%	F G G G G C	22 8 10 13 14 2 0 6 0	9-11 2-5 3-11 5-8 2-7 1-1 0-0 2-5 0-0 24-48 3FG% 50%	2-2 2-2 2-4 3-5 2-7 0-0 0-0 1-3 0-0 12-23	2-5 2-2 2-2 0-0 8-8 0-0 0-0 1-2 0-0 15-19	5 0 0 0 0 1 0 0 0 1 7	6 7 6 1 3 0 1 3 0 1 28 Deadball Last FG::Biggest R Largest R Large	11 7 6 1 3 1 1 3 0 2 35 Rebour 2nd-03:	2 0 4 1 2 0 0 1 2 0 1 2 0 1 2 0	4 2 3 1 4 0 1 1 0 0	2 6 1 2 0 0 2 2 2 2 1	3 0 1 0 0 0 0 0	0 2 2 0 2 0 0 0	37 36 31 28 36 10 3 16 3	22 18 18 11 18 0 2
No. 00 01 11 22 30 04 05 20 23 Shoop Period 1st	Player REBRAC ULIS, AH PERKINS, MCCAFF MCCAFF DIX, JOS BOWEN, SANDFC OGUNDE TEAM TOTALS ting By Perioc Half Half	FERNATION S, TONY FERY, PAT FERY, COM SH , DASONT DRT, PAYT FELE, JOSH	NNOR E ON H FG%	F G G G G C	22 8 10 13 14 2 0 6 0 75	9-11 2-5 3-11 5-8 2-7 1-1 0-0 2-5 0-0 24-48	2-2 2-2 2-4 3-5 2-7 0-0 0-0 1-3 0-0	2-5 2-2 2-2 0-0 8-8 0-0 0-0 1-2 0-0	5 0 0 0 0 1 0 0 0 1 7	6 7 6 1 3 0 1 3 0 1 28 Deadball Last FG::Biggest F	11 7 6 1 3 1 1 3 0 2 35 Rebour 2nd-03:	2 0 4 1 2 0 0 1 2 0 1 2 0 1 2 0	4 2 3 1 4 0 1 1 0 0	2 6 1 2 0 0 2 2 2 2 1	3 0 1 0 0 0 0 0	0 2 2 0 2 0 0 0	37 36 31 28 36 10 3 16 3	11 18 0 2

Game 10 - Wisconsin 78, Iowa 75 (OT)

Official Box Score Wisconsin vs Iowa Game Totals - Final Statistics December 11, 2022 at Carver-Hawkeye Arena (Mediacom Court) - Iowa City



															-				
Wis	consin	78																	
No.	Player			S	Pts	FG	3FG		FT	OR	DR	TR	PF	Α	TO	Blk	Stl	Min	+
02	DAVIS, J	IORDAN		G	5	2-4	1-3		0-0	0	2	2	2	0	0	0	0	23	
05	WAHL, T	YLER		F	21	9-14	1-2		2-5	1	6	7	4	3	4	0	4	40	
11	KLESMI	T. MAX		G	7	3-5	1-2		0-0	0	2	2	3	2	1	0	1	30	1
22	CROWL,	STEVEN		F	12	6-11	0-3		0-1	0	6	6	3	7	2	1	0	28	-
23	HEPBUR	N, CHUC	Υ	G	11	4-12	1-3		2-3	0	6	6	3	4	0	0	4	41	
03	ESSEGIA	AN, CONN	OR	G	14	5-11	2-6		2-2	0	6	6	0	1	3	0	1	32	-
04	MCGEE.	KAMARI		G	0	0-1	0-1		0-0	0	0	0	0	0	0	0	- 1	4	
10	LINDSEY	Y, ISAAC		G	0	0-0	0-0		0-0	0	0	0	0	0	0	0	0	5	
14	GILMOR	E, CARTE	R	F	8	4-7	0-2		0-0	3	- 1	4	3	0	1	0	- 1	21	
35	ILVER, N	MARKUS		F	0	0-0	0-0		0-0	0	0	0	0	0	0	0	0	1	
	TEAM									0	0	0	0		0				
	TOTALS				78	33-65	6-22	•	5-11	4	29	33	18	17	11	1	12	225	
Shoo Perio	ting By Perio od	d FG	FG%	3F	G	3FG%	F	т	FT		eadball ast FG:			,0					
1st	Half	13-31	42%	1-1	11	09%	0-	0	0	% Е	liaaest F	un: 9-0							
2nd	Half	14-27	52%	3	-9	33%	2-	5	409	% L	argest le echnicai	ad: By	8 at 2	nd-02	13				
3rd	Half	6-7	86%	2	-2	100%	4-	6	679	% ′	ecillica	r ouis.	INOITE.						
Gai	ne	33-65	6-2	2	27.3%	6-1	1	54.59	%										
No.	Player	04 51110		s F	Pts	FG 4-7	3FG		FT	OR	DR 5	TR	PF 4	A 4	то	Blk 1	StI	Min	+
00		CA, FILIP			10				2-3	3		8					-	38	-
05		I, DASON	ΙE	G	2	1-3	0-1		0-0	1	3	4	2	4	3	0	1	20	
11	PERKIN	IS, TONY		G	17	7-15	1-3		2-3	1	5	6	3	3	4	0	1	44	-
22	MCCAF	FERY, PA	TRICK	F	24	8-16	3-8		5-6	2	5	7	1	0	1	1	1	33	-
30	MCCAF	FERY, CO	NNOR	G	17	6-14	2-8		3-3	2	8	10	2	5	3	0	3	41	-
04	DIX. JO	SH		G	0	0-1	0-1		0-0	0	1	1	1	1	0	0	1	15	-5
14	,	BURY, CAF	TER	G	3	1-1	1-1		0-0	0	1	1	0	1	0	0	0	10	- 4
20		ORT, PAY		G	2	0-7	0-5		2-2	0	3	3	3	0	1	0	1	23	-
20	TEAM	UKI, PAI	ION	G		0-7	0-5		2=2	1	1	2	1	U	0	U	,	23	-
	TOTALS				7.	27-64	7-27		4-17	10	32	42	17	18	15	2	_	225	
	IUIALS	•			15	27-04	1-21	- 1	4-1/	10	32	42	17	10	15		۰	225	
Shoo	ting By Perio	d)eadball	Rehou	nds: 1	0					
Perio		FG 10-27	FG% 37%	3F0		3FG% 27%		FT -5	60°	% L	ast FG:	3rd-00:	10						
	Hait Half	10-27	44%	3-11		27%		-5 -6	100	0/. L	liggest F argest le	ead: By	6 at 2	nd-10	34				
3rd			50%	0-1		00%	-	-6	839	70 7	echnicai 4:13:	Fouls:	#0 TE	AM, (Coach	Tech	nical)	@ 2nd	
Gai		5-10 27-64	42.2%	7-27		25.9%	14-1		82.4	_	4:13;								
Gai	пе	27-64	42.2%	1-21		25.9%	14-1	1	62.4	70									
Cam	e Notes:					Score	1st	2nd	3rd	TOT		oints				VIS	U		
Office		rotto, Bill Ek, E	rooks Wells			WIS	27	33	18	78		the Pa				52 13	3		
Offici	als: Larry Scir dance: 12430																		
Offici	dance: 12430	MET			-	UI	27	33	15	75									
Offici Atten Start End	dance: 12430 Time: 06:31 P Time: 08:42 Pf	MET			w	IS led for 28	:27. UI I	ed for		75	2n	d Char st Brea	ice			4	1:	2	
Offici Atten Start End Gam	dance: 12430 Time: 06:31 P	MET			G		:27. UI I I for 2:4	ed for 9.		75	2n Fa Be	d Char	nce ak			4	1.	2 0	

Game 11 - Iowa 106, SE Missouri State 75

Official Box Score
Southeast Mo. St. vs Iowa
Game Totals -- Final Statistics
r 17, 2022 at Carver-Hawkeve Arena (Mediaco



Eastern III. 92

RUSSELI SMART, A	Mo. St. 7		s	Pts	FG	3FG	FT	OR	DR	TR	PF	А	TO	Blk	Stl	Min	+/-
SMART, A																	
			G	12	5-14	2-8	0-0	0	3	3	2	5	0	0	0	25	-24
			G	8	2-8	1-2	3-3	1	2	3	1	0	4	1	1	26	-23
LARSON			F	5	1-6	1-5	2-2	0	4	4	1	0	1	0	0	25	-15
JOHNSO			С	6	3-5	0-0	0-0	1	0	1	5	1	1	0	0	15	-13
CLARK, I			F	11	5-8	1-3	0-0	1	2	3	3	4	1	0	1	29	-30
HARRIS,			G	19	8-13	2-4	1-1	0	1	1	2	3	1	0	1	22	-13
				-				-				-	-	-	-		0
GOWINS	, TEVIN			0	0-1	0-0	0-0	0	2	2	2	0	0	0	0	4	0
				0	0-0	0-0	0-0	0	0	0	2	0	0	0	0	2	-4
																	-9
				3	1-7	1-4				-		-		-			-22
	K, MASON		С	1	0-0	0-0	1-2				-	0	0	0	0	5	-2
										_	_		0				
TOTALS				75	30-71	8-28	7-8	7	23	30	23	13	10	1	5	200	
tina Rv Perion	,											_					
od i	FG							1%				U					
Half									Biggest F	Run: 5-0	0 ot 1	ot 10-	22				
Half	13-32							70	Technical	Fouls:	#21 E	ARLE	Y,J (C	class A	() @	1st -	
ne	30-71	42.3%	8-	28	28.6%	6 7-8	87.5			1 RUSS	ELL,F	P (Adr	nin Te	chnic	ai) @	2nd -	
REBRAC	A, FILIP		F	30	12-13	0-0	6-9	3	6	9	2	6	3	1	1	26	27
ULIS, AH	RON		G	7	2-4	1-3	2-2	0	0	0	0	3	1	0	0	23	25
PERKINS	, TONY		G	3	1-5	0-1	1-4	0	- 1	1	0	2	2	0	0	19	22
MCCAFF	ERY, PATR	ICK	F	20	7-14	3-5	3-3	2	6	8	- 1	- 1	0	0	- 1	26	25
MCCAFF	ERY, CONN	NOR	G	9	2-4	0-2	5-5	- 1	4	5	2	3	1	0	- 1	25	25
DIX, JOS	H		G	0	0-2	0-1	0-1	0	5	5	- 1	- 1	0	0	- 1	13	6
BOWEN,	DASONTE		G	5	2-5	1-2	0-1	- 1	1	2	3	- 1	0	0	0	17	6
ELDRIDG	SE, DANTE		G	0	0-1	0-1	0-2	0	0	0	0	0	0	0	0	3	2
KINGSBU	JRY, CARTI	ER	G	0	0-1	0-0	0-0	0	0	0	0	0	0	0	0	6	-1
SANDFO	RT, PAYTO	N	G	24	9-13	2-6	4-4	1	6	7	- 1	2	1	0	0	23	14
OGUNDE	LE, JOSH		С	4	2-2	0-0	0-0	0	1	1	2	0	0	1	0	7	2
LAKETA,	LUC		G	3	1-1	1-1	0-0	1	1	2	1	0	0	0	0	4	0
MULVEY,	RILEY		С	1	0-1	0-0	1-2	1	3	4	0	1	1	1	0	7	2
TEAM								2	1	3	0		1				
TOTALS				106	38-66	8-22	22-33	12	35	47	13	20	10	3	4	200	
tina Pu Porios	,																
od .	FG	FG%	3FG	i	3FG%	FT		76	Last FG:	2nd-01:		U					
Half								1%	Biggest R	Run: 9-0		204.0	1:40				
Half	16-33	48%	4-11		36%	12-17	71	/0	Largest ie Technicai	Fouls:	None.	2110-0	1.40				
ne	38-66	57.6%	8-22	3	6.4%	22-33	66.7	%									
Notes:					Score	1st	2nd	TOT	Po	oints			8	SEM		JI	
Notes:	ver, Bryan Ansl	inger, Micha	el Kitts		SEM SEM	1st 41	2nd 34	TOT 75	In	the Pai	nt			30	ŧ	54	
Notes:		inger, Micha	el Kitts	_					In Of						- 5		
T T	EURSHE GOWINS MITCHEY, GOWINS MITCHEY, BRANSO HANBAC TEAM TOTALS on By Period distribution of the Committee	EURSHER EVAN GOWINS, TEVAN MITCHELL, JOSH EARLEY, JOSH BRANSON, DYLAN HANBACK, MASON TEAM TOTALS TOTALS a 106 Player BREBRACA, FILIP ULIS, AHRON PERKINS, TONY MCCAFFERY, PATN DIX, JOSH BOWEN, DASONTE ELDRIGGE, DANTE KINGSBURY, CART ULLAKETA, LUC MULVEY, RILEY TEAM TOTALS	EURSHER, EVAN GOWINS, TEVIN MITCHELL, JOSH BRANSON, DYLAN HANBACK, MASON TEAM TOTALS TOTALS	CONTROL CONT	EURSHER EVAN G 0 GOWINS, TEVIN G 0 MITCHELL, JOSH F 0 EARLEY, JOSH F 10 BRANSON, DYLAN G 3 HANBACK, MASON C 1 TEAM TOTALS 75 TOTAL	EURSHER EVAN G 0 0-2 GOWINS, TEVIN G 0 0-0-1 MITCHELL, JOSH F 0 0-0-0 EARLEY, JOSH F 1 0 5-7 BRANSON, DYLAN G 1 0-0-1 TEAM TOTALS 75 30-71 **rapid	EURSHER EWAN G 0 0-2 0-2 GOWINS, TEVIN G 0 0-1 0-0 MITCHELL, JOSH F 0 0-0 0-0 EARLEY, JOSH F 10 5-7 0-0 BRANSON, DYLAN G 3 1-7 1-4 HANBACK, MASON C 1 0-0 0-0 TEAM TOTALS 75 30-71 8-28 TOTALS 75 30-	EURSHER EVAN GOWINS, TEVIN GOW	EURSHER EVAN GOWINS, TEVIN GOWIN, TEVIN GOWINS, TEVIN GOWINS, TEVIN GOWIN, TEVIN	EURSHER EWAN G 0 0-2 0-2 0-0 0 1 GOWINS TEVIN G 0 0-1 0-0 0-0 0 0 0 MTCHELL JOSH F 0 0-0 0-0 0-0 0 0 MTCHELL JOSH F 10 5-7 0-0 0-0 0 0 0 BRANSON, DYLAN G 3 1-7 1-4 0-0 0-0 1 TEAM TOTALS T5 30-71 8-28 7-8 7 23 TOTALS T6 3F0 3F0 F1	EURSHER EWAN G 0 0-1 0-2 0-2 0-0 0 1 1 1 GOWINS TEVN G 0 0-1 0-0 0-0 0 2 2 MTCHELL JOSH F 0 0-0 0-0 0-0 0 0 0 0 MTCHELL JOSH F 0 0-0 0-0 0-0 0 0 0 0 MTCHELL JOSH F 1 0 5-7 0-0 0-0 0 3 2 5 BRANSON, DYLAN G 3 1-7 1-4 0-0 0 0 4 4 HANBACK, MASON C 1 0-0 0-0 1-2 0 0 0 0 0 TEAM TOTALS TO	EURSHER EWAN G 0 0-2 0-2 0-0 0 1 1 1 GOWINS TEVIN G 0 0-1 0-0 0-0 0 2 2 2 MITCHELL JOSH F 0 0-0 0-0 0-0 0 0 0 0 0 2 EARLEY, JOSH F 10 5-7 0-0 0-0 0 3 2 5 3 BRANSON, DYLAN G 3 1-7 1-4 0-0 0 0 4 4 1 1 HANBACK, MASON C 1 0-0 0-0 1-2 0 0 0 0 0 0 0 TEAM TOTALS T5 30-71 8-28 7-8 7 23 30 23 Half 13-32 41% 3-13 23% 5-6 83% Half 13-32 1 1 1 1 1 1 1 1 1 1 1 1 1 1 1 1 1 1 1	EURSHER EVAN G 0 0-2 0-2 0-0 0 1 1 1 1 1 0 0 GOWINS, TEVIN G 0 0-1 0-0 0-0 0 2 2 2 2 0 MITCHELL JOSH F 0 0-0 0-0 0-0 0 3 2 2 5 3 0 BRANSON, DYLAN G 3 1-7 1-4 0-0 0 3 3 2 5 3 0 BRANSON, DYLAN G 3 1-7 1-4 0-0 0 3 2 5 3 0 TEAM TOTALS TO	EURSHER EVAN G 0 0-2 0-2 0-0 0 0 1 1 1 1 0 0 GOWINS, TEVIN G 0 0-1 0-0 0-0 0 2 2 2 0 0 MITCHELL, JOSH F 0 0-0 0-0 0-0 0 0 2 2 5 0 0 MITCHELL, JOSH F 10 5-7 0-0 0-0 0 0 2 2 5 0 0 BRANSON, DYLAN G 1 0-0 0-0 1-2 0 0 0 0 0 0 0 0 0 TEAM TOTALS TOTALS TOTALS TOTALS S Pts FG 36-7 8 87-5 87-5 87-5 87-5 87-5 87-5 87-5	EURSHER EVAN G 0 0-2 0-2 0-0 0 0 1 1 1 1 0 0 0 0 0 0 0 0 0 0 0 0	EURSHER EVAN G 0 0-1 0-0 0-0 0 1 1 1 1 0 0 0 0 0 0 0 0	EURSHER EVAN G 0 0-1 0-2 0-2 0-0 0 1 1 1 1 0 0 0 0 0 4 MTCHELL JOSH F 0 0-0 0-0 0-0 0 0 0 0 0 0 0 0 0 0 0 0

Game 12 - Eastern Illinois 92, Iowa 83

Official Box Score
Eastern III. vs Iowa
Game Totals - Final Statistics
December 21, 2022 at Carver-Hawkeye Arena (Mediacom Court) - Iowa City, IA



Eas	stern III.	92																
No.	Player			S	Pts	FG	3FG	FT	OR	DR	TR	PF	Α	TO	Blk	Stl	Min	+/-
03	HAFFNE	R, CAMER	RON	G	0	0-1	0-1	0-0	0	2	2	1	1	0	0	0	9	-11
04	ROSE, Y	AAKEMA		G	13	4-12	1-5	4-4	0	3	3	3	6	3	0	4	36	7
05	MALONE	, SINCER	Ε	F	9	3-4	1-1	2-2	2	5	7	5	3	2	0	0	22	5
11	ELIINGT	ON, NICK		F	0	0-1	0-0	0-0	0	0	0	0	0	- 1	0	0	4	-9
20	DONALD	SON, CAI	_EB	G	16	7-12	1-2	1-2	0	2	2	- 1	1	2	0	1	38	11
10	HODGES	S, KINYON	ı	G	22	10-15	0-3	2-5	0	2	2	2	6	- 1	0	3	33	20
13	CARLES	IMO, KYL	E	G	0	0-0	0-0	0-0	1	1	2	0	0	- 1	0	0	4	2
24	THOMAS	S, KYLE		F	13	6-7	1-1	0-0	2	5	7	4	0	2	0	0	19	8
25	LUERS, I	DAN		G	10	3-4	2-2	2-4	0	4	4	- 1	3	3	0	1	18	2
34	HAMLIN,	JERMAIN	ΙE	С	9	3-4	0-0	3-5	0	7	7	5	0	2	2	0	17	10
	TEAM								2	4	6	0		0				
	TOTALS				92	36-60	6-15	14-22	7	35	42	22	20	17	2	9	200	
Perio		FG 15-31 21-29	FG% 48% 72%	3FG 2-7 4-8		3FG% 29% 50%	5-5 9-17	10	0% E	ast FG Biggest argest	l Rebour 2nd-00: Run: 7-0 lead: By	57 14 at 2		2:50				
Gar		36-60	60.0%	6-15		10.0%	14-22	63.6		Technica	al Fouls:	None.						
Gai	ile	30-00	60.0%	0-13	•	+0.0%	14-22	03.0	0 /0									
No.	Player	CA. FILIP		s F	Pts 24	FG 9-13	3FG 0-1	FT 6-10	OR 5	DR 3	TR 8	PF 2	A 0	TO 4	Blk 1	Stl	Min 37	+/-
		. ,		G				0-10	-	0	-	4	-	-	-	_	31	
01	ULIS, Al			-	4	2-10	0-7		0	-	0		3	0	0	0		4
11	PERKIN	S, TONY		G	15	6-13	2-4	1-2	3	5	8	4	5	3	0	1	37	-11
20	SANDFO	ORT, PAY	TON	G	18	5-14	3-10	5-6	0	5	5	4	0	2	1	- 1	35	-10
22	MCCAFI	FERY. PA	TRICK	F	12	3-15	0-7	6-9	6	7	13	2	4	0	0	0	33	0
04	DIX. JOS	SH		G	0	0-2	0-1	0-0	1	1	2	1	1	0	0	1	11	-7
05	,	, DASON	тг	G	8	2-4	2-3	2-4	0	0	0	1	1	2	0	1	13	-12
					-						-		-					
23		ELE, JOS	SH	С	2	1-1	0-0	0-0	1	0	1	0	0	0	0	0	3	2
	TEAM								0	1	1	0		0				
	TOTALS	;			83	28-72	7-33	20-32	16	22	38	18	14	11	2	9	200	
Shoo	ting By Period	f FG	FG%	3FG		3FG%	FT	F			l Rebour		0					
1st l		17-36	47%	5-16		31%	6-9				2nd-00: Run: 10-							
	Half	11-36	31%	2-17		12%	14-23	-	40/ L	argest	lead: Bv	14 at 1	1st-12	:56				
Gar		28-72	38.9%	7-33		21.2%	20-32	62.5		ecnnica	el Fouls:	rvone.						
Jui		20-72	30.070	, -00		2 /0	20-02	02.0	- /0									
Game	Notes:					Score	1st	2nd	TOT		oints				EIU		JI	
	als: Owen Sho dance: 10553	ortt, Brian McI	Nutt, Brooks V	Vells	_	EIU	37	55	92		the Pai				52		38	
						UI	45	38	83		ff Turns				14		24	
Atten		MET																
Atten Start End 1	Time: 03:31 PI	/ ET			FI	U led for 1:	3:20. UI led f	or 24-25			nd Char				9		7	
Atten Start End 1	Time: 03:31 PI	/ ET			G	U led for 1: ame was tie nes tied: 3	3:20. UI led f ad for 2:16.	or 24:25. Changes: 4		F	nd Char ast Brea ench				9 26 54		7	

SEM led for 0:00. UI led for 39:19. Game was tied for 0:40. Times tied: 1 Lead Changes: 0





Game Notes: Officials: James Breeding, Don Daily, Keith Kimble Attendance: 14535

Start Time: 08:02 PM ET End Time: 10:02 PM ET Game Duration: 2:00

Game 13 - Nebraska 66, Iowa 50

Official Box Score Official Box Score Iowa vs Nebraska Game Totals -- Final Statistics December 29, 2022 at Pinnacle Bank Arena - Lincoln



low	a 50																		
No.	Player			s	Pts	FG	3FG	FT	C	R	DR	TR	PF	Α	TO	Blk	StI	Min	
00	REBRAC	CA. FILIP		F	16	8-16	0-1	0-2	_	4	9	13	2	2	1	0	1	32	
01	ULIS, AH			G	0	0-4	0-2	0-0		1	2	3	1	1	0	0	0	18	
11	PERKINS			Ğ	3	1-6	1-1	0-0		2	0	2	3	2	ō	0	0	21	
22		ERY, PATE	RICK	F	3	1-9	1-4	0-0		0	3	3	0	2	0	0	1	28	
24	MURRAY	r. KRIS		F	17	6-15	3-8	2-2		4	4	8	1	2	2	3	1	36	-
04	DIX. JOS	SH		G	5	1-2	1-1	2-2		0	0	0	0	1	0	1	1	18	
05		DASONTE	Ξ	Ğ	1	0-4	0-2	1-2		1	ō	1	1	0	ō	0	0	12	
14		URY, CART		G	0	0-0	0-0	0-0		0	0	0	0	0	0	0	0	1	
20		ORT, PAYTO		G	0	0-9	0-3	0-0		1	0	1	2	0	2	0	0	9	
30		ERY, CON		G	5	2-8	1-6	0-0		0	4	4	4	2	0	0	3	25	
	TEAM	,								4	1	5	0		1				
	TOTALS				50	19-73	7-28	5-8	1	7	23	40	14	12	6	4	7	200	
Chaa	ting By Period	_																	
Perio		FG	FG%	3	FG	3FG ⁹	% FT	FT	1%		eadball F ast FG: 2)					
1st l	Half	8-39	21%	6-	19	329	6 4-4	100	%	Bi	iggest Ri	un: 8-0							
2nd	Half	11-34	32%	- 1	1-9	119	6 1-4	25	%		argest le echnical					Class	۸۱ ۵	2-4	
Gar	ne	19-73	26.0%	7-	28	25.0%	6 5-8	62.5	%		5:23;	ouis.	700 IXL	LDIVA	UA,I	Ciass	۸) رو	ZIIU -	
No.	oraska 6	,,,		s	Pts	FG	3FG	FT	О	R	DR	TR	PF	Α	то	Blk	Stl	Min	
00	WILCHE	R. C.J.		G	13	4-8	3-6	2-2		0	1	1	0	3	1	1	1	30	- 2
04	GARY, JI	UWAN		F	14	6-11	2-5	0-2		3	6	9	2	1	0	1	1	36	
05	GRIESEI	L, SAM		G	12	3-10	2-3	4-6		0	10	10	0	5	2	1	1	35	
13	WALKER	R, DERRICI	<	F	10	5-9	0-0	0-0		2	6	8	4	0	4	- 1	1	21	
25	BANDOL	JMEL, EMN	MANUEL	G	10	3-8	0-2	4-4		0	4	4	0	3	3	0	0	37	
01	HOIBER	G, SAM		G	0	0-1	0-1	0-0		0	1	1	0	0	0	0	0	1	
10	LAWREN	NCE, JAMA	RQUES	G	3	1-1	1-1	0-0		0	1	1	1	0	1	0	0	4	
12	DAWSO	N, DENIM		G	0	0-1	0-0	0-0		0	1	1	- 1	1	0	1	0	7	
30	TOMINA	GA, KEISE	I	G	2	1-5	0-3	0-0		0	0	0	0	1	1	0	0	13	
32	BREIDE	NBACH, W	ILHELM	F	2	1-5	0-1	0-0		5	2	7	4	0	0	2	0	12	
33	KOJENE	TS, OLEG		F	0	0-0	0-0	0-0		1	2	3	0	0	1	0	0	3	
	TEAM									3	6	9	0		1				
	TOTALS				66	24-59	8-22	10-14	1	4	40	54	12	14	14	7	4	200	
Shoo	ting By Period	d									eadball F	Daho:-	de: 2 f	,					
Perio	od	FG	FG%	3FG		3FG%	FT	FT		La	st FG: 2	nd-02:	04	,					
1st l		14-28	50%	6-9		67%	4-6	67			iggest Ru argest le			nd 13	-04				
	Half	10-31	32%	2-13 8-22		15%	6-8	75			echnical			.nu-12					
Car	Game 24-59 40.7%				-	6.4%	10-14	71.4	0/										

Game 14 - Penn State 83, Iowa 79

Official Box Score Iowa vs Penn St. Game Totals - Final Statistics January 01, 2023 at Bryce Jordan Center - State College



lowa	a 79																	
No.	Player			s	Pts	FG	3FG	FT	OR	DR	TR	PF	Α	то	Blk	StI	Min	+/-
00	RÉBRAC	A, FILIP		F	13	5-9	0-0	3-3	2	3	5	2	1	3	1	0	31	-6
01	ULIS, AF	IRON		G	2	1-6	0-3	0-0	0	3	3	2	3	0	0	1	19	
11	PERKIN:	S, TONY		G	17	6-12	1-4	4-6	1	6	7	3	3	- 1	0	1	36	-3
22		ERY, PAT	RICK	F	5	1-6	1-4	2-2	0	2	2	0	1	0	1	1	26	-3
24	MURRAY	r, KRIS		F	32	12-20	3-9	5-8	4	5	9	3	3	1	1	0	40	-4
04	DIX, JOS			G	0	0-1	0-0	0-0	0	0	0	0	0	0	0	0	3	-1
05		, DASONT		G	2	0-0	0-0	2-2	1	0	1	1	4	0	0	0	11	4
20		ORT, PAYT		G	0	0-3	0-2	0-0	1	1	2	0	1	0	0	0	8	-10
30		ERY, CON	NOR	G	8	3-6	2-3	0-1	0	3	3	4	2	2	0	0	26	- 2
	TEAM							10.00	1	1	2	0		0	_	_		
	TOTALS				79	28-63	7-25	16-22	10	24	34	15	18	7	3	3	200	
Shooti	ing By Perio	d						_	D	eadball .	Rebour	ids: 3.1						
Perio 1st H		FG 10-31	FG% 32%	3FG 1-8		3FG% 13%	5-6	83	1% L	ast FG: 2	2nd-00:	16						
										iggest R argest le		2 at 1s	t-15:4	7				
2nd I		18-32	56%	6-17		35%	11-16	69	70 T	echnical	Fouls:	None.						
Gan	ne	28-63	44.4%	7-25	2	28.0%	16-22	72.7	%									
10 11 22 00 02 05 12 23	PICKET CLARY, DREAD, BROWN MAHAFF JOHNSO HENN, N	R, CAMRE F, JALEN KANYE MYLES , JAMEEL FEY, EVAN DN, DALLIG	l	G G G G F G F	20 14 26 0 7 0 6 0	7-12 6-9 10-16 0-0 3-4 0-2 2-3 0-0 0-0	5-8 2-3 0-1 0-0 1-2 0-1 0-0 0-0	1-3 0-0 6-6 0-0 0-0 0-0 2-2 0-0	0 0 0 0 0 0 1	1 3 7 0 5 1 2	1 3 7 0 5 1 3 0	2 3 3 0 1 0 2 1 2	0 2 6 0 1 1 2 0	0 0 4 0 1 0 2 0	0 0 0 0 0 0 2 0	0 0 1 0 1 0 1 0	36 30 37 0 24 2 18 4 7	2
	TEAM				83	20 55	0.40	14-16	1	2 28	3 30	0 19	12	9	2	_	200	
	IUIALS				83	30-55	9-19	14-16	2	28	30	19	12	9	2	5	200	
Shooti	ing By Perio	f FG	FG%	3FG		3FG%	FT	-		eadball .)					
1st H		17-27	63%	6-10		60%	4-4	100	- L	ast FG: 1 iggest R		05						
	nd Half 13-28 46%					33%	10-12	83	0/L L	argest le	ad: By		st-00:	01				
Gan		3-9 9-19		17.4%	14-16	87.5	- /	echnical	Fouls:	None.								
						0	4-4	0			ints				ow	PS		
Officia	Notes: ls: Brian Dor	sey, Rob Riley	y, Terry Ogles	by	-	IOW	1st 26	2nd 53	TOT 79		ints the Pai	nt			32	36		
Attend	lance: 6060	.,			-	PSU	44	39	83		f Turns	***			8	11		
	Time: 05:31 P								33		d Chan				17	3		
Game	me: 07:26 PI Duration: 1:5						:42. PSU led ed for 2:49.	for 35:29.			st Brea	k			11	9		
Confer	rence Game;					nes tied: 3		Changes: 3			nch r Poss				10	1.2		
										Pe	r Poss				0/00	26/		

Game 15 - Iowa 91, #15 Indiana 89

Official Box Score



							liana v tals Fi									1	A	Ŋ,
			Janu	uary (Carver-H				owa Ci	ty				7		0
# 1	5. India	na 89																
No.	Player	00		s	Pts	FG	3FG	FT	0	R DF	R TR	PF	Α	то	Blk	Stl	Min	+
01	HOOD-S	SCHIFINO,	, JALEN	G	21	6-13	5-8	4-6		1 2	2 3	4	9	2	0	1	37	-
12	KOPP, N	/ILLER		F	6	2-3	0-1	2-2		1 8	9	4	0	1	1	2	31	
23	JACKSO	ON-DAVIS,	TRAYCE	F	30	11-20	0-0	8-10	:	3 6	9	2	3	4	3	0	38	
25		SON, RAC		F	9	4-4	0-0	1-1		1 2	2 3	1	1	0	1	1	10	1
53	BATES.			G	8	3-9	2-4	0-0	() 1		2	4	1	0	0	33	
05	,	U, MALIK		F	0	0-0	0-0	0-0	(3	0	2	0	1	6	_
22		IMO, JORI	ΠΔΝ	F	9	4-6	1-1	0-3		3 2	-	3	3	2	2	1	18	-1
32		NAY, TREY		G	6	2-4	0-1	2-4	(_		4	1	1	0	0	25	-1
J2	TEAM	//AI, II\L		G	U	2-4	0-1	2-4	(٠,	1	U	U	20	- 11
												0				_		
	TOTALS	•			89	32-59	8-15	17-26	9	23	32	23	21	14	7	ь	200	
Shoc Peri	ting By Perio	d FG	FG%	3FG		3FG%	FT	FI	-0/	Deadba	ill Reboui	nds: 3.	0					
	Half	19-29	66%	5-7		71%	7-12	58			2nd-03: Run: 15-							
	Half	13-30	43%	3-8		38%	10-14	71		Largest	lead: By	21 at	1st-13	:32				
Ga		32-59	54.2%	8-15	-	3.3%	17-26	65.4	_	@ 1st -	al Fouls: 02:27:	#22 G	EKON	IIMO,	J (Adn	iin lei	chnical)
		02 00	· /·	• .•		70.070		••••	,,									
low	/a 91																	
No.	Player			S	Pts	FG	3FG	FT	OF			PF	Α	то	Blk	Stl	Min	+
00		CA, FILIP		F	19	7-11	0-0	5-6	2			5	2	1	1	0	38	
01	ULIS, AF			G	0	0-1	0-0	0-0	(-	2	4	2	1	1	10	-1-
11 24	PERKIN	, -		G	10	3-12 11-18	0-2 3-6	4-4 5-7	2			1	4	3	0	1	30	-2
30	MURRA	r, KKIS FERY, CON	NOD	G	30 16	4-9	2-6	6-6	(4	0	1	1	2	40 36	_
04	DIX, JOS		NOIN	G	3	1-1	1-1	0-0				1	1	1	0	0	10	-
05		, DASONTE	=	G	2	1-4	0-0	0-0	2			0	ò	1	0	1	10	
20		ORT. PAYTO		G	11	4-9	1-4	2-2	-			3	2	1	0	1	25	2
44	MULVEY	, RILEY		С	0	0-0	0-0	0-0	•	1 0	1	0	0	0	0	0	1	-
	TEAM								(1		1				
	TOTALS				91	31-65	7-19	22-25	13	3 24	37	19	16	12	3	7	200	
Shor	ting By Perio	d																
Peri	od	FG	FG%	3FG		3FG%	FT	FT			II Rebour		0					
	Half	16-37	43%	3-10		30%	5-5	100			Run: 11- lead: By		nd 07:	22				
	Half	15-28	54%	4-9		44%	17-20	85	70	Technic	al Fouls:				Techr	iical) (@ 1st -	
Ga	me	31-65	47.7%	7-19	3	6.8%	22-25	88.0	%	12:09;								
Gam	e Notes:					Score	1st	2nd	TO		Points				ND	U		
	ials: Paul Szel idance: 11916	c, Larry Scirotte	o, Courtney G	reen		IND	50	39	89		n the Pa				48	46		
	Time: 09:12 P	M ET				UI	40	51	91		Off Turns 2nd Char				12	20		
End '	Time: 11:29 Pf e Duration: 2:1	M ET					:59. UI led fo	or 5:37.			ast Brea				11	10		
	e Duration: 2:1 erence Game;	10				me was tie nes tied: 5	d for 3:21.	hanges: 5		Ē	3ench				15	16		
						ico acu. o	Leau C	mungos. U		Ē	Per Poss			1.	.236	1.2		

Game 16 - Iowa 76, Rutgers 65

Official Box Score Iowa vs Rutgers ne Totals -- Final Statistics



			Jai	nuary			Jersey N				atawa	y				Į	4	
low	a 76																	
No.	Player			S	Pts	FG	3FG	FT	OR	DR	TR	PF	Α	TO	Blk	Stl	Min	+
00		CA, FILIP		F	16	5-12	0-0	6-9	5	7	12	3	2	3	3	0	40	1
01	ULIS, AF			G	8	2-8	2-4	2-2	0	5	5	2	3	4	0	1	35	1
11		S, TONY		G	5	2-10	1-5	0-0	4	3	7	1	2	2	1	2	28	
24	MURRA'			F	17	7-11	3-7	0-1	2	5	7	2	0	2	1	2	34	
30		FERY, COI	NNOR	G	6	2-6	2-6	0-0	0	0	0	2	8	1	0	1	32	
04	DIX, JOS			G	0	0-0	0-0	0-0	0	0	0	1	0	0	0	0	2	-
05		, DASONT		G	2	1-1	0-0	0-0	0	0	0	1	0	2	0	0	4	-
14		URY, CAR		G	0	0-0	0-0	0-0	0	0	0	0	1	0	0	0	3	
20	SANDFO	ORT, PAYT	ON	G	22	6-8	4-5	6-7	0	5	5	2	1	1	1	1	22	
	TEAM								1	1	2	0		0				
	TOTALS	3			76	25-56	12-27	14-19	12	26	38	14	17	15	6	7	200	
Shoot	ing By Perio	d								eadball .	Rebour	ids: 2 1	1					
Perio		FG 40 04	FG% 52%	3F0 5-13		3FG%	5-6	FT	% L	ast FG: 2	2nd-01:							
1st F		16-31			-	38%		83		liggest R argest le		18 at 2	nd-1	5-41				
2nd		9-25	36%	7-14	•	50%	9-13	69	70 7	echnical	Fouls:	None.	ilu-i	3.41				
Gan	ne	25-56	44.6%	12-27	7 .	44.4%	14-19	73.7	%									
	Player MAG, M			S F	Pts 9	7-10	3FG 0-2	7-4 3-4	OR 3	DR 2	TR 5	PF 0	1	TO 2	Blk 1	Stl 1	Min 26	
03		AWOT																-1
04	MULCA	HY, PAUL		G	7	2-10	1-4	2-2	0	3	3	- 1	1	0	0	0	32	-2
10	SPENCE	ER, CAM		G	13	4-10	3-6	2-2	1	4	5	3	3	3	0	3	30	
11	OMORU	YI, CLIFF	ORD	С	9	3-8	0-0	3-3	5	4	9	3	0	2	2	0	34	-
22	MCCON	NELL, CA	LEB	G	12	6-8	0-0	0-1	3	4	7	5	4	2	0	4	34	-1
00	SIMPSO	N, DEREK	(G	8	3-11	0-4	2-2	0	1	1	2	1	0	0	2	22	-
05	HYATT, A	AUNDRE		F	7	3-6	1-2	0-0	2	3	5	0	0	2	0	0	16	
13	WOOLF	OLK, ANT	WONE	F	0	0-0	0-0	0-1	0	0	0	1	0	0	0	0	1	-
21	REIBER	, DEAN		F	0	0-0	0-0	0-0	0	0	0	1	0	0	- 1	0	5	-3
	TEAM								0	1	1	0		1				
	TOTALS	}			65	24-63	5-18	12-15	14	22	36	16	10	12	4	10	200	
Shoot	ing By Perio	d								eadball :	Dehour	de 1	,					
Perio	ď	FG	FG%	3FG		3FG%	FT	FT	70 L	ast FG: 2	2nd-01:	37	,					
1st F		11-31	35%	2-9		22%	6-9	67	- 7	liggest R argest le	un: 12-	0						
2nd	Half	13-32	41%	3-9		33%	6-6	100		argest le echnical								
	ne	24-63	38.1%	5-18	- 2	27.8%	12-15	80.0	%									
Gan																		
Game	Notes:					Score	1st	2nd	тот		ints				ow	RL		
Game	ls: Ronald G	roover, Roger	Ayers, Eric C	urry				2nd 34	TOT 76	In	he Pai	nt			24	3)	
Game Officia Attend	dance: 8000			urry		Score	1st			In Off	he Pai Turns				24 13	31	3	
Officia Attend	ls: Ronald G	M ET		urry	-	Score IOW RUT	1st 42 30	34 35	76	In Off	he Pai Turns d Chan	ice			24 13 10	3: 1:	3	
Game Officia Attend Start 1 End Ti Game	ils: Ronald G dance: 8000 Time: 12:01 P	PM ET M ET 56		urry	IO1	Score IOW RUT	1st 42 30 8:34. RUT leed for 1:26.	34 35	76	Off 2n Fa	he Pai Turns	ice			24 13	31) 3 5 3	





Game 17 - Iowa 93, Michigan 84 (OT)

Michigan vs lowa Michigan vs lowa Game Totals - Final Statistics January 12, 2023 at Carver-Hawkeye Arena (Mediacom Court) - Iowa City

100

Mic No.	higan 84	4		s	Pts	FG	3FG	FT	0	R DR	TR	PF	А	TO	Blk	Stl	Min	+/-
00	MCDANI	EL, DUG		G	12	5-15	2-6	0-0	_	1 5	6	0	7	1	0	1	43	-10
01	DICKINS	ON, HUN	TER	С	12	5-6	1-2	1-3		3 10	13	4	2	4	3	0	38	-11
02	BUFKIN,	KOBE		G	9	4-11	1-5	0-0		1 2	3	5	7	2	0	1	39	2
05	WILLIAM	IS II, TERI	RANCE	F	5	2-4	1-2	0-0		1 3	4	2	2	0	1	0	20	-8
13	HOWARI	D, JETT		G	34	12-22	7-13	3-3	() 1	1	2	0	2	0	1	40	-14
15	BAKER,	JOEY		F	3	1-2	1-2	0-0	(0 0	0	0	0	0	0	0	13	-5
32	REED JF	R., TARRIS	3	F	2	1-4	0-0	0-0	;	3 4	7	4	0	2	1	1	21	-2
42	TSCHET	TER, WIL	L	F	7	3-3	1-1	0-0	(0 0	0	1	0	0	0	0	11	3
	TEAM									1 2	3	0		2				
	TOTALS				84	33-67	14-31	4-6	10	0 27	37	18	18	13	5	4	225	
Shoo Perio	ting By Period	FG	FG%		3FG	3FG	6% FT	F	Т%	Deadba Last FG)					
1st	t Half 18-34 53%				'-13	54	% 0-0	()%	Biggest	Run: 10-	0						
	Half	14-25	56%	7	-12	58)%	Largest Technica			nd-10	1:56				
3rd	Half	1-8	13%		0-6	00		75	5%									

low	a 93															
No.	Player	S	Pts	FG	3FG	FT	OR	DR	TR	PF	Α	TO	Blk	Stl	Min	+/-
00	REBRACA, FILIP	F	13	3-9	0-0	7-10	4	8	12	3	3	0	1	0	32	5
01	ULIS, AHRON	G	6	2-5	1-1	1-2	0	0	0	0	0	0	0	0	12	-7
11	PERKINS, TONY	G	2	1-6	0-1	0-0	2	0	2	0	- 1	2	- 1	0	16	-9
24	MURRAY, KRIS	F	27	10-22	4-13	3-4	0	8	8	2	3	2	3	1	45	9
30	MCCAFFERY, CONNOR	G	3	1-3	1-3	0-0	0	3	3	3	3	0	0	1	37	10
04	DIX, JOSH	G	10	3-5	2-3	2-2	2	1	3	1	5	1	- 1	0	31	17
05	BOWEN, DASONTE	G	2	1-2	0-0	0-0	0	0	0	2	0	0	0	0	6	0
20	SANDFORT, PAYTON	G	26	9-17	4-9	4-4	2	5	7	- 1	3	- 1	0	1	33	16
44	MULVEY, RILEY	С	4	2-2	0-0	0-0	1	- 1	2	1	0	0	0	1	13	4
	TEAM						3	0	3	0		0				
	TOTALS		93	32-71	12-30	17-22	14	26	40	13	18	6	6	4	225	

Game	32-71	45.1%	12-30	40.0%	17-22	77.3%
3rd Half	2-5	40%	0-3	00%	10-13	77%
2nd Half	15-31	48%	6-13	46%	3-5	60%
1st Half	15-35	43%	6-14	43%	4-4	100%
Shooting By Per Period	riod FG	FG%	3FG	3FG%	FT	FT%

33-67 49.3% 14-31 45.2% 4-6 66.7%

Deadball Rebounds: 3,0 Last FG: 3rd-03:00 Biggest Run: 12-0 Largest lead: By 9 at 3rd-00:14 Technical Fouls: None.

Game Notes:	
	Doug Sirmons, Keith Kimble
Attendence: 11400	boug Simions, Keith Kimble

Points	UM	UI
In the Paint	18	32
Off Turns	9	20
2nd Chance	14	10
Fast Break	2	11
Bench	12	42
Per Poss	1.183	1.274

Game 18 - Iowa 81, Maryland 67

Maryland vs Iowa Maryland vs Iowa Game Totals - Final Statistics January 15, 2023 at Carver-Hawkeye Arena (Mediacom Court) - Iowa City, Iowa



	ryland 67	7																
No.	Player	011110		G			3FG 1-4	FT	0		TR	PF	_ A	TO	Blk	Stl	Min 25	+/- -8
00	CAREY, D			_				0-0		0 1	1	3	1	2	0	1		-
01	YOUNG, J			G			1-4	3-4		0 5	5	0	3	1	0	1	34	-23
10	REESE, J			F	10		0-0	0-1		2 4	6	4	2	4	0	1	26	-4
13	HART, HA			G			1-3	3-4		0 1	1	1	1	1	0	2	36	-2
24	SCOTT, D			F			1-2	0-0		6 5	11	0	1	2	0	0	35	-19
02	LONG, JA			G		7 3-7	1-3	0-0		0 0	0	2	0	0	0	0	22	-4
12	DZIUBA, F			F			0-0	0-0		0 1	1	0	0	0	0	0	2	2
20	CORNISH			G		2 1-1	0-0	0-0		0 0	0	0	0	0	0	0	3	3
23	MARTINE.			G		2 1-3	0-0	0-0		0 0	0	3	0	2	0	0	15	-12
35	SWANTO	N-RODGER	, CAELUM	C	- (0-0	0-0	0-0		0 0	0	1	0	0	0	0	2	-3
	TEAM									2 0	2	0		0				
	TOTALS				6	7 28-59	5-16	6-9	1	0 17	27	14	8	12	0	5	199	
Shoo	ating By Period																	
Peri	od	FG	FG%	3F	G	3FG%	FT	FT%		Deadball F Last FG: 2								
1st	Half	14-28	50%	1-	6	17%	4-6	67%		Biggest Ru	ın: 10-0)						
2nd	l Half	14-31	45%	4-1	0	40%	2-3	67%		Largest lea Technical i			-18:4	8				
Ga	me	28-59	47.5%	5-1	6	31.3%	6-9	66.7%		recrimicari	-ouis. i	vone.						
lov No.	va 81 Player			s	Pts	FG	3FG	FT	OR	DR	TR	PF	А	то	Blk	StI	Min	+/-
00	REBRACA	A, FILIP		F	4	1-3	0-0	2-4	0	4	4	2	1	1	1	1	24	2
01	ULIS, AHF	RON		G	9	4-8	1-2	0-0	0	4	4	0	4	0	0	0	27	12
11	PERKINS	, TONY		G	22	10-13	0-0	2-3	1	3	4	2	3	3	2	- 1	37	14
24	MURRAY,	KRIS		F	19	8-15	1-4	2-2	2	1	3	2	1	1	2	1	28	6
30	MCCAFFE	ERY, CONN	OR	G	12	4-5	2-3	2-2	0	2	2	4	4	2	0	3	40	14
04	DIX, JOSH	1		G	1	0-2	0-1	1-2	0	2	2	0	5	0	0	0	16	9
05	BOWEN, I	DASONTE		G	2	1-2	0-0	0-0	0	0	0	1	0	1	0	0	7	-1
20	SANDFOR	RT, PAYTON	l	G	12	5-7	2-4	0-0	3	4	7	4	1	1	1	1	19	12
44	MULVEY,	RILFY		С	0	0-0	0-0	0-0	0	0	0	0	0	0	0	0	2	2
	TEAM			-	-				1	3	4	ō	-	0	-	-	_	_
	TOTALS				81	33-55	6-14	9-13	7	23	30	15	19	9	6	7	199	
Shor	ating By Period																	
Peri	od	FG	FG%	3FG		3FG%	FT	FT%	. /	Deadball F Last FG: 2								
1st	Half	19-33	58%	3-8	, -	38%	2-3	67%	% Biggest Run: 8-0									
2nd	Half	14-22	64%	3-6	i	50%	7-10	70%		Largest lea Technical i	d: By 1	16 at 1: None	st-02:	03				

ame	33-55	60.0%	6-14	42.9%	9-13	69.2%	
nd Half	14-22	64%	3-6	50%	7-10	70%	Largest le Technical
st Half	19-33	58%	3-8	38%	2-3	67%	Biggest R

Game Notes: Officials: D.J. Carst Attendance: 13376

Points	UMD	UI
In the Paint	42	46
Off Turns	13	16
2nd Chance	9	6
Fast Break	0	15
Bench	11	15
Per Poss	1.047	1.328

Game 19 - Ohio State 93, Iowa 77

Official Box Score Iowa vs Ohio State
Game Totals -- Final Statistics
January 21, 2023 at Value City Arena



Iov No.	Na 77 Player			s	Pts	FG	3FG	FT	OR	DR	TR	PF	Α	то	Blk	Stl	Min	+/
00	REBR	ACA, FILIP	1	F	15	5-7	0-0	5-6	1	2	3	2	2	4	0	0	31	
01	ULIS,	AHRON		G	12	4-9	1-3	3-3	1	1	2	1	2	4	0	2	28	
11	PERK	INS, TONY		G	8	2-7	0-0	4-5	2	4	6	2	1	1	0	1	29	
24	MURF	RAY, KRIS		F	22	9-19	4-9	0-0	2	5	7	2	4	2	0	0	35	
30	MCCA	AFFERY, CO	NNOR	G	6	2-7	2-5	0-0	0	2	2	4	2	0	0	1	27	
04	DIX,	JOSH		G	6	2-3	2-3	0-0	0	1	1	1	1	1	0	0	14	
05	BOWI	EN, DASON	ITE	G	0	0-0	0-0	0-0	0	0	0	2	2	2	0	0	9	
20	SAND	FORT, PAY	TON	G	6	2-7	2-4	0-0	0	3	3	2	1	0	0	2	20	
44	MULV	EY, RILEY		C	2	1-1	0-0	0-0	1	0	1	1	0	0	1	0	5	
	TEAM	1							3	1	4	0		0				
	TOTA	ALS			77	27-60	11-24	12-14	10	19	29	17	15	14	1	6	198	
Shooting By Period PG FG% 3FG 3FG% FT FT% Last FG: 2nd-00:42 Period FG FG% 3FG 3FG% FT FT% Largest lead: Bv 6 at																		
1st	Half	12-29	41%	4-9		44%	7-7	1009	% Technical Fouls: None.									
2nd	Half	15-31	48%	7-15		47%	5-7	719	6									
Gai	ma	27-60	45.0%	11-24	4	5.8%	12-14	85.7%	_									

Uni	o State	93
No.	Player	

	TOTALS		93	36-64	8-16	13-17	12	24	36	17	15	11	3	7	198	
	TEAM						2	1	3	0		0				
34	OKPARA, FELIX	С	6	3-4	0-0	0-0	2	0	2	3	0	0	3	0	12	
14	SUEING, JUSTICE	F	10	4-9	1-4	1-2	1	1	2	0	2	2	0	1	28	
04	MCNEIL, SEAN	G	10	4-5	2-2	0-0	1	1	2	2	2	1	0	0	24	
00	HOLDEN, TANNER	G	2	0-1	0-0	2-2	0	1	1	1	0	1	0	3	16	
23	KEY, ZED	F	11	4-10	0-0	3-4	2	7	9	1	1	1	0	2	28	
13	LIKEKELE, ISAAC	G	18	7-12	1-1	3-5	2	8	10	3	7	1	0	0	32	
10	SENSABAUGH, BRICE	F	27	10-12	4-5	3-3	2	3	5	3	1	5	0	1	26	
02	THORNTON, BRUCE	G	0	0-4	0-3	0-0	0	0	0	0	2	0	0	0	15	
01	GAYLE JR., RODDY	G	9	4-7	0-1	1-1	0	2	2	4	0	0	0	0	17	
No.	Player	S	Pts	FG	3FG	FT	OR	DR	TR	PF	Α	TO	Blk	Stl	Min	+/-

Game	26-64	E6 20/-	9-16	E0 00/-	13-17	76 E0/-
2nd Half	22-34	65%	2-5	40%	10-13	77%
1st Half	14-30	47%	6-11	55%	3-4	75%

Game Notes: Officials: Brian Dorsey, Michael Irving, Eric Curry Attendance: 13630

Start Time: 07:00 PM Conference Game;

Score	ISt	zna	101
IOWA	35	42	77
OSU	37	56	93
IOWA led for	5:47. OSU	led for 30	1:48.

Game was tied for 0:0.
Times tied: 3 Lead Changes: 2

IOWA	OSU
32	50
8	15
14	14
2	9
14	28
1.100 33/70	1.329 43/70
	32 8 14 2 14 1.100

Game 20 - Michigan State 63, Iowa 61

Official Box Score Iowa vs Michigan St.
Game Totals -- Final Statistics
January 26, 2023 at Breslin Events Center - East Lansing



Iov	Iowa 61															
No.	Player	S	Pts	FG	3FG	FT	OR	DR	TR	PF	Α	TO	Blk	Stl	Min	+/-
00	REBRACA, FILIP	F	16	7-15	0-0	2-3	3	8	11	1	2	1	2	0	38	1
01	ULIS, AHRON	G	17	8-10	1-1	0-3	0	2	2	1	3	6	0	0	35	-1
11	PERKINS, TONY	G	6	2-5	0-1	2-2	0	2	2	0	0	2	0	2	28	-3
24	MURRAY, KRIS	F	11	5-13	0-5	1-3	1	7	8	3	2	2	0	2	38	0
30	MCCAFFERY, CONNOR	G	5	2-5	1-4	0-0	2	6	8	3	2	1	0	2	38	1
04	DIX, JOSH	G	0	0-1	0-1	0-0	0	1	1	1	0	0	0	0	6	-3
05	BOWEN, DASONTE	G	1	0-1	0-0	1-2	1	0	1	1	0	1	0	1	4	-4
20	SANDFORT, PAYTON	G	5	2-7	1-5	0-0	2	1	3	3	0	0	0	0	14	-1
	TEAM						1	1	2	0		0				
	TOTALS		61	26-57	3-17	6-13	10	28	38	13	9	13	2	7	200	
Chan	Chaolina De Davlad															

Period	FG	FG%	3FG	3FG%	FT	FT%
1st Half	13-28	46%	2-9	22%	1-3	33%
2nd Half	13-29	45%	1-8	13%	5-10	50%
Game	26-57	45 6%	3-17	17.6%	6-13	46 2%

Deadhall Rebounds: 3,1 Last FG: 2nd-00:35 Biggest Run: 10-0 Largest Rad: By 10 at 1st-15:51 Technical Fouls: #01 ULIS,A (Class A) @ 2nd - 17:22;

Michigan St. 63

No.	Player	S	Pts	FG	3FG	FT	OR	DR	TR	PF	Α	TO	Blk	Stl	Min	+/-
02	WALKER, TYSON	G	10	4-14	2-5	0-1	0	2	2	1	5	0	0	1	30	5
03	AKINS, JADEN	G	12	5-11	2-4	0-0	1	5	6	1	3	2	2	3	30	-3
10	HAUSER, JOEY	F	11	4-10	3-7	0-0	1	5	6	1	0	2	0	0	31	-6
11	HOGGARD, A.J.	G	7	3-12	1-3	0-1	1	2	3	3	1	3	0	4	29	-4
22	SISSOKO, MADY	С	10	4-6	0-0	2-4	4	6	10	2	0	1	2	1	26	2
00	KOHLER, JAXON	F	0	0-1	0-0	0-0	0	0	0	2	0	0	0	1	7	-7
01	BROOKS, PIERRE	G	2	0-0	0-0	2-2	1	0	1	1	1	0	0	0	12	11
05	HOLLOMAN, TRE	G	0	0-0	0-0	0-0	0	1	1	2	1	1	0	0	7	-1
15	COOPER, CARSON	С	0	0-0	0-0	0-0	0	0	0	0	0	0	0	0	3	0
25	HALL, MALIK	F	11	4-8	0-1	3-4	2	1	3	2	4	1	0	0	25	13
	TEAM						2	3	5	0		0				
	TOTALS		63	24-62	8-20	7-12	12	25	37	15	15	10	4	10	200	

Shooting By Pe Period	riod FG	FG%	3FG	3FG%	FT	FT%	Deadball Rebounds: 2,0 Last FG: 2nd-00:49
1st Half	12-31	39%	2-7	29%	4-7	57%	Biggest Run: 8-0
2nd Half	12-31	39%	6-13	46%	3-5	60%	Largest lead: By 4 at 2nd-00:49 Technical Fouls: #02 WALKER.T (Class A) @ 2nd
Game	24-62	38.7%	8-20	40.0%	7-12	58.3%	17:22;

Brill Attendance: 14797 Start Time: 07:02 PM ET End Time: 09:08 PM ET Game Duration: 2:05

	0. MSU led for 7:04.
Game was tied for Times tied: 6	or 6:26. Lead Changes: 13
rimes aca. •	Ecolo Changes. 25

Points	IOW	MSU
In the Paint	38	24
Off Turns	10	18
2nd Chance	9	11
Fast Break	8	12
Bench	6	13
Per Poss	0.953 30/64	0.969 28/65





Game 21 - Iowa 93, Rutgers 82

Official Box Score Rutgers vs Iowa Game Totals -- Final Statistics January 29, 2023 at Carver-Hawkeye Arena (Mediacom Court) - Iowa City



Ru	tgers 82															
No.	Player	S	Pts	FG	3FG	FT	OR	DR	TR	PF	Α	TO	Blk	Stl	Min	+/-
03	MAG, MAWOT	F	12	5-7	0-0	2-3	1	6	7	2	0	1	0	1	31	-8
04	MULCAHY, PAUL	G	11	5-12	1-2	0-0	3	1	4	3	13	4	1	2	38	-10
10	SPENCER, CAM	G	10	4-10	0-3	2-3	0	5	5	2	3	2	0	3	28	-11
11	OMORUYI, CLIFFORD	C	15	6-9	0-0	3-4	2	6	8	3	1	4	3	0	26	-1
22	MCCONNELL, CALEB	G	6	2-7	0-1	2-2	1	3	4	4	3	3	0	0	25	-11
00	SIMPSON, DEREK	G	2	1-3	0-0	0-0	1	2	3	1	2	0	0	0	12	-2
05	HYATT, AUNDRE	F	16	6-12	4-7	0-0	0	2	2	4	0	1	1	0	24	-5
13	WOOLFOLK, ANTWONE	F	2	1-1	0-0	0-0	0	0	0	2	0	1	0	0	4	-2
21	REIBER, DEAN	F	8	3-4	1-2	1-2	2	1	3	4	1	2	0	0	12	-5
	TEAM						2	0	2	0		0				
	TOTALS		82	33-65	6-15	10-14	12	26	38	25	23	18	5	6	200	

Game	33-65	50.8%	6-15	40.0%	10-14	71.4%	rechnical rouls: None.
2nd Half	19-34	56%	4-10	40%	6-8	75%	Largest lead: By 6 at 1st-15:: Technical Fouls: None.
1st Half	14-31	45%	2-5	40%	4-6	67%	Biggest Run: 9-0
Shooting By Pe Period	eriod FG	FG%	3FG	3FG%	FT	FT%	Deadball Rebounds: 0,0 Last FG: 2nd-00:26

	va 93															
No.	Player	S	Pts	FG	3FG	FT	OR	DR	TR	PF	Α	TO	Blk	Stl	Min	+/-
00	REBRACA, FILIP	F	7	1-3	0-0	5-6	2	4	6	5	1	3	1	0	20	8
01	ULIS, AHRON	G	16	5-9	2-4	4-5	0	1	1	1	1	1	0	2	29	1
11	PERKINS, TONY	G	11	2-9	1-1	6-7	2	5	7	1	2	2	0	1	34	8
24	MURRAY, KRIS	F	24	8-16	1-4	7-9	2	4	6	2	1	2	3	2	35	9
30	MCCAFFERY, CONNOR	G	11	3-8	2-6	3-3	1	2	3	2	6	0	0	1	36	8
04	DIX, JOSH	G	8	3-4	2-3	0-0	0	0	0	1	1	1	1	0	11	10
20	SANDFORT, PAYTON	G	7	1-6	1-3	4-4	3	5	8	2	0	1	0	0	22	14
22	MCCAFFERY, PATRICK	F	9	3-5	3-3	0-0	1	1	2	0	2	2	1	1	13	-3
44	MULVEY, RILEY	С	0	0-0	0-0	0-0	0	0	0	0	0	0	0	0	0	0
	TEAM						0	2	2	0		0				
	TOTALS		93	26-60	12-24	29-34	11	24	35	14	14	12	6	7	200	

1st Half	14-33	42%	8-16	50%	9-10	90%	Ĺ
2nd Half	12-27	44%	4-8	50%	20-24	83%	1
Game	26-60	43.3%	12-24	50.0%	29-34	85.3%	ć

Deadball Rebounds: 2,0 Last FG: 2nd-01:14 Biggest Run: 7-0 Largest lead: By 13 at 2nd-18:52 Technical Fouls: #00 REBRACA,F (Class A) @ 1st-05:18; 1st 2nd TOT Points

fficials: Larry Scirotto, Doug Sirmons, Keith	RUT	34	48	82
ttendance: 13907	UI	45	48	93
tart Time: 02:07 PM ET nd Time: 04:10 PM ET	RUT led for 7: Game was tie		for 30:13	3.

соге	ıst	Zna	101	Points	KUI	OI
RUT	34	48	82	In the Paint	46	22
JT	45	48	93	Off Turns	10	14
				2nd Chance	12	8
led for 7:2	8. UI led	for 30:13	i.	Fast Break	13	15
ne was tied				Bench	28	24
es tied: 5	Lead (Changes: 5		Per Poss	1.079 38/76	1.274 39/73

Game 22 - Iowa 86, Northwestern 70

Northwestern vs Iowa Game Totals -- Final Statistics ry 31, 2023 at Carver-Hawkeye Arena (Mediacom Court) - Iowa City



No	rthwestern 70															
No.	Player	S	Pts	FG	3FG	FT	OR	DR	TR	PF	Α	TO	Blk	Stl	Min	+/-
00	BUIE, BOO	G	20	6-13	1-5	7-7	0	3	3	3	3	2	0	3	32	-12
01	AUDIGE, CHASE	G	15	7-19	1-5	0-0	0	2	2	3	2	2	0	2	37	-14
03	BERRY, TY	G	7	3-6	1-3	0-0	0	3	3	0	1	1	0	1	28	0
31	BERAN, ROBBIE	F	4	1-4	0-2	2-2	0	1	1	2	1	0	0	0	26	-6
34	NICHOLSON, MATTHEW	С	5	2-2	0-0	1-2	2	3	5	3	1	1	0	1	22	-14
02	MARTINELLI, NICK	F	9	3-3	1-1	2-3	1	0	1	0	0	0	0	0	16	-14
10	VERHOEVEN, TYDUS	F	4	2-2	0-0	0-0	3	2	5	3	1	2	4	0	17	-3
13	BARNHIZER, BROOKS	G	6	3-9	0-1	0-0	2	1	3	2	2	0	0	0	22	-17
	TEAM						1	0	1	1		2				
	TOTALS		70	27-58	4-17	12-14	9	15	24	17	11	10	4	7	200	

Shooting By Po Period	Period FG	FG%	3FG	3FG%	FT	FT%
1st Half	15-29	52%	3-9	33%	6-6	100%
2nd Half	12-29	41%	1-8	13%	6-8	75%
Game	27-58	46.6%	4-17	23.5%	12-14	85.7%

Iov	va 86															
No.	Player	S	Pts	FG	3FG	FT	OR	DR	TR	PF	Α	TO	Blk	Stl	Min	+/-
00	REBRACA, FILIP	F	20	9-13	0-0	2-2	4	6	10	3	4	3	1	0	33	17
01	ULIS, AHRON	G	4	2-5	0-0	0-0	0	1	1	2	2	1	0	0	25	9
11	PERKINS, TONY	G	12	3-7	1-3	5-6	0	2	2	2	0	1	1	2	31	14
24	MURRAY, KRIS	F	16	5-11	2-7	4-5	1	7	8	3	2	4	2	0	36	12
30	MCCAFFERY, CONNOR	G	11	3-6	2-4	3-4	0	3	3	2	3	0	0	1	37	13
04	DIX, JOSH	G	2	1-2	0-0	0-0	0	0	0	0	1	0	0	0	6	-4
20	SANDFORT, PAYTON	G	20	6-8	5-7	3-3	0	4	4	1	5	1	0	0	23	18
22	MCCAFFERY, PATRICK	F	1	0-0	0-0	1-2	0	0	0	1	0	1	0	0	9	1
	TEAM						4	0	4	1		1				
	TOTALS		86	29-52	10-21	18-22	9	23	32	15	17	12	4	3	200	

Shooting By F	Period					
Period	FG	FG%	3FG	3FG%	FT	FT%
1st Half	14-24	58%	5-10	50%	6-9	67%
2nd Half	15-28	54%	5-11	45%	12-13	92%

NU led for 17:15. UI led for 18:47. Game was tied for 3:59. Times tied: 7 Lead Changes: 8

Points	NU	UI
In the Paint	36	32
Off Turns	14	11
2nd Chance	10	14
Fast Break	6	14
Bench	19	23
Per Poss	1.094	1.303

Game 23 - Iowa 81, Illinois 79

Official Box Score Illinois vs Iowa Game Totals -- Final Statistics February 04, 2023 at Carver-Hawkeye Arena (Mediacom Court) - Iowa City, Iowa



TIII	nois 7	'a																
No.	Player	,		S	Pts	FG	3FG	FT	OR	DR	TR	PF	Α	то	Blk	Stl	Min	+/-
00		NON JR.,	TERRENCE	G	11	3-10	2-6	3-3	0	2	2	5	1	4	0	2	34	4
03		JAYDEN		G	16	7-14	1-5	1-1	0	2	2	1	5	0	0	0	30	8
24		R, MATTH	FW	F	21	7-9	4-6	3-3	2	3	5	4	4	1	0	0	28	6
33		INS, COL		F	6	0-7	0-4	6-10	6	3	9	2	1	3	3	0	35	8
42		A, DAIN	LITAIN	F	17	7-11	0-0	3-4	2	7	9	4	0	1	1	0	30	-4
			D.E.			0-0		0-0	_	-	-	-	0	1	1	0		
01		IS, SENCI	KE	G	0		0-0		0	1	1	2	-	_	_	-	11	-10
15		NDEZ, RJ		G	2	0-1	0-1	2-2	1	2	3	0	0	1	0	0	15	-15
20	RODG	ERS, TY		G	6	3-3	0-0	0-0	2	4	6	4	1	3	0	2	18	-7
	TEAM								0	0	0	0		0				
	TOTA	LS			79	27-55	7-22	18-23	13	24	37	22	12	14	5	4	200	
Shoot Perio	ting By Per od	riod FG	FG%	3FG		3FG%	FT	FT		Deadball			0					
1st I		14-28	50%	4-11		36%	4-4	100	2/	Last FG: Biggest F								
2nd	Half	13-27	48%	3-11		27%	14-19	74	0/0	Largest le	ead: By	8 at 2	nd-15	:46				
Gar	ne	27-55	49.1%	7-22	31	L.8%	18-23	78.39	/o	Technical	Fouls:	None.						
Tov	va 81																	
No.	Player			S	Pts	FG	3FG	FT	OR	DR	TR	PF	Α	то	Blk	Stl	Min	+/-
00		CA, FILIP		F	13	5-11	0-0	3-3	1	1	2	2	2	1	0	2	39	-1
01	ULIS, A			G	2	1-2	0-0	0-0	0	2	2	3	0	1	0	0	18	-9
11		NS, TONY		G	32	8-11	1-2	15-16	1	2	3	2	2	2	0	2	35	8
24	MURRA	AY, KRIS		F	19	5-11	2-6	7-9	2	5	7	4	3	0	0	2	36	-2
30	MCCAF	FERY, COI	NNOR	G	0	0-4	0-3	0-0	0	1	1	4	2	0	0	0	29	-9
04	DIX, JO	OSH		G	3	1-2	1-2	0-0	0	0	0	0	1	1	0	0	6	-3
05	BOWE	n, dason	TE	G	0	0-1	0-0	0-0	1	1	2	0	0	0	0	0	3	-3
20		ORT, PAY		G	9	3-7	3-6	0-0	2	4	6	4	1	1	2	1	21	21
22		FERY, PAT	RICK	F	3	1-4	0-0	1-2	0	0	0	2	1	0	0	0	14	8
44		Y, RILEY		С	0	0-0	0-0	0-0	0	0	0	0	0	0	0	0	1	0
_	TEAM				~4	24 -2	- 40	26.20	1 8	2 18	3	0 21		7	2	_	200	
	TOTAL	LS			81	24-53	7-19	26-30	8	18	26	21	12	,	2	7	200	
	ting By Per									Deadball	Rehour	nds: 1.	0					
Perio		FG 12 20	FG%	3FG		3FG%	FT	FT	<u>%</u>	Last FG:	2nd-01:	:23	•					
1st I	Hair Half	13-29 11-24	45% 46%	5-9 2-10		56% 20%	4-5 22-25	80°		Biggest F Largest le			ct-N7·	27				
_		24-53	45.3%	7-19			26-30		70	Technical			JC 07.					
Gar	пе	24-53	45.3%	/-19	30	5.8%	26-30	86.79	/ 0									
Game	Notes:					Score	1st	2nd	TOT	Г Ро	oints			1	LL	ι	JI	
Officia		iley, Courtne	y Green, Lewis		_	ILL	36	43	79		the Pa				36		24	
	dance: 150	056				UI	35	46	81		f Turns				10 17		16	
Start '	Time: 02:3	38 PM ET			IL	L led for 2	3:56. UI le	d for 11:11.			nd Char st Brea				2		7	
	ime: 05:0 :						ied for 4:53				ench				8	-1	15	

Game 24 - #1 Purdue 87, Iowa 73

Official Box Score Towa vs Purdue

Game Totals -- Final Statistics
February 09, 2023 at Mackey Arena (Keady Court) - West Lafayette



Iov	va 73																	
No.	Player			S	Pts	FG	3FG	FT	OR	DR	TR	PF	Α	TO	Blk	StI	Min	+/
00	REBRA	CA, FILIP		F	17	8-12	0-1	1-1	1	4	5	2	3	0	0	0	36	-17
01	ULIS, A	HRON		G	4	1-6	0-1	2-2	0	1	1	2	3	0	0	1	19	-16
11	PERKIN	IS, TONY		G	8	4-10	0-0	0-0	0	2	2	3	1	0	1	2	27	-20
24	MURRA	Y, KRIS		F	24	10-16	1-4	3-3	1	1	2	1	1	2	0	0	36	-14
30	MCCAF	FERY, CONN	IOR	G	3	1-6	1-4	0-0	1	2	3	1	8	3	0	3	31	-15
04	DIX, JC	SH		G	0	0-1	0-1	0-0	0	0	0	0	1	1	0	0	6	3
05	BOWE	N, DASONTE		G	0	0-0	0-0	0-0	0	0	0	0	0	0	0	0	0	-2
20	SANDF	ORT, PAYTO	N	G	6	2-10	2-6	0-0	0	2	2	2	3	0	0	0	21	4
22	MCCAF	FERY, PATR	ICK	F	9	4-6	1-1	0-1	1	1	2	1	2	1	2	5	20	4
23	OGUNE	ELE, JOSH		С	2	1-2	0-0	0-0	1	2	3	1	0	0	0	0	4	3
	TEAM								3	0	3	0		1				
	TOTAL	.s			73	31-69	5-18	6-7	8	15	23	13	22	8	3	11	200	
Shooi Perio		iod FG 10-34	FG% 29%	3F 1-1		3FG%		FT%	<u> </u>	Deadball i ast FG: 2 Biggest R	2nd-00:	27	0					
	Half	21-35	60%	4		50%		86%	, L	argest le	ad: By	2 at 1	st-19:4	48				
Gai		31-69	44.9%	5-1	_	27.8%		85.7%	- 7	echnical	Fouls:	None.						

No.	Player	S	Pts	FG	3FG	FT	OR	DR	TR	PF	Α	TO	Blk	StI	Min	+/-
01	FURST, CALEB	F	11	5-5	1-1	0-1	4	6	10	1	0	1	0	0	24	24
02	LOYER, FLETCHER	G	17	7-16	2-8	1-1	0	2	2	0	4	2	0	0	34	20
03	SMITH, BRADEN	G	24	8-10	4-5	4-4	2	2	4	0	5	4	0	1	34	17
15	EDEY, ZACH	C	14	4-7	0-0	6-6	5	9	14	2	4	2	5	0	33	21
25	MORTON, ETHAN	G	5	2-6	1-4	0-0	1	2	3	3	4	2	0	2	36	15
00	GILLIS, MASON	F	10	4-7	2-4	0-0	0	4	4	0	0	2	0	0	16	-10
04	KAUFMAN-RENN, TREY	F	2	1-1	0-0	0-0	0	0	0	2	2	1	0	0	7	-7
05	NEWMAN, BRANDON	G	0	0-2	0-1	0-0	0	1	1	0	0	1	0	0	4	-1
14	JENKINS JR., DAVID	G	4	2-6	0-4	0-0	0	0	0	0	2	0	0	0	12	-9
	TEAM						1	4	5	0		2				
	TOTALS		87	33-60	10-27	11-12	13	30	43	8	21	17	5	3	200	

Shootina By P	laviad						
Period Period	FG	FG%	3FG	3FG%	FT	FT%	Deadball Rebounds: 0,0 Last FG: 2nd-00:54
1st Half	15-34	44%	6-17	35%	2-3	67%	Biggest Run: 10-0
2nd Half	18-26	69%	4-10	40%	9-9	100%	Largest lead: By 21 at 2nd-17 Technical Fouls: None.
Game	33-60	55.0%	10-27	37.0%	11-12	91.7%	recrifical rouls. Notic.

ime Notes:	Score	1st	2nd	тот
ficials: James Breeding, Courtney Green, Kevin	IOW	21	52	73
ill	PUR	38	49	87
art Time: 07:02 PM ET d Time: 09:06 PM ET	IOW led for 1	:18. PUR I	ed for 37:	59.

10**	21	32	,,
PUR	38	49	87
IOW led for 1 Game was tie			59.
Times tied: 1	Lead C	hanges: 1	

Points	IOW	PUR
In the Paint	42	38
Off Turns	14	5
2nd Chance	12	18
Fast Break	12	6
Bench	17	16
Per Poss	1.014	1.299





Official Box Score Iowa vs Minnesota Game Totals -- Final Statistics February 12, 2023 at Williams Arena - Minne



Iov	va 68															
No.	Player	S	Pts	FG	3FG	FT	OR	DR	TR	PF	Α	TO	Blk	Stl	Min	+/-
00	REBRACA, FILIP	F	16	6-12	0-0	4-7	4	4	8	4	2	0	0	0	34	12
01	ULIS, AHRON	G	5	2-6	1-3	0-1	1	0	1	1	3	0	1	1	29	20
11	PERKINS, TONY	G	7	3-12	0-1	1-1	3	4	7	4	6	1	0	3	37	14
24	MURRAY, KRIS	F	28	12-27	3-5	1-2	7	7	14	2	2	2	2	3	38	13
30	MCCAFFERY, CONNOR	G	3	1-4	1-1	0-0	2	8	10	3	4	1	0	3	32	20
04	DIX, JOSH	G	0	0-0	0-0	0-0	0	0	0	0	0	0	0	0	3	-1
20	SANDFORT, PAYTON	G	3	0-3	0-1	3-4	0	2	2	1	0	0	0	0	11	-8
22	MCCAFFERY, PATRICK	F	6	3-8	0-2	0-0	0	2	2	0	0	0	1	1	17	-9
	TFAM						0	0	0	Ω		1				

dball Rebounds: 3,0 FG: 2nd-02:54 rest Run: 7-0 rest lead: By 14 at 2nd-02:54 ranical Fouls: None.

Deadball Rebounds: 2,0 Last FG: 2nd-01:20 Biggest Run: 7-0 Largest lead: By 0 at -Technical Fouls: None.

FT% 50% 46%

68 27-72 5-13 9-15 17 27 44 15 17 5 4 11 200

Minnesota 56

TOTALS

	TOTALS		56	23-46	3-9	7-15	2	31	33	16	17	14	9	3	200	
	TEAM						0	1	1	0		1				
42	THOMPSON, TREYTON	С	2	1-2	0-1	0-0	0	2	2	1	0	0	0	0	6	-2
25	RAMBERG, WILL	G	8	4-5	0-0	0-2	1	6	7	1	2	1	0	1	29	-8
00	SAMUELS, TAURUS	G	0	0-0	0-0	0-0	0	1	1	0	0	0	0	0	4	8
55	COOPER, TA'LON	G	10	3-7	1-4	3-4	0	5	5	4	7	2	2	0	40	-12
24	HENLEY, JADEN	G	10	4-10	0-0	2-4	1	4	5	1	3	4	0	2	37	-13
21	PAYNE, PHARREL	F	6	2-3	0-0	2-5	0	7	7	3	1	3	3	0	16	-13
10	BATTLE, JAMISON	F	9	4-10	1-3	0-0	0	3	3	2	3	2	3	0	40	-12
01	OLA-JOSEPH, JOSHUA	F	11	5-9	1-1	0-0	0	2	2	4	1	1	1	0	27	-8
No.	Player	S	Pts	FG	3FG	FT	OR	DR	TR	PF	Α	TO	Blk	StI	Min	+/-

1-2 6-13

Game	23-46	50.0%	3-9	33.3%	7
2nd Half	10-22	45%	1-3	33%	
1st Half	13-24	54%	2-6	33%	
Period Period	FG FG	FG%	3FG	3FG%	

Start Time: 01:03 PM ET
End Time: 03:11 PM ET
Game Duration: 2:07
Conference Game;

Shooting By Period Period

UI	32	36	68
UMN	29	27	56
UI led for 39:3 Game was tied	for 0:22.		
Times tied: 0	Lead C	hanges: 0	1

Points	UI	UMN
In the Paint	42	28
Off Turns	14	2
2nd Chance	15	2
Fast Break	10	0
Bench	9	10
Per Poss	1.063	0.903
	32/64	27/62

Official but Score Game in Ost. vs IOwa Game Totals -- Final Statistics February 16, 2023 at Carver-Hawkeye Arena (Mediacom Court) - Iowa City, Iowa

Oh	io St. 75															
No.	Player	S	Pts	FG	3FG	FT	OR	DR	TR	PF	Α	TO	Blk	Stl	Min	+/-
01	GAYLE JR., RODDY	G	6	3-4	0-0	0-0	1	1	2	1	0	2	1	0	25	-4
02	THORNTON, BRUCE	G	11	3-5	2-4	3-3	0	2	2	2	2	2	0	0	25	-22
10	SENSABAUGH, BRICE	F	16	6-11	2-4	2-2	1	2	3	2	3	6	0	1	24	-8
14	SUEING, JUSTICE	F	8	2-5	0-1	4-4	0	4	4	2	0	1	0	1	27	-25
23	KEY, ZED	F	4	2-5	0-0	0-0	0	1	1	3	1	1	1	0	13	-9
00	HOLDEN, TANNER	G	4	2-3	0-1	0-0	0	1	1	0	1	0	1	0	12	-2
03	BROWN III, EUGENE	G	0	0-0	0-0	0-0	0	1	1	0	0	0	0	0	9	-12
04	MCNEIL, SEAN	G	20	7-7	4-4	2-2	0	0	0	0	0	1	0	1	24	-10
13	LIKEKELE, ISAAC	G	4	2-7	0-1	0-0	0	3	3	2	4	0	0	0	26	-3
34	OKPARA, FELIX	С	2	1-2	0-0	0-0	0	3	3	3	0	1	0	0	14	10
	TEAM						0	2	2	0		0				
	TOTALC		75	20 40	0 1E	11 11	2	20	22	15	11	14	-	-	100	

Shootina By P	Period						Deadball Rebounds: 0.0
Period	FG	FG%	3FG	3FG%	FT	FT%	Last FG: 2nd-00:20
1st Half	10-21	48%	5-6	83%	11-11	100%	Biggest Run: 8-0
2nd Half	18-28	64%	3-9	33%	0-0	0%	Largest lead: By 1 at 1st-02:56 Technical Fouls: None.
Game	28-49	57 1%	8-15	53 3%	11-11	100 0%	recnnicai rouis: None.

Iowa 92

No.	Player	S	Pts	FG	3FG	FT	OR	DR	TR	PF	Α	TO	Blk	Stl	Min	+/-
00	REBRACA, FILIP	F	10	5-7	0-0	0-0	0	2	2	3	2	1	1	0	17	12
01	ULIS, AHRON	G	12	4-7	1-3	3-3	0	0	0	1	1	1	0	0	23	18
11	PERKINS, TONY	G	24	11-16	2-3	0-1	1	1	2	2	3	1	0	1	36	20
24	MURRAY, KRIS	F	20	8-13	3-6	1-2	3	2	5	2	1	3	2	2	38	21
30	MCCAFFERY, CONNOR	G	7	2-4	1-3	2-2	0	6	6	2	13	0	0	2	35	25
04	DIX, JOSH	G	0	0-1	0-1	0-0	0	1	1	0	1	0	0	0	4	-7
05	BOWEN, DASONTE	G	0	0-0	0-0	0-1	0	0	0	0	0	0	0	0	1	-4
20	SANDFORT, PAYTON	G	10	4-9	2-6	0-0	2	3	5	0	1	1	0	1	23	6
22	MCCAFFERY, PATRICK	F	9	3-8	1-5	2-2	3	2	5	0	1	0	0	1	20	-6
	TEAM						2	2	4	0		0				
	TOTALC		02	27.65	10 27	0 11		10	20	40	22	-	_	-	100	

Shooting By Pa Period	eriod FG	FG%	3FG	3FG%	FT	FT%
1st Half	19-37	51%	7-18	39%	2-3	67%
2nd Half	18-28	64%	3-9	33%	6-8	75%
Game	37-65	56 9%	10-27	37.0%	Q.11	72 70%

Game Notes: Officials: Brian Dorsey, James Breeding, Michael Irving Attendance: 13257 OSU led for 3:11. UI led for 35:19. Game was tied for 1:13. Times tied: 2 Lead Changes: 12

Start Time: 09:05 PM ET End Time: 11:03 PM ET Game Duration: 1:57 Conference Game:

Deadball Rebounds: 0,0 Last FG: 2nd-00:31 Biggest Run: 14-0 Largest lead: By 28 at 2nd-05:30 Technical Fouls: None.

TOT	Points	osu	UI
75	In the Paint	36	44
92	Off Turns	4	16
	2nd Chance	4	15
	Fast Break	0	9
	Bench	30	19
	Per Poss	1.190 32/63	1.415 41/65

Game 27 - Northwestern 80, Iowa 60

Official Box Score Iowa vs Northwestern Game Totals -- Final Statistics February 19, 2023 at Welsh-Ryan Arena - Evanston, Ill.



Ιοι	va 60															
No.	Player	S	Pts	FG	3FG	FT	OR	DR	TR	PF	Α	TO	Blk	Stl	Min	+
00	REBRACA, FILIP	F	10	4-7	0-0	2-3	3	4	7	3	0	4	0	1	28	-
01	ULIS, AHRON	G	8	3-6	1-3	1-2	0	1	1	3	2	0	0	0	26	-2
11	PERKINS, TONY	G	11	5-9	0-1	1-2	0	5	5	3	3	2	1	1	29	-1
24	MURRAY, KRIS	F	14	5-13	0-6	4-5	1	4	5	0	1	2	0	1	35	-1
30	MCCAFFERY, CONNOR	G	2	1-4	0-3	0-0	1	3	4	3	5	0	0	1	33	-2
04	DIX, JOSH	G	0	0-2	0-2	0-0	2	2	4	0	2	1	0	0	11	-
05	BOWEN, DASONTE	G	2	1-1	0-0	0-0	0	0	0	0	0	0	0	0	3	-
20	SANDFORT, PAYTON	G	9	3-7	1-5	2-2	1	3	4	1	0	2	0	2	20	
22	MCCAFFERY PATRICK	F	4	1-5	1-4	1-2	Λ	3	3	3	Λ	2	Λ	Λ	17	-1

TEAM							1	1	2	2		2			
TOTA	LS			60 23-54	3-24	11-16	9	26	35	18	13	15	1	6	200
Shooting By Pe Period	FG	FG%	3FG	3FG%	FT	FT%		eadball ast FG: 1			0				
1st Half	9-29	31%	2-17	12%	6-8	75%		iggest R							
2nd Half	14-25	56%	1-7	14%	5-8	63%		argest le					Toolon	(lea	@ 2nd -
Game	23-54	42.6%	3-24	12.5%	11-16	68.8%		7:26: #1							

Dearball Rebounds: 1,0
Last F6: 2nd-00:21
Biggest Run: 66:2
Largest lead: By 0 at 1st-19:11
Technical Fouls: 80 TEMM, (Coach Technical) @ 2nd - 07:26; 80 TEMM, (Coach Technical) @ 2nd - 07:25; 822 MCCARFENÇ (Caas A) @ 2nd - 07:25;

OR DR TR PF A TO Blk Stl Min

Northwestern 80

TEAM

	TEAM						0	2	2	0		0				
53	DIXON III, ROY	G	0	0-0	0-0	0-0	0	0	0	0	0	0	0	0	1	-7
13	BARNHIZER, BROOKS	G	12	4-10	2-4	2-2	0	7	7	3	0	1	0	1	34	10
10	VERHOEVEN, TYDUS	F	8	3-4	0-0	2-2	2	1	3	2	0	1	0	1	22	11
02	MARTINELLI, NICK	F	3	1-4	1-2	0-0	0	1	1	0	0	0	0	2	8	2
34	NICHOLSON, MATTHEW	C	9	4-5	0-0	1-4	1	2	3	3	1	1	1	1	18	10
31	BERAN, ROBBIE	F	2	1-4	0-2	0-0	1	3	4	2	1	1	1	0	26	19
03	BERRY, TY	G	16	5-10	3-6	3-4	0	3	3	2	3	3	0	1	35	22
01	AUDIGE, CHASE	G	7	3-7	1-1	0-0	1	3	4	4	2	2	1	2	20	8
00	BUIE, BOO	G	23	6-11	3-5	8-8	1	3	4	1	8	1	0	1	36	25

3FG

Shooting By Period Period 1st Half 88% 75% **80.0% FG% 3FG** 43% 6-13 **FT** 7-8 12-28 2nd Half

Start Time: 06:30 PM ET Conference Game;

Points
In the Paint
Off Turns
2nd Chance Fast Break

Game 28 - Wisconsin 64, Iowa 52

Official Box Score Iowa vs Wisconsin Game Totals -- Final Statistics February 22, 2023 at Kohl Center (Ab Nicholas) - Madison



Iov	va 52															
No.	Player	S	Pts	FG	3FG	FT	OR	DR	TR	PF	Α	TO	Blk	Stl	Min	+/-
00	REBRACA, FILIP	F	13	6-10	0-0	1-4	3	4	7	4	1	1	0	0	31	-5
01	ULIS, AHRON	G	9	3-9	1-5	2-2	0	1	1	1	2	0	0	0	24	7
11	PERKINS, TONY	G	13	4-14	0-5	5-5	2	0	2	3	0	2	0	1	33	-7
24	MURRAY, KRIS	F	5	2-10	1-5	0-0	2	3	5	4	1	0	1	1	27	-7
30	MCCAFFERY, CONNOR	G	2	1-6	0-5	0-0	4	4	8	3	1	3	0	1	35	-5
04	DIX, JOSH	G	0	0-1	0-1	0-0	0	1	1	1	1	0	0	0	6	-4
20	SANDFORT, PAYTON	G	10	4-9	1-4	1-2	1	2	3	2	1	0	0	0	26	-20
22	MCCAFFERY, PATRICK	F	0	0-3	0-3	0-0	0	0	0	1	1	0	1	0	18	-19
	TEAM						1	2	3	0		1				
	TOTALS		52	20-62	3-28	9-13	13	17	30	19	8	7	2	3	200	

Period	FG	FG%	3FG	3FG%	FT	FT%	
1st Half	9-29	31%	1-12	08%	7-9	78%	
2nd Half	11-33	33%	2-16	13%	2-4	50%	
Game	20-62	32.3%	3-28	10.7%	9-13	69.2%	

Deadball Rebounds: 2,2 Last FG: 2nd-00:55 Biggest Run: 8-0 Largest lead: By 6 at 1st-15:49 Technical Fouis: #11 PERKINS,T (Admin Technical) @ 2nd - 11:44;

A TO Blk Stl Min

Wisconsin 64

	TOTALS		64	25-48	4-18	10-18	8	30	38	12	11	11	0	1	200	
	TEAM						1	1	2	0		1				
35	ILVER, MARKUS	F	2	1-1	0-0	0-0	0	0	0	1	0	0	0	0	5	6
30	CANDELINO, ROSS	G	0	0-0	0-0	0-0	0	1	1	0	0	0	0	0	0	0
21	HODGES, CHRIS	F	0	0-0	0-0	0-0	0	0	0	0	0	0	0	0	0	0
15	GARD, ISAAC	G	0	0-0	0-0	0-0	0	0	0	0	0	0	0	0	0	0
14	GILMORE, CARTER	F	4	2-5	0-3	0-2	1	1	2	1	1	0	0	0	26	12
13	TAPHORN, JUSTIN	G	0	0-0	0-0	0-0	0	0	0	0	0	0	0	0	0	0
10	LINDSEY, ISAAC	G	2	1-2	0-1	0-0	0	0	0	0	0	0	0	0	4	4
04	MCGEE, KAMARI	G	0	0-0	0-0	0-0	0	1	1	1	1	1	0	0	4	5
02	DAVIS, JORDAN	G	4	2-3	0-1	0-0	1	2	3	1	0	0	0	0	16	3
23	HEPBURN, CHUCKY	G	12	4-9	1-4	3-5	1	3	4	1	5	1	0	0	34	3
22	CROWL, STEVEN	F	8	4-5	0-0	0-0	1	2	3	3	0	2	0	0	13	-4
11	KLESMIT, MAX	G	4	1-2	1-1	1-2	0	3	3	1	1	2	0	0	30	6
05	WAHL, TYLER	F	11	5-8	0-1	1-2	2	12	14	2	2	3	0	1	36	10
03	ESSEGIAN, CONNOR	G	17	5-13	2-7	5-7	1	4	5	1	1	1	0	0	31	15

OR DR TR

Game	25-48	52.1%	4-18	22.2%	10-18	55.6%
2nd Half	13-25	52%	3-11	27%	8-14	57%
1st Half	12-23	52%	1-7	14%	2-4	50%
Period	FG	FG%	3FG	3FG%	FT	FT%

Deadball Rebounds: 4,1 Last FG: 2nd-01:05 Biggest Run: 6-0 Largest lead: By 15 at 2nd-01:05 Technical Fouls: None.

Game Notes:	Score	1st	2nd	TOT
Officials: Doug Sirmons, Kipp Kissinger, D.J. Carstensen	IOW	26	26	52
Carstensen	WIS	27	37	64
Start Time: 09:00 PM ET Conference Game;	IOW led for 16 Game was tied Times tied: 5	for 3:58.		

В
1
0
0
2
03 58







Official Box Score Michigan St. vs Iowa Game Totals -- Final Statistics February 25, 2023 at Carver-Hawkeye Arena (Mediacom Court) - Iowa City, Iowa

Mic	higan St. 106																
No.	Player		S	Pts	FG	3FG	FT	OR	DR	TR	PF	Α	TO	Blk	Stl	Min	+/-
02	WALKER, TYSON		G	31	11-15	2-3	7-8	0	4	4	2	5	2	0	1	41	-2
03	AKINS, JADEN		G	21	7-10	4-4	3-4	0	3	3	3	1	2	0	0	34	-8
10	HAUSER, JOEY		F	18	6-9	4-4	2-2	0	5	5	3	4	1	1	0	41	-7
11	HOGGARD, A.J.		G	15	1-6	1-2	12-14	0	4	4	4	7	4	0	1	34	-1
22	SISSOKO, MADY		С	2	1-1	0-0	0-0	1	5	6	3	1	1	0	0	20	-3
00	KOHLER, JAXON		F	2	1-2	0-0	0-0	1	1	2	1	0	1	0	0	4	2
01	BROOKS, PIERRE		G	0	0-0	0-0	0-0	0	0	0	0	0	0	0	0	2	0
05	HOLLOMAN, TRE		G	0	0-1	0-0	0-0	0	0	0	2	1	1	0	0	9	-3
15	COOPER, CARSON		С	1	0-0	0-0	1-2	0	0	0	1	0	0	0	0	3	0
25	HALL, MALIK		F	16	5-10	0-2	6-6	1	1	2	3	2	3	0	1	35	-8
43	WHITENS, JASON		G	0	0-0	0-0	0-0	0	0	0	0	0	0	0	0	0	0
	TEAM							1	3	4	0		0				
	TOTALS			106	32-54	11-15	31-36	4	26	30	22	21	15	1	3	224	
Shooting By Period Period FG FG% 3FG					3FG%	FT	FT%		adball l)					
1st		63%	6-8	_	75%	2-2	100%	- La	st FG: 3								
151	i i aii 1/=2/	05 /0	0=0		1570	2-2	100%	o Big	ggest Ri	n: 6-0							

2nd Half 5-5 100% 26-30 3rd Half 00% 32-54 59.3% 11-15 73.3% 31-36 86.1%

87% Largest lead: By 13 at 2nd-01:34
Technical Fouls: None.

Ιοι	wa 112															
No.	Player	S	Pts	FG	3FG	FT	OR	DR	TR	PF	Α	TO	Blk	Stl	Min	+/-
00	REBRACA, FILIP	F	18	6-9	0-0	6-6	2	1	3	5	5	2	0	1	34	-8
01	ULIS, AHRON	G	5	2-4	1-1	0-0	0	0	0	2	2	1	0	1	16	2
11	PERKINS, TONY	G	24	9-12	4-5	2-3	5	4	9	3	6	3	0	3	38	9
24	MURRAY, KRIS	F	26	8-19	2-8	8-11	3	5	8	3	4	1	1	3	38	7
30	MCCAFFERY, CONNOR	G	10	3-9	3-7	1-3	0	3	3	5	6	1	0	0	37	8
04	DIX, JOSH	G	0	0-1	0-1	0-0	0	0	0	1	0	0	0	0	7	-5
20	SANDFORT, PAYTON	G	22	7-14	6-10	2-2	2	3	5	2	1	0	0	1	31	7
22	MCCAFFERY, PATRICK	F	7	3-7	1-4	0-0	1	3	4	2	1	1	0	1	23	10
	TEAM						2	0	2	1		0				
	TOTALS		112	38-75	17-36	19-25	15	19	34	24	25	9	1	10	224	

Game	38-75	50.7%	17-36	47.2%	19-25	76.0%
3rd Half	3-7	43%	0-0	0%	5-6	83%
2nd Half	18-34	53%	11-20	55%	12-17	71%
1st Half	17-34	50%	6-16	38%	2-2	100%
Period	FG	FG%	3FG	3FG%	FT	FT%
Shooting By P						

Deadball Rebounds: 2,1
Last FG: 3rd-00:26
Biggest Run: 7-0
Largest Runt: 84
Technical Folia: #0 TEAM, (Coach Technical) @ 2nd-02:03;

Score 1st 2nd 3rd TOT

Game Notes:		
Officials: Kelly Pfeifer, Attendance: 15056	Lewis Garrison,	John Floyd

UI	42	59	11	1
MSU led fo Game was			r 17:48	i.

Points	MSU	UI
In the Paint	24	36
Off Turns	11	17
2nd Chance	4	29
Fast Break	5	11
Bench	19	29
Per Poss	1.342	1.418
	46/79	47/79

Game 30 - Iowa 90, #15 Indiana 68

Iowa vs Indiana Game Totals -- Final Statistics February 28, 2023 at Simon Skjodt Assembly Hall - Bloomington, Ind.



Iov	va 90															
No.	Player	S	Pts	FG	3FG	FT	OR	DR	TR	PF	Α	TO	Blk	Stl	Min	+/-
00	REBRACA, FILIP	F	16	6-8	0-0	4-5	4	4	8	4	2	1	0	0	31	23
01	ULIS, AHRON	G	4	1-2	1-1	1-2	0	2	2	1	1	2	0	0	19	18
11	PERKINS, TONY	G	23	7-12	1-2	8-10	1	9	10	0	8	1	0	0	36	22
24	MURRAY, KRIS	F	26	9-16	5-8	3-5	3	4	7	3	3	0	2	0	32	27
30	MCCAFFERY, CONNOR	G	0	0-1	0-1	0-1	1	4	5	3	3	2	0	0	31	18
04	DIX, JOSH	G	3	1-1	1-1	0-0	0	0	0	1	1	1	0	0	4	-3
05	BOWEN, DASONTE	G	0	0-0	0-0	0-0	0	0	0	0	0	0	0	0	3	-1
14	KINGSBURY, CARTER	G	0	0-0	0-0	0-0	0	0	0	0	1	0	0	0	1	-2
20	SANDFORT, PAYTON	G	16	5-12	5-9	1-2	0	3	3	3	0	0	0	0	22	6
22	MCCAFFERY, PATRICK	F	2	1-2	0-1	0-0	0	0	0	0	0	2	0	1	16	6
23	OGUNDELE, JOSH	С	0	0-0	0-0	0-0	0	2	2	1	0	1	1	0	4	-3
44	MULVEY, RILEY	С	0	0-0	0-0	0-0	0	0	0	0	0	0	1	0	1	-1
	TEAM						0	2	2	0		0				
	TOTALS		90	30-54	13-23	17-25	9	30	39	16	19	10	4	1	199	

1st Half 17-28 61% 7-12 58% 6-8 75%

Indiana 68 No. Player 01 HOOD-SCHIFINO, JALEN 12 KOPP, MILLER 23 JACKSON-DAVIS, TRAYCE 25 THOMPSON, RACE S Pts FG G 8 4-14 F 4 2-5 F 26 10-16 F 4 2-4 G 7 2-7 34 31 35 14 0-0 10-16 2-4 2-7 10 -15 -23 0-0 0-0 6-8 0-0 -25 -6 2 GALLOWAY, TREY 2-2 1 0 1 29 -25 0 0 0 18 -6 1 0 2 14 2 0 0 0 9 3 0 0 0 3 1 1 0 0 13 -11 05 RENEAU, MALIK 10 BANKS, KALEB 11 GUNN, CJ 4-6 2-2 0-0 10 0 0 1 1 2 4 0 1 1-3 1-2 5 2 0-0 0 G 14 CHILDRESS, NATHAN 53 BATES, TAMAR TEAM F 0 0-1 G 2 0-1 0-1 0-1 0-0 2-2 0 6 21 27 20 11 10 1 68 25-58 2-11 16-20 TOTALS

Period	FG	FG%	3FG	3FG%	FT	FT%
1st Half	16-31	52%	1-6	17%	3-4	75%
2nd Half	9-27	33%	1-5	20%	13-16	81%
Game	25-58	43.1%	2-11	18.2%	16-20	80.0%

arge	est lead: By 0 at - nical Fouls: #0 TEAM, 9;	(Coach Technic	al) @ 2nd
	Points	UI	IU
_	In the Daint	70	20

Points	UI	IU
In the Paint	28	38
Off Turns	16	6
2nd Chance	12	8
Fast Break	15	12
Bench	21	19
Per Poss	1.429 39/63	1.000

Game 31 - Nebraska 81, Iowa 77

Nebraska vs Towa Game Totals -- Final Statistics March 05, 2023 at Carver-Hawkeye Arena (Mediacom Court) - Iowa City, Iowa



Ne	braska 81															
No.	Player	S	Pts	FG	3FG	FT	OR	DR	TR	PF	Α	TO	Blk	Stl	Min	+/-
00	WILCHER, C.J.	G	12	5-7	2-4	0-0	0	5	5	2	2	3	0	1	30	6
05	GRIESEL, SAM	G	16	6-10	3-4	1-2	0	6	6	1	3	0	2	0	35	1
10	LAWRENCE, JAMARQUES	G	15	5-9	5-8	0-0	1	4	5	4	4	3	0	0	27	9
13	WALKER, DERRICK	F	9	3-6	0-0	3-3	1	11	12	4	8	3	1	0	37	14
30	TOMINAGA, KEISEI	G	11	5-9	1-4	0-0	0	2	2	2	0	3	0	0	34	15
01	HOIBERG, SAM	G	9	3-5	2-3	1-3	2	0	2	2	1	2	0	0	18	-7
12	DAWSON, DENIM	G	0	0-0	0-0	0-0	0	0	0	1	0	0	0	0	2	-8
32	BREIDENBACH, WILHELM	F	9	4-7	1-3	0-0	2	2	4	1	1	1	0	0	17	-10
	TEAM						1	0	1	0		0				
	TOTALS		81	31-53	14-26	5-8	7	30	37	17	19	15	3	1	200	

Shooting By Pe	eriod					
Period	FG	FG%	3FG	3FG%	FT	FT%
1st Half	16-28	57%	6-14	43%	1-2	50%
2nd Half	15-25	60%	8-12	67%	4-6	67%
Game	31-53	58.5%	14-26	53.8%	5-8	62.5%

eadball Rebounds: 0,0 ist FG: 2nd-02:33 ggest Run: 8-0 irgest lead: By 9 at 1st-13:25 echnical Fouls: None.

Deadball Rebounds: 2,0 Last FG: 2nd-06:12 Biggest Run: 12-0 Largest lead: By 7 at 2nd-12:07 Technical Fouls: None.

TOM	a 77
No.	Plaver

Shooting By Period

Start Time: 02:08 PM ET End Time: 04:00 PM ET Game Duration: 1:51 Conference Game;

	TOTALS		77	27-74	12-37	11-17	21	18	30	13	18	6	0	12	วกก	
	TEAM						3	0	3	0		0				
22	MCCAFFERY, PATRICK	F	23	7-14	6-10	3-4	2	2	4	1	0	2	0	2	25	7
20	SANDFORT, PAYTON	G	8	3-11	2-9	0-0	2	3	5	2	0	0	0	1	22	-1
04	DIX, JOSH	G	0	0-0	0-0	0-0	0	0	0	0	0	0	0	0	3	1
30	MCCAFFERY, CONNOR	G	8	1-5	1-4	5-6	2	6	8	4	9	1	0	3	36	-5
24	MURRAY, KRIS	F	22	8-22	3-13	3-5	4	3	7	1	4	2	0	2	37	-5
11	PERKINS, TONY	G	6	3-6	0-0	0-0	3	1	4	1	4	1	0	3	25	-10
01	ULIS, AHRON	G	0	0-2	0-1	0-0	0	1	1	2	0	0	0	0	13	-6
00	REBRACA, FILIP	F	10	5-14	0-0	0-2	5	2	7	2	1	0	0	1	38	-1
No.	Player	S	Pts	FG	3FG	FT	OR	DR	TR	PF	Α	TO	Blk	Stl	Min	+/-

Game	27-74	36.5%	12-37	32.4%	11-17	64.7%
2nd Half	11-37	30%	3-16	19%	9-15	60%
1st Half	16-37	43%	9-21	43%	2-2	100%
Period	FG	FG%	3FG	3FG%	FT	FT%

 Score
 1st
 2nd
 TOT

 NFB
 39
 42
 81
 Game Notes: Officials: DJ Carstensen, Kelly Pfeifer, Larry Scirotto Attendance: 15056

UI	43	34	77
NEB led for 13:			1.

Game was tied for 5:17.
Times tied: 7 Lead Changes: 8

oints	NEB	UI
n the Paint	28	28
off Turns	10	21
nd Chance	11	31
ast Break	8	13
ench	18	31
or Docc	1.286	1.149

Game 32 - Ohio State 73, Iowa 69

(13) Ohio St. vs (5) Iowa Game Totals -- Final Statistics March 09, 2023 at United Center - Chicago



(13	3) Ohio St. 73															
Ño.	Player	S	Pts	FG	3FG	FT	OR	DR	TR	PF	Α	TO	Blk	Stl	Min	+/-
01	GAYLE JR., RODDY	G	9	3-5	1-1	2-2	1	2	3	2	1	1	0	1	24	-2
02	THORNTON, BRUCE	G	17	8-13	1-3	0-0	0	1	1	3	6	0	0	2	34	8
10	SENSABAUGH, BRICE	F	16	8-14	0-3	0-0	1	3	4	3	2	2	1	1	27	2
14	SUEING, JUSTICE	F	14	5-13	2-3	2-2	1	4	5	1	0	1	2	1	34	-1
34	OKPARA, FELIX	С	2	1-3	0-1	0-0	3	2	5	4	0	0	1	0	23	3
03	BROWN III, EUGENE	G	1	0-1	0-1	1-2	0	2	2	1	0	0	0	2	11	-5
04	MCNEIL, SEAN	G	13	4-8	3-6	2-2	0	2	2	1	3	0	0	0	31	11
13	LIKEKELE, ISAAC	G	1	0-2	0-0	1-2	1	3	4	1	5	1	0	3	17	4
	TEAM						2	1	3	0		3				
	TOTALS		73	20-50	7-18	R-10	٥	20	20	16	17	Q	4	10	200	

Game	29-59	49.2%	7-18	38.9%	8-10	80.0%	recrimical rouls; None.
2nd Half	17-32	53%	5-9	56%	5-6	83%	Largest lead: By 6 at 1st-07:4 Technical Fouls: None.
1st Half	12-27	44%	2-9	22%	3-4	75%	Biggest Run: 5-0
Shooting By Per Period	riod FG	FG%	3FG	3FG%	FT	FT%	Deadball Rebounds: 1,0 Last FG: 2nd-01:16

(5) Iowa 69

Shooting By Period

		TOTALS		69	26-56	4-17	13-16	11	20	31	12	11	11	5	3	200	
		TEAM						2	0	2	0		0				
	22	MCCAFFERY, PATRICK	F	9	4-8	1-4	0-0	1	2	3	0	0	0	0	0	22	-1
	20	SANDFORT, PAYTON	G	4	1-3	0-0	2-2	1	2	3	3	1	0	1	0	15	-10
	04	DIX, JOSH	G	2	1-1	0-0	0-0	0	1	1	0	1	1	0	0	6	0
	30	MCCAFFERY, CONNOR	G	0	0-2	0-2	0-0	0	1	1	3	1	2	0	0	30	-1
	24	MURRAY, KRIS	F	17	7-17	2-8	1-1	1	5	6	1	5	1	2	0	38	-4
	11	PERKINS, TONY	G	16	6-12	1-3	3-5	3	3	6	1	1	4	2	2	36	-1
	01	ULIS, AHRON	G	1	0-1	0-0	1-2	1	1	2	2	0	0	0	1	17	1
Ì	00	REBRACA, FILIP	F	20	7-12	0-0	6-6	2	5	7	2	2	3	0	0	36	-4
	IVO.	Pidyer	- >	PLS	ru	aru	F.I	UK	DK	IK	PF	A	10	DIK	Su	PHILI	+/-

Period	FG	FG%	3FG	3FG%	FT	FT%	
1st Half	13-26	50%	2-10	20%	0-0	0%	
2nd Half	13-30	43%	2-7	29%	13-16	81%	

Game	26-56	46.4%	4-17	23.5%	13-16		
2nd Half	13-30	43%	2-7	29%	13-16	81%	Largest lead: By 5 at 1st-14:35 Technical Fouls: None.
1st Half	13-26	50%	2-10	20%	0-0	0%	Biggest Run: 5-0

Game Notes;	Score	1st	2nd	TOT
Officials: Brian Dorsey, Rob Riley Sr, John Floyd	OSU	29	44	73
Attendance: 15537	IOW	28	41	69
Start Time: 02:40 PM ET End Time: 04:39 PM ET	OSU led for 1	3:58. IOW	led for 2:	L:07.
Game Duration: 1:58	Game was tie			_

OSU led for 13:5	8. IOW led for 21:07.
Game was tied for	or 4:56.
Times tied: 8	Lead Changes: 18

Points	OSU	IOW
In the Paint	38	40
Off Turns	14	8
2nd Chance	10	11
Fast Break	5	10
Bench	15	15
Per Poss	1.177 33/62	1.113 32/62







2022-23 Iowa Men's Basketball Combined Team Statistics Won games

Page 1/1 as of Mar 01, 2023

Game Records

Record	Overall	Home	Away	Neutra
ALL GAMES	19-0	14-0	4-0	1-0
CONFERENCE	11-0	8-0	3-0	0-0
NON-CONFERENCE	8-0	6-0	1-0	1-0

Score by Periods				
Team	1st	2nd	ОТ	тот
Iowa	813	845	25	1683
Opponents	642	716	10	1368

Team Box Score

Na	Player				Total		3-Poi	nt	F-Thro	ow		Rebo	unds	3								
NO.	Player	GP-GS	MIN	AVG	FG-FGA	FG%	3FG-3FGA	3FG%	FT-FTA	FT%	OFF	DEF	тот	AVG	PF	DQ	Α	то	BLK	STL	PTS	AVG
24	MURRAY, Kris	17-17	586:47	34.5	141-270	.522	44-110	.400	62-81	.765	52	95	147	8.6	41	0	30	25	25	20	388	22.8
0	REBRACA, Filip	19-19	570:06	30.0	96-161	.596	2-3	.667	73-105	.695	54	94	148	7.8	55	3	46	27	23	9	267	14.1
11	PERKINS, Tony	18-18	535:55	29.8	84-179	.469	15-39	.385	64-82	.780	24	51	75	4.2	32	0	63	31	7	26	247	13.7
20	SANDFORT, Payton	19-5	417:52	22.0	81-170	.476	44-102	.431	34-39	.872	22	65	87	4.6	33	0	33	12	5	11	240	12.6
22	MCCAFFERY, Patrick	15-8	319:26	21.3	53-116	.457	20-50	.400	34-42	.810	12	39	51	3.4	11	0	15	15	4	12	160	10.7
30	MCCAFFERY, Connor	19-13	567:23	29.9	39-88	.443	27-65	.415	35-40	.875	14	56	70	3.7	48	1	74	16	0	22	140	7.4
1	ULIS, Ahron	19-15	431:24	22.7	40-99	.404	16-37	.432	20-26	.769	3	28	31	1.6	21	0	45	22	4	11	116	6.1
5	BOWEN, Dasonte	15-0	126:28	8.4	16-35	.457	2-5	.400	9-14	.643	4	9	13	0.9	13	0	13	13	1	4	43	2.9
4	DIX, Josh	17-0	167:03	9.8	17-37	.459	11-24	.458	3-5	.600	4	12	16	0.9	9	0	19	7	2	3	48	2.8
23	OGUNDELE, Josh	7-0	46:28	6.6	6-8	.750	0-0	.000	3-7	.429	7	8	15	2.1	8	0	5	5	3	6	15	2.1
25	LAKETA, Luc	4-0	10:04	2.5	1-3	.333	1-3	.333	1-2	.500	1	3	4	1.0	2	0	0	0	0	0	4	1.0
44	MULVEY, Riley	10-0	41:52	4.2	4-9	.444	0-1	.000	1-2	.500	4	5	9	0.9	1	0	2	1	4	1	9	0.9
14	KINGSBURY, Carter	6-0	20:20	3.4	1-4	.250	1-1	1.000	1-2	.500	1	4	5	0.8	0	0	3	1	0	1	4	0.7
10	ELDRIDGE, Dante	3-0	08:52	3.0	1-2	.500	0-1	.000	0-2	.000	0	1	1	0.3	0	0	2	0	0	0	2	0.7
Tea	m										28	21	49					7				
Tot	al	19	3850		580-1181	.491	183-441	.415	340-449	.757	230	491	721	37.9	274	4	350	182	78	126	1683	88.6
Op	ponents	19	3850		520-1154	.451	124-361	.343	204-263	.776	179	432	611	32.2	376	4	255	260	64	101	1368	72.0

Team Statistics

	IOWA	OPI
Scoring	1683	1368
Points per game	88.6	72.0
Scoring margin	+16.6	-
Field goals-att	580-1181	520-1154
Field goal pct	.491	.451
3 point fg-att	183-441	124-361
3-point FG pct	.415	.343
3-pt FG made per game	9.6	6.5
Free throws-att	340-449	204-263
Free throw pct	.757	.776
F-Throws made per game	17.9	10.7
Rebounds	721	611
Rebounds per game	37.9	32.2
Rebounding margin	+5.8	-
Assists	350	255
Assists per game	18.4	13.4
Turnovers	182	260
Turnovers per game	9.6	13.7
Turnover margin	+4.1	-
Assist/turnover ratio	1.9	1.0
Steals	126	101
Steals per game	6.6	5.3
Blocks	78	64
Blocks per game	4.1	3.4
Winning streak	19	-
Home win streak	14	-
Attendance	172266	44838
Home games-Avg/Game	14-12305	4-11210
Neutral site-Avg/Game	[-]	1-1880

Date	Opponent		Score	Att.
11/07/2022	Bethune-Cookman	W	89-58	9545
11/11/2022	N.C. A&T	W	112-71	11296
11/16/2022	at Seton Hall	w	83-67	8933
11/21/2022	Omaha	w	100-64	9467
11/25/2022	vs Clemson	w	74-71	1880
11/29/2022	Georgia Tech	w	81-65	10450
12/08/2022	Iowa St.	w	75-56	14535
12/17/2022	Southeast Mo. St.	w	106-75	11240
01/05/2023	Indiana	w	91-89	11916
01/08/2023	at Rutgers	W	76-65	8000
01/12/2023	Michigan	Wot	93-84	11498
01/15/2023	Maryland	w	81-67	13376
01/29/2023	Rutgers	w	93-82	13907
01/31/2023	Northwestern	w	86-70	11667
02/04/2023	Illinois	w	81-79	15056
02/12/2023	at Minnesota	w	68-56	10683
02/16/2023	Ohio St.	w	92-75	13257
02/25/2023	Michigan St.	Wot	112-106	15056
02/28/2023	at Indiana	w	90-68	17222





2022-23 Iowa Men's Basketball Combined Team Statistics Lost games

Page 1/1 as of Mar 11, 2023

Game Records

Record	Overall	Home	Away	Neutral
ALL GAMES	0-13	0-3	0-7	0-3
CONFERENCE	0-9	0-2	0-7	0-0
NON-CONFERENCE	0-4	0-1	0-0	0-3

Score	by	Per	ʻio	ds

4	Team	1st	2nd	ОТ	тот
l	Iowa	397	472	15	884
١	Opponents	456	539	18	1013

Team Box Score

NI.	Diamer				Tota	al	3-Poi	nt	F-Thre	ow		Rebo	unds	,								
NO.	Player	GP-GS	MIN	AVG	FG-FGA	FG%	3FG-3FGA	3FG%	FT-FTA	FT%	OFF	DEF	TOT	AVG	PF	DQ	Α	то	BLK	STL	PTS	AVG
24	MURRAY, Kris	11-11	387:37	35.2	71-168	.423	19-76	.250	22-33	.667	25	49	74	6.7	19	0	27	18	8	8	183	16.6
0	REBRACA, Filip	13-13	434:14	33.4	76-140	.543	0-3	.000	31-50	.620	38	56	94	7.2	31	0	20	26	8	8	183	14.1
11	PERKINS, Tony	13-13	387:01	29.8	55-134	.410	7-26	.269	23-32	.719	17	35	52	4.0	30	0	24	23	6	19	140	10.8
22	MCCAFFERY, Patrick	11-6	260:09	23.7	33-95	.347	15-51	.294	20-28	.714	12	29	41	3.7	11	0	11	11	5	10	101	9.2
1	ULIS, Ahron	12-11	274:37	22.9	31-78	.397	6-30	.200	9-15	.600	3	16	19	1.6	21	0	22	12	0	6	77	6.4
20	SANDFORT, Payton	13-2	244:02	18.8	26-99	.263	12-60	.200	15-17	.882	13	28	41	3.2	28	0	12	10	2	8	79	6.1
30	MCCAFFERY, Connor	12-8	367:55	30.7	20-68	.294	10-47	.213	10-12	.833	12	41	53	4.4	36	0	40	13	0	20	60	5.0
5	BOWEN, Dasonte	10-1	109:32	11.0	12-25	.480	2-6	.333	10-14	.714	5	4	9	0.9	12	0	13	11	0	3	36	3.6
14	KINGSBURY, Carter	2-0	11:08	5.6	1-1	1.000	1-1	1.000	0-0	.000	0	1	1	0.5	0	0	1	0	0	0	3	1.5
23	OGUNDELE, Josh	4-0	25:20	6.3	3-4	.750	0-0	.000	0-0	.000	2	2	4	1.0	2	0	1	2	1	0	6	1.5
4	DIX, Josh	13-0	115:32	8.9	4-15	.267	3-11	.273	3-4	.750	3	9	12	0.9	5	0	9	4	1	4	14	1.1
44	MULVEY, Riley	2-0	07:53	3.9	1-1	1.000	0-0	.000	0-0	.000	1	1	2	1.0	1	0	0	0	1	0	2	1.0
Tea	ım										23	17	40					5				
Tot	tal	13	2625		333-828	.402	75-311	.241	143-205	.698	154	288	442	34.0	196	0	180	135	32	86	884	68.0
Op	ponents	13	2625		390-765	.510	102-257	.397	131-187	.701	118	378	496	38.2	204	2	209	157	46	82	1013	77.9

Team Statistics

	IOWA	OPP
Scoring	884	1013
Points per game	68.0	77.9
Scoring margin	-9.9	-
Field goals-att	333-828	390-765
Field goal pct	.402	.510
3 point fg-att	75-311	102-257
3-point FG pct	.241	.397
3-pt FG made per game	5.8	7.8
Free throws-att	143-205	131-187
Free throw pct	.698	.701
F-Throws made per game	11.0	10.1
Rebounds	442	496
Rebounds per game	34.0	38.2
Rebounding margin	-4.2	-
Assists	180	209
Assists per game	13.8	16.1
Turnovers	135	157
Turnovers per game	10.4	12.1
Turnover margin	+1.7	-
Assist/turnover ratio	1.3	1.3
Steals	86	82
Steals per game	6.6	6.3
Blocks	32	46
Blocks per game	2.5	3.5
Winning streak	0	-
Home win streak	0	-
Attendance	38039	87351
Home games-Avg/Game	3-12680	7-12479
Neutral site-Avg/Game	-	3-11663

Opponent			
opponent		Score	Att.
vs TCU	L	66-79	1624
vs Duke	L	62-74	17828
Wisconsin	Lot	75-78	12430
Eastern III.	L	83-92	10553
at Nebraska	L	50-66	14920
at Penn St.	L	79-83	6060
at Ohio St.	L	77-93	13630
at Michigan St.	L	61-63	14797
at Purdue	L	73-87	14876
at Northwestern	L	60-80	7039
at Wisconsin	L	52-64	16029
Nebraska	L	77-81	15056
vs Ohio St.	L	69-73	15537
	vs Duke Wisconsin Eastern III. at Nebraska at Penn St. at Ohio St. at Michigan St. at Purdue at Northwestern at Wisconsin Nebraska	vs Duke L Wisconsin Lot Eastern III. L at Nebraska L at Penn St. L at Ohio St. L at Michigan St. L at Purdue L at Northwestern L at Wisconsin L Nebraska L	vs Duke L 62-74 Wisconsin Lot 75-78 Eastern III. L 83-92 at Nebraska L 50-66 at Penn St. L 79-83 at Ohio St. L 77-93 at Michigan St. L 61-63 at Purdue L 73-87 at Northwestern L 60-80 at Wisconsin L 52-64 Nebraska L 77-81





2022-23 Iowa Men's Basketball Combined Team Statistics Home games

Page 1/1 as of Mar 05, 2023

Game Records

Record	Overall	Home	Away	Neutra
ALL GAMES	14-3	14-3	0-0	0-0
CONFERENCE	8-2	8-2	0-0	0-0
NON-CONFERENCE	6-1	6-1	0-0	0-0

1	Score by Periods											
ļ	Team	1st	2nd	ОТ	тот							
l	Iowa	739	748	40	1527							
l	Opponents	601	663	28	1292							

Team Box Score

N.a	Player				Total		3-Poi	nt	F-Thre	ow		Rebo	unds	;								
NO.	Player	GP-GS	MIN	AVG	FG-FGA	FG%	3FG-3FGA	3FG%	FT-FTA	FT%	OFF	DEF	TOT	AVG	PF	DQ	Α	TO	BLK	STL	PTS	AVG
24	MURRAY, Kris	13-13	448:13	34.5	107-201	.532	33-90	.367	53-70	.757	36	67	103	7.9	30	0	28	23	19	16	300	23.1
0	REBRACA, Filip	17-17	508:05	29.9	91-150	.607	2-3	.667	60-87	.690	47	75	122	7.2	46	3	42	29	18	13	244	14.4
11	PERKINS, Tony	16-16	486:30	30.4	81-161	.503	16-35	.457	43-58	.741	23	41	64	4.0	29	0	52	30	6	21	221	13.8
20	SANDFORT, Payton	17-4	399:57	23.5	75-167	.449	39-106	.368	29-32	.906	23	63	86	5.1	31	0	29	13	4	11	218	12.8
22	MCCAFFERY, Patrick	14-8	325:44	23.3	57-129	.442	27-64	.422	38-49	.776	17	46	63	4.5	13	0	17	13	3	12	179	12.8
30	MCCAFFERY, Connor	16-12	510:14	31.9	42-95	.442	26-68	.382	41-46	.891	13	51	64	4.0	42	1	72	13	0	22	151	9.4
1	ULIS, Ahron	16-14	343:49	21.5	33-84	.393	11-34	.324	13-17	.765	1	19	20	1.3	21	0	38	15	2	9	90	5.6
5	BOWEN, Dasonte	13-1	138:22	10.6	15-37	.405	3-8	.375	9-16	.563	5	12	17	1.3	13	0	18	14	1	6	42	3.2
4	DIX, Josh	16-0	187:13	11.7	16-39	.410	10-25	.400	3-5	.600	5	14	19	1.2	9	0	20	6	2	5	45	2.8
23	OGUNDELE, Josh	6-0	41:31	6.9	7-9	.778	0-0	.000	1-5	.200	7	5	12	2.0	7	0	3	4	2	5	15	2.5
14	KINGSBURY, Carter	5-0	25:50	5.2	2-5	.400	2-2	1.000	1-2	.500	1	5	6	1.2	0	0	2	1	0	1	7	1.4
25	LAKETA, Luc	4-0	10:04	2.5	1-3	.333	1-3	.333	1-2	.500	1	3	4	1.0	2	0	0	0	0	0	4	1.0
44	MULVEY, Riley	9-0	40:37	4.5	4-9	.444	0-1	.000	1-2	.500	4	5	9	1.0	1	0	2	1	3	1	9	1.0
10	ELDRIDGE, Dante	3-0	08:52	3.0	1-2	.500	0-1	.000	0-2	.000	0	1	1	0.3	0	0	2	0	0	0	2	0.7
Tea	m										26	19	45					5				
Tot	al	17	3475		532-1091	.488	170-440	.386	293-393	.746	209	426	635	37.4	244	4	325	167	60	122	1527	89.8
Op	ponents	17	3475		498-1034	.482	124-338	.367	172-228	.754	147	408	555	32.6	334	5	248	241	54	93	1292	76.0

Team Statistics

	IOWA	OPF
Scoring	1527	1292
Points per game	89.8	76.0
Scoring margin	+13.8	-
Field goals-att	532-1091	498-1034
Field goal pct	.488	.482
3 point fg-att	170-440	124-338
3-point FG pct	.386	.367
3-pt FG made per game	10.0	7.3
Free throws-att	293-393	172-228
Free throw pct	.746	.754
F-Throws made per game	17.2	10.1
Rebounds	635	555
Rebounds per game	37.4	32.6
Rebounding margin	+4.7	-
Assists	325	248
Assists per game	19.1	14.6
Turnovers	167	241
Turnovers per game	9.8	14.2
Turnover margin	+4.4	-
Assist/turnover ratio	1.9	1.0
Steals	122	93
Steals per game	7.2	5.5
Blocks	60	54
Blocks per game	3.5	3.2
Winning streak	0	-
Home win streak	0	-
Attendance	210305	0
Home games-Avg/Game	17-12371	0-0
Neutral site-Avg/Game	_	0-0

Date	Opponent		Score	Att.
11/07/2022	Bethune-Cookman	W	89-58	9545
11/11/2022	N.C. A&T	W	112-71	11296
11/21/2022	Omaha	W	100-64	9467
11/29/2022	Georgia Tech	W	81-65	10450
12/08/2022	Iowa St.	W	75-56	14535
12/11/2022	Wisconsin	Lot	75-78	12430
12/17/2022	Southeast Mo. St.	W	106-75	11240
12/21/2022	Eastern III.	L	83-92	10553
01/05/2023	Indiana	W	91-89	11916
01/12/2023	Michigan	Wot	93-84	11498
01/15/2023	Maryland	W	81-67	13376
01/29/2023	Rutgers	W	93-82	13907
01/31/2023	Northwestern	W	86-70	11667
02/04/2023	Illinois	w	81-79	15056
02/16/2023	Ohio St.	W	92-75	13257
02/25/2023	Michigan St.	Wot	112-106	15056
03/05/2023	Nebraska	L	77-81	15056





2022-23 Iowa Men's Basketball Combined Team Statistics Specific games

Page 1/1 as of Mar 11, 2023

Game Records

Record	Overall	Home	Away	Neutral
ALL GAMES	5-10	0-0	4-7	1-3
CONFERENCE	3-7	0-0	3-7	0-0
NON-CONFERENCE	2-3	0-0	1-0	1-3

	Score by Periods											
4	Team	1st	2nd	ОТ	тот							
l	Iowa	471	569	0	1040							
١	Opponents	497	592	0	1089							

Team Box Score

Na	Blaver				Tota	ıl	3-Poir	nt	F-Thr	ow		Rebo	unds	,								
NO.	Player	GP-GS	MIN	AVG	FG-FGA	FG%	3FG-3FGA	3FG%	FT-FTA	FT%	OFF	DEF	TOT	AVG	PF	DQ	Α	то	BLK	STL	PTS	AVG
24	MURRAY, Kris	15-15	526:12	35.1	105-237	.443	30-96	.313	31-44	.705	41	77	118	7.9	30	0	29	20	14	12	271	18.1
0	REBRACA, Filip	15-15	496:15	33.1	81-151	.536	0-3	.000	44-68	.647	45	75	120	8.0	40	0	24	24	13	4	206	13.7
11	PERKINS, Tony	15-15	436:27	29.1	58-152	.382	6-30	.200	44-56	.786	18	45	63	4.2	33	0	35	24	7	24	166	11.1
1	ULIS, Ahron	15-12	362:12	24.1	38-93	.409	11-33	.333	16-24	.667	5	25	30	2.0	21	0	29	19	2	8	103	6.9
22	MCCAFFERY, Patrick	12-6	253:52	21.2	29-82	.354	8-37	.216	16-21	.762	7	22	29	2.4	9	0	9	13	6	10	82	6.8
20	SANDFORT, Payton	15-3	261:57	17.5	32-102	.314	17-56	.304	20-24	.833	12	30	42	2.8	30	0	16	9	3	8	101	6.7
30	MCCAFFERY, Connor	15-9	425:04	28.3	17-61	.279	11-44	.250	4-6	.667	13	46	59	3.9	42	0	42	16	0	20	49	3.3
5	BOWEN, Dasonte	12-0	97:37	8.1	13-23	.565	1-3	.333	10-12	.833	4	1	5	0.4	12	0	8	10	0	1	37	3.1
4	DIX, Josh	14-0	95:22	6.8	5-13	.385	4-10	.400	3-4	.750	2	7	9	0.6	5	0	8	5	1	2	17	1.2
23	OGUNDELE, Josh	5-0	30:17	6.1	2-3	.667	0-0	.000	2-2	1.000	2	5	7	1.4	3	0	3	3	2	1	6	1.2
44	MULVEY, Riley	3-0	09:08	3.0	1-1	1.000	0-0	.000	0-0	.000	1	1	2	0.7	1	0	0	0	2	0	2	0.7
14	KINGSBURY, Carter	3-0	05:38	1.9	0-0	.000	0-0	.000	0-0	.000	0	0	0	0.0	0	0	2	0	0	0	0	0.0
Tea	m										25	19	44					7				
Tot	:al	15	3000		381-918	.415	88-312	.282	190-261	.728	175	353	528	35.2	226	0	205	150	50	90	1040	69.3
Op	ponents	15	3000		412-885	.466	102-280	.364	163-222	.734	150	402	552	36.8	246	1	216	176	56	90	1089	72.6

Team Statistics

	IOWA	OPP
Scoring	1040	1089
Points per game	69.3	72.6
Scoring margin	-3.3	-
Field goals-att	381-918	412-885
Field goal pct	.415	.466
3 point fg-att	88-312	102-280
3-point FG pct	.282	.364
3-pt FG made per game	5.9	6.8
Free throws-att	190-261	163-222
Free throw pct	.728	.734
F-Throws made per game	12.7	10.9
Rebounds	528	552
Rebounds per game	35.2	36.8
Rebounding margin	-1.6	-
Assists	205	216
Assists per game	13.7	14.4
Turnovers	150	176
Turnovers per game	10.0	11.7
Turnover margin	+1.7	-
Assist/turnover ratio	1.4	1.2
Steals	90	90
Steals per game	6.0	6.0
Blocks	50	56
Blocks per game	3.3	3.7
Winning streak	0	-
Home win streak	0	-
Attendance	0	132189
Home games-Avg/Game	0-0	11-12017
Neutral site-Avg/Game	-	4-9217

ream kesuits				
Date	Opponent		Score	Att.
11/16/2022	at Seton Hall	W	83-67	8933
11/25/2022	vs Clemson	l w	74-71	1880
11/26/2022	vs TCU	L	66-79	1624
12/06/2022	vs Duke	L	62-74	17828
12/29/2022	at Nebraska	L	50-66	14920
01/01/2023	at Penn St.	L	79-83	6060
01/08/2023	at Rutgers	l w	76-65	8000
01/21/2023	at Ohio St.	L	77-93	13630
01/26/2023	at Michigan St.	L	61-63	14797
02/09/2023	at Purdue	L	73-87	14876
02/12/2023	at Minnesota	l w	68-56	10683
02/19/2023	at Northwestern	L	60-80	7039
02/22/2023	at Wisconsin	L	52-64	16029
02/28/2023	at Indiana	W	90-68	17222
03/09/2023	vs Ohio St.	L	69-73	15537





2022-23 Iowa Men's Basketball Combined Team Statistics In Conference games

Page 1/1 as of Mar 05, 2023

Game Records

Record	Overall	Home	Away	Neutral
ALL GAMES	11-9	8-2	3-7	0-0
CONFERENCE	11-9	8-2	3-7	0-0
NON-CONFERENCE	0-0	0-0	0-0	0-0

-	Score by Periods				
1	Team	1st	2nd	ОТ	тот
l	lowa	711	816	40	1567
١	Opponents	725	783	28	1536

Team Box Score

NI.	Diamar				Tota	l	3-Poi	nt	F-Thre	ow		Rebo	ounds	;								
NO.	Player	GP-GS	MIN	AVG	FG-FGA	FG%	3FG-3FGA	3FG%	FT-FTA	FT%	OFF	DEF	тот	AVG	PF	DQ	Α	то	BLK	STL	PTS	AVG
24	MURRAY, Kris	19-19	684:40	36.0	148-307	.482	44-133	.331	59-83	.711	48	86	134	7.1	44	0	38	32	24	25	399	21.0
0	REBRACA, Filip	20-20	642:33	32.1	106-195	.544	0-2	.000	60-85	.706	53	90	143	7.2	61	3	42	33	13	7	272	13.6
11	PERKINS, Tony	20-20	629:32	31.5	93-204	.456	14-40	.350	61-74	.824	33	60	93	4.7	39	0	54	34	7	28	261	13.1
20	SANDFORT, Payton	20-0	417:50	20.9	66-170	.388	42-107	.393	30-34	.882	23	59	82	4.1	40	0	21	13	4	13	204	10.2
22	MCCAFFERY, Patrick	14-3	279:45	20.0	36-93	.387	18-49	.367	15-21	.714	10	24	34	2.4	12	0	11	13	7	15	105	7.5
30	MCCAFFERY, Connor	20-18	673:00	33.7	42-120	.350	26-85	.306	25-31	.806	16	72	88	4.4	60	1	91	19	0	30	135	6.8
1	ULIS, Ahron	19-19	425:03	22.4	45-109	.413	14-38	.368	19-27	.704	3	27	30	1.6	28	0	37	23	2	10	123	6.5
4	DIX, Josh	20-0	183:25	9.2	13-31	.419	10-23	.435	5-6	.833	5	11	16	0.8	10	0	23	8	3	2	41	2.1
5	BOWEN, Dasonte	14-1	92:27	6.6	6-19	.316	0-3	.000	4-7	.571	7	4	11	0.8	11	0	10	10	0	3	16	1.1
23	OGUNDELE, Josh	2-0	08:15	4.1	1-2	.500	0-0	.000	0-0	.000	1	4	5	2.5	2	0	0	1	1	0	2	1.0
44	MULVEY, Riley	7-0	22:56	3.3	3-3	1.000	0-0	.000	0-0	.000	3	1	4	0.6	2	0	0	0	2	1	6	0.9
14	KINGSBURY, Carter	4-0	15:32	3.9	1-1	1.000	1-1	1.000	0-0	.000	0	1	1	0.3	0	0	3	0	0	0	3	0.8
Tea	ım										32	22	54					9				
Tot	:al	20	4075		560-1254	.447	169-481	.351	278-368	.755	234	461	695	34.8	309	4	330	195	63	134	1567	78.4
Op	ponents	20	4075		575-1154	.498	150-374	.401	236-317	.744	169	513	682	34.1	341	3	302	254	72	111	1536	76.8

Team Statistics

	IOWA	OPI
Scoring	1567	1536
Points per game	78.4	76.8
Scoring margin	+1.6	-
Field goals-att	560-1254	575-1154
Field goal pct	.447	.498
3 point fg-att	169-481	150-374
3-point FG pct	.351	.401
3-pt FG made per game	8.5	7.5
Free throws-att	278-368	236-317
Free throw pct	.755	.744
F-Throws made per game	13.9	11.8
Rebounds	695	682
Rebounds per game	34.8	34.1
Rebounding margin	+0.7	
Assists	330	302
Assists per game	16.5	15.1
Turnovers	195	254
Turnovers per game	9.8	12.7
Turnover margin	+3.0	
Assist/turnover ratio	1.7	1.2
Steals	134	111
Steals per game	6.7	5.6
Blocks	63	72
Blocks per game	3.2	3.6
Winning streak	0	
Home win streak	0	
Attendance	133219	123256
Home games-Avg/Game	10-13322	10-12326
Neutral site-Avg/Game	-	0-0

Date	Opponent		Score	Att.
12/11/2022	Wisconsin	Lot	75-78	12430
12/29/2022	at Nebraska	L	50-66	14920
01/01/2023	at Penn St.	L	79-83	6060
01/05/2023	Indiana	w	91-89	11916
01/08/2023	at Rutgers	w	76-65	8000
01/12/2023	Michigan	Wot	93-84	11498
01/15/2023	Maryland	w	81-67	13376
01/21/2023	at Ohio St.	L	77-93	13630
01/26/2023	at Michigan St.	L	61-63	14797
01/29/2023	Rutgers	W	93-82	13907
01/31/2023	Northwestern	w	86-70	11667
02/04/2023	Illinois	w	81-79	15056
02/09/2023	at Purdue	L	73-87	14876
02/12/2023	at Minnesota	w	68-56	10683
02/16/2023	Ohio St.	w	92-75	13257
02/19/2023	at Northwestern	L	60-80	7039
02/22/2023	at Wisconsin	L	52-64	16029
02/25/2023	Michigan St.	Wot	112-106	15056
02/28/2023	at Indiana	w	90-68	17222
03/05/2023	Nebraska	L	77-81	15056





2022-23 Iowa Men's Basketball Combined Team Statistics All games

Page 1/1 as of Mar 09, 2023

Game Records

Record	Overall	Home	Away	Neutral
ALL GAMES	19-13	14-3	4-7	1-3
CONFERENCE	11-9	8-2	3-7	0-0
NON-CONFERENCE	8-4	6-1	1-0	1-3

Score by Periods

	Team	1st	2nd	ОТ	тот
l	Iowa	1210	1317	40	2567
	Opponents	1098	1255	28	2381

Team Box Score

N.	Player				Total		3-Poi	nt	F-Thre	ow		Reb	ounds									
NO.	Player	GP-GS	MIN	AVG	FG-FGA	FG%	3FG-3FGA	3FG%	FT-FTA	FT%	OFF	DEF	TOT	AVG	PF	DQ	Α	то	BLK	STL	PTS	AVG
24	MURRAY, Kris	28-28	974:25	34.8	212-438	.484	63-186	.339	84-114	.737	77	144	221	7.9	60	0	57	43	33	28	571	20.4
0	REBRACA, Filip	32-32	1004:20	31.4	172-301	.571	2-6	.333	104-155	.671	92	150	242	7.6	86	3	66	53	31	17	450	14.1
11	PERKINS, Tony	31-31	922:57	29.8	139-313	.444	22-65	.338	87-114	.763	41	86	127	4.1	62	0	87	54	13	45	387	12.5
22	MCCAFFERY, Patrick	26-14	579:36	22.3	86-211	.408	35-101	.347	54-70	.771	24	68	92	3.5	22	0	26	26	9	22	261	10.0
20	SANDFORT, Payton	32-7	661:53	20.7	107-269	.398	56-162	.346	49-56	.875	35	93	128	4.0	61	0	45	22	7	19	319	10.0
30	MCCAFFERY, Connor	31-21	935:17	30.2	59-156	.378	37-112	.330	45-52	.865	26	97	123	4.0	84	1	114	29	0	42	200	6.5
1	ULIS, Ahron	31-26	706:01	22.8	71-177	.401	22-67	.328	29-41	.707	6	44	50	1.6	42	0	67	34	4	17	193	6.2
5	BOWEN, Dasonte	25-1	235:59	9.4	28-60	.467	4-11	.364	19-28	.679	9	13	22	0.9	25	0	26	24	1	7	79	3.2
4	DIX, Josh	30-0	282:35	9.4	21-52	.404	14-35	.400	6-9	.667	7	21	28	0.9	14	0	28	11	3	7	62	2.1
23	OGUNDELE, Josh	11-0	71:48	6.5	9-12	.750	0-0	.000	3-7	.429	9	10	19	1.7	10	0	6	7	4	6	21	1.9
25	LAKETA, Luc	4-0	10:04	2.5	1-3	.333	1-3	.333	1-2	.500	1	3	4	1.0	2	0	0	0	0	0	4	1.0
44	MULVEY, Riley	12-0	49:45	4.1	5-10	.500	0-1	.000	1-2	.500	5	6	11	0.9	2	0	2	1	5	1	11	0.9
14	KINGSBURY, Carter	8-0	31:28	3.9	2-5	.400	2-2	1.000	1-2	.500	1	5	6	0.8	0	0	4	1	0	1	7	0.9
10	ELDRIDGE, Dante	3-0	08:52	3.0	1-2	.500	0-1	.000	0-2	.000	0	1	1	0.3	0	0	2	0	0	0	2	0.7
Tea	am										51	38	89					12				
Tot	tal	32	6475		913-2009	.454	258-752	.343	483-654	.739	384	779	1163	36.3	470	4	530	317	110	212	2567	80.2
Op	ponents	32	6475		910-1919	.474	226-618	.366	335-450	.744	297	810	1107	34.6	580	6	464	417	110	183	2381	74.4

Team Statistics

	IOWA	OPP
Scoring	2567	2381
Points per game	80.2	74.4
Scoring margin	+5.8	-
Field goals-att	913-2009	910-1919
Field goal pct	.454	.474
3 point fg-att	258-752	226-618
3-point FG pct	.343	.366
3-pt FG made per game	8.1	7.1
Free throws-att	483-654	335-450
Free throw pct	.739	.744
F-Throws made per game	15.1	10.5
Rebounds	1163	1107
Rebounds per game	36.3	34.6
Rebounding margin	+1.8	-
Assists	530	464
Assists per game	16.6	14.5
Turnovers	317	417
Turnovers per game	9.9	13.0
Turnover margin	+3.1	-
Assist/turnover ratio	1.7	1.1
Steals	212	183
Steals per game	6.6	5.7
Blocks	110	110
Blocks per game	3.4	3.4
Winning streak	0	-
Home win streak	0	-
Attendance	210305	132189
Home games-Avg/Game	17-12371	11-12017
Neutral site-Avg/Game	-	4-9217

Date	Opponent		Score	Att.
11/07/2022	Bethune-Cookman	W	89-58	9545
11/11/2022	N.C. A&T	W	112-71	11296
11/16/2022	at Seton Hall	w	83-67	8933
11/21/2022	Omaha	W	100-64	9467
11/25/2022	vs Clemson	w	74-71	1880
11/26/2022	vs TCU	L	66-79	1624
11/29/2022	Georgia Tech	w	81-65	10450
12/06/2022	vs Duke	L	62-74	17828
12/08/2022	Iowa St.	w	75-56	14535
12/11/2022	Wisconsin	Lot	75-78	12430
12/17/2022	Southeast Mo. St.	w	106-75	11240
12/21/2022	Eastern III.	L	83-92	10553
12/29/2022	at Nebraska	L	50-66	14920
01/01/2023	at Penn St.	L	79-83	6060
01/05/2023	Indiana	w	91-89	11916
01/08/2023	at Rutgers	W	76-65	8000
01/12/2023	Michigan	Wot	93-84	11498
01/15/2023	Maryland	W	81-67	13376
01/21/2023	at Ohio St.	L	77-93	13630
01/26/2023	at Michigan St.	L	61-63	14797
01/29/2023	Rutgers	w	93-82	13907
01/31/2023	Northwestern	W	86-70	11667
02/04/2023	Illinois	w	81-79	15056
02/09/2023	at Purdue	L	73-87	14876
02/12/2023	at Minnesota	w	68-56	10683
02/16/2023	Ohio St.	W	92-75	13257
02/19/2023	at Northwestern	L	60-80	7039
02/22/2023	at Wisconsin	L	52-64	16029
02/25/2023	Michigan St.	Wot	112-106	15056
02/28/2023	at Indiana	W	90-68	17222
03/05/2023	Nebraska	L	77-81	15056
03/09/2023	vs Ohio St.	L	69-73	15537

