

@IOWAWBB GAME NOTES

29 NCAA Tournaments • 8 Sweet Sixteens • 4 Elite Eights • 1993 NCAA Final Four • 15 Big Ten Titles

2022-23 SCHEDULE/RESULTS (26-6: 15-3)

10/28 Nebraska Kearney (Exh.) W, 108- 11/7 Southern W. 87-	
	-34
11/10 Evansville W, 115-	
11/17 at Kansas State L, 83-	
11/20 Belmont W, 73-	
11/25 \$ vs. Oregon State W, 73-	
11/27	-86
12/1 * #12/11 NC State L, 81-	94
12/4 at Wisconsin W, 102	
12/7 + #10/8 Iowa State W, 70-	-57
12/10 Minnesota W, 87-	64
12/18 Northern Iowa W, 88	-74
12/21 Dartmouth W, 92-	-54
12/29 Purdue W, 83-	
1/1 at Illinois L. 86-	-90
1/7 at #14/19 Michigan W, 94-	-85
1/11 Northwestern W, 93-	
1/14 Penn State W, 108-	-67
1/18 at Michigan State W, 84-81 (I	OT)
1/23 at #2/2 Ohio State W, 83	
1/28 Nebraska W, 80	-76
2/2 #8/9 Maryland W, 96-	
2/5 at Penn State W, 95	
2/9 at #2/3 Indiana L, 78-	
2/12 Rutgers W, 111-	-57
2/15 Wisconsin W, 91-	-61
2/18 at Nebraska W, 80-	
2/21 at Maryland L, 68-	
2/26 #2/2 Indiana W. 86-	
3/3 ^ vs. Purdue W, 69-	
3/4 ^ vs. Maryland W, 89-	
3/5 ^ vs. Ohio State W, 105	
3/17 ! vs. SE Louisiana 3 p	

- \$ Phil Knight Legacy College Basketball Tournament
- * Big Ten/ACC Challenge
- Iowa Corn Cy-Hawk Šeries Game
- ^ Big Ten Tournament
- ! NCAA Tournament

All times are in Central Time (CT) and are subject to change.

Communications Contact: Bailey Turner E-Mail: bailey-turner@uiowa.edu

Twitter: @Bailey_Turner_ Cell: (515) 230-7451

IOWA vs. #15 SE LOUISIANA | NCAA TOURNAMENT FIRST ROUND



IOWA HAWKEYES

Record: 26-6 (15-3) AP Poll: 3 Coaches Poll: 3 Head Coach: Lisa Bluder

Record at Iowa: 489-248 (23rd Yr.)

March 17, 2023 | 3 p.m. (CT) Carver-Hawkeye Arena | Iowa City, Iowa

TV: ESPN

Talent: Dave O'Brien and Christy Winters Scott Live Stats/Audio: hawkeyesports.com Radio: Hawkeye Radio Network, Varsity Network App, Sirius XM Talent: Rob Brooks, Jaime Cavey Lang Twitter: @IowaWBB

SE LOUISIANA LADY LIONS Record: 21-9 (14-4)

AP Poll: NR Coaches Poll: NR Head Coach: Ayla Guzzardo Record at School: 77-86 (6th Yr.)

PROGRAM QUICK HITS

- Highest AP Ranking last week (No. 2) since 1994.
- Iowa won its third Big Ten Tournament title since 2019, over Ohio State which was the largest marging of victory in BTT Championship history.
- Caitlin Clark was named the Big Ten Player of the Year for the second consective season.
- Monika Czinano and Clark were unanimous All-Big Ten selections.
- Lisa Bluder and Clark were named to both Naismith Semifinalists Lists. (COY/POY)
- Since 2008, Bluder's teams own a 228-42 record inside of Carver-Hawkeye Arena. In that stretch, the Hawkeyes have posted three undefeated seasons at home. Over the last eight years, Iowa has dropped the second-fewest regular season home
- Towa welcomes four new players to the 2022-23 roster: Molly Davis, Jada Gyamfi, Taylor McCabe, and Hannah Stuelke. Gyamfi, McCabe, and Stuelke are all true freshmen, hailing from Johnston, Cedar Rapids and Fremont, Nebraska, respectively. Davis is a fourth-year transfer from Central Michigan.
- Clark was named The Athletic National Player of the Year and a unanimous AP First Team All-American.
- Czinano was tabbed as a Lisa Leslie Center of the Year Semifinalist.
- Iowa set a program record against Evansville scoring 115 points earlier this season.
- Iowa has had five out of the last six Big Ten Players of the Year.
- The Hawkeyes have a nation's best five wins against AP Top 10 opponents.
- Clark was the Big Ten Tournament MVP for the second straight season which has only happened three times in conference
- For the first time in the Lisa Bluder era, the Hawkeyes won 15 Big Ten regular season conference games.
- This is Iowa's 29th trip in school history to the Big Dance.
- Over the last nine games, Gabbie Marshall is shooting 61% from 3-point range.
- Bluder owns a 489-248 (.663) record and a 247-141 (.637) conference mark at Iowa. In her 38 seasons as a head coach, Bluder is 846-389 (.684).

STAY CONNECTED



PRONUNCIATION GUIDE

BLUE-dir Lisa Bluder Sydney Affolter AH-fall-ter

Monika Czinano Monica Sih-NON-oh

AJ Ediger Ed-i-ger Kylie Feuerbach F-veer-bawk Jada **Gyamfi** Jim-fee Hannah Stuelke Stul-key

Shateah Wetering Shuh-TEA-uh Wet-ER-ing

PROBABLE STARTERS



G • 22 • Caitlin Clark 6-0 • Ir • West Des Moines Towa

0 0 1	. WOJEDI	JJ WIOIIICJ,	1000
PTS	AST	REB	FT%
27.0	8.1	7.5	.831



G • 20 • Kate Martin 6-0 • RS-Sr. • Edwardsville, Ill.

PTS REB **AST** 3FG% 7.5 4.2 3.6 .391



F/C • 25 • Monika Czinano C 2 - Eth Vr - Watertown Minn

0-9 - 00	II YI. • Wat	ercown, w	
PTS	REB	FG%	FT%
17.3	6.5	.674	.781



G • 24 • Gabbie Marshall

5-9 • Sr. • Cincinnati, Ohio

PTS	3-PT%	FT%	STL
5.8	.371	.500	1.4



G/F • 14 • McKenna Warnock

6-1 • Sr. • Madison, Wis.

PTS	REB	FG%	3FG%
11.0	5.9	.487	.392



P. Sue Beckwith, MD, Head Coach Lisa Bluder

• 23rd year at Iowa (489-248) • 38 seasons overall (846-390)

• Big Ten all-time leader in regular season conference wins



INSIDE THE NUMBERS...

	IOWA	OPP
Scoring Average	87.5	71.3
Scoring Defense	71.3	87.5
Scoring Margin	16.2	-16.2
FG%	50.9	40.0
FG% Defense	40.0	50.9
FT%	76.1	74.0
3-PT FG%	37.2	29.8
3-PT FG% Defense	29.8	37.2
Rebound Margin	6.3	-6.3
Assists Per Game	21.1	13.8
Turnovers Per Game	14.3	14.3
Turnover Margin	0.0	0.0
Steals Per Game	7.4	8.4
Blocks Per Game	2.5	2.9

IOWA ATHLETIC COMMUNICATIONS

S300 Carver-Hawkeye Arena Iowa City, Iowa 52242 Phone: 319-335-9411

hawkeyesports.com

WBB Contact: Bailey Turner | Twitter: @Bailey_Turner_ Cell: 515-230-7451 | Office: 319-467-4459 Email: bailey-turner@uiowa.edu

HOW MANY TIMES A HAWKEYE PI AVER

A HAWKEYE PLAYER
Scored 20 or More Points29Caitlin Clark12Monika Czinano12Kate Martin1McKenna Warnock1
Scored 15 or More Points 32 Caitlin Clark 32 Monika Czinano 21 McKenna Warnock 7 Kate Martin 2 Hannah Stuelke 1 Gabbie Marshall 2
Grabbed 10 or More Rebounds 9 Caitlin Clark 9 Monika Czinano 3 McKenna Warnock 4 Hannah Stuelke 1 Kate Martin 1 Molly Davis 1
Grabbed 7 or More Rebounds 20 Caitlin Clark 20 Monika Czinano 15 McKennna Warnock 13 Hannah Stuelke 5 Kate Martin 6 Molly Davis 1
Dished Out 5 or More Assists Caitlin Clark
Recorded 3 or More Steals 7 Gabbie Marshall
Blocked 2 or More Shots Caltiln Clark
Posted a Double-Double Caitlin Clark 14 Monika Czinano 2 McKenna Warnock 2 Hannah Stuelke 1 Kate Martin 1

		MA	\RGIN	I OF I	/ICT(JRY/I	DEFE	AT				
Points	1	2	3	4	5	6	7	8	9	10-14	15-19	20+
Wins	1	0	1	1	1	1	0	0	1	7	2	11
Losses	1	0	0	1	0	0	1	0	1	1	0	0

THIS WEEK

The Hawkeyes were tabbed a 2-Seed for the fifth time in school history, Iowa has a 9-4 record in the NCAA Tournament on the No. 2 Seed line. Iowa will host for the second consecutive year when they play 15-Seed Southeastern Louisiana on Friday at 3 p.m. (CT) inside Carver-Hawkeye Arena on Mediacom Court.

WATCH/FOLLOW ALONG

- · Friday's contest will air on the ESPN and on the Hawkeye Radio Network.
- Live stats are available on the women's basketball schedule page on hawkeyesports.com.

ALIDTO COVEDAGE

- Rob Brooks and Jamie Cavey Lang will call the action on the Hawkeye Radio Network. A link to the broadcast is available on the women's basketball schedule page on hawkeyesports.com.
- Brooks is in his seventh year as the play-by-play announcer for the Iowa women's basketball team. He has been Iowa football's sideline reporter since 2004. Brooks has called seven different Iowa sports on radio or televi-
- Lang is in her seventh year as Iowa's color commentator. She lettered at Iowa from 2002-05. Lang finished her Hawkeye career with 1,265 points and 506 rebounds. She was a two-time All-Big Ten selection.

THE SERTES

This will be the first meeting between the two programs.

IOWA'S 2-SEED HISTORY

- The Hawkeves have been 2-Seed three times since 2019.
- Fifth time in program history Iowa has received a 2-Seed from the NCAA Tournament committee.
- Iowa is 9-4 as a 2-Seed in the NCAA Tournament (1993, 1996, 2019, 2022).
- Iowa's lone Final Four appearance came in 1993 when tabbed as 2-Seed. The Hawkeyes made the Elite Eight in 2019.

SCOUTING SOUTHEASTERN LOUISIANA

- First NCAA Tournament appearance after winning the Southland Conference Championship.
- Boasts four all-conference selections and the coach of the year in the Southland, Ayla Guzzardo.
- Lost to Alabama and LSU on the road by a combined 18 points. Both NCAA automatic qualifiers.
- Lady Lions only give up 54.5 points per game on the defensive end of the floor.
- Boasts two scorers in double figures: Alexius Horne and Hailey Giaratano.
- Giaratano was the Southland Tournament MVP with a 15-point performance over Lamar, rallying from 11 point deficit. Taylor Bell was an SLC All-Tournament Selection.

BIG TEN TOURNAMENT CHAMPIONS

- 2-Seed Iowa won three games in three days against Purdue, Maryland, and Ohio State.
- Caitlin Clark, Monika Czinano, and Gabbie Marshall were named to the BTT All-Tournament Team.
- Clark was tabbed as the BTT MVP after picking up her fourth triple-double of the season against Ohio State in the championship. It was the first triple-double in BTT Championship history.
- Clark averaged 24.7 ppg, 10.0 apg, and 7.7 rpg.
- Czinano registered 18.3 ppg, 6.3 apg, and shot 77% from the floor including breaking the BTT record for field goal percentange in a single game against Ohio State going 11-of-12.
- Marshall shot 61% (13-21) from deep, averaging just over 13 points per contest.
- All five starters for Iowa averaged double figures throughout the tourney.
- It was Bluders fourth BTT Championship appearance in the last five seasons.
- Iowa helped break the BTT attendance record with over 9,505 fans inside the Target Center.
- Iowa's 105 point offensive outburst was the most points scored in a Big Ten title game ever.
- It was the first time in program history the Hawkeyes have won back-to-back BTT titles.

2022-23 ROSTER							
No.	Name	Yr.	Ht.	Pos.	Hometown (High School)		
1	Molly Davis	Sr.	5-7	G	Midland Mich. (H.H. Dow)		
2	Taylor McCabe	Fr.	5-9	G	Fremont, Neb. (Fremont)		
3	Sydney Affolter	So.	5-11	G	Chicago, III. (Marist)		
4	Kylie Feuerbach	Jr.	6-0	G F	Sycamore, III. (Sycamore)		
13	Shateah Wetering	RS So.	6-0		Montezuma, Iowa (Montezuma)		
14	McKenna Warnock	Sr.	6-1	G/F	Madison, Wis. (Monona Grove)		
20	Kate Martin	RS Sr.	6-0	G	Edwardsville, Ill. (Edwardsville)		
22	Caitlin Clark	Jr.	6-0	G F	West Des Moines, Iowa (Dowling Catholic)		
23	Jada Gyamfi	Fr.	6-1		Johnston, Iowa (Johnston)		
24	Gabbie Marshall	Sr.	5-9	G	Cincinnati, Ohio (Mount Notre Dame)		
25	Monika Czinano	5th Yr.	6-3	F/C	Watertown, Minn. (Watertown-Mayer)		
34	AJ Ediger	So.	6-2	F	Hudsonville, Mich. (Hamilton)		
40	Sharon Goodman	RS So.	6-3	C	Lime Springs, Iowa (Crestwood)		
44	Addison O'Grady	So.	6-4	F/C	Aurora, Colo. (Grandview)		
45	Hannah Stuelke	Fr.	6-2	F	Cedar Rapids, Iowa (Washington)		
Head Coach: Lisa Bluder (23rd year Northern lowa, 1983) Associate Head Coach: Jan Jensen (23rd year Drake, 1991)							

Associate Head Coach: Jan Jensen (23rd year -- Drake, 1991)
Assistant Coach: Raina Harmon (6th year -- Central Michigan, 2004)
Assistant Coach: Abby (Emmert) Stamp (14th year -- lowa, 2008)
Director of Player Development: Kathryn Reynolds (6th year -- lowa, 2015)
Special Assistant to the Head Coach: Jenni Fitzgerald (23rd year -- Drake, 1990)



Registered a Triple-Double Caitlin Clark..... WHAT 2 WATCH 4

- Clark needs 36 points to register the second 900-point single season in school
- Czinano needs one rebound for her 750th career board. She is 13th in school

Clark is second on the all-time assist list at Iowa with 738. Clark is second all-time on the 3-pointer list with 315. Clark has registered 14 double-doubles this year which is for 24th nationally and leads the Big Ten. She has 40 in her career. Clark leads the country in games this season with 25 points, five boards, and five

assists. [16) Clark is the only player in Big Ten women's basketball history to be Top-10 in both points and assists.
Clark needs three assists to be the all-time leader in a junior season at Iowa.

HIGHLY TOUTED HAWKS

Iowa was tabbed as the fourth ranked team in the AP Preseason Poll and its first regular season poll.

The Hawkeyes have been ranked in the AP Preseason Top 10 in consecutive seasons for the fifth time in school history and the first time during head coach Lisa Bluder's tenure.

After Iowa's win n the BTT Championship, the Hawkeyes were No. 2 in AP Poll which

is the highest since 1994. This week was Iowa's 314th appearance in the AP Poll and the Hawkeyes rank 23rd for all-time appearances.

THE BEST DUO IN THE NATION
 Clark was named ESPN's Midseason National Player of the Year.
 Clark nabbed both Big Ten Preseason Player of the Year recognition for the first

Clark's preseason accolades: Big Ten Preseason Player of the Year, AP All-American (unanimous), Nancy Lieberman Preseason Watch List, The Athletic Player of the Year, All-Big Ten (unanimous), and Wooden Award Watch List.
Czinano preseason accolades: Preseason All-Big Ten by the coaches and media, Lisa Leslie Center of the Year Preseason Watch List and Wooden Award Watch List.

Czinano and Clark were named to the USBWA Ann Meyers Drysdale Player of the

Year Watch List.

Clark ranks top five nationally in 12 categories: FTs, triple doubles, assists, assists per game, FAs, points, PPG, 3-point attempts, 3-pointers, FGs, 3-pointers per game, and FGAs,

Czinano is top 50 nationally in three categories: FG percentage, FGs, and points.

MAKING IT LOOK EASY IN THE PAINT

IND 11 LOUN CAST IN THE PAIN!

Towa has had a player lead the country in field goal percentage four of the last five seasons, with the fifth season Czinano ranking second nationally.

In 2022, Czinano (1st), 2021, Czinano (1st), 2020, Czinano (2nd), 2019, Gustafson (1st), and 2018, Gustafson (1st).

Czinano is fourth nationally this year at 66.9% from the field.

COURT OF DREAMS

For the first time in program history Iowa will raise the curtains for a full capacity crowd at Carver-Hawkeye Arena the entire season. At 10,738 fans per game, Iowa is challenging the Big Ten Conference single-season attendance average record. The current conference mark is held by Wisconsin, which averaged 10,455 fans in 1997-98 (the Hawkeyes' current mark is pending, as they could host NCAA Tournament first- and second-round games). Iowa also averaged 11,650 fans they devise appropriate some first- and second-round games). Iowa also averaged 11,650 fans devise appropriate some first- and second-round games). as they could lost NCAA formalier first and second round gallies). It was also averaged 11,660 fans during conference games, finishing second in Big Ten history behind only Wisconsin (12,474 in 1997-98).

With the anticipation of the season, the ticket office has sold over 6,200 season tickets which is a program record.

Iowa sold over 13,800 tickets to the in-state showdown against Iowa State. Largest viewing audience this season in the country.

Iowa sold over 13,800 tickets to the in-state showdown against Iowa State. Largest viewing audience this season in the country.

Its been a house of horrors for opponents. Iowa has dropped the second fewest games at home in the Big Ten conference in the last eght years.

The Hawkeyes ranked fifth last season in overall attendance.

When Iowa hosted Michigan for a share of the Big Ten regular season title, it ranked second in the country for the most attended game in the 2021-22 season.

(HAWK)EYES ON THIS SEASON

Iowa has defeated 19 opponents by double figures this year.
Caitlin Clark is the only player in the country averaging more than 26 ppg, 7.0 rpg, and 7.0 apg. Since 2009, Clark has averaged more than 25 ppg, 5 apg, and 5 rpg in all three seasons as Hawkeye, only one other player has accomplished that feat. (Anastasia Hayes, Middle Tennessee)
Caitlin Clark tied Elena Delle Donne for the fastest NCAA Division I women's basketball player to score 2,000 career points in her 75th career game.
Clark was the first Iowa men's or women's basketball player to eclipse more than 2,000 points, 550 assists, 520 rebounds, 110 steals, and 40 blocks in a career.
Clark's points and assists equal to 51% of Iowa's offensive output.
Clark passed Oregon's Sabrina Ionescu for most career games with 25+ points, 5+ rebounds, and 5+ assists. (37)
The Hawkeyes advanced to the Phil Knight Legacy Championship after defeating Oregon State in Portland, Ore. Iowa fell to UConn after having the lead halfway through the third quarter.

Oregon State in Portland, Ore. Iowa fell to UConn after having the lead halfway through the third quarter.

Kate Martin set a career-high with 20 points, shooting 7-of-10 from the field and was a perfect 6-for-6 from behind the arc. When she went 6-of-6 from 3-point range it broke a school record for best 3F6% (5 min).

Against Northwestern, Clark tied her own record for second, twice with six assists in both the third and fourth quarter.

Iowa leads the country in AP Top 10 wins with five.

Iowa picked up its best road win in program history over No. 2 Ohio State infront of a sellout crowd in Columbus.

Iowa broke the B16 Conference single season record for most assists with 400.

Iowa set a new field onal percentage record against conference frees. (.527)

Iowa set a new field goal percentage record against conference foes. (.527)

Iowa's 87.5 points per game this regular season is the best in program history.

NATIONAL STATISTICAL RANKINGS (TEAM)

STATISTIC		
Assists Per Game		121.1
Field Goal Percentage	1	150.9
Scoring Offense		187.5
Assist/Turnover Ratio	3	11.48
Defensive Rebounds Per Game		
Three Pointers Per Game	11	18.9
Three Point Percentage	13	237.2
Scoring Margin	14	216.2
Free Throws Made Per Game	16	115.5
Winning Percentage	24	281.2
Rebound Margin	40	16.3
Free Throw Attempts Per Game	42	220.38
Three Point Attempts Per Game	43	324
Free Throw Percentage	45	776.1
Free Throw PercentageRebounds Per Game	58	339.56
Fouls Per Game	68	215.1
Turnovers Per Game	85	514.2
Three Point Percentage Defense	101	229.8
Field Goal Percentage Defense	171	440
Field Goal Percentage DefenseTurnover Margin	181	90
Steals Per Game	204	117.3

NATIONAL STATISTICAL RANKINGS (INDIVIDUAL)

STATISTIC	. PLAYER	NATIONAL BIG	TENVALUE
Assists	Caitlin Clark	1	1267
Assists Per Game	Caitlin Clark	1	18.3
Three Point Attempts	Caitlin Clark	1	1285
Three Pointers	Caitlin Clark	1	1108
Triple Doubles			
Free Throws			
Points			
Points Per Game			
Three Pointers Per Game	Caitlin Clark	2	13.38
Field Goals			
Free Throw Attempts	Caitlin Clark	3	1243
Field Goal Percentage	Monika Czinano	4	267.4
Field Goal Attempts	Caitlin Clark	5	1590
Field Goals	Monika Czinano	10	3232
Double Doubles			
Defensive Rebounds Per Game			
Assist/Turnover Ratio	. Kate Martin	404	42.17
Assist/Turnover Ratio	Caitlin Clark	41	52.17
Points	. Monika Czinano	416	5553
Three Point Percentage	Caitlin Clark	696	537.9
Points Per Game	. Monika Czinano	70	917.3

NCAA RECORDS (BY ROUND)

ROUND	RECORD	LAST APPEARANCE
First Round	13-7	vs. Illinois State (March 18, 2022), W, 98-58
Second Round	8-13	vs. Creighton (March 20, 2022) L, 62-64
Sweet 16	4-4	vs. UConn (March 27, 2021), L, 72-92
Elite Eight	1-3	vs. Baylor (April 1, 2019), L, 53-85
Final Four	0-1	vs. Ohio State (April 3, 1993), L(OT), 72-73

29 NCAA Tournament Appearances 8 Sweet Sixteens **4 Elite Eights** 1993 Final Four

HAWKEYE NCAA TOURNAMENT RECORDS

INDIVIDUAL	
Points	35 Caitlin Clark vs. Kentucky, 2021
Field Goals Made	
	13, Michelle Edwards vs. S.F. Austin, 1988
Field Goal Attempts	
3-Point Field Goals Made	6. Caitlin Clark vs. Kentucky, 2021
3-Point Field Goal Attempts13,	
Free Throws Made	
Free Throw Attempts	
Rebounds	
Assists	
Blocks	5, Bethany Doolittle vs. Baylor, 2015
	5, Tangela Smith vs. Butler, 1996
Steals	
TEAM	
Points	
Field Goals Made	
Field Goal Attempts	
Field Goal Percent	
3-Point Field Goals Made	
3-Point Field Goal Attempts	29 vs. Gonzaga, 2011
Free Throws Made	
Free Throw Attempts	
Free Throw Percent	
	48 vs. Southern California, 1988
Assists	25 vs. Illinois State, 2022

Blocks.. Steals.



... 8 vs. Virginia Tech, 2004

.18 vs. Š.F. Austin, 1988

FINAL BIG TEN STANDINGS

<u>Team</u>	Big Ten	Pct.	<u>Overall</u>	Pct.
Indiana	16-2	.889	26-2	.929
Maryland	15-3	.833	24-5	.828
Iowa	15-3	.833	23-6	.793
Ohio St.	12-6	.667	23-6	.793
Illinois	11-7	.611	21-8	.724
Michigan	11-7	.611	21-8	.724
Purdue	9-8	.529	18-9	.667
Nebraska	8-10	.444	16-13	.552
Michigan State	· 7-10	.412	15-13	.536
Wisconsin	6-12	.333	11-19	.367
Rutgers	5-13	.278	11-19	.367
Penn State	4-14	.222	13-16	.448
Minnesota	4-14	.222	11-18	.379
Northwestern	2-16	.111	9-20	.310

NATIONAL RANKINGS

Associated Press Poll

- Mar. 13, 2023

- South Carolina
- 2. Indiana
- 3. Iowa
- 4. Virginia Tech
- Stanford 5.
- **UConn**
- 6.
- 7. Maryland
- Utah 8. LSU 9.
- 10. Villanova
- **Notre Dame**
- 12. Ohio State
- 13. Duke
- 14. UCLA
- 15. Texas
- 16. Oklahoma
- 17. Iowa State
- 18. Michigan
- 19. Gonzaga
- 20. North Carolina
- 21. Colorado
- 22. UNLV
- 23. Washington St.
- 24. Tennessee
- 25. Arizona

USA Today Coaches Poll

- Mar. 13, 2023
- South Carolina
- 2. Indiana
- 3. Iowa
- 4. Stanford
- 5. Virginia Tech
- 6. LSU
- 7. Maryland
- 8. UConn
- 9. Utah
- 10. Villanova
- 11. Notre Dame
- 12. Ohio State
- 13. Duke
- 14. Oklahoma
- 15. UCLA
- 16. Texas
- 17. Gonzaga
- 18. Michigan
- 19. North Carolina
- 20. Iowa State
- 21. Colorado
- 22. FGCU
- 23. Arizona
- 24. South Florida
- **25. UNLV**

TRIPLE-DOUBLE THREAT

- Caitlin Clark's 10 career triple-doubles passed former Hawkeye Sam Logic's Big Ten record (2011-15) for most in their career and ties fifth most in a single season a year ago (5).
- Clark added to her Big Ten Conference record with her 10th career triple-double, ties for second-most in NCAA women's basketball history, on Mar. 5 against Ohio State in the BTT Title.
- Clark, who joined Marquette men's basketball All-American Dwyane Wade as the only NCAA Division I players since 1999-2000 with a triple-double against an AP top-2 opponent (Wade did it vs. No. 1 Kentucky in the 2003 NCAA Tournament), finished with 28 points, 10 rebounds and a season-high 15 assists, the latter total tying for the third-most assists ever in a conference game.
- Of Clark's 10 career triple-doubles, five have featured 25-point outings, the most in NCAA Division I history.
- Clark's stretch of this season of four consecutive 20-point/10-assist games is the most by a Division I player in the past 20 seasons, (Jan. 11-23, 2023)
- Her 10 career triple-doubles is the most by a male or female in Big Ten history.
- Clark joined the likes of Russell Westbrook, James Harden, LeBron James, and Nikola Jokic to record 100+ points, 50+ assists, and 25+ rebounds over a 4-game span in the NBA, WNBA, or NCAA D1 MBB/WBB in the last 15 years.

COACH BLUDER'S CONSISTENCY

- Lisa Bluder ranks fourth among Division I active coaches with 846 career wins.
- She is the all-time leader for Big Ten regular season conference wins with 247.
- Her 846 victories rank first among Big Ten active coaches.
- The Hawkeyes have made postseason tournament appearances in 21 of head coach Lisa Bluder's 23 seasons at Iowa, receiving 17 NCAA Tournament and four WNIT (2003, 2005, 2016, 2017) bids, including three Sweet 16 appearances - most recently in 2021.
- Iowa has made 15 consecutive postseason appearances (13 NCAA, 2 WNIT) when a postseason tournament was held. The 2020 postseason was canceled due to the COVID-19 pandemic.
- The Hawkeyes have been ranked in the AP Preseason Top 10 in consecutive seasons for the fifth time in school history and the first time during head coach Lisa Bluder's tenure.
- Iowa has won 14 Big Ten regular season games in four out of the last five years.
- This season, Iowa won 15 Big Ten conference games for the first time in the Bluder era.

BIG HONORS FOR BIG STARS

- Caitlin Clark was named Big Ten Player of the Year (coaches and media) for the second straight season, she is 10th Big Ten players to earn those honors in back-to-back seasons.
- Clark also earned unanimous first team All-Big Ten honors (coaches & media) her second first team honors and was selected to the All-Big Ten Tournament team.
- Monika Czinano earned first team All-Big Ten accolades (coaches and the media) her fourth Big Ten honors.
- McKenna Warnock earned honorable mention All-Big Ten Honors by the media and coaches her second Big Ten postseason honors.

EVERYBODY WANTS TO SEE IOWA

- The nationally ranked Hawkeyes have been selected to appear on television 18 times during the regular season, including 14 conference games, most of any Big Ten school.

 For the first time in league history there will be two women's basketball games televised over the air on FOX, with both contests including the Hawkeyes.
- Iowa will appear on ESPN or ESPN2 a minimum of five times, most amongst Big Ten teams.

BEST PLAYER IN THE NATION A SEASON AGO? WE THINK SO

- Caitlin Clark led the nation in total points (863), assists per game (8.0), points per game (27.0), free throws made (200), triple doubles (5) and 30-point games (11), while ranking second in total assists (257), third in field goals made (286), fourth in free throw attempts (227), 12th in 3-pointers made (91), 14th in 3-pointers per game (2.84), 18th in free-throw percentage (.881) and double-doubles (17) and 19th in defensive rebounds per game (7.6).
- She was named the Nancy Lieberman Point Guard of the Year and the Dawn Staley Guard of the Year, the Hoops Hall of Fame and the Phoenix Club of Philadelphia announced, respectively, on April 1, 2022.
- Finished Iowa's win over No. 10/6 Indiana (Feb. 21, 2022) with 29 points, eight rebounds, and eight assists, and has now recorded 15+ points and 5+ assists in 19 straight games, tying the second-longest streak of any Division I player with Ja Morant (19) and behind Trae Young (22)
- Fastest Division I player (men's or women's) to reach 1,500 career points over the last 20 seasons after becoming the fastest Big Ten women's basketball athlete and the eighth fastest NCAA athlete to the 1,000-point mile marker (40 games becoming the second NCAA athlete in the last 25 years, tallying 1,000 points in 40 games or
- Broke Iowa's single-game assist record (18) against Penn State (Jan. 25, 2022) and tied the Big Ten Record for most assists against a Big Ten opponent (regular or postseason).
- Clark joined the likes of Kobe Bryant, LeBron James, Russell Westbrook, James Hardin, Luka Dončić and Giannis Antetokounmpo as the only NBA, WNBA, Division I men's and women's basketball to record back-to-back 30-point triple doubles since 2000.
- Clark is one of 10 women's basketball players (15 times) to register back-to-back triple doubles in their careers - the only to do so with 30-plus points in the pair. Clark registered 35 points, 13 rebounds and 11 assists at Minnesota (Jan. 20, 2022) and 31 points, 10 rebounds and 10 assists against Nebraska (Jan. 16, 2022).
- Holds four women's basketball arena records Iowa's Carver-Hawkeye Arena (44), Nebraska's Pinnacle Bank Arena (39) and Michigan's Crisler Center (46), Kansas State's Bramlage Coliseum (18 FTs attempted).
- All-American and WBCA All-American. The Des Moines, Iowa, native is the first Big Ten women's basketball player to register consecutive triple-doubles and five triple doubles in one season.

She was named a John R. Wooden Award All-American, Naismith All-American, first team AP All-American, USBWA



IOWA WOMEN'S BASKETBALL

RADIO/TV ROSTER



Molly Davis Senior Guard



#2 **Taylor McCabe** Freshman Guard



#3 **Sydney Affolter** Sophomore Guard



#4 Kvlie Feuerbach Junior Guard



#13 **Shateah Wetering RS-Sophomore** Forward



#14 **McKenna Warnock** Senior Guard/Forward



#20 **Kate Martin RS-Senior** Guard



#22 **Caitlin Clark** Junior Guard



#23 **Jada Gyamfi** Freshman Forward



#24 **Gabbie Marshall** Senior Guard



#25 **Monika Czinano** Fifth-Year Forward/Center



#34 **AJ Ediger** Sophomore Forward



#40 **Sharon Goodman RS-Sophomore** Center



#44 Addison O'Grady Sophomore Forward/Center



#45 **Hannah Stuelke** Freshman Forward



Lisa Bluder **Head Coach**



Jan Jensen Associate **Head Coach**



Raina Harmon Assistant Coach



Abby Stamp Assistant Coach



Jenni Fitzgerald Special Assistant to the Head Coach



Kathryn Reynolds Director of Player Development Basketball Operations



Hannah Bluder Director of



860

265

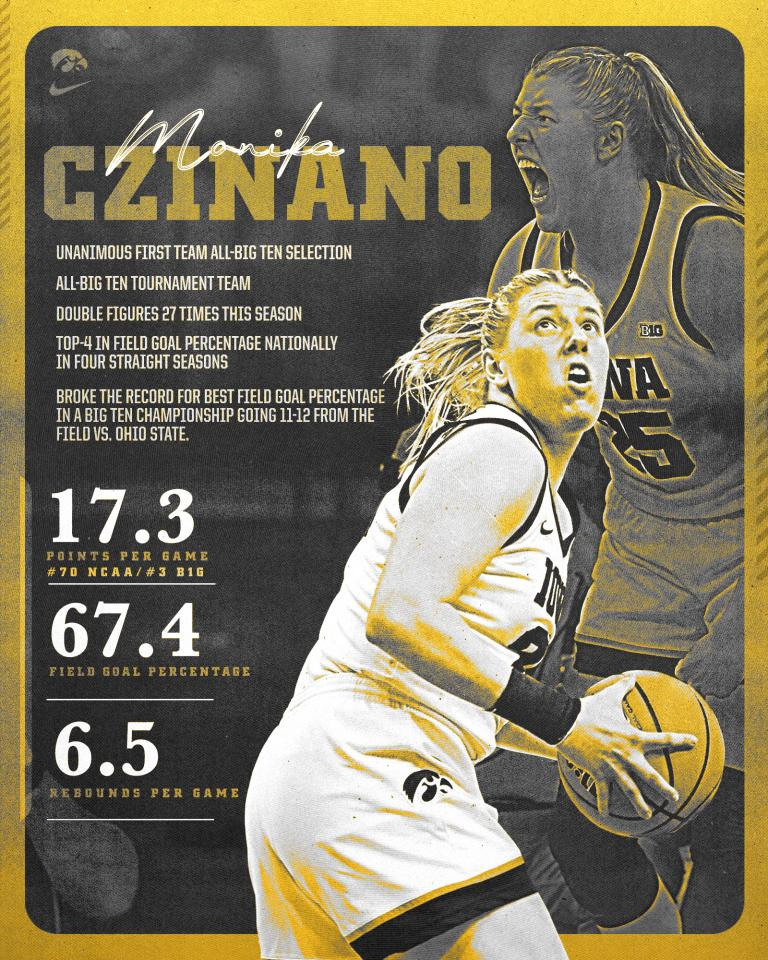
235

29.6

ASSISTS PER SAMÉ #1 NCAA

BIG TEN PLAYER OF THE YEAR BIG TEN TOURNAMENT MVP 10 CAREER TRIPLE-DOUBLES MOST IN BIG MEN'S OR WOMEN'S HISTORY







@IOWAWBB

Combined Statistics

Game	Records
------	---------

Record	Overall	Home	Away	Neutral
ALL GAMES	26-6	15-1	7-4	4-1
CONFERENCE	15-3	9-0	6-3	0-0
NON-CONFERENCE	11-3	6-1	1-1	4-1

Score by Periods

Team	1st	2nd	3rd	4th	ОТ	тот
Iowa	689	707	693	688	24	2801
Opponents	515	536	605	612	15	2283

Team Box Score

No	Diaver				Total	3-Poi	nt	F-Thr	ow		Reb	ounds										
NO.	Player	GP-GS	MIN	AVG	FG-FGA	FG%	3FG-3FGA	3FG%	FT-FTA	FT%	OFF	DEF	TOT	AVG	PF	DQ	Α	то	BLK	STL	PTS	AVG
22	CLARK, Caitlin	32-32	1088:26	34.0	277-590	.469	108-285	.379	202-243	.831	14	225	239	7.5	64	1	267	123	19	46	864	27.0
25	CZINANO, Monika	32-32	898:56	28.1	232-344	.674	0-1	.000	89-114	.781	51	157	208	6.5	84	3	48	67	12	20	553	17.3
14	WARNOCK, McKenna	30-30	866:44	28.9	113-232	.487	49-125	.392	54-66	.818	35	143	178	5.9	67	1	61	58	12	32	329	11.0
20	MARTIN, Kate	32-32	873:10	27.3	86-181	.475	36-92	.391	33-39	.846	22	112	134	4.2	64	1	113	52	11	27	241	7.5
45	STUELKE, Hannah	32-0	423:12	13.2	91-152	.599	1-6	.167	35-77	.455	45	90	135	4.2	52	0	20	33	5	17	218	6.8
24	MARSHALL, Gabbie	32-32	899:58	28.1	66-173	.382	46-124	.371	7-14	.500	7	46	53	1.7	38	0	48	26	2	47	185	5.8
1	DAVIS, Molly	32-2	594:47	18.6	42-95	.442	16-50	.320	33-38	.868	10	38	48	1.5	48	0	60	39	7	22	133	4.2
2	MCCABE, Taylor	17-0	130:06	7.7	20-50	.400	19-45	.422	0-0	.000	1	9	10	0.6	8	0	5	6	0	4	59	3.5
3	AFFOLTER, Sydney	31-0	349:36	11.3	34-69	.493	5-24	.208	29-34	.853	26	54	80	2.6	31	0	31	18	5	12	102	3.3
34	EDIGER, AJ	16-0	52:06	3.3	12-20	.600	0-0	.000	5-7	.714	9	9	18	1.1	5	0	4	0	0	1	29	1.8
44	O'GRADY, Addison	26-0	128:26	4.9	21-34	.618	1-1	1.000	4-10	.400	11	21	32	1.2	12	0	5	7	5	1	47	1.8
40	GOODMAN, Sharon	12-0	40:30	3.4	9-20	.450	0-0	.000	2-2	1.000	1	5	6	0.5	3	0	1	4	2	2	20	1.7
13	WETERING, Shateah	13-0	79:39	6.1	5-18	.278	3-10	.300	2-6	.333	4	8	12	0.9	7	0	7	9	1	3	15	1.2
23	GYAMFI, Jada	7-0	24:24	3.5	2-7	.286	1-4	.250	1-2	.500	2	5	7	1.0	1	0	4	3	0	1	6	0.9
Tea	ım										46	60	106					11				
Tot	al	32	6450		1010-1985	.509	285-767	.372	496-652	.761	284	982	1266	39.6	484	6	674	456	81	235	2801	87.5
Op	ponents	32	6450		825-2061	.400	228-766	.298	405-547	.740	307	757	1064	33.3	605	13	442	456	93	268	2283	71.3

Team Statistics

	IOWA	OP
Scoring	2801	2283
Points per game	87.5	71.3
Scoring margin	+16.2	
Field goals-att	1010-1985	825-2061
Field goal pct	.509	.400
3 point fg-att	285-767	228-760
3-point FG pct	.372	.298
3-pt FG made per game	8.9	7.3
Free throws-att	496-652	405-547
Free throw pct	.761	.740
F-Throws made per game	15.5	12.
Rebounds	1266	1064
Rebounds per game	39.6	33.
Rebounding margin	+6.3	
Assists	674	442
Assists per game	21.1	13.8
Turnovers	456	450
Turnovers per game	14.3	14.
Turnover margin	0.0	
Assist/turnover ratio	1.5	1.0
Steals	235	268
Steals per game	7.3	8.4
Blocks	81	9:
Blocks per game	2.5	2.
Winning streak	4	
Home win streak	12	
Attendance	171805	8613
Home games-Avg/Game	16-10738	11-783
Neutral site-Avg/Game	-	5-738!

Team Results

Date	Opponent		Score	Att.
11/07/2022	Southern U.	W	87-34	7417
11/10/2022	Evansville	W	115-62	7675
11/13/2022	at Drake	Wot	92-86	6424
11/17/2022	at Kansas St.	L	83-84	5215
11/20/2022	Belmont	W	73-62	8227
11/25/2022	vs Oregon St.	W	73-59	2299
11/27/2022	vs UConn	L	79-86	7168
12/01/2022	NC State	L	81-94	8250
12/04/2022	at Wisconsin	W	102-71	4022
12/07/2022	Iowa St.	W	70-57	13802
12/10/2022	Minnesota	W	87-64	8946
12/18/2022	UNI	W	88-74	13394
12/21/2022	Dartmouth	w	92-54	8100
12/29/2022	Purdue	W	83-68	11942
01/01/2023	at Illinois	L	86-90	4803
01/07/2023	at Michigan	W	94-85	10731
01/11/2023	Northwestern	W	93-64	8384
01/14/2023	Penn St.	W	108-67	12436
01/18/2023	at Michigan St.	Wot	84-81	3359
01/23/2023	at Ohio St.	W	83-72	9955
01/28/2023	Nebraska	W	80-76	13843
02/02/2023	Maryland	W	96-82	10671
02/05/2023	at Penn St.	W	95-51	5228
02/09/2023	at Indiana	L	78-87	13046
02/12/2023	Rutgers	W	111-57	13150
02/15/2023	Wisconsin	W	91-61	10512
02/18/2023	at Nebraska	W	80-60	14289
02/21/2023	at Maryland	L	68-96	9065
02/26/2023	Indiana	W	86-85	15056
03/03/2023	vs Purdue	W	69-58	8577
03/04/2023	vs Maryland	W	89-84	9375
03/05/2023	vs Ohio St.	W	105-72	9505





@IOWAWBB

Big Ten Statistics

_		_	
ca	me	Da	 rdc

Record	Overall	Home	Away	Neutral
ALL GAMES	15-3	9-0	6-3	0-0
CONFERENCE	15-3	9-0	6-3	0-0
NON-CONFERENCE	0-0	0-0	0-0	0-0

Score by Periods

Team	1st	2nd	3rd	4th	ОТ	TOT
Iowa	403	396	405	387	14	1605
Opponents	303	304	354	345	11	1317

Team Box Score

					Total		3-Poir	nt	F-Thr	ow		Rebo	ounds	;								
No.	Player	GP-GS	MIN	AVG	FG-FGA	FG%	3FG-3FGA	3FG%	FT-FTA	FT%	OFF	DEF	тот	AVG	PF	DQ	Α	то	BLK	STL	PTS	AVG
22	CLARK, Caitlin	18-18	615:42	34.2	159-332	.479	65-162	.401	110-131	.840	10	126	136	7.6	34	1	164	80	13	25	493	27.4
25	CZINANO, Monika	18-18	478:26	26.6	135-192	.703	0-0	.000	42-51	.824	25	86	111	6.2	51	3	30	40	8	12	312	17.3
14	WARNOCK, McKenna	16-16	446:59	27.9	62-119	.521	26-59	.441	23-31	.742	25	68	93	5.8	30	0	33	39	8	12	173	10.8
45	STUELKE, Hannah	18-0	271:28	15.1	62-95	.653	0-0	.000	27-60	.450	30	61	91	5.1	30	0	11	17	3	11	151	8.4
20	MARTIN, Kate	18-18	483:43	26.9	46-99	.465	19-55	.345	22-25	.880	11	64	75	4.2	34	0	63	30	8	15	133	7.4
24	MARSHALL, Gabbie	18-18	490:53	27.3	31-83	.373	23-61	.377	5-10	.500	6	23	29	1.6	22	0	31	18	0	23	90	5.0
1	DAVIS, Molly	18-2	357:32	19.9	24-57	.421	9-31	.290	24-27	.889	5	22	27	1.5	33	0	33	18	4	10	81	4.5
3	AFFOLTER, Sydney	18-0	222:55	12.4	28-52	.538	5-18	.278	10-13	.769	21	35	56	3.1	16	0	22	11	3	8	71	3.9
2	MCCABE, Taylor	10-0	75:26	7.5	13-30	.433	12-28	.429	0-0	.000	0	4	4	0.4	4	0	1	3	0	4	38	3.8
40	GOODMAN, Sharon	8-0	25:33	3.2	7-13	.538	0-0	.000	1-1	1.000	1	3	4	0.5	1	0	1	1	2	1	15	1.9
44	O'GRADY, Addison	12-0	50:13	4.2	9-13	.692	0-0	.000	2-4	.500	1	9	10	0.8	7	0	2	4	2	0	20	1.7
13	WETERING, Shateah	9-0	53:45	6.0	4-13	.308	2-6	.333	1-4	.250	2	4	6	0.7	4	0	4	6	0	0	11	1.2
34	EDIGER, AJ	12-0	32:29	2.7	6-11	.545	0-0	.000	1-2	.500	4	5	9	0.8	1	0	2	0	0	1	13	1.1
23	GYAMFI, Jada	5-0	19:56	4.0	1-4	.250	1-3	.333	1-2	.500	1	2	3	0.6	1	0	3	2	0	1	4	0.8
Tea	m										26	32	58					6				
Tot	:al	18	3625		587-1113	.527	162-423	.383	269-361	.745	168	544	712	39.6	268	4	400	275	51	123	1605	89.2
Op	ponents	18	3625		475-1178	.403	119-414	.287	248-317	.782	181	398	579	32.2	327	7	248	247	42	161	1317	73.2

Team Statistics

	IOWA	OP		
Scoring	1605	1317		
Points per game	89.2	73.2		
Scoring margin	+16.0	-		
Field goals-att	587-1113	475-1178		
Field goal pct	.527	.40		
3 point fg-att	162-423	119-41		
3-point FG pct	.383	.28		
3-pt FG made per game	9.0	6.		
Free throws-att	269-361	248-31		
Free throw pct	.745	.78		
F-Throws made per game	14.9	13.		
Rebounds	712	57		
Rebounds per game	39.6	32.		
Rebounding margin	+7.4			
Assists	400	24		
Assists per game	22.2	13.		
Turnovers	275	24		
Turnovers per game	15.3	13.		
Turnover margin	-1.6			
Assist/turnover ratio	1.5	1.		
Steals	123	16		
Steals per game	6.8	8.		
Blocks	51	4		
Blocks per game	2.8	2.		
Winning streak	1			
Home win streak	9			
Attendance	104940	7449		
Home games-Avg/Game	9-11660	9-827		
Neutral site-Avg/Game	-	0-		

Team Results

Date	Opponent		Score	Att.
12/04/2022	at Wisconsin	W	102-71	4022
12/10/2022	Minnesota	w	87-64	8946
12/29/2022	Purdue	w	83-68	11942
01/01/2023	at Illinois	L	86-90	4803
01/07/2023	at Michigan	w	94-85	10731
01/11/2023	Northwestern	W	93-64	8384
01/14/2023	Penn St.	w	108-67	12436
01/18/2023	at Michigan St.	Wot	84-81	3359
01/23/2023	at Ohio St.	w	83-72	9955
01/28/2023	Nebraska	w	80-76	13843
02/02/2023	Maryland	w	96-82	10671
02/05/2023	at Penn St.	w	95-51	5228
02/09/2023	at Indiana	L	78-87	13046
02/12/2023	Rutgers	W	111-57	13150
02/15/2023	Wisconsin	W	91-61	10512
02/18/2023	at Nebraska	W	80-60	14289
02/21/2023	at Maryland	L	68-96	9065
02/26/2023	Indiana	W	86-85	15056





@IOWAWBB

Game-by-Game Stats

				Total		3-Pointe	ers	Free thr	ows		Reb	ounds								
Opponent	Date	Score		FG-FGA	PCT	3FG-3FGA	PCT	FT-FTA	PCT	OFF	DEF	TOT	AVG	PF	Α	то	BLK	STL	PTS	AVG
Southern U.	11/07/2022	87-34	W	30-58	.517	11-36	.306	16-19	.842	7	44	51	51.0	13	18	19	3	7	87	87.0
Evansville	11/10/2022	115-62	W	43-67	.642	8-16	.500	21-32	.656	14	37	51	51.0	19	27	16	4	11	115	101.0
at Drake	11/13/2022	92-86	Wot	33-79	.418	9-27	.333	17-30	.567	14	29	43	48.3	19	21	11	1	11	92	98.0
at Kansas St.	11/17/2022	83-84	L	27-55	.491	6-20	.300	23-28	.821	4	32	36	45.3	20	19	13	0	6	83	94.3
Belmont	11/20/2022	73-62	W	24-57	.421	7-24	.292	18-23	.783	10	32	42	44.6	9	11	6	1	4	73	90.0
vs Oregon St.	11/25/2022	73-59	W	31-64	.484	6-19	.316	5-6	.833	5	30	35	43.0	14	18	9	5	6	73	87.2
vs UConn	11/27/2022	79-86	L	28-67	.418	13-36	.361	10-13	.769	6	22	28	40.9	10	15	11	1	9	79	86.0
NC State	12/01/2022	81-94	L	27-59	.458	8-26	.308	19-24	.792	7	23	30	39.5	17	10	16	1	9	81	85.4
at Wisconsin	12/04/2022	102-71	W	39-62	.629	12-23	.522	12-16	.750	10	25	35	39.0	19	24	16	3	9	102	87.2
Iowa St.	12/07/2022	70-57	W	26-61	.426	9-20	.450	9-10	.900	8	32	40	39.1	17	18	10	3	7	70	85.5
Minnesota	12/10/2022	87-64	W	33-72	.458	5-22	.227	16-24	.667	12	37	49	40.0	19	24	14	2	10	87	85.6
UNI	12/18/2022	88-74	W	27-62	.435	6-22	.273	28-31	.903	7	28	35	39.6	14	21	11	1	13	88	85.8
Dartmouth	12/21/2022	92-54	W	35-63	.556	9-18	.500	13-18	.722	8	36	44	39.9	15	30	16	3	9	92	86.3
Purdue	12/29/2022	83-68	W	28-59	.475	11-27	.407	16-27	.593	11	37	48	40.5	13	15	15	3	6	83	86.1
at Illinois	01/01/2023	86-90	L	30-64	.469	12-23	.522	14-18	.778	9	21	30	39.8	17	19	14	1	5	86	86.1
at Michigan	01/07/2023	94-85	W	34-57	.596	9-20	.450	17-18	.944	7	21	28	39.1	13	18	17	2	6	94	86.6
Northwestern	01/11/2023	93-64	W	35-59	.593	8-19	.421	15-20	.750	10	31	41	39.2	11	27	14	7	5	93	86.9
Penn St.	01/14/2023	108-67	W	36-66	.545	10-26	.385	26-34	.765	13	31	44	39.4	18	26	11	1	10	108	88.1
at Michigan St.	01/18/2023	84-81	Wot	28-56	.500	6-22	.273	22-27	.815	6	35	41	39.5	16	22	20	4	6	84	87.9
at Ohio St.	01/23/2023	83-72	W	31-65	.477	8-27	.296	13-14	.929	13	38	51	40.1	16	24	17	4	3	83	87.7
Nebraska	01/28/2023	80-76	W	27-64	.422	8-22	.364	18-22	.818	13	30	43	40.2	12	18	15	2	7	80	87.3
Maryland	02/02/2023	96-82	W	37-60	.617	7-21	.333	15-23	.652	4	29	33	39.9	17	27	19	3	10	96	87.7
at Penn St.	02/05/2023	95-51	W	39-66	.591	7-19	.368	10-14	.714	8	43	51	40.4	12	28	13	4	7	95	88.0
at Indiana	02/09/2023	78-87	L	30-62	.484	6-23	.261	12-23	.522	9	29	38	40.3	24	17	18	4	4	78	87.6
Rutgers	02/12/2023	111-57	W	39-62	.629	12-22	.545	21-25	.840	11	33	44	40.4	10	29	12	2	9	111	88.5
Wisconsin	02/15/2023	91-61	W	36-56	.643	9-21	.429	10-14	.714	5	28	33	40.2	12	27	14	3	8	91	88.6
at Nebraska	02/18/2023	80-60	W	32-59	.542	10-20	.500	6-7	.857	5	28	33	39.9	8	23	15	1	8	80	88.3
at Maryland	02/21/2023	68-96	L	23-66	.348	11-38	.289	11-15	.733	19	23	42	40.0	14	14	24	3	5	68	87.6
Indiana	02/26/2023	86-85	W	30-58	.517	11-28	.393	15-20	.750	3	25	28	39.6	17	18	7	2	5	86	87.5
vs Purdue	03/03/2023	69-58	W	25-54	.463	7-22	.318	12-13	.923	6	31	37	39.5	9	17	15	3	8	69	86.9
vs Maryland	03/04/2023	89-84	W	31-68	.456	15-40	.375	12-15	.800	11	26	37	39.4	21	24	12	4	6	89	87.0
vs Ohio St.	03/05/2023	105-72	W	36-58	.621	9-18	.500	24-29	.828	9	36	45	39.6	19	25	16	0	6	105	87.5
Total		2801		1010-1985	.509	285-767	.372	496-652	.761	284	982	1266	39.6	484	674	456	81	235	2801	87.5
Opponents		2283		825-2061	.400	228-766	.298	405-547	.740	307	757	1064	33.3	605	442	456	93	268	2283	71.3

Iowa Averages

Games Played	Points/ game	FG Pct	3FG Pct	FT Pct	Rebounds/ game	Assists/ game	Turnovers/ game	Assist/Turnover ratio	Steals/ game	Blocks/ game
32	87.5	50.9	37.2	76.1	39.6	21.1	14.3	1.5	7.3	2.5





@IOWAWBB

Game-by-Game Results & Leaders

Game Records

Record	Overall	Home	Away	Neutral
ALL GAMES	26-6	15-1	7-4	4-1
CONFERENCE	15-3	9-0	6-3	0-0
NON-CONFERENCE	11-3	6-1	1-1	4-1

Team Results

Date	Opponent		Score	Att.	High Points	High Rebounds
11/07/2022	Southern U.	W	87-34	7417		(9) CLARK, Caitlin
11/10/2022	Evansville	W	115-62		(26) CLARK, Caitlin	(8) WARNOCK, McKenna
, , , ,					, , ,	(8) STUELKE, Hannah
11/13/2022	at Drake	Wot	92-86	6424	(36) CZINANO, Monika	(11) CZINANO, Monika
11/17/2022	at Kansas St.	L	83-84	5215	(27) CLARK, Caitlin	(10) CLARK, Caitlin
11/20/2022	Belmont	W	73-62	8227	(33) CLARK, Caitlin	(10) CZINANO, Monika
11/25/2022	vs Oregon St.	w	73-59	2299		(9) CLARK, Caitlin
11/27/2022	vs UConn	L	79-86		(25) CLARK, Caitlin	(7) CZINANO, Monika
, , .					, , ,	(7) CLARK, Caitlin
12/01/2022	NC State	L	81-94	8250	(45) CLARK, Caitlin	(9) CZINANO, Monika
12/04/2022	at Wisconsin	w	102-71	4022		(10) CLARK, Caitlin
12/07/2022	Iowa St.	W	70-57		(19) CLARK, Caitlin	(10) CZINANO, Monika
12/10/2022	Minnesota	W	87-64		(32) CLARK, Caitlin	(10) WARNOCK, McKenna
		1	'		, ,	(10) CLARK, Caitlin
12/18/2022	UNI	w	88-74	13394	(26) CLARK, Caitlin	(8) CLARK, Caitlin
12/21/2022	Dartmouth	W	92-54	8100		(10) CLARK, Caitlin
		1			(20) CLARK, Caitlin	
12/29/2022	Purdue	w	83-68	11942		(10) STUELKE, Hannah
01/01/2023	at Illinois	L	86-90	4803	(32) CLARK, Caitlin	(6) CZINANO, Monika
		'	'			(6) WARNOCK, McKenna
01/07/2023	at Michigan	w	94-85	10731	(28) CLARK, Caitlin	(8) CLARK, Caitlin
01/11/2023	Northwestern	W	93-64	8384	(20) CLARK, Caitlin	(9) CLARK, Caitlin
						(9) STUELKE, Hannah
01/14/2023	Penn St.	W	108-67	12436	(27) CLARK, Caitlin	(10) WARNOCK, McKenna
01/18/2023	at Michigan St.	Wot	84-81	3359	(26) CLARK, Caitlin	(9) CLARK, Caitlin
'		Ċ				(9) STUELKE, Hannah
01/23/2023	at Ohio St.	W	83-72	9955	(28) CLARK, Caitlin	(13) STUELKE, Hannah
01/28/2023	Nebraska	W	80-76	13843	(33) CLARK, Caitlin	(12) CLARK, Caitlin
02/02/2023	Maryland	W	96-82	10671	(42) CLARK, Caitlin	(7) CLARK, Caitlin
02/05/2023	at Penn St.	W	95-51	5228	(23) CLARK, Caitlin	(10) CLARK, Caitlin
02/09/2023	at Indiana	L	78-87	13046	(35) CLARK, Caitlin	(11) WARNOCK, McKenna
02/12/2023	Rutgers	W	111-57	13150	(17) DAVIS, Molly	(5) MARTIN, Kate
		•				(5) CZINANO, Monika
						(5) STUELKE, Hannah
02/15/2023	Wisconsin	W	91-61	10512	(24) CLARK, Caitlin	(7) STUELKE, Hannah
02/18/2023	at Nebraska	W	80-60	14289	(30) CLARK, Caitlin	(7) CZINANO, Monika
02/21/2023	at Maryland	L	68-96	9065	(18) CLARK, Caitlin	(9) CZINANO, Monika
02/26/2023	Indiana	W	86-85	15056	(34) CLARK, Caitlin	(9) CZINANO, Monika
						(9) CLARK, Caitlin







@IOWAWBB

Season & Career Bests

Season	Rests

Plaver	Points	3-Pointers	Rebounds	Assists	Blocks	Steals
#1 Molly Davis	17, vs. Rutgers (2/12/23)	3, at Wisconsin (12/4/22)	7 vs. Evansville (11/10/22)	5, vs. Evansville (11/10/22)	2, vs. Oregon St. (11/25/22)	3, at Drake (11/13/22)
#2 Taylor McCabe	12, vs. Rutgers (2/12/23)	4, vs. Rutgers (2/12/23)	3, vs. Rutgers (2/12/23)	2, vs. Dartmouth (12/21/22)	0.5, vs. Belmont (11/20/22)	1, 4x, last at Nebraska (2/18/23)
#3 Sydney Affolter	14, at Maryland (2/21/23)	2, vs. Penn St. (1/14/23)	8, at Maryland (2/21/23)	6, vs. Rutgers (2/12/23)	1.5, vs. Dartmouth (12/21/22)	3, vs. Minnesota (12/10/22)
#4 Kylie Feuerbach	-	_	-	-	_	-
#13 Shateah Wetering	3, 2x, last vs. Penn St. (1/14/23)	1, vs. Southern (11/7/22)	3, vs. Southern (11/7/22)	3, vs. Southern (11/7/22)	1, vs. Southern (11/7/22)	1, vs. Southern (11/7/22)
#14 McKenna Warnock	19, vs. Purdue (12/29/22)	5, vs. Purdue (12/29/22)	11, 2x, last vs Ohio State (3/5/23)	6, vs. UNI (12/18/22)	2.5, vs. Northwestern (1/11/23)	3, 2x, last vs. UNI (12/18/22)
#20 Kate Martin	20, vs. UConn (11/27/22)	6, vs. UConn (11/27/22)	11, at Ohio St. (1/23/23)	13, vs. Dartmouth (12/21/22)	2, at Indiana (2/9/23)	3, vs. Nebraska (1/28/23)
#22 Caitlin Clark	45, vs. NC State (12/1/22)	7, at Illinois (1/1/23)	10, 2x, last vs Ohio State (3/5/23)	17, vs Ohio State (3/5/23)	2, 2x, last at Michigan St. (1/18/23)	5, vs. Iowa St. (12/7/22)
#23 Jada Gyamfi	4, vs. Rutgers (2/12/23)	1, vs. Rutgers (2/12/23)	4, vs. Dartmouth (12/21/22)	1, 2x, last vs. Rutgers (2/12/23)	_	-
#24 Gabbie Marshall	21, vs Maryland (3/4/23)	7, vs Maryland (3/4/23)	5, vs. Nebraska (1/28/23)	5, vs. Maryland (2/2/23)	1, vs. Dartmouth (12/21/22)	4, 2x, last vs. NC State (12/1/22)
#25 Monika Czinano	36, at Drake (11/13/22)	-	11, at Drake (11/13/22)	8, at Michigan (1/7/23)	3, vs. Northwesstern (1/11/23)	2, vs. Maryland (2/2/23)
#34 AJ Ediger	10, vs. Dartmouth (12/21/22)	-	4, vs. Southern (11/7/22)	1, 2x, last at Wisconsin (12/4/22)	0.5, vs. Evansville (11/10/22)	-
#40 Sharon Goodman	4, at Wisconsin (12/4/22)	_	2, 2x, last vs. Penn St. (1/14/23)	-	_	1, 2x, last at Penn St. (2/5/23)
#44 Addison O'Grady	6, 2x, last vs. Rutgers (2/12/23)	1, vs. Southern (11/7/22)	5, vs. Evansville (11/10/22)	1, 3x, last vs. Iowa St. (12/7/22)	2.5, vs. Evansville (11/10/22)	1, vs. Oregon St. (11/25/22)
#45 Hannah Stuelke	17, vs. Northwestern (1/11/23)	-	13, at Ohio St. (1/23/23)	3, vs. Evansville (11/10/22)	1, 2x, last at Drake (11/13/22)	1, 4x, last vs. Maryland (2/2/23)

Career Bests

Career Bests						
Plaver	Points	3-Pointers	Rebounds	Assists	Blocks	Steals
#1 Molly Davis	33, vs. Ohio (3/12/21)	6, 2x, last at Akron (1/23/21)	10, 2x, last at Ohio (1/2/21)	12, at Buffalo (12/29/21)	2, vs. Oregon St. (11/25/22)	5, 2x, last at N'Eastern(11/21)
#2 Taylor McCabe	12, vs. Rutgers (2/12/23)	4, vs. Rutgers (2/12/23)	3, vs. Rutgers (2/12/23)	2, vs. Dartmouth (12/21/22)	0.5, vs. Belmont (11/20/22)	_
#3 Sydney Affolter	14, at Maryland (2/21/23)	2, vs. Penn St. (1/14/23)	8, at Maryland (2/21/23)	6, vs. Rutgers (2/12/23)	1.5, vs. Dartmouth (12/21/22)	3, vs. Minnesota (12/10/22)
#4 Kylie Feuerbach	10, vs. Illinois (1/23/22)	2, 2x, last vs. Illinois (1/23/22)	5, vs. Evansville (1/2/22)	6, vs. New Hampshire (11/9/21)	1,5x, last at Wisconsin (2/3/22)	2,4x, last vs. MInnestoa (2/9/22)
#13 Shateah Wetering	3, 2x, last vs. Penn St. (1/14/23)	1, vs. Southern (11/7/22)	2,2x, last vs. Western III. (12/22/20)	3, vs. Southern (11/7/22)	1, vs. Southern (11/7/22)	1, vs. Southern (11/7/22)
#14 McKenna Warnock	25, at Penn State (1/25/22)	7, at Nebraska (1/9/22)	17, at Northwestern (1/9/21)	7, 2x, last vs. UCF (12/18/21)	2.5, vs. Northwestern (1/11/23)	3,6x,lastvs.UNI (12/18/22)
#20 Kate Martin	20, vs. UConn (11/27/22)	6 vs. UConn (11/27/22)	11, 2x, last at Ohio St. (1/23/23)	13, vs. Dartmouth (12/21/22)	3, 3x last vs. Illinois St. (3/18/22)	4,2x, last vs. Purdue (3/10/21)
#22 Caitlin Clark	46, at Michigan (2/6/22)	9, at Maryland (2/23/21)	13, 2x, last at Minnesota (1/20/22)	18, at Penn St. (1/25/22)*	3, vs. N'Western (3/4/22)	5, 2x, last vs. Iowa St. (12/7/22)
#23 Jada Gyamfi	4, vs. Rutgers (2/12/23)	1, vs. Rutgers (2/12/23)	4, vs. Dartmouth (12/21/22)	1, 2x, last vs. Rutgers (2/12/23)	-	_
#24 Gabbie Marshall	27, at Rutgers (3/11/21)	7, 2x, last vs. Maryland (3/4/23)	7, vs. Rutgers (3/11/21)	6, 2x, last vs. Rutgers (12/31/20)	1,7x, last vs. Dartmouth (12/21/22)	6, vs. Western III. (12/22/20)
#25 Monika Czinano	38, vs. Purdue (3/10/21)	-	17, at Nebraska (12/28/19)	8, at Michigan (1/7/23)	4, vs. Western III. (12/22/20)	2, 6x, last vs. Maryland (2/2/23)
#34 AJ Ediger	10, vs. Dartmouth (12/21/22)	-	3, 3x, last vs. Illinois (1/23/22)	2, at Nebraska (1/9/22)	0.5, vs. Evansville (11/10/22)	-
#40 Sharon Goodman	12, vs. Western III. (12/22/20)	-	9, vs. Western III. (12/22/20)	1, x3, vs. Nebraska (3/6/21)	2, 4x, last at Wisconsin (2/28/21)	1,5x,last at Wisconsin (2/28/21)
#44 Addison O'Grady	16, at Wisconsin (2/3/22)	1, vs. Southern (11/7/22)	12, vs. Evansville (1/2/22)	2,2x last vs. Michigan (2/27/22)	4, vs. Nebraska (3/5/22)	2,2x,last at Maryland (2/14/22)
#45 Hannah Stuelke	17, vs. Northwestern (1/11/23)	_	13, at Ohio St. (1/23/23)	3, vs. Evansville (11/10/22)	1, vs. Southern (11/7/22)	1, 4x, last vs. Maryland (2/2/23)

BOLD - set career best during current season

^-- set school single-game record





@IOWAWBB

The Last Time...

The Last Time a Player . . .

Had 30 or more points

Iowa - - 30, Caitlin Clark, vs. Ohio State (3/5/23) Opponent - - 30, Deja Winters, Minnesota, 2/9/22

Made at least 80% of her FGA (10 att.)

Iowa -- .916 (11-12), Monika Czinano, vs. Ohio State (3/5/23) Opponent -- .800 (8-10), Mackenzie Holmes, Indiana, 2/26/23

Made 100% of her FTA (10 att.)

Iowa - - 1.000 (12-12), Caitlin Clark, vs. Nebraska, 1/16/22 Opponent - - 1.000 (10-10), Leigha Brown, Michigan, 2/25/21

Had 15 or more rebounds

Iowa - - 16, Monika Czinano, at Northwestern, 1/28/22 Opponent - - 15, Naz Hillmon, Michigan, 2/27/22

Had 10 or more assists

Iowa - - 17, Caitlin Clark, vs. Ohio State (3/5/23) Opponent - - 11, Jaz Shelley, Nebraska, 1/28/23

Had 5 or more blocks

Iowa - - 8, Amanda Ollinger, vs. Maryland, 1/9/20 Opponent - - 5, Mackenzie Holmes, Indiana, 2/7/21

Had 5 or more steals

Iowa - - 5, Caitlin Clark, vs. Iowa State, 12/7/22 Opponent - - 5, Deja Winters, Minnesota, 2/9/22

The Last Time A Team . . .

Scored 100 or more points

Iowa - - 105, vs. Ohio State (3/5/23) Opponent - - 104, Maryland, 3/13/21

Scored 40 or fewer points

Iowa - - 40, vs. Illinois, 2/10/77 Opponent - - 34, vs. Southern U, 11/7/22

Won an overtime game

Iowa - - 84-81, at Michigan State, 1/18/23 Opponent - - 92-87, vs Ohio State, 2/4/21

Made at least 60% of its FGA (20 att.)

Iowa - - .621 (36-58), vs. Ohio State (3/5/23) Opponent - - .612 (41-67), Maryland, 2/23/21

Made at least 50% of its 3-pt. FGA (8 att.)

Iowa - - .500 (9-18), vs Ohio State (3/5/23) Opponent - - .538 (14-26), Maryland 2/21/23

Made at least 90% of its FTA (10 att.)

Iowa - - .923 (12-13), vs. Purdue, 3/3/23 Opponents - .941 (16-17), Indiana, 2/26/23

* - Carver-Hawkeye Arena record ^ - school record

IOWA RECORD WHEN...

Playing at home: 15- Playing on the road: 7-4 Playing on a neutral floor: 4-
Leading at the half: 23-6 Trailing at the half: 3-6 Tied at the half: 0-6
Wearing white 12-6 Wearing black: 6-6 Wearing gold: 6-6 Wearing pink: 2-6
Scoring 90+ points 13-0 Scoring 80-89 points: 9-3 Scoring 70-79 points: 3-6 Scoring 60-69 points: 1-0 Scoring 59 or fewer points: 0-0
Allowing 80+ points: 6-6 Allowing 70-79 points: 6-6 Allowing 60-69 points: 7-7 Allowing 59 or fewer points: 7-6
Shooting at least 50% FG: 15-Shooting less than 50% FG: 10-6
Shooting at least 40% 3-pt. FG: 11-Shooting less than 40% 3-pt. FG: 15-6
Shooting at least 80% FT:
Most 1st half points: 6. Most 2nd half points: 6.
Fewest opponent 1st half points:
Iowa has more rebounds:
Iowa has more assists: 23-6 Opponent has more assists: 3-6 Assists are equal: 0-6
Iowa has fewer turnovers: 13-6 Opponent has fewer turnovers: 111-2 Turnovers are equal: 2-6
Iowa has more steals: 11- Opponent has more steals: 11- Steals are equal: 4-6
Playing on Sunday: 8-f Playing on Monday: 2-f Playing on Tuesday: 0-f Playing on Wednesday: 5-f Playing on Thursday: 3-f Playing on Friday: 2-f Playing on Saturday: 6-f
Playing on BTN 7-5 Playing on BIG+ 9-6 Playing on ESPN 3-6 Playing on ESPNL 2-1 Playing on ESPNU 1-1 Playing on ESPN+ 1-1 Playing on FSI 1-6 Playing on ABC 0-7 Playing on FOX 2-6 Largest Iowa lead: 5
Largest Lowa lead: 5 Largest Iowa deficit: 28





@IOWAWBB

Points-Rebounds-Assists

_				1	2	3	13	14	20	22	23	24	25	34
Opponent	Date	Score		DAVIS, MOLI	MCCABE,TAY	AFFOLTER,S	WETERING,S	WARNOCK,MC	MARTIN,KAT	CLARK, CAIT	GYAMFI,JAI	D MARSHALL,G	CZINANO, MO	EDIGER,AJ
Southern U.	11/07/2022	87-34	W	7-3-4	9-1-1	4-0-0	3-3-3	5-8-0	5-4-2	20-9-1	DNP	6-3-1	10-4-3	2-4-1
Evansville	11/10/2022	115-62	W	5-7-5	6-2-1	7-4-2	1-1-0	15-8-2	6-0-1	26-5-12	DNP	1-1-1	23-7-0	4-0-0
at Drake	11/13/2022	92-86	Wot	4-4-3	DNP	DNP	DNP	11-3-2	0-6-3	28-5-9	DNP	6-2-2	36-11-1	DNP
at Kansas St.	11/17/2022	83-84	L	9-1-0	DNP	0-1-0	DNP	12-8-2	4-6-6	27-10-7	DNP	5-0-1	18-3-2	DNP
Belmont	11/20/2022	73-62	W	7-1-2	0-1-0	0-1-0	DNP	6-8-1	6-5-1	33-3-5	DNP	5-1-0	9-10-2	DNP
vs Oregon St.	11/25/2022	73-59	W	3-1-1	DNP	0-2-1	DNP	12-2-1	4-6-4	28-9-8	DNP	7-2-1	17-7-2	DNP
vs UConn	11/27/2022	79-86	L	0-1-1	DNP	0-0-0	DNP	14-4-2	20-2-2	25-7-6	DNP	10-2-2	8-7-1	DNP
NC State	12/01/2022	81-94	L	0-0-2	0-0-0	0-1-0	DNP	15-7-2	7-0-1	45-6-4	DNP	0-1-1	5-9-0	DNP
at Wisconsin	12/04/2022	102-71	W	13-1-1	6-0-0	3-3-2	3-0-0	13-2-3	3-2-4	22-10-10	DNP	7-0-1	18-8-1	0-1-1
Iowa St.	12/07/2022	70-57	W	2-2-4	DNP	0-0-0	DNP	9-6-2	13-5-2	19-8-8	DNP	3-3-0	18-10-1	DNP
Minnesota	12/10/2022	87-64	W	3-3-3	0-0-0	2-3-1	0-1-0	12-10-4	7-5-3	32-10-9	DNP	0-1-1	22-5-2	4-1-0
UNI	12/18/2022	88-74	W	3-1-1	DNP	4-5-2	DNP	9-5-6	9-4-0	26-8-7	DNP	8-2-2	22-6-2	DNP
Dartmouth	12/21/2022	92-54	W	8-0-1	6-1-2	3-5-2	0-1-0	14-3-2	4-3-13	20-10-6	2-4-1	3-2-0	20-4-1	10-4-1
Purdue	12/29/2022	83-68	W	1-1-1	0-0-0	7-5-1	0-0-0	19-9-1	5-8-3	24-6-5	DNP	4-2-1	12-5-2	0-2-1
at Illinois	01/01/2023	86-90	L	0-2-2	DNP	0-1-0	DNP	17-6-3	6-3-4	32-5-7	DNP	3-1-2	24-6-1	DNP
at Michigan	01/07/2023	94-85	W	8-2-4	DNP	0-1-0	DNP	14-4-0	10-2-1	28-8-3	DNP	6-2-2	19-5-8	0-0-0
Northwestern	01/11/2023	93-64	W	2-1-2	3-0-0	6-2-1	1-0-0	10-8-1	8-2-2	20-9-14	0-1-1	3-1-1	18-6-3	0-0-0
Penn St.	01/14/2023	108-67	W	5-2-3	5-1-0	12-3-2	3-1-0	16-10-3	0-3-2	27-7-10	0-1-1	3-2-3	20-5-2	2-1-0
at Michigan St.	01/18/2023	84-81	Wot	7-1-4	DNP	3-3-1	DNP	4-2-1	9-3-4	26-9-11	DNP	6-4-0	22-7-0	0-0-0
at Ohio St.	01/23/2023	83-72	W	3-2-1	DNP	4-2-0	DNP	DNP	13-11-4	28-10-15	DNP	5-3-2	22-4-1	0-1-0
Nebraska	01/28/2023	80-76	W	5-4-1	DNP	0-3-0	DNP	DNP	6-5-6	33-12-9	DNP	7-5-1	17-7-1	0-0-0
Maryland	02/02/2023	96-82	W	3-0-3	DNP	4-2-1	DNP	3-6-3	3-6-6	42-7-8	DNP	0-0-5	28-6-1	DNP
at Penn St.	02/05/2023	95-51	W	7-1-0	6-0-1	0-7-3	2-2-0	9-5-2	11-8-1	23-10-14	0-0-0	3-2-4	14-4-1	5-1-0
at Indiana	02/09/2023	78-87	L	0-1-0	DNP	2-3-0	DNP	14-11-1	6-7-1	35-4-10	DNP	3-0-2	6-7-2	DNP
Rutgers	02/12/2023	111-57	W	17-2-2	12-3-0	6-4-6	2-2-2	7-2-0	6-5-5	15-4-10	4-1-1	8-1-3	14-5-0	2-2-0
Wisconsin	02/15/2023	91-61	W	2-2-3	3-0-0	6-2-1	0-0-2	16-3-4	7-2-4	24-6-8	0-0-0	3-2-1	19-6-3	0-0-0
at Nebraska	02/18/2023	80-60	W	0-2-1	3-0-0	2-4-2	0-0-0	3-5-4	10-1-6	30-5-8	DNP	6-2-0	20-7-0	DNP
at Maryland	02/21/2023	68-96	L	3-0-1	0-0-0	14-8-1	DNP	8-7-2	4-1-3	18-5-4	DNP	15-1-1	4-9-1	DNP
Indiana	02/26/2023	86-85	W	2-0-1	DNP	0-0-0	DNP	8-3-1	19-1-4	34-9-9	DNP	8-0-1	13-9-1	DNP
vs Purdue	03/03/2023	69-58	W	0-0-3	0-0-0	2-2-0	DNP	9-4-2	7-7-5	22-8-4	DNP	11-3-2	14-4-1	DNP
vs Maryland	03/04/2023	89-84	W	0-0-0	DNP	0-0-1	DNP	21-8-2	10-9-7	22-5-9	DNP	21-1-2	15-8-2	DNP
vs Ohio St.	03/05/2023	105-72	W	4-0-0	0-1-0	11-3-1	0-1-0	4-11-2	13-2-3	30-10-17	0-0-0	9-1-2	26-7-0	0-1-0







@IOWAWBB

Season Highs And Lows/Specialty Statistics

CATEGORY		IOWA	OPPONENTS
Points	High	115, vs Evansville (11/10/22)	96, at Maryland (2/21/23)
	Low	68, at Maryland (2/21/23)	34, vs. Southern (11/7/22)
FG Made	High	43, vs. Evansville (11/10/22)	33, vs. UConn (11/27/22)
	Low	24, Belmont (11/20/22)	12, vs. Southern (11/7/22)
FG Att.	High	79, at Drake (11/13/22)	75. at Michigan State (1/18/23)
	Low	55, at Kansas St. (11/17/22)	55, at Wisconsin (12/4/22)
FG%	High	.348, at Maryland (2/21/23)	.538, vs. NC State (12/1/22)
	Low	.418, 2x, last vs. UConn (11/27/22)	.211, vs. Southern (11/7/22)
3FG Made	High	15, vs. Maryland (3/4/23)	14, at Maryland (2/21/23)
	Low	5, vs. Minnesota (12/10/22)	2, vs. Maryland (2/2/23)
3FG Att.	High	40, vs Maryland (3/4/23)	36, at Kansas St. (11/17/22)
	Low	16, vs. Evansville (11/10/22)	13, vs. NC State (12/1/22)
3FG%	High	.545 vs. Rutgers (2/12/23)	.538,2X last at Maryland (2/21/23)
	Low	.227 vs. Minnesota (12/10/22)	.111, vs. Maryland (2/2/23)
<u>FTM</u>	High	28, vs. UNI (12/18/22)	22, 2x, last at Indiana (2/9/23)
	Low	5, vs. Oregon St. (11/25/22)	2, vs. UConn (11/27/22)
ETA	High	34, vs. Penn State (1/14/23)	34, at Indiana (2/9/23)
	Low	6, vs. Oregon St. (11/25/22)	6, 2x, last vs. Wisconsin (2/15/23)
FT% (min. 10)	High	.944, at Michigan (1/7/23)	.957 at Wisconsin (12/4/22)
	Low	.522, at Indiana (2/9/23)	.640, vs. Evansville (11/10/22)
Off. Reb.	High	14, 2x, last at Drake (11/13/22)	15, vs. Maryland (2/2/23)
	Low	4, 2x, last vs. Maryland (2/2/23)	2, vs. Southern (11/7/22)
Def. Reb.	High	44, vs. Southern (11/7/22)	48, at Drake (11/13/22)
	Low	21, at Michigan (1/7/23)	13, vs. Rutgers (2/12/23)
Total Reb.	High	51. 4x, last at Penn St. (2/5/23)	48, at Drake (11/13/22)
	Low	28, 3x, last vs. Indiana (2/26/23)	19, at Wisconsin (12/4/22)
Assists	High	30, vs. Dartmouth (12/21/22)	30. vs. UConn (11/27/22)
	Low	10, vs. NC State (12/1/22)	6, 2x, last vs. Rutgers (2/12/23)
Steals	High	13, vs. UNI (12/18/22)	15, at Maryland (2/21/23)
	Low	3, at Ohio St. (1/23/23)	2, vs. Belmont (11/20/22)
Blocks	High	7, vs. Northwestern (1/11/23)	9, at Drake (11/13/22)
	Low	1, at Drake (11/13/22)	0, 2x, last at Michigan (1/7/23)
Turnovers	High	24, at Maryland (2/21/23)	23, at Drake (11/13/22)
	Low	6, vs. Belmont (11/20/22)	6, vs. Belmont (11/20/22)
<u>Fouls</u>	High	24, at Indiana (2/9/23)	30, vs. Penn State (1/14/23)
	Low	8, at Nebraska (2/18/23)	8, at Nebraska (2/18/23)

					_
	<u>GAME-BY-GA</u>	ME SPEL Pts. Off	Pts. in	STAT:	<u>5</u> Fast
		TO's	Paint	Chance	Break
		103	1 unit	onunce	Dicun
Date	Opponent	IA-Opp.	IA-Opp.	IA-Opp.	IA-Opp.
11/7	Southern	25-6	32-4	11-2	9-Ó
11/10	Evansville	18-17	62-14	8-9	26-3
11/13	Drake	21-9	48-48	12-8	4-4
11/17	Kansas State	5-22	36-26	0-7	13-12
11/20	Belmont	9-5	22-18	9-6	13-4
11/25	Oregon St.	12-8	32-24	5-6	12-0
11/27	UConn	21-12	22-30	5-15	16-7
12/1	NC State	12-17	28-46	6-10	15-18
12/4	Wisconsin	28-18	52-28	16-11	19-11
12/7	Iowa St.	8-14	26-16	7-7	10-9
12/10	Minnestoa	26-10	50-22	12-15	26-5
12/18	UNI	26-10	32-36	6-9	8-12
12/21	Dartmouth	27-8	42-18	8-5	24-2
12/29	Purdue	8-15	28-24	13-7	6-7
1/1	Illinois	11-18	30-40	12-13	6-9
1/7	Michigan	15-17	50-44	18-7	2-4
1/11	Northwestern	6-13	52-32	16-15	50-5
1/14	Penn State	31-12	50-24	15-6	24-3
1/18	Michigan St.	6-20	40-30	5-14	18-8
1/23	Ohio Št.	6-13	42-42	15-8	10-5
1/28	Nebraska	12-9	28-30	7-9	20-9
5/5	Maryland	10-24	52-48	2-13	18-23
2/5	Penn State	14-7	58-18	8-2	28-13
2/9	Indiana	11-14	44-36	11-4	21-20
2/12	Rutgers	23-12	54-26	19-8	35-8
2/15	Wisconsin	25-12	48-14	6-4	11-0
2/18	Nebraska	17-10	36-26	4-12	5-5
2/21	Maryland	13-24	24-24	15-13	18-26
2/26	Indiana	15-6	32-28	7-8	18-7
3/3	Purdue	14-11	28-22	6-16	18-8
3/4	Maryland	22-16	28-24	9-12	13-10
3/5	Ohio State	13-14	52-24	11-6	14-7
	Total	510-423	1,260-886	304-287	481-353
	Average	16.5-13.6	40.6-28.6	9.8-9.3	15.5-11.4
	Average	16.5-13.6	40.6-28.6	9.8-9.3	15.5-11.4

IOWA AND OPPONENT INDIVIDUAL HIGH PERFORMANCES

CATEGORY		IOWA		OPPONENTS
Points	45	Caitlin Clark vs. NC State (12/1/22)	28	Kaylene Smikle, Rutgers (2/12/23)
Field Goals Made	16	Caitlin Clark vs. NC State (12/1/22)	10	5x, last, Mackenzie Holmes, Indiana (2/9/23)
Field Goals Attempted	28	Caitlin Clark, 3x, last at Indiana (2/9/23)	23	Makira Cook, Illinois (1/1/23)
3-Point Field Goals Made	7	Gabbie Marshall vs. Maryland (3/4/23)	6	Taylor Mikesell, Ohio State (3/5/23)
3-Point Field Goals Attempted	14	Caitlin Clark 2x, last at Illinois (1/1/23)	10	4x, last, Taylor Mikesell, Ohio St.(3/5/23)
Free Throws Made	13	Caitlin Clark, 2x, last vs. UNI (12/18/22)	12	Gabby Gregory, Kansas St. (11/17/22)
Free Throws Attempted	16	Caitlin Clark at Kansas St. (11/17/22)	16	Diamond Miller, Maryland (3/4/23)
Total Rebounds	13	Hannah Stuelke at Ohio St. (1/23/23)	14	Yarden Garzon, Indiana. (2/26/23)
Assists	17	Caitlin Clark vs. Ohio State (3/5/23)	13	Nika Muhl, UConn (11/27/22)
Steals	5	Caitlin Clark vs. Iowa State (12/7/22)	5	2x, last, Kaylene Smikle, Rutgers (2/12/23)
Blocks	3	Monika Czinano vs. Northwestern (1/11/23)	5	Anna Miller, Drake (11/13/22)





@IOWAWBB

BOX SCORES (GAMES 1-4)



Southern U. at Iowa
11/07/22 Carver-Hawkeye Arena , Iowa City
2022-23 Women's Basketball

NC44

Official Basketball Box Score - Final **Evansville at Iowa** 11/10/22 Carver-Hawkeye Arena , Iowa City 2022-23 Women's Basketball

Officials: Angie Eulund, Bryan Enterline, Nykesha Tho

Shooting By P FG% 10-15 3PT% 3-6 FT% 3-7 FG% 12-21

d FG%

3PT% FT% 3rd FG% 3PT% FT% 4th FG% 3PT% FT% GM FG% 3PT% FT% 2-4 2-4 11-17 1-3 12-15 10-14 2-3 4-6 43-67 8-16 21-32 66.7%
50.0%
42.9%
57.1%
50.0%
64.7%
33.3%
80%
71.4%
66.7%
66.7%
64.2%
50.0%
65.6%

																	Officia	als: Ti	n D
South	nern U 34		Red	cord: 0-1	1														
				FG	3P	FT	Re	ebou	nds	Fo	uls	TP	46	то	СТ	Blo	cks	+/-	1
NO.	Name		Min	M-A	M-A	M-A	OR	DR	TOT	PF	FD	IP	AS	10	31	BS	BA	+/-	1
3	Taylor Williams	F	13:24	0-4	0-0	0-2	1	3	4	4	2	0	1	0	0	0	0	-11	ì
44	Raven White	С	25:07	0-3	0-0	1-2	0	2	2	2	2	1	0	2	1	0	0	-41	ì
2	Aleighyah Fontenot	G	23:50	2-14	2-6	0-0	0	1	1	3	0	6	1	1	2	0	1	-36	ı
4	Chloe Fleming	G	17:51	2-8	0-0	0-0	0	3	3	3	1	4	1	4	0	0	2	-13	ì
20	Amani McWain	G	27:51	3-11	2-7	0-0	0	1	1	0	1	8	0	0	3	0	0	-51	ì
24	Kyanna Morgan		18:49	1-6	1-2	0-0	0	0	0	0	1	3	1	3	1	0	0	-20	ì
12	Tyneisha Metcalf		18:23	1-5	0-0	0-0	0	3	3	2	1	2	0	4	0	0	0	-33	ì
14	Soniyah Reed		14:08	1-2	1-2	0-0	0	1	1	0	0	3	0	0	1	0	0	-16	ì
15	Sky Castro		10:27	0-0	0-0	0-0	0	0	0	5	0	0	0	1	3	0	0	-16	ì
23	Osha Cummings		05:41	0-0	0-0	0-0	0	1	1	0	1	0	0	1	0	0	0	-5	ì
32	Xyllize Harrison		03:57	0-0	0-0	0-0	1	0	1	5	1	0	0	1	0	0	0	4	ì
22	Sirviva Legions		16:48	2-4	0-0	3-4	0	2	2	0	3	7	2	0	0	0	0	-30	ì
5	Ravon Robertson		03:44	0-0	0-0	0-0	0	0	0	0	0	0	0	0	0	0	0	3	ì
Tear	n						0	3	3			0		1					ı
Tota	ls			12-57	6-17	4-8	2	20	22	24	13	34	6	18	11	0	3	-53	ı

Technical Fouls::NONE

S	hooti	ng By Pe	eriod
1 st F	G%	4-18	22.2%
31	PT%	2-3	66.7%
F	Т%	0-0	0%
2 nd F	G%	1-12	8.3%
3	PT%	0-6	0.0%
F	T%	3-4	75%
3rd F	G%	3-15	20.0%
3	PT%	2-4	50.0%
F	T%	0-0	0%
4th F	G%	4-12	33.3%
3	PT%	2-4	50.0%
F	T%	1-4	25%
GM F	G%	12-57	21.1%
3	PT%	6-17	35.3%
F	T%	4-8	50.0%

FI	%	3-4	/5%
3rd FC	1 %	3-15	20.0%
3P	Т%	2-4	50.0%
FT	%	0-0	0%
4th FC	i %	4-12	33.3%
3P	Т%	2-4	50.0%
	%	1-4	25%
GM FC	i %	12-57	21.1%
3P	Т%	6-17	35.3%
l FT	%	4-8	50.0%

3PT% FT%

nd FG% 9-16

56.3%

46.2% 100% 66.7% 25.0% 75% 46.7% 36.4% 100% 51.7% 30.6% 84.2%

2nd FG% 9-16
3PT% 6-13
FT% 4-4
3rd FG% 10-15
3PT% 1-4
FT% 3-4
4th FG% 7-15
3PT% 4-11
FT% 2-2
3M FG% 30-58
3PT% 11-36
FT% 16-19
Dead Ball Rebo

				FG	3P	FT	Re	bou	ınds	Fo	uls					Blo	cks		Shooti	ng By Pe	riod
NO.	Name		Min	M-A	M-A	M-A	OR	DR	тот	PF	FD	TP	AS	то	ST	BS	ВА	+/-	1st FG%	3-16	18.8%
14	Abby Feit	F	28:58	2-8	1-4	1-1	2	2	4	3	1	6	1	4	3	1	0	-42	3PT%	1-7	14.3%
3	Barbora Tomancova	C	19:38	5-10	1-3	0-0	1	3	4	5	0	11	0	4	0	2	1	-14	FT%	0-2	0%
1	Anna Newman	G	27:37	0-5	0-1	1-2	0	0	0	2	1	1	5	3	1	0	0	-39	2 nd FG%	5-16	31.3%
21	A'Niah Griffin	G	14:21	2-4	1-2	0-2	0	0	0	3	2	5	1	1	2	0	0	-19	3PT%	1-7	14.3%
32	Myia Clark	G	35:39	4-14	3-7	7-8	0	2	2	2	8	18	1	1	1	1	1	-55	FT%	5-7	71.4%
12	Celine Dupont		20:03	3-8	0-4	2-4	3	2	5	3	3	8	0	1	0	1	0	-36	3rd FG%	7-15	46.7%
11	Elly Morgan		12:05	0-2	0-1	0-0	0	1	1	1	0	0	0	2	0	0	1	-18	3PT%	3-5	60.0%
0	Kynidi Mason Striverson		22:52	3-7	0-3	5-8	0	2	2	1	4	11	3	2	1	0	1	-28	FT%	6-8	75%
22	Jossie Hudson		10:11	1-2	0-0	0-0	0	0	0	2	0	2	0	0	2	0	0	-9	4th FG%	5-13	38.5%
25	Lexie Sinclair		04:43	0-0	0-0	0-0	0	1	1	1	0	0	0	1	1	0	0	0	3PT%	1-6	16.7%
13	Kodie Myszka		03:53	0-0	0-0	0-0	0	0	0	2	0	0	0	1	0	0	0	-5	FT%	5-8	62.5%
Tear	n						3	1	4			0		0					GM FG%	20-60	33.3%
Tota	ils			20-60	6-25	16-25	9	14	23	25	19	62	11	20	11	5	4	-53	3PT%	6-25	24.0%
					•							Tec	hnic	al F	nule	Griff	in 3 ⁿ	7:41	FT%	16-25	64.0%

Iowa	- 87		Re	cord: 1-	0													
				FG	3P	FT	Re	ebou	nds	Fo	uls				~=	Blo	cks	,
NO.	Name		Min	M-A	M-A	M-A	OR	DR	TOT	PF	FD	TP	AS	то	SI	BS	ВА	+/-
14	McKenna Warnock	F	24:24	2-6	1-5	0-0	0	8	8	0	1	5	0	1	1	1	0	32
25	Monika Czinano	С	20:43	3-4	0-0	4-5	1	3	4	1	6	10	3	3	1	0	0	29
20	Kate Martin	G	22:42	2-4	1-3	0-0	1	3	4	2	1	5	2	1	1	0	0	29
22	Caitlin Clark	G	20:13	6-10	3-6	5-7	0	9	9	1	8	20	1	4	1	0	0	30
24	Gabbie Marshall	G	22:00	3-8	0-5	0-0	0	3	3	0	0	6	1	1	0	0	0	29
1	Molly Davis		23:34	3-5	1-3	0-0	0	3	3	2	1	7	4	3	0	0	0	26
44	Addison O'Grady		08:44	1-1	1-1	0-0	1	3	4	0	2	3	1	0	0	0	0	12
3	Sydney Affolter		09:09	0-1	0-1	4-4	0	0	0	1	2	4	0	0	0	0	0	11
45	Hannah Stuelke		14:27	5-7	0-2	0-0	2	4	6	3	1	10	1	3	1	1	0	19
13	Shateah Wetering		09:10	1-2	1-2	0-0	1	2	3	0	0	3	3	0	1	1	0	15
2	Taylor McCabe		14:13	3-8	3-8	0-0	0	1	1	1	0	9	1	1	0	0	0	21
40	Sharon Goodman		05:55	1-2	0-0	1-1	0	0	0	1	1	3	0	2	1	0	0	5
34	AJ Ediger		04:46	0-0	0-0	2-2	1	3	4	1	1	2	1	0	0	0	0	7
Tear	n						0	2	2			0		0				
Tota	ils			30-58	11-36	16-19	7	44	51	13	24	87	18	19	7	3	0	53
													то	ohni	001	Foul	01:NI	JNE

SOU IOW 0 (1st 10:00) 54 (4th 1:13)

est Scoring Run 6(4th 5:56) 19(2nd 5:49)

Time with Lead 00:00 38:11

		0	2	2			0		0				
11-36	16-19	7	44	51	13	24	87	18	19	7	3	0	53
								Te	chni	cal F	ouls	::N0	NC
		-											
oints f	rom	S	OU		4	Peri	od b	у Ре	riod	Sco	oring		
urnove	ers		6	25	Ш		1st	2nd	3rd	4th	TOT	1	
aint			4	32		sou		-	_		34		
econd	Chance	9	2	11	11	SOL	10	5	8	11	34		
ast Bro	eaks	Τ	0	9	11	IOW	15	28	24	20	87	1	
ench		Т	15	41	11	IOW	15	20	24	20	07		

				FG	3P	FT	Re	bou	ınds	Fo	uls	ТР		то	СТ.	Blo	cks	١.
NO.	Name		Min	M-A	M-A	M-A	OR	DR	тот	PF	FD	IP	AS	10	51	BS	ВА	ľ
14	McKenna Warnock	F	21:47	6-7	3-4	0-0	0	8	8	2	2	15	2	1	1	0	0	Ī
25	Monika Czinano	C	19:22	10-14	0-0	3-4	3	4	7	2	4	23	0	0	1	1	1	l
20	Kate Martin	G	20:13	2-4	1-2	1-2	0	0	0	3	1	6	1	1	0	0	0	l
22	Caitlin Clark	G	21:50	8-12	2-5	8-9	0	5	5	1	6	26	12	3	2	0	1	ı
24	Gabbie Marshall	G	19:31	0-2	0-1	1-2	0	1	1	2	1	1	1	1	2	0	0	l
1	Molly Davis		24:16	2-5	0-1	1-1	1	6	7	0	1	5	5	5	2	1	0	ı
44	Addison O'Grady		11:38	2-6	0-0	1-2	3	2	5	0	2	5	0	0	0	2	1	ı
3	Sydney Affolter		14:24	3-3	0-0	1-1	0	4	4	1	1	7	2	1	1	0	0	ı
45	Hannah Stuelke		13:39	6-7	0-0	2-6	2	6	8	3	3	14	3	2	1	0	1	l
2	Taylor McCabe		15:53	2-4	2-3	0-0	1	1	2	2	0	6	1	1	0	0	0	ı
13	Shateah Wetering		08:27	0-0	0-0	1-2	1	0	1	1	1	1	0	1	1	0	0	ı
40	Sharon Goodman		03:13	1-1	0-0	0-0	0	0	0	1	0	2	0	0	0	0	0	l
34	AJ Ediger		05:47	1-2	0-0	2-3	0	0	0	1	2	4	0	0	0	0	1	l
Tear	n						3	0	3			0		0				Ī
Tota	ıls			43-67	8-16	21-32	14	37	51	19	24	115	27	16	11	4	5	Ι.

EVA IOW

 Biggest lead
 0 (1st 10:00)
 53 (4th 0:31)

 Best Scoring Run
 4(3rd 2:56)
 11(1st 4:26)

00:00

67	8-16	21-32	14	37	51	19	24	115	27	16	11	4	5	Ę
									Te	chni	cal l	ouls	::N0	OI
1.						_								
1 [Points	from		EVA	101	W	Per	riod I	у Ре	riod	Sc	oring		
41	Turno	vers		17	18	3		1s1	2nd	3rd	4th	TOT	1	
П	Paint			14	62	2	EV				16	62	i	
1	Secon	d Chan	ice	9	8		EV.	A /	16	23	16	62		
16	Fast B	reaks		3	26	6		M 00	-00	or.	00	115	1	
16	Bench	ı		21	44	1	iov	V 20	28	33	20	115		
					•				•		•	•		



Lead Changes

Iowa at Drake

Game Time: 2:00 PN Game Duration: 2:15 Attendance: 6,424

NC44

Iowa at Kansas St.

owa -	- 92		Re	cord: 3-	0													
				FG	3P	FT	Re	bou	nds	Fo	uls	TP	AS	Τ0	СТ	Blo	cks	Γ.
NO.	Name		Min	M-A	M-A	M-A	OR	DR	TOT	PF	FD	IP	AS	10	31	BS	BA	ľ
14	McKenna Warnock	F	28:09	4-7	3-5	0-0	0	3	3	5	0	11	2	2	3	0	0	Г
25	Monika Czinano	С	37:13	14-21	0-0	8-14	5	6	11	0	11	36	1	1	0	1	3	
20	Kate Martin	G	25:59	0-3	0-2	0-0	0	6	6	3	1	0	3	1	0	0	1	
22	Caitlin Clark	G	42:58	9-28	4-14	6-9	1	4	5	4	6	28	9	4	2	0	2	
24	Gabbie Marshall	G	40:45	2-9	2-6	0-0	0	2	2	2	0	6	2	0	3	0	0	П
44	Addison O'Grady		04:48	1-1	0-0	0-0	1	0	1	1	0	2	1	0	0	0	0	
1	Molly Davis		28:53	1-4	0-0	2-4	2	2	4	1	3	4	3	2	3	0	1	П
45	Hannah Stuelke		16:15	2-6	0-0	1-3	3	2	5	3	2	5	0	0	0	0	2	
Tear	n			•			2	4	6			0		1				Ī
Tota	ls			33-79	9-27	17-30	14	29	43	19	23	92	21	11	11	1	9	Г

FG M-A 5-8 6-12

Min F 18:55 F 35:41

G 39:30

G 32:52 G 32:41 20:19 21:08 16:36 04:57

FG 3P M-A M-A 5-8 0-1 6-12 0-3 10-13 1-2 4-12 2-9 4-8 4-8 0-3 0-2 0-3 0-0 1-2 0-1 0-2 0-2 1-1 0-0

M-A 3-4 6-7 3-5 1-1 0-0 0-0 0-0 4-8 0-0

/-		Shooti	ng By Pe	riod
	1 st	FG%	9-17	52.9%
,		3PT%	2-7	28.6%
6		FT%	2-3	66.7%
3	2 nd	FG%	6-16	37.5%
5		зрт%	1-6	16.7%
)		FT%	6-7	85.7%
3	3 rd	FG%	8-22	36.4%
3	1	зрт%	4-7	57.1%
7		FT%	1-2	50%
┙	4 th	FG%	8-18	44.4%
ì		зрт%	2-5	40.0%
ΙE		FT%	2-8	25%
	:OT	FG%	2-6	33.3%
	1	3РТ%	0-2	0.0%
		FT%	6-10	60%
	GM	FG%	33-79	41.8%
	I	3PT%	9-27	33.3%
		FT%	17-30	56.7%

FT%	2-3	66.7%
FG%	6-16	37.5%
3PT%	1-6	16.7%
FT%	6-7	85.7%
FG%	8-22	36.4%
3PT%	4-7	57.1%
FT%	1-2	50%
FG%	8-18	44.4%
3PT%	2-5	40.0%
FT%	2-8	25%
FG%	2-6	33.3%
3PT%	0-2	0.0%
FT%	6-10	60%
FG%	33-79	41.8%
3PT%	9-27	33.3%
FT%	17-30	56.7%
Dead	Ball Rebo	unds: 5, 1
Shooti	ng By Pe	riod
	FG% 3PT% Dead	FG% 6-16 3PT% 1-6 FT% 6-7 FG% 8-22 3PT% 4-7 FT% 1-2 FG% 8-18 3PT% 2-5 FT% 2-6 3PT% 0-2 3PT% 0-10 FG% 33-79 3PT% 9-27

		ng By Pe	
1 st	FG%	10-19	52.6%
	3PT%	1-7	14.3%
	FT%	2-2	100%
2 nd	FG%	9-16	56.3%
	3PT%	3-6	50.0%
	FT%	1-2	50%
3 rd	FG%	5-12	41.7%
	3PT%	2-7	28.6%
	FT%	2-2	100%
4 th	FG%	6-9	66.7%
	3PT%	0-1	0.0%
	FT%	11-17	64.7%
:OT	FG%	1-8	12.5%
	3PT%	1-7	14.3%
	FT%	1-2	50%
GM	FG%	31-64	48.4%
	3PT%	7-28	25.0%
	FT%	17-25	68.0%

Lead Changes Times Tied

owa -	- 83	Re	cord: 3-	1													
			FG	3P	FT	Re	bou	nds	Fo	uls	TP	AS	то	ст	Blo	cks	+/-
NO.	Name	Min	M-A	M-A	M-A	OR	DR	TOT	PF	FD	11-	АЗ	10	31	BS	BA	+/-
14	McKenna Warnock F	37:21	4-6	1-3	3-3	1	7	8	4	3	12	2	1	1	0	0	-3
25	Monika Czinano C	31:44	8-11	0-0	2-4	0	3	3	1	3	18	2	0	1	0	1	-6
20	Kate Martin G	23:33	2-5	0-1	0-0	1	5	6	5	0	4	6	2	1	0	0	0
22	Caitlin Clark G	35:43	6-17	2-7	13-16	0	10	10	1	9	27	7	3	1	0	1	14
24	Gabbie Marshall G	21:39	2-6	1-4	0-0	0	0	0	3	0	5	1	0	0	0	0	-18
1	Molly Davis	22:43	2-4	1-3	4-4	1	0	1	1	4	9	0	3	1	0	0	1
3	Sydney Affolter	09:18	0-2	0-1	0-0	0	1	1	3	0	0	0	0	0	0	0	0
44	Addison O'Grady	05:09	1-1	0-0	0-0	0	0	0	0	0	2	0	1	0	0	0	3
45	Hannah Stuelke	12:50	2-3	1-1	1-1	0	5	5	2	2	6	1	3	1	0	0	4
Tean	n					1	1	2			0		0				
Tota	ls		27-55	6-20	23-28	4	32	36	20	21	83	19	13	6	0	2	-1

Technical Fouls::NONE

Shooting By Period FG% 6-16 37.5% 3PT% 0-5 0.0% FT% 9-11 81.8% 0.0% 81.8% nd FG% 3PT% FT% 8-15 3-8 7-7 53.3% 37.5% 100% rd FG% 3PT% FT% 8-14 2-5 3-6 57.1% 40.0% 50% FT% 3-6 4th FG% 5-10 3PT% 1-2 FT% 4-4 GM FG% 27-55 3PT% 6-20 FT% 23-28

ng By Pe	riod
10-19	52.6%
1-7	14.3%
2-2	100%
9-16	56.3%
3-6	50.0%
1-2	50%
5-12	41.7%
2-7	28.6%
2-2	100%
6-9	66.7%
0-1	0.0%
11-17	64.7%
1-8	12.5%

Kans	as St 84		Re	cord: 3	-0																	
	FG 3P			3P	FT Rebounds Fouls					TD	AS TO	то.		Blocks		+/-	Shooting By Period			riod		
NO	. Name		Min	M-A	M-A	M-A	OR	DR	TOT	PF	FD	IP	AS	10	31	BS	BA	+/-	15	FG%	8-18	44.49
41	Taylor Lauterbach	С	16:39	0-2	0-0	0-0	1	5	6	1	1	0	0	0	0	1	0	-15		3PT%	3-9	33.39
3	Jaelyn Glenn	G	36:37	3-11	2-8	0-0	2	2	4	3	0	8	4	2	3	0	0	4		FT%	0-0	09
4	Serena Sundell	G	38:09	9-19	1-7	5-7	2	4	6	2	4	24	5	2	2	1	0	5	2 ⁿ	d FG%	8-21	38.19
12	Gabby Gregory	G	37:24	6-14	0-6	12-14	2	2	4	2	13	24	1	4	0	0	0	0		3PT%	4-13	30.89
14	Rebekah Dallinger	G	13:34	0-3	0-3	0-0	0	1	1	1	0	0	3	0	0	0	0	5		FT%	4-4	1009
1	Sarah Shematsi		19:50	6-10	6-10	0-0	0	2	2	4	1	18	1	1	2	0	0	19	310	FG%	6-16	37.59
5	Brylee Glenn		21:19	1-3	1-1	0-0	0	5	5	4	1	3	3	0	1	0	0	-9	ľ	3PT%	3-9	33.39
24	Emilee Ebert		12:23	2-4	1-1	0-0	1	1	2	2	0	5	0	0	0	0	0	1		FT%	5-6	83.39
15	Heavenly Greer		00:40	0-1	0-0	0-0	0	0	0	1	0	0	0	1	0	0	0	-2	∆ti	FG%	6-13	46.29
21	Eliza Maupin		03:25	1-1	0-0	0-0	0	1	1	1	0	2	1	0	1	0	0	-3	1	3PT%	1-5	20.09
Tea	m						0	3	3			0		0						FT%	8-11	72.79
Tota	als			28-68	11-36	17-21	8	26	34	21	20	84	18	10	9	2	0	1	GI	/IFG%	28-68	41.29
					•	•	_						Te	echr	ical	Fou	ls::N	ONE	L	3PT%	11-36	30.69

nical	Fouls::NONE	ı
		L

• /	1st FG%	8-18	44.4%
15	3PT	% 3-9	33.3%
4	FT%	0-0	0%
5	2 nd FG%	8-21	38.1%
0	3PT	% 4-13	30.8%
5	FT%	4-4	100%
19	3rd FG%	6-16	37.5%
-9	3PT	% 3-9	33.3%
1	FT%	5-6	83.3%
-2	4th FG%	6-13	46.2%
-3	3PT	% 1-5	20.0%
	FT%	8-11	72.7%
1	GM FG%	28-68	41.2%
NE	3PT	% 11-36	30.6%
	FT%	17-21	81.0%
	De	ad Ball Reb	ounds: 3, 0

	IOWA	DRAKE				
Biggest lead	6 (1 ^{st OT} 0:04)	9 (2 nd 4:57)				
Best Scoring Run	8(1st 0:29)	8(2 nd 5:57)				
Lead Changes	7					
Times Tied	7					
Time with Lead	20:06	21:11				

IOWA	DRAKE
21	9
48	48
12	8
4	4
11	8
	21 48

31-64 7-28 17-25 8 40 48 23 19 86 13 23 5 9 1 -6

Period by Period Scoring											
	1st	2nd	3rd	4th	OT1	TOT					
IOWA	22	19	21	20	10	92					
DRAKE	23	22	14	23	4	86					

	lowa	KState	
B:			Points from
	12 (2 nd 3:53)		Turnovers
Best Scoring Run	11(2 nd 3:53)	10(2 nd 2:01)	Paint
Lead Changes			Second Cha
Times Tied	-	,	Fast Breaks
Time with Lead	33:43	01:51	Bench

Points from	Iowa	KState	Period by Period Scoring									
Turnovers	5	22		1st	2nd	3rd	4th	TO				
Paint	36	26		21	26	21	15	83				
Second Chance	0	7	iowa									
Fast Breaks	13	12	KState	19	04	20	21	84				
Bench	17	28	Kotate		24							



NO. Name

42 Maggie Bair
43 Grace Berg
10 Katie Dinnebier

10 Katie Dinnebier
11 Megan Meyer
34 Sarah Beth Gueldne
3 Taylor McAulay
14 Anna Miller
32 Courtney Becker
30 Taedyn Gray
12 Ashley Ilams



@IOWAWBB

BOX SCORES (GAMES 5-8)



Official Basketball Box Score - Final **Belmont at lowa** 11/20/22 Carver-Hawkeye Arena , lowa City 2022-23 Women's Basketball

Officials: Cameron Inouye, Angie Enlund, Jamie Broderick

NC44

Official Basketball Box Score - Fina Iowa at Oregon St. 11/25/22 Chiles Center, Portland, ORE 2022-23 Women's Basketball

MCZZ
D.1

Belm	ont - 62		Re	cord: 1-	3														
				FG	3P	FT	Re	bou	ınds	Fo	uls	TP	40	то	СТ	Blo	cks	. 1	S
NO.	Name		Min	M-A	M-A	M-A	OR	DR	TOT	PF	FD	IP	AS	10	31	BS	BA	+/-	1st F
3	Madison Bartley	F	21:04	4-8	0-1	3-3	0	4	4	3	3	11	1	1	0	0	0	1	3
0	Tuti Jones	G	33:19	3-10	1-5	2-2	3	3	6	3	1	9	2	0	1	0	1	-4	F
5	Sydni Harvey	G	21:50	4-7	3-6	0-0	1	2	3	5	0	11	1	1	0	1	0	5	2 nd F
11	Destinee Wells	G	34:15	4-17	0-4	1-2	0	6	6	2	1	9	5	2	0	0	0	-8	3
23	Nikki Baird	G	26:46	5-6	3-4	0-0	0	4	4	4	1	13	3	1	1	0	0	-11	F
10	Blair Schoenwald		15:33	0-3	0-3	0-0	0	4	4	0	0	0	0	0	0	0	0	-17	3rd F
22	Tessa Miller		24:47	1-3	0-0	2-4	3	2	5	3	2	4	2	0	0	0	0	-8	П з
12	Kilyn McGuff		11:20	2-3	1-2	0-0	0	1	1	1	0	5	0	1	0	0	0	-4	F
14	Kendal Cheesman		06:22	0-4	0-3	0-0	0	0	0	0	1	0	0	0	0	1	0	-5	4th F
24	Kate Hollifield		04:44	0-1	0-1	0-0	0	0	0	0	0	0	0	0	0	0	0	-4] 3
Tear	n		•				1	0	1			0		0					ll ř
Tota	ils			23-62	8-29	8-11	8	26	34	21	9	62	14	6	2	2	1	-11	GM F

Technical Fouls::NONE

Shooti	ng By Pe	eriod	
1 st FG%	8-16	50.0%	
3PT%	2-6	33.3%	
FT%	0-0	0%	
2 nd FG%	3-19	15.8%	
3PT%	1-13	7.7%	
FT%	0-0	0%	
3rd FG%	7-14	50.0%	
3PT%	2-5	40.0%	
FT%	5-7	71.4%	
4th FG%	5-13	38.5%	
3PT%	3-5	60.0%	
FT%	3-4	75%	

FT% 3-4 #FG% 23-62 3PT% 8-29 FT% 8-11

lowa -	- 73	Re	cord: 5-1	1																	
			FG	3P	FT	Re	bou	nds	Fo	uls	ΤP	40	то	ОТ.	Blo	cks	+/-		Shootir	g By Pe	riod
NO.	Name	Min	M-A	M-A	M-A	OR	DR	TOT	PF	FD	IP	AS	10	51	BS	BA	+/-	1 st	FG%	7-16	43.8%
14	McKenna Warnock F	34:14	5-9	2-4	0-0	0	2	2	2	2	12	1	2	0	0	0	20		3PT%	3-8	37.5%
25	Monika Czinano C	33:43	7-11	0-0	3-3	0	7	7	3	2	17	2	4	0	0	1	10	- 1	FT%	2-2	100%
20	Kate Martin G	33:57	2-5	0-1	0-0	3	3	6	2	0	4	4	1	1	0	1	19	2 nd	FG%	11-18	61.1%
22	Caitlin Clark G	35:23	12-23	2-8	2-3	0	9	9	3	3	28	8	0	0	2	0	19		3PT%	2-5	40.0%
24	Gabbie Marshall G	34:06	3-7	1-3	0-0	0	2	2	2	4	7	1	1	4	1	0	13	1	FT%	1-1	100%
1	Molly Davis	12:34	1-2	1-2	0-0	0	1	1	2	1	3	1	1	0	2	0	-7	3rd	FG%	5-16	31.3%
44	Addison O'Grady	06:17	1-2	0-0	0-0	1	1	2	0	0	2	0	0	1	0	1	4	Γ.	3PT%	0-3	0.0%
3	Sydney Affolter	04:00	0-2	0-1	0-0	1	1	2	0	0	0	1	0	0	0	0	-2		FT%	0-0	0%
45	Hannah Stuelke	05:46	0-3	0-0	0-0	0	0	0	0	1	0	0	0	0	0	1	-6	4th	FG%	8-14	57.1%
Tear	n					0	4	4			0		0						3PT%	1-3	33.3%
Tota	ls		31-64	6-19	5-6	5	30	35	14	13	73	18	9	6	5	4	14		FT%	2-3	66.7%
												T	echr	nical	Fou	ls::N	ONE		FG% 3PT%	31-64 6-19	48.4% 31.6%

5-6

lowa	- 73		Re						
				FG	3P	FT	Re	bοι	ınds
NO.	Name		Min	M-A	M-A	M-A	OR	DR	TOT
14	McKenna Warnock	F	29:26	1-5	1-4	3-4	2	6	8
25	Monika Czinano	С	29:20	4-7	0-0	1-2	1	9	10
20	Kate Martin	G	31:43	2-6	1-3	1-2	2	3	5
22	Caitlin Clark	G	30:46	10-18	3-7	10-11	0	3	3
24	Gabbie Marshall	G	18:55	2-5	1-4	0-0	n	1	- 1

24 Gabbie Marshall
44 Addison O'Grady
1 Molly Davis
3 Sydney Affolter
2 Taylor McCabe
45 Hannah Stuelke 0-0 0-0 0-0 0-0 0-0 3-4 2-5 0-1 3-5 0-3 0-2 2-5 1-4 0-0 1-2 0-2 0-1 0-1 09:49 24:05 09:21 05:10 11:25 2 3 5 0 0 0 24-57 7-24 18-23 10 32 42 9 21 73 11 6 4 1 2 11

	Dead 8	Ball Reb	ounds: 2, 0																			
				Oreg	on St 59		Re	cord: 4-														
S	hootir	ng By P	eriod					FG	3P	FT	Re	eboι	ınds	Fo	uls	ТР	AS	то	ст	Blo	cks	
1st F	G%	5-14	35.7%	NO.	Name		Min	M-A	M-A	M-A	OR	DR	TOT	PF	FD	11-	AS	10	31	BS	BA	Ι.
31	PT%	1-6	16.7%	12	Jelena Mitrovic	С	30:25	2-8	1-1	0-0	3	11	14	3	1	5	2	3	0	2	0	Γ
F	Т%	7-8	87.5%	0	Shalexxus Aaron	G	30:48	6-8	3-4	2-2	2	-1	3	0	2	17	0	0	0	0	0	-
2 nd F	G%	5-15	33.3%	1	Bendu Yeaney	G	31:34	4-16	0-4	1-1	0	2	2	2	2	9	2	3	1	0	1	
-	PT%	0-5	0.0%	11	AJ Marotte	G	21:42	1-4	0-1	0-0	2	3	5	0	0	2	0	2	0	0	0	-
	гі% Т%	4-5	80%	22	Talia von Oelhoffen	G	36:59	7-16	2-4	6-7	0	6	6	3	5	22	3	1	1	2	3	-
3rd F		9-17	52.9%	4	Noelle Mannen		30:59	0-5	0-3	0-0	0	1	1	2	4	0	1	0	3	0	1	
-				15	Raegan Beers		16:22	2-5	0-0	0-0	1	1	2	3	0	4	1	4	0	0	0	
	PT%	4-7	57.1%	2	Lily Hansford		01:11	0-0	0-0	0-0	0	0	0	0	0	0	0	0	0	0	0	
	T%	1-2	50%	Tea	m						1	3	4	Ė		0		1				_
4 th F		5-11	45.5%	Tota				22-62	6-17	0.10	9	28	37	13	14	_	9	14	5	4	5	Г
31	PT%	2-6	33.3%	100	113			22-02	0-17	3-10	9	20	37	10	17	33	-		-	-	-	_
F	T%	6-8	75%														Т	echi	nical	Fou	ıls::N	C
GM F	G%	24-57	42.1%																			
31	PT%	7-24	29.2%																			
F	T%	18-23	78.3%																			

5 -

_			
/-		ng By Pe	eriod
	1st FG%	6-16	37.5%
7	3PT%	3-6	50.0%
3	FT%	1-1	100%
9	2 nd FG%	8-20	40.0%
4	3PT%	3-5	60.0%
5	FT%	2-2	100%
5	3rd FG%	4-15	26.7%
2	3PT%	0-4	0.0%
5	FT%	1-1	100%
	4th FG%	4-11	36.4%
4	3PT%	0-2	0.0%
ΝE	FT%	5-6	83.3%
	GM FG%	22-62	35.5%
	3PT%	6-17	35.3%
	FT%	9-10	90.0%

Dead Ball Rebounds: 1, 0

	BEL	IOW	
Biggest lead	5 (1st 7:12)	13 (4 th 0:39)	
Best Scoring Run	6(1 st 7:12)	8(3 rd 0:41)	
Lead Changes		4	
Times Tied		7	
Time with Lead	06:46	28:33	

Points from	BEL	IOW	_ renou by renou occining											
Turnovers	5	9		1st	2nd	3rd	4th	TOT						
Paint	18	22	BEL		-		- 1							
Second Chance	6	9	BEL	18	/	21	16	62						
Fast Breaks	4	13	IOW	40		00	40	70						
Bench	9	14	IOW	10	14	23	10	13						

	lowa	OSU
Biggest lead	17 (4 th 0:35)	0 (1 st 10:00)
Best Scoring Run	9(1 st 6:51)	6(1 st 5:35)
Lead Changes	()
Times Tied		5
Time with Lead	37:19	00:00

	Points from	lowa	OSU	lſ	Perio	d b	y Pe	riod	Scc	ring
(00	Turnovers	12	8	li		1st	2nd	3rd	4th	TOT
35)	Paint	32	24	li	lowa	10	0.5	40	40	73
	Second Chance	5	6		iowa	19	25	10	19	/3
	Fast Breaks	12	0	li	osu	16	21	9	13	59
)	Bench	5	4	l	030	10	21	9	13	39



Official Basketball Box Score - Finst UConn at lowa 11/27/22 Moda Center, Portland, Ore. 2022-23 Women's Basketball

Official Basketball Box Score - F NC State at Iowa 12/01/22 Carver-Hawkeye Arena , Iov 2022-23 Women's Basketball

Game Time: 7:30 PM Game Duration: 1:55 Attendance: 8 250

6-16 37.5% 0-2 0.0% 1-2 50% 10-14 71.4% 4-6 66.7% 2-2 100%

Officials: Lisa Jones, Kyle Bacon, Tiffany Bird

NC44

NC State - 94

UCon	n - 86		Rec	cord: 5-0)														
				FG	3P	FT	Re	bou	nds	Fo	uls	ΤP	40	то	ОТ.	Blo	cks		ıſ
NO.	Name		Min	M-A	M-A	M-A	OR	DR	TOT	PF	FD	IP	AS	10	31	BS	BA	+/-	П
3	Aaliyah Edwards	F	34:39	10-16	0-0	0-0	2	11	13	2	4	20	6	2	1	1	0	4	П
10	Nika Muhl	G	40:00	1-3	0-1	0-0	0	3	3	2	0	2	13	6	1	0	0	7	П
11	Lou Lopez Senechal	G	32:00	5-12	1-3	0-0	1	4	5	2	0	11	1	2	0	1	1	6	П
35	Azzi Fudd	G	40:00	10-19	4-10	0-0	0	3	3	1	1	24	4	0	0	0	0	7	П
44	Aubrey Griffin	G	22:35	5-6	0-0	0-2	3	3	6	3	2	10	3	2	2	1	0	-11	П
33	Caroline Ducharme		23:47	5-11	3-6	2-4	2	3	5	1	3	15	3	1	3	2	0	13	П
34	Ayanna Patterson		06:59	2-2	0-0	0-0	1	2	3	2	0	4	0	0	0	0	0	9	П
Tear	n					•	2	4	6			0		1					ı
T-4-	-			20.00	0.00	0.0	4.4	20	44	40	10	20	20	4.4	7	-	-	7	ı

38-69 8-20 2-6 11 33 44 13 10 86 30 14 7 5 1 7 Technical Fouls::NONE

	Shooti	ng By Po	eriod
1 st	FG%	10-21	47.6%
	3PT%	0-4	0.0%
	FT%	0-0	0%
2 nd	FG%	7-17	41.2%
	3PT%	1-6	16.7%
	FT%	0-0	0%
3 rd	FG%	12-14	85.7%
	3PT%	2-2	100.0%
	FT%	0-2	0%
4 th	FG%	9-17	52.9%
	3PT%	5-8	62.5%
	FT%	2-4	50%
GM	FG%	38-69	55.1%
	3PT%	8-20	40.0%
	FT%	2-6	33.3%

				FG	3P	FT	Re	bou	nds	Fo	uls	TP	۸.	то	ет	Blo	cks	+/-
NO.	Name		Min	M-A	M-A	M-A	OR	DR	TOT	PF	FD	11-	AS	10	31	BS	BA	+/-
5	Jada Boyd	F	27:14	6-12	0-1	0-0	3	3	6	3	2	12	1	0	2	0	0	9
41	Camille Hobby	C	24:32	4-7	0-0	2-4	1	5	6	3	4	10	2	2	2	1	0	14
3	Diamond Johnson	G	37:46	8-12	2-3	4-6	1	8	9	1	5	22	4	4	1	0	0	13
11	Jakia Brown-Turner	G	31:24	6-13	1-2	4-4	0	3	3	2	3	17	0	0	1	1	0	11
21	Madison Hayes	G	15:21	0-2	0-1	2-2	1	0	1	2	1	2	3	0	0	0	0	2
1	River Baldwin		15:21	2-4	0-0	0-0	1	2	3	4	0	4	0	3	1	0	1	1
10	Aziaha James		04:09	0-2	0-1	0-0	0	1	1	1	0	0	0	0	0	0	0	-2
22	Saniya Rivers		29:13	9-11	3-4	1-2	0	2	2	2	1	22	5	2	4	0	0	13
2	Mimi Collins		12:46	1-2	1-1	2-2	0	0	0	3	1	5	0	0	0	0	0	4
23	Jessica Timmons		02:14	0-0	0-0	0-0	0	0	0	0	0	0	0	0	0	0	0	0
Tear	n						0	3	3			0		0				
Tota	ls			36-65	7-13	15-20	7	27	34	21	17	94	15	11	11	2	1	13
													Te	chn	ical	Foul	s::N	ON

Record: 7-1

Record: 5-3

FT% 2-2
3rd FG% 9-17
3PT% 1-2
FT% 5-8
4th FG% 11-18
3PT% 2-3
FT% 7-8
GM FG% 36-65
3PT% 7-13
FT% 15-20
Dead Ball Rebo 52.9% 50.0% 62.5% 61.1% 66.7% 87.5% 55.4% 53.8% 75.0% unds: 4, 0

1st FG% 3PT% FT% 2nd FG% 3PT% 4-6 FT% 2-2

Iowa - 79	Re	core
NO. Name	Min	F

				FG	3P	FT	Re	bou	nds	Fo	uls					Blo	cks	Π.
NO.	Name		Min	M-A	M-A	M-A	OR	DR	тот	PF	FD	TP	AS	то	ST	BS	ВА	+/-
14	McKenna Warnock	F	32:14	4-14	3-11	3-4	0	4	4	4	3	14	2	2	1	0	2	-7
25	Monika Czinano	С	35:56	3-7	0-0	2-2	3	4	7	2	2	8	1	1	1	0	1	-8
20	Kate Martin	G	33:59	7-10	6-6	0-0	0	2	2	0	1	20	2	3	2	0	0	-5
22	Caitlin Clark	G	40:00	9-24	2-11	5-7	0	7	7	2	5	25	6	3	2	1	0	-7
24	Gabbie Marshall	G	37:21	4-9	2-6	0-0	0	2	2	0	1	10	2	0	3	0	1	-6
1	Molly Davis		06:01	0-0	0-0	0-0	1	0	1	0	0	0	1	0	0	0	0	-2
3	Sydney Affolter		02:39	0-1	0-1	0-0	0	0	0	1	0	0	0	0	0	0	1	-1
44	Addison O'Grady		04:04	0-0	0-0	0-0	0	0	0	0	1	0	0	0	0	0	0	1
45	Hannah Stuelke		07:46	1-2	0-1	0-0	1	1	2	1	0	2	1	1	0	0	0	0
Tean	n						1	2	3			0		1				
Tota	ls			28-67	13-36	10-13	6	22	28	10	13	79	15	11	9	1	5	-7

57.9% 44.4% 100% 2nd FG%
3PT%
FT%
3rd FG%
3PT%
FT%
4th FG%
3PT%
FT%
GM FG%
3PT%
FT% 11-19 4-9 1-1 5-19 4-11 2-2 7-16 3-8 5-6 28-67 13-36 10-13 26.3% 36.4% 100% 43.8% 37.5% 83.3% 41.8% 36.1% 76.9%

5-13 2-8 2-4 FG% 3PT% FT%

25.0% 50%

			FG	3P	FT	Re	bou	ınds	Fo	uls	тп	AS	то	ет	Blo	cks	+/-	Г	Sh
NO.	Name	Min	M-A	M-A	M-A	OR	DR	TOT	PF	FD	11-	AS	10	31	BS	ВА	+/-	1	1 st FG
14	McKenna Warnock F	31:26	3-9	2-5	7-8	2	5	7	4	5	15	2	1	2	0	1	-7	ı	3P
25	Monika Czinano C	35:15	2-4	0-0	1-2	2	7	9	3	4	5	0	4	1	0	1	-5	ı	FT
20	Kate Martin G	28:35	2-5	1-2	2-2	0	0	0	1	1	7	1	1	0	0	0	-5	2	nd FG
22	Caitlin Clark G	38:51	16-28	5-13	8-8	0	6	6	3	6	45	4	4	1	0	0	-9	ı	3P
24	Gabbie Marshall G	29:29	0-5	0-3	0-0	0	1	1	3	1	0	1	1	4	0	0	-9	ı	FT
3	Sydney Affolter	06:44	0-0	0-0	0-0	0	1	1	0	0	0	0	1	0	1	0	-2		rd FG
1	Molly Davis	14:52	0-2	0-1	0-0	0	0	0	1	0	0	2	0	1	0	0	-11	ľ	3P
44	Addison O'Grady	04:57	1-1	0-0	0-2	0	0	0	0	1	2	0	1	0	0	0	-6	ı	FT
45	Hannah Stuelke	08:22	3-4	0-1	1-2	0	0	0	1	3	7	0	3	0	0	0	-8	ı,	th FG
2	Taylor McCabe	01:29	0-1	0-1	0-0	0	0	0	1	0	0	0	0	0	0	0	-3	Г	3P
Tear	n					3	3	6			0		0					ı	FT.
Tota	ls		27-59	8-26	19-24	7	23	30	17	21	81	10	16	9	1	2	-13	1	GM FG
_						_			•			- 7.			F		ONE	ľ	30.

7	3PT%	1-6	16.7%
5	FT%	2-4	50%
5	2 nd FG%	7-13	53.8%
9	3PT%	1-5	20.0%
9	FT%	3-4	75%
2	3rd FG%	4-12	33.3%
11	3PT%	1-5	20.0%
6	FT%	9-10	90%
8	4th FG%	9-17	52.9%
3	3PT%	5-10	50.0%
		5-6	83.3%
13	GM FG%	27-59	45.8%
ΝE	3PT%	8-26	30.8%

FT% 19-24 79.2% Dead Ball Rebounds: 3, 0

	UConn	lowa	
Biggest lead	10 (4 th 1:37)	11 (3 rd 6:30)	
Best Scoring Run	13(4 th 3:42)	9(4 th 7:14)	
Lead Changes		7	
Times Tied	- (ò	
Time with Lead	17:31	19:38	

oints from	UConn	lowa	Period	i by	Peri	iod S	cor	ing
urnovers	12	21		1st	2nd	3rd	4th	TOT
Paint	30	22		•	45		٥.	86
Second Chance	15	5	UConn	20	15	26	25	86
ast Breaks	7	16	Iowa		07	40	00	79
Bench	19	2	Iowa	14	21	16	22	79

	NCSU	IOWA
Biggest lead	15 (4 th 0:32)	8 (1st 5:42)
Best Scoring Run	7(2 nd 7:10)	7(1st 5:42)
Lead Changes	5	i
Times Tied	3	!
Time with Lead	25:35	12:36

oints from	NCSU	IOWA	Perio	d by	Per	iod	Sco	ring
urnovers	17	12		1st	2nd	3rd	4th	TO
aint	46	28	NCSU					
Second Chance	10	6	NCSU	13	26	24	31	94
ast Breaks	18	15	IOWA	47	40	40	00	04
Bench	31	9	IOWA	17	10	10	20	01



@IOWAWBB

BOX SCORES (GAMES 9-12)



lal Basketball Box Score - I lowa at Wisconsin

Officials: Tiara Cruse, Julie Krommenhoek, Xiomara Cruz-joh

NC44

Official Basketball Box Score - Final Iowa St. at Iowa 12/07/22 Carver-Hawkeye Arena , Iowa City 2022-23 Women's Basketball

Officials: Jesse Dickerson, Roy Gulbeyan, Nkesha Thompson

owa	- 102	Re	cord: 6	-3 (1-0)														
			FG	3P	FT			nds			TP	ΔS	то	ST		cks	+/-	Sho
NO.	Name	Min	M-A	M-A	M-A	OR	DR	TOT	PF	FD		~~		٠.	BS	BA	•	1 st FG
14	McKenna Warnock F	30:58	4-9	3-5	2-2	1	1	2	2	2	13	3	3	0	0	1	18	3PT
25	Monika Czinano C	25:21	9-10	0-0	0-1	1	7	8	4	2	18	1	0	1	0	0	14	FT?
20	Kate Martin G	21:01	1-4	1-3	0-0	1	1	2	2	0	3	4	1	2	1	1	23	2 nd FG
22	Caitlin Clark G	29:46	8-14	2-5	4-4	0	10	10	1	7	22	10	5	2	2	0	31	3P1
24	Gabbie Marshall G	24:05	2-5	0-2	3-4	0	0	0	1	2	7	1	2	1	0	0	7	FT?
1	Molly Davis	22:59	5-5	3-3	0-0	0	1	1	4	1	13	1	1	0	0	0	18	ard FG
3	Sydney Affolter	13:05	1-2	0-1	1-1	2	1	3	0	1	3	2	2	1	0	0	6	3P1
44	Addison O'Grady	02:08	0-0	0-0	0-0	0	0	0	0	0	0	0	0	0	0	0	2	FT°
45	Hannah Stuelke	12:19	4-5	0-0	2-4	2	2	4	4	2	10	1	1	0	0	0	19	4th FG
40	Sharon Goodman	04:51	2-3	0-0	0-0	0	0	0	0	1	4	0	0	0	0	1	6	3P1
2	Taylor McCabe	05:20	2-4	2-3	0-0	0	0	0	1	0	6	0	0	1	0	0	6	FT°
13	Shateah Wetering	04:23	1-1	1-1	0-0	0	0	0	0	0	3	0	1	0	0	0	3	GM FG
34	AJ Ediger	03:44	0-0	0-0	0-0	0	1	1	0	0	0	1	0	1	0	0	2	3P1
Tear	n					3	1	4			0		0		•			FT°
Tota	lo.		20.62	10.00	12.16	10	2E	25	10	10	102	24	16	0	2	2	21	ننا ا

_				
./-		Shooti	ng By Pe	eriod
	1 st	FG%	10-17	58.8%
8		зрт%	5-11	45.5%
4		FT%	0-0	0%
3	2 nd	FG%	11-14	78.6%
1		3PT%	1-2	50.0%
1		FT%	9-11	81.8%
8	3 rd	FG%	8-16	50.0%
5		зрт%	0-3	0.0%
		FT%	2-3	66.7%
9	4 th	FG%	10-15	66.7%
		3PT%	6-7	85.7%
1		FT%	1-2	50%
3	GM	FG%	39-62	62.9%
2		3PT%	12-23	52.2%
		FT%	12-16	75.0%
1		Dead	Ball Rebo	unds: 3, 1

Iowa	St 57		Red	cord: 6-2	2																
				FG	3P	FT	Re	bou	nds	Fo	uls	TP	AS	τ0	СТ	Blo	cks	+/-	Shoot	ing By Pe	eriod
NO.	Name		Min	M-A	M-A	M-A	OR	DR	TOT	PF	FD	IP	AS	10	31	BS	ВА	+/-	1 st FG%	4-18	22.2%
10	Stephanie Soares	F	30:54	4-9	2-5	0-6	4	7	11	4	4	10	0	5	1	4	0	-12	3PT%	2-9	22.2%
3	Denae Fritz	G	27:49	2-7	0-3	3-5	1	1	2	1	4	7	0	1	1	0	0	0	FT%	1-1	100%
11	Emily Ryan	G	40:00	5-13	4-6	1-1	0	5	5	0	3	15	3	2	1	1	0	-13	2 nd FG%	6-12	50.0%
21	Lexi Donarski	G	40:00	4-9	0-2	2-2	0	1	1	2	2	10	4	1	0	0	1	-13	3PT%	3-6	50.0%
24	Ashley Joens	G	38:38	5-13	3-8	2-2	0	7	7	1	4	15	2	3	3	0	1	-11	FT%	2-4	50%
31	Morgan Kane		06:13	0-1	0-0	0-0	0	2	2	3	0	0	0	0	0	0	1	-8	3rd FG%	4-12	33.3%
13	Maggie Espenmiller- McGraw		10:57	0-0	0-0	0-0	0	1	1	1	0	0	0	1	0	0	0	-9	3PT%	0-5	0.0%
1	Nyamer Diew		02:36	0-2	0-2	0-0	0	1	1	0	0	0	0	0	0	0	0	-6	FT%	0-6	0%
25	Beatriz Jordao		02:53	0-1	0-1	0-0	0	0	0	1	0	0	0	0	0	0	0	7	4th FG%	6-13	46.2%
Tear	n						2	2	4			0		2					3PT%	4-7	57.1%
Tota	ls			20-55	9-27	8-16	7	27	34	13	17	57	9	15	6	5	3	-13	FT%	5-5	100%
													Т	echr	nical	Fou	ls::N	ONE	GM FG% 3PT%	20-55 9-27	36.4% 33.3%
																			FT%	8-16	50.0%

0.0% 50% 29.4% 33.3% 0% 58.8% 71.4% 100% 66.7% 100% 42.6% 45.0% 90.0%

Nisco	onsin - 71		Re	cord:	3-7 (0-1)														
				FG	3P	FT	Re	bou	nds	Fo	uls	ΤP	40	то	ST	В	locks	+/-	IГ
NO.	Name		Min	M-A	M-A	M-A	OR	DR	TOT	PF	FD	IP	AS	10	31	BS	BA	+/-	Ш
25	Serah William	s	F 21:46	5-10	0-0	5-6	0	3	3	2	6	15	0	3	2	1	- 1	5	Ш
3	Brooke Schra	mek (G 22:55	1-4	1-2	4-4	0	1	1	5	2	7	2	3	2	1	0	-27	Н
5	Julie Pospisilo	ova (G 35:29	1-13	3 0-6	4-4	1	0	1	3	4	6	1	3	1	1	0	-33	1 2
11	Maty Wilke	(G 25:29	5-8	3-4	0-0	2	2	4	2	0	13	3	0	2	0	0	-6	Н
12	Avery LaBarb	era (G 35:16	1-8	0-3	4-4	0	5	5	1	3	6	1	1	0	0	0	-28	Н
30	Sydney Hillian	d	23:20	5-8	0-0	1-1	2	1	3	2	2	11	2	5	0	0	2	-14	Ш
14	Krystyna Eller	w	08:36	1-1	1-1	0-0	0	0	0	0	0	3	0	0	0	0	0	-11	Ιľ
15	Sania Copela	nd	01:34	0-0	0-0	0-0	0	0	0	0	0	0	0	0	0	0	0	-5	Н
4	Lily Krahn		13:05	2-2	2-2	2-2	0	0	0	1	1	8	0	0	0	0	0	-13	1
13	Ronnie Porter		07:38	0-0	0-0	2-2	0	0	0	2	1	2	0	1	0	0	0	-19	H
22	Tessa Towers	s	02:37	0-0	0-0	0-0	0	0	0	0	0	0	0	1	0	0	0	-1	Н
2	Savannah Wh	nite	02:15	0-0	0-0	0-0	0	0	0	0	0	0	0	0	0	0	0	-3	Ц
Tear	n						0	2	2			0		1					Ιľ
Tota	ls			21-5	4 7-18	22-23	5	14	19	18	19	71	9	18	7	3	3	-31	Ш
													Т	echr	nical	Fo	uls::N	IONE	•
		IOWA	UW	╗.						_									
Dian	est lead		-		Points 1	from	10	OWA			Pe	riod	by l	Perio	od S	cor	ing		
		33 (4 th 1:05)	, .	-	Turnov	ers		28	18	3		-	Ist 2	nd 3	rd 4	th	TOT		
Best	Scoring Run	12(2 nd 6:04)	7(3 rd 8:	19)	Paint			52	28	3			or .				400		
Leac	Changes	2	!		Second	Chan	ce	16	11		IOV	VA.	25	32	18 2	27	102		
- :				_				40			-	-+	_	_	_	_	_		

Fast Breaks Bench

UW 20 14 21 16 71

Shooti	ng By Pe	eriod
1st FG%	7-16	43.8%
3PT%	2-5	40.0%
FT%	4-4	100%
2 nd FG%	2-12	16.7%
3PT%	2-6	33.3%
FT%	8-8	100%
3rd FG%	8-16	50.0%
3PT%	0-2	0.0%
FT%	5-5	100%
4th FG%	4-10	40.0%
3PT%	3-5	60.0%
FT%	5-6	83.3%
GM FG%	21-54	38.9%
3PT%	7-18	38.9%
FT%	22-23	95.7%

Iowa	- 70		Rec	cord: 7-	3															
				FG	3P	FT	Re	ebou	ınds	Fo	uls	TD	40	то	ОТ.	Blo	cks	+/-	Shooti	ing By Per
NO.	Name		Min	M-A	M-A	M-A	OR	DR	TOT	PF	FD	IP	AS	10	31	BS	BA	+/-	1st FG%	5-18
14	McKenna Warnock	F	30:18	3-8	1-4	2-2	2	4	6	4	2	9	2	1	1	1	0	18	3PT%	0-4
25	Monika Czinano	С	28:08	6-14	0-0	6-6	2	8	10	3	7	18	1	0	0	0	2	5	FT%	1-2
20	Kate Martin	G	36:13	5-8	3-4	0-0	1	4	5	2	0	13	2	0	0	1	0	19	2 nd FG%	5-17
22	Caitlin Clark	G	38:40	7-20	4-9	1-2	1	7	8	2	3	19	8	5	5	0	1	13	3PT%	2-6
24	Gabbie Marshall	G	25:52	1-2	1-2	0-0	0	3	3	1	0	3	0	0	0	0	0	2	FT%	0-0
1	Molly Davis		21:42	1-2	0-1	0-0	0	2	2	2	1	2	4	1	0	0	1	9	3rd FG%	10-17
44	Addison O'Grady		11:52	3-6	0-0	0-0	2	2	4	1	0	6	1	1	0	1	1	8	3PT%	5-7
45	Hannah Stuelke		04:55	0-1	0-0	0-0	0	1	1	1	0	0	0	1	1	0	0	-3	FT%	2-2
3	Sydney Affolter		02:20	0-0	0-0	0-0	0	0	0	1	0	0	0	0	0	0	0	-6	4th FG%	6-9
Tear	n		-	-		•	0	1	-1			0		1		•			3PT%	2-3
Tota	ls			26-61	9-20	9-10	8	32	40	17	13	70	18	10	7	3	5	13	FT%	6-6
													Т	echn	ical	Fou	ls::N	ONE	GM FG%	26-61
																			3PT%	9-20

	ISU	IOW
Biggest lead	7 (3 rd 8:43)	18 (4 th 2:39)
Best Scoring Run	11(2 nd 2:36)	10(3 rd 0:00)
Lead Changes		4
Times Tied		3
Time with Lead	10:02	26:59

Points from	ISU	IOW	Peri	od b	y Pe	riod	Sco	oring
Turnovers	14	8		1st	2nd	3rd	4th	TOT
Paint	16	26	ISU				- 1	
Second Chance	7	7	ISU	11	17	8	21	57
Fast Breaks	9	10	IOW		40	07	00	70
Bench	0	8	IOW	11	12	2/	20	/0



 Times Tied
 3

 Time with Lead
 37:17
 00:17

Official Basketball Box Score - Final **Minnesota at Iowa**12/10/22 Carver-Hawkeye Arena , Iowa City 2022-23 Women's Basketball

19 11 39 24

23.89

20.0% 87.5% 41.2%

30.09 1009

46.7% 100.0% 33.3%

7.7% 0.0% 66.7%

30.3% 21.7% 67.9%

50.09

38.9% 0.0% 60% 43.8% 50.0% 62.5% 7-18 0-5 3-5 7-16 2-4 5-8

45.8% 22.7% 66.7%

1-7 6-7 14.3% 85.7%

Shoom FG% 3PT% FT% and FG% 10-20 2-6 2-4 9-18

3PT% FT% FG% 3PT% FT% FG% 3PT% FT%

M FG% 33-72 5-22 Official Basketball Box Score - Final **UNI at Iowa**12/18/22 Carver-Hawkeye Arena , Iowa City 2022-23 Women's Basketball

38.1% 22.2% 50% 50.0% 40.0% 66.7%

43.8% 20.0% 66.7%

66.7% 33.3% 27.3% 100% 40.9% 26.7% 75.0%

7-16

1-5 2-3

5-15 3-11 5-5 27-66 8-30

Minnesota - 64 NO. Name

4 Alanna Micheaux
24 Mallory Heyer
3 Amaya Battle
10 Mara Braun
23 Katie Borowicz
13 Destines Oberg 13 Destinee Oberg 14 Isabelle Gradwe Isabelle Gradwell

| Rebounds | Fouls | To | ST | Blocks | Blocks | St | Blocks | Blocks | St | Blocks | Block | Blocks | FG 3P Rebounds
OR DR TOT
0 1 1
2 7 9
2 3 5
0 1 1
1 2 3
1 4 5
0 4 4
1 0 1
4 4 8
0 2 2
2 1 3 M-A 2-9 3-8 5-11 5-16 1-6 3-3 1-4 0-3 0-1 M-A 2-4 0-0 1-2 2-2 5-6 2-2 3-4 0-0 4-8 F 19:32 F 31:13 G 31:00 G 32:15 G 26:09 13:09 20:05 04:45 14:21 0-0 2-7 0-1 2-5 0-3 0-0 1-3 0-0 3PT% FT% 3-10 2-2 FG% 3PT% FT% 7-15 1-1 2-6 15 Angelina Hammond 5 Maggie Czinano FT% FG% 3PT% FT% 1-13 0-7 8-12 21 Mi'Cole Cayton 20-66 5-23 19-28 13 29 42 22 19 64 8 17 7 2 2 -23 M FG% 3PT% FT% 20-66 5-23

Iowa - 87 NO. Name

14 McKenna Warnock
25 Monika Czinano
20 Kate Martin
22 Caitlin Clark
24 Gabbie Marshall

1 Molly Davis M-A M-A

1-3 1-2

' 0-0 0-1

0-2 1-1

i 4-9 6-8

0-6 0-0

0-1 3-4

0-0 0-0

0-0 3-6

0-0 2-2

0-1 0-0

0-0 0-0

0-0 0-0

0-0 0-0

0-0 0-0 1 Molly Davis 44 Addison O'Grady 45 Hannah Stuelke

45 Hannah Stuelke
3 Sydney Affolter
2 Taylor McCabe
13 Shateah Wetering
40 Sharon Goodman
34 AJ Ediger | 1 1 2 0 0 0 | | 33-72 | 5-22 | 16-24 | 12 37 49 | 19 22 87 24 | 14 | 10 2 2 2 23 | MIN IOW Biggest lead 0 (1st 10:00) 24 (4th 1:27)

39:05 Bench

 Points from
 MIN
 IOW

 Turnovers
 10
 26

 Paint
 22
 50

 Second Chance
 15
 12

 Fast Breaks
 5
 26
 1st 2nd 3rd 4th TOT MIN 18 19 17 10 64 IOW 24 25 17 21 87

NC44 UNI - 74

FG 3P M-A M-A 6-11 NO. Name 42 Grace Boffeli 3PT% FT% 0-1 2-2 1-4 1-4 1-6 0-4 0-0 0-1 2-6 4-4 0-0 4-4 0-0 1-2 0-0 0-0 1-2 0-0 42 Grace Boffeli
30 Cynthia Wolf
0 Maya McDermott
4 Emerson Green
12 Kam Finley
2 Cailyn Morgan
5 Ryley Goebel
22 Taryn Wharton
24 Kayba Laube
32 Rachael Heittola F 26:53 6-11 C 23:21 2-3 G 35:05 5-15 G 27:56 5-9 G 21:41 4-10 11:36 0-5 15:43 1-2 04:55 0-1 21:04 2-6 3rd FG% 3PT% FT% th FG% 3PT% FT% M FG% 3PT% FT% 11:46 2-4 1-2 2-4

																			Dead	Ball Hebo	unas: 1, 0
lowa	- 88	Re	cord: 9-															_			
			FG	3P	FT	Re	bou	nds	Fo	uls			то		Blo	cks	+/-		Shooti	ng By Pe	riod
NO.	Name	Min	M-A	M-A	M-A	OR	DR	TOT	PF	FD	IP	AS	10	31	BS	BA	+/-	1 st	FG%	7-16	43.8%
14	McKenna Warnock F	35:56	3-10	1-5	2-2	1	4	5	1	4	9	6	1	3	0	0	17		3PT%	1-4	25.0%
25	Monika Czinano C	32:57	6-14	0-0	10-11	2	4	6	4	9	22	2	3	1	0	1	18		FT%	3-4	75%
20	Kate Martin G	23:43	4-8	1-2	0-0	1	3	4	3	0	9	0	1	2	1	0	1	2 ^{ne}	FG%	8-17	47.1%
22	Caitlin Clark G	36:28	6-17	1-7	13-14	0	8	8	2	9	26	7	2	3	0	1	14		3PT%	4-11	36.4%
24	Gabbie Marshall G	35:10	3-7	2-6	0-0	0	2	2	1	1	8	2	0	1	0	0	12		FT%	8-9	88.9%
1	Molly Davis	08:22	1-2	1-2	0-0	0	1	1	0	0	3	1	3	1	0	0	2	3rd	FG%	5-14	35.7%
44	Addison O'Grady	03:56	1-1	0-0	1-2	1	1	2	1	1	3	0	0	0	0	0	-5	Г	3PT%	0-4	0.0%
45	Hannah Stuelke	07:11	2-2	0-0	0-0	0	0	0	0	0	4	1	0	0	0	0	-2		FT%	13-14	92.9%
3	Sydney Affolter	16:17	1-1	0-0	2-2	2	3	5	2	1	4	2	1	2	0	0	13	4 th	FG%	7-15	46.7%
Tear	n					0	2	2			0		0					1	3PT%	1-3	33.3%
Tota	ls		27-62	6-22	28-31	7	28	35	14	25	88	21	11	13	1	2	14		FT%	4-4	100%
												Te	echni	cal	Foul	s::N	ONE	GN	IFG%	27-62	43.5%
																			3PT%	6-22	27.3%
																			FT%	28-31	90.3%
																			Dead	Ball Rebo	unds: 3, 0

	UNI	IOW	Points from	HIMI	IOW			_			
Biggest lead	5 (2 nd 9:13)	14 (4 th 1:27)	Turnovers	10	26	Peri		2nd			
Best Scoring Run	6(2 nd 1:30)	11(2 nd 5:48)	Paint	36	32	\vdash	-	-	-		-
Lead Changes		6	Second Chance	9	6	UNI	19	20	17	18	74
Times Tied		4	Fast Breaks	12	8	low	10	20	22	10	00
Time with Lead	07:33	29:45	Bench	16	14	IOW	10	20	23	19	00



Lead Changes

Best Scoring Run 6(2nd 2:40) 11(3rd 6:21)

Time with Lead 00:00



@IOWAWBB

BOX SCORES (GAMES 13-16)



Official Basketball Box Score - Final **Dartmouth at Iowa** 12/21/22 Carver-Hawkeye Arena , Iowa City 2022-23 Women's Basketball

Game Time: 12:00 PM Game Duration: 1:41 Attendance: 8,100

Officials: Brad Maxey, Mark Berger, Kristen Bell

NC44

Official Basketball Box Score - Final **Purdue at lowa**12/29/22 Carver-Hawkeye Arena , Iowa City
2022-23 Women's Baskerth-sti

Game Time: 8:00 PM Game Duration: 1:45 Attendance: 11.942

NC	44
	, a

Dartn	nouth - 54	Re	cord: 2-	11														
			FG	3P	FT	Re	eboι	ınds	Fo	uls	ΤP	AS	то.	СТ	Blo	cks	+/-	Shootin
NO.	. Name	Min	M-A	M-A	M-A	OR	DR	TOT	PF	FD	IP	AS	10	31	BS	BA	+/-	1st FG%
13	Clare Meyer	F 23:50	3-6	0-0	1-3	3	4	7	1	4	7	3	2	2	0	1	-22	3PT%
3	Mekkena Boyd	G 18:15	3-11	0-3	1-2	1	3	4	2	1	7	1	2	3	0	0	-34	FT%
5	Mia Curtis	3 16:17	1-6	1-3	0-0	0	3	3	0	0	3	1	1	0	0	0	-17	2 nd FG%
15	Victoria Page	G 20:18	1-10	1-6	0-0	0	1	1	4	0	3	0	3	1	0	2	-19	3PT%
34	Emma Koch	3 20:37	0-4	0-3	3-4	2	1	3	2	3	3	1	5	0	1	0	-22	FT%
1	Karina Mitchell	12:10	0-1	0-0	0-0	0	0	0	3	0	0	0	0	0	0	0	-2	3rd FG%
10	Olivia Lawlor	14:11	3-4	1-1	2-5	2	1	3	2	4	9	0	2	0	0	0	-16	3PT%
2	Grace Niekelski	21:22	3-11	0-5	2-4	1	3	4	1	2	8	2	2	0	0	0	-16	FT%
22	Anna Nelson	19:42	1-2	1-2	0-0	0	2	2	0	0	3	0	0	1	0	0	-19	4th FG%
4	Allie Harland	21:04	4-5	3-4	0-0	0	1	-1	2	1	11	2	2	0	0	0	-13	3PT%
24	Leiya Stuart	06:45	0-1	0-0	0-0	0	0	0	1	0	0	0	1	0	0	0	-9	FT%
11	Camryn Foltz	05:29	0-0	0-0	0-0	0	2	2	1	0	0	0	0	1	0	0	-1	GM FG%
Tear	m					2	1	3			0		0					3PT%
Tota	als		19-61	7-27	9-18	11	22	33	19	15	54	10	20	8	1	3	-38	FT%
												Т	echr	nical	Fou	ls::N	ONE	Dead B

3-9 0-1 33.3% 0% 11.8% 14.3% 0% 36.4% 42.9% 50% 33.3% 2-17 1-7 0-0 4-11 3-7 6-12 5-15 0-4 3-5 19-61 7-27 9-18 0.0% 60% 31.1% 25.9% 50.0%

Purdu	ie - 68		Red	ord: 10	-3 (1-2)																
				FG	3P	FT	Re	ebou	ınds	Fo	uls	TP	AS	τ0	СТ	Blo	cks	. ,		Shootii	ng By Pe	eriod
NO.	Name		Min	M-A	M-A	M-A	OR	DR	TOT	PF	FD	IP	AS	10	31	BS	BA	+/-	1 st	FG%	5-18	27.8%
34	Caitlyn Harper	F	28:45	4-9	2-4	0-0	1	4	5	4	0	10	0	1	1	1	1	-9		3PT%	2-6	33.3%
5	Cassidy Hardin	G	28:29	4-11	2-8	0-0	0	4	4	1	1	10	1	2	1	0	0	-12		FT%	0-0	0%
10	Jeanae Terry	G	34:01	2-8	0-2	0-0	2	6	8	1	0	4	7	1	3	0	1	-9	2 nd	FG%	4-18	22.2%
11	Lasha Petree	G	29:36	6-18	3-8	7-8	2	2	4	4	5	22	2	3	1	0	0	-2		3PT%	1-9	11.1%
23	Abbey Ellis	G	29:02	1-6	0-3	1-2	1	4	5	3	5	3	1	1	2	0	0	0		FT%	2-2	100%
3	Jayla Smith		17:30	4-8	0-0	1-1	3	0	3	0	1	9	0	3	0	0	1	-19	3rd	FG%	8-17	47.1%
33	Madison Layden		22:26	3-10	2-6	0-0	0	1	1	4	1	8	1	0	1	0	0	-15	ľ	3PT%	3-9	33.3%
35	Rickie Woltman		07:00	1-2	0-0	0-0	1	1	2	1	0	2	0	0	0	0	0	-9		FT%	2-2	100%
14	Ava Learn		03:11	0-0	0-0	0-0	0	0	0	0	0	0	0	0	0	0	0	0	4th	FG%	8-19	42.1%
Tear	n				•		1	4	5			0		1					-	3PT%	3-7	42.9%
Tota	ls			25-72	9-31	9-11	11	26	37	18	13	68	12	12	9	1	3	-15		FT%	5-7	71.4%
					•		•						Т	echr	nical	Fou	ls::N	IONE	GM	FG%	25-72	34.7%
																			1	3PT%	9-31	29.0%
																				FT%	9-11	81.8%

46.7% 42.9%

st FG%

3PT% FT% 3-7 3-5 609

owa -	- 92	Re	cord: 10	1-3													
			FG	3P	FT	Re	bou	ınds	Fo	uls	TP	AS	τ0	ST	Blo	cks	+/-
NO.	Name	Min	M-A	M-A	M-A	OR	DR	TOT	PF	FD	IP	AS	10	31	BS	BA	+/-
14	McKenna Warnock	18:30	6-8	2-3	0-0	0	3	3	4	3	14	2	0	2	1	0	34
25	Monika Czinano (23:18	10-14	0-1	0-1	1	3	4	2	4	20	1	1	1	0	0	43
20	Kate Martin C	23:08	1-1	1-1	1-2	0	3	3	1	1	4	13	1	1	0	0	30
22	Caitlin Clark 0	26:00	5-8	2-3	8-9	0	10	10	0	8	20	6	6	1	0	0	30
24	Gabbie Marshall C	19:51	1-5	0-2	1-2	1	1	2	0	1	3	0	0	2	1	0	22
1	Molly Davis	20:41	3-3	2-2	0-0	0	0	0	0	0	8	1	0	1	0	0	5
45	Hannah Stuelke	15:59	1-4	0-0	0-0	0	4	4	3	0	2	1	2	0	0	0	-1
34	AJ Ediger	08:27	5-7	0-0	0-0	3	1	4	2	0	10	1	0	0	0	0	1
3	Sydney Affolter	13:59	0-1	0-0	3-4	1	4	5	2	2	3	2	2	0	1	1	4
2	Taylor McCabe	13:28	2-3	2-3	0-0	0	1	1	0	0	6	2	1	0	0	0	19
40	Sharon Goodman	04:26	0-4	0-0	0-0	0	2	2	0	0	0	0	1	0	0	0	0
44	Addison O'Grady	03:49	0-0	0-0	0-0	0	0	0	0	0	0	0	0	0	0	0	-6
13	Shateah Wetering	05:31	0-3	0-2	0-0	0	1	1	1	0	0	0	1	1	0	0	5
23	Jada Gyamfi	02:53	1-2	0-1	0-0	1	3	4	0	0	2	1	1	0	0	0	4
Tean	n					1	0	1			0		0				
Tota	İs		35-63	9-18	13-18	8	36	44	15	19	92	30	16	9	3	1	38
												Te	chn	ical	Foul	s::N	ONE

DRT Biggest lead 0 (1st 10:00) 38 (4th 0:10) Best Scoring Run 5(1st 2:26) 11(2nd 7:53) Lead Changes Times Tied

							Tec	hnic	cal F	ouls	::N0
oints f	rom	DRT	5		Perio	od b	y Pe	riod	Sco	oring	l
urnov	ers	8	27			1st	2nd	3rd	4th	TOT	
aint		18	42		DRT		5	į	13	54	
econd	Chance	5	8	1	DKI	19	5	17	13	54	
ast Br	eaks	2	24	1	UI	24	20	15	22	92	
ench		31	31	1	UI.	34	20	13	23	32	

15-18 4-6 0-1 5-16 2-3 8-8 6-10 1-2 2-5 9-19 2-7 3-4 35-63 9-18 13-18 FG% 3PT% FT% 83.3% 66.7% 0% 31.3% 66.7% 100% 60.0% 50.0% 47.4% 28.6% 75% 55.6% 50.0% 72.2% FG%
3PT%
FG%
3PT%
FT%
FG%
3PT%
FG%
3PT%
FF%

owa	- 83		Re	cord: 11	-3 (3-0)													
				FG	3P	FT	Re	bou	nds	Fo	uls	ΤP	AS	Τ0	СТ	Blo	cks	+/-
NO.	Name		Min	M-A	M-A	M-A	OR	DR	TOT	PF	FD	IP	AS	10	31	BS	BA	+/-
14	McKenna Warnock	F	33:44	7-10	5-7	0-0	2	7	9	0	1	19	1	1	3	0	0	15
25	Monika Czinano	С	27:08	3-8	0-0	6-8	2	3	5	1	6	12	2	2	0	1	1	10
20	Kate Martin	G	28:25	2-7	1-5	0-0	1	7	8	3	0	5	3	3	2	0	0	9
22	Caitlin Clark	G	31:10	7-16	4-10	6-9	0	6	6	4	6	24	5	3	1	0	0	16
24	Gabbie Marshall	G	27:16	1-4	0-3	2-4	1	1	2	0	2	4	1	2	0	0	0	9
1	Molly Davis		20:17	0-3	0-1	1-2	0	1	1	0	1	1	1	1	0	0	0	9
34	AJ Ediger		04:40	0-2	0-0	0-0	1	1	2	0	0	0	1	0	0	0	0	0
3	Sydney Affolter		10:18	3-3	1-1	0-0	0	5	5	2	0	7	1	1	0	0	0	10
45	Hannah Stuelke		10:47	5-6	0-0	1-4	4	6	10	2	2	11	0	1	0	2	0	8
44	Addison O'Grady		02:16	0-0	0-0	0-0	0	0	0	0	0	0	0	0	0	0	0	-2
40	Sharon Goodman		01:25	0-0	0-0	0-0	0	0	0	1	0	0	0	0	0	0	0	-1
2	Taylor McCabe		01:17	0-0	0-0	0-0	0	0	0	0	0	0	0	0	0	0	0	-4
13	Shateah Wetering		01:17	0-0	0-0	0-0	0	0	0	0	0	0	0	0	0	0	0	-4
Tear	n		0	0	0			0		1								
Tota	ls	16-27	11	37	48	13	18	83	15	15	6	3	1	15				

3PT% FT% d FG% 50.0% 44.4% 0% 30.8% 10-20 4-9 0-0 4-13 3-7 3-8 7-11 1-4 10-14 28-59 11-27 3PT% FT% 42.9% 37.5% F1% Jth FG% 3PT% FT% 3M FG% 3PT% FT% 63.6% 25.0% 71.4% 47.5% 40.7%

	PUR	UI	ı
Biggest lead	4 (1 st 7:14)	24 (2 nd 0:47)	ı
Best Scoring Run	8(3 rd 6:29)	13(2 nd 0:47)	ı
Lead Changes		2	ı
Times Tied		2	
Time with Lead	02:54	34:57	ı

R	UI		Perio	d b	y Pe	riod	Sco	ring
5	8			1st	2nd	3rd	4th	TOT
ŀ	28			40		- 1		68
	13		PUR	12	11	21	24	68
	6			00	04		٥.	00
•	19		UI	20	24	14	25	03
	1	8 8 28 13 6	8 28 13 6	5 8 4 28 13 6	5 8 1st 1 28 PUR 12 6 UL 20	5 8 1st 2nd 1 28 PUR 12 11 6 III 20 24	1st 2nd 3rd 28 PUR 12 11 21 11 21 12 14 14 15 15 16 17 17 17 17 17 17 17	5 8 1st 2nd 3rd 4th 28 PUR 12 11 21 24 6 III 20 24 14 25



Official Basketball Box Score - Final Iowa at Illinois 01/01/23 State Farm Center, Champaign 2022-23 Women's Basketball

Micial Basketball Box Score - Fit lowa at Michigan 01/07/23 Crisler Center, Ann Arbor 2022-23 Women's Basketball

53.8% 50.0% 100%

owa	- 86		Re	cord: 1	1-4 (3-1)													
				FG	3P	FT	Re	bou	ınds	Fo	uls	тп	AS	то	ет	Blo	cks	+/-
NO.	Name		Min	M-A	M-A	M-A	OR	DR	TOT	PF	FD	115	AS	10	31	BS	BA	+/-
14	McKenna Warnock	F	37:36	4-8	2-4	7-8	3	3	6	2	4	17	3	3	0	0	0	-2
25	Monika Czinano	С	33:08	11-17	0-0	2-3	1	5	6	3	7	24	1	2	2	0	1	7
20	Kate Martin	G	37:04	2-6	2-3	0-0	0	3	3	2	1	6	4	2	0	0	0	-2
22	Caitlin Clark	G	36:54	11-27	7-14	3-3	1	4	5	5	8	32	7	5	0	0	2	4
24	Gabbie Marshall	G	32:18	1-3	1-2	0-0	0	1	1	2	0	3	2	0	2	0	0	6
45	Hannah Stuelke		09:16	1-3	0-0	2-4	0	0	0	1	2	4	0	0	0	0	1	-13
1	Molly Davis		10:48	0-0	0-0	0-0	0	2	2	2	0	0	2	2	1	1	0	-18
3	Sydney Affolter		02:56	0-0	0-0	0-0	0	1	1	0	0	0	0	0	0	0	0	-2
Tear	Team								6			0		0				
Tota	otals 30-64 12-23 14-							21	30	17	22	86	19	14	5	1	4	-4
													Tr	chn	ical	Fou	leN	ON

40.0% 100% 40.0% 66.7% 509 3PT%
FT%
2nd FG%
3PT%
FT%
ird FG%
3PT%
FT%
3PT%
FT%
M FG%
3PT%
FT% 2-5 2-2 2-2 6-15 2-3 1-2 7-17 4-7 7-10 41.2% 57.1% 70%

7-10 10-17 4-8 4-4 30-64 12-23 14-18 70% 58.8% 50.0% 100% 46.9% 52.2% 77.8% NC44 Iowa - 94

: 12-4 (4-1)
G 3P
A M-A
7 4-6
9 0-0
8 1-3
17 2-6
5 2-4
4 0-1
0 0-0
0 0-0 Rebounds Fouls
OR DR TOT PF FD
2 2 4 3 4
1 4 5 2 3
2 0 2 3 1
0 8 8 0 4
1 1 2 3 1
1 1 2 1 1
0 1 1 0 0
0 0 0 0
0 4 4 1 2 NO. Name 14 McKen 4-7 7-9 4-8 10-17 2-5 3-4 0-0 0-0 8-A 2-2 5-5 1-1 6-7 0-0 2-2 0-0 0-0 3PT% FT% d FG% 3PT% FT% na Warnock 4 3 4 4 2 0 0 0 0 0 8 1 3 2 4 0 0 14 McKenna Warnod
25 Monika Czinano
20 Kate Martin
22 Caitlin Clark
24 Gabbie Marshall
1 Molly Davis
3 Sydney Affolter
34 AJ Ediger
45 Hannah Stuelke
Team G 33:35 G 37:25 G 30:50 21:10 07:14 01:38 11:38 0-0

rd FG%
3PT%
FT%
h FG%
3PT%
FT%
M FG%
3PT%
FT% 9-17 1-6 6-6 9-11 3-4 7-8 34-57 9-20 17-18 52.9% 16.7% 100% 81.8% 75.0% 87.5% 59.6% 45.0% 94.4%

9-16 2-4 3-3 56.3% 50.0% 100%

IIIno	IS - 90		He	cora: 13	5-2 (3-1)												
				FG	3P	FT	Re	bou	nds	Fo	uls	TD	40	то	ет	Blo	cks	+/
NO.	Name		Min	M-A	M-A	M-A	OR	DR	TOT	PF	FD	IP	AS	10	31	BS	BA	+/-
23	Brynn Shoup-Hill	F	21:35	1-1	1-1	0-0	0	3	3	4	0	3	1	1	0	0	0	4
44	Kendall Bostic	F	28:09	7-7	0-0	3-6	4	8	12	4	4	17	3	2	1	3	0	5
1	Genesis Bryant	G	25:33	8-10	3-3	5-5	1	3	4	2	6	24	3	4	1	0	0	2
3	Makira Cook	G	37:23	7-23	1-7	5-5	1	3	4	3	4	20	3	2	0	0	1	-2
24	Adalia McKenzie	G	36:48	7-16	0-0	2-3	2	3	5	4	2	16	5	2	3	0	0	3
11	Jada Peebles		23:39	3-4	2-3	0-0	1	0	1	0	0	8	1	1	1	0	0	-2
21	Aicha Ndour		01:43	0-0	0-0	0-0	0	0	0	3	0	0	0	1	0	0	0	-6
12	Jayla Oden		15:15	1-4	0-3	0-0	0	0	0	1	1	2	0	2	0	1	0	11
14	Geovana Lopes		09:55	0-0	0-0	0-0	0	1	1	1	0	0	0	0	1	0	0	5
Tear	n						2	4	6			0		0				
Tota	ls			34-65	7-17	15-19	11	25	36	22	17	90	16	15	7	4	1	4
					•		•			•			Te	echn	ical	Foul	s::N	ON

	IOW	ILL
Biggest lead	5 (1 st 0:42)	13 (3 rd 9:39)
Best Scoring Run	8(1st 0:42)	9(2 nd 1:13)
Lead Changes		7
Times Tied		5
Time with Lead	10:41	27:17

oints from	IOW	ILL	Perio	od b	y Pe	riod	Sco	oring
urnovers	11	18		1st	2nd	3rd	4th	TOT
aint	30	40	iow	4		٥.	-	
econd Chance	12	13	IOW	18	15	25	28	86
ast Breaks	6	9	ILL	10	21	22	22	00
ench	4	10	ILL	13	31	20	20	90

	Shooti	ng By Pe	eriod
1 st	FG%	6-14	42.9%
	3PT%	1-3	33.3%
	FT%	0-0	0%
2 nd	FG%	12-18	66.7%
	3PT%	2-5	40.0%
	FT%	5-6	83.3%
3 rd	FG%	8-18	44.4%
	3PT%	2-6	33.3%
	FT%	5-7	71.4%
4 th	FG%	8-15	53.3%
	3PT%	2-3	66.7%
	FT%	5-6	83.3%
GM	FG%	34-65	52.3%
	3PT%	7-17	41.2%
	FT%	15-19	78.9%

Michi	gan - 85		Rec	ord: 13-	-3 (3-2)																	
				FG	3P	FT	Re	bou	nds	Fo	uls	ΤP	۸.	то	ст	Blo	cks	+/-	S	hootir	ng By Pe	riod
NO.	Name		Min	M-A	M-A	M-A	OR	DR	тот	PF	FD	11-	AS	10	31	BS	BA	+/-	1 st F	G%	8-19	42.1%
33	Emily Kiser	F	37:48	9-16	0-1	1-2	3	3	6	1	5	19	7	0	2	0	0	-5	3	PT%	2-4	50.0%
44	Cameron Williams	F	15:03	4-5	0-0	0-0	1	2	3	2	0	8	1	4	0	0	0	-4	F	T%	2-2	100%
3	Maddie Nolan	G	29:08	1-3	1-3	0-0	2	3	5	1	1	3	2	3	2	0	0	4	2 nd F	G%	8-13	61.5%
5	Laila Phelia	G	36:05	5-14	2-3	4-4	2	0	2	1	3	16	0	2	1	0	1	-13	3	PT%	2-2	100.0%
32	Leigha Brown	G	30:36	9-16	1-2	1-1	2	1	3	3	3	20	6	4	1	0	1	-6	F	T%	1-2	50%
11	Greta Kampschroeder		10:42	1-4	1-4	0-0	0	1	1	0	0	3	0	1	0	0	0	-5	3rd F	G%	9-22	40.9%
30	Elise Stuck		06:08	1-2	0-0	0-0	1	0	1	3	0	2	0	0	0	0	0	-5	3	PT%	0-7	0.0%
22	Chyra Evans		19:06	1-4	0-0	0-0	0	1	1	3	1	2	4	0	1	0	0	-7	F	т%	0-0	0%
10	Jordan Hobbs		15:24	5-7	2-3	0-0	0	1	1	2	0	12	0	1	0	0	0	-4	4th F	G%	11-17	64.7%
Tean	1				•	•	2	2	4			0		0					-	PT%	3-3	100.0%
Tota	ls			36-71	7-16	6-7	13	14	27	16	13	85	20	15	7	0	2	-9		T%	3-3	100%
					•	•							T	echr	nical	Fou	ls::N	ONE	GM F	G%	36-71	50.7%
																			3	PT%	7-16	43.8%
																			F	T%	6-7	85.7%
																				Dead I	Ball Rehr	nunds: 1

	lowa	Mich									
			Points from	Iowa	Mich	Perio	nd h	v Pe	rind	Sco	ring
Biggest lead	14 (4 th 8:21)	10 (2 nd 6:56)	Turnovers	15	17						TOT
Best Scoring Run	10(2 nd 3:18)	10(2 nd 6:56)	Paint	50	44			-		Ė	
Lead Changes		3	Second Chance	18	7	lowa	18	23	25	28	94
Times Tied		7	Fast Breaks	2	4	Mich	00	19	18	00	85
Time with Lead	20:45	16:57	Bench	17	19	wich	20	19	18	28	60
	•							•			





@IOWAWBB

BOX SCORES (GAME 17-20)



Official Basketball Box Score - Final **Northwestern at Iowa** 01/11/23 Carver-Hawkeye Arena , Iowa City 2022-23 Women's Basketball

NC44

Official Basketball Box Score - Final **Penn St. at Iowa**01/14/23 Carver-Hawkeye Arena , Iowa City 2022-23 Women's Basketball

North	western - 64		Re	cord: 6-	10 (0-6)															
				FG	3P	FT	Re	bou	nds	Fo	uls	ΤP	40	то	ст	Blo	cks	+/-	Shoot	ing By Pe	eriod
NO.	Name		Min	M-A	M-A	M-A	OR	DR	TOT	PF	FD	11-	AS	10	31	BS	BA	+/-	1st FG%	7-19	36.8%
10	Caileigh Walsh	F	23:24	9-18	2-3	2-2	2	3	5	2	2	22	0	0	0	0	1	-12	3PT%	2-6	33.3%
20	Paige Mott	F	14:46	2-5	0-0	2-2	2	0	2	3	1	6	2	0	0	1	- 1	-4	FT%	0-0	0%
0	Kaylah Rainey	G	25:46	1-5	0-3	2-2	1	3	4	1	1	4	2	4	3	0	0	-16	2 nd FG%	7-16	43.8%
3	Sydney Wood	G	37:46	3-9	1-2	2-2	2	0	2	3	1	9	2	2	3	1	-1	-29	3PT%	0-3	0.0%
23	Jasmine McWilliams	G	23:23	2-8	0-2	0-2	1	0	1	0	0	4	5	0	0	0	1	-16	FT%	2-3	66.7%
4	Jillian Brown		18:01	1-5	0-2	0-0	0	1	1	2	0	2	0	1	3	0	0	-25	3rd FG%	3-13	23.1%
15	Courtney Shaw		19:57	1-5	0-0	2-2	1	4	5	1	3	4	2	0	0	1	2	-25	3PT%	1-5	20.0%
2	Caroline Lau		20:51	2-7	1-3	0-1	1	2	3	2	1	5	1	2	2	0	- 1	-18	FT%	8-10	80%
11	Hailey Weaver		06:11	0-0	0-0	0-0	0	1	1	0	0	0	0	0	0	0	0	1	4th FG%	7-18	38.9%
22	Alana Goodchild		06:14	2-3	1-2	0-0	0	0	0	1	0	5	0	0	0	0	0	-1	3PT%	2-3	66.7%
13	Mercy Ademusayo		03:41	1-1	0-0	1-2	0	0	0	1	1	3	0	0	0	0	0	0	FT%	1-2	50%
Tear	n						2	3	5			0		0					GM FG%	24-66	36.4%
Tota	ils			24-66	5-17	11-15	12	17	29	16	10	64	14	9	11	3	7	-29	3PT%	5-17	29.4%
_					•		_			_		_	_		_	_		_			

 Technical Fouls::NONE
 FT%
 11-15
 73.3%

 Dead Ball Rebounds: 3, 0

+/-	1 st FG%	7-19	36.8%
-12	3PT%	2-6	33.3%
-4	FT%	0-0	0%
-16	2 nd FG%	7-16	43.8%
-29	3PT%	0-3	0.0%
-16	FT%	2-3	66.7%
-25	3rd FG%	3-13	23.1%
-25	3PT%	1-5	20.0%
-18	FT%	8-10	80%
1	4 th FG%	7-18	38.9%
-1	3PT%	2-3	66.7%
0	FT%	1-2	50%
	GM FG%	24-66	36.4%
-29	3PT%	5-17	29.4%
	ET0/	11.15	70.00/

Officials: Kevin Pethtel, Angle Enlund, Doug Knight

Penn	St 67		Re	cord: 11	-7 (2-5	6)															
				FG	3P	FT	Re	bou	nds	Fo	uls	тп	AS	то	ет	Blo	cks	+/-	Shooti	ng By Pe	eriod
NO.	Name		Min	M-A	M-A	M-A	OR	DR	тот	PF	FD	IP	AS	10	31	BS	ВА	+/-	1st FG%	6-16	37.5%
10	Chanaya Pinto	F	18:22	0-2	0-1	0-0	2	2	4	4	2	0	0	4	0	0	0	-13	3PT%	1-6	16.7%
24	Alexa Williamson	F	11:34	2-2	0-0	0-0	0	0	0	1	0	4	1	0	0	0	0	-11	FT%	2-2	100%
4	Shay Ciezki	G	37:32	7-17	2-8	4-4	1	6	7	4	3	20	3	3	3	0	0	-38	2 nd FG%	5-13	38.5%
5	Leilani Kapinus	G	32:25	4-10	0-3	8-12	1	4	5	2	8	16	1	6	4	2	0	-42	3PT%	0-7	0.0%
20	Makenna Marisa	G	33:02	2-13	0-4	1-2	0	4	4	1	1	5	1	2	1	0	0	-45	FT%	4-6	66.7%
11	Anna Camden		19:53	0-2	0-2	2-2	0	2	2	4	1	2	1	3	1	2	0	-28	3rd FG%	3-12	25.0%
33	Johnasia Cash		07:14	1-2	0-0	2-2	1	1	2	4	1	4	0	0	0	0	0	-10	3PT%	1-4	25.0%
23	Taniyah Thompson		19:30	5-9	0-1	3-3	3	0	3	3	2	13	1	1	1	0	0	-17	FT%	9-10	90%
1	Ali Brigham		07:05	0-0	0-0	0-0	0	0	0	4	0	0	0	1	0	0	0	-5	4th FG%	8-19	42.1%
2	Aicha Dia		06:51	1-1	1-1	0-0	0	0	0	3	0	3	0	0	0	0	0	2	3PT%	1-4	25.0%
12	Kayla Thomas		03:42	0-1	0-0	0-0	1	1	2	0	0	0	0	0	0	0	1	1	FT%	5-7	71.4%
0	Ivane Tensaie		02:50	0-1	0-1	0-0	0	0	0	0	0	0	0	0	0	0	0	1	GM FG%	22-60	36.7%
Tear	m						2	0	2			0		0					3PT%	3-21	14.3%
Tota	ils			22-60	3-21	20-25	11	20	31	30	18	67	8	20	10	4	1	-41	FT%	20-25	80.0%
													Te	echn	ical	Fou	ls::N	ONE	Dead	Ball Rebo	ounds: 1, 1

				FG	3P	FT	Re	bou	nds	Fο	uls					Blo	cks	
NO.	Name		Min	M-A	M-A	M-A		DR	тот	PF		TP	AS	то	ST	BS	ВА	+/-
14	McKenna Warnock	F	27:29	4-7	0-1	2-2	2	6	8	3	1	10	1	2	1	2	1	18
25	Monika Czinano	С	29:04	6-8	0-0	6-7	0	6	6	2	5	18	3	2	0	3	1	23
20	Kate Martin	G	23:25	3-5	2-3	0-0	2	0	2	0	0	8	2	0	0	0	0	16
22	Caitlin Clark	G	32:18	6-14	4-8	4-6	0	9	9	2	3	20	14	4	1	1	0	32
24	Gabbie Marshall	G	19:58	1-3	1-3	0-0	0	1	1	0	0	3	1	1	2	0	0	2
1	Molly Davis		21:39	1-3	0-1	0-0	0	1	1	2	0	2	2	3	0	1	0	23
3	Sydney Affolter		14:21	3-4	0-1	0-0	1	1	2	0	0	6	1	1	0	0	0	13
45	Hannah Stuelke		14:28	8-11	0-0	1-2	4	5	9	1	5	17	2	0	1	0	1	17
2	Taylor McCabe		06:05	1-2	1-2	0-0	0	0	0	1	0	3	0	0	0	0	0	1
13	Shateah Wetering		03:46	0-0	0-0	1-2	0	0	0	0	1	1	0	1	0	0	0	1
34	AJ Ediger		01:27	0-0	0-0	0-0	0	0	0	0	0	0	0	0	0	0	0	0
23	Jada Gyamfi		02:14	0-0	0-0	0-0	1	0	1	0	0	0	1	0	0	0	0	0
44	Addison O'Grady		02:14	1-1	0-0	0-0	0	0	0	0	0	2	0	0	0	0	0	0
40	Sharon Goodman		01:32	1-1	0-0	1-1	0	0	0	0	1	3	0	0	0	0	0	-1
Tean	n						0	2	2			0		0				
Tota	ls			35-59	8-19	15-20	10	31	41	11	16	93	27	14	5	7	3	29

.,	Shooti	ng By P	eriod
+/-	1st FG%	8-16	50.0%
18	3PT%	4-9	44.4%
23	FT%	2-2	100%
16	2 nd FG%	8-15	53.3%
32	3PT%	1-5	20.0%
2	FT%	8-10	80%
23	3rd FG%	10-14	71.4%
13	3PT%	2-2	100.0%
17	FT%	3-5	60%
1	4th FG%	9-14	64.3%
1	3PT%	1-3	33.3%
0	FT%	2-3	66.7%
0	GM FG%	35-59	59.3%
0	3PT%	8-19	42.1%
-1	FT%	15-20	75.0%
	Dead	Ball Reb	ounds: 2, 0
29			

9%	24	Gabbie Marshall
1%	1	Molly Davis
9%	45	Hannah Stuelke
9%	3	Sydney Affolter
3%	2	Taylor McCabe
3%	34	AJ Ediger
%	44	Addison O'Grady
1%	13	Shateah Wetering
%	40	Sharon Goodman
19%	23	Jada Gyamfi
2, 0	Tear	n
	Tota	ile

lowa	- 108	Re	cord: 1	4-4 (6-1)													
			FG	3P	FT	Re	bou	ınds	Fo	uls	TP	40	то	ст	Blo	cks	+/-
NO.	Name	Min	M-A	M-A	M-A	OR	DR	TOT	PF	FD	IF	AS	10	31	BS	BA	+/-
14	McKenna Warnock F	29:44	5-8	2-3	4-6	3	7	10	3	4	16	3	3	1	0	0	40
25	Monika Czinano C	22:35	7-11	0-0	6-6	2	3	5	2	6	20	2	0	1	0	0	25
20	Kate Martin G	17:27	0-1	0-1	0-0	0	3	3	1	0	0	2	2	1	0	0	30
22	Caitlin Clark G	28:01	9-15	3-7	6-6	1	6	7	3	6	27	10	1	1	0	1	40
24	Gabbie Marshall G	22:32	1-4	1-3	0-0	1	1	2	0	1	3	3	1	3	0	1	29
1	Molly Davis	18:14	0-1	0-1	5-6	0	2	2	0	4	5	3	1	0	0	0	18
45	Hannah Stuelke	07:15	4-5	0-0	3-6	2	1	3	4	5	11	0	0	1	0	1	13
3	Sydney Affolter	14:00	5-6	2-2	0-0	1	2	3	2	1	12	2	1	0	0	0	13
2	Taylor McCabe	11:13	2-6	1-5	0-0	0	1	1	0	0	5	0	0	1	0	0	-5
34	AJ Ediger	03:03	1-2	0-0	0-0	1	0	1	1	0	2	0	0	0	0	0	2
44	Addison O'Grady	04:11	0-0	0-0	2-2	0	0	0	0	2	2	0	0	0	0	0	5
13	Shateah Wetering	10:29	1-2	1-2	0-2	0	1	1	1	1	3	0	1	0	0	0	-1
40	Sharon Goodman	06:19	1-3	0-0	0-0	1	1	2	0	0	2	0	0	0	1	1	-2
23	Jada Gyamfi	04:57	0-2	0-2	0-0	0	1	1	1	0	0	1	1	1	0	0	-2
Tear	n					1	2	3	Г		0		0				
Tota	ls		36-66	10-26	26-34	13	31	44	18	30	108	26	11	10	1	4	41

/-		Shooti	ng By P	eriod
	1 st	FG%	15-20	75.0%
0		зрт%	3-6	50.0%
0		FT%	1-1	100%
0	2 nd	FG%	6-14	42.9%
0		зрт%	2-7	28.6%
9		FT%	9-10	90%
8	3 rd	FG%	8-16	50.0%
3		зрт%	2-5	40.0%
3		FT%	8-10	80%
5	4 th	FG%	7-16	43.8%
5		зрт%	3-8	37.5%
		FT%	8-13	61.5%
1	GM	FG%	36-66	54.5%
2	l	зрт%	10-26	38.5%
2		FT%	26-34	76.5%
		Dead	Ball Rehr	nunds:4 (

	NW	UI
Biggest lead	5 (1st 8:09)	31 (4 th 6:03)
Best Scoring Run	6(2 nd 2:44)	12(4 th 8:34)
Lead Changes		1
Times Tied		3
Time with Lead	02:52	34:40

Points from	NW	UI	renou by renou occining												
Turnovers	13	6			1st	2nd	3rd	4th	TOT						
Paint	32	52	ĺ			40	45								
Second Chance	15	16	ĺ	NW	16	16	15	17	64						
Fast Breaks	2	20	ĺ		00	٥r	٥r	04	93						
Bench	19	34	ĺ	UI 2	22	25	25	21	93						

	PSU	UI
Biggest lead	2 (1 st 9:37)	45 (4 th 2:16)
Best Scoring Run	5(1st 0:39)	12(1st 4:59)
Lead Changes		1
Times Tied		1
Time with Lead	00:13	39:00

Points from	PSU	J	Period by Period Scoring											
Turnovers	12	31			1st	2nd	3rd	4th	TOT					
Paint	24	50			,				67					
Second Chance	6	15		PSU	15	14	16	22	6/					
Fast Breaks	3	24		UI	. 4	00	00	٥r	108					
Bench	22	42		UI	34	23	20	25	108					

Iowa at Michigan St. 01/18/23 Breslin Events Center, East Lansing 2022-23 MSU Women's Basketball

lal Basketball Box Score - Final Iowa at Ohio State 23 Value City Arena, Columbus, Ohio Ohio State vs. Iowa

55.6%

				FG	3P	FT	Re	bou	nds	Fo	uls	į	•		~=	Blo	cks	
NO.	Name		Min	M-A	M-A	M-A	OR	DR	тот	PF	FD	IP	AS	10	SI	BS	ВА	+/
14	McKenna Warnock	F	19:25	2-4	0-2	0-0	1	1	2	1	1	4	1	2	1	0	0	0
25	Monika Czinano	С	22:16	11-11	0-0	0-1	1	6	7	5	4	22	0	4	0	0	0	1
20	Kate Martin	G	39:38	1-4	1-2	6-6	0	3	3	1	3	9	4	0	2	1	1	3
22	Caitlin Clark	G	42:49	6-19	2-10	12-14	0	9	9	2	9	26	11	5	0	2	0	5
24	Gabbie Marshall	G	35:18	2-7	2-6	0-0	0	4	4	3	0	6	0	1	1	0	0	2
1	Molly Davis		28:58	2-3	1-2	2-2	0	1	1	3	1	7	4	4	0	0	0	11
45	Hannah Stuelke		24:36	3-7	0-0	1-2	3	6	9	0	6	7	1	4	2	0	1	2
3	Sydney Affolter		10:06	1-1	0-0	1-2	1	2	3	1	1	3	1	0	0	1	0	-3
34	AJ Ediger		01:54	0-0	0-0	0-0	0	0	0	0	0	0	0	0	0	0	0	-6
Tear	n						0	3	3			0		0				
Tota	ls			28-56	6-22	22-27	6	35	41	16	25	84	22	20	6	4	2	3

8	hooti	ng By Pe	riod
1 st F	G%	7-15	46.7%
3	PT%	2-6	33.3%
F	T%	2-2	100%
2 nd F	G%	5-14	35.7%
3	PT%	1-7	14.3%
F	T%	2-3	66.7%
3rd F	G%	9-13	69.2%
3	PT%	3-6	50.0%
F	T%	2-4	50%
4 th F	G%	5-10	50.0%
3	PT%	0-2	0.0%
F	T%	6-7	85.7%
:OT F	G%	2-4	50.0%
3	PT%	0-1	0.0%
F	T%	10-11	90.9%
		28-56	
		6-22	27.3%
F	T%	22-27	81.5%

NO. Name
25 Monika Czinano
1 Molly Davis
20 Kate Martin
22 Caitlin Clark
24 Gabbie Marshall
3 Sydney Affolter
45 Hannah Stuelke
34 AJ Ediger
Team

NC44 Iowa - 83

FOLIS | Folis | Folis | Folis | Folis | Folis | Folis | Folis | Folis | Folis | Folis | Folis | Folis | Folis | Folis | Folis | Folis | Folis | Folis | Folis | Folis | Folis | Folis | Folis | Folis | Folis | Folis | Folis | Folis | Folis | Folis | Folis | Folis | Folis | Folis | Folis | Folis | Folis | Folis | Folis | Folis | Folis | Folis | Folis | Folis | Folis | Folis | Folis | Folis | Folis | Folis | Folis | Folis | Folis | Folis | Folis | Folis | Folis | Folis | Folis | Folis | Folis | Folis | Folis | Folis | Folis | Folis | Folis | Folis | Folis | Folis | Folis | Folis | Folis | Folis | Folis | Folis | Folis | Folis | Folis | Folis | Folis | Folis | Folis | Folis | Folis | Folis | Folis | Folis | Folis | Folis | Folis | Folis | Folis | Folis | Folis | Folis | Folis | Folis | Folis | Folis | Folis | Folis | Folis | Folis | Folis | Folis | Folis | Folis | Folis | Folis | Folis | Folis | Folis | Folis | Folis | Folis | Folis | Folis | Folis | Folis | Folis | Folis | Folis | Folis | Folis | Folis | Folis | Folis | Folis | Folis | Folis | Folis | Folis | Folis | Folis | Folis | Folis | Folis | Folis | Folis | Folis | Folis | Folis | Folis | Folis | Folis | Folis | Folis | Folis | Folis | Folis | Folis | Folis | Folis | Folis | Folis | Folis | Folis | Folis | Folis | Folis | Folis | Folis | Folis | Folis | Folis | Folis | Folis | Folis | Folis | Folis | Folis | Folis | Folis | Folis | Folis | Folis | Folis | Folis | Folis | Folis | Folis | Folis | Folis | Folis | Folis | Folis | Folis | Folis | Folis | Folis | Folis | Folis | Folis | Folis | Folis | Folis | Folis | Folis | Folis | Folis | Folis | Folis | Folis | Folis | Folis | Folis | Folis | Folis | Folis | Folis | Folis | Folis | Folis | Folis | Folis | Folis | Folis | Folis | Folis | Folis | Folis | Folis | Folis | Folis | Folis | Folis | Folis | Folis | Folis | Folis | Folis | Folis | Folis | Folis | Folis | Folis | Folis | Folis | Folis | Folis | Folis | Folis | Folis | Folis | Folis | Folis | Folis | Folis | Folis | Folis | Folis | Folis | Folis | Folis TP AS TO ST 01:22 0-0 0-0 0-0

3PT% FT% FG% 33.3% 0% 50.0% 33.3% 100% 29.4% 0.0% 75% 57.1% 3PT% 2-6 FT% 2-2 31-65 8-27 13-14 13 38 51 16 16 83 24 17 3 4 2 11

Min M-A
C 23:48 11-13
G 30:28 1-4
G 36:21 3-9
G 40:00 8-19
G 35:08 2-8
11:06 2-5
21:47 4-7

3PT%	3-7	42.9%
FT%	8-8	100%
M FG%	31-65	47.7%
3PT%	8-27	29.6%
FT%	13-14	92.9%
Dead	Ball Reb	ounds: 2, 0

IICIII	gan St 81		Re	FG	3P		_	_	_		_	_	_	_	_	_	_	_
		FT	Re	bοι	ınds	Fo	uls	тр		то	ст	Blo	cks	+				
NO.	Name		Min	M-A	M-A	M-A	OR	DR	TOT	PF	FD	11-	AS	10	31	BS	BA	+
14	Taiyier Parks	F	11:19	1-4	0-1	0-0	0	1	1	5	0	2	0	3	0	0	1	(
0	DeeDee Hagemann	G	33:32	1-5	0-3	0-0	0	1	1	5	0	2	2	1	3	1	0	
5	Kamaria McDaniel	G	28:53	6-21	2-7	9-10	2	2	4	1	6	23	1	1	4	0	1	-5
11	Matilda Ekh	G	37:59	3-10	3-6	4-4	0	2	2	2	2	13	5	0	1	0	0	-
22	Moira Joiner	G	39:50	5-12	1-4	0-0	2	8	10	2	2	11	3	0	0	0	2	1
12	Isaline Alexander		22:14	4-5	0-0	3-4	6	4	10	5	4	11	1	3	1	1	0	1
13	Stephanie Visscher		06:11	0-2	0-0	0-0	0	2	2	0	0	0	3	1	1	0	0	-3
40	Julia Ayrault		07:35	0-3	0-3	0-0	0	0	0	3	0	0	1	1	0	0	0	-
4	Theryn Hallock		08:28	1-1	0-0	0-1	0	0	0	0	1	2	1	1	0	0	0	-
2	Abbey Kimball		11:41	3-6	1-4	0-0	0	0	0	0	0	7	0	0	0	0	0	-
1	Tory Ozment		14:50	3-5	2-2	0-0	0	2	2	1	1	8	2	0	0	0	0	-
21	Brooklyn Rewers		02:28	1-1	0-0	0-0	0	0	0	1	0	2	0	0	0	0	0	-
Tear	n		-		•		1	4	5			0		1				_

19 12 10 2 4 Technical Fouls::NO

		ing by re	
-/-	1 st FG%	4-17	23.5%
0	3PT%	1-6	16.7%
5	FT%	4-4	100%
5	2 nd FG%	7-16	43.8%
6	3PT%	3-9	33.3%
1	FT%	2-2	100%
1	3 rd FG%	9-20	45.0%
2	3PT%	4-10	40.0%
4	FT%	4-6	66.7%
2	4th FG%	5-14	35.7%
8	3PT%	0-2	0.0%
1	FT%	2-3	66.7%
4	:OT FG%	3-8	37.5%
_	3PT%	1-3	33.3%
3	FT%	4-4	100%
ΝE	GM FG%	28-75	37.3%
	3PT%	9-30	30.0%
	FT%	16-19	84.2%

Dead Ball Rebounds: 3, 0

																				1 1 /0	13-14	02.0
Ohio	State - 72		Re	cord: 1	9-1 (8-1)														Dead 8	Ball Rebo	ounds: 2
				FG	3P	FT	Re	bou	ınds	Fo	uls	ΤP	AS	то	ет	Blo	cks	+/-		Shootin	ng By Pe	eriod
NO.	Name		Min	M-A	M-A	M-A	OR	DR	TOT	PF	FD	11	AS	10	31	BS	BA	+/-	1 st I	FG%	9-18	50.0
23	Rebeka Mikulasikova	F	25:56	3-4	1-2	1-1	0	1	1	1	2	8	2	2	0	0	0	-18		3PT%	2-6	33.3
32	Cotie McMahon	F	39:31	8-19	0-2	5-7	3	5	8	3	5	21	3	2	2	0	2	-11		FT%	4-4	100
1	Rikki Harris	G	29:06	2-12	1-8	1-2	0	1	1	1	2	6	2	0	1	1	1	-14	2 nd	FG%	5-18	27.8
2	Taylor Thierry	G	32:50	7-16	0-2	6-8	4	5	9	4	5	20	3	2	2	0	1	-11		3PT%	0-6	0.0
24	Taylor Mikesell	G	40:00	5-16	2-10	0-0	0	2	2	4	0	12	1	2	1	0	0	-11	1	FT%	0-1	0
3	Hevynne Bristow		06:26	0-0	0-0	0-0	0	1	1	1	1	0	0	1	0	0	0	-4	3rd	FG%	6-16	37.5
5	Emma Shumate		12:07	0-2	0-1	1-2	1	1	2	1	1	1	1	0	0	1	0	7	Γ:	3PT%	0-4	0.0
22	Eboni Walker		14:04	2-2	0-0	0-0	2	2	4	1	0	4	0	0	5	0	0	7		FT%	8-12	66.7
Tea	n						1	2	3			0		0					4th	FG%	7-19	36.8
Tota	nls			27-71	4-25	14-20	11	20	31	16	16	72	12	9	11	2	4	-11		3PT%	2-9	22.2
_							_			_					_			_		-		

Technical Fouls::NONE

	1 st FG%	9-18	50.0%
ı	3PT%	2-6	33.3%
۱	FT%	4-4	100%
ı	2 nd FG%	5-18	27.8%
ı	3PT%	0-6	0.0%
ı	FT%	0-1	0%
ı	3rd FG%	6-16	37.5%
ı	3PT%	0-4	0.0%
1	FT%	8-12	66.7%
	4th FG%	7-19	36.8%
	3PT%	2-9	22.2%
Ε	FT%	2-3	66.7%
	GM FG%	27-71	38.0%
	3PT%	4-25	16.0%
	FT%	14-20	70.0%
	Deed	Dall Dake	

	IOW	MSU
Biggest lead	9 (2 nd 8:23)	6 (3 rd 8:20)
Best Scoring Run	8(4 th 3:22)	7(2 nd 4:15)
Lead Changes	1	8
Times Tied	1	1
Time with Lead	24:21	15:22

Points from	IOW	MSU	Period by Period Scoring												
Turnovers	6	20		1st 2nd 3rd 4th OT1 TOT											
Paint	40	30													
Second Chance	5	14	IOW	18	13	23	16	14	84						
Fast Breaks	18	8	MSU	- 1		-	- 4		81						
Bench	17	30	MSU	13	19	26	12	11	81						
					_										

	Iowa	OSU
Biggest lead	13 (4 th 3:11)	4 (1st 9:00)
Best Scoring Run	11(2 nd 6:28)	10(3 rd 1:00)
Lead Changes	5	5
Times Tied	1	
Time with Lead	34:41	04:23

Points from	lowa	osu	Perio	d b	y Pe	riod	Sco	ring
Turnovers	6	13		1st	2nd	3rd	4th	TOT
Paint	42	42		00		,		
Second Chance	15	8	lowa	23	20	13	2/	83
Fast Breaks	10	5	osu	٥.	10	00	10	70
Bench	12	5	030	24	10	20	10	12





@IOWAWBB

BOX SCORES (GAMES 21-24)



Official Basketball Box Score - Final **Nebraska at Iowa** 1/28/23 Carver-Hawkeye Arena , Iowa City 2022-23 Women's Basketball

Game Time: 12:00 PM Game Duration: 1:56 Attendance: 13,843

NC44

Official Basketball Box Score - Final Maryland at lowa

Ments	ISKA - /b		nei	cora: 12	-9 (4-0	,												
				FG	3P	FT	Re	bou	nds	Fo	uls	TP	AS	то	ςт	Blo	cks	+/-
NO.	Name		Min	M-A	M-A	M-A	OR	DR	TOT	PF	FD		73		٥.	BS	BA	T/-
34	Isabelle Bourne	F	32:45	7-10	0-1	0-1	0	3	3	3	1	14	1	1	0	0	1	4
40	Alexis Markowski	С	28:30	4-10	1-5	3-4	3	8	11	4	3	12	0	4	2	0	0	-3
1	Jaz Shelley	G	38:54	4-13	1-7	1-1	1	4	5	3	2	10	11	3	2	2	0	0
4	Sam Haiby	G	30:06	5-10	1-3	5-5	0	4	4	2	6	16	2	2	2	0	0	-5
42	Maddie Krull	G	31:21	5-9	3-5	0-0	0	4	4	2	0	13	3	1	0	0	1	7
14	Callin Hake		11:00	2-5	2-5	0-0	0	0	0	0	0	6	1	1	0	0	0	-3
15	Kendall Moriarty		09:19	0-2	0-0	0-0	0	1	1	1	0	0	0	0	0	0	0	-13
21	Annika Stewart		11:19	2-3	1-2	0-0	0	1	1	2	0	5	0	0	0	0	0	0
44	Maggie Mendelson		04:09	0-0	0-0	0-0	0	1	1	2	0	0	2	0	2	0	0	-4
32	Kendall Coley		02:37	0-2	0-2	0-0	0	0	0	1	0	0	0	0	0	0	0	-3
Tear	n						2	0	2			0		0				
Tota	ls			29-64	9-30	9-11	6	26	32	20	12	76	20	12	8	2	2	-4

1st FG%
3PT%
FT%
2nd FG%
3PT%
FT%
yrd FG%
3PT%
FT%
(th FG%
3PT%
FT%
3PT%
FT%
3PT%
FT% 60.0% 25.0% 100% 23.1% 12.5% 100% 50.0% 42.9% 50% 45.0% 36.4% 80% 45.3% 30.0% 81.8% 9-15 1-4 2-2 3-13 1-8 2-2 8-16 3-7 1-2 9-20 4-11 4-5 29-64 9-30 9-11 Technical Fouls::NONE

				FG	3P	FT	Re	bou	nds	Fo	uls	ТР	AS	то	ст	Blo	cks	+/-	SI
NO.	Name		Min	M-A	M-A	M-A	OR	DR	TOT	PF	FD	11-	AS	10	31	BS	BA	+/-	1 st F
13	Faith Masonius	F	36:07	3-6	0-0	0-0	5	4	9	4	1	6	5	4	4	0	0	-8	38
0	Shyanne Sellers	G	36:55	10-17	0-2	6-6	2	4	6	4	4	26	3	5	3	0	1	-12	F
1	Diamond Miller	G	31:52	8-17	0-2	11-15	0	6	6	4	9	27	1	3	1	1	0	-12	2 nd F
10	Abby Meyers	G	34:40	5-17	2-8	3-4	2	5	7	4	2	15	1	1	1	0	1	-3	31
12	Elisa Pinzan	G	17:03	2-6	0-2	0-0	0	1	1	1	0	4	2	1	3	0	0	-1	F
3	Lavender Briggs		11:52	1-4	0-2	0-0	0	2	2	0	0	2	0	0	1	0	0	-16	3rd F
5	Brinae Alexander		22:04	1-3	0-2	0-0	3	0	3	4	0	2	1	3	0	0	0	-21	3
24	Bri McDaniel		08:54	0-1	0-0	0-0	1	1	2	4	1	0	0	1	0	1	1	4	Ιř
11	Gia Cooke		00:33	0-0	0-0	0-0	0	0	0	0	0	0	0	0	0	0	0	-1	4th F
Tean	1						2	2	4			0		0					3
Tota	s			30-71	2-18	20-25	15	25	40	25	17	82	13	18	13	2	3	-14	F

Shooting By Period
at FG% 7-24 29.2%
\$PT% 0-4 0.0%
FT% 4-4 100%
ad FG% 8-15 53.3%
\$PT% 1-5 20.0%
d FG% 9-17 52.9%
d FG% 9-17 52.9%
FF% 3-5 60%
\$PT% 1-5 40.0%
\$PT% 1-5 59.0%
\$PT% 1-13 76.9%
\$PT% 1-13 11.1%
\$PT% 2-18 11.1%
\$PT% 2-18 11.1%
\$PT% 2-18 11.1%
\$PT% 2-18 50.0%
\$PEMBER 1 11.1%
\$PT% 2-18 50.0%
\$PEMBER 2-18 11.1%
\$PT% 2-18 50.0%
\$PEMBER 2-18 11.1%
\$PT% 2-18 50.0%
\$PEMBER 2-18 50.0%
\$PEM

				FG	3P	FT	Re	bou	ınds	Fo	uls			то		Blo	cks		ı
NO.	Name		Min	M-A	M-A	M-A	OR	DR	TOT	PF	FD	IP	AS	10	51	BS	BA	+/-	l
25	Monika Czinano	С	32:19	7-10	0-0	3-3	3	4	7	2	4	17	1	5	1	0	1	-6	П
1	Molly Davis	G	27:14	2-5	1-4	0-0	2	2	4	3	1	5	1	0	0	0	0	3	l
20	Kate Martin	G	32:34	2-4	1-2	1-2	1	4	5	0	2	6	6	1	3	1	0	-3	
22	Caitlin Clark	G	36:39	9-26	5-12	10-12	1	11	12	1	8	33	9	6	3	1	1	6	l
24	Gabbie Marshall	G	33:53	3-7	1-3	0-0	1	4	5	3	0	7	1	0	0	0	0	-7	
45	Hannah Stuelke		21:07	4-9	0-0	4-5	2	0	2	2	3	12	0	2	0	0	0	9	l
3	Sydney Affolter		12:00	0-2	0-1	0-0	1	2	3	1	2	0	0	0	0	0	0	8	l
34	AJ Ediger		01:15	0-0	0-0	0-0	0	0	0	0	0	0	0	0	0	0	0	4	
44	Addison O'Grady		02:59	0-1	0-0	0-0	0	2	2	0	0	0	0	1	0	0	0	6	l
Tear	n					2	1	3			0		0					ĺ	
Tota	ils			27-64	8-22	18-22	13	30	43	12	20	80	18	15	7	2	2	4	Ì
	Technical Fouls: NONE																		

Dead Ball Rebounds: 1,0

Shooting By Period

1st FG% 620 30.0%

SPT% 3-7 42.9%

FT% 0-0 0%

SPT% 1-0 0-0%

SPT% 3-3 10.0%

SPT% 1-5 20.0%

FT% 3-3 10.0%

SPT% 1-5 20.0%

FT% 1-5 20.0%

SPT% 1-5 10.0%

SPT% 1-6 10.0%

SPT%

lowa -	- 96	Re	cord: 18	3-4 (10-	1)												
			FG	3P	FT	Re	bou	nds	Fo	uls	TD	AS	Τ0	от	Blo	cks	+/-
NO.	Name	Min	M-A	M-A	M-A	OR	DR	TOT	PF	FD	11-	AS	10	31	BS	BA	+/-
14	McKenna Warnock F	27:25	1-3	0-1	1-3	1	5	6	2	4	3	3	3	0	1	0	5
25	Monika Czinano C	32:11	14-18	0-0	0-0	1	5	6	4	0	28	1	2	2	0	2	15
20	Kate Martin G	33:01	1-4	0-3	1-2	0	6	6	2	2	3	6	2	2	1	0	14
22	Caitlin Clark G	38:31	13-19	6-11	10-11	0	7	7	3	12	42	8	8	2	1	0	16
24	Gabbie Marshall G	23:01	0-2	0-2	0-0	0	0	0	1	2	0	5	1	3	0	0	0
1	Molly Davis	20:13	1-7	1-4	0-0	0	0	0	2	1	3	3	0	0	0	0	11
45	Hannah Stuelke	16:43	5-5	0-0	3-7	0	0	0	2	4	13	0	1	1	0	0	6
3	Sydney Affolter	08:55	2-2	0-0	0-0	1	1	2	1	0	4	1	0	0	0	0	3
Tean	n			1	5	6			0		2						
Tota	ls		37-60	7-21	15-23	4	29	33	17	25	96	27	19	10	3	2	14

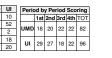
68.4% 33.3% 66.7% 61.1% 40.0% st FG%
3PT%
FT%
and FG%
3PT%
FT%
cd FG%
3PT%
sth FG%
3PT%
fT%
sim FG%
3PT%
FT%
sim FG%
3PT%
FT% 4-10 1-1 57.1% 25.0% 25% 55.6% 25.0% 73.3% 61.7% 33.3% 65.2% 8-14 1-4 1-4 5-9 1-4 11-15 37-60 7-21 15-23

Shooting By Period

	NEB	UI	Ì
Biggest lead	10 (1st 1:28)	18 (3 rd 3:29)	
Best Scoring Run	12(4 th 7:04)	15(2 nd 2:47)	
Lead Changes		1	
Times Tied		1	l
Time with Lead	11:25	27:37	l

Points from	NEB	UI	Perio	od b	y Pe	riod	Sco	ring
Turnovers	9	12		1st	2nd	3rd	4th	TOT
Paint	30	28	L	-	_	-		-
Second Chance	9	7	NEB	21	9	20	26	76
Fast Breaks	9	20	UI	15	26	26	12	80
Bench	11	12	01	13	26	20	13	80

	UMD	UI	Points from	UMD	Г
Biggest lead	0 (48) 0.00)	20 (3 rd 9:36)			۰
	()	- (/	Turnovers	24	ı
Best Scoring Run	7(3 rd 5:07)	7(1st 7:19)	Paint	48	ī
Lead Changes		1	Second Chance	13	ī
Times Tied		0	Fast Breaks	23	ī
Time with Lead	00:12	38:48	Bench	4	ī





Official Basketball Box Score - Final lowa at Penn St. 02/05/23 Bryce Jordan Center, State College 2022-23 Women's Basketball

IOWA - 95 Record: 19-4 (11-1)																				
			FG	3P	FT	Re	bou	ınds	Fo	uls	ΤP		то	от.	Blo	cks	+/-	Shooti	ng By Pe	riod
NO.	Name	Min	M-A	M-A	M-A	OR	DR	TOT	PF	FD	IP	AS	10	51	BS	BA	+/-	1st FG%	8-15	53.39
14	McKenna Warnock	18:28	4-6	1-2	0-0	0	5	5	0	0	9	2	0	1	0	0	20	3PT%	1-6	16.79
25	Monika Czinano (22:36	7-10	0-0	0-0	0	4	4	0	0	14	1	3	1	1	0	33	FT%	2-4	509
20	Kate Martin C	20:32	4-5	1-2	2-2	0	8	8	2	2	11	1	1	0	0	0	28	2 nd FG%	10-15	66.79
22	Caitlin Clark C	31:35	9-17	2-6	3-3	3	7	10	1	3	23	14	4	2	1	0	41	3PT%	2-3	66.79
24	Gabbie Marshall C	19:15	1-2	1-2	0-2	0	2	2	3	1	3	4	0	0	0	0	28	FT%	4-5	809
1	Molly Davis	19:00	2-3	0-1	3-3	1	0	1	1	2	7	0	1	1	0	0	15	3rd FG%	13-17	76.59
45	Hannah Stuelke	20:24	4-5	0-0	1-2	0	8	8	2	3	9	1	2	0	1	0	26	3PT%	3-6	50.09
3	Sydney Affolter	17:10	0-2	0-1	0-0	1	6	7	1	0	0	3	1	1	1	0	18	FT%	3-3	1009
2	Taylor McCabe	12:14	2-4	2-4	0-0	0	0	0	1	0	6	1	1	0	0	0	7	₄th FG%	8-19	42.19
13	Shateah Wetering	06:05	1-3	0-1	0-0	1	1	2	0	0	2	0	0	0	0	0	3	3PT%	1-4	25.09
44	Addison O'Grady	02:19	2-2	0-0	0-0	0	0	0	1	0	4	0	0	0	0	0	3	FT%	1-2	509
34	AJ Ediger	04:04	2-3	0-0	1-2	1	0	1	0	2	5	0	0	0	0	0	1	GM FG%	39-66	59.19
40	Sharon Goodman	03:38	1-3	0-0	0-0	0	1	1	0	0	2	1	0	1	0	0	-1	3PT%	7-19	36.89
23	Jada Gyamfi	02:40	0-1	0-0	0-0	0	0	0	0	0	0	0	0	0	0	1	-2	FT%	10-14	71.49
Tear	n					1	1	2			0		0					Dead	Ball Rebo	ounds: 3.
Tota	ls		39-66	7-19	10-14	8	43	51	12	13	95	28	13	7	4	1	44			
						_			_		_	_	_	_	_		_			

N	C44
	C C

al Basketball Box Score - Final **Iowa at Indiana** non Skjodt Assembly Hall, Bloomi

ocks +/-			Shooti	ng By Pe	riod					
BA		1 st	FG%	8-15	53.3%					
0	20		зрт%	1-6	16.7%					
0	33		FT%	2-4	50%					
0	28	2 nd	FG%	10-15	66.7%					
0	41		3PT%	2-3	66.7%					
0	28		FT%	4-5	80%					
0	15	3 rd	FG%	13-17	76.5%					
0	26	Ш	3PT%	3-6	50.0%					
0	18		FT%	3-3	100%					
0	7	4 th	FG%	8-19	42.1%					
0	3	11.	зрт%	1-4	25.0%					
0	3		FT%	1-2	50%					
0	1	GM	FG%	39-66	59.1%					
0	-1		3PT%		36.8%					
1	-2	П	FT%	10-14	71.4%					
Dead Ball Rehounds: 3 0										

				FG	3P	FT			TP	40	то	ст	Blo	cks	+			
NO.	Name		Min	M-A	M-A	M-A	OR	DR	TOT	PF	FD	11	AS	10	31	BS	ВА	1
14	McKenna Warnock	F	27:31	5-8	2-4	2-2	2	9	11	4	2	14	1	2	0	1	0	-
25	Monika Czinano	С	26:17	3-6	0-0	0-0	1	6	7	5	3	6	2	4	0	1	0	-1
20	Kate Martin	G	35:14	2-7	0-4	2-2	1	6	7	4	1	6	1	1	0	2	0	-
22	Caitlin Clark	G	39:27	12-28	3-11	8-11	1	3	4	4	7	35	10	8	2	0	2	-
24	Gabbie Marshall	G	36:36	1-2	1-1	0-0	0	0	0	2	2	3	2	1	2	0	0	-
1	Molly Davis		04:39	0-2	0-2	0-0	0	1	1	2	0	0	0	0	0	0	0	-
3	Sydney Affolter		06:54	1-3	0-1	0-0	1	2	3	0	0	2	0	1	0	0	1	-
45	Hannah Stuelke		21:05	5-5	0-0	0-8	1	2	3	2	5	10	0	1	0	0	0	-
44	Addison O'Grady		02:17	1-1	0-0	0-0	0	0	0	1	0	2	1	0	0	0	0	
Tear	n				•		2	0	2			0		0				
Tota	ls			30-62	6-23	12-23	9	29	38	24	20	78	17	18	4	4	3	-
													Te	echn	ical	Fou	s::N	o

st FG%
3PT%
FT%
and FG%
3PT%
FT%
rd FG%
3PT%
FT%
FT%
SPT%
FT%
M FG%
3PT%
FT%
FT% 7-19
3-10
2-3
9-12
0-2
2-4
6-15
2-7
4-10
8-16
1-4
4-6
30-62
6-23 36.8% 30.0% 66.7% 75.0% 0.0% 50% 40.0% 28.6% 40% 50.0% 25.0% 48.4% 26.1% 52.2%

						Te	chn	ical	Fouls::
St 51	Record: 13	-11 (4-9)							

FG 3P FT Rebounds Fouls Blocks																					
				FG	3P	FT	Re	ebou	ınds	Fo	uls	f	AS	то.	СТ	Blo	cks	+/-	Shooti	ng By Pe	eriod
NO.	Name		Min	M-A	M-A	M-A	OR	DR	TOT	PF	FD	IP	AS	10	51	BS	BA	+/-	1st FG%	4-21	19.09
1	Ali Brigham	С	18:23	2-4	0-0	0-0	1	1	2	2	0	4	2	0	0	0	1	-25	3PT%	1-5	20.09
4	Shay Ciezki	G	35:52	3-12	3-7	0-0	0	1	-1	2	1	9	0	1	1	0	2	-39	FT%	0-0	09
5	Leilani Kapinus	G	26:49	4-12	1-4	1-3	0	5	5	3	2	10	1	2	1	1	1	-25	2 nd FG%	4-16	25.09
20	Makenna Marisa	G	34:38	1-10	0-4	7-10	1	5	6	1	7	9	6	2	0	0	0	-43	3PT%	1-6	16.79
23	Taniyah Thompson	G	27:14	4-10	1-4	2-2	0	0	0	3	1	11	0	4	1	0	0	-30	FT%	4-5	809
10	Chanaya Pinto		19:29	2-6	1-3	1-2	0	4	4	1	1	6	1	0	2	0	0	-17	3rd FG%	5-11	45.59
12	Kayla Thomas		11:58	0-1	0-0	0-0	0	2	2	0	0	0	0	0	0	0	0	-10	3PT%	3-5	60.09
11	Anna Camden		09:38	0-2	0-2	0-0	0	0	0	1	0	0	0	0	0	0	0	-12	FT%	5-8	62.59
33	Johnasia Cash		07:47	1-4	0-0	0-0	0	1	1	0	0	2	0	1	1	0	0	-10	4 th FG%	4-14	28.69
24	Alexa Williamson		03:25	0-0	0-0	0-0	0	0	0	0	0	0	0	0	1	0	0	-4	3PT%	1-9	11.19
2	Aicha Dia		04:47	0-1	0-1	0-0	1	0	1	0	0	0	0	1	0	0	0	-5	FT%	2-4	509
Tea	n						1	1	2			0		0					GM FG%	17-62	27.49
Tota	ıls			17-62	6-25	11-17	4	20	24	13	12	51	10	11	7	1	4	-44	3PT%	6-25	24.09
												11-17	64.7%								

Period	54
19.0%	12
20.0%	22
0%	33
25.0%	34
16.7%	14
80%	52
45.5%	25
60.0%	21
62.5%	1
28.6%	Tear
11.1%	Tota
50%	
27.4%	
24.0%	
64.7%	

ndia	diana - 87 Record: 23-1 (13-1)																	
				FG	3P	FT	Re	bou	nds	Fo	uls		AS		~=	Blo	cks	,
NO.	Name		Min	M-A	M-A	M-A	OR	DR	TOT	PF	FD	IP	AS	10	51	BS	BA	+/-
54	Mackenzie Holmes	F	36:45	10-17	0-0	4-8	2	4	6	4	6	24	0	2	4	1	1	13
12	Yarden Garzon	G	24:01	3-6	2-3	0-0	2	2	4	5	0	8	1	2	1	1	0	12
22	Chloe Moore-McNeil	G	37:28	1-8	1-4	8-8	1	8	9	3	6	11	3	2	1	0	0	7
33	Sydney Parrish	G	21:27	3-5	2-2	1-2	0	2	2	5	1	9	2	4	1	1	1	0
34	Grace Berger	G	38:43	10-20	0-1	6-10	0	9	9	2	6	26	6	1	1	0	2	9
14	Sara Scalia		32:20	2-6	2-4	2-2	0	1	1	0	3	8	3	0	1	0	0	8
52	Lilly Meister		03:33	0-0	0-0	1-2	1	0	1	0	1	1	0	0	0	0	0	-3
25	Arielle Wisne		00:04	0-0	0-0	0-0	0	0	0	0	0	0	0	0	0	0	0	0
21	Henna Sandvik		05:18	0-0	0-0	0-2	0	1	1	1	1	0	0	0	0	0	0	-2
-1	Lexus Bargesser		00:21	0-0	0-0	0-0	0	0	0	0	0	0	0	0	0	0	0	1
Tear	Team							1	4			0		1				
Tota	ls			29-62	7-14	22-34	9	28	37	20	24	87	15	12	9	3	4	9
Technical Fouls::NONE																		

Shooti	ng By Pe	eriod
1st FG%	8-18	44.4%
3PT%	2-4	50.0%
FT%	1-3	33.3%
2 nd FG%	5-13	38.5%
3PT%	2-4	50.0%
FT%	8-10	80%
3rd FG%	10-19	52.6%
3PT%	1-2	50.0%
FT%	2-2	100%
4th FG%	6-12	50.0%
3PT%	2-4	50.0%
FT%	11-19	57.9%
GM FG%	29-62	46.8%
	7-14	50.0%
FT%	22-34	64.7%

	IOW	PSU					
Biggest lead	49 (4 th 6:08)	1 (1st 8:01)					
Best Scoring Run	15(4 th 6:08)	5(1st 8:01)					
Lead Changes	2						
Times Tied	1						
Time with Lead	38:30	00:27					

Points from	IOW	PSU	Period by Period Scoring											
Turnovers	14	7		1st	2nd	3rd	4th	TOT						
Paint	58	18	iow	40	00	00	40	95						
Second Chance	8	2	IOW	19	26	32	10	95						
Fast Breaks	28	13	PSU	0	12	10	11	51						
Bench	35	8	F30	9	13	10		31						

	IOWA	IND	Points from
Biggest lead	6 (1 st 6:06)	11 (4 th 0:48)	Turnovers
Best Scoring Run	8(1 st 7:56)	7(4 th 7:16)	Paint
Lead Changes		14	Second Char
Times Tied		11	Fast Breaks
Time with Lead	08:35	21:33	Bench

nts from	IOWA	IND	Perio	Period by Period Scoring										
novers	11	14		1st	2nd	3rd	4th	TOT						
nt	44	36	IOWA	40	00	40	0.5	70						
ond Chance	11	4	IOWA	19	20	10	21	/6						
t Breaks	21	20	IND	40	20	00	٥r	07						
nch	14	9	IND	19	20	23	25	87						



@IOWAWBB

BOX SCORES (GAMES 25-28)



Rutgers at Iowa Carver-Hawkeye Arena , Iow

NC44

Wisconsin at lowa
02/15/23 Carver-Hawkeye Arena , Iowa City
2022-23 Women's Basketball

NCAA
· c
Rutgers - 57

Rutge	rs - 57	Re	cord: 10	-16 (4-	10)												
			FG	3P	FT	Re	bou	nds	Fo	uls	TP	AS	то	ет	Blo	cks	+/-
NO.	Name	Min	M-A	M-A	M-A	OR	DR	TOT	PF	FD	11-	АЗ	10	31	BS	BA	+/-
20	Erica Lafayette F	19:05	3-7	0-3	0-0	2	2	4	0	0	6	0	2	0	0	1	-31
54	Chyna Cornwell F	19:18	2-5	0-0	0-0	1	2	3	3	0	4	0	2	1	0	0	-24
22	Kassondra Brown C	28:09	3-10	0-1	0-0	2	1	3	3	2	6	0	3	1	0	1	-34
2	Kaylene Smikle G	32:28	9-14	2-4	8-8	2	3	5	2	6	28	0	2	5	1	0	-36
11	Awa Sidibe G	30:22	1-7	0-0	2-2	0	1	1	3	1	4	1	1	0	1	0	-37
24	Kai Carter	29:00	3-12	0-2	0-0	0	0	0	2	1	6	3	2	1	0	0	-45
4	Antonia Bates	30:28	0-4	0-4	0-0	0	3	3	3	0	0	2	1	0	0	0	-42
31	Abby Streeter	11:10	1-3	1-3	0-0	0	0	0	1	0	3	0	2	0	0	0	-21
Tear	n					0	1	1			0		0				
Tota	ls		22-62	3-17	10-10	7	13	20	17	10	57	6	15	8	2	2	-54

Technical Fouls:Carter 3rd8:44

Shooti	ng By P	eriod
1 st FG%	7-16	43.8%
3PT%	1-5	20.0%
FT%	3-3	100%
2 nd FG%	3-14	21.4%
3PT%	2-6	33.3%
FT%	2-2	100%
3rd FG%	6-18	33.3%
3PT%	0-2	0.0%
FT%	2-2	100%
4th FG%	6-14	42.9%
3PT%	0-4	0.0%
FT%	3-3	100%
GM FG%	22-62	35.5%
3PT%	3-17	17.6%
ET0/	10.10	100.00/

Officials: Kevin Pethel, Bryan Enterline, Kelsey Reynolds

Shooting By Period

isco	onsin - 61	Re	cord: 8-1	9 (3-12	2)												
			FG	3P	FT	Re	bou	nds	Fo	uls	TP	40	то	СТ	Blocks		+/-
NO.	Name	Min	M-A	M-A	M-A	OR	DR	TOT	PF	FD	11-	АЗ	10	31	BS	BA	+/-
25	Serah Williams	14:45	3-4	0-0	1-2	1	4	5	4	2	7	2	3	0	3	0	2
3	Brooke Schramek C	29:52	4-12	1-5	0-0	0	2	2	3	3	9	1	2	2	0	2	-29
5	Julie Pospisilova C	33:18	7-13	2-4	0-0	0	2	2	1	2	16	2	4	2	0	0	-23
11	Maty Wilke C	33:00	4-10	2-7	0-0	2	1	3	1	2	10	3	3	1	0	0	-31
12	Avery LaBarbera C	33:01	2-8	1-5	2-2	0	4	4	1	1	7	5	2	2	0	0	-19
15	Sania Copeland	30:45	3-7	1-5	2-2	1	2	3	1	2	9	2	1	0	1	0	-29
24	Natalie Leuzinger	11:39	1-2	1-2	0-0	0	0	0	0	0	3	0	0	0	0	0	-9
41	Sara Stapleton	04:39	0-0	0-0	0-0	0	0	0	0	0	0	0	1	0	0	0	-4
13	Ronnie Porter	05:29	0-2	0-1	0-0	1	0	1	0	0	0	2	0	0	0	1	-6
44	Mary Ferrito	03:32	0-1	0-1	0-0	0	0	0	0	0	0	0	0	0	0	0	-2
ear	eam						2	4			0		0				
ota	İs		24-59	8-30	5-6	7	17	24	11	12	61	17	16	7	4	3	-30
												т	achr	nical	Fou	le··N	ONE

1 st FG%	7-14	50.0%
3PT%	2-7	28.6%
FT%	0-0	0%
2 nd FG%	5-16	31.3%
3PT%	2-7	28.6%
FT%	0-0	0%
3rd FG%	7-15	46.7%
3PT%	2-7	28.6%
FT%	4-4	100%
4 th FG%	5-14	35.7%
3PT%	2-9	22.2%
FT%	1-2	50%
GM FG%	24-59	40.7%
3PT%	8-30	26.7%
FT%	5-6	83.3%

10-19 2-6 4-5

52.6% 33.3% 80% 83.3% 66.7% 0% 61.5% 42.9% 40.0% 64.3% 42.9% 71.4%

Shooting By Period

3PT% FT% nd FG% 10-12

3PT% FT% 3rd FG% 3PT% FT% 4th FG% 2-3 0-1 8-13 3-7 6-8 8-12

3PT% FT% iM FG% 3PT% FT% 2-5 0-0 36-56 9-21 10-14

				FG	3P	FT	Re	bou	ounds Fouls		Fouls					Blo	cks	
NO.	Name		Min	M-A	M-A	M-A	OR	DR	тот	PF	FD	TP	AS	то	ST	BS	ВА	+/-
14	McKenna Warnock	F	13:52	3-6	1-2	0-0	0	2	2	2	0	7	0	1	0	0	0	30
25	Monika Czinano	С	15:52	4-7	0-0	6-6	2	3	5	2	5	14	0	0	0	0	0	22
20	Kate Martin	G	14:09	3-3	0-0	0-0	0	5	5	2	0	6	5	0	1	0	0	29
22	Caitlin Clark	G	20:37	4-7	2-4	5-6	0	4	4	0	2	15	10	3	3	0	0	47
24	Gabbie Marshall	G	17:48	3-4	2-2	0-0	0	1	1	0	0	8	3	0	2	0	0	24
45	Hannah Stuelke		12:30	4-6	0-0	2-4	3	2	5	0	2	10	0	1	2	0	0	22
1	Molly Davis		27:46	5-7	2-4	5-5	1	1	2	1	2	17	2	1	1	1	0	29
3	Sydney Affolter		18:04	2-4	0-1	2-2	2	2	4	1	1	6	6	1	0	0	0	26
2	Taylor McCabe		17:34	4-7	4-7	0-0	0	3	3	0	2	12	0	1	0	0	0	17
13	Shateah Wetering		17:40	1-4	0-1	0-0	1	1	2	1	0	2	2	2	0	0	1	16
44	Addison O'Grady		09:00	3-3	0-0	0-0	0	3	3	1	1	6	0	2	0	0	0	10
23	Jada Gyamfi		07:34	1-1	1-1	1-2	0	1	1	0	1	4	1	0	0	0	0	-1
34	AJ Ediger		03:47	1-2	0-0	0-0	1	1	2	0	0	2	0	0	0	0	1	-7
40	Sharon Goodman		03:47	1-1	0-0	0-0	0	0	0	0	0	2	0	0	0	1	0	6
Tear	n						1	4	5			0		0				
Tota	ıls			39-62	12-22	21-25	11	33	44	10	16	111	29	12	9	2	2	54

RU UI

0 (1st 10:00) 57 (3rd 0:28

7(4th 4:08) 13(3rd 3:16)

						16	cnn	icai	rouis
Points from	RU	UI	ľ	Per	iod	by P	erio	d Sc	oring
Turnovers	12	23	ľ		1st	2nd	3rd	4th	TOT
Paint	26	54	ľ						
Second Chance	8	19	Ī	RU	18	10	14	15	57
Fast Breaks	8	35	ľ		- 0				

UI 29 31 37 14 111

0-0	0	5	5	2	0	6	5	0	1	0	0	29	2 nd	FG%	12-20	60.09
5-6	0	4	4	0	2	15	10	3	3	0	0	47		3PT%	2-6	33.39
0-0	0	1	1	0	0	8	3	0	2	0	0	24		FT%	5-5	1009
2-4	3	2	5	0	2	10	0	1	2	0	0	22	3 rd	FG%	13-17	76.59
5-5	1	1	2	1	2	17	2	1	1	1	0	29	T.	3PT%	6-8	75.09
2-2	2	2	4	1	1	6	6	1	0	0	0	26		FT%	5-5	1009
0-0	0	3	3	0	2	12	0	1	0	0	0	17	₄th	FG%	5-9	55.69
0-0	1	1	2	1	0	2	2	2	0	0	1	16	1	3PT%	1-3	33.39
0-0	0	3	3	1	1	6	0	2	0	0	0	10		FT%	3-4	759
1-2	0	1	1	0	1	4	1	0	0	0	0	-1	GM	FG%	39-62	62.99
0-0	1	1	2	0	0	2	0	0	0	0	1	-7	1	3PT%	12-22	54.59
0-0	0	0	0	0	0	2	0	0	0	1	0	6		FT%	21-25	84.09
	1	4	5			0		0					_	Dead	Ball Rebo	unds: 3
21-25	11	33	44	10	16	111	29	12	9	2	2	54				,
							Te	chni	cal	Foul	s::N	ONE				

1st FG%	9-16	56.3%
3PT%	3-5	60.0%
FT%	8-11	72.7%
2 nd FG%	12-20	60.0%
3PT%	2-6	33.3%
FT%	5-5	100%
3 rd FG%	13-17	76.5%
3PT%	6-8	75.0%
FT%	5-5	100%
4th FG%	5-9	55.6%
3PT%	1-3	33.3%
FT%	3-4	75%
GM FG%	39-62	62.9%
3PT%	12-22	54.5%
FT%	21-25	84.0%

lowa	- 91		Re	cord: 21	-5 (13-	2)												
				FG	3P	FT	Re	bou	ınds	Fo	uls	TP	AS	то	ST	Blo	cks	+/-
NO.	Name		Min	M-A	M-A	M-A	OR	DR	TOT	PF	FD	11	AS	10	31	BS	BA	+/-
14	McKenna Warnock	Т	28:05	7-11	1-4	1-3	1	2	3	1	2	16	4	2	2	1	1	21
25	Monika Czinano	С	20:40	8-11	0-0	3-4	2	4	6	2	2	19	3	2	0	1	2	22
20	Kate Martin	G	22:36	3-5	1-3	0-0	0	2	2	2	1	7	4	3	1	0	0	19
22	Caitlin Clark	G	28:49	9-12	4-7	2-2	0	6	6	0	2	24	8	3	1	0	0	34
24	Gabbie Marshall	G	23:31	1-3	1-2	0-0	0	2	2	1	0	3	1	0	1	0	0	11
1	Molly Davis		21:55	1-3	0-1	0-0	0	2	2	3	0	2	3	0	1	1	1	18
45	Hannah Stuelke		15:56	3-4	0-0	3-3	0	7	7	2	3	9	0	1	1	0	0	8
3	Sydney Affolter		16:11	2-2	1-1	1-2	0	2	2	1	1	6	1	1	0	0	0	20
44	Addison O'Grady		03:43	0-0	0-0	0-0	0	0	0	0	0	0	1	0	0	0	0	1
2	Taylor McCabe		05:45	1-2	1-2	0-0	0	0	0	0	0	3	0	0	1	0	0	-3
13	Shateah Wetering		05:45	0-2	0-1	0-0	0	0	0	0	0	0	2	1	0	0	0	-3
23	Jada Gyamfi		02:31	0-0	0-0	0-0	0	0	0	0	0	0	0	1	0	0	0	-1
34	AJ Ediger		03:32	0-0	0-0	0-0	0	0	0	0	0	0	0	0	0	0	0	1
40	Sharon Goodman		01:01	1-1	0-0	0-0	0	0	0	0	0	2	0	0	0	0	0	2
Tear	n						2	1	3			0		0				•
Tota	ls			36-56	9-21	10-14	5	28	33	12	11	91	27	14	8	3	4	30

_	-		_		_
Te	chi	าเตลไ	Fou	ls::N	()

	UW	UI	Points from	UW	UI	_					
Biggest lead	7 (48t F 00)	33 (4th 6:10)		OW		Peri	od	by P	erioc	Sc	oring
biggest lead	7 (1° 5:33)	33 (4" 6:10)	Turnovers	12	25		1st	2nd	3rd	4th	TOT
Best Scoring Run	8(4 th 2:51)	14(1st 2:19)	Paint	14	48						
Lead Changes		2	Second Chance	4	6	UW	16	12	20	13	61
Times Tied		3	Fast Breaks	0	11	UI	26	22	25	18	91
Time with Lead	03:37	34:18	Bench	12	22	UI	20	22	25	10	91



Best Scoring Run

ead Changes

NC44

NO. Name 14 McKenna Warnock 25 Monika Czinano

Official Basketball Box Score - Fina Iowa at Maryland 02/21/23 XFINTY Center, College Park

TP AS TO ST

For Max Or Restor Fee Max Or R

23-66 11-38 11-15 19 23 42 14 14 68 14 24 5 3 1 -28

Game Time: 8:00 PM Game Duration: 1:44 Attendance: 9.065

42.9% 40.0% 100% 21.1% 0.0% 50.0% 42.9% 100% 29.4% 36.4% 62.5% 34.8% 28.9% 73.3%

31.8% 33.3% 100%

t FG%
3PT%
FT%
id FG%
3PT%
FT%
d FG%
3PT%
FT%
h FG%
3PT%
FT%
M FG%
3PT%
FT% 6-14 4-10 4-4 4-19 0-10 0-1 8-16 3-7 2-2 5-17 4-11 5-8 23-66 11-38 11-15

FG% 7-22 3PT% 3-9 FT% 2-2

-14 -26 -26 -25 -26 -6 -6 -13



NO. Name

34 Isabelle Bourne
40 Alexis Markowsl
1 Jaz Shelley
4 Sam Haiby
42 Maddie Krull
21 Annika Stewart
14 Callin Hake

Kendall Moriarty
 Maggie Mendelso
 Kendall Coley

Official Basketball Box Score - F Iowa at Nebraska 02/18/23 Pinnacle Bank Arena, Linc 2022-23 Women's Basketball

lowa	- 80		Re	cord: 22	-5 (14-2)																
				FG	3P	FT	Re	ebou	ınds	Fo	uls	TD	AS	то.	СТ	Blo	cks	+/-	Shoo	ing By P	erio
NO.	Name		Min	M-A	M-A	M-A	OR	DR	TOT	PF	FD	IP	AS	10	31	BS	ВА	+/-	1 st FG%	8-16	
14	McKenna Warnock	F	29:26	1-4	1-2	0-0	0	5	5	0	0	3	4	2	0	1	0	21	3PT%	3-5	
25	Monika Czinano	C	25:43	10-13	0-0	0-0	1	6	7	3	1	20	0	3	1	0	0	19	FT%	2-2	
20	Kate Martin	G	28:26	4-6	2-4	0-0	0	1	1	1	0	10	6	2	0	0	0	26	2 nd FG%	8-15	
22	Caitlin Clark	G	33:04	10-21	4-10	6-7	0	5	5	0	6	30	8	3	1	0	2	19	3PT%	3-6	
24	Gabbie Marshall	G	23:47	2-2	2-2	0-0	0	2	2	1	0	6	0	1	3	0	0	8	FT%	0-1	
-1	Molly Davis		19:06	0-0	0-0	0-0	0	2	2	2	0	0	1	1	2	0	0	11	3rd FG%	8-12	
44	Addison O'Grady		07:10	1-3	0-0	0-0	0	0	0	1	0	2	0	0	0	0	1	-3	3PT%	1-4	
45	Hannah Stuelke		16:21	2-5	0-0	0-0	0	1	1	0	0	4	2	2	0	0	1	5	FT%	4-4	
3	Sydney Affolter		09:46	1-2	0-0	0-0	1	3	4	0	1	2	2	0	0	0	0	-6	4th FG%	8-16	
2	Taylor McCabe		05:51	1-2	1-2	0-0	0	0	0	0	0	3	0	0	1	0	0	2	3PT%	3-5	
13	Shateah Wetering		01:20	0-1	0-0	0-0	0	0	0	0	0	0	0	0	0	0	0	-2	FT%	0-0	
Tear	n						3	3	6			0		1					GM FG%	32-59	
Tota	ıls			32-59	10-20	6-7	5	28	33	8	8	80	23	15	8	1	4	20	3PT%	10-20	
													T	echn	ical	Foul	eNi	ONE	FT%	6-7	

l						3	3	ь			0		1				
s			32-59	10-20	6-7	5	28	33	8	8	80	23	15	8	1	4	2
												T	echr	nical	Fou	ls::N	O
		_		40.00													
ska - 60		не	cord: 14			-		-	-								
			FG	3P	FT			ınds		uls	TP	AS	то	ST		cks	+
Name		Min	M-A	M-A	M-A	OR	DR	TOT	PF	FD		70		٥.	BS	BA	Ť
Isabelle Bourne	F	35:28	5-12	2-4	0-0	2	2	4	1	0	12	1	2	2	1	1	-2
Alexis Markowski	С	27:37	5-10	1-3	4-6	6	3	9	1	3	15	0	2	1	0	0	-3
Jaz Shelley	G	38:16	6-13	3-9	4-5	4	5	9	2	3	19	4	4	1	1	0	-2
Sam Haiby	G	24:18	1-7	0-4	0-0	0	1	-1	1	0	2	5	4	3	0	0	-1
Maddie Krull	G	31:50	2-5	1-3	0-0	0	2	2	0	0	5	2	1	0	0	0	-1
Annika Stewart		11:39	1-5	0-2	1-2	2	1	3	1	1	3	1	1	1	0	0	1
Callin Hake		10:35	0-4	0-4	0-0	0	2	2	0	0	0	0	0	0	0	0	1
Kendall Moriarty		14:17	2-8	0-4	0-0	0	3	3	2	0	4	0	2	1	0	0	-1
Maggie Mendelson		05:16	0-0	0-0	0-2	1	1	2	0	1	0	0	0	0	2	0	
Kendall Coley		00:44	0-0	0-0	0-0	0	0	0	0	0	0	0	0	0	0	0	(
						0	3	3			0		0				
s			22-64	7-33	9-15	15	23	38	8	8	60	13	16	9	4	1	4
												T	echr	nical	Fou	ls::N	0

*****	n, rungunus	a Guillion,	Di dec mon	owa	- 68
	Shootii	ng By P	eriod		
1 st	FG%	8-16	50.0%		Name
	3PT%	3-5	60.0%	14	McKenna Warnoo
	FT%	2-2	100%	25	Monika Czinano
-nd	FG%	8-15	53.3%	20	Kate Martin
20				22	Caitlin Clark
	3PT%	3-6	50.0%	24	Gabbie Marshall
	FT%	0-1	0%	1	Molly Davis
3 rd	FG%	8-12	66.7%		Hannah Stuelke
	3PT%	1-4	25.0%	3	Sydney Affolter
	FT%	4-4	100%	-	
4th	FG%	8-16	50.0%	2	Taylor McCabe
4				44	Addison O'Grady
	3PT%	3-5	60.0%	Tear	n
	FT%	0-0	0%	Tota	ıls

FT%	6-7	85.7%
	0 11 0 1	

GM	FG%	32-59	54.2%	Ŀ
	3PT%	10-20	50.0%	
	FT%	6-7	85.7%	M
	Dead	Ball Rebo	unds: 0, 0	T T
	Shooti	ng By Pe	riod	- F
1 st	FG%	5-17	29.4%	
	зрт%	0-6	0.0%	
	FT%	4-6	66.7%	
2nd	FG%	8-17	47.1%	
	3PT%	3-8	37.5%	
	FT%	0-0	0%	
3 rd	FG%	4-14	28.6%	
	3PT%	1-7	14.3%	
	FT%	5-7	71.4%	
4 th	FG%	5-16	31.3%	Ī
	3PT%	3-12	25.0%	T
	FT%	0-2	0%	-
GM	FG%	22-64	34.4%	
	3PT%	7-33	21.2%	
	FT%	9-15	60.0%	В
	Dead	Ball Rebo	unds: 5, 0	P

Record: 22

Min M-A

F 27:38 3-14

C 31:02 2-5

G 23:31 2-7

G 35:31 5-13

C 30:02 5-14

G 29:02 10:11 13:40 22:39 05:16 5-11 0-1 1-2 5-11 0-2 5-10 0-1 0-0 1-4 0-2

3P M-A 1-8 0-0 0-3 4-10

Maryl	land - 96	R	ecord: 2	23-5 (14-3	3)												
			FG	3P	FT	Re	bou	ınds	Fo	uls	TP	۸C	то	ет	Blo	cks	+/-
NO.	Name	Min	M-A	M-A	M-A	OR	DR	TOT	PF	FD	115	~	10	31	BS	BA	+/-
13	Faith Masonius	F 35:30	4-8	0-1	0-0	4	1	5	3	0	8	2	3	3	0	0	24
0	Shyanne Sellers	G 33:15	6-17	3-7	2-3	1	9	10	1	5	17	7	4	2	0	2	22
1	Diamond Miller	G 26:24	4-10	0-2	8-8	1	2	3	2	5	16	4	1	3	0	0	12
10	Abby Meyers	G 27:19	3-6	2-3	0-0	3	6	9	2	2	8	5	1	3	1	0	22
12	Elisa Pinzan	G 11:48	2-5	0-1	0-0	0	0	0	2	0	4	1	1	2	0	0	3
3	Lavender Briggs	31:10	6-10	3-3	4-4	2	3	5	1	2	19	0	1	1	0	0	30
5	Brinae Alexander	29:45	9-14	6-9	0-0	0	2	2	1	0	24	0	0	1	0	0	32
24	Bri McDaniel	02:41	0-0	0-0	0-0	0	0	0	2	0	0	0	0	0	0	0	-3
2	Ava Sciolla	01:04	0-0	0-0	0-0	0	0	0	0	0	0	0	0	0	0	0	-1
15	Mila Reynolds	01:04	0-1	0-0	0-0	0	0	0	0	0	0	0	0	0	0	1	-1
Tear	n					2	3	5			0		1				
Tota	ıls		34-71	14-26	14-15	13	26	39	14	14	96	19	12	15	1	3	28

-6 100% -13 61.5% -2 50.0% -7 85.7% -71 47.9% -26 53.8% -15 93.3%
-13 61.5% -2 50.0% -7 85.7% -71 47.9%
-13 61.5% -2 50.0% -7 85.7%
-13 61.5% -2 50.0%
13 61.5%
13 61.5%
4 75.0%
18 50.0%
-0 0%
11 03.0%

	IOW	NEB
Biggest lead	29 (4 th 3:12)	0 (1 st 10:00)
Best Scoring Run	17(4 th 3:12)	9(4 th 1:57)
Lead Changes	()
Times Tied		I
Time with Lead	37:19	00:00

Points from	IOW	NEB	Perio	od b	y Pe	riod	Sco	ring
Turnovers	17	10		1st	2nd	3rd	4th	TOT
Paint	36	26	IOW	~4	40	~4		80
Second Chance	4	12	IOW	21	19	21	19	80
Fast Breaks	2	2	NEB		40		40	-00
Bench	11	7	INER	14	19	14	13	00

> IOW UMD Points Turno Paint Secon Fast E Benci Biggest lead 5 (1 st 4:29) 30 (4 th 4:25) Best Scoring Run 7 (4 th 2:40) 14 (2 nd 5:32) Lead Changes Time with Lead 08:50

ts from	IOW	UMD	Perio	d b	y Pe	riod	Sco	ring
overs	13	24		1st	2nd	3rd	4th	TOT
i	24	24		-				
nd Chance	15	13	IOW	20	8	21	19	68
Breaks	18	26	UMD	40	07	07	22	00
:h	19	43	ONID	19	21	2/	23	96





@IOWAWBB

BOX SCORES (GAMES 29-32)



Indiana at Iowa 02/26/23 Carver-Hawkeye Arena , Iowa City 2022-23 Women's Basketbal

		FG 3P FT Rebounds Fo		uls					Blocks									
NO.	Name		Min	M-A	M-A	M-A			тот	-	FD	TP	AS	то	ST	BS	ВА	+/-
54	Mackenzie Holmes	F	37:23	8-10	0-0	5-6	1	5	6	4	4	21	2	4	1	1	0	2
12	Yarden Garzon	G	36:22	1-6	1-5	4-4	1	13	14	2	2	7	1	0	3	1	0	6
22	Chloe Moore-McNeil	G	33:33	6-12	2-5	4-4	2	1	3	4	5	18	3	0	1	0	0	3
33	Sydney Parrish	G	33:16	6-12	3-7	3-3	2	3	5	4	2	18	2	3	1	0	2	-6
34	Grace Berger	G	35:18	8-15	0-2	0-0	1	3	4	2	4	16	8	1	0	0	0	-3
14	Sara Scalia		21:27	2-8	1-5	0-0	0	3	3	0	0	5	1	0	0	0	0	-4
52	Lilly Meister		02:37	0-0	0-0	0-0	0	0	0	0	0	0	0	0	0	0	0	-3
21	Henna Sandvik		00:04	0-0	0-0	0-0	0	0	0	0	0	0	0	0	0	0	0	0
Tear	n						0	1	1			0		0				•
Tota	ls			31-63	7-24	16-17	7	29	36	16	17	85	17	8	6	2	2	-1

		g,	
1 st	FG%	8-17	47.1%
	зрт%	1-6	16.7%
	FT%	1-1	100%
2 nd	FG%	8-14	57.1%
	3РТ%	1-5	20.0%
	FT%	4-4	100%
3 rd	FG%	7-18	38.9%
	3РТ%	3-7	42.9%
	FT%	2-3	66.7%
4 th	FG%	8-14	57.1%
	3PT%	2-6	33.3%
	FT%	9-9	100%
GM	IFG%	31-63	49.2%
	3PT%	7-24	29.2%
1	FT%	16-17	94.1%

FG M-A 2-5 2-8 2-13 2-11 3-8 2-4 2-3 7-13 NO. Name

34 Caitlyn Harper

5 Cassidy Hardin

10 Jeanae Terry

11 Lasha Petree

23 Abbey Ellis

33 Madison Layden

35 Rickie Woltman

3 Javla Smith M-A M-A OR DR TOT PF FD | M-A | OR OR 1 1-3 | 0-0 | 0 | 1 2-7 | 0-0 | 0 | 2 0-0 | 2-4 | 5 | 7 1-7 | 2-2 | 1 | 2 2-6 | 0-0 | 0 | 4 0-0 | 0-0 | 3 | 5 2-3 | 0-0 | 3 | 2 0-0 | 0-0 | 1 | 0 G 32:41 G 32:06 G 21:05 G 26:34 19:22 19:08 25:18 3 Jayla Smith 14 Ava Learn

4-16 0-7 2-2 6-15 1-4 2-4 5-16 3-7 2-2 7-19 4-10 0-0 22-66 8-28 0.09 nd FG%
3PT%
FT%
rd FG%
3PT%
FT%
th FG%
3PT%
FT%
SM FG%
3PT%
FT% 40.0% 25.0% 50% 31.3% 42.9% 100% 36.8% 40.0% 0% 33.3% 28.6% 75.0%

lowa	- 86	Re	cord: 2	3-6 (15-3	1)												
		T	FG	3P	FT	Re	bοι	ınds	Fo	uls	TD	AS	то	ет	Blo	cks	+/-
NO.	Name	Min	M-A	M-A	M-A	OR	DR	TOT	PF	FD	11-	АЗ	10	31	BS	BA	+/-
14	McKenna Warnock	35:02	3-7	2-5	0-0	0	3	3	4	0	8	1	2	0	2	1	6
25	Monika Czinano	32:46	4-8	0-0	5-5	2	7	9	4	3	13	1	1	1	0	0	1
20	Kate Martin	28:10	6-9	3-4	4-5	0	1	1	4	3	19	4	1	0	0	1	12
22	Caitlin Clark	37:52	12-22	4-12	6-8	0	9	9	3	6	34	9	2	1	0	0	1
24	Gabbie Marshall	33:37	3-5	2-4	0-0	0	0	0	0	1	8	1	1	1	0	0	2
1	Molly Davis	12:12	1-3	0-1	0-0	0	0	0	0	2	2	1	0	1	0	0	-2
45	Hannah Stuelke	12:12	1-2	0-0	0-2	1	4	5	1	1	2	1	0	1	0	0	-5
3	Sydney Affolter	08:09	0-2	0-2	0-0	0	0	0	1	0	0	0	0	0	0	0	-10
Tear	m					0	1	1			0		0				
Tota	ils		30-58	11-28	15-20	3	25	28	17	16	86	18	7	5	2	2	1
												Τ.			F	A1	ONE

ш		Shooti	ng By Pe	erioa
Т	1 st	FG%	9-14	64.3%
1		3PT%	4-7	57.1%
		FT%	1-3	33.3%
Т	2 nd	FG%	6-15	40.0%
		3PT%	2-7	28.6%
		FT%	3-4	75%
	3rd	FG%	6-15	40.0%
Ш		3PT%	2-8	25.0%
)		FT%	7-8	87.5%
4	4 th	FG%	9-14	64.3%
J		3PT%	3-6	50.0%
Ε		FT%	4-5	80%
	GM	FG%	30-58	51.7%
		3PT%	11-28	39.3%
		FT%	15-20	75.0%

NO. Name

14 McKenna Warnock
25 Monika Czinano
20 Kate Martin
22 Caitlin Clark
24 Gabbie Marshall
1 Molly Davisk
45 Hannah Stuelke
3 Sydney Affolder
2 Taylor McCabe
44 Addison O Grady
Team

	JOI G. 2-																		
	FG	3P	FT	Re	bou	ınds	Fo	uls	TP	40	то	ST	Blo	cks	+/-		Shooti	ng By Pe	riod
n	M-A	M-A	M-A	OR	DR	TOT	PF	FD	IP	AS	10	31	BS	BA	+/-	1 st	FG%	8-18	44.4%
9	3-7	0-3	3-4	0	4	4	0	2	9	2	1	2	0	1	3		3PT%	1-8	12.5%
37	6-7	0-0	2-2	0	4	4	2	3	14	1	3	1	1	1	12		FT%	2-2	100%
16	2-7	1-4	2-2	1	6	7	1	2	7	5	2	2	0	1	17	2 nd	FG%	2-10	20.0%
14	8-18	3-9	3-3	0	8	8	4	6	22	4	4	0	1	2	23		3PT%	2-5	40.0%
57	4-7	3-5	0-0	0	3	3	0	0	11	2	2	2	0	0	9		FT%	4-4	100%
25	0-1	0-1	0-0	0	0	0	2	1	0	3	2	0	0	0	-9	3rd	FG%	6-13	46.2%
37	2-7	0-0	0-0	2	1	3	0	2	4	0	0	1	1	4	6	Γ	3PT%	1-5	20.0%
3	0-0	0-0	2-2	1	1	2	0	1	2	0	0	0	0	0	-6		FT%	3-3	100%
51	0-0	0-0	0-0	0	0	0	0	0	0	0	0	0	0	0	-1	⊿th	FG%	9-13	69.2%
51	0-0	0-0	0-0	0	1	1	0	0	0	0	0	0	0	0	1	-	3PT%	3-4	75.0%
				2	3	5			0		1						FT%	3-4	75%
	25-54	7-22	12-13	6	31	37	9	17	69	17	15	8	3	9	11	GN	FG%	25-54	46.3%
									Tec	hnic	al Fo	ule	Clar	k one	0:33	1	3PT%	7-22	31.8%
															0.00		FT%	12-13	92.3%
																_	Dead	Ball Rebo	unds: 0, 0

- 14	1 /0	
d Ball	Dead	

	IU	UI
Biggest lead	2 (1 st 9:34)	11 (1 st 7:28)
Best Scoring Run	8(2 nd 2:20)	13(1st 7:28)
Lead Changes		9
Times Tied		4
Time with Lead	02:31	35-22

Points from	IJ	U	Period by Period Scoring									
Turnovers	6	15		1st	2nd	3rd	4th	TOT				
Paint	28	32		40	21		07	0.5				
Second Chance	8	7	IU	18	21	19	2/	85				
Fast Breaks	7	18		00	17	04	OF.	86				
Bench	5	4	UI	23	17	21	25	80				

	PUR	IOW	Points from	PUR	IOW	In :		_		_	
ggest lead	4 (ord c.ozy	15 (4 th 5:29)		1 011		Perio					
ggoot load	1 (3 ' 6:27)	15 (4 5:29)	Turnovers	11	14		1st	2nd	3rd	4th	TOT
st Scoring Run	6(3 rd 7:36)	7(3 rd 3:35)	Paint	22	28	PUR	-	-	15	Ė	
ad Changes		2	Second Chance	16	6	PUK	10	15	15	18	58
mes Tied		2	Fast Breaks	8	18	low	19	10	16	04	69
me with Lead	01:02	37:50	Bench	26	6	IOW	19	10	10	24	69

Min FG M-A C 29:37 6-7 G 31:46 2-7 G 35:44 8-18 G 32:57 4-7 10:25 0-1 16:37 2-7 09:13 0-0 00:51 0-0 00:51 0-0

Maryl	and - 84		Re	cord: 25	5-6													
				FG	3P	FT	Re	bou	ınds	Fo	uls	TP	AS	то	ет	Blo	cks	+/-
NO.	Name		Min	M-A	M-A	M-A	OR	DR	TOT	PF	FD	11-	АЗ	10	31	BS	BA	+/-
13	Faith Masonius	F	32:55	3-5	0-1	4-4	1	4	5	4	3	10	5	0	0	1	1	-5
0	Shyanne Sellers	G	33:12	5-13	0-2	0-0	2	4	6	3	4	10	8	4	0	0	2	-10
1	Diamond Miller	G	32:29	4-9	1-3	12-16	0	6	6	3	10	21	5	4	4	2	1	-5
10	Abby Meyers	G	36:43	7-12	3-6	4-4	1	5	6	2	4	21	2	2	2	0	0	4
12	Elisa Pinzan	G	05:30	2-4	0-0	0-0	0	0	0	2	0	4	0	0	0	0	0	-1
3	Lavender Briggs		29:52	3-7	2-5	0-0	2	3	5	2	0	8	1	1	0	0	0	-12
5	Brinae Alexander		22:53	2-6	2-5	0-0	0	1	1	1	0	6	0	0	0	0	0	6
24	Bri McDaniel		06:26	2-3	0-1	0-0	0	0	0	2	0	4	0	1	0	0	0	-2
Tear	n						1	4	5			0		0				
Tota	ls			28-59	8-23	20-24	7	27	34	19	21	84	21	12	6	3	4	-5
													Te	echn	ical	Fou	ls::N	ONE

FG% 3PT% FT% 50.0% 66.7% F1% d FG% 3PT% FT% rd FG% 50.0% 44.4% 100% 9-18 4-9 2-2 7-18 1-5 4-4 6-11 1-5 10-12 28-59 8-23 38.9% 20.0% 100% 54.5% 3PT% FT% th FG% 3PT% FT% 20.0% 83.3% 47.5% 34.8%

50.09

83.3%

NO. Nam

Ohio	State - 72		Re	cord: 2	5-7													
				FG	3P	FT	Re	bοι	ınds	Fo	uls	ΤP	AS	то	ет	Blo	cks	+/-
NO.	Name		Min	M-A	M-A	M-A	OR	DR	TOT	PF	FD	11	AS	10	31	BS	BA	+/-
22	Eboni Walker	F	10:12	0-4	0-0	0-0	1	3	4	0	0	0	1	1	1	0	0	-12
32	Cotie McMahon	F	38:25	8-18	0-1	7-9	3	4	7	4	7	23	3	2	4	1	0	-36
1	Rikki Harris	G	25:40	0-8	0-5	0-2	0	3	3	4	4	0	5	1	2	0	0	-16
2	Taylor Thierry	G	30:41	5-9	1-2	2-5	4	1	5	3	5	13	3	1	2	0	0	-21
24	Taylor Mikesell	G	34:30	8-13	6-10	2-2	0	0	0	4	1	24	2	1	2	0	0	-27
4	Jacy Sheldon		17:13	0-4	0-1	1-2	1	0	1	1	1	1	4	4	1	0	0	-20
23	Rebeka Mikulasikova		07:10	0-3	0-3	0-0	0	1	1	2	0	0	0	1	0	1	0	-16
5	Emma Shumate		25:16	2-9	2-9	0-0	0	0	0	2	0	6	0	0	1	0	0	-17
3	Hevynne Bristow		09:18	0-0	0-0	2-2	0	3	3	4	1	2	1	1	0	0	0	-3
11	Kaia Henderson		01:35	1-1	1-1	0-0	0	0	0	0	0	3	0	0	0	0	0	3
Tear	n						3	2	5			0		0				•
Tota	ls			24-69	10-32	14-22	12	17	29	24	19	72	19	12	13	2	0	-33

L		3PT%	1-7	14.3%
L		FT%	0-0	0%
ı	2 nd	FG%	5-18	27.8%
L		зрт%	1-8	12.5%
ı		FT%	4-6	66.7%
ı	3 rd	FG%	9-17	52.9%
ı		зрт%	4-7	57.1%
ı		FT%	8-11	72.7%
ı	4 th	FG%	6-16	37.5%
1		зрт%	4-10	40.0%
1		FT%	2-5	40%
1	GM	FG%	24-69	34.8%
Ξ		зрт%	10-32	31.3%
		FT%	14-22	63.6%
		Dead	Ball Rebo	unds: 5, 0

Shooting By Period 1st FG% 4-18 22.2%

owa -	- 09	ne	Coru: 25	-0													
			FG	3P	FT	Re	bou	nds	Fo	uls	Ŧ	AS	τ0	СТ.	Blo	cks	+/-
NO.	Name	Min	M-A	M-A	M-A	OR	DR	TOT	PF	FD	IP	AS	10	31	BS	ВА	+/-
14	McKenna Warnock F	30:17	6-12	3-8	6-6	1	7	8	3	4	21	2	3	1	1	0	7
25	Monika Czinano C	37:42	7-12	0-0	1-1	5	3	8	4	3	15	2	1	0	1	2	4
20	Kate Martin G	31:54	4-10	0-5	2-2	1	8	9	4	3	10	7	4	1	1	1	3
22	Caitlin Clark G	36:39	7-18	5-13	3-6	0	5	5	3	9	22	9	2	0	1	0	6
24	Gabbie Marshall G	39:21	7-14	7-13	0-0	0	1	1	1	0	21	2	0	1	0	0	0
1	Molly Davis	08:21	0-1	0-1	0-0	0	0	0	1	0	0	0	0	2	0	0	2
45	Hannah Stuelke	05:16	0-1	0-0	0-0	2	0	2	2	0	0	1	1	1	0	0	3
3	Sydney Affolter	09:52	0-0	0-0	0-0	0	0	0	3	0	0	1	0	0	0	0	2
44	Addison O'Grady	00:38	0-0	0-0	0-0	0	0	0	0	0	0	0	0	0	0	0	-2
Tear	n					2	2	4			0		1				
Tota	ls		31-68	15-40	12-15	11	26	37	21	19	89	24	12	6	4	3	5

	Shooti	ng By Pe	riod
1 st	FG%	10-15	66.7%
	зрт%	5-8	62.5%
	FT%	1-1	100%
2 ^{nc}	FG%	8-20	40.0%
	3PT%	4-13	30.8%
	FT%	1-1	100%
3 rd	FG%	5-16	31.3%
	3PT%	3-10	30.0%
	FT%	4-6	66.7%
4 th	FG%	8-17	47.1%
	3РТ%	3-9	33.3%
	FT%	6-7	85.7%
GN	IFG%	31-68	45.6%
		15-40	
	FT%	12-15	80.0%

14	McKenna Warnock F	33:44	1-5	0-2	2-2	1	10	11	3	3	4	2	2	2	0	0	
25	Monika Czinano C	25:32	11-12	0-0	4-6	1	6	7	4	4	26	0	3	0	0	0	
20	Kate Martin G	22:01	5-6	1-1	2-2	0	2	2	3	1	13	3	4	0	0	0	
22	Caitlin Clark G	33:29	9-17	5-11	7-8	2	8	10	2	8	30	17	2	1	0	1	
24	Gabbie Marshall G	32:09	3-4	3-3	0-0	0	1	1	0	0	9	2	1	2	0	0	
3	Sydney Affolter	19:25	2-3	0-0	7-8	0	3	3	0	6	11	1	2	1	0	1	
1	Molly Davis	10:46	1-2	0-0	2-2	0	0	0	3	1	4	0	1	0	0	0	
45	Hannah Stuelke	11:15	3-5	0-0	0-1	1	3	4	2	1	6	0	0	0	0	0	
44	Addison O'Grady	01:42	1-1	0-0	0-0	0	0	0	1	0	2	0	0	0	0	0	
2	Taylor McCabe	03:36	0-2	0-1	0-0	0	1	1	0	0	0	0	0	0	0	0	
13	Shateah Wetering	02:46	0-0	0-0	0-0	0	1	1	1	0	0	0	1	0	0	0	
34	AJ Ediger	00:37	0-0	0-0	0-0	1	0	1	0	0	0	0	0	0	0	0	
23	Jada Gyamfi	01:35	0-1	0-0	0-0	0	0	0	0	0	0	0	0	0	0	0	
40	Sharon Goodman	01:23	0-0	0-0	0-0	0	0	0	0	0	0	0	0	0	0	0	١

FG 3P M-A M-A

+/-	1 st FG%	10-12	83.3%
35	3PT%	3-4	75.0%
23	FT%	3-3	100%
22	2 nd FG%	11-17	64.7%
43	3PT%	2-4	50.0%
29	FT%	11-13	84.6%
19	3rd FG%	8-15	53.3%
-3	3PT%	3-6	50.0%
3	FT%	3-5	60%
4	4th FG%	7-14	50.0%
-3	3PT%	1-4	25.0%
-1	FT%	7-8	87.5%
0	GM FG%	36-58	62.1%
-3	3PT%	9-18	50.0%
-3	FT%	24-29	82.8%
	Dead	Ball Reb	ounds: 1, 0
22			

Shooting By Period

36-58 9-18 24-29 9 36 45 19 24 105 25 16 6 0 2 33

Technical Fouls: NONE

	MAR	IOWA
Biggest lead	2 (1st 8:53)	12 (1 st 4:42)
Best Scoring Run	10(2 nd 2:58)	10(1st 4:42)
Lead Changes		2
Times Tied		2
Time with Lead	00:27	38:03

oints from	MAR	IOWA	Perio	d by	/ Per	iod	Sco	ring
urnovers	16	22		1st	2nd	3rd	4th	TOT
aint	24	28	MAR	- 4	٠.		-	٠.
econd Chance	12	9	MAH	18	24	19	23	84
ast Breaks	10	13	IOWA	00	01	47	٥r	00
ench	18	0	IOWA	20	21	17	25	89

osu	IOW	ħ
1 (1st 7:36)	38 (4 th 4:21)	ľ
6(3 rd 9:02)	16(1 st 1:59)	ħ
	4	
	0	ſ
01:29	36:59	Ī
	6(3 rd 9:02)	1 (1 st 7:36) 38 (4 th 4:21) 6(3 rd 9:02) 16(1 st 1:59) 4 0

Points from	OSU	IOW	Perio	od b	y Pe	riod	Sco	ring
Turnovers	14	13		1st	2nd	3rd	4th	TOT
Paint	24	52		9	45	30		72
Second Chance	6	11	osu	9	15	30	18	/2
Fast Breaks	7	14	IOW	20	or.	00	00	105
Bench	12	23	IOW	26	35	22	22	105



29 NCAA Tournaments • 8 Sweet Sixteens • 4 Elite Eights • 1993 NCAA Final Four • 15 Big Ten Titles

Molly Davis



Guard • 5-7 • Senior Midland, Mich. H.H. Dow/Central Michigan

- Earned Second Team All-MAC honors
- Led team with an 18.6 points per game scoring average
- Ranks first in Central Michigan history with a 17.7 points per game average; 11th in points (1,434); seventh in assists (346); sixth in career free throw percentage (.794); eighth in career 3-pointers (187)
- · Scored in double figures in 20 games

In 2022-23

- Had 2 blocks against Oregon State (11/25) to set new single game high.
- Recorded a season-high 17 points against Rutgers (2/12), going 5-7 from the floor and 5-5 from the charity stripe.
- Made first start as a Hawkeye against No. 2 Ohio State (Jan. 23)

2022-23 Game-by-Game

				Tot	al	3-Point	ers	Free t	hrows		Rebo	unds	6							
Opponent	Date	GS	MIN	FG-FGA	PCT	3FG-3FGA	PCT	FT-FTA	PCT	OFF	DEF	тот	AVG	PF	Α	то	BLK	STL	PTS	AVG
Southern U.	11/07/2022		23:34	3-5	.600	1-3	.333	0-0	.000	0	3	3	3.0	2	4	3	0	0	7	7.0
Evansville	11/10/2022		24:16	2-5	.400	0-1	.000	1-1	1.000	1	6	7	5.0	0	5	5	1	2	5	6.0
at Drake	11/13/2022		28:53	1-4	.250	0-0	.000	2-4	.500	2	2	4	4.7	1	3	2	0	3	4	5.3
at Kansas St.	11/17/2022		22:43	2-4	.500	1-3	.333	4-4	1.000	1	0	1	3.8	1	0	3	0	1	9	6.3
Belmont	11/20/2022		24:05	3-5	.600	1-2	.500	0-0	.000	0	1	1	3.2	0	2	0	0	1	7	6.4
vs Oregon St.	11/25/2022		12:34	1-2	.500	1-2	.500	0-0	.000	0	1	1	2.8	2	1	1	2	0	3	5.8
vs UConn	11/27/2022		06:01	0-0	.000	0-0	.000	0-0	.000	1	0	1	2.6	0	1	0	0	0	0	5.0
NC State	12/01/2022		14:52	0-2	.000	0-1	.000	0-0	.000	0	0	0	2.3	1	2	0	0	1	0	4.4
at Wisconsin	12/04/2022		22:59	5-5	1.000	3-3	1.000	0-0	.000	0	1	1	2.1	4	1	1	0	0	13	5.3
Iowa St.	12/07/2022		21:42	1-2	.500	0-1	.000	0-0	.000	0	2	2	2.1	2	4	1	0	0	2	5.0
Minnesota	12/10/2022		20:42	0-3	.000	0-1	.000	3-4	.750	0	3	3	2.2	3	3	0	0	2	3	4.8
UNI	12/18/2022		08:22	1-2	.500	1-2	.500	0-0	.000	0	1	1	2.1	0	1	3	0	1	3	4.7
Dartmouth	12/21/2022		20:41	3-3	1.000	2-2	1.000	0-0	.000	0	0	0	1.9	0	1	0	0	1	8	4.9
Purdue	12/29/2022		20:17	0-3	.000	0-1	.000	1-2	.500	0	1	1	1.9	0	1	1	0	0	1	4.6
at Illinois	01/01/2023		10:48	0-0	.000	0-0	.000	0-0	.000	0	2	2	1.9	2	2	2	1	1	0	4.3
at Michigan	01/07/2023		21:10	3-4	.750	0-1	.000	2-2	1.000	1	1	2	1.9	1	4	0	0	0	8	4.6
Northwestern	01/11/2023		21:39	1-3	.333	0-1	.000	0-0	.000	0	1	1	1.8	2	2	3	1	0	2	4.4
Penn St.	01/14/2023		18:14	0-1	.000	0-1	.000	5-6	.833	0	2	2	1.8	0	3	1	0	0	5	4.4
at Michigan St.	01/18/2023		28:58	2-3	.667	1-2	.500	2-2	1.000	0	1	1	1.8	3	4	4	0	0	7	4.6
at Ohio St.	01/23/2023	*	30:28	1-4	.250	1-3	.333	0-0	.000	0	2	2	1.8	4	1	1	0	1	3	4.5
Nebraska	01/28/2023	*	27:14	2-5	.400	1-4	.250	0-0	.000	2	2	4	1.9	3	1	0	0	0	5	4.5
Maryland	02/02/2023		20:13	1-7	.143	1-4	.250	0-0	.000	0	0	0	1.8	2	3	0	0	0	3	4.5
at Penn St.	02/05/2023		19:00	2-3	.667	0-1	.000	3-3	1.000	1	0	1	1.8	1	0	1	0	1	7	4.6
at Indiana	02/09/2023		04:39	0-2	.000	0-2	.000	0-0	.000	0	1	1	1.8	2	0	0	0	0	0	4.4
Rutgers	02/12/2023		27:46	5-7	.714	2-4	.500	5-5	1.000	1	1	2	1.8	1	2	1	1	1	17	4.9
Wisconsin	02/15/2023		21:55	1-3	.333	0-1	.000	0-0	.000	0	2	2	1.8	3	3	0	1	1	2	4.8
at Nebraska	02/18/2023		19:06	0-0	.000	0-0	.000	0-0	.000	0	2	2	1.8	2	1	1	0	2	0	4.6
at Maryland	02/21/2023		10:11	0-1	.000	0-1	.000	3-3	1.000	0	0	0	1.7	0	1	2	0	0	3	4.5
Indiana	02/26/2023		12:12	1-3	.333	0-1	.000	0-0	.000	0	0	0	1.7	0	1	0	0	1	2	4.4
vs Purdue	03/03/2023		10:25	0-1	.000	0-1	.000	0-0	.000	0	0	0	1.6	2	3	2	0	0	0	4.3
vs Maryland	03/04/2023		08:22	0-1	.000	0-1	.000	0-0	.000	0	0	0	1.5	1	0	0	0	2	0	4.2
vs Ohio St.	03/05/2023		10:46	1-2	.500	0-0	.000	2-2	1.000	0	0	0	1.5	3	0	1	0	0	4	4.2
Totals		2	594:47	42-95	.442	16-50	.320	33-38	.868	10	38	48	1.5	48	60	39	7	22	133	4.2

Player Averages

Games Played	Minutes/ game	Points/ game	FG Pct	3FG Pct	FT Pct	Rebounds/ game	Assists/ game	Turnovers/ game	Assist/Turnover ratio	Steals/ game	Blocks/ game
32	18.6	4.2	44.2	32.0	86.8	1.5	1.9	1.2	1.5	0.7	0.2

Statistic	Value	
Points	33	vs Ohio 03/12/21
Rebounds	10	vs Dayton 11/21/19, at Ohio 01/02/21
Assists	12	at Buffalo 12/29/21
Steals	5	vs Iowa 03/21/21, at Northeastern 11/26/21
Blocks	2	vs Oregon St. 11/25/22
FG Made	12	at Akron 01/23/21
FG Attempts	28	at Toledo 01/12/22
3FG Made	6	at Buffalo 01/29/20, at Akron 01/23/21
3FG Attempts	14	at Green Bay 12/20/21
FT Made	12	vs NIU 03/10/21
FT Attempts	14	vs NIU 03/10/21

				Field Go	als	3-Poir	nt	F-Thro	ws		Rebo	unds							Scor	ing
SEASON	TEAM	GP-GS	MIN/AVG	FG-FGA	FG%	3FG-3FGA	3FG%	FT-FTA	FT%	OFF	DEF	TOT	AVG	PF-FO	Α	то	BLK	STL	PTS	AVG
2019-20	CMU	30-30	1089/36.3	155-317	.489	60-152	.395	60-84	.714	18	110	128	4.3	83-2	133	106	4	40	430	14.3
2020-21	CMU	27-27	1022/37.9	195-398	.490	76-200	.380	96-116	.828	28	98	126	4.7	74-1	101	95	8	45	562	20.8
2021-22	CMU	24-24	862/35.9	150-378	.397	52-186	.280	94-115	.817	18	72	90	3.8	58-4	112	97	7	30	446	18.6
2022-23	lowa	32-2	595/18.6	42-95	.442	16-50	.320	33-38	.868	10	38	48	1.5	48-0	60	39	7	22	133	4.2
TOTAL FO	R Iowa	32-2	595/18.6	42-95	.442	16-50	.320	33-38	.868	10	38	48	1.5	48-0	60	39	7	22	133	4.2
TOTA	AL.	113-83	3567/31.6	542-1188	.456	204-588	.347	283-353	.802	74	318	392	3.5	263-7	406	337	26	137	1571	13.9





@IOWAWBB BIOS

29 NCAA Tournaments • 8 Sweet Sixteens • 4 Elite Eights • 1993 NCAA Final Four • 15 Big Ten Titles

Taylor McCabe



Guard • 5-9 • Freshman Fremont, Neb.

Fremont

- 2022 Nebraska Gatorade Player of the Year and Nebraska Coaches Association Player of the Year
- Ranked No. 88 recruit nationally by ESPN in 2022

 the only ranked Nebraska player
- Accumulated over 2000 career points the first Nebraska Class A guard to achieve the feat
- Played for All Iowa Attack (2020-21) under Dickson Jensen, winning the 2021 Nike Nationals Tournament and earned second-team honors

In 2022-23

 Had career-high 12 points against Rutgers (2/12), going 4-7 from behind the arc.

2022-23 Game-by-Game

				Tota	al	3-Point	Free th	rows		Rebo	unds	5								
Opponent	Date	GS	MIN	FG-FGA	PCT	3FG-3FGA	PCT	FT-FTA	PCT	OFF	DEF	тот	AVG	PF	Α	то	BLK	STL	PTS	AVG
Southern U.	11/07/2022		14:13	3-8	.375	3-8	.375	0-0	.000	0	1	1	1.0	1	1	1	0	0	9	9.0
Evansville	11/10/2022		15:53	2-4	.500	2-3	.667	0-0	.000	1	1	2	1.5	2	1	1	0	0	6	7.5
Belmont	11/20/2022		05:10	0-2	.000	0-1	.000	0-0	.000	0	1	1	1.3	0	0	0	0	0	0	5.0
NC State	12/01/2022		01:29	0-1	.000	0-1	.000	0-0	.000	0	0	0	1.0	1	0	0	0	0	0	3.8
at Wisconsin	12/04/2022		05:20	2-4	.500	2-3	.667	0-0	.000	0	0	0	0.8	1	0	0	0	1	6	4.2
Minnesota	12/10/2022		04:51	0-1	.000	0-1	.000	0-0	.000	0	0	0	0.7	0	0	0	0	0	0	3.5
Dartmouth	12/21/2022		13:28	2-3	.667	2-3	.667	0-0	.000	0	1	1	0.7	0	2	1	0	0	6	3.9
Purdue	12/29/2022		01:17	0-0	.000	0-0	.000	0-0	.000	0	0	0	0.6	0	0	0	0	0	0	3.4
Northwestern	01/11/2023		06:05	1-2	.500	1-2	.500	0-0	.000	0	0	0	0.6	1	0	0	0	0	3	3.3
Penn St.	01/14/2023		11:13	2-6	.333	1-5	.200	0-0	.000	0	1	1	0.6	0	0	0	0	1	5	3.5
at Penn St.	02/05/2023		12:14	2-4	.500	2-4	.500	0-0	.000	0	0	0	0.5	1	1	1	0	0	6	3.7
Rutgers	02/12/2023		17:34	4-7	.571	4-7	.571	0-0	.000	0	3	3	0.8	0	0	1	0	0	12	4.4
Wisconsin	02/15/2023		05:45	1-2	.500	1-2	.500	0-0	.000	0	0	0	0.7	0	0	0	0	1	3	4.3
at Nebraska	02/18/2023		05:51	1-2	.500	1-2	.500	0-0	.000	0	0	0	0.6	0	0	0	0	1	3	4.2
at Maryland	02/21/2023		05:16	0-2	.000	0-2	.000	0-0	.000	0	0	0	0.6	1	0	1	0	0	0	3.9
vs Purdue	03/03/2023		00:51	0-0	.000	0-0	.000	0-0	.000	0	0	0	0.6	0	0	0	0	0	0	3.7
vs Ohio St.	03/05/2023		03:36	0-2	.000	0-1	.000	0-0	.000	0	1	1	0.6	0	0	0	0	0	0	3.5
Totals		0	130:06	20-50	.400	19-45	.422	0-0	.000	1	9	10	0.6	8	5	6	0	4	59	3.5

Player Averages

Games Played	Minutes/ game	Points/ game	FG Pct	3FG Pct	FT Pct	Rebounds/ game	Assists/ game	Turnovers/ game	Assist/Turnover ratio	Steals/ game	Blocks/ game
17	7.7	3.5	40.0	42.2	0.0	0.6	0.3	0.4	0.8	0.2	0.0

Statistic	Value	
Points	12	vs Rutgers 02/12/23
Rebounds	3	vs Rutgers 02/12/23
Assists	2	vs Dartmouth 12/21/22
Steals	1	4 times
FG Made	4	vs Rutgers 02/12/23
FG Attempts	8	vs Southern U. 11/07/22
3FG Made	4	vs Rutgers 02/12/23
3FG Attempts	8	vs Southern U. 11/07/22

			Field G	ioals	3-Poi	nt	F-Thr	ows	R	ebo	unds							Sco	ring
SEASON TEAM	GP-GS	MIN/AVG	FG-FGA	FG%	3FG-3FGA	3FG%	FT-FTA	FT%	OFF D)EF	TOT	AVG	PF-FO	A T	ОВ	LK :	STL	PTS	AVG
2022-23 lowa	17-0	130/7.7	20-50	.400	19-45	.422	0-0	.000	1	9	10	0.6	8-0	5	6	0	4	59	3.5
TOTAL	17-0	130/7.7	20-50	.400	19-45	.422	0-0	.000	1	9	10	0.6	8-0	5	6	0	4	59	3.5





29 NCAA Tournaments • 8 Sweet Sixteens • 4 Elite Eights • 1993 NCAA Final Four • 15 Big Ten Titles

Sydney Affolter



Guard • 5-11 • Sophomore Chicago, Ill. Marist

- Played in 19 games, including eight games with double-digit minutes on the court.
- Made collegiate debut against New Hampshire (Nov. 9), tallying four rebounds and a block
- Made first NCAA Tournament appearance against Illinois State (March 18), scoring five points and pulling down one rebound
- · Named to Iowa's Dean's List

In 2022-23

- · Had career-high 3 steals vs. Minnesota (Dec.10)
- Registered a career-high 14 points and eight rebounds against No. 7 Maryland (Feb. 21)
- Scored a season-high 12 points against Penn State (Jan. 14)
- Dished out a career-high 6 assists against Rutgers (2/12)

2022-23 Game-by-Game

				Tot	al	3-Point	ers	Free th	rows		Rebo	unds	5							
Opponent	Date	GS	MIN	FG-FGA	PCT	3FG-3FGA	PCT	FT-FTA	PCT	OFF	DEF	тот	AVG	PF	Α	то	BLK	STL	PTS	AVG
Southern U.	11/07/2022		09:09	0-1	.000	0-1	.000	4-4	1.000	0	0	0	0.0	1	0	0	0	0	4	4.0
Evansville	11/10/2022		14:24	3-3	1.000	0-0	.000	1-1	1.000	0	4	4	2.0	1	2	1	0	1	7	5.5
at Kansas St.	11/17/2022		09:18	0-2	.000	0-1	.000	0-0	.000	0	1	1	1.7	3	0	0	0	0	0	3.7
Belmont	11/20/2022		09:21	0-3	.000	0-2	.000	0-0	.000	0	1	1	1.5	1	0	0	0	0	0	2.8
vs Oregon St.	11/25/2022		04:00	0-2	.000	0-1	.000	0-0	.000	1	1	2	1.6	0	1	0	0	0	0	2.2
vs UConn	11/27/2022		02:39	0-1	.000	0-1	.000	0-0	.000	0	0	0	1.3	1	0	0	0	0	0	1.8
NC State	12/01/2022		06:44	0-0	.000	0-0	.000	0-0	.000	0	1	1	1.3	0	0	1	1	0	0	1.6
at Wisconsin	12/04/2022		13:05	1-2	.500	0-1	.000	1-1	1.000	2	1	3	1.5	0	2	2	0	1	3	1.8
Iowa St.	12/07/2022		02:20	0-0	.000	0-0	.000	0-0	.000	0	0	0	1.3	1	0	0	0	0	0	1.6
Minnesota	12/10/2022		20:01	0-1	.000	0-0	.000	2-2	1.000	2	1	3	1.5	0	1	1	1	3	2	1.6
UNI	12/18/2022		16:17	1-1	1.000	0-0	.000	2-2	1.000	2	3	5	1.8	2	2	1	0	2	4	1.8
Dartmouth	12/21/2022		13:59	0-1	.000	0-0	.000	3-4	.750	1	4	5	2.1	2	2	2	1	0	3	1.9
Purdue	12/29/2022		10:18	3-3	1.000	1-1	1.000	0-0	.000	0	5	5	2.3	2	1	1	0	0	7	2.3
at Illinois	01/01/2023		02:56	0-0	.000	0-0	.000	0-0	.000	0	1	1	2.2	0	0	0	0	0	0	2.1
at Michigan	01/07/2023		07:14	0-0	.000	0-0	.000	0-0	.000	0	1	1	2.1	0	0	0	0	1	0	2.0
Northwestern	01/11/2023		14:21	3-4	.750	0-1	.000	0-0	.000	1	1	2	2.1	0	1	1	0	0	6	2.3
Penn St.	01/14/2023		14:00	5-6	.833	2-2	1.000	0-0	.000	1	2	3	2.2	2	2	1	0	0	12	2.8
at Michigan St.	01/18/2023		10:06	1-1	1.000	0-0	.000	1-2	.500	1	2	3	2.2	1	1	0	1	0	3	2.8
at Ohio St.	01/23/2023		11:06	2-5	.400	0-2	.000	0-0	.000	1	1	2	2.2	2	0	0	0	0	4	2.9
Nebraska	01/28/2023		12:00	0-2	.000	0-1	.000	0-0	.000	1	2	3	2.3	1	0	0	0	0	0	2.8
Maryland	02/02/2023		08:54	2-2	1.000	0-0	.000	0-0	.000	1	1	2	2.2	1	1	0	0	0	4	2.8
at Penn St.	02/05/2023		17:10	0-2	.000	0-1	.000	0-0	.000	1	6	7	2.5	1	3	1	1	1	0	2.7
at Indiana	02/09/2023		06:55	1-3	.333	0-1	.000	0-0	.000	1	2	3	2.5	0	0	1	0	0	2	2.7
Rutgers	02/12/2023		18:04	2-4	.500	0-1	.000	2-2	1.000	2	2	4	2.5	1	6	1	0	0	6	2.8
Wisconsin	02/15/2023		16:11	2-2	1.000	1-1	1.000	1-2	.500	0	2	2	2.5	1	1	1	0	0	6	2.9
at Nebraska	02/18/2023		09:46	1-2	.500	0-0	.000	0-0	.000	1	3	4	2.6	0	2	0	0	0	2	2.9
at Maryland	02/21/2023		22:39	5-11	.455	1-4	.250	3-4	.750	6	2	8	2.8	3	1	1	0	2	14	3.3
Indiana	02/26/2023		08:09	0-2	.000	0-2	.000	0-0	.000	0	0	0	2.7	1	0	0	0	0	0	3.2
vs Purdue	03/03/2023		09:12	0-0	.000	0-0	.000	2-2	1.000	1	1	2	2.7	0	0	0	0	0	2	3.1
vs Maryland	03/04/2023		09:52	0-0	.000	0-0	.000	0-0	.000	0	0	0	2.6	3	1	0	0	0	0	3.0
vs Ohio St.	03/05/2023		19:25	2-3	.667	0-0	.000	7-8	.875	0	3	3	2.6	0	1	2	0	1	11	3.3
Totals		0	349:36	34-69	.493	5-24	.208	29-34	.853	26	54	80	2.6	31	31	18	5	12	102	3.3

Player Averages

Games Played	Minutes/ game	Points/ game	FG Pct	3FG Pct	FT Pct	Rebounds/ game	Assists/ game	Turnovers/ game	Assist/Turnover ratio	Steals/ game	Blocks/ game
31	11.3	3.3	49.3	20.8	85.3	2.6	1.0	0.6	1.7	0.4	0.2

Siligle Gaille riiglis		
Statistic	Value	
Points	14	at Maryland 02/21/23
Rebounds	8	at Wisconsin 02/03/22, at Maryland 02/21/23
Assists	6	vs Rutgers 02/12/23
Steals	3	vs Minnesota 12/10/22
Blocks	1	7 times
FG Made	5	vs Penn St. 01/14/23, at Maryland 02/21/23
FG Attempts	11	at Maryland 02/21/23
3FG Made	2	vs Penn St. 01/14/23
3FG Attempts	4	at Maryland 02/21/23
FT Made	7	vs Ohio St. 03/05/23
FT Attempts	8	vs Ohio St. 03/05/23

			Field G		3-Poi		F-Thr		_		unds							Sco	
SEASON TEAM	GP-GS	MIN/AVG	FG-FGA	FG%	3FG-3FGA	3FG%	FT-FTA	FT%	OFF	DEF	TOT	AVG	PF-FO	Α	то	BLK	STL	PTS	AVG
2021-22 lowa	19-0	178/9.4	9-38	.237	2-12	.167	11-12	.917	14	33	47	2.5	19-1	8	12	2	5	31	1.6
2022-23 Iowa	31-0	350/11.3	34-69	.493	5-24	.208	29-34	.853	26	54	80	2.6	31-0	31	18	5	12	102	3.3
TOTAL	50-0	528/10.6	43-107	.402	7-36	.194	40-46	.870	40	87	127	2.5	50-1	39	30	7	17	133	2.7





29 NCAA Tournaments • 8 Sweet Sixteens • 4 Elite Eights • 1993 NCAA Final Four • 15 Big Ten Titles

Kylie Feuerbach



Guard • 6-0 • Junior Sycamore, Ill. Sycamore / Iowa State

- Played all 32 games and started two in her first season as a Hawkeye
- Dished out season-high assists (6) in home opener against New Hampshire (Nov. 9)
- Scored season-high points (10) against Illinois (Jan. 23)
- Pulled down season-high rebounds (5) against Evansville (Jan. 3)
- Made first career start as a Hawkeye at Wisconsin (Feb. 3)
- Pulled down four rebounds and scored seven points against No. 6/5 Michigan (Feb. 27), while shooting 3-for-3 from the field, including a 3-pointer
- Is out for the 2022-23 season with an injury.

2022-23 Game-by-Game

emgie eame inglie		
Statistic	Value	
Points	10	vs Illinois 01/23/22
Rebounds	5	vs Evansville 01/02/22
Assists	6	vs New Hampshire 11/09/21
Steals	2	vs Illinois 01/23/22, at Minnesota 01/20/22, vs Minnesota 02/09/22
Blocks	1	6 times
FG Made	4	vs Samford 11/11/21, vs Illinois 01/23/22
FG Attempts	8	vs Samford 11/11/21, vs Illinois 01/23/22, vs Evansville 01/02/22
3FG Made	2	at UNI 11/14/21, vs Illinois 01/23/22
3FG Attempts	5	vs Illinois 01/23/22
FT Made	3	at Minnesota 01/20/22
FT Attempts	4	at Minnesota 01/20/22

			Field G	ioals	3-Poi	nt	F-Thr	ows	Rebo	unds				Sco	ring
SEASON TEAM	GP-GS	MIN/AVG	FG-FGA	FG%	3FG-3FGA	3FG%	FT-FTA	FT%	OFF DEF	TOT AVG	PF-FO A	ТО	BLK STL	PTS	AVG
2021-22 lowa	32-2	466/14.6	36-85	.424	11-36	.306	25-29	.862	7 35	42 1.3	37-0 3	1 43	6 15	108	3.4
TOTAL	32-2	466/14.6	36-85	.424	11-36	.306	25-29	.862	7 35	42 1.3	37-0 3	1 43	6 15	108	3.4





29 NCAA Tournaments • 8 Sweet Sixteens • 4 Elite Eights • 1993 NCAA Final Four • 15 Big Ten Titles

Shateah Wetering



Forward • 6-0 • Junior Montezuma, Iowa Montezuma

Made debut against Southern after being out 2021-22 season.

2022-23 Game-by-Game

				Tot	al	3-Point	ers	Free th	rows		Rebo	unds	5							
Opponent	Date	GS	MIN	FG-FGA	PCT	3FG-3FGA	PCT	FT-FTA	PCT	OFF	DEF	тот	AVG	PF	Α	то	BLK	STL	PTS	AVG
Southern U.	11/07/2022		09:10	1-2	.500	1-2	.500	0-0	.000	1	2	3	3.0	0	3	0	1	1	3	3.0
Evansville	11/10/2022		08:27	0-0	.000	0-0	.000	1-2	.500	1	0	1	2.0	1	0	1	0	1	1	2.0
at Wisconsin	12/04/2022		04:23	1-1	1.000	1-1	1.000	0-0	.000	0	0	0	1.3	0	0	1	0	0	3	2.3
Minnesota	12/10/2022		03:00	0-0	.000	0-0	.000	0-0	.000	0	1	1	1.3	2	0	0	0	0	0	1.8
Dartmouth	12/21/2022		05:31	0-3	.000	0-2	.000	0-0	.000	0	1	1	1.2	1	0	1	0	1	0	1.4
Purdue	12/29/2022		01:17	0-0	.000	0-0	.000	0-0	.000	0	0	0	1.0	0	0	0	0	0	0	1.2
Northwestern	01/11/2023		03:46	0-0	.000	0-0	.000	1-2	.500	0	0	0	0.9	0	0	1	0	0	1	1.1
Penn St.	01/14/2023		10:29	1-2	.500	1-2	.500	0-2	.000	0	1	1	0.9	1	0	1	0	0	3	1.4
at Penn St.	02/05/2023		06:05	1-3	.333	0-1	.000	0-0	.000	1	1	2	1.0	0	0	0	0	0	2	1.4
Rutgers	02/12/2023		17:40	1-4	.250	0-1	.000	0-0	.000	1	1	2	1.1	1	2	2	0	0	2	1.5
Wisconsin	02/15/2023		05:45	0-2	.000	0-1	.000	0-0	.000	0	0	0	1.0	0	2	1	0	0	0	1.4
at Nebraska	02/18/2023		01:20	0-1	.000	0-0	.000	0-0	.000	0	0	0	0.9	0	0	0	0	0	0	1.3
vs Ohio St.	03/05/2023		02:46	0-0	.000	0-0	.000	0-0	.000	0	1	1	0.9	1	0	1	0	0	0	1.2
Totals		0	79:39	5-18	.278	3-10	.300	2-6	.333	4	8	12	0.9	7	7	9	1	3	15	1.2

Player Averages

Games Played	Minutes/ game	Points/ game	FG Pct	3FG Pct	FT Pct	Rebounds/ game	Assists/ game	Turnovers/ game	Assist/Turnover ratio	Steals/ game	Blocks/ game
13	6.1	1.2	27.8	30.0	33.3	0.9	0.5	0.7	0.8	0.2	0.1

Single Game High	15	
Statistic	Value	
Points	3	vs Southern U. 11/07/22, at Wisconsin 12/04/22, vs Penn St. 01/14/23
Rebounds	3	vs Southern U. 11/07/22
Assists	3	vs Southern U. 11/07/22
Steals	1	vs Southern U. 11/07/22, vs Evansville 11/10/22, vs Dartmouth 12/21/22
Blocks	1	vs Southern U. 11/07/22
FG Made	1	6 times
FG Attempts	4	vs Rutgers 02/12/23
3FG Made	1	vs Southern U. 11/07/22, at Wisconsin 12/04/22, vs Penn St. 01/14/23
3FG Attempts	2	vs Southern U. 11/07/22, vs Dartmouth 12/21/22, vs Penn St. 01/14/23
FT Made	2	vs Kentucky 03/23/21
FT Attempts	2	5 times

				Field G	oals	3-Poi	nt	F-Thr	ows	I	Rebo	unds	5						Sco	ring
SEASON	TEAM	GP-GS	MIN/AVG	FG-FGA	FG%	3FG-3FGA	3FG%	FT-FTA	FT%	OFF	DEF	тот	AVG	PF-FO	Α	то	BLK	STL	PTS	AVG
2020-21	Iowa	7-0	21/3.0	1-5	.200	0-2	.000	3-4	.750	1	3	4	0.6	1-0	0	1	0	0	5	0.7
2022-23	Iowa	13-0	80/6.1	5-18	.278	3-10	.300	2-6	.333	4	8	12	0.9	7-0	7	9	1	3	15	1.2
ТОТ	AL	20-0	101/5.0	6-23	.261	3-12	.250	5-10	.500	5	11	16	0.8	8-0	7	10	1	3	20	1.0





@IOWAWBB BIOS

29 NCAA Tournaments • 8 Sweet Sixteens • 4 Elite Eights • 1993 NCAA Final Four • 15 Big Ten Titles

McKenna Warnock



Forward • 6-1 • Senior Madison, Wis. Monona Grove

In 2022-23

- 2022-23 Honorable Mention All-Big Ten
- Earned B1G Honor Roll on Jan. 2, averaging 18 ppg, 7.5 rpg, and shot the ball 63% from behind the
- Recorded her 14th career double-double with 14 points and 11 rebounds, and two assists against No. 2 Indiana (Feb. 9)
- Set season-high six assists against UNI (Dec. 18)
- Netted a season-high five 3-point field goals against Purdue (Dec. 29)
- Ranks 10th for most made 3-pointers in school history. (171)
- Registered double figures in 17 games this season.
- Became the 41st Hawkeye to eclipse 1,000 career points.
- Ranks 15th in all-time career rebounds with 721
- Is the eighth Iowa women's basketball player to eclipse more than 1,000 points and 640 rebounds in a career.

2022-23 Game-by-Game

				Tota	I	3-Pointe	ers	Free ti	nrows		Rebo	unds	i							
Opponent	Date	GS	MIN	FG-FGA	PCT	3FG-3FGA	PCT	FT-FTA	PCT	OFF	DEF	TOT	AVG	PF	Α	то	BLK	STL	PTS	AVG
Southern U.	11/07/2022	*	24:24	2-6	.333	1-5	.200	0-0	.000	0	8	8	8.0	0	0	1	1	1	5	5.0
Evansville	11/10/2022	*	21:47	6-7	.857	3-4	.750	0-0	.000	0	8	8	8.0	2	2	1	0	1	15	10.0
at Drake	11/13/2022	*	28:09	4-7	.571	3-5	.600	0-0	.000	0	3	3	6.3	5	2	2	0	3	11	10.3
at Kansas St.	11/17/2022	*	37:21	4-6	.667	1-3	.333	3-3	1.000	1	7	8	6.8	4	2	1	0	1	12	10.8
Belmont	11/20/2022	*	29:26	1-5	.200	1-4	.250	3-4	.750	2	6	8	7.0	1	1	1	0	0	6	9.8
vs Oregon St.	11/25/2022	*	34:14	5-9	.556	2-4	.500	0-0	.000	0	2	2	6.2	2	1	2	0	0	12	10.2
vs UConn	11/27/2022	*	32:14	4-14	.286	3-11	.273	3-4	.750	0	4	4	5.9	4	2	2	0	1	14	10.7
NC State	12/01/2022	*	31:26	3-9	.333	2-5	.400	7-8	.875	2	5	7	6.0	4	2	1	0	2	15	11.3
at Wisconsin	12/04/2022	*	30:57	4-9	.444	3-5	.600	2-2	1.000	1	1	2	5.6	2	3	3	0	0	13	11.4
Iowa St.	12/07/2022	*	30:18	3-8	.375	1-4	.250	2-2	1.000	2	4	6	5.6	4	2	1	1	1	9	11.2
Minnesota	12/10/2022	*	25:21	5-7	.714	1-3	.333	1-2	.500	3	7	10	6.0	2	4	3	0	0	12	11.3
UNI	12/18/2022	*	35:56	3-10	.300	1-5	.200	2-2	1.000	1	4	5	5.9	1	6	1	0	3	9	11.1
Dartmouth	12/21/2022	*	18:30	6-8	.750	2-3	.667	0-0	.000	0	3	3	5.7	4	2	0	1	2	14	11.3
Purdue	12/29/2022	*	33:44	7-10	.700	5-7	.714	0-0	.000	2	7	9	5.9	0	1	1	0	3	19	11.9
at Illinois	01/01/2023	*	37:36	4-8	.500	2-4	.500	7-8	.875	3	3	6	5.9	2	3	3	0	0	17	12.2
at Michigan	01/07/2023	*	35:17	4-7	.571	4-6	.667	2-2	1.000	2	2	4	5.8	3	0	4	0	2	14	12.3
Northwestern	01/11/2023	*	27:29	4-7	.571	0-1	.000	2-2	1.000	2	6	8	5.9	3	1	2	2	1	10	12.2
Penn St.	01/14/2023	*	29:44	5-8	.625	2-3	.667	4-6	.667	3	7	10	6.2	3	3	3	0	1	16	12.4
at Michigan St.	01/18/2023	*	19:25	2-4	.500	0-2	.000	0-0	.000	1	1	2	5.9	1	1	2	0	1	4	11.9
Maryland	02/02/2023	*	27:26	1-3	.333	0-1	.000	1-3	.333	1	5	6	6.0	2	3	3	1	0	3	11.5
at Penn St.	02/05/2023	*	18:28	4-6	.667	1-2	.500	0-0	.000	0	5	5	5.9	0	2	0	0	1	9	11.4
at Indiana	02/09/2023	*	27:30	5-8	.625	2-4	.500	2-2	1.000	2	9	11	6.1	4	1	2	1	0	14	11.5
Rutgers	02/12/2023	*	13:52	3-6	.500	1-2	.500	0-0	.000	0	2	2	6.0	2	0	1	0	0	7	11.3
Wisconsin	02/15/2023	*	28:05	7-11	.636	1-4	.250	1-3	.333	1	2	3	5.8	1	4	2	1	2	16	11.5
at Nebraska	02/18/2023	*	29:26	1-4	.250	1-2	.500	0-0	.000	0	5	5	5.8	0	4	2	1	0	3	11.2
at Maryland	02/21/2023	*	27:38	3-14	.214	1-8	.125	1-1	1.000	4	3	7	5.8	1	2	6	0	1	8	11.0
Indiana	02/26/2023	*	35:02	3-7	.429	2-5	.400	0-0	.000	0	3	3	5.7	4	1	2	2	0	8	10.9
vs Purdue	03/03/2023	*	31:59	3-7	.429	0-3	.000	3-4	.750	0	4	4	5.7	0	2	1	0	2	9	10.9
vs Maryland	03/04/2023	*	30:17	6-12	.500	3-8	.375	6-6	1.000	1	7	8	5.8	3	2	3	1	1	21	11.2
vs Ohio St.	03/05/2023	*	33:44	1-5	.200	0-2	.000	2-2	1.000	1	10	11	5.9	3	2	2	0	2	4	11.0
Totals		30	866:44	113-232	.487	49-125	.392	54-66	.818	35	143	178	5.9	67	61	58	12	32	329	11.0

Player Averages

Games Played	Minutes/ game	Points/ game	FG Pct	3FG Pct	FT Pct	Rebounds/ game	Assists/ game	Turnovers/ game	Assist/Turnover ratio	Steals/ game	Blocks/ game
30	28.9	11.0	48.7	39.2	81.8	5.9	2.0	1.9	1.1	1.1	0.4

Siligle danie riigiis		
Statistic	Value	
Points	25	at Penn St. 01/25/22
Rebounds	17	at Northwestern 01/09/21
Assists	7	vs Northwestern 01/28/21, vs UCF 12/18/21
Steals	3	8 times
Blocks	2	7 times
FG Made	10	at Penn St. 01/25/22
FG Attempts	14	at Maryland 02/21/23, vs UConn 11/27/22
3FG Made	7	at Nebraska 01/09/22
3FG Attempts	11	vs UConn 11/27/22
FT Made	8	at Drake 12/02/20
FT Attempts	10	at Drake 12/02/20

				Field G	oals	3-Poi	nt	F-Thro	ws		Rebo	unds							Scor	ring
SEASON	TEAM	GP-GS	MIN/AVG	FG-FGA	FG%	3FG-3FGA	3FG%	FT-FTA	FT%	OFF	DEF	TOT	AVG	PF-FO	Α	то	BLK	STL	PTS	AVG
2019-20	Iowa	30-3	566/18.9	79-154	.513	29-66	.439	52-73	.712	19	117	136	4.5	61-0	50	27	8	19	239	8.0
2020-21	Iowa	29-29	934/32.2	119-226	.527	51-113	.451	60-75	.800	36	196	232	8.0	64-1	91	59	18	26	349	12.0
2021-22	Iowa	27-27	809/30.0	108-211	.512	42-104	.404	39-47	.830	33	142	175	6.5	70-2	76	48	12	35	297	11.0
2022-23	Iowa	30-30	867/28.9	113-232	.487	49-125	.392	54-66	.818	35	143	178	5.9	67-1	61	58	12	32	329	11.0
TOT	AL	116-89	3175/27.4	419-823	.509	171-408	.419	205-261	.785	123	598	721	6.2	262-4	278	192	50	112	1214	10.5



I WASKETBALL

@IOWAWBB BIOS

29 NCAA Tournaments • 8 Sweet Sixteens • 4 Elite Eights • 1993 NCAA Final Four • 15 Big Ten Titles

Kate Martin



Guard • 6-0 • RS-Senior Edwardsville, Ill. Edwardsville

- Started all 32 games for the Hawkeyes
- · Earned Iowa's Big Ten Sportsmanship Award
- Scored double digits in nine games last season, averaging 7.2 points per game.
- Ranked 81st in assist turnover ratio (1.79)
- Recorded season-high assists (8) in the Big Ten Championship game against Indiana (March 6)
- Earned Academic All-Big Ten honors and was named to Iowa's Dean's List

In 2022-23

- 2022-23 Big Ten Sportsmanship Award
- Set career-high 20 points against UConn (Nov. 27) going 6-for-6 from behind the arc.
- Netted 19 points against No. 2 Indiana (Feb. 26)
- Dished out a career-high 13 assists vs Dartmouth (Dec. 21)
- · Ranks 13th all-time in career assists (362)
- Netter her 600th career point against Michigan (Jan. 7)
- Registered first double-double of the season against No. 2 Ohio State with 13 points, 11 rebounds, and 4 assists.
- Had 10 points, seven assists, and nine rebounds against No. 5 Maryland (March 4)
- Has scored double digits nine times this year

2022-23 Game-by-Game

				Tot	al	3-Point	ers	Free t	hrows		Rebo	unds	;							
Opponent	Date	GS	MIN	FG-FGA	PCT	3FG-3FGA	PCT	FT-FTA	PCT	OFF	DEF	тот	AVG	PF	Α	то	BLK	STL	PTS	AVG
Southern U.	11/07/2022	*	22:42	2-4	.500	1-3	.333	0-0	.000	1	3	4	4.0	2	2	1	0	1	5	5.0
Evansville	11/10/2022	*	20:13	2-4	.500	1-2	.500	1-2	.500	0	0	0	2.0	3	1	1	0	0	6	5.5
at Drake	11/13/2022	*	25:59	0-3	.000	0-2	.000	0-0	.000	0	6	6	3.3	3	3	1	0	0	0	3.7
at Kansas St.	11/17/2022	*	23:33	2-5	.400	0-1	.000	0-0	.000	1	5	6	4.0	5	6	2	0	1	4	3.8
Belmont	11/20/2022	*	31:43	2-6	.333	1-3	.333	1-2	.500	2	3	5	4.2	0	1	0	0	1	6	4.2
vs Oregon St.	11/25/2022	*	33:57	2-5	.400	0-1	.000	0-0	.000	3	3	6	4.5	2	4	1	0	1	4	4.2
vs UConn	11/27/2022	*	33:59	7-10	.700	6-6	1.000	0-0	.000	0	2	2	4.1	0	2	3	0	2	20	6.4
NC State	12/01/2022	*	28:35	2-5	.400	1-2	.500	2-2	1.000	0	0	0	3.6	1	1	1	0	0	7	6.5
at Wisconsin	12/04/2022	*	21:01	1-4	.250	1-3	.333	0-0	.000	1	1	2	3.4	2	4	1	1	2	3	6.1
Iowa St.	12/07/2022	*	36:13	5-8	.625	3-4	.750	0-0	.000	1	4	5	3.6	2	2	0	1	0	13	6.8
Minnesota	12/10/2022	*	18:34	3-5	.600	0-2	.000	1-1	1.000	2	3	5	3.7	1	3	1	0	0	7	6.8
UNI	12/18/2022	*	23:43	4-8	.500	1-2	.500	0-0	.000	1	3	4	3.8	3	0	1	1	2	9	7.0
Dartmouth	12/21/2022	*	23:08	1-1	1.000	1-1	1.000	1-2	.500	0	3	3	3.7	1	13	1	0	1	4	6.8
Purdue	12/29/2022	*	28:25	2-7	.286	1-5	.200	0-0	.000	1	7	8	4.0	3	3	3	0	2	5	6.6
at Illinois	01/01/2023	*	37:04	2-6	.333	2-3	.667	0-0	.000	0	3	3	3.9	2	4	2	0	0	6	6.6
at Michigan	01/07/2023	*	23:35	4-8	.500	1-3	.333	1-1	1.000	2	0	2	3.8	3	1	4	0	0	10	6.8
Northwestern	01/11/2023	*	23:25	3-5	.600	2-3	.667	0-0	.000	2	0	2	3.7	0	2	0	0	0	8	6.9
Penn St.	01/14/2023	*	17:27	0-1	.000	0-1	.000	0-0	.000	0	3	3	3.7	1	2	2	0	1	0	6.5
at Michigan St.	01/18/2023	*	39:38	1-4	.250	1-2	.500	6-6	1.000	0	3	3	3.6	1	4	0	1	2	9	6.6
at Ohio St.	01/23/2023	*	36:21	3-9	.333	3-8	.375	4-4	1.000	1	10	11	4.0	2	4	3	2	0	13	7.0
Nebraska	01/28/2023	*	32:34	2-4	.500	1-2	.500	1-2	.500	1	4	5	4.0	0	6	1	1	3	6	6.9
Maryland	02/02/2023	*	33:01	1-4	.250	0-3	.000	1-2	.500	0	6	6	4.1	2	6	2	1	2	3	6.7
at Penn St.	02/05/2023	*	20:32	4-5	.800	1-2	.500	2-2	1.000	0	8	8	4.3	2	1	1	0	0	11	6.9
at Indiana	02/09/2023	*	35:13	2-7	.286	0-4	.000	2-2	1.000	1	6	7	4.4	4	1	1	2	0	6	6.9
Rutgers	02/12/2023	*	14:09	3-3	1.000	0-0	.000	0-0	.000	0	5	5	4.4	2	5	0	0	1	6	6.8
Wisconsin	02/15/2023	*	22:36	3-5	.600	1-3	.333	0-0	.000	0	2	2	4.3	2	4	3	0	1	7	6.8
at Nebraska	02/18/2023	*	28:26	4-6	.667	2-4	.500	0-0	.000	0	1	1	4.2	1	6	2	0	0	10	7.0
at Maryland	02/21/2023	*	23:31	2-7	.286	0-3	.000	0-0	.000	0	1	1	4.1	2	3	3	0	1	4	6.9
Indiana	02/26/2023	*	28:10	6-9	.667	3-4	.750	4-5	.800	0	1	1	4.0	4	4	1	0	0	19	7.3
vs Purdue	03/03/2023	*	31:47	2-7	.286	1-4	.250	2-2	1.000	1	6	7	4.1	1	5	2	0	2	7	7.3
vs Maryland	03/04/2023	*	31:54	4-10	.400	0-5	.000	2-2	1.000	1	8	9	4.3	4	7	4	1	1	10	7.4
vs Ohio St.	03/05/2023	*	22:01	5-6	.833	1-1	1.000	2-2	1.000	0	2	2	4.2	3	3	4	0	0	13	7.5
Totals		32	873:10	86-181	.475	36-92	.391	33-39	.846	22	112	134	4.2	64	113	52	11	27	241	7.5

Player Averages

Games Played	Minutes/ game	Points/ game	FG Pct	3FG Pct	FT Pct	Rebounds/ game	Assists/ game	Turnovers/ game	Assist/Turnover ratio	Steals/ game	Blocks/ game
32	27.3	7.5	47.5	39.1	84.6	4.2	3.5	1.6	2.2	0.8	0.3

Statistic	Value	
Points	20	vs UConn 11/27/22
Rebounds	11	vs Nebraska 03/05/22, at Ohio St. 01/23/23
Assists	13	vs Dartmouth 12/21/22
Steals	4	at Minnesota 01/31/21, vs Purdue 03/10/21
Blocks	3	at Wisconsin 02/03/22, at Michigan 02/06/22, vs Illinois St. 03/18/22
FG Made	7	vs Penn St. 02/18/21, vs UConn 11/27/22
FG Attempts	13	vs Indiana 03/06/22
3FG Made	6	vs UConn 11/27/22
3FG Attempts	8	at Ohio St. 01/23/23
FT Made	6	at UNI 11/17/19, at Michigan St. 01/18/23
FT Attempts	9	at UNI 11/17/19

		-																		
				Field G	oals	3-Poi	nt	F-Thro	ws		Rebo	unds							Sco	ring
SEASON	TEAM	GP-GS	MIN/AVG	FG-FGA	FG%	3FG-3FGA	3FG%	FT-FTA	FT%	OFF	DEF	TOT	AVG	PF-FO	Α	то	BLK	STL	PTS	AVG
2019-20	Iowa	24-0	202/8.4	21-64	.328	4-22	.182	12-16	.750	13	30	43	1.8	18-0	18	16	3	8	58	2.4
2020-21	Iowa	30-30	922/30.7	78-181	.431	28-79	.354	27-32	.844	44	88	132	4.4	67-2	120	48	9	37	211	7.0
2021-22	Iowa	32-32	961/30.0	86-190	.453	20-70	.286	37-50	.740	39	119	158	4.9	78-3	111	62	23	36	229	7.2
2022-23	Iowa	32-32	873/27.3	86-181	.475	36-92	.391	33-39	.846	22	112	134	4.2	64-1	113	52	11	27	241	7.5
TOTA	ΔL	118-94	2959/25.1	271-616	.440	88-263	.335	109-137	.796	118	349	467	4.0	227-6	362	178	46	108	739	6.3





@IOWAWBB BIOS

29 NCAA Tournaments • 8 Sweet Sixteens • 4 Elite Eights • 1993 NCAA Final Four • 15 Big Ten Titles

Caitlin Clark



Guard • 6-0 • Junior West Des Moines, Iowa **Dowling Catholic**

See next page for full season notes

2022-23 Game-by-Game

				Tota	ı	3-Pointe	ers	Free th	rows		Rebo	unds	;							
Opponent	Date	GS	MIN	FG-FGA	PCT	3FG-3FGA	PCT	FT-FTA	PCT	OFF	DEF	тот	AVG	PF	Α	то	BLK	STL	PTS	AVG
Southern U.	11/07/2022	*	20:13	6-10	.600	3-6	.500	5-7	.714	0	9	9	9.0	1	1	4	0	1	20	20.0
Evansville	11/10/2022	*	21:50	8-12	.667	2-5	.400	8-9	.889	0	5	5	7.0	1	12	3	0	2	26	23.0
at Drake	11/13/2022	*	42:58	9-28	.321	4-14	.286	6-9	.667	1	4	5	6.3	4	9	4	0	2	28	24.7
at Kansas St.	11/17/2022	*	35:43	6-17	.353	2-7	.286	13-16	.813	0	10	10	7.3	1	7	3	0	1	27	25.3
Belmont	11/20/2022	*	30:46	10-18	.556	3-7	.429	10-11	.909	0	3	3	6.4	2	5	1	1	2	33	26.8
vs Oregon St.	11/25/2022	*	35:23	12-23	.522	2-8	.250	2-3	.667	0	9	9	6.8	3	8	0	2	0	28	27.0
vs UConn	11/27/2022	*	40:00	9-24	.375	2-11	.182	5-7	.714	0	7	7	6.9	2	6	3	1	2	25	26.7
NC State	12/01/2022	*	38:51	16-28	.571	5-13	.385	8-8	1.000	0	6	6	6.8	3	4	4	0	1	45	29.0
at Wisconsin	12/04/2022	*	29:46	8-14	.571	2-5	.400	4-4	1.000	0	10	10	7.1	1	10	5	2	2	22	28.2
Iowa St.	12/07/2022	*	38:40	7-20	.350	4-9	.444	1-2	.500	1	7	8	7.2	2	8	5	0	5	19	27.3
Minnesota	12/10/2022	*	35:14	11-26	.423	4-9	.444	6-8	.750	2	8	10	7.5	2	9	3	0	4	32	27.7
UNI	12/18/2022	*	36:28	6-17	.353	1-7	.143	13-14	.929	0	8	8	7.5	2	7	2	0	3	26	27.6
Dartmouth	12/21/2022	*	26:00	5-8	.625	2-3	.667	8-9	.889	0	10	10	7.7	0	6	6	0	1	20	27.0
Purdue	12/29/2022	*	31:10	7-16	.438	4-10	.400	6-9	.667	0	6	6	7.6	4	5	3	0	1	24	26.8
at Illinois	01/01/2023	*	36:54	11-27	.407	7-14	.500	3-3	1.000	1	4	5	7.4	5	7	5	0	0	32	27.1
at Michigan	01/07/2023	*	37:25	10-17	.588	2-6	.333	6-7	.857	0	8	8	7.4	0	3	4	1	0	28	27.2
Northwestern	01/11/2023	*	32:18	6-14	.429	4-8	.500	4-6	.667	0	9	9	7.5	2	14	4	1	1	20	26.8
Penn St.	01/14/2023	*	28:01	9-15	.600	3-7	.429	6-6	1.000	1	6	7	7.5	3	10	1	0	1	27	26.8
at Michigan St.	01/18/2023	*	42:49	6-19	.316	2-10	.200	12-14	.857	0	9	9	7.6	2	11	5	2	0	26	26.7
at Ohio St.	01/23/2023	*	40:00	8-19	.421	3-10	.300	9-10	.900	1	9	10	7.7	1	15	7	2	1	28	26.8
Nebraska	01/28/2023	*	36:39	9-26	.346	5-12	.417	10-12	.833	1	11	12	7.9	1	9	6	1	3	33	27.1
Maryland	02/02/2023	*	38:31	13-19	.684	6-11	.545	10-11	.909	0	7	7	7.9	3	8	8	1	2	42	27.8
at Penn St.	02/05/2023	*	31:35	9-17	.529	2-6	.333	3-3	1.000	3	7	10	8.0	1	14	4	1	2	23	27.6
at Indiana	02/09/2023	*	39:27	12-28	.429	3-11	.273	8-11	.727	1	3	4	7.8	4	10	8	0	2	35	27.9
Rutgers	02/12/2023	*	20:37	4-7	.571	2-4	.500	5-6	.833	0	4	4	7.6	0	10	3	0	3	15	27.4
Wisconsin	02/15/2023	*	28:49	9-12	.750	4-7	.571	2-2	1.000	0	6	6	7.6	0	8	3	0	1	24	27.2
at Nebraska	02/18/2023	*	33:04	10-21	.476	4-10	.400	6-7	.857	0	5	5	7.5	0	8	3	0	1	30	27.3
at Maryland	02/21/2023	*	35:31	5-13	.385	4-10	.400	4-4	1.000	0	5	5	7.4	2	4	6	2	0	18	27.0
Indiana	02/26/2023	*	37:52	12-22	.545	4-12	.333	6-8	.750	0	9	9	7.4	3	9	2	0	1	34	27.2
vs Purdue	03/03/2023	*	35:45	8-18	.444	3-9	.333	3-3	1.000	0	8	8	7.5	4	4	4	1	0	22	27.1
vs Maryland	03/04/2023	*	36:38	7-18	.389	5-13	.385	3-6	.500	0	5	5	7.4	3	9	2	1	0	22	26.9
vs Ohio St.	03/05/2023	*	33:29	9-17	.529	5-11	.455	7-8	.875	2	8	10	7.5	2	17	2	0	1	30	27.0
Totals		32	1088:26	277-590	.469	108-285	.379	202-243	.831	14	225	239	7.5	64	267	123	19	46	864	27.0

Player Averages

Games Played	Minutes/ game	Points/ game	FG Pct	3FG Pct	FT Pct	Rebounds/ game	Assists/ game	Turnovers/ game	Assist/Turnover ratio	Steals/ game	Blocks/ game
32	34.0	27.0	46.9	37.9	83.1	7.5	8.3	3.8	2.2	1.4	0.6

Single Game Highs		
Statistic	Value	
Points	46	at Michigan 02/06/22
Rebounds	13	vs Western III. 12/22/20, at Minnesota 01/20/22
Assists	18	at Penn St. 01/25/22
Steals	5	at Rutgers 02/24/22, vs Iowa St. 12/07/22
Blocks	3	vs Northwestern 03/04/22
FG Made	18	vs Evansville 01/02/22
FG Attempts	29	at Michigan 02/06/22
3FG Made	9	at Maryland 02/23/21
3FG Attempts	16	at Maryland 02/23/21
FT Made	14	at Purdue 01/13/22
FT Attempts	16	at Purdue 01/13/22, at Kansas St. 11/17/22

				Field Go	als	3-Poii	nt	F-Thro	ws		Rebo	unds							Sco	ring
SEASON	TEAM	GP-GS	MIN/AVG	FG-FGA	FG%	3FG-3FGA	3FG%	FT-FTA	FT%	OFF	DEF	TOT	AVG	PF-FO	Α	то	BLK	STL	PTS	AVG
2020-21	Iowa	30-30	1020/34.0	266-564	.472	116-286	.406	151-176	.858	18	159	177	5.9	69-3	214	144	14	38	799	26.6
2021-22	Iowa	32-32	1147/35.9	286-633	.452	91-274	.332	200-227	.881	14	242	256	8.0	79-0	257	152	20	47	863	27.0
2022-23	Iowa	32-32	1088/34.0	277-590	.469	108-285	.379	202-243	.831	14	225	239	7.5	64-1	267	123	19	46	864	27.0
TOTA	AL	94-94	3256/34.6	829-1787	.464	315-845	.373	553-646	.856	46	626	672	7.1	212-4	738	419	53	131	2526	26.9



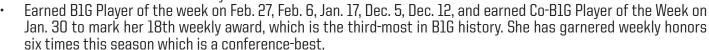


29 NCAA Tournaments • 8 Sweet Sixteens • 4 Elite Eights • 1993 NCAA Final Four • 15 Big Ten Titles

Caitlin Clark 2022-23 Notes

*For full career highlights, see player page 6, 7.

- 2022-23 Big Ten Player of the Year
- Unanimous First Team All-Big Ten
- 2022-23 Preseason Wooden Award watch list
- 2022-23 Preseason first team All-Big Ten
- Voted ESPN's Midseason Player of the Year
- Named to Nancy Lieberman's Midseason Top 10
- Named to Nancy Lieberman's Finalist
- Named to Wooden Award Finalist
- Earned Dawn Stalev Award Late Season Watch List
- Tabbed College Sports Communicators Academic All-District honorees
- Big Ten All-Tournament Team and tabbed MVP
- 40 career double-doubles
- Named to the USWBA Ann Meyers Drysdale Player of the Year Watch List
- Named to Naismith Women's Player of the Year Midseason Team



- Eclipsed 2,000 career points in her 75th career game, which ties her for the fastest NCAA Division I women's basketball player to do so. (Elena Delle Donne). She is the fourth Hawkeye women's basketball player to score 2,000 points and is the seventh Iowa men's or women's basketball player to score 2,000 points. She eclipsed 2,500 career points at the University of Iowa, only the second player in school history to do so.
- Clark is the second player in Big Ten women's basketball history to have registered more than 2,000 points, 550 assists, 520 rebounds, 110 steals, and 40 blocks in a career.
- 10 career triple-doubles, setting a new Big Ten record for most triple-doubles in a career and ties for second-best in NCAA women's basketball history.
- Leads the country in games with 25+ points, 5+ rebounds, and 5+ assists. She has done that 16 times this year, which is an NCAA Best.
- Has scored 20 or more points in 27 games this season, surpassing Sabrina Ionescu for most career games scoring 20+ points, 5 rebounds, and 5 assists.
- Broke Bramlage Coliseum record by an opponent for most free throw attempts made with 13 against Kansas State.
- Clark has scored 30+ points 10 times this season, 32 times in her career, and 13 times in her career she has netted 30 or more points versus a ranked opponent.
- Has a streak of scoring in double figures an astounding 84 games, which is a NCAA Division I best.
- Clark is the only player in the nation with more than 840 points, 230 rebounds, 250 assists, and 45 steals this season.
- Registered a new season-high season-high 45 points, six boards, and four assists to set a new Carver-Hawkeye
 Arena record for points in a game, breaking the previous record of 43 set by herself last season. She has scored
 40 or more points six times in her career and twice this season.
- Ranks second all-time with 738 career assists, and is the 10th Big Ten women's basketball player to do so.
- Ranks 16th all-time in career rebounds with 672.
- Clark has netted a 3-point basket in 51 straight games. She has hit at least one 3-pointer in 92 career games.
- She broke the junior single season record at Iowa for most 3-pointers made (108).
- Clark broke the junior single season record at Iowa for the most points. (864)
- Set a Big Ten Tournament career record with 78 career assists in her 10 tournament games to date (2021-23).
- Set a Big Ten Tournament championship game record with 17 assists and tied the record with five made three-pointers. The 17 assists were also the second-most in a Big Ten Tournament game.





@IOWAWBB BIOS

29 NCAA Tournaments • 8 Sweet Sixteens • 4 Elite Eights • 1993 NCAA Final Four • 15 Big Ten Titles

Jada Gyamfi



Forward • 6-1 • Freshman Johnston, Iowa. Johnston

- 2022 Class 5A Iowa State Champion during senior season and was runner-up during junior season at Johnston High School
- Played for All Iowa Attack (2017-2021) under Dickson Jensen, Randy Mauro and Allen Jones, winning three Nike National Championships, two Boo Williams Championships and recorded an undefeated season in 2020

In 2022-23

- Ranked No. 68 by World Exposure Report of top newcomers to watch
- Made first collegiate debut against Darmouth (Dec. 21)

2022-23 Game-by-Game

				Tot	al	3-Point	ers	Free th	rows		Rebo	und	s							
Opponent	Date	GS	MIN	FG-FGA	PCT	3FG-3FGA	PCT	FT-FTA	PCT	OFF	DEF	тот	AVG	PF	Α	то	BLK	STL	PTS	AVG
Dartmouth	12/21/2022		02:53	1-2	.500	0-1	.000	0-0	.000	1	3	4	4.0	0	1	1	0	0	2	2.0
Northwestern	01/11/2023		02:14	0-0	.000	0-0	.000	0-0	.000	1	0	1	2.5	0	1	0	0	0	0	1.0
Penn St.	01/14/2023		04:57	0-2	.000	0-2	.000	0-0	.000	0	1	1	2.0	1	1	1	0	1	0	0.7
at Penn St.	02/05/2023		02:40	0-1	.000	0-0	.000	0-0	.000	0	0	0	1.5	0	0	0	0	0	0	0.5
Rutgers	02/12/2023		07:34	1-1	1.000	1-1	1.000	1-2	.500	0	1	1	1.4	0	1	0	0	0	4	1.2
Wisconsin	02/15/2023		02:31	0-0	.000	0-0	.000	0-0	.000	0	0	0	1.2	0	0	1	0	0	0	1.0
vs Ohio St.	03/05/2023		01:35	0-1	.000	0-0	.000	0-0	.000	0	0	0	1.0	0	0	0	0	0	0	0.9
Totals		0	24:24	2-7	.286	1-4	.250	1-2	.500	2	5	7	1.0	1	4	3	0	1	6	0.9

Player Averages

Games Played	Minutes/ game	Points/ game	FG Pct	3FG Pct	FT Pct	Rebounds/ game	Assists/ game	Turnovers/ game	Assist/Turnover ratio	Steals/ game	Blocks/ game
7	3.5	0.9	28.6	25.0	50.0	1.0	0.6	0.4	1.3	0.1	0.0

Siligle Gaille riigils		
Statistic	Value	
Points	4	vs Rutgers 02/12/23
Rebounds	4	vs Dartmouth 12/21/22
Assists	1	4 times
Steals	1	vs Penn St. 01/14/23
FG Made	1	vs Dartmouth 12/21/22, vs Rutgers 02/12/23
FG Attempts	2	vs Dartmouth 12/21/22, vs Penn St. 01/14/23
3FG Made	1	vs Rutgers 02/12/23
3FG Attempts	2	vs Penn St. 01/14/23
FT Made	1	vs Rutgers 02/12/23
FT Attempts	2	vs Rutgers 02/12/23

				Field G	ioals	3-Poir	nt	F-Thr	ows	I	Rebo	unds	5						Sco	ring
SEASON	TEAM	GP-GS	MIN/AVG	FG-FGA	FG%	3FG-3FGA	3FG%	FT-FTA	FT%	OFF	DEF	тот	AVG	PF-FO	Α	то	BLK	STL	PTS	AVG
2022-23	Iowa	7-0	24/3.5	2-7	.286	1-4	.250	1-2	.500	2	5	7	1.0	1-0	4	3	0	1	6	0.9
TOTA	\L	7-0	24/3.5	2-7	.286	1-4	.250	1-2	.500	2	5	7	1.0	1-0	4	3	0	1	6	0.9





29 NCAA Tournaments • 8 Sweet Sixteens • 4 Elite Eights • 1993 NCAA Final Four • 15 Big Ten Titles

Gabbie Marshall



Guard • 5-10 • Senior Cincinnati, Ohio Mount Notre Dame

- Started 30 games in back-to-back seasons
- Scored in double figures six times and registered three or more assists in 12 games
- Earned Academic All-Big Ten honors and was named to Iowa's Dean's List.

In 2022-23

- Tabbed College Sports Communicators Academic All-District honorees
- Named Big Ten All-Tournament Team
- Had season-high 21 points against No. 5 Maryland (March 4)
- Has hit 27 of her last 44 (63.7%) 3-point attempts over the last 10 games.
- Ranks 9th all-time for career 3-pointers made with 181.
- Tied her career-high of seven 3-pointers in a single game
- her 13 three-pointers were third-most in one Big Ten Tournament

2022-23 Game-by-Game

				Tot	al	3-Point	ers	Free th	rows		Rebo	unds	5							
Opponent	Date	GS	MIN	FG-FGA	PCT	3FG-3FGA	PCT	FT-FTA	PCT	OFF	DEF	тот	AVG	PF	Α	то	BLK	STL	PTS	AVG
Southern U.	11/07/2022	*	22:00	3-8	.375	0-5	.000	0-0	.000	0	3	3	3.0	0	1	1	0	0	6	6.0
Evansville	11/10/2022	*	19:31	0-2	.000	0-1	.000	1-2	.500	0	1	1	2.0	2	1	1	0	2	1	3.5
at Drake	11/13/2022	*	40:45	2-9	.222	2-6	.333	0-0	.000	0	2	2	2.0	2	2	0	0	3	6	4.3
at Kansas St.	11/17/2022	*	21:38	2-6	.333	1-4	.250	0-0	.000	0	0	0	1.5	3	1	0	0	0	5	4.5
Belmont	11/20/2022	*	18:55	2-5	.400	1-4	.250	0-0	.000	0	1	1	1.4	1	0	1	0	0	5	4.6
vs Oregon St.	11/25/2022	*	34:06	3-7	.429	1-3	.333	0-0	.000	0	2	2	1.5	2	1	1	1	4	7	5.0
vs UConn	11/27/2022	*	37:21	4-9	.444	2-6	.333	0-0	.000	0	2	2	1.6	0	2	0	0	3	10	5.7
NC State	12/01/2022	*	29:29	0-5	.000	0-3	.000	0-0	.000	0	1	1	1.5	3	1	1	0	4	0	5.0
at Wisconsin	12/04/2022	*	24:05	2-5	.400	0-2	.000	3-4	.750	0	0	0	1.3	1	1	2	0	1	7	5.2
Iowa St.	12/07/2022	*	25:52	1-2	.500	1-2	.500	0-0	.000	0	3	3	1.5	1	0	0	0	0	3	5.0
Minnesota	12/10/2022	*	22:59	0-6	.000	0-6	.000	0-0	.000	0	1	1	1.5	0	1	3	0	1	0	4.5
UNI	12/18/2022	*	35:10	3-7	.429	2-6	.333	0-0	.000	0	2	2	1.5	1	2	0	0	1	8	4.8
Dartmouth	12/21/2022	*	19:51	1-5	.200	0-2	.000	1-2	.500	1	1	2	1.5	0	0	0	1	2	3	4.7
Purdue	12/29/2022	*	27:16	1-4	.250	0-3	.000	2-4	.500	1	1	2	1.6	0	1	2	0	0	4	4.6
at Illinois	01/01/2023	*	32:18	1-3	.333	1-2	.500	0-0	.000	0	1	1	1.5	2	2	0	0	2	3	4.5
at Michigan	01/07/2023	*	30:50	2-5	.400	2-4	.500	0-0	.000	1	1	2	1.6	3	2	2	0	1	6	4.6
Northwestern	01/11/2023	*	19:58	1-3	.333	1-3	.333	0-0	.000	0	1	1	1.5	0	1	1	0	2	3	4.5
Penn St.	01/14/2023	*	22:32	1-4	.250	1-3	.333	0-0	.000	1	1	2	1.6	0	3	1	0	3	3	4.4
at Michigan St.	01/18/2023	*	35:18	2-7	.286	2-6	.333	0-0	.000	0	4	4	1.7	3	0	1	0	1	6	4.5
at Ohio St.	01/23/2023	*	35:08	2-8	.250	1-4	.250	0-0	.000	2	1	3	1.8	1	2	0	0	0	5	4.6
Nebraska	01/28/2023	*	33:53	3-7	.429	1-3	.333	0-0	.000	1	4	5	1.9	3	1	0	0	0	7	4.7
Maryland	02/02/2023	*	23:00	0-2	.000	0-2	.000	0-0	.000	0	0	0	1.8	1	5	1	0	3	0	4.5
at Penn St.	02/05/2023	*	19:15	1-2	.500	1-2	.500	0-2	.000	0	2	2	1.8	3	4	0	0	0	3	4.4
at Indiana	02/09/2023	*	36:36	1-2	.500	1-1	1.000	0-0	.000	0	0	0	1.8	2	2	1	0	2	3	4.3
Rutgers	02/12/2023	*	17:48	3-4	.750	2-2	1.000	0-0	.000	0	1	1	1.7	0	3	0	0	2	8	4.5
Wisconsin	02/15/2023	*	23:31	1-3	.333	1-2	.500	0-0	.000	0	2	2	1.7	1	1	0	0	1	3	4.4
at Nebraska	02/18/2023	*	23:47	2-2	1.000	2-2	1.000	0-0	.000	0	2	2	1.7	1	0	1	0	3	6	4.5
at Maryland	02/21/2023	*	29:02	5-11	.455	5-10	.500	0-0	.000	0	1	1	1.7	1	1	2	0	0	15	4.9
Indiana	02/26/2023	*	33:37	3-5	.600	2-4	.500	0-0	.000	0	0	0	1.7	0	1	1	0	1	8	5.0
vs Purdue	03/03/2023	*	32:57	4-7	.571	3-5	.600	0-0	.000	0	3	3	1.7	0	2	2	0	2	11	5.2
vs Maryland	03/04/2023	*	39:21	7-14	.500	7-13	.538	0-0	.000	0	1	1	1.7	1	2	0	0	1	21	5.7
vs Ohio St.	03/05/2023	*	32:09	3-4	.750	3-3	1.000	0-0	.000	0	1	1	1.7	0	2	1	0	2	9	5.8
Totals		32	899:58	66-173	.382	46-124	.371	7-14	.500	7	46	53	1.7	38	48	26	2	47	185	5.8

Player Averages

32 28.1 5.8 38.2 37.1 50.0 1.7 1.5 0.8 1.8 1.9	Games Played	Minutes/ game	Points/ game	FG Pct	3FG Pct	FT Pct	Rebounds/ game	Assists/ game	Turnovers/ game	Assist/Turnover ratio	Steals/ game	Blocks/ game
		28.1	5.8		37.1	50.0	1.7	1.5	0.8	1.8	1.5	0.1

Statistic	Value	
Points	27	vs Rutgers 03/11/21
Rebounds	7	vs Rutgers 03/11/21
Assists	6	vs Illinois 12/31/19, vs Rutgers 12/31/20
Steals	6	vs Western III. 12/22/20
Blocks	1	10 times
FG Made	10	vs Rutgers 03/11/21
FG Attempts	15	vs Rutgers 03/11/21
3FG Made	7	vs Rutgers 03/11/21, vs Maryland 03/04/23
3FG Attempts	13	vs Maryland 03/04/23
FT Made	5	at Purdue 01/13/22
FT Attempts	6	at Purdue 01/13/22

				Field G	oals	3-Poir	nt	F-Thr	ows		Rebo	unds							Sco	ring
SEASON	TEAM	GP-GS	MIN/AVG	FG-FGA	FG%	3FG-3FGA	3FG%	FT-FTA	FT%	OFF	DEF	TOT	AVG	PF-FO	Α	то	BLK	STL	PTS	AVG
2019-20	Iowa	30-1	492/16.4	49-125	.392	34-91	.374	17-24	.708	5	19	24	0.8	28-0	37	19	1	22	149	5.0
2020-21	Iowa	30-30	901/30.0	96-212	.453	57-121	.471	24-28	.857	14	48	62	2.1	47-1	58	34	3	57	273	9.1
2021-22	Iowa	30-30	951/31.7	67-163	.411	44-112	.393	25-33	.758	10	43	53	1.8	42-0	63	32	4	50	203	6.8
2022-23	Iowa	32-32	900/28.1	66-173	.382	46-124	.371	7-14	.500	7	46	53	1.7	38-0	48	26	2	47	185	5.8
тот	AL	122-93	3244/26.6	278-673	.413	181-448	.404	73-99	.737	36	156	192	1.6	155-1	206	111	10	176	810	6.6





@IOWAWBB BIOS

29 NCAA Tournaments • 8 Sweet Sixteens • 4 Elite Eights • 1993 NCAA Final Four • 15 Big Ten Titles

Monika Czinano



Forward • 6-3 • 5th Year Watertown, Minn. Watertown-Mayer

*For full career highlights, see player page 8. *

2022-23 Unanimous First Team All-Big Ten

2022-23 Preseason first team All-Big Ten Preseason Wooden Award Watch List Big Ten All-Tournament Team

Named to Wooden Award Late Season Top 20
Named to the USWBA Ann Meyers Drysdale Player of the Year Watch List
Named to Lisa Leslie Watch List
Named to Naismith Women's Player of the Year Midseason Team
Recognized as first Big Ten Player of the Week of the season on Nov. 14 and B1G Honor Roll on Jan. 23

Eclipsed 2,000 career points; she is the fifth Iowa women's basketball player to do so. She is the 38th Big Ten Conference player to score 2,000 career points since the Big Ten incorporated women's athletics in 1981-82, and is the second Hawkeye in as many games to reach that milestone,

Has reached double figures 27 times this year, 10 times with 21 or more points.

Broke a school record for single-game field goal percentage, finishing with 22 points (11-11 FG) and seven rebounds against Michigan State (Jan. 18)

Set a Big Ten Tournament record for field goal percentage, going 11-of-12 (.917) in the championship game against Ohio State (March 5)

Ranks 13th all-time career rebounds with 749 rebounds.

8 career double-doubles

Ranks 2nd in all-time scoring with 2,316 career points. Registered a career-high 8 assists against Michigan (Jan. 7)

Had a season-high three blocks against Northwestern (Jan. 11)

Tied career-high of two steals against No. 8 Maryland on Feb. 2. From Jan. 7 through Feb. 6, she shot 70% from the field, and registered 20 or more points in four of six games.

			FI-LI C	-1-	2.0-1		E Th		1	D.L.								C	
			Field Go	ais	3-Poir	וד	F-Thro	ws		Kebo	unds							Scor	ring
SEASON TEA	M GP-GS	MIN/AVG	FG-FGA	FG%	3FG-3FGA	3FG%	FT-FTA	FT%	OFF	DEF	TOT	AVG	PF-FO	Α	то	BLK	STL	PTS	AVG
2018-19 low	va 34-0	182/5.3	28-51	.549	0-0	.000	10-20	.500	11	19	30	0.9	27-0	5	13	3	5	66	1.9
2019-20 low	va 29-28	812/28.0	201-296	.679	0-0	.000	61-86	.709	50	95	145	5.0	83-6	24	54	16	11	463	16.0
2020-21 low	va 30-30	889/29.6	254-380	.668	0-0	.000	70-103	.680	56	119	175	5.8	92-3	39	61	18	11	578	19.3
2021-22 low	va 31-31	890/28.7	277-408	.679	0-0	.000	102-121	.843	46	145	191	6.2	90-4	32	39	8	9	656	21.2
2022-23 low	va 32-32	899/28.1	232-344	.674	0-1	.000	89-114	.781	51	157	208	6.5	84-3	48	67	12	20	553	17.3
TOTAL	156-121	3672/23.5	992-1479	.671	0-1	.000	332-444	.748	214	535	749	4.8	376-16	148	234	57	56	2316	14.8



				Tota	ıl	3-Pointe	ers	Free ti	irows		Rebo	unds								
Opponent	Date	GS	MIN	FG-FGA	PCT	3FG-3FGA	PCT	FT-FTA	PCT	OFF	DEF	TOT	AVG	PF	Α	то	BLK	STL	PTS	AVG
Southern U.	11/07/2022	*	20:43	3-4	.750	0-0	.000	4-5	.800	1	3	4	4.0	1	3	3	0	1	10	10.0
Evansville	11/10/2022	*	19:22	10-14	.714	0-0	.000	3-4	.750	3	4	7	5.5	2	0	0	1	1	23	16.5
at Drake	11/13/2022	*	37:13	14-21	.667	0-0	.000	8-14	.571	5	6	11	7.3	0	1	1	1	0	36	23.0
at Kansas St.	11/17/2022	*	31:44	8-11	.727	0-0	.000	2-4	.500	0	3	3	6.3	1	2	0	0	1	18	21.8
Belmont	11/20/2022	*	29:20	4-7	.571	0-0	.000	1-2	.500	1	9	10	7.0	2	2	3	0	0	9	19.2
vs Oregon St.	11/25/2022	*	33:43	7-11	.636	0-0	.000	3-3	1.000	0	7	7	7.0	3	2	4	0	0	17	18.8
vs UConn	11/27/2022	*	35:56	3-7	.429	0-0	.000	2-2	1.000	3	4	7	7.0	2	1	1	0	1	8	17.3
NC State	12/01/2022	*	35:15	2-4	.500	0-0	.000	1-2	.500	2	7	9	7.3	3	0	4	0	1	5	15.8
at Wisconsin	12/04/2022	*	25:21	9-10	.900	0-0	.000	0-1	.000	1	7	8	7.3	4	1	0	0	1	18	16.0
Iowa St.	12/07/2022	*	28:08	6-14	.429	0-0	.000	6-6	1.000	2	8	10	7.6	3	1	0	0	0	18	16.2
Minnesota	12/10/2022	*	24:27	11-17	.647	0-0	.000	0-1	.000	0	5	5	7.4	5	2	1	0	0	22	16.
UNI	12/18/2022	*	32:57	6-14	.429	0-0	.000	10-11	.909	2	4	6	7.3	4	2	3	0	1	22	17.2
Dartmouth	12/21/2022	*	23:18	10-14	.714	0-1	.000	0-1	.000	1	3	4	7.0	2	1	1	0	1	20	17.
Purdue	12/29/2022	*	27:08	3-8	.375	0-0	.000	6-8	.750	2	3	5	6.9	1	2	2	1	0	12	17.
at Illinois	01/01/2023	*	33:08	11-17	.647	0-0	.000	2-3	.667	1	5	6	6.8	3	1	2	0	2	24	17.
at Michigan	01/07/2023	*	31:13	7-9	.778	0-0	.000	5-5	1.000	1	4	5	6.7	2	8	3	1	1	19	17.
Northwestern	01/11/2023	*	29:04	6-8	.750	0-0	.000	6-7	.857	0	6	6	6.6	2	3	2	3	0	18	17.
Penn St.	01/14/2023	*	22:35	7-11	.636	0-0	.000	6-6	1.000	2	3	5	6.6	2	2	0	0	1	20	17.
at Michigan St.	01/18/2023	*	22:16	11-11	1.000	0-0	.000	0-1	.000	1	6	7	6.6	5	0	4	0	0	22	17.
at Ohio St.	01/23/2023	*	23:48	11-13	.846	0-0	.000	0-0	.000	1	3	4	6.5	4	1	4	0	1	22	18.2
Nebraska	01/28/2023	*	32:19	7-10	.700	0-0	.000	3-3	1.000	3	4	7	6.5	2	1	5	0	1	17	18.
Maryland	02/02/2023	*	32:11	14-18	.778	0-0	.000	0-0	.000	1	5	6	6.5	4	1	2	0	2	28	18.5
at Penn St.	02/05/2023	*	22:36	7-10	.700	0-0	.000	0-0	.000	0	4	4	6.3	0	1	3	1	1	14	18.
at Indiana	02/09/2023	*	26:16	3-6	.500	0-0	.000	0-0	.000	1	6	7	6.4	5	2	4	1	0	6	17.
Rutgers	02/12/2023	*	15:52	4-7	.571	0-0	.000	6-6	1.000	2	3	5	6.3	2	0	0	0	0	14	17.
Wisconsin	02/15/2023	*	20:40	8-11	.727	0-0	.000	3-4	.750	2	4	6	6.3	2	3	2	1	0	19	17.
at Nebraska	02/18/2023	*	25:43	10-13	.769	0-0	.000	0-0	.000	1	6	7	6.3	3	0	3	0	1	20	17.
at Maryland	02/21/2023	*	31:02	2-5	.400	0-0	.000	0-1	.000	4	5	9	6.4	1	1	2	0	0	4	17.
Indiana	02/26/2023	*	32:46	4-8	.500	0-0	.000	5-5	1.000	2	7	9	6.5	4	1	1	0	1	13	17.
vs Purdue	03/03/2023	*	29:37	6-7	.857	0-0	.000	2-2	1.000	0	4	4	6.4	2	1	3	1	1	14	17.
vs Maryland	03/04/2023	*	37:42	7-12	.583	0-0	.000	1-1	1.000	5	3	8	6.5	4	2	1	1	0	15	17.
vs Ohio St.	03/05/2023	*	25:32	11-12	.917	0-0	.000	4-6	.667	1	6	7	6.5	4	0	3	0	0	26	17.
Totals		32	898:56	232-344	.674	0-1	.000	89-114	.781	51	157	208	6.5	84	48	67	12	20	553	17.

Player A	verages										
Games Played	Minutes/ game	Points/ game	FG Pct	3FG Pct	FT Pct	Rebounds/ game	Assists/ game	Turnovers/ game	Assist/Turnover ratio	Steals/ game	Blocks/ game
32	28.1	17.3	67.4	0.0	78.1	6.5	1.5	2.1	0.7	0.6	0.4

Statistic	Value	
Points	38	vs Purdue 03/10/21
Rebounds	17	at Nebraska 12/28/19
Assists	8	at Michigan 01/07/23
Steals	2	7 times
Blocks	4	vs Western III. 12/22/20
FG Made	17	vs Northwestern 01/28/21
FG Attempts	21	at Indiana 03/03/21, at Drake 11/13/22
3FG Attempts	1	vs Dartmouth 12/21/22
FT Made	10	vs UNI 12/18/22
FT Attempts	14	at Drake 11/13/22

@IOWAWBB BIOS

29 NCAA Tournaments • 8 Sweet Sixteens • 4 Elite Eights • 1993 NCAA Final Four • 15 Big Ten Titles

AJ Ediger



Forward • 6-2 • Sophomore Hudsonville, Mich. Hamilton

In 2021-22

- · Played in 14 games
- Made collegiate debut against New Hampshire (Nov. 9), knocking down two free throws
- Made first NCAA Tournament appearance against Illinois State (March 18)
- Scored a season-high six points at Penn State (Jan. 25) and recorded three rebounds against three opponents

In 2022-23

Scored a season-high 10 points against Dartmouth and recorded four rebounds (Dec. 21)

2022-23 Game-by-Game

				Tot	al	3-Point	ers	Free th	irows		Rebo	unds	5							
Opponent	Date	GS	MIN	FG-FGA	PCT	3FG-3FGA	PCT	FT-FTA	PCT	OFF	DEF	тот	AVG	PF	Α	то	BLK	STL	PTS	AVG
Southern U.	11/07/2022		04:46	0-0	.000	0-0	.000	2-2	1.000	1	3	4	4.0	1	1	0	0	0	2	2.0
Evansville	11/10/2022		05:47	1-2	.500	0-0	.000	2-3	.667	0	0	0	2.0	1	0	0	0	0	4	3.0
at Wisconsin	12/04/2022		03:44	0-0	.000	0-0	.000	0-0	.000	0	1	1	1.7	0	1	0	0	1	0	2.0
Minnesota	12/10/2022		02:03	2-2	1.000	0-0	.000	0-0	.000	0	1	1	1.5	0	0	0	0	0	4	2.5
Dartmouth	12/21/2022		08:27	5-7	.714	0-0	.000	0-0	.000	3	1	4	2.0	2	1	0	0	0	10	4.0
Purdue	12/29/2022		04:40	0-2	.000	0-0	.000	0-0	.000	1	1	2	2.0	0	1	0	0	0	0	3.3
at Michigan	01/07/2023		01:38	0-0	.000	0-0	.000	0-0	.000	0	0	0	1.7	0	0	0	0	0	0	2.9
Northwestern	01/11/2023		01:27	0-0	.000	0-0	.000	0-0	.000	0	0	0	1.5	0	0	0	0	0	0	2.5
Penn St.	01/14/2023		03:03	1-2	.500	0-0	.000	0-0	.000	1	0	1	1.4	1	0	0	0	0	2	2.4
at Michigan St.	01/18/2023		01:54	0-0	.000	0-0	.000	0-0	.000	0	0	0	1.3	0	0	0	0	0	0	2.2
at Ohio St.	01/23/2023		01:22	0-0	.000	0-0	.000	0-0	.000	0	1	1	1.3	0	0	0	0	0	0	2.0
Nebraska	01/28/2023		01:15	0-0	.000	0-0	.000	0-0	.000	0	0	0	1.2	0	0	0	0	0	0	1.8
at Penn St.	02/05/2023		04:04	2-3	.667	0-0	.000	1-2	.500	1	0	1	1.2	0	0	0	0	0	5	2.1
Rutgers	02/12/2023		03:47	1-2	.500	0-0	.000	0-0	.000	1	1	2	1.2	0	0	0	0	0	2	2.1
Wisconsin	02/15/2023		03:32	0-0	.000	0-0	.000	0-0	.000	0	0	0	1.1	0	0	0	0	0	0	1.9
vs Ohio St.	03/05/2023		00:37	0-0	.000	0-0	.000	0-0	.000	1	0	1	1.1	0	0	0	0	0	0	1.8
Totals		0	52:06	12-20	.600	0-0	.000	5-7	.714	9	9	18	1.1	5	4	0	0	1	29	1.8

Player Averages

Games Played	Minutes/ game	Points/ game	FG Pct	3FG Pct	FT Pct	Rebounds/ game	Assists/ game	Turnovers/ game	Assist/Turnover ratio	Steals/ game	Blocks/ game
16	3.3	1.8	60.0	0.0	71.4	1.1	0.3	0.0	4.0	0.1	0.0

Statistic	Value	
Points	10	vs Dartmouth 12/21/22
Rebounds	4	vs Southern U. 11/07/22, vs Dartmouth 12/21/22
Assists	2	at Nebraska 01/09/22
Steals	1	at Wisconsin 12/04/22
FG Made	5	vs Dartmouth 12/21/22
FG Attempts	7	vs Dartmouth 12/21/22
3FG Attempts	1	vs Samford 11/11/21, vs Illinois 01/23/22
FT Made	2	vs New Hampshire 11/09/21, vs Southern U. 11/07/22, vs Evansville 11/10/22
FT Attempts	3	vs Evansville 11/10/22

				Field G	ioals	3-Poir	nt	F-Thr	ows		Rebo	und	5						Sco	ring
SEASON	TEAM	GP-GS	MIN/AVG	FG-FGA	FG%	3FG-3FGA	3FG%	FT-FTA	FT%	OFF	DEF	тот	AVG	PF-FO	A	то	BLK	STL	PTS	AVG
2021-22	Iowa	14-0	51/3.7	9-20	.450	0-2	.000	2-2	1.000	4	11	15	1.1	4-0	3	4	0	0	20	1.4
2022-23	Iowa	16-0	52/3.3	12-20	.600	0-0	.000	5-7	.714	9	9	18	1.1	5-0	4	0	0	1	29	1.8
TOT	AL	30-0	103/3.4	21-40	.525	0-2	.000	7-9	.778	13	20	33	1.1	9-0	7	4	0	1	49	1.6





@IOWAWBB BIOS

29 NCAA Tournaments • 8 Sweet Sixteens • 4 Elite Eights • 1993 NCAA Final Four • 15 Big Ten Titles

Sharon Goodman



Center • 6-3 • Junior Lime Springs, Iowa Crestwood

 Made debut against Southern U after being out 2021-22 season due to injury.

Tn 2022-23

Set a new season-high with four points at Wisconsin (Dec. 4)

2022-23 Game-by-Game

				Tot	al	3-Pointe	ers	Free t	hrows	F	Rebo	unds	;							
Opponent	Date	GS	MIN	FG-FGA	PCT	3FG-3FGA	PCT	FT-FTA	PCT	OFF	DEF	тот	AVG	PF	А٦	го в	3LK	STL	PTS	AVG
Southern U.	11/07/2022		05:55	1-2	.500	0-0	.000	1-1	1.000	0	0	0	0.0	1	0	2	0	1	3	3.0
Evansville	11/10/2022		03:13	1-1	1.000	0-0	.000	0-0	.000	0	0	0	0.0	1	0	0	0	0	2	2.5
at Wisconsin	12/04/2022		04:51	2-3	.667	0-0	.000	0-0	.000	0	0	0	0.0	0	0	0	0	0	4	3.0
Minnesota	12/10/2022		03:00	0-1	.000	0-0	.000	0-0	.000	0	1	1	0.3	0	0	1	0	0	0	2.3
Dartmouth	12/21/2022		04:26	0-4	.000	0-0	.000	0-0	.000	0	2	2	0.6	0	0	1	0	0	0	1.8
Purdue	12/29/2022		01:25	0-0	.000	0-0	.000	0-0	.000	0	0	0	0.5	1	0	0	0	0	0	1.5
Northwestern	01/11/2023		01:32	1-1	1.000	0-0	.000	1-1	1.000	0	0	0	0.4	0	0	0	0	0	3	1.7
Penn St.	01/14/2023		06:19	1-3	.333	0-0	.000	0-0	.000	1	1	2	0.6	0	0	0	1	0	2	1.8
at Penn St.	02/05/2023		03:38	1-3	.333	0-0	.000	0-0	.000	0	1	1	0.7	0	1	0	0	1	2	1.8
Rutgers	02/12/2023		03:47	1-1	1.000	0-0	.000	0-0	.000	0	0	0	0.6	0	0	0	1	0	2	1.8
Wisconsin	02/15/2023		01:01	1-1	1.000	0-0	.000	0-0	.000	0	0	0	0.5	0	0	0	0	0	2	1.8
vs Ohio St.	03/05/2023		01:23	0-0	.000	0-0	.000	0-0	.000	0	0	0	0.5	0	0	0	0	0	0	1.7
Totals		0	40:30	9-20	.450	0-0	.000	2-2	1.000	1	5	6	0.5	3	1	4	2	2	20	1.7

Player Averages

Games Played	Minutes/ game	Points/ game	FG Pct	3FG Pct	FT Pct	Rebounds/ game	Assists/ game	Turnovers/ game	Assist/Turnover ratio	Steals/ game	Blocks/ game
12	3.4	1.7	45.0	0.0	100.0	0.5	0.1	0.3	0.3	0.2	0.2

Statistic	Value	
Points	12	vs Western III. 12/22/20
Rebounds	9	vs Western III. 12/22/20
Assists	1	4 times
Steals	1	7 times
Blocks	2	4 times
FG Made	4	vs UNI 11/25/20, vs Western III. 12/22/20
FG Attempts	9	vs Western III. 12/22/20
FT Made	5	vs Purdue 01/18/21
FT Attempts	5	vs Purdue 01/18/21

			Field G	ioals	3-Poi	nt	F-Thr	ows		Rebo	unds	5						Sco	ring
SEASON TE	M GP-GS	MIN/AVG	FG-FGA	FG%	3FG-3FGA	3FG%	FT-FTA	FT%	OFF	DEF	тот	AVG	PF-FO	Α	то	BLK	STL	PTS	AVG
2020-21 lov	/a 30-0	260/8.7	44-80	.550	0-0	.000	24-29	.828	21	42	63	2.1	47-0	3	15	16	5	112	3.7
2022-23 lov	va 12-0	41/3.4	9-20	.450	0-0	.000	2-2	1.000	1	5	6	0.5	3-0	1	4	2	2	20	1.7
TOTAL	42-0	300/7.1	53-100	.530	0-0	.000	26-31	.839	22	47	69	1.6	50-0	4	19	18	7	132	3.1





@IOWAWBB BIOS

29 NCAA Tournaments • 8 Sweet Sixteens • 4 Elite Eights • 1993 NCAA Final Four • 15 Big Ten Titles

Addison O'Grady



Forward/Center • 6-4 • Sophomore Aurora, Colo. Grandview

In 2021-22

- Earned Big Ten Freshman of the Week honors on Jan. 3 – her first Big Ten Weekly honor
- Recorded first career double-double against Evansville (Jan. 2) with 14 points and 12 rebounds
- Scored season-high points (16) against Wisconsin (Feb. 3), shooting 7-for-9 from the field
- Recorded career-high four blocks vs. Nebraska (March 5)
- Made first NCAA Tournament appearance against Illinois State (March 18) with seven points, two rebounds and a steal
- Named to Iowa's Dean's List

In 2022-23

 Had a season high six points and grabbed four rebounds against Iowa State (Dec. 7)

2022-23 Game-by-Game

				Tot	al	3-Point	ers	Free th	nrows	F	Rebo	unds	5							
Opponent	Date	GS	MIN	FG-FGA	PCT	3FG-3FGA	PCT	FT-FTA	PCT	OFF	DEF	тот	AVG	PF	Α	тοі	BLK	STL	PTS	AVG
Southern U.	11/07/2022		08:44	1-1	1.000	1-1	1.000	0-0	.000	1	3	4	4.0	0	1	0	0	0	3	3.0
Evansville	11/10/2022		11:38	2-6	.333	0-0	.000	1-2	.500	3	2	5	4.5	0	0	0	2	0	5	4.0
at Drake	11/13/2022		04:48	1-1	1.000	0-0	.000	0-0	.000	1	0	1	3.3	1	1	0	0	0	2	3.3
at Kansas St.	11/17/2022		05:09	1-1	1.000	0-0	.000	0-0	.000	0	0	0	2.5	0	0	1	0	0	2	3.0
Belmont	11/20/2022		09:49	0-1	.000	0-0	.000	0-0	.000	1	2	3	2.6	1	0	0	0	0	0	2.4
vs Oregon St.	11/25/2022		06:17	1-2	.500	0-0	.000	0-0	.000	1	1	2	2.5	0	0	0	0	1	2	2.3
vs UConn	11/27/2022		04:04	0-0	.000	0-0	.000	0-0	.000	0	0	0	2.1	0	0	0	0	0	0	2.0
NC State	12/01/2022		04:57	1-1	1.000	0-0	.000	0-2	.000	0	0	0	1.9	0	0	1	0	0	2	2.0
at Wisconsin	12/04/2022		02:08	0-0	.000	0-0	.000	0-0	.000	0	0	0	1.7	0	0	0	0	0	0	1.8
Iowa St.	12/07/2022		11:52	3-6	.500	0-0	.000	0-0	.000	2	2	4	1.9	1	1	1	1	0	6	2.2
Minnesota	12/10/2022		10:25	1-2	.500	0-0	.000	0-0	.000	0	3	3	2.0	3	0	1	1	0	2	2.2
UNI	12/18/2022		03:56	1-1	1.000	0-0	.000	1-2	.500	1	1	2	2.0	1	0	0	0	0	3	2.3
Dartmouth	12/21/2022		03:49	0-0	.000	0-0	.000	0-0	.000	0	0	0	1.8	0	0	0	0	0	0	2.1
Purdue	12/29/2022		02:16	0-0	.000	0-0	.000	0-0	.000	0	0	0	1.7	0	0	0	0	0	0	1.9
Northwestern	01/11/2023		02:14	1-1	1.000	0-0	.000	0-0	.000	0	0	0	1.6	0	0	0	0	0	2	1.9
Penn St.	01/14/2023		04:11	0-0	.000	0-0	.000	2-2	1.000	0	0	0	1.5	0	0	0	0	0	2	1.9
Nebraska	01/28/2023		02:59	0-1	.000	0-0	.000	0-0	.000	0	2	2	1.5	0	0	1	0	0	0	1.8
at Penn St.	02/05/2023		02:19	2-2	1.000	0-0	.000	0-0	.000	0	0	0	1.4	1	0	0	0	0	4	1.9
at Indiana	02/09/2023		02:18	1-1	1.000	0-0	.000	0-0	.000	0	0	0	1.4	1	1	0	0	0	2	1.9
Rutgers	02/12/2023		09:00	3-3	1.000	0-0	.000	0-0	.000	0	3	3	1.5	1	0	2	0	0	6	2.2
Wisconsin	02/15/2023		03:43	0-0	.000	0-0	.000	0-0	.000	0	0	0	1.4	0	1	0	0	0	0	2.0
at Nebraska	02/18/2023		07:10	1-3	.333	0-0	.000	0-0	.000	0	0	0	1.3	1	0	0	0	0	2	2.0
at Maryland	02/21/2023		01:30	0-0	.000	0-0	.000	0-2	.000	1	1	2	1.3	0	0	0	1	0	0	2.0
vs Purdue	03/03/2023		00:51	0-0	.000	0-0	.000	0-0	.000	0	1	1	1.3	0	0	0	0	0	0	1.9
vs Maryland	03/04/2023		00:38	0-0	.000	0-0	.000	0-0	.000	0	0	0	1.3	0	0	0	0	0	0	1.8
vs Ohio St.	03/05/2023		01:42	1-1	1.000	0-0	.000	0-0	.000	0	0	0	1.2	1	0	0	0	0	2	1.8
Totals		0	128:26	21-34	.618	1-1	1.000	4-10	.400	11	21	32	1.2	12	5	7	5	1	47	1.8

Player Averages

Games Played	Minutes/ game	Points/ game	FG Pct	PCt 3FG PCt F1 PCt		Rebounds/ game	Assists/ game	Turnovers/ game	Assist/Turnover ratio	Steals/ game	Blocks/ game
26	4.9	1.8	61.8	100.0	40.0	1.2	0.2	0.3	0.7	0.0	0.2

Single Game Highs		
Statistic	Value	
Points	16	at Wisconsin 02/03/22
Rebounds	12	vs Evansville 01/02/22
Assists	2	at Penn St. 01/25/22, vs Michigan 02/27/22
Steals	2	vs Maryland 02/14/22, vs Michigan St. 12/05/21
Blocks	4	vs Nebraska 03/05/22
FG Made	7	at Wisconsin 02/03/22, vs Evansville 01/02/22
FG Attempts	10	vs Evansville 01/02/22
3FG Made	1	vs Southern U. 11/07/22
3FG Attempts	3	vs Southern U. 11/17/21
FT Made	2	7 times
FT Attempts	2	14 times

				Field G	ioals	3-Poi	nt	F-Thr	ows		Rebo	ounds	5						Sco	ring
SEASON	TEAM	GP-GS	MIN/AVG	FG-FGA	FG%	3FG-3FGA	3FG%	FT-FTA	FT%	OFF	DEF	TOT	AVG	PF-FO	Α	то	BLK	STL	PTS	AVG
2021-22	lowa	32-0	319/10.0	58-109	.532	0-4	.000	15-19	.789	32	48	80	2.5	35-0	11	23	26	8	131	4.1
2022-23	lowa	26-0	128/4.9	21-34	.618	1-1	1.000	4-10	.400	11	21	32	1.2	12-0	5	7	5	1	47	1.8
TOT	AL	58-0	448/7.7	79-143	.552	1-5	.200	19-29	.655	43	69	112	1.9	47-0	16	30	31	9	178	3.1





@IOWAWBB BIOS

29 NCAA Tournaments • 8 Sweet Sixteens • 4 Elite Eights • 1993 NCAA Final Four • 15 Big Ten Titles

Hannah Stuelke



Forward • 6-2 • Freshman Cedar Rapids, Iowa. Washington

- Named Iowa Gatorade Player of the Year and Miss Iowa Basketball as a senior at Washington High School
- Ranked No. 45 recruit nationally by ESPN in 2022
- Played five years on All Iowa Attack under Dickson Jensen, earning the 2019 Boo Williams Invitational Tournament MVP honor and 2019 Nike Nationals All-Tournament team honors and winning the 2021 Nike Nationals Championship

In 2022-23

- Scored a career-high 17 points and grabbed 9 rebounds against Northwestern (Jan. 11).
- Registered her first career double-double with 11 points and a career-high 10 rebounds.
- · Had scored in double digits ten times this year.
- Leads all freshman in minutes this year
- Grabbed a career-high 13 rebounds against No. 2
 Ohio State (Jan. 23)
- · 2022-23 Big Ten Sixth Player of the Year

2022-23 Game-by-Game

				Tot	al	3-Point	ers	Free th	irows		Rebo	unds	;							
Opponent	Date	GS	MIN	FG-FGA	PCT	3FG-3FGA	PCT	FT-FTA	PCT	OFF	DEF	тот	AVG	PF	Α	то	BLK	STL	PTS	AVG
Southern U.	11/07/2022		14:27	5-7	.714	0-2	.000	0-0	.000	2	4	6	6.0	3	1	3	1	1	10	10.0
Evansville	11/10/2022		13:39	6-7	.857	0-0	.000	2-6	.333	2	6	8	7.0	3	3	2	0	1	14	12.0
at Drake	11/13/2022		16:15	2-6	.333	0-0	.000	1-3	.333	3	2	5	6.3	3	0	0	0	0	5	9.7
at Kansas St.	11/17/2022		12:50	2-3	.667	1-1	1.000	1-1	1.000	0	5	5	6.0	2	1	3	0	1	6	8.8
Belmont	11/20/2022		11:25	2-5	.400	0-1	.000	3-4	.750	2	2	4	5.6	1	0	0	0	0	7	8.4
vs Oregon St.	11/25/2022		05:46	0-3	.000	0-0	.000	0-0	.000	0	0	0	4.7	0	0	0	0	0	0	7.0
vs UConn	11/27/2022		07:46	1-2	.500	0-1	.000	0-0	.000	1	1	2	4.3	1	1	1	0	0	2	6.3
NC State	12/01/2022		08:22	3-4	.750	0-1	.000	1-2	.500	0	0	0	3.8	1	0	3	0	0	7	6.4
at Wisconsin	12/04/2022		12:20	4-5	.800	0-0	.000	2-4	.500	2	2	4	3.8	4	1	1	0	0	10	6.8
Iowa St.	12/07/2022		04:55	0-1	.000	0-0	.000	0-0	.000	0	1	1	3.5	1	0	1	0	1	0	6.1
Minnesota	12/10/2022		09:23	0-1	.000	0-0	.000	3-6	.500	2	2	4	3.5	1	1	0	0	0	3	5.8
UNI	12/18/2022		07:11	2-2	1.000	0-0	.000	0-0	.000	0	0	0	3.3	0	1	0	0	0	4	5.7
Dartmouth	12/21/2022		15:59	1-4	.250	0-0	.000	0-0	.000	0	4	4	3.3	3	1	2	0	0	2	5.4
Purdue	12/29/2022		10:47	5-6	.833	0-0	.000	1-4	.250	4	6	10	3.8	2	0	1	2	0	11	5.8
at Illinois	01/01/2023		09:15	1-3	.333	0-0	.000	2-4	.500	0	0	0	3.5	1	0	0	0	0	4	5.7
at Michigan	01/07/2023		11:38	4-7	.571	0-0	.000	1-1	1.000	0	4	4	3.6	1	0	0	0	1	9	5.9
Northwestern	01/11/2023		14:29	8-11	.727	0-0	.000	1-2	.500	4	5	9	3.9	1	2	0	0	1	17	6.5
Penn St.	01/14/2023		07:15	4-5	.800	0-0	.000	3-6	.500	2	1	3	3.8	4	0	0	0	1	11	6.8
at Michigan St.	01/18/2023		24:36	3-7	.429	0-0	.000	1-2	.500	3	6	9	4.1	0	1	4	0	2	7	6.8
at Ohio St.	01/23/2023		21:47	4-7	.571	0-0	.000	0-0	.000	3	10	13	4.6	2	1	0	0	0	8	6.9
Nebraska	01/28/2023		21:07	4-9	.444	0-0	.000	4-5	.800	2	0	2	4.4	2	0	2	0	0	12	7.1
Maryland	02/02/2023		16:43	5-5	1.000	0-0	.000	3-7	.429	0	0	0	4.2	2	0	1	0	1	13	7.4
at Penn St.	02/05/2023		20:24	4-5	.800	0-0	.000	1-2	.500	0	8	8	4.4	2	1	2	1	0	9	7.4
at Indiana	02/09/2023		21:06	5-5	1.000	0-0	.000	0-8	.000	1	2	3	4.3	2	0	1	0	0	10	7.5
Rutgers	02/12/2023		12:30	4-6	.667	0-0	.000	2-4	.500	3	2	5	4.4	0	0	1	0	2	10	7.6
Wisconsin	02/15/2023		15:56	3-4	.750	0-0	.000	3-3	1.000	0	7	7	4.5	2	0	1	0	1	9	7.7
at Nebraska	02/18/2023		16:21	2-5	.400	0-0	.000	0-0	.000	0	1	1	4.3	0	2	2	0	0	4	7.6
at Maryland	02/21/2023		13:40	1-2	.500	0-0	.000	0-0	.000	3	1	4	4.3	3	1	1	0	1	2	7.4
Indiana	02/26/2023		12:12	1-2	.500	0-0	.000	0-2	.000	1	4	5	4.3	1	1	0	0	1	2	7.2
vs Purdue	03/03/2023		16:38	2-7	.286	0-0	.000	0-0	.000	2	1	3	4.3	0	0	0	1	1	4	7.1
vs Maryland	03/04/2023		05:17	0-1	.000	0-0	.000	0-0	.000	2	0	2	4.2	2	1	1	0	1	0	6.8
vs Ohio St.	03/05/2023		11:15	3-5	.600	0-0	.000	0-1	.000	1	3	4	4.2	2	0	0	0	0	6	6.8
Totals		0	423:12	91-152	.599	1-6	.167	35-77	.455	45	90	135	4.2	52	20	33	5	17	218	6.8

Player Averages

Games Played	Minutes/ game	Points/ game	FG Pct	3FG Pct	FT Pct	Rebounds/ game	Assists/ game	Turnovers/ game	Assist/Turnover ratio	Steals/ game	Blocks/ game	
32	13.2	6.8	59.9	16.7	45.5	4.2	0.6	1.0	0.6	0.5	0.2	

Jiligie Gaille Highs		
Statistic	Value	
Points	17	vs Northwestern 01/11/23
Rebounds	13	at Ohio St. 01/23/23
Assists	3	vs Evansville 11/10/22
Steals	2	at Michigan St. 01/18/23, vs Rutgers 02/12/23
Blocks	2	vs Purdue 12/29/22
FG Made	8	vs Northwestern 01/11/23
FG Attempts	11	vs Northwestern 01/11/23
3FG Made	1	at Kansas St. 11/17/22
3FG Attempts	2	vs Southern U. 11/07/22
FT Made	4	vs Nebraska 01/28/23
FT Attempts	8	at Indiana 02/09/23

			Field G	oals	3-Poir	nt	F-Thr	ows		Rebo	unds	;						Sco	ring
SEASON TEAM	GP-GS	MIN/AVG	FG-FGA	FG%	3FG-3FGA	3FG%	FT-FTA	FT%	OFF	DEF	TOT	AVG	PF-FO	Α	то	BLK	STL	PTS	AVG
2022-23 Iowa	32-0	423/13.2	91-152	.599	1-6	.167	35-77	.455	45	90	135	4.2	52-0	20	33	5	17	218	6.8
TOTAL	32-0	423/13.2	91-152	.599	1-6	.167	35-77	.455	45	90	135	4.2	52-0	20	33	5	17	218	6.8

