HAWKEYES	0\	Mci H	L FRA CAFI EAD CO	N FERY	 , King (A	P/COACHES) 275-18			13-11 OVERALL		/ Ranking (AP/COAC	81 CHES) NET	167.
Date Oct. 3 Nov. 7 Nov. 1 Nov. 1 Nov. 1 Nov. 1		20				RECORD at I (14TH SEAS	AWA	, – "		KEVIN T illard Head Coach	RECOR	4–24 RD at MINN 9 SEASON)	I ENWHLIND
Date Oct. 3 Nov. 7 Nov. 1 Nov. 1 Nov. 1 Nov. 1		20			1)]/1		IOW	A at MARYLAN	D \\ FEB. 1	4. 2024 \\	7:30 P.M.	(CT)	
Nov. 7 Nov. 1 Nov. 1 Nov. 1		UI		24 SCHE, LL H: 10-3 A: Opponent Quincy (Exh.)	2-6 N tv	l: 2-1) Time/ Result	GAME Arena: TV: BTN 25 Talent:	The Turtle Xfinity Center (17,950)		LiveStats: lowa. Series Record: S	.Statbroadcast.com		/24
Nov. 1 Nov. 1		-	-	Quincy (Exn.) North Dakota	B1G+ B1G+	W, 103-76 W, 110-68		olphin (play-by-play), Bob Hanse	n (color)				
lov. 1		-	-	Alabama State	Peacock				OPENING	TIP			_
		-	8	at Creighton Arkansas State	FS1 B1G+	L, 84-92 W, 88-74	The Hawkeyes hit the ro	ad, traveling to College Park to			ime in program histo	ory lowa has playe	ed on
JV. Z			RV	vs. Oklahoma!	FS1	L, 67-79	Valentine's Day.		·			,	
ov. 2		-	-	vs. Seton Hall North Florida	FOX BTN	W, 85-72		o games at Maryland by a com		100	7 to defect Minnes		L 11:
ov. 2 ec. 4		-	-	at Purdue*	BTN	W, 103-78 L, 68-87		m a 20-point second-half defi trailed 62-42 with 16:11 to pla		edack win since 198	7 to defeat Minnes	iota, 90-85, on Fei	D. III
ec. 7		-	-	at Iowa State@	ESPNU			n finished with 17 points, care		(14) and assists (4)	and four blocks again	nst the Gophers.	lt was
ec. 1		-	-	Michigan*	BTN	L, 80-90		double, matching Luka Garza's					
lec. 1 lec. 2		-	-	vs. Florida A&M# UMBC	BTN BTN	W, 88-52 W, 103-81	Senior Patrick McCaffery	scored 21 points one off a s	eason high agains	Minnesota. It was	his third straight gam	ne in double figur	es and
)ec. 2		-	-	Northern Illinois	B1G+	W, 103-74		on since the second game of t					
an. 2		-	21	at Wisconsin*	BTN	L, 72-83		ed 20+ points in five consecut o accomplish the feat since De		a Hawkeye since Ke	egan Murray in the 2	2021-22 season. H	Perkins
an. 6 an. 1		-	-	Rutgers* Nebraska*	BTN BTN	W, 86-77 W, 94-76		only player in the Big Ten (and		with 375+ points.	100+ assists, 100+ re	ebounds and 40+	- steals
an. 1		-	-	at Minnesota*	BTN	W, 86-77		cored back-to-back 20+ point					
an. 2		-	2	Purdue*	FS1	L, 70-84	20-point games over his l	ast five contests. The forward t	tied his career-high, s				
an. 2 an. 2		-	-	Maryland* at Michigan*	BTN FS1	L, 67-69 W, 88-78		a two-game stretch in his care		-f 10 for a thorse of			
an. 3		-	_	at Indiana*	BTN	L, 68-74		free throw percentage school ery is the winningest coach in				a Ton victorios	
eb. 2		-	-	Ohio State*	FS1	W, 79-77		ith Big Ten Freshman of the W					State
eb. 8		-	-	at Penn State*	BTN	L, 79-89		t honors are the second-most i				indo diguniser entre	Diate
eb. 1 eb. 1		-	-	Minnesota* at Maryland*	BTN BTN	W, 90-85 7:30 p.m.	 lowa is one the nation's 	top offensive teams, averaging	g 84.2 points in 24 ga	mes. The Hawkeyes	are second in the Big	g Ten and rank 15t	th
eb. 1		-	-	Wisconsin*	BTN	1:15 p.m.	nationally. The team has	scored at least 84 points in 14	games, averaging 92	9 points in wins an	d 72 points in losses.	р. т	c (1)
eb. 2		-	-	at Michigan St.*	Peacock	6 p.m.		n the Big Ten and rank ninth n	ationally, averaging	Ið assists per game.	Iowa is leading the f	Big len and rank f	itth
eb. 2 eb. 2		-	-	at Illinois* Penn State*	BTN BTN	1:15 p.m. 8 p.m.	nationally with a 1.80 ass	ist-to-turnover ratio. in the country to make the las	t four NCAA Tournam	ants and one of only	, three Rig Ton tooms	to accomplich the	e fest
Aarch		_	_	at Northwestern*		4:30 p.m.	(Purdue, Michigan State).			ing and one of offi	ance by fell tealls	a accomption the	. icut
March	n 10		-	Illinois*	FS1	6 p.m.	,						
arch 1	13-17	-	-	at Big Ten Tournament \$				PR	OBABLE S	IAKTEKS			-
vitati es Mo	iona oines	l (San D , Iowa	iego, Calif.) * Big Ten C	o change. AP Ranking @ Iowa Corn Cy-Hawk onference contest \$ Pla	Series # G ayed in Min	Game played in neapolis			F		P	Ê	
AME	ES /		I, MBB (MUNICAT CONTACT Quiowa.edu	<u>10N</u>		11 • TONY PERKINS G • 6-4 • 205 • Sr.	4 • JOSH DIX G • 6-5 • 200 • So.	20 • PAYTON SAND F • 6-7 • 215 • J		BEN KRIKKE 9 • 245 • Grad.	32 • OWEN FRE F • 6-10 • 230	
			-5792				MIN: 30.2	MIN: 20.9	MIN: 28.9		MIN: 29.1	MIN: 21.7	7



PPG: 15.6

FG%: .478

ASST: 4.3

REB: 4.2

PPG: 7.3

FG%: .542

3PT%: .455

REB: 2.1

PPG: 15.0

FG%: .459

3PT%: .382

REB: 6.6

PPG: 14.6

FG%: .541

REB: 4.8

STL: 0.8

PPG: 10.9

FG%: .643

REB: 6.3

BLK: 1.7

@IOWAHOOPS

NUM	(ERICAL ROSTE)	2						
No.	Name	Pos.	Ht.	Wt.	Yr.	Exp.	Hometown/High School (Previous School)	Pronunciation Guide
0	Even Brauns	C	6-9	245	Sr.	Tr.	lowa City, lowa/lowa City West (Belmont)	Evan
1	Spencer Hutchison	G	6-4	202	RS Fr.		Dallas, Texas/The Episcopal School of Dallas	
2	Brock Harding	G	6-0	162	Fr.	HS	Moline, III./Moline	
4	Josh Dix	G	6-5	200	So.	1L	Council Bluffs, Iowa/Lincoln	
5	Dasonte Bowen	G	6-2	183	So.	1L	Boston, Mass./Brewster Academy	dah-SUHN-tae
10	Jovone Cater	G	6-2	180	Sr.		Far Rockaway, N.Y./Holy Cross	Jah-vahn
11	Tony Perkins	G	6-4	205	Sr.	3L	Indianapolis, Ind./Lawrence North	
13	Ladji Dembele	F	6-8	250	Fr.	HS	Newark, N.J./St. Benedict's Prep	LAH-gee Dem-BELL-eh
14	Carter Kingsbury	G	6-4	225	RS So.	1L	Ponca, Neb./Brewster Academy (N.H.)	-
20	Payton Sandfort	F	6-7	215	Jr.	2L	Waukee, Iowa/Waukee	
22	Patrick McCaffery	F	6-9	212	RS Sr.	3L	lowa City, lowa/West	
23	Ben Krikke	F	6-9	245	Grad.	Tr.	Edmonton, Alberta/Jasper Place (Valparaiso)	CRICK-ee
24	Pryce Sandfort	F	6-6	205	Fr.	HS	Waukee, Iowa/Waukee Northwest	
25	Luc Laketa	G	6-5	185	Jr.	2L	Concord, Mich./Hanover Horton/Winchendon (Mass.)	Luke Lah-KET-ah
32	Owen Freeman	F	6-10	230	Fr.	HS	Moline, III./Moline	
44	Riley Mulvey	F	6-11	245	Jr.	2L	Rotterdam, N.Y./Covington	
ALP	HABETICAL ROS	TER						
No.	Name	Pos.	Ht.	Wt.	Yr.	Exp.	Hometown/High School (Previous School)	Pronunciation Guide
5	Dasonte Bowen	G	6-2	183	So.	1L ⁻	Boston, Mass./Brewster Academy	dah-SUHN-tae
0	Even Brauns	C	6-9	245	Sr.	Tr.	lowa City, lowa/lowa City West (Belmont)	Evan
10	Jovone Cater	G	6-2	180	Sr.		Far Rockaway, N.Y./Holy Cross	Jah-vahn
13	Ladji Dembele	F	6-8	250	Fr.	HS	Newark, N.J./St. Benedict's Prep	LAH-gee Dem-BELL-eh
4	Josh Dix	G	6-5	200	So.	1L	Council Bluffs, Iowa/Lincoln	5
32	Owen Freeman	F	6-10	230	Fr.	HS	Moline, III./Moline	
2	Brock Harding	G	6-0	162	Fr.	HS	Moline, III./Moline	
1	Spencer Hutchison	G	6-4	202	RS Fr.		Dallas, Texas/The Episcopal School of Dallas	
14	Carter Kingsbury	G	6-4	225	RS So.	1L	Ponca, Neb./Brewster Academy (N.H.)	
23	Ben Krikke	F	6-9	245	Grad.	Tr.	Edmonton, Alberta/Jasper Place (Valparaiso)	CRICK-ee
25	Luc Laketa	G	6-5	185	Jr.	2L	Concord, Mich./Hanover Horton/Winchendon (Mass.)	Luke Lah-KET-ah
22	Patrick McCaffery	F	6-9	212	RS Sr.	3L	lowa City, lowa/West	
44	Riley Mulvey	F	6-11	245	Jr.	2L	Rotterdam, N.Y./Covington	
11	Tony Perkins	G	6-4	205	Sr.	3L	Indianapolis, Ind./Lawrence North	
20	Payton Sandfort	F	6-7	215	Jr.	2L	Waukee, Iowa/Waukee	
24	Pryce Sandfort	F	6-6	205	Fr.	HS	Waukee, Iowa/Waukee Northwest	

SOCIAL ROSTER

No. 0 1 2 4 5 10 11 13 14 20 22 23 24 25	Name Even Brauns Spencer Hutchison Brock Harding Josh Dix Dasonte Bowen Jovone Cater Tony Perkins Ladji Dembele Carter Kingsbury Payton Sandfort Patrick McCaffery Ben Krikke Pryce Sandfort	X @EvenBrauns @hutchison34033 @hardingbrock2 @J0shDix @uncle_drew5 @ SaucyT @ladji_kalilou @CarterKingsbury @Payton_20_ @patrickmccaff22 @BenKrikke @prycesandfort	Instagram @evenbrauns @spencer.hutc @brock.harding2 @joshdix4 @da5onte @lamjcater @tonyperkins11_ @lj_ladji @carterkingsbury @Payton.20_ @patrickmccaffery22 @benkrikke @prycesandfort
23	Ben Krikke	@BenKrikke	@benkrikke
24 25 32	Luc Laketa Owen Freeman	@prycesandfort @LaketaLuc @_OwenFreeman	@prycesandiori @luc.laketa @_owenfreeman
44	Riley Mulvey	@MulveyRiley	@rileymulvey_

COACHING STAFF

NAME Fran McCaffery Sherman Dillard Courtney Eldridge Matt Gatens Tristan Spurlock Al Seibert Kyle Denning Lucas Pauley

POSITION \\ YEAR AT IOWA

Head Coach \\ 14th year Assistant Coach \\ 14th year Assistant Coach \\ 8th year Assistant Coach \\ 2nd year Assistant Coach, Player Development \\ 2nd year Chief of Staff \\ 13th year Director, Operations \\ 9th year Video Coordinator \\ 8th year

ALMA MATER \\ YEAR

Pennsylvania \\ 1982 James Madison \\ 1978 UNC Greensboro \\ 2015 lowa \\ 2012 UCF \\ 2014 Fredonia State \\ 1985 lowa \\ 2015 lowa \\ 2018







HEAD COACH FRAN McCAFFERY

Fran McCaffery, who is signed through the 2028 season, is in his 14th season as the head basketball coach at the University of Iowa and his 28th year overall as a college head coach. McCaffery has reached the 20-win plateau 11 of the previous 16 seasons.

McCaffery spent five seasons (2005-10) as the head coach at Siena, six years at UNC-Greensboro (1999-2005) and three seasons at Lehigh (1985-88) before joining the Hawkeyes.

McCaffery has nearly four decades of Division I coaching experience.

He is in his 42nd season as a collegiate coach, which includes 28 years as a head coach and 15 as an assistant. In 2022, McCaffery joined Hall of Fame coaches Rick Pitino, Bob Huggins, Eddie Sutton and Lefty Driesell as the only Division I coaches to lead teams to conference tournament titles in four or more different leagues (Big Ten, MAAC, SoCon, ECC). He is one of 14 coaches to lead at least four different Division I teams to the NCAA Tournament.

McCaffery, 64, won his 500th game as a head coach on Dec. 8, 2022 and win No. 250 at Iowa on Dec. 17, 2022. He holds a career mark of 526-363 (.592) and guided his teams to 16 postseason appearances (12 NCAA & four NIT). Iowa likely would have competed in another NCAA Tournament in 2020, if not for the NCAA canceling the postseason due to COVID-19. He is 275-186 (.597) at Iowa, including a school record 275 victories and 132 Big Ten victories. McCaffery led lowa to wins in four of the last seven NCAA Tournaments (2015, 2016, 2019, and 2021).

Since taking over the lowa program in 2010, lowa has earned 10 postseason tournament bids (7 NCAA, 3 NIT). McCaffery coached lowa to a Big Ten Tournament title and 26 wins in 2022, the second-most win total in program history. McCaffery has guided seven players to first team All-Big Ten status eight of the last 10 years, including the 2020 & 2021 National and Big Ten Player of the Year, Luka Garza.

McCaffery has posted upper division finishes in 10 of the last 11 seasons at Iowa and 22 of 27 seasons as a head coach. The Hawkeyes have finished fifth or better in the Big Ten standings seven of the last nine years. He has posted 20 wins or more 11 of the last 15 seasons, including eight of the last 10 years at lowa (2013, 2014, 2015, 2016, 2019, 2020, 2021, and 2022). Iowa's 205 victories between 2013-21 are the most over a 10-year span at Iowa since 1987-96 (207).

McCaffery and the Hawkeyes boast a 177-46 (.798) home record the last 14 seasons, which includes a school-record 18 wins in 2014 and 13 consecutive victories in 2019-20. Iowa has won 14+ games in Carver-Hawkeye Arena each of the last five seasons (2019, 2020, 2021, 2022, and 2023).

McCaffery's five years at Siena were the best in its 70-year history. He led the Saints on an incredible run that ended with three straight Metro Atlantic Athletic Conference championships and NCAA Tournament appearances.

McCaffery's Saints owned a 112-51 (.687) record in his five years with the program. He guided the Saints to four consecutive 20-win seasons. McCaffery's achievements earned the head coach Siena Hall of Fame recognition in 2017.

The 2009 MAAC Coach of the Year and 2010 District I Coach of the Year is the third winningest coach, by percentage, in league history (68-22, .756). He is the only coach to guide a MAAC program to two NCAA Tournament wins. McCaffery led his 2008 and 2009 teams to first round NCAA Tournament victories over Vanderbilt and Ohio State, respectively.

In his final two seasons at Siena, he coached the Saints to back-to-back 27-win campaigns and boasted a combined 39-3 (.929) record against MAAC opponents, which included MAAC Tournament contests.

McCaffery began his coaching career as an assistant at Penn (1982-83) and Lehigh (1983-85). After three seasons as head coach at Lehigh, he spent 11 seasons as an assistant at Notre Dame (1988-99).

McCaffery played basketball at Wake Forest his freshman year (1977-78) and concluded his playing career at Penn his final three seasons (1979-82). He earned his bachelor's degree in economics from The Wharton School (Penn) in 1982. McCaffery also earned a master of education from Lehigh in 1985.

THE McCAFFERY FILE

Born:	May 23, 1959
Hometown:	Philadelphia, Pennsylvania
High School:	LaSalle, 1977
College:	B.S. in Economics, The Wharton School (Penn), 1982
	Master of Education, Lehigh, 1985
Family:	Wife, Margaret
	Sons, Connor, Patrick and Jonathan Francis
	Daughter, Marit Katherine
	Brother, Jack (sportswriter in Philadelphia area)

COACHING HONORS

MAAC Coach of the Year, 2009 NABC District I Coach of the Year, 2009-10

COACHING HISTORY (40 years)

1983	Assistant Coach, Penn
1984-85	Assistant Coach, Lehigh
1985-88	Head Coach, Lehigh
1988-99	Assistant Coach, Notre Dame
1999-05	Head Coach, UNC-Greensboro
2005-10	Head Coach, Siena
2010-pres.	Head Coach, University of Iowa

COACHING CHART

Overall (27 seasons): 526-363 (.591) At Iowa (13 seasons): 275-186 (.597)% At Siena (five seasons): 112-51 (.688)% At UNCG (six seasons): 90-87 (.508)% At Lehigh (three seasons): 49-39 (.557)% NCAA Tournament (12 appearances*): 6-11 NIT (four appearances): 6-4 *McCaffery is the first coach to bring three different programs from one-bid leagues to the NCAA Tournament % McCaffery is one of five coaches to lead teams to conference tournament titles in four or more different leagues

MCCAFFERY IN POSTSEASON PLAY

1988 NCAA Tournament -- Lehigh 1989 NCAA Tournament -- Notre Dame 1990 NCAA Tournament -- Notre Dame 1992 NIT - - Notre Dame 1997 NIT - - Notre Dame NCAA Tournament -- UNC-Greensboro 2001 2002 NIT - - UNC-Greensboro 2008 NCAA Tournament -- Siena NCAA Tournament -- Siena 2009 NCAA Tournament -- Siena 2010 NIT -- Iowa 2012 NIT -- Iowa 2013 2014 NCAA Tournament -- Iowa 2015 NCAA Tournament -- Iowa NCAA Tournament -- Iowa 2016 2017 NIT -- Iowa 2019 NCAA Tournament -- Iowa 2020 NCAA Tournament postponed (COVID-19) NCAA Tournament -- Iowa 2021 2022 NCAA Tournament -- Iowa 2023 NCAA Tournament -- Iowa

PLAYING EXPERIENCE

Wake Forest, 1977-78 Penn, 1979-82



THE SETTING

The University of Iowa men's basketball team heads to the East Coast to face Maryland on Wednesday at the Xfinity Center in College Park. The Valentine's Day contest is set to tipoff at 7:30 p.m. (CT).

ON THE AIR

Radio: Wednesday's game will be broadcast on the Hawkeye Radio Network with Gary Dolphin (play-by-play) and Bobby Hansen (color) on the call. The network includes more than 40 stations that blanket the state of Iowa and include portions of Illinois, Nebraska, Minnesota, Missouri and Wisconsin. The Hawkeye Radio Network includes a 60-minute pregame show.

TV: Wednesday's game will be televised on BTN with Kevin Kugler (play-by-play) and Stephen Bardo (color) on the call.

SCOUTING MARYLAND

• The Terrapins have dropped three straight games to fall to 13-11 overall and 5-8 in Big Ten play. Maryland lost 79-75 in overtime on Feb. 10 at Ohio State.

• Maryland is 10-3 at home overall, but just 3-3 in Big Ten play at the Xfinity Center. The Terps lost 56-53 in their last home game against Rutgers on Feb. 6.

• Three Terrapin players are averaging in double figures. Guard Jahmir Young leads the team, averaging 20.9 points per game. He leads the team in 3-pointers (48), free throws (134), assists (92) and steals (32).

Forward Julian Reese averages 13.3 points and 10 rebounds, while Donta Scott adds 11.3 points per contest.
The Terps have the No. 1 scoring defense in the Big Ten, surrendering 63.7 points per game. Maryland is also 13th in the league, scoring 63.7 points per game.

SERIES HISTORY

• Wednesday's game is the 17th meeting in the all-time series between Iowa and Maryland. The series is tied at eight.

The Hawkeyes have won four of the last five meetings and five of the last seven. Maryland snapped a four-game losing streak with a 69-67 victory in lowa City on Jan. 24.
Iowa has won the last two meetings in College Park by a combined 55 points, winning 89-67 in 2021 and 110-87 last season.

• The Hawkeyes are 3-3 at the Xfinity Center since the Terps joined the Big Ten Conference.

FIRST MEETING | MARYLAND 69, IOWA 67

Maryland guard Jahmir Young's layup with two seconds remaining gave the Terrapins a 69-67 come-from-behind victory over lowa on Jan. 24 in lowa City. The Hawkeyes led by as many as 10 in the first half and by six with 4:43 left before Maryland rallied. It was lowa's first loss when leading at the half this season. Senior Tony Perkins led a pair of Hawkeyes in double figures, finishing with 20 points.

LAST GAME | IOWA 90, MINNESOTA 85

The Hawkeyes rallied from 20 points down in the second half to post a 90-85 victory over Minnesota on Feb. 11 in lowa City. It was the sixth straight win over the Gophers. lowa trailed 62-42 with 16:11 to play before using a 16-0 run to take a 81-77 lead with 4:05 remaining. lowa closed out the game on a 37-15 run over the final 11:43. • Junior Payton Sandfort and senior Patrick McCaffery paced the team, scoring 21 points apiece, and freshman Owen Freeman finished with 17 points, 14 rebounds, four blocks and four assists for his fourth career double-double.

McCAFFERY: IOWA'S WINNINGEST HEAD COACH

• Head coach Fran McCaffery, who is in his 28th season as a head coach and 14th at Iowa, won his 272nd game as a Hawkeye on Jan. 15 at Minnesota, making him the winningest coach in program history. McCaffery has 275 career wins as Iowa's head coach.

 Iowa defeated Rutgers, 86-77, on Jan. 3, giving McCaffery his record 127th career Big Ten victory. He has a school record 132 Big Ten wins.

MORE NOTABLES

• The Hawkeyes are 36th nationally in pace of play in 2023-24, averaging 74.7 possessions per 40 minutes.

• Iowa is 0-6 in Quad 1 games, 5-2 in Quad 2, 2-2 in Quad 3 and 7-0 in Quad 4 games this season.

• Senior Tony Perkins has started 71 consecutive games dating back to the 2021-22 season.

• The Hawkeyes have shot 50 percent or better from the field in three of the last five games. Iowa is 10-2 this season when shooting at least 50 percent from the floor. • Iowa has played four games decided by seven or fewer points this season (2-2 record).

The Hawkeyes have had six players hit the 20-point mark this season (Ben Krikke, Tony Perkins, Payton Sandfort, Patrick McCaffery, Owen Freeman and Josh Dix).
Iowa has three players ranked in the top 15 in the Big Ten in scoring -- Perkins (11th, 15.6), Sandfort (14th, 15.0),

Krikke (15th, 14.6).

• Since joining the starting lineup on Dec. 10 against Michigan, freshman Owen Freeman is averaging 11.5 points, 7.6 rebounds and 1.5 blocks, while shooting 65.2 percent from the field.

• Ahoy 100. Iowa has reached the century mark in four games this season. The Hawkeyes have scored 100+ points 13 times since the start of the 2021-22 season.

• The team is 8-1 when attempting at least 20 free throws, 10-2 when shooting 50+ percent from the field and 7-1 when making eight or more 3-pointers.

• Iowa has had at least four players reach double digits in 14 games this season.

• The Hawkeyes are 10-3 inside Carver-Hawkeye Arena this season and 24-6 in its last 30 home games.

• lowa has won 89 of its last 95 nonconference home games, dating back to 2012.

• The Hawkeyes have held four opponents under 40 percent shooting this season. The team is undefeated in the four contests.

MARGIN OF VICTORY/DEFEAT

	Points	1	2	3	4	5	6	7	8	9	10+	15+	20+	
	Wins	0	1	0	0	1	0	0	0	2	3	1	6	
Losses 0 1 0 0 0 1 0 1 0 5 1 1	Losses	0	1	0	0	0	1	0	1	0	5	1	1	

	IOWA	OPP
Scoring Average	84.2	78.0
Scoring Defense	78.0	84.2
Scoring Margin	+6.2	
FG%	.480	.451
FG% Defense	.451	.480
FT%	.779	.712
3-PT FG%	.341	.350
3-PT FG% Defense	.350	.341
Rebound Margin	-0.6	
Assists Per Game	18.0	14.9
Turnovers Per Game	10.0	12.8
Steals Per Game	7.8	6.3
Blocks Per Game	3.8	4.2

IOWA QUICK FACTS

Location	lowa City, lowa
Enrollment	
Founded	1847
President	Barbara J. Wilson
Athletics Director	
Nickname	Hawkeyes
Colors	Gold and Black
Conference	
School Song/Mascot	_ On Iowa/Herky the Hawk
Arena	Carver-Hawkeye Arena
Capacity	14,998

NCAA Tournament Appearances	29
Final Fours	3
	(1955, 1956, 1980)
Big Ten Regular Season Titles	8
1923, 1926, 1945, 1955, 1956, 19	968, 1970, 1979)
Big Ten Tournament Titles	3
(2001, 2006, 2022)	

Head Coach	Fran McCaffery/14th year
Alma Mater/Year	Pennsylvania/1982
Assistant Coach	_ Sherman Dillard/14th year
Alma Mater/Year	James Madison/1978
Assistant Coach	_Courtney Eldridge/2nd year
Alma Mater/Year	UNC Greensboro/2015
Assistant Coach	Matt Gatens (2nd year)
Alma Mater/Year	University of Iowa/2012
Asst. Coach, Player Developn	nent Tristan Spurlock
Alma Mater/Year	Central Florida/2014
Chief of Staff	Al Seibert
Director, Basketball Operatio	ns Kyle Denning
Video Coordinator	Lucas Pauley

.ettermen Returning/Lost	8/5
starters Returning/Lost	1/4
lewcomers	8

Gquad Breakdown	
Seniors	
uniors	
Sophomores	

Freshmen

lowa	
------	--

STANDING (As of 2/11) Team **Big Ten** Pct. **Overall** Pct. Purdue .846 22-2 .917 11-7 Illinois 8-4 .667 17-6 .739 16-8 .667 Northwestern 8-5 .615 Wisconsin 8-5 .615 16-8 .667 15-9 Michigan State 7-6 .538 .625 7-7 17-8 .680 Nebraska .500 Minnesota 6-6 .500 15-8 .652 Indiana 14-10 .583 6-7 462 **IOWA** 6-7 .462 14-10 .583 .500 Penn State 6-7 .462 12-12 Rutgers 5-7 .417 13-10 .565 Maryland 5-8 .385 13-11 .542 .308 14-10 .583 **Ohio State** 4-9 Michigan 3-10 .231 8-16 .333

Feb. 20

Feb. 21

Feb. 22 Rutgers at Purdue

Feb. 24

Feb. 25

Iowa at Michigan State

Maryland at Wisconsin

Illinois at Penn State

Nebraska at Indiana

Ohio State at Minnesota

Indiana at Penn State

Maryland at Rutgers

Purdue at Michigan Ohio State at Michigan State

Minnesota at Nebraska

Iowa at Illinois

Michigan at Northwestern

Feb. 13

Michigan at Illinois Ohio state at Wisconsin

Feb. 14 Michigan State at Penn State

Iowa at Maryland

Feb. 15 Minnesota at Purdue

Feb. 17 Penn State at Nebraska Wisconsin at Iowa

Illinois at Maryland Michigan State at Michigan

Feb. 18 Purdue at Ohio State Northwestern at Indiana Rutgers at Minnesota

1.

2.

3.

4.

5.

6.

7.

8.

9.

10.

11.

12.

13.

14.

15.

16. 17.

18.

19.

20.

21.

22.

23.

24.

25.

 Iowa held Florida A&M to 52 points on Dec. 16 in Des Moines -- the fewest points allowed since giving up 51 points to Portland State in 2021.

• Senior Tony Perkins has five games with seven or more assists this season and eight games with at least five assists. He is leading the team with 102 assists against 39 turnovers.

• Junior Payton Sandfort has attempted 173 3-point field goals -- the most in the Big Ten. He has 66 makes, which lead the league.

• The Hawkeyes are leading the Big Ten and rank 15th nationally in free throw percentage, making 77.9 percent of their attempts this season. The team tied a single game free throw percentage (min. 13 makes) school record, making all 18 of its free throw attempts at Michigan on Jan. 27.

 Sandfort has been lowa's leading rebounder (or tied for the team lead) in nine games this season. The forward is averaging a career-best 6.6 rebounds per game, which ranks 13th in the Big Ten.

• The Hawkeyes have earned nine Big Ten weekly honors this season -- Ben Krikke (Player of the Week - 11/20) and Owen Freeman (Freshman of Week (11/13, 11/20, 12/4, 12/18, 1/8, 1/15, 1/29, 2/12). Freeman is the first Hawkeye freshman to earn the award in consecutive weeks and the eight honors are a single season school record and the second-most in league history.

 lowa has placed fifth or better in the Big Ten standings in five straight and 10 of the last 11 years, and the program has won 10 or more Big Ten games in eight of the last nine seasons.

 The Hawkeyes have led the Big Ten and was 18th nationally in scoring offense (80.1). Iowa has led the league in scoring in seven of the last 11 seasons, including six straight years.

ALL-EVERYTHING HAWKEYE

Senior Tony Perkins is an all-around guard, leading the team in points, assists and steals. The Indianapolis native is also an all-time Hawkeyes as he is one of eight players all-time to have 1,000+ points, 350+ rebounds, 265+ assists and 125+ steals.

• Perkins is among a group that includes: Roy Marble, Jordan Bohannon, Devyn Marble, Matt Gatens, Jess Settles, Dean Oliver and Jeff Horner.

• Perkins is currently leading the Hawkeyes in points, assists and steals. He would be the first player since Oliver in 2000 to lead the team in all three categories.

B1G TONY

Senior Tony Perkins is averaging a team-best 18 points, 4.5 assists, 3.8 rebounds and 2.1 steals in Big Ten play. The guard is shooting 50.6 percent from the floor and 83.1 percent from the charity stripe.

• During a five-game stretch where he scored 20+ points in five straight games, Perkins averaged 22 points, four assists, 3.6 assists and 2.2 steals, while committing just six turnovers. He is shot 54.3 percent from the floor and 86.1 percent from the free throw stripe.

• He scored 20+ points in five straight games for the first time in his career. It's the first by a Hawkeye since Keegan Murray during the 2021-22 season.

 Perkins is the first Hawkeye guard to have five straight 20-point games since Devyn Marble in 2014.
 The Indiananolic native has corred in double figures in

The Indianapolis native has scored in double figures in

every Big Ten game with six 20-point contests and nine 15+ games. He has seven games with three or more steals against league opponents.

• Overall, Perkins has been in double figures in 15 straight games and in 22 of 24 games this season.

PAYTON CATCHES FIRE

After scoring a season-low six points in the home loss to Maryland on Jan. 24, junior Payton Sandfort responded with back-to-back 20-point games in road games at Michigan and at Indiana.

• The Waukee, Iowa, native matched a career-high, scoring 26 points on 10-of-14 shooting at Michigan. He went 6-of-8 from 3-point range, tying a career-high with six makes.

• In the second half, Sandfort was deadly. He made eight of his 10 field goal attempts, including 5-of-6 3-pointers. He played all 20 minutes.

• Against Indiana, Sandfort again matched his career-best with 26 points, making 7-of-16 field goals, including five 3-pointers. His 11 3-pointers over the two-game stretch is a career best performance.

• Over his last five games, Sandfort is averaging 19.2 points and 5.6 rebounds, while shooting 49.3 percent from the floor. He has made 17 (of Iowa's 26) 3-point field goals during the five-game stretch.

THE B1G'S BEST FROSH

Owen Freeman has been the best freshman in the Big Ten. The Illinois native leads the conference in rebounds (151), blocks (41) and steals (26), while ranking second in points (261) and field goal percentage (.643).

• Freeman's four double-doubles are the most by a

freshman in the conference and tied for the seventh most in the league.

• Freeman's 41 blocks are the third-most by a freshman in the NCAA this season.

• Brock Harding's 64 assists are the most by a freshman in the Big Ten and his 23 steals are tied for the third-most in the league.

• Freeman could become just the second Hawkeye all-time to be named the Big Ten Freshman of the Year. Jess Settles earned the honor in 1994.

A HEALTHY P-MAC

Senior Patrick McCaffery is playing his best basketball of the season and is fully healthy after suffering an ankle injury on Jan. 12 against Nebraska. Over his last three games, the forward is averaging 14 points on 59.1 percent shooting.

• McCaffery has reached double figures in all three games, including a 21-point output in Iowa's come-from-behind win over Minnesota. He made 7-of-12 field goals in 25 minutes.

COMEBACK HAWKS

The Hawkeyes trailed Minnesota 62-42 with 16:11 remaining on Feb. 11 in Iowa City. The Hawkeyes used a 16-0 run to take the lead (the first since 4-2) and Iowa outscored the Gophers, 37-15, over the final 11:43. • The 20-point comeback was tied for the fourth largest in school history. It was Iowa's largest second-half comeback en route to a win since trailing by 22 points at Illinois in 1987).

NATIONAL RANKINGS AP Poll (Week 15) Coaches Poll (Week 15)

1.	UConn (24)
2.	Purdue (8)
3.	Houston
4.	Marquette
	North Carolina
6.	Arizona
	Kansas
	Duke
9.	Tennessee
	lowa State
11.	South Carolina
	Auburn
13.	Baylor
	Illinois
15	Alabama
16.	Creighton
17.	BYU
18.	Dayton
19.	Saint Mary's
20.	Kentucky
21.	Wisconsin
	Oklahoma
23.	Virginia
24.	Indiana State
25.	Colorado State
	2. 3. 4. 5. 6. 7. 8. 9. 10. 11. 12. 13. 14. 15 16. 17. 18. 19. 20. 21. 23. 24.



@IOWAHOOPS

MILESTONE WATCH

• Senior Tony Perkins became the 52nd player in program history to surpass 1,000 career points on Jan. 27 at Michigan. Perkins currently has 1,075 points as a Hawkeye, ranking 43rd all-time.

 Senior Patrick McCaffery has scored 967 career points.
 He needs 33 points to become lowa's 53rd member of the 1,000 point club.

• Graduate Ben Krikke has scored 1,947 points during his collegiate career. He is 53 points shy of reaching 2,000.

OWEN --> LUKA

Forward Owen Freeman is the first Hawkeye freshman since Luka Garza to post multiple double-doubles. The Illinois native has four double-doubles this season, matching Garza's four double-doubles in the 2017-18 season.

FREEMAN: BLOCK-A-THON

In 24 career games, freshman Owen Freeman already sits in the top 10 in Iowa history in blocks by a Hawkeye freshman.

• Freeman has 41 blocks, averaging 1.7 per game, which are tied for the second-most by a Hawkeye freshman in program history with Melsahn Basabe. Acie Earl holds the freshman record with 50 blocks.

PS3

Junior Payton Sandfort has...

• made at least one 3-point field goal in 21 games this season and 39 games in his career.

• made two or more 3-pointers in 17 of his last 19 games.

• made three or more 3-pointers in 12 games.

• made four or more 3 balls in eight games.

connected on five or more 3-point field goals in four games, including a career-high six 3-pointers at Michigan.
made five or more 3-pointers in consecutive games three times in his career (twice this season).

• 34 3-point field goals since the calendar year turned to 2024.

made 66 3-point field goals this season, which are tied for the sixth most by a junior in program history.
attempted 438 3-point field goals in his Hawkeye career, which are the 10th-most all-time.

DIX PRODUCES

Sophomore Josh Dix has been taking advantage extended playing time over his last 10 games. The Council Bluffs, lowa, native has started nine of the 10 contests, where he is averaging 10.6 points, 2.1 rebounds, 2.2 assists and 0.8 steals in 28.2 minutes per game. Dix is shooting 52.1 percent from the field during the stretch.

• Dix posted a career-high in back-to-back games (and reached double figures in scoring in consecutive games for the first time in his career).

• He scored a career-high 21 points on 7-of-12 shooting to go along with five assists, four rebounds and two steals on Jan. 15 at Minnesota. It came on the heels of a 16-point outing against Nebraska, where he made a career-high five 3-point field goals.

• Dix made 7-of-10 field goals en route to a 15-point scoring output in the home win over Ohio State. It was his fifth game in double digits this season.

3 DOUBLE-DOUBLES X 2

The Hawkeyes had three players tally double-doubles in two different games this season.

• In Iowa's 103-81 victory over UMBC on Dec. 20 -- Payton Sandfort (18 points, 10 rebounds), Ben Krikke (17 points, 12 rebounds) and Brock Harding (10 points, 12 assists) -each posted double-doubles.

• On Jan. 12 against Nebraska, Sandfort (16 points, 10 rebounds), Owen Freeman (22 points, 10 rebounds) and Tony Perkins (11 points, 15 assists) did it for the second time in 2023-24.

• Iowa hadn't had three double-doubles in the same game since 2013 against Farleigh Dickinson (Jarrod Uthoff, Melsahn Basabe, Gabe Olasani).

PERKINS' 15 DIMES

Senior Tony Perkins had a career-high 15 assists to go along with 11 points to notch his first career points-assists double-double (and second career double-double). • His 15 assists are tied with B.J. Armstrong for the second-most in a single game in program history, one off the school record. They are tied for the sixth most in a game in the NCAA this season.

• Perkins is the second Hawkeye with a points-assists double-double this season and the 10th in school history.

A DOZEN DIMES

Brock Harding was the second consecutive Hawkeye freshman to post a double-double, finishing with 10 points and a career-high 12 assists against UMBC on Dec. 20.

• Harding's 12 assists are the most by an Iowa freshman since Jordan Bohannon's 13 against TCU in the 2017 NIT. The 12 assists are tied for the eighth-most in a single game in program history.

• The points-assists double-double was the first by a Hawkeye since Joe Toussaint in 2021.

• Harding is the 21st player with a 10+ assists game in school history.

• Owen Freeman and Harding are the first freshman duo to post a double-double in back-to-back games since Tyler Cook and Bohannon in the 2016-17 season.

KRIKKE: B1G POW

Graduate student Ben Krikke averaged 24.5 points and seven rebounds in games against No. 8 Creighton and Arkansas State to earn Big Ten Player of the Week honors on Nov. 20. The forward had back-to-back 20-point games, shooting 66 percent from the field (21-of-32). He scored 24 points at Creighton and a season-high 25 points against Arkansas State, while also finishing with nine rebounds, a career-high four steals and three blocks.

• It was Krikke's first Big Ten honor and third of his career. He was a two-time MVC Player of the Week during the 2022-23 season.

FREEMAN: B1G FOW X 8

Forward Owen Freeman is the first Hawkeye to earn backto-back Big Ten Freshman of the Week honors and he has been recognized eight times this season (Nov. 13, Nov. 20, Dec. 4, Dec. 18, Jan. 8, Jan. 15, Jan. 29, Feb. 12) -- the most by an lowa freshman in school history.

• Freeman has earned eight Big Ten Freshman of the Week honors; the rest of the Big Ten has five accolades.

2023-24 STATISTICS (As of 2/11)





			Dec
W-L%	STAT .583	NCAA 143	B1G 8
SCORING	.565 84.2	145	2
SCORING DEF.	78.0	316	13
SCORING MARGIN	+6.2	102	6
REBOUNDING	36.25	142	9
REBOUNDING MARGIN	-0.6	237	11
ASSISTS	18.0	9	3
ASSIST-TO RATIO	1.80	5	1
TURNOVER MARGIN	+2.8	42	4
STEALS	7.8	73	2
BLOCKED SHOTS	3.8	119	10
FG%	.480	30	2
FG% DEFENSE	.451	259	11
3FG MADE	6.5	261	11
3FG%	.341	170	8
3FG% DEFENSE	.350	274	10
FT%	.779	15	1
INDIVIDUAL (ALL GAMES)			
SCORING P/GAME			
Tony Perkins	15.6	214	11
Payton Sandfort	15.0	274	14
Ben Krikke	14.6	306	15
REBOUNDING P/GAME			
Payton Sandfort	6.6	229	13
Owen Freeman	6.3	229	15
owenneeman	0.5	201	15
FIELD GOAL PERCENTAGE	(MIN. 5.0 F	GM/G)	
Ben Krikke	.541	65	4
Tony Perkins	.478	156	6
Payton Sandfort	.459	202	10
3-POINT FIELD GOALS MA	DF		
Payton Sandfort	66	1	45
,			
FREE THROW PERCENTAG	E (MIN. 2.5	FTM/G)	
Tony Perkins	.802	213	14
ACCIETE D/CAME			
ASSISTS P/GAME Tony Perkins	4.2	109	7
	4.2	109	/
BLOCKED SHOTS P/GAME			
Owen Freeman	1.71	55	5
ASSIST-TO-TURNOVER RA			
Tony Perkin	2.62	55	6
DOUBLE-DOUBLES			
Owen Freeman	4	158	7
Payton Sandoft	3	232	13
Ben Krikke	2	336	18
Brock Harding	1	504	26
Tony Perkins	1	504	26



@IOWAHOOPS

• Freeman's eightaccolades are the second most in league history, trailing only Ohio State's Jared Sullinger, who earned the distinction 12 times in the 2010-11 season.

CONSISTENT KRIKKE

Graduate Ben Krikke has scored in double figures in 17 of lowa's 24 games this season. The Canada native is third on the team, averaging 14.6 points on 54.1 percent shooting.

• Krikke ranks fourth in the Big Ten in field goal percentage (.541), seventh in field goals (140) and 14th in scoring (14.6).

• He has shot 60 percent or better from the field in nine games and he has four games with 10 or more field goals. He made 8-of-10 field goals (80 percent) in the win over Seton Hall on Nov. 24.

Krikke has two double-doubles -- 17 points and a season-high 12 rebounds in the win over UMBC (his first as a Hawkeye) and 19 points and 10 rebounds in a win over Rutgers. Krikke has six career double-doubles.
He has seven 20-point games. He scored 24 points (11-of-18 shooting) at No. 8 Creighton and a season-high 25 points (10-of-14 FG), nine rebounds and four steals in the win over Arkansas State. Against UNF, Krikke scored 21 points (5-of-9) shooting -- 17 in the second half -- and went 11-for-11 from the free throw line. He netted 24 points on 8-of-15 shooting (8-of-11 FT) against Michigan, 20 points on 9-of-12 shooting at Penn State.

TP SHINES

Senior Tony Perkins has reached double figures in all 13 Big Ten games, in 15 consectuive contests and in all but two games this season. He had a string of five consective 20 point games in games against Purdue (24), Maryland (20), Michigan (24), Indiana (20) and Ohio State (20).

Perkins scored a season-high 25 points on 8-of-14 shooting at No. 21 Wisconsin. He went 2-for-2 from 3-point range and 7-of-9 from the charity stripe.
One of Perkins best games of the season came when he was playing with a heavy heart following the death of his grandmother in late November. The Indiana native scored 21 points on 8-of-10 shooting in Iowa's 103-78 victory over North Florida on Nov. 30. He scored 12 points before the game was eight minutes old.
Perkins has reached double figures in 22 of 24 games this season, including 12 15+ point contests. He is leading the team with a 15.6 scoring average, while leading the team in assists (102) and steals (44) and ranking fourth in rebounding (4.2). He is in the top 15 in the Big Ten in scoring, steals and assists.

• Perkins has had seven or more assists in five games, including a career-high 15 against Nebraska on Jan. 12. He averages 4.2 assists per game, which ranks seventh in the Big Ten.

• The guard has 10 games this season with three or more steals.

PAYTON 3ANDFORT

Junior Payton Sandfort is second in scoring and is leading the team in rebounding, averaging 15 points and 6.6 rebounds.

• Sandfort has six 20 point games, giving him 13 such games in his career. He scored 21 points against North Dakota in the season opener, netting 10 of Iowa's first 16 points and 13 of 21 to open the game. He also had nine rebounds.

• The forward scored 22 points on 7-of-14 shooting with four 3-pointers in the neutral site win over Seton Hall. He also grabbed nine rebounds and he finished with 25 points, making 8-of-12 field goals with five 3-pointers, in the win over Rutgers on Jan. 6.

• In a road game at Michigan, Sandfort tied a career-high with 26 points (21 in the second half), making 10-of-14 field goals and 6-of-8 3-pointers. He also had six rebounds. He followed it up with 26 points on 7-of-16 shooting with five 3s and eight rebounds at Indiana.

In lowa's 20-point come-from-behind win over Minnesota, Sandfort scored 21 points (12 in the second half), making 7-of-17 field goals and two 3-pointers.
Sandfort is second on the team lead with three double-doubles. He tallied his first career double-double, finishing with 17 points and a career-high 12 rebounds against Alabama State. Late in the first half, he scored 12 points in a span of 111 seconds, including a fourpoint play. He finished with 18 points and 10 rebounds with four 3-pointers in a win over UMBC on Dec. 20 and had 16 points, 10 rebounds and five assists against Nebraska on Jan. 12.

• Sandfort has scored in double figures in 18 of the team's 24 games this season.

BIG O

Freshman Owen Freeman has been a steady contributor in his first 24 collegiate games. The Illinois native is averaging 10.9 points on a team-best 64.3 percent shooting. He has a team-high 41 blocks to go along with 26 steals.

• Freeman made his first career start on Dec. 10 against Michigan.

• The forward scored a career-high 22 points and grabbed 10 rebounds for his third career double-double on Jan. 12 against Nebraska. Freeman made a career-high 11 field goals (in 13 attempts), which included six dunks.

 In Iowa's 20 point come-from-behind win over Minnesota, Freeman finished with 17 points, career-highs in rebounds (14) and assists (4) and four blocks.

• Freeman has reached double digits in 13 games this season, including nine games since joining the starting lineup on Dec. 10. He scored 16 points on 6-of-8 shoot-ing in the win over North Florida. He had five rebounds, five blocks (three in the matter of seconds on a single possession) and three steals in the game. His block effort was the No. 4 play of the day on SportCenter's Top 10 plays.

• His five blocks were the most for the program since Keegan Murray had five blocks against Longwood in 2021.

Head coach Fran McCaffery and the University of Iowa men's basketball program signed two student-athletes to National Letters of Intent on Nov. 8.

COOPER KOCH (pronounced KOTCH) Forward, 6-8, 205 Peoria, III. Metamora Township High School

Transferred from Peoria Notre Dame to Metamora High
School for his senior season

Selected to the 2023 adidas Eurocamp in Treviso, Italy

Four-star ranking by Rivals and ESPN

Rated as the No. 71 player nationally by On3, No. 14 power forward and No. 2 player in Illinois
Ranked as the No. 51 player nationally by 247Sports and the No. 8 power forward in the class

Earned Illinois Basketball Coaches Association 3A firstteam all-state honors as a junior after averaging 18.6 points and eight rebounds, 3.5 assists and 2.2 steals
Was AP second-team all-state in 2022-23 and firstteam All-Big 12 Conference honoree

• Honorable mention all-state and all-conference selection as a sophomore after averaging 16 points, seven rebounds, four assists, two steals and a block

Plays for Indiana Elite on AAU circuit

• Son of former Hawkeye and NBA player J.R. Koch, who played for Iowa from 1995-99. J.R. was an NBA second round draft pick by the New York Knicks in 1999

CHRIS TADJO (Pronounced TAJ-oh) Forward, 6-8, 220 Montreal, Quebec NBA Academy Latin America

• Four-star recruit by On3

• Rated as the No. 66-best player in the class and the 11th-best power forward

• Attends the NBA Academy Latin America — an elite basketball training program for top prospects from Mexico, the Caribbean, Central America, South America and Canada

• Selected as the Defensive MVP of the 2022 Basketball Without Borders (BWB) America's Camp in San Luis Potosi, Mexico

Named a BWB Americas All-Star

 Named Most Valuable Player of the White Team at the BioSteel All-Canadian Games after posting a double-double (25 points, 16 rebounds)

loura

• The forward became the first Hawkeye freshman since Joe Wieskamp in 2018 to notch a double-double when he finished with 14 points and 11 rebounds in the victory over Florida A&M on Dec. 16. He recorded his second double-double at Wisconsin, finishing with 14 points and a career-high 13 rebounds.

• Freeman has three or more blocks in eight games this season and seven or more rebounds 11 times. He is fifth in the Big Ten and 52nd nationally with 41 blocks.

P-MAC: 2-2

Senior Patrick McCaffery has a pair of 20-point scoring outputs -- in games two and 24 this season. The forward scored 21 points on 7-of-12 shooting off the bench in Iowa's come-from-behind win over Minnesota. It was his seventh career 20-point contest. • McCaffery scored a season-high 22 points on 7-of-12 shooting against Alabama State on Nov. 10. He scored eight of Iowa's first 12 points and 10 of the first 16 over the first 7 1/2 minutes.

McCaffery has scored in double digits in three consecutive games. He netted 10 points, going 8-for-8 from the free throw line, in the 79-77 home win over Ohio State on Feb.
He made all four of his free throws in the final minute. McCaffery had an 11-point outing in the road loss at Penn State.

• On the year, he has missed three games (Rutgers, at Minnesota, Purdue) because of illness/injury.

• The lowa City, lowa, native has scored in double digits 12 times, including three games with 15+ points.

20 POINTERS

The Hawkeyes have had six players account for 24 20-point games during the 2023-24 season -- Ben Krikke (24 at Creighton, 25 vs. Arkansas State, 21 vs. UNF, 24 vs. Michigan, 20 vs. NIU, 25 at Minnesota, 22 at Penn State), Payton Sandfort (21 vs. UND, 22 vs. Seton Hall, 24 vs. Rutgers, 26 at Michigan, 26 at Indiana, 21 vs. Minnesota), Patrick McCaffery (22 vs. Alabama State, 21 vs. Minnesota), Tony Perkins (21 vs. UNF, 23 vs. UMBC, 25 at Wisconsin, 24 vs. Purdue, 20 vs. Maryland, 24 at Michigan, 22 at Indiana, 20 vs. Ohio State), Owen Freeman (22 vs. Nebraska) and Josh Dix (21 at Minnesota).

SHARE & TAKE CARE

The Hawkeyes are third in the Big Ten and ninth nationally, averaging 18 assists per game. Iowa has had 20 or more assists in nine games this season, including a season-high 33 in the win over UMBC and 30 (on 35 field goals) in the victory over Nebraska. The 33 assists are tied for the second most in a single game in school history. • Iowa is 8-1 this season when handing out 20 or more assists.

• On the flip side, lowa averages 10 turnovers per game -- fourth-fewest in the Big Ten and 42nd nationally. The team has committed 10 or fewer turnovers in 13 games (8-5 record), including a season-low three turnovers at Indiana, which are tied for the fewest of the Fran McCaffery era.

• Iowa's 1.80 assist-to-turnover ratio leads the Big Ten and ranks fifth nationally.

3 IS FOR ME

The Hawkeyes have made 157 3-point field goals in 24 games, averaging 6.5 makes per contest. Eleven different players have made at least one 3-pointer.

• Iowa is 7-1 when making at least eight 3-point field goals this season.

• The Hawkeyes made a season-high 15 3-pointers (in a season high 35 attempts) in the home victory over Nebraska on Jan. 12. Iowa has made 10 or more 3s in three games.

BY THE NUMBERS

• Junior Payton Sandfort has a team-leading 66 3-pointers (in 173 attempts) to lead the conference. The forward has eight games with four or more 3-pointers this season and 14 such games in his career.

• Sandfort has made at least two three pointers in 17 of the team's last 19 games, dating back to Nov. 24 against Seton Hall.

AT THE LINE

The Hawkeyes get to the free throw line early and often under head coach Fran Mc-Caffery and the team routinely makes more free throws than its opponents attempt. • The team has made more free throws than its opponent has attempted in nine games this season.

• The Hawkeyes are averaging 15.8 makes at the free throw line this season, while shooting 77.9 percent -- the best mark in the league and the 15th-best in the NCAA. • Iowa attempted a season-high 46 free throws (made 32) against Arkansas State. The 46 attempts are the third-most in the McCaffery era.

• The Hawkeyes are 8-1 this season when attempting 20 or more free throws

IT'S THE NEWCOMERS

lowa's newcomers have accounted for 797 points -- 39.4 percent of the team's scoring -- this season.

• lowa's four freshmen account for 21.6 percent of lowa's points in 2023-24, scoring a combined 436 points.

• Graduate transfer Ben Krikke has reached double figures in 17 games, where he is averaging 14.6 points on 54.1 percent shooting.

Freshman Owen Freeman is averaging 10.9 points and 6.3 rebounds, while swatting a team-best 41 shots. He is shooting a team-best 64.3 percent from the floor.
Brock Harding scored a career-high 10 points in back-to-back games and notched his first career double-double against UMBC. Ladji Dembele scored a career-best nine points against FAMU on Dec. 16 and Pryce Sandfort had a career-best 12 points against NIU on Dec. 29.

IMPACT TRANSFER

The Hawkeyes added an impact transfer to the roster in Valparaiso transfer Ben Krikke. The Edmonton, Alberta, Canada, native was a first-team All-MVC selection in 2022-23 after leading the Missouri Valley Conference at 19.4 points per game overall and 21 points in conference play. Krikke shot 55.2 percent from the field and 79.6 percent from the free throw stripe, while averaging 5.9 rebounds and 2.1 assists per game. • Krikke is averaging 14.6 points with seven 20-point contests. He has made eight or more field goals in eight contests and 10 or more in four games, including 11 field goals (on 18 attempts) in the road game at No. 8 Creighton and 11-of-17 in the road win at Minnesota.

• For his career, Krikke has scored in double figure in 99 (of 146) career games, which includes 31 20-point games. He has scored 1,947 career points (13.3 career avg.), shooting 54.1 percent from the field and 79.2 percent from the charity stripe.

	All Games	Big Ten	Home Games	Away Games	Neutral Games	lowa Wins	lowa Losses
Record	14-10	6-7	10-3	2-6	2-1	14-0	0-10
Points	84.2	79.0	90.1	76.3	80.0	92.9	72.0
Opp. Pts.	78.0	80.5	76.9	83.8	67.7	74.0	83.7
FG%	.480	.469	.490	.461	.481	.514	.429
FG% Def.	.451	.470	.441	.497	.381	.422	.495
3PT%	.341	.341	.349	.340	.309	.375	.290
3PT% Def.	.350	.341	.370	.342	.274	.340	.364
FT%	.779	.807	.777	.810	.719	.777	.781
REB	36.3	32.6	37.5	32.0	42.3	38.9	32.6
ASST	18.0	16.0	19.5	15.8	17.3	20.7	14.1
TO	10.0	10.2	8.4	11.4	13.3	9.0	11.4
STL	7.8	6.8	8.5	7.3	6.3	8.5	6.8
BLK	3.8	3.2	4.0	3.4	4.0	4.4	3.0



P, P & P

• The Hawkeyes' three Ps -- Patrick, Payton and Perkins -- have combined to start 160 games in their collegiate careers and appear in 320 career games.

WHO'S NEXT?

Head coach Fran McCaffery has coached seven players to first-team All-Big Ten selection in eight of the last 10 years.

FOREIGN IMPACT

lowa went 3-0 during its foreign trip with victories over the Paris, Valencia and Barcelona All-Stars. The Hawkeyes averaged 127 points per game in the three victories, shooting 48.4 percent from the field and 38.2 percent from 3-point range.
Payton Sandfort (19 points, 11 rebounds) and Ben Krikke (16.3 points, 11.7 rebounds) averaged double-doubles, while Tony Perkins (16.3 points), Dasonte Bowen (12.3 points), Brock Harding (11.3 points), Josh Dix (11 points), and Owen Freeman (10.3 points) all averaged in double figures. Freeman pulled down a team-best 12.3 rebounds per game.

WELCOME HOME

Senior Even Brauns returns to his hometown to fulfill a lifelong dream of playing for the Hawkeyes. The center spent the past three years at Belmont University in Nashville, where he played in 92 career games with 31 starts. Brauns averaged seven points and 5.3 rebounds during his junior season with the Bruins.

• Brauns played at both Iowa City Regina and Iowa City West High Schools as a prep. He was an all-state player as a senior after averaging 15.6 points and 7.3 rebounds as a senior. He played his junior season as a teammate of Patrick McCaffery.

MR. BASKETBALLS

Two Hawkeye freshmen -- Brock Harding and Pryce Sandfort -- were named their state's Mr. Basketball in 2023.

 Harding, who scored 1,889 points in his prep career, earned Illinois Mr. Basketball honors after averaging 18.4 points and 5.7 assists at Moline High School. He is the first Western Big Six player to earn the distinction since 2011 (Chasson Randle, Stanford). Other recent past winners include: Braden Huff, E.J. Liddell, Jalen Brunson, Jabari Parker and Jahlil Okafor.

• Harding is the second Mr. Basketball in the state of Illinois to become a Hawkeye, joining Ed Horton (1985-89).

Sandfort earned Iowa's Mr. Basketball honors after averaging 24.9 points, 11

rebounds, 2.8 assists, 2.7 blocks and 1.7 steals at Waukee Northwest High School. The forward led Class 4A in points, blocks, field goals made, 3-pointers made, free throws made and defensive rebounds.

• Sandfort is the first Mr. Basketball to join the Hawkeye program since Joe Wieskamp, who earned the distinction in 2018.

FAMILY BUSINESS

lowa will have a set of brothers on the roster for the fifth straight year in 2023-24. Payton and Pryce Sandfort follow Connor and Patrick McCaffery, who were Hawkeye teammates from 2019-23.

TEAMMATES AGAIN

• Patrick McCaffery and Even Brauns reunite after being prep teammates at Iowa City West High School. Brauns spent the past three seasons at Belmont University.

• Payton and Pryce Sandfort were teammates at Waukee High School. Pryce played his final two prep seasons at Waukee Northwest High School.

• Brock Harding and Owen Freeman remain teammates in Iowa City. The duo won a state title at Moline High School in 2023.

• Dasonte Bowen and Carter Kingsbury were teammates at the Brewster Academy in New Hampshire.

BACK-TO-BACK FIRST ROUNDERS

The Hawkeyes have had a first round NBA Draft pick in consecutive seasons for the second time in program history.

• Keegan Murray was selected fourth overall by the Sacramento Kings -- the highest pick in program history -- during the 2022 NBA Draft and Kris Murray was taken 23rd overall in the 2023 NBA Draft by the Portland Trailblazers.

• John Johnson was selected by Cleveland in 1970 and Seattle picked Fred Brown in 1971. (B.J. Armstrong and Roy Marble were both first round picks in the 1989 NBA Draft.

HAWKEYE FASTBREAKS

• Iowa is 158-31 when scoring 80 points or more, the last 13+ seasons. The Hawkeyes are 95-3 when holding opponents to fewer than 61 points, the last 13 years.

IOWA HISTORY

lowa has played 2,965 games since beginning basketball in 1902. lowa's overall record is 1,753-1,212 (.591). lowa's 1,753 wins are 38th most among Division I programs. That includes a 1,121-384 (.745) record in home games, a 632-828 (.433) record in contests away from lowa City, an 832-828 (.502) mark in Big Ten games and a 525-158 (.769) record in Carver-Hawkeye Arena.

IOWA VS. RANKED TEAMS

The Hawkeyes are 0-4 against AP ranked opponents in 2023-24, dropping road games at No. 8 Creighton in the Gavitt Tipoff Games, at No. 4 Purdue, at No. 21 Wisconsin and at home against No. 2 Purdue.

• Iowa went 3-2 in such games in 2022-23 with wins over No. 15 Indiana (home), No. 20 Iowa State (home) and No. 15 Indiana (away).

• Below are lowa's most recent victories over nationally-ranked opponents:

At Home:

91-89 over No. 15 Indiana, 1/5/23 75-56 over No. 20 Iowa State, 12/8/22 77-73 over No. 25 Wisconsin, 3/4/21 79-66 over No. 25 Rutgers, 2/10/21 86-71 over No. 16 Minnesota, 1/10/21

On the Road:

90-68 over No. 15 Indiana, 2/28/23 75-62 over No. 18 Ohio State, 2/19/22 73-57 over No. 4 Ohio State, 2/28/21 77-62 over No. 21 Wisconsin, 2/18/21 77-75 over No. 14 Rutgers, 1/2/21

Neutral Court:

75-66 over No. 9 Purdue, 3/13/22 72-61 over No. 12 Texas Tech, 11/28/19 79-72 over No. 22 Cincinnati , 3/22/19 77-69 over No. 13 Oregon, 11/15/18

HAWK TALK WITH COACH MCCAFFERY

Hawk Talk with Fran McCaffery, presented by Hyatt Regency, is the weekly radio show of lowa's head men's basketball show. Hosted by Gary Dolphin and Bob Hansen, Hawk Talk is 90 minutes (7-8:30 p.m. (CT) of discussion on Hawkeye basketball. It is held at the Hyatt Regency in Coralville.

lowa



#5 DASONTE BOWEN G•6-2•183•So. Boston, Mass. Brewster Academy (N.H.)

				Tot	al	3-Point	ers	Free th	nrows	F	Rebo	unds	5							
Opponent	Date	GS	MIN	FG-FGA	PCT	3FG-3FGA	PCT	FT-FTA	PCT	OFF	DEF	тот	AVG	PF	Α	то	BLK	STL	PTS	AVG
North Dakota	11/07/2023	*	21:43	4-6	.667	1-2	.500	3-3	1.000	1	2	3	3.0	1	5	0	0	2	12	12.0
Alabama St.	11/10/2023	*	18:21	1-6	.167	0-3	.000	0-0	.000	1	1	2	2.5	2	5	0	0	0	2	7.0
at Creighton	11/14/2023	*	25:25	1-6	.167	0-0	.000	0-0	.000	0	1	1	2.0	2	4	1	0	0	2	5.3
Arkansas St.	11/17/2023	*	28:56	4-5	.800	0-0	.000	9-10	.900	0	2	2	2.0	3	3	0	0	3	17	8.3
vs Oklahoma	11/23/2023	*	24:09	3-8	.375	0-1	.000	1-2	.500	3	0	3	2.2	3	1	2	0	1	7	8.0
vs Seton Hall	11/24/2023	*	15:15	1-1	1.000	0-0	.000	1-1	1.000	0	1	1	2.0	2	2	1	0	0	3	7.2
North Florida	11/29/2023	*	17:20	2-4	.500	1-2	.500	4-4	1.000	1	0	1	1.9	1	3	0	0	1	9	7.4
at Purdue	12/04/2023	*	13:01	1-3	.333	1-1	1.000	0-0	.000	1	0	1	1.8	1	4	1	0	0	3	6.9
at Iowa St.	12/07/2023		20:46	3-8	.375	0-1	.000	7-7	1.000	1	1	2	1.8	4	4	1	0	1	13	7.6
Michigan	12/10/2023		12:33	0-1	.000	0-0	.000	0-0	.000	1	1	2	1.8	2	5	1	0	0	0	6.8
vs Florida A&M	12/16/2023		14:21	3-5	.600	0-1	.000	1-2	.500	1	1	2	1.8	1	2	1	1	0	7	6.8
UMBC	12/20/2023		15:05	1-7	.143	0-1	.000	0-0	.000	2	0	2	1.8	0	1	0	0	0	2	6.4
NIU	12/29/2023		12:56	5-8	.625	1-3	.333	4-5	.800	1	0	1	1.8	1	2	1	0	1	15	7.1
at Wisconsin	01/02/2024		13:28	3-8	.375	0-0	.000	0-1	.000	1	1	2	1.8	2	1	1	0	0	6	7.0
Rutgers	01/06/2024		17:60	1-5	.200	0-0	.000	2-2	1.000	0	2	2	1.8	3	1	2	0	1	4	6.8
Nebraska	01/12/2024		02:43	0-1	.000	0-1	.000	0-0	.000	0	0	0	1.7	0	0	0	0	0	0	6.4
at Minnesota	01/15/2024		13:22	1-2	.500	0-0	.000	0-0	.000	0	2	2	1.7	0	3	0	0	1	2	6.1
Purdue	01/20/2024		07:28	0-0	.000	0-0	.000	0-0	.000	0	1	1	1.7	0	0	1	0	0	0	5.8
Maryland	01/24/2024		09:45	0-0	.000	0-0	.000	0-0	.000	0	1	1	1.6	2	2	1	0	0	0	5.5
at Michigan	01/27/2024		05:42	1-2	.500	0-0	.000	1-1	1.000	0	0	0	1.6	0	0	0	0	0	3	5.4
at Indiana	01/30/2024		03:25	0-1	.000	0-0	.000	0-0	.000	0	0	0	1.5	0	0	0	0	0	0	5.1
Ohio St.	02/02/2024		04:45	1-1	1.000	0-0	.000	0-1	.000	0	0	0	1.4	0	0	1	0	0	2	5.0
at Penn St.	02/08/2024		07:56	0-2	.000	0-2	.000	0-0	.000	0	0	0	1.3	2	1	0	0	0	0	4.7
Minnesota	02/11/2024		03:49	0-1	.000	0-0	.000	0-0	.000	0	0	0	1.3	1	0	0	0	0	0	4.5
Totals		8	330:14	36-91	.396	4-18	.222	33-39	.846	14	17	31	1.3	33	49	15	1	11	109	4.5

2 3	CARE	ER S	TATIS	TICS													
3	YEAR	G/GS	FG-A	PCT	3-PT	PCT	FT-A	PCT	REB	AVG	PF-F0	AST	T0	BLK	STL	PTS	AVG
2	Fresh.	26/1	29-61	.475	4-11	.364	19-28	.679	23	0.9	26-0	26	25	1	7	81	3.1
- -	Soph.	24/8	36-91	.396	4-18	.222	33-39	.846	31	1.3	33-0	49	15	1	11	109	4.5
5	TOTALS	50/9	65-152	.428	8-29	.276	52-67	.776	54	1.1	59-0	75	40	2	18	190	3.8



#O EVEN BRAUNS C•6-9•245•Sr.

lowa City, Iowa Iowa City West High School Belmont

Points	
FGA	2 vs. Maryland, 1/24/24
3-PT FGM	
3-PT FGA	
FTM	
FTA	
REB	
AST	1, 2X, last vs. Purdue, 1/10/24
STL	1, 2X, last vs. Northern Illinois, 12/29/23
BLK	
MIN	

CAREER HIGHS

Points	
FGM	7 vs. Bethel, 12/18/21
FGA	
3-PT FGM	
3-PT FGA	
FTM	
FTA	7 vs. Drake, 1/29/23
REB	
AST	
STL	
BLK	
MIN	

				Tot	al	3-Point	Free th	I	5											
Opponent	Date	GS	MIN	FG-FGA	РСТ	3FG-3FGA	РСТ	FT-FTA	РСТ	OFF	DEF	тот	AVG	PF	A	то	BLK	STL	PTS	AVG
Alabama St.	11/10/2023		03:21	1-1	1.000	0-0	.000	0-0	.000	0	2	2	2.0	1	0	0	0	0	2	2.0
North Florida	11/29/2023		01:27	0-0	.000	0-0	.000	0-0	.000	0	0	0	1.0	0	0	0	0	0	0	1.0
at Purdue	12/04/2023		03:37	0-0	.000	0-0	.000	0-0	.000	1	0	1	1.0	3	1	0	2	0	0	0.7
at Iowa St.	12/07/2023		05:23	0-0	.000	0-0	.000	0-0	.000	1	2	3	1.5	1	0	1	0	0	0	0.5
Michigan	12/10/2023		04:43	1-1	1.000	0-0	.000	0-0	.000	0	0	0	1.2	0	0	0	0	0	2	0.8
vs Florida A&M	12/16/2023		06:36	0-0	.000	0-0	.000	0-0	.000	0	4	4	1.7	4	0	3	1	1	0	0.7
UMBC	12/20/2023		01:37	1-1	1.000	0-0	.000	0-0	.000	0	0	0	1.4	0	0	0	0	0	2	0.9
NIU	12/29/2023		05:00	0-0	.000	0-0	.000	0-0	.000	1	0	1	1.4	0	0	0	1	1	0	0.8
at Wisconsin	01/02/2024		01:40	0-0	.000	0-0	.000	0-0	.000	0	0	0	1.2	1	0	0	0	0	0	0.7
Rutgers	01/06/2024		01:15	0-0	.000	0-0	.000	0-0	.000	0	0	0	1.1	2	0	1	0	0	0	0.6
Nebraska	01/12/2024		03:16	0-0	.000	0-0	.000	0-0	.000	0	2	2	1.2	1	0	0	0	0	0	0.5
at Minnesota	01/15/2024		04:08	0-0	.000	0-0	.000	0-0	.000	0	0	0	1.1	2	0	0	0	0	0	0.5
Purdue	01/20/2024		08:31	0-0	.000	0-0	.000	0-0	.000	0	0	0	1.0	2	1	0	0	0	0	0.5
Maryland	01/24/2024		07:16	2-2	1.000	0-0	.000	0-0	.000	1	2	3	1.1	1	0	0	0	0	4	0.7
at Michigan	01/27/2024		00:19	0-0	.000	0-0	.000	0-0	.000	0	0	0	1.1	0	0	0	0	0	0	0.7
at Penn St.	02/08/2024		02:46	0-0	.000	0-0	.000	0-0	.000	0	1	1	1.1	1	0	0	0	0	0	0.6
Totals		0	60:55	5-5	1.000	0-0	.000	0-0	.000	4	13	17	1.1	19	2	5	4	2	10	0.6

/25																	
/23	CAREER STATISTICS																
/23	YEAR	G/GS	FG-A	РСТ	3-PT	PCT	FT-A	РСТ	REB	AVG	PF-F0	AST	T0	BLK	STL	PTS	AVG
/23	Fresh.	30/0	51-91	.560	0-1	.000	17-22	.773	65	2.2	37-0	8	15	14	3	119	4.0
/22	Soph.	31/1	32-57	.561	0-1	.000	9-16	.563	51	1.7	20-0	9	15	14	10	73	2.4
/23	Junior	31/30	88-151	.583	0-7	.000	42-61	.689	165	5.3	76-1	36	26	42	16	218	7.0
23	Senior	16/0	5-5	1.000	0-0	.000	0-0	.000	17	1.1	19-0	2	5	4	2	10	0.6
25	TOTALS	108/31	176-304	.579	0-9	.000	68-99	.687	298	2.8	152-1	55	61	74	31	420	3.9





#10 JOVONE CATER

G • 6-2 • 180 • Sr. Far Rockaway, N.Y. Holy Cross

				Tota	al	3-Point	Free th	Rebounds												
Opponent	Date	GS	MIN	FG-FGA	PCT	3FG-3FGA	PCT	FT-FTA	PCT	OFF	DEF	тот	AVG	PF	Α	то	BLK	STL	PTS	AVG
North Dakota	11/07/2023		01:57	0-0	.000	0-0	.000	0-0	.000	0	0	0	0.0	0	0	0	0	0	0	0.0
Alabama St.	11/10/2023		01:43	0-1	.000	0-0	.000	0-0	.000	0	1	1	0.5	1	0	0	0	0	0	0.0
vs Florida A&M	12/16/2023		04:52	0-1	.000	0-0	.000	0-0	.000	0	1	1	0.7	0	0	1	0	1	0	0.0
NIU	12/29/2023		03:00	0-2	.000	0-2	.000	0-0	.000	0	0	0	0.5	0	0	0	0	0	0	0.0
Totals		0	11:32	0-4	.000	0-2	.000	0-0	.000	0	2	2	0.5	1	0	1	0	1	0	0.0

SEASON HIGHS

Points	
FGM	
FGA	2 vs. Northern Illinois, 12/29/23
3-PT FGM	
3-PT FGA	2 vs. Northern Illinois, 12/29/23
FTM	
FTA	
REB	1, 2X, last vs. Florida A&M, 12/16/23
AST	
STL	1 vs. Florida A&M, 12,16/23
BLK	
MIN	5 vs. Florida A&M, 12/16/23

CAREER HIGHS

Points	
FGM	
FGA	2 vs. Northern Illinois, 12/29/23
3-PT FGM	
3-PT FGA	2 vs. Northern Illinois, 12/29/23
FTM	
FTA	
REB	
AST	
STL	
BLK	
MIN	

23	CARE	ER ST	ATISTI	(65													
	YEAR	G/GS	FG-A	РСТ	3-PT	РСТ	FT-A	PCT	REB	AVG	PF-F0	AST	T0	BLK	STL	PTS	AVG
23	Sr.	4/0	0-4	.000	0-2	.000	0-0	.000	2	0.5	1-0	0	1	0	1	0	0.0

3-Pointers

Total

Free throws

FG-FGA PCT 3FG-3FGA PCT FT-FTA PCT OFF DEF TOT AVG PF A TO BLK STL PTS AVG

Rebounds



#13 LADJI DEMBELE F • 6-8 • 250 • Fr. Newark, N.J. St. Benedict's Prep

Opponent

Date

GS MIN

SEASON HIG	HS
Points	9 vs. Florida A&M, 12/16/23
FGM	4 vs. Florida A&M, 12/16/23
FGA	
3-PT FGM	
3-PT FGA	
FTM	2 vs. Oklahoma, 11/23/23
FTA	
REB	
AST	
STL	
BLK	2 vs. Northern Illinois, 12/29/23
MIN	

11/07/2023 1 1.0 1 0 0 0 1 8 8.0 North Dakota 15:18 3-5 .600 2-3 .667 0-0 .000 0 1 11/10/2023 0-1 .000 4 2.5 2 0 1 0 1 2 5.0 Alabama St. 14:17 1-2 .500 0-2 .000 1 3 11/14/2023 1.000 .000 2 2.3 at Creighton 13:59 3-4 .750 2-2 0-0 0 2 1 2 0 0 0 8 6.0 11/17/2023 0-0 .000 0 1 1 2.0 0 1 0 0 1 0 4.5 Arkansas St. 08:21 .000 0-0 .000 0-0 11/23/2023 .000 1.000 3 2.2 vs Oklahoma 11:36 0-1 0-1 .000 2-2 1 2 1 1 3 1 0 2 4.0 11/24/2023 0-0 0 3 3 2.3 2 0 0 0 0 2 3.7 vs Seton Hall 13:18 1-3 0-1 .000 .333 .000 North Florida 11/29/2023 13:36 .000 2.1 0-2 0-0 .000 1-2 .500 0 1 1 3 1 2 0 0 1 3.3 12/04/2023 10:15 0-0 0 1 2.0 1 0 1 0 0 0 2.9 at Purdue 0-2 .000 0-1 .000 .000 1 12/07/2023 at Iowa St. 13:29 0-3 .000 0-2 .000 0-0 .000 0 1 1 1.9 0 0 0 0 1 0 2.6 3 2.0 4 1 1 0 1 Michigan 12/10/2023 11:51 1-4 .250 0-1 .000 0-0 .000 2 1 2 2.5 vs Florida A&M 12/16/2023 2.1 14:08 4-5 .800 1-2 .500 0-0 .000 1 2 3 2 0 0 0 3 9 3.1 NIU 12/29/2023 08:20 0-0 .000 0-0 .000 0-2 .000 0 2 2 2.1 2 0 1 2 0 0 2.8 at Wisconsin 01/02/2024 07:44 .000 .000 .000 1 2.0 0-1 0-1 0-0 0 1 2 0 0 0 0 0 2.6 01/06/2024 1 1.9 2 1 0 0 0 0 2.4 09.08 0-2 .000 0-0 000 0-0 000 0 1 Rutgers Nebraska 01/12/2024 04:26 0-0 .000 0-0 .000 0-0 .000 0 0 0 1.8 2 0 1 0 0 0 2.3 6 2.1 4 0 1 1 2 0 2.1 01/15/2024 14.33 0-2 000 0-0 000 at Minnesota .000 0-1 1 5 Purdue 01/20/2024 14:35 1-4 .250 0-1 .000 0-1 .000 1 4 5 2.2 3 0 3 0 0 2 2.1 2 2.1 1 2.2 3 0 0 1 0 at Michigan 01/27/2024 10:52 1-2 .500 0-1 .000 0-0 .000 1 0 at Indiana 01/30/2024 14:59 0-4 .000 0-2 .000 0-0 .000 1 3 4 2.3 4 0 0 0 1 0 2.0 02/02/2024 5 2.4 4 0 1 1 1 2 2.0 Ohio St. 19:43 1-2 .500 0-0 .000 0-0 .000 3 2 at Penn St 02/08/2024 10.56 0-1 000 0-1 000 0-0 000 1 2 3 2.4 1 2 2 0 1 0 1.9 .000 0 0 0 2.3 0 0 1 0 0 1.8 02/11/2024 02:27 0-0 Minnesota 0-0 .000 .000 0-0 Totals 0 257:51 16-49 .327 5-21 .238 3-9 .333 14 37 51 2.3 44 9 18 6 13 40 1.8

CAREER HIGHS

Points	9 vs. Florida A&M, 12/16/23	
FGM	4 vs. Florida A&M, 12/16/23	
FGA		
3-PT FGM		
3-PT FGA		
FTM	2 vs. Oklahoma, 11/23/23	
FTA	2, 4X, last vs. Northern Illinois, 12/29/23	
REB	6 at Minnesota, 1/15/24	
AST		
STL		
BLK	2 vs. Northern Illinois, 12/29/23	Y
MIN		F

23	CARE	ER ST	ATISTI	(65													
23	YEAR	G/GS	FG-A	PCT	3-PT	PCT	FT-A	PCT	REB	AVG	PF-F0	AST	TO	BLK	STL	PTS	AVG
24	Fresh.	22/0	16-49	.327	5-21	.238	3-9	.333	51	2.3	44-0	9	18	6	13	40	1.8





#4 JOSH DIX

G•6-5•200•Soph. Council Bluffs, Iowa **Council Bluffs High School**

SEASON HIGH

		I P
Points		V
FGM		U
FGA		N a
3-PT FGM	5 vs. Nebraska, 1/12/24	F
3-PT FGA		٢
FTM		a
FTA		F
REB		a
AST		a
STL		0
BLK		a
MIN		Ē
		_

				Tot	al	3-Point	ers	Free t	hrows	1	Rebo	und	5							
Opponent	Date	GS	MIN	FG-FGA	PCT	3FG-3FGA	PCT	FT-FTA	PCT	OFF	DEF	тот	AVG	PF	Α	то	BLK	STL	PTS	AVG
North Dakota	11/07/2023		21:09	2-3	.667	0-0	.000	0-0	.000	0	2	2	2.0	2	1	0	0	1	4	4.0
Alabama St.	11/10/2023		17:30	3-4	.750	1-2	.500	0-0	.000	1	2	3	2.5	0	3	0	0	1	7	5.5
at Creighton	11/14/2023		18:00	0-1	.000	0-0	.000	0-0	.000	0	3	3	2.7	1	2	1	0	0	0	3.7
Arkansas St.	11/17/2023		18:48	2-2	1.000	1-1	1.000	5-6	.833	1	4	5	3.3	1	0	0	1	0	10	5.3
vs Oklahoma	11/23/2023		15:51	1-3	.333	1-2	.500	0-0	.000	0	0	0	2.6	0	1	0	0	0	3	4.8
vs Seton Hall	11/24/2023		20:21	3-4	.750	1-1	1.000	2-2	1.000	0	3	3	2.7	2	1	0	0	1	9	5.5
North Florida	11/29/2023		16:47	3-4	.750	1-2	.500	0-0	.000	0	3	3	2.7	0	4	1	1	0	7	5.7
at Purdue	12/04/2023		12:32	1-3	.333	0-2	.000	0-0	.000	0	2	2	2.6	2	1	0	0	0	2	5.3
at Iowa St.	12/07/2023	*	11:52	2-3	.667	1-2	.500	0-0	.000	0	0	0	2.3	2	2	2	0	1	5	5.2
Michigan	12/10/2023		15:11	1-5	.200	0-4	.000	0-0	.000	0	1	1	2.2	0	1	1	0	0	2	4.9
vs Florida A&M	12/16/2023		14:21	2-3	.667	1-1	1.000	0-0	.000	1	3	4	2.4	2	1	3	0	1	5	4.9
UMBC	12/20/2023		10:10	3-6	.500	0-2	.000	0-0	.000	1	0	1	2.3	0	1	0	0	0	6	5.0
NIU	12/29/2023		16:18	4-5	.800	0-1	.000	0-0	.000	0	2	2	2.2	1	1	0	2	1	8	5.2
at Wisconsin	01/02/2024		10:27	0-1	.000	0-0	.000	0-0	.000	0	0	0	2.1	0	0	0	0	0	0	4.9
Rutgers	01/06/2024	*	26:13	2-4	.500	1-1	1.000	2-2	1.000	0	4	4	2.2	1	4	1	0	1	7	5.0
Nebraska	01/12/2024		27:01	5-8	.625	5-7	.714	1-2	.500	2	0	2	2.2	0	2	0	0	2	16	5.7
at Minnesota	01/15/2024	*	32:13	7-12	.583	2-4	.500	5-5	1.000	0	4	4	2.3	0	5	2	0	2	21	6.6
Purdue	01/20/2024	*	32:32	3-7	.429	1-1	1.000	2-2	1.000	0	1	1	2.2	3	7	0	0	2	9	6.7
Maryland	01/24/2024	*	29:17	3-6	.500	2-4	.500	0-0	.000	0	1	1	2.2	2	2	1	0	0	8	6.8
at Michigan	01/27/2024	*	25:38	2-5	.400	0-1	.000	3-3	1.000	1	3	4	2.3	2	0	2	2	0	7	6.8
at Indiana	01/30/2024	*	24:45	3-8	.375	1-4	.250	3-4	.750	1	0	1	2.2	0	1	0	0	0	10	7.0
Ohio St.	02/02/2024	*	28:03	7-10	.700	1-2	.500	0-0	.000	0	0	0	2.1	0	1	1	0	0	15	7.3
at Penn St.	02/08/2024	*	22:11	3-5	.600	0-0	.000	3-3	1.000	1	1	2	2.1	3	0	2	0	1	9	7.4
Minnesota	02/11/2024	*	34:09	2-6	.333	0-0	.000	0-0	.000	0	2	2	2.1	2	0	1	0	0	4	7.3
Totals		10	501:19	64-118	.542	20-44	.455	26-29	.897	9	41	50	2.1	26	41	18	6	14	174	7.3

CAREER HIGHS

Points	
FGM	
FGA	12 at Minnesota, 1/15/24
3-PT FGM	5 vs. Nebraska, 1/12/24
3-PT FGA	
FTM	5, 2X, last at Minnesota, 1/15/24
FTA	6 vs. Arkansas State, 11/17/23
REB	
AST	5, 3X, last at Minnesota, 1/15/24
STL	
BLK	
MIN	

23 24	CAR	EER S	TATISI	165													
			FG-A		3-PT	PCT	FT-A	PCT	REB	AVG	PF-F0	AST	T0	BLK	STL	PTS	AVG
24	Fresh.	31/0	21-52	.404	14-35	.400	6-9	.667	28	0.9	14-0	28	11	3	7	62	2.0
24	Fresh. <u>Soph.</u>	24/10			20-44	.455	26-29	.897	50	2.1	26-0	41	18	6	14	174	7.3
24	TOTALS	55/10	85-170	.500	34-79	.430	32-38	.842	78	1.4	40-0	69	29	9	21	236	4.3



#32 OWEN FREEMAN F•6-10•230•Fr.

Moline, III. Moline High School

SEASON HIGH	5
Points	
FGM	11 vs. Nebraska, 1/12/24
FGA	
3-PT FGM	
3-PT FGA	
FTM	6 vs. Alabama State, 11/10/23
FTA	9 vs. Alabama State, 11/10/23
REB	
AST	4 vs. Minnesota, 2/11/24
STL	4 vs. Northern Illinois, 12/29/23
BLK	
MIN	

CAREER HIGHS

	x monb
Points	
FGM	
FGA	
3-PT FGM	
3-PT FGA	
FTM	
FTA	
REB	
AST	
STL	
BLK	
MIN	

				Tota	ıl	3-Pointe	ers	Free t	hrows		Rebo	ounds	5							
Opponent	Date	GS	MIN	FG-FGA	РСТ	3FG-3FGA	РСТ	FT-FTA	PCT	OFF	DEF	тот	AVG	PF	Α	то	BLK	STL	PTS	AVG
North Dakota	11/07/2023		15:01	7-8	.875	0-1	.000	0-0	.000	1	2	3	3.0	4	1	1	0	2	14	14.0
Alabama St.	11/10/2023		11:51	1-4	.250	0-1	.000	6-9	.667	3	0	3	3.0	1	0	1	1	0	8	11.0
at Creighton	11/14/2023		13:51	4-7	.571	0-0	.000	0-1	.000	1	0	1	2.3	3	0	0	3	0	8	10.0
Arkansas St.	11/17/2023		09:02	2-4	.500	0-0	.000	3-7	.429	0	3	3	2.5	3	0	1	2	0	7	9.3
vs Oklahoma	11/23/2023		19:26	5-10	.500	0-0	.000	3-3	1.000	3	4	7	3.4	3	0	2	3	1	13	10.0
vs Seton Hall	11/24/2023		14:51	3-4	.750	0-0	.000	0-0	.000	2	1	3	3.3	1	1	3	1	1	6	9.3
North Florida	11/29/2023		18:53	6-8	.750	0-0	.000	4-4	1.000	3	2	5	3.6	1	1	0	5	3	16	10.3
at Purdue	12/04/2023		20:47	2-5	.400	0-0	.000	2-2	1.000	3	1	4	3.6	2	2	0	1	2	6	9.8
at Iowa St.	12/07/2023		19:02	5-6	.833	0-0	.000	1-2	.500	4	4	8	4.1	3	0	4	3	1	11	9.9
Michigan	12/10/2023	*	17:50	1-1	1.000	0-0	.000	3-4	.750	1	3	4	4.1	3	0	0	1	2	5	9.4
vs Florida A&M	12/16/2023	*	19:16	6-9	.667	0-0	.000	2-4	.500	3	8	11	4.7	0	1	0	1	0	14	9.8
UMBC	12/20/2023	*	13:29	2-5	.400	0-0	.000	2-4	.500	3	4	7	4.9	3	1	0	1	0	6	9.5
NIU	12/29/2023	*	23:52	6-11	.545	0-0	.000	0-0	.000	5	4	9	5.2	2	0	1	3	4	12	9.7
at Wisconsin	01/02/2024	*	36:20	7-9	.778	0-0	.000	0-0	.000	2	11	13	5.8	2	1	2	3	1	14	10.0
Rutgers	01/06/2024	*	26:04	5-7	.714	0-0	.000	5-6	.833	2	2	4	5.7	2	1	1	2	0	15	10.3
Nebraska	01/12/2024	*	32:18	11-13	.846	0-0	.000	0-2	.000	2	8	10	5.9	1	2	0	0	1	22	11.1
at Minnesota	01/15/2024	*	17:20	5-6	.833	0-0	.000	2-3	.667	2	6	8	6.1	5	1	1	0	1	12	11.1
Purdue	01/20/2024	*	20:46	3-6	.500	0-0	.000	0-0	.000	0	2	2	5.8	4	2	0	0	1	6	10.8
Maryland	01/24/2024	*	27:55	6-11	.545	0-0	.000	2-3	.667	5	4	9	6.0	5	1	2	1	0	14	11.0
at Michigan	01/27/2024	*	35:59	5-9	.556	0-0	.000	5-5	1.000	3	6	9	6.2	3	1	3	3	0	15	11.2
at Indiana	01/30/2024	*	23:35	2-3	.667	0-0	.000	0-0	.000	1	1	2	6.0	4	2	0	1	2	4	10.9
Ohio St.	02/02/2024	*	21:53	3-5	.600	0-0	.000	1-2	.500	2	5	7	6.0	3	1	2	1	1	7	10.7
at Penn St.	02/08/2024	*	25:42	4-4	1.000	0-0	.000	1-1	1.000	0	5	5	6.0	2	0	0	1	2	9	10.6
Minnesota	02/11/2024	*	35:28	7-13	.538	0-0	.000	3-5	.600	7	7	14	6.3	2	4	0	4	1	17	10.9
Totals		15	520:30	108-168	.643	0-2	.000	45-67	.672	58	93	151	6.3	62	23	24	41	26	261	10.9

CAREER STATISTICS

G/GS FG-A 24/15 108-168 .643 0-2

PCT FT-A .000 45-67 PCT 3-PT

PT	PCT	FT-A	PCT	REB
2	.000	45-67	.672	151

AVG

6.3

PF-F0

62-2

AST

23

T0 BLK

24 41 AVG

10.9

PTS

261

STL

26

lowa 6	
--------	--



#2 BROCK HARDING G•6-0•162•Fr. Moline, III. Moline High School

BIG III	
Contraction Calls	No
	at
SEASON HIGHS	at
Points 10, 2X, last vs. UMBC, 12/20/23	Mic
FGM 4, 2X, last vs. UMBC, 12/20/23	UM
FGA 10 vs. UMBC, 12/20/23	NIU
3-PT FGM 2, 2X, last vs. Florida A&M, 12/16/23	at
3-PT FGA 4, 2X, last vs. Florida A&M, 12/16/23	Ru
FTM2, 5X, last at Penn State, 2/8/24	Ne
FTA2, 7X, last at Penn State, 2/8/24	
REB 2, 4X, last at Minnesota, 1/15/24	Ma
AST12 vs. UMBC, 12/20/23	at
STL4 vs. UMBC, 12/20/23	at Oh
BLK1 vs. Florida A&M, 12/16/23	at
MIN	Mir
	To

	,
GAREER HIG	HS
Points	
FGM	4, 2X, last vs. UMBC, 12/20/23
FGA	10 vs. UMBC, 12/20/23
3-PT FGM	2, 2X, last vs. Florida A&M, 12/16/23
3-PT FGA	4, 2X, last vs. Florida A&M, 12/16/23
FTM	2, 5X, last at Penn State, 2/8/24
FTA	2, 7X, last at Penn State, 2/8/24
REB	
AST	
STL	4 vs. UMBC, 12/20/23
BLK	1 vs. Florida A&M, 12/16/23
MIN	29 vs. UMBC, 12/29/23

				Tota	al	3-Point	ers	Free th	nrows	F	Rebo	und	s							
Opponent	Date	GS	MIN	FG-FGA	РСТ	3FG-3FGA	PCT	FT-FTA	PCT	OFF	DEF	тот	AVG	PF	Α	то	BLK	STL	PTS	AVG
North Dakota	11/07/2023		10:39	2-4	.500	1-1	1.000	1-1	1.000	1	0	1	1.0	0	7	3	0	0	6	6.0
Alabama St.	11/10/2023		14:58	2-6	.333	1-2	.500	0-0	.000	0	0	0	0.5	2	7	2	0	2	5	5.5
at Creighton	11/14/2023		08:02	0-2	.000	0-0	.000	0-0	.000	0	0	0	0.3	0	3	1	0	0	0	3.7
Arkansas St.	11/17/2023		06:30	0-1	.000	0-0	.000	1-2	.500	0	0	0	0.3	0	0	1	0	1	1	3.0
vs Oklahoma	11/23/2023		15:22	2-4	.500	2-3	.667	0-0	.000	0	2	2	0.6	1	2	0	0	1	6	3.6
vs Seton Hall	11/24/2023		08:49	0-3	.000	0-2	.000	0-0	.000	0	1	1	0.7	1	1	1	0	1	0	3.0
North Florida	11/29/2023		10:34	0-2	.000	0-0	.000	0-0	.000	0	1	1	0.7	0	2	0	0	0	0	2.6
at Purdue	12/04/2023		14:08	3-7	.429	1-1	1.000	0-0	.000	0	0	0	0.6	0	1	0	0	1	7	3.1
at Iowa St.	12/07/2023		22:37	1-6	.167	1-4	.250	2-2	1.000	0	2	2	0.8	4	3	3	0	2	5	3.3
Michigan	12/10/2023		12:29	3-4	.750	0-1	.000	0-0	.000	0	0	0	0.7	0	0	1	0	1	6	3.6
vs Florida A&M	12/16/2023		15:23	4-6	.667	2-4	.500	0-0	.000	0	2	2	0.8	2	2	1	1	1	10	4.2
UMBC	12/20/2023		29:24	4-10	.400	0-3	.000	2-2	1.000	0	1	1	0.8	1	12	1	0	4	10	4.7
NIU	12/29/2023		12:57	0-4	.000	0-3	.000	1-2	.500	0	0	0	0.8	0	3	1	0	2	1	4.4
at Wisconsin	01/02/2024		11:22	1-3	.333	1-1	1.000	0-0	.000	0	0	0	0.7	3	3	2	0	0	3	4.3
Rutgers	01/06/2024		09:24	0-3	.000	0-1	.000	0-0	.000	0	0	0	0.7	2	2	1	0	1	0	4.0
Nebraska	01/12/2024		10:38	1-4	.250	0-1	.000	0-1	.000	0	0	0	0.6	0	2	0	0	0	2	3.9
at Minnesota	01/15/2024		15:05	1-3	.333	0-0	.000	2-2	1.000	0	2	2	0.7	3	4	1	0	1	4	3.9
Purdue	01/20/2024		04:16	0-1	.000	0-0	.000	0-0	.000	0	0	0	0.7	0	1	0	0	0	0	3.7
Maryland	01/24/2024		15:03	1-5	.200	0-2	.000	0-0	.000	0	0	0	0.6	2	2	1	0	1	2	3.6
at Michigan	01/27/2024		05:38	0-1	.000	0-0	.000	0-0	.000	0	1	1	0.7	0	2	0	0	1	0	3.4
at Indiana	01/30/2024		11:26	1-3	.333	0-1	.000	2-2	1.000	0	1	1	0.7	1	2	0	0	1	4	3.4
Ohio St.	02/02/2024		02:38	0-1	.000	0-0	.000	0-0	.000	0	0	0	0.6	0	2	0	0	0	0	3.3
at Penn St.	02/08/2024		03:10	1-2	.500	0-0	.000	2-2	1.000	0	0	0	0.6	1	1	0	0	2	4	3.3
Minnesota	02/11/2024		01:10	0-0	.000	0-0	.000	0-0	.000	0	0	0	0.6	0	0	0	0	0	0	3.2
Totals		0	271:42	27-85	.318	9-30	.300	13-16	.813	1	13	14	0.6	23	64	20	1	23	76	3.2

8	CARI	EER ST	ATIST	'ICS													
3	YEAR	G/GS	FG-A	РСТ	3-PT	PCT	FT-A	PCT	REB	AVG	PF-F0	AST	TO	BLK	STL	PTS	AVG
3	Fresh.	24/0	27-85	.318	9-30	.300	13-16	.813	14	0.6	23-0	64	20	1	23	76	3.2



#1 SPENCER HUTCHISON
G • 6-4 • 202 • RS Fr.
Dallas, Texas
The Episcopal School of Dallas

				Tota	al	3-Pointe	ers	Free th	rows		Rebo	ounds	5							
Opponent	Date	GS	MIN	FG-FGA	PCT	3FG-3FGA	PCT	FT-FTA	РСТ	OFF	DEF	тот	AVG	PF	Α	то	BLK	STL	PTS /	AVG
North Dakota	11/07/2023		01:57	0-0	.000	0-0	.000	0-0	.000	0	1	1	1.0	0	1	0	0	0	0	0.0
vs Florida A&M	12/16/2023		03:42	0-1	.000	0-1	.000	0-0	.000	0	1	1	1.0	1	0	0	0	0	0	0.0
NIU	12/29/2023		03:00	0-2	.000	0-2	.000	0-0	.000	1	0	1	1.0	1	0	0	0	0	0	0.0
Totals		0	08:39	0-3	.000	0-3	.000	0-0	.000	1	2	3	1.0	2	1	0	0	0	0	0.0

SEASON HIGHS

Points	
FGM	
FGA	
3-PT FGM	
3-PT FGA	
FTM	
FTA	
REB	1, 3X, last vs. Northern Illinois, 12/29/23
AST	
STL	
BLK	
MIN	3, 2X, last vs. Northern Illinois, 12/29/23

	1411-
CAREER H	1111

Points	
FGM	
FGA	2 vs. Northern Illinois, 12/29/23
3-PT FGM	
3-PT FGA	2 vs. Northern Illinois, 12/29/23
FTM	
FTA	
REB	
AST	
STL	
BLK	
MIN	

CA	REER S	TATIS	TICS

//																	
3LK	YEAR	G/GS	FG-A	РСТ	3-PT	РСТ	FT-A	РСТ	REB	AVG	PF-F0	AST	T0	BLK	STL	PTS	AVG
AIN	RS Fresh.	3/0	0-3	.000	0-3	.000	0-0	.000	3	1.0	2-0	1	0	0	0	0	0.0





#14 CARTER KINGSBURY G•6-4•225•RS So.

Ponca, Neb. Brewster Academy (N.H.)

				Tot	tal 3-Pointers			Free th	Rebounds											
Opponent	Date	GS	MIN	FG-FGA	PCT	3FG-3FGA	PCT	FT-FTA	PCT	OFF	DEF	тот	AVG	PF	Α	то	BLK	STL	PTS	AVG
North Dakota	11/07/2023		01:57	1-1	1.000	1-1	1.000	0-0	.000	0	2	2	2.0	0	0	0	0	0	3	3.0
Alabama St.	11/10/2023		02:45	1-1	1.000	0-0	.000	0-0	.000	1	0	1	1.5	0	0	0	0	0	2	2.5
North Florida	11/29/2023		00:52	0-0	.000	0-0	.000	0-0	.000	0	1	1	1.3	0	0	0	0	0	0	1.7
vs Florida A&M	12/16/2023		06:36	0-1	.000	0-0	.000	0-0	.000	0	2	2	1.5	0	1	1	0	0	0	1.3
NIU	12/29/2023		03:51	0-2	.000	0-1	.000	0-0	.000	0	1	1	1.4	0	0	0	0	0	0	1.0
Totals		0	16:01	2-5	.400	1-2	.500	0-0	.000	1	6	7	1.4	0	1	1	0	0	5	1.0

SEASON HIGHS	
Points	3 vs. North Dakota, 11/7/23
FGM	1, 2X, last vs. Alabama State, 11/10/23
FGA	2 vs. Northern Illinois, 12/29/23
3-PT FGM	1 vs. North Dakota, 11/7/23
3-PT FGA	1, 2X, last vs. Northern Illinois, 12/29/23
FTM	
FTA	
REB	
AST	1 vs. Florida A&M, 12/16/23
STL	
BLK	
MIN	

CAREER HIGHS	
Points	
FGM	
FGA	
3-PT FGM	
3-PT FGA	1, 4X, last vs. Northern Illinois, 12/29/23
FTM	1 vs. North Carolina A&T, 11/11/22
FTA	
REB	
AST	
STL	1 vs. Omaha, 11/21/22
BLK	
MIN	10 vs. Wisconsin (12/11/22)

CAR	EER	STATIS	TICS													
YEAR	G/GS	FG-A	PCT	3-PT	PCT	FT-A	PCT	REB	AVG	PF-F0	AST	TO	BLK	STL	PTS	AVG
Fresh.	8/0	2-5	.400	2-2	1.000	1-2	.500	6	0.8	0-0	4	1	0	1	7	0.9
Soph.	5/0	2-5	.400	1-2	.500	0-0	.000	7	1.4	0-0	1	1	0	0	5	1.0
TOTALS	13/0	4-10	.400	3-4	.750	1-2	.500	13	1.0	0-0	5	2	0	1	12	0.9



#23 BEN KRIKKE F • 6-9 • 245 • Graduate Edmonton, Alberta, Canada Jasper Place High School Valparaiso

SEASON HIGHS		N
Points		v
FGM		N
FGA		а
3-PT FGM		F
3-PT FGA		1
FTM		F
FTA	11 vs. Michigan, 12/10/23	Ν
REB		9
AST	5 vs. Seton Hall, 11/24/23	a
STL		a
BLK		Ν
MIN		٦

				Tota	I	3-Point	ers	Free t	hrows		Rebo	ounds	;							
Opponent	Date	GS	MIN	FG-FGA	РСТ	3FG-3FGA	PCT	FT-FTA	PCT	OFF	DEF	тот	AVG	PF	Α	то	BLK	STL	PTS	AVG
North Dakota	11/07/2023	*	23:02	8-13	.615	1-1	1.000	1-1	1.000	4	2	6	6.0	2	1	0	0	1	18	18.0
Alabama St.	11/10/2023	*	22:18	5-10	.500	0-0	.000	3-8	.375	3	3	6	6.0	3	2	0	0	2	13	15.5
at Creighton	11/14/2023	*	30:46	11-18	.611	0-0	.000	2-2	1.000	4	1	5	5.7	2	1	3	0	1	24	18.3
Arkansas St.	11/17/2023	*	33:05	10-14	.714	0-1	.000	5-8	.625	1	8	9	6.5	3	2	3	3	4	25	20.0
vs Oklahoma	11/23/2023	*	28:24	4-9	.444	0-0	.000	3-3	1.000	1	2	3	5.8	3	1	1	0	0	11	18.2
vs Seton Hall	11/24/2023	*	31:48	8-10	.800	0-0	.000	3-4	.750	0	1	1	5.0	3	5	1	0	0	19	18.3
North Florida	11/29/2023	*	29:39	5-9	.556	0-0	.000	11-11	1.000	1	1	2	4.6	3	0	2	0	1	21	18.7
at Purdue	12/04/2023	*	30:47	7-13	.538	0-1	.000	2-4	.500	3	4	7	4.9	4	1	3	0	1	16	18.4
at Iowa St.	12/07/2023	*	27:47	4-8	.500	0-1	.000	0-0	.000	1	2	3	4.7	1	0	1	0	0	8	17.2
Michigan	12/10/2023	*	35:05	8-15	.533	0-1	.000	8-11	.727	2	6	8	5.0	2	1	0	0	0	24	17.9
vs Florida A&M	12/16/2023	*	19:45	2-5	.400	0-0	.000	1-2	.500	0	4	4	4.9	1	0	1	0	1	5	16.7
UMBC	12/20/2023	*	31:04	7-11	.636	0-0	.000	3-4	.750	4	8	12	5.5	0	3	0	0	1	17	16.8
NIU	12/29/2023	*	27:31	9-12	.750	1-1	1.000	1-1	1.000	1	6	7	5.6	2	3	0	1	2	20	17.0
at Wisconsin	01/02/2024	*	20:26	3-4	.750	1-1	1.000	3-5	.600	0	1	1	5.3	4	2	2	0	0	10	16.5
Rutgers	01/06/2024	*	35:35	6-15	.400	0-2	.000	7-9	.778	3	7	10	5.6	2	3	2	0	1	19	16.7
Nebraska	01/12/2024	*	22:10	5-7	.714	2-2	1.000	0-0	.000	2	1	3	5.4	4	2	0	0	0	12	16.4
at Minnesota	01/15/2024	*	36:54	11-17	.647	0-0	.000	3-3	1.000	1	4	5	5.4	2	3	2	0	1	25	16.9
Purdue	01/20/2024	*	36:04	4-9	.444	0-1	.000	2-4	.500	0	2	2	5.2	3	0	2	0	1	10	16.5
Maryland	01/24/2024	*	34:12	3-11	.273	0-1	.000	3-4	.750	2	2	4	5.2	1	1	2	0	0	9	16.1
at Michigan	01/27/2024	*	27:15	2-8	.250	0-1	.000	3-3	1.000	1	3	4	5.1	4	2	2	0	0	7	15.7
at Indiana	01/30/2024	*	26:19	1-9	.111	0-0	.000	0-0	.000	3	0	3	5.0	2	1	0	0	0	2	15.0
Ohio St.	02/02/2024	*	32:58	4-9	.444	0-0	.000	0-0	.000	1	1	2	4.9	1	3	0	1	1	8	14.7
at Penn St.	02/08/2024	*	38:35	10-18	.556	0-0	.000	2-3	.667	3	2	5	4.9	4	0	4	0	1	22	15.0
Minnesota	02/11/2024	*	17:27	3-5	.600	0-0	.000	0-0	.000	0	2	2	4.8	2	0	1	0	0	6	14.6
Totals		24	698:55	140-259	.541	5-14	.357	66-90	.733	41	73	114	4.8	58	37	32	5	19	351	14.6

CAREER HIGHS

Points	
FGM	
FGA	
3-PT FGM	
3-PT FGA	6 vs. Drake, 2/4/23
FTM	
FTA	
REB	
AST	6, 2X, last vs. Illinois State, 2/11/23
STL	
BLK	5 vs. Southern Illinois, 2/14/23
MIN	

_																
CAR	eer s	TATIST	ICS													
YEAR	G/GS	FG-A	PCT	3-PT	PCT	FT-A	РСТ	REB	AVG	PF-F0	AST	TO	BLK	STL	PTS	AVG
Fresh.	33/1	82-149	.550	14-41	.342	42-53	.793	95	2.9	47-0	22	27	15	15	220	6.7
Soph.	28/28	140-270	.519	8-30	.267	55-69	.797	118	4.2	65-1	27	35	23	16	343	12.3
Junior	29/29	166-308	.539	4-27	.148	75-89	.843	130	4.5	70-1	45	44	23	23	411	14.2
Senior	32/32	244-442	.552	17-61	.279	117-147	.796	189	5.9	74-4	67	71	28	17	622	19.4
Grad.	24/24	140-259	.541	5-14	.357	66-90	.733	114	4.8	58-0	37	32	5	19	351	14.6
TOTALS	145/113	772-1428	.541	48-173	.277	355-448	.792	646	4.4	314-6	198	209	94	90	1947	13.3





#25 LUC LAKETA G•6-5•185•Jr.

				Tot	al	3-Point	ers	Free th	rows	F	Rebo	unds	5							
Opponent	Date	GS	MIN	FG-FGA	PCT	3FG-3FGA	PCT	FT-FTA	РСТ	OFF	DEF	тот	AVG	PF	A	то	BLK	STL	PTS	AVG
North Dakota	11/07/2023		01:57	0-0	.000	0-0	.000	0-0	.000	0	0	0	0.0	1	1	0	0	0	0	0.0
Alabama St.	11/10/2023		01:43	0-0	.000	0-0	.000	0-0	.000	0	0	0	0.0	0	0	0	0	0	0	0.0
vs Florida A&M	12/16/2023		04:52	1-1	1.000	1-1	1.000	1-4	.250	0	0	0	0.0	0	0	0	0	0	4	1.3
NIU	12/29/2023		03:00	0-0	.000	0-0	.000	0-0	.000	0	0	0	0.0	1	0	1	0	0	0	1.0
Totals		0	11:32	1-1	1.000	1-1	1.000	1-4	.250	0	0	0	0.0	2	1	1	0	0	4	1.0

	5	E/	51	NI	1	F	14
--	---	----	----	----	---	---	----

Points	
FGM	1 vs. Florida A&M, 12/16/23
FGA	1 vs. Florida A&M, 12/16/23
3-PT FGM	1 vs. Florida A&M, 12/16/23
3-PT FGA	1 vs. Florida A&M, 12/16/23
FTM	1 vs. Florida A&M, 12/16/23
FTA	
REB	
AST	
STL	
BLK	
MIN	5 vs. Florida A&M, 12/16/23

CAREER HIG	iHS
Points	4 vs. Florida A&M, 12/16/23
FGM	
FGA	
3-PT FGM	
3-PT FGA	
FTM	
FTA	
REB	
AST	
STL	
BLK	
MIN	

CAREER STATISTICS YEAR G/GS FG-A PCT 3-PT PCT FT-A РСТ REB AVG PF-FO AST T0 BLK STL PTS AVG Fresh. 12/0 .500 3-5 0-0 0.2 1-0 0.8 3-6 .600 .000 2 1 3 0 2 9 Soph. 4/0 1-3 .333 1-3 .333 1-2 .500 4 1.0 2-0 0 0 0 0 1.0 4 4/0 1.000 1-1 1.000 1-4 1.0 Junior 1-1 .250 0.0 2-0 0 0 0 1 1 4 ...6 vs. Western Michigan, 11/22/21 TOTALS 20/0 5-10 .500 5-9 .556 2-6 .333 0.3 5-0 2 4 0 17 0.9 6 2



#22 PATRICK McCAFFERY F•6-9•212 • RS Sr. lowa City, lowa lowa City West High School

SEASON HIGH	[5
Points	
FGM	7 , 2X, vs. Minnesota, 2/11/24
FGA	
3-PT FGM	2, 4X, last vs. Minnesota, 2/11/24
3-PT FGA	5, 3X, last vs. Minnesota, 2/11/24
FTM	8 vs. Ohio State, 2/2/24
FTA	8, 2X, last vs. Ohio State, 2/2/24
REB	6 vs. Seton Hall, 11/24/23
AST	4 at Wisconsin, 1/2/24
STL	2 vs. Creighton, 12/4/23
BLK	2 vs. Creighton, 11/14/23
MIN	

				Tota	al	3-Point	ers	Free t	hrows		Rebo	unds	5							
Opponent	Date	GS	MIN	FG-FGA	PCT	3FG-3FGA	PCT	FT-FTA	РСТ	OFF	DEF	тот	AVG	PF	Α	то	BLK	STL	PTS	AVG
North Dakota	11/07/2023	*	22:45	2-4	.500	1-3	.333	6-7	.857	0	5	5	5.0	1	2	1	1	1	11	11.0
Alabama St.	11/10/2023	*	26:12	7-12	.583	2-5	.400	6-6	1.000	0	3	3	4.0	0	1	0	0	0	22	16.5
at Creighton	11/14/2023	*	29:51	5-8	.625	0-1	.000	3-5	.600	0	2	2	3.3	2	3	0	2	2	13	15.3
Arkansas St.	11/17/2023	*	30:29	3-8	.375	1-3	.333	3-5	.600	1	3	4	3.5	0	2	0	0	0	10	14.0
vs Oklahoma	11/23/2023	*	23:30	1-7	.143	0-3	.000	0-0	.000	0	3	3	3.4	0	0	1	0	0	2	11.6
vs Seton Hall	11/24/2023	*	27:19	4-7	.571	1-2	.500	1-1	1.000	0	6	6	3.8	0	2	1	0	0	10	11.3
North Florida	11/29/2023	*	28:58	7-13	.538	2-2	1.000	0-0	.000	0	5	5	4.0	0	1	3	0	1	16	12.0
at Purdue	12/04/2023	*	28:30	1-5	.200	0-2	.000	6-8	.750	0	5	5	4.1	0	2	1	0	1	8	11.5
at Iowa St.	12/07/2023	*	16:50	0-3	.000	0-2	.000	0-0	.000	0	1	1	3.8	0	0	0	0	0	0	10.2
Michigan	12/10/2023	*	24:49	4-12	.333	2-5	.400	0-0	.000	0	2	2	3.6	0	0	0	1	0	10	10.2
vs Florida A&M	12/16/2023	*	21:13	2-6	.333	1-4	.250	1-3	.333	0	4	4	3.6	0	3	1	1	2	6	9.8
UMBC	12/20/2023	*	30:34	6-11	.545	1-4	.250	1-1	1.000	0	2	2	3.5	0	2	1	0	0	14	10.2
NIU	12/29/2023	*	20:10	4-10	.400	1-3	.333	0-0	.000	1	1	2	3.4	0	1	0	0	0	9	10.1
at Wisconsin	01/02/2024	*	26:25	2-9	.222	0-4	.000	1-1	1.000	0	3	3	3.4	2	4	3	0	1	5	9.7
Nebraska	01/12/2024	*	24:49	4-7	.571	1-4	.250	3-4	.750	1	4	5	3.5	1	2	2	0	1	12	9.9
Maryland	01/24/2024		09:31	2-4	.500	0-1	.000	0-0	.000	0	2	2	3.4	1	0	2	0	0	4	9.5
at Michigan	01/27/2024		20:39	1-5	.200	0-1	.000	2-2	1.000	0	1	1	3.2	2	1	1	0	1	4	9.2
at Indiana	01/30/2024		18:34	0-3	.000	0-1	.000	0-0	.000	0	3	3	3.2	1	0	0	0	0	0	8.7
Ohio St.	02/02/2024		15:13	1-3	.333	0-1	.000	8-8	1.000	0	2	2	3.2	3	0	1	1	0	10	8.7
at Penn St.	02/08/2024		21:48	5-7	.714	0-1	.000	1-1	1.000	0	2	2	3.1	2	2	2	0	1	11	8.9
Minnesota	02/11/2024		25:17	7-12	.583	2-5	.400	5-5	1.000	1	1	2	3.0	1	2	0	0	0	21	9.4
Totals		15	493:26	68-156	.436	15-57	.263	47-57	.825	4	60	64	3.0	16	30	20	6	11	198	9.4

C,		_	_	
			 	- 1

Points		
FGM	8, 4X, last vs. Wisconsin, 12/11/22	
FGA	17 vs. Richmond, 3/17/22	
3-PT FGM	8 vs. Ohio State, 2/2/24	
3-PT FGA	10 vs. Nebraska, 3/5/23	
FTM		
FTA	10 at Purdue, 12/3/21	Y
REB		F
AST		R
STL	5 at Purdue, 2/9/23	د ال
BLK	2, 5X, last vs. Creighton, 11/14/23	S
MIN		T

CARE	ER ST	TATIST	ICS													
YEAR	G/GS	FG-A	РСТ	3-PT	PCT	FT-A	РСТ	REB	AVG	PF-F0	AST	TO	BLK	STL	PTS	AVG
Fresh.	2/0	3-10	.300	0-4	.000	0-0	.000	5	2.5	2-0	1	0	0	1	6	3.0
RS-Fresh.	31/0	60-137	.438	13-43	.302	29-41	.707	83	2.7	20-0	28	13	12	11	162	5.2
Soph.	32/32	124-294	.422	33-100	.330	55-77	.714	114	3.6	23-0	50	21	15	19	336	10.5
Junior	27/14	88-215	.409	35-102	.343	54-70	.771	94	3.5	23-0	28	28	10	22	265	9.8
Senior	21/15	68-156	.436	15-57	.263	47-57	.825	64	3.0	16-0	30	20	6	11	198	9.4
TOTALS	113/61	343-812	.422	96-306	.314	185-245	.755	360	3.2	84-0	137	82	43	64	967	8.6





#44 RILEY MULVEY F•6-11•245•Jr. Rotterdam, New York St. Thomas More High School

SEASON HIGHS

Points
FGM
FGA
3-PT FGM
3-PT FGA
FTM
FTA
REB
AST
STL
BLK
MIN

			1.1.1	11.
CA.	K.L.	.	117	iĐ

	8 vs. Western Michigan, 11/22/21
FGA	5, 2X, last vs. North Carolina A&T, 11/11/22
3-PT FGA	
	2, 2X, last vs. Western Michigan, 11/22/21 2, 2X, last vs. Western Michigan, 11/22/21
	5 vs. Alabama State, 11/18/21

CAR.	EER S	TATIS	TICS													
YEAR	G/GS	FG-A	PCT	3-PT	РСТ	FT-A	РСТ	REB	AVG	PF-F0	AST	TO	BLK	STL	PTS	AVG
Fresh.	17/0	6-12	.500	0-2	.000	4-4	1.000	15	0.9	12-0	2	4	5	0	16	0.9
Soph.	12/0	5-10	.500	0-1	.000	1-2	.500	11	0.9	2-0	2	1	5	1	11	0.9
Junior	-	-	-	-	-	-	-	-	-	-	-	-	-	-	-	_
TOTALS	29/0	11-22	.500	0-3	.000	5-6	.833	26	0.9	14-0	4	5	10	1	27	0.9



#11 TONY PERKINS G•6-4•205•Sr. Indianapolis, Ind. Lawrence North High School

SEASON HIGH	5
Points	25 at Wisconsin, 1/2/24
FGM	10 vs. Purdue, 1/20/24
FGA	
3-PT FGM	
3-PT FGA	8 vs. Nebraska, 1/12/24
FTM	10 vs. Minnesota, 2/11/24
FTA	
REB	7 vs. Ohio State, 2/2/24
AST	15 vs. Nebraska, 1/12/24
STL	4, 3X, last vs. Rutgers, 1/6/24
BLK	
MIN	

FUILIS		
FGM		ſ
FGA		ć
3-PT FGM		F
3-PT FGA		2
FTM	10 vs. Minnesota, 2/11/24	I
FTA		1
REB		0
AST		(
STL		ć
BLK		1
MIN		Ľ

CAREER HIGHS

Points		
FGM		
FGA		
3-PT FGM	4 vs. Michigan State, 2/25/23	
3-PT FGA		
FTM		1
FTA		
REB		Y
AST	15 vs. Nebraska, 1/12/24	F
STL		S
BLK		Ji S
MIN		T

				Tota	I	3-Point	Free th		Rebo											
Opponent	Date	GS	MIN	FG-FGA	РСТ	3FG-3FGA	PCT	FT-FTA	РСТ	OFF	DEF	тот	AVG	PF	Α	то	BLK	STL	PTS	AVG
North Dakota	11/07/2023	*	24:56	3-11	.273	1-2	.500	3-4	.750	0	6	6	6.0	1	2	0	0	2	10	10.0
Alabama St.	11/10/2023	*	25:52	4-8	.500	0-2	.000	4-5	.800	2	3	5	5.5	1	3	2	1	0	12	11.0
at Creighton	11/14/2023	*	31:58	6-12	.500	2-3	.667	2-3	.667	1	5	6	5.7	3	3	1	1	3	16	12.7
Arkansas St.	11/17/2023	*	31:56	4-13	.308	0-2	.000	3-4	.750	2	4	6	5.8	3	2	1	2	2	11	12.3
vs Oklahoma	11/23/2023	*	21:42	1-10	.100	0-4	.000	4-6	.667	4	2	6	5.8	1	2	2	0	0	6	11.0
vs Seton Hall	11/24/2023	*	31:11	4-7	.571	1-2	.500	5-7	.714	0	5	5	5.7	1	5	2	1	1	14	11.5
North Florida	11/29/2023	*	30:20	8-10	.800	2-3	.667	3-4	.750	0	2	2	5.1	1	2	1	0	1	21	12.9
at Purdue	12/04/2023	*	30:00	5-14	.357	0-1	.000	2-3	.667	3	3	6	5.3	1	1	1	0	0	12	12.8
at Iowa St.	12/07/2023	*	22:14	2-7	.286	1-2	.500	1-2	.500	0	1	1	4.8	3	2	3	0	1	6	12.0
Michigan	12/10/2023	*	30:53	5-11	.455	1-3	.333	8-8	1.000	1	2	3	4.6	1	4	2	0	4	19	12.7
vs Florida A&M	12/16/2023	*	20:47	4-5	.800	1-2	.500	3-4	.750	1	4	5	4.6	1	7	1	1	0	12	12.6
UMBC	12/20/2023	*	30:49	9-18	.500	0-3	.000	5-5	1.000	3	3	6	4.8	1	7	0	0	4	23	13.5
NIU	12/29/2023	*	24:03	5-13	.385	0-0	.000	0-0	.000	1	1	2	4.5	3	8	2	0	3	10	13.2
at Wisconsin	01/02/2024	*	31:33	8-14	.571	2-2	1.000	7-9	.778	1	3	4	4.5	3	2	2	0	3	25	14.1
Rutgers	01/06/2024	*	29:52	6-13	.462	1-1	1.000	2-2	1.000	0	2	2	4.3	0	2	3	1	4	15	14.1
Nebraska	01/12/2024	*	37:17	3-12	.250	2-8	.250	3-3	1.000	1	1	2	4.2	3	15	2	0	1	11	13.9
at Minnesota	01/15/2024	*	26:03	6-9	.667	0-2	.000	1-3	.333	3	0	3	4.1	1	5	1	1	0	13	13.9
Purdue	01/20/2024	*	36:28	10-19	.526	0-3	.000	4-6	.667	2	3	5	4.2	2	4	0	1	1	24	14.4
Maryland	01/24/2024	*	32:18	4-9	.444	1-2	.500	11-11	1.000	2	1	3	4.1	2	2	2	0	3	20	14.7
at Michigan	01/27/2024	*	37:41	9-12	.750	2-4	.500	4-4	1.000	0	1	1	4.0	2	5	2	0	3	24	15.2
at Indiana	01/30/2024	*	36:35	9-18	.500	0-2	.000	4-6	.667	0	4	4	4.0	1	3	2	2	3	22	15.5
Ohio St.	02/02/2024	*	32:38	6-12	.500	0-1	.000	8-9	.889	1	6	7	4.1	1	4	0	0	1	20	15.7
at Penn St.	02/08/2024	*	31:23	5-8	.625	1-2	.500	0-0	.000	3	1	4	4.1	3	8	5	0	1	11	15.5
Minnesota	02/11/2024	*	36:30	4-7	.571	0-0	.000	10-13	.769	0	6	6	4.2	2	4	2	2	3	18	15.6
Totals		24	724:59	130-272	.478	18-56	.321	97-121	.802	31	69	100	4.2	41	102	39	13	44	375	15.6

3	CARE	ER SI	TATIST	105													
2	YEAR	G/GS	FG-A	PCT	3-PT	РСТ	FT-A	PCT	REB	AVG	PF-F0	AST	TO	BLK	STL	PTS	AVG
4	Fresh.	24/0	15-33	.455	1-3	.333	7-15	.467	31	1.3	21-0	16	3	1	5	38	1.6
ว	Soph.	36/15	99-222	.446	17-53	.321	52-65	.800	88	2.4	62-1	59	33	3	32	267	7.4
4	Junior	32/32	143-325	.440	22-66	.333	87-114	.763	131	4.1	67-1	88	55	13	46	395	12.3
4	Senior	24/24	130-272	.478	18-56	.321	97-121	.802	100	4.2	41-0	102	39	13	44	375	15.6
2	TOTALS	116/71	387-852	.454	58-178	.326	243-315	.771	350	3.0	191-2	265	130	30	127	1075	9.3





SEA

#20 PAYTON SANDFORT G•6-7•215•Jr. Waukee, lowa

	Waukee High School
SON HIGHS	

Points	
FGM	10 at Michigan, 1/27/24
FGA	17 vs. Minnesota, 2/11/24
3-PT FGM	6 at Michigan, 1/27/24
3-PT FGA	
FTM	7 at Indiana, 1/30/24
FTA	7 at Indiana, 1/30/24
REB	12 vs. Alabama State, 11/10/23
AST	6 vs. UMBC, 12/20/23
STL	3 vs. Minnesota, 2/11/24
BLK	2, 2X, last vs. Ohio State, 2/2/24
MIN	

				Tota	I	3-Pointe	ers	Free th	nrows		Rebo	ounds	;							
Opponent	Date	GS	MIN	FG-FGA	РСТ	3FG-3FGA	РСТ	FT-FTA	PCT	OFF	DEF	тот	AVG	PF	Α	то	BLK	STL	PTS	AVG
North Dakota	11/07/2023	*	20:24	7-13	.538	3-7	.429	4-4	1.000	2	7	9	9.0	3	2	2	0	2	21	21.0
Alabama St.	11/10/2023	*	28:23	5-13	.385	4-10	.400	3-3	1.000	5	7	12	10.5	0	4	0	1	0	17	19.0
at Creighton	11/14/2023	*	17:59	3-7	.429	2-6	.333	3-3	1.000	0	6	6	9.0	4	1	0	0	0	11	16.3
Arkansas St.	11/17/2023	*	24:09	2-10	.200	0-4	.000	3-4	.750	5	3	8	8.8	3	4	1	0	0	7	14.0
vs Oklahoma	11/23/2023	*	24:38	5-10	.500	0-5	.000	2-2	1.000	3	4	7	8.4	2	1	2	0	1	12	13.6
vs Seton Hall	11/24/2023	*	33:54	7-14	.500	4-10	.400	4-4	1.000	0	9	9	8.5	1	3	1	0	0	22	15.0
North Florida	11/29/2023	*	20:54	4-7	.571	2-4	.500	0-0	.000	0	8	8	8.4	2	2	1	0	1	10	14.3
at Purdue	12/04/2023	*	30:20	3-10	.300	3-7	.429	0-0	.000	2	2	4	7.9	1	4	1	0	0	9	13.6
at lowa St.	12/07/2023	*	31:20	4-9	.444	4-9	.444	2-3	.667	1	5	6	7.7	3	3	2	0	2	14	13.7
Michigan	12/10/2023	*	26:44	4-9	.444	2-5	.400	0-2	.000	0	3	3	7.2	3	3	3	0	1	10	13.3
vs Florida A&M	12/16/2023	*	20:47	5-9	.556	2-5	.400	1-1	1.000	0	1	1	6.6	2	3	2	0	1	13	13.3
UMBC	12/20/2023	*	26:10	7-12	.583	4-8	.500	0-0	.000	1	9	10	6.9	4	6	2	0	1	18	13.7
NIU	12/29/2023	*	18:27	6-10	.600	2-5	.400	2-2	1.000	0	7	7	6.9	1	3	0	0	0	16	13.8
at Wisconsin	01/02/2024	*	34:09	3-11	.273	3-7	.429	0-0	.000	2	3	5	6.8	2	0	2	0	0	9	13.5
Rutgers	01/06/2024	*	31:42	8-12	.667	5-8	.625	3-3	1.000	2	6	8	6.9	3	3	2	1	1	24	14.2
Nebraska	01/12/2024	*	35:22	6-15	.400	5-12	.417	2-2	1.000	1	9	10	7.1	1	5	1	0	0	19	14.5
at Minnesota	01/15/2024	*	33:16	4-11	.364	1-6	.167	0-0	.000	0	4	4	6.9	2	2	2	0	1	9	14.2
Purdue	01/20/2024	*	37:35	5-12	.417	3-10	.300	3-3	1.000	1	6	7	6.9	2	0	1	0	1	16	14.3
Maryland	01/24/2024	*	29:37	3-9	.333	0-4	.000	0-0	.000	0	7	7	6.9	2	1	2	2	1	6	13.8
at Michigan	01/27/2024	*	30:17	10-14	.714	6-8	.750	0-0	.000	1	5	6	6.9	2	3	0	0	0	26	14.5
at Indiana	01/30/2024	*	36:35	7-16	.438	5-12	.417	7-7	1.000	1	7	8	6.9	3	1	1	0	1	26	15.0
Ohio St.	02/02/2024	*	37:25	6-11	.545	2-6	.333	1-2	.500	0	3	3	6.7	3	2	2	2	2	15	15.0
at Penn St.	02/08/2024	*	27:17	3-9	.333	2-7	.286	0-0	.000	0	3	3	6.6	1	0	2	0	0	8	14.7
Minnesota	02/11/2024	*	36:24	7-17	.412	2-8	.250	5-5	1.000	3	5	8	6.6	1	4	2	0	3	21	15.0
Totals		24	693:49	124-270	.459	66-173	.382	45-50	.900	30	129	159	6.6	51	60	34	6	19	359	15.0

CAREER HIGHS	
Points	
FGM	10 at Michigan, 1/27/24
FGA	
3-PT FGM	6, 2X, last at Michigan, 1/27/24
3-PT FGA	
FTM	7 at Indiana, 1/30/24
FTA	7, 2X, last at Indiana, 1/30/24
REB	
AST	
STL	
BLK	2, 3X, last vs. Ohio State, 2/2/24
MIN	

CAR	EER S	TATIST	ICS													
YEAR	G/GS	FG-A	PCT	3-PT	PCT	FT-A	PCT	REB	AVG	PF-F0	AST	TO	BLK	STL	PTS	AVG
Fresh.	34/0	61-146	.418	34-93	.366	15-16	.938	65	1.9	29-0	22	16	4	5	171	5.0
Soph.	33/7	115-285	.404	59-172	.343	51-59	.864	134	4.1	62-0	48	22	7	19	340	10.3
Junior	24/24	9 124-270	.459	66-173	.382	45-50	.900	159	6.6	51-0	60	34	6	19	359	15.0
TOTALS	91/31	300-701	.428	159-438	.363	111-125	.888	358	3.9	142-0	130	72	17	43	870	9.6



#24 PRYCE SANDFORT F•6-6•205•Fr. Waukee, Iowa Waukee Northwest High School

SEASON HI	GHS
Points	
FGM	3 vs. Northern Illinois, 12/29/23
FGA	7 vs. North Dakota, 11/7/23
3-PT FGM	3 vs. Northern Illinois, 12/29/23
3-PT FGA	4 vs. Northern Illinois, 12/29/23
FTM	3 vs. Northern Illinois, 12/29/23
FTA	3 vs. Northern Illinois, 12/29/23
REB	
AST	
STL	1, 4X, last at Indiana, 1/30/24
BLK	
MIN	17, 2X, last vs. Northern Illinois, 12/29/23

				Tot	al	3-Point	ers	Free t	Rebounds											
Opponent	Date	GS	MIN	FG-FGA	PCT	3FG-3FGA	PCT	FT-FTA	PCT	OFF	DEF	тот	AVG	PF	Α	то	BLK	STL	PTS	AVG
North Dakota	11/07/2023		17:15	1-7	.143	1-3	.333	0-0	.000	0	3	3	3.0	2	0	0	1	0	3	3.0
Alabama St.	11/10/2023		10:46	2-4	.500	1-3	.333	1-2	.500	0	2	2	2.5	2	2	0	0	0	6	4.5
at Creighton	11/14/2023		10:09	1-3	.333	0-2	.000	0-0	.000	0	1	1	2.0	0	1	0	0	1	2	3.7
Arkansas St.	11/17/2023		08:44	0-1	.000	0-1	.000	0-0	.000	0	0	0	1.5	1	0	0	0	0	0	2.8
vs Oklahoma	11/23/2023		15:22	2-5	.400	1-4	.250	0-0	.000	0	3	3	1.8	1	1	0	0	0	5	3.2
vs Seton Hall	11/24/2023		03:14	0-2	.000	0-1	.000	0-0	.000	0	0	0	1.5	0	0	0	0	0	0	2.7
North Florida	11/29/2023		10:40	1-2	.500	0-1	.000	0-1	.000	1	2	3	1.7	0	1	0	0	1	2	2.6
at Purdue	12/04/2023		06:03	2-3	.667	1-2	.500	0-0	.000	0	0	0	1.5	0	0	0	0	0	5	2.9
at Iowa St.	12/07/2023		08:40	1-4	.250	1-3	.333	0-0	.000	0	1	1	1.4	0	0	2	0	0	3	2.9
Michigan	12/10/2023		07:52	0-1	.000	0-0	.000	0-0	.000	0	1	1	1.4	0	1	0	1	0	0	2.6
vs Florida A&M	12/16/2023		13:21	1-6	.167	1-5	.200	0-0	.000	0	2	2	1.5	0	2	0	0	0	3	2.6
UMBC	12/20/2023		11:38	2-3	.667	1-2	.500	0-0	.000	0	0	0	1.3	1	0	0	0	0	5	2.8
NIU	12/29/2023		17:35	3-5	.600	3-4	.750	3-3	1.000	0	3	3	1.5	0	2	0	0	1	12	3.5
at Wisconsin	01/02/2024		06:26	0-2	.000	0-1	.000	0-0	.000	0	0	0	1.4	1	0	0	0	0	0	3.3
Rutgers	01/06/2024		12:47	1-2	.500	0-1	.000	0-0	.000	0	2	2	1.4	0	0	0	0	0	2	3.2
at Minnesota	01/15/2024		07:06	0-3	.000	0-0	.000	0-0	.000	1	0	1	1.4	0	0	0	0	0	0	3.0
Purdue	01/20/2024		01:45	1-1	1.000	1-1	1.000	0-0	.000	0	0	0	1.3	0	0	0	0	0	3	3.0
Maryland	01/24/2024		05:07	0-0	.000	0-0	.000	0-0	.000	0	0	0	1.2	0	0	0	0	0	0	2.8
at Indiana	01/30/2024		03:47	0-0	.000	0-0	.000	0-0	.000	0	0	0	1.2	0	0	0	0	1	0	2.7
Ohio St.	02/02/2024		04:44	0-0	.000	0-0	.000	0-0	.000	0	0	0	1.1	1	0	0	0	0	0	2.6
at Penn St.	02/08/2024		08:17	2-3	.667	1-2	.500	0-0	.000	1	1	2	1.1	2	1	0	0	0	5	2.7
Minnesota	02/11/2024		07:19	1-4	.250	1-2	.500	0-0	.000	0	2	2	1.2	0	0	0	0	0	3	2.7
Totals		0	198:37	21-61	.344	13-38	.342	4-6	.667	3	23	26	1.2	11	11	2	2	4	59	2.7

CAREER HIGHS	
Points	

Points	12 vs. Northern Illinois, 12/29/23
FGM	3 vs. Northern Illinois, 12/29/23
FGA	7 vs. North Dakota, 11/7/23
3-PT FGM	
3-PT FGA	4 vs. Northern Illinois, 12/29/23
FTM	
FTA	3 vs. Northern Illinois, 12/29/23
REB	3, 4X, last vs. Northern Illinois, 12/29/23
AST	2, 3X, last vs. Northern Illinois, 12/29/23
STL	
BLK	
MIN	17, 2X, last vs. Northern Illinois, 12/29/23

23 24	CARE	ER S1	ATIST	ics.													
23	YEAR	G/GS	FG-A	PCT	3-PT	PCT	FT-A	PCT	REB	AVG	PF-F0	AST	TO	BLK	STL	PTS	AVG
23	Fr.	22/0	21-61	.344	13-38	.342	4-6	.667	26	1.2	11-0	11	2	2	4	59	2.7



2023-24 IOWA .	MEN'S	BASKET	'BALL	\\ GAME	-BY-GA.	ME STA:	TISTIC	5		0	DW	AHOO.	PS
Team	Score	FG-A	РСТ	3-PT. FG	РСТ	FT-FTA	РСТ	REB	PF	AST	TO	STL	BLK
North Dakota	68	27-67	.403	4-25	.160	10-17	.588	38	19	9	19	5	3
at lowa	110	40-75	.533	12-24	.500	18-20	.900	44	18	23	7	12	2
Alabama State	67	23-65	.354	6-22	.273	15-20	.750	46	29	7	16	5	3
<u>at lowa</u>	98	33-72	.458	9-29	.310	23-35	.657	48	15	27	6	6	3
lowa	84	34-68	.500	6-14	.428	10-14	.714	30	18	20	7	7	6
at Creighton	92	32-62	.516	10-29	.344	18-24	.750	38	14	19	12	2	3
Arkansas State	74	28-68	.412	10-24	.417	8-17	.471	44	30	16	18	5	4
<u>at lowa</u>	88	27-58	.466	2-12	.467	32-46	.696	39	17	14	7	11	8
Oklahoma	79	31-64	.484	4-20	.200	13-15	.867	35	15	15	8	8	4
vs. Iowa	67	24-67	.358	4-23	.174	15-18	.833	44	15	10	14	4	4
Seton Hall	72	27-75	.360	8-27	.296	10-12	.833	38	18	14	6	8	1
vs. Iowa	85	31-55	.564	7-19	.368	16-19	.842	36	13	20	11	4	2
North Florida	78	30-66	.455	12-31	.387	6-9	.667	29	19	6	18	7	0
at lowa	103	36-61	.590	8-14	.571	23-26	.855	36	11	17	11	9	6
lowa	68	25-65	.385	6-18	.333	12-17	.706	35	16	17	8	5	3
at Purdue	87	34-65	.523	8-25	.320	11-16	.688	41	13	24	8	3	5
lowa	65	22-57	.386	8-26	.308	13-16	.813	33	21	14	19	9	3
at Iowa State	90	32-60	.533	8-17	.471	18-26	.692	36	13	19	12	12	6
Michigan	90	29-60	.483	9-24	.375	23-28	.821	41	16	17	13	5	6
at lowa	80	28-64	.438	5-20	.250	19-25	.760	32	17	16	10	9	3
Florida A&M	52	19-63	.302	5-15	.333	9-13	.692	33	19	9	15	9	2
vs. Iowa	88	34-63	.540	10-26	.385	10-20	.500	47	16	22	15	11	6
UMBC	81	32-69	.464	13-25	.520	4-9	.444	36	17	16	15	4	8
at lowa	103	42-84	.500	6-23	.261	13-16	.813	47	10	33	4	10	1
Northern Illinois	74	27-58	.466	11-18	.611	9-16	.563	35	13	11	21	7	7
at lowa	103	42-84	.500	8-25	.320	11-15	.733	42	14	23	7	15	9
lowa	72	27-62	.435	7-17	.412	11-16	.688	32	22	13	14	5	3
at Wisconsin	83	27-52	.519	4-16	.250	25-35	.714	38	15	15	13	9	3
Rutgers	77	28-71	.394	6-19	.316	15-19	.789	46	21	8	16	9	7
at lowa	86	29-63	.460	7-14	.500	21-24	.875	36	17	17	14	9	4
Nebraska	76	30-63	.476	4-26	.154	12-15	.800	34	14	14	8	5	1
at lowa	94	35-67	.522	15-35	.429	9-14	.643	36	13	30	6	5	0
lowa	86	35-65	.538	3-13	.231	13-16	.813	37	19	23	11	9	2
at Minnesota	77	28-58	.483	5-29	.172	16-24	.667	30	16	20	12	8	2
Purdue	84	30-67	.448	9-26	.346	15-21	.714	50	15	19	11	4	6
at lowa	70	27-59	.458	5-17	.294	11-16	.688	24	19	15	7	6	1
Maryland	69	24-51	.471	7-15	.467	14-20	.700	29	19	10	14	6	8
at lowa	67	24-57	.421	3-14	.214	16-18	.889	36	18	11	14	5	3
lowa	88	31-58	.534	8-16	.500	18-18	1.000	29	18	14	11	5	6
at Michigan	78	27-63	.429	9-26	.346	15-20	.750	32	14	18	18	4	5
lowa	68	23-65	.354	6-22	.273	16-19	.842	32	16	10	3	9	3
at Indiana	74	26-57	.456	8-22	.364	14-22	.636	45	17	18	11	3	8
Ohio State	77	27-59	.458	7-16	.438	16-21	.762	30	18	13	9	4	2
at lowa	79	29-53	.547	3-10	.300	18-22	.818	28	16	14	9	5	6
lowa	79	33-59	.559	4-15	.267	9-10	.900	28	22	15	18	9	1
at Penn State	89	26-50	.520	12-23	.522	25-31	.806	26	14	18	13	11	1
Minnesota	85	30-64	.469	12-26	.462	13-19	.684	35	22	21	10	7	4
mmcJotu	90		.477	5-15	.333	23-28	.821	39	11	14	7	7	6



SEASON BESTS

Player	Points	3-Pointers	Rebounds	Assists	Blocks	Steals
Dasonte Bowen	17, Arkansas St.	1, 4X, last vs. NIU	3, 2x, last Oklahoma	5, 3X, last vs. Mich.	1 vs. FAMU	3, Arkansas St.
Even Brauns	4, vs. Maryland		4, vs. FAMU	1, 2X, last Purdue	2, at Purdue	1, 2X, last vs. NIU
Jovone Cater			1, 2X, last vs. FAMU '23			1, vs. FAMU
Ladji Dembele	9, vs. FAMU	2, 2X, last at Creighton	6, at Minnesota.	2, 2X, last Penn State	2 vs. NIU	3, vs. FAMU
Josh Dix	21, at Minnesota	5, vs. Nebraska	4, vs. FAMU	7, vs. Purdue	2, 2X, last at Michigan	2, three times
Owen Freeman	22, vs. Nebraska		14, vs. Minnesota	4, vs. Minnesota	5, North Florida	4 vs. NIU
Brock Harding	10, 2X, last vs. UMBC	2, vs. Oklahoma	2, 3X, last vs. FAMU	12 vs. UMBC		4 vs. UMBC
Spencer Hutchison			1, 3X, last vs. NIU	1, North Dakota		
Carter Kingsbury	3, North Dakota	1, North Dakota	2, 2X, last vs. FAMU	1, vs. FAMU		
Ben Krikke	25, twice	2, vs. Nebraska	12 vs. UMBC	5, Seton Hall	4 vs. Michigan	4, Ark. St.
Luc Laketa	4, vs. FAMU			1, North Dakota		
Patrick McCaffery	22, Alabama St.	2, 4X, last vs. Minnesota	6, Seton Hall	4, at Wisconsin	2, Creighton	2, Creighton
Riley Mulvey						
Tony Perkins	25, at Wisconsin	2, 5X, last at Michigan	7, vs. Ohio State	15, vs. Nebraska	2, 3X, last vs. Minnesot	a 4, 3X, last vs. Rutgers
Payton Sandfort	26, 2X, last at Indiana	6, at Michigan	12, Alabama St.	6, vs. UMBC	2, 2X, last vs. Ohio State	e 3 vs. Minnesota
Pryce Sandfort	12 vs. NIU	3 vs. NIU	3, 4X, last vs. NIU	2, 2X, last vs. NIU	1, 2X, last vs. Mich.	1, 4X, last at Indiana

CAREER BESTS

Player	Points	3-Pointers	Rebounds	Assists	Blocks	Steals
Dasonte Bowen	17, Arkansas St.	2, EIU, '22	4, Wisconsin, '22	5, 3X, last Michigan	1, 2X, last FAMU '23	3, Arkansas St.
Even Brauns	19, Bethel '21		12, Illinois St. '23	3, Indiana St. '23	7, Murray St. '23	3, twice
Jovone Cater			1, 2X, last vs. FAMU '23			1, vs. FAMU
Ladji Dembele	9, vs. FAMU	2, 2X, last at Creighton	6, at Minnesota	2, Creighon	2 vs. NIU	3, vs. FAMU
Josh Dix	21, at Minnesota	5, vs. Nebraska	5, 2X, last Ark. St.	7, vs. Purdue	2 vs. NIU	2, twice
Owen Freeman	22, vs. Nebraska		14, vs. Minnesota	4, vs. Minnesota	5, North Florida	4 vs. NIU
Brock Harding	10, 2X, last vs. UMBC	2, vs. Oklahoma	2, 3X, last vs. FAMU	12 vs. UMBC		4 vs. UMBC
Spencer Hutchison			1, 3X, last vs. NIU	1, North Dakota		
Carter Kingsbury	4, NCAT '22	1, three times	2, four times	1, five times		1, Omaha '22
Ben Krikke	34, UIC'23	3, twice	15, Illinois St. '21	6, twice	5, S. Illinois '23	4, Ark. St.
Luc Laketa	4, vs. FAMU	1, four times	2, SEMO, '22	1, twice		1, twice
Patrick McCaffery	24, Wisconsin, '22	6, Nebraska, '23	13, EIU, '22	4, five times	2, six times	5, Purdue, '23
Riley Mulvey	8, W. Michigan, '21		5, Alabama St, '21	1, four times	3, N'western, '22	1, three times
Tony Perkins	32, Illinois, '23	4, Michigan State	12, Illinois, '22	15, vs. Nebraska	2, 7X, last vs. MINN	5, N'Western, '22
Payton Sandfort	26, 3X, last at Indiana	6, 2X, last at Michigan	12, Alabama St.	6 vs. UMBC	2, 3X, last vs. Ohio Sta	te 3 vs. Minnesota
Pryce Sandfort	12 vs. NIU	3 vs. NIU	3, 4X, last vs. NIU	2, 2X, last vs. NIU	1, 2X, last vs. Mich.	1, 4X, last at Ind

THE LAST TIME A PLAYER...

Had 30 or more points Iowa -- 32, Tony Perkins vs. Illinois, 2/4/23 Opponent -- 30, Zach Edey, Purdue, 1/20/24

Made at least 90% of his FGA (10 att.) lowa -- .923 (12-of-13), Filip Rebraca vs. SEMO, 12/17/22 Opponent -- .900 (9-of-10), Zach Edey, at Purdue, 12/4/23

Made 100% of his FTA (10 att.) **Iowa -- 1.000 (11-of-11), Tony Perkins vs. Maryland, 1/24/24** Opponent -- 1.000 (12-of-12), Bonzie Colson, Notre Dame, 11/29/16

Had 15 or more rebounds Iowa -- 20, Kris Murray vs. Georgia Tech, 11/29/22 Opponent -- 18, 2X, last Zach Ededy, Purdue, 1/20/24

Had 10 or more assists Iowa -- 15, Tony Perkins vs. Nebraska, 1/12/24 Opponent -- 13, Paul Mulcahy, Rutgers, 1/29/23

Had 5 or more blocks Iowa -- 5, Owen Freeman vs. North Florida, 11/29/23 Opponent -- 5, Julian Reese, Maryland, 1/24/24

Had 5 or more steals lowa -- 5, Patrick McCaffery at Purdue, 2/9/23 Opponent -- 5, Chris McNeal, Cincinnati, 12/21/19

THE LAST TIME A TEAM ...

Scored 100 or more points Iowa -- 103 vs. Northern Illinois, 12/29/23 Opponent -- 106 by Michigan State, 2/25/23

Scored 40 or fewer points Iowa -- 40 at Wisconsin, 3/3/10 Opponent -- 39 by UNC Wilmington, 11/8/13

Won an overtime game Iowa -- 112-106 (OT) vs. Michigan State, 2/25/23 Opponent -- 78-75 (OT) by Wisconsin, 12/11/22

Made at least 60% of its FGA (20 att.) Iowa -- .600 (33-of-55) vs. Maryland, 1/15/23 Opponent -- .600 (36-of-60), Eastern Illinois, 12/21/22

Made at least 50% of its 3-pt. FGA (8 att.) Iowa -- .500 (8-of-16) at Michigan, 1/27/24 Opponent -- .522 (12-of-23)) at Penn State, 2/8/24

Made at least 90% of its FTA (10 att.) Iowa -- 1.000 (18-of-18) at Michigan, 1/27/24 Opponent -- .917 (11-of-12) by Purdue, 2/9/23



2023-24 INDIVIDUAL SUPERLATIVES

CATEGORY Points Scored Total Field Goals **Total FG Attempted** Highest FG% (5 made) Highest FG% (10 made) 3-Point Field Goals 3-Point FG% (min. 3 made) Free Throws Free Throws Attempted Free Throw % (min. 5 made) Offensive Rebounds **Defensive Rebounds** Total Rebounds Assists Turnovers Blocked Shots Steals Minutes Played (including OT)

IOWA

26, Payton Sandfort, 2X, last at Indiana, 1/30/24 11, 3X, Ben Krikke twice / Owen Freeman vs. Nebraska, 1/12/24 19, Tony Perkins vs. Purdue, 1/20/24 .875 (7-of-8), Owen Freeman vs. North Dakota, 11/7/23 .846 (11-of-13), Owen Freeman vs. Nebraska, 1/12/24 6, Payton Sandfort (6-of-8) at Michigan, 1/27/24 .750, 2X, Pr. Sandfort (3-of-4) vs. NIU / Pa. Sandfort (6-of-8) at MI 11, 2X, Krikke vs. North Florida / Perkins vs. Maryland 13, Tony Perkins vs. Minnesota, 2/11/24 1.000, 7X, last Patrick McCaffery vs. Minnesota, 2/11/24 8, Payton Sandfort vs. North Florida, 11/29/23 11, Owen Freeman at Wisconsin, 1/2/24 14, Owen Freeman vs. Minnesota, 2/11/24 15, Tony Perkins vs. Nebraska, 1/12/24 5, Tony Perkins at Penn State, 2/8/24 5, Owen Freeman vs. North Florida, 11/29/23 4, 6X, last Tony Perkins vs. Rutgers, 1/6/24 38:35, Ben Krikke at Penn State, 2/8/24

OPPONENT

30, 2X, last Zach Edey vs. Purdue, 1/20/24 10, 2X, last Zach Edey vs. Purdue, 1/20/24 22, TJ Madlock vs. Alabama State, 11/10/23 .900 (9-of-10), Zach Edey at Purdue, 12/4/23 .666 (10-of-15), Zach Edey vs. Purdue, 1/20/24 6, David Coit (6-of-7) vs. NIU, 12/29/23 1.000 (3-of-3), Keshon Gilbert at Iowa State, 12/7/23 12, Dawson Garcia at Minnesota, 1/15/24 15, 2X, last Zach Edey vs. Purdue, 1/20/24 1.000 (7-of-7), CJ Hines vs. Alabama State, 11/10/23 9, Zach Edey at Purdue, 12/4/23 11, Steven Crowl at Wisconsin, 1/2/24 18, Zach Edey vs. Purdue, 1/20/24 9, 3X, last Braden Smith vs. Purdue, 1/20/24 5, 8X, last Ace Baldwin Jr. at Penn State, 2/8/24 5, Oliver Nkamhoua at Michigan, 1/27/24 4, 4X, last Ace Baldwin Jr. at Penn State, 2/8/24 40:00, Cam Christie vs. Minnesota, 2/11/24

TEAM SUPERLATIVES

IOWA HIGH

110 vs. North Dakota, 11/7/23 56 (1st) vs. North Dakota, 11/7/23 --

42, 2X, last vs. NIU, 12/29/23 84, 2X, last vs. NIU, 12/29/23 .590 (36-of-61) vs. North Florida, 11/29/23 15 vs. Nebraska, 1/12/24 35 vs. Nebraska, 1/12/24 .571 (8-of-14) vs. North Florida, 11/29/23 32 vs. Arkansas State, 11/17/23 46 vs. Arkansas State, 11/17/23 1.000, (18-of-18) at Michigan, 1/27/24 19 vs. Alabama State, 11/10/23 39 vs. Florida A&M, 12/16/23 48 vs. Alabama State, 11/10/23 22, 2X, last at Penn State, 2/8/24 1, 2X, last vs. Maryland, 1/24/24 33 vs. UMBC, 12/20/23 19 at Iowa State, 12/7/23 9 vs. NIU, 12/29/23 15 vs. NIU, 12/29/23

65 at Iowa State, 12/7/23 24, 2X, last at Purdue, 12/4/23 22 at Iowa State, 12/7/23 53 vs. Minnesota, 2/2/24 .354 (23-of-65) at Indiana, 1/30/24 2 vs. Arkansas State, 11/17/23 10 vs. Minnesota, 2/2/24 .167 vs, Arkansas State, 11/17/23 9, 2X, last at Penn State, 2/8/24 10 at Penn State, 2/8/24 .500 (10-of-20) vs. Florida A&M, 12/16/23 3 vs. Seton Hall, 11/24/23 19, 2X, last at Penn State, 2/8/24 28, 2X, last at Penn State, 2/8/24 10 vs. UMBC, 12/20/23 1, 2X, last vs. Maryland, 1/24/24 10, 2X, last at Indiana, 1/30/24 3 at Indiana, 1/30/24 0 vs. Nebraska, 1/12/24 4, 2X, last vs. Seton Hall, 11/24/23

IOWA LOW

CATEGORY Points Points/Half Points/OT **Field Goals** Field Goal Att. Field Goal % **3-Point Field Goals** 3-Point FG Att. 3-Point FG % **Free Throws Made** Free Throw Att. Free Throw % **Offensive Rebounds Defensive Rebounds Total Rebounds** Fouls DQs Assists Turnovers **Blocked Shots** Steals

OPPONENT HIGH

92 vs. Creighton, 11/14/23 51 vs. Minnesota, 2/11/23

34 at Purdue, 12/4/23 75 vs. Seton Hall, 11/24/23 .533 (32-of-60) at Iowa State, 12/7/23 13 vs. UMBC, 12/20/23 31 vs. North Florida, 11/29/23 .611 (11-of-18) vs. NIU, 12/29/23 25, 2X, Iast at Penn State, 2/8/24 35 at Wisconsin, 1/2/24 .867, (13-of-15) vs. Oklahoma, 11/23/23 19 vs. Purdue, 1/20/24 32 at Indiana, 1/30/24 50 vs. Purdue, 1/20/24 30 vs. Arkansas State, 11/17/23

> 24 at Purdue, 12/4/23 21 vs. NIU, 12/29/23 8, 3X, last at Indiana, 1/30/24 12 at Iowa State, 12/7/23

OPPONENT LOW

52 vs. Florida A&M, 12/16/23 20 (1st) vs. Florida A&M, 12/16/23

19 vs. Florida A&M, 12/16/23 50 at Penn State, 2/8/24 .302 (19-of-63) vs. Florida A&M, 12/16/23 4, 4X, last vs. Nebraska, 1/12/24 15 vs. Florida A&M, 12/16/23 .154 vs. Nebraska, 1/12/24 4 vs. UMBC, 12/20/23 9, 2X, last vs. UMBC, 12/20/23 .444 (4-of-9) vs. UMBC, 12/20/23 4 vs. NIU, 12/29/23 17 vs. Minnesota, 2/2/24 29, 2X, last vs. Maryland, 1/24/24 13, 3X, last vs. NIU, 12/29/23

> 6 vs. North Florida, 11/29/23 6 vs. Seton Hall, 11/24/23 1, 3X, last at Penn State, 2/8/24 2 vs. Creighton, 11/14/23

lowa

2023-24 INDIVIDUAL LEADERS GAME-BY-GAME

OPPONENT	SCORE	W/L	POINTS	REBOUNDS	ASSISTS	STEALS	BLOCKS
North Dakota (11/7)	110-68	W	Payton Sandfort, 21	Payton Sandfort, 9	Brock Harding, 7	4 players, 2	McCaffery/Pryce Sandfort, 2
Alabama State (11/10)	98-67	W	Patrick McCaffery, 22	Payton Sandfort, 12	Brock Harding, 7	Perkins/Harding, 2	3 players, 1
at Creighton (11/14)	92-84	L	Ben Krikke, 24	Payton Sandfort/T. Perkins, 6	Dasonte Bowen, 4	Tony Perkins, 3	Owen Freeman, 3
Arkansas State (11/17)	88-74	W	Ben Krikke, 25	Ben Krikke, 9	Payton Sandfort, 4	Ben Krikke, 4	Ben Krikke, 3
vs. Oklahoma (11/23)	79-67	L	Owen Freeman, 13	Sandfort/Freeman, 7	Perkins/Harding, 2	4 players, 1	Owen Freeman, 3
vs. Seton Hall (11/24)	85-72	W	Payton Sandfort, 22	Payton Sandfort, 9	Ben Krikke, 5	4 players, 1	Perkins/Freeman, 1
North Florida (11/29)	103-78	W	Perkins/ Krikke, 21	Payton Sandfort, 8	Dasonte Bowen, 3	Owen Freeman, 3	Owen Freeman, 5
at Purdue (12/4)	87-68	L	Ben Krikke, 16	Ben Krikke, 7	Bowen/Pa. Sandfort, 4	Owen Freeman, 2	Even Brauns, 2
at Iowa State (12/7)	90-65	L	Payton Sandfort, 14	Owen Freeman, 8	Dasonte Bowen, 4	Pa. Sandfort/Harding, 2	Owen Freeman, 3
Michigan (12/10)	90-80	L	Ben Krikke, 24	Ben Krikke, 8	Dasonte Bowen, 5	Tony Perkins, 4	3 players, 1
vs. Florida A&M (12/16)	88-52	W	Owen Freeman, 14	Owen Freeman, 11	Tony Perkins, 7	Ladji Dembele, 3	6 players, 1
UMBC (12/20)	103-81	W	Tony Perkins, 23	Ben Krikke, 12	Brock Harding, 12	Harding/Perkins, 4	Owen Freeman, 1
Northern Illinois (12/29)	103-74	W	Ben Krikke, 20	Owen Freeman, 9	Tony Perkins, 8	Tony Perkins, 4	Owen Freeman, 3
at Wisconsin (1/2)	83-72	L	Tony Perkins, 25	Owen Freeman, 13	Patrick McCaffery, 4	Tony Perkins, 3	Owen Freeman, 3
Rutgers (1/6)	86-77	W	Payton Sandfort, 24	Ben Krikke, 10	Josh Dix, 4	Tony Perkins, 4	Owen Freeman, 2
Nebraska (1/12)	94-76	W	Owen Freeman, 22	Freeman/ Pa. Sandfort, 10	Tony Perkins, 15	Josh Dix, 2	
at Minnesota (1/15)	86-77	W	Ben Krikke, 25	Owen Freeman, 8	3 players, 5	Dix/Dembele, 2	Perkins/Dembele, 1
Purdue (1/20)	84-70	L	Tony Perkins, 24	Payton Sandfort, 7	Josh DIx, 7	Josh Dix, 2	Tony Perkins, 1
Maryland (1/24)	69-67	L	Tony Perkins, 20	Owen Freeman, 9	4 players, 2	Tony Perkins, 3	Payton Sandfort, 2
at Michigan (1/27)	88-78	W	Payton Sandfort, 26	Owen Freeman, 9	Tony Perkins, 5	Tony Perkins, 3	Owen Freeman, 3
at Indiana (1/30)	74-68	L	Payton Sandfort, 26	Payton Sandfort, 8	Tony Perkins, 3	Tony Perkins, 3	Tony Perkins, 2
Ohio State (2/2)	79-77	W	Tony Perkins, 20	Tony Perkins, 7	Tony Perkins, 4	Payton Sandfort, 2	Payton Sandfort, 2
at Penn State (2/8)	89-79	L	Ben Krikke, 22	Krikke/Freeman, 5	Tony Perkins, 8	Freeman/Harding, 2	Josh Dix, 1
Minnesota (2/11)	90-85	W	Pa. Sandfort/McCaffery, 21	Freeman, 14	3 players, 4	Perkins/Pa. Sandfort, 2	Freeman, 4



	FIR	ST HALF	SCORE	SEC	OND HA	LF SCORE	FI	NAL SCO	DRE	LAR	GEST	TIMES	LEAD	TIME LED
OPPONENT	UI	OPP	MARGIN	UI	OPP	MARGIN	UI	OPP	MARGIN	LEAD	DEFICIT	TIED	CHANGES	MIN. (40 MAX)
North Dakota (11/7)	56	32	+24	54	36	+18	110	68	+42	44				39:12
Alabama State (11/10)	49	37	+12	49	30	+19	98	67	+31	31	1	2	2	39:17
at Creighton (11/14)	43	43	0	41	49	-8	84	92	-8	7	17	8	14	12:12
Arkansas State (11/17)	49	39	+10	39	35	+4	88	74	+14	16		1		39:22
vs. Oklahoma (11/23)	24	36	-12	43	43	0	67	79	-12	0	22	1		
vs. Seton Hall (11/24)	44	33	+11	41	39	+2	85	72	+13	18	2	1	1	37:43
North Florida (11/29)	47	43	+4	56	35	+21	103	78	+25	25	5	1	9	36:04
at Purdue (12/4)	24	45	-21	44	42	+2	68	87	-19	0	35	1		
at Iowa State (12/7)	29	47	-18	36	43	-7	65	90	-25	1	32		2	0:35
Michigan (12/10)	33	35	-2	47	55	-8	80	90	-10	5	20	10	9	5:55
vs. Florida A&M (12/16)	43	20	+23	45	32	+13	88	52	+36	43				39:44
UMBC (12/20)	50	36	+14	53	45	+8	103	81	+22	28	5	7	7	28:16
Northern Illinois (12/29)	54	48	+6	49	26	+23	103	74	+29	37	5	4	5	35:35
at Wisconsin (1/2)	32	32	0	40	51	-11	72	83	-11	7	13	7	5	15:48
Rutgers (1/6)	41	34	+7	45	43	+2	86	77	+9	18	1	1	2	37:43
Nebraska (1/12)	41	36	+5	53	40	+13	94	76	+18	21	1	3	4	36:24
at Minnesota (1/15)	39	32	+7	47	45	+2	86	77	+9	12	11	2	2	31:13
Purdue (1/20)	34	47	-13	36	37	-1	70	84	-14	4	19	2	3	7:22
Maryland (1/24)	34	28	+6	33	41	-8	67	69	-2	10	3	5	8	33:36
at Michigan (1/27)	42	44	-2	46	34	+12	88	78	+10	13	9	5	11	25:06
at Indiana (1/30)	28	39	-11	40	35	+5	68	74	-6	3	17	7	6	2:05
Ohio State (2/2)	36	38	-2	43	39	4	79	77	+2	5	4	15	10	19:50
at Penn State (2/8)	34	42	-8	45	47	-2	79	89	-10	7	11	7	6	8:28
Minnesota (2/11)	39	51	-13	52	34	+18	90	85	+5	8	20	2	2	5:47
TOTALS	945	917	+28	1077	956	+121	2021	1873	+148	44	35	15	14	39:44
AVG/GM - OVERALL	39.4	38.2	+2.0	44.9	39.8	+5.1	84.2	78.0	+6.2					
CONFERENCE TOTALS	457	503	-46	571	543	+28	1027	1046	-19	21	35	15	11	37:43
AVG/GM - CONFERENCE	35.2	38.7	-3.5	43.9	41.8	+2.1	79.0	80.5	-1.5					



2023-24 SPECIALITY SCORING STATS

		PAINT		0	FF TURN	OVERS		2ND CH	ANCE		FAST BR	EAK		BENCH	
OPPONENT	UI	OPP	MARGIN	UI	OPP	MARGIN	UI	OPP	MARGIN	UI	OPP	MARGIN	UI	OPP	MARGIN
North Dakota (11/7)	50	44	+6	31	6	+25	12	10	+2	27	3	+24	38	20	+18
Alabama State (11/10)	48	26	+22	20	5	+15	19	9	+10	27	11	+16	32	26	+6
at Creighton (11/14)	24	42	-18	13	7	+6	11	9	+2	5	19	-14	18	32	-14
Arkansas State (11/17)	44	34	+10	17	4	+13	13	10	+3	21	8	+13	18	23	-5
vs. Oklahoma (11/23)	34	46	-12	13	20	-7	13	8	+5	5	15	-10	29	19	+10
vs. Seton Hall (11/24)	40	38	+2	8	14	-6	2	17	-15	14	7	+7	17	10	+7
North Florida (11/29)	46	34	+12	28	15	+13	10	6	+4	20	7	+13	26	34	-8
at Purdue (12/4)	34	50	-16	11	15	-4	15	17	-2	10	3	+7	20	21	-1
at Iowa State (12/7)	18	46	-18	9	25	-16	11	17	-6	13	10	+3	32	11	+21
Michigan (12/10)	36	36	0	13	18	-5	10	9	+1	14	14	0	12	21	-9
vs. Florida A&M (12/16)	42	18	+24	10	13	-3	14	4	+10	13	5	+8	38	24	+14
UMBC (12/20)	66	34	+28	23	7	+14	20	21	-1	28	6	+22	25	24	+1
Northern Illinois (12/29)	56	30	+26	18	6	+12	11	5	+6	38	13	+25	36	14	+22
at Wisconsin (1/2)	36	42	-6	14	24	-10	10	15	-5	13	15	-2	9	15	-6
Rutgers (1/6)	38	36	+2	16	18	-2	13	14	-1	11	13	-2	6	32	-26
Nebraska (1/12)	32	46	-14	8	7	+1	12	10	+2	16	6	+10	18	34	-16
at Minnesota (1/15)	56	38	+18	16	15	+1	15	12	+3	14	13	+1	6	12	-6
Purdue (1/20)	34	36	-2	11	9	+2	6	18	-12	7	0	+7	5	12	-7
Maryland (1/24)	40	34	+6	11	10	+1	15	10	+5	6	7	-1	10	6	+4
at Michigan (1/27)	34	26	+8	15	9	+6	10	10	0	9	4	+5	9	16	-7
at Indiana (1/30)	24	32	-8	12	5	+7	4	15	-11	19	4	+15	4	20	-16
Ohio State (2/2)	38	40	-2	8	6	+2	10	11	-1	17	0	+17	14	14	0
at Penn State (2/8)	46	26	+20	15	14	+1	13	14	-1	10	3	+7	20	21	-1
Minnesota (2/11)	44	28	+16	17	13	+4	18	10	+8	16	12	+4	24	28	-4
TOTALS	960	862	+98	377	285	+92	305	281	+24	373	198	+175	466	489	-23
AVG/GAME - OVERALL	40.0	35.9	+4.1	15.4	11.9	+3.5	12.7	11.7	+1.0	15.5	8.3	+7.2	19.4	20.4	-1.0
	92 7.8	470 36.2	+22 +1.6	167 12.8	163 12.5	+4 +0.3	160 12.3	165 12.5	-5 -0.2	162 12.5	94 7.2	+68 +5.3	157 12.1	252 19.4	-95 -7.3



2023-24 MISCELLANEOUS STATS

STARTING LINEUP

	LUI				
(W-L)	1	2	3	4	5
(5-4)	Josh Dix	Tony Perkins	Payton Sandfort	Ben Krikke	Owen Freeman
(5-3)	Dasonte Bowen	Tony Perkins	Patrick McCaffery	Payton Sandfort	Ben Krikke
(4-2)	Tony Perkins	Patrick McCaffery	Payton Sandfort	Ben Krikke	Owen Freeman
(0-1)	Josh Dix	Tony Perkins	Patrick McCaffery	Payton Sandfort	Ben Krikke
LEADS & DEFIG	CITS				
lowa's Biggest H	Halftime Lead	24 (56-32	?) vs. North Dakota, ²	11/7/23	
lowa's Biggest I	Halftime Lead Blown	6 (34-28)	vs. Maryland, 1/24/	24	
lowa's Biggest H	Halftime Deficit	21 (45-24	3		
lowa's Biggest I	Halftime Deficit Erased	13 (51-38			
lowa's Biggest (Overall Lead	44 (110-6	66) vs. North Dakota,	11/7/23	

lowa's Biggest Win Total lowa's Biggest Loss Total lowa's Biggest Lead Blown Iowa's Biggest Overall Deficit lowa's Biggest Deficit Overcome

JUMP BALLS CONTROLLED (INCLUDES OT) **Tony Perkins** 10 lowa 14 **Opponents** HOW IOWA SCORED FIRST POINTS Jump Shot 10 Lay-in/Lay-up 6 3-Pointer 4 **Free Throw** 2 Dunk 2 Alley-Oop -Follow

WHO SCORED IOWA'S FIRST POINTS 8 Payton Sandfort 5 4

42 (110-68) vs. North Dakota, 11/7/23

25 (90-65) at Iowa State, 12/7/23

10 (24-14) vs. Maryland, 11/24/24

20 (62-42) vs. Minnesota, 2/11/24

35 (69-34) vs. Purdue, 12/4/23

4
3
3
1
-
2
7
10
10

3

6 Players

FIRST PLAYER OFF THE BENCH . ا ... ا ..

10

10

6

5

5

4

1

(sometimes multiple player
Josh Dix
Dasonte Bowen
Ladji Dembele
Owen Freeman
Dasonte Bowen
Patrick McCaffery
Even Brauns

MISCELLEANOUS STATS

NO PLAYER	DUNKS	FT-FTA (LAST 5:00/0T)
0 - Brauns	3	
2 - Harding	-	2-of-3 (.666)
4 - Dix	3	
5 - Bowen	-	6-of-7 (.857)
10 - Cater	-	
11 - Perkins	9	28-of-36 (.778)
13 - Dembele	2	2-of-2 (1.00)
14 - Kingsbury	-	
20 - Payton Sandfort	1	6-of-8 (.750)
22 - McCaffery	8	7-of-9 (.778)
23 - Krikke	2	8-of-10 (.800)
24 - Pryce Sandfort	-	4-of-5 (.800)
25 - Laketa	-	1-of-4 (.250)
32 - Freeman	32	9-of-13 (.692)
44 - Mulvey	-	

Brock Harding Pryce Sandfort

Player

Ben Krikke

Tony Perkins

Patrick McCaffery

Payton Sandfort

Owen Freeman

Dasonte Bowen

Even Brauns

Josh Dix

20-POINT SCORING GAMES

DOUBLE FIGURE SCORING GAMES

9 21 22

---1 1

19-20	20-21	21-22	22-23	23-24	Career	
	2	7	15	7	31	
		1	5	8	14	
		1	6	6	13	
			5	2	7	
				1	1	
	 	2 	2 7 1 1	2 7 15 1 5 1 6	2 7 15 7 1 5 8 1 6 6	1 5 8 14 1 6 6 13

DOUBLE-FIGURE REBOUNDING GAMES

Player	19-20	20-21	21-22	22-23	23-24	Career
Even Brauns				5		5
Ben Krikke		1		2	2	5
Owen Freeman					4	4
Payton Sandfort					3	3
Tony Perkins			1	1		2
Patrick McCaffery				1		1

DOUBLE-DOUBLES

Player	19-20	20-21	21-22	22-23	23-24	Career	
Ben Krikke		1		2	2	5	
Owen Freeman					4	4	
Even Brauns				4		4	
Tony Perkins			1	1	1	3	
Payton Sandfort					3	3	
Patrick McCaffery				1		1	
Brock Harding					1	1	
4+ 3-POINTER G	AMES						
Player	19-20	20-21	21-22	22-23	23-24	Career	
Payton Sandfort			2	4	8	14	
Patrick McCaffery			1	1		2	
Tony Perkins				1		1	

1

1

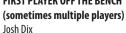
5+ ASSIST GAMES

Josh Dix

Player	19-20	20-21	21-22	22-23	23-24	Career	
Tony Perkins			4	7	8	19	
Ben Krikke			2	5		7	
Josh Dix				2	2	4	
Dasonte Bowen					3	3	
Brock Harding					3	3	
Payton Sandfort				1	2	3	

3+ STEAL GAMES

Player	19-20	20-21	21-22	22-23	23-24	Career
Tony Perkins			3	5	10	18
Patrick McCaffery			1	2		3
Even Brauns			1	1		2
Ben Krikke			1		1	2
Owen Freeman					1	2
Payton Sandfort					1	1
Dasonte Bowen					1	1
Ladji Dembele					1	1
Brock Harding					1	1
3+ BLOCK GAME	c					
Player	19-20	20-21	21-22	22-23	23-24	Career
Owen Freeman					8	8
Even Brauns			2	4		6
Ben Krikke		2	1	2	1	6
Riley Mulvey			1			1



OT WE HUNDL

99

52

50

38

13

12

6

5

2

1

19-20 20-21 21-22 22-23 23-24 Career

10 20 22

21

6

6

30 17

11 11

14 18

10

1 4

13

5 1

2

1



IOWA'S 2023-24 RECORD WHEN...

When playing at home:	10-3	When leading at the half:	11-1	When wearing Whi	te:	7-1
When playing on the road:	2-6	When trailing at the half:	3-7	When wearing Blac		2-6
When playing on a neutral court:	2-1	When tied at the half:	0-2	When wearing Gold		3-3
men playing on a neutral court		inten ded de the han.	0 2	When wearing Gray		2-0
				when wearing dray	,.	20
When lowa scores 100 points or more:		4-0	lowa field goal percenta	age at home.	423-of-863	.490
When Iowa scores 90-99 points:		3-0	lowa field goal percenta		319-of-694	.459
		6-2				
When Iowa scores 80-89 points:			lowa 3-point percentag		88-of-252	.349
When Iowa scores 70-79 points:		1-3	lowa 3-point percentag		69-of-209	.330
When lowa scores under 70 points:		0-5	lowa free throw percen		237-of-305	.777
			lowa free throw percen	tage on road:	163-of-207	.787
When opponent scores 100 points or more:		0-0				
When opponent scores 90-99 points:		0-3	On Sunday:	1-1		
When opponent scores 80-89 points:		2-4	On Monday:	1-1		
When opponent scores 70-79 points:		9-2	On Tuesday:	1-3		
When opponent scores 60-69 points:		2-1	On Wednesday:	2-1		
When opponent scores fewer than 60 points:		1-0	On Thursday:	0-2		
			On Friday:	5-1		
When lowa shoots at least 50% from the field:		10-2	On Saturday:	4-1		
When Iowa shoots less than 50% from the field:		4-8				
When opponent shoots at least 50% from the field	ld:	0-5	On BTN:	7-6		
When opponent shoots less than 50% from the f		13-6	On CBS:	0-0		
When Iowa has higher FG% than opponent:	iciu.	13-2	On ESPN:	0-0		
When opponent has higher FG%:		0-8	On ESPN2:	0-0		
When FG% is equal:		0-0	On ESPNU:	0-0		
Wilell FG% is equal.		0-0	On B1G+:	3-0		
			On Peacock	1-0		
			On FS1	3-3		
		44.5	On CBS SN:	0-0		
When lowa outrebounds opponent:		11-3	On NBC SN:	0-0		
When opponent has more rebounds:		5-7	On FOX:	0-0		
When rebounds are equal:		0-0	On TruTV:	0-0		
			On TNT:	0-0		
When lowa shoots at least 80% from the line:		9-5				
When lowa shoots less than 80% from the line:		5-5				
When opponent shoots at least 80% from the lin	e:	2-3				
When opponent shoots less than 80% from the l	ine:	12-7				
When Iowa shoots more free throws than oppon	ent:	10-2				
When opponent shoots more free throws:		4-8				
When free throws attempts are equal:		0-0				
When lowa has higher FT% than opponent:		11-5				
When opponent has higher FT%:		3-5				
When FT% is equal:		0-0				
When lowa shoots at least 50% from 3-point ran	ae:		4-0			
When Iowa shoots less than 50% from 3-point ra			10-10			
When opponent shoots at least 50% from 3-point			2-1			
When opponent shoots less than 50% from 3-po			12-9			
When Iowa has a higher 3-point FG% than oppo			9-1			
When opponent has a higher 3-point FG%:	incinc.		5-9			
When 3-point FG% is equal:			0-0			
men 5 point 1070 is equal.			00			
When lowa has more assists than opponent:			11-0			
When opponent has more assists:			3-10			
When assists are equal:			0-0			
when assists are equal:			0-0			
When lows has four turn over them any second			10.2			
When Iowa has fewer turnovers than opponent:			10-3			
When opponent has fewer turnovers:			3-5			
When turnovers are equal:			1-2			
When lowa has more steals than opponent:			10-5			
When opponent has more steals:			1-5			
When steals are equal:			3-0			

Loura

UNDER HEAD COACH FRAN McCAFFERY... IOWA'S RECORD WHEN...

When playing at home:	186-53	When leading at the half:	225-46	When wearing W	hite:	162-46
When playing on the road:	55-92	When trailing at the half:	40-132	When wearing Bl	ack:	66-109
When playing on a neutral court:	34-39	When tied at the half:	9-7	When wearing Go	old:	40-21
				When wearing G	ay:	7-9
When have a second 100 m sints and and		26.0	I Cold and a success		6 704 14 220	467
When Iowa scores 100 points or more:		26-0	lowa field goal percenta		6,704-14,339	.467
When Iowa scores 90-99 points:		50-8	lowa field goal percenta		5,678-12,987	.437
When Iowa scores 80-89 points:		86-23	lowa 3-point percentage		1,795-4,902	.366
When Iowa scores 70-79 points:		80-59	lowa 3-point percentage		1,481-4,351	.340
When lowa scores under 70 points:		33-96	lowa free throw percent		4,124-5,667	.728
			lowa free throw percent	age on road:	2,991-4,057	.737
When opponent scores 100 points or more:		1-7				
When opponent scores 90-99 points:		3-31	On Sunday:	51-31		
When opponent scores 80-89 points:		20-56	On Monday:	19-10		
When opponent scores 70-79 points:		85-58	On Tuesday:	39-27		
When opponent scores 60-69 points:		87-31	On Wednesday:	25-25		
When opponent scores fewer than 60 points:		79-3	On Thursday:	41-46		
			On Friday:	40-17		
When lowa shoots at least 50% from the field		109-17	On Saturday:	55-29		
When lowa shoots less than 50% from the fie	ld:	167-168				
When opponent shoots at least 50% from the	field:	16-79	On BTN:	116-92		
When opponent shoots less than 50% from the	ne field:	117-106	On CBS:	6-6		
When Iowa has higher FG% than opponent:		108-31	On ESPN:	16-21		
When opponent has higher FG%:		41-152	On ESPN2:	25-19		
When FG% is equal:		2-2	On ESPNU:	18-10		
·			On FS1	25-17		
			On FOX:	5-2		
When lowa outrebounds opponent:		204-69	On CBS SN:	2-4		
When opponent has more rebounds:		65-107	ON NBC SN:	2-1		
When rebounds are equal:		7-10	On truTV:	1-1		
·····			On TNT:	0-1		
			On Peacock:	1-0		
When Iowa shoots at least 80% from the line		79-42	Most Points, First Half: 68			
When Iowa shoots less than 80% from the lin		196-142	Fewest Points, First Half			
When opponent shoots at least 80% from the		60-45	Most Points Allowed, First			
When opponent shoots less than 80% from the		217-140	Fewest Points Allowed, F			
When lowa shoots more free throws than opp	onent:	223-78	Most Points, Second Hal			
When opponent shoots more free throws:		39-101	Fewest Points, Second H		,	
When free throws attempts are equal:		12-5	Most Points Allowed, Se			
When lowa has higher FT% than opponent:		180-79		Second Half: 16 vs. UNI, '		
When opponent has higher FT%:		92-104	Largest Halftime Advant		e Bluff, '13	
When FT% is equal:		3-3	Largest Halftime Deficit	: 31 vs. Purdue, '18		
When Iowa shoots at least 50% from 3-point	rango.		42-10			
When Iowa shoots less than 50% from 3-point When Iowa shoots less than 50% from 3-point			42-10 232-177			
		4				
When opponent shoots at least 50% from 3-p			10-33			
When opponent shoots less than 50% from 3			266-153			
When Iowa has a higher 3-point FG% than op When opponent has a higher 3-point FG%:	ponent.		196-54			
			72-133			
When 3-point FG% is equal:			1-2			
When lowa has more assists than opponent:			204-45			
When opponent has more assists:			58-125			
When assists are equal:			13-15			
When lowa has fewer turnovers than oppone	nt·		183-70			
When opponent has fewer turnovers:			74-97			
When turnovers are equal:			19-19			
When Iowa has more steals than opponent:			167-63			
When opponent has more steals:			80-104			
When steals are equal:			28-18			
when stears are equal.			20 10			



IOWA SUPERLATIVES UNDER McCAFFERY

TEAM

- Most Points Scored
- 116 -- Savannah State (11/13/16) 112 -- North Carolina A&T (11/11/22) 112 -- Michigan State (2/25/23) 2.
- 112 -- Northwestern (3/10/22) 111 -- SIU Edwardsville (11/26/10) 110 -- North Dakota (11/7/23) 6.
- 110 -- Maryland (2/10/22) 110 -- Savannah State (12/22/18)

- **Fewest Points Allowed** 1. 36 -- Howard (11/15/12) 2. 39 -- UNC Wilmington (11/8/13)
- 39 -- Northern Iowa (12/7/10) 40 -- Louisiana Monroe (11/16/10)
- 41 -- Abilene Christian (11/17/13) 5

Field Goals Made

- Id Goals Made 43 -- Northwestern (3/10/22) 42 -- Northern Illinois (12/29/23) 42 -- Otthern Illinois (12/29/23) 42 -- Gurtal Arkansas (12/19/11) 41 -- North Carolina A&T (11/11/22) 41 -- Northern Illinois (12/13/20) 40 -- North Dakota (11/7/23) 40 -- Coppin State (11/15/15) 39 -- Nebraska (2/13/22) 39 -- Marvland (2/10/22) 2.
- 6.
- 8.
- 10
- 39 -- Maryland (2/10/22) 39 -- Savannah State (12/22/18)
- 39 -- Kennesaw State (12/29/19)

Field Goals Attempted

- 2.
- Id Goals Attempted 87 -- Savannah State (11/13/16) 84 -- VNOTHERN Illinois (12/29/23) 84 -- UMBC (12/20/23) 79 -- North Carolina A&T (11/11/22) 79 -- Oregon (3/18/12) 78 -- Minnesota (12/25/20) 77 -- Penn State (1/31/22) 77 -- Penn State (1/31/20) 77 -- Nebraska (1/5/17) 4.
- 6. 7.

- Field Goal Percentage (20 Made)

 1.
 .680 -- Illinois (1/20/19)

 2.
 .643 -- Maryland (2/8/15)

 3.
 .630 -- Indiana (1/29/12)

 4.
 .627 -- Michigan (2/5/15)

 5.
 .630 -- Michigan (2/5/15)

- .623 -- Abilene Christian (11/17/13) 5

3-Point Field Goals Made

- oint Field Goals Made 20 -- Alabama State (11/18/21) * 19 -- Northwestern (3/10/22) 19 -- Maryland (2/10/22) 19 -- Savannah State (12/22/18) 18 -- Savannah State (11/13/16) 17 -- North Carolina (12/8/20) 17 -- Michiana State (2/2/5/3) 1
- 2.

- 6
- 17 -- Michigan State (2/25/23)

3-Point Field Goals Attempted

- 41 -- Alabama State (11/18/21) *
 43 -- Nebraska (3/4/21)
 43 -- Savannah State (11/13/16)
 42 -- Savannah State (12/22/18)
 40 -- North Carolina (12/8/20)
 37 -- Nebraska (3/5/23) 2.
- 4
- 5. 6.

- **3-Point FG Percentage (10 Made)** 1. .714 (15-21) Illinois (1/20/19) 2. .655 (19-29) Northwestern (3/10/22)
- .632 (12-19) Wisconsin (2/18/21) .619 (13-21) Northern Illinois (11/17/11)
- 3. 4. 5. .615 (16-26) Maryland (2/25/17)

Free Throws Made

- 39 -- Indiana (2/21/17) 1.
- 39 -- Mulaida (2/21/17) 38 -- Omaha (11/10/13) 35 -- NC Central (11/16/21) 34 -- Green Bay (11/11/18) 34 -- Illinois (2/28/18) 33 -- Illinois (1/11/18) 3. 4.
- 6.

- **Free Throws Attempted** 1.
- 49 -- Omaha (11/10/13) 47 -- Indiana (2/21/17)
- **46 -- Arkansas State (11/17/23)** 45 -- Green Bay (11/11/18) 43 -- UM Eastern Shore (11/14/13)
- **3**.
- 4.
- 43 -- Michigan State (1/28/14) 41 -- NC Central (11/16/21) 6. 41
- -- Illinois (2/28/18)

Free Throw Percentage (10 Made) 1. **1.000 (18-18) at Michigan (1/27/24)** 1.000 (15-15) Illinois (3/8/20)

@IOWAHOOPS

Field Goals Attempted1.32 -- Luka Garza at Michigan (12/6/19)2.28 -- Luka Garza vs. Penn State (2/29/20)

24 -- Peter Jok vs. Nebraska (1/5/17)

5

2

6.

4

7.

3.

5.

3

7.

3

4.

5.

1.

6

3.

Most Assists

Most Steals

Most Blocks

Free Throws Made

Most Rebounds:

3-Point FG Made

27 -- Luka Garza at Minnesota (12/25/20) 27 -- Kris Murray at Minnesota (2/12/23) 24 -- Devyn Marble vs. Wisconsin (1/5/14)

8 -- Jordan Bohannon at Maryland (2/10/22) * 8 -- Keegan Murray vs. Indiana (3/12/22) 8 -- Jordan Bohannon vs. Nebraska (3/4/21)

8 -- Peter Jok vs. Memphis (11/26/16) 8 -- Jordan Bohannon vs. Maryland (2/25/17) 7 -- Jordan Bohannon vs. N. Carolina (12/8/20)

7 -- Jordan Bohannon vs. N'western (2/25/18)
7 -- Jordan Bohannon vs. Notre Dame (11/29/16)

16 -- Jordan Bohannon at Maryland (2/10/22) 16 -- Jordan Bohannon vs. N. Carolina (12/8/20) 15 -- Jordan Bohannon at Notre Dame (12/3/16)

14 -- Jordan Bohannon at Syracuse (12/3/19) 14 -- Jordan Bohannon vs. Savannah St. (12/22/18) 14 -- Jordan Bohannon vs. N'western (2/25/18)

13 -- Kris Murray vs. Michigan (1/12/23)

e Throws Made 22 -- Peter Jok vs. Indiana (2/21/17) * 15 -- Tony Perkins vs. Indiana (2/4/23) 14 -- Roy Devyn Marble vs. UNI (12/15/12) 14 -- Aaron White vs. Texas (11/20/14) 13 -- Tyler Cook vs. UAB (11/22/17) 13 -- Aaron White vs. Wisconsin (1/19/13)

tt Rebounds: 21 – Keegan Murray vs. N.C. Central (11/16/21) 20 – Kris Murray vs. Georgia Tech (11/29/22) 18 – Keegan Murray vs. N'western (2/28/22) 18 – Luka Garza vs. Wisconsin (1/27/20) 18 – Adam Woodbury vs. Wisconsin (2/24/16) 17 – Luka Garza at Minnesota (12/25/20) 17 – Aaron White vs. Iowa State (12/13/13)

15-- Tony Perkins vs. Nebraska (1/12/24)

Iony Perkins vs. Nebraska (1/12/24)
 Jordan Bohannon vs. Minnesota (1/10/21)
 Jordan Bohannon vs. TCU (3/19/17)
 - Connor McCaffery vs. Ohio State (2/16/23)
 Piock Harding vs. UMBC (12/20/23)
 - Mike Gesell vs. Goppin State (11/15/15)
 - Jordan Bohannon vs. Wisconsin (1/23/18)
 - Jordan Bohannon vs. Swith Dakata (3/15/17)

11 -- Jordan Bohannon vs. South Dakota (3/15/17) 11 -- Mike Gesell vs. Michigan (3/5/16) 11 -- Devyn Marble vs. Wisconsin (2/22/14)

11 -- Bryce Cartwright vs. Dayton (3/13/12)

7 -- Eric May vs. SIUE (11/26/10) 6 -- Joe Toussaint at Maryland (1/7/21) 6 -- Jordan Bohannon vs. Pitt (11/27/18)

6 -- Jordan Bohannon vs. Pttt (11/2//18)
6 -- Roy Devyn Marble vs. Penn (11/22/13)
6 -- Eric May at Wake Forest (11/30/10)
5 -- Joe Toussaint vs. Kennesaw St (12/29/19)
5 -- Nicholas Baer vs. Drake (12/16/17)
5 -- Jaryd Cole at Mich St (3/2/11)
5 -- Matt Gatens vs. Idaho St (12/4/10)
5 -- Aaron White vs. North Florida (12/22/14)
Mike Gord Labone State (12/20)

Filip Rebraca vs. Eastern Illinois (12/21/22)
 Patrick McCaffery at Purdue (2/9/23)

t Blocks
 - Melsahn Basabe vs. Iowa St (12/10/10)
 - Gabriel Olaseni vs. Illinois (3/5/13)
 - Nicholas Baer at Nebraska (1/5/17)
 - Jarrod Uthoff vs. Minnesota (2/14/16)
 - Jarrod 200 (2)

6 -- Jarrod Uthoff vs. Michigan State (12/29/15) 6 -- Nicholas Baer vs. Drake (12/19/15) 6 -- Melsahn Basabe vs. Ohio State (1/4/11)

- Mike Gesell at Penn State (2/28/15)

13 -- Kris Murray vs. Nebraska (3/5/23)

- Jordan Bohannon vs TCU (3/19/17)

7 – Devyn Marble vs Oregon (3/18/12) 7 – Matt Gatens vs Wisconsin (2/23/12)

7 – Matt Gatens vs Indiana (2/19/12)

3-Point Field Goals Attempted

- 1.000 (15-15) Virginia (3/27/13) 1.000 (13-13) Purdue (12/28/16) .944 (17-18) Purdue (1/27/22)

- .933 (14-15) Iowa State (12/9/21) .929 (26-28) North Florida (12/22/14) 6. 7.
- .926 (25-27) Rutgers (3/11/22) .926 (25-27) Penn State (2/28/15)

Most Rebounds

- 1.
- 57 -- Western Illinois (12/3/20) 57 -- Md. Eastern Shore (11/14/13) 56 -- UNC Wilmington (11/8/13)
- 3.
- 56 Brown (12/3/11) 56 SC State (12/19/12)
- 55 -- Minnesota (12/25/20) 6.

Most Assists

- 2.

- 5. 6.
- st Assists 34 -- Northern Illinois (12/29/17) 33 -- UMBC (12/20/23) 33 -- Savannah State (11/13/16) 32 -- Central Arkansas (12/19/11) 31 -- Coppin State (11/15/15) 30 -- Nebraska (1/12/24) 30 -- Savannah State (12/22/18)

- Most Steals 1. 19 SIU Edwardsville (11/26/10) 2. 16 -- UMBC (12/6/14) 3. 15 -- Northern Illinois (12/29/23) 15 -- Western Michigan (11/22/21) 15 -- Rutgers (1/31/17) 7. 14 -- Kennesaw State (12/29/19) 14 -- Maryland (1/19/17) 14 -- Maryland (1/19/17) 14 -- Harquette (11/19/15) 14 -- Idaho St (12/4/10) 14 -- Chicago St (11/11/11)

Most Blocked Shots 1. 14 -- Drake (12/19/15) * 2. 13 -- Illinois (3/5/13)

Fewest Turnovers 1. 3 -- Indiana (1/30/24) 3 -- Temple (3/18/16) 3 -- Drake (12/19/15)

* -- denotes school record

INDIVIDUAL

Most Points:

Field Goals Made

3.

4. 5.

6. 7.

3.

7.

2. 3.

5. 6.

3. 4 4 4

14 – Chicago St (11/11/11)

13 -- Illinois (3/5/13) 12 -- UNC Wilmington (11/8/13) 12 -- Northern Illinois (11/26/14) 11 -- Michigan State (12/29/15) 10 -- Penn State (2/15/14) 10 -- UT-Pan American (11/9/12)

-- UMBC (12/19/13) -- VMBC (12/20/23) -- North Carolina A&T (11/11/22) -- Illinois (12/6/21) -- Virginia (11/29/21)

44 -- Luka Garza at Michigan (12/6/19) 42 -- Peter Jok vs. Memphis (11/26/16) 41 -- Luka Garza vs. Southern (11/27/20)

41 -- Luka Garza vs. Southern (11/2//20) 38 -- Luka Garza at Indiana (2/13/20) 37 -- Keegan Murray vs. Nebraska (2/13/22) 36 -- Luka Garza vs. Oregon (3/22/21) 35 -- Keegan Murray vs. Utah State (12/18/21) 35 -- Keegan Murray vs. Utah State (12/18/21) 35 -- Luka Garza vs. Western Illinois (12/3/20) 35 -- Peter Jok vs. Indiana (2/21/17)

 Id Goals Made

 17 -- Luka Garza at Michigan (12/6/19)

 15 -- Keegan Murray vs. Nebraska (2/13/22)

 14 -- Luka Garza vs. Oregon (3/22/21)

 14 -- Luka Garza vs. Oregon (3/22/21)

 14 -- Luka Garza vs. Southern (11/27/20)

 14 -- Luka Garza vs. Southern (11/27/20)

 13 -- Kris Murray vs. Omaha (11/21/22)

 13 -- Kreegan Murray vs. Utah State (12/18/21)

 13 -- Keegan Murray vs. Utah State (12/18/21)

 13 -- Luka Garza vs. Iowa State (12/11/20)

 13 -- Luka Garza vs. Iows tem Illinois (12/3/20)

13 -- Luka Garza vs. Western Illinois (12/3/20) 13 -- Luka Garza vs. Penn State (1/4/20)

lound

4 -- Michigan (1/17/16) 4 -- Northwestern (2/15/15)

@IOWAHOOPS



IOWA 110, NORTH DAKOTA 68

Nov. 7, 2023 | Iowa City, Iowa | Carver-Hawkeye Arena

NC	-44					O 11/07/2	N с з Са	orth	Dak	ota re Are	at I			wa						Game Du	me: 7:01 P tration: 1:4 lance: 7,65
								LULU	L-4 1110	10 00	ancou	our					Off	licials:	Earl Watson, Ma	ason Siler,	Amy Bonn
North	Dakota - 68		Re	cord: 0- FG	1 3P	FT	Po	bou	nde	Fo	ule					Blog	cke		Shooti	ng By Pe	ariod
NO.	Name		Min	M-A	M-A	M-A		DR		-	FD	TP	AS	то	ST	BS	BA	+/-	1 st FG%	14-33	42.4%
5	Deng Mayar	F	23:28	2-6	0-1	2-3	2	5	7	2	4	6	0	4	0	1	1	-27	3PT%	3-12	25.09
10	Tsotne Tsartsi	dze F	26:43	2-4	0-2	5-6	4	2	6	3	3	9	1	3	1	1	0	-29	FT%	1-1	1009
20	B.J. Omot	F	32:40	10-21	2-8	2-3	1	5	6	2	3	24	2	1	0	0	0	-26	2nd FG%	13-34	38.29
2	Eli King	G	25:30	1-9	0-4	0-0	0	3	3	4	0	2	4	4	1	0	1	-23	3PT%	1-13	7.79
52	Treysen Eagle	staff G	20:52	3-7	1-3	0-0	1	1	2	2	1	7	0	2	1	1	0	-31	FT%	9-16	56.39
15	Brady Danielso	on	18:04	3-6	1-3	0-0	1	3	4	1	2	7	1	0	1	0	0	-8	GM FG%	27-67	40.39
1	Elijah Brooks		19:56	3-6	0-1	1-4	0	0	0	4	3	7	0	1	0	0	0	-21	3PT%	4-25	16.0%
3	Amar Kuljuhov	ic	17:56	3-5	0-1	0-1	1	6	7	1	1	6	0	2	0	0	0	-22	FT%	10-17	58.89
21	Mambourou M	ara	12:54	0-3	0-2	0-0	1	1	2	0	1	0	1	1	1	0	0	-19	Dead	Ball Rebo	ounds: 2,
11	Daniel Hong		01:57	0-0	0-0	0-0	0	0	0	0	0	0	0	0	0	0	0	-4			
Fear	m						1	0	1			0		1							
Fota	als			27-67	4-25	10-17	12	26	38	19	18	68	9	19	5	3	2	-42			
													Te	echn	ical	Foul	s::N	ONE			
owa	- 110																				
			Re	cord: 1-	0																
			Re	FG	0 3P	FT	Re	bou	nds	Fo	uls	тр	46	то	ст	Blo	cks	*/-	Shootin	ng By Pe	eriod
NO.	. Name		Min			FT M-A		DR		Fo		ΤР	AS	то	ST	Blo BS	ва	+/-	Shootin 1 st FG%	ng By Pe 19-41	
22	Name Patrick McCaff		Min 22:45	FG M-A 2-4	3P			DR 5	тот 5	PF 1	FD 4	11	AS 2	1	ST	-	ва 0	30	1 st FG% 3PT%	19-41 8-16	46.39 50.09
22 23	Name Patrick McCaff Ben Krikke	F	Min 22:45 23:02	FG M-A 2-4 8-13	3P M-A 1-3 1-1	M-A 6-7 1-1	0R 0 4	DR 5 2	тот 5 6	PF 1 2	FD 4 3	11 18	2	1	1	вs 1 0	ва 0 1	30 34	1 st FG%	19-41	46.39 50.09
22 23 5	Name Patrick McCaff Ben Krikke Dasonte Bowe	n G	Min 22:45 23:02 21:43	FG M-A 2-4 8-13 4-6	3P M-A 1-3 1-1 1-2	M-A 6-7 1-1 3-3	0R 0 4 1	DR 5 2 2	тот 5 6 3	PF 1 2 1	FD 4 3 2	11 18 12	2 1 5	1 0 0	1 1 2	BS 1 0 0	BA 0 1 0	30 34 39	1 st FG% 3PT%	19-41 8-16	46.39 50.09 83.39
22 23 5 11	Name Patrick McCaff Ben Krikke Dasonte Bowe Tony Perkins	n G G	Min 22:45 23:02 21:43 24:56	FG M-A 2-4 8-13 4-6 3-11	3P M-A 1-3 1-1 1-2 1-2	M-A 6-7 1-1 3-3 3-4	0R 4 1 0	DR 5 2 2 6	тот 5 6 3 6	PF 1 2 1 1	FD 4 3 2 4	11 18 12 10	2 1 5 2	1 0 0 0	1 1 2 2	BS 1 0 0 0	BA 0 1 0 2	30 34 39 33	1 st FG% 3PT% FT%	19-41 8-16 10-12	46.3% 50.0% 83.3% 61.8%
22 23 5 11 20	Name Patrick McCaff Ben Krikke Dasonte Bowe Tony Perkins Payton Sandfo	n G G	Min 22:45 23:02 21:43 24:56 20:24	FG M-A 2-4 8-13 4-6 3-11 7-13	3P M-A 1-3 1-1 1-2 1-2 3-7	M-A 6-7 1-1 3-3 3-4 4-4	0R 4 1 0 2	DR 5 2 2 6 7	TOT 5 6 3 6 9	PF 1 2 1 1 3	FD 4 3 2 4 3	11 18 12 10 21	2 1 5 2 2	1 0 0 0 2	1 1 2 2 2	BS 1 0 0 0 0	BA 0 1 0 2 0	30 34 39 33 27	1 st FG% 3PT% FT% 2 nd FG%	19-41 8-16 10-12 21-34	46.39 50.09 83.39 61.89 50.09
22 23 5 11 20 4	Name Patrick McCaff Ben Krikke Dasonte Bowe Tony Perkins Payton Sandfo Josh Dix	n G G	Min 22:45 23:02 21:43 24:56 20:24 21:09	FG M-A 2-4 8-13 4-6 3-11 7-13 2-3	3P M-A 1-3 1-1 1-2 1-2 3-7 0-0	M-A 6-7 1-1 3-3 3-4 4-4 0-0	0R 0 4 1 0 2 0	DR 5 2 2 6 7 2	TOT 5 6 3 6 9 2	PF 1 2 1 1 3 2	FD 4 3 2 4 3 0	11 18 12 10 21 4	2 1 5 2 2 1	1 0 0 2 0	1 1 2 2 2 1	BS 1 0 0 0 0 0	BA 0 1 0 2 0 0	30 34 39 33 27 8	1 st FG% 3PT% FT% 2 nd FG% 3PT% FT% GM FG%	19-41 8-16 10-12 21-34 4-8 8-8 40-75	46.3% 50.0% 83.3% 61.8% 50.0% 100% 53.3%
22 23 5 11 20 4 13	Name Patrick McCaff Ben Krikke Dasonte Bowe Tony Perkins Payton Sandfo Josh Dix Ladji Dembele	F n G rt G	Min 22:45 23:02 21:43 24:56 20:24 21:09 15:18	FG M-A 2-4 8-13 4-6 3-11 7-13 2-3 3-5	3P M-A 1-3 1-1 1-2 1-2 3-7 0-0 2-3	M-A 6-7 1-1 3-3 3-4 4-4 0-0 0-0	0R 4 1 0 2 0 0 0	DR 5 2 2 6 7 2 1	TOT 5 6 3 6 9 2 1	PF 1 2 1 1 3 2 1 1 1 1 1 1 1 1 1 1 1 1 1 1	FD 4 3 2 4 3 0 1	11 18 12 10 21 4 8	2 1 5 2 2 1 0	1 0 0 2 0 0 0	1 1 2 2 2 1 1	BS 1 0 0 0 0 0 0 0	BA 0 1 0 2 0 0 0 0	30 34 39 33 27 8 8	1 st FG% 3PT% FT% 2 nd FG% 3PT% FT% GM FG% 3PT%	19-41 8-16 10-12 21-34 4-8 8-8 40-75 12-24	46.39 50.09 83.39 61.89 50.09 1009 53.39 50.09
22 23 5 11 20 4 13 24	Name Patrick McCaff Ben Krikke Dasonte Bowe Tony Perkins Payton Sandfo Josh Dix Ladji Dembele Pryce Sandford	F n G rt G	Min 22:45 23:02 21:43 24:56 20:24 21:09 15:18 17:15	FG M-A 2-4 8-13 4-6 3-11 7-13 2-3 3-5 1-7	3P M-A 1-3 1-1 1-2 1-2 3-7 0-0 2-3 1-3	M-A 6-7 1-1 3-3 3-4 4-4 0-0 0-0 0-0 0-0	0R 4 1 0 2 0 0 0 0	DR 5 2 2 6 7 2 1 3	TOT 5 6 3 6 9 2 1 3	PF 1 2 1 1 3 2 1 2 1 2 1 2 1 2 1 2 1 2 1 2	FD 4 3 2 4 3 0 1 1	11 18 12 10 21 4 8 3	2 1 5 2 2 1 0 0	1 0 0 2 0 0 0 0 0	1 1 2 2 2 1 1 0	BS 1 0 0 0 0 0 0 0 1	BA 0 1 0 2 0 0 0 0 0 0 0	30 34 39 33 27 8 8 8 12	1 st FG% 3PT% FT% 2 nd FG% 3PT% FT% GM FG% 3PT% FT%	19-41 8-16 10-12 21-34 4-8 8-8 40-75 12-24 18-20	46.39 50.09 83.39 61.89 50.09 1009 53.39 50.09 90.09
22 23 5 11 20 4 13 24 2	Name Patrick McCaff Ben Krikke Dasonte Bowe Tony Perkins Payton Sandfo Josh Dix Ladji Dembele Pryce Sandforl Brock Harding	F n G rt G	Min 22:45 23:02 21:43 24:56 20:24 21:09 15:18 17:15 10:39	FG M-A 2-4 8-13 4-6 3-11 7-13 2-3 3-5 1-7 2-4	3P M-A 1-3 1-1 1-2 1-2 3-7 0-0 2-3 1-3 1-1	M-A 6-7 1-1 3-3 3-4 4-4 0-0 0-0 0-0 0-0 1-1	0R 0 4 1 0 2 0 0 0 1	DR 5 2 6 7 2 1 3 0	TOT 5 6 3 6 9 2 1 3 1 3	PF 1 2 1 1 3 2 1 2 0	FD 4 3 2 4 3 0 1 1 1	11 18 12 10 21 4 8 3 6	2 1 5 2 2 1 0 7	1 0 0 2 0 0 0 0 3	1 1 2 2 1 1 0 0	BS 1 0 0 0 0 0 0 1 0	BA 0 1 0 2 0 0 0 0 0 0 0 0	30 34 39 33 27 8 8 12 -1	1 st FG% 3PT% FT% 2 nd FG% 3PT% FT% GM FG% 3PT% FT%	19-41 8-16 10-12 21-34 4-8 8-8 40-75 12-24	46.39 50.09 83.39 61.89 50.09 1009 53.39 50.09 90.09
22 23 5 11 20 4 13 24 2 32	Name Patrick McCaff Ben Krikke Dasonte Bowe Tony Perkins Payton Sandfo Josh Dix Ladji Dembele Pryce Sandfort Brock Harding Owen Freemai	rt G	Min 22:45 23:02 21:43 24:56 20:24 21:09 15:18 17:15 10:39 15:01	FG M-A 2-4 8-13 4-6 3-11 7-13 2-3 3-5 1-7 2-4 7-8	3P M-A 1-3 1-1 1-2 1-2 3-7 0-0 2-3 1-3 1-1 0-1	M-A 6-7 1-1 3-3 3-4 4-4 0-0 0-0 0-0 0-0 1-1 0-0	OR 0 4 1 0 2 0 0 0 0 1 1	DR 5 2 6 7 2 1 3 0 2	тот 5 6 3 6 9 2 1 3 1 3 1 3	PF 1 2 1 1 3 2 1 2 0 4	FD 4 3 2 4 3 0 1 1 1 0	11 18 12 10 21 4 8 3 6 14	2 1 5 2 1 0 7 1	1 0 0 2 0 0 0 0 3 1	1 1 2 2 1 1 0 0 2	BS 1 0 0 0 0 0 0 1 0 0 0	BA 0 1 0 2 0 0 0 0 0 0 0 0 0 0 0	30 34 39 33 27 8 8 12 -1 4	1 st FG% 3PT% FT% 2 nd FG% 3PT% FT% GM FG% 3PT% FT%	19-41 8-16 10-12 21-34 4-8 8-8 40-75 12-24 18-20	46.39 50.09 83.39 61.89 50.09 1009 53.39 50.09 90.09
22 23 5 11 20 4 13 24 2 32 32 1	Name Patrick McCaff Ben Krikke Dasonte Bowe Tony Perkins Payton Sandfo Josh Dix Ladji Dembele Pryce Sandfor Brock Harding Owen Freeman Spencer Hutch	rt G	Min 22:45 23:02 21:43 24:56 20:24 21:09 15:18 17:15 10:39 15:01 01:57	FG M-A 2-4 8-13 4-6 3-11 7-13 2-3 3-5 1-7 2-4 7-8 0-0	3P M-A 1-3 1-1 1-2 1-2 3-7 0-0 2-3 1-3 1-1 0-1 0-0	M-A 6-7 1-1 3-3 3-4 4-4 0-0 0-0 0-0 0-0 1-1 0-0 0-0 0-0	0R 0 4 1 0 2 0 0 0 0 1 1 0	DR 5 2 2 6 7 2 1 3 0 2 1	тот 5 6 3 6 9 2 1 3 1 3 1 3 1	PF 1 2 1 1 3 2 1 2 0 4 0	FD 4 3 2 4 3 0 1 1 1 1 0 0 0	11 18 12 10 21 4 8 3 6 14 0	2 1 5 2 2 1 0 7 1 1	1 0 0 2 0 0 0 0 3 1 0	1 1 2 2 1 1 0 0 2 0	BS 1 0 0 0 0 0 0 1 0 0 0 0 0 0	BA 0 1 0 2 0 0 0 0 0 0 0 0 0 0 0 0 0	30 34 39 33 27 8 8 12 -1 4 4	1 st FG% 3PT% FT% 2 nd FG% 3PT% FT% GM FG% 3PT% FT%	19-41 8-16 10-12 21-34 4-8 8-8 40-75 12-24 18-20	46.3% 50.0% 83.3% 61.8% 50.0% 53.3% 50.0% 90.0%
22 23 5 11 20 4 13 24 2 32 32 1 10	Name Patrick McCafi Ben Krikke Dasonte Bowe Tony Perkins Payton Sandfo Josh Dix Ladji Dembele Pryce Sandforl Brock Harding Owen Freema Spencer Hutch Jovone Cater	F G G G G G G G G G G G G G G G G G G G	Min 22:45 23:02 21:43 24:56 20:24 21:09 15:18 17:15 10:39 15:01 01:57 01:57	FG M-A 2-4 8-13 4-6 3-11 7-13 2-3 3-5 1-7 2-4 7-8 0-0 0-0	3P M-A 1-3 1-1 1-2 1-2 3-7 0-0 2-3 1-3 1-1 0-1 0-0 0-0 0-0	M-A 6-7 1-1 3-3 3-4 4-4 0-0 0-0 0-0 0-0 1-1 0-0 0-0 0-0 0-0	0R 0 4 1 0 2 0 0 0 0 1 1 0 0 0 1 0 0 0 1 1 0 0 0 0 0 0 0 0 0 0 0 0 0	DR 5 2 2 6 7 2 1 3 0 2 1 3 0 2 1 0	TOT 5 6 3 6 9 2 1 3 1 3 1 3 1 0	PF 1 2 1 1 3 2 1 2 0 4 0 0 0	FD 4 3 2 4 3 0 1 1 1 1 0 0 0 0	11 18 12 10 21 4 8 3 6 14 0 0	2 1 5 2 2 1 0 7 1 1 0	1 0 0 2 0 0 0 0 3 1 0 0 0 3 1 0 0	1 1 2 2 2 1 1 1 0 0 0 2 0 0	BS 1 0 0 0 0 0 0 1 0 0 0 0 0 0 0 0 0	BA 0 1 0 2 0 0 0 0 0 0 0 0 0 0 0 0 0 0 0 0	30 34 39 33 27 8 8 12 -1 4 4 4 4	1 st FG% 3PT% FT% 2 nd FG% 3PT% FT% GM FG% 3PT% FT%	19-41 8-16 10-12 21-34 4-8 8-8 40-75 12-24 18-20	46.3% 50.0% 83.3% 61.8% 50.0% 53.3% 50.0% 90.0%
22 23 5 11 20 4 13 24 2 32 1 10 14	Name Patrick McCaff Ben Krikke Dasonte Bowe Tony Perkins Payton Sandfo Josh Dix Ladji Dembele Pryce Sandfort Brock Harding Owen Freemat Spencer Hutch Jovone Cater Carter Kingsbu	F G G G G G G G G G G G G G G G G G G G	Min 22:45 23:02 21:43 24:56 20:24 21:09 15:18 17:15 10:39 15:01 01:57 01:57 01:57	FG M-A 2-4 8-13 4-6 3-11 7-13 2-3 3-5 1-7 2-4 7-8 0-0 0-0 1-1	3P M-A 1-3 1-1 1-2 1-2 3-7 0-0 2-3 1-3 1-1 0-1 0-0 0-0 1-1	M-A 6-7 1-1 3-3 3-4 4-4 0-0 0-0 0-0 0-0 1-1 0-0 0-0 0-0 0-0 0-0	0R 0 4 1 0 2 0 0 0 1 1 0 0 0 0 1 1 0 0 0 0 0 0 0 0 0 0 0 0 0	DR 5 2 2 6 7 2 6 7 2 1 3 0 2 1 0 2 1 0 2 2	TOT 5 6 3 6 9 2 1 3 1 3 1 3 1 0 2	PF 1 2 1 1 3 2 1 2 0 4 0 0 0 0	FD 4 3 2 4 3 0 1 1 1 1 0 0 0 0 0 0	11 18 12 10 21 4 8 3 6 14 0 0 3	2 1 5 2 2 1 0 0 7 1 1 1 0 0	1 0 0 2 0 0 0 0 3 1 0 0 0 0 0 0 0	1 1 2 2 2 1 1 0 0 0 2 0 0 0 0 0	BS 1 0 0 0 0 0 0 1 0 0 0 0 0 0 0 0 0 0	BA 0 1 0 2 0 0 0 0 0 0 0 0 0 0 0 0 0 0 0 0	30 34 39 33 27 8 8 12 -1 4 4 4 4 4	1 st FG% 3PT% FT% 2 nd FG% 3PT% FT% GM FG% 3PT% FT%	19-41 8-16 10-12 21-34 4-8 8-8 40-75 12-24 18-20	46.3% 50.0% 83.3% 61.8% 50.0% 53.3% 50.0% 90.0%
22 23 5 11 20 4 13 24 2 32 10 14 25	Name Patrick McCaff Ben Krikke Dasonte Bowe Tony Perkins Payton Sandfo Josh Dix Ladji Dembele Pryce Sandfor Brock Harding Owen Freemau Spencer Hutch Jovone Cater Carter Kingsbu Luc Laketa	F G G G G G G G G G G G G G G G G G G G	Min 22:45 23:02 21:43 24:56 20:24 21:09 15:18 17:15 10:39 15:01 01:57 01:57	FG M-A 2-4 8-13 4-6 3-11 7-13 2-3 3-5 1-7 2-4 7-8 0-0 0-0	3P M-A 1-3 1-1 1-2 1-2 3-7 0-0 2-3 1-3 1-1 0-1 0-0 0-0 0-0	M-A 6-7 1-1 3-3 3-4 4-4 0-0 0-0 0-0 0-0 1-1 0-0 0-0 0-0 0-0	0R 0 4 1 0 2 0 0 0 0 1 1 0 0 0 0 0 0 0 0 0 0 0 0 0	DR 5 2 2 6 7 2 1 3 0 2 1 0 2 1 0 2 0 2 0	TOT 5 6 3 6 9 2 1 3 1 3 1 3 1 0 2 0	PF 1 2 1 1 3 2 1 2 0 4 0 0 0	FD 4 3 2 4 3 0 1 1 1 1 0 0 0 0	111 18 12 10 21 4 8 3 6 14 0 0 3 0	2 1 5 2 2 1 0 7 1 1 0	1 0 0 2 0 0 0 0 0 3 3 1 0 0 0 0 0 0 0 0 0 0 0 0	1 1 2 2 2 1 1 1 0 0 0 2 0 0	BS 1 0 0 0 0 0 0 1 0 0 0 0 0 0 0 0 0	BA 0 1 0 2 0 0 0 0 0 0 0 0 0 0 0 0 0 0 0 0	30 34 39 33 27 8 8 12 -1 4 4 4 4	1 st FG% 3PT% FT% 2 nd FG% 3PT% FT% GM FG% 3PT% FT%	19-41 8-16 10-12 21-34 4-8 8-8 40-75 12-24 18-20	46.3% 50.0% 83.3% 61.8% 50.0% 53.3% 50.0% 90.0%
22 23 5 11 20 4 13 24 2 32 1 10 14 25 Геал	Name Patrick McCaff Ben Krikke Dasonte Bowe Tony Perkins Payton Sandfo Josh Dix Ladji Dembele Pryce Sandfort Brock Harding Owen Freema Spencer Hutch Jovone Cater Carter Kingsbu Luc Laketa m	F G G G G G G G G G G G G G G G G G G G	Min 22:45 23:02 21:43 24:56 20:24 21:09 15:18 17:15 10:39 15:01 01:57 01:57 01:57	FG M-A 2-4 8-13 4-6 3-11 7-13 2-3 3-5 1-7 2-4 7-8 0-0 0-0 1-1 0-0	3P M-A 1-3 1-1 1-2 1-2 3-7 0-0 2-3 1-3 1-1 0-1 0-0 0-0 1-1 0-0	M-A 6-7 1-1 3-3 3-4 4-4 0-0 0-0 0-0 0-0 0-0 0-0 0-0 0-0 0	0R 0 4 1 0 2 0 0 0 1 1 0 0 0 0 0 0 2 2 2	DR 5 2 2 6 7 2 6 7 2 1 3 0 2 1 0 2 1 0 2 0 0 0	TOT 5 6 3 6 9 2 1 3 1 3 1 3 1 0 2 0 2 2 0 2	PF 1 2 1 1 3 2 1 2 0 4 0 0 1 1 1 1 1 1 1 1 1 1 1 1 1 1 1 1	FD 4 3 2 4 3 0 1 1 1 0 0 0 0 0 0 0	11 18 12 10 21 4 8 3 6 14 0 0 3 0 0	2 1 5 2 2 1 0 0 7 1 1 0 0 7 1 1 0 0 1	1 0 0 2 0 0 0 3 1 0 0 3 1 0 0 0 0 0 0 0 0 0 0 0	1 1 2 2 2 1 1 1 0 0 2 0 0 0 0 0 0 0	BS 1 0	BA 0 1 0 2 0 0 0 0 0 0 0 0 0 0 0 0 0 0 0 0	30 34 39 33 27 8 8 8 12 -1 4 4 4 4 4 4 4	1 st FG% 3PT% FT% 2 nd FG% 3PT% FT% GM FG% 3PT% FT%	19-41 8-16 10-12 21-34 4-8 8-8 40-75 12-24 18-20	46.3% 50.0% 83.3% 61.8% 50.0% 100% 53.3% 50.0% 90.0%
22 23 5 11 20 4 13 24 2 32 10 14 25 Tear	Name Patrick McCaff Ben Krikke Dasonte Bowe Tony Perkins Payton Sandfo Josh Dix Ladji Dembele Pryce Sandfort Brock Harding Owen Freema Spencer Hutch Jovone Cater Carter Kingsbu Luc Laketa m	F G G G G G G G G G G G G G G G G G G G	Min 22:45 23:02 21:43 24:56 20:24 21:09 15:18 17:15 10:39 15:01 01:57 01:57 01:57	FG M-A 2-4 8-13 4-6 3-11 7-13 2-3 3-5 1-7 2-4 7-8 0-0 0-0 1-1 0-0	3P M-A 1-3 1-1 1-2 1-2 3-7 0-0 2-3 1-3 1-1 0-1 0-0 0-0 1-1	M-A 6-7 1-1 3-3 3-4 4-4 0-0 0-0 0-0 0-0 1-1 0-0 0-0 0-0 0-0 0-0	0R 0 4 1 0 2 0 0 0 0 1 1 0 0 0 0 0 0 0 0 0 0 0 0 0	DR 5 2 2 6 7 2 1 3 0 2 1 0 2 1 0 2 0 2 0	TOT 5 6 3 6 9 2 1 3 1 3 1 3 1 0 2 0	PF 1 2 1 1 3 2 1 2 0 4 0 0 1 1 1 1 1 1 1 1 1 1 1 1 1 1 1 1	FD 4 3 2 4 3 0 1 1 1 1 0 0 0 0 0 0	111 18 12 10 21 4 8 3 6 14 0 0 3 0	2 1 5 2 2 1 0 0 7 1 1 0 0 7 1 1 0 0 1 2 3	1 0 0 2 0 0 0 0 0 3 1 0 0 0 0 0 0 0 7	1 1 2 2 2 2 1 1 1 0 0 2 0 0 0 0 0 0 12	BS 1 0 0 0 0 0 0 0 0 0 0 0 0 0 0 0 0 0 0	BA 0 1 0 2 0 0 0 0 0 0 0 0 0 0 0 0 0 0 0 0	30 34 39 33 27 8 8 8 12 -1 4 4 4 4 4 4 4 2	1 st FG% 3PT% FT% 2 nd FG% 3PT% FT% GM FG% 3PT% FT%	19-41 8-16 10-12 21-34 4-8 8-8 40-75 12-24 18-20	46.3% 50.0% 83.3% 61.8% 50.0% 100% 53.3% 50.0% 90.0%
22 23 5 11 20 4 13 24 2 32 10 14 25 Tear	Name Patrick McCaff Ben Krikke Dasonte Bowe Tony Perkins Payton Sandfo Josh Dix Ladji Dembele Pryce Sandfort Brock Harding Owen Freema Spencer Hutch Jovone Cater Carter Kingsbu Luc Laketa m	F G G G G G G G G G G G G G G G G G G G	Min 22:45 23:02 21:43 24:56 20:24 21:09 15:18 17:15 10:39 15:01 01:57 01:57 01:57	FG M-A 2-4 8-13 4-6 3-11 7-13 2-3 3-5 1-7 2-4 7-8 0-0 0-0 1-1 0-0	3P M-A 1-3 1-1 1-2 1-2 3-7 0-0 2-3 1-3 1-1 0-1 0-0 0-0 1-1 0-0	M-A 6-7 1-1 3-3 3-4 4-4 0-0 0-0 0-0 0-0 0-0 0-0 0-0 0-0 0	0R 0 4 1 0 2 0 0 0 1 1 0 0 0 0 0 0 2 2 2	DR 5 2 2 6 7 2 6 7 2 1 3 0 2 1 0 2 1 0 2 0 0 0	TOT 5 6 3 6 9 2 1 3 1 3 1 3 1 0 2 0 2 2 0 2	PF 1 2 1 1 3 2 1 2 0 4 0 0 1 1 1 1 1 1 1 1 1 1 1 1 1 1 1 1	FD 4 3 2 4 3 0 1 1 1 0 0 0 0 0 0 0	11 18 12 10 21 4 8 3 6 14 0 0 3 0 0	2 1 5 2 2 1 0 0 7 1 1 0 0 7 1 1 0 0 1 2 3	1 0 0 2 0 0 0 0 0 3 1 0 0 0 0 0 0 0 7	1 1 2 2 2 2 1 1 1 0 0 2 0 0 0 0 0 0 12	BS 1 0	BA 0 1 0 2 0 0 0 0 0 0 0 0 0 0 0 0 0 0 0 0	30 34 39 33 27 8 8 8 12 -1 4 4 4 4 4 4 4 2	1 st FG% 3PT% FT% 2 nd FG% 3PT% FT% GM FG% 3PT% FT%	19-41 8-16 10-12 21-34 4-8 8-8 40-75 12-24 18-20	46.3% 50.0% 83.3% 61.8% 50.0% 100% 53.3% 50.0% 90.0%
22 23 5 11 20 4 13 24 2 32 32 1 10 14 25	Name Patrick McCaff Ben Krikke Dasonte Bowe Tony Perkins Payton Sandfo Josh Dix Ladji Dembele Pryce Sandfort Brock Harding Owen Freema Spencer Hutch Jovone Cater Carter Kingsbu Luc Laketa m	F G G G G G G G G G G G G G G G G G G G	Min 22:45 23:02 21:43 24:56 20:24 21:09 15:18 17:15 10:39 15:01 01:57 01:57 01:57	FG M-A 2-4 8-13 4-6 3-11 7-13 2-3 3-5 1-7 2-4 7-8 0-0 0-0 1-1 0-0 40-75	3P M-A 1-3 1-1 1-2 1-2 3-7 0-0 2-3 1-3 1-1 0-1 0-0 0-0 1-1 0-0	M-A 6-7 1-1 3-3 3-4 4-4 0-0 0-0 0-0 0-0 1-1 0-0 0-0 0-0 0-0 0-0	0R 0 4 1 0 2 0 0 0 1 1 0 0 0 0 0 0 2 2 2	DR 5 2 2 6 7 2 1 3 0 2 1 0 2 1 0 2 0 0 3 3	TOT 5 6 3 6 9 2 1 3 1 3 1 3 1 0 2 0 2 2 0 2	PF 1 2 1 1 3 2 1 2 0 4 0 0 1 1 18	FD 4 3 2 4 3 0 1 1 1 1 0 0 0 0 0 1 1 9 1 9	11 18 12 10 21 4 8 3 6 14 0 0 3 0 0	2 1 5 2 2 1 0 0 7 1 1 0 0 7 1 1 0 0 1 2 3 Te	1 0 0 2 0 0 0 0 3 1 0 0 0 0 0 0 0 0 0 7 7	1 1 2 2 2 1 1 0 0 2 0 0 0 0 0 0 0 0 12 12	BS 1 0 0 0 0 0 0 0 0 0 0 0 0 0	BA 0 1 0 2 0 0 0 0 0 0 0 0 0 0 0 0 0 0 0 0	30 34 39 33 27 8 8 8 12 -1 4 4 4 4 4 4 4 2	1 st FG% 3PT% FT% 2 nd FG% 3PT% FT% GM FG% 3PT% FT%	19-41 8-16 10-12 21-34 4-8 8-8 40-75 12-24 18-20	46.3% 50.0% 83.3% 61.8% 50.0% 53.3% 50.0% 90.0%

c	UND	IOWA	Points from	UND	IOWA	Period by Period Scoring						
Biggest lead	0 (1 st 20.00)	44 (2 nd 1:17)		-	-	Feriou	1					
		· · · ·	Turnovers	6	31		1st	2nd	TOT			
Best Scoring Run	7(2 nd 8:48)	11(2 nd 12:22)	Paint	44	50							
Lead Changes		0	Second Chance	10	12	UND	32	36	68			
Times Tied		0	Fast Breaks	3	27	IOWA	56	54	110			
Time with Lead	00:00	39:12	Bench	20	38	IOWA	00	54	110			
						-						



#8 CREIGHTON 92, IOWA 84

Nov. 14, 2023 | Omaha, Neb. | CHI Health Center

			_			C 11/14/	IO 23 CH	wa : II Hea	sketbal at #8 alth Cer creighto	Cro ter C	eigt maha	nton a, Om	aha, N	eb.			Off	icials: I	Earl Walt		Game Du Attenda	ne: 9:00 Pf ration: 1:5 nce: 17,35 rtney Gree
owa	- 84		Re	cord: 2- FG	1 3P	FT	Re	bou	Inds	Fo	uls					Blo	cks			Shootii	ng By Pe	riod
NO.	Name		Min	M-A	M-A	M-A			тот	PF		ΤР	AS	то	ST	BS	BA	+/-	1 st F		17-35	48.6%
22	Patrick McCaffery	F	29:51	5-8	0-1	3-5	0	2	2	2	5	13	3	0	2	2	0	-10	3	BPT%	3-7	42.9%
23	Ben Krikke	F	30:46	11-18	0-0	2-2	4	1	5	2	2	24	1	3	1	0	1	-1	F	T%	6-6	100%
5	Dasonte Bowen	G	25:25	1-6	0-0	0-0	0	1	1	2	1	2	4	1	0	0	1	-11	2 nd F	G%	17-33	51.5%
11	Tony Perkins	G	31:58	6-12	2-3	2-3	1	5	6	3	4	16	3	1	3	1	1	-1	- 3	BPT%	3-7	42.9%
20	Payton Sandfort	G	17:59	3-7	2-6	3-3	0	6	6	4	1	11	1	0	0	0	0	-10	F	T%	4-8	50%
4	Josh Dix		18:00	0-1	0-0	0-0	0	3	3	1	0	0	2	1	0	0	0	-6	GM F	G%	34-68	50.0%
24	Pryce Sandfort		10:09	1-3	0-2	0-0	0	1	1	0	0	2	1	0	1	0	0	2	3	BPT%	6-14	42.9%
32	Owen Freeman		13:51	4-7	0-0	0-1	1	0	1	3	1	8	0	0	0	3	0	10	F	-T%	10-14	71.4%
2	Brock Harding		08:02	0-2	0-0	0-0	0	0	0	0	0	0	3	1	0	0	0	-7		Dead	Ball Rebo	unds: 1, (
13	Ladji Dembele		13:59	3-4	2-2	0-0	0	2	2	1	0	8	2	0	0	0	0	-6				
Tear	n						2	1	3			0		0								
Tota	ls			34-68	6-14	10-14	8	22	30	18	14	84	20	7	7	6	3	-8				
	eiahton - 92		Po	cord: 3-	n								Т	echn	ical	Fou	ls::N	IONE				

#0 UI	eignion - 92	ne	coru: 3	0																
			FG	3P	FT	Re	bou	nds	Fo	uls	тр	A C	то	ст	Blo	cks	+/-	Shooti	ng By Pe	riod
NO.	Name	Min	M-A	M-A	M-A	OR	DR	тот	PF	FD		AS	10	31	BS	BA	+/-	1 st FG%	15-35	42.9%
13	Mason Miller F	26:31	1-5	1-4	4-4	1	4	5	3	2	7	1	1	0	0	1	1	3PT%	5-18	27.8%
11	Ryan Kalkbrenner C	27:25	5-7	0-1	3-8	3	1	4	3	7	13	1	2	0	2	0	1	FT%	8-11	72.7%
1	Steven Ashworth G	22:06	0-3	0-3	0-0	0	4	4	1	0	0	3	1	1	0	1	4	2 nd FG%	17-27	63.0%
23	Trey Alexander G	37:43	9-19	1-4	4-4	1	10	11	3	3	23	9	5	0	1	3	5	3PT%	5-11	45.5%
55	Baylor Scheierman G	35:48	6-12	3-9	2-3	0	4	4	2	2	17	4	1	0	0	0	13	FT%	10-13	76.9%
33	Fredrick King	12:29	5-6	0-0	2-2	3	2	5	0	2	12	0	1	0	0	0	6	GM FG%	32-62	51.6%
41	Isaac Traudt	13:22	2-3	2-3	0-0	0	1	1	0	0	6	1	0	0	0	0	6	3PT%	10-29	34.5%
5	Francisco Farabello	24:34	4-6	3-4	3-3	0	3	3	2	2	14	0	0	0	0	1	4	FT%	18-24	75.0%
15	Josiah Dotzler	00:03	0-1	0-1	0-0	0	0	0	0	0	0	0	0	1	0	0	0	Dead	Ball Rebo	unds: 5, 0
Tea	m					1	0	1			0		1							
Tote			22 62	10.00	10.04	0	20	20	14	10	02	10	10	2	2	c	0			

 32
 10-29
 18-24
 9
 29
 38
 14
 18
 92
 19
 12
 2
 3
 6
 8

 Technical Fouls::NONE

	IOWA	CREI	-						
Discout local		-	Points from	IOWA	CREI	Period b	y Pe	riod S	coring
	1 7	17 (2 nd 9:17)	Turnovers	13	7		1st	2nd	TOT
Best Scoring Run	7(2 nd 7:54)	9(2nd 10:14)	Paint	24	42				
Lead Changes	1	14	Second Chance	11	9	IOWA	43	41	84
Times Tied		8	Fast Breaks	5	19	CREI	43	49	92
Time with Lead	12:12	23:40	Bench	18	32	CREI	43	49	92
Game Notes:Gavitt Tipoff	Games + Creig	nton ranked 8th in	AP poll; 7th in USA Today	Coaches	poll 🕈 17	,352 is a sello	ut 🕈		

N	CAA					11/10/		arver-l	ama lawke 24 Me	ye Are	ena , l	lowa (City, Io	wa		_						lance:
Maha	ama St 67		Ro	cord: 0-	2											Offi	cials:	D.J. C:	irstense	n, Hob	Kueneman,	I and L
			1	FG	3P	FT	Be	bou	nds	Fo	uls					Blo	cks			Shooti	ing By Pe	eriod
NO.	. Name		Min	M-A	M-A	M-A	OR	DR	тот	PF	FD	TP	AS	то	ST	BS	BA	+/-		FG%	14-33	42.4
22	Darrell Beed	F	12:09	0-1	0-0	0-0	1	2	3	3	0	0	0	0	0	1	0	-7	1.	SPT%	6-15	40.0
23		Ē		1-3	1-3	0-0	0	1	1	4	1	3	0	1	0	0	0	-7	1	FT%	3-3	10
3	CJ Hines	G		3-10	2-5	7-7	0	1	1	4	6	15	5	2	0	0	0	-27	2nd	FG%	9-32	28.
11	Micah Octave	G		0-3	0-2	0-0	2	3	5	3	0	0	0	3	1	0	1	-5	-	3PT%	0-7	0.0
20	Antonio "T.I" Madlock	G		9-22	0-3	5-6	0	6	6	4	3	23	2	4	2	Ō	2	-25		FT%	12-17	70.0
25	Jasteven Walker		31:50	5-8	2-4	1-3	3	6	9	1	2	13	0	2	1	2	0	-30	GM		23-65	35.4
1	Amarr Knox		21:13	1-7	0-3	1-2	2	2	4	3	1	3	0	1	1	0	0	-9		3PT%	6-22	27.3
55	Sean Smith		22:08	4-8	1-2	0-0	0	2	2	2	0	9	Ō	0	0	0	0	-20	1	FT%	15-20	75.0
35	Ubong Okon		13:28	0-2	0-0	1-2	4	4	8	4	2	1	0	2	0	0	0	-8	L	Dood	Ball Reb	undo:
5	Kendal Parker		05:22	0-1	0-0	0-0	0	0	0	0	0	0	0	0	0	0	0	-13		Deau	Dail Neu	Julius.
10	Jabari Williams		01:43	0-0	0-0	0-0	Ō	ō	0	1	0	0	õ	õ	0	Ō	õ	-4				
								-	-	_	-	0		1	<u> </u>	-	-					
	m						4	- 3 -	7													
Tea Tota	als		Re	23-65 cord: 2-		15-20	4	3 30	7 46	29	15	67	7 Te	16	5 ical	3 Fou	3 s::N	-31 ONE				
Tea	als		Re			15-20 FT	16		46		15 uls	67	Te	16 echn	ical	Fou	-	ONE	<u> </u>	shooti	ing By Pe	eriod
Tear Tota owa	als		Re	cord: 2-	0		16 Re	30	46	Fo				16		Fou	s::N			Shooti FG%	ing By Pi 16-34	
Tear Tota owa	- 98	F	Min	cord: 2- FG	0 3P	FT	16 Re	30 8bou	46 inds	Fo	uls	67	Te	16 echn	ical	Fou	s::N	ONE	1 st			47.1
Tear Tota owa	- 98 - Name Patrick McCaffery	F	Min 26:12	cord: 2- FG M-A	0 3P M-A	FT M-A	16 Re	30 ebou	46 Inds TOT	Fo	uls FD	67 TP	Te AS	16 echn TO	ical ST	Fou Blo BS	S::N	ONE +/-	1 st ;	FG%	16-34	47.1 33.3
Tea Tota owa NO	- 98 - Name Patrick McCaffery		Min 26:12 22:18	cord: 2- FG M-A 7-12	0 3P M-A 2-5	FT M-A 6-6	16 0R 0	30 Bbou DR 3	46 Inds TOT 3	Fo PF 0	uls FD 4	67 TP 22	Те АS 1	16 echn TO 0	ST 0	Fou Blo BS 0	S::N	ONE +/- 17	1 st ;	FG% 3PT% FT%	16-34 4-12	47.1 33.3 76.5
Tear Tota owa NO. 22 23	als - 98 - Name Patrick McCaffery Ben Krikke	F	Min 26:12 22:18 18:21	Cord: 2- FG M-A 7-12 5-10	0 3P M-A 2-5 0-0	FT M-A 6-6 3-8	16 0R 0 3	30 abou DR 3 3	46 Inds TOT 3 6	Fo PF 0 3	uls FD 4 8	67 TP 22 13	Te AS 1 2	16 echn TO 0 0	ST 0 2	Blc BS 0 0	s::N BA 0 1	+/- 17 21	1 st	FG% 3PT% FT%	16-34 4-12 13-17	47.1 33.3 76.5 44.1
Tear Tota owa NO 22 23 5	- 98 - 98 - Name Patrick McCaffery Ben Krikke Dasonte Bowen	F	Min 26:12 22:18 18:21 25:52	FG M-A 7-12 5-10 1-6	0 3P M-A 2-5 0-0 0-3	FT M-A 6-6 3-8 0-0	16 08 0 3 1	30 Bbou DR 3 3 1	46 Inds TOT 3 6 2	Fo PF 0 3 2	uls FD 4 8 0	67 TP 22 13 2	AS 1 2 5	16 echn TO 0 0	ST 0 2 0	Fou BIC BS 0 0 0	ecks BA 0 1 0	+/- 17 21 20	1 st	FG% 3PT% FT% FG%	16-34 4-12 13-17 17-38	47.1 33.3 76.5 44.7 29.4
Tear Tota owa 22 23 5 11	- 98 - 98 Patrick McCaffery Ben Krikke Dasonte Bowen Tony Perkins	F G G	Min 26:12 22:18 18:21 25:52	Cord: 2- FG M-A 7-12 5-10 1-6 4-8	0 3P M-A 2-5 0-0 0-3 0-2	FT M-A 6-6 3-8 0-0 4-5	16 0R 0 3 1 2	30 abou br 3 3 1 3	46 Inds TOT 3 6 2 5	Fo PF 0 3 2 1	uls FD 4 8 0 5	67 TP 22 13 2 12	AS 1 2 5 3	16 echn 0 0 2	ST 0 2 0 0	Bio BS 0 0 0	s::N BA 0 1 0 0	+/- 17 21 20 23	1 st	FG% 3PT% FT% FG% 3PT% FT%	16-34 4-12 13-17 17-38 5-17	47.1 33.3 76.9 44.7 29.4 55.6
Tear Tota owa 22 23 5 11 20	- 98 - 98 Patrick McCaffery Ben Krikke Dasonte Bowen Tony Perkins Payton Sandfort	F G G	Min 26:12 22:18 18:21 25:52 28:23	Cord: 2- FG M-A 7-12 5-10 1-6 4-8 5-13	0 3P M-A 2-5 0-0 0-3 0-2 4-10	FT M-A 6-6 3-8 0-0 4-5 3-3	16 0R 0 3 1 2 5	30 Bbou DR 3 3 1 3 7	46 Inds TOT 3 6 2 5 12	Fo PF 0 3 2 1 0	uls FD 4 8 0 5 4	67 TP 22 13 2 12 17	AS 1 2 5 3 4	16 echn 0 0 2 0	ST 0 2 0 0 0	Bio BS 0 0 1 1	Cks BA 0 1 0 0 0 0	+/- 17 21 20 23 28	1 st 2 nd	FG% 3PT% FT% FG% 3PT% FT%	16-34 4-12 13-17 17-38 5-17 10-18	47.1 33.3 76.5 44.7 29.4 55.6 45.8
Tear Tota NO. 22 23 5 11 20 4	-98 -98 Name Patrick McCaffery Ben Krikke Dasorte Bowen Tony Perkins Payton Sandfort Josh Dix	F G G	Min 26:12 22:18 18:21 25:52 28:23 17:30	cord: 2- FG M-A 7-12 5-10 1-6 4-8 5-13 3-4	0 3P M-A 2-5 0-0 0-3 0-2 4-10 1-2	FT M-A 6-6 3-8 0-0 4-5 3-3 0-0	16 0R 0 3 1 2 5 1	30 Bbou BB 3 3 1 3 7 2	46 Inds TOT 3 6 2 5 12 3	Fo PF 0 3 2 1 0 0	uls FD 4 8 0 5 4 0	67 TP 22 13 2 12 17 7	AS 1 2 5 3 4 3	16 chn 0 0 2 0 0	ST 0 2 0 0 0 1	Bio BS 0 0 0 1 1 0	s::N BA 0 1 0 0 0 0 0 0	+/- 17 21 20 23 28 12	1 st 2 nd GM	FG% 3PT% FT% FG% 3PT% FT% FG%	16-34 4-12 13-17 17-38 5-17 10-18 33-72	47.1 33.3 76.5 44.7 29.4 55.6 45.8 31.0
Tear Tota NO. 22 23 5 11 20 4 32	- 98 - 98 Patrick McCaffery Ben Krikke Dasorte Bowen Tony Perkins Payton Sandfort Josh Dix Owen Freeman	F G G	Min 26:12 22:18 18:21 25:52 28:23 17:30 11:51	Cord: 2- FG M-A 7-12 5-10 1-6 4-8 5-13 3-4 1-4	0 3P M-A 2-5 0-0 0-3 0-2 4-10 1-2 0-1	FT M-A 6-6 3-8 0-0 4-5 3-3 0-0 6-9	16 0R 0 3 1 2 5 1 3	30 Bbou 3 3 1 3 7 2 0	46 Inds TOT 3 6 2 5 12 3 3 3	Fo PF 0 3 2 1 0 0 1 2 2 2	uls FD 4 8 0 5 4 0 5 4 0 5	67 22 13 2 12 17 7 8 2 6	Te AS 1 2 5 3 4 3 0 0 2	16 echn 0 0 0 0 2 0 0 1 1 1 0	ST 0 2 0 0 0 1 0 1 0 1 0	Bic Bic Bic Bic Bic Bic Bic Bic Bic Bic Bic Bic Bic Bic Bic Bic Bic Bic Bic Bic Bic Bic D D D D D D D D	s::N BA 0 1 0 0 0 0 1 1 0 0 1 1 0 0 1 1 0 0 1 0 1 0 0 1 0 0 1 0 0 1 0 0 1 0 0 1 0 0 0 1 0 0 0 0 0 0 0 0 0 0 0 0 0	+/- 17 21 20 23 28 12 -4 16 6	1 st 2 nd GM	FG% 3PT% FG% 3PT% FG% 5F% 3PT% FT%	16-34 4-12 13-17 17-38 5-17 10-18 33-72 9-29	47.1 33.3 76.5 44.7 29.4 55.6 45.8 31.0 65.7
Tear Tota Tota NO. 22 23 5 11 20 4 32 13	- 98 - 98 - Mame Patrick McCatfery Ben Krikke Dasonte Bowen Tony Perkins Payton Sandfort Josh Dix Owen Freeman Ladji Dembele	F G G	Min 26:12 22:18 18:21 25:52 28:23 17:30 11:51 14:17	Cord: 2- FG M-A 7-12 5-10 1-6 4-8 5-13 3-4 1-4 1-2	0 3P M-A 2-5 0-0 0-3 0-2 4-10 1-2 0-1 0-1	FT M-A 6-6 3-8 0-0 4-5 3-3 0-0 6-9 0-2	16 0R 0 3 1 2 5 1 3 1 3 1	30 Bbou BB 3 3 1 3 7 2 0 3 3	46 Inds TOT 3 6 2 5 12 3 4	Fo PF 0 3 2 1 0 0 1 2	uls FD 4 8 0 5 4 0 5 4 0 5 2	67 22 13 2 12 17 7 8 2	Te AS 1 2 5 3 4 3 0 0	16 echn 0 0 0 2 0 0 1 1	ST 0 2 0 0 0 1 0 1	Bio B 0 0 1 1 0 1 1 0 1 1 0 1 1 0 1 1 1 0 1 1 1 1 1 1 1 1	s::N BA 0 1 0 0 0 0 1 0 0 0	+/- 17 21 20 23 28 12 -4 16	1 st 2 nd GM	FG% 3PT% FG% 3PT% FG% 5F% 3PT% FT%	16-34 4-12 13-17 17-38 5-17 10-18 33-72 9-29 23-35	47.1 33.3 76.5 44.7 29.4 55.6 45.8 31.0 65.7
Tea Tota Tota NO. 22 23 5 11 20 4 32 13 24	- 98 - 98 Patrick McCaffery Ben Krikke Dasonte Bowen Tony Perkins Payton Sandfort Josh Dix Owen Freeman Ladji Dembele Pryce Sandfort	F G G	Min 26:12 22:18 18:21 25:52 28:23 17:30 11:51 14:17 10:46	Cord: 2- FG M-A 7-12 5-10 1-6 4-8 5-13 3-4 1-4 1-2 2-4	0 3P M-A 2-5 0-0 0-3 0-2 4-10 1-2 0-1 0-1 1-3	FT M-A 6-6 3-8 0-0 4-5 3-3 0-0 6-9 0-2 1-2	16 0R 0 3 1 2 5 1 3 1 3 1 0	30 Bbou DR 3 3 1 3 7 2 0 3 2 0 3 2	46 Inds TOT 3 6 2 5 12 3 3 4 2 3 4 2	Fo PF 0 3 2 1 0 0 1 2 2 2	uls FD 4 8 0 5 4 0 5 4 0 5 2 1	67 22 13 2 12 17 7 8 2 6	Te AS 1 2 5 3 4 3 0 0 2	16 echn 0 0 0 0 2 0 0 1 1 1 0	ST 0 2 0 0 0 1 0 1 0 1 0	Bic Bic Bic Bic Bic Bic Bic Bic Bic Bic Bic Bic Bic Bic Bic Bic Bic Bic Bic Bic Bic Bic D D D D D D D D	BA 0 1 0 0 0 0 0 0 0 0 0 0 0 0 0 0 0 0 0	+/- 17 21 20 23 28 12 -4 16 6	1 st 2 nd GM	FG% 3PT% FG% 3PT% FG% 5F% 3PT% FT%	16-34 4-12 13-17 17-38 5-17 10-18 33-72 9-29 23-35	47.1 33.3 76.5 44.7 29.4 55.6 45.8 31.0 65.7
Tea Tota NO. 22 23 5 11 20 4 32 13 24 2 2	- 98 - 98 Patrick McCaffery Ben Kritike Dasorte Bowen Tony Perkins Payton Sandfort Josh Dix Owen Freeman Ladji Dembele Pryce Sandfort Brock Harding	F G G	Min 26:12 22:18 18:21 25:52 28:23 17:30 11:51 14:17 10:46 14:58	Cord: 2- FG M-A 7-12 5-10 1-6 4-8 5-13 3-4 1-4 1-2 2-4 2-6	0 3P M-A 2-5 0-0 0-3 0-2 4-10 1-2 0-1 0-1 1-3 1-2	FT M-A 6-6 3-8 0-0 4-5 3-3 0-0 6-9 0-2 1-2 0-0	16 08 0 3 1 2 5 1 3 1 0 0 0	30 Bebou 3 3 3 1 3 7 2 0 3 2 0 3 2 0	46 mds TOT 3 6 2 5 12 3 3 4 2 0	Fo PF 0 3 2 1 0 0 1 2 2 2	FD FD 4 8 0 5 4 0 5 2 1 0	67 222 13 2 12 17 7 8 2 6 5	AS 1 2 5 3 4 3 0 0 2 7	16 echn 0 0 0 0 2 0 0 1 1 0 2	ST 0 2 0 0 0 1 0 1 0 1 0 2	Bid BS 0 0 0 1 1 1 0 0 0 0 0 0	BA 0 1 0 0 0 0 0 0 0 0 0 0 0 0 0 0 0 0 0	+/- 17 21 20 23 28 12 -4 16 6 5	1 st 2 nd GM	FG% 3PT% FG% 3PT% FG% 5F% 3PT% FT%	16-34 4-12 13-17 17-38 5-17 10-18 33-72 9-29 23-35	47.1 33.3 76.5 44.7 29.4 55.6 45.8 31.0 65.7
Tear Tota NO. 22 23 5 11 20 4 32 13 24 2 2 0	-98 -98 Patrick McCaffery Ben Krikke Dasorte Bowen Tory Perkins Payton Sandfort Josh Dix Owen Freeman Ladji Dembele Pryce Sandfort Brock Harding Even Brauns	F G G	Min 26:12 22:18 18:21 25:52 28:23 17:30 11:51 14:17 10:46 14:58 03:21	Cord: 2- FG M-A 7-12 5-10 1-6 4-8 5-13 3-4 1-4 1-2 2-4 2-6 1-1	0 3P M-A 2-5 0-0 0-3 0-2 4-10 1-2 0-1 0-1 1-3 1-2 0-0	FT M-A 6-6 3-8 0-0 4-5 3-3 0-0 6-9 0-2 1-2 0-0 0-0 0-0	16 0R 0 3 1 2 5 1 3 1 0 0 0 0	30 30 0 0 3 3 3 3 1 3 3 1 3 7 2 0 3 2 0 3 2 0 2	46 inds TOT 3 6 2 5 12 3 3 4 2 0 2	Fo PF 0 3 2 1 0 0 1 2 2 2 1	uls FD 4 8 0 5 4 0 5 2 1 0 0 0	67 22 13 2 12 17 7 8 2 6 5 2	AS 1 2 5 3 4 3 0 0 2 7 0	16 echn 0 0 0 2 0 0 1 1 1 0 2 0 0	ST 0 2 0 0 0 1 0 1 0 2 0 0 1 0 2 0 0	Bic Bic Bic Bic Bic Bic Bic Bic Bic Bic Bic Bic Bic Bic Bic Bic Bic C C C C C C C C	BA 0 1 0 0 0 0 0 0 0 0 0 0 0 0 0 0 0 0 0	+/- 17 21 20 23 28 12 -4 16 6 5 3 4 2	1 st 2 nd GM	FG% 3PT% FG% 3PT% FG% 5F% 3PT% FT%	16-34 4-12 13-17 17-38 5-17 10-18 33-72 9-29 23-35	47.1 33.3 76.5 44.7 29.4 55.6 45.8 31.0 65.7
Tear Tota NO. 22 23 5 11 20 4 32 13 24 2 0 14	- 98 - 98 Patrick McCaffery Ben Kritke Dasorite Bowen Tony Perkins Payton Sandfort Josh Dix Owen Freeman Ladji Dombele Pryce Sandfort Brock Harding Even Brauns Carter Kingsbury	F G G	Min 26:12 22:18 18:21 25:52 28:23 17:30 11:51 14:17 10:46 14:58 03:21 02:45	Cord: 2- FG M-A 7-12 5-10 1-6 4-8 5-13 3-4 1-4 1-2 2-4 2-6 1-1 1-1	0 3P M-A 2-5 0-0 0-3 0-2 4-10 1-2 0-1 0-1 1-3 1-2 0-0 0-0 0-0 0-0	FT M-A 6-6 3-8 0-0 4-5 3-3 0-0 6-9 0-2 1-2 0-0 0-0 0-0 0-0 0-0	16 08 0 1 2 5 1 3 1 0 0 0 1	30 Bbou DR 3 3 1 3 7 2 0 3 2 0 2 0 2 0 2 0	46 mds ToT 3 6 2 5 12 3 3 4 2 0 2 1	Fo PF 0 3 2 1 0 0 1 2 2 2 1 0	UIS FD 4 8 0 5 4 0 5 4 0 5 2 1 0 0 0 0	67 TP 22 13 2 12 17 7 8 2 6 5 2 2 2	AS 1 2 5 3 4 3 0 0 2 7 0 0 0 0	16 echn 0 0 0 0 2 0 0 1 1 1 0 2 0 0 0 1 1 1 0 0 0 0	ST 0 2 0 0 0 1 0 1 0 2 0 0 0 0 0 0	Blc BS 0 0 1 1 1 0 0 0 0 0 0 0 0 0 0 0 0	BA 0 0 0 0 0 0 0 0 0 0 0 0 0	+/- 17 21 20 23 28 12 -4 16 6 5 3 4	1 st 2 nd GM	FG% 3PT% FG% 3PT% FG% 5F% 3PT% FT%	16-34 4-12 13-17 17-38 5-17 10-18 33-72 9-29 23-35	47.1 33.3 76.5 44.7 29.4 55.6 45.8 31.0 65.7
Tear Tota 00wa 22 23 5 11 20 4 32 13 24 2 13 24 2 0 14 10	- 98 - 98 Patrick McCaffery Ben Krikke Dasorte Bowen Töny Perkins Payton Sandfort Josh Dix Owen Freeman Ladji Dembele Pryce Sandfort Brock Harding Even Brauns Carter Kingsbury Jovone Cater Luc Lakketa	F G G	Min 26:12 22:18 18:21 25:52 28:23 17:30 11:51 14:17 10:46 14:58 03:21 02:45 01:43	Cord: 2- FG M-A 7-12 5-10 1-6 4-8 5-13 3-4 1-4 1-2 2-4 2-6 1-1 1-1 0-1	0 3P M-A 2-5 0-0 0-3 0-2 4-10 1-2 0-1 1-3 1-2 0-0 0-0 0-0 0-0 0-0 0-0 0-0 0	FT M-A 6-6 3-8 0-0 4-5 3-3 0-0 6-9 0-2 1-2 0-0 0-0 0-0 0-0 0-0 0-0	16 0R 0 3 1 2 5 1 3 1 0 0 0 0 1 0 0	30 Bbol DR 3 3 1 3 7 2 0 3 2 0 2 0 1	46 mds ToT 3 6 2 5 12 3 3 4 2 0 2 1 1 1	Fo PF 0 3 2 1 0 0 1 2 2 2 1 0 1 1 0 1 1 0 1 1 0 1 1 0 1 1 1 0 1 1 1 1 1 1 1 1 1 1 1 1 1	uls FD 4 8 0 5 4 0 5 4 0 5 2 1 0 0 0 0 0 0	67 TP 22 13 2 12 17 7 8 2 6 5 2 2 0	AS 1 2 5 3 4 3 0 0 2 7 0 0 0 0 0 0 0	16 echn 0 0 0 0 2 0 0 0 1 1 1 0 0 0 0 0 0 0 0 0	ST 0 2 0 0 0 1 0 1 0 2 0 0 0 0 0 0 0 0 0 0	Bic BS 0 0 0 1 1 0 0 0 0 0 0 0 0 0 0 0 0 0	BA 0 0 0 1 0 0 0 0 0 0 0 0 0 0 0 0 0	+/- 17 21 20 23 28 12 -4 16 6 5 3 4 2	1 st 2 nd GM	FG% 3PT% FG% 3PT% FG% 5F% 3PT% FT%	16-34 4-12 13-17 17-38 5-17 10-18 33-72 9-29 23-35	47.1 33.3 76.5 44.7 29.4 55.6 45.8 31.0 65.7

IOWA 98, ALABAMA STATE 67

Nov. 10, 2023 | Iowa City, Iowa | Carver-Hawkeye Arena

	ASU	IOWA							
		-	Points from	ASU	IOWA	Period b	v Pe	riod S	corina
Biggest lead		31 (2 nd 0:50)	Turnovers	5	20		1st	2nd	TOT
Best Scoring Run	5(1 st 17:13)	9(1 st 0:02)	Paint	26	48				
Lead Changes		2	Second Chance	9	19	ASU	37	30	67
Times Tied		2	Fast Breaks	11	27	IOWA	49	49	98
Time with Lead	00:24	39:17	Bench	26	32	IOWA	49	49	38



2

IOWA 88, ARKANSAS STATE 74

Nov. 23, 2023 | Iowa City, Iowa | Carver-Hawkeye Arena

NC	ZAA,					C	A 1 23 Ca	kan	ketbal ISAS lawke 24 Mer	St.	at le	owa Iowa		wa						Game Du Attend	ne: 7:00 P ration: 2:0 ance: 9,53
	1585 St 74			cord: 1-	•													Off	cials: Josh Whi	ite, Bill Ek, I	Edwin You
Arkar	1585 51 74		ne	FG	3 3P	FT	Re	bou	nds	Fo	uls					Blo	cks		Shooti	ng By Pe	riod
NO.	Name		Min	M-A	M-A	M-A			тот		FD	ΤР	AS	то	ST	BS	BA	+/-	1 st FG%	14-37	37.8%
35	Izaiyah Nelson	F	06:52	0-0	0-0	0-0	2	1	3	4	0	0	0	1	0	0	0	-6	3PT%	6-13	46.29
0	Caleb Fields	G	18:37	5-6	3-3	1-1	0	1	1	5	2	14	3	3	1	0	1	-4	FT%	5-7	71.49
2	Freddy Hicks	G	33:03	7-18	3-4	4-7	4	5	9	5	6	21	7	3	1	1	3	-10	2nd FG%	14-31	45.29
6	Taryn Todd	G	34:38	7-17	1-4	1-3	0	6	6	4	4	16	2	5	2	0	2	-22	3PT%	4-11	36.49
10	Avery Felts	G	13:19	0-2	0-2	0-0	0	0	0	3	0	0	0	0	0	0	0	-11	FT%	3-10	309
3	Derrian Ford		21:52	4-7	2-3	1-2	3	4	7	2	2	11	2	1	1	0	1	-2	GM FG%	28-68	41.29
45	Dyondre Dominguez		31:54	4-14	1-5	0-0	2	6	8	4	1	9	1	2	0	1	1	-5	3PT%	10-24	41.79
8	Lado Laku		09:42	1-1	0-0	1-4	3	1	4	2	2	3	0	1	0	1	0	-1	FT%	8-17	47.19
7	Zane Butler		21:11	0-2	0-2	0-0	0	1	1	1	0	0	0	0	0	0	0	-9	Dead	Ball Rebo	unde 5
23	Julian Lual		08:52	0-1	0-1	0-0	1	2	3	0	0	0	1	2	0	1	0	0	Doud	Bannicoc	unus. 0
Tear							1	1	2	-	-	0		0	÷		-				
Tota		_		28-68	10-24	8-17	16	28	44	30	17	74	16	18	5	4	8	-14			
owa	- 88		Re	cord: 3- FG	1 3P	FT	Po	bou	nde	Fo	ulo	1		-	_				-		
NO.	Name		Min	M-A	-		110	oou									oke		Shooti	na By Pa	nind
22	Patrick McCaffery	F	00.00		M-A	M-A	OR	DR	тот		FD	TΡ	AS	то	sт	BIC	BA	+/-	Shooti 1 st FG%	ng By Pe 15-29	
23	Ben Krikke		30:29	3-8	M-A 1-3	M-A 3-5	OR 1	DR 3	тот 4			TP 10	AS 2	то 0	ST 0			+/- 17			51.7
		F	30:29	3-8 10-14						PF	FD			-		BS	ВА		1 st FG%	15-29	51.79 16.79
5	Dasonte Bowen				1-3	3-5	1	3	4	PF 0	FD 5	10	2	0	0	BS 0	ва 0	17	1 st FG% 3PT%	15-29 1-6	51.79 16.79 78.39
5 11		F	33:05	10-14	1-3 0-1	3-5 5-8	1	3 8	4 9	РF 0 3	FD 5 5	10 25	2	03	0 4	вs 0 3	ва 0 1	17 18	1 st FG% 3PT% FT%	15-29 1-6 18-23	51.79 16.79 78.39 41.49
	Dasonte Bowen	F	33:05 28:56	10-14 4-5	1-3 0-1 0-0	3-5 5-8 9-10	1 1 0	3 8 2	4 9 2	PF 0 3 3	FD 5 5 7	10 25 17	2 2 3	0 3 0	0 4 3	BS 0 3 0	ва 0 1 0	17 18 16	1 st FG% 3PT% FT% 2 nd FG%	15-29 1-6 18-23 12-29	51.79 16.79 78.39 41.49 16.79
11	Dasonte Bowen Tony Perkins	F G G	33:05 28:56 31:56	10-14 4-5 4-13	1-3 0-1 0-0 0-2	3-5 5-8 9-10 3-4	1 1 0 2	3 8 2 4	4 9 2 6	PF 0 3 3 3	FD 5 5 7 2	10 25 17 11	2 2 3 2	0 3 0 1	0 4 3 2	BS 0 3 0 2	BA 0 1 0 1	17 18 16 20	1 st FG% 3PT% FT% 2 nd FG% 3PT%	15-29 1-6 18-23 12-29 1-6	51.79 16.79 78.39 41.49 16.79 60.99
11 20	Dasonte Bowen Tony Perkins Payton Sandfort	F G G	33:05 28:56 31:56 24:09	10-14 4-5 4-13 2-10	1-3 0-1 0-0 0-2 0-4	3-5 5-8 9-10 3-4 3-4	1 1 0 2 5	3 8 2 4 3	4 9 2 6 8	PF 0 3 3 3 3	FD 5 7 2 3	10 25 17 11 7	2 2 3 2 4	0 3 0 1	0 4 3 2 0	BS 0 3 0 2 0	BA 0 1 0 1 2	17 18 16 20 12	1 st FG% 3PT% FT% 2 nd FG% 3PT% FT%	15-29 1-6 18-23 12-29 1-6 14-23	51.79 16.79 78.39 41.49 16.79 60.99 46.69
11 20 4	Dasonte Bowen Tony Perkins Payton Sandfort Josh Dix	F G G	33:05 28:56 31:56 24:09 18:48	10-14 4-5 4-13 2-10 2-2	1-3 0-1 0-0 0-2 0-4 1-1	3-5 5-8 9-10 3-4 3-4 5-6	1 1 0 2 5 1	3 8 2 4 3 4	4 9 2 6 8 5	PF 0 3 3 3 3 1	FD 5 7 2 3 3	10 25 17 11 7 10	2 2 3 2 4 0	0 3 0 1 1 0	0 4 3 2 0 0	BS 0 3 0 2 0 1	BA 0 1 0 1 2 0	17 18 16 20 12 5	1 st FG% 3PT% FT% 2 nd FG% 3PT% FT% GM FG%	15-29 1-6 18-23 12-29 1-6 14-23 27-58	51.79 16.79 78.39 41.49 16.79 60.99 46.69
11 20 4 24	Dasonte Bowen Tony Perkins Payton Sandfort Josh Dix Pryce Sandfort	F G G	33:05 28:56 31:56 24:09 18:48 08:44	10-14 4-5 4-13 2-10 2-2 0-1	1-3 0-1 0-0 0-2 0-4 1-1 0-1	3-5 5-8 9-10 3-4 3-4 5-6 0-0	1 1 2 5 1 0	3 8 2 4 3 4 0	4 9 2 6 8 5 0	PF 0 3 3 3 3 1 1	FD 5 7 2 3 3 0	10 25 17 11 7 10 0	2 2 3 2 4 0 0	0 3 0 1 1 0 0 0	0 4 3 2 0 0 0 0	BS 0 3 0 2 0 1 0	BA 0 1 0 1 2 0 0	17 18 16 20 12 5 -3	1 st FG% 3PT% FT% 2 nd FG% 3PT% FT% 3PT% FT%	15-29 1-6 18-23 12-29 1-6 14-23 27-58 2-12	51.79 16.79 78.39 41.49 16.79 60.99 46.69 16.79 69.69
11 20 4 24 32	Dasonte Bowen Tony Perkins Payton Sandfort Josh Dix Pryce Sandfort Owen Freeman	F G G	33:05 28:56 31:56 24:09 18:48 08:44 09:02	10-14 4-5 4-13 2-10 2-2 0-1 2-4	1-3 0-1 0-0 0-2 0-4 1-1 0-1 0-0	3-5 5-8 9-10 3-4 3-4 5-6 0-0 3-7	1 1 0 2 5 1 0 0	3 8 2 4 3 4 0 3	4 9 2 6 8 5 0 3	PF 0 3 3 3 3 1 1 1 3	FD 5 5 7 2 3 3 0 4	10 25 17 11 7 10 0 7	2 2 3 2 4 0 0 0	0 3 0 1 1 0 0 1	0 4 3 2 0 0 0 0 0	BS 0 3 0 2 0 1 0 2 2 2	BA 0 1 0 1 2 0 0 0 0 0	17 18 16 20 12 5 -3 -6	1 st FG% 3PT% FT% 2 nd FG% 3PT% FT% 3PT% FT%	15-29 1-6 18-23 12-29 1-6 14-23 27-58 2-12 32-46	51.79 16.79 78.39 41.49 16.79 60.99 46.69 16.79 69.69
11 20 4 24 32 13	Dasonte Bowen Tony Perkins Payton Sandfort Josh Dix Pryce Sandfort Owen Freeman Ladji Dembele Brock Harding	F G G	33:05 28:56 31:56 24:09 18:48 08:44 09:02 08:21	10-14 4-5 4-13 2-10 2-2 0-1 2-4 0-0	1-3 0-1 0-0 0-2 0-4 1-1 0-1 0-0 0-0	3-5 5-8 9-10 3-4 3-4 5-6 0-0 3-7 0-0	1 1 2 5 1 0 0 0	3 8 2 4 3 4 0 3 1	4 9 2 6 8 5 0 3 1	PF 0 3 3 3 3 1 1 3 0	FD 5 5 7 2 3 3 0 4 0	10 25 17 11 7 10 0 7 0	2 2 3 2 4 0 0 0 1	0 3 0 1 1 0 0 1 0	0 4 3 2 0 0 0 0 0 1	BS 0 2 0 1 0 2 0 2 0	BA 0 1 0 1 2 0 0 0 0 0 0	17 18 16 20 12 5 -3 -6 -5	1 st FG% 3PT% FT% 2 nd FG% 3PT% FT% 3PT% FT%	15-29 1-6 18-23 12-29 1-6 14-23 27-58 2-12 32-46	51.79 16.79 78.39 41.49 16.79 60.99 46.69 16.79 69.69
11 20 4 24 32 13 2 Tear	Dasonte Bowen Tony Perkins Payton Sandfort Josh Dix Pryce Sandfort Owen Freeman Ladij Dembele Brock Harding n	F G G	33:05 28:56 31:56 24:09 18:48 08:44 09:02 08:21	10-14 4-5 4-13 2-10 2-2 0-1 2-4 0-0 0-1	1-3 0-1 0-2 0-4 1-1 0-1 0-0 0-0 0-0 0-0	3-5 5-8 9-10 3-4 3-4 5-6 0-0 3-7 0-0	1 1 2 5 1 0 0 0 0	3 8 2 4 3 4 0 3 1 0	4 9 2 6 8 5 0 3 1 0	PF 0 3 3 3 3 1 1 3 0	FD 5 5 7 2 3 3 0 4 0	10 25 17 11 7 10 0 7 0 1	2 2 3 2 4 0 0 0 1	0 3 0 1 1 0 0 1 0 1 0 1	0 4 3 2 0 0 0 0 0 1	BS 0 2 0 1 0 2 0 2 0	BA 0 1 0 1 2 0 0 0 0 0 0	17 18 16 20 12 5 -3 -6 -5	1 st FG% 3PT% FT% 2 nd FG% 3PT% FT% 3PT% FT%	15-29 1-6 18-23 12-29 1-6 14-23 27-58 2-12 32-46	51.79 16.79 78.39 41.49 16.79 60.99 46.69 16.79 69.69
11 20 4 24 32 13 2 Tear	Dasonte Bowen Tony Perkins Payton Sandfort Josh Dix Pryce Sandfort Owen Freeman Ladij Dembele Brock Harding n	F G G	33:05 28:56 31:56 24:09 18:48 08:44 09:02 08:21	10-14 4-5 4-13 2-10 2-2 0-1 2-4 0-0 0-1	1-3 0-1 0-2 0-4 1-1 0-1 0-0 0-0 0-0 0-0	3-5 5-8 9-10 3-4 3-4 5-6 0-0 3-7 0-0 1-2	1 1 2 5 1 0 0 0 0 1	3 8 2 4 3 4 0 3 1 0 0	4 9 2 6 8 5 0 3 1 0 1	PF 0 3 3 3 3 3 1 1 1 3 0 0 0	FD 5 5 7 2 3 3 0 4 0 1	10 25 17 11 7 10 0 7 0 1 0	2 2 3 2 4 0 0 0 1 0 1 0	0 3 0 1 1 0 0 1 0 1 0 7	0 4 3 2 0 0 0 0 1 1 1	BS 0 2 0 1 0 2 0 0 0 8	BA 0 1 0 1 2 0 0 0 0 0 0 0 0 0	17 18 16 20 12 5 -3 -6 -5 -4 14	1 st FG% 3PT% FT% 2 nd FG% 3PT% FT% 3PT% FT%	15-29 1-6 18-23 12-29 1-6 14-23 27-58 2-12 32-46	51.7% 16.7% 78.3% 41.4% 16.7% 60.9% 46.6% 16.7% 69.6%
11 20 4 24 32 13 2 Tear	Dasonte Bowen Tony Perkins Payton Sandfort Josh Dix Pryce Sandfort Owen Freeman Ladij Dembele Brock Harding n	F G G	33:05 28:56 31:56 24:09 18:48 08:44 09:02 08:21	10-14 4-5 4-13 2-10 2-2 0-1 2-4 0-0 0-1 27-58	1-3 0-1 0-0 0-2 0-4 1-1 0-1 0-0 0-0 0-0 0-0 2-12	3-5 5-8 9-10 3-4 3-4 5-6 0-0 3-7 0-0 1-2 32-46	1 1 1 2 5 1 0 0 0 0 0 1 1 11	3 8 2 4 3 4 0 3 1 0 0 28	4 9 2 6 8 5 0 3 1 0 1 39	PF 0 3 3 3 3 3 1 1 1 3 0 0 0 17	FD 5 5 7 2 3 3 0 4 0 1 30 30	10 25 17 11 7 10 0 7 0 1 0 88	2 2 3 2 4 0 0 0 1 0 1 0 1 1 4 7 6	0 3 0 1 1 0 0 1 0 1 0 7 echn	0 4 3 2 0 0 0 0 1 1 1 1 1 1 1 1	BS 0 3 0 2 0 1 0 2 0 0 0 0 8 Foul	BA 0 1 0 1 2 0 0 0 0 0 0 0 0 0 0 0 0 0 0 0	17 18 16 20 12 5 -3 -6 -5 -4 14	1 st FG% 3PT% FT% 2 nd FG% 3PT% FT% 3PT% FT%	15-29 1-6 18-23 12-29 1-6 14-23 27-58 2-12 32-46	51.7% 16.7% 78.3% 41.4% 16.7% 60.9% 46.6% 16.7% 69.6%
11 20 4 24 32 13 2 Tear Tota	Dasonte Bowen Tony Perkins Payton Sandfort Josh Dix Pryce Sandfort Owen Freeman Ladji Dembele Brock Harding m is	F G G	33:05 28:56 31:56 24:09 18:48 08:44 09:02 08:21 06:30	10-14 4-5 4-13 2-10 2-2 0-1 2-4 0-0 0-1 27-58	1-3 0-1 0-0 0-2 0-4 1-1 0-1 0-0 0-0 0-0 2-12	3-5 5-8 9-10 3-4 3-4 5-6 0-0 3-7 0-0 1-2	1 1 1 2 5 1 0 0 0 0 0 1 1 11	3 8 2 4 3 4 0 3 1 0 0	4 9 2 6 8 5 0 3 1 0 1 39	PF 0 3 3 3 3 3 1 1 1 3 0 0 0	FD 5 5 7 2 3 3 0 4 0 1 30 30	10 25 17 11 7 10 0 7 0 1 0 88	2 2 3 2 4 0 0 0 1 0 1 1 0 1 4 7 6 0 0 1 0 0 1 0 0 1 0 0 1 0 0 0 1 1 0 0 0 0 1 1 0	0 3 0 1 1 0 0 1 0 1 0 7 echn	0 4 3 2 0 0 0 0 1 1 1 1 1 1 1 1	8 8 8 8 8 8 8 8 8 8 8 8 8 8	BA 0 1 0 1 2 0 0 0 0 0 0 0 0 0 0 0 0 0 0	17 18 16 20 12 5 -3 -6 -5 -4 14	1 st FG% 3PT% FT% 2 nd FG% 3PT% FT% 3PT% FT%	15-29 1-6 18-23 12-29 1-6 14-23 27-58 2-12 32-46	51.7% 16.7% 78.3% 41.4% 16.7% 60.9% 46.6% 16.7% 69.6%

	A00	10114	Points from	ASII	IOWA	Period b	-		
Biggest lead	a (481 aa aa)	16 (2 nd 18:21)		400	10114	Period D	у Реі	rioa S	coring
biyyesi leau	0 (15120:00)	16 (210 18:21)	Turnovers	4	17		1st	2nd	TOT
Best Scoring Run	6(1st 4:54)	14(2nd 18:21)	Paint	34	44				
Lead Changes		0	Second Chance	10	13	ASU	39	35	74
Times Tied		1	Fast Breaks	8	21	IOWA	49	39	88
Time with Lead	00:00	39:22	Bench	23	18	IOWA	49	39	00
							_		



@INWAHIMP4



OKLAHOMA 79, IOWA 67

Nov. 23, 2023 | La Jolla, Calif. | LionTree Arena

	nma - 79		Po	cord: 5-	0	c	11/2)kla 13/23 I	ketbal hom .ionTre 24 Mer	a a	t lov	Na a Joli				Of	licials	: Gerry	Pollard, DJ Car		ration: 2: ance: 3,5
	Name		Min	FG M-A	3P M-A	FT M-A	-		nds TOT	Fo PF		ΤР	AS	то	ST	Blo BS	CKS BA	+/-	Shooti 1 st FG%	ng By Pe 15-35	riod 42.9%
10	Sam Godwin	F	19:45	5-7	0-0	1-2	3	2	5	1	3	11	0	1	0	1	1	4	3PT%	2-12	16.79
14	Jalon Moore	F	25:42	6-7	1-1	5-5	2	3	5	3	5	18	0	1	1	2	0	1	FT%	4-4	1009
2	Javian McCollum	G	34:27	6-11	2-5	0-0	0	1	1	0	0	14	3	3	0	0	0	13	2 nd FG%	16-29	55.29
3	Otega Oweh	G	31:33	6-10	0-0	1-2	0	4	4	3	3	13	0	1	4	0	1	9	3PT%	2-8	25.09
12	Milos Uzan	G	32:17	2-7	0-3	0-0	0	5	5	3	1	4	9	0	0	0	1	4	FT%	9-11	81.89
0	Le'Tre Darthard		19:00	1-8	0-5	2-2	0	0	0	1	1	4	0	2	1	0	0	7	GM FG%	31-64	48.49
1	John Hugley IV		17:23	3-6	0-1	2-2	1	3	4	4	1	8	2	0	1	0	1	8	3PT%	4-20	20.09
5	Rivaldo Soares		16:36	2-7	1-4	0-0	0	4	4	0	0	5	1	0	0	1	0	10	FT%	13-15	86.7%
45	Luke Northweather		03:17	0-1	0-1	2-2	0	0	0	0	1	2	0	0	1	0	0	4	Dead	Ball Rebo	unds: 0
Tean	ı						3	4	7			0		0							
Tota	s			31-64	4-20	13-15	9	26	35	15	15	79	15	8	8	4	4	12			
owa -	67		Re	cord: 3-	2				nde				Te	echn	ical	Foul	s::N	ONE			

													то							
NO.	Name	Min	M-A	M-A	M-A	OR	DR	тот	PF	FD	IP	AS	10	51	BS	BA	+/-	1 st FG%	10-34	29.4%
22	Patrick McCaffery	23:30	1-7	0-3	0-0	0	3	3	0	0	2	0	1	0	0	2	-13	3PT%	0-10	0.0%
23	Ben Krikke	28:24	4-9	0-0	3-3	1	2	3	3	4	11	1	1	0	0	0	-17	FT%	4-4	100%
5	Dasonte Bowen 0	a 24:09	3-8	0-1	1-2	3	0	3	3	2	7	1	2	1	0	0	-13	2 nd FG%	14-33	42.4%
11	Tony Perkins C	a 21:42	1-10	0-4	4-6	4	2	6	1	3	6	2	2	0	0	2	-14	3PT%	4-13	30.8%
20	Payton Sandfort 0	a 24:38	5-10	0-5	2-2	3	4	7	2	3	12	1	2	1	0	0	-13	FT%	11-14	78.6%
32	Owen Freeman	19:26	5-10	0-0	3-3	3	4	7	3	2	13	0	2	1	3	0	2	GM FG%	24-67	35.8%
4	Josh Dix	15:51	1-3	1-2	0-0	0	0	0	0	0	3	1	0	0	0	0	1	3PT%	4-23	17.4%
2	Brock Harding	15:22	2-4	2-3	0-0	0	2	2	1	0	6	2	0	1	0	0	1	FT%	15-18	83.3%
24	Pryce Sandfort	15:22	2-5	1-4	0-0	0	3	3	1	0	5	1	0	0	0	0	1	Dead	Ball Rebo	unds: 2, 0
13	Ladji Dembele	11:36	0-1	0-1	2-2	1	2	3	1	1	2	1	3	0	1	0	5			
Tear	n					3	4	7			0		1							
Tota	ls		24-67	4-23	15-18	18	26	44	15	15	67	10	14	4	4	4	-12			
												Т	echn	ical	Fou	ls::N	ONE			

	OKA	IOWA	ļ						
Biggest lead	-		Points from	OKA	IOWA	Period b	y Pe	riod S	coring
biggest lead	22 (2 nd 4:11)	0 (15:20:00)	Turnovers	20	13		1st	2nd	TOT
Best Scoring Run	7(1st 11:18)	7(2 nd 2:22)	Paint	46	34				
Lead Changes	C	1	Second Chance	8	13	ОКА	36	43	79
Times Tied	1		Fast Breaks	15	5	IOWA	24	43	67
Time with Lead	39:28	00:00	Bench	19	29	IOWA	24	43	67



IOWA 103, NORTH FLORIDA 78

Nov. 29, 2023 | Iowa City, Iowa | Carver-Hawkeye Arena

NC	ад						N	orth arver-l	sketba I Flo Hawke -24 Me	rida we A	at rena	lowa		wa			01	ficials:	Kelvi	Pleiler Tirr	Game Du Attend	ne: 8:00 Pf ration: 1:4 ance: 8,64 hane Stagg
North	Florida - 78		Re	cord: 4	-4												0.	incluis.	itery i		ounier, o	nune oragg
				FG	3P	FT	Re	bou	nds	Fo	uls	ΤР	AS	то	ST	Blo	cks	+/-		Shooti	ng By Pe	riod
NO.	Name		Min	M-A	M-A	M-A	OR	DR	тот	PF	FD		~5		51	BS	BA	- /-	1 ⁵¹	FG%	16-33	48.5%
5	Dorian James	F	24:17	2-7	0-0	0-0	3	0	3	3	3	4	0	1	1	0	2	-13		3PT%	7-16	43.8%
2	Chaz Lanier	0		7-9	2-2	0-0	0	4	4	0	0	16	1	5	2	0	1	-7		FT%	4-6	66.7%
11	Nate Lliteras	0		3-10	2-7	0-0	0	7	7	1	1	8	0	0	0	0	0	-10	2 ⁿ	d FG%	14-33	42.4%
33	Oscar Berry	0	a 18:14	1-4	1-3	0-0	0	2	2	1	1	3	1	1	2	0	1	-17		3PT%	5-15	33.3%
55	Ametri Moss	0	a 20:58	6-9	0-0	1-1	0	2	2	1	1	13	1	2	0	0	0	-17		FT%	2-3	66.7%
1	Jah Nze		08:09	1-4	1-3	0-0	0	0	0	2	0	3	0	2	0	0	1	-10	GN	IFG%	30-66	45.5%
32	Jake van der H	leijden	21:01	2-5	1-3	2-2	1	1	2	3	2	7	0	0	0	0	0	-17		3PT%	12-31	38.7%
0	Jasai Miles		19:01	3-6	1-2	1-1	5	2	7	2	1	8	1	2	1	0	1	-10		FT%	6-9	66.7%
4	Trent Coleman	I III	06:08	0-2	0-2	0-0	0	0	0	2	0	0	1	0	0	0	0	-9	_	Dead	Ball Rebo	unds: 1, 0
12	Jaylen Smith		19:02	5-9	4-8	1-3	0	2	2	3	1	15	1	2	0	0	0	-8				
13	Max Hrdlicka		04:02	0-1	0-1	1-2	0	0	0	0	1	1	0	0	1	0	0	-6				
21	Brandon Rasm	nussen	01:38	0-0	0-0	0-0	0	0	0	1	0	0	0	0	0	0	0	-1				
Tear	n						0	0	0			0		3								
Tota	ls			30-66	12-3	6-9	9	20	29	19	11	78	6	18	7	0	6	-25				
													Te	echr	nical	Fou	Is::N	IONE				
owa	- 103		Be	cord: 5	.2																	
			1	FG	3P	FT	B	ebou	inds	Fo	uls					Blo	ocks			Shooti	ng By Pe	eriod
NO.	Name		Min	M-A	M-A	M-A	OR	DR	тот	PF	FD	TP	AS	то	ST	BS	BA	+/-	15	FG%	17-31	54.8%
22	Patrick McCaff	ferv f	28:58	7-13	2-2	0-0	0	5	5	0	1	16	1	3	1	0	0	19		3PT%	4-5	80.0%
23	Ben Krikke	. ,	29:39	5-9	0-0	11-11	1	1	2	3	7	21	0	2	1	0	0	9		FT%	9-12	75%
5	Dasonte Bowe	n G	17:20	2-4	1-2	4-4	1	0	1	1	2	9	3	0	1	0	0	2	201	d FG%	19-30	63.3%
11	Tony Perkins	G	30:20	8-10	2-3	3-4	0	2	2	1	2	21	2	1	1	0	0	18	-	3PT%	4-9	44.4%
20	Payton Sandfo			4.7	2-4	0-0	Ō	8	8	2	0	10	2	1	1	Ō	õ	15		FT%	14-14	100%
4	Josh Dix		16:47	3-4	1-2	0-0	0	3	3	0	0	7	4	1	0	1	0	9	G	I FG%	36-61	59.0%
32	Owen Freema	n	18:53	6-8	0-0	4-4	3	2	5	1	4	16	1	0	3	5	0	25	Gin	3PT%	8-14	57.1%
2	Brock Harding		10:34	0-2	0-0	0-0	0	1	1	0	0	0	2	0	0	0	0	9		FT%	23-26	88.5%
13	Ladji Dembele		13:36	0-2	0-0	1-2	0	1	1	3	2	1	1	2	0	0	0	10	L		Ball Rebo	
24	Pryce Sandfort		10:40	1-2	0-1	0-1	1	2	3	0	1	2	1	0	1	0	0	6		Dead	Dan Mebu	iunus: 1, t
0	Even Brauns		01:27	0-0	0-0	0-0	0	0	0	0	0	0	0	0	0	0	0	2				
14	Carter Kingsbu	Inv.	00:52	0-0	0-0	0-0	0	1	1	0	0	0	0	0	0	0	0	1				
Tear		,	00.02	0.0	0.0	0.0	1	3	4	ľ	5	0		1	1	0	0	1				
Tota			_	36-61	8-14	23-26	7	29	36	11	19	103	17	11	9	6	0	25				
rota	15			30-01	0*14	20-20	/	29	30	рп	19	103										
	_												Т	echr	nical	Fou	IS::N	IONE				
		UNF	IOW	A	Points	from		UN	E IO	WA	TE											
	est lead	5 (1 st 18:50)	an und		Turno		_	15		28	1 P	erio	y a c	Peri	od S	scori	na					

LINE	IOWA							
	-	Points from	UNF	IOWA	Period h	NY Do	P hoir	coring
		Turnovers	15	28	Ferroure	-		TOT
9(1 st 8:52)	12(1 st 5:40)	Paint	34	46				
	9	Second Chance	6	10	UNF	43	35	78
	1	Fast Breaks	7	20	1014/4	47	EC	103
02:33	36:04	Bench	34	26	IOWA	4/	50	103
	9(1 st 8:52)	5 (1 st 18:50) 25 (2 nd 0:52) 9(1 st 8:52) 12(1 st 5:40) 9 1	5 (1st 18:50) 25 (2 nd 0:52) Points from 9(1 st 8:52) 12(1 st 5:40) Paint 9 Second Chance 1 Fast Breaks	S (1 ^{s1} 18:50) 25 (2 nd 0:52) Points from UNF 9(1 ^{s1} 8:52) 12(1 ^{s1} 5:40) Paint 34 9 9 Second Chance 6 1 Fast Breaks 7	S(1 st 18:50) 25 (2 nd 0.52) Points from UNF IOWA 9(1 st 8:52) 12(1 st 15:52) Turnovers 15 28 9(1 st 8:52) 12(1 st 15:52) Paint 34 46 9 9 Second Chance 6 10 1 Fast Breaks 7 20	S (1 st 18:50) 25 (2 ^{sd} 0:52) Points from UNF [0VM] Period b 9 (1 st 8:52) 12 (1 st 5:40) Paint 34 46 UNF 9 Second Chance 6 10 UNF UNF UNF 1 Fast Breaks 7 20 I/WA	S (1 st 18:50) 25 (2 ^{sd} 0:52) Points from UNF 0VM. Period by P	S (1 st 1850) 25 (2 ^{vd} 0.52) Points from Turnovers UNF [100WA] Period by Period S Period by Period S 9 (1 st 852) 12 (1 st 544) Paint 34 46 Ist 1st 2st 1st 1st 2st 1st 2st

				cord: 4-		C	11/2	Seto	ketbal In Ha LionTre 24 Mer	all a	t lov	wa a Joli				0	ficials	s: Gerr	y Polla	rd, Randy	Game Tir Game Du Attend	ration: 2: ance: 3,9
seloi	i Hall - 72		ne	FG	2 3P	FT	Re	bou	nds	Fo	ıls					Blo	rks			Shooti	ng By Pe	riod
NO.	Name		Min	M-A	M-A	M-A		DR			FD	TP	AS	то	ST	BS	BA	+/-	1 st	FG%	11-40	27.5%
14	Dre Davis	F	34:50	6-16	0-3	6-6	3	4	7	1	4	18	3	2	2	0	1	-6		3PT%	4-11	36.49
15	Jaden Bediako	С	32:52	5-10	0-0	1-2	7	4	11	2	3	11	1	0	1	1	0	-3		FT%	7-8	87.5%
0	Dylan Addae-Wusu	G	31:37	4-9	3-6	0-0	3	4	7	4	0	11	3	0	1	0	0	-17	ond	FG%	16-35	45.7%
1	Kadary Richmond	G	31:47	4-15	0-3	0-0	0	3	3	3	3	8	3	2	1	0	0	-16	~	3PT%	4-16	25.09
2	Al-Amir Dawes	G	34:15	4-14	4-12	2-2	0	1	1	2	1	14	2	2	0	0	0	-9		FT%	3-4	75%
9	Arda Ozdogan		04:36	0-1	0-0	0-0	0	0	0	1	0	0	0	0	0	0	0	-6	GM	FG%	27-75	36.09
7	Sadraque NgaNga		05:11	0-1	0-0	0-0	0	1	1	1	0	0	0	0	0	0	1	-7		3PT%	8-27	29.69
13	Jaquan Sanders		01:55	1-1	0-0	0-0	0	0	0	0	0	2	0	0	0	0	0	-1		FT%	10-12	83.39
21	Isaiah Coleman		22:32	3-8	1-3	1-2	2	3	5	4	2	8	2	0	3	0	0	2	-	Dead	Ball Rebo	unds: 1
22	Malachi Brown		00:26	0-0	0-0	0-0	0	0	0	0	0	0	0	0	0	0	0	-2				
Tear	n						1	2	3			0		0								
Tear Tota				27-75	8-27	10-12	•	2 22	3 38	18	13	0 72	14	0	8	1	2	-13				
	ls		Re	cord: 4-	2		16	22	38					6		1 Foul	s::N					
Tota owa	l s - 85			cord: 4-	2 3P	FT	16 Re	22 bou	38 nds	Fo	uls		Te	6 echn		Blo	s::N	ONE			ng By Pe	
Tota owa NO.	ls - 85 Name		Min	FG M-A	2 3P M-A	FT M-A	16 Re	22 ebou	38 nds TOT	Fo	uls FD	72 TP	Te AS	6 echn TO	ical ST	Blo BS	S::N cks BA	ONE +/-	1 st	FG%	18-30	60.09
NO.	Is - 85 Name Patrick McCaffery		Min 27:19	FG M-A 4-7	2 3P M-A 1-2	FT M-A 1-1	16 Re or	22 bou DR 6	38 nds TOT 6	Fo PF 0	uls FD	72 TP 10	Те АS 2	6 echn TO 1	ical ST 0	Blo BS 0	cks BA	ONE +/- 8	1 st	FG% 3PT%	18-30 3-9	60.0 ⁴ 33.3 ⁴
NO. 22 23	Is - 85 Name Patrick McCaffery Ben Krikke	F	Min 27:19 31:48	FG M-A 4-7 8-10	2 3P M-A 1-2 0-0	FT M-A 1-1 3-4	16 0R 0	22 bou DR 6 1	38 nds TOT 6 1	Fo PF 0 3	uls FD 1 5	72 TP 10 19	AS 2 5	6 echn 1 1	ST 0 0	Blo BS 0	CKS BA 1 0	+/- 8 11	Ĺ	FG% 3PT% FT%	18-30 3-9 5-5	60.09 33.39 1009
NO. 22 23 5	s S Aame Patrick McCaffery Ben Krikke Dasonte Bowen	F	Min 27:19 31:48 15:15	FG M-A 4-7 8-10 1-1	2 3P M-A 1-2 0-0 0-0	FT M-A 1-1 3-4 1-1	16 0R 0 0	22 bou DR 6 1	38 nds TOT 6 1 1	Fo PF 0 3 2	uls FD 1 5	72 TP 10 19 3	AS 2 5 2	6 echn 1 1	ST 0 0 0	Blo BS 0 0 0	s::N cks BA 1 0 0	+/- 8 11 -1	Ĺ	FG% 3PT%	18-30 3-9	60.0 ⁴ 33.3 ⁴
NO. 22 23 5 11	Is 85 Name Patrick McCaffery Ben Krikke Dasonte Bowen Tony Perkins	F G G	Min 27:19 31:48 15:15 31:11	FG M-A 4-7 8-10 1-1 4-7	2 3P M-A 1-2 0-0 0-0 1-2	FT M-A 1-1 3-4 1-1 5-7	16 0R 0 0 0 0	22 bou DR 6 1 1 5	38 nds TOT 6 1 1 5	Fo PF 0 3 2 1	uls FD 1 5 1 5	72 TP 10 19 3 14	AS 2 5 2 5	6 chn 1 1 1 2	ST 0 0 0 1	Blo BS 0 0 0	s::N cks BA 1 0 0 0	+/- 8 11 -1 5	Ĺ	FG% 3PT% FT% FG% 3PT%	18-30 3-9 5-5 13-25 4-10	60.09 33.39 1009 52.09 40.09
NO. 22 23 5 11 20	IS 85 Name Patrick McCaffery Ben Krikke Dasonte Bowen Tony Perkins Payton Sandfort	F	Min 27:19 31:48 15:15 31:11 33:54	Cord: 4- FG M-A 4-7 8-10 1-1 4-7 7-14	2 3P M-A 1-2 0-0 0-0 1-2 4-10	FT M-A 1-1 3-4 1-1 5-7 4-4	16 0R 0 0 0 0 0	22 bou DR 6 1 1 5 9	38 nds ToT 6 1 1 5 9	Fo PF 0 3 2 1 1	uls FD 1 5 1 5 3	72 TP 10 19 3 14 22	AS 2 5 2 5 3	6 echn 1 1 1 2 1	ST 0 0 1 0	Blo BS 0 0 0 1 0	s::N cks BA 1 0 0 0 0 0	+/- 8 11 -1 5 5	2 nd	FG% 3PT% FT% FG% 3PT% FT%	18-30 3-9 5-5 13-25 4-10 11-14	60.0 33.3 100 52.0 40.0 78.6
NO. 22 23 5 11 20 4	IS Name Patrick McCaffery Ben Krikke Dasonte Bowen Tony Perkins Payton Sandfort Josh Dix	F G G	Min 27:19 31:48 15:15 31:11 33:54 20:21	FG M-A 4-7 8-10 1-1 4-7 7-14 3-4	2 3P M-A 1-2 0-0 0-0 1-2 4-10 1-1	FT M-A 1-1 3-4 1-1 5-7 4-4 2-2	16 0 0 0 0 0 0 0 0	22 DR 6 1 5 9 3	38 nds TOT 6 1 1 5 9 3	Fo PF 0 3 2 1 1 2	uls FD 1 5 1 5 3 1	72 10 19 3 14 22 9	AS 2 5 2 5 3 1	6 echn 1 1 1 2 1 0	ST 0 0 1 0 1	Blo BS 0 0 0 1 0 0	s::N ba 1 0 0 0 0 0 0	+/- 8 11 -1 5 5 12	2 nd	FG% 3PT% FT% FG% 3PT% FT%	18-30 3-9 5-5 13-25 4-10 11-14 31-55	60.0 33.3 100 52.0 40.0 78.6 56.4
NO. 22 23 5 11 20 4 32	Is 85 Name Patrick McCaffery Ben Krikke Dasorte Bowen Tony Perkins Payton Sandfort Josh Dix Owen Freeman	F G G	Min 27:19 31:48 15:15 31:11 33:54 20:21 14:51	Cord: 4- FG M-A 4-7 8-10 1-1 4-7 7-14 3-4 3-4 3-4	2 3P M-A 1-2 0-0 0-0 1-2 4-10 1-1 0-0	FT M-A 1-1 3-4 1-1 5-7 4-4 2-2 0-0	16 0R 0 0 0 0 0 0 0 0 0 2	22 bou DR 6 1 5 9 3 1	38 nds TOT 6 1 1 5 9 3 3 3	Fo PF 0 3 2 1 1 2 1	uls FD 1 5 1 5 3 1 0	72 10 19 3 14 22 9 6	AS 2 5 2 5 3 1 1	6 chn 1 1 1 2 1 0 3	ST 0 0 1 0 1 1	Blo BS 0 0 0 1 0 0 1	s::N BA 1 0 0 0 0 0 0	+/- 8 11 -1 5 5 12 7	2 nd	FG% 3PT% FT% FG% 3PT% FT% FG% 3PT%	18-30 3-9 5-5 13-25 4-10 11-14 31-55 7-19	60.0 ⁴ 33.3 ⁴ 100 ⁴ 52.0 ⁴ 40.0 ⁴ 78.6 ⁴ 56.4 ⁴ 36.8 ⁴
NO. 22 23 5 11 20 4 32 2	Is Name Patrick McCaffery Ben Krikke Dasonte Bowen Tony Perkins Payton Sandfort Josh Dix Owen Freeman Brock Harding	F G G	Min 27:19 31:48 15:15 31:11 33:54 20:21 14:51 08:49	Cord: 4- FG M-A 4-7 8-10 1-1 4-7 7-14 3-4 3-4 0-3	2 3P M-A 1-2 0-0 0-0 1-2 4-10 1-1 0-0 0-2	FT M-A 1-1 3-4 1-1 5-7 4-4 2-2 0-0 0-0	16 08 0 0 0 0 0 0 0 0 0 0 0 0 0 0 0 0 0 0	22 bou DR 6 1 5 9 3 1 1	38 nds TOT 6 1 5 9 3 3 3 1	Fo PF 0 3 2 1 1 2 1 1 2 1	uls FD 1 5 1 5 3 1 0 0	72 10 19 3 14 22 9 6 0	AS 2 5 2 5 3 1 1 1	6 echn 1 1 1 2 1 0 3 1	ST 0 0 1 0 1 1 1	Blo BS 0 0 0 1 0 0 1 0 1 0	Cks BA 1 0 0 0 0 0 0 0	+/- 8 11 -1 5 5 12 7 8	2 nd	FG% 3PT% FT% FG% 3PT% FT% SPT% FT%	18-30 3-9 5-5 13-25 4-10 11-14 31-55 7-19 16-19	60.0 33.3 100 52.0 40.0 78.6 56.4 36.8 84.2
NO. 22 23 5 11 20 4 32	Is 85 Name Patrick McCaffery Ben Krikke Dasorte Bowen Tony Perkins Payton Sandfort Josh Dix Owen Freeman	F G G	Min 27:19 31:48 15:15 31:11 33:54 20:21 14:51	Cord: 4- FG M-A 4-7 8-10 1-1 4-7 7-14 3-4 3-4 3-4	2 3P M-A 1-2 0-0 0-0 1-2 4-10 1-1 0-0	FT M-A 1-1 3-4 1-1 5-7 4-4 2-2 0-0	16 0R 0 0 0 0 0 0 0 0 0 2	22 bou DR 6 1 5 9 3 1	38 nds TOT 6 1 1 5 9 3 3 3	Fo PF 0 3 2 1 1 2 1	uls FD 1 5 1 5 3 1 0	72 10 19 3 14 22 9 6	AS 2 5 2 5 3 1 1	6 chn 1 1 1 2 1 0 3	ST 0 0 1 0 1 1	Blo BS 0 0 0 1 0 0 1	s::N BA 1 0 0 0 0 0 0	+/- 8 11 -1 5 5 12 7	2 nd	FG% 3PT% FT% FG% 3PT% FT% SPT% FT%	18-30 3-9 5-5 13-25 4-10 11-14 31-55 7-19	60.0 33.3 100 52.0 40.0 78.6 56.4 36.8 84.2

IOWA 85, SETON HALL 72

Nov. 24, 2023 | La Jolla, Calif. | LionTree Arena

ream							3	-			0					
Totals			31-55	7-19	16-19	3	33	36	13	18	85	20	11	4	2 1	13
												Te	chn	ical F	ouls::N	IONE
	HALL	IOW	Α	Point	s from		нл	1 10	OWA	i e			_			1
Biggest lead	2 (1st 19:21)	18 (1 st 3		Turne			14	_	8	1	eric		/ Pei 1st	2nd	Coring	ł
Best Scoring Run	10(2 nd 15:58)	8(1 st 15		Paint			38		40	11						ł
Lead Changes	1			Seco	nd Cha	nce	17		2	11	HAL	-L	33	39	72	
Times Tied	1			Fast I	Breaks		7		14		IOW		44	41	85	Ť
Time with Lead	00:51	37:4	3	Benc	h		10	1	17		1011	~	***	41	85	



6

#4 PURDUE 87, IOWA 68

Dec. 4, 2023 | West Lafayette, Ind. | Mackey Arena

						0	fficia	Bask	etball	Box S	Score	9 - Fi	nal							Game Ti	
								low	a at	Purc	due										ance: 14.87
MC	212					12				ena, V			ette							Attenus	ance. 14,65
	e						1	2023-2	4 Mer	's Bas	ketba	al I									
owa	- 69		Po	cord: 5-	2 (0.1)											0	fficials	s: DU C	Carstensen, Ja	mes Breedin	g, Enc Cu
owa	- 00		ne	FG	3(0-1)	FT	Re	bour	eh	Fou	le					Blo	cks		Shoo	ting By P	eriod
NO.	Name		Min	M-A	M-A	M-A		DR			TD 1	ΓP	AS	то	ST	BS	BA	+/-	1 st FG%	10-32	31.3%
22	Patrick McCa	fferv F		1-5	0-2	6-8	0	5	5		_	8	2	1	1	0	0	-10	3PT%		11.1%
23	Ben Krikke	F		7-13	0-2	2-4	3	4	7		÷ .	16	1	3	1	0	0	-18	FT%	3-3	100%
5	Dasonte Bowe			1-3	1-1	0-0	1	4	1			3	4	1	0	0	0	-13	2 nd FG%	15-33	45.5%
11	Tony Perkins	G		5-14	0-1	2-3	3	3	6			12	1	1	0	0	3	-27	- · · ·		
20	Payton Sandfo			3-10	3-7	0-0	2	2	4		~	9	4	1	0	0	0	-15	3PT%		55.69
32	Owen Freema		20:47	2-5	0-0	2-2	3	1	4			6	2	0	2	1		-6	FT%	9-14	64.39
4	Josh Dix	40	12:32	2-5	0-0	0-0	0	2	4			2	2	0	2	0	1	-8	GM FG%	25-65	38.59
	Ladii Dembele			0-2		0-0	1	2	2		~	2	0	1	0	0	0	-8	3PT%		33.39
13			10:15		0-1	0-0			0			7			1				FT%	12-17	70.6%
2	Brock Harding		14:08	3-7	1-1		0	0	-	-	~	· .	1	0		0	0	-5	Dea	d Ball Reb	ounds: 3,
24	Pryce Sandfor	rt	06:03	2-3	1-2	0-0	0	0	0			5	0	0	0	0	0	0			
0	Even Brauns		03:37	0-0	0-0	0-0	1	0	1	3		0	1	0	0	2	0	4			
Tear							2	2	4		_	0		0	-	-					
Tota	lls			25-65	6-18	12-17	16	19	35	16 1	13 6	68	17	8	5	3	5	-19			
											Te	ech	nical	Fou	Is:E	Benc	h 1 ^{st-}	11:28			
Purdu	Je - 87		Re	cord: 8	1 (1-1)																
				FG	3P	FT		bour		Fou		TP	AS	то	ST		ocks	+/-		ting By P	eriod
NO.	Name		Min	M-A	M-A	M-A	OR	DR	тот	PF I	FD		2	10	5	BS	BA	T /-	1 st FG%	16-33	48.59
4	Trey Kaufman	n-Renn F	23:12	5-9	0-1	0-2	2	5	7	1	2	10	1	0	0	0	1	14	3PT%	6-17	
	Zach Edey				v .				1										0.17	0-17	35.39
15	Zach Euey	C		9-10	0-0	7-9	9	3	12	1	9	25	3	1	0	3	0	24	FT%	7-9	
2	Fletcher Loye	r G	21:09		0-0 2-4			3 1	12 2	1 0	9 0	25 12	3 3	1 0	0	3 0		24 23			77.89
			21:09	9-10	0-0	7-9	9	3	12	1 0	9 : 0 1	25 12 2	3 3 8	1	0 0 1	3	0	24	FT%	7-9 18-32	77.89 56.39
2	Fletcher Loye	r G	21:09 24:35	9-10 5-10	0-0 2-4	7-9 0-0	9 1	3 1	12 2	1 0 2	9 : 0 1	25 12	3 3	1 0	0	3 0	0 0	24 23	FT% 2 nd FG%	7-9 18-32	77.89 56.39 25.09
2 3	Fletcher Loyer Braden Smith	r G	21:09 24:35	9-10 5-10 1-4	0-0 2-4 0-2	7-9 0-0 0-0	9 1 1	3 1 5	12 2 6	1 0 2 2	9 : 0 1 1 1	25 12 2	3 3 8	1 0 1 1 0	0 0 1	3 0 0	0 0 0	24 23 33	FT% 2 nd FG% 3PT%	7-9 18-32 2-8	77.89 56.39 25.09 57.19
2 3 55	Fletcher Loyer Braden Smith Lance Jones	r G	21:09 24:35 18:28	9-10 5-10 1-4 7-11	0-0 2-4 0-2 3-6	7-9 0-0 0-0 0-0	9 1 1 0	3 1 5 0	12 2 6 0	1 2 2 0	9 : 0 1 1 0	25 12 2 17	3 3 8 2	1 0 1	0 0 1 2	3 0 0 0	0 0 0	24 23 33 14	FT% 2 nd FG% 3PT% FT%	7-9 18-32 2-8 4-7 34-65	77.89 56.39 25.09 57.19 52.39
2 3 55 25	Fletcher Loyer Braden Smith Lance Jones Ethan Morton	r G G	21:09 24:35 18:28 25:44	9-10 5-10 1-4 7-11 0-4	0-0 2-4 0-2 3-6 0-3	7-9 0-0 0-0 0-0 0-0	9 1 1 0 0	3 1 5 0 4	12 2 6 0 4	1 2 2 0 1	9 : 0 1 1 0 1 1	25 12 2 17 0	3 3 8 2 5	1 0 1 1 0	0 0 1 2 0	3 0 0 0	0 0 1 1	24 23 33 14 2	FT% 2 nd FG% 3PT% FT% GM FG%	7-9 18-32 2-8 4-7 34-65	77.89 56.39 25.09 57.19 52.39 32.09
2 3 55 25 0	Fletcher Loyer Braden Smith Lance Jones Ethan Morton Mason Gillis	r G G	21:09 24:35 18:28 25:44 13:11	9-10 5-10 1-4 7-11 0-4 3-4	0-0 2-4 0-2 3-6 0-3 2-3	7-9 0-0 0-0 0-0 0-0 4-4	9 1 1 0 0 1	3 1 5 0 4 0	12 2 6 0 4	1 2 2 0 1 2	9 : 0 1 1 0 1 0 1 0	25 12 2 17 0 12	3 3 8 2 5 1	1 0 1 1 0 2	0 0 1 2 0 0	3 0 0 1 0	0 0 1 1 0	24 23 33 14 2 9	FT% 2 nd FG% 3PT% FT% GM FG% 3PT% FT%	7-9 18-32 2-8 4-7 34-65 8-25	77.89 56.39 25.09 57.19 52.39 32.09 68.89
2 3 55 25 0 23	Fletcher Loyer Braden Smith Lance Jones Ethan Morton Mason Gillis Camden Heide	r G G	21:09 24:35 18:28 25:44 13:11 14:14	9-10 5-10 1-4 7-11 0-4 3-4 1-3	0-0 2-4 0-2 3-6 0-3 2-3 1-2	7-9 0-0 0-0 0-0 0-0 4-4 0-0	9 1 0 0 1 0	3 1 5 0 4 0 2	12 2 6 0 4 1 2	1 2 2 0 1 2 2	9 : 0 1 1 0 1 0 1 0	25 12 2 17 0 12 3	3 3 8 2 5 1 0	1 0 1 1 0 2 1	0 0 1 2 0 0 0	3 0 0 1 0 0	0 0 1 1 0 0	24 23 33 14 2 9 -3	FT% 2 nd FG% 3PT% FT% GM FG% 3PT% FT%	7-9 18-32 2-8 4-7 34-65 8-25 11-16	77.89 56.39 25.09 57.19 52.39 32.09 68.89
2 3 55 25 0 23 1	Fletcher Loyer Braden Smith Lance Jones Ethan Morton Mason Gillis Camden Heid Caleb Furst	r G G G	21:09 24:35 18:28 25:44 13:11 14:14 18:13	9-10 5-10 1-4 7-11 0-4 3-4 1-3 1-3	0-0 2-4 0-2 3-6 0-3 2-3 1-2 0-0	7-9 0-0 0-0 0-0 0-0 4-4 0-0 0-1	9 1 0 0 1 0 1	3 1 5 0 4 0 2 4	12 2 6 0 4 1 2 5	1 2 2 0 1 2 2 2 2 2	9 : 0 1 1 0 1 0 1 0 1 0 1 0 1 0	25 12 2 17 0 12 3 2	3 3 8 2 5 1 0 1	1 0 1 1 0 2 1 1	0 0 1 2 0 0 0 0 0	3 0 0 1 0 0 1 0 1	0 0 1 1 0 0 0	24 23 33 14 2 9 -3 -4	FT% 2 nd FG% 3PT% FT% GM FG% 3PT% FT%	7-9 18-32 2-8 4-7 34-65 8-25 11-16	77.89 56.39 25.09 57.19 52.39 32.09 68.89
2 3 55 25 0 23 1 5	Fletcher Loyer Braden Smith Lance Jones Ethan Morton Mason Gillis Camden Heid Caleb Furst Myles Colvin	r G G G	21:09 24:35 18:28 25:44 13:11 14:14 18:13 14:19	9-10 5-10 1-4 7-11 0-4 3-4 1-3 1-3 2-7	0-0 2-4 0-2 3-6 0-3 2-3 1-2 0-0 0-4	7-9 0-0 0-0 0-0 4-4 0-0 0-1 0-0	9 1 0 1 1 0 1 0	3 1 5 0 4 0 2 4 0	12 2 6 0 4 1 2 5 0	1 2 2 0 1 2 2 2 2 0	9 : 0 1 1 0 1 0 1 0 1 0 1 0 0 1 0 1	25 12 2 17 0 12 3 2 4	3 3 2 5 1 0 1 0	1 0 1 1 0 2 1 1 0	0 0 1 2 0 0 0 0 0 0	3 0 0 1 0 0 1 0 1 0	0 0 1 1 0 0 0 0	24 23 33 14 2 9 -3 -4 -7	FT% 2 nd FG% 3PT% FT% GM FG% 3PT% FT%	7-9 18-32 2-8 4-7 34-65 8-25 11-16	77.89 56.39 25.09 57.19 52.39 32.09 68.89
2 3 55 25 0 23 1 5 11	Fletcher Loyer Braden Smith Lance Jones Ethan Morton Mason Gillis Camden Heidd Caleb Furst Myles Colvin Brian Waddell Will Berg	r G G G	21:09 24:35 18:28 25:44 13:11 14:14 18:13 14:19 01:31	9-10 5-10 1-4 7-11 0-4 3-4 1-3 1-3 2-7 0-0	0-0 2-4 0-2 3-6 0-3 2-3 1-2 0-0 0-4 0-0	7-9 0-0 0-0 0-0 4-4 0-0 0-1 0-0 0-0	9 1 0 1 0 1 0 1 0 0 0	3 1 5 0 4 0 2 4 0 0 0	12 2 6 0 4 1 2 5 0 0	1 2 2 0 1 2 2 2 2 0	9 3 0 1 1 0 1 0 1 0 1 0 0 0 0 0 0 0	25 12 2 17 0 12 3 2 4 0	3 3 8 2 5 1 0 1 0 0	1 0 1 1 0 2 1 1 0 0	0 0 1 2 0 0 0 0 0 0 0 0	3 0 0 1 0 1 0 1 0 0	0 0 1 1 0 0 0 0 0 0	24 23 33 14 2 9 -3 -4 -7 -5	FT% 2 nd FG% 3PT% FT% GM FG% 3PT% FT%	7-9 18-32 2-8 4-7 34-65 8-25 11-16	77.8% 56.3% 25.0% 57.1% 52.3% 32.0% 68.8%
2 3 55 25 0 23 1 5 11 44	Fletcher Loyer Braden Smith Lance Jones Ethan Morton Mason Gillis Camden Heid Caleb Furst Myles Colvin Brian Waddell Will Berg n	r G G G	21:09 24:35 18:28 25:44 13:11 14:14 18:13 14:19 01:31	9-10 5-10 1-4 7-11 0-4 3-4 1-3 1-3 2-7 0-0	0-0 2-4 0-2 3-6 0-3 2-3 1-2 0-0 0-4 0-0	7-9 0-0 0-0 0-0 4-4 0-0 0-1 0-0 0-0	9 1 0 1 0 1 0 0 0 0 0 1	3 1 5 0 4 0 2 4 0 0 0 0 0	12 2 6 0 4 1 2 5 0 0 0 0 0	1 2 2 0 1 2 2 2 2 0 0 0	9 2 0 1 1 0 1 0 1 0 1 0 0 0 0 0	25 12 2 17 0 12 3 2 4 0 0	3 3 8 2 5 1 0 1 0 0	1 0 1 1 0 2 1 1 0 0 0	0 0 1 2 0 0 0 0 0 0 0 0	3 0 0 1 0 1 0 1 0 0	0 0 1 1 0 0 0 0 0 0	24 23 33 14 2 9 -3 -4 -7 -5	FT% 2 nd FG% 3PT% FT% GM FG% 3PT% FT%	7-9 18-32 2-8 4-7 34-65 8-25 11-16	56.3% 25.0% 57.1% 52.3% 32.0% 68.8%
2 3 55 25 0 23 1 5 11 44 Tear	Fletcher Loyer Braden Smith Lance Jones Ethan Morton Mason Gillis Camden Heid Caleb Furst Myles Colvin Brian Waddell Will Berg n	r G G G	21:09 24:35 18:28 25:44 13:11 14:14 18:13 14:19 01:31	9-10 5-10 1-4 7-11 0-4 3-4 1-3 1-3 1-3 2-7 0-0 0-0	0-0 2-4 0-2 3-6 0-3 2-3 1-2 0-0 0-4 0-0 0-0	7-9 0-0 0-0 0-0 4-4 0-0 0-1 0-0 0-0 0-0 0-0	9 1 0 1 0 1 0 0 0 0 0 1	3 1 5 0 4 0 2 4 0 2 4 0 0 0 0 1	12 2 6 0 4 1 2 5 0 0 0 0 2	1 2 2 0 1 2 2 2 2 0 0 0	9 2 0 1 1 0 1 0 1 0 1 0 0 0 0 0	25 12 2 17 0 12 3 2 4 0 0 0	3 3 8 2 5 1 0 1 0 0 0 24	1 0 1 1 0 2 1 1 0 0 0 1 8	0 0 1 2 0 0 0 0 0 0 0 0 0 0 0 0 3	3 0 0 1 0 1 0 0 1 0 0 0 0 5	0 0 1 1 0 0 0 0 0 0 0 0 3	24 23 33 14 2 9 -3 -4 -7 -5 -5 -5	FT% 2 nd FG% 3PT% FT% GM FG% 3PT% FT%	7-9 18-32 2-8 4-7 34-65 8-25 11-16	77.8% 56.3% 25.0% 57.1% 52.3% 32.0% 68.8%
2 3 55 25 0 23 1 5 11 44 Tear	Fletcher Loyer Braden Smith Lance Jones Ethan Morton Mason Gillis Camden Heid Caleb Furst Myles Colvin Brian Waddell Will Berg n	r G G G	21:09 24:35 18:28 25:44 13:11 14:14 18:13 14:19 01:31	9-10 5-10 1-4 7-11 0-4 3-4 1-3 1-3 2-7 0-0 0-0 34-65	0-0 2-4 0-2 3-6 0-3 2-3 1-2 0-0 0-4 0-0 0-0 8-25	7-9 0-0 0-0 0-0 0-0 4-4 0-0 0-1 0-0 0-0 0-0 0-0 11-16	9 1 0 1 0 1 0 0 0 0 1 1 6	3 1 5 0 4 0 2 4 0 0 0 0 1 25	12 2 6 0 4 1 2 5 0 0 0 2 41	1 0 2 2 0 1 2 2 2 0 0 0	9 2 0 1 1 0 1 0 1 0 1 0 0 0 0 0	25 12 2 17 0 12 3 2 4 0 0 0	3 3 8 2 5 1 0 1 0 0 0 24	1 0 1 1 0 2 1 1 0 0 0 1 8	0 0 1 2 0 0 0 0 0 0 0 0 0 0 0 0 3	3 0 0 1 0 1 0 0 1 0 0 0 0 5	0 0 1 1 0 0 0 0 0 0 0 0 3	24 23 33 14 2 9 -3 -4 -7 -5 -5 -5	FT% 2 nd FG% 3PT% FT% GM FG% 3PT% FT%	7-9 18-32 2-8 4-7 34-65 8-25 11-16	77.8% 56.3% 25.0% 57.1% 52.3% 32.0% 68.8%
2 3 55 25 0 23 1 5 11 44 Tear Tota	Fletcher Loyer Braden Smith Lance Jones Ethan Morton Mason Gillis Camber Heidi Caleb Furst Myles Colvin Brian Waddell Will Berg m	r G G e IOW	21:09 24:35 18:28 25:44 13:11 14:14 18:13 14:19 01:31 01:31	9-10 5-10 1-4 7-11 0-4 3-4 1-3 1-3 2-7 0-0 0-0 34-65	0-0 2-4 0-2 3-6 0-3 2-3 1-2 0-0 0-4 0-0 0-0 8-25	7-9 0-0 0-0 0-0 4-4 0-0 0-1 0-0 0-0 0-0 0-0 11-16 ts from	9 1 0 1 0 1 0 0 0 0 1 1 6	3 1 5 0 4 0 2 4 0 0 0 0 1 25	12 2 6 0 4 1 2 5 0 0 0 2 41 V P	1 0 2 2 0 1 2 2 0 0 1 3 UR	9 : 0 1 1 1 0 1 1 0 1 0 1 0 0 0 0 0 1 1 5 1 0 1 0	25 12 2 17 0 12 3 2 4 0 0 0 87	3 3 8 2 5 1 0 1 0 0 0 0 24	1 0 1 1 0 2 1 1 0 0 0 1 8 schni	0 0 1 2 0 0 0 0 0 0 0 0 0 0 0 0 0 0 0 0	3 0 0 1 0 1 0 0 1 0 0 0 5 Fou	0 0 1 1 0 0 0 0 0 0 0 0 0 0 0 1 8::N	24 23 33 14 2 9 -3 -4 -7 -5 -5 -5	FT% 2 nd FG% 3PT% FT% GM FG% 3PT% FT%	7-9 18-32 2-8 4-7 34-65 8-25 11-16	77.8% 56.3% 25.0% 57.1% 52.3% 32.0% 68.8%
2 3 55 25 0 23 1 5 11 44 Tear Tota Bigg	Fletcher Loyel Braden Smith Lance Jones Ethan Morton Mason Gillis Camden His Camden His Caleb Furst Myles Colvin Brian Waddell Will Berg n Is Set lead	r G G e I UOW 0 (1 st 20:00)	21:09 24:35 18:28 25:44 13:11 14:14 18:13 14:19 01:31 01:31 01:31	9-10 5-10 1-4 7-11 0-4 3-4 1-3 1-3 2-7 0-0 0-0 34-65 R 13:55)	0-0 2-4 0-2 3-6 0-3 2-3 1-2 0-0 0-4 0-0 0-0 8-25 Poin Turn	7-9 0-0 0-0 0-0 4-4 0-0 0-1 0-0 0-0 0-0 11-16 ts from overs	9 1 0 1 0 1 0 0 0 0 1 1 6	3 1 5 0 4 0 2 4 0 0 0 1 25 IOV	12 2 6 0 4 1 2 5 0 0 0 2 41 V P	1 0 2 2 0 1 2 2 2 0 0 1 3 UR 15	9 : 0 1 1 1 0 1 1 0 1 0 1 0 0 0 0 0 1 1 5 1 0 1 0	25 12 2 17 0 12 3 2 4 0 0 0 87	3 3 8 2 5 1 0 1 0 0 0 0 24	1 0 1 1 0 2 1 1 0 0 0 1 8 schni	0 0 1 2 0 0 0 0 0 0 0 0 0 0 0 0 3 ical	3 0 0 1 0 1 0 0 0 0 5 Fou	0 0 1 1 0 0 0 0 0 0 0 0 0 0 0 1 8::N	24 23 33 14 2 9 -3 -4 -7 -5 -5 -5	FT% 2 nd FG% 3PT% FT% GM FG% 3PT% FT%	7-9 18-32 2-8 4-7 34-65 8-25 11-16	77.89 56.39 25.09 57.19 52.39 32.09 68.89
2 3 55 25 0 23 1 5 11 44 Tear Tota Bigg Best	Fletcher Loyer Braden Smith Lance Jones Ethan Morton Mason Gillis Camden Heid Caleb Furst Myles Colvin Brian Waddell Will Berg m Is gest lead t Scoring Run	r G G e 0 (1 st 20:00) 3 8(2 nd 5:04)	21:09 24:35 18:28 25:44 13:11 14:14 18:13 14:19 01:31 01:31 01:31 01:31	9-10 5-10 1-4 7-11 0-4 3-4 1-3 1-3 2-7 0-0 0-0 34-65 R 13:55)	0-0 2-4 0-2 3-6 0-3 2-3 1-2 0-0 0-4 0-0 0-0 8-25 Poin Turn Pain	7-9 0-0 0-0 0-0 4-4 0-0 0-1 0-0 0-0 0-0 111-16 ts from overs t	9 1 0 1 0 1 0 0 0 1 1 16	3 1 5 0 4 0 2 4 0 0 0 1 25 IOV 11 34	12 2 6 0 4 1 2 5 0 0 2 41 V P	1 0 2 2 0 1 2 2 2 0 0 1 3	9 2 0 1 1 1 0 1 0 1 0 0 0 0 15 2 Per	25 12 2 17 0 12 3 2 4 0 0 0 87	3 3 8 2 5 1 0 1 0 0 0 0 24 Te	1 0 1 1 0 2 1 1 0 0 0 1 8 schni t 2	0 0 1 2 0 0 0 0 0 0 0 0 0 0 0 0 0 0 0 0	3 0 0 1 0 1 0 0 1 0 0 0 5 Fou	0 0 1 1 0 0 0 0 0 0 0 0 0 0 1 5::N	24 23 33 14 2 9 -3 -4 -7 -5 -5 -5	FT% 2 nd FG% 3PT% FT% GM FG% 3PT% FT%	7-9 18-32 2-8 4-7 34-65 8-25 11-16	77.89 56.39 25.09 57.19 52.39 32.09 68.89
2 3 55 25 0 23 1 5 11 44 Tear Tota Bigg Best Leac	Fletcher Loyer Braden Smith Lance Jones Ethan Morton Mason Gillis Canden Heid Caleb Furst Myles Colvin Brian Waddell Will Berg m Is exet lead Scoring Run d Changes	r C C C C C C C C C C C C C C C C C C C	21:09 24:35 18:28 25:44 13:11 14:14 18:13 14:19 01:31 01:31 01:31 PUI 35 (2 nd 10(1 st)	9-10 5-10 1-4 7-11 0-4 3-4 1-3 1-3 2-7 0-0 0-0 34-65 R 13:55)	8-25 Poin Frain Secce	7-9 0-0 0-0 0-0 4-4 0-0 0-1 0-0 0-0 0-0 111-16 ts from overs t	9 1 0 1 0 1 0 0 1 1 1 6	3 1 5 0 4 0 2 4 0 0 0 1 25 IOV 11 34 15 10 10 10 10 10 10 10 10 10 10	12 2 6 0 4 1 2 5 0 0 0 2 41 V P	1 0 2 2 0 1 2 2 2 0 0 0 1 3 7 1 3 7 1 7 1 7	9 2 0 1 1 1 0 1 0 1 0 0 0 0 15 2 Per	25 12 2 17 0 12 3 2 4 0 0 0 87	3 3 8 2 5 1 0 1 0 0 0 0 24 Te 1 5 1 5 1 1 5 1 1 5 1 1 1 1 5 1 1 1 0 1 1 1 1	1 0 1 1 0 2 1 1 0 0 0 1 8 schni t 2	0 0 1 2 0 0 0 0 0 0 0 0 0 0 0 0 0 0 0 0	3 0 0 1 0 1 0 0 1 0 0 0 5 Fou	0 0 1 1 0 0 0 0 0 0 0 0 0 0 1 5::N	24 23 33 14 2 9 -3 -4 -7 -5 -5 -5	FT% 2 nd FG% 3PT% FT% GM FG% 3PT% FT%	7-9 18-32 2-8 4-7 34-65 8-25 11-16	77.8% 56.3% 25.0% 57.1% 52.3% 32.0% 68.8%
2 3 55 25 0 23 1 5 11 44 Tear Tota Bigg Best Leac Time	Fletcher Loyer Braden Smith Lance Jones Ethan Morton Mason Gillis Camden Heid Caleb Furst Myles Colvin Brian Waddell Will Berg m Is gest lead t Scoring Run	r G G e 0 (1 st 20:00) 3 8(2 nd 5:04)	21:09 24:35 18:28 25:44 13:11 14:14 18:13 14:19 01:31 01:31 01:31 PUI 35 (2 nd 10(1 st)	9-10 5-10 1-4 7-11 0-4 3-4 1-3 1-3 1-3 2-7 0-0 0-0 34-65 R 13:55) 3:18)	8-25 Poin Frain Secce	7-9 0-0 0-0 0-0 4-4 0-0 0-1 0-0 0-0 0-0 0-0 11-16 ts from overs t md Cha Breaks	9 1 0 1 0 1 0 0 1 1 1 6	3 1 5 0 4 0 2 4 0 0 0 1 25 IOV 11 34	12 2 6 0 4 1 2 5 0 0 0 2 41 V P	1 0 2 2 0 1 2 2 2 0 0 1 3	9 2 0 1 1 0 1 0 0 0 0 0 15 1 10 0 0 0 0 15 1 10	25 12 2 17 0 12 3 2 4 0 0 0 87	3 3 8 2 5 1 0 1 0 0 0 0 24 Te 1 5 1 5 1 1 5 1 1 5 1 1 1 1 5 1 1 1 0 1 1 1 1	1 0 1 1 0 2 1 1 0 0 0 1 8 schni 8	0 0 1 2 0 0 0 0 0 0 0 0 0 0 0 0 0 0 0 0	3 0 0 1 0 1 0 0 1 0 0 0 5 Fou	0 0 1 1 0 0 0 0 0 0 0 0 0 0 0 0 0 0 0 0	24 23 33 14 2 9 -3 -4 -7 -5 -5 -5	FT% 2 nd FG% 3PT% FT% GM FG% 3PT% FT%	7-9 18-32 2-8 4-7 34-65 8-25 11-16	77.8% 56.3% 25.0% 57.1% 52.3% 32.0% 68.8%



@IOWAHOOPS

Game Time: 3:30 PM Game Duration: 2:04 Attendance: 10,000



IOWA STATE 90, IOWA 65

Dec. 7, 2023 | Ames, Iowa | Hilton Coliseum

NC	'AA						/23 J:	I Basi owa ames I 2023-	at lo	owa on Col	Sta	ite 1, Ame		va							Game Du Attenda	me: 6:32 PM iration: 1:59 ince: 14,267
Iowa	- 65		Po	cord: 5-														Officia	is: Ke	offn Kimble	, Paul Szek	c, Bret Smith
lowa	- 65		ne	FG	3P	FT	B o	bou	ade	Fou	ıle				_	Blo	cke			Shooti	ng By Pe	ariod
NO.	Name		Min	M-A	M-A	M-A	OR		тот	PF		TP	AS	то	ST	BS	BA	+/-	1 st	FG%	9-26	34.6%
22	Patrick McCaffe	ery F	16:50	0-3	0-2	0-0	0	1	1	0	0	0	0	0	0	0	0	-25	Ľ	3PT%	6-15	40.0%
23	Ben Krikke	F	27:47	4-8	0-1	0-0	1	2	3	1	0	8	0	1	0	0	1	-32		FT%	5-7	71.4%
4	Josh Dix	G	11:52	2-3	1-2	0-0	0	0	0	2	0	5	2	2	1	0	0	5	2nd	^d FG%	13-31	41.9%
11	Tony Perkins	G	22:14	2-7	1-2	1-2	0	1	1	3	1	6	2	3	1	0	0	-23	-	3PT%	2-11	18.2%
20	Payton Sandfor	t G	31:20	4-9	4-9	2-3	1	5	6	3	1	14	3	2	2	0	0	-21		FT%	8-9	88.9%
5	Dasonte Bowen	ı	20:46	3-8	0-1	7-7	1	1	2	4	4	13	4	1	1	0	3	2	GN	IFG%	22-57	38.6%
32	Owen Freeman	1	19:02	5-6	0-0	1-2	4	4	8	3	3	11	0	4	1	3	0	-15		3PT%	8-26	30.8%
2	Brock Harding		22:37	1-6	1-4	2-2	0	2	2	4	2	5	3	3	2	0	1	-16		FT%	13-16	81.3%
13	Ladji Dembele		13:29	0-3	0-2	0-0	0	1	1	0	2	0	0	0	1	0	1	1	_	Dead	Ball Rebo	ounds: 2, 0
24	Pryce Sandfort		08:40	1-4	1-3	0-0	0	1	1	0	0	3	0	2	0	0	0	-4				
0	Even Brauns		05:23	0-0	0-0	0-0	1	2	3	1	0	0	0	1	0	0	0	3				
Tear	n						2	3	5			0		0								
Tota	ls			22-57	8-26	13-16	10	23	33	21	13	65	14	19	9	3	6	-25				
													Te	echn	ical	Foul	s::N	ONE				
lowa	State - 90		Re	cord: 7-	2																	
lowa	State - 90		Re	cord: 7- FG	2 3P	FT	Re	bou	nds	Fo	ıls	TD	40	70		Blo	ocks	.1		Shooti	ng By Pe	eriod
	State - 90 Name		Re Min			FT M-A		bou DR		Fo		ΤР	AS	то	ST	BIC	BA	+/-	1 st	Shooti FG%	ng By Pe 18-33	eriod 54.5%
		F		FG	3P							TP	AS 1	то 0	ST			+/- 18	1 st			
NO.	Name Tre King	F	Min	FG M-A	3P M-A	M-A	OR	DR	тот	PF	FD		-		-	BS	ВА		1 st	FG%	18-33	54.5%
NO. 0 12	Name Tre King	F	Min 26:51	FG M-A 8-11	3P M-A 0-0	M-A 1-1	OR 1	DR 4	тот 5	PF 2	FD 1	17	1	0	1	BS 2	ВА 1	18		FG% 3PT%	18-33 3-9	54.5% 33.3%
NO. 0 12	Name Tre King Robert Jones	F	Min 26:51 27:52	FG M-A 8-11 6-6	3P M-A 0-0 0-0	M-A 1-1 6-10	0R 1 4	DR 4 2	тот 5 6	PF 2	FD 1 6	17 18	1 2	0	1 2	вs 2 1	ва 1 0	18 26		FG% 3PT% FT%	18-33 3-9 8-12	54.5% 33.3% 66.7%
NO. 0 12 22 3	Name Tre King Robert Jones Milan Momcilov	ric F	Min 26:51 27:52 28:54	FG M-A 8-11 6-6 3-10	3P M-A 0-0 0-0 2-4	M-A 1-1 6-10 0-0	OR 1 4 1	DR 4 2 2	тот 5 6 3	PF 2 1 4	FD 1 6 1	17 18 8	1 2 0	0 0 3	1 2 0	BS 2 1 1	ва 1 0 0	18 26 18		FG% 3PT% FT% FG%	18-33 3-9 8-12 14-27	54.5% 33.3% 66.7% 51.9%
NO. 0 12 22 3	Name Tre King Robert Jones Milan Momcilov Tamin Lipsey	ric F G G	Min 26:51 27:52 28:54 33:45	FG M-A 8-11 6-6 3-10 3-7	3P M-A 0-0 0-0 2-4 2-5	M-A 1-1 6-10 0-0 3-4	OR 1 4 1	DR 4 2 2 6	тот 5 6 3 7	PF 2 1 4 2	FD 1 6 1 4	17 18 8 11	1 2 0 6	0 0 3 5	1 2 0 4	BS 2 1 1 0	BA 1 0 0	18 26 18 23	2 ^{nc}	FG% 3PT% FT% FG% 3PT%	18-33 3-9 8-12 14-27 5-8	54.5% 33.3% 66.7% 51.9% 62.5%
NO. 0 12 22 3 10	Name Tre King Robert Jones Milan Momcilov Tamin Lipsey Keshon Gilbert	ric F G G	Min 26:51 27:52 28:54 33:45 36:06	FG M-A 8-11 6-6 3-10 3-7 8-16	3P M-A 0-0 0-0 2-4 2-5 3-3	M-A 1-1 6-10 0-0 3-4 6-8	OR 1 4 1 1 1	DR 4 2 2 6 4	тот 5 6 3 7 5	PF 2 1 4 2 2	FD 1 6 1 4 7	17 18 8 11 25	1 2 0 6 6	0 0 3 5 3	1 2 0 4 3	BS 2 1 1 0 0	BA 1 0 0 0 1	18 26 18 23 23	2 ^{nc}	FG% 3PT% FT% FG% 3PT% FT%	18-33 3-9 8-12 14-27 5-8 10-14	54.5% 33.3% 66.7% 51.9% 62.5% 71.4%
NO. 0 12 22 3 10 4	Name Tre King Robert Jones Milan Momcilov Tamin Lipsey Keshon Gilbert Demarion Wats	ric F G G con	Min 26:51 27:52 28:54 33:45 36:06 04:25	FG M-A 8-11 6-6 3-10 3-7 8-16 0-0	3P M-A 0-0 0-0 2-4 2-5 3-3 0-0	M-A 1-1 6-10 0-0 3-4 6-8 0-0	OR 1 4 1 1 1 1 1	DR 4 2 2 6 4 0	TOT 5 6 3 7 5 1	PF 2 1 4 2 2 1	FD 1 6 1 4 7 0	17 18 8 11 25 0	1 2 0 6 6 0	0 0 3 5 3 0	1 2 0 4 3 0	BS 2 1 1 0 0 1	BA 1 0 0 0 1 0	18 26 18 23 23 -2	2 ^{nc}	FG% 3PT% FT% FG% 3PT% FT%	18-33 3-9 8-12 14-27 5-8 10-14 32-60	54.5% 33.3% 66.7% 51.9% 62.5% 71.4% 53.3%
NO. 0 12 22 3 10 4 5	Name Tre King Robert Jones Milan Momcilov Tamin Lipsey Keshon Gilbert Demarion Wats Curtis Jones Jackson Pavele	ric F G G con	Min 26:51 27:52 28:54 33:45 36:06 04:25 14:37	FG M-A 8-11 6-6 3-10 3-7 8-16 0-0 2-5	3P M-A 0-0 2-4 2-5 3-3 0-0 0-2	M-A 1-1 6-10 0-0 3-4 6-8 0-0 0-1	OR 1 4 1 1 1 1 1 0	DR 4 2 6 4 0 4	TOT 5 6 3 7 5 1 4	PF 2 1 4 2 2 1 1 1	FD 1 6 1 4 7 0 1	17 18 8 11 25 0 4	1 2 0 6 6 0 1	0 0 3 5 3 0 1	1 2 0 4 3 0 1	BS 2 1 1 0 0 1 1 1	BA 1 0 0 1 0 1 0	18 26 18 23 23 -2 10	2 ^{nc}	FG% 3PT% FT% 3PT% FT% FT% 3PT% 5T%	18-33 3-9 8-12 14-27 5-8 10-14 32-60 8-17 18-26	54.5% 33.3% 66.7% 51.9% 62.5% 71.4% 53.3% 47.1%
NO. 0 12 22 3 10 4 5 1	Name Tre King Robert Jones Milan Momcilov Tamin Lipsey Keshon Gilbert Demarion Wats Curtis Jones Jackson Pavele n	ric F G G con	Min 26:51 27:52 28:54 33:45 36:06 04:25 14:37	FG M-A 8-11 6-6 3-10 3-7 8-16 0-0 2-5	3P M-A 0-0 2-4 2-5 3-3 0-0 0-2	M-A 1-1 6-10 0-0 3-4 6-8 0-0 0-1	OR 1 4 1 1 1 1 0 1	DR 4 2 6 4 0 4 4 4 0	TOT 5 6 3 7 5 1 4 5	PF 2 1 4 2 2 1 1 1	FD 1 6 1 4 7 0 1 1	17 18 8 11 25 0 4 7	1 2 0 6 6 0 1	0 0 3 5 3 0 1 0	1 2 0 4 3 0 1	BS 2 1 1 0 0 1 1 1	BA 1 0 0 1 0 1 0	18 26 18 23 23 -2 10	2 ^{nc}	FG% 3PT% FT% 3PT% FT% FT% 3PT% 5T%	18-33 3-9 8-12 14-27 5-8 10-14 32-60 8-17 18-26	54.5% 33.3% 66.7% 51.9% 62.5% 71.4% 53.3% 47.1% 69.2%
NO. 0 12 22 3 10 4 5 1 Tear	Name Tre King Robert Jones Milan Momcilov Tamin Lipsey Keshon Gilbert Demarion Wats Curtis Jones Jackson Pavele n	ric F G G con	Min 26:51 27:52 28:54 33:45 36:06 04:25 14:37	FG M-A 8-11 6-6 3-10 3-7 8-16 0-0 2-5 2-5	3P M-A 0-0 2-4 2-5 3-3 0-0 0-2 1-3	M-A 1-1 6-10 0-0 3-4 6-8 0-0 0-1 2-2	OR 1 4 1 1 1 1 0 1 0	DR 4 2 6 4 0 4 4 4 0	TOT 5 6 3 7 5 1 4 5 0	PF 2 1 4 2 2 1 1 1 0	FD 1 6 1 4 7 0 1 1	17 18 8 11 25 0 4 7 0	1 2 0 6 6 0 1 3 19	0 0 3 5 3 0 1 0 0 12	1 2 0 4 3 0 1 1 1 12	BS 2 1 1 0 0 1 1 1 0	BA 1 0 0 1 0 1 0 1 0 3	18 26 18 23 23 -2 10 9 25	2 ^{nc}	FG% 3PT% FT% 3PT% FT% FT% 3PT% 5T%	18-33 3-9 8-12 14-27 5-8 10-14 32-60 8-17 18-26	54.5% 33.3% 66.7% 51.9% 62.5% 71.4% 53.3% 47.1% 69.2%
NO. 0 12 22 3 10 4 5 1 Tear	Name Tre King Robert Jones Milan Momcilov Tamin Lipsey Keshon Gilbert Demarion Wats Curtis Jones Jackson Pavele n	ric F G G con	Min 26:51 27:52 28:54 33:45 36:06 04:25 14:37	FG M-A 8-11 6-6 3-10 3-7 8-16 0-0 2-5 2-5 32-60	3P M-A 0-0 2-4 2-5 3-3 0-0 0-2 1-3 8-17	M-A 1-1 6-10 0-0 3-4 6-8 0-0 0-1 2-2 18-26	OR 1 4 1 1 1 1 0 1 0	DR 4 2 6 4 0 4 4 0 26	TOT 5 6 3 7 5 1 4 5 1 4 5 0 36	PF 2 1 4 2 2 1 1 0 1 3	FD 1 6 1 4 7 0 1 1 1 21	17 18 8 11 25 0 4 7 0 90	1 2 0 6 6 0 1 3 19 Te	0 0 3 5 3 0 1 0 12 echn	1 2 0 4 3 0 1 1 1 12	BS 2 1 1 0 0 1 1 1 0 6 Foul	BA 1 0 0 1 0 1 0 3 Is::N	18 26 18 23 23 -2 10 9 25	2 ^{nc}	FG% 3PT% FT% 3PT% FT% FT% 3PT% 5T%	18-33 3-9 8-12 14-27 5-8 10-14 32-60 8-17 18-26	54.5% 33.3% 66.7% 51.9% 62.5% 71.4% 53.3% 47.1% 69.2%
NO. 0 12 22 3 10 4 5 1 Tear Tota	Name Tre King Robert Jones Milan Momcilov Tamin Lipsey Keshon Gilbert Demarion Wats Curtis Jones Jackson Pavele m Is	ric F G G son etzke	Min 26:51 27:52 28:54 33:45 36:06 04:25 14:37 27:30	FG M-A 8-11 6-6 3-10 3-7 8-16 0-0 2-5 2-5 32-60	ЗР м-А 0-0 2-4 2-5 3-3 0-0 0-2 1-3 8-17 Роіпtз	M-A 1-1 6-10 0-0 3-4 6-8 0-0 0-1 2-2 18-26 s from	OR 1 4 1 1 1 1 0 1 0	DR 4 2 6 4 0 4 4 0 26	TOT 5 6 3 7 5 1 4 5 1 4 5 0 36	PF 2 1 4 2 2 1 1 1 0 13 SU	FD 1 6 1 4 7 0 1 1 1 21	17 18 8 11 25 0 4 7 0 90	1 2 0 6 6 0 1 3 19 19 Te	0 0 3 5 3 0 1 0 0 12 echn	1 2 0 4 3 0 1 1 1 12 iical	BS 2 1 1 0 0 1 1 1 0 6 Foul	BA 1 0 0 1 0 1 0 1 0 3 Is::N	18 26 18 23 23 -2 10 9 25	2 ^{nc}	FG% 3PT% FT% 3PT% FT% FT% 3PT% 5T%	18-33 3-9 8-12 14-27 5-8 10-14 32-60 8-17 18-26	54.5% 33.3% 66.7% 51.9% 62.5% 71.4% 53.3% 47.1% 69.2%
NO. 0 12 22 3 10 4 5 1 Tear Tota Bigg	Name Tre King Robert Jones Milan Momcilov Tamin Lipsey Keshon Gilbert Demarion Wats Curtis Jones Jackson Pavele n is pest lead 1	Fric F G G on etzke IOWA (1 st 18:31) 3	Min 26:51 27:52 28:54 33:45 36:06 04:25 14:37 27:30 ISU 22(2 nd	FG M-A 8-11 6-6 3-10 3-7 8-16 0-0 2-5 2-5 32-60	ЗР м-А 0-0 2-4 2-5 3-3 0-0 0-2 1-3 8-17 Роіпtз Тигло	M-A 1-1 6-10 0-0 3-4 6-8 0-0 0-1 2-2 18-26 s from	OR 1 4 1 1 1 1 0 1 0	DR 4 2 6 4 0 4 4 0 26 IOW	TOT 5 6 3 7 5 1 4 5 0 36 8 4 8 8 8 8 8 8 8 8 8 8 8 8 8 8 8 8 8	PF 2 1 4 2 2 1 1 1 0 1 3 0 1 3 5 U 25	FD 1 6 1 4 7 0 1 1 1 21	17 18 8 11 25 0 4 7 0 90	1 2 0 6 6 0 1 3 19 19 Te	0 0 3 5 3 0 1 0 0 12 echn	1 2 0 4 3 0 1 1 1 12	BS 2 1 1 0 0 1 1 1 0 6 Foul	BA 1 0 0 1 0 1 0 1 0 3 Is::N	18 26 18 23 23 -2 10 9 25	2 ^{nc}	FG% 3PT% FT% 3PT% FT% FT% 3PT% 5T%	18-33 3-9 8-12 14-27 5-8 10-14 32-60 8-17 18-26	54.5% 33.3% 66.7% 51.9% 62.5% 71.4% 53.3% 47.1% 69.2%
NO. 0 12 22 3 10 4 5 1 Teau Tota Bigg Bess	Name Tre King Robert Jones Milan Momcilov Tamin Lipsey Keshon Gilbert Demarion Wats Curtis Jones Jackson Pavele n is pest lead 1	Fric F G G on etzke IOWA (1 st 18:31) 3	Min 26:51 27:52 28:54 33:45 36:06 04:25 14:37 27:30	FG M-A 8-11 6-6 3-10 3-7 8-16 0-0 2-5 2-5 32-60 32-60	ЗР м-А 0-0 2-4 2-5 3-3 0-0 0-2 1-3 8-17 Роіпtз Тигло Раіпt	M-A 1-1 6-10 0-0 3-4 6-8 0-0 0-1 2-2 18-26 s from	OR 1 4 1 1 1 1 1 0 1 0 10	DR 4 2 6 4 0 4 4 0 26	TOT 5 6 3 7 5 1 4 5 1 4 5 0 36	PF 2 1 4 2 2 1 1 1 0 13 SU	FD 1 6 1 4 7 0 1 1 1 21	17 18 8 11 25 0 4 7 0 90	1 2 0 6 6 0 1 3 19 19 Te	0 0 3 5 3 0 1 0 0 12 echn	1 2 0 4 3 0 1 1 1 12 iical	BS 2 1 1 0 0 1 1 1 0 6 Foul	BA 1 0 0 1 0 1 0 1 0 3 Is::N ng	18 26 18 23 23 -2 10 9 25	2 ^{nc}	FG% 3PT% FT% 3PT% FT% FT% 3PT% 5T%	18-33 3-9 8-12 14-27 5-8 10-14 32-60 8-17 18-26	54.5% 33.3% 66.7% 51.9% 62.5% 71.4% 53.3% 47.1% 69.2%
NO. 0 12 22 3 10 4 5 1 Tear Totz Bigg Lead	Name Tre King Robert Jones Milan Momcilov Tamin Lipsey Keshon Gilbert Demarion Wats Curtis Jones Jackson Pavele n sis	Fric F G G on etzke (1 st 18:31) 3 9(2 nd 8:51)	Min 26:51 27:52 28:54 33:45 36:06 04:25 14:37 27:30 ISU 22(2 nd	FG M-A 8-11 6-6 3-10 3-7 8-16 0-0 2-5 2-5 32-60 32-60 32-60	3P M-A 0-0 2-4 2-5 3-3 0-0 0-2 1-3 8-17 Points Turno Paint Secor	M-A 1-1 6-10 0-0 3-4 6-8 0-0 0-1 2-2 18-26 s from vers	OR 1 4 1 1 1 1 1 0 1 0 10	DR 4 2 6 4 0 4 4 0 26 IOW 9 18	TOT 5 6 3 7 5 1 4 5 0 3 6 3 6 4 4 5 0 3 6 4 4 5 4 4 5 6 4 4 5 6 3 6 7 5 1 4 5 6 3 7 7 5 1 4 5 6 7 6 1 9 7 7 7 7 1 9 1 9 1 9 1 9 1 9 1 9 1 9	PF 2 1 4 2 1 1 1 0 113 SU 25 46	FD 1 6 1 4 7 0 1 1 1 21	17 18 8 11 25 0 4 7 0 90	1 2 0 6 6 0 1 3 19 Te 1 by 1 4 2	0 0 3 5 3 0 1 0 0 12 echn st 2 29	1 2 0 4 3 0 1 1 1 12 iical 36	BS 2 1 0 1 0 1 0 6 Foul 6 6 700 65	BA 1 0 0 0 1 0 1 0 1 0 1 0 1 0 1 0 1 0 1 0 1 0 1 0 1 0 1 0 1 0 1 0 0 0 1 0 0 0 1 0 0 0 0 0 1 0 0 0 0 0 0 0 0 0 0 0 0 0	18 26 18 23 23 -2 10 9 25	2 ^{nc}	FG% 3PT% FT% 3PT% FT% FT% 3PT% 5T%	18-33 3-9 8-12 14-27 5-8 10-14 32-60 8-17 18-26	54.5% 33.3% 66.7% 51.9% 62.5% 71.4% 53.3% 47.1% 69.2%
NO. 0 12 22 3 10 4 5 1 Tear Bigg Best Lead Time	Name Tre King Robert Jones Milan Momcilov Tamin Lipsey Keshon Gilbert Demarlon Wats Curtis Jones Jackson Pavele n Is Secoring Run e I Changes	Fric F G G on atzke (1 st 18:31) 3 9(2 nd 8:51) 2	Min 26:51 27:52 28:54 33:45 36:06 04:25 14:37 27:30 ISU 22(2 nd	FG M-A 8-11 6-6 3-10 3-7 8-16 0-0 2-5 2-5 32-60 32-60 3:53) 27)	3P M-A 0-0 2-4 2-5 3-3 0-0 0-2 1-3 8-17 Points Turno Paint Secor	M-A 1-1 6-10 0-0 3-4 6-8 0-0 0-1 2-2 18-26 s from vers a d Cha Breaks	OR 1 4 1 1 1 1 1 0 1 0 10	DR 4 2 6 4 0 4 4 0 26 IOW 9 18 11	TOT 5 6 3 7 5 1 4 5 0 36 36 4 4 4 5 0 36	PF 2 1 4 2 2 1 1 1 0 1 3 1 3 5 U 25 46 17	FD 1 6 1 4 7 0 1 1 1 21	17 18 8 11 25 0 4 7 0 90	1 2 0 6 6 0 1 3 19 Te 1 by 1 4 2	0 0 3 5 3 0 1 0 12 0 12 Perior St	1 2 0 4 3 0 1 1 1 12 iical od S 2nd	BS 2 1 1 0 0 1 1 1 0 6 Foul Scorring TO	BA 1 0 0 0 1 0 1 0 1 0 1 0 1 0 1 0 1 0 1 0 1 0 1 0 1 0 1 0 1 0 1 0 0 0 1 0 0 0 1 0 0 0 0 0 1 0 0 0 0 0 0 0 0 0 0 0 0 0	18 26 18 23 23 -2 10 9 25	2 ^{nc}	FG% 3PT% FT% 3PT% FT% FT% 3PT% 5T%	18-33 3-9 8-12 14-27 5-8 10-14 32-60 8-17 18-26	54.5% 33.3% 66.7% 51.9% 62.5% 71.4% 53.3% 47.1% 69.2%

|--|

j I

(6·30 2ml)

NC							F 6/23 1	lorie Wells	sketba da A Fargo / e Hawk	&M a Arena,	at lo Des N	wa Noines					Offic	als: D.	J. Car	stensen, E	Game Du Attenda	me: 3:37 P iration: 1:5 ance: 14,78 ng, Rob Rile
lorio	da A&M - 52		Re	FG	3P	FT	D -	bou		Fou		-		-		Blo	-1		_	Cheeti	ng By P	
NO	Name		Min	FG M-A	3P M-A	FI M-A		DR			IS FD	P /	AS 1	ю	ST	BIO	BA	+/-	+st	FG%	9-30	30.0%
5	Keith Lamar	F	28:24	2-8	1-3	1-2	0	4	4			6	2	2	3	1	1	-23		3PT%	2-5	40.0%
13	Shannon Grant	E	24:25	2-4	0-0	0-0	2	3	5					2	0	0	0	-32		FT%	0-0	40.0%
2	Jordan Chatman	G	10:50	0-2	0-0	0-0	0	0	0					0	0	0	0	-15	one	FG%	10-33	30.3%
4	Hantz Louis-Jeune	G	15:00	2-7	1-2	2-2	1	1	2			-	~	3	1	0	2	-21	2	3PT%	3-10	30.0%
12	K'Jei Parker	G	32:56	4-12	2-4	1-2	0	3	3			_		2	0	0	0	-36		5P1%	9-13	69.2%
3	Morrell Schramm	u	12:30	0-4	0-0	1-2	1	2	3					0	1	0	0	0	~	IFG%	19-63	30.2%
11	Boderick Coffee III		21:57	3-9	0-2	0-0	1	4	5					3	1	0	1	-10	Giv	3PT%	5-15	33.3%
1	Love Bettis		22:00	3-8	1-3	0-0	0	0	0			-		2	0	0	0	-28		FT%	9-13	69.2%
10	Chase Barrs		20:02	2-6	0-0	2-3	1	4	5					1	1	1	0	-10	L			unds: 1
	Miles Hall		11:56	1-3	0-0	2-2	0	1	1		· ·	-	1	0	2	0	2	-5		Deau	Dall Hebi	Julius. I,
23											-		-	0	-		_	-				
23 Tear							2	3	5			0		0								
Tear	m		ł	19-63	5-15	9-13	2 8	3 25	5 33	19 1		-	9	15	9 ical	2 Foul	6 s: :N	-36 ONE				
	m als		Rei	cord: 6-	5		8	25	33		16 5	-	9	15		Foul	s::N					
Tear Tota	- 88			cord: 6-	5 3P	FT	8 F	25 Rebo	33 unds	s Fo	16 5	-	9	15 chn	ical	Fou	s::N				ng By Pi	
Tear Tota owa	- 88 Name	_	Min	FG M-A	5 3P M-A	FT M-A	8 F 0	25 Rebo	33 unds	s Fo	uls FD	52 TP	9 Ter	15 chn TO	ical ST	Foul Blo BS	BA	ONE +/-	1 st	FG%	16-31	51.6%
Tear Tota owa NO. 22	m als - 88 . Name Patrick McCaffery	F	Min 21:13	Cord: 6-5 FG M-A 2-6	5 3P M-A 1-4	FT M-A 1-3	8 F 0	25 Rebo	33 ounds a TOT 4	Fo F F O	uls FD 3	52 TP 6	9 Ter AS 3	15 chn TO	ical ST	Foul Blo BS	BA 0	ONE +/- 26	1 st	FG% 3PT%	16-31 3-11	51.6% 27.3%
Tear Tota owa NO. 22 23	- 88 - 88 - Name Patrick McCaffery Ben Krikke	F	Min 21:13 19:45	FG M-A 2-6 2-5	5 M-A 1-4 0-0	FT M-A 1-3 1-2	8 6 0	25 Rebo R DF 0 4	33 unds a Tot 4 4	Fo F 0	16 5 FD 3 2	52 TP 6 5	9 Ter AS 3 0	15 chn TO 1	ical ST 2	Foul Blo BS 1 0	s::N bcks BA 0 0	+/- 26 23		FG% 3PT% FT%	16-31 3-11 8-13	51.6% 27.3% 61.5%
Tear Tota owa NO. 22 23 32	- 88 - 88 - Mame Patrick McCaffery Ben Krikke Owen Freeman	F	Min 21:13 19:45 19:16	Cord: 6- FG M-A 2-6 2-5 6-9	5 M-A 1-4 0-0 0-0	FT M-A 1-3 1-2 2-4	8 6 0 0 0 0 0 0 0 0 0 0 0 0 0 0 0 0 0 0	25 Rebo R DF 0 4 0 4 3 8	33 ounds a Tot 4 4 11	5 Fo r PF 0 1 0	16 5 FD 3 2 4	52 TP 6 5 14	9 Ter AS 3 0 1	15 chn TO 1 1 0	ical 2 1 0	Foul BS 1 0 1	BA 0 0 0	+/- 26 23 24		FG% 3PT% FT% FG%	16-31 3-11 8-13 18-32	51.6% 27.3% 61.5% 56.3%
Tear Tota owa 22 23 32 11	m - 88 - Name Patrick McCaffery Ben Krikke Owen Freeman Tony Perkins	F G	Min 21:13 19:45 19:16 20:47	FG M-A 2-6 2-5 6-9 4-5	5 M-A 1-4 0-0 0-0 1-2	FT M-A 1-3 1-2 2-4 3-4	8 0 0 0 0 0 0 0 0 0 0 0 0 0 0 0 0 0 0 0	25 Rebo R DF 0 4 0 4 3 8 1 4	33 unds 3 Tot 4 4 11 5	5 Fo 7 PF 0 1 0 1	16 5 FD 3 2 4 3	52 52 6 5 14 12	9 Ter AS 3 0 1 7	15 chn 1 1 0 1	ical 2 1 0 0	Foul BIC BS 1 0 1	0 0 0 0 0 0 0 0	+/- 26 23 24 25		FG% 3PT% FT% FG% 3PT%	16-31 3-11 8-13 18-32 7-15	51.6% 27.3% 61.5% 56.3% 46.7%
Tear Tota NO. 22 23 32 11 20	m - 88 - Name Patrick McCaffery Ben Krikke Owen Freeman Tony Perkins Payton Sandfort	F	Min 21:13 19:45 19:16 20:47 20:47	Cord: 6-5 FG M-A 2-6 2-5 6-9 4-5 5-9	3P M-A 1-4 0-0 0-0 1-2 2-5	FT M-A 1-3 1-2 2-4 3-4 1-1	8 F 0 0 1 0	25 Rebo R DF 0 4 0 4 3 8 1 4 0 1	33 ounds 3 To1 4 4 11 5 1	5 Fo 7 PF 0 1 0 1 2	0015 FD 3 2 4 3 1	52 52 6 5 14 12 13	9 Te AS 3 0 1 7 3	15 chn 1 1 1 1 2	ical 2 1 0 1	Foul BS 1 0 1 1 0	0 0 0 0 0 0 0 0 0 0	+/- 26 23 24 25 25	2 ^{nc}	FG% 3PT% FT% FG% 3PT% FT%	16-31 3-11 8-13 18-32 7-15 2-7	51.6% 27.3% 61.5% 56.3% 46.7% 28.6%
Tear Tota NO. 22 23 32 11 20 4	- 88 - 88 - Name Patrick McCaffery Ben Krikke Owen Freeman Tony Perkins Payton Sandfort Josh Dix	F G	Min 21:13 19:45 19:16 20:47 20:47 14:21	Cord: 6-5 FG 2-6 2-5 6-9 4-5 5-9 2-3	5 3P M-A 1-4 0-0 0-0 1-2 2-5 1-1	FT M-A 1-3 1-2 2-4 3-4 1-1 0-0	8 6 0 1 1 1	25 Rebo R DF 0 4 0 4 3 8 1 4 0 1 1 3	33 ounds a Ton 4 4 11 5 1 4	Fo PF 0 1 0 1 2 2	16 5 FD 3 2 4 3 1 0	52 52 6 5 14 12 13 5	9 Ter AS 3 0 1 7 3 1	15 chn 1 1 1 1 2 3	ical 2 1 0 1 1	Foul BS 1 0 1 1 0 0	0 0 0 0 0 0 0 0 0 0 0 0 0	+/- 26 23 24 25 25 17	2 ^{nc}	FG% 3PT% FT% FG% 3PT% FT%	16-31 3-11 8-13 18-32 7-15 2-7 34-63	51.6% 27.3% 61.5% 56.3% 46.7% 28.6% 54.0%
Tear Tota NO. 22 23 32 11 20 4 5	m sis source Name Patrick McCaffery Ben Krikke Owen Freeman Tony Perkins Payton Sandfort Josh Dix Dasonte Bowen	F G	Min 21:13 19:45 19:16 20:47 20:47 14:21 14:21	Cord: 6-5 FG M-A 2-6 2-5 6-9 4-5 5-9 2-3 3-5	5 3P M-A 1-4 0-0 0-0 1-2 2-5 1-1 0-1	FT M-A 1-3 1-2 2-4 3-4 1-1 0-0 1-2	8 Fo 0 1 1 0 1 1 1	25 Rebo R DF 0 4 0 4 3 8 1 4 0 1 1 3 1 1	33 unds 101 4 4 11 5 1 4 2	5 Fo PF 0 1 0 1 2 2 1	16 5 FD 3 2 4 3 1 0 2	TP 6 5 14 12 13 5 7	9 Ter AS 3 0 1 7 3 1 2	TO 15 1 1 1 1 2 3 1	ical 2 1 0 1 1 1 0	Foul BS 1 0 1 1 0 0 1 1 0 0	0 0 0 0 0 0 0 0 0 0 0 0 0 0	+/- 26 23 24 25 25 17 17	2 ^{nc}	FG% 3PT% FT% 3PT% 5T% FT% FG% 3PT%	16-31 3-11 8-13 18-32 7-15 2-7 34-63 10-26	51.6% 27.3% 61.5% 56.3% 46.7% 28.6% 54.0% 38.5%
Tear Tota NO. 22 23 32 11 20 4 5 13	m as - 88 - 88 - 88 - 88 - 88 - 98 - 98	F G	Min 21:13 19:45 19:16 20:47 20:47 14:21 14:21 14:21 14:08	Cord: 6-5 FG M-A 2-6 2-5 6-9 4-5 5-9 2-3 3-5 4-5	5 3P M-A 1-4 0-0 0-0 1-2 2-5 1-1 0-1 1-2	FT M-A 1-3 1-2 2-4 3-4 1-1 0-0 1-2 0-0	8 Fo 0 1 1 1 1 1 1 1	25 Rebo R DF) 4) 4) 4) 4) 1 1 3 1 1 1 2	33 unds 101 4 4 11 5 1 1 4 2 3	Fo F PF 0 1 0 1 2 2 1 2 1 2	16 5 FD 3 2 4 3 1 0 2 0	TP 6 5 14 12 13 5 7 9	9 Ter AS 3 0 1 7 3 1 2 0	TO 15 1 1 1 1 2 3 1 0	ST 2 1 0 1 1 0 3	Foul BIC BS 1 0 1 1 0 0 1 0 1 0 1 0 1 0 1 0 1 0 1 0 1 0 1 0 1 0 1 0 1 0 1 0 1 0 1 0 1 0 0 1 0 0 1 0 0 1 0 0 1 0 0 1 0 0 1 0 0 1 0 0 0 1 0 0 0 1 0 0 0 1 0 0 0 0 0 0 0 0 0 0 0 0 0	0 0 0 0 0 0 0 0 0 0 0 0 0 0 0 0 0 0 0	+/- 26 23 24 25 25 17 17 17	2 ^{nc}	FG% 3PT% FT% 4 FG% 3PT% FT% 3PT% 5T%	16-31 3-11 8-13 18-32 7-15 2-7 34-63 10-26 10-20	51.6% 27.3% 61.5% 56.3% 46.7% 28.6% 54.0% 38.5% 50.0%
Tear Tota NO. 22 23 32 11 20 4 5 13 24	m als - 88 Name Patrick McCaffery Ben Krikke Owen Freeman Tony Perkins Payton Sandfort Josh Dix Dasonte Bowen Ladji Dembele Pryce Sandfort	F G	Min 21:13 19:45 19:16 20:47 20:47 14:21 14:21 14:21 14:08 13:21	Cord: 6-5 FG M-A 2-6 2-5 6-9 4-5 5-9 2-3 3-5 4-5 1-6	5 3P M-A 1-4 0-0 0-0 1-2 2-5 1-1 0-1 1-2 1-5	FT M-A 1-3 1-2 2-4 3-4 1-1 0-0 1-2 0-0 0-0 0-0	8 F 0 () () 1 1 1 1 ()	25 Rebo R DF) 4) 4) 4) 4) 4) 4) 4) 4	33 ounds 3 Tot 4 4 11 5 1 5 1 4 2 3 2	Fo F PF 0 1 0 1 2 2 1 2 0 1 2 0	16 5 FD 3 2 4 3 1 0 2 0 0	TP 6 5 14 12 13 5 7 9 3	9 Ter AS 3 0 1 7 3 1 2 0 2	TO 115 115 1 1 1 1 1 2 3 1 0 0 0	ST 2 1 0 1 1 0 3 0	Foul Bic BS 1 0 1 1 0 0 1 0 1 0 0 1 0 0 1 0 0 1 0 0 1 0 0 1 0 0 0 1 0 0 0 0 0 0 0 0 0 0 0 0 0	BA 0 0 0 0 0 0 0 0 0 0 0 0 0 0 0 0 0 0 0	+/- 26 23 24 25 25 17 17 14 8	2 ^{nc}	FG% 3PT% FT% 4 FG% 3PT% FT% 3PT% 5T%	16-31 3-11 8-13 18-32 7-15 2-7 34-63 10-26 10-20	51.6% 27.3% 61.5% 56.3% 46.7% 28.6% 54.0% 38.5% 50.0%
Tear Tota NO. 22 23 32 11 20 4 5 13 24 24 2	m as - 88 - 88 - 88 - 88 - 88 - 88 - 88 - 98 - 98	F G	Min 21:13 19:45 19:16 20:47 20:47 14:21 14:21 14:21 14:08 13:21 15:23	Cord: 6-5 FG 2-5 6-9 4-5 5-9 2-3 3-5 4-5 1-6 4-6	3P M-A 1-4 0-0 0-0 1-2 2-5 1-1 0-1 1-2 1-5 2-4	FT M-A 1-3 1-2 2-4 3-4 1-1 0-0 1-2 0-0 0-0 0-0 0-0	8 F 0 1 1 1 1 1 1 1 1 1 0 0 0 1 1 0 0 0 1 1 0 0 0 0 1 0	25 Rebo R DF) 4) 4) 4) 4) 4) 4) 4) 4	33 unds 101 4 4 11 5 1 1 4 2 3	5 Fo 7 PF 0 1 0 1 2 2 1 2 0 2 1 2 0 2	16 5 FD 3 2 4 3 2 4 3 1 0 2 0 0 0 0 0	TP 6 5 14 12 13 5 7 9 3 10	9 Ter AS 3 0 1 7 3 1 2 0 2 2 2	TO 115 chn 1 1 1 2 3 1 0 0 1	ST 2 1 0 1 1 0 3 0 1	Foul BIC BS 1 0 1 1 0 0 1 0 1 0 1 0 1 0 1 0 1 0 1 0 1 0 1 0 1 0 1 0 1 0 1 0 1 0 1 0 1 0 0 1 0 0 1 0 0 1 0 0 1 0 0 1 0 0 1 0 0 1 0 0 0 1 0 0 0 1 0 0 0 1 0 0 0 0 0 0 0 0 0 0 0 0 0	BA 0 0 0 0 0 0 0 0 0 0 0 0 0 0 0 0 0 0 0	+/- 26 23 24 25 25 17 17 17 14 8 19	2 ^{nc}	FG% 3PT% FT% 4 FG% 3PT% FT% 3PT% 5T%	16-31 3-11 8-13 18-32 7-15 2-7 34-63 10-26 10-20	51.6% 27.3% 61.5% 56.3% 46.7% 28.6% 54.0% 38.5% 50.0%
Tear Tota NO. 22 23 32 11 20 4 5 13 24 2 2 32 11 20 4 5 13 24 2 0	m als - 88 Name Patrick McCaffery Ben Krikke Owen Freeman Tony Perkins Payton Sandfort Josh Dix Dasonte Bowen Ladj Dembele Pryce Sandfort Brock Harding Even Brauns	F G	Min 21:13 19:45 19:16 20:47 20:47 14:21 14:21 14:21 14:08 13:21 15:23 06:36	Cord: 6-5 FG 2-5 6-9 4-5 5-9 2-3 3-5 4-5 1-6 4-6 0-0	3P M-A 1-4 0-0 0-0 1-2 2-5 1-1 0-1 1-2 1-5 2-4 0-0	FT M-A 1-3 1-2 2-4 3-4 1-1 0-0 1-2 0-0 0-0 0-0 0-0 0-0 0-0	8 Foo 1 1 1 1 1 1 0 0 0 0 0 0 0 0 0 0 0 0 0	25 Rebo R DF 0 4 0 4 0 4 0 4 1 3 8 1 4 0 1 1 3 1 1 1 2 0 2 0 2 0 4 0 4 0 4 0 4 0 4 0 4 0 4 0 1 1 3 1 1 1 2 0 2 0 2 0 2 0 4 0 4 0 4 0 4 0 4 0 1 0 4 0 4 0 1 0 4 0 1 0 4 0 4 0 1 0 4 0 1 0 4 0 1 0 4 0 1 0 4 0 1 0 1 0 1 0 4 0 1 0 1 0 1 0 1 0 1 0 1 0 1 0 1	33 sunds ton 4 4 4 11 5 1 1 4 2 3 3 2 2 2 4	For pr F = 0 = 0 = 1 = 0 = 0	16 5 FD 3 2 4 3 1 0 2 0 0	TP 6 5 14 12 13 5 7 9 3 10 0	9 Ter AS 3 0 1 7 3 1 2 0 2 2 0	115 chn 1 1 1 1 2 3 1 0 0 1 3 1 0 0 1 3	ST 2 1 0 1 1 0 3 0 1 1	Blc BS 1 0 1 1 0 0 1 0 0 1 1 0 0 1	BA 0 0 0 0 0 0 0 0 0 0 0 0 0 0 0 0 0 0 0	+/- 26 23 24 25 17 17 17 14 8 19 -2	2 ^{nc}	FG% 3PT% FT% 4 FG% 3PT% FT% 3PT% 5T%	16-31 3-11 8-13 18-32 7-15 2-7 34-63 10-26 10-20	51.6% 27.3% 61.5% 56.3% 46.7% 28.6% 54.0% 38.5% 50.0%
Tear Tota NO. 22 23 32 11 20 4 5 13 24 24 2	m als - 88 - 88 - 88 - 88 - 94 - 94	F G	Min 21:13 19:45 19:16 20:47 20:47 14:21 14:21 14:21 14:08 13:21 15:23	Cord: 6-5 FG 2-5 6-9 4-5 5-9 2-3 3-5 4-5 1-6 4-6	3P M-A 1-4 0-0 0-0 1-2 2-5 1-1 0-1 1-2 1-5 2-4	FT M-A 1-3 1-2 2-4 3-4 1-1 0-0 1-2 0-0 0-0 0-0 0-0	8 F 0 1 1 1 1 1 1 1 1 1 1 1 1 1 1 1 1 1 1	25 Rebo R DF 0 4 0 4 1 3 1 1 1 3 1 1 1 2 0 2 0 2 0 4 1 4 1 2 1 2 1 2 1 2 1 2 1 2 1 2 1 2	33 33 33 3 3 3 4 4 4 4 111 5 1 4 2 3 2 2	5 Fo 7 PF 0 1 0 1 2 2 1 2 0 2 1 2 0 2	16 5 FD 3 2 4 3 1 0 2 0 0 0 0 0 0 0	TP 6 5 14 12 13 5 7 9 3 10	9 Ter AS 3 0 1 7 3 1 2 0 2 2 2	TO 115 chn 1 1 1 2 3 1 0 0 1	ST 2 1 0 1 1 0 3 0 1	Bic Bs 1 0 1 1 0 0 1 0 0 1 0 0	BA 0 0 0 0 0 0 0 0 0 0 0 0 0 0 0 0 0 0 0	+/- 26 23 24 25 17 17 14 8 19 -2 -2	2 ^{nc}	FG% 3PT% FT% 4 FG% 3PT% FT% 3PT% 5T%	16-31 3-11 8-13 18-32 7-15 2-7 34-63 10-26 10-20	51.6% 27.3% 61.5% 56.3% 46.7% 28.6% 54.0% 38.5% 50.0%
Tear Tota NO. 22 23 32 11 20 4 5 13 24 2 0 14	m als - 88 Name Patrick McCaffery Ben Krikke Owen Freeman Tony Perkins Payton Sandfort Josh Dix Dasonte Bowen Ladj Dembele Pryce Sandfort Brock Harding Even Brauns	F G	Min 21:13 19:45 19:16 20:47 20:47 14:21 14:21 14:21 14:08 13:21 15:23 06:36 06:36	FG M-A 2-6 2-5 6-9 4-5 5-9 2-3 3-5 4-5 1-6 4-6 0-0 0-1	3P M-A 1-4 0-0 0-0 1-2 2-5 1-1 0-1 1-2 1-5 2-4 0-0 0-0	FT M-A 1-3 1-2 2-4 3-4 1-1 0-0 1-2 0-0 0-0 0-0 0-0 0-0 0-0 0-0	8 F 0 1 1 1 1 1 1 0 0 0 0 0 0 0 0 0 0 0 0	25 Rebo R DF) 4) 4) 4) 4) 4) 4) 1 1 3 1 1 2) 2) 2) 2) 2) 1 1 1 2) 2) 1 1 2) 2) 1 1 2) 2) 1 1 2) 2) 1 1 2) 2) 2 1 1 2 2 1 2 2 1 2 2 2 1 2 2 2 2 2 2 2 2 2 2 2 2 2	33 unds 3 Tor 4 4 4 11 5 1 1 4 2 3 3 2 2 4 2 4 2	For pr pr f o 1 0 1 0 1 2 2 1 2 0 2 4 0 0 0 0 0 0 0 0 0 0 0 0 0 0 0 0	16 5 FD 3 2 4 3 2 4 3 1 0 2 0 0 0 0 0 0 1	TP 6 5 14 12 13 5 7 9 3 10 0 0 0	9 Termination of the second se	TO 1 1 1 1 1 1 1 1 2 3 1 1 0 0 1 3 1 0 1 3 1 0 0	ST 2 1 0 1 1 1 0 3 0 1 1 0 1 0	Foul Blc BS 1 0 1 1 0 0 1 0 0 1 1 0 0 1 1 0 0 1 1 0 0 1 1 0 0 1 1 0 0 1 1 0 0 1 1 0 0 1 0 0 1 0 0 1 0 0 0 1 0 0 0 0 0 0 0 0 0 0 0 0 0	BA 0 0 0 0 0 0 0 0 0 0 0 0 0 0 0 0 0 0 0	+/- 26 23 24 25 25 17 17 17 14 8 19 -2 -2 -2 -2	2 ^{nc}	FG% 3PT% FT% 4 FG% 3PT% FT% 3PT% 5T%	16-31 3-11 8-13 18-32 7-15 2-7 34-63 10-26 10-20	51.6% 27.3% 61.5% 56.3% 46.7% 28.6% 54.0%
Tear Tota NO. 22 23 32 11 20 4 5 13 24 2 0 14 1 10	m als - 88 Patrick McCaffery Ben Krikke Owen Freeman Tony Perkins Payton Sandfort Josh Dix Dasofte Bowen Lasofte Bowen Lasofte Bowen Even Brauns Caffer Kingsbury Spencer Huchsion	F G	Min 21:13 19:45 19:16 20:47 20:47 14:21 14:21 14:21 14:08 13:21 15:23 06:36 06:36 03:42	Cord: 6-5 FG 2-5 6-9 4-5 5-9 2-3 3-5 4-5 1-6 4-6 0-0 0-1 0-1	5 3P M-A 1-4 0-0 0-0 1-2 2-5 1-1 0-1 1-2 1-5 2-4 0-0 0-0 0-0 0-1	FT M-A 1-3 1-2 2-4 3-4 1-1 0-0 0-0 0-0 0-0 0-0 0-0 0-0 0-0 0-0	8 F 0 1 1 1 1 1 1 0 0 0 0 0 0 0 0 0 0 0 0	25 Rebo R br 0 4 3 8 1 4 0 1 1 3 1 1 1 2 0 2 0 2 0 4 0 2 0 2 0 1 1 2 0 2 0 1 1 1 1 2 0 2 0 1 1 1 1 2 0 2 0 1 1 1 1 2 0 2 0 1 1 1 1 2 0 2 1 2 1 2 1 2 1 2 1 2 1 2 1 2 1	33 uunds 3 TOT 4 4 111 5 1 4 2 3 2 2 4 4 2 2 1	Fo PF PF P P P P P P P P P P	Initial E FD 3 2 4 3 2 4 3 1 0 2 0 0 0 0 0 0 0 0 0 0 0 0 0	TP 6 5 14 12 13 5 7 9 3 10 0 0 0 0	9 Ter AS 3 0 1 7 3 1 2 0 2 2 0 1 0 2 0 1 0 2 0 1 0 2 0 1 1 1 1 1 1 1 1 1 1 1 1 1	TO 115 115 1 1 1 1 1 1 0 1 2 3 1 0 0 1 3 1 3 1 1 3 1	ST 2 1 0 0 1 1 0 3 0 1 1 0 0 0	Foul BIC BS 1 0 1 1 0 0 1 0 0 1 1 0 0 1 1 0 0	BA 0 0 0 0 0 0 0 0 0 0 0 0 0 0 0 0 0 0 0	+/- 26 23 24 25 17 17 14 8 19 -2 -2	2 ^{nc}	FG% 3PT% FT% 4 FG% 3PT% FT% 3PT% 5T%	16-31 3-11 8-13 18-32 7-15 2-7 34-63 10-26 10-20	51.6% 27.3% 61.5% 56.3% 46.7% 28.6% 54.0% 38.5% 50.0%

IOWA 88, FLORIDA A&M 52 Dec. 16, 2023 Des Moines, Iowa Wells Fargo Are	ena
Official Baskeball Box Score - Final	Game Time: 3:37 PM
Fiorida A&M at lowa	Game Duration: 1:52
12/162 Web Fago Area, Des Mones, Iowa	Attendance: 14,786
Hy Vye Enderge Dorocia	Officials: D.J. Carstensen. Edwin Young. Rob Riley

				FG	3P	FT	Re	ebou	inds	Fo	uls	тр	AS	то	ST	Blo	ocks		Shoot	ing By P	eriod
NO.	Name		Min	M-A	M-A	M-A	OR	DR	тот	PF	FD	IP	AS	10	SI	BS	BA	+/-	1 st FG%	12-30	40
5	Terrance Williams II	F	33:28	5-9	3-6	0-0	4	1	5	1	0	13	3	2	1	0	1	10	3PT%	3-12	25
13	Olivier Nkamhoua	F	30:08	5-11	2-3	0-0	1	9	10	3	0	12	2	3	1	1	1	9	FT%	8-9	88
32	Tarris Reed Jr.	F	25:40	7-10	0-0	5-7	4	2	6	2	4	19	0	2	0	3	0	11	2 nd FG%	17-30	56
0	Dug McDaniel	G	35:21	4-12	1-5	2-2	1	4	5	3	2	11	7	2	2	0	0	15	3PT%	6-12	50
4	Nimari Burnett	G	32:24	4-11	2-8	4-5	1	2	3	2	3	14	4	1	1	1	1	15	FT%	15-19	78
2	Tray Jackson		15:42	1-1	0-0	6-6	0	1	1	3	2	8	0	1	0	1	0	9	GM FG%	29-60	48
42	Will Tschetter		20:19	3-6	1-2	3-4	0	6	6	2	2	10	1	0	0	0	0	12	3PT%	9-24	37
24	Youssef Khayat		01:48	0-0	0-0	2-2	0	0	0	0	1	2	0	1	0	0	0	-4	FT%	23-28	82
40	George Washington III		01:25	0-0	0-0	1-2	0	0	0	0	1	1	0	0	0	0	0	-6	Dead	Ball Reb	ound
14	Ian Burns		01:19	0-0	0-0	0-0	0	0	0	0	0	0	0	0	0	0	0	-6			
34	Jackson Selvala		01:13	0-0	0-0	0-0	0	0	0	0	0	0	0	0	0	0	0	-7			
45	Cooper Smith		01:13	0-0	0-0	0-0	0	1	1	0	0	0	0	0	0	0	0	-8			
Tean	n						1	3	4			0		1							
Tota	s			29-60	9-24	23-28	12	29	41	16	15	90	17	13	5	6	3	10			
				FG	3P	FT		bou		Fo		TP	AS	то	ST		cks	+/-		ing By P	eriod
	Name		Min	M-A	M-A	M-A		DR		PF	FD										
	Patrick McCaffery	F	24:49								_	_				BS	BA		1 st FG%	13-34	
				4-12	2-5	0-0	0	2	2	0	0	10	0	0	0	1	1	4	3PT%	1-7	14
	Ben Krikke		35:05	8-15	0-1	8-11	2	6	8	2	7	24	1	0	0	1 0	1	4 -10	3PT% FT%		38
32	Owen Freeman	F	35:05 17:50	8-15 1-1	0-1 0-0	8-11 3-4	2 1	6 3	8 4	2 3	7 3	24 5	1 0	0	0 2	1 0 1	1 4 0	4 -10 -3	3PT% FT% 2 nd FG%	1-7 6-8 15-30	14 50
32 11	Owen Freeman Tony Perkins	F G	35:05 17:50 30:53	8-15 1-1 5-11	0-1 0-0 1-3	8-11 3-4 8-8	2 1 1	6 3 2	8 4 3	2 3 1	7 3 4	24 5 19	1 0 4	0 0 2	0 2 4	1 0 1 0	1 4 0 1	4 -10 -3 1	3PT% FT% 2 nd FG% 3PT%	1-7 6-8 15-30 4-13	14 50 30
32 11 20	Owen Freeman Tony Perkins Payton Sandfort	F G G	35:05 17:50 30:53 26:44	8-15 1-1 5-11 4-9	0-1 0-0 1-3 2-5	8-11 3-4 8-8 0-2	2 1 1 0	6 3 2 3	8 4 3 3	2 3 1 3	7 3 4 1	24 5 19 10	1 0 4 3	0 0 2 3	0 2 4 1	1 0 1 0 0	1 4 0 1 0	4 -10 -3 1 3	3PT% FT% 2 nd FG%	1-7 6-8 15-30	14 50 30
32 11 20 5	Owen Freeman Tony Perkins Payton Sandfort Dasonte Bowen	F G G	35:05 17:50 30:53 26:44 12:33	8-15 1-1 5-11 4-9 0-1	0-1 0-0 1-3 2-5 0-0	8-11 3-4 8-8 0-2 0-0	2 1 1 0	6 3 2 3 1	8 4 3 3 2	2 3 1 3 2	7 3 4 1 0	24 5 19 10 0	1 0 4 3 5	0 0 2 3 1	0 2 4 1	1 0 1 0 0 0	1 4 0 1 0 0	4 -10 -3 1 3 -6	3PT% FT% 2 nd FG% 3PT% FT% GM FG%	1-7 6-8 15-30 4-13 13-17 28-64	14 50 30 76 43
32 11 20 5 4	Owen Freeman Tony Perkins Payton Sandfort Dasonte Bowen Josh Dix	F G G	35:05 17:50 30:53 26:44 12:33 15:11	8-15 1-1 5-11 4-9 0-1 1-5	0-1 0-0 1-3 2-5 0-0 0-4	8-11 3-4 8-8 0-2 0-0 0-0	2 1 1 0 1 0	6 3 2 3 1	8 4 3 3 2 1	2 3 1 3 2 0	7 3 4 1 0 0	24 5 19 10 0 2	1 0 4 3 5 1	0 0 2 3 1	0 2 4 1 0 0	1 0 1 0 0 0 0	1 4 0 1 0 0 0 0	4 -10 -3 1 3 -6 -14	3PT% FT% 2 nd FG% 3PT% FT% GM FG% 3PT%	1-7 6-8 15-30 4-13 13-17 28-64 5-20	14 50 30 76 43 25
32 11 20 5 4 13	Owen Freeman Tony Perkins Payton Sandfort Dasonte Bowen Josh Dix Ladji Dembele	F G G	35:05 17:50 30:53 26:44 12:33 15:11 11:51	8-15 1-1 5-11 4-9 0-1 1-5 1-4	0-1 0-0 1-3 2-5 0-0 0-4 0-1	8-11 3-4 8-8 0-2 0-0 0-0 0-0 0-0	2 1 1 0 1 0 2	6 3 2 3 1 1 1	8 4 3 2 1 3	2 3 1 3 2 0 4	7 3 4 1 0 0 0	24 5 19 10 0 2 2	1 0 4 3 5 1	0 0 2 3 1 1	0 2 4 1 0 0 1	1 0 1 0 0 0 0 0 0	1 4 0 1 0 0 0 0 0	4 -10 -3 1 3 -6 -14 -14	3PT% FT% 2 nd FG% 3PT% FT% GM FG%	1-7 6-8 15-30 4-13 13-17 28-64	14 50 30 76 43 25
32 11 20 5 4 13 2	Owen Freeman Tony Perkins Payton Sandfort Dasonte Bowen Josh Dix Ladji Dembele Brock Harding	F G G	35:05 17:50 30:53 26:44 12:33 15:11 11:51 12:29	8-15 1-1 5-11 4-9 0-1 1-5 1-4 3-4	0-1 0-0 1-3 2-5 0-0 0-4 0-1 0-1	8-11 3-4 8-8 0-2 0-0 0-0 0-0 0-0 0-0	2 1 1 0 1 0 2 0	6 3 2 3 1 1 1 1 0	8 4 3 2 1 3 0	2 3 1 3 2 0 4 0	7 3 4 1 0 0 0 0	24 5 19 10 0 2 6	1 0 4 3 5 1 1 0	0 0 2 3 1 1 1 1	0 2 4 1 0 0 1	1 0 1 0 0 0 0 0 0 0 0	1 4 0 1 0 0 0 0 0 0	4 -10 -3 1 3 -6 -14 -14 -13	3PT% FT% 2 nd FG% 3PT% FT% GM FG% 3PT% FT%	1-7 6-8 15-30 4-13 13-17 28-64 5-20	14 50 30 76 43 25 76
32 11 20 5 4 13 2 0	Owen Freeman Tony Perkins Payton Sandfort Dasonte Bowen Josh Dix Ladji Dembele Brock Harding Even Brauns	F G G	35:05 17:50 30:53 26:44 12:33 15:11 11:51 12:29 04:43	8-15 1-1 5-11 4-9 0-1 1-5 1-4 3-4 1-1	0-1 0-0 1-3 2-5 0-0 0-4 0-1 0-1 0-0	8-11 3-4 8-8 0-2 0-0 0-0 0-0 0-0 0-0 0-0	2 1 1 0 1 0 2 0 0	6 3 2 3 1 1 1 0 0	8 4 3 2 1 3 0 0	2 3 1 3 2 0 4 0 0	7 3 4 1 0 0 0 0 0	24 5 19 10 0 2 6 2	1 0 4 3 5 1 1 0 0	0 0 2 3 1 1 1 1 0	0 2 4 1 0 0 1 1 1 0	1 0 1 0 0 0 0 0 0 0 0 0 0 0	1 4 0 1 0 0 0 0 0 0 0 0	4 -10 -3 1 3 -6 -14 -14 -13 1	3PT% FT% 2 nd FG% 3PT% FT% GM FG% 3PT% FT%	1-7 6-8 15-30 4-13 13-17 28-64 5-20 19-25	14 50 30 76 43 25 76
32 11 20 5 4 13 2 0 24	Owen Freeman Tony Perkins Payton Sandfort Dasonte Bowen Josh Dix Ladji Dembele Brock Harding Even Brauns Pryce Sandfort	F G G	35:05 17:50 30:53 26:44 12:33 15:11 11:51 12:29	8-15 1-1 5-11 4-9 0-1 1-5 1-4 3-4	0-1 0-0 1-3 2-5 0-0 0-4 0-1 0-1	8-11 3-4 8-8 0-2 0-0 0-0 0-0 0-0 0-0	2 1 1 0 1 0 2 0 0 0	6 3 2 3 1 1 1 1 0	8 4 3 2 1 3 0 0 1	2 3 1 3 2 0 4 0	7 3 4 1 0 0 0 0	24 5 19 10 0 2 2 6 2 0	1 0 4 3 5 1 1 0	0 0 2 3 1 1 1 1 0 0	0 2 4 1 0 0 1	1 0 1 0 0 0 0 0 0 0 0	1 4 0 1 0 0 0 0 0 0	4 -10 -3 1 3 -6 -14 -14 -13	3PT% FT% 2 nd FG% 3PT% FT% GM FG% 3PT% FT%	1-7 6-8 15-30 4-13 13-17 28-64 5-20 19-25	14 50 30 76 43 25 76
32 11 20 5 4 13 2 0	Owen Freeman Tony Perkins Payton Sandfort Dasonte Bowen Josh Dix Ladji Dembele Brock Harding Even Brauns Pryce Sandfort	F G G	35:05 17:50 30:53 26:44 12:33 15:11 11:51 12:29 04:43	8-15 1-1 5-11 4-9 0-1 1-5 1-4 3-4 1-1 0-1	0-1 0-0 1-3 2-5 0-0 0-4 0-1 0-1 0-1 0-0 0-0	8-11 3-4 8-8 0-2 0-0 0-0 0-0 0-0 0-0 0-0 0-0	2 1 1 0 1 0 2 0 0	6 3 2 3 1 1 1 0 0 1	8 4 3 2 1 3 0 0 1 5	2 3 1 3 2 0 4 0 0	7 3 4 1 0 0 0 0 0	24 5 19 10 0 2 2 6 2 0 0	1 0 4 3 5 1 1 0 0	0 0 2 3 1 1 1 1 0	0 2 4 1 0 0 1 1 1 0	1 0 1 0 0 0 0 0 0 0 0 1	1 4 0 1 0 0 0 0 0 0 0	4 -10 -3 1 3 -6 -14 -14 -13 1	3PT% FT% 2 nd FG% 3PT% FT% GM FG% 3PT% FT%	1-7 6-8 15-30 4-13 13-17 28-64 5-20 19-25	14 50 30 76 43 25 76
32 11 20 5 4 13 2 0 24	Owen Freeman Tony Perkins Payton Sandfort Dasonte Bowen Josh Dix Ladji Dembele Brock Harding Even Brauns Pryce Sandfort n	F G G	35:05 17:50 30:53 26:44 12:33 15:11 11:51 12:29 04:43	8-15 1-1 5-11 4-9 0-1 1-5 1-4 3-4 1-1	0-1 0-0 1-3 2-5 0-0 0-4 0-1 0-1 0-0	8-11 3-4 8-8 0-2 0-0 0-0 0-0 0-0 0-0 0-0	2 1 1 0 1 0 2 0 0 0	6 3 2 3 1 1 1 0 0	8 4 3 2 1 3 0 0 1	2 3 1 3 2 0 4 0 0	7 3 4 1 0 0 0 0 0	24 5 19 10 0 2 2 6 2 0	1 0 4 3 5 1 1 0 0	0 0 2 3 1 1 1 1 0 0	0 2 4 1 0 0 1 1 1 0	1 0 1 0 0 0 0 0 0 0 0 0 0 0	1 4 0 1 0 0 0 0 0 0 0	4 -10 -3 1 3 -6 -14 -14 -13 1	3PT% FT% 2 nd FG% 3PT% FT% GM FG% 3PT% FT%	1-7 6-8 15-30 4-13 13-17 28-64 5-20 19-25	14 50 30 76 43 25 76

Biggest lead 20 (2 ¹⁰ 12:25) 5 (1 ⁶¹ 16:23) Turnovers 18 13 Best Scoring Run 11(2 ¹⁰ 16:38) 6(1 ⁶¹ 4:12) Paint 36 36 Lead Changes 9 Second Chance 9 10 Fast Breaks 14 14
Lead Changes 9 Second Chance 9 10 MICH 35 55
Lead Changes 9 Second Chance 9 10
Times Tind 10 Fast Decade 14 14
Times field 10 Past breaks 14 14 IOWA 33 47
Time with Lead 27:47 05:55 Bench 21 12 10WA 33 47

MICHIGAN 90, IOWA 80

Dec. 10, 2023 | Iowa City, Iowa | Carver-Hawkeye Arena

12/10/23 Carver

Official Basketball Box Score - Final Michigan at Iowa 12/10/23 Carver-Hawkeye Arena , Iowa City



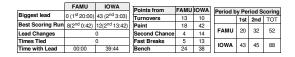
11

NCA

IOWA 103, UMBC 81

Dec. 20, 2023 | Iowa City, Iowa | Carver-Hawkeye Arena

NC	ад						23 Ca	I Basketb UMB rver-Hawi 2023-24 M	C at I	ow	/a , Iowa (iwa			Offic	ials: N	like Pe	arson. Ke	Atten	dance: 8,3
ЛМВС	C - 81		Re	cord: 5-	9															,	
				FG	3P	FT	Rel	oounds	Fou	ıls	ΤР	AS	то	sт	Blog	cks			Shooti	ng By P	eriod
NO.	Name		Min	M-A	M-A	M-A	OR	DR TOT	PF	FD	IP	AS	10	51	BS	BA	+/-	151	FG%	14-29	48.3%
11	Khydarius Sm	ith F	22:36	8-14	1-1	3-6	1	2 3	2	4	20	1	2	2	0	0	-3		3PT%	6-10	60.0%
1	Ace Valentine	G	19:52	0-4	0-1	0-0	0	2 2	2	0	0	4	1	0	0	1	-11		FT%	2-4	50%
10	Devan Sapp	G	12:29	2-5	2-3	0-0	2	0 2	0	0	6	0	1	1	0	0	7	2n	d FG%	18-40	45.0%
13	Dion Brown	G	27:27	9-14	5-6	0-0	1	3 4	3	2	23	3	0	0	1	0	3		3PT%	7-15	46.7%
24	Marcus Banks	s G	26:23	3-12	2-8	0-0	1	4 5	3	1	8	3	0	0	1	0	-11		FT%	2-5	40%
23	Bryce Johnson	n	13:47	2-7	0-2	0-0	1	2 3	2	0	4	1	1	0	1	0	-29	GI	AFG%	32-69	46.4%
5	Max Lorca-Llo	yd	17:24	2-3	0-0	1-2	0	4 4	2	1	5	0	1	0	3	0	-19		3PT%	13-25	52.0%
15	Ashton Reese		17:35	2-2	1-1	0-0	1	1 2	0	0	5	0	2	0	1	0	-17		FT%	4-9	44.4%
21	Franck Emmo	u	13:19	1-3	1-2	0-0	0	2 2	0	1	3	1	5	1	0	0	-6	L	Dead	Ball Reb	ounds: 2
4	Marlon Short		17:12	1-2	1-1	0-0	0	3 3	2	0	3	2	1	0	1	0	-24		Deud	Dunnico	001100.2,
0	Regimantas C	iunvs	11:56	2-3	0-0	0-1	2	1 3	1	1	4	1	1	0	0	0	0				
Tear						1.0	2	1 3	1	-	0		0	- 1	-	-	-	•			
				32-69	13-2	5 4-9	_	25 36	17	10	81	16	15	4	8						
	-		Re	cord: 7-	5				1.00			Т	echn	- 1	Foul	-	-22 ONE		Shooti	ng By B	oriod
owa	-		Re Min			FT M-A		bounds	s Fo	uls		AS	1	- 1	-	-		151	Shooti	ng By P 20-42	
owa	- 103 Name	fferv F	Min	cord: 7-	5 3P	FT	Re	bounds	s Fo	uls			1	ical I	Foul	cks	ONE	1 ⁵¹			47.6%
owa NO.	- 103	ffery F	Min 30:34	FG M-A	5 3P M-A	FT M-A	Re OR	bounds DR TO	s Fo	uls FD	ТР	AS	то	ical ST	Blo BS	CKS BA	0NE +/-	15	FG%	20-42	47.6% 15.4%
owa NO. 22	- 103 Name Patrick McCaf	F	Min 30:34 31:04	FG M-A 6-11 7-11	5 3P M-A 1-4	FT M-A 1-1 3-4	Re 0R 0 4	bounds	For For For For For For For For For For	uls FD	TP 14 17	AS 2 3	TO 1 0	ST 0 1	Blo BS 0	cks BA	+/- 23 27	Ĺ	FG% 3PT% FT%	20-42 2-13 8-11	47.6% 15.4% 72.7%
NO. 22 23 32	- 103 Name Patrick McCaf Ben Krikke Owen Freema	์ F เก F	Min 30:34 31:04 13:29	FG M-A 6-11 7-11 2-5	5 M-A 1-4 0-0 0-0	FT M-A 1-1 3-4 2-4	Re or 0 4 3	bounds DR TO 2 2 8 12 4 7	s Fo	uls FD 1 4 7	TP 14 17 6	AS 2 3 1	TO 1 0 0	ST 0 1 0	Blo BS 0 1	cks BA 0 2	+/- 23 27 0	Ĺ	FG% 3PT% FT% FG%	20-42 2-13 8-11 22-42	47.6% 15.4% 72.7% 52.4%
NO. 22 23	- 103 Name Patrick McCaf Ben Krikke Owen Freema Tony Perkins	F In F G	Min 30:34 31:04 13:29 30:49	FG M-A 6-11 7-11	5 M-A 1-4 0-0	FT M-A 1-1 3-4	Re 0R 0 4	bounds DR TO 2 2 8 12	For F PF 0 3 1	uls FD 1 4	TP 14 17	AS 2 3	TO 1 0	ST 0 1	Blo BS 0 0	Cks BA 0 2	+/- 23 27	Ĺ	FG% 3PT% FT%	20-42 2-13 8-11	47.6% 15.4% 72.7% 52.4% 40.0%
NO. 22 23 32 11	- 103 Name Patrick McCaf Ben Krikke Owen Freema	F an F G ort G	Min 30:34 31:04 13:29 30:49	FG M-A 6-11 7-11 2-5 9-18	5 3P M-A 1-4 0-0 0-0 0-3	FT M-A 1-1 3-4 2-4 5-5	Re or 0 4 3 3	bounds DR TO 2 2 8 12 4 7 3 6	For F PF 0 3 1	uls FD 1 4 7 3	TP 14 17 6 23	AS 2 3 1 7	TO 1 0 0	ST 0 1 0 4	Blo BS 0 1 0	cks BA 0 2 1	+/- 23 27 0 25	2 ⁿ	FG% 3PT% FT% d FG% 3PT% FT%	20-42 2-13 8-11 22-42 4-10 5-5	47.6% 15.4% 72.7% 52.4% 40.0%
NO. 22 23 32 11 20	- 103 Name Patrick McCaf Ben Krikke Owen Freema Tony Perkins Payton Sandfo	F an F G ort G an	Min 30:34 31:04 13:29 30:49 26:10 15:05	Cord: 7- FG M-A 6-11 7-11 2-5 9-18 7-12	5 3P M-A 1-4 0-0 0-0 0-3 4-8	FT M-A 1-1 3-4 2-4 5-5 0-0	Re or 0 4 3 3 1	bounds DR TO 2 2 8 12 4 7 3 6 9 10	5 Foi T PF 0 2 0 3 1 4	uls FD 1 4 7 3 0	TP 14 17 6 23 18	AS 2 3 1 7 6	1 0 0 2	ST 0 1 0 4 1	Blo BS 0 1 0 0	cks BA 0 2 1 1 1	+/- 23 27 0 25 18	2 ⁿ	FG% 3PT% FT% FG% 3PT%	20-42 2-13 8-11 22-42 4-10	47.6% 15.4% 72.7% 52.4% 40.0% 100%
NO. 22 23 32 11 20 5	- 103 Name Patrick McCaf Ben Krikke Owen Freema Tony Perkins Payton Sandfo Dasonte Bowe	F an F G ort G an	Min 30:34 31:04 13:29 30:49 26:10	Cord: 7- FG M-A 6-11 7-11 2-5 9-18 7-12 1-7	5 3P M-A 1-4 0-0 0-0 0-3 4-8 0-1	FT M-A 1-1 3-4 2-4 5-5 0-0 0-0	Re 0R 0 4 3 3 1 2	bounds DR TO 2 2 8 12 4 7 3 6 9 10 0 2	s Fo r PF 0 2 0 3 1 4 0	uls FD 1 4 7 3 0 1	TP 14 17 6 23 18 2	AS 2 3 1 7 6	TO 1 0 0 2 0	ST 0 1 0 4 1 0	Blo BS 0 1 0 0 0 0 0 0	cks BA 0 2 1 1 1 3	+/- 23 27 0 25 18 -2	2 ⁿ	FG% 3PT% FT% FG% 3PT% FT% FT%	20-42 2-13 8-11 22-42 4-10 5-5 42-84	47.6% 15.4% 72.7% 52.4% 40.0% 100% 50.0% 26.1%
NO. 22 23 32 11 20 5 2	- 103 Name Patrick McCaf Ben Krikke Owen Freema Tony Perkins Tony Perkins Dasonte Bowe Brock Harding	F an F G ort G en	Min 30:34 31:04 13:29 30:49 26:10 15:05 29:24	FG M-A 6-11 7-11 2-5 9-18 7-12 1-7 4-10	5 3P M-A 1-4 0-0 0-0 0-3 4-8 0-1 0-3	FT M-A 1-1 3-4 2-4 5-5 0-0 0-0 2-2	Re or 0 4 3 3 1 2 0	bounds DR TO 2 2 8 12 4 7 3 6 9 10 0 2 1 1	For PF 0 2 0 3 1 4 0 1	uls FD 1 4 7 3 0 1 1	TP 14 17 6 23 18 2 10	AS 2 3 1 7 6 1 12	TO 1 0 0 2 0 1	ST 0 1 0 4 1 0 4	Blo BS 0 0 1 0 0 0 0 0 0	cks BA 0 2 1 1 1 3 0	+/- 23 27 0 25 18 -2 27	2 ⁿ	FG% 3PT% FT% FG% 3PT% FT% AFG% 3PT% FT%	20-42 2-13 8-11 22-42 4-10 5-5 42-84 6-23 13-16	47.6% 15.4% 72.7% 52.4% 40.0% 100% 50.0% 26.1% 81.3%
NO. 22 23 32 11 20 5 2 4	- 103 Patrick McCaf Ben Krikke Owen Freema Tony Perkins Payton Sandfe Dasonte Bowe Brock Harding Josh Dix	F an F G ort G en	Min 30:34 31:04 13:29 30:49 26:10 15:05 29:24 10:10	FG M-A 6-11 7-11 2-5 9-18 7-12 1-7 4-10 3-6	5 3P M-A 1-4 0-0 0-0 0-3 4-8 0-1 0-3 0-2	FT M-A 1-1 3-4 2-4 5-5 0-0 0-0 2-2 0-0	Re OR 0 4 3 1 2 0 1	bounds DR TO 2 2 8 12 4 7 3 6 9 10 0 2 1 1 0 1	Foi FPF 0 3 1 4 0 1 0	uls FD 1 4 7 3 0 1 1 1 0	TP 14 17 6 23 18 2 10 6	AS 2 3 1 7 6 1 12 12	TO 1 0 0 2 0 1 0	ST 0 1 0 4 1 0 4 0 4 0	Blo BS 0 0 1 0 0 0 0 0 0 0	cks BA 0 2 1 1 1 3 0 0	+/- 23 27 0 25 18 -2 27 1	2 ⁿ	FG% 3PT% FT% FG% 3PT% FT% AFG% 3PT% FT%	20-42 2-13 8-11 22-42 4-10 5-5 42-84 6-23 13-16	47.6% 15.4% 72.7% 52.4% 40.0% 100% 50.0% 26.1% 81.3%
NO. 22 23 32 11 20 5 2 4 24 0	103 Name Patrick McCaf Ben Krikke Owen Freema Tony Perkins Payton Sandfe Dasonte Bowe Brock Harding Josh Dix Pryce Sandfor Even Brauns	F an F G ort G en	Min 30:34 31:04 13:29 30:49 26:10 15:05 29:24 10:10 11:38	FG M-A 6-11 7-11 2-5 9-18 7-12 1-7 4-10 3-6 2-3	5 3P M-A 1-4 0-0 0-0 0-3 4-8 0-1 0-3 0-2 1-2	FT M-A 1-1 3-4 2-4 5-5 0-0 0-0 2-2 0-0 0-0 0-0	Re or 4 3 1 2 0 1 0	bounds DR TO 2 2 8 12 4 7 3 6 9 10 0 2 1 1 0 1 0 0	Fo PF 0 3 1 4 0 1 0 1	uls FD 1 4 7 3 0 1 1 1 0 0	TP 14 17 6 23 18 2 10 6 5	AS 2 3 1 7 6 1 12 1 0	TO 1 0 0 2 0 1 0 0	ST 0 1 0 4 1 0 4 0 0 0	Blo BS 0 0 1 0 0 0 0 0 0 0 0 0 0	cks BA 0 2 1 1 1 3 0 0 0	+/- 23 27 0 25 18 -2 27 1 -8	2 ⁿ	FG% 3PT% FT% FG% 3PT% FT% AFG% 3PT% FT%	20-42 2-13 8-11 22-42 4-10 5-5 42-84 6-23 13-16	47.6% 15.4% 72.7% 52.4% 40.0% 100% 50.0% 26.1% 81.3%
NO. 22 23 32 11 20 5 2 4 24 0 Tear	- 103 Patrick McCaf Ben Krikke Owen Freema Tony Perkins Payton Sandfe Dasonte Bowe Brock Harding Josh Dix Pryce Sandfor Even Brauns n	F an F G ort G en	Min 30:34 31:04 13:29 30:49 26:10 15:05 29:24 10:10 11:38	FG M-A 6-11 7-11 2-5 9-18 7-12 1-7 4-10 3-6 2-3	5 3P M·A 1-4 0-0 0-3 4-8 0-1 0-3 0-2 1-2 0-0	FT M-A 1-1 3-4 2-4 5-5 0-0 0-0 2-2 0-0 0-0 0-0	Re OR 0 4 3 1 2 0 1 0 0 0	bounds DR TO 2 2 8 12 4 7 3 6 9 10 0 2 1 1 0 1 0 0 0 0	Fo PF 0 3 1 4 0 1 0 1 0	uls FD 1 4 7 3 0 1 1 0 0 0 0	TP 14 17 6 23 18 2 10 6 5 2	AS 2 3 1 7 6 1 1 2 1 0 0	TO 1 0 0 2 0 1 0 1 0 0 0	ST 0 1 0 4 1 0 4 0 0 0	Blo BS 0 0 1 0 0 0 0 0 0 0 0 0 0	cks BA 0 2 1 1 1 3 0 0 0	+/- 23 27 0 25 18 -2 27 1 -8	2 ⁿ	FG% 3PT% FT% FG% 3PT% FT% AFG% 3PT% FT%	20-42 2-13 8-11 22-42 4-10 5-5 42-84 6-23 13-16	47.6% 15.4% 72.7% 52.4% 40.0% 100% 50.0% 26.1% 81.3%
NO. 22 23 32 11 20 5 2 4 24 0 Tear	- 103 Patrick McCaf Ben Krikke Owen Freema Tony Perkins Payton Sandfe Dasonte Bowe Brock Harding Josh Dix Pryce Sandfor Even Brauns n	F an F G ort G en	Min 30:34 31:04 13:29 30:49 26:10 15:05 29:24 10:10 11:38	FG M-A 6-11 7-11 2-5 9-18 7-12 1-7 4-10 3-6 2-3 1-1	5 3P M·A 1-4 0-0 0-3 4-8 0-1 0-3 0-2 1-2 0-0	FT M-A 1-1 3-4 2-4 5-5 0-0 0-0 2-2 0-0 0-0 0-0 0-0 0-0	Re OR 0 4 3 1 2 0 1 0 1 0 4 3 1 2 0 1 0 0 0 0 1 0 0 0 0 0 0 0 0 0 0 0 0 0	bounds DR TO 2 2 8 12 4 7 3 6 9 10 0 2 1 1 0 1 0 0 0 0 2 6	Fo PF 0 3 1 4 0 1 0 1 0	uls FD 1 4 7 3 0 1 1 0 0 0 0	TP 14 17 6 23 18 2 10 6 5 2 0	AS 2 3 1 7 6 1 1 2 1 0 0	TO 1 0 2 0 1 0 0 0 0 0 0 0 0 0 0	ST 0 1 0 4 1 0 4 0 0 0 0 10	Blo BS 0 0 1 0 0 0 0 0 0 0 0 0 0 1	cks BA 0 2 1 1 1 1 3 0 0 0 0 0 0 8	+/- 23 27 0 25 18 -2 27 1 -8 -1 22	2 ⁿ	FG% 3PT% FT% FG% 3PT% FT% AFG% 3PT% FT%	20-42 2-13 8-11 22-42 4-10 5-5 42-84 6-23 13-16	47.6% 15.4% 72.7% 52.4% 40.0% 100% 50.0% 26.1% 81.3%
NO. 22 23 32 11 20 5 2 4 24 0 Tear	- 103 Patrick McCaf Ben Krikke Owen Freema Tony Perkins Payton Sandfe Dasonte Bowe Brock Harding Josh Dix Pryce Sandfor Even Brauns n	F an F G ort G en	Min 30:34 31:04 13:29 30:49 26:10 15:05 29:24 10:10 11:38	FG M-A 6-11 7-11 2-5 9-18 7-12 1-7 4-10 3-6 2-3 1-1 42-84	5 3P M-A 1-4 0-0 0-3 4-8 0-1 0-3 0-2 1-2 0-0 6-23	FT M-A 1-1 3-4 2-4 5-5 0-0 0-0 2-2 0-0 0-0 0-0 13-16	Re OR 0 4 3 1 2 0 1 0 1 0 4 3 1 2 0 1 0 0 0 0 1 0 0 0 0 0 0 0 0 0 0 0 0 0	bounds pr to 2 2 8 12 4 7 3 6 9 10 0 2 1 1 0 1 0 0 0 0 2 6 29 47	s Fo r PF 0 3 1 4 0 1 0 1 0 1 0 1 0 1 1 0	uls FD 1 4 7 3 0 1 1 0 0 0 1 1 7	TP 14 17 6 23 18 2 10 6 5 2 0 103	AS 2 3 1 7 6 1 1 2 3 1 1 2 0 0 0 0 7 6 1 1 2 7 6 1 1 2 3 1 1 7 6 1 1 2 3 1 1 7 6 1 1 1 2 7 7 6 1 1 1 1 2 1 1 1 1 1 1 1 1 1 1 1 1 1 1	TO 1 0 0 2 0 1 0 0 0 0 0 4 echn	ST 0 1 0 4 1 0 4 0 0 0 0 10 10	Blo B 0 0 1 0 0 0 0 0 0 0 0 0 1 Foul	cks BA 0 2 1 1 1 1 3 0 0 0 0 0 0 0 8 s::N	+/- 23 27 0 25 18 -2 27 1 -8 -1 22	2 ⁿ	FG% 3PT% FT% FG% 3PT% FT% AFG% 3PT% FT%	20-42 2-13 8-11 22-42 4-10 5-5 42-84 6-23 13-16	47.6% 15.4% 72.7% 52.4% 40.0% 100% 50.0% 26.1% 81.3%
NO. 22 23 32 11 20 5 2 4 24 0 Tear Tota	- 103 Name Patrick McCaf Ben Krikke Owen Freema Tony Perkins Tony Perkins Tony Perkins Tony Perkins Tony Perkins Dasonte Bowe Brock Harding Josh Dix Pryce Sandfor Even Brauns m	F an F G ort G an J	Min 30:34 31:04 13:29 30:49 26:10 15:05 29:24 10:10 11:38 01:37	FG M-A 6-11 7-11 2-5 9-18 7-12 1-7 4-10 3-6 2-3 1-1 42-84	5 3P M-A 1-4 0-0 0-3 4-8 0-1 0-3 0-2 1-2 0-0 6-23	FT MA 1-1 3-4 2-4 5-5 0-0 0-0 2-2 0-0 0-0 0-0 13-16 s from	Re OR 0 4 3 1 2 0 1 0 1 0 4 3 1 2 0 1 0 0 0 0 1 0 0 0 0 0 0 0 0 0 0 0 0 0	bounds DR TO 2 2 8 12 4 7 3 6 9 10 0 2 1 1 0 1 0 0 0 0 2 6	s Fo r PF 0 3 1 4 0 1 0 1 0 1 0 1 0 1 1 0	uls FD 1 4 7 3 0 1 1 0 0 0 1 1 7	TP 14 17 6 23 18 2 10 6 5 2 0 103	AS 2 3 1 7 6 1 1 2 3 1 1 2 0 0 0 0 7 6 1 1 2 7 6 1 1 2 3 1 1 7 6 1 1 2 3 1 1 7 6 1 1 1 2 7 7 6 1 1 1 1 2 1 1 1 1 1 1 1 1 1 1 1 1 1 1	TO 1 0 0 1 0 0 0 0 0 4 echn	ST 0 1 0 4 1 0 4 0 0 0 0 10 10 10	Blo BS 0 1 0 0 0 0 0 0 0 0 0 0 0 0 0 0 0	cks BA 0 2 1 1 1 1 3 0 0 0 0 0 0 8 8 s::N	+/- 23 27 0 25 18 -2 27 1 -8 -1 22	2 ⁿ	FG% 3PT% FT% FG% 3PT% FT% AFG% 3PT% FT%	20-42 2-13 8-11 22-42 4-10 5-5 42-84 6-23 13-16	47.6% 15.4% 72.7% 52.4% 40.0% 100% 50.0% 26.1% 81.3%
NO. 22 23 32 11 20 5 2 4 24 0 Tear Tota Bigg	103 Name Patrick McCaf Ben Krikke Owen Freema Tony Perkins Payton Sandt Dasonte Bowe Brock Harding Josh Dix Pryce Sandtor Even Brauns n Is Is	F in F G ort G an i t UMBC 5 (1 st 8:00) 28	Min 30:34 31:04 13:29 30:49 26:10 15:05 29:24 10:10 11:38 01:37	Cord: 7- FG M-A 6-11 7-11 2-5 9-18 7-12 1-7 4-10 3-6 2-3 1-1 42-84 42-84	5 3P M-A 1-4 0-0 0-0 0-3 4-8 0-1 0-3 0-2 1-2 0-0 6-23 Points	FT MA 1-1 3-4 2-4 5-5 0-0 0-0 2-2 0-0 0-0 0-0 13-16 s from	Re OR 0 4 3 1 2 0 1 0 1 0 4 3 1 2 0 1 0 0 0 0 1 0 0 0 0 0 0 0 0 0 0 0 0 0	bounds pr to 2 2 8 12 4 7 3 6 9 10 0 2 1 1 0 1 0 0 2 6 29 47 UMBC	Fo PF 0 2 0 3 1 1 0 4 0 1 0 1 0 1 0 0 1 1 0 0 1 1 0 0	uls FD 1 4 7 3 0 1 1 0 0 0 1 1 7	TP 14 17 6 23 18 2 10 6 5 2 0 103 Peri	AS 2 3 1 7 6 1 1 2 1 0 0 0 5 33 To od b	TO 1 0 0 2 0 1 0 0 0 0 4 echn y Pe	ST 0 1 0 4 1 0 4 0 0 0 0 10 10 10 10 10 10 10 10 10 10 1	Blo BS 0 0 1 0 0 0 0 0 0 0 0 0 0 0 0 0 0 0 0 0 0 0 0 0 0 0	cks BA 0 2 1 1 1 3 0 0 0 0 0 0 8 s::N	+/- 23 27 0 25 18 -2 27 1 -8 -1 22	2 ⁿ	FG% 3PT% FT% FG% 3PT% FT% AFG% 3PT% FT%	20-42 2-13 8-11 22-42 4-10 5-5 42-84 6-23 13-16	47.6% 15.4% 72.7% 52.4% 40.0% 100% 50.0% 26.1% 81.3%
NO. 22 23 32 11 20 5 2 4 24 0 Tear Tota Bigg	103 Name Patrick McCaf Ben Krikke Owen Freema Tony Perkins Payton Sandt Dasonte Bowe Brock Harding Josh Dix Pryce Sandtor Even Brauns n Is Is	F in F G ort G an i t UMBC 5 (1 st 8:00) 28	Min 30:34 31:04 13:29 30:49 26:10 15:05 29:24 10:10 11:38 01:37 IOWA 3 (2 nd 12 8 (1 st 3:2	Cord: 7- FG M-A 6-11 7-11 2-5 9-18 7-12 1-7 4-10 3-6 2-3 1-1 42-84 42-84 42-84	5 3P M-A 1-4 0-0 0-0 0-3 4-8 0-1 0-3 1-2 0-0 6-23 Points Turno Paint	FT MA 1-1 3-4 2-4 5-5 0-0 0-0 2-2 0-0 0-0 0-0 13-16 s from	Re OR 0 4 3 1 2 0 1 0 4 18	bounds DR TO 2 2 8 12 4 7 3 6 9 10 0 2 1 1 0 1 0 0 2 6 29 47 UMBC 7	For pr	uls FD 1 4 7 3 0 1 1 0 0 0 1 1 7	TP 14 17 6 23 18 2 10 6 5 2 0 103	AS 2 3 1 7 6 1 1 2 1 0 0 0 5 33 To od b	TO 1 0 0 1 0 0 0 0 0 4 echn	ST 0 1 0 4 1 0 4 0 0 0 0 10 10 10	Blo BS 0 0 1 0 0 0 0 0 0 0 0 0 0 0 0 0 0 0 0 0 0 0 0 0 0 0	cks BA 0 2 1 1 1 1 3 0 0 0 0 0 0 8 8 s::N	+/- 23 27 0 25 18 -2 27 1 -8 -1 22	2 ⁿ	FG% 3PT% FT% FG% 3PT% FT% AFG% 3PT% FT%	20-42 2-13 8-11 22-42 4-10 5-5 42-84 6-23 13-16	47.6% 15.4% 72.7% 52.4% 40.0% 100% 50.0% 26.1% 81.3%
22 23 32 11 20 5 2 4 24 0 Tear Tota Bigg Best Leac	103 Name Patrick McCaf Ben Krikke Owen Freema Tomy Perkins Payton Sandt Dasonte Bowe Brock Harding Josh Dix Pryce Sandton Even Brauns n Is sest lead Scoring Run	F an F G ort G an f t t t t t t t t t t t t t t t t t t	Min 30:34 31:04 13:29 30:49 26:10 15:05 29:24 10:10 11:38 01:37 IOWA 3 (2 nd 12 8 (1 st 3:2	Cord: 7- FG M-A 6-11 7-11 2-5 9-18 7-12 1-7 4-10 3-6 2-3 1-1 42-84 4 2-25 9) 1-1 42-84	5 3P M-A 1-4 0-0 0-0 0-3 4-8 0-1 0-3 0-2 1-2 0-0 6-23 Points Turno Paint Secon	FT M-A 1-1 3-4 2-4 5-5 0-0 0-0 0-0 0-0 0-0 0-0 0-0 13-16 s from vers	Re OR 0 4 3 1 2 0 1 0 4 18	bounds DR To ² 2 2 8 12 4 7 3 6 9 10 0 2 1 1 0 1 0 0 2 6 0 4 7 34	Fo PF 0 2 0 3 1 4 0 1 0 1 0 1 0 2 3 66	uls FD 1 4 7 3 0 1 1 0 0 0 1 1 7	TP 14 17 6 23 18 2 10 6 5 2 0 103 Peri	AS 2 3 1 7 6 1 1 12 1 0 0 0 1 33 Tr od b	TO 1 0 0 2 0 1 0 0 0 0 4 echn y Pe	ST 0 1 0 4 1 0 4 0 0 0 0 10 10 10 10 10 10 10 10 10 10 1	Bio BS 0 0 1 0 0 0 0 0 0 0 0 0 0 0 0 0 0 0 0 0 0 0 0 0 0 0 0 0 0 0	cks BA 0 2 1 1 1 3 0 0 0 0 0 0 8 s::N	+/- 23 27 0 25 18 -2 27 1 -8 -1 22	2 ⁿ	FG% 3PT% FT% FG% 3PT% FT% AFG% 3PT% FT%	20-42 2-13 8-11 22-42 4-10 5-5 42-84 6-23 13-16	47.6% 47.6% 15.4% 40.0% 40.0% 50.0% 50.0% 26.1% 81.3%



34-63 10

47 16

0 22 15 11 6 2 36

Technical Fouls:





IOWA 103, NORTHERN ILLINOIS 74

Dec. 29, 2023 | Iowa City, Iowa | Carver-Hawkeye Arena

NC	'AA							h Carvi	ketbal IIU a er-Haw 24 Me	t lo keye	wa Aren	a, lov					011	viale- R	rooks	s Wells, Anc		ince: 11,8
4IU -	74		Re	cord: 6	-6												Unit	als. 5	TOUK:	5 44015, 7410	iy O Brieri,	1000 /0
				FG	3P	FT		bou			uls	ΤР	AS	то	ST	Blo		+/-			ng By Pe	
	Name		Min	M-A	M-A	M-A	_	DR			FD			-	-	BS	BA		1 ⁵	# FG%	18-27	66.7
13	Xavier Amos	F	28:26	2-11	2-5	0-0	0	3	3	3	1	6	3	3	1	2	1	-29		3PT%	8-11	72.7
14	Yanic Konan Ni	iederhauser	17:14	2-5	0-1	0-0	0	4	4	1	1	4	0	2	0	4	1	-1		FT%	4-6	66.7
2	Zarique Nutter	G	31:06	5-11	0-0	6-8	0	5	5	1	4	16	3	5	2	0	3	-35	2 ^r	nd FG%	9-31	29.0
5	Philmon Gebrey			4-8	3-4	0-0	0	2	2	1	1	11	1	0	1	0	2	-26		3PT%	3-7	42.9
11	David Coit	G		8-11	6-7	1-2	0	5	5	1	2	23	2	4	0	0	0	-25		FT%	5-10	50
23	Harvin Ibarguer	-	18:06	2-2	0-0	1-2	2	3	5	1	2	5	0	1	1	0	0	-31	G	M FG%	27-58	46.6
10	Zion Russell		14:38	1-4	0-1	1-2	0	3	3	1	1	3	1	4	0	0	1	-6		3PT% FT%	11-18	61.1
15	Ethan Butler		12:23	1-1	0-0	0-1	Ō	1	1	0	1	2	1	1	0	0	0	-2	L		9-16	56.3
24	Quaran McPhe	rson	13:41	0-3	0-0	0-0	0	0	0	4	0	0	0	1	1	0	1	-1		Dead	Ball Rebo	ounds:
4	Oluwasegun Du	urosinmi	03:51	1-1	0-0	0-0	1	0	1	0	0	2	0	0	1	1	0	5				
22	Steven Tipton		03:00	1-1	0-0	0-1	0	3	3	0	1	2	0	0	0	0	0	6				
Tear						1 -	1	2	3			0		0				-				
Fota				27-58	11-18	9-16	4	31	35	13	14	74	11	21	7	7	9	-29				
NO.	Name		Min	M-A	M-A	M-A	OR	DR	тот	PF	FD	TP	AS	то	ST	BS	ВА	+/-	1 ⁵	t FG%	ng By Pe 24-46	52.2
22	Patrick McCaffe			4-10	1-3	0-0	1	1	2	0	0	9	1	0	0	0	2	29		3PT%	4-9	
23	Ben Krikke	F		9-12		1-1																
32	Owen Freeman				1-1		1	6	7	2	1	20	3	0	2	1	0	34		FT%	2-3	66.7
11				6-11	0-0	0-0	5	4	9	2	1	12	0	1	4	3	0 1	34 12	2r	nd FG%	2-3 18-38	66. 47.4
	Tony Perkins	G	24:03	6-11 5-13	0-0 0-0	0-0 0-0	5 1	4	9 2	2 3	1	12 10	0 8	1 2	4 3	3 0	0 1 1	34 12 31	2 ^r	d FG% 3PT%	2-3 18-38 4-16	66.7 47.4 25.0
20	Payton Sandfor	G	24:03 18:27	6-11 5-13 6-10	0-0 0-0 2-5	0-0 0-0 2-2	5 1 0	4 1 7	9 2 7	2 3 1	1 2 1	12 10 16	0 8 3	1 2 0	4 3 0	3 0 0	0 1 1 0	34 12 31 28	Ē	nd FG% 3PT% FT%	2-3 18-38 4-16 9-12	66.7 47.4 25.0 75
20 4	Payton Sandfor Josh Dix	G t G	24:03 18:27 16:18	6-11 5-13 6-10 4-5	0-0 0-0 2-5 0-1	0-0 0-0 2-2 0-0	5 1 0 0	4 1 7 2	9 2 7 2	2 3 1	1 2 1 0	12 10 16 8	0 8 3 1	1 2 0 0	4 3 0 1	3 0 0 2	0 1 1 0 0	34 12 31 28 15	Ē	nd FG% 3PT% FT% M FG%	2-3 18-38 4-16 9-12 42-84	66.7 47.4 25.0 75 50.0
20 4 5	Payton Sandfor Josh Dix Dasonte Bower	G t G	24:03 18:27 16:18 12:56	6-11 5-13 6-10 4-5 5-8	0-0 0-0 2-5 0-1 1-3	0-0 0-0 2-2 0-0 4-5	5 1 0 0	4 1 7 2 0	9 2 7 2 1	2 3 1 1	1 2 1 0 4	12 10 16 8 15	0 8 3 1 2	1 2 0 0 1	4 3 0 1	3 0 0 2 0	0 1 1 0 0	34 12 31 28 15 7	Ē	nd FG% 3PT% FT% M FG% 3PT%	2-3 18-38 4-16 9-12 42-84 8-25	66.7 47.4 25.0 75 50.0 32.0
20 4 5 2	Payton Sandfor Josh Dix Dasonte Bower Brock Harding	G t G	24:03 18:27 16:18 12:56 12:57	6-11 5-13 6-10 4-5 5-8 0-4	0-0 2-5 0-1 1-3 0-3	0-0 0-0 2-2 0-0 4-5 1-2	5 1 0 1 1 0	4 1 7 2 0 0	9 2 7 2 1	2 3 1 1 1 0	1 2 1 0 4	12 10 16 8 15 1	0 8 3 1 2 3	1 2 0 0 1 1	4 3 0 1 1 2	3 0 2 0 0	0 1 1 0 0 1 1	34 12 31 28 15 7 4	Ē	nd FG% 3PT% FT% M FG% 3PT% FT%	2-3 18-38 4-16 9-12 42-84 8-25 11-15	66.7 47.4 25.0 75 50.0 32.0 73.3
20 4 5 2 13	Payton Sandfor Josh Dix Dasonte Bower Brock Harding Ladji Dembele	G t G	24:03 18:27 16:18 12:56 12:57 08:20	6-11 5-13 6-10 4-5 5-8 0-4 0-0	0-0 2-5 0-1 1-3 0-3 0-0	0-0 0-0 2-2 0-0 4-5 1-2 0-2	5 1 0 1 1 0 0	4 1 7 2 0 0 2	9 2 7 2 1 0 2	2 3 1 1 1 0 2	1 2 1 0 4 1 1	12 10 16 8 15 1 0	0 8 3 1 2 3 0	1 2 0 1 1 1	4 3 0 1 1 2 0	3 0 2 0 0 2	0 1 0 0 1 1 0	34 12 31 28 15 7 4 -1	Ē	nd FG% 3PT% FT% M FG% 3PT% FT%	2-3 18-38 4-16 9-12 42-84 8-25	66.7 47.4 25.0 75 50.0 32.0 73.3
20 4 5 2 13 24	Payton Sandfor Josh Dix Dasonte Bower Brock Harding Ladji Dembele Pryce Sandfort	G t G	24:03 18:27 16:18 12:56 12:57 08:20 17:35	6-11 5-13 6-10 4-5 5-8 0-4 0-0 3-5	0-0 2-5 0-1 1-3 0-3 0-0 3-4	0-0 0-0 2-2 0-0 4-5 1-2 0-2 3-3	5 1 0 1 0 0 0 0	4 1 7 2 0 0 2 3	9 2 7 2 1 0 2 3	2 3 1 1 1 2 0 2	1 2 1 0 4 1 1 2	12 10 16 8 15 1 0 12	0 8 3 1 2 3 0 2	1 2 0 1 1 1 1 0	4 3 1 1 2 0 1	3 0 2 0 0 2 0 2 0	0 1 0 0 1 1 0 0 0	34 12 31 28 15 7 4 -1 12	Ē	nd FG% 3PT% FT% M FG% 3PT% FT%	2-3 18-38 4-16 9-12 42-84 8-25 11-15	66.7 47.4 25.0 75 50.0 32.0 73.3
20 4 5 2 13 24 0	Payton Sandfor Josh Dix Dasonte Bower Brock Harding Ladji Dembele Pryce Sandfort Even Brauns	G rt G n	24:03 18:27 16:18 12:56 12:57 08:20 17:35 05:00	6-11 5-13 6-10 4-5 5-8 0-4 0-0 3-5 0-0	0-0 2-5 0-1 1-3 0-3 0-0 3-4 0-0	0-0 0-0 2-2 0-0 4-5 1-2 0-2 3-3 0-0	5 1 0 1 0 0 0 0 1	4 1 7 2 0 0 2	9 2 7 2 1 0 2 3 1	2 3 1 1 0 2 0 0	1 2 1 0 4 1 1 2 0	12 10 16 8 15 1 0 12 0	0 8 3 1 2 3 0 2 0	1 2 0 1 1 1 1 0 0	4 3 1 1 2 0 1 1	3 0 2 0 0 2 0 2 0 1	0 1 0 1 1 0 0 0 0 0	34 12 31 28 15 7 4 -1 12 -3	Ē	nd FG% 3PT% FT% M FG% 3PT% FT%	2-3 18-38 4-16 9-12 42-84 8-25 11-15	66.7 47.4 25.0 75 50.0 32.0 73.3
20 4 5 2 13 24 0 14	Payton Sandfor Josh Dix Dasonte Bower Brock Harding Ladji Dembele Pryce Sandfort Even Brauns Carter Kingsbur	G t G n ry	24:03 18:27 16:18 12:56 12:57 08:20 17:35 05:00 03:51	6-11 5-13 6-10 4-5 5-8 0-4 0-0 3-5 0-0 0-2	0-0 2-5 0-1 1-3 0-3 0-0 3-4 0-0 0-1	0-0 0-0 2-2 0-0 4-5 1-2 0-2 3-3 0-0 0-0	5 1 0 1 0 0 0 1 0	4 1 7 2 0 0 2 3 0 1	9 2 7 2 1 0 2 3 1 1	2 3 1 1 2 0 0 0 0	1 2 1 0 4 1 1 2 0 0 0	12 10 16 8 15 1 0 12 0 0 0	0 8 3 1 2 3 0 2 0 2 0	1 2 0 1 1 1 1 0 0 0 0 0	4 3 1 1 2 0 1 1 1 0	3 0 2 0 2 0 2 0 1 0	0 1 1 0 1 1 0 0 0 0 1	34 12 31 28 15 7 4 -1 12 -3 -5	Ē	nd FG% 3PT% FT% M FG% 3PT% FT%	2-3 18-38 4-16 9-12 42-84 8-25 11-15	66.7 47.4 25.0 75 50.0 32.0 73.3
20 4 5 2 13 24 0 14 1	Payton Sandfor Josh Dix Dasonte Bower Brock Harding Ladji Dembele Pryce Sandfort Even Brauns Carter Kingsbur Spencer Hutchi	G t G n ry	24:03 18:27 16:18 12:56 12:57 08:20 17:35 05:00 03:51 03:00	6-11 5-13 6-10 4-5 5-8 0-4 0-0 3-5 0-0 0-2 0-2	0-0 2-5 0-1 1-3 0-3 0-0 3-4 0-0 3-4 0-0 0-1 0-2	0-0 0-0 2-2 0-0 4-5 1-2 0-2 3-3 0-0 0-0 0-0	5 1 0 1 0 0 0 1 0 1 0 1	4 1 7 2 0 0 2 3 0 1 0	9 2 7 2 1 0 2 3 1 1 1	2 3 1 1 2 0 0 0 0 1	1 2 1 0 4 1 1 2 0 0 0 0	12 10 16 8 15 1 0 12 0 0 0 0	0 8 3 1 2 3 0 2 0 0 0 0 0	1 2 0 1 1 1 1 0 0 0 0 0	4 3 1 1 2 0 1 1 1 0 0 0	3 0 2 0 2 0 2 0 1 0 0	0 1 1 0 1 1 0 0 0 0 1 0 1 0	34 12 31 28 15 7 4 -1 12 -3 -5 -6	Ē	nd FG% 3PT% FT% M FG% 3PT% FT%	2-3 18-38 4-16 9-12 42-84 8-25 11-15	66.7 47.4 25.0 75 50.0 32.0 73.3
20 4 5 2 13 24 0 14	Payton Sandfor Josh Dix Dasonte Bower Brock Harding Ladji Dembele Pryce Sandfort Even Brauns Carter Kingsbur	G t G n ry	24:03 18:27 16:18 12:56 12:57 08:20 17:35 05:00 03:51	6-11 5-13 6-10 4-5 5-8 0-4 0-0 3-5 0-0 0-2	0-0 2-5 0-1 1-3 0-3 0-0 3-4 0-0 0-1	0-0 0-0 2-2 0-0 4-5 1-2 0-2 3-3 0-0 0-0	5 1 0 1 0 0 0 1 0	4 1 7 2 0 0 2 3 0 1	9 2 7 2 1 0 2 3 1 1	2 3 1 1 2 0 0 0 0	1 2 1 0 4 1 1 2 0 0 0	12 10 16 8 15 1 0 12 0 0 0	0 8 3 1 2 3 0 2 0 2 0	1 2 0 1 1 1 1 0 0 0 0 0	4 3 1 1 2 0 1 1 1 0	3 0 2 0 2 0 2 0 1 0	0 1 1 0 1 1 0 0 0 0 1	34 12 31 28 15 7 4 -1 12 -3 -5	Ē	nd FG% 3PT% FT% M FG% 3PT% FT%	2-3 18-38 4-16 9-12 42-84 8-25 11-15	66.7 47.4 25.0 75 50.0 32.0 73.3
20 4 5 2 13 24 0 14 1 10	Payton Sandfor Josh Dix Dasonte Bower Brock Harding Ladji Dembele Pryce Sandfort Even Brauns Carter Kingsbur Spencer Hutchi Jovone Cater Luc Laketa	G t G n ry	24:03 18:27 16:18 12:56 12:57 08:20 17:35 05:00 03:51 03:00 03:00	6-11 5-13 6-10 4-5 5-8 0-4 0-0 3-5 0-0 3-5 0-0 0-2 0-2 0-2	0-0 2-5 0-1 1-3 0-3 0-0 3-4 0-0 0-1 0-2 0-2	0-0 0-0 2-2 0-0 4-5 1-2 0-2 3-3 0-0 0-0 0-0 0-0 0-0	5 1 0 1 0 0 0 1 0 1 0 1 0	4 1 7 2 0 0 2 3 0 1 0 1 0 0	9 2 7 2 1 0 2 3 1 1 1 1 0	2 3 1 1 2 0 0 0 0 1 0	1 2 1 0 4 1 1 2 0 0 0 0 0 0	12 10 16 8 15 1 0 12 0 0 0 0 0	0 8 3 1 2 3 0 2 0 0 0 0 0 0	1 2 0 1 1 1 1 0 0 0 0 0 0 0 0	4 3 1 1 2 0 1 1 1 0 0 0 0	3 0 2 0 2 0 2 0 1 0 0 0 0 0 0	0 1 1 0 1 1 0 0 0 1 0 0 1 0 0	34 12 31 28 15 7 4 -1 12 -3 -5 -6 -6	Ē	nd FG% 3PT% FT% M FG% 3PT% FT%	2-3 18-38 4-16 9-12 42-84 8-25 11-15	66.7 47.4 25.0 75 50.0 32.0 73.3
20 4 5 2 13 24 0 14 1 10 25	Payton Sandfor Josh Dix Dasonte Bower Brock Harding Ladji Dembele Pryce Sandfort Even Brauns Carter Kingsbu Spencer Hutchi Jovone Cater Luc Laketa	G t G n ry	24:03 18:27 16:18 12:56 12:57 08:20 17:35 05:00 03:51 03:00 03:00	6-11 5-13 6-10 4-5 5-8 0-4 0-0 3-5 0-0 3-5 0-0 0-2 0-2 0-2	0-0 2-5 0-1 1-3 0-3 0-0 3-4 0-0 0-1 0-2 0-2 0-0	0-0 0-0 2-2 0-0 4-5 1-2 0-2 3-3 0-0 0-0 0-0 0-0 0-0	5 1 0 1 0 0 1 0 1 0 1 0 0	4 1 7 2 0 0 2 3 0 1 0 0 0 0 0 0 3 3	9 2 7 2 1 0 2 3 1 1 1 1 0 0	2 3 1 1 2 0 0 0 0 1 0	1 2 1 0 4 1 1 2 0 0 0 0 0 0 0 0	12 10 16 8 15 1 0 12 0 0 0 0 0 0 0	0 8 3 1 2 3 0 2 0 0 0 0 0 0	1 2 0 1 1 1 1 0 0 0 0 0 0 1	4 3 1 1 2 0 1 1 1 0 0 0 0	3 0 2 0 2 0 2 0 1 0 0 0 0 0 0	0 1 1 0 1 1 0 0 0 1 0 0 1 0 0	34 12 31 28 15 7 4 -1 12 -3 -5 -6 -6	Ē	nd FG% 3PT% FT% M FG% 3PT% FT%	2-3 18-38 4-16 9-12 42-84 8-25 11-15	66.7 47.4 25.0 75 50.0 32.0 73.3
20 4 5 2 13 24 0 14 1 10 25 Tear	Payton Sandfor Josh Dix Dasonte Bower Brock Harding Ladji Dembele Pryce Sandfort Even Brauns Carter Kingsbu Spencer Hutchi Jovone Cater Luc Laketa	G t G n ry	24:03 18:27 16:18 12:56 12:57 08:20 17:35 05:00 03:51 03:00 03:00	6-11 5-13 6-10 4-5 5-8 0-4 0-0 3-5 0-0 0-2 0-2 0-2 0-2 0-2 0-0	0-0 2-5 0-1 1-3 0-3 0-0 3-4 0-0 0-1 0-2 0-2 0-0	0-0 0-0 2-2 0-0 4-5 1-2 0-2 3-3 0-0 0-0 0-0 0-0 0-0 0-0 0-0	5 1 0 1 0 0 1 0 1 0 1 0 1 0 1 1 0 0	4 1 7 2 0 0 2 3 0 1 0 0 0 0 0 0 3 3	9 2 7 2 1 0 2 3 1 1 1 1 0 0 0 4	2 3 1 1 1 2 0 0 0 0 0 1 0 1 0 1	1 2 1 0 4 1 1 2 0 0 0 0 0 0 0 0	12 10 16 8 15 1 0 12 0 0 0 0 0 0 0 0 0 0	0 8 3 1 2 3 0 2 0 0 0 0 0 0 0 2 3	1 2 0 1 1 1 1 1 1 0 0 0 0 0 0 1 1 0 7	4 3 0 1 1 2 0 1 1 1 0 0 0 0 0 0 1 5	3 0 2 0 2 0 1 0 0 0 0 0 0 0 0 9	0 1 1 0 0 1 1 0 0 0 1 0 0 0 0 0	34 12 31 28 15 7 4 -1 12 -3 -5 -6 -6 -6 -6 29	Ē	nd FG% 3PT% FT% M FG% 3PT% FT%	2-3 18-38 4-16 9-12 42-84 8-25 11-15	66.7 47.4 25.0 75 50.0 32.0 73.3
20 4 5 2 13 24 0 14 1 10 25 Tear	Payton Sandfor Josh Dix Dasonte Bower Brock Harding Ladji Dembele Pryce Sandfort Even Brauns Carter Kingsbu Spencer Hutchi Jovone Cater Luc Laketa	G t G n ry	24:03 18:27 16:18 12:56 12:57 08:20 17:35 05:00 03:51 03:00 03:00	6-11 5-13 6-10 4-5 5-8 0-4 0-0 3-5 0-0 0-2 0-2 0-2 0-2 0-2 0-0	0-0 2-5 0-1 1-3 0-3 0-0 3-4 0-0 0-1 0-2 0-2 0-0 8-25	0-0 0-0 2-2 0-0 4-5 1-2 0-2 3-3 0-0 0-0 0-0 0-0 0-0 0-0 0-0 11-15	5 1 0 1 0 0 1 0 1 0 1 0 1 0 1 1 0 0	4 1 7 2 0 0 2 3 0 2 3 0 1 0 0 0 3 3 0 30	9 2 7 2 1 0 2 3 1 1 1 1 0 0 4 42	2 3 1 1 0 2 0 0 0 1 0 1 1 1 4	1 2 1 0 4 1 1 2 0 0 0 0 0 0 0 0 13	12 10 16 8 15 1 0 12 0 0 0 0 0 0 0 0 0 103	0 8 3 1 2 3 0 2 0 0 0 0 0 0 0 0 2 3 7 6	1 2 0 1 1 1 1 1 0 0 0 0 0 1 0 0 1 7 7	4 3 0 1 1 2 0 1 1 0 0 0 0 0 0 1 5 ical	3 0 2 0 0 2 0 1 0 0 0 0 0 0 9 Fou	0 1 1 0 1 1 0 0 0 1 0 0 0 1 0 0 0 7 7	34 12 31 28 15 7 4 -1 12 -3 -5 -6 -6 -6 -6 29	Ē	nd FG% 3PT% FT% M FG% 3PT% FT%	2-3 18-38 4-16 9-12 42-84 8-25 11-15	66.7 47.4 25.0 75 50.0 32.0 73.3
20 4 5 2 13 24 0 14 1 10 25 Tear Tota	Payton Sandfor Josh Dix Dasonte Bower Brock Harding Ladj Dembele Pryce Sandfort Even Brauns Carter Kingsbu Spencer Hutchi Jovone Cater Luc Laketa n IIS	G t G n ry ison NIU	24:03 18:27 16:18 12:56 08:20 17:35 05:00 03:51 03:00 03:00 03:00	6-11 5-13 6-10 4-5 5-8 0-4 0-0 3-5 0-0 0-2 0-2 0-2 0-2 0-2 0-2	0-0 2-5 0-1 1-3 0-3 0-0 3-4 0-0 0-1 0-2 0-2 0-0	0-0 0-0 2-2 0-0 4-5 1-2 0-2 3-3 0-0 0-0 0-0 0-0 0-0 0-0 0-0 0-0	5 1 0 1 0 0 1 0 1 0 1 0 1 0 1 1 0 0	4 1 7 2 0 0 2 3 0 1 0 0 0 0 0 3 3 3	9 2 7 2 1 0 2 3 1 1 1 1 0 0 4 42	2 3 1 1 2 0 0 0 0 1 0 1 1 1 4	1 2 1 0 4 1 1 2 0 0 0 0 0 0 0 0 13	12 10 16 8 15 1 0 12 0 0 0 0 0 0 0 0 0 103	0 8 3 1 2 3 0 2 0 0 0 0 0 0 0 0 2 3 7 6 by F	1 2 0 1 1 1 1 1 0 0 0 0 0 0 0 1 1 0 7 7 echn	4 3 0 1 1 2 0 1 1 0 0 0 0 0 0 0 1 5 ical	3 0 2 0 2 0 1 0 0 1 0 0 0 0 0 0 9 Foul	0 1 1 0 1 1 0 0 0 1 0 0 0 1 0 0 0 7 7 Is:: N	34 12 31 28 15 7 4 -1 12 -3 -5 -6 -6 -6 -6 29	Ē	nd FG% 3PT% FT% M FG% 3PT% FT%	2-3 18-38 4-16 9-12 42-84 8-25 11-15	44.4' 66.7' 47.4' 25.0' 75' 50.0' 73.3' 73.3'
20 4 5 2 13 24 0 14 1 10 25 Tear Tota	Payton Sandfor Josh Dix Dasonte Bower Brock Harding Ladji Dembele Pryce Sandfort Even Brauns Carter Kingsbu Spencer Hutchi Jovone Cater Luc Laketa m Is	G t G n ry ison NIU (1 ⁸¹ 18:28) S	24:03 18:27 16:18 12:56 12:57 08:20 17:35 05:00 03:51 03:00 03:00 03:00	6-11 5-13 6-10 4-5 5-8 0-4 0-0 3-5 0-0 0-2 0-2 0-2 0-2 0-2 0-2 0-0 42-84 4-20)	0-0 0-0 2-5 0-1 1-3 0-3 0-0 3-4 0-0 0-1 0-2 0-2 0-0 8-25	0-0 0-0 2-2 0-0 4-5 1-2 0-2 3-3 0-0 0-0 0-0 0-0 0-0 0-0 0-0 0-0	5 1 0 1 0 0 1 0 1 0 1 0 1 0 1 1 0 0	4 1 7 2 0 0 2 3 0 1 0 0 0 0 0 3 3 0 0 1 0 0 0 0 0 0 8 3 0 0 1 0 0 0 0 8 0 0 0 0 0 8 0 0 0 0 0 0	9 2 7 2 1 0 2 3 1 1 1 1 0 0 4 42	2 3 1 1 1 2 0 0 0 0 1 0 1 0 1 1 4 8	1 2 1 0 4 1 1 2 0 0 0 0 0 0 0 0 13	12 10 16 8 15 1 0 0 0 0 0 0 0 0 0 0 0 0 0 0 0 0 0	0 8 3 1 2 3 0 2 0 0 0 0 0 0 0 0 2 3 7 6	1 2 0 1 1 1 1 1 0 0 0 0 0 1 0 0 1 7 7	4 3 0 1 1 2 0 1 1 1 0 0 0 0 0 0 1 5 ical d Sc d	3 0 2 0 0 2 0 1 0 0 0 0 0 0 9 Fou	0 1 1 0 1 1 0 0 0 1 0 0 0 1 0 0 0 7 7 Is:: N	34 12 31 28 15 7 4 -1 12 -3 -5 -6 -6 -6 -6 29	Ē	nd FG% 3PT% FT% M FG% 3PT% FT%	2-3 18-38 4-16 9-12 42-84 8-25 11-15	66.7 47.4 25.0 75 50.0 32.0 73.3

Biggest lead	et	and a new	Points from	NIU	UI	Perio	d by P	eriod S	Scoring
Biggest leau	5 (15, 18:28)	37 (2.13 4:20)	Turnovers	6	18		1st	2nd	TOT
Best Scoring Run	6(1st 1:07)	13(1st 12:15)	Paint	30	56				
Lead Changes	1	5	Second Chance	5	11	NIU	48	26	74
Times Tied		4	Fast Breaks	13	38	u	54	49	103
Time with Lead	02:34	35:39	Bench	14	36	01	34	49	103



IOWA 86, RUTGERS 77

Jan. 6, 2024 | Iowa City, Iowa | Carver-Hawkeye Arena

N	ад					01/06/	24 Ca	Ru rver-l	ketbal t gers lawke 24 Me	at /e Ari	low ena ,	a Iowa (wa							Attend	ration: 2: ance: 9,2
Ruta	ers - 77		Re	cord: 8	-6 (0-3)												0	fficials	: Paul	Szelc, Tin	1 Comer, R	lob Riley, S
				FG	3P	FT	Re	bou	nds	Fo	uls	-		-		Blo	cks	,		Shooti	ng By Pe	eriod
NO	Name		Min	M-A	M-A	M-A	OR	DR	тот	PF	FD	TP	AS	то	ST	BS	BA	+/-	150	FG%	11-33	33.3%
3	Mawot Mag	F	32:16	7-15	3-6	7-10	5	5	10	2	5	24	1	3	2	1	0	-9		3PT%	3-8	37.5%
5	Aundre Hvatt	F	24:57	4-10	1-4	0-0	1	4	5	3	0	9	0	2	2	0	1	-17		FT%	9-12	75%
11	Clifford Omoruy	/i C	27:30	1-4	0-0	4-4	3	6	9	3	3	6	0	2	0	4	0	-5	2 ⁿ	FG%	17-38	44.7%
0	Derek Simpson	G	17:46	3-8	0-1	0-0	0	2	2	3	2	6	2	2	0	0	1	-12	-	3PT%	3-11	27.3%
2	Noah Fernande	s G	14:43	0-3	0-1	0-0	0	0	0	2	0	0	1	0	0	0	1	-12		FT%	6-7	85.7%
24	Austin Williams		23:07	6-8	2-3	0-1	0	4	4	0	2	14	0	2	0	0	0	-6	GA	IEG%	28-71	39.49
1	Jamichael Davi	s	23:55	4-12	0-1	2-2	3	2	5	0	3	10	3	3	2	1	0	9		3PT%	6-19	31.69
10	Gavin Griffiths	-	09:41	1-5	0-1	0-0	2	1	3	2	0	2	0	1	0	1	0	2		FT%	15-19	78.99
13	Antwone Woolfo	olk	12:30	1-1	0-0	2-2	1	2	3	3	2	4	0	1	1	0	0	-5	_	Dead	Ball Rebo	unds: 1.
9	Oskar Palmguis	st	13:35	1-5	0-2	0-0	2	1	3	3	0	2	1	0	2	0	1	10				
Tea							1	1	2			0		0								
Tota	ils			28-71	6-19	15-19	18	28	46	21	17	77	8	16	9	7	4	-9				
Tota	-					15-19	18	28	46	21	17	77						-9 ONE				
	-		Re	cord: 9	-6 (1-3)							77				Foul	Is::N		_	Chaoti	na Du De	and and
owa	-		Re		-6 (1-3) 3P	FT	Re	bou	nds	Fo	uls	77 TP		echn		Foul	ls::N		150	Shooti FG%	ng By Pe	
owa	- 86 Name	F	Min	Cord: 9 FG M-A	-6 (1-3) 3P M-A	FT M-A	Re	bou	nds TOT	Fo	uls	ТР	Te	TO	ical ST	Foul Blo BS	cks BA	ONE +/-	1 st	FG%	14-35	40.09
NO 23	- 86 Name Ben Krikke	F	Min 35:35	Cord: 9 FG M-A 6-15	-6 (1-3) 3P M-A 0-2	FT M-A 7-9	Re or	bou DR 7	nds	Fo PF 2	uls FD 6	TP	Te	TO 2	ical ST	Foul Blo BS 0	ls::N cks	ONE +/- 21	1 st			40.09
owa	- 86 Name Ben Krikke Owen Freeman	ı F	Min 35:35 26:04	Cord: 9 FG M-A	-6 (1-3) 3P M-A	FT M-A	Re oR 3 2	bou	nds TOT 10	Fo	uls FD 6 7	TP 19 15	Te AS 3	TO 2 1	ical ST	Foul Blo BS 0 2	cks BA	+/- 21 17	Ľ	FG% 3PT% FT%	14-35 3-8 10-11	40.09 37.59 90.99
NO 23 32 4	- 86 Name Ben Krikke Owen Freeman Josh Dix	i F G	Min 35:35 26:04 26:13	Cord: 9 FG M-A 6-15 5-7 2-4	-6 (1-3) 3P M-A 0-2 0-0	FT M-A 7-9 5-6 2-2	Re or 3 2 0	bou DR 7 2 4	nds TOT 10 4 4	Fo PF 2 2 1	uls FD 6	TP 19 15 7	AS 3 1 4	TO 2 1 1	ical ST 1 0 1	Foul Blo BS 0	cks BA 1	+/- 21 17 7	Ľ	FG% 3PT% FT% ^d FG%	14-35 3-8 10-11 15-28	40.09 37.59 90.99 53.69
NO 23 32 4 11	- 86 Name Ben Krikke Owen Freeman Josh Dix Tony Perkins	I F G G	Min 35:35 26:04 26:13 29:52	Cord: 9 FG M-A 6-15 5-7 2-4 6-13	6 (1-3) 3P M-A 0-2 0-0 1-1 1-1	FT M-A 7-9 5-6 2-2 2-2	Re oR 3 2 0 0	DR 7 2 4 2	nds ToT 10 4 4 2	Fo PF 2 1 0	uls FD 6 7 2 2	TP 19 15 7 15	AS 3 1	TO 2 1 3	ical ST 1 0 1 4	Foul Blo BS 0 2 0	cks BA 1 1 0	+/- 21 17 7 11	Ľ	FG% 3PT% FT% FG% 3PT%	14-35 3-8 10-11 15-28 4-6	40.09 37.59 90.99 53.69 66.79
NO 23 32 4 11 20	- 86 Ben Krikke Owen Freeman Josh Dix Tony Perkins Payton Sandfor	I F G G t G	Min 35:35 26:04 26:13	Cord: 9 FG M-A 6-15 5-7 2-4	6 (1-3) 3P M-A 0-2 0-0 1-1	FT M-A 7-9 5-6 2-2	Re 0R 3 2 0 0 2	DR 7 2 4 2 6	nds TOT 10 4 4	Fo PF 2 2 1 0 3	uls FD 6 7 2	TP 19 15 7	AS 3 1 4 2	TO 2 1 1 3 2	ical ST 1 0 1 4 1	Foul BIO BS 0 2 0 1 1	cks BA 1 1 0 1 0	+/- 21 17 7	2 ⁿ	FG% 3PT% FT% ^d FG% 3PT% FT%	14-35 3-8 10-11 15-28 4-6 11-13	40.09 37.59 90.99 53.69 66.79 84.69
NO 23 32 4 11	- 86 Name Ben Krikke Owen Freeman Josh Dix Tony Perkins Payton Sandfor Dasonte Bowen	I F G G t G	Min 35:35 26:04 26:13 29:52 31:42 17:60	Cord: 9 FG M-A 6-15 5-7 2-4 6-13 8-12	6 (1-3) 3P M-A 0-2 0-0 1-1 1-1 5-8	FT M-A 7-9 5-6 2-2 2-2 3-3	Re oR 3 2 0 0	DR 7 2 4 2	nds TOT 10 4 4 2 8	Fo PF 2 2 1 0 3 3	uls FD 6 7 2 2 2	TP 19 15 7 15 24	AS 3 1 4 2 3	TO 2 1 3	ical ST 1 0 1 4	Blo BS 0 2 0 1	cks BA 1 1 0	+/- 21 17 7 11 14 -1	2 ⁿ	FG% 3PT% FT% FG% 3PT% FT% FT%	14-35 3-8 10-11 15-28 4-6 11-13 29-63	40.09 37.59 90.99 53.69 66.79 84.69 46.09
NO 23 32 4 11 20 5	- 86 Ben Krikke Owen Freeman Josh Dix Tony Perkins Payton Sandfor Dasonte Bowen Ladji Dembele	I F G G t G	Min 35:35 26:04 26:13 29:52 31:42	Cord: 9 FG M-A 6-15 5-7 2-4 6-13 8-12 1-5	6 (1-3) 3P M-A 0-2 0-0 1-1 1-1 5-8 0-0	FT M-A 7-9 5-6 2-2 2-2 2-2 3-3 2-2	Re oR 3 2 0 0 2 0	bou DR 7 2 4 2 6 2	nds ToT 10 4 2 8 2	Fo PF 2 2 1 0 3 3 2	uls FD 6 7 2 2 2 1	TP 19 15 7 15 24 4	AS 3 1 4 2 3 1	TO 2 1 1 3 2 2	ical ST 1 0 1 4 1 1	Blo BS 0 2 0 1 1 0	cks BA 1 1 0 1 0 3	+/- 21 17 7 11 14 -1 -13	2 ⁿ	FG% 3PT% FT% ^d FG% 3PT% FT%	14-35 3-8 10-11 15-28 4-6 11-13 29-63 7-14	40.09 37.59 90.99 53.69 66.79 84.69 46.09 50.09
NO 23 32 4 11 20 5 13 2	- 86 Ben Krikke Owen Freeman Josh Dix Tony Perkins Payton Sandfor Dasonte Bowen Ladji Dembele Brock Harding	I F G G t G	Min 35:35 26:04 26:13 29:52 31:42 17:60 09:08	Cord: 9 FG M-A 6-15 5-7 2-4 6-13 8-12 1-5 0-2	6 (1-3) 3P M-A 0-2 0-0 1-1 1-1 5-8 0-0 0-0 0-0	FT M-A 7-9 5-6 2-2 2-2 2-2 3-3 2-2 0-0	Re OR 3 2 0 0 2 0 0 0 0 0 0	DR 7 2 4 2 6 2 1 0	nds TOT 10 4 2 8 2 1 0	Fo PF 2 2 1 0 3 2 2 2 2 2 2 2 2 2 2 2 2 2	uls FD 6 7 2 2 2 1 1	TP 19 15 7 15 24 4 0	AS 3 1 4 2 3 1 1	TO 2 1 1 3 2 0 1	ical ST 1 0 1 4 1 1 0	Foul BIO BS 0 2 0 1 1 0 0 0 0	cks BA 1 1 0 1 0 3 1	+/- 21 17 7 11 14 -1	2 ⁿ	FG% 3PT% FT% 3PT% FT% FG% 3PT% 5PT% FT%	14-35 3-8 10-11 15-28 4-6 11-13 29-63 7-14 21-24	40.09 37.59 90.99 53.69 66.79 84.69 46.09 50.09 87.59
NO 23 32 4 11 20 5 13	- 86 Ben Krikke Owen Freeman Josh Dix Tony Perkins Payton Sandfor Dasonte Bowen Ladji Dembele	I F G G t G	Min 35:35 26:04 26:13 29:52 31:42 17:60 09:08 09:24	Cord: 9 FG M-A 6-15 5-7 2-4 6-13 8-12 1-5 0-2 0-3	-6 (1-3) 3P M-A 0-2 0-0 1-1 1-1 5-8 0-0 0-0 0-0 0-1	FT M-A 7-9 5-6 2-2 2-2 2-2 3-3 2-2 0-0 0-0	Re OR 3 2 0 0 2 0 0 0 0	bou DR 7 2 4 2 6 2	nds TOT 10 4 4 2 8 2 1	Fo PF 2 2 1 0 3 3 2	uls FD 6 7 2 2 2 1 1 0	TP 19 15 7 15 24 4 0	AS 3 1 4 2 3 1 1 2	TO 2 1 1 3 2 2 0	ical ST 1 0 1 4 1 1 0 1	Foul BIO BS 0 2 0 1 1 0 0	cks BA 1 1 0 1 0 3 1 0	+/- 21 17 7 11 14 -13 -5	2 ⁿ	FG% 3PT% FT% 3PT% FT% FG% 3PT% 5PT% FT%	14-35 3-8 10-11 15-28 4-6 11-13 29-63 7-14	40.09 37.59 90.99 53.69 66.79 84.69 46.09 50.09 87.59
NO 23 32 4 11 20 5 13 2 24	- 86 Ben Krikke Owen Freeman Josh Dix Tony Perkins Payton Sandfor Dasonte Bowen Ladji Dembele Brock Harding Pryce Sandfort Even Brauns	I F G G t G	Min 35:35 26:04 26:13 29:52 31:42 17:60 09:08 09:24 12:47	Cord: 9 FG M-A 6-15 5-7 2-4 6-13 8-12 1-5 0-2 0-3 1-2	-6 (1-3) 3P M-A 0-2 0-0 1-1 1-1 5-8 0-0 0-0 0-0 0-1 0-1	FT M-A 7-9 5-6 2-2 2-2 3-3 2-2 0-0 0-0 0-0 0-0	Re or 2 0 0 2 0 0 0 0 0 0 0 0	bou DR 7 2 4 2 6 2 1 0 2	nds ToT 10 4 2 8 2 1 0 2	Fo PF 2 2 1 0 3 3 2 2 0	uls FD 6 7 2 2 2 1 1 0 0	TP 19 15 7 15 24 4 0 2	AS 3 1 4 2 3 1 1 2 0	2 1 1 2 2 1 1 3 2 2 0 1 0	ical ST 1 0 1 4 1 1 0 1 0 1 0	Blo Blo B C C C C C C C C	cks BA 1 1 1 0 1 0 3 1 0 0 0	+/- 21 17 7 11 14 -13 -5 -4	2 ⁿ	FG% 3PT% FT% 3PT% FT% FG% 3PT% 5PT% FT%	14-35 3-8 10-11 15-28 4-6 11-13 29-63 7-14 21-24	40.09 37.59 90.99 53.69 66.79 84.69 46.09 50.09 87.59
NO 23 32 4 11 20 5 13 2 24 0 Tea	- 86 Ben Krikke Owen Freeman Josh Dix Tony Perkins Payton Sandfor Dasonte Bowen Ladji Dembele Brock Harding Pryce Sandfort Even Brauns n	I F G G t G	Min 35:35 26:04 26:13 29:52 31:42 17:60 09:08 09:24 12:47	Cord: 9 FG M-A 6-15 5-7 2-4 6-13 8-12 1-5 0-2 0-3 1-2 0-0	6 (1-3) 3P M-A 0-2 0-0 1-1 1-1 5-8 0-0 0-0 0-1 0-1 0-0	FT M-A 7-9 5-6 2-2 2-2 3-3 2-2 0-0 0-0 0-0 0-0 0-0 0-0	Re OR 3 2 0 0 2 0 0 0 0 0 0 1	bou DR 7 2 4 2 6 2 1 0 2 0 2	nds TOT 10 4 4 2 8 2 1 0 2 0 3	Fo PF 2 2 1 0 3 2 2 0 2 0 2	uls FD 6 7 2 2 2 2 1 1 0 0 0	TP 19 15 7 15 24 4 0 2 2 0 0	AS 3 1 4 2 3 1 1 2 0 0	TO 2 1 1 2 2 0 1 0 1 0 1 1 1	ical ST 1 0 1 4 1 1 0 1 0 0	Foul Blo BS 0 2 0 1 1 0 0 0 0 0 0 0 0 0	cks BA 1 1 1 0 1 0 3 1 0 0 0	+/- 21 17 7 11 14 -1 -13 -5 -4 -2	2 ⁿ	FG% 3PT% FT% 3PT% FT% FG% 3PT% 5PT% FT%	14-35 3-8 10-11 15-28 4-6 11-13 29-63 7-14 21-24	40.0% 37.5% 90.9% 53.6% 66.7% 84.6% 46.0% 50.0% 87.5%
NO 23 32 4 11 20 5 13 2 24 0	- 86 Ben Krikke Owen Freeman Josh Dix Tony Perkins Payton Sandfor Dasonte Bowen Ladji Dembele Brock Harding Pryce Sandfort Even Brauns n	I F G G t G	Min 35:35 26:04 26:13 29:52 31:42 17:60 09:08 09:24 12:47	Cord: 9 FG M-A 6-15 5-7 2-4 6-13 8-12 1-5 0-2 0-3 1-2	-6 (1-3) 3P M-A 0-2 0-0 1-1 1-1 5-8 0-0 0-0 0-0 0-1 0-1	FT M-A 7-9 5-6 2-2 2-2 3-3 2-2 0-0 0-0 0-0 0-0	Re or 2 0 0 2 0 0 0 0 0 0 0 0 0	bou DR 7 2 4 2 6 2 1 0 2 0	nds TOT 10 4 4 2 8 2 1 0 2 0	Fo PF 2 2 1 0 3 2 2 0 2 0 2	uls FD 6 7 2 2 2 1 1 0 0	TP 19 15 7 15 24 4 0 2 0 2 0	AS 3 1 4 2 3 1 1 2 0 0 17	TO 2 1 1 3 2 2 0 1 0 1 1 1 1 1 1 1 1 1 1 1 1 1	ST 1 0 1 4 1 1 0 0 0 9	Blo BS 0 2 0 1 1 0 0 0 0 0 0 0 0 0 0 0 0 0	cks BA 1 1 1 0 1 0 3 1 0 0 0 0 7	+/- 21 17 7 11 14 -1 -13 -5 -4 -2 9	2 ⁿ	FG% 3PT% FT% 3PT% FT% FG% 3PT% 5PT% FT%	14-35 3-8 10-11 15-28 4-6 11-13 29-63 7-14 21-24	40.09 37.59 90.99 53.69 66.79 84.69 46.09 50.09 87.59
NO. 23 32 4 11 20 5 13 2 24 0 Tea	- 86 Ben Krikke Owen Freeman Josh Dix Tony Perkins Payton Sandfor Dasonte Bowen Ladji Dembele Brock Harding Pryce Sandfort Even Brauns n	I F G G t G	Min 35:35 26:04 26:13 29:52 31:42 17:60 09:08 09:24 12:47	Cord: 9 FG M-A 6-15 5-7 2-4 6-13 8-12 1-5 0-2 0-3 1-2 0-0 29-63	6 (1-3) 3P M-A 0-2 0-0 1-1 1-1 5-8 0-0 0-0 0-1 0-1 0-0	FT M-A 7-9 5-6 2-2 2-2 3-3 2-2 0-0 0-0 0-0 0-0 0-0 0-0	Re OR 3 2 0 0 2 0 0 0 0 0 0 1	bou DR 7 2 4 2 6 2 1 0 2 0 2	nds TOT 10 4 4 2 8 2 1 0 2 0 3	Fo PF 2 2 1 0 3 2 2 0 2 0 2	uls FD 6 7 2 2 2 2 1 1 0 0 0	TP 19 15 7 15 24 4 0 2 2 0 0	AS 3 1 4 2 3 1 1 2 0 0 17	TO 2 1 1 3 2 2 0 1 0 1 1 1 1 1 1 1 1 1 1 1 1 1	ST 1 0 1 4 1 1 0 0 0 9	Blo BS 0 2 0 1 1 0 0 0 0 0 0 0 0 0 0 0 0 0	cks BA 1 1 1 0 1 0 3 1 0 0 0 0 7	+/- 21 17 7 11 14 -1 -13 -5 -4 -2	2 ⁿ	FG% 3PT% FT% 3PT% FT% FG% 3PT% 5PT% FT%	14-35 3-8 10-11 15-28 4-6 11-13 29-63 7-14 21-24	40.09 37.59 90.99 53.69 66.79 84.69 46.09 50.09 87.59

	RUT	IOWA	Points from	DUT	IOWA				
Biggest lead	1 (15 17.96)	18 (2nd 2-53)	Turnovers	-	-	Period b	y Pe	riod S	
				18	16		1st	2nd	TOT
Best Scoring Run	t Scoring Run 6(1st 0:00) 11(1st 14		Paint	36	38		~ .		
Lead Changes		2	Second Chance	14	13	RUT	34	43	77
Times Tied		1	Fast Breaks	13	11	IOWA	41	45	86
Time with Lead	00:19	37:43	Bench	32	6	IOWA	41	45	80

Official Basketball Box Score - Final Game Time: 6:00 PM Game Duration: 1:57 Attendance: 15.725 Iowa at Wisconsin 01/02/24 Kohl Center, Madison 2023-24 Men's Basketball NC44 lowa - 72 AS TO ST Bio BS 4 3 1 0 2 2 0 0 1 2 1 3 2 2 0 0 1 2 2 3 0 0 2 2 0 0 1 2 2 3 0 0 0 0 0 0 1 1 0 0 0 3 2 0 FG M-A 2-9 3-4 7-9 8-14 3-11 0-1 3-8 1-3 0-1 0-2 NO. Name 22 Patrick McCaffery 23 Ben Krikke 32 Owen Freeman 11 Tony Perkins 20 Payton Sandfort 4 Josh Dix 5 Dasonte Bowen 3 Ladji Dembele 24 Pryce Sandfort 0 Even Braurs TP FG% 3PT% FT% 11-30 5-12 5-6 36.7% 41.7% 83.3% M-A 0-4 1-1 0-0 2-2 3-7 0-0 0-0 1-1 0-1 0-1 Min 26:25 M-A 1-1 OR DR TOT PF FD 0 3 3 2 1 **BS BA** 5 F 26:25 F 20:26 F 36:20 G 31:33 G 34:09 10:27 13:28 11:22 07:44 06:26 01:40 -1 4 0 3 0 1 2 11 1 3 2 3 0 0 1 1 3-5 0-0 7-9 0-0 0-0 0-1 0-0 0-0 0-0 4 3 2 0 3 9 2 0 0 0 2 2 3 0 2 0 1 0 1 0 1 13 4 5 0 2 0 10 14 25 9 0 6 3 0 0 0 0 0 0 0 3 0 0 0 0 0 FT% 5-6 and FG% 16-32 3PT% 2-5 FT% 6-10 SM FG% 27-62 3PT% 7-17 FT% 11-16 Dead Pail Rabo 83.3% 50.0% 40.0% 60% 43.5% 41.2% 68.8% -12 -11 -3 -5 -12 -8 2 2 0000 0 Dead Ball Reb 0 0 0 Even Brauns 01:40 0-0 0-0 0-0 Теа 0 Total 13 14 5 Techni Nisconsin - 83 Shooting By Pe # FG% 13-28 3PT% 1-8 FT% 5-9 # FG% 14-24 3PT% 3-8 FT% 20-26 M FG% 27-52 3PT% 4-16 FT% 25-35 Dead Bill Behn 25-35 FG M-A 4-6 6-10 7-13 4-8 2-5 1-1 1-5 0-1 2-3 0-3 (2-0 3P M-A 0-0 2-2 1-6 1-5 0-1 0-0 0-1 0-0 0-1 0-0 0-1 FT M-A TP AS TO ST NO. Name 5 Tyler Wahl 22 Steven Crowl 2 AJ Storr 11 Max Klesmit Min F 28:37 F 32:37 G 30:35 G 29:59 OR DR F FD BS BA 46.4% 12.5% 55.6% 58.3% 37.5% 76.9% 51.9% 25.0% 71.4% Internal Marka 11-13 0-0 1-2 6-8 0-1 0-0 3-6 3-4 1-1 1 0 1 1 1 1 11 Max Klesmit 23 Chucky Hepburn 4 Kamari McGee 25 John Blackwell 14 Carter Gilmore 31 Nolan Winter 3 Connor Essegian Team G 25:02 10:09 23:54 11:28 07:18 00:21

Technical

	IOWA	WIS	Points from	IOWA	MIC				
Biggest lead	7 (151 16-10)	13 (2 nd 2:28)		-	-	Period b	y Pe	riod S	
	1	/	Turnovers	14	24		1st	2nd	TOT
Best Scoring Run	7(1st 2:07)	8(2 nd 10:25)	Paint	36	42			10	70
Lead Changes		5	Second Chance	10	15	IOWA	32	40	72
Times Tied		7	Fast Breaks	13	15	WIS	32	51	83
Time with Lead	15:48	19:04	Bench	9	15	WIS	32	51	63



Totals

IOWA 94, NEBRASKA 76

Jan. 12, 2024 | Iowa City, Iowa | Carver-Hawkeye Arena

NC	CAA					C 01/12/	4 Ca	Neb	ketbal rask ławke 24 Me	(a at ye Are	low na , lo	a iwa C		wa		Offic	cials:	Ronald	Groo	ver, Kipp Ki	Game Du Attend	me: 8:37 F uration: 1: fance: 9,6
lebra	aska - 76			ecord: 1	3-4 (3-3)																	
				FG	3P	FT	Re	bou	nds	Fou	ls .	TP	AS	то	ST	Blo	cks	+/-		Shooti	ng By P	eriod
NO.	. Name		Mir	M-A	M-A	M-A	OR	DR	тот	PF	FD		AB	10	31	BS	BA	+/*	1 ^s	t FG%	16-32	50.0%
4	Juwan Gary	F	13:4	1 3-8	0-3	3-4	2	3	5	4	2	9	0	0	0	1	0	-13		3PT%	1-10	10.09
51	Rienk Mast	F	27:3	6-9	1-2	1-1	1	4	5	1	2	14	2	1	1	0	0	-23		FT%	3-5	60%
3	Brice Williams				0-6	0-0	0	4	4	2	0	6	2	2	1	0	0	-31	2 ⁿ	d FG%	14-31	45.2%
10	Jamarques La			1 0-2	0-2	0-0	0	1	1	2	1	0	1	0	0	0	0	0		3PT%	3-16	18.89
30	Keisei Tomina	ga G			1-5	0-0	0	0	0	2	· .	13	1	3	0	0	0	-10		FT%	9-10	90%
1	Sam Hoiberg		25:0		0-2	0-0	0	6	6	1		2	4	2	2	0	0	-17	GI	M FG%	30-63	47.6%
53	Josiah Allick		20:4		0-0	4-6	3	2	5	1	~	14	1	0	1	0	0	-3		3PT%	4-26	15.49
0	C.J. Wilcher		19:0		1-3	2-2	1	3	4	1		5	2	0	0	0	0	-1		FT%	12-15	80.09
11	Eli Rice		18:4		1-3	2-2	1	3	4	0	1	11	1	0	0	0	0	2		Dead	Ball Reb	ounds: 1
21	Matar Diop		02:0		0-0	0-0	0	0	0	0	0	2	0	0	0	0	0	3				
31	Cale Jacobse	n	02:0	8 0-0	0-0	0-0	0	0	0	0	0	0	0	0	0	0	0	3				
ear	m						0	0	0			0		0								
Tota	als			30-63	4-26	12-15	8	26	34	14	13	76	14	8	5	1	0	-18				
wa	- 94		_ '	lecord: 1		ET	Pe	hou	ndo	For	10		Te	echn	ical		ls::N	ONE	_	Shooti	ng Py D	oriod
			Mir	FG	0-6 (2-3) 3P M-A	FT M-A		bou	nds TOT	Fo	IIS .	тр	Te AS	TO			IS::N	ONE +/-	15	Shootii	ng By P	
	. Name	ffery	Mir	FG M-A	3P						FD		AS	то		Blo	ocks	+/-	15		ng By P 16-35 7-20	45.7
NO.		ffery I	Mir 24:4	FG M-A 9 4-7	3P M-A	M-A	OR 1	DR	тот	PF	FD 3	TP 12	AS 2	TO	ST	Blo	DCKS BA		1 ⁵¹	t FG%	16-35	45.7 35.0
NO. 22	. Name Patrick McCa Ben Krikke		Mir 24:4 22:1	FG M-A 9 4-7 0 5-7	3P M-A 1-4 2-2	M-A 3-4	OR	DR 4	тот 5	PIF 1	FD 3 2	12	AS	то	ST	Blc BS 0	DCKS BA	+/- 19	ľ	t FG% 3PT% FT%	16-35 7-20	45.7 35.0 66.7
NO. 22 23	. Name Patrick McCa Ben Krikke Owen Freema		Mir 24:4 22:1 32:1	FG M-A 9 4-7 0 5-7 8 11-13	3P M-A 1-4 2-2	M-A 3-4 0-0	0R 1 2	DR 4 1	тот 5 3	рғ 1 4	FD 3 2 2	12 12	AS 2 2	TO 2 0	ST 1 0	Blc BS 0	DCKS BA 0 0	+/- 19 16	ľ	at FG% 3PT% FT%	16-35 7-20 2-3 19-32	45.7 35.0 66.7 59.4
NO. 22 23 32	. Name Patrick McCa Ben Krikke	in F	Mir 24:4 22:1 32:1 32:1	FG M-A 9 4-7 0 5-7 3 11-13 7 3-12	3P M-A 1-4 2-2 8 0-0	M-A 3-4 0-0 0-2	0R 1 2 2	DR 4 1 8	тот 5 3 10	PF 1 4 1	FD 3 2 2 3	12 12 22	AS 2 2 2	TO 2 0 0	ST 1 0 1	Blc BS 0 0 0	0 0 0 1	+/- 19 16 18	ľ	t FG% 3PT% FT%	16-35 7-20 2-3	45.7 35.0 66.7 59.4 53.3
NO. 22 23 32 11	. Name Patrick McCa Ben Krikke Owen Freema Tony Perkins	in F	Mir 24:4 22:1 32:1 37:1	FG M-A 9 4-7 0 5-7 8 11-13 7 3-12 2 6-15	3P M-A 1-4 2-2 0-0 2-8	M-A 3-4 0-0 0-2 3-3	OR 1 2 2	DR 4 1 8 1	тот 5 3 10 2	PF 1 4 1 3	FD 3 2 2 3 2	12 12 22 11	AS 2 2 15	TO 2 0 0 2	ST 1 0 1	Blc BS 0 0 0 0	0 0 0 1 0	+/- 19 16 18 24	2 ⁿ	⁴ FG% 3PT% FT% ⁴⁰ FG% 3PT% FT%	16-35 7-20 2-3 19-32 8-15 7-11	45.7 35.0 66.7 59.4 53.3 63.6
NO. 22 23 32 11 20	. Name Patrick McCa Ben Krikke Owen Freema Tony Perkins Payton Sandfo	In F Opt C	Mir 24:4 22:1 32:1 32:1 37:1 335:2	FG M-A 9 4-7 0 5-7 8 11-10 7 3-12 2 6-15 1 5-8	3P M-A 1-4 2-2 0-0 2-8 5-12	M-A 3-4 0-0 0-2 3-3 2-2	OR 1 2 1 1	DR 4 1 8 1 9	тот 5 3 10 2 10	PF 1 4 1 3 1	FD 3 2 2 3 2	12 12 22 11 19	AS 2 2 15 5	TO 2 0 2 1	ST 1 0 1 1 0	Blc BS 0 0 0 0 0	0 0 0 1 0 0	+/- 19 16 18 24 21	2 ⁿ	t FG% 3PT% FT% d FG% 3PT%	16-35 7-20 2-3 19-32 8-15	45.7 35.0 66.7 59.4 53.3 63.6 52.2
NO. 22 23 32 11 20 4	. Name Patrick McCa Ben Krikke Owen Freema Tony Perkins Payton Sandfo Josh Dix	In I Oprt C	Mir 24:4 22:1 32:1 32:1 37:1 35:2 27:0	FG M-A 9 4-7 0 5-7 3 11-13 7 3-12 2 6-15 1 5-8 6 0-0	3P M-A 1-4 2-2 0-0 2-8 5-12 5-7	M-A 3-4 0-0 0-2 3-3 2-2 1-2	OR 1 2 1 1 2	DR 4 1 8 1 9 0	TOT 5 3 10 2 10 2	PF 1 4 1 3 1 0	FD 3 2 2 3 2 1	12 12 22 11 19 16	AS 2 2 15 5 2	TO 2 0 2 1 0	ST 1 1 1 1 0 2	Blc BS 0 0 0 0 0 0 0	DCks BA 0 0 1 0 0 0 0 0	+/- 19 16 18 24 21 7	2 ⁿ	* FG% 3PT% FT% d ^d FG% 3PT% FT% M FG%	16-35 7-20 2-3 19-32 8-15 7-11 35-67	45.7 35.0 66.7 59.4 53.3 63.6 52.2 42.9
NO. 22 23 32 11 20 4 13	Name Patrick McCa Ben Krikke Owen Freema Tony Perkins Payton Sandfo Josh Dix Ladji Dembele	in F G ort G	Mir 24:4 22:1 32:1 32:1 37:1 35:2 27:0 04:2	FG M-A 9 4-7 0 5-7 3 11-13 7 3-12 2 6-15 1 5-8 6 0-0 3 0-1	3P M-A 1-4 2-2 0-0 2-8 5-12 5-7 0-0	M-A 3-4 0-0 0-2 3-3 2-2 1-2 0-0	OR 1 2 1 1 2 0	DR 4 1 8 1 9 0 0	TOT 5 3 10 2 10 2 0	PF 1 4 1 3 1 0 2	FD 3 2 2 3 2 1 0	12 12 22 11 19 16 0	AS 2 2 15 5 2 0	TO 2 0 2 1 0 1 0	ST 1 1 1 1 0 2 0	Blc BS 0 0 0 0 0 0 0 0 0	0 0 0 1 0 0 0 0 0 0 0	+/- 19 16 18 24 21 7 -7	2 ⁿ	* FG% 3PT% FT% *** 3PT% FT% M FG% 3PT% FT%	16-35 7-20 2-3 19-32 8-15 7-11 35-67 15-35	45.7' 35.0' 66.7' 59.4' 53.3' 63.6' 52.2' 42.9' 64.3'
NO. 22 23 32 11 20 4 13 5	Name Patrick McCa Ben Krikke Owen Freema Tony Perkins Payton Sandfd Josh Dix Ladji Dembele Dasonte Bowe	in F G ort G	Mir 24:4 22:1 32:1 32:1 337:1 35:2 27:0 04:2 02:4	FG M-A 9 4-7 0 5-7 3 11-13 7 3-12 2 6-15 1 5-8 6 0-0 3 0-1 3 1-4	3P M-A 1-4 2-2 0-0 2-8 5-12 5-7 0-0 0-1	M-A 3-4 0-0 0-2 3-3 2-2 1-2 0-0 0-0 0-0	OR 1 2 1 1 2 0 0	DR 4 1 8 1 9 0 0 0 0	TOT 5 3 10 2 10 2 0 0 0	PF 1 4 1 3 1 0 2 0	FD 3 2 2 3 2 1 0 0	12 12 22 11 19 16 0 0	AS 2 2 15 5 2 0 0	TO 2 0 2 1 0 1 0 1 0	ST 1 1 1 1 2 0 0	Bic BS 0 0 0 0 0 0 0 0 0 0	0 0 0 1 0 0 0 0 0 0 0 0 0 0	+/- 19 16 18 24 21 7 -7 -6	2 ⁿ	* FG% 3PT% FT% *** 3PT% FT% M FG% 3PT% FT%	16-35 7-20 2-3 19-32 8-15 7-11 35-67 15-35 9-14	45.7' 35.0' 66.7' 59.4' 53.3' 63.6' 52.2' 42.9' 64.3'
NO. 22 23 32 11 20 4 13 5 2 0	Name Patrick McCa Ben Krikke Owen Freema Tony Perkins Payton Sandfo Josh Dix Ladji Dembele Dasonte Bowe Brock Harding Even Brauns	in F G ort G	Mir 24:4 22:1 32:1 32:1 335:2 27:0 04:2 02:4 10:3	FG M-A 9 4-7 0 5-7 3 11-13 7 3-12 2 6-15 1 5-8 6 0-0 3 0-1 3 1-4	3P M-A 1-4 2-2 0-0 2-8 5-12 5-7 0-0 0-1 0-1	M-A 3-4 0-0 0-2 3-3 2-2 1-2 0-0 0-0 0-0 0-1	OR 1 2 1 1 2 0 0 0 0	DR 4 1 8 1 9 0 0 0 0 0 0	TOT 5 3 10 2 10 2 0 0 0 0 0	PF 1 4 1 3 1 0 2 0 0	FD 3 2 3 2 3 2 1 0 0 1	12 12 22 11 19 16 0 2	AS 2 2 2 15 5 2 0 0 2	TO 2 0 2 1 0 1 0 0 0	ST 1 1 1 1 2 0 0 0	Bic BS 0 0 0 0 0 0 0 0 0 0 0 0	DCks BA 0 0 1 0 0 0 0 0 0 0 0 0 0	+/- 19 16 18 24 21 7 -7 -6 -3	2 ⁿ	* FG% 3PT% FT% *** 3PT% FT% M FG% 3PT% FT%	16-35 7-20 2-3 19-32 8-15 7-11 35-67 15-35 9-14	45.79 35.09 66.79 59.49 53.39 63.69 52.29 42.99 64.39
NO. 22 23 32 11 20 4 13 5 2 0 Tear	Name Patrick McCa Ben Krikke Owen Freema Tony Perkins Payton Sandfo Josh Dix Ladji Dembele Dasonte Bowe Brock Harding Even Brauns m	in F G ort G	Mir 24:4 22:1 32:1 32:1 335:2 27:0 04:2 02:4 10:3	FG M-A 9 4-7 0 5-7 3 11-13 7 3-12 2 6-15 1 5-8 6 0-0 3 0-1 3 1-4	3P M-A 1-4 2-2 0-0 2-8 5-12 5-7 0-0 0-1 0-1 0-0 0-1	M-A 3-4 0-0 0-2 3-3 2-2 1-2 0-0 0-0 0-1 0-0	OR 1 2 1 1 2 1 1 2 0 0 0 0 0 0	DR 4 1 8 1 9 0 0 0 0 0 0 2	TOT 5 3 10 2 10 2 10 2 0 0 0 0 2	PF 1 4 1 3 1 0 2 0 0 1	FD 3 2 2 2 3 2 1 0 0 1 1 0 0 1 0 1	12 12 22 11 19 16 0 2 0	AS 2 2 2 15 5 2 0 0 2	TO 2 0 2 1 0 1 0 0 0 0 0	ST 1 1 1 1 2 0 0 0	Bic BS 0 0 0 0 0 0 0 0 0 0 0 0	DCks BA 0 0 1 0 0 0 0 0 0 0 0 0 0	+/- 19 16 18 24 21 7 -7 -6 -3	2 ⁿ	* FG% 3PT% FT% *** 3PT% FT% M FG% 3PT% FT%	16-35 7-20 2-3 19-32 8-15 7-11 35-67 15-35 9-14	45.79 35.09 66.79 59.49 53.39 63.69 52.29 42.99 64.39
NO. 22 23 32 11 20 4 13 5 2 0 Tear	Name Patrick McCa Ben Krikke Owen Freema Tony Perkins Payton Sandfo Josh Dix Ladji Dembele Dasonte Bowe Brock Harding Even Brauns m	in F G ort G	Mir 24:4 22:1 32:1 32:1 335:2 27:0 04:2 02:4 10:3	FG M-A 9 4-7 0 5-7 8 11-13 7 3-12 2 6-15 1 5-8 3 0-0 8 0-1 8 1-4 5 0-0	3P M-A 1-4 2-2 0-0 2-8 5-12 5-7 0-0 0-1 0-1 0-0 0-1	M-A 3-4 0-0 0-2 3-3 2-2 1-2 0-0 0-0 0-1 0-0	OR 1 2 1 1 2 1 1 2 0 0 0 0 0 0 0 0 0 0 0	DR 4 1 8 1 9 0 0 0 0 0 2 2	TOT 5 3 10 2 10 2 0 0 0 0 2 2 2	PF 1 4 1 3 1 0 2 0 0 1	FD 3 2 2 2 3 2 1 0 0 1 1 0 0 1 0 1	12 12 22 11 19 16 0 2 0 0	AS 2 2 2 15 5 2 0 0 2 0 30	TO 2 0 2 1 0 1 0 0 0 0 0 0 0 6	ST 1 0 1 1 0 2 0 0 0 0 0 0 5	Blc BS 0 0 0 0 0 0 0 0 0 0 0 0 0 0 0 0 0	BA 0 0 1 0 1	+/- 19 16 18 24 21 7 -7 -6 -3 1	2 ⁿ	* FG% 3PT% FT% *** 3PT% FT% M FG% 3PT% FT%	16-35 7-20 2-3 19-32 8-15 7-11 35-67 15-35 9-14	45.79 35.09 66.79 59.49 53.39 63.69 52.29 42.99 64.39
NO. 22 23 32 11 20 4 13 5 2 0 Tear	Name Patrick McCa Ben Krikke Owen Freema Tony Perkins Payton Sandfo Josh Dix Ladji Dembele Dasonte Bowe Brock Harding Even Brauns m	in F G ort G	Mir 24:4 22:1 32:1 35:2 27:0 04:2 02:4 10:3 03:1	FG M-A 9 4-7 0 5-7 8 11-13 7 3-12 2 6-15 1 5-8 3 0-0 8 0-1 8 1-4 5 0-0	3P M-A 1-4 2-2 0-0 2-8 5-12 5-7 0-0 0-1 0-1 0-1 0-0 7 15-35	M-A 3-4 0-0 0-2 3-3 2-2 1-2 0-0 0-0 0-1 0-0 9-14	OR 1 2 1 1 2 1 1 2 0 0 0 0 0 0 0 0 0 0 0	DR 4 1 8 1 9 0 0 0 0 0 0 2 2 2 27	TOT 5 3 10 2 10 2 10 2 0 0 0 2 2 36	PF 1 4 1 3 1 0 2 0 0 1 1 13	FD 3 2 2 3 2 3 2 1 0 0 1 0 1 0	12 12 22 11 19 16 0 2 0 0 94	AS 2 2 2 15 5 2 0 0 2 0 0 30 Te	TO 2 0 2 1 0 1 0 0 0 0 0 6 echni	ST 1 0 1 1 0 2 0 0 0 0 0 5 ical	Blc BS 0 0 0 0 0 0 0 0 0 0 0 0 5 0	BA 0 0 1 0 0 0 0 0 0 0 0 0 0 0 0 1 1 S::N	+/- 19 16 18 24 21 7 -7 -6 -3 1 18	2 ⁿ	* FG% 3PT% FT% *** 3PT% FT% M FG% 3PT% FT%	16-35 7-20 2-3 19-32 8-15 7-11 35-67 15-35 9-14	45.79 35.09 66.79 59.49 53.39 63.69 52.29 42.99 64.39
NO. 22 23 32 11 20 4 13 5 2 0 Tear Tota	Name Patrick McCa Ben Krikke Owen Freema Tony Perkins Payton Sandfo Josh Dix Ladji Dembele Dasonte Bowe Brock Harding Even Brauns m	n F Cort C an F NEB	Mir 24:4 22:1 32:1 335:2 27:0 04:2 02:4 10:3 03:1	FG M-A 9 4-7 0 5-7 3 11-13 7 3-12 2 6-15 1 5-8 6 0-0 3 0-1 3 1-4 6 0-0 35-67 35-67	3P M-A 1-4 2-2 0-0 2-8 5-12 5-7 0-0 0-1 0-1 0-0 15-35 Points	M-A 3-4 0-0 0-2 3-3 2-2 1-2 0-0 0-0 0-1 0-0 0-1 0-0 9-14 s from	OR 1 2 1 1 2 1 1 2 0 0 0 0 0 0 0 0 0 0 0	DR 4 1 8 1 9 0 0 0 0 0 0 2 2 27 NE	TOT 5 3 10 2 10 2 10 2 0 0 0 2 2 36	PF 1 4 1 3 1 0 2 0 0 1 1 13	FD 3 2 2 3 2 3 2 1 0 0 1 0 1 0	12 12 22 11 19 16 0 2 0 0 94	AS 2 2 2 15 5 2 0 0 2 0 0 30 Te	TO 2 0 2 1 0 1 0 0 0 0 0 0 6 echni	ST 1 0 1 1 0 2 0 0 0 0 0 5 ical	Blc BS 0 0 0 0 0 0 0 0 0 0 0 0 0 0 5 5 cor	DCks BA 0 0 1 0 0 0 0 0 0 0 0 0 0 0 0 1 1 s::N	+/- 19 16 18 24 21 7 -7 -6 -3 1 18	2 ⁿ	* FG% 3PT% FT% *** 3PT% FT% M FG% 3PT% FT%	16-35 7-20 2-3 19-32 8-15 7-11 35-67 15-35 9-14	45.79 35.09 66.79 59.49 53.39 63.69 52.29 42.99 64.39
NO. 22 23 32 11 20 4 13 5 2 0 Tear Tota Bigg	Name Patrick McCa Ben Krikke Owen Freema Tony Perkins Tony Perkins Tony Perkins Tony Perkins Tony Perkins Tony Tony Josh Dix Ladji Dembele Dasonte Bow Brock Harding Even Brauns m als	n F Cort C an 1 (2 nd 17:13)	Mir 22:4 32:1 335:2 27:0 04:2 02:4 10:3 03:1 10:3 03:1 10:3 21.(2)	FG M-A 9 4-7 0 5-7 3 11-13 7 3-12 2 6-15 1 5-8 5 0-0 3 0-1 3 1-4 6 0-0 3 35-67 WA d 2:21)	3P M-A 1-4 2-2 0-0 2-8 5-12 5-7 0-0 0-1 0-1 0-1 0-0 7 15-35	M-A 3-4 0-0 0-2 3-3 2-2 1-2 0-0 0-0 0-1 0-0 0-1 0-0 9-14 s from	OR 1 2 1 1 2 1 1 2 0 0 0 0 0 0 0 0 0 0 0	DR 4 1 8 1 9 0 0 0 0 0 0 2 2 2 27	TOT 5 3 10 2 10 2 0 0 0 0 2 2 36 B IC	PF 1 4 1 3 1 0 2 0 0 1 1 13 0 WA 8	FD 3 2 2 3 2 3 2 1 0 0 1 0 1 0	12 12 22 11 19 16 0 2 0 0 94	AS 2 2 2 15 5 2 0 0 2 0 0 30 Te	TO 2 0 2 1 0 1 0 0 0 0 0 0 6 echni	ST 1 0 1 1 0 2 0 0 0 0 0 5 ical	Blc BS 0 0 0 0 0 0 0 0 0 0 0 0 0 0 5 5 cor	BA 0 0 1 0 0 0 0 0 0 0 0 0 0 0 0 1 1 S::N	+/- 19 16 18 24 21 7 -7 -6 -3 1 18	2 ⁿ	* FG% 3PT% FT% *** 3PT% FT% M FG% 3PT% FT%	16-35 7-20 2-3 19-32 8-15 7-11 35-67 15-35 9-14	45.79 35.09 66.79 59.49 53.39 63.69 52.29 42.99 64.39
NO. 22 23 32 11 20 4 13 5 2 0 Tear Tota Bigg	Name Patrick McCa Ben Krikke Owen Freema Tony Perkins Payton Sandfe Josh Dix Ladji Dembele Dasonte Bowe Brock Harding Even Brauns m als	NEB 1 (2 nd 17:13) 6(1 st 13:08)	Mir 22:4 32:1 335:2 27:0 04:2 02:4 10:3 03:1 10:3 03:1 10:3 21.(2)	FG M-A 9 4-7 0 5-7 3 11-13 7 3-12 2 6-15 1 5-8 6 0-0 3 0-1 3 1-4 6 0-0 35-67 35-67	3P M-A 1-4 2-2 0-0 2-8 5-12 5-7 0-0 0-1 0-1 0-1 0-0 7 15-35 Points Turno Paint	M-A 3-4 0-0 0-2 3-3 2-2 1-2 0-0 0-0 0-1 0-0 0-1 0-0 9-14 s from	OR 1 2 1 1 2 1 1 2 0 0 0 0 0 0 9	DR 4 1 8 1 9 0 0 0 0 0 0 2 2 27 NE 7	TOT 5 3 10 2 10 2 10 2 0 0 0 2 2 36 B IC	PF 1 4 1 3 1 0 2 0 0 1 1 13	FD 3 2 2 3 2 1 0 0 1 0 1 4 Pe	12 12 22 11 19 16 0 2 0 0 94	AS 2 2 2 2 15 5 2 0 0 2 0 30 Te d by	TO 2 0 2 1 0 1 0 0 0 0 0 0 6 echni	ST 1 0 1 1 0 2 0 0 0 0 0 5 ical	Bic BS 0 0 0 0 0 0 0 0 0 0 0 0 0	DCks BA 0 0 1 0 0 0 0 0 0 0 0 0 0 0 0 1 1 s::N	+/- 19 16 18 24 21 7 -7 -6 -3 1 18	2 ⁿ	* FG% 3PT% FT% *** 3PT% FT% M FG% 3PT% FT%	16-35 7-20 2-3 19-32 8-15 7-11 35-67 15-35 9-14	45.79 35.09 66.79 59.49 53.39 63.69 52.29 42.99 64.39
22 23 32 11 20 4 13 5 2 0 Tear Tota Bigg Bess	Name Patrick McCa Ben Krikke Owen Freema Tony Perkins Payton Sandft Josh Dix Ladji Dembele Dasonte Bowe Brock Harding Even Brauns m als gest lead t Scoring Run	n i C ort C n 1 (2 nd 17:13) 6 (1 st 13:08)	Mir 24:4 22:1 3:1 3:5:2 27:0 04:2 02:4 10:3 03:1 10:3 03:1 10:3 1	FG M-A 9 4-7 0 5-7 3 11-13 7 3-12 2 6-15 1 5-8 5 0-0 3 0-1 3 1-4 6 0-0 3 35-67 WA d 2:21)	3P M-A 1-4 2-2 0-0 2-8 5-7 0-0 0-1 0-1 0-0 7 15-35 Point: Turno Paint Secon	M-A 3-4 0-0 0-2 3-3 2-2 1-2 0-0 0-0 0-1 0-0 0-1 0-0 9-14 s from	OR 1 2 1 1 2 1 1 2 0 0 0 0 0 0 9	DR 4 1 8 1 9 0 0 0 0 0 0 2 2 27 NE 7 46	TOT 5 3 10 2 10 2 10 2 0 0 2 2 36 B IC	PF 1 4 1 3 1 0 2 0 0 1 1 13 DWA 8 32	FD 3 2 2 3 2 1 0 0 1 1 0 0 1 1 4 1 4 1	12 12 22 11 19 16 0 2 0 0 94	AS 2 2 2 2 15 5 2 0 0 2 0 30 Te 30 C	TO 2 0 2 1 0 1 0 0 0 0 6 echni St	ST 1 0 1 1 0 2 0 0 0 0 0 0 0 0 0 0 0 1 5 ical ical 2nd	Bic BS 0 0 0 0 0 0 0 0 0 0 0 0 0 0 0 0 0 0	DCks BA 0 0 0 1 0 0 0 0 0 0 0 0 0 0 0 0 0 0 0 0 0 0 0 0 0 0 0 0 0 0 0 0	+/- 19 16 18 24 21 7 -7 -6 -3 1 18	2 ⁿ	* FG% 3PT% FT% *** 3PT% FT% M FG% 3PT% FT%	16-35 7-20 2-3 19-32 8-15 7-11 35-67 15-35 9-14	45.79 35.09 66.79 59.49 53.39 63.69 52.29 42.99 64.39







@IOWAHOOP9



IOWA 86, MINNESOTA 77

Jan. 15, 2024 | Minneapolis, Minn. | Williams Arena

NC	ад						01/15	al Bask lowa 5/24 Wi 2023-2	at N liams	linn Arens	esc , Min	neapo			Offic	ials: J	effrey	Anders	on, La	mont Sir	Game Di Atten	ime: 5:00 PM uration: 1:53 dance: 8,379 ve McJunkins
owa	- 86		Re	cord: 11	-6 (3-3	i)																
				FG	3P	FT	Re	ebour	nds	Fo	uls	ΤР	AS	то	ST	Blo	cks	+/-		Shoo	ting By P	eriod
NO.	Name		Min	M-A	M-A	M-A	OR	DR	тот	PF	FD		AS	10	31	BS	BA	+/*	1 st	FG%	17-35	48.6%
23	Ben Krikke	F	36:54	11-17	0-0	3-3	1	4	5	2	3	25	3	2	1	0	0	7		3PT%	1-6	16.7%
32	Owen Freema	an F	17:20	5-6	0-0	2-3	2	6	8	5	3	12	1	1	1	0	0	-6		FT%	4-5	80%
4	Josh Dix	G	32:13	7-12	2-4	5-5	0	4	4	0	4	21	5	2	2	0	0	-3	2nd	FG%	18-30	60.0%
11	Tony Perkins	G	26:03	6-9	0-2	1-3	3	0	3	1	3	13	5	1	0	1	0	-3		ЗРТ%	2-7	28.6%
20	Payton Sandfe	ort G	33:16	4-11	1-6	0-0	0	4	4	2	0	9	2	2	1	0	0	9		FT%	9-11	81.8%
2	Brock Harding	9	15:05	1-3	0-0	2-2	0	2	2	3	1	4	4	1	1	0	0	10	GM	FG%	35-65	53.8%
5	Dasonte Bow	en	13:22	1-2	0-0	0-0	0	2	2	0	1	2	3	0	1	0	0	13		ЗРТ%	3-13	23.1%
13	Ladji Dembele	9	14:33	0-2	0-1	0-0	1	5	6	4	1	0	0	1	2	1	1	17		FT%	13-16	81.3%
24	Pryce Sandfo	rt	07:06	0-3	0-0	0-0	1	0	1	0	0	0	0	0	0	0	1	0	_	Dea	d Ball Reb	ounds: 1, 0
0	Even Brauns		04:08	0-0	0-0	0-0	0	0	0	2	0	0	0	0	0	0	0	1				
Tear	n						1	1	2			0		1								
				35-65	3-13	13-16	9	28	37	10	16	86	23	11	9	2	2	9				
	esota - 77		Re	cord: 12	2-5 (3-3	i)							Т	echni	ical		-	ONE				
	esota - 77			cord: 12 FG	2-5 (3-3 3P) FT	Re	bour	nds	Fo	ıls	ТР	T(AS		ical ST	Blo	cks	ONE +/-	1 51		ting By P	
Minne NO.	esota - 77 Name	osenh F	Min	cord: 12 FG M-A	2-5 (3-3 3P M-A) FT M-A	Re	bour DR	nds TOT	Fo	JIS FD		AS	то	ST	Blo BS	CKS BA	+/-	1 st	FG%	13-30	43.3%
Ainne	Name Joshua Ola-Jo		Min 22:59	cord: 12 FG	2-5 (3-3 3P M-A 1-3	FT M-A 0-0	Re	bour	nds	For PF 2	JIS FD	15	AS 0	то 0	ST	Blo BS 0	cks	+/-	1 st		13-30	43.3% 7.1%
NO.	Name Joshua Ola-Jo Dawson Garc	ia F	Min 22:59 35:12	Cord: 12 FG M-A 7-9	-5 (3-3 ЗР м-а 1-3 0-4) FT M-A	Re or 0	DR 2	nds TOT 2	For PF 2 3	JIS FD 1	15 30	AS	TO 0 2	ST 0	Blo BS 0	Cks BA 0 1	+/- 1 -2		FG% 3PT% FT%	13-30 1-14 5-7	43.3% 7.1% 71.4%
NO. 1 3 0	Name Joshua Ola-Jo Dawson Garc Elijah Hawkins	ia F s G	Min 22:59 35:12 38:29	cord: 12 FG M-A 7-9 9-17	2-5 (3-3 3P M-A 1-3 0-4 0-4	FT M-A 0-0 12-15	Re 0R 0 1	DR 2	nds TOT 2 4	For PF 2	JIS FD	15 30 1	AS 0 2 9	TO 0 2 2	ST 0 1 4	Blo BS 0 0 0	cks BA 0 1	+/- 1 -2 -6		FG% 3PT% FT% FG%	13-30 1-14 5-7 15-28	43.3% 7.1% 71.4% 53.6%
Minne NO. 1 3	Name Joshua Ola-Jo Dawson Garc	ia F s G	Min 22:59 35:12	Cord: 12 FG M-A 7-9 9-17 0-4	-5 (3-3 ЗР м-а 1-3 0-4	FT M-A 0-0 12-15 1-2	Re or 0	DR 2 3 5	nds TOT 2 4 5	For PF 2 3 5	JIS FD 1 11 2	15 30	AS 0 2	TO 0 2	ST 0	Blo BS 0	Cks BA 0 1	+/- 1 -2		FG% 3PT% FT%	13-30 1-14 5-7 15-28	43.3% 7.1% 71.4% 53.6% 26.7%
NO. 1 3 0 2	Asota - 77 Name Joshua Ola-Ji Dawson Garc Elijah Hawkin: Mike Mitchell Cam Christie	ia F s G Jr. G G	Min 22:59 35:12 38:29 25:47	Cord: 12 FG M-A 7-9 9-17 0-4 3-8	2-5 (3-3 3P M-A 1-3 0-4 0-4 1-6	FT M-A 0-0 12-15 1-2 0-0	Re 0R 0 1 0	DR 2 3 5 1	nds TOT 2 4 5 2	For PF 2 3 5 4	IIS FD 1 11 2 0	15 30 1 7	AS 0 2 9 5	TO 0 2 2 3	ST 0 1 4 1	Blo BS 0 0 0 0	cks BA 0 1 0 0	+/- 1 -2 -6 0	2 nd	FG% 3PT% FT% FG% 3PT%	13-30 1-14 5-7 15-28 4-15	43.3% 7.1% 71.4% 53.6% 26.7% 64.7%
NO. 1 3 0 2 24	Name Joshua Ola-Jo Dawson Garc Elijah Hawkins Mike Mitchell	ia F s G Jr. G G ington	Min 22:59 35:12 38:29 25:47 23:39	cord: 12 FG M-A 7-9 9-17 0-4 3-8 5-9	2-5 (3-3 3P M-A 1-3 0-4 0-4 1-6 2-6	FT M-A 0-0 12-15 1-2 0-0 0-0 0-0	Re or 0 1 0 1 0	2 3 5 1 2	nds TOT 2 4 5 2 2	For PF 2 3 5 4 1	JIS FD 1 11 2 0 0	15 30 1 7 12	AS 0 2 9 5 1	TO 0 2 2 3 1	ST 0 1 4 1	Blo BS 0 0 0 0 0	cks BA 0 1 0 0 0	+/- 1 -2 -6 0 -4	2 nd	FG% 3PT% FT% FG% 3PT% FT%	13-30 1-14 5-7 15-28 4-15 11-17 28-58	43.3% 7.1% 71.4% 53.6% 26.7%
NO. 1 3 0 2 24 4	Name Joshua Ola-Ja Dawson Garc Elijah Hawkins Mike Mitchell Cam Christie Braeden Carri	ia F s G Jr. G G ington	Min 22:59 35:12 38:29 25:47 23:39 24:17	cord: 12 FG M-A 7-9 9-17 0-4 3-8 5-9 2-7	2-5 (3-3 3P M-A 1-3 0-4 0-4 1-6 2-6 0-5	FT M-A 0-0 12-15 1-2 0-0 0-0 0-0 0-1	Re OR 0 1 0 1 0 2	DR 2 3 5 1 2 3	1ds TOT 2 4 5 2 2 5	For PF 2 3 5 4 1 0	JIS FD 1 11 2 0 0 1	15 30 1 7 12 4	AS 0 2 9 5 1 2	TO 0 2 2 3 1 2	ST 0 1 4 1 1 1	Blo BS 0 0 0 0 0 0 0	cks BA 0 1 0 0 0 0	+/- 1 -2 -6 0 -4 -12	2 nd	FG% 3PT% FT% FG% 3PT% FT% FG%	13-30 1-14 5-7 15-28 4-15 11-17 28-58	43.3% 7.1% 71.4% 53.6% 26.7% 64.7% 48.3%
NO. 1 3 0 2 24 4 21	Asota - 77 Name Joshua Ola-Jo Dawson Garc Elijah Hawkin: Mike Mitchell Cam Christie Braeden Carri Pharrel Payne	ia F s G Jr. G G ington	Min 22:59 35:12 38:29 25:47 23:39 24:17 14:24	Cord: 12 FG M-A 7-9 9-17 0-4 3-8 5-9 2-7 1-2	2-5 (3-3 3P M-A 1-3 0-4 0-4 1-6 2-6 0-5 0-0	FT M-A 0-0 12-15 1-2 0-0 0-0 0-1 1-2	Re OR 0 1 0 1 0 2 1	DR 2 3 5 1 2 3 3 3	rot 2 4 5 2 2 5 4	For PF 2 3 5 4 1 0 0	JIS FD 1 11 2 0 0 1 2	15 30 1 7 12 4 3	AS 0 2 9 5 1 2 0	TO 0 2 3 1 2 1 2	ST 0 1 4 1 1 1 0	Blo BS 0 0 0 0 0 0 0 1	cks BA 0 1 0 0 0 0 0 1	+/- 1 -2 -6 0 -4 -12 -12	2 nd	FG% 3PT% FT% FG% 3PT% FG% 3PT% FT%	13-30 1-14 5-7 15-28 4-15 11-17 28-58 5-29 16-24	43.3% 7.1% 71.4% 53.6% 26.7% 64.7% 48.3% 17.2%
NO. 1 3 0 2 24 4 21 23	Name Joshua Ola-Jr Dawson Garc Elijah Hawkin: Mike Mitchell Cam Christie Braeden Carri Pharrel Payne Parker Fox Isaiah Ihnen	ia F s G Jr. G G ington	Min 22:59 35:12 38:29 25:47 23:39 24:17 14:24 09:20	Cord: 12 FG M-A 7-9 9-17 0-4 3-8 5-9 2-7 1-2 0-1	2-5 (3-3 3P M-A 1-3 0-4 1-6 2-6 0-5 0-0 0-0	FT M-A 0-0 12-15 1-2 0-0 0-0 0-1 1-2 2-4	Re OR 0 1 0 1 0 2 1 1 0 1 0 1 1 0 1 1 0 1 1 0 1 1 0 1 1 0 1 1 0 1 1 0 1 1 0 1 1 0 1 1 0 1 1 0 1 0 1 0 1 1 0 1 1 0 1 1 0 1 1 0 1 1 0 1 1 0 1 1 1 1 1 1 1 1 1 1 1 1 1	DR 2 3 5 1 2 3 3 1 2 3 1	rot 2 4 5 2 5 4 2 2 5 4 2	For PF 2 3 5 4 1 0 0 1	IIS FD 1 11 2 0 0 1 2 2	15 30 1 7 12 4 3 2	AS 0 2 9 5 1 2 0 1	TO 0 2 3 1 2 1 0	ST 0 1 4 1 1 1 0 0	Blo BS 0 0 0 0 0 0 1 0	cks BA 0 1 0 0 0 0 1 0 1 0 0 1 0 0 1 0 0 0 0 0 0 0 0 0 0 0 0 0	+/- 1 -2 -6 0 -4 -12 -12 -9	2 nd	FG% 3PT% FT% FG% 3PT% FG% 3PT% FT%	13-30 1-14 5-7 15-28 4-15 11-17 28-58 5-29 16-24	43.3% 7.1% 71.4% 53.6% 26.7% 64.7% 48.3% 17.2% 66.7%
Minne 1 3 0 2 24 4 21 23 5	Name Joshua Ola-J Dawson Garc Elijah Hawkin Mike Mitchell Cam Christie Braeden Carri Pharrel Payne Parker Fox Isaiah Ihnen m	ia F s G Jr. G G ington	Min 22:59 35:12 38:29 25:47 23:39 24:17 14:24 09:20	Cord: 12 FG M-A 7-9 9-17 0-4 3-8 5-9 2-7 1-2 0-1	2-5 (3-3 3P M-A 1-3 0-4 1-6 2-6 0-5 0-0 0-0	FT M-A 0-0 12-15 1-2 0-0 0-0 0-1 1-2 2-4	Re OR 0 1 0 1 0 2 1 1 0 0	DR 2 3 5 1 2 3 3 1 1 1 2	nds TOT 2 4 5 2 2 5 4 2 1	For PF 2 3 5 4 1 0 0 1	JIS FD 1 1 2 0 1 2 2 0	15 30 1 7 12 4 3 2 3	AS 0 2 9 5 1 2 0 1	TO 2 2 3 1 2 1 0 0	ST 0 1 4 1 1 1 0 0	Blo BS 0 0 0 0 0 0 1 0	cks BA 0 1 0 0 0 0 1 0 1 0 0 1 0 0 1 0 0 0 0 0 0 0 0 0 0 0 0 0	+/- 1 -2 -6 0 -4 -12 -12 -9	2 nd	FG% 3PT% FT% FG% 3PT% FG% 3PT% FT%	13-30 1-14 5-7 15-28 4-15 11-17 28-58 5-29 16-24	43.3% 7.1% 71.4% 53.6% 26.7% 64.7% 48.3% 17.2% 66.7%
Minne NO. 1 3 0 2 24 4 21 23 5 Tear	Name Joshua Ola-J Dawson Garc Elijah Hawkin Mike Mitchell Cam Christie Braeden Carri Pharrel Payne Parker Fox Isaiah Ihnen m	ia F s G Jr. G G ington	Min 22:59 35:12 38:29 25:47 23:39 24:17 14:24 09:20	cord: 12 FG M-A 7-9 9-17 0-4 3-8 5-9 2-7 1-2 0-1 1-1	2-5 (3-3 3P M-A 1-3 0-4 0-4 1-6 2-6 0-5 0-0 0-0 1-1	FT M-A 0-0 12-15 1-2 0-0 0-0 0-1 1-2 2-4 0-0	Re OR 0 1 0 1 0 2 1 1 0 1 0 1 1 0 1 1 0 1 1 0 1 1 0 1 1 0 1 1 0 1 1 0 1 1 0 1 1 0 1 1 0 1 1 0 1 0 1 0 1 1 0 1 1 0 1 1 0 1 1 0 1 1 0 1 1 0 1 1 1 1 1 1 1 1 1 1 1 1 1	DR 2 3 5 1 2 3 3 1 1 1 2	nds TOT 2 4 5 2 2 5 4 2 1 3	For PF 2 3 5 4 1 0 0 1 0	JIS FD 1 1 2 0 1 2 2 0	15 30 1 7 12 4 3 2 3 0	AS 0 2 9 5 1 2 0 1 0 1 0 20	TO 0 2 3 1 2 1 0 0 1	ST 0 1 4 1 1 1 0 0 0 0 8	Blo BS 0 0 0 0 0 0 0 0 1 0 1 2	cks BA 0 1 0 0 0 0 0 0 1 0 0 0 2	+/- 1 -2 -6 0 -4 -12 -9 -1 -9 -9	2 nd	FG% 3PT% FT% FG% 3PT% FG% 3PT% FT%	13-30 1-14 5-7 15-28 4-15 11-17 28-58 5-29 16-24	43.3% 7.1% 71.4% 53.6% 26.7% 64.7% 48.3% 17.2% 66.7%
Minne NO. 1 3 0 2 24 4 21 23 5 Tear	Name Joshua Ola-J Dawson Garc Elijah Hawkin Mike Mitchell Cam Christie Braeden Carri Pharrel Payne Parker Fox Isaiah Ihnen m	ia F s G Jr. G G ington	Min 22:59 35:12 38:29 25:47 23:39 24:17 14:24 09:20 05:53	cord: 12 FG M-A 7-9 9-17 0-4 3-8 5-9 2-7 1-2 0-1 1-1	2-5 (3-3 3P M-A 1-3 0-4 1-6 2-6 0-5 0-0 0-0 1-1 5-29	FT M-A 0-0 12-15 1-2 0-0 0-0 0-1 1-2 2-4 0-0 16-24	Re OR 0 1 0 1 0 2 1 1 0 1 7	bour DR 2 3 5 1 2 3 3 1 1 2 2 3 1 1 2 2 3 3 1 2 2 3 3 1 2 3 3 1 2 3 3 1 2 3 3 5 5 1 2 3 3 5 5 1 2 3 3 5 5 1 2 3 3 5 5 1 2 3 3 5 5 1 2 3 3 5 5 1 2 3 3 1 2 3 3 1 2 3 3 1 2 3 3 1 2 3 3 1 2 3 3 1 2 3 3 1 2 2 3 3 1 2 3 3 1 2 2 3 3 1 2 2 3 3 1 2 2 3 3 1 2 2 3 3 1 2 2 3 3 1 2 2 3 3 1 2 2 3 3 1 2 2 3 3 1 2 2 3 3 1 2 2 3 3 1 2 2 3 3 1 2 2 3 3 1 2 2 3 3 1 2 2 3 3 1 2 2 3 3 1 2 2 3 3 1 2 2 3 3 1 1 2 2 3 3 1 1 2 2 3 3 1 2 3 2 3 3 1 2 3 2 3 3 1 2 3 2 3 3 1 2 3 2 3 3 1 2 3 3 3 2 3 3 2 3 3 3 3 1 2 3 3 3 3 3 3 3 3 3 3 3 3 3	nds TOT 2 4 5 2 2 2 5 4 2 1 3 30	For PF 2 3 5 4 1 0 0 1 0 16	JIS FD 1 11 2 0 0 1 2 0 19	15 30 1 7 12 4 3 2 3 0 77	AS 0 2 9 5 1 2 0 1 0 1 0 20	TO 2 2 3 1 2 1 0 0 1 12 echn	ST 0 1 4 1 1 1 0 0 0 0 8 8	Blo BS 0 0 0 0 0 0 0 1 0 1 2 Foul	Cks BA 0 1 0 0 0 0 0 0 1 0 0 0 2 s::N	+/- 1 -2 -6 0 -4 -12 -9 -1 -9 -9	2 nd	FG% 3PT% FT% FG% 3PT% FG% 3PT% FT%	13-30 1-14 5-7 15-28 4-15 11-17 28-58 5-29 16-24	43.3% 7.1% 71.4% 53.6% 26.7% 64.7% 48.3% 17.2% 66.7%
Minne 1 3 0 2 24 4 21 23 5 Tear Tota	Name Joshua Ola-J Dawson Garc Elijah Hawkin Mike Mitchell Gam Christie Braeden Carri Pharrel Payne Parker Fox Isaiah Ihnen m	ia F s G Jr. G ington	Min 22:59 35:12 38:29 25:47 23:39 24:17 14:24 09:20 05:53	Cord: 12 FG M-A 7-9 9-17 0-4 3-8 5-9 2-7 1-2 0-1 1-1 28-58	2-5 (3-3 3P M-A 1-3 0-4 1-6 2-6 0-5 0-0 0-0 1-1 5-29 Poi	FT M-A 0-0 12-15 1-2 0-0 0-0 0-1 1-2 2-4 0-0	Re OR 0 1 0 1 0 2 1 1 0 1 7 m	DR 2 3 5 1 2 3 3 1 1 2 2 3 1 1 2 2 3 4 1 1 2 2 3 4 1 1 2 2 3 4 1 1 2 2 3 1 1 2 2 3 1 1 2 1 2 3 1 1 2 1 2	nds TOT 2 4 5 2 2 2 5 4 2 1 3 30	For PF 2 3 5 4 1 0 0 1 0	JIS FD 1 11 2 0 0 1 2 0 19	15 30 1 7 12 4 3 2 3 0 77	AS 0 2 9 5 1 2 0 1 0 20 7 0 20	TO 0 2 2 3 1 2 1 0 0 1 12 echn y Per	ST 0 1 4 1 1 1 0 0 0 0 8 ical	Blo BS 0 0 0 0 0 0 0 1 0 1 2 Foul	cks BA 0 1 0 0 0 0 0 1 0 0 0 2 (s::N	+/- 1 -2 -6 0 -4 -12 -9 -1 -9 -9	2 nd	FG% 3PT% FT% FG% 3PT% FG% 3PT% FT%	13-30 1-14 5-7 15-28 4-15 11-17 28-58 5-29 16-24	43.3% 7.1% 71.4% 53.6% 26.7% 64.7% 48.3% 17.2% 66.7%
Minne NO. 1 3 0 2 24 4 21 23 5 Tear Tota Bigg	Name Joshua Ola-J Dawson Garc Elijah Hawkin Mike Mitchell Cam Christie Braeden Carr Pharrel Pay Parker Fox Isaiah Ihnen n	ia F s G Jr. G ington o UIA	Min 22:59 35:12 38:29 25:47 23:39 24:17 14:24 09:20 05:53	Cord: 12 FG M-A 7-9 9-17 0-4 3-8 5-9 2-7 1-2 0-1 1-1 28-58 MN t 16:07)	2-5 (3-3 3P M-A 1-3 0-4 1-6 2-6 0-5 0-0 0-0 1-1 5-29 Poi	FT MA 0-0 12-15 1-2 0-0 0-1 1-2 2-4 0-0 16-24 16-24	Re OR 0 1 0 1 0 2 1 1 0 1 7 m	bbour DR 2 3 5 1 2 3 3 1 1 2 23 U 1 1 2 23 U 1 1 2 2 3 1 1 2 2 3 1 1 2 2 3 5 1 1 2 2 3 5 1 1 2 2 3 5 1 1 2 2 3 5 1 1 2 2 3 5 1 1 2 2 3 5 1 1 2 2 3 1 1 1 2 2 3 1 1 1 1 1 1 1 1 1 1 1 1 1	nds TOT 2 4 5 2 2 5 4 2 1 3 30 IA	For PF 2 3 5 4 1 0 0 1 0 16 UMI	JIS FD 1 11 2 0 0 1 2 0 19	15 30 1 7 12 4 3 2 3 0 77 Perio	AS 0 2 9 5 1 2 0 1 0 20 To od by	TO 0 2 2 3 1 2 1 0 0 1 12 echn y Per	ST 0 1 4 1 1 1 0 0 0 0 8 ical riod 2nd	Blo BS 0 0 0 0 0 0 0 0 1 0 1 5 Col Tri	Cks BA 0 1 0 0 0 0 1 0 0 0 2 s::N	+/- 1 -2 -6 0 -4 -12 -9 -1 -9 -9	2 nd	FG% 3PT% FT% FG% 3PT% FG% 3PT% FT%	13-30 1-14 5-7 15-28 4-15 11-17 28-58 5-29 16-24	43.3% 7.1% 71.4% 53.6% 26.7% 64.7% 48.3% 17.2% 66.7%
Minno 1 3 0 2 24 4 21 23 5 Tear Tota Bigg	Asota - 77 Name Joshua Ola-J- Dawson Garc Elijah Hawkin, Mike Mitchell Cam Christie Braden Carri Pharel Payne Parker Fox Isaiah Ihnen n Is Is	ia F s G Jr. G ington 9 UIA 12 (2 nd 10:38)	Min 22:59 35:12 38:29 25:47 23:39 24:17 14:24 09:20 05:53 09:53	Cord: 12 FG M-A 7-9 9-17 0-4 3-8 5-9 2-7 1-2 0-1 1-1 28-58 MN t 16:07)	2-5 (3-3 3P M-A 1-3 0-4 1-6 2-6 0-2 0-0 0-0 1-1 5-29 Poi Tur Pai	FT MA 0-0 12-15 1-2 0-0 0-1 1-2 2-4 0-0 16-24 16-24	Re OR 0 1 0 1 0 2 1 1 0 1 7 m	bbour DR 2 3 5 1 2 3 3 1 1 2 23 U 1 5 U 5 1 2 3 3 1 1 2 2 3 5 1 1 2 3 5 1 1 2 3 5 1 1 2 3 5 5 1 1 2 3 5 5 1 1 2 3 5 1 1 2 3 5 1 1 2 3 5 1 1 1 2 3 5 1 1 1 2 3 3 1 1 1 1 1 1 1 1 1 1 1 1 1	nds TOT 2 4 5 2 2 5 4 2 5 4 2 1 3 30 IA I	PF 2 3 5 4 1 0 0 1 0 1 0 1 1 0	JIS FD 1 11 2 0 0 1 2 0 19	15 30 1 7 12 4 3 2 3 0 77	AS 0 2 9 5 1 2 0 1 0 20 To od by	TO 0 2 2 3 1 2 1 0 0 1 12 echn y Per	ST 0 1 4 1 1 1 0 0 0 0 8 ical	Blo BS 0 0 0 0 0 0 0 0 1 0 1 5 Col Tri	cks BA 0 1 0 0 0 0 0 1 0 0 0 2 (s::N	+/- 1 -2 -6 0 -4 -12 -9 -1 -9 -9	2 nd	FG% 3PT% FT% FG% 3PT% FG% 3PT% FT%	13-30 1-14 5-7 15-28 4-15 11-17 28-58 5-29 16-24	43.3% 7.1% 71.4% 53.6% 26.7% 64.7% 48.3% 17.2% 66.7%
Minne NO. 1 3 0 2 24 4 21 23 5 Tear Tota Bigg Best Leac	Asota - 77 Name Joshua Ola-J- Dawson Garc Elijah Hawkin Mike Mitchell Cam Christle Braaden Carri Pharrel Payne Parker Fox Isaiah Ihnen n Is Is Scoring Run	iia F s G Jr. G ington 9 12 (2 nd 10:38) 7(1 st 14:30)	Min 22:59 35:12 38:29 25:47 23:39 24:17 14:24 09:20 05:53 UI 11 (1 st 10(1 st)	Cord: 12 FG M-A 7-9 9-17 0-4 3-8 5-9 2-7 1-2 0-1 1-1 28-58 MN t 16:07)	2-5 (3-3 3P 1-3 0-4 0-4 1-6 2-6 0-5 0-0 0-0 1-1 5-29 Poi Tur Pai Sec	FT M-A 0-0 12-15 1-2 0-0 0-0 0-1 1-2 2-4 0-0 16-24 16-24	Re OR 0 1 0 1 0 2 1 1 0 1 7 m	DR 2 3 5 1 2 3 3 1 2 3 3 1 1 2 2 3 1 1 2 2 3 1 1 2 2 3 5 5 1 2 5 5 1 2 5 5 5 1 2 5 5 5 5 5 5 5	nds TOT 2 4 5 2 2 5 4 2 5 4 2 1 3 30 IA I	For PF 2 3 5 4 1 0 0 1 0 16 15 38	JIS FD 1 11 2 0 0 1 2 0 19	15 30 1 7 12 4 3 2 3 0 77 Perio	AS 0 2 9 5 1 2 0 1 0 20 To od by	TO 0 2 2 3 1 2 1 0 0 1 12 echn y Per	ST 0 1 4 1 1 1 0 0 0 0 8 ical riod 2nd	Blo BS 0 0 0 0 0 0 0 0 0 0 0 1 0 1 2 Foul Scol 7 1 8	Cks BA 0 1 0 0 0 0 1 0 0 0 2 s::N	+/- 1 -2 -6 0 -4 -12 -9 -1 -9 -9	2 nd	FG% 3PT% FT% FG% 3PT% FG% 3PT% FT%	13-30 1-14 5-7 15-28 4-15 11-17 28-58 5-29 16-24	43.3% 7.1% 71.4% 53.6% 26.7% 64.7% 48.3% 17.2% 66.7%

NC	CAA					C 01/20/3	24 Ca	Pu rver-H	rdue	at I	ow na ,	lowa (wa								ince: 14
Purdu	ue - 84		Re	cord: 17	7-2 (6-2	:)										Officia	als: Je	ettrey A	ndersor	n, Brian N	IcNutt, Ro	b Kuener
				FG	3P	FT	Re	ebou	inds	Fo	JIS	ΤР	AS	то	ST	Blo	cks	+/-	1	Shootii	ng By P	eriod
NO.	. Name		Min	M-A	M-A	M-A	OR	DR	тот	PF	FD		AS	10	31	BS	BA	+/-	1 st	FG%	19-38	50.04
4	Trey Kaufman	-Renn F	14:16	2-4	0-0	0-0	1	4	5	2	2	4	3	1	0	0	0	4		3PT%	5-12	41.7
15	Zach Edey	C	34:31	10-15	0-0	10-15	8	10	18	3	10	30	2	1	0	4	0	10		FT%	4-6	66.7
2	Fletcher Loyer	G	32:16	5-10	2-6	0-0	0	2	2	1	1	12	1	2	0	0	0	5	2nd	FG%	11-29	37.9
3	Braden Smith	G	39:12	4-12	1-5	0-0	1	5	6	2	0	9	9	4	1	1	1	15		3PT%	4-14	28.6
55	Lance Jones	G	31:49	4-12	4-9	5-6	2	4	6	3	4	17	1	1	1	1	0	12		FT%	11-15	73.3
0	Mason Gillis		23:03	2-4	2-4	0-0	2	3	5	1	2	6	1	1	1	0	0	14	GM	FG%	30-67	44.8
25	Ethan Morton		08:50	1-3	0-1	0-0	0	2	2	0	0	2	0	1	1	0	0	1		3PT%	9-26	34.6
1	Caleb Furst		08:10	1-2	0-0	0-0	1	1	2	0	0	2	1	0	0	0	0	0		FT%	15-21	71.49
23	Camden Heide	B	07:53	1-5	0-1	0-0	4	0	4	3	0	2	1	0	0	0	0	9		Dead	Ball Reb	unds:4
Tear	m					,	0	0	0		-	0		0		· · ·						
Tota	ale			30-67	9-26	15-21	19	31	50	15	19	84	19	11	4	6	1	14				
owa	- 70		Re	cord: 11			P-	hou	nde	Fe	ıle		Te	echn	ical		s::N	_		Shootin		priod
	- 70 Name		Re	COTC: 11 FG M-A	-7 (3-4 3P M-A) FT M-A		bou		Fou		TP	Te AS		ical ST	Blo		_			ng By P	
		F	Min	FG	3P	FT				PF	FD		AS	то		Blo	cks	2NE +/-	1 st	Shootii FG% 3PT%		45.2
NO. 23	. Name		Min	FG M-A	3P M-A	FT M-A	OR	DR	тот			TP			ST	Blo	CKS BA	ONE	1 st	FG%	14-31	45.24 30.04
NO. 23	Name Ben Krikke		Min 36:04	FG M-A 4-9	3P M-A 0-1	FT M-A 2-4	OR 0	DR 2	тот 2	PF 3	FD 3	10	AS 0	TO 2	ST	Blo BS 0	CKS BA 0	+/-	1 st	FG% 3PT%	14-31 3-10	45.2 30.0 50
NO. 23 32	Name Ben Krikke Owen Freema	n F	Min 36:04 20:46 32:32	FG M-A 4-9 3-6	3P M-A 0-1 0-0	FT M-A 2-4 0-0	0R 0	DR 2 2	тот 2 2	РF 3 4	FD 3 0	10 6	AS 0 2	TO 2 0	ST	Blo BS 0	Cks BA 0 2	+/- -6 -2	1 st 2 nd	FG% 3PT% FT%	14-31 3-10 3-6	45.2 30.0 50 46.4
NO. 23 32 4	. Name Ben Krikke Owen Freema Josh Dix	n F G G	Min 36:04 20:46 32:32 36:28	FG M-A 4-9 3-6 3-7	3P M-A 0-1 0-0 1-1	FT M-A 2-4 0-0 2-2	0R 0 0	DR 2 2	тот 2 2 1	PF 3 4 3	FD 3 0	10 6 9	AS 0 2 7	TO 2 0 0	ST 1 1 2	Blo BS 0 0 0	cks BA 0 2 1	+/- -6 -2 6	1 st 2 nd	FG% 3PT% FT% FG%	14-31 3-10 3-6 13-28	45.2 30.0 50 46.4 28.6
NO. 23 32 4 11	Name Ben Krikke Owen Freema Josh Dix Tony Perkins	n F G G ort G	Min 36:04 20:46 32:32 36:28	FG M-A 4-9 3-6 3-7 10-19	3P M-A 0-1 0-0 1-1 0-3	FT M-A 2-4 0-0 2-2 4-6	0R 0 0 0 2	DR 2 1 3	тот 2 2 1 5	PF 3 4 3 2	FD 3 0 1 7	10 6 9 24	AS 0 2 7 4	TO 2 0 0 0	ST 1 1 2 1	Blo BS 0 0 0 1	cks BA 0 2 1 3	+/- -6 -2 6 -4	1 st 2 nd	FG% 3PT% FT% FG% 3PT%	14-31 3-10 3-6 13-28 2-7	45.2 30.0 50 46.4 28.6 80
NO. 23 32 4 11 20	Name Ben Krikke Owen Freema Josh Dix Tony Perkins Payton Sandfo	n F G G ort G an	Min 36:04 20:46 32:32 36:28 37:35	FG M-A 4-9 3-6 3-7 10-19 5-12	3P M-A 0-1 0-0 1-1 0-3 3-10	FT M-A 2-4 0-0 2-2 4-6 3-3	0R 0 0 0 2 1	DR 2 1 3 6	тот 2 1 5 7	PF 3 4 3 2 2	FD 3 0 1 7	10 6 9 24 16	AS 0 2 7 4 0	TO 2 0 0 0 1	ST 1 1 2 1 1	Blo BS 0 0 0 1 0	cks BA 0 2 1 3 0	+/- -6 -2 6 -4 -13	1 st 2 nd GM	FG% 3PT% FT% FG% 3PT% FT%	14-31 3-10 3-6 13-28 2-7 8-10	45.2 30.0 50 46.4 28.6 80 45.8
NO. 23 32 4 11 20 5	Name Ben Krikke Owen Freema Josh Dix Tony Perkins Payton Sandfo Dasonte Bowe	n F G G xrt G an	Min 36:04 20:46 32:32 36:28 37:35 07:28	FG M-A 4-9 3-6 3-7 10-19 5-12 0-0	3P M-A 0-1 0-0 1-1 0-3 3-10 0-0	FT M-A 2-4 0-0 2-2 4-6 3-3 0-0	0R 0 0 2 1 0	DR 2 1 3 6 1	TOT 2 2 1 5 7 1	PF 3 4 3 2 2 0	FD 3 0 1 7 1 0	10 6 9 24 16 0	AS 0 2 7 4 0 0	TO 2 0 0 1 1	ST 1 2 1 1 0	Blo BS 0 0 0 1 0 0 0	cks BA 0 2 1 3 0 0	+/- -6 -2 6 -4 -13 -20	1 st 2 nd GM	FG% 3PT% FT% FG% 3PT% FT% FG%	14-31 3-10 3-6 13-28 2-7 8-10 27-59	45.2 30.0 50 46.4 28.6 80 45.8 29.4
NO. 23 32 4 11 20 5 13	Name Ben Krikke Owen Freema Josh Dix Tony Perkins Payton Sandfo Dasonte Bowe Ladji Dembele	n F G G xrt G an	Min 36:04 20:46 32:32 36:28 37:35 07:28 14:35	FG M-A 4-9 3-6 3-7 10-19 5-12 0-0 1-4	3P M-A 0-1 0-0 1-1 0-3 3-10 0-0 0-1	FT M-A 2-4 0-0 2-2 4-6 3-3 0-0 0-1	0R 0 0 2 1 0 1	DR 2 1 3 6 1 4	TOT 2 2 1 5 7 1 5	PF 3 4 3 2 2 0 3	FD 3 0 1 7 1 0 2	10 6 9 24 16 0 2	AS 0 2 7 4 0 0 0	TO 2 0 0 1 1 3	ST 1 1 2 1 1 0 0	Blo BS 0 0 0 1 0 0 0 0 0	cks BA 0 2 1 3 0 0 0	+/- -6 -2 6 -4 -13 -20 -20	1 st 2 nd GM	FG% 3PT% FT% 3PT% FT% FG% 3PT% FT%	14-31 3-10 3-6 13-28 2-7 8-10 27-59 5-17	45.2° 30.0° 50° 46.4° 28.6° 80° 45.8° 29.4° 68.8°
NO. 23 32 4 11 20 5 13 2 0	Name Ben Krikke Owen Freema Josh Dix Tony Perkins Payton Sandfo Dasonte Bowe Ladji Dembele Brock Harding	n F G Ort G an	Min 36:04 20:46 32:32 36:28 37:35 07:28 14:35 04:16	FG M-A 4-9 3-6 3-7 10-19 5-12 0-0 1-4 0-1	3P M-A 0-1 0-0 1-1 0-3 3-10 0-0 0-1 0-0	FT M-A 2-4 0-0 2-2 4-6 3-3 0-0 0-1 0-0	0R 0 0 2 1 0 1 0	DR 2 2 1 3 6 1 4 0	TOT 2 2 1 5 7 1 5 0	PF 3 4 3 2 2 0 3 0	FD 3 0 1 7 1 0 2 1	10 6 9 24 16 0 2 0	AS 0 2 7 4 0 0 0 1	TO 2 0 0 1 1 3 0	ST 1 1 2 1 1 0 0 0	Blo BS 0 0 0 1 0 0 0 0 0 0	cks BA 0 2 1 3 0 0 0 0 0	+/- -6 -2 6 -4 -13 -20 -20 -8	1 st 2 nd GM	FG% 3PT% FT% 3PT% FT% FG% 3PT% FT%	14-31 3-10 3-6 13-28 2-7 8-10 27-59 5-17 11-16	45.2° 30.0° 50° 46.4° 28.6° 80° 45.8° 29.4° 68.8°
NO. 23 32 4 11 20 5 13 2 0	Name Ben Krikke Owen Freema Josh Dix Tony Perkins Payton Sandfo Dasonte Bowe Ladji Dembele Brock Harding Even Brauns Pryce Sandfor	n F G Ort G an	Min 36:04 20:46 32:32 36:28 37:35 07:28 14:35 04:16 08:31	FG M-A 4-9 3-6 3-7 10-19 5-12 0-0 1-4 0-1 0-0	3P M-A 0-1 0-0 1-1 0-3 3-10 0-0 0-1 0-0 0-1 0-0 0-0	FT M-A 2-4 0-0 2-2 4-6 3-3 0-0 0-1 0-0 0-0 0-0	0R 0 0 2 1 0 1 0 0 0	DR 2 1 3 6 1 4 0 0	TOT 2 2 1 5 7 1 5 0 0	PF 3 4 3 2 2 0 3 0 2	FD 3 0 1 7 1 0 2 1 0	10 6 9 24 16 0 2 0 0	AS 0 2 7 4 0 0 1 1	TO 2 0 0 1 1 3 0 0	ST 1 2 1 1 0 0 0 0 0	Blo BS 0 0 0 1 0 0 0 0 0 0 0 0	cks BA 0 2 1 3 0 0 0 0 0 0 0	+/- -6 -2 6 -4 -13 -20 -20 -8 0	1 st 2 nd GM	FG% 3PT% FT% 3PT% FT% FG% 3PT% FT%	14-31 3-10 3-6 13-28 2-7 8-10 27-59 5-17 11-16	45.2° 30.0° 50° 46.4° 28.6° 80° 45.8° 29.4° 68.8°
NO. 23 32 4 11 20 5 13 2 0 24	Name Ben Krikke Owen Freema Josh Dix Tony Perkins Payton Sandfto Dasonte Bowe Ladji Dembele Brock Harding Even Brauns Pryce Sandfor m	n F G Ort G an	Min 36:04 20:46 32:32 36:28 37:35 07:28 14:35 04:16 08:31	FG M-A 4-9 3-6 3-7 10-19 5-12 0-0 1-4 0-1 0-0 1-1	3P M-A 0-1 0-0 1-1 0-3 3-10 0-0 0-1 0-0 0-1 0-0 0-0	FT M-A 2-4 0-0 2-2 4-6 3-3 0-0 0-1 0-0 0-0 0-0	OR 0 0 2 1 0 1 0 0 0 0 0	DR 2 1 3 6 1 4 0 0	TOT 2 2 1 5 7 1 5 0 0 0 0	PF 3 4 3 2 2 0 3 0 2	FD 3 0 1 7 1 0 2 1 0 0 0	10 6 9 24 16 0 2 0 0 3	AS 0 2 7 4 0 0 1 1	TO 2 0 0 1 1 3 0 0 0	ST 1 1 2 1 1 0 0 0 0 0	Blo BS 0 0 0 1 0 0 0 0 0 0 0 0	cks BA 0 2 1 3 0 0 0 0 0 0 0	+/- -6 -2 6 -4 -13 -20 -20 -8 0	1 st 2 nd GM	FG% 3PT% FT% 3PT% FT% FG% 3PT% FT%	14-31 3-10 3-6 13-28 2-7 8-10 27-59 5-17 11-16	45.2° 30.0° 50° 46.4° 28.6° 80° 45.8° 29.4° 68.8°
NO. 23 32 4 11 20 5 13 2 0 24 Tear	Name Ben Krikke Owen Freema Josh Dix Tony Perkins Payton Sandfto Dasonte Bowe Ladji Dembele Brock Harding Even Brauns Pryce Sandfor m	n F G Ort G an	Min 36:04 20:46 32:32 36:28 37:35 07:28 14:35 04:16 08:31	FG M-A 4-9 3-6 3-7 10-19 5-12 0-0 1-4 0-1 0-0 1-1	3P M-A 0-1 0-0 1-1 0-3 3-10 0-0 0-1 0-0 0-1 0-0 1-1	FT M-A 2-4 0-0 2-2 4-6 3-3 0-0 0-1 0-0 0-0 0-0 0-0	0R 0 0 2 1 0 1 0 0 0 0 0 0	DR 2 1 3 6 1 4 0 0 0 0	TOT 2 2 1 5 7 1 5 0 0 0 0 0 1	PF 3 4 3 2 2 0 3 0 2 0 0	FD 3 0 1 7 1 0 2 1 0 0 0	10 6 9 24 16 0 2 0 0 3 0	AS 0 2 7 4 0 0 0 1 1 1 0	TO 2 0 0 1 1 3 0 0 0 0 0 0 7	ST 1 1 1 1 0 0 0 0 0 0 0 0	Blo BS 0 0 0 1 0 0 0 0 0 0 0 0 0 1	cks BA 0 2 1 3 0 0 0 0 0 0 0 0 0 0 0 0 0 0 0 0	+/- -6 -2 6 -4 -13 -20 -20 -20 -3 -14	1 st 2 nd GM	FG% 3PT% FT% 3PT% FT% FG% 3PT% FT%	14-31 3-10 3-6 13-28 2-7 8-10 27-59 5-17 11-16	45.2° 30.0° 50° 46.4° 28.6° 80° 45.8° 29.4° 68.8°
NO. 23 32 4 11 20 5 13 2 0 24 Tear	Name Ben Krikke Owen Freema Josh Dix Tony Perkins Payton Sandfto Dasonte Bowe Ladji Dembele Brock Harding Even Brauns Pryce Sandfor m	n F G Ort G an	Min 36:04 20:46 32:32 36:28 37:35 07:28 14:35 04:16 08:31	FG M-A 4-9 3-6 3-7 10-19 5-12 0-0 1-4 0-1 0-0 1-1 27-59	3P M-A 0-1 0-0 1-1 0-3 3-10 0-0 0-1 0-0 0-1 1-1 5-17	FT MA 2-4 0-0 2-2 4-6 3-3 0-0 0-1 0-0 0-0 0-0 11-16	0R 0 0 2 1 0 1 0 0 0 0 0 4	DR 2 2 1 3 6 1 4 0 0 0 1 20	TOT 2 2 1 5 7 1 5 0 0 0 0 1 24	PF 3 4 3 2 2 2 0 3 0 2 0 2 0 19	FD 3 0 1 7 1 0 2 1 0 0 15	10 6 9 24 16 0 2 0 0 3 0 70	AS 0 2 7 4 0 0 0 1 1 1 0 15 Te	TO 2 0 0 1 1 3 0 0 0 0 0 7 schn	ST 1 1 1 1 0 0 0 0 0 0 0 0 0 0 0 0 0	Blo BS 0 0 0 1 0 0 0 0 0 0 0 0 0 0 1 Foul	Cks BA 0 2 1 3 0 0 0 0 0 0 0 0 0 0 0 5 ::N0	+/- -6 -2 6 -4 -13 -20 -20 -20 -3 -14	1 st 2 nd GM	FG% 3PT% FT% 3PT% FT% FG% 3PT% FT%	14-31 3-10 3-6 13-28 2-7 8-10 27-59 5-17 11-16	45.2° 30.0° 50° 46.4° 28.6° 80° 45.8° 29.4° 68.8°
NO. 23 32 4 11 20 5 13 2 0 24 Tear Tota	Name Ben Krikke Owen Freema Josh Dix Tony Perkins Payton Sandft Dasonte Bowe Ladi Dembele Brock Harding Even Brauns Pryce Sandfor m als	n F G G an t PUR	Min 36:04 20:46 32:32 36:28 37:35 07:28 14:35 04:16 08:31 01:45	FG M-A 4-9 3-6 3-7 10-19 5-12 0-0 1-4 0-1 0-0 1-1 27-59 VA	3P M-A 0-1 0-3 3-10 0-0 0-1 0-0 0-0 1-1 5-17 Poin	FT м-А 2-4 0-0 2-2 4-6 3-3 0-0 0-1 0-0 0-0 0-0 0-0 11-16 ts from	0R 0 0 2 1 0 1 0 0 0 0 0 4	DR 2 2 1 3 6 1 4 0 0 0 1 20 PL	TOT 2 2 1 5 7 1 5 0 0 0 1 24 JR K	PF 3 4 3 2 2 0 3 0 2 0 0 19	FD 3 0 1 7 1 0 2 1 0 0 15	10 6 9 24 16 0 2 0 0 3 0 70	AS 0 2 7 4 0 0 1 1 0 15 Te	TO 2 0 0 1 1 3 0 0 0 0 0 7 rechn	ST 1 1 1 2 1 1 0 0 0 0 0 0 0 0 0 0 0 0 0	Bloo BS 0 0 0 1 0 0 0 0 0 0 0 0 0 0 1 Foul	Cks BA 0 2 1 3 0 0 0 0 0 0 0 0 0 0 0 0 0 0 0 0 0 0	+/- -6 -2 6 -4 -13 -20 -20 -20 -3 -14	1 st 2 nd GM	FG% 3PT% FT% 3PT% FT% FG% 3PT% FT%	14-31 3-10 3-6 13-28 2-7 8-10 27-59 5-17 11-16	45.2° 30.0° 50° 46.4° 28.6° 80° 45.8° 29.4° 68.8°
NO. 23 32 4 11 20 5 13 2 0 24 Tear Tota Bigg	Name Ben Krikke Owen Freema Josh Dix Tony Perkins Payton Sandfo Dasonte Bowe Ladji Dembele Brock Harding Even Brauns Pryce Sandfor m als	IN F G G G T S T S T S S C S S S S S S S S S S S S	Min 36:04 20:46 32:32 36:28 37:35 07:28 14:35 04:16 08:31 01:45	FG M-A 4-9 3-6 3-7 10-19 5-12 0-0 1-4 0-1 0-0 1-1 27-59 VA 16:54)	3P M-A 0-1 0-0 1-1 0-3 3-10 0-0 0-1 0-0 0-1 1-1 5-17 Poin Turn	FT M-A 2-4 0-0 2-2 4-6 3-3 0-0 0-1 0-0 0-0 0-0 0-0 111-16	0R 0 0 2 1 0 1 0 0 0 0 0 4	DR 2 2 1 3 6 1 4 0 0 0 1 20 PL	TOT 2 2 1 5 7 1 5 0 0 0 0 1 24 JR K	PF 3 4 3 2 2 0 3 0 2 0 19 DWA 11	FD 3 0 1 7 1 0 2 1 0 0 15	10 6 9 24 16 0 2 0 0 3 0 70	AS 0 2 7 4 0 0 1 1 0 15 Te	TO 2 0 0 1 1 3 0 0 0 0 0 7 schn	ST 1 1 1 1 0 0 0 0 0 0 0 0 0 0 0 0 0	Bloo BS 0 0 0 1 0 0 0 0 0 0 0 0 0 0 1 Foul	Cks BA 0 2 1 3 0 0 0 0 0 0 0 0 0 0 0 5 ::N0	+/- -6 -2 6 -4 -13 -20 -20 -20 -3 -14	1 st 2 nd GM	FG% 3PT% FT% 3PT% FT% FG% 3PT% FT%	14-31 3-10 3-6 13-28 2-7 8-10 27-59 5-17 11-16	45.2° 30.0° 50° 46.4° 28.6° 80° 45.8° 29.4° 68.8°
NO. 23 32 4 11 20 5 13 2 0 24 Tear Tota Bigg	Name Ben Krikke Owen Freema Josh Dix Tony Perkins Payton Sandfe Dasonte Bowe Ladj Dembele Brock Harding Even Brauns Pryce Sandfor mals	n F G G ort G an t 19 (2 nd 13:02) 14(1 st 8:42)	Min 36:04 20:46 32:32 36:28 37:35 07:28 14:35 04:16 08:31 01:45 V 4 (1 st 8(2 nd	FG M-A 4-9 3-6 3-7 10-19 5-12 0-0 1-4 0-1 0-0 1-1 27-59 VA 16:54)	3P M-A 0-1 0-0 1-1 0-3 3-10 0-0 0-1 0-0 0-0 1-1 5-17 Poin Turn Pain	FT M-A 2-4 0-0 2-2 4-6 3-3 0-0 0-1 0-0 0-0 0-0 0-0 111-16 ts from tovers t	OR 0 0 2 1 0 0 0 0 0 0 0 4	DR 2 2 1 3 6 1 4 0 0 0 1 20 PL 5 3 3	TOT 2 2 1 5 7 1 5 7 1 5 0 0 0 1 24 JR IC 6	PF 3 4 3 2 2 0 3 0 2 0 19 DWA 11 34	FD 3 0 1 7 1 0 2 1 0 0 15	10 6 9 24 16 0 2 0 0 3 0 70	AS 0 2 7 4 0 0 1 1 0 15 Te od by	TO 2 0 0 1 1 3 0 0 0 0 0 7 rechn	ST 1 1 1 2 1 1 0 0 0 0 0 0 0 0 0 0 0 0 0	Bloo BS 0 0 0 1 0 0 0 0 0 0 0 0 0 0 0 0 0 0 0	Cks BA 0 2 1 3 0 0 0 0 0 0 0 0 0 0 0 0 0 0 0 0 0 0	+/- -6 -2 6 -4 -13 -20 -20 -20 -3 -14	1 st 2 nd GM	FG% 3PT% FT% 3PT% FT% FG% 3PT% FT%	14-31 3-10 3-6 13-28 2-7 8-10 27-59 5-17 11-16	45.2° 30.0° 50° 46.4° 28.6° 80° 45.8° 29.4° 68.8°
NO. 23 32 4 11 20 5 13 2 0 24 Tear Tota Bigg Best	Name Ben Krikke Owen Freema Josh Dix Tony Perkins Payton Sandfo Dasonte Bowe Ladji Dembele Brock Harding Even Brauns Pryce Sandfor m als	IN F G G G T S T S T S S C S S S S S S S S S S S S	Min 36:04 20:46 32:32 36:08 37:35 07:28 14:35 04:16 08:31 01:45 4 (1st - 8(2nd -	FG M-A 4-9 3-6 3-7 10-19 5-12 0-0 1-4 0-1 0-0 1-1 27-59 VA 16:54)	3P M-A 0-1 0-0 1-1 0-3 3-10 0-0 0-1 0-0 0-0 1-1 5-17 Poin Turn Pain Secc	FT M-A 2-4 0-0 2-2 4-6 3-3 0-0 0-1 0-0 0-0 0-0 0-0 111-16	0R 0 0 2 1 0 1 0 0 0 0 0 4	DR 2 2 1 3 6 1 4 0 0 0 1 20 PL 5 3	TOT 2 2 1 5 7 1 5 0 0 0 1 24 JR IC 9 6 8	PF 3 4 3 2 2 0 3 0 2 0 19 DWA 11	FD 3 0 1 7 1 0 2 1 0 0 15	10 6 9 24 16 0 2 0 0 3 0 70 70	AS 0 2 7 4 0 0 1 1 0 15 Te od by R	TO 2 0 0 1 1 3 0 0 0 0 7 echn 1 st	ST 1 1 2 1 1 0 0 0 0 0 0 0 0 0 0 0 0 0	Bloo BS 0 0 0 1 0 0 0 0 0 0 0 0 0 0 0 0 0 0 0	cks BA 0 2 1 3 0 0 0 0 0 0 0 0 0 0 0 0 0 0 0 0 0 0 0 0 0 0 0 0 0 0 0 0 0 0 0 0	+/- -6 -2 6 -4 -13 -20 -20 -20 -3 -14	1 st 2 nd GM	FG% 3PT% FT% 3PT% FT% FG% 3PT% FT%	14-31 3-10 3-6 13-28 2-7 8-10 27-59 5-17 11-16	45.29 30.09 509 46.49 28.69 809 45.89 29.49 68.89

#2 PURDUE 84, IOWA 70

Jan. 24, 2024 | Iowa City, Iowa | Carver-Hawkeye Arena

18

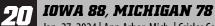


MARYLAND 69, IOWA 67

Jan. 24, 2024 | Iowa City, Iowa | Carver-Hawkeye Arena

NC	ZAA.				C 01/24/2	24 Ca	Mar rver-H	ketbali ylan ı lawkey 24 Mer	d at	lov na ,	va Iowa (wa							Game Du Attend	ne: 6:00 PM ration: 2:02 ance: 8,532
Manu	and - 69	Po	cord: 12	0.0 /4.6													Offic	ials: Paul	Szelc,	Earl Walto	n, Kevin Bri
wai yi	and - 09	ne	FG	3P	FT	Be	bou	nds	Fo	uls					Blo	cks		Sh	ootii	ng By Pe	riod
NO.	Name	Min	M-A	M-A	M-A	OR	DR	тот	PF		TP	AS	то	ST	BS	BA	+/-	1 st FG		11-27	40.7%
10	Julian Reese F	37:45	6-9	0-0	5-8	5	4	9	3	8	17	1	2	1	5	0	3	3P	т%	4-7	57.1%
22	Jordan Geronimo F	15:32	2-3	0-0	0-0	1	2	3	4	1	4	0	3	1	3	0	-3	FT	%	2-2	100%
24	Donta Scott F	33:03	5-11	2-5	2-2	0	2	2	3	1	14	2	2	1	0	1	9	2nd FG	1%	13-24	54.2%
1	Jahmir Young G	37:31	7-15	3-4	5-6	1	6	7	2	6	22	4	3	1	0	0	6	3P	Т%	3-8	37.5%
5	DeShawn Harris-Smith G	25:41	2-4	0-0	2-2	0	2	2	4	1	6	0	0	0	0	0	0	FT	%	12-18	66.7%
12	Jamie Kaiser, Jr.	19:29	0-4	0-3	0-2	1	3	4	1	1	0	0	0	2	0	1	5	GMEC	1%	24-51	47 1%
2	Jahari Long	24:47	2-4	2-2	0-0	0	0	0	1	0	6	3	3	0	0	1	-5	3P	Т%	7-15	46.7%
11	Noah Batchelor	03:57	0-1	0-1	0-0	0	0	0	0	0	0	0	0	0	0	0	-4	FT	%	14-20	70.0%
35	Caelum Swanton-Rodger	02:15	0-0	0-0	0-0	0	0	0	1	0	0	0	0	0	0	0	-1)ead	Ball Rebo	unds: 2. 0
Tear						0	2	2			0		1		-						
Tota	ls		24-51	7-15	14-20	8	21	29	19	18	69	10	14	6	8	3	2				
owa	- 67	Re	cord: 11 FG	-8 (3-5 3P	FT		bou		5-	uls					DI	ocks		Ch		ng By Pe	al a d
NO	Name		FG	36	E I	ne		nus					то	ST		CKS					
		Min	M-A	M-A	M-A	OR	DR	тот			TP	AS			BS	RΔ	+/-	1St EC	94	15,30	
23		Min 34.12						тот		FD		-	2	0				1 st FC		15-30	50.0%
23	Ben Krikke F	34:12	3-11	0-1	3-4	2	2	4	PF 1	FD 2	9	1	2	0	0	3	-6		т%	15-30 0-7 4-6	50.0% 0.0% 66.7%
23 32 4	Ben Krikke F Owen Freeman F	34:12 27:55		0-1					PF 1 5	FD	9 14	1	2 2 1	0			-6 6	3P FT	т% %	0-7 4-6	0.0% 66.7%
32 4	Ben Krikke F Owen Freeman F Josh Dix G	34:12 27:55 29:17	3-11 6-11	0-1	3-4 2-3	2 5 0	2	4 9	PF 1 5 2	FD 2 5 1	9 14 8	1 1 2	2 1	0	0 1 0	3	-6 6 -8	3P FT 2 nd FG	Т% % 1%	0-7 4-6 9-27	0.0% 66.7% 33.3%
32	Ben Krikke F Owen Freeman F	34:12 27:55 29:17 32:18	3-11 6-11 3-6	0-1 0-0 2-4	3-4 2-3 0-0	2 5	2 4 1	4 9 1	PF 1 5	FD 2 5	9 14	1	2	0	0	3 4 0	-6 6	3P FT 2 nd FG	T% % 1% T%	0-7 4-6	0.0% 66.7% 33.3% 42.9%
32 4 11	Ben Krikke F Owen Freeman F Josh Dix G Tony Perkins G	34:12 27:55 29:17 32:18	3-11 6-11 3-6 4-9	0-1 0-0 2-4 1-2	3-4 2-3 0-0 11-11	2 5 0 2	2 4 1	4 9 1 3	PF 1 5 2 2	FD 2 5 1 6	9 14 8 20	1 1 2 2	2 1 2	0 0 3	0 1 0 0	3 4 0 1	-6 6 -8 -7	3P FT 2 nd FG 3P FT	T% % 3% T% %	0-7 4-6 9-27 3-7 12-12	0.0% 66.7% 33.3% 42.9% 100%
32 4 11 20	Ben Krikke F Owen Freeman F Josh Dix G Tony Perkins G Payton Sandfort G	34:12 27:55 29:17 32:18 29:37	3-11 6-11 3-6 4-9 3-9	0-1 0-0 2-4 1-2 0-4	3-4 2-3 0-0 11-11 0-0	2 5 0 2 0	2 4 1 1 7	4 9 1 3 7	PF 1 5 2 2 2 2	FD 2 5 1 6 0	9 14 8 20 6	1 1 2 2 1	2 1 2 2	0 0 3 1	0 1 0 0 2	3 4 0 1	-6 6 -8 -7 -1	3P FT 2 nd FG 3P FT GM FG	T% % 3% T% %	0-7 4-6 9-27 3-7	0.0% 66.7% 33.3% 42.9%
32 4 11 20 0	Ben Krikke F Owen Freeman F Josh Dix G Tony Perkins G Payton Sandfort G Even Brauns	34:12 27:55 29:17 32:18 29:37 07:16	3-11 6-11 3-6 4-9 3-9 2-2	0-1 0-0 2-4 1-2 0-4 0-0	3-4 2-3 0-0 11-11 0-0 0-0	2 5 0 2 0	2 4 1 1 7 2	4 9 1 3 7 3	PF 1 5 2 2 1 1 1	FD 2 5 1 6 0 1	9 14 8 20 6 4	1 1 2 2 1 0	2 1 2 2 0	0 0 3 1	0 1 0 2 0	3 4 0 1 0 0	-6 6 -8 -7 -1	3P FT 2 nd FG 3P FT GM FG	T% % i% T% i% T%	0-7 4-6 9-27 3-7 12-12 24-57	0.0% 66.7% 33.3% 42.9% 100% 42.1%
32 4 11 20 0 22	Ben Krikke F Owen Freeman F Josh Dix G Tony Perkins G Payton Sandfort G Even Brauns Patrick McCaffery	34:12 27:55 29:17 32:18 29:37 07:16 09:31	3-11 6-11 3-6 4-9 3-9 2-2 2-4	0-1 0-0 2-4 1-2 0-4 0-0 0-1	3-4 2-3 0-0 11-11 0-0 0-0 0-0	2 5 0 2 0 1 0	2 4 1 7 2 2	4 9 1 3 7 3 2	PF 1 5 2 2 2 1 1 1	FD 2 5 1 6 0 1 0 1 0 0	9 14 8 20 6 4 4	1 1 2 1 0 0	2 1 2 0 2	0 0 3 1 0 0	0 1 0 2 0 0	3 4 0 1 0 0 0	-6 6 -8 -7 -1 1 0	3P FT 2 nd FG 3P FT GM FG 3P FT	T% % i% T% i% T% %	0-7 4-6 9-27 3-7 12-12 24-57 3-14	0.0% 66.7% 33.3% 42.9% 100% 42.1% 21.4% 88.9%
32 4 11 20 0 22 5	Ben Krikke F Owen Freeman F Josh Dix G Tony Perkins G Payton Sandfort G Even Brauns Patrick McCaffery Dasonte Bowen	34:12 27:55 29:17 32:18 29:37 07:16 09:31 09:45	3-11 6-11 3-6 4-9 3-9 2-2 2-4 0-0	0-1 0-0 2-4 1-2 0-4 0-0 0-1 0-0	3-4 2-3 0-0 11-11 0-0 0-0 0-0 0-0	2 5 0 2 0 1 0 0	2 4 1 7 2 2 2 1	4 9 1 3 7 3 2 1	PF 1 5 2 2 2 1 1 2	FD 2 5 1 6 0 1 0 1	9 14 8 20 6 4 4 0	1 1 2 1 0 0 2	2 1 2 0 2 1	0 0 3 1 0 0 0	0 1 0 2 0 0 0 0	3 4 0 1 0 0 0 0 0	-6 6 -8 -7 -1 1 0 4	3P FT 2 nd FG 3P FT GM FG 3P FT	T% % i% T% i% T% %	0-7 4-6 9-27 3-7 12-12 24-57 3-14 16-18	0.0% 66.7% 33.3% 42.9% 100% 42.1% 21.4% 88.9%
32 4 11 20 0 22 5 2	Ben Krikke F Owen Freeman F Josh Dix G Tony Perkins G Payton Sandfort G Even Brauns Patrick McCaffery Dasonte Bowen Brock Harding Prock Harding Proce Sandfort	34:12 27:55 29:17 32:18 29:37 07:16 09:31 09:45 15:03	3-11 6-11 3-6 4-9 3-9 2-2 2-4 0-0 1-5	0-1 0-0 2-4 1-2 0-4 0-0 0-1 0-0 0-2	3-4 2-3 0-0 11-11 0-0 0-0 0-0 0-0 0-0 0-0	2 5 0 2 0 1 0 0 0 0	2 4 1 7 2 2 1 0	4 9 1 3 7 3 2 1 0	PF 1 5 2 2 2 1 1 2 2 2 1 1 2 2 2 1 1 2 2 2 2	FD 2 5 1 6 0 1 0 1 1 1	9 14 8 20 6 4 4 0 2	1 1 2 1 0 0 2 2	2 1 2 0 2 1	0 0 3 1 0 0 0 1	0 1 0 2 0 0 0 0 0 0	3 4 0 1 0 0 0 0 0 0	-6 6 -8 -7 -1 1 0 4	3P FT 2 nd FG 3P FT GM FG 3P FT	T% % i% T% i% T% %	0-7 4-6 9-27 3-7 12-12 24-57 3-14 16-18	0.0% 66.7% 33.3% 42.9% 100% 42.1% 21.4% 88.9%
32 4 11 20 0 22 5 2 24	Ben Krikke F Owen Freeman F Josh Dix G Tony Perkins G Payton Sandfort G Even Brauns Patrick McCaffery Dasonte Bowen Brock Harding Pryce Sandfort n	34:12 27:55 29:17 32:18 29:37 07:16 09:31 09:45 15:03	3-11 6-11 3-6 4-9 3-9 2-2 2-4 0-0 1-5	0-1 0-0 2-4 1-2 0-4 0-0 0-1 0-0 0-2	3-4 2-3 0-0 11-11 0-0 0-0 0-0 0-0 0-0 0-0	2 5 0 2 0 1 0 0 0 0 0 0	2 4 1 7 2 2 1 0 0	4 9 1 3 7 3 2 1 0 0	PF 1 5 2 2 2 1 1 2 0	FD 2 5 1 6 0 1 0 1 1 1	9 14 8 20 6 4 4 0 2 0	1 1 2 1 0 0 2 2	2 1 2 0 2 1 1 0	0 0 3 1 0 0 0 1	0 1 0 2 0 0 0 0 0 0	3 4 0 1 0 0 0 0 0 0	-6 6 -8 -7 -1 1 0 4	3P FT 2 nd FG 3P FT GM FG 3P FT	T% % i% T% i% T% %	0-7 4-6 9-27 3-7 12-12 24-57 3-14 16-18	0.0% 66.7% 33.3% 42.9% 100% 42.1% 21.4% 88.9%
32 4 11 20 0 22 5 2 24 Tear	Ben Krikke F Owen Freeman F Josh Dix G Tony Perkins G Payton Sandfort G Even Brauns Patrick McCaffery Dasonte Bowen Brock Harding Pryce Sandfort n	34:12 27:55 29:17 32:18 29:37 07:16 09:31 09:45 15:03	3-11 6-11 3-6 4-9 3-9 2-2 2-4 0-0 1-5 0-0	0-1 0-0 2-4 1-2 0-4 0-0 0-1 0-0 0-2 0-0	3-4 2-3 0-0 11-11 0-0 0-0 0-0 0-0 0-0 0-0 0-0 0	2 5 0 2 0 1 0 0 0 0 3	2 4 1 7 2 2 1 0 0 3	4 9 1 3 7 3 2 1 0 0 6	PF 1 5 2 2 2 1 1 2 0	FD 2 5 1 6 0 1 0 1 1 2	9 14 8 20 6 4 4 0 2 0 0	1 1 2 1 0 2 2 0 1 1	2 2 2 0 2 1 1 0 1 14	0 0 3 1 0 0 0 1 0 5	0 1 0 2 0 0 0 0 0 0 0 0 3	3 4 0 1 0 0 0 0 0 0 0	-6 6 -8 -7 -1 1 0 4 1 0 -2	3P FT 2 nd FG 3P FT GM FG 3P FT	T% % i% T% i% T% %	0-7 4-6 9-27 3-7 12-12 24-57 3-14 16-18	0.0% 66.7% 33.3% 42.9% 100% 42.1% 21.4% 88.9%
32 4 11 20 0 22 5 2 24 Tear	Ben Kirkke F Oven Freeman DF Josh Dix G Tony Perkins G Payton Sandort G Even Brauns Partick McCaffery Dasonte Bowen Brock Harding Pryce Sandlort n Is	34:12 27:55 29:17 32:18 29:37 07:16 09:31 09:45 15:03 05:07	3-11 6-11 3-6 4-9 3-9 2-2 2-4 0-0 1-5 0-0 24-57	0-1 0-0 2-4 1-2 0-4 0-0 0-1 0-0 0-2 0-0 3-14	3-4 2-3 0-0 11-11 0-0 0-0 0-0 0-0 0-0 0-0 0-0 16-18	2 5 0 2 0 1 0 0 0 0 0 3 13	2 4 1 7 2 2 2 1 0 0 3 23	4 9 1 3 7 3 2 1 0 0 6 36	PF 1 5 2 2 2 1 1 2 2 1 1 2 2 0 1 8	FD 2 5 1 6 0 1 0 1 1 2	9 14 8 20 6 4 4 0 2 0 0	1 1 2 1 0 2 2 0 1 1	2 2 2 0 2 1 1 0 1 14	0 0 3 1 0 0 0 1 0 5	0 1 0 2 0 0 0 0 0 0 0 0 3	3 4 0 1 0 0 0 0 0 0 0 8	-6 6 -8 -7 -1 1 0 4 1 0 -2	3P FT 2 nd FG 3P FT GM FG 3P FT	T% % i% T% i% T% %	0-7 4-6 9-27 3-7 12-12 24-57 3-14 16-18	0.0% 66.7% 33.3% 42.9% 100% 42.1% 21.4% 88.9%
32 4 11 20 0 22 5 2 24 Tear Tota	Ben Krikke F Owen Freeman F Josh Dix G Tony Perkins G Payton Sandfort G Even Brauns Patrick McCaffery Dasonte Bowen Brock Harding Pryce Sandfort n	34:12 27:55 29:17 32:18 29:37 07:16 09:31 09:45 15:03 05:07	3-11 6-11 3-6 4-9 3-9 2-2 2-4 0-0 1-5 0-0 24-57	0-1 0-0 2-4 1-2 0-4 0-0 0-1 0-0 0-2 0-0	3-4 2-3 0-0 11-11 0-0 0-0 0-0 0-0 0-0 0-0 0-0 16-18	2 5 0 2 0 1 0 0 0 0 0 3 13	2 4 1 7 2 2 1 0 0 3 23	4 9 1 3 7 3 2 1 0 0 6	PF 1 5 2 2 2 1 1 2 2 1 1 2 2 0 1 8	FD 2 5 1 6 0 1 1 0 1 1 2 19	9 14 8 20 6 4 4 0 2 0 0 6 7 67	1 1 2 1 0 2 2 0 1 1	2 1 2 2 0 2 1 1 1 0 1 14 echn	0 0 3 1 0 0 0 1 0 0 1 0 5 ical	0 1 0 0 2 0 0 0 0 0 0 0 0 0 0 0 0 5 Foul	3 4 0 1 0 0 0 0 0 0 0 0 8 8	-6 6 -8 -7 -1 1 0 4 1 0 4 -2	3P FT 2 nd FG 3P FT GM FG 3P FT	T% % i% T% i% T% %	0-7 4-6 9-27 3-7 12-12 24-57 3-14 16-18	0.0% 66.7% 33.3% 42.9% 100% 42.1% 21.4% 88.9%

		10114	Points from	MARY			-		
Biggest lead	0 (451 40-04)	10 (1 st 6:20)			IOWA	Period b	у Реі	rioa S	coring
33		. ()	Turnovers	10	11		1st	2nd	TOT
Best Scoring Run	7(2nd 1:24)	8(1st 15:00)	Paint	34	40				
Lead Changes	;	В	Second Chance	10	15	MARY	28	41	69
Times Tied		5	Fast Breaks	7	6	IOWA	34	33	67
Time with Lead	03:02	33:36	Bench	6	10	IOWA	34	33	07



Jan. 27, 2024 | Ann Arbor, Mich. | Crisler Center

NC	ад					0	01/2	lowa 7/24 C	ketball a at I Crisler (24 Mer	Micl Cente	niga r, An	an n Arbs						Offic	ials: Brian Dors	Game Du Attenda	me: 5:00 P iration: 2:1 ince: 11,7!
owa	- 88		Re	cord: 1			_														
				FG	3P	FT		bou			uls	ΤР	AS	то	ST		ocks	+/-		ng By P	
	Name		Min	M-A	M-A	M-A		DR		PF			-	-	-	BS	BA		1 st FG%	16-31	51.6%
23	Ben Krikke	F		2-8	0-1	3-3	1	3	4	4	3	7	2	2	0	0	0	8	3PT%	2-7	28.6%
32				5-9	0-0	5-5	3	6	9	3	3	15	1	3	0	3	3	13	FT%	8-8	100%
4	Josh Dix	G	25:38	2-5	0-1	3-3	1	3	4	2	3	7	0	2	0	2	1	16	2 nd FG%	15-27	55.6%
11	Tony Perkins	G	-	9-12	2-4	4-4	0	1	1	2	2	24	5	2	3	0	0	11	3PT%	6-9	66.79
20	Payton Sandfo			10-14		0-0	1	5	6	2	0	26	3	0	0	0	0	11	FT%	10-10	1009
22	Patrick McCat		20:39	1-5	0-1	2-2	0	1	1	2	1	4	1	1	1	0	1	0	GM FG%	31-58	53.49
13	Ladji Dembele		10:52	1-2	0-1	0-0	1	0	1	3	0	2	0	0	0	1	0	-7	3PT%	8-16	50.0%
5	Dasonte Bowe		05:42	1-2	0-0	1-1	0	0	0	0	2	3	0	0	0	0	0	-8	FT%	18-18	100.09
2	Brock Harding)	05:38	0-1	0-0	0-0	0	1	1	0	0	0	2	0	1	0	0	5	Dead	Ball Reb	ounds: 1,
0	Even Brauns		00:19	0-0	0-0	0-0	0	0	0	0	0	0	0	0	0	0	0	1			
Tear	n						0	2	2			0		1							
Tota	ls			31-58	8-16	18-18	7	22	29	18	14	88	14	11	5	6	5	10			
aicin	gan - 78			cord: 7 FG	3P	FT	Be	boui	nds	Fo	ıls					Blo	cks		Shooti	na By Pe	riod
NO.	Name		Min	M-A	M-A	M-A	OR	DR	тот	PF	FD	TP	AS	то	ST	BS	BA	+/-	1 st FG%	18-31	58.19
5	Terrance Willia	ams II F	36:31	6-16	2-8	2-2	1	2	3	1	2	16	2	0	0	0	0	-11	3PT%	4-12	33.39
13	Olivier Nkamh	noua F	37:40	5-12	0-3	3-6	3	3	6	1	6	13	3	3	0	5	1	-9	FT%	4-6	66.7%
32	Tarris Reed J	r. F	28:14	3-5	0-0	1-2	3	4	7	3	2	7	1	3	0	0	2	-11	2nd FG%	9-32	28.19
0	Dug McDaniel	I G	37:39	4-13	1-5	4-4	1	5	•				-								
4	Nimari Burnet							э.	6	0	4	13	5	1	2	0	1	-8	3PT%	5-14	35.7%
3		t G	33:46	4-10	3-6	2-2	3	5	4	0 4	4	13 13	5	1	2	0	1	-8 -5	3PT% FT%	5-14 11-14	
	Jaelin Llewelly		33:46 05:06	4-10 0-0	3-6 0-0	2-2 0-0			-												78.69
42					~ ~		3	1	4	4	1	13	5	2	1	0	2	-5	FT%	11-14	78.69
	Jaelin Llewelly		05:06	0-0	0-0	0-0	3 0	1 0	4 0	4	1 0	13 0	5 0	2 0	1 0	0	2 0	-5 -5	FT% GM FG%	11-14 27-63	78.69 42.99 34.69
42	Jaelin Llewelly Will Tschetter		05:06 10:36	0-0 3-3	0-0 1-1	0-0 0-0	3 0 1	1 0 0	4 0 1	4 1 2	1 0 1	13 0 7	5 0 1	2 0 0	1 0 0	0 0 0	2 0 0	-5 -5 0	FT% GM FG% 3PT% FT%	11-14 27-63 9-26	78.69 42.99 34.69 75.09
42 2	Jaelin Llewelly Will Tschetter Tray Jackson Jace Howard		05:06 10:36 03:30	0-0 3-3 1-1	0-0 1-1 1-1	0-0 0-0 2-2	3 0 1	1 0 0	4 0 1 0	4 1 2 0	1 0 1 1	13 0 7 5	5 0 1 0	2 0 0	1 0 0	0 0 0 0	2 0 0	-5 -5 0	FT% GM FG% 3PT% FT%	11-14 27-63 9-26 15-20	78.69 42.99 34.69 75.09
42 2 25	Jaelin Llewelly Will Tschetter Tray Jackson Jace Howard m		05:06 10:36 03:30	0-0 3-3 1-1	0-0 1-1 1-1 1-2	0-0 0-0 2-2	3 0 1 0 0	1 0 0 0	4 0 1 0 1	4 1 2 0	1 0 1 1	13 0 7 5 4	5 0 1 0	2 0 0 0	1 0 0	0 0 0 0	2 0 0	-5 -5 0	FT% GM FG% 3PT% FT%	11-14 27-63 9-26 15-20	78.69 42.99 34.69 75.09
42 2 25 Tear	Jaelin Llewelly Will Tschetter Tray Jackson Jace Howard m		05:06 10:36 03:30	0-0 3-3 1-1 1-3	0-0 1-1 1-1 1-2	0-0 0-0 2-2 1-2	3 0 1 0 0	1 0 0 0 1 3	4 0 1 0 1 4	4 1 2 0 2	1 0 1 1	13 0 7 5 4 0	5 0 1 0 1 1 18	2 0 0 0 0 0 9	1 0 0 1 4	0 0 0 0 0 5	2 0 0 0 0	-5 -5 0 -1 -10	FT% GM FG% 3PT% FT%	11-14 27-63 9-26 15-20	78.69 42.99 34.69 75.09
42 2 25 Tear	Jaelin Llewelly Will Tschetter Tray Jackson Jace Howard m		05:06 10:36 03:30	0-0 3-3 1-1 1-3 27-63	0-0 1-1 1-1 1-2 9-26	0-0 0-0 2-2 1-2 15-20	3 0 1 0 1 13	1 0 0 1 3 19	4 0 1 0 1 4 32	4 1 2 0 2	1 0 1 1 1 18	13 0 7 5 4 0 78	5 0 1 0 1 1 18 Te	2 0 0 0 0 9	1 0 0 1 4 ical	0 0 0 0 5 Foul	2 0 0 0 0 0 0 8	-5 -5 0 -1 -10	FT% GM FG% 3PT% FT%	11-14 27-63 9-26 15-20	35.7% 78.6% 42.9% 34.6% 75.0%
42 2 25 Tear Tota	Jaelin Llewelly Will Tschetter Tray Jackson Jace Howard n Is	IOWA	05:06 10:36 03:30 06:58	0-0 3-3 1-1 1-3 27-63	0-0 1-1 1-1 1-2 9-26	0-0 0-0 2-2 1-2 15-20	3 0 1 0 1 13	1 0 0 1 3 19	4 0 1 0 1 4 32	4 1 2 0 2 14	1 0 1 1 1 18	13 0 7 5 4 0 78	5 0 1 1 18 18 Te	2 0 0 0 9 9 echn	1 0 1 4 ical	0 0 0 0 5 Foul	2 0 0 0 6 Is::N	-5 -5 0 -1 -10	FT% GM FG% 3PT% FT%	11-14 27-63 9-26 15-20	78.6% 42.9% 34.6% 75.0%
42 2 25 Tear Tota Bigg	Jaelin Llewelly Will Tschetter Tray Jackson Jace Howard n Is	IOWA 13 (2 nd 4:12)	05:06 10:36 03:30 06:58 MIC 9 (1 st)	0-0 3-3 1-1 1-3 27-63	0-0 1-1 1-1 1-2 9-26	0-0 0-0 2-2 1-2 15-20	3 0 1 0 1 1 3	1 0 0 1 3 19	4 0 1 1 4 32	4 1 2 0 2	1 0 1 1 1 18	13 0 7 5 4 0 78	5 0 1 0 1 1 18 Te	2 0 0 0 9 9 echn	1 0 0 1 4 ical	0 0 0 5 Foul	2 0 0 0 6 Is::N	-5 -5 0 -1 -10	FT% GM FG% 3PT% FT%	11-14 27-63 9-26 15-20	78.6% 42.9% 34.6% 75.0%

Biggest lead	is used in the		1 onito ir oni			Period	oy Pe	100 5	coring
Biggest lead	13 (2 nd 4:12)	9 (15:5:32)	Turnovers	15	9	-	1st	2nd	TOT
Best Scoring Run	14(2 nd 16:46)	10(1 st 5:32)	Paint	34	26				
Lead Changes	11		Second Chance	10	10	IOWA	42	46	88
Times Tied	5		Fast Breaks	9	4	місн	44	34	78
Time with Lead	25:06	11:10	Bench	9	16	місп	44	34	/6



@IOWAHOOPS



INDIANA 74, IOWA 68

Jan. 30, 2024 | Bloomington, Ind. | Assembly Hall

Nome Nome <th< th=""><th>NC</th><th>ад</th><th></th><th></th><th></th><th>0</th><th>C 1/30/24 S</th><th>imon :</th><th>lov Skjodt</th><th>ketbal /a at Asser 24 Me</th><th>nbly</th><th>dian Hal, E</th><th>a Bloomi</th><th></th><th>Indian</th><th>a</th><th></th><th></th><th></th><th></th><th></th><th>ince: 17;</th></th<>	NC	ад				0	C 1/30/24 S	imon :	lov Skjodt	ketbal /a at Asser 24 Me	nbly	dian Hal, E	a Bloomi		Indian	a						ince: 17;
No. Name Min FG 3P FT Rebounds Fouls TP AS TO ST Blocks stat Statistical 23 Ben Krikke F 23.3 2.3 2.0 0.0 0.0 1 1 2 1 0 0 0 2 1 1 0 0 0 2 1 1 1 0 0 0 2 1 1 1 0 0 0 0 1 1 0 1 1 0 1 0 1 1 0 1		69																Officia	is: DJ	Carstensen, Bar	t Lenox, Te	erry Ogle
NO. Name Min us	owa	- 68		не				Re	hou	nds	Fo	nile					Blo	icks		Shooti	na By Pe	riod
23 Ban Krikke F 22:19 19 00 00 3 3 2 1 1 0 0 0 1 1 2 1 1 0 0 0 1 1 2 1 <th1< th=""> <th1< th=""> 1</th1<></th1<>	NO	Name		Min				-			-		TP	AS	то	ST	-		+/-			28.1
22 Owen Freeman FI233 23 0.3 0 0.4 1 1 2 4 0 4 2 0 2 1 <td></td> <td></td> <td>F</td> <td></td> <td></td> <td></td> <td></td> <td></td> <td></td> <td></td> <td></td> <td></td> <td>2</td> <td>1</td> <td>0</td> <td>0</td> <td></td> <td></td> <td>1</td> <td></td> <td></td> <td>30.8</td>			F										2	1	0	0			1			30.8
I dech Dix. G 2446 38 14 04 1 0 1 0 0 0 1 16 0 0 1 10 0 0 1 16 0 0 1 10 0 0 1 16 0 0 0 1 1 1 1 1 0 0 0 1 1 1 1 1 1 1 1 1 1 0 0 1 1 1 1 1 1 1 0 0 1 1 1 1 0 0 1 0 </td <td></td> <td>· ·</td> <td></td> <td></td> <td>-</td> <td>-</td> <td></td> <td></td> <td></td> <td>100</td>														· ·			-	-				100
11 Tony Perkins G 36:35 9:16 0.2 4:6 0.4 4 1 1 1 2 3 2 3 2 3 2 3 2 3 2 3 2 3 2 3 3 2 3 5 7:6 5 7:7 1 8 3 4 0 0 0 1 1 0 0 1 1 0 0 1 1 0 0 1 1 1 1 0										-												42.4
20 Paylon Sandlort G 36:35 7.16 5.12 7.7 1 7 8 3 4 6 1 1 0					~ ~			· ·			· ·			· ·			-					42.4
13 Ladj Dembele 1459 0.4 0.2 0.4 0.2 0.4 0.2 0.4 0.2 0.4 0.2 0.4 0.2 0.4 0.2 0.4 0.2 0.4 0.2 0.4 0.2 0.4																						76.9
22 Parinck McCatlery 1834 0.3 0.1 0.0 0.3 3 3 1 0 <t< td=""><td></td><td></td><td></td><td></td><td></td><td></td><td></td><td></td><td></td><td></td><td></td><td></td><td></td><td>· ·</td><td>_</td><td>· ·</td><td></td><td></td><td>-</td><td></td><td></td><td></td></t<>														· ·	_	· ·			-			
5 Descrite Bowen 0225 0.1 0.0			foru																			35.4 27.3
2 Brock Harding 1126 13 0.1 2.2 0 1 1 1 4 2 0 1 1 1 4 2 0 1													~									84.2
24 Pyceo Sandfort 03:47 0	-				÷ .	~ ~							~									-
Totals 23.65 6.22 16.19 11 21 22 6 0 0											· ·									Dead	Ball Rebo	ounas: 1
Totals 23-65 6-22 16-19 11 21 22 16 17 68 10 3 8 -6 Totals 23-65 6-22 16-19 11 21 32 16 17 68 10 3 8 -6 Totals			L	03:47	0-0	0-0	0+0				U	U		0			U	0	3			
Technical Fouls: NONE Record: 13-8 (5-5) Technical Fouls: NONE NO. Name None Technical Fouls: NONE None Technical Fouls: NONE None Technical Fouls: NONE Solution of the top of the top of the top of the top of top o								4	_	÷			ŀ	_	÷							
NO. Name Min Ma		-		0.				11	21	32	16	17	68									
21 Mackenzie Mgbako F 2252 4.17 2.8 1.2 1 2 3 1 11 2 0 0 0 2 3 3 1 11 2 0 0 0 2 3 3 1 11 2 1 0 0 0 0 2 3 3 1 11 2 1 0 3 0 1 1 0 3 0 1 3 1		-		Re	cord: 1	3-8 (5-5)							т	echn	ical	Fou	ls::N	ONE	Shooti	ng By Pe	eriod
1 Kelfel Ware C 53:22 8-10 1.1 6-11 5 5 10 1 7 23 2 1 0 3 0 1 0 1 0 1 0 1 0 1 0 1 1 0 1 1 0 1 0 1 0 1 0 1 0 1 0 1 0 1<	ndia	na - 74			cord: 1	3-8 (5-5 3P) FT	Re	bou	nds	Fo	ouls		т	echn	ical	Fou	ls::N	ONE			
0 Xavier Johnson G 32:11 3.8 1.3 2.3 1 1 2 4 3 9 3 2 1 0 0 1.3 2.3 1 1 2 4 3 9 3 2 1 0 0 1.3 3 2 1 1 0 1 1 0 1 <th< td=""><td>ndia NO.</td><td>na - 74 Name</td><td>F</td><td>Min</td><td>Cord: 1 FG M-A</td><td>3-8 (5-5 3P M-A</td><td>) FT M-A</td><td>Re</td><td>bou DR</td><td>nds TOT</td><td>Fo</td><td>ouls FD</td><td>ТР</td><td>T(AS</td><td>echn TO</td><td>ical ST</td><td>Fou Blo BS</td><td>IS::N</td><td>ONE +/-</td><td>1st FG%</td><td>16-27</td><td>59.3</td></th<>	ndia NO.	na - 74 Name	F	Min	Cord: 1 FG M-A	3-8 (5-5 3P M-A) FT M-A	Re	bou DR	nds TOT	Fo	ouls FD	ТР	T(AS	echn TO	ical ST	Fou Blo BS	IS::N	ONE +/-	1 st FG%	16-27	59.3
32 Try Galloway G 3000 3.4 1 6 7 3 2 9 4 5 2 0 0 6 7 7 1 1 0 0 1 3 2 0 0 6 7 3 2 0 4 3 2 0 0 0 0 1 0 1 0 1 1 0 0 1 1 0 1 0 1 1 0 0 0 1 1 0 0 0 0 1 0 1 0	ndia NO.	na - 74 Name Malik Reneau		Min 02:33	FG M-A	3-8 (5-5 ЗР м-а 0-0) FT M-A 0-0	Re or	bou DR 0	nds TOT 0	Fo PF	ouls FD 0	TP	T(AS 1	TO 0	ical ST 0	Fou Blo BS	IS::N ICKS BA 0	ONE +/- 6	1 st FG% 3PT%	16-27 5-12	59.3 41.7
Image: state and state	ndia NO. 5 21	na - 74 Name Malik Reneau Mackenzie Mg	jbako F	Min 02:33 22:52	Cord: 1 FG M-A 1-1 4-17	3-8 (5-5 3P M-A 0-0 2-8) FT M-A 0-0 1-2	Re or 0	bou DR 0 2	nds TOT 0 3	Fo PF 0 3	ouls FD 0 1	TP 2 11	AS 1 2	TO 0 0	ST 0 0	Blo BS 1 0	Is::N BA 0 2	ONE +/- 6 3	1 st FG% 3PT% FT%	16-27 5-12 2-3	59.3 41.7 66.7
Image: state and state	ndia NO. 5 21 1	na - 74 Name Malik Reneau Mackenzie Mg Kel'el Ware	jbako F C	Min 02:33 22:52 35:23	Cord: 1 FG M-A 1-1 4-17 8-10	3-8 (5-5 3P M-A 0-0 2-8 1-1) FT M-A 0-0 1-2 6-11	Re or 0 1 5	bou DR 0 2 5	nds <u>тот</u> 0 3 10	F0 PF 0 3	0 FD 0 1 7	2 11 23	To AS 1 2 2	TO 0 1	ST 0 0 0	Blo BS 1 0 3	Is::N BA 0 2 0	+/- 6 3 13	1 st FG% 3PT% FT% 2 nd FG%	16-27 5-12 2-3 10-30	59.3 41.7 66.7 33.3
3 Anthony Leal 21:34 4.6 3.4 2.2 1 6 7 2 3.1 1 1 0 1 0 1	ndia NO. 5 21 1 0	na - 74 Name Malik Reneau Mackenzie Mg Kel'el Ware Xavier Johnso	jbako F C n G	Min 02:33 22:52 35:23 32:13	FG M-A 1-1 4-17 8-10 3-8	3-8 (5-5 3P M-A 0-0 2-8 1-1 1-3	FT M-A 0-0 1-2 6-11 2-3	Re or 0 1 5 1	bou DR 0 2 5 1	nds TOT 0 3 10 2	F0 PF 0 3 1 4	00000000000000000000000000000000000000	TP 2 11 23 9	AS 1 2 3	TO 0 1 2	ical ST 0 0 1	Fou BS 1 0 3 0	Is::N BA 0 2 0 0	+/- 6 3 13 -13	1 st FG% 3PT% FT% 2 nd FG% 3PT%	16-27 5-12 2-3 10-30 3-10	59.3 41.7 66.7 33.3 30.0
11 G. Guann 04:55 0-1 0-0 0 2 2 0 0 0 0 0 0 0 1 1 2 2 2 0 </td <td>ndia 5 21 1 0 32</td> <td>na - 74 Name Malik Reneau Mackenzie Mg Kel'el Ware Xavier Johnso Trey Galloway</td> <td>gbako F C n G</td> <td>Min 02:33 22:52 35:23 32:13 38:08</td> <td>cord: 1 FG M-A 1-1 4-17 8-10 3-8 3-8</td> <td>3-8 (5-5 3P M-A 0-0 2-8 1-1 1-3 0-3</td> <td>) FT M-A 0-0 1-2 6-11 2-3 3-4</td> <td>Re or 0 1 5 1 1</td> <td>bou DR 0 2 5 1 6</td> <td>nds ToT 0 3 10 2 7</td> <td>Fo PF 0 3 1 4 3</td> <td>FD 0 1 7 3 2</td> <td>TP 2 11 23 9 9</td> <td>To AS 1 2 2 3 4</td> <td>TO 0 1 2 5</td> <td>ical ST 0 0 1 2</td> <td>Blo BS 1 0 3 0 0</td> <td>IS::N BA 0 2 0 0 0</td> <td>+/- 6 3 13 -13 6</td> <td>1st FG% 3PT% FT% 2nd FG% 3PT% FT%</td> <td>16-27 5-12 2-3 10-30 3-10 12-19</td> <td>59.3 41.7 66.7 33.3 30.0 63.2</td>	ndia 5 21 1 0 32	na - 74 Name Malik Reneau Mackenzie Mg Kel'el Ware Xavier Johnso Trey Galloway	gbako F C n G	Min 02:33 22:52 35:23 32:13 38:08	cord: 1 FG M-A 1-1 4-17 8-10 3-8 3-8	3-8 (5-5 3P M-A 0-0 2-8 1-1 1-3 0-3) FT M-A 0-0 1-2 6-11 2-3 3-4	Re or 0 1 5 1 1	bou DR 0 2 5 1 6	nds ToT 0 3 10 2 7	Fo PF 0 3 1 4 3	FD 0 1 7 3 2	TP 2 11 23 9 9	To AS 1 2 2 3 4	TO 0 1 2 5	ical ST 0 0 1 2	Blo BS 1 0 3 0 0	IS::N BA 0 2 0 0 0	+/- 6 3 13 -13 6	1 st FG% 3PT% FT% 2 nd FG% 3PT% FT%	16-27 5-12 2-3 10-30 3-10 12-19	59.3 41.7 66.7 33.3 30.0 63.2
24 Payton Sparks 04:37 0-0 0-0 0 1 1 0 0 0 0 1 0 7 Team 3 5 0 0 0 0 0 0 0 0 0 0 0 7 Totals 26:57 8:22 14:22 13 2:4 5 17 16 74 18 11 3 8 3 6 Technical Fouls: NONE Biggest lead 3 (2 ^{ed} 7:56) 17 (1 ^{eff} 1:27) Turnovers 12 5 11 16 20 14 20 15 14 26 15 14 21 107 14 20 107 14 20 15 16 20 17 16 20 16 20 17 16 20 17 16 20 15 17 16 14 13 16 17 16 16 17	ndia 5 21 1 0 32 4	na - 74 Name Malik Reneau Mackenzie Mg Kel'el Ware Xavier Johnso Trey Galloway Anthony Walke	gbako F C n G	Min 02:33 22:52 35:23 32:13 38:08 26:24	cord: 1: FG M-A 1-1 4-17 8-10 3-8 3-8 3-8 2-5	3-8 (5-5 3P M-A 0-0 2-8 1-1 1-3 0-3 0-1) FT M-A 0-0 1-2 6-11 2-3 3-4 0-0	Re OR 0 1 5 1 1 1	bou DR 0 2 5 1 6 3	nds ToT 0 3 10 2 7 4	F0 PF 0 3 1 4 3 1	FD 0 1 7 3 2 0	TP 2 11 23 9 9 4	To AS 1 2 2 3 4 3	TO 0 1 2 5 2	ST 0 0 0 1 2 0	Fou Blo BS 1 0 3 0 0 2	IS::N BA 0 2 0 0 0 0 1	+/- 6 3 -13 6 -4	1 st FG% 3PT% FT% 2 nd FG% 3PT% FT% GM FG%	16-27 5-12 2-3 10-30 3-10 12-19 26-57	59.3 41.7 66.7 33.3 30.0 63.2 45.6
24 Payton Sparks 04:37 0:0 0:0 0:0 1 1 0:0 0:0 1 0:-7 Team 26:57 8:22 14:22 3:5 6 0 0 0 1 0:-7 Totals 26:57 8:22 14:22 13:32 45 17:16 18:11 3:8 3:6 Technical Fouries: NONE Biggest lead 3:2 ^{ed} 7:16 17:16 16 17:11 13:10 10:10	ndia 5 21 1 32 4 3	na - 74 Name Malik Reneau Mackenzie Mg Kel'el Ware Xavier Johnso Trey Galloway Anthony Walk Anthony Leal	gbako F C n G	Min 02:33 22:52 35:23 32:13 38:08 26:24 21:34	Cord: 1: FG M-A 1-1 4-17 8-10 3-8 3-8 2-5 4-6	3-8 (5-5 3P M-A 0-0 2-8 1-1 1-3 0-3 0-1 3-4) FT M-A 0-0 1-2 6-11 2-3 3-4 0-0 2-2	Re or 0 1 5 1 1 1 1	DR 0 2 5 1 6 3 6	nds TOT 0 3 10 2 7 4 7	Fo PF 0 3 1 4 3 1 2	FD 0 1 7 3 2 0 3	TP 2 11 23 9 9 4 13	To AS 1 2 2 3 4 3 1	TO 0 1 2 5 2 1	ical ST 0 0 1 2 0 0	Fou BS 1 0 3 0 2 1	IS::N BA 0 2 0 0 0 1 0	+/- 6 3 -13 6 -4 13	1 st FG% 3PT% FT% 2 nd FG% 3PT% FT% GM FG% 3PT%	16-27 5-12 2-3 10-30 3-10 12-19 26-57 8-22	59.3 41.7 66.7 33.3 30.0 63.2 45.6 36.4
Team 3 5 0 0 0 Totals 26-57 8-22 14-22 13 32 45 17 16 74 18 11 3 8 3 6 Totals 26-57 8-22 14-22 13 32 45 17 16 74 18 11 3 8 3 6 Totals 26-57 8-22 14-22 13 32 45 17 16 74 18 11 3 8 3 6 Totals 26-57 8-22 14-22 13 32 45 17 16 74 18 11 3 8 3 6 Total Section Secti	ndia 5 21 1 0 32 4 3 2	Name Malik Reneau Mackenzie Mg Kel'el Ware Xavier Johnso Trey Galloway Anthony Walke Anthony Leal Gabe Cupps	gbako F C n G	Min 02:33 22:52 35:23 32:13 38:08 26:24 21:34 11:22	Cord: 1: FG M-A 1-1 4-17 8-10 3-8 3-8 2-5 4-6 1-1	3-8 (5-5 3P M-A 0-0 2-8 1-1 1-3 0-3 0-1 3-4 1-1	FT M-A 0-0 1-2 6-11 2-3 3-4 0-0 2-2 0-0	Re or 0 1 5 1 1 1 1 1 0	DR 0 2 5 1 6 3 6	nds <u>TOT</u> 0 3 10 2 7 4 7 1	Fo PF 0 3 1 4 3 1 2 3	FD 0 1 7 3 2 0 3 0 3 0	TP 2 11 23 9 9 4 13 3	To AS 1 2 3 4 3 1 2	TO 0 0 1 2 5 2 1 0	ST 0 0 0 1 2 0 0 0 0	Blo BS 1 0 3 0 0 2 1 0	IS::N BA 0 2 0 0 0 1 0 0	+/- 6 3 -13 6 -4 13 14	1 st FG% 3PT% FT% 2 nd FG% 3PT% FT% GM FG% 3PT% FT%	16-27 5-12 2-3 10-30 3-10 12-19 26-57 8-22 14-22	59.3 41.7 66.7 33.3 30.0 63.2 45.6 36.4 63.6
Iowa IND Points from Iowa IND Biggest lead 3 (2 nd 7.56) 17 (1 st 1.27) Turnovers 12 5	ndia 5 21 1 0 32 4 3 2 11	na - 74 Malik Reneau Malik Reneau Mackenzie Mg Kefel Ware Xavier Johnso Trey Galloway Anthony Leal Gabe Cupps Gabe Cupps CJ Gun	gbako F C n G er	Min 02:33 22:52 35:23 32:13 38:08 26:24 21:34 11:22 04:55	cord: 1: FG M-A 1-1 4-17 8-10 3-8 3-8 2-5 4-6 1-1 0-1	3-8 (5-5 3P M-A 0-0 2-8 1-1 1-3 0-3 0-1 3-4 1-1 0-1	FT M-A 0-0 1-2 6-11 2-3 3-4 0-0 2-2 0-0 0-0 0-0	Re or 0 1 5 1 1 1 1 1 0 0	bou DR 0 2 5 1 6 3 6 1 2	nds TOT 0 3 10 2 7 4 7 4 7 1 2	Fo PF 0 3 1 4 3 1 2 3 0	FD 0 1 7 3 2 0 3 0 3 0 0 0	TP 2 11 23 9 9 9 4 13 3 0	AS 1 2 3 4 3 1 2 0	TO 0 1 2 5 2 1 0 0	ST 0 0 0 1 2 0 0 0 0 0 0 0	Bio BS 1 0 3 0 0 2 1 0 0 0	Is::N BA 0 2 0 0 0 1 0 0 0 0	+/- 6 3 -13 6 -4 13 14 -1	1 st FG% 3PT% FT% 2 nd FG% 3PT% FT% GM FG% 3PT% FT%	16-27 5-12 2-3 10-30 3-10 12-19 26-57 8-22 14-22	59.3 41.7 66.7 33.3 30.0 63.2 45.6 36.4 63.6
Iowa IND Points from Iowa IND Biggest lead 3 (2 nd 7.56) 17 (1 st 1.27) Turnovers 12 5	ndia 5 21 1 0 32 4 3 2 11 24	na - 74 Malik Reneau Malik Reneau Malik Reneau Mackenzie Mg Kefel Ware Xavier Johnso Trey Galloway Anthony Leal Gabe Cupps Gabe Cupps CJ Gunn Payton Sparks	gbako F C n G er	Min 02:33 22:52 35:23 32:13 38:08 26:24 21:34 11:22 04:55	cord: 1: FG M-A 1-1 4-17 8-10 3-8 3-8 2-5 4-6 1-1 0-1	3-8 (5-5 3P M-A 0-0 2-8 1-1 1-3 0-3 0-1 3-4 1-1 0-1	FT M-A 0-0 1-2 6-11 2-3 3-4 0-0 2-2 0-0 0-0 0-0	Re OR 0 1 5 1 1 1 1 0 0 0 0	bou DR 0 2 5 1 6 3 6 1 2 1	nds <u>TOT</u> 0 3 10 2 7 4 7 1 2 1 2 1	Fo PF 0 3 1 4 3 1 2 3 0	FD 0 1 7 3 2 0 3 0 3 0 0 0	TP 2 11 23 9 9 4 13 3 0 0	AS 1 2 3 4 3 1 2 0	TO 0 1 2 5 2 1 0 0 0 0	ST 0 0 0 1 2 0 0 0 0 0 0 0	Bio BS 1 0 3 0 0 2 1 0 0 0	Is::N BA 0 2 0 0 0 1 0 0 0 0	+/- 6 3 -13 6 -4 13 14 -1	1 st FG% 3PT% FT% 2 nd FG% 3PT% FT% GM FG% 3PT% FT%	16-27 5-12 2-3 10-30 3-10 12-19 26-57 8-22 14-22	59.3 41.7 66.7 33.3 30.0 63.2 45.6 36.4 63.6
Biggest lead 3 (2 nd 7:56) 17 (1 st 1:27) Turnovers 12 5 Period by Period Scoring	ndia 5 21 1 0 32 4 3 2 11 24 7 Ear	Name Malik Reneau Malik Reneau Mackenzie Mg Kelfel Ware Xavier Johnso Trey Galloway Anthony Walk Anthony Leal Gabe Cupps CJ Gunn Payton Sparks n	gbako F C n G er	Min 02:33 22:52 35:23 32:13 38:08 26:24 21:34 11:22 04:55	cord: 1: FG M-A 1-1 4-17 8-10 3-8 3-8 2-5 4-6 1-1 0-1 0-0	3-8 (5-5 3P M-A 0-0 2-8 1-1 1-3 0-3 0-1 3-4 1-1 0-1 0-0 0-0) FT M-A 0-0 1-2 6-11 2-3 3-4 0-0 2-2 0-0 0-0 0-0 0-0 0-0	Re or 0 1 5 1 1 1 1 1 0 0 0 3	bou DR 0 2 5 1 6 3 6 1 2 1 2 1 5	nds TOT 0 3 10 2 7 4 7 1 2 1 8	F0 PF 0 3 1 4 3 1 2 3 0 0	FD 0 1 7 3 2 0 3 0 0 0 0 0	TP 2 11 23 9 9 4 13 3 0 0 0	AS 1 2 2 3 4 3 1 2 0 0 0	TO 0 0 1 2 5 2 1 0 0 0 0 0 0	ST 0 0 0 1 2 0 0 0 0 0 0 0 0	Blc BS 1 0 3 0 0 2 1 0 0 1 0 1	Is::N BA 0 2 0 0 0 0 0 0 0 0 0 0 0 0 0 0 0 0 0	+/- 6 3 -13 6 -4 13 14 -1 -7	1 st FG% 3PT% FT% 2 nd FG% 3PT% FT% GM FG% 3PT% FT%	16-27 5-12 2-3 10-30 3-10 12-19 26-57 8-22 14-22	59.3 41.7 66.7 33.3 30.0 63.2 45.6 36.4 63.6
Biggest lead 3 (2 nd 7:56) 17 (1 st 1:27) Turnovers 12 5 1st 2nd TOT	ndia 5 21 1 0 32 4 3 2 11 24 7 Ear	Name Malik Reneau Malik Reneau Mackenzie Mg Kelfel Ware Xavier Johnso Trey Galloway Anthony Walk Anthony Leal Gabe Cupps CJ Gunn Payton Sparks n	gbako F C n G er	Min 02:33 22:52 35:23 32:13 38:08 26:24 21:34 11:22 04:55	cord: 1: FG M-A 1-1 4-17 8-10 3-8 3-8 2-5 4-6 1-1 0-1 0-0	3-8 (5-5 3P M-A 0-0 2-8 1-1 1-3 0-3 0-1 3-4 1-1 0-1 0-0 0-0) FT M-A 0-0 1-2 6-11 2-3 3-4 0-0 2-2 0-0 0-0 0-0 0-0 0-0	Re or 0 1 5 1 1 1 1 1 0 0 0 3	bou DR 0 2 5 1 6 3 6 1 2 1 2 1 5	nds TOT 0 3 10 2 7 4 7 1 2 1 8	F0 PF 0 3 1 4 3 1 2 3 0 0	FD 0 1 7 3 2 0 3 0 0 0 0 0	TP 2 11 23 9 9 4 13 3 0 0 0	AS 1 2 3 4 3 1 2 0 0 0 18	TO 0 0 1 2 5 2 1 0 0 0 0 1 1 1 1 1 1 1 1 1 1 1 1 1	ST 0 0 1 2 0 0 0 0 0 0 0 0 3	Bio Bio B 1 0 3 0 2 1 0 0 1 8	IS::N BA 0 2 0 0 0 0 0 0 0 0 0 0 0 0 0 0 0 3	+/- 6 3 -13 6 -4 13 14 -1 -7 6	1 st FG% 3PT% FT% 2 nd FG% 3PT% FT% GM FG% 3PT% FT%	16-27 5-12 2-3 10-30 3-10 12-19 26-57 8-22 14-22	59.3 41.7 66.7 33.3 30.0 63.2 45.6 36.4 63.6
	ndia 5 21 1 0 32 4 3 2 11 24 7 Ear	Name Malik Reneau Malik Reneau Mackenzie Mg Kelfel Ware Xavier Johnso Trey Galloway Anthony Walk Anthony Leal Gabe Cupps CJ Gunn Payton Sparks n	gbako F C In G er	Min 02:33 22:52 35:23 32:13 38:08 26:24 21:34 11:22 04:55 04:37	cord: 1: FG M-A 1-1 4-17 8-10 3-8 3-8 2-5 4-6 1-1 0-1 0-0 26-57	3-8 (5-5 3P M-A 0-0 2-8 1-1 1-3 0-3 0-1 3-4 1-1 0-1 0-0 7 8-22) FT M-A 0-0 1-2 6-11 2-3 3-4 0-0 2-2 0-0 0-0 0-0 0-0 14-22	Re OR 0 1 5 1 1 1 1 0 0 0 3 13	bou DR 0 2 5 1 6 3 6 1 2 1 2 1 5 32	nds TOT 0 3 10 2 7 4 7 1 2 1 8 45	Fo PF 0 3 1 4 3 1 2 3 0 0 0 17	FD 0 1 7 3 2 0 3 0 0 0 0 0 1 6	TP 2 11 23 9 9 4 13 3 0 0 74	AS 1 2 3 4 3 1 2 0 0 18 Telefont	TO 0 0 1 2 5 2 1 0 0 0 0 0 11 echn	ST 0 0 0 1 2 0 0 0 0 0 0 0 0 0 0 0 0 0 0 0	Bio Bio Bio C Bio C C Bio C C C C C C C C	IS::N BA 0 2 0 0 0 0 0 0 0 0 0 0 0 0 0 0 0 0 0	+/- 6 3 -13 6 -4 13 14 -1 -7 6	1 st FG% 3PT% FT% 2 nd FG% 3PT% FT% GM FG% 3PT% FT%	16-27 5-12 2-3 10-30 3-10 12-19 26-57 8-22 14-22	59.3 41.7 66.7 33.3 30.0 63.2 45.6 36.4 63.6
Best Scoring Run 9(2 nd 14:28) 12(1 st 7:02) Paint 24 32	ndia 5 21 1 0 32 4 3 2 11 24 7 11 24 Tear Tota	na - 74 Malik Reneau Malik Reneau Mackenzie Mg Kefel Ware Xavier Johnso Trey Galloway Anthony Walka Anthony Walka Gabe Cupps CJ Gunn Payton Sparks m Is	gbako F C n G er s Iowa	Min 02:33 22:52 35:23 32:13 38:08 26:24 21:34 11:22 04:55 04:37 IND	cord: 1: FG MA 1-1 4-17 8-10 3-8 3-8 2-5 4-6 1-1 0-1 0-0 26-57	3-8 (5-5 3P M-A 0-0 2-8 1-1 1-3 0-3 0-1 3-4 1-1 0-1 0-0 8-22 Points	FT M-A 0-0 1-2 6-11 2-3 3-4 0-0 2-2 0-0 0-0 0-0 0-0 14-22 14-22	Re OR 0 1 5 1 1 1 1 0 0 0 3 13	DR 0 2 5 1 6 3 6 1 2 1 5 32	nds TOT 0 3 10 2 7 4 7 4 7 1 2 1 8 45 1 N	Fo PF 0 3 1 4 3 1 2 3 0 0 17 D	FD 0 1 7 3 2 0 3 0 0 0 0 0 1 6	TP 2 11 23 9 9 4 13 3 0 0 74	AS 1 2 2 3 4 3 1 2 0 0 18 To by P	TO 0 0 1 2 5 2 1 0 0 0 0 0 11 1 echn	ST 0 0 0 1 2 0 0 0 0 0 0 0 0 0 0 0 0 0 0 0	Bio Bio Bio C C C C C C C C	IS::N BA 0 2 0 0 0 0 1 0 0 0 0 0 0 0 0 0 0 0 0 0	+/- 6 3 -13 6 -4 13 14 -1 -7 6	1 st FG% 3PT% FT% 2 nd FG% 3PT% FT% GM FG% 3PT% FT%	16-27 5-12 2-3 10-30 3-10 12-19 26-57 8-22 14-22	59.3 41.7 66.7 33.3 30.0 63.2 45.6 36.4 63.6

Biggest lead	e (end = ce)	47 (4814.07)		IUwa	IND	Period	by Pe	eriod S	coring
55	- ()	17 (1st 1:27)	Turnovers	12	5		1st	2nd	TOT
Best Scoring Run	9(2 nd 14:28)	12(1st 7:02)	Paint	24	32				
Lead Changes		6	Second Chance	4	15	lowa	28	40	68
Times Tied		7	Fast Breaks	19	4	IND	39	35	74
Time with Lead	02:05	35:13	Bench	4	20	IND	39	35	74



PENN STATE 89, IOWA 79

Feb. 8, 2024 | University Park, Pa. | Bryce Jordan Center

N			cord: 13	10/5	02		Iov Bryc	sketba va at æ Jorda 3-24 Me	Per In Ce	nn S	State C					Offic	ials: Pa	sul Szeli	c, Jeffrey	Game Du Attend	ne: 7:00 PM ration: 1:58 ance: 8,140 Deldre Carr
lowa	- 79	ne	FG	3P	FT	Re	bou	nds	Fo	ıle					Blo	rks			Shootin	na By Pe	riod
NO	Name	Min	M-A	M-A	M-A					FD	TP	AS	то	ST	BS	BA	+/-	₁st	FG%	14-30	46.7%
23	Ben Krikke F		10-18	0-0	2-3	3	2	5	4	3	22	0	4	1	0	0	-7		3PT%	2-8	25.0%
32			4-4	0-0	1-1	0	5	5	2	1	9	0	0	2	1	0	1		FT%	4-4	100%
4	Josh Dix G		3-5	0-0	3-3	1	1	2	3	2	9	0	2	1	0	1	-4	ond	FG%	19-29	65.5%
11	Tony Perkins G		5-8	1-2	0-0	3	1	4	3	0	11	8	5	1	0	0	0	2	3PT%	2-7	28.6%
20	Payton Sandfort G		3-9	2-7	0-0	0	3	3	1	2	8	0	2	0	0	0	-7		5P1%	5-6	20.0%
5	Dasonte Bowen	07:56	0-2	0.2	0-0	0	0	0	2	0	0	1	0	0	0	0	-11				
		21:48	5-7	0-2	1-1		2	2	2	1	11	2	2	1		0		GM	FG% 3PT%	33-59 4-15	55.9%
22	Patrick McCaffery	10:56	0-1		0-0	0	2	2	2	0	0	2	2	1	0	0	-18 -9			4-15 9-10	26.7%
13	Ladji Dembele		- ·	0-1		1	2	-		3				2			-9		FT%	0.10	90.0%
2	Brock Harding	03:10	1-2	0-0	2-2	0		0	1	~	4	1	0	-	0	0	~		Dead	Ball Rebo	unds: 0, 0
0	Even Brauns	02:46	0-0	0-0	0-0	0	1	1	1	1	0	0	0	0	0	0	-1				
24	Pryce Sandfort	08:17	2-3	1-2	0-0	1	1	2	2	1	5	1	0	0	0	0	3				
Tea	n					0	1	1			0		1								
Tota	ls		33-59	4-15	9-10	9	19	28	22	14	79	15	18	9	1	1	-10				
												Te	echr	nical	Fou	ls::N	ONE				
Penn	St 89	Re	cord: 12	-11 (6-	6)																
			FG	3P	FT	1		ounds	1-			-		1	1		1		01		and and
							repo	Junas	S F	ouls	s				Blo	ocks			Shootii	ng By Pe	
NO.	Name	Min	M-A	M-A	M-A			R TO		ouls FD	TP	AS	то	ST	BIC BS		+/-	1 st	FG%	13-25	52.0%
NO. 22	Name Oudus Wahab F		M-A 6-8		1	0	RD	R TO		FD	, TP	AS 3	т о	0 ST			+/-	1 st			
22	Qudus Wahab F			M-A	M-A		R D	<mark>в то</mark>	г рі 2	FD 2	5 TP	3	1	0	BS	BA	+/-	1 st	FG%	13-25	52.0%
22	Qudus Wahab F	25:46	6-8	M-A 0-0	M-A 2-2		R D	<mark>в то</mark> 3 7 5 6	r Pi	FD 2	14 14	-			BS 0	ва 0	+/-		FG% 3PT% FT%	13-25 6-13	52.0% 46.2%
22 24	Qudus Wahab F Zach Hicks F Ace Baldwin Jr. G	25:46 32:53 36:46	6-8 3-9	M-A 0-0 3-6	M-A 2-2 5-6		R D 4 3 1 5	в то 3 7 5 6 2 2	г рі 2 0	FD 2	14 14	3 2 6	1 2 5	0 2 4	BS 0 1 0	ва 0 0	+/- 13 6 16		FG% 3PT% FT% FG%	13-25 6-13 10-14 13-25	52.0% 46.2% 71.4% 52.0%
22 24 1 2	Qudus Wahab F Zach Hicks F Ace Baldwin Jr. G D'Marco Dunn G	25:46 32:53 36:46 30:31	6-8 3-9 5-7 4-8	M-A 0-0 3-6 3-4 2-3	M-A 2-2 5-6 9-9 2-2		4 3 1 5 0 2	R TO 3 7 5 6 2 2 2 2	г ри 2 0 3 1	2 3 7 1	TP 14 14 22 12	3 2 6 0	1 2 5 0	0 2 4 2	BS 0 1 0 0	BA 0 1 0	+/- 13 6 16 11		FG% 3PT% FT% FG% 3PT%	13-25 6-13 10-14 13-25 6-10	52.0% 46.2% 71.4% 52.0% 60.0%
22 24 1 2 3	Qudus Wahab F Zach Hicks F Ace Baldwin Jr. G D'Marco Dunn G Nick Kern G	25:46 32:53 36:46 30:31 22:08	6-8 3-9 5-7 4-8 1-3	M-A 0-0 3-6 3-4 2-3 0-0	M-A 2-2 5-6 9-9 2-2 4-4		R D 4 3 1 5 0 2 0 2 1 2	R TO 3 7 5 6 2 2 2 2 2 3	г ри 2 0 3 1	FD 2 3 7 1 2	14 14 22 12 6	3 2 6 0 4	1 2 5 0	0 2 4 2 1	BS 0 1 0 0 0 0	BA 0 0 1 0 0	+/- 13 6 16 11 17	2 nd	FG% 3PT% FT% FG% 3PT% FT%	13-25 6-13 10-14 13-25 6-10 15-17	52.0% 46.2% 71.4% 52.0% 60.0% 88.2%
22 24 1 2 3 0	Oudus Wahab F Zach Hicks F Ace Baldwin Jr. G D'Marco Dunn G Nick Kern G Kanye Clary G	25:46 32:53 36:46 30:31 22:08 18:44	6-8 3-9 5-7 4-8 1-3 2-4	M-A 0-0 3-6 3-4 2-3 0-0 1-1	M-A 2-2 5-6 9-9 2-2 4-4 3-6		R D 4 3 1 5 2 2 1 2 1 2 1 2 1 2 1 2 1 2 1 2 1 2 1 2	R TO 3 7 5 6 2 2 2 2 2 3 0 0	г ри 2 0 3 1 1 1	FD 2 3 7 1 2 4	TP 14 14 22 12 6 8	3 2 6 0 4 3	1 2 5 0 1 2	0 2 4 2 1	BS 0 1 0 0 0 0 0	BA 0 1 0 0 0 0	+/- 13 6 16 11 17 -5	2 nd	FG% 3PT% FT% FG% 3PT% FT% FG%	13-25 6-13 10-14 13-25 6-10 15-17 26-50	52.0% 46.2% 71.4% 52.0% 60.0% 88.2% 52.0%
22 24 1 2 3 0 14	Oudus Wahab F Zach Hicks F Ace Baldwin Jr. G D'Marco Dunn G Nick Kern G Kanye Clary Demetrius Lilley	25:46 32:53 36:46 30:31 22:08 18:44 13:42	6-8 3-9 5-7 4-8 1-3 2-4 2-2	M-A 0-0 3-6 3-4 2-3 0-0 1-1 0-0	M-A 2-2 5-6 9-9 2-2 4-4 3-6 0-0		R D 4 3 1 5 0 2 1 2 1 2 2 2	R TO 3 7 5 6 2 2 2 2 2 3 0 0 2 4	r PI 2 0 3 1 1 1 4	FD 2 3 7 1 2 4	14 14 22 12 6 8 4	3 2 6 0 4 3 0	1 2 5 0 1 2 1	0 2 4 2 1 1 0	BS 0 1 0 0 0 0 0 0	BA 0 0 1 0 0 0 0 0	+/- 13 6 16 11 17 -5 -6	2 nd	FG% 3PT% FT% FG% 3PT% FT% FG% 3PT%	13-25 6-13 10-14 13-25 6-10 15-17 26-50 12-23	52.0% 46.2% 71.4% 52.0% 60.0% 88.2% 52.0% 52.2%
22 24 1 2 3 0 14 5	Qudus Wahab F Zach Hicks F Ace Baldwin Jr. G D'Marco Dunn G Nick Kern G Kanye Clary Demetrius Lilley Jameel Brown	25:46 32:53 36:46 30:31 22:08 18:44 13:42 14:12	6-8 3-9 5-7 4-8 1-3 2-4 2-2 3-8	M-A 0-0 3-6 3-4 2-3 0-0 1-1 0-0 3-8	M-A 2-2 5-6 9-9 2-2 4-4 3-6 0-0 0-2		R D 4 3 1 5 2 2 1 2 2 2 2 2 2 1	R TO 3 7 5 6 2 2 2 3 0 0 2 4 1	r PI 2 0 3 1 1 1 4 2	FD 2 3 7 1 2 4 1 1	14 14 12 12 6 8 4 9	3 2 6 0 4 3 0 0	1 2 5 0 1 2 1 1	0 2 4 2 1 1 0 1	BS 0 1 0 0 0 0 0 0 0 0	BA 0 0 1 0 0 0 0 0 0 0	+/- 13 6 16 11 17 -5 -6 -4	2 nd	FG% 3PT% FT% FG% 3PT% FG% 3PT% FT%	13-25 6-13 10-14 13-25 6-10 15-17 26-50 12-23 25-31	52.0% 46.2% 71.4% 52.0% 60.0% 88.2% 52.0% 52.2% 80.6%
22 24 1 2 3 0 14 5 11	Cudus Wahab F Zach Hicks F Ace Baldwin Jr. G D'Marco Dunn G Nick Kern G Kanye Clary Demetrius Lilley Jameel Brown Leo O'Boyle	25:46 32:53 36:46 30:31 22:08 18:44 13:42	6-8 3-9 5-7 4-8 1-3 2-4 2-2	M-A 0-0 3-6 3-4 2-3 0-0 1-1 0-0	M-A 2-2 5-6 9-9 2-2 4-4 3-6 0-0		R D 4 3 1 5 0 2 1 2 1 2 1 2 2 2 1 2 1 2 2 2 1 1	R TO 3 7 5 6 2 2 2 3 0 0 2 4 1 1	r PI 2 0 3 1 1 1 4	FD 2 3 7 1 2 4 1 1	14 14 12 12 6 8 4 9 0	3 2 6 0 4 3 0	1 2 5 0 1 2 1 1 0	0 2 4 2 1 1 0	BS 0 1 0 0 0 0 0 0	BA 0 0 1 0 0 0 0 0	+/- 13 6 16 11 17 -5 -6	2 nd	FG% 3PT% FT% FG% 3PT% FG% 3PT% FT%	13-25 6-13 10-14 13-25 6-10 15-17 26-50 12-23 25-31	52.0% 46.2% 71.4% 52.0% 60.0% 88.2% 52.0% 52.2%
22 24 1 2 3 0 14 5 11 Tear	Oudus Wahab F Zach Hicks F Ace Baktwin Jr. G D'Marco Dunn G Nick Kern G Kanye Clary Demetrius Lilley Jameel Brown Lee O'Byle n Demetrius Lilley	25:46 32:53 36:46 30:31 22:08 18:44 13:42 14:12	6-8 3-9 5-7 4-8 1-3 2-4 2-2 3-8 0-1	M-A 0-0 3-6 3-4 2-3 0-0 1-1 0-0 3-8 0-1	M-A 2-2 5-6 9-9 2-2 4-4 3-6 0-0 0-2 0-0		IR D 4 3 1 5 2 2 1 2 2 2 2 2 2 1 2 2 3 1 4 3 5 2 6 1 7 1 8 1 9 1 10 1 10 1 10 1	R TO 3 7 5 6 2 2 2 2 2 3 0 0 2 4 1 1 0 0	r PI 2 0 3 1 1 1 4 2 0	FD 2 3 7 1 2 4 1 1 1	TP 14 14 22 12 6 8 4 9 0 0	3 2 6 0 4 3 0 0 0 0	1 2 5 0 1 2 1 1 0 0	0 2 4 2 1 1 0 1 0	BS 0 1 0 0 0 0 0 0 0 0	BA 0 0 1 0 0 0 0 0 0 0	+/- 13 6 16 11 17 -5 -6 -4 2	2 nd	FG% 3PT% FT% FG% 3PT% FG% 3PT% FT%	13-25 6-13 10-14 13-25 6-10 15-17 26-50 12-23 25-31	52.0% 46.2% 71.4% 52.0% 60.0% 88.2% 52.0% 52.2% 80.6%
22 24 1 2 3 0 14 5 11	Oudus Wahab F Zach Hicks F Ace Baktwin Jr. G D'Marco Dunn G Nick Kern G Kanye Clary Demetrius Lilley Jameel Brown Lee O'Byle n Demetrius Lilley	25:46 32:53 36:46 30:31 22:08 18:44 13:42 14:12	6-8 3-9 5-7 4-8 1-3 2-4 2-2 3-8	M-A 0-0 3-6 3-4 2-3 0-0 1-1 0-0 3-8	M-A 2-2 5-6 9-9 2-2 4-4 3-6 0-0 0-2 0-0		R D 4 3 1 5 0 2 1 2 1 2 1 2 2 2 1 2 1 2 2 2 1 1	R TO 3 7 5 6 2 2 2 2 2 3 0 0 2 4 1 1 0 0	r PI 2 0 3 1 1 1 4 2 0	FD 2 3 7 1 2 4 1 1 1	TP 14 14 22 12 6 8 4 9 0 0	3 2 6 0 4 3 0 0 0 0 0 18	1 2 5 0 1 2 1 1 0 0 13	0 2 4 2 1 1 0 1 0	BS 0 1 0 0 0 0 0 0 0 0 0	BA 0 0 1 0 0 0 0 0 0 0	+/- 13 6 16 11 17 -5 -6 -4 2 10	2 nd GM	FG% 3PT% FT% FG% 3PT% FG% 3PT% FT%	13-25 6-13 10-14 13-25 6-10 15-17 26-50 12-23 25-31	52.0% 46.2% 71.4% 52.0% 60.0% 88.2% 52.0% 52.2% 80.6%
22 24 1 2 3 0 14 5 11 Tear	Oudus Wahab F Zach Hicks F Ace Baktwin Jr. G D'Marco Dunn G Nick Kern G Kanye Clary Demetrius Lilley Jameel Brown Lee O'Byle n Demetrius Lilley	25:46 32:53 36:46 30:31 22:08 18:44 13:42 14:12	6-8 3-9 5-7 4-8 1-3 2-4 2-2 3-8 0-1	M-A 0-0 3-6 3-4 2-3 0-0 1-1 0-0 3-8 0-1	M-A 2-2 5-6 9-9 2-2 4-4 3-6 0-0 0-2 0-0		IR D 4 3 1 5 2 2 1 2 2 2 2 2 2 1 2 2 3 1 4 3 5 2 6 1 7 1 8 1 9 1 10 1 10 1 10 1	R TO 3 7 5 6 2 2 2 2 2 3 0 0 2 4 1 1 0 0	r PI 2 0 3 1 1 1 4 2 0	FD 2 3 7 1 2 4 1 1 1	TP 14 14 22 12 6 8 4 9 0 0	3 2 6 0 4 3 0 0 0 0 0 18	1 2 5 0 1 2 1 1 0 0 13	0 2 4 2 1 1 0 1 0	BS 0 1 0 0 0 0 0 0 0 0 0	BA 0 0 1 0 0 0 0 0 0 0	+/- 13 6 16 11 17 -5 -6 -4 2	2 nd GM	FG% 3PT% FT% FG% 3PT% FG% 3PT% FT%	13-25 6-13 10-14 13-25 6-10 15-17 26-50 12-23 25-31	52.0% 46.2% 71.4% 52.0% 60.0% 88.2% 52.0% 52.2% 80.6%
22 24 1 2 3 0 14 5 11 Tear	Oudus Wahab F Zach Hicks F Ace Baktwin Jr. G D'Marco Dunn G Nick Kern G Kanye Clary Demetrius Lilley Jameel Brown Lee O'Byle n Demetrius Lilley	25:46 32:53 36:46 30:31 22:08 18:44 13:42 14:12	6-8 3-9 5-7 4-8 1-3 2-4 2-2 3-8 0-1 26-50	M-A 0-0 3-6 3-4 2-3 0-0 1-1 0-0 3-8 0-1 12-23	M-A 2-2 5-6 9-9 2-2 4-4 3-6 0-0 0-2 0-0 0-2 0-0		Image Image <th< td=""><td>R TO 3 7 5 6 2 2 2 2 2 3 0 0 2 4 1 1 0 0 8 26</td><td>r PI 2 0 3 1 1 1 1 4 2 0 0</td><td>FD 2 3 7 1 2 4 1 1 1 1</td><td> TP 14 14 22 12 6 8 4 9 0 0 2 89 </td><td>3 2 6 0 4 3 0 0 0 0 0 0</td><td>1 2 5 0 1 2 1 1 1 0 0 13</td><td>0 2 4 2 1 1 0 1 0 1 0 1 0</td><td>BS 0 1 0 0 0 0 0 0 0 0 0 0 1 7 Fou</td><td>BA 0 0 1 0 0 0 0 0 0 0 0 0 0 1 1 1 1 5:::N</td><td>+/- 13 6 16 11 17 -5 -6 -4 2 10</td><td>2nd GM</td><td>FG% 3PT% FT% FG% 3PT% FG% 3PT% FT%</td><td>13-25 6-13 10-14 13-25 6-10 15-17 26-50 12-23 25-31</td><td>52.0% 46.2% 71.4% 52.0% 60.0% 88.2% 52.0% 52.2% 80.6%</td></th<>	R TO 3 7 5 6 2 2 2 2 2 3 0 0 2 4 1 1 0 0 8 26	r PI 2 0 3 1 1 1 1 4 2 0 0	FD 2 3 7 1 2 4 1 1 1 1	 TP 14 14 22 12 6 8 4 9 0 0 2 89 	3 2 6 0 4 3 0 0 0 0 0 0	1 2 5 0 1 2 1 1 1 0 0 13	0 2 4 2 1 1 0 1 0 1 0 1 0	BS 0 1 0 0 0 0 0 0 0 0 0 0 1 7 Fou	BA 0 0 1 0 0 0 0 0 0 0 0 0 0 1 1 1 1 5:::N	+/- 13 6 16 11 17 -5 -6 -4 2 10	2 nd GM	FG% 3PT% FT% FG% 3PT% FG% 3PT% FT%	13-25 6-13 10-14 13-25 6-10 15-17 26-50 12-23 25-31	52.0% 46.2% 71.4% 52.0% 60.0% 88.2% 52.0% 52.2% 80.6%
22 24 1 2 3 0 14 5 11 Tear Tota	Qudus Wahab F Zach Hicks F Ace Baldwin Jr. G D'Marco Dunn G Kanye Clary Demetrus Lilley Jameel Brown Leo O'Boyle n 1 Iso	25:46 32:53 36:46 30:31 22:08 18:44 13:42 14:12 05:18 PSL	6-8 3-9 5-7 4-8 1-3 2-4 2-2 3-8 0-1 26-50	M-A 0-0 3-6 3-4 2-3 0-0 1-1 0-0 3-8 0-1 12-23 Points	M-A 2-2 5-6 9-9 2-2 4-4 3-6 0-0 0-2 0-0 25-3		Image: Non-Weight of the second sec	R TO 3 7 5 6 2 2 2 2 2 3 0 0 2 4 1 1 0 0 8 26	r PI 2 0 3 1 1 1 1 1 2 0 0 0 0 0 1 4 2 0 0 0 0 0 1 1 1 1 1 1 1 2 0 0 3 3 1 1 1 1 1 1 1 1 1 1 1 1 1 1 1 1	FD 2 3 7 1 2 4 1 1 1 1	TP 14 14 22 12 6 8 4 9 0 0	3 2 6 0 4 3 0 0 0 0 1 8 Te	1 2 5 0 1 2 1 1 2 1 1 0 0 1 3 sechn	0 2 4 2 1 1 1 0 1 0 0 1 1 0 0 1 1 0 0 0 0 1 0 0 0 1 0 0 1 0 0 1 0 1 0 0 1 0 0 1 0 0 1 0 0 0 1 0 0 0 0 1 0	BS 0 1 0 0 0 0 0 0 0 0 0 0 0 0 0 0 0 0 0	BA 0 0 1 0 0 0 0 0 0 0 0 0 0 1 1 s::N	+/- 13 6 16 11 17 -5 -6 -4 2 10	2 nd GM	FG% 3PT% FT% FG% 3PT% FG% 3PT% FT%	13-25 6-13 10-14 13-25 6-10 15-17 26-50 12-23 25-31	52.0% 46.2% 71.4% 52.0% 60.0% 88.2% 52.0% 52.2% 80.6%
22 24 1 2 3 0 14 5 11 Tea Tota Bigg	Qudus Wahab F Zach Hicks F Zach Hicks G D'Marco Dum G D'Marco Dum G Nick Kern G Kanye Clary Demetrius Lilley Jameel Brown Leo O'Boyle n Is Is IOWA yest lead 7 (1 st 14:25)	25:46 32:53 36:46 30:31 22:08 18:44 13:42 14:12 05:18 PSI 11 (2 nd	6-8 3-9 5-7 4-8 1-3 2-4 2-2 3-8 0-1 26-50	M-A 0-0 3-6 3-4 2-3 0-0 1-1 0-0 3-8 0-1 12-23 Points Turno	M-A 2-2 5-6 9-9 2-2 4-4 3-6 0-0 0-2 0-0 25-3		R D 4 3 1 5 2 2 2 2 2 2 2 2 3 1 0 1 0 1 0 1 0 1 0 1 1 1	R TO 3 7 5 6 2 2 2 2 2 3 0 0 2 4 1 1 0 0 8 26	r PI 2 0 3 1 1 1 1 4 2 0 0 1 4 2 0 0 1 4 2 0 0 1 4 2 1 4 2 0 0 1 1 1 1 1 4 2 0 0 3 3 1 1 1 1 1 4 2 0 0 3 3 1 1 1 1 1 1 1 1 1 1 1 1 1 1 1 1	FD 2 3 7 1 2 4 1 1 1 1	 TP 14 14 22 12 6 8 4 9 0 0 2 89 	3 2 6 0 4 3 0 0 0 0 1 8 Te	1 2 5 0 1 2 1 1 2 1 1 0 0 1 3 sechn	0 2 4 2 1 1 0 1 0 1 0 1 0	BS 0 1 0 0 0 0 0 0 0 0 0 0 1 7 Fou	BA 0 0 1 0 0 0 0 0 0 0 0 0 0 1 1 s::N	+/- 13 6 16 11 17 -5 -6 -4 2 10	2 nd GM	FG% 3PT% FT% FG% 3PT% FG% 3PT% FT%	13-25 6-13 10-14 13-25 6-10 15-17 26-50 12-23 25-31	52.0% 46.2% 71.4% 52.0% 60.0% 88.2% 52.0% 52.2% 80.6%
22 24 1 2 3 0 14 5 11 Tean Tota Bigg Bes	Outsis Wahab F Zach Hicks F Ace Badwin Jr. G D'Marco Dunn G D'Marco Dunn G Marco Dunn G Demetrus Liley Jameel Brown Lao O'Boyle n Is IOWA Scoring Run (g2m ² g54) Scoring Run (g2m ² g54)	25:46 32:53 36:46 30:31 22:08 18:44 13:42 14:12 05:18 PSL 11 (2 nd 11 (1 st 6	6-8 3-9 5-7 4-8 1-3 2-4 2-2 3-8 0-1 26-50	M-A 0-0 3-6 3-4 2-3 0-0 1-1 0-0 3-8 0-1 12-23 12-23 Points Turno Paint	M-A 2-2 5-6 9-9 2-2 4-4 3-6 0-0 0-2 0-0 0 25-3 \$. CC	Image: Non-Weight of the second sec	R TO 3 7 5 6 2 2 2 2 2 2 3 0 0 0 2 4 1 1 0 0 8 26	r PI 2 0 3 1 1 1 1 4 2 0 0 1 4 2 0 0 1 4 2 0 0 1 4 2 0 0 1 1 1 1 1 1 1 2 0 0 3 3 1 1 1 1 1 1 4 2 0 0 0 3 3 1 1 1 1 1 1 1 1 1 1 1 1 1 1 1	FD 2 3 7 1 2 4 1 1 1 1 1 1 1	TP 14 14 14 12 12 6 8 4 9 0 0 0 2 89 erioc	3 2 6 0 4 3 0 0 0 0 0 0 0 1 8 Te	1 2 5 0 1 2 1 1 2 1 1 0 0 1 3 1 3 echn St	0 2 4 2 1 1 0 1 0 1 0 1 0 0 1 0 0 1 0 0 1 0 0 1 0 0 2 2 4 4 2 1 1 1 0 0 1 1 0 0 1 1 0 0 1 1 0 0 1 1 0 0 1 1 0 0 1 1 0 0 1 1 0 1 1 0 1 0 1 0 1 0 1 0 1 0 1 0 1 0 1 0 1 0 1 0 1 1 0 1 0 1 0 1 0 1 0 1 1 0 1 0 1 0 1 0 1 0 1 0 1 0 1 0 1 0 1 0 1 0 1 0 1 0 1 0 1 0 1 0 1 0 1 0 1 1 1 0 1 0 1 0 1 0 1 0 1 0 1 0 1 0 1 0 1 0 1 0 1 0 1 1 0 1 0 1 0 1 0 1 0 1 0 1 0 1 0 1 0 1 0 1 0 1 0 1 0 1 1 0 1	BS 0 1 0 0 0 0 0 0 0 0 0 0 0 0 0 0 0 0 0	BA 0 0 1 0 0 0 0 0 0 0 0 0 0 1 1 s::N	+/- 13 6 16 11 17 -5 -6 -4 2 10	2 nd GM	FG% 3PT% FT% FG% 3PT% FG% 3PT% FT%	13-25 6-13 10-14 13-25 6-10 15-17 26-50 12-23 25-31	52.0% 46.2% 71.4% 52.0% 60.0% 88.2% 52.0% 52.2% 80.6%
22 24 1 2 3 0 14 5 11 Tea Tota Bigg Bes	Qudus Wahab F Zach Hicks F Zach Hicks G D'Marco Dunn G D'Marco Dunn G Nick Kern G Demetrius Liley Jameel Brown Lao O'Boyle n n Socring Run (2 rd 9.54) Scoring Run (2 rd 9.54) G Changes	25:46 32:53 36:46 30:31 22:08 18:44 13:42 14:12 05:18 PSL 11 (2 nd 11 (1 st 6	6-8 3-9 5-7 4-8 1-3 2-4 2-2 3-8 0-1 26-50	M-A 0-0 3-6 3-4 2-3 0-0 1-1 0-0 0-1 12-23 Points Turno Paint Secon	MAA 2-22 5-6 9-9 2-2 4-4 3-6 0-0 0-2 0-0 0 2-2 3-6 0-0 0-2 0-0 0 -2 25-3 *		R D 4 3 1 5 0 2 0 2 0 1 2 2 0 1 0 1 0 1 0 1 0 1 0 1 0 1 1 4 1 4	R TO 3 7 5 6 2 2 2 2 2 2 2 3 0 0 2 4 1 1 0 0 8 26 5 6 6 3	r PI 2 0 3 1 1 1 1 4 2 0 0 1 4 2 0 0 1 4 2 0 0 1 4 2 1 4 2 0 0 1 1 1 1 1 2 0 0 3 3 1 1 1 1 4 2 0 0 3 3 1 1 1 1 1 1 1 4 2 0 0 3 3 1 1 1 1 1 1 1 1 1 1 1 1 1 1 1 1	FD 2 3 7 1 2 4 1 1 1 1 1 1 1	 TP 14 14 22 12 6 8 4 9 0 0 2 89 	3 2 6 0 4 3 0 0 0 0 0 0 0 1 8 Te	1 2 5 0 1 2 1 1 2 1 1 0 0 1 3 sechn	0 2 4 2 1 1 1 0 1 0 0 1 1 0 0 1 1 0 0 0 0 1 0 0 0 1 0 0 0 2 4 1 1 0 0 0 1 0 0 1 0 0 1 0 0 0 1 0 0 0 0 1 0	BS 0 1 0 0 0 0 0 0 0 0 0 0 0 0 0 0 0 0 0	BA 0 0 1 0 0 0 0 0 0 0 0 0 0 1 1 s::N	+/- 13 6 16 11 17 -5 -6 -4 2 10	2 nd GM	FG% 3PT% FT% FG% 3PT% FG% 3PT% FT%	13-25 6-13 10-14 13-25 6-10 15-17 26-50 12-23 25-31	52.0% 46.2% 71.4% 52.0% 60.0% 88.2% 52.0% 52.2% 80.6%
22 24 1 2 3 0 14 5 11 Teal Tota Bigg Bes Lead	Outsis Wahab F Zach Hicks F Ace Badwin Jr. G D'Marco Dunn G D'Marco Dunn G Marco Dunn G Demetrus Liley Jameel Brown Lao O'Boyle n Is IOWA Scoring Run (g2m ² g54) Scoring Run (g2m ² g54)	25:46 32:53 36:46 30:31 22:08 18:44 13:42 14:12 05:18 PSL 11 (2 nd 11 (1 st 6	6-8 3-9 5-7 4-8 1-3 2-4 2-2 3-8 0-1 26-50 J (26-50) (21) (1) (21) (1) (2) (2) (2) (2) (2) (2) (2) (2	M-A 0-0 3-6 3-4 2-3 0-0 1-1 0-0 3-8 0-1 12-23 12-23 Points Turno Paint	MAA 2-22 5-6 9-9 2-2 4-4 3-6 0-0 0-2 0-0 0 25-3 2 5-3 8 from vers d Cha		Image: Non-Weight of the second sec	R TO 3 7 5 6 2 2 2 2 2 2 2 3 0 0 2 4 1 1 0 0 8 26 6 3 0 0	r PI 2 0 3 1 1 1 1 4 2 0 0 1 4 2 0 0 1 4 2 0 0 1 4 2 0 0 1 1 1 1 1 1 1 2 0 0 3 3 1 1 1 1 1 1 4 2 0 0 0 3 3 1 1 1 1 1 1 1 1 1 1 1 1 1 1 1	FD 2 3 7 1 2 4 1 1 1 1 1 1 1 1 1 1 1 1	TP 14 14 14 22 12 6 8 4 9 0 0 0 2 89 erioc	3 2 6 0 4 3 0 0 0 0 0 0 1 18 To 1 18 To 1 18 4 3 18 18 18 18 18 18 18 18 18 18 18 18 18	1 2 5 0 1 2 1 1 2 1 1 0 0 1 3 1 3 echn St	0 2 4 2 1 1 0 1 0 1 0 1 0 0 1 0 0 1 0 0 1 0 0 1 0 0 2 2 4 4 2 1 1 1 0 0 1 1 0 0 1 1 0 0 1 1 0 0 1 1 0 0 1 1 0 0 1 1 0 0 1 1 0 1 1 0 1 0 1 0 1 0 1 0 1 0 1 0 1 0 1 0 1 0 1 0 1 1 0 1 0 1 0 1 0 1 0 1 1 0 1 0 1 0 1 0 1 0 1 0 1 0 1 0 1 0 1 0 1 0 1 0 1 0 1 0 1 0 1 0 1 0 1 0 1 1 1 0 1 0 1 0 1 0 1 0 1 0 1 0 1 0 1 0 1 0 1 0 1 0 1 1 0 1 0 1 0 1 0 1 0 1 0 1 0 1 0 1 0 1 0 1 0 1 0 1 0 1 1 0 1	BS 0 1 0 0 0 0 0 0 0 0 0 0 0 0 0 0 0 0 0	BA 0 0 1 0 0 0 0 0 0 0 0 0 0 0 0 0 0 0 0	+/- 13 6 16 11 17 -5 -6 -4 2 10	2 nd GM	FG% 3PT% FT% FG% 3PT% FG% 3PT% FT%	13-25 6-13 10-14 13-25 6-10 15-17 26-50 12-23 25-31	52.0% 46.2% 71.4% 52.0% 60.0% 88.2% 52.0% 52.2% 80.6%

International Action					02/02/2	24 Ca	Oh rver-	ketball io St lawkey 24 Mer	. at	low ena ,	a Iowa		wa		o	fficial	s: Dou	g Sirmons, John	Game Du Attend	me: 6:00 F iration: 2: fance: 9,9 Brooks We
nio St //		не	FG	-9 (3-8 3P) FT	Be	boi	inds	Fo	uls	1				Blo	cks		Shooti	ng By Pe	eriod
NO. Name		Min	M-A	M-A	M-A			тот		FD	TP	AS	то	ST	BS	BA	+/-	1 st FG%	16-31	51.6%
10 Jamison Battle	F	25:10	6-12	3-5	2-2	1	2	3	2	2	17	0	4	1	0	0	0	3PT%	3-6	50.0%
34 Felix Okpara	С	31:26	5-7	0-0	4-6	7	1	8	3	5	14	2	2	2	2	0	-8	FT%	3-3	1009
1 Roddy Gayle Jr.	G	37:52	4-12	1-4	3-3	1	3	4	2	3	12	3	2	1	0	2	2	2nd FG%	11-27	40.79
2 Bruce Thornton	G	35:18	4-8	2-4	4-4	0	2	2	3	2	14	5	0	0	0	1	-6	- 3PT%	4-10	40.09
12 Evan Mahaffey	G	30:41	3-7	0-0	0-0	2	3	5	5	0	6	4	0	0	1	0	0	FT%	13-18	72.29
21 Devin Royal		17:21	4-8	0-1	1-2	1	2	3	3	1	9	0	1	0	0	1	2	GM FG%	27-58	46.6%
23 Zed Key		03:14	0-1	0-0	0-0	0	2	2	0	0	0	1	0	0	0	1	0	3PT%	7-16	43.89
4 Dale Bonner		13:16	1-3	1-2	2-4	0	1	1	0	3	5	0	0	0	0	1	-3	FT%	16-21	76.29
15 Bowen Hardman		05:42	0-0	0-0	0-0	0	0	0	0	0	0	0	0	0	0	0	3	Dead	Ball Rebo	ounds: 4,
leam 🛛						1	1	2			0		1							
lotals 1			27-58	7-16	16-21	13	17	30	18	16	77	15	10	4	3	6	-2			
owa - 79		Re	cord: 13	-9 (5-6)							Т	echn	ical	Foul	s::N	ONE			
			FG	3P	FT	Re	ebou	Inds	Fo	uls	тр	AS	то	ST	Blo	cks	+/-	Shooti	ng By Pe	eriod
NO. Name		Min	M-A	M-A	M-A	OR	DR	тот	PF	FD		AS	10	31	BS	BA	+/-	1 st FG%	15-30	50.0%
23 Ben Krikke	F	32:58	4-9	0-0	0-0	1	1	2	1	2	8	3	0	1	1	1	1	3PT%	2-6	33.39
32 Owen Freeman	F	21:53	3-5	0-0	1-2	2	5	7	3	2	7	1	2	1	1	1	2	FT%	4-5	809
4 Josh Dix	G	28:03	7-10	1-2	0-0	0	0	0	0	1	15	1	1	0	0	1	2	2nd FG%	14-24	58.39
11 Tony Perkins	G	32:38	6-12	0-1	8-9	1	6	7	1	6	20	4	0	1	0	0	6	3PT%	1-4	25.09
20 Payton Sandfort	G	·····	6-11	2-6	1-2	0	3	3	3	1	15	2	2	2	2	0	-1	FT%	14-17	82.49
13 Ladji Dembele		19:43	1-2	0-0	0-0	3	2	5	4	0	2	0	1	1	1	0	4	GM FG%	29-54	53.79
		15:13	1-3	0-1	8-8	0	2	2	3	5	10	0	1	0	1	0	1	3PT%	3-10	30.09
						0	0	0	0	1	2	0	1	0	0	0	-1	ET%	18-22	81.89
5 Dasonte Bowen		04:46	1-1	0-0	0-1	-		-				~						F176	10-22	01.07
5 Dasonte Bowen 24 Pryce Sandfort		04:44	0-0	0-0	0-0	0	0	0	1	0	0	0	0	0	0	0	-1		Ball Rebo	
5 Dasonte Bowen						-		-				~								

IOWA 79, OHIO STATE 77

Totals			29-54	3-10	18-22	9 19	28	16	18	79	13	9	6	6	3	2
											Те	chn	ical	I Fouls	::N0	ONE
	OSU	IOWA	P	oints	from	OSI	NOI	A	Dos	ind	hu D	aria	40	coring	t	
Biggest lead	4 (1 st 17:53)	5 (2 nd 9:1		urnov		6	8		Per	100	1st			TOT	ł	
Best Scoring Run	7(1st 4:10)	8(2 nd 9:1	8) P	aint		40	38		-						t	
Lead Changes	1	0	S	econd	I Chanc	e 11	12	!	OSU		38	3	19	77		
Times Tied	1	5	F	Fast Breaks		0	17	·	10	wA	36	4	3	79	t	
Time with Lead	11:50	19:50	В	ench		14	14			ΨA	30	4	0	,9	1	



22

IOWA 90, MINNESOTA 85

Feb. 11, 2024 | Iowa City, Iowa | Carver-Hawkeye Arena

NC	aa.						N 1/24 (linn Carver	esot Hawk	Box S a at keye A /s Bas	low ena ,	a lowa				c	Official	s: D.J. (Care	stensen, Bar		lance: 9,7
Minne	esota - 85		Re	cord: 1	5-8 (6-6)														-		
				FG	3P	FT	Re	bou	nds	Fou	Is .	τр	AS	то	ST	Blo	ocks	+/-	Г	Shooti	ng By Pe	eriod
NO.	Name		Min	M-A	M-A	M-A	OR	DR	тот	PF F	D	1	AS	10	51	BS	BA	+/-	1	st FG%	18-33	54.5%
3	Dawson Garc	ia F	23:38	7-8	1-1	3-4	0	7	7	0	2	18	3	1	1	2	0	18		3PT%	8-12	66.75
21	Pharrel Payne	F F	21:23	2-6	0-0	1-6	4	2	6	4	3	5	1	0	0	1	1	-13		FT%	7-8	87.5
0	Elijah Hawkins		23:13	1-6	0-2	0-0	2	3	5	5	0	2	6	2	1	0	0	-9	2	nd FG%	12-31	38.7
2	Mike Mitchell	Jr. G	32:40	5-11	5-8	2-2	0	2	2	1	1	17	4	2	2	0	1	2		3PT%	4-14	28.6
24	Cam Christie	G	40:00	5-11	3-8	2-2	0	4	4	0	2	15	3	1	1	0	1	-5		FT%	6-11	54.5
23	Parker Fox		21:45	5-11	0-0	0-0	4	1	5	5	0	10	2	1	0	1	1	1	G	GM FG%	30-64	46.95
4	Braeden Carri	ngton	29:06	5-11	3-7	5-5	1	1	2	2	3	18	2	1	2	0	2	-13		3PT%	12-26	46.2
1	Joshua Ola-Jo	oseph	05:33	0-0	0-0	0-0	0	1	1	1	0	0	0	0	0	0	0	-5		FT%	13-19	68.4
5	Isaiah Ihnen		02:31	0-0	0-0	0-0	0	1	1	3	0	0	0	1	0	0	0	0	-	Dead	Ball Rebo	unds: 3
33	Jack Wilson		00:11	0-0	0-0	0-0	0	0	0	1	0	0	0	1	0	0	0	-1				
Tear	n						1	1	2			0		0								
	lo			30-64	12-26	13-19	10	23	35	22 1	1 3	85	21	10	7	4	6	-				
			Re	cord: 1	1-10 (6-	7)							Те	echn	ical	Fou	ils::N	-5 ONE				
			Re				Re	bour	ds	Foul	s ,	ΓP			ical ST	Fou				Shootii	ng By Pe	
owa NO.	- 90 Name	F	Min	Cord: 14 FG M-A	1-10 (6- 3P M-A	7) FT M-A	Rel	bour DR	ids rot	Foul PF F	s D		AS	то	ST	Fou Blo BS	IIS::N ocks BA	ONE +/-	1	st FG%	14-36	38.9
owa NO. 23	- 90	F an F	Min 17:27	cord: 14	4-10 (6- 3P M-A 0-0	7) FT M-A 0-0	Rel or	bour DR	ds	Foul PF F	s D	6	AS 0	TO	ST	Fou	IS::N DCKS BA	ONE +/- -2	1			38.9 25.0
owa NO. 23	- 90 Name Ben Krikke		Min 17:27 35:28	Cord: 14 FG M-A 3-5	1-10 (6- 3P M-A	7) FT M-A	Rel	bour DR	ids rot 2	Foul PF F	s D 1		AS	то	ST	Fou Blo BS 0	IIS::N ocks BA	ONE +/-	ľ	st FG% 3PT%	14-36 2-8	38.9 25.0 72.7
NO. 23 32	- 90 Name Ben Krikke Owen Freema	an F	Min 17:27 35:28 34:09	Cord: 14 FG M-A 3-5 7-13	4-10 (6- 3P M-A 0-0 0-0	7) FT M-A 0-0 3-5	Rel or 0 7	bour DR 2 7	ids rot 2 14	Foul PF F 2	s D 1 1	6 17	AS 0 4	TO 1 0	ST 0	Fou Blc BS 0 4	DCKS BA 1 2	ONE +/- -2 3	ľ	st FG% 3PT% FT%	14-36 2-8 8-11	38.9 25.0 72.7 58.6
NO. 23 32 4	- 90 Name Ben Krikke Owen Freema Josh Dix	an F G G	Min 17:27 35:28 34:09 36:30	cord: 14 FG M-A 3-5 7-13 2-6	3P M-A 0-0 0-0 0-0	7) FT M-A 0-0 3-5 0-0	Rel 0R 0 7 0	bour DR 2 7 2	ds гот 2 14 2	Foul PF F 2 1 2 2	s 1 D 1 1 1 0 1	6 17 4	AS 0 4 0	TO 1 0 1	ST 0 1 0	Fou Blc BS 0 4 0	DCks BA 1 2 0	+/- -2 3 6	ľ	st FG% 3PT% FT% nd FG%	14-36 2-8 8-11 17-29	38.9 25.0 72.7 58.6 42.9
NO. 23 32 4 11	- 90 Name Ben Krikke Owen Freema Josh Dix Tony Perkins	an F G Ort G	Min 17:27 35:28 34:09 36:30	Cord: 14 FG M-A 3-5 7-13 2-6 4-7	3P M-A 0-0 0-0 0-0 0-0 0-0	7) FT M-A 0-0 3-5 0-0 10-13	Rel 0R 0 7 0 0	DR 2 7 2 6	ds гот 2 14 2 6	Foul PF F 2 1 2 2	s 1 D 1 1 1 3 2	6 17 4 18	AS 0 4 0 4	TO 1 0 1 2	ST 0 1 0 3	Bic BS 0 4 0 2	DCKS BA 1 2 0	+/- -2 3 6 -4	2	st FG% 3PT% FT% and FG% 3PT%	14-36 2-8 8-11 17-29 3-7	38.9 25.0 72.7 58.6 42.9 88.2
NO. 23 32 4 11 20	90 Name Ben Krikke Owen Freema Josh Dix Tony Perkins Payton Sandfo	an F G Ort G	Min 17:27 35:28 34:09 36:30 36:24	cord: 14 FG M-A 3-5 7-13 2-6 4-7 7-17	3P M-A 0-0 0-0 0-0 0-0 0-0 2-8	7) FT M-A 0-0 3-5 0-0 10-13 5-5	Rel 0R 0 7 0 0 3	DR 2 7 2 6 5	ds rot 2 14 2 6 8	Foul PF F 2 1 2 1 2 1 1 3	s 1 D 1 1 1 3 2 0 1	6 17 4 18 21	AS 0 4 0 4 4	TO 1 0 1 2 2	ST 0 1 0 3 3	Fou BIC BS 0 4 0 2 0	0 0 0 0 1 0 1 0 0	+/- -2 3 6 -4 -2	2	st FG% 3PT% FT% and FG% 3PT% FT%	14-36 2-8 8-11 17-29 3-7 15-17	38.9 25.0 72.7 58.6 42.9 88.2 47.7
NO. 23 32 4 11 20 13	- 90 Name Ben Krikke Owen Freema Josh Dix Tony Perkins Payton Sandft Ladji Dembele	an F G Ort G a Iffery	Min 17:27 35:28 34:09 36:30 36:24 02:27	Cord: 14 FG M-A 3-5 7-13 2-6 4-7 7-17 0-0	3P M-A 0-0 0-0 0-0 0-0 0-0 2-8 0-0	7) FT M-A 0-0 3-5 0-0 10-13 5-5 0-0	Rel 0R 0 7 0 0 3 0	DR 2 7 2 6 5 0	ds rot 2 14 2 6 8 0	Foul PF F 2 0 2 2 2 1 1 3 0 0	s 1 D 1 1 1 3 2 3 2	6 17 4 18 21 0	AS 0 4 0 4 4 0	TO 1 0 1 2 2 1	ST 0 1 0 3 3 0	Bio BS 0 4 0 2 0 0	0 0 0 0 0 1 0 0 0 0	+/- -2 3 6 -4 -2 -2 -2	2	st FG% 3PT% FT% and FG% 3PT% FT% GM FG%	14-36 2-8 8-11 17-29 3-7 15-17 31-65	38.9 25.0 72.7 58.6 42.9 88.2 47.7 33.3
NO. 23 32 4 11 20 13 22	90 Name Ben Krikke Owen Freema Josh Dix Tony Perkins Payton Sandft Ladji Dembele Patrick McCa	an F G Ort G Iffery rt	Min 17:27 35:28 34:09 36:30 36:24 02:27 25:17	cord: 14 FG M-A 3-5 7-13 2-6 4-7 7-17 0-0 7-12	4-10 (6- 3P M-A 0-0 0-0 0-0 0-0 2-8 0-0 2-5	7) FT M-A 0-0 3-5 0-0 10-13 5-5 0-0 5-5	Rel 0R 0 7 0 0 3 0 1	DR 2 7 2 6 5 0	ds rot 2 14 2 6 8 0 2	Foul PF F 2 1 2 1 1 1 1 1	s 1 D 1 1 1 0 1 3 2 1	6 17 4 18 21 0 21	AS 0 4 0 4 4 0 2	TO 1 2 2 1 0	ST 0 1 0 3 3 0 0	Bio BS 0 4 0 2 0 0 0	DCks BA 1 2 0 1 0 0 0 0	ONE +/- -2 3 6 -4 -2 -2 26	2	st FG% 3PT% FT% and FG% 3PT% FT% 3PT% FT%	14-36 2-8 8-11 17-29 3-7 15-17 31-65 5-15	38.9' 25.0' 72.7' 58.6' 42.9' 88.2' 47.7' 33.3' 82.1'
NO. 23 32 4 11 20 13 22 24	90 Ben Krikke Owen Freema Josh Dix Tony Perkins Payton Sandf Ladji Dembele Patrick McCa Pryce Sandfor	an F G Ort G Iffery rt	Min 17:27 35:28 34:09 36:30 36:24 02:27 25:17 07:19	cord: 14 FG M-A 3-5 7-13 2-6 4-7 7-17 0-0 7-12 1-4	3P M-A 0-0 0-0 0-0 0-0 0-0 2-8 0-0 2-5 1-2	7) FT M-A 0-0 3-5 0-0 10-13 5-5 0-0 5-5 0-0 5-5 0-0	Rel 0R 0 7 0 0 3 0 1 0	DR 2 7 2 6 5 0 1 2	ds rot 2 14 2 6 8 0 2 2 2	Foul PF F 2 1 2 1 1 3 0 1 1 3 0 1 1 3	s 1 D 1 1 1 0 1 3 2 1 0	6 17 4 18 21 0 21 3	AS 0 4 0 4 4 0 2 0	TO 1 2 2 1 0 0	ST 0 1 0 3 3 0 0 0 0	Bio BS 0 4 0 2 0 0 0 0 0 0	DCks BA 1 2 0 1 0 0 0 0 0	+/- -2 3 6 -4 -2 26 9	2	st FG% 3PT% FT% and FG% 3PT% FT% 3PT% FT%	14-36 2-8 8-11 17-29 3-7 15-17 31-65 5-15 23-28	38.9 25.0 72.7 58.6 42.9 88.2 47.7 33.3 82.1
NO. 23 32 4 11 20 13 22 24 5	90 Name Ben Krikke Owen Freema Josh Dix Tony Perkins Payton Sandft Ladji Dembele Patrick McCa Pryce Sandfo Dasonte Bow Brock Harding	an F G Ort G Iffery rt	Min 17:27 35:28 34:09 36:30 36:24 02:27 25:17 07:19 03:49	cord: 14 FG M-A 3-5 7-13 2-6 4-7 7-17 0-0 7-12 1-4 0-1 0-0	3P M-A 0-0 0-0 0-0 0-0 2-8 0-0 2-5 1-2 0-0 0-0 0-0	7) FT M-A 0-0 3-5 0-0 10-13 5-5 0-0 5-5 0-0 5-5 0-0 0-0 0-0	Rel or 0 7 0 0 3 0 1 0 0	DR 2 7 2 6 5 0 1 2 0	ads rot 2 14 2 6 8 0 2 2 0	Foul PF F 2 1 2 1 1 3 0 1 1 3 0 1 1 3	s b 1 1 1 1 1 1 1 1	6 17 4 118 221 0 221 3 0 0 0 0	AS 0 4 0 4 4 0 2 0 0	TO 1 0 1 2 2 1 0 0 0 0 0 0	ST 0 1 0 3 3 0 0 0 0 0	Bic BS 0 4 0 2 0 0 0 0 0 0 0 0 0	DCks BA 1 2 0 1 0 0 0 0 0 0 0	+/- -2 3 6 -4 -2 -2 26 9 -13 4	2	st FG% 3PT% FT% and FG% 3PT% FT% 3PT% FT%	14-36 2-8 8-11 17-29 3-7 15-17 31-65 5-15 23-28	38.9 25.0 72.7 58.6 42.9 88.2 47.7 33.3 82.1
0wa 23 32 4 11 20 13 22 24 5 2 2 Tear	90 Name Ben Krikke Owen Freema Josh Dix Tony Perkins Payton Sandft Ladij Dembele Patrick McCa Pryce Sandfor Dasonte Bowu Brock Harding n	an F G Ort G Iffery rt	Min 17:27 35:28 34:09 36:30 36:24 02:27 25:17 07:19 03:49	cord: 14 FG M-A 3-5 7-13 2-6 4-7 7-17 0-0 7-12 1-4 0-1	3P M-A 0-0 0-0 0-0 0-0 2-8 0-0 2-5 1-2 0-0 0-0 0-0	7) FT M-A 0-0 3-5 0-0 10-13 5-5 0-0 5-5 0-0 5-5 0-0 0-0 0-0	Rei 07 0 0 3 0 1 0 0 0 0 0 3 3 0 1 0 0 3 3	bour 2 7 2 6 5 0 1 2 0 0 0 0 0	ads rot 2 14 2 6 8 0 2 2 0 0 0	Foul PF F 2 1 2 1 1 3 0 1 1 3 0 1 1 3	s b 1 1 1 1 1 1 1 1	6 17 4 18 21 0 21 3 0 0	AS 0 4 0 4 4 0 2 0 0 0 0 0 1 4	TO 1 0 1 2 2 1 0 0 0 0 0 7	ST 0 1 0 3 3 0 0 0 0 0 0 0 7	Bic Bis 0 4 0 2 0 0 0 0 0 0 0 0 0 0 0 0 0	BA 1 2 0 1 0	+/- -2 3 6 -4 -2 -2 26 9 -13 4 5	2	st FG% 3PT% FT% and FG% 3PT% FT% 3PT% FT%	14-36 2-8 8-11 17-29 3-7 15-17 31-65 5-15 23-28	38.9' 25.0' 72.7' 58.6' 42.9' 88.2' 47.7' 33.3' 82.1'
owa 23 32 4 11 20 13 22 24 5 2	90 Name Ben Krikke Owen Freema Josh Dix Tony Perkins Payton Sandft Ladij Dembele Patrick McCa Pryce Sandfor Dasonte Bowu Brock Harding n	an F G Ort G Ø ffery rt en	Min 17:27 35:28 34:09 36:30 36:24 02:27 25:17 07:19 03:49 01:10	cord: 14 FG M-A 3-5 7-13 2-6 4-7 7-17 0-0 7-12 1-4 0-1 0-0 31-65	3P M-A 0-0 0-0 0-0 0-0 2-8 0-0 2-5 1-2 0-0 0-0 0-0	7) FT M-A 0-0 3-5 0-0 10-13 5-5 0-0 5-5 0-0 5-5 0-0 0-0 0-0	Rei 07 0 0 3 0 1 0 0 0 0 0 3 3 0 1 0 0 3 3	bour 2 7 2 6 5 0 1 2 0 0 0 0 0	ds rot 2 14 2 6 8 0 2 2 0 0 0 3	Foul PF F 2 1 2 2 2 1 1 3 0 1 1 3 0 1 1 4 0 1 0 1	s b 1 1 1 1 1 1 1 1	6 17 4 118 221 0 221 3 0 0 0 0	AS 0 4 0 4 4 0 2 0 0 0 0 0 1 4	TO 1 0 1 2 2 1 0 0 0 0 0 7	ST 0 1 0 3 3 0 0 0 0 0 0 0 7	Bic Bis 0 4 0 2 0 0 0 0 0 0 0 0 0 0 0 0 0	00000000000000000000000000000000000000	+/- -2 3 6 -4 -2 -2 26 9 -13 4 5	2	st FG% 3PT% FT% and FG% 3PT% FT% 3PT% FT%	14-36 2-8 8-11 17-29 3-7 15-17 31-65 5-15 23-28	38.9' 25.0' 72.7' 58.6' 42.9' 88.2' 47.7' 33.3' 82.1'
00wa 23 32 4 11 20 13 22 24 5 2 7 Tear	90 Name Ben Krikke Owen Freem Josh Dix Tony Perkins Payton Sandf Ladj Dembele Patrick McCa Pryce Sandfo Dasonte Bow Brock Harding n Is	an F G Opt G Iffery rt en 3 MINN	Min 17:27 35:28 34:09 36:30 36:24 02:27 25:17 07:19 03:49 01:10	Cord: 14 FG M-A 3-5 7-13 2-6 4-7 7-17 0-0 7-12 1-4 0-1 0-0 31-65 MA	3P M-A 0-0 0-0 0-0 0-0 2-8 0-0 2-5 1-2 0-0 0-0 0-0 5-15	7) FT M-A 0-0 3-5 0-0 10-13 5-5 0-0 5-5 0-0 5-5 0-0 0-0 0-0	Re or 0 7 0 0 3 0 1 0 0 3 1 1 1 1 4	bour 2 7 2 6 5 0 1 2 0 0 0 0 0	ads rot 2 14 2 6 8 0 2 2 0 0 0 3 3 9	Foul PF F 2 1 2 2 2 1 1 3 0 1 1 3 0 1 1 4 0 1 0 1	s D 1 1 1 1 1 1 1 1 1 1 3 2 1 1 1 2 2 5 5 5 5 5 5 5 5 5 5 5 5 5	6 17 4 18 21 0 21 3 0 0 0 0 0 0	AS 0 4 0 4 0 2 0 0 0 14 Te	TO 1 0 1 2 2 1 0 0 0 0 0 0 7 echn	ST 0 1 0 3 3 0 0 0 0 0 0 0 0 7 7	Blc Bs 0 4 0 2 0 0 0 0 0 0 0 0 0 0 Fou	Docks BA 1 2 0 1 0 0 0 0 0 0 0 0 0 0 0 0 0 0 0 0	+/- -2 3 6 -4 -2 26 9 -13 4 5 ONE	2	st FG% 3PT% FT% and FG% 3PT% FT% 3PT% FT%	14-36 2-8 8-11 17-29 3-7 15-17 31-65 5-15 23-28	38.9' 25.0' 72.7' 58.6' 42.9' 88.2' 47.7' 33.3' 82.1'
NO. 23 32 4 11 20 13 22 24 5 2 7 Tear Tota	90 Name Ben Krikke Owen Freem Josh Dix Tony Perkins Payton Sandf Ladj Dembele Patrick McCa Pryce Sandfo Dasonte Bow Brock Harding n Is	an F G Ort G Ø ffery rt en	Min 17:27 35:28 34:09 36:30 36:24 02:27 25:17 07:19 03:49 01:10	Cord: 14 FG M-A 3-5 7-13 2-6 4-7 7-17 0-0 7-12 1-4 0-1 0-0 31-65 MA	1-10 (6- 3P M-A 0-0 0-0 0-0 2-8 0-0 2-5 1-2 0-0 0-0 5-15 Poin	7) FT M-A 0-0 3-5 0-0 10-13 5-5 0-0 5-5 0-0 5-5 0-0 0-0 0-0	Re 0R 0 7 0 0 3 0 1 0 0 3 1 1 1 1 4	2 7 2 6 5 0 1 2 0 0 0 2 5	dds rot 2 14 2 6 8 0 2 2 0 0 3 3 9	Foul PF F 2 - 2 - 2 - 2 - 2 - 2 - 2 - 2 - 2 - 1 - 1 - 0 - 1 - 0 - - 1 0 - - 1 - - - - - - - - - - - - - - -	s D 1 1 1 1 1 1 1 1 1 1 3 2 1 1 1 2 2 5 5 5 5 5 5 5 5 5 5 5 5 5	6 17 4 18 21 0 21 3 0 0 0 0 0 0	AS 0 4 0 4 0 2 0 0 0 14 Te	TO 1 0 1 2 2 1 0 0 0 0 0 7 echn	ST 0 1 0 3 3 0 0 0 0 0 0 0 0 7 ical	Bic Bic Bic Bic Bic Bic Bic Bic Bic C C C C C C C C	Docks BA 1 2 0 1 0 0 0 0 0 0 0 0 0 0 0 0 0 0 0 0	+/- -2 3 6 -4 -2 26 9 -13 4 5 ONE	2	st FG% 3PT% FT% and FG% 3PT% FT% 3PT% FT%	14-36 2-8 8-11 17-29 3-7 15-17 31-65 5-15 23-28	38.9' 25.0' 72.7' 58.6' 42.9' 88.2' 47.7' 33.3' 82.1'
NO. 23 32 4 11 20 13 22 24 5 2 2 Tear Tota Bigg	90 Name Ben Krikke Owen Freem Josh Dix Tony Perkins Payton Sandf Ladj Dembele Patrick McCa Pryce Sandfo Dasonte Bow Brock Harding n Is	an F G Opt G Iffery rt en 3 MINN	Min 17:27 35:28 34:09 36:30 36:24 02:27 25:17 07:19 03:49 01:10	Cord: 1 ¹ FG M-A 3-5 7-13 2-6 4-7 7-17 0-0 7-12 1-4 0-1 0-0 31-65 31-65 WA 0:07)	1-10 (6- 3P M-A 0-0 0-0 0-0 2-8 0-0 2-5 1-2 0-0 0-0 5-15 Poin	7) FT M-A 0-0 3-5 0-0 10-13 5-5 0-0 5-5 0-0 0-0 0-0 0-0 23-28 ts from overs	Re 0R 0 7 0 0 3 0 1 0 0 3 1 1 1 1 4	2 7 2 6 5 0 1 2 0 0 0 2 5 MIN	Indis In	Foul PF F 2 1 2 2 2 1 1 3 0 1 0 1 0 1 0 1 0 1 0 1 0 1 0 1	s 1) 1 1 1 0 1 3 2 1) 2 2 9 P	6 17 4 18 21 0 21 3 0 0 0 0 0 0 0 0 0 0 0 0 0 0 0 0 0 0	AS 0 4 0 4 4 0 2 0 0 0 0 14 Te od b	TO 1 0 1 2 2 1 0 0 0 0 0 0 7 echn y Pee	ST 0 1 0 3 3 0 0 0 0 0 0 0 0 0 0 0 0 0	Bic Bic Bic Bic Bic C C C C C C C C	Docks BA 1 2 0 1 0 1 0 1 0 1 1 1 1 1 1 1 1 <td>+/- -2 3 6 -4 -2 26 9 -13 4 5 ONE</td> <td>2</td> <td>st FG% 3PT% FT% and FG% 3PT% FT% 3PT% FT%</td> <td>14-36 2-8 8-11 17-29 3-7 15-17 31-65 5-15 23-28</td> <td>38.9' 25.0' 72.7' 58.6' 42.9' 88.2' 47.7' 33.3' 82.1'</td>	+/- -2 3 6 -4 -2 26 9 -13 4 5 ONE	2	st FG% 3PT% FT% and FG% 3PT% FT% 3PT% FT%	14-36 2-8 8-11 17-29 3-7 15-17 31-65 5-15 23-28	38.9' 25.0' 72.7' 58.6' 42.9' 88.2' 47.7' 33.3' 82.1'
owa 23 32 4 11 20 13 22 24 5 2 Tear Tota Bigg	90 Name Ben Krikke Owen Freema Josh Dix Tony Perkins Payton Sandt Ladj Dembele Patrick McCa Patrick McCa Pryce Sandto Dasonte Bow Brock Harding n Is est lead	an F G G ort G e ffery rt en 3 MINN 20 (2 nd 16:11)	Min 17:27 35:28 34:09 36:30 36:24 02:27 25:17 07:19 03:49 01:10 8 (2nd) 16(2nd)	Cord: 1 ¹ FG M-A 3-5 7-13 2-6 4-7 7-17 0-0 7-12 1-4 0-1 0-0 31-65 31-65 WA 0:07)	1-10 (6- 3P M-A 0-0 0-0 0-0 2-8 0-0 2-5 1-2 0-0 0-0 5-15 Poin Turn Pain	7) FT M-A 0-0 3-5 0-0 10-13 5-5 0-0 5-5 0-0 0-0 0-0 0-0 23-28 ts from overs	Rel OR 0 7 0 0 3 0 1 0 0 3 14	DR 2 7 2 6 5 0 1 2 0 0 0 0 2 5 0 1 2 2 0 0 0 0 2 5 0 1 2 2 0 0 0 0 2 2 5 0 0 1 2 2 0 0 0 0 0 0 1 2 2 0 0 1 1 2 0 0 0 1 1 2 0 0 0 1 1 2 0 0 1 1 2 0 0 0 1 1 1 2 0 0 1 1 1 2 0 0 1 1 1 1	IN IC	Foul PF F 2 1 2 2 2 1 1 3 0 1 1 3 0 1 1 1 2 DWA 17	s 1) 1 1 1 0 1 3 2 1) 2 2 9 P	6 17 4 18 21 0 21 3 0 0 0 0 0 0	AS 0 4 0 4 4 0 2 0 0 0 0 14 Te od b	TO 1 0 1 2 2 1 0 0 0 0 0 7 echn	ST 0 1 0 3 3 0 0 0 0 0 0 0 0 7 ical	Bic Bic Bic Bic Bic C C C C C C C C	Docks BA 1 2 0 1 0 0 0 0 0 0 0 0 0 0 0 0 0 0 0 0	+/- -2 3 6 -4 -2 26 9 -13 4 5 ONE	2	st FG% 3PT% FT% and FG% 3PT% FT% 3PT% FT%	14-36 2-8 8-11 17-29 3-7 15-17 31-65 5-15 23-28	38.9' 25.0' 72.7' 58.6' 42.9' 88.2' 47.7' 33.3' 82.1'
NO. 23 32 4 11 20 13 22 24 5 2 2 Tear Tota Bigg Best Lead	90 Name Ben Krikke Owen Freems Josh Dix Tony Parkins Payton Sandfu Ladji Dembele Paritick McCa Brock Harding n Is socht Bow Brock Harding Is set lead Scoring Run	an F G G ort G en en 20 (2 nd 16:11] 9(1 st 6:04)	Min 17:27 35:28 34:09 36:30 36:24 02:27 07:19 03:49 01:10 10) 8 (2nd) 16(2nd)	Cord: 1 ¹ FG M-A 3-5 7-13 2-6 4-7 7-17 0-0 7-12 1-4 0-1 0-0 31-65 31-65 WA 0:07)	4-10 (6- 3P M-A 0-0 0-0 0-0 2-8 0-0 2-5 1-2 0-0 0-0 5-15 Poin Turn Pain Secc	7) FT M-A 0-0 3-5 0-0 10-13 5-5 0-0 0-0 0-0 5-5 0-0 0-0 0-0	Re OR 0 7 0 0 3 0 1 0 0 3 1 0 0 3 14 14	DR 2 7 2 6 5 0 1 2 0 0 0 0 2 5 0 1 2 2 0 0 0 0 2 5 0 1 2 2 0 0 0 0 2 2 5 0 0 1 2 2 0 0 0 0 0 0 1 2 2 0 0 1 1 2 0 0 0 1 1 2 0 0 0 1 1 2 0 0 1 1 2 0 0 0 1 1 1 2 0 0 1 1 1 2 0 0 1 1 1 1	IN 10 IN	Foul PF F 2 1 2 2 2 1 1 3 0 1 1 3 0 1 1 3 0 1 1 1 2 DWA 17 44	s 1 D 1 1 1 1 2 3 2 9 2 9 1 1 1 1 1 1 1 1 1 1 1 1 1	6 17 4 18 21 0 21 3 0 0 0 0 0 0 0 0 0 0 0 0 0 0 0 0 0 0	AS 0 4 0 4 0 2 0 0 0 14 Te od b	TO 1 0 1 2 2 1 0 0 0 0 0 0 7 echn y Pee	ST 0 1 0 3 3 0 0 0 0 0 0 0 0 0 0 0 0 0	Fou BIC BS 0 4 0 2 0 0 0 0 0 0 0 0 0 0 0 0 0 0 0 0	Docks BA 1 2 0 1 0 1 0 1 0 1 1 1 1 1 1 1 1 <td>+/- -2 3 6 -4 -2 26 9 -13 4 5 ONE</td> <td>2</td> <td>st FG% 3PT% FT% and FG% 3PT% FT% 3PT% FT%</td> <td>14-36 2-8 8-11 17-29 3-7 15-17 31-65 5-15 23-28</td> <td>38.99 25.09 72.79 58.69 42.99 88.29 47.79 33.39 82.19</td>	+/- -2 3 6 -4 -2 26 9 -13 4 5 ONE	2	st FG% 3PT% FT% and FG% 3PT% FT% 3PT% FT%	14-36 2-8 8-11 17-29 3-7 15-17 31-65 5-15 23-28	38.99 25.09 72.79 58.69 42.99 88.29 47.79 33.39 82.19



Game Records					Score by Periods				
Record	Overall	Home	Away	Neutral	Team	1st	2nd	ОТ	тот
ALL GAMES	6-7	4-3	2-4	0-0		456	E 71	0	-
CONFERENCE	6-7	4-3	2-4	0-0	lowa		5/1	0	1027
NON-CONFERENCE	0-0	0-0	0-0	0-0	Opponents	503	543	0	1046

Team Box Score

No	Player				Tota	h l	3-Poir	nt	F-Thr	ow		Rebo	ounds	;								
NO.	Flayer	GP-GS	MIN	AVG	FG-FGA	FG%	3FG-3FGA	3FG%	FT-FTA	FT%	OFF	DEF	тот	AVG	PF	DQ	Α	то	BLK	STL	PTS	AVG
11	PERKINS, Tony	13-13	429:11	33.0	80-158	.506	10-31	.323	64-77	.831	17	33	50	3.8	22	0	59	24	7	27	234	18.0
20	SANDFORT, Payton	13-13	426:44	32.8	69-156	.442	39-100	.390	21-24	.875	13	63	76	5.8	26	0	28	21	5	11	198	15.2
23	KRIKKE, Ben	13-13	393:46	30.3	67-140	.479	3-10	.300	33-46	.717	21	35	56	4.3	35	0	19	20	1	6	170	13.1
32	FREEMAN, Owen	13-12	341:56	26.3	61-92	.663	0-0	.000	24-33	.727	30	61	91	7.0	38	2	18	11	18	14	146	11.2
22	MCCAFFERY, Patrick	10-4	215:35	21.6	27-67	.403	5-25	.200	26-29	.897	2	25	27	2.7	13	0	13	12	2	5	85	8.5
4	DIX, Josh	13-9	320:11	24.6	39-80	.488	13-30	.433	19-21	.905	5	19	24	1.8	15	0	24	11	2	8	110	8.5
2	HARDING, Brock	13-0	116:27	9.0	12-37	.324	2-8	.250	6-7	.857	0	4	4	0.3	12	0	22	6	0	9	32	2.5
24	SANDFORT, Pryce	11-0	71:13	6.5	7-19	.368	4-9	.444	0-0	.000	2	6	8	0.7	4	0	2	0	1	1	18	1.6
5	BOWEN, Dasonte	13-1	115:57	8.9	8-27	.296	1-4	.250	3-5	.600	3	8	11	0.8	13	0	17	8	0	2	20	1.5
13	DEMBELE, Ladji	12-0	131:29	11.0	4-24	.167	0-9	.000	0-1	.000	11	19	30	2.5	30	0	4	11	3	6	8	0.7
0	BRAUNS, Even	10-0	37:31	3.8	3-3	1.000	0-0	.000	0-0	.000	2	5	7	0.7	13	0	2	1	2	0	6	0.6
Теа	m										22	18	40					7				
Tot	al	13	2600		377-803	.469	77-226	.341	196-243	.807	128	296	424	32.6	221	2	208	132	41	89	1027	79.0
Op	ponents	13	2600		366-779	.470	100-293	.341	214-291	.735	155	322	477	36.7	214	4	217	148	59	78	1046	80.5

Team Statistics

	IOWA	OPP
Scoring	1027	1046
Points per game	79.0	80.5
Scoring margin	-1.5	-
Field goals-att	377-803	366-779
Field goal pct	.469	.470
3 point fg-att	77-226	100-293
3-point FG pct	.341	.341
3-pt FG made per game	5.9	7.7
Free throws-att	196-243	214-291
Free throw pct	.807	.735
F-Throws made per game	15.1	16.5
Rebounds	424	477
Rebounds per game	32.6	36.7
Rebounding margin	-4.1	-
Assists	208	217
Assists per game	16.0	16.7
Turnovers	132	148
Turnovers per game	10.2	11.4
Turnover margin	+1.2	-
Assist/turnover ratio	1.6	1.5
Steals	89	78
Steals per game	6.8	6.0
Blocks	41	59
Blocks per game	3.2	4.5
Winning streak	1	-
Home win streak	2	-
Attendance	71461	76094
Home games-Avg/Game	7-10209	6-12682
Neutral site-Avg/Game		0-0

Team Results

Date	Opponent		Score	Att.
12/04/2023	at Purdue	L	68-87	14876
12/10/2023	Michigan	L	80-90	10000
01/02/2024	at Wisconsin	L	72-83	15725
01/06/2024	Rutgers	W	86-77	9273
01/12/2024	Nebraska	W	94-76	9670
01/15/2024	at Minnesota	W	86-77	8379
01/20/2024	Purdue	L	70-84	14232
01/24/2024	Maryland	L	67-69	8532
01/27/2024	at Michigan	W	88-78	11752
01/30/2024	at Indiana	L	68-74	17222
02/02/2024	Ohio St.	W	79-77	9986
02/08/2024	at Penn St.	L	79-89	8140
02/11/2024	Minnesota	w	90-85	9768

Game Records					Score by Periods				
Record	Overall	Home	Away	Neutral	Team	1st	2nd	ОТ	тот
ALL GAMES	14-10	10-3	2-6	2-1	lawa	944	1077	0	2021
CONFERENCE	6-7	4-3	2-4	0-0	lowa	-		0	
NON-CONFERENCE	8-3	6-0	0-2	2-1	Opponents	917	956	0	1873

@IOWAHOOPS

Теа	m Box Score																					
No	Player				Tota	I	3-Poi	nt	F-Thre	ow		Rebo	ounds	;								
NO.	Player	GP-GS	MIN	AVG	FG-FGA	FG%	3FG-3FGA	3FG%	FT-FTA	FT%	OFF	DEF	тот	AVG	PF	DQ	Α	то	BLK	STL	PTS	AVG
11	PERKINS, Tony	24-24	724:59	30.2	130-272	.478	18-56	.321	97-121	.802	31	69	100	4.2	41	0	102	39	13	44	375	15.6
20	SANDFORT, Payton	24-24	693:49	28.9	124-270	.459	66-173	.382	45-50	.900	30	129	159	6.6	51	0	60	34	6	19	359	15.0
23	KRIKKE, Ben	24-24	698:55	29.1	140-259	.541	5-14	.357	66-90	.733	41	73	114	4.8	58	0	37	32	5	19	351	14.6
32	FREEMAN, Owen	24-15	520:30	21.7	108-168	.643	0-2	.000	45-67	.672	58	93	151	6.3	62	2	23	24	41	26	261	10.9
22	MCCAFFERY, Patrick	21-15	493:26	23.5	68-156	.436	15-57	.263	47-57	.825	4	60	64	3.0	16	0	30	20	6	11	198	9.4
4	DIX, Josh	24-10	501:19	20.9	64-118	.542	20-44	.455	26-29	.897	9	41	50	2.1	26	0	41	18	6	14	174	7.3
5	BOWEN, Dasonte	24-8	330:14	13.8	36-91	.396	4-18	.222	33-39	.846	14	17	31	1.3	33	0	49	15	1	11	109	4.5
2	HARDING, Brock	24-0	271:42	11.3	27-85	.318	9-30	.300	13-16	.813	1	13	14	0.6	23	0	64	20	1	23	76	3.2
24	SANDFORT, Pryce	22-0	198:37	9.0	21-61	.344	13-38	.342	4-6	.667	3	23	26	1.2	11	0	11	2	2	4	59	2.7
13	DEMBELE, Ladji	22-0	257:51	11.7	16-49	.327	5-21	.238	3-9	.333	14	37	51	2.3	44	0	9	18	6	13	40	1.8
14	KINGSBURY, Carter	5-0	16:01	3.2	2-5	.400	1-2	.500	0-0	.000	1	6	7	1.4	0	0	1	1	0	0	5	1.0
25	LAKETA, Luc	4-0	11:32	2.9	1-1	1.000	1-1	1.000	1-4	.250	0	0	0	0.0	2	0	1	1	0	0	4	1.0
0	BRAUNS, Even	16-0	60:55	3.8	5-5	1.000	0-0	.000	0-0	.000	4	13	17	1.1	19	0	2	5	4	2	10	0.6
10	CATER, Jovone	4-0	11:32	2.9	0-4	.000	0-2	.000	0-0	.000	0	2	2	0.5	1	0	0	1	0	1	0	0.0
1	HUTCHISON, Spencer	3-0	08:39	2.9	0-3	.000	0-3	.000	0-0	.000	1	2	3	1.0	2	0	1	0	0	0	0	0.0
Теа	im										42	39	81					10				
Tot	al	24	4800		742-1547	.480	157-461	.341	380-488	.779	253	617	870	36.3	389	2	431	240	91	187	2021	84.2
Ор	ponents	24	4800		674-1496	.451	191-546	.350	334-469	.712	275	610	885	36.9	420	6	358	308	100	150	1873	78.0

	IOWA	OPP	Date	Opponent		Score	Att
Scoring	2021	1873	11/07/2023	North Dakota	W	110-68	7653
Points per game	84.2	78.0	11/10/2023	Alabama St.	W	98-67	8814
Scoring margin	+6.2	-	11/14/2023	at Creighton	L	84-92	17352
Field goals-att	742-1547	674-1496	11/17/2023	Arkansas St.	w	88-74	9536
Field goal pct	.480	.451	11/23/2023	vs Oklahoma	L	67-79	3500
3 point fg-att	157-461	191-546	11/24/2023	vs Seton Hall	w	85-72	3912
3-point FG pct	.341	.350	11/29/2023	North Florida	w	103-78	8641
3-pt FG made per game	6.5	8.0	12/04/2023	at Purdue	L	68-87	14876
Free throws-att	380-488	334-469	12/07/2023	at Iowa St.	L	65-90	14267
Free throw pct	.779	.712	12/10/2023	Michigan	L	80-90	10000
F-Throws made per game	15.8	13.9	12/16/2023	vs Florida A&M	W	88-52	14786
Rebounds	870	885	12/20/2023	UMBC	W	103-81	8357
Rebounds per game	36.3	36.9	12/29/2023	NIU	W	103-74	11846
Rebounding margin	-0.6	-	01/02/2024	at Wisconsin	L	72-83	15725
Assists	431	358	01/06/2024	Rutgers	W	86-77	9273
Assists per game	18.0	14.9	01/12/2024	Nebraska	W	94-76	9670
Turnovers	240	308	01/15/2024	at Minnesota	W	86-77	8379
Turnovers per game	10.0	12.8	01/20/2024	Purdue	L	70-84	14232
Turnover margin	+2.8		01/24/2024	Maryland	L	67-69	8532
Assist/turnover ratio	1.8	1.2	01/27/2024	at Michigan	W	88-78	11752
Steals	187	150	01/30/2024	at Indiana	L	68-74	17222
Steals per game	7.8	6.3	02/02/2024	Ohio St.	W	79-77	9986
Blocks	91	100	02/08/2024	at Penn St.	L	79-89	8140
Blocks per game	3.8	4.2	02/11/2024	Minnesota	W	90-85	9768
Winning streak	1	4.2					
Home win streak	2	-					
Attendance	126308	107713					
Home games-Avg/Game	13-9716	8-13464					
Neutral site-Avg/Game		3-7399					

loura