

@IOWAWBB GAME NOTES

29 NCAA Tournaments | 15 Big Ten Titles | 9 Sweet Sixteens | 5 Elite Eights | 2 Final Fours

2023-24 SCHEDULE

10/15	DePaul (exh.)^	W, 94-72
10/22	Clarke University (exh.)	W, 122-49
11/6	Fairleigh Dickinson	W, 102-46
11/9	vs. #8/5 Virginia Tech \$	W, 80-76
11/12	at Northern Iowa	W, 94-53
11/16	#RV/RV Kansas State	L, 65-58
	#RV/NR Drake	W, 113-90
11/24	vs. Purdue-Fort Wayne %	W, 98-59
11/25	vs. FGCU %	W, 100-62
11/26	vs. #16/22 Kansas State %	6 W, 77-70
12/2	Bowling Green	W, 99-65
12/6	at Iowa State +	W, 67-58
12/10	at Wisconsin	W, 87-65
12/16	vs. #NR/RV Cleveland Sta	te # W, 104-75
12/21	Loyola-Chicago	W, 98-69
12/30	#RV/NR Minnesota	W, 94-71
1/2	#RV/NR Michigan State	W, 76-73
1/5	at Rutgers	W, 103-69
1/10	at Purdue	W, 96-71
1/13	#14/13 Indiana	W, 84-57
1/16	Wisconsin	W, 96-50
1/21	at #18/15 Ohio State	L, 100-92 (OT)
1/27	Nebraska	W, 92-73
1/31	at Northwestern	W, 110-74
2/3	at Maryland	W, 93-85
2/8	Penn State	W, 111-93
2/11	at Nebraska	L, 82-79
2/15	Michigan	W, 106-89
2/22	at #14/16 Indiana	L, 86-69
2/25	Illinois (FS1)	Noon
2/28	at Minnesota (PEAK)	8 p.m.
3/3	Ohio State (FOX)	Noon
3/6-10	Big Ten Tournament	TBD

- ^ Crossover at Kinnick
- \$ Ally Tipoff
- % Clean Simple Eats Gulf Coast Showcase
- + Iowa Corn Cy-Hawk Series Game
- # Iowa MBB/WBB Doubleheader at Wells Fargo All times are in Central Time (CT) and are subject to change.

PRONUNCIATION GUIDE

Lisa **Bluder**Sydney **Affolter**AJ **Ediger**Kylie **Feuerbach**Jada **Gyamfi**Hannah **Stuelke**BLUE-dir

AH-fall-ter

Ed-i-ger

F-yeer-bawk

Jim-fee

Stul-key

Iowa vs. Illinois



Record: 23-4, (12-3) AP Poll: 4 Coaches Poll: 4 Head Coach: Lisa Bluder Record at Iowa: 517-253 (24th Yr.)

53 (24th Yr.) | TV:

Record: 13-12, (7-8) AP Poll: NR Coaches Poll: NR Head Coach: Shauna Green Record at School: 35-22 (2nd Yr.) Feb. 25, 2024 | Noon (CT)

Carver-Hawkeye Arena -- Iowa City, Iowa

TV: FS1

Talent: Sloane Martin, Kim Adams Live Stats/Audio: hawkeyesports.com

Radio: Hawkeye Radio Network Talent: Rob Brooks, Tiff Reedy Social Media: @IowaWBB

PROGRAM QUICK HITS

- lowa broke the WBB all-time attendance record for a single game with 55,646 on hand for the Crossover at Kinnick exhibition against DePaul.
- » National Player of the Year candidate, Caitlin Clark, is the first Division-I player to record 3,500+ points, 1,000+ assists, and 800+ rebounds in a career.
- » Clark is the Big Ten's all-time leader in points and assists.
- » Gabbie Marshall became the first Iowa women's basketball player to register 200+ 3-pointers made and 200+ steals in a career.
- » Iowa has three AP Top 20 wins this season.
- » Caitlin Clark broke the CHA/program record with 49 points against Michigan.
- » The Hawkeyes won the 2023 Gulf Coast Showcase in Estero, Fla., with three games in three days. Clark was named the Tournament MVP.
- » Since 2008, Bluder's teams own a 241-43 record inside of Carver-Hawkeye Arena. In that stretch, the Hawkeyes have posted three undefeated seasons at home.
- » Over the last nine years, lowa has dropped the second-fewest regular season home games in the Big Ten.
- » Iowa's 2023-24 roster is comprised of two fifth-year, one graduate, one senior, five juniors, three sophomores, and two freshmen. Four Hawkeyes are Iowa natives, four from Illinois, two from Michigan, and one each from Colorado, Kansas, Nebraska, Ohio.
- » Seven Big Ten regular-season games will be on a nationally broadcast platform (either NBC or FOX), the most in conference history. The Hawkeyes are featured in five of the seven contests.
- lowa WBB has helped sellout or break an attendance record in 30 of 32 games this season. The other two games in which lowa did not set a record was the first round and championship of the Gulf Coast Showcase in Estero, Fla.
- » Iowa has won 16 of its last 19 against Big Ten foes.
- » Clark leads the country in 20+ point performances with 27.
- » Clark has scored 20+ points in 112-of-127 career games which is the most in UI history.
- » Iowa owns the longest active streak in the AP Top 5 at 17 consecutive weeks.
- » Bluder owns a 517-253 (.672) record and a 259-144 (.642) conference mark at Iowa. In her 39 seasons as a head coach, Bluder is 873-395 (.688).

PRNRARI F STARTFRS

IOWA	IOWA HAWKEYES								
Pos.	No.	Name	Ht.	Yr.	Hometown	Career Stat Summary			
G	1	Molly Davis	5-7	Sr.+	Midland, Mich.	11.9 ppg, 35% 3FG, 107 GS			
G	22	Caitlin Clark	6-0	Sr.	West Des Moines, Iowa	28.3 ppg, 8.1 apg, 7.0 rpg			
G	24	Gabbie Marshall	5-9	Sr.+	Cincinnati, Ohio	6.5 ppg, 39% 3FG, 125 GS			
G	20	Kate Martin	6-0	Sr. ++	Edwardsville, Ill.	7.6 ppg, 4.4 rpg, 3.0 apg			
F	45	Hannah Stuelke	6-2	So.	Cedar Rapids, Iowa	9.5 ppg, 62% FG, 5.0 rpg			
Head Coach: Lisa Bluder (Northern Iowa, 1983); 24th Season at Iowa (517-253); 39th Season Overall (873-395)									



INSIDE THE NUMBERS...

	IOWA	OPP
Scoring Average	91.8	71.3
Scoring Defense	71.3	91.8
Scoring Margin	+20.4	-20.4
FG%	.501	.402
FG% Defense	.402	.501
FT%	.774	.734
3-PT FG%	.369	.299
3-PT FG% Defense	.299	.369
Rebound Margin	+7.4	-7.4
Assists Per Game	21.0	13.6
Turnovers Per Game	13.7	14.9
Turnover Margin	+1.2	-1.2
Steals Per Game	7.6	7.0
Blocks Per Game	3.3	3.0

IOWA STRATEGIC COMMUNICATIONS

WBB Contact: Bailey Turner

Cell: 515-230-7451

Email: bailey-turner@uiowa.edu

Secondary WBB Contact: Sydney Weber

Cell: 563-513-6115

Scored 30 or More Points

Email: sydney-j-weber@uiowa.edu

HOW MANY TIMES A Hawk<u>eye Player..</u>

Caitlin Clark
Scored 20 or More Points
Scored 20 or More Points 27 Caitlin Clark 27 Hannah Stuelke 4 Kate Martin 3
Grabbed 12 or More Rebounds Sydney Affolter
Grabbed 8 or More Rebounds 10 Hannah Stuelke 10 Caitlin Clark 10 Kate Martin 8 Sydney Affolter 6 Sharon Goodman 3
Dished Out 7 or More Assists Caitlin Clark
Recorded 4 or More Steals Caitlin Clark 3 Sydney Affolter 1 Gabbie Marshall 1
Blocked 2 or More Shots Kate Martin
Posted a Double-Double 16 Caitlin Clark 16 Kate Martin 4 Sydney Affolter 1 Sharon Goodman 1 Hannah Stuelke 1
Registered a Triple-Double Caitlin Clark4

MARGIN OF VICTORY/DEFEAT												
Points	1	2	3	4	5	6	7	8	9	10-14	15-19	20+
Wins	-	-	1	1	-	-	1	1	1	-	3	15
Losses	-	-	1	-	-	-	1	1	-	-	1	-

THIS WEEK

The fourth-ranked Hawkeyes will return home to take on Illinois on Feb. 25. Tip-off is set for Noon (CT) inside a sold-out Carver-Hawkeye Arena.

WATCH/FOLLOW ALONG

Sunday's contest will air on FS1, Sirius XM (CH 84) and the Hawkeye Radio Network.

AUDIO COVERAGE

- » Rob Brooks and Tiff Reedy will call the action on the Hawkeye Radio Network.
- » Brooks is in his eighth year as the play-by-play announcer for the lowa women's basketball team. He has been lowa football's sideline reporter since 2004. Brooks has called seven different lowa sports on radio or television.
- » The Hawkeye Radio Network had over 30,000 listeners on YouTube in Iowa's win over Kansas State in the GC Showcase Championship, which is a station record.
- » Reedy is in her first full season providing color for radio with the Iowa women's basketball program.
- » Reedy was four-year letterwinner from 2002-06 at Iowa and is a native of Dysart, Iowa.

THE SERIES

16

- » This will be the 81st meeting between the two programs.
- » Iowa leads the all-time series, 60-20.
- » The Hawkeyes are 8-2 against the Illini in the last 10 meetings.
- » Iowa has scored 80+ points in seven straight matchups with the Illini. (6-1)
- » Illinois handed Iowa its first unranked loss a season ago in Champaign, 90-86 on Jan. 1, 2023.
- » Iowa is 31-2 all-time against Illinois in Carver-Hawkeye Arena.
- » 2007 was the last time Illinois won in Iowa City.

SCOUTING THE ILLINI

- » Illinois improved to 13-12 overall and 7-8 in the Big Ten, dropping No. 14 Indiana, 88-66, on Monday afternoon in Champaign.
- It was the first ranked win for the Illini this season. With the 20-point win, the Orange and Blue snapped a 16-game skid against the Hoosiers and clinched their biggest margin of victory over a ranked opponent since 1998.
- » Illinois is 3-5 on the road this season.
- » Makira Cook tallied a team-high 22 points against the Hoosiers, her fourth outing this season with at least 20+ points.
- Kendall Bostic leads Illinois with nine double-doubles this year.
- The Illini had a program-record matching six players score in double figures against IU (Bostic, Bryant, Cook, Dolan, Hobby and McKenzie.)
- The Illini are 1-3 against AP Top 25 opponents this season.

	2023-24 ROSTER									
No.	Name	Pos.	Ht.	Yr.	Hometown	HS/Prev. School				
1	Molly Davis	G	5-7	Fifth	Midland, Mich.	Central Michigan				
2	Taylor McCabe	G	5-9	So.	Fremont, Neb.	Fremont				
3	Sydney Affolter	G	5-11	Jr.	Chicago, III.	Marist				
4	Kylie Feuerbach	G	6-0	RS-Jr.	Sycamore, III.	Iowa State				
13	Kennise Johnson	G	5-4	Fr.	Joliet, III.	Example Academy				
20	Kate Martin	G	6-0	Grad.	Edwardsville, Ill.	Edwardsville				
22	Caitlin Clark	G	6-0	Sr.	West Des Moines, Iowa	Dowling				
23	Jada Gyamfi	F	6-1	So.	Johnston, Iowa	Johnston				
24	Gabbie Marshall	G	5-9	Fifth	Cincinnati, Ohio	Mt. Notre Dame				
34	AJ Ediger	F	6-2	Jr.	Hudsonville, Mich.	Hamilton				
35	Ava Jones	F	6-2	Fr.	Nickerson, Kan.	Nickerson				
40	Sharon Goodman	C	6-3	RS-Jr.	Lime Springs, Iowa	Crestwood				
44	Addison O'Grady	F/C	6-4	Jr.	Aurora, Colo.	Grandview				
45	Hannah Stuelke	F	6-2	So.	Cedar Rapids, Iowa	Washington				
	Head Coach: Lisa Bluder (24th year Northern Iowa, 1983) Associate Head Coach: Jan Jensen (24th year Drake, 1991)									

Head Coach: Lisa Bluder (24th year -- Northern Iowa, 1983)
Associate Head Coach: Jan Jensen (24th year -- Drake, 1991)
Assistant Coach: Raina Harmon (7th year -- Central Michigan, 2004)
Assistant Coach: Abby (Emmert) Stamp (15th year -- Iowa, 2008)
Director of Player Development: Tania Davis (1st year -- Iowa, 2019)
Special Assistant to the Head Coach: Jenni Fitzgerald (24th year -- Drake, 1990)



WHAT 2 WATCH 4

- » Clark is 12 3-point field goals from breaking the NCAA's all-time record in a single season.
- » Marshall (154) and Martin (152) are eyeing Monika Czinano's games played record. (162)
- » Iowa is 38-6 in Big Ten Conference action since Feb. 9, 2022.
- » Iowa is 8-4 when Clark records 40 or more points.
- » Clark has 60 career games with 25+ points, 5+ assists, and 5+ rebounds. (NCAA Best)
- » Over the last 25 seasons, no has recorded more 30+ point games in men's or women's college basketball than Clark. (53)
- » Kate Martin has recorded 15+ points in 15 games this year which is a career-best.
- » Lisa Bluder owns eight straight 20-win seasons. It is the longest streak in her career, C. Vivian Stringer had 10 consecutive 20+ win seasons from 1984-94
- » Martin has six career double-doubles and a career-best four this season.
- » Clark has 18 games in her career with 35+ points, 5+ assists, 5+ rebounds which is the most in women's college basketball since 2009-10.
- » Clark has three career triple-doubles of the 35-point variety. All other players in women's college basketball history have four.
- » Clark has registered 25+ points, 5+ assists, and 5+ rebounds in 18 out of the last 21 games.
- » Clark kept her alive streak of 84 consecutive games making a 3-point basket. (NCAA best)
- » Clark is eight 3FGs and 32 FTs from the career B1G crowns in both categories
- » Among active players whom didn't transfer, Marshall (118) and Martin (115) are third and fourth nationally for most active wins in a career.

LISA BLUDER'S LEGACY

- » Bluder owns 17 AP Top 10 wins which is the most in program history.
- » Is third among active DI coaches in the country for most wins. (873)
- » Longest tenured coach in the Big Ten conference.
- » All-time winningest coach in Iowa women's basketball history.
- » Owns the most Big Ten conference wins in conference history.
- » Has coached five out of the last six Big Ten players of the year.
- » Won six Big Ten titles. (4 BTT's and 2 Regular Season)
- » Coached two consenus National POYs.
- » Has coached the Hawkeyes to 21 postseason appearances in 23 seasons, including NCAA Tournament berths in 13 of the last 15 seasons.
- » She has led UI to the Sweet 16 (2021), Elite Eight (2019), National Championship (2023) in three out of the last four championship seasons. (Covid)

BETTER GUARD US OFF THE BUS

- » lowa has the longest active streak in the nation scoring at least 80 points per game in four consecutive seasons. Oklahoma is second with three.
- » Since the start of the 2020-21 season, lowa leads the nation with 98 games of 80+ points.
- » Iowa also leads the country with 53 games of 90+ points offensively.
- » UI has scored 80 or more points 21 times this season.
- » The country's best offense has record 90+ points in seven out of the last nine games.

RECORDS ARE MEANT TO BE BROKEN

- » Stuelke put together one of the most prolific performances in Iowa WBB history against PSU on Feb. 8, 2024. She set the Carver-Hawkeye Arena record for points (47), field goals (17), field goal attempts (20), and free throw attempts (21).
- The following week, Clark broke the NCAA's all-time leading scorer record, the single game program record, and CHA record with 49 against Michigan.
- » Clark is now lowa's all-time leader in; assists, scoring, field goals, free throws, and three pointers.
- » Iowa's 64 points in the first half against Drake, broke its program record for the most points in a first half. (vs. Ohio, 1991)
- » Iowa broke its program record for most 3-pointers made in one game against FGCU. (20)
- » Clark notched her 27th Big Ten POW honor on Feb. 19, 2024. She broke former Hawkeye, Megan Gustafson's Big Ten record. (23)
- » Clark broke her own record (140) 3-point field goals in a single season.

NATIONAL STATISTICAL RANKINGS (TEAM)

	STAT	NCAA	B1G
W-L%	.852	16	2
ASSISTS	21.0	1	1
ASSIST-TO RATIO	1.54	7	2
BLOCKED SHOTS	3.3	135	8
FG%	50.1	3	2
FG% DEFENSE	40.2	183	3
REBOUNDING	41.4	30	2
REBOUNDING MARGIN	7.4	25	2
SCORING	91.8	1	1
SCORING DEF.	71.3	310	10
SCORING MARGIN	20.4	7	1
TURNOVER MARGIN	1.22	138	8
STEALS	7.6	181	6
3FG MADE	10.5	4	1
3FG%	36.9	16	3
3FG% DEFENSE	29.9	130	4

NATIONAL STATISTICAL RANKINGS (INDIVIDUAL)

ASSISTS	PLAYER Clark	STAT 8.5	NCAA 1	B1G 1
ASTTO-TURN.	Davis	2.41	29	3
BLOCKS	NA	NA	NR	NR
DOUBLE-DOUBLES	Clark	16	7	1
FG PERCENTAGE	Stuelke	.630	6	2
FT PERCENTAGE	Clark	.847	62	8
SCORING	Clark	32.4	1	1
REBOUNDING	Clark	7.0	209	10
STEALS	Clark	1.67	238	8
3FGS MADE	Clark	5.30	1	1

NCAA ALL-TIME RECORDS

ROUND	RECORD	LAST APPEARANCE
First Round	14-7	SE Louisiana (Mar. 17, 2023)
Second Round	9-13	Georgia (Mar. 19, 2023)
Sweet 16	5-4	Colorado (Mar. 24, 2023)
Elite Eight	2-3	Louisville (Mar. 26, 2023)
Semifinals	1-1	South Carolina (Mar. 31, 2023)
National Title	0-1	LSU (April 2,2023)

29 NCAA Tournament Appearances - 15 B1G Titles - 9 Sweet Sixteens 5 Elite Eights - 2 Final Fours - 1 Nat'l Champ App.

HAWKEYE NCAA TOURNAMENT RECORDS

INDIVIDUAL

Points
FGs Made
FG Attempts
FG Attempts
FT Attempts
Rebounds
FG Attempts
Rebounds
FG Attempts
FT Attempts
Rebounds
FG Attempts
FT Attempts

TEAM Points 98 vs. Illinois State, 2022 FGs Made 35, vs. Kentucky, 2021 FG Attempts FG Percent 75 vs. Alabama, 1994 61.8% vs. Tennessee Tech (34-of-55), 1989 3FGs Made 16 vs. Louisville, 2023 35 vs. Louisville, 2023 35 vs. Louisville, 2023 28 vs. Tennessee, 1993 34 vs. Tennessee, 1993 95.2% vs. Illinois State (20-of 21), 2022 48 vs. Southern California, 1988 3FG Attempts FTs Made FT Attempts FT Percent Rebounds 25 vs. Illinois State, 2022 8 vs. Virginia Tech, 2004 18 vs. S.F. Austin, 1988 **Assists** Blocks Steals



BIG TEN STANDINGS

<u>Team</u>	Big Ten	Pct.	<u>Overall</u>	Pct.
Ohio State	14-1	.933	23-3	.885
Indiana	13-3	.812	22-4	.846
Iowa	12-3	.800	23-4	.852
Nebraska	10-6	.625	18-9	.667
Michigan State	9-6	.600	19-7	.731
Maryland	8-7	.533	16-10	.615
Michigan	7-8	.467	16-11	.593
Illinois	7-8	.467	13-12	.520
Penn State	7-9	.438	16-11	.593
Wisconsin	6-9	.400	13-12	.520
Minnesota	5-10	.333	15-11	.577
Purdue	4-11	.267	11-15	.423
Northwestern	3-12	.200	8-18	.308
Rutgers	2-14	.125	8-21	.276

NATIONAL RANKINGS

NATIONAL	KANNINUS			
Associated Press	USA Today Coaches			
- Feb. 19, 2024	- Feb. 20, 2024			
1. South Carolina	1. South Carolina			
2. Ohio State	2. Ohio State			
3. Stanford	3. Stanford			
4. Iowa	4. Iowa			
5. Texas	5. Texas			
6. NC State	6. NC State			
7. USC	7. USC			
8. Virginia Tech	8. Virginia Tech			
9. Oregon State	9. Kansas State			
10. Kansas State	10. LSU			
11. Colorado	11. Colorado			
12. UCLA	12. UCLA			
13. LSU	13. UConn			
14. Indiana	14. Oregon State			
15. UConn	15. Gonzaga			
16. Gonzaga	16. Indiana			
17. Syracuse	17. Syracuse			
18. Utah	18. Notre Dame			
19. Notre Dame	19. Utah			
20. Louisville	20. Louisville			
21. Creighton	21. Creighton			
22. West Virginia	22. West Virginia			
23. Oklahoma	23. Princeton			
24. Baylor	24. Baylor			
25. Princeton	25. Oklahoma			
I	l			

AP NUGGETS

- Iowa has 329 appearances in the AP Poll and the Hawkeyes rank 23rd for all-time appearances.
- » Iowa owns the longest active streak in the AP Top 5 at 17 consecutive weeks.
- » Iowa is 34-70 all-time against AP Top 10 teams.
- » Iowa is 99-156 all-time against AP Top 25 teams.
- » Clark is 10-8 against AP Top 10 teams in her career.

THE SHOW GOES ON

- » Season tickets for the 2023-24 University of Iowa women's basketball team are officially sold out.
- » 18 of Iowa women's basketball's 20 all-time sellout crowds inside Carver-Hawkeye Arena have happened in the last three seasons, with the other two coming in 1985 and 1988.
- » Against VT, it was the largest attended game in the state of North Carolina history for a women's basketball game ever. Northern Iowa sold out for the first time in its programs history.
- » Against FGCU in the Gulfcoast Showase, the Hawkeyes helped break the all-time attendance record of 4,728 fans on site at Hertz Arena.
- Iowa has/will face sold out crowds at Northern Iowa, Iowa State, Wisconsin, Cleveland State, Rutgers, Purdue, Ohio State, Northwestern, Nebraska, Indiana, Minnesota, and Maryland.
- » lowa has been ranked in the national attendance top 10 each of the past four seasons with fans (2023, 2022, 2021, 2019). The No. 2 ranking last season is the highest in the Lisa Bluder era. (11,143)
- » lowa City's first round attendance last year was higher than nine of the 16 sites' first/ second round combined attendance figure.
- » Iowa City owns four of the top 10 second round, single session attendance numbers in NCAA Division I Women's Basketball Championship history.
- At 11,143 fans per game last season, lowa has unofficially broken the Big Ten Conference single-season attendance average record (it will become official when the final NCAA statistics and attendance reports are issued after the season). The previous conference mark was held by Wisconsin, which averaged 10,455 fans in 1997-98. lowa also averaged 11,660 fans during conference games this season, finishing second in Big Ten history behind only Wisconsin (12,474 in 1997-98).

2023 NCAA TOURNAMENT IN REVIEW

- » Clark became the first player in DI women's basketball history to notch a 1,000 point and 300 assist single season. Also became the Big Ten's all-time single season leading scorer surpassing Megan Gustafson.
- » Clark produced the first 40-point triple-double in men's or women's NCAA Tournament history against UL. (41p, 12a, 10r)
- » Against L'ville and USC, Clark is the first player to net back-to-back 40-point performances in the NCAA Tourney.

WHAT A SUMMER, CLARK!

- » Clark, a senior from West Des Moines, Iowa, was named the 2023 Naismith and Wade Trophy winner along with the Associated Press and USBWA Ann Drysdale Player of the Year honors. The guard is also a two-time winner of the Nancy Lieberman Point Guard Award and is the first-ever three-time winner of the Dawn Staley Award.
- » She was a 2022-23 first team AP All-American, USBWA All-American, WBCA All-American and All-Region honoree and first team CoSIDA Academic All-American. She was also named the Honda Sport Award winner for women's basketball.
- » Clark earned a total of 19 postseason honors from the 2022-23 season.

CROSSOVER AT KINNICK

- » The University of Iowa Athletic Department donated \$250,000 to the UI Hospital.
- » Iowa broke the women's basketball all-time attendance record of 29,619 previously set by Connecticut and Oklahoma in the 2002 National Title game in San Antonio's Alamodome. The Hawkeyes had 55,646 fans inside of Kinnick Stadium.

DID YOU KNOW?

- » Caitlin Clark is the only player in the country averaging more than 26 ppg, 7.0 rpg, and 7.0 apg. Since 2009, Clark has averaged more than 25 ppg, 5 apg, and 5 rpg in all four seasons as Hawkeye, no other player has accomplished this feat. Middle Tennessee's Anastasia Hayes, is the only other player to do it in three consecutive seasons.
- » Prior to the NCAA, there was the AIAW, where Lynnette Woodard owns the scoring record of 3,649 points. Woodard played at the University of Kansas (1977-81).
- » Pearl Moore played in the small college division of the AIAW and scored 4,061 points in her career. Moore played at Francis Marion College (1975-79).





2023-24 PHOTO ROSTER



#1 **Molly Davis** Fifth Year Guard



#2 **Taylor McCabe** Sophomore Guard



#3 **Sydney Affolter** Junior Guard



#4 **Kylie Feuerbach RS-Junior** Guard



#13 **Kennise Johnson** Freshman Guard



#20 **Kate Martin Grad Student** Guard



#22 **Caitlin Clark** Senior Guard



#23 Jada Gyamfi Sophomore Forward



#24 **Gabbie Marshall** Fifth Year Guard



#34 **AJ Ediger** Junior Foward



#35 **Ava Jones** Freshman Foward



#40 **Sharon Goodman RS-Junior** Center



#44 Addi O'Grady Junior Foward/Center



#45 **Hannah Stuelke** Sophomore Forward



Lisa Bluder **Head Coach**



Jan Jensen Associate Head Coach



Raina Harmon Assistant Coach



Abby Stamp Assistant Coach



Jenni Fitzgerald Special Assistant to the Head Coach



Tania Davis Director of



Hannah Bluder Director of Player Development Basketball Operations

Combined Statistics

Game Records							
Record		Overall	Home	Away	Neutral		
ALL GAM	ES	23-4	11-1	7-3	5-0		
CONFERE	ENCE	12-3	7-0	5-3	0-0		
NON CON	IEEDENCE	11 1	4.1	2.0	5.0		

Score by Periods											
Team	1st	2nd	3rd	4th	ОТ	тот					
Iowa	648	593	653	575	9	2478					
Opponents	468	467	451	523	17	1926					

Team Box Score

No	Diaver				Total		3-Poi	nt	F-Thre	w		Reb	ounds									
NO.	Player	GP-GS	MIN	AVG	FG-FGA	FG%	3FG-3FGA	3FG%	FT-FTA	FT%	OFF	DEF	TOT	AVG	PF	DQ	Α	то	BLK	STL	PTS	AVG
22	CLARK, Caitlin	27-27	922:43	34.2	289-617	.468	143-367	.390	155-183	.847	8	181	189	7.0	50	0	229	124	16	45	876	32.4
45	STUELKE, Hannah	23-20	532:51	23.2	133-211	.630	4-8	.500	56-96	.583	64	94	158	6.9	56	3	32	31	8	24	326	14.2
20	MARTIN, Kate	27-27	735:37	27.2	131-247	.530	34-90	.378	67-76	.882	32	139	171	6.3	48	0	67	52	14	24	363	13.4
3	AFFOLTER, Sydney	27-3	600:16	22.2	62-114	.544	12-36	.333	56-69	.812	56	113	169	6.3	46	1	52	21	13	32	192	7.1
1	DAVIS, Molly	27-24	662:11	24.5	58-111	.523	18-47	.383	22-26	.846	17	54	71	2.6	33	1	82	34	1	18	156	5.8
40	GOODMAN, Sharon	24-8	281:18	11.7	57-83	.687	0-0	.000	20-27	.741	25	61	86	3.6	39	2	9	24	17	8	134	5.6
24	MARSHALL, Gabbie	26-26	732:58	28.2	47-137	.343	38-119	.319	2-3	.667	3	22	25	1.0	31	0	40	15	1	26	134	5.2
44	O'GRADY, Addison	26-0	235:43	9.1	48-88	.545	0-0	.000	15-28	.536	14	37	51	2.0	40	1	14	14	12	3	111	4.3
2	MCCABE, Taylor	21-0	187:01	8.9	21-52	.404	21-49	.429	5-6	.833	0	18	18	0.9	10	0	14	9	1	4	68	3.2
4	FEUERBACH, Kylie	27-0	368:03	13.6	17-59	.288	11-43	.256	16-20	.800	11	25	36	1.3	33	0	21	21	4	14	61	2.3
23	GYAMFI, Jada	14-0	64:26	4.6	11-24	.458	3-8	.375	0-0	.000	3	6	9	0.6	7	0	3	6	1	2	25	1.8
34	EDIGER, AJ	16-0	60:14	3.8	9-16	.563	0-0	.000	7-10	.700	10	13	23	1.4	7	0	2	7	1	4	25	1.6
13	JOHNSON, Kennise	13-0	41:38	3.2	2-6	.333	0-3	.000	3-4	.750	0	4	4	0.3	5	0	3	2	0	1	7	0.5
Tea	ım										45	64	109					9				
Tot	:al	27	5425		885-1765	.501	284-770	.369	424-548	.774	288	831	1119	41.4	405	8	568	369	89	205	2478	91.8
Op	ponents	27	5425		707-1757	.402	200-669	.299	312-425	.734	274	644	918	34.0	524	11	368	402	81	188	1926	71.3

Team Statistics

	IOWA	OPI
Scoring	2478	1926
Points per game	91.8	71.3
Scoring margin	+20.4	
Field goals-att	885-1765	707-1757
Field goal pct	.501	.402
3 point fg-att	284-770	200-669
3-point FG pct	.369	.299
3-pt FG made per game	10.5	7.4
Free throws-att	424-548	312-425
Free throw pct	.774	.734
F-Throws made per game	15.7	11.6
Rebounds	1119	918
Rebounds per game	41.4	34.0
Rebounding margin	+7.4	
Assists	568	368
Assists per game	21.0	13.6
Turnovers	369	402
Turnovers per game	13.7	14.9
Turnover margin	+1.2	
Assist/turnover ratio	1.5	0.9
Steals	205	188
Steals per game	7.6	7.0
Blocks	89	81
Blocks per game	3.3	3.0
Winning streak	0	
Home win streak	10	
Attendance	179976	134098
Home games-Avg/Game	12-14998	10-13410
Neutral site-Avg/Game	-	5-8112

Team Results

Date	Opponent		Score	Att.
11/06/2023	FDU	W	102-46	14998
11/09/2023	vs Virginia Tech	W	80-76	15196
11/12/2023	at UNI	W	94-53	6790
11/16/2023	Kansas St.	L	58-65	14998
11/19/2023	Drake	W	113-90	14998
11/24/2023	vs Purdue Fort Wayne	W	98-59	3313
11/25/2023	vs FGCU	W	100-62	4257
11/26/2023	vs Kansas St.	W	77-70	3007
12/02/2023	Bowling Green	W	99-65	14998
12/06/2023	at Iowa St.	W	67-58	14267
12/10/2023	at Wisconsin	W	87-65	14252
12/16/2023	vs Cleveland St.	W	104-75	14786
12/21/2023	Loyola Chicago	W	98-69	14998
12/30/2023	Minnesota	W	94-71	14998
01/02/2024	Michigan St.	W	76-73	14998
01/05/2024	at Rutgers	W	103-69	8000
01/10/2024	at Purdue	W	96-71	14876
01/13/2024	Indiana	W	84-57	14998
01/16/2024	Wisconsin	W	96-50	14998
01/21/2024	at Ohio St.	Lot	92-100	18660
01/27/2024	Nebraska	W	92-73	14998
01/31/2024	at Northwestern	W	110-74	7039
02/03/2024	at Maryland	W	93-85	17950
02/08/2024	Penn St.	W	111-93	14998
02/11/2024	at Nebraska	L	79-82	15042
02/15/2024	Michigan	W	106-89	14998
02/22/2024	at Indiana	L	69-86	17222



Big Ten Statistics

Game Records				
Record	Overall	Home	Away	Neutral
ALL GAMES	12-3	7-0	5-3	0-0
CONFERENCE	12-3	7-0	5-3	0-0
NON CONFEDENCE	0.0			

Score by Periods						
Team	1st	2nd	3rd	4th	ОТ	TOT
Iowa	348	334	371	326	9	1388
Opponents	271	272	265	313	17	1138

Team Box Score

NI.	Diavas				Tota	I	3-Poii	nt	F-Thr	ow		Rebo	ounds	;								
NO.	Player	GP-GS	MIN	AVG	FG-FGA	FG%	3FG-3FGA	3FG%	FT-FTA	FT%	OFF	DEF	TOT	AVG	PF	DQ	Α	то	BLK	STL	PTS	AVG
22	CLARK, Caitlin	15-15	535:18	35.7	164-357	.459	87-222	.392	92-104	.885	2	98	100	6.7	30	0	138	80	12	26	507	33.8
45	STUELKE, Hannah	14-13	366:17	26.2	84-137	.613	1-3	.333	39-72	.542	35	56	91	6.5	37	2	26	16	7	16	208	14.9
20	MARTIN, Kate	15-15	450:27	30.0	75-149	.503	22-60	.367	41-47	.872	18	89	107	7.1	31	0	38	32	4	13	213	14.2
3	AFFOLTER, Sydney	15-1	344:59	23.0	35-65	.538	8-21	.381	32-34	.941	33	62	95	6.3	28	1	31	12	9	11	110	7.3
1	DAVIS, Molly	15-14	354:21	23.6	33-60	.550	13-29	.448	12-14	.857	9	27	36	2.4	21	1	42	15	0	9	91	6.1
24	MARSHALL, Gabbie	15-15	447:48	29.9	29-75	.387	24-67	.358	1-1	1.000	1	12	13	0.9	21	0	22	6	1	14	83	5.5
44	O'GRADY, Addison	15-0	116:58	7.8	28-52	.538	0-0	.000	5-13	.385	7	18	25	1.7	24	1	5	8	8	1	61	4.1
2	MCCABE, Taylor	11-0	76:34	7.0	10-21	.476	10-20	.500	3-4	.750	0	9	9	0.8	4	0	11	1	0	2	33	3.0
40	GOODMAN, Sharon	12-2	79:04	6.6	13-20	.650	0-0	.000	2-4	.500	5	16	21	1.8	13	0	4	8	6	3	28	2.3
34	EDIGER, AJ	10-0	37:27	3.7	6-10	.600	0-0	.000	7-10	.700	6	9	15	1.5	2	0	2	2	0	3	19	1.9
4	FEUERBACH, Kylie	15-0	179:28	12.0	9-28	.321	5-22	.227	4-7	.571	7	13	20	1.3	18	0	12	11	2	7	27	1.8
13	JOHNSON, Kennise	5-0	14:59	3.0	1-2	.500	0-1	.000	3-4	.750	0	1	1	0.2	2	0	1	0	0	0	5	1.0
23	GYAMFI, Jada	6-0	21:19	3.6	1-8	.125	1-4	.250	0-0	.000	0	1	1	0.2	2	0	0	3	0	1	3	0.5
Tea	ım										26	33	59					5				
Tot	al	15	3025		488-984	.496	171-449	.381	241-314	.768	149	444	593	39.5	233	5	332	199	49	106	1388	92.5
Op	ponents	15	3025		417-986	.423	104-348	.299	200-269	.743	159	376	535	35.7	293	6	223	219	54	108	1138	75.9

Team Statistics

	IOWA	OPP
Scoring	1388	1138
Points per game	92.5	75.9
Scoring margin	+16.7	-
Field goals-att	488-984	417-986
Field goal pct	.496	.423
3 point fg-att	171-449	104-348
3-point FG pct	.381	.299
3-pt FG made per game	11.4	6.9
Free throws-att	241-314	200-269
Free throw pct	.768	.743
F-Throws made per game	16.1	13.3
Rebounds	593	535
Rebounds per game	39.5	35.7
Rebounding margin	+3.9	-
Assists	332	223
Assists per game	22.1	14.9
Turnovers	199	219
Turnovers per game	13.3	14.6
Turnover margin	+1.3	-
Assist/turnover ratio	1.7	1.0
Steals	106	108
Steals per game	7.1	7.2
Blocks	49	54
Blocks per game	3.3	3.6
Winning streak	0	-
Home win streak	7	-
Attendance	104986	113041
Home games-Avg/Game	7-14998	8-14130
Neutral site-Avg/Game	-	0-0

Team Results

Date	Opponent		Score	Att.
12/10/2023	at Wisconsin	W	87-65	14252
12/30/2023	Minnesota	W	94-71	14998
01/02/2024	Michigan St.	W	76-73	14998
01/05/2024	at Rutgers	W	103-69	8000
01/10/2024	at Purdue	w	96-71	14876
01/13/2024	Indiana	W	84-57	14998
01/16/2024	Wisconsin	W	96-50	14998
01/21/2024	at Ohio St.	Lot	92-100	18660
01/27/2024	Nebraska	w	92-73	14998
01/31/2024	at Northwestern	W	110-74	7039
02/03/2024	at Maryland	W	93-85	17950
02/08/2024	Penn St.	W	111-93	14998
02/11/2024	at Nebraska	L	79-82	15042
02/15/2024	Michigan	W	106-89	14998
02/22/2024	at Indiana	L	69-86	17222





Team Leaders

Points

##	Player	G	Pts	Pts/G
22	Clark, Caitlin	27	876	32.4
20	Martin, Kate	27	363	13.4
45	Stuelke, Hannah	23	326	14.2
3	Affolter, Sydney	27	192	7.1
1	Davis, Molly	27	156	5.8
40	Goodman, Sharon	24	134	5.6
24	Marshall, Gabbie	26	134	5.2
44	O'Grady, Addison	26	111	4.3
2	McCabe, Taylor	21	68	3.2
4	Feuerbach, Kylie	27	61	2.3
23	Gyamfi, Jada	14	25	1.8
34	Ediger, AJ	16	25	1.6
13	Johnson, Kennise	13	7	0.5

Field Goal Percentage

riei	rieid Goai Percentage											
##	Player	FG	Att	Pct								
40	Goodman, Sharon	57	83	.687								
45	Stuelke, Hannah	133	211	.630								
34	Ediger, AJ	9	16	.563								
44	O'Grady, Addison	48	88	.545								
3	Affolter, Sydney	62	114	.544								
20	Martin, Kate	131	247	.530								
1	Davis, Molly	58	111	.523								
22	Clark, Caitlin	289	617	.468								
23	Gyamfi, Jada	11	24	.458								
2	McCabe, Taylor	21	52	.404								
24	Marshall, Gabbie	47	137	.343								
13	Johnson, Kennise	2	6	.333								
4	Feuerbach, Kylie	17	59	.288								

Scoring Average

##	Player	G	Pts	Pts/G
22	Clark, Caitlin	27	876	32.4
45	Stuelke, Hannah	23	326	14.2
20	Martin, Kate	27	363	13.4
3	Affolter, Sydney	27	192	7.1
1	Davis, Molly	27	156	5.8
40	Goodman, Sharon	24	134	5.6
24	Marshall, Gabbie	26	134	5.2
44	O'Grady, Addison	26	111	4.3
2	McCabe, Taylor	21	68	3.2
4	Feuerbach, Kylie	27	61	2.3
23	Gyamfi, Jada	14	25	1.8
34	Ediger, AJ	16	25	1.6
13	Johnson, Kennise	13	7	0.5

Field Goal Attempts

##	Player	G	Att	Att/G
22	Clark, Caitlin	27	617	22.9
20	Martin, Kate	27	247	9.1
45	Stuelke, Hannah	23	211	9.2
24	Marshall, Gabbie	26	137	5.3
3	Affolter, Sydney	27	114	4.2

Field Goals Made

##	Player	G	Made	Made/G
22	Clark, Caitlin	27	289	10.7
45	Stuelke, Hannah	23	133	5.8
20	Martin, Kate	27	131	4.9
3	Affolter, Sydney	27	62	2.3
1	Davis, Molly	27	58	2.1





Game Highs

Iowa - Game Highs

lowa - Game Highs			
POINTS	113		Drake (11/19/2023)
	111		Penn St. (02/08/2024)
	110		at Northwestern (01/31/2024)
	106		Michigan (02/15/2024)
	104		vs Cleveland St. (N) (12/16/2023)
FIELD GOALS MADE	45		Drake (11/19/2023)
	42		Bowling Green (12/02/2023)
FIELD GOAL ATTEMPTS	78		at Maryland (02/03/2024)
	73		FDU (11/06/2023)
FIELD GOAL PERCENTAGE	.667	(42-63)	Bowling Green (12/02/2023)
	.643	(45-70)	Drake (11/19/2023)
3 PT FG MADE	20		vs FGCU (N) (11/25/2023)
	18		Michigan (02/15/2024)
3 PT FG ATTEMPTS	37		Wisconsin (01/16/2024)
	36		Indiana (01/13/2024)
3 PT FG PERCENTAGE	.606	(20-33)	vs FGCU (N) (11/25/2023)
	.542	(13-24)	Drake (11/19/2023)
FREE THROWS MADE	32		Penn St. (02/08/2024)
	26		vs Cleveland St. (N) (12/16/2023)
FREE THROW ATTEMPTS	43		Penn St. (02/08/2024)
	29		at UNI (11/12/2023)
FREE THROW PERCENTAGE	.933	(14-15)	at lowa St. (12/06/2023)
	.929	(26-28)	vs Cleveland St. (N) (12/16/2023)
REBOUNDS	53		at UNI (11/12/2023)
	51		at Rutgers (01/05/2024)
	51		Loyola Chicago (12/21/2023)
ASSISTS	29		Bowling Green (12/02/2023)
	28		at Northwestern (01/31/2024)
	28		at Rutgers (01/05/2024)
	28		FDU (11/06/2023)
STEALS	17		Wisconsin (01/16/2024)
	16		Drake (11/19/2023)
BLOCKED SHOTS	8		vs Purdue Fort Wayne (N) (11/24/2023)
	6		Penn St. (02/08/2024)
	6		at Purdue (01/10/2024)
	6		Bowling Green (12/02/2023)
TURNOVERS	24		vs FGCU (N) (11/25/2023)
	19		vs Cleveland St. (N) (12/16/2023)
FOULS	24		at UNI (11/12/2023)
	23		at Ohio St. (01/21/2024)





Season Rests

Plaver	Points	3-Pointers	Rebounds	Assists	Blocks	Steals
#1 Molly Davis	18, vs. IU	3, vs. UMD	7, vs. MSU	8, vs. OSU	1, vs. FDU	2, vs. ISU
#2 Taylor McCabe	18, vs. FGCU	6, vs. FGCU	3, vs. FDU	3, vs. NU	1, vs. Drake	1, vs. FGCU
#3 Sydney Affolter	14, vs. BG	3, vs. FGCU	14, vs. VT	4, vs. Drake	3, vs. PSU	4, vs. Drake
#4 Kylie Feuerbach	8, vs. VT	2, vs FGCU	4, vs. PFW	3, vs. PSU	1, vs. VT	3, vs. LUC
#13 Kennise Johnson	4, vs. UW	-	1, vs. PFW	2, vs. FGCU	-	1, vs. FDU
#20 Kate Martin	25, vs. Drake	4, vs. UW	16, vs. PSU	6, vs. FGCU	3, vs. PFW	3, vs. ISU
#22 Caitlin Clark	49, vs. UM	9, vs. CSU	17, vs. LUC	15, vs. PSU	2, vs BG	7, vs. Drake
#23 Jada Gyamfi	7, vs. BG	1, vs. PFW	2, vs. PFW	1, vs. FDU	1, vs. PFW	1, vs. UNI
#24 Gabbie Marshall	17, vs. UNI	5, vs. UNI	3, vs. K-State	4, vs. Minn.	1, vs. PSU	4, vs. UW
#34 AJ Ediger	8, vs. NU	-	4, vs. FGCU	1, vs. NU	1, vs. PFW	2, vs. NU
#40 Sharon Goodman	19, vs. FDU	-	11, vs. BG	2, vs. BG	4, vs. ISU	1, vs. K-State
#44 Addison O'Grady	10, vs. BG	-	7, vs. UMD	3, vs. FDU	2, vs. PFW	1, vs. FDU
#45 Hannah Stuelke	47, vs. PSU	1, vs. FDU	13, vs. CSU	4, vs. Rutgers	2, vs. Purdue	3, vs. MSU

BOLD - set career best during current season

^-- set school single-game record





The Last Time...

The Last Time a Player...

Had 30 or more points

Iowa - - 49, Caitlin Clark, vs. Michigan (2/15/24)*^ Opponent - - 33, Cotie McMahon, Ohio State, 1/21/24

Made at least 80% of her FGA (10 att.)

Iowa -- .900 (9-10), Hannah Stuelke vs. FDU, 11/6/23 Opponent -- .800 (8-10), Mackenzie Holmes, Indiana, 2/26/23

Made 100% of her FTA (10 att.)

Iowa - - 1.000 (12-12), Caitlin Clark, vs. Nebraska, 1/16/22 Opponent - - 1.000 (10-10), Leigha Brown, Michigan, 2/25/21

Had 15 or more rebounds

Iowa - - 17, Caitlin Clark, vs. Loyola Chicago, 12/21/23 Opponent - - 16, Elizabeth Kitley, Virginia Tech, 11/9/23

Had 10 or more assists

Iowa - - 15, Caitlin Clark, vs. Penn State, 2/8/24 Opponent - - 10, Alisha Lewis, Georgia, 3/19/23

Had 5 or more blocks

Iowa - - 8, Amanda Ollinger, vs. Maryland, 1/9/20 Opponent - - 5, Mackenzie Holmes, Indiana, 2/7/21

Had 5 or more steals

Iowa - - 7, Caitlin Clark, vs. Drake, 11/19/23 Opponent - - 5, Deja Winters, Minnesota, 2/9/22

The Last Time A Team . . .

Scored 100 or more points

Iowa - - 113 vs. Drake, 11/19/23 Opponent - - 102, LSU 4/2/23

Scored 40 or fewer points

Iowa - - 40, vs. Illinois, 2/10/77 Opponent - - 34, vs. Southern U, 11/7/22

Won an overtime game

Iowa - - 84-81, at Michigan State, 1/18/23 Opponent - - 100-92, at Ohio State, 1/21/24

Made at least 60% of its FGA (20 att.)

Iowa - - .667 (42-63), vs. Drake, 11/19/23 Opponent - - .612 (41-67), Maryland, 2/23/21

Made at least 50% of its 3-pt. FGA (8 att.)

Iowa - - .606 (20-33), vs. FGCU (9/25/23) Opponent - - .588 (10-17), Maryland 2/21/23

Made at least 90% of its FTA (10 att.)

Iowa - - .933 (14-15), vs. Iowa State, 12/6/23 Opponents - .941 (16-17), Indiana, 2/26/23

* - Carver-Hawkeye Arena record ^ - school record

IOWA RECORD WHEN ...

Playing at home: 11-1 Playing on the road: 7-3 Playing on a neutral floor: 5-0
Leading at the half:
Wearing white 10-1 Wearing black: 11-2 Wearing gold: 2-1 Wearing pink: 0-0
Scoring 90+ points. 16-1 Scoring 80-89 points: 3-0 Scoring 70-79 points: 2-1 Scoring 60-69 points: 1-1 Scoring 59 or fewer points: 0-1
Allowing 80+ points: 4-3 Allowing 70-79 points: 8-0 Allowing 60-69 points: 5-1 Allowing 59 or fewer points: 6-0
Shooting at least 50% FG: 16-0 Shooting less than 50% FG: 7-4
Shooting at least 40% 3-pt. FG: 12-0 Shooting less than 40% 3-pt. FG: 11-4
Shooting at least 80% FT:11-1 Shooting less than 80% FT:12-3
Most 1st half points:
Fewest opponent 1st half points:19 Fewest opponent 2nd half points:20
Iowa has more rebounds: 17-1 Opponent has more rebounds: 6-3 Rebounds are equal: 0-0
Iowa has more assists: 21-2 Opponent has more assists: 2-2 Assists are equal: 0-0
Iowa has fewer turnovers: 15-1 Opponent has fewer turnovers: 7-3 Turnovers are equal: 1-0
Iowa has more steals:11-1Opponent has more steals:9-3Steals are equal:3-0
Playing on Sunday: 4-2 Playing on Monday: 1-0 Playing on Tuesday: 2-0 Playing on Wednesday: 3-0 Playing on Thursday: 4-2 Playing on Friday: 2-0 Playing on Saturday: 7-0
Playing on BTN. 6-0 Playing on B1G+ 2-0 Playing on ESPN 0-0 Playing on ESPN2 2-0 Playing on ESPNU 0-0 Playing on ESPN+ 1-0 Playing on FS1 2-1 Playing on ABC 0-0 Playing on FOX 2-1
Largest Iowa lead: 61 Largest Iowa deficit: 18





Season Highs And Lows/Specialty Statistics

		<u> </u>	Jon mgma mia Lowa, opeciare
CATEGORY		IOWA	OPPONENTS
Points	High	113	100
	Low	58	46
FG Made	High	45	35
	Low	22	16
FG Att.	High	78	81
	Low	59	54
FG%	High	66.7	51.6
	Low	34.9	25.0
3FG Made	High	5	13
	Low	50	3
3FG Att.	High	37	40
	Low	17	17
3FG%	High	60.6	58.8
	Low	9.5	10.5
FTM	High	32	22
	Low	8	3
FTA	High	43	33
	Low	10	5
FT% (min. 10)	High	93.3	100
	Low	59.1	36.4
Off. Reb.	High	19	18
	Low	4	3
<u>Def. Reh.</u>	High	44	34
	Low	21	12
Total Reb.	High	53	45
	Low	26	20
Assists	High	29	23
	Low	9	4
Steals	High	17	13
	Low	3	2
Blocks	High	8	9
	Low	1	0
Turnovers	High	24	28
	Low	5	7
Fouls	High	24	31
	Low	8	10

		Pts. Off TO's	Pts. in Paint	2nd Chance	Fast Break
Date 11/6	Opponent FDU	IA-Opp. 23-7	IA-Opp. 66-16	IA-Opp. 13-4	IA-Opp 20-1
11/9	vs. #8/5 Virginia Tech	12-19	42-20	10-13	51-0
11/12	at UNT	11-11	40-24	18-8	50-1
11/16	RV/RV Kansas St.	5-14	30-35	9-18	4-2
11/19	RV/NR Drake	29-14	60-52	11-15	29-17
11/24	vs. Purdue Fort Wayne	24-11	44-18	19-7	4-2
11/25	vs. FGCU	19-30	30-24	8-9	3-6
11/26	vs. #16/22 Kansas St.	9-7	30-38	10-5	6-0
12/2	Bowling Green	20-12	72-28	14-7	19-9
12/6	Iowa State	13-9	20-24	8-13	7-0
12/10	Wisconsin	21-23	46-36	14-13	15-11
12/16	vs. NR/RV Cleveland St.	20-19	44-22	50-5	16-13
12/21	Lovola Chicago	33-10	56-24	14-1	25-19
12/30	RV/NR Minnesota	16-20	48-42	15-7	17-4
1/2	RV/NR Michigan St.	15-22	38-46	8-9	16-14
1/5	at Rutgers	18-12	58-36	16-13	23-17
1/10	at Purdue	11-16	36-20	17-6	9-0
1/13	#14/13 Indiana	16-11	28-30	4-4	15-8
1/16	Wisconsin	42-14	26-20	13-10	10-7
1/21	at #18/15 Ohio State	10-18	38-44	9-12	17-4
1/27	Nebraska	17-12	36-20	8-14	20-11
1/31	at Northwestern	11-8	50-24	14-8	19-10
2/3	at Maryland	10-19	44-34	17-7	13-18
2/8	Penn State	16-18	56-30	16-9	14-18
2/11	at Nebraska	14-11	40-34	4-17	7-6
2/15	Michigan	26-7	32-56	13-14	25-7
2/22	at #14/16 Indiana	13-16	40-34	5-13	25-12
	Total	474-390	1150-828	327-258	419-211
	Average	17.6-14.4	42.6-30.7	12.1-9.6	15.5-7.8

IOWA AND OPPONENT INDIVIDUAL SEASON HIGH PERFORMANCES

CATEGORY		IOWA		OPPONENTS
Points	Caitlin Clark vs. Michigan	49	Cotie McMahon vs. Iowa	33
FG Made	Hannah Stuelke vs. Penn State	17	Cotie McMahon vs. Iowa	12
FG Att.	Caitlin Clark vs. MSU	34	Georgia Amoore vs. Iowa	23
3-Point FG Made	Caitlin Clark vs. CSU	9	Georgia Amoore vs. Iowa	7
3-Point FG Att.	Caitlin Clark vs. MSU	20	Georgia Amoore vs. Iowa	14
FT Made	Caitlin Clark vs. Ohio State	14	Ashley Owusu vs. Iowa	10
FT Att.	Hannah Stuelke vs. Penn State	21	Cotie McMahon vs. Iowa	14
Total Rebounds	Caitlin Clark vs. LUC	17	Elizabeth Kitley vs. Iowa	16
Assists	Caitlin Clark vs. Penn State	15	Shyanne Sellers vs. Iowa	8
Steals	Caitlin Clark vs. Drake	7	Amaya Battle vs. Iowa	5
Blocks	Sharon Goodman vs. Iowa State	4	Caitlyn Harper vs. Iowa	4





— @IOWAWBB STATS

FDU -	46		Rec	ord: 0-1															_			
				FG	3P	FT	Re	bou	nds	Fo	uls	TP	ΔS	то	ст	Blo	cks	+/-		Shootii	ng By Pe	eriod
NO.	Name		Min	M-A	M-A	M-A	OR	DR	TOT	PF	FD		70		٥.	BS	BA	T/-	1 st	FG%	7-16	43.8
20	Teneisia Brown	F	27:16	4-12	0-0	2-4	0	3	3	3	2	10	0	1	2	2	0	-44		3PT%	3-7	42.9
45	Lilly Parke	F	19:27	4-13	3-9	0-0	3	2	5	4	1	11	1	2	0	0	0	-38		FT%	0-0	0
2	Wilma Sorensen	G	09:20	0-1	0-0	0-0	1	1	2	1	0	0	0	2	0	0	0	-20	2 nd	FG%	2-12	16.7
11	Abby Conklin	G	24:10	0-5	0-3	0-0	0	2	2	2	1	0	1	2	0	0	0	-38		3PT%	1-6	16.7
13	Abaigeal Babore	G	29:57	2-4	2-4	0-0	0	6	6	2	0	6	0	2	0	0	0	-50		FT%	2-4	50
0	Ciera Cevallos		24:57	3-9	1-3	0-0	1	0	1	3	1	7	3	3	0	0	1	-43	3 rd	FG%	5-16	31.3
3	Bella Toomey		18:02	3-4	0-0	1-2	1	5	6	1	2	7	1	3	1	0	0	-15		3PT%	3-8	37.5
1	Staci Williams		10:46	1-4	0-2	0-0	0	2	2	0	0	2	1	0	0	0	0	-3		FT%	0-0	0
14	Nickie Carter		11:27	1-6	1-6	0-0	0	2	2	0	1	3	1	1	1	0	0	-11	4th	FG%	4-18	22.2
4	Mia Andrews		05:30	0-1	0-1	0-0	0	1	1	1	0	0	0	1	1	0	0	-8		3PT%	0-7	0.0
33	Allie McGinn		08:17	0-0	0-0	0-0	0	0	0	3	0	0	2	0	1	0	0	-3		FT%	1-2	50
21	Rebecca Osei-Owusu		05:22	0-2	0-0	0-0	1	0	1	1	0	0	1	0	0	0	1	-11	GM	IFG%	18-62	29.0
22	Jada Elston		03:48	0-1	0-0	0-0	0	1	1	0	0	0	0	0	0	0	0	3		3PT%	7-28	25.0
10	Dominique Garcia Blackwood		01:40	0-0	0-0	0-0	0	0	0	0	0	0	0	0	0	0	0	1		FT%	3-6	50.0
Tean	1						2	1	3			0		1				_		Dead	Ball Rebo	ounds: 3
Tota	ls			18-62	7-28	3-6	9	26	35	21	8	46	11	18	6	2	2	-56				
													T	echr	nical	Fou	ls::N	ONE				

7-16 3-7 0-0 2-12	43.8% 42.9% 0%
0-0	0%
2-12	
	16.7%
1-6	16.7%
2-4	50%
5-16	31.3%
3-8	37.5%
0-0	0%
4-18	22.2%
0-7	0.0%
1-2	50%
18-62	29.0%
7-28	25.0%
3-6	50.0%
	2-4 5-16 3-8 0-0 4-18 0-7 1-2 18-62 7-28

		_																		
a - 80		Re	cord: 2-	_	-	ъ.			F-						DI.	-te-		Ob.	-# P-	Destant
). Name		Min	FG M-A	3P M-A	FT M-A			nds		uls FD	TP	AS	то	ST	BIO	cks BA	+/-	1st FG9	oting By	
	_					-		-				_	_	_		DA.	7			
5 Hannah Stuelke	F	17:20	6-8	0-0	0-0	1	3	4	5	0	12	0	2	1	0	1		3PT		
Molly Davis	G	15:58	0-2	0-0	0-0	1	1	2	2	0	0	2	0	1	0	0	2	FT%		
Kate Martin	G	23:18	4-9	0-1	2-2	0	1	1	2	2	10	1	2	1	0	0	-5	2 nd FG9	6 6-16	37.5%
2 Caitlin Clark	G	40:00		5-16	13-17	0	8	8	2	16	44	6	1	0	1	3	4	3PT	% 0-6	0.0%
Gabbie Marshall	G	37:45	0-6	0-6	0-0	0	1	1	1	2	0	1	2	2	0	0	9	FT%	6-8	75%
Sydney Affolter		25:50	1-4	0-1	0-0	4	10	14	1	0	2	0	1	2	0	1	3	3rd FG9	6 6-16	37.5%
Sharon Goodman		22:34	2-4	0-0	0-0	2	1	3	3	1	4	0	2	0	0	1	-4	3РТ	% 3-5	60.0%
Kylie Feuerbach		17:08	2-4	1-2	3-3	2	1	3	2	3	8	1	1	1	1	0	3	FT%	5-5	100%
3 Jada Gyamfi		00:06	0-0	0-0	0-0	0	0	0	0	0	0	0	0	0	0	0	1	4th FG9	6 9-13	69.2%
am						5	6	11			0		1					3PT	% 2-6	33.3%
tals			28-68	6-26	18-22	15	32	47	18	24	80	11	12	8	2	6	4	FT%	7-9	77.8%
												Τe	chni	cal	Foul	s::N	ONE	GM FG9	6 28-6	8 41.2%
																		3PT	% 6-26	3 23.1%
																		FT%	18-2	2 81.8%
																		De	ad Ball R	ebounds: 2, (
iinia Tech - 76		Re	cord: 1-	1																

owa -	- 102		Re	cord: 1-	0													
				FG	3P	FT	Re	bou	ınds	Fo	uls	TP		то	от.	Blo	cks	+
NO.	Name		Min	M-A	M-A	M-A	OR	DR	TOT	PF	FD	IP	AS	10	51	BS	ВА	+
45	Hannah Stuelke	F	18:34	9-10	1-2	3-3	4	5	9	0	6	22	2	2	2	0	0	4
40	Sharon Goodman	С	16:03	7-8	0-0	5-5	1	3	4	1	3	19	0	0	0	1	0	3
20	Kate Martin	G	19:21	3-6	0-2	2-2	1	3	4	0	2	8	3	1	1	0	1	4
22	Caitlin Clark	G	23:39	11-17	4-9	2-3	0	7	7	1	3	28	10	0	2	0	0	5
24	Gabbie Marshall	G	21:29	0-3	0-3	0-0	0	0	0	0	0	0	2	1	2	0	0	4
1	Molly Davis		20:28	1-3	0-1	1-2	1	4	5	2	2	3	4	1	0	1	0	1
44	Addison O'Grady		20:25	4-9	0-0	1-3	2	2	4	2	2	9	3	0	1	0	1	1
2	Taylor McCabe		16:35	0-5	0-4	0-0	0	3	3	0	0	0	0	2	0	0	0	
3	Sydney Affolter		14:27	4-6	1-3	2-3	1	5	6	1	3	11	2	0	1	0	0	1
4	Kylie Feuerbach		17:26	0-3	0-2	0-0	1	1	2	1	0	0	1	0	2	0	0	
13	Kennise Johnson		03:49	0-1	0-1	0-0	0	0	0	0	0	0	0	0	1	0	0	١.
23	Jada Gyamfi		07:44	1-2	0-1	0-0	0	0	0	0	0	2	1	0	0	0	0	1
Tear	n						0	2	2			0		0				
Tota	ls			40-73	6-28	16-21	11	35	46	8	21	102	28	7	12	2	2	5
													Te	chni	ical	Foul	s::N	OI

+/-		Shooti	ng By Pe	riod
+/-	1 st	FG%	14-21	66.7%
48		3PT%	3-7	42.9%
31		FT%	4-6	66.7%
43	2 nd	FG%	10-20	50.0%
53		3PT%	1-8	12.5%
45		FT%	4-4	100%
19	3 rd	FG%	10-18	55.6%
16	Ш	3PT%	1-7	14.3%
7		FT%	4-5	80%
15	4 th	FG%	6-14	42.9%
7		3PT%	1-6	16.7%
-4		FT%	4-6	66.7%
0	GM	FG%	40-73	54.8%
		3PT%	6-28	21.4%
56	П	FT%	16-21	76.2%

				FG	3P	FT	Re	bou	nds	Fo	uls	TP	•	то	от.	Blo	cks	,
NO.	Name		Min	M-A	M-A	M-A	OR	DR	тот	PF	FD	IP	AS	10	51	BS	BA	+/-
4	Rose Micheaux	F	07:03	0-1	0-0	0-0	0	1	1	0	0	0	0	1	0	0	0	-9
33	Elizabeth Kitley	C	39:39	7-16	0-0	2-2	5	11	16	1	6	16	3	2	1	3	0	-4
5	Georgia Amoore	G	39:58	10-23	7-14	4-4	0	1	1	3	4	31	3	3	0	0	0	-4
11	Matilda Ekh	G	31:16	3-11	1-7	0-0	3	4	7	4	4	7	3	1	1	0	0	5
22	Cayla King	G	17:41	2-9	2-6	0-0	0	0	0	4	1	6	1	1	0	1	1	-2
20	Olivia Summiel		33:16	1-7	0-4	0-0	1	7	8	3	1	2	0	1	0	1	1	-3
1	Carleigh Wenzel		17:24	4-4	2-2	1-2	0	1	1	5	2	11	0	1	0	1	0	7
10	Carys Baker		13:22	1-1	1-1	0-0	0	0	0	4	0	3	0	2	0	0	0	-10
13	Clara Strack		00:21	0-0	0-0	0-0	1	0	1	0	0	0	0	0	0	0	0	0
eam	1						3	2	5			0		0				
otal	ls			28-72	13-34	7-8	13	27	40	24	18	76	10	12	2	6	2	-4
						•							т	echr	nical	Fou	ls::N	ON

		Shooti	ng By Pe	eriod
-	1 st	FG%	7-18	38.9%
9		3PT%	3-9	33.3%
1		FT%	1-1	100%
1	2 nd	FG%	4-14	28.6%
;		3PT%	2-7	28.6%
2		FT%	4-5	80%
3	3 rd	FG%	6-18	33.3%
- 1		зрт%	2-6	33.3%
0		FT%	2-2	100%
)	4 th	FG%	11-22	50.0%
_		зрт%	6-12	50.0%
ŀ		FT%	0-0	0%
ΝE	GM	FG%	28-72	38.9%
		зрт%	13-34	38.2%
		FT%	7-8	87.5%
		Dead	Ball Rebo	unds: 0, 0

	FDU	UI
Biggest lead	0 (1 st 10:00)	61 (4 th 3:48)
Best Scoring Run	5(4 th 1:06)	16(2 nd 4:32)
Lead Changes	()
Times Tied		1
Time with Lead	00:00	39:42

Points from	FDU	UI	Perio	od b	v Pe	riod	Sco	orina
urnovers	7	23						TOT
Paint	16	66	FDU	47	-	13	_	46
Second Chance	4	13	FDU	17	/	13	9	46
ast Breaks	1	20	UI	25	25	25	17	102
Bench	19	25	OI.	3	23	25		102

	UI	VT									
	_		Points from	UI	VT	Per	iod	bv P	erio	d Sc	oring
Biggest lead	12 (4 th 4:05)	7 (2 nd 4:53)	Turnovers	12	19						TOT
Best Scoring Run	8(2 nd 2:55)	8(1 st 2:15)	Paint	42	20						
Lead Changes	1	1	Second Chance	10	13	UI	15	18	20	27	80
Times Tied		5	Fast Breaks	21	0	VT	40	14	16	28	76
Time with Lead	29:30	07:28	Bench	14	16	VI	18	14	16	28	/6
	•										

lowa	- 94		Re	cord: 3	0																
				FG	3P	FT	Re	bοι	ınds	Fo	uls	TD	AS	Τ0	СТ	Blo	cks	+/-	Shoot	ing By Pe	eriod
NO.	Name		Min	M-A	M-A	M-A	OR	DR	TOT	PF	FD	IP	AS	10	31	BS	ВА	+/-	1st FG%	7-19	36.89
45	Hannah Stuelke	F	11:55	6-9	1-1	3-5	3	4	7	3	6	16	1	2	0	1	0	20	3PT%	2-12	16.79
1	Molly Davis	G	27:47	1-5	0-3	2-2	0	4	4	2	2	4	5	4	1	0	0	20	FT%	4-5	809
20	Kate Martin	G	24:04	4-8	0-3	1-2	0	8	8	2	1	9	0	0	1	0	1	30	2nd FG%	6-13	46.29
22	Caitlin Clark	G	31:27	6-13	2-5	10-12	0	10	10	1	11	24	11	3	1	0	1	33	3PT%	1-4	25.09
24	Gabbie Marshall	G	24:34	6-12	5-10	0-0	1	1	2	3	1	17	1	1	1	0	0	32	FT%	7-9	77.89
3	Sydney Affolter		18:45	0-1	0-1	2-4	2	6	8	2	2	2	2	1	0	0	1	27	3rd FG%	12-18	66.79
40	Sharon Goodman		13:50	3-4	0-0	0-0	1	3	4	3	0	6	1	2	0	1	0	22	3PT%	6-7	85.79
44	Addison O'Grady		17:20	2-2	0-0	3-4	1	1	2	2	3	7	1	2	0	1	0	5	FT%	5-7	71.49
4	Kylie Feuerbach		14:29	1-3	1-2	0-0	0	1	1	2	0	3	0	0	0	0	0	14	4th FG%	6-10	60.09
2	Taylor McCabe		09:46	2-2	2-2	0-0	0	2	2	4	0	6	0	1	0	0	0	4	3PT%	2-4	50.09
23	Jada Gyamfi		03:46	0-0	0-0	0-0	0	1	1	0	0	0	0	0	1	0	0	-1	FT%	5-8	62.59
13	Kennise Johnson		02:18	0-1	0-0	0-0	0	0	0	0	0	0	0	0	0	0	0	-1	GM FG%	31-60	51.79
Tear	n						1	3	4			0		1					3PT%	11-27	40.79
Tota	ls			31-60	11-27	21-29	9	44	53	24	26	94	22	17	5	3	3	41	FT%	21-29	72.49
													Te	chni	ical	Foul	s::N	ONE	Dead	Ball Rebo	ounds: 8.

S	+/-		Shooti	ng By Pe	eriod
Α	+/-	1 st	FG%	7-19	36.8%
0	20		3PT%	2-12	16.7%
)	20		FT%	4-5	80%
1	30	2 nd	FG%	6-13	46.2%
1	33		3PT%	1-4	25.0%
)	32		FT%	7-9	77.8%
1	27	3 rd	FG%	12-18	66.7%
)	22	Ш	3PT%	6-7	85.7%
0	5		FT%	5-7	71.4%
0	14	4 th	FG%	6-10	60.0%
)	4	П	3PT%	2-4	50.0%
)	-1		FT%	5-8	62.5%
)	-1	GM	FG%	31-60	51.7%
			3PT%	11-27	40.7%
3	41		FT%	21-29	72.4%
NO	ONE		Dead	Ball Rebo	unds: 8, 1

(ans	as St 65		Red	cord: 3-4)														_
				FG	3P	FT	Re	bou	nds	Fo	uls	ΤP	40	то	CT	Blo	cks	+/-	ıI
NO.	Name		Min	M-A	M-A	M-A	OR	DR	TOT	PF	FD	IP	AS	10	31	BS	BA	+/-	П
50	Ayoka Lee	С	27:20	9-14	0-0	4-4	4	8	12	3	3	22	0	0	1	2	0	6	П
3	Jaelyn Glenn	G	24:04	1-3	1-1	0-2	0	3	3	4	1	3	1	2	1	0	1	12	П
4	Serena Sundell	G	39:46	3-10	1-5	0-0	2	3	5	2	4	7	3	2	3	1	1	5	П
5	Brylee Glenn	G	10:36	1-3	0-1	0-0	0	0	0	2	0	2	1	2	0	0	0	3	П
12	Gabby Gregory	G	29:56	3-12	1-6	0-3	0	0	0	1	1	7	2	1	0	0	1	4	П
30	Gisela Sanchez		16:05	2-8	0-3	0-0	2	3	5	4	0	4	2	1	1	0	0	2	П
11	Taryn Sides		23:56	2-6	2-5	2-2	1	5	6	2	2	8	3	1	0	0	0	5	П
1	Zyanna Walker		28:17	5-10	1-2	1-1	1	2	3	2	1	12	2	0	0	0	1	-2	П
Tear	n			•			1	3	4			0		0					
Tota	ls			26-66	6-23	7-12	11	27	38	20	12	65	14	9	6	3	4	7	ıľ

	000	ing by re	
1 st	FG%	5-17	29.4%
	3PT%	3-8	37.5%
	FT%	0-0	0%
2 nd	FG%	6-17	35.3%
	3PT%	2-5	40.0%
	FT%	2-2	100%
3 rd	FG%	6-16	37.5%
	3PT%	0-5	0.0%
	FT%	1-1	100%
4 th	FG%	9-16	56.3%
	3PT%	1-5	20.0%
	FT%	4-9	44.4%
GM	FG%	26-66	39.4%
	3PT%	6-23	26.1%
	FT%	7-12	58.3%

JNI -	53		He	cord: 1-	-					_		_			_			
				FG	3P	FT			nds	Fo		ТР	AS	то	ST		cks	+/-
NO.	Name		Min	M-A	M-A	M-A	OR	DR	TOT	PF	FD					BS	BA	
42	Grace Boffeli	F	18:12	4-8	0-1	3-7	3	3	6	3	5	11	1	2	0	0	1	-27
0	Maya McDermott	G	10:27	1-4	1-1	0-0	0	0	0	0	0	3	0	0	0	0	0	-18
2	Cailyn Morgan	G	09:38	0-3	0-2	1-2	0	2	2	4	1	1	0	2	0	0	0	-9
4	Emerson Green	G	25:09	1-12	1-4	1-2	1	2	3	1	3	4	0	0	2	0	0	-27
24	Kayba Laube	G	22:50	0-6	0-5	0-0	1	0	1	3	0	0	0	1	2	1	0	-33
13	Shateah Wetering		24:54	2-6	0-1	0-0	0	2	2	3	0	4	1	1	0	1	0	-26
14	Riley Wright		28:31	5-10	0-2	4-9	3	4	7	2	5	14	0	2	4	0	0	-19
22	Taryn Wharton		26:23	3-8	0-0	3-3	1	3	4	3	4	9	1	1	1	1	1	-29
32	Rachael Heittola		23:15	0-6	0-2	2-4	2	1	3	5	2	2	1	0	0	0	1	-15
23	Bri Robinson		05:30	0-0	0-0	5-6	0	0	0	2	4	5	0	1	0	0	0	0
3	Ellie Foster		03:46	0-1	0-1	0-0	0	0	0	0	0	0	0	0	0	0	0	0
33	Katy Reyerson		01:25	0-0	0-0	0-0	0	0	0	0	0	0	0	0	0	0	0	-2
Геап	n						0	3	3			0		0				
Tota	ls			16-64	2-19	19-33	11	20	31	26	24	53	4	10	9	3	3	-4

+/-	Shoo	oting By Po	eriod
T /-	1st FG%	4-18	22.2%
-27	3PT9	6 0-2	0.0%
-18	FT%	3-6	50%
-9	2 nd FG%	3-17	17.6%
-27	3PT9	6 1-6	16.7%
-33	FT%	7-10	70%
-26	3 rd FG%	5-14	35.7%
-19	3PT9	6 1-5	20.0%
-29	FT%	5-10	50%
-15	4th FG%	4-15	26.7%
0	3PT9	6 0-6	0.0%
0	FT%	4-7	57.1%
-2	GM FG%	16-64	25.0%
	3PT9	6 2-19	10.5%
-41	FT%	19-33	57.6%
ONE	Dea	d Ball Rebo	ounds: 6, 0

Iowa	- 58	Re	cord: 3-	-1														Dead
			FG	3P	FT	Re	ebou	ınds	Fo	uls	ΤP	40	то	СТ	Blo	cks	+/-	Shootin
NO.	Name	Min	M-A	M-A	M-A	OR	DR	TOT	PF	FD	IP	AS	10	31	BS	BA	+/-	1st FG%
45	Hannah Stuelke F	33:28	4-6	0-0	1-1	3	8	11	1	2	9	1	4	0	0	1	-10	3PT%
3	Sydney Affolter G	27:36	2-5	0-1	1-3	2	2	4	3	3	5	1	1	2	1	0	6	FT%
20	Kate Martin	20:19	0-3	0-2	0-0	3	5	8	4	2	0	1	3	0	2	0	-15	2 nd FG%
22	Caitlin Clark G	37:23	9-32	2-16	4-5	0	6	6	0	8	24	3	4	0	0	1	-8	3PT%
24	Gabbie Marshall G	24:04	1-4	0-1	0-0	1	2	3	2	1	2	3	1	1	0	0	-5	FT%
40	Sharon Goodman	18:22	2-3	0-0	2-4	4	4	8	0	2	6	0	1	1	0	0	-4	3rd FG%
1	Molly Davis	21:22	3-3	0-0	4-5	0	1	1	0	2	10	0	1	0	0	0	0	3PT%
4	Kylie Feuerbach	05:18	0-2	0-1	0-0	0	0	0	0	0	0	0	0	0	0	1	-3	FT%
44	Addison O'Grady	12:08	1-3	0-0	0-0	1	3	4	2	0	2	0	0	1	1	0	4	4th FG%
Tear	n					1	1	2			0		1		•			3PT%
Tota	ls		22-61	2-21	12-18	15	32	47	12	20	58	9	16	5	4	3	-7	FT%
												T	echn	ical	Fou	ls::N	ONE	GM FG% 3PT%

cks	+/-		Shooti	ng By Pe	eriod
ВА	+/-	1 st	FG%	4-16	25.0%
1	-10		3PT%	0-5	0.0%
0	6		FT%	5-7	71.4%
0	-15	2 nd	FG%	8-19	42.1%
1	-8		3PT%	1-5	20.0%
0	-5		FT%	0-1	0%
0	-4	3 rd	FG%	4-10	40.0%
0	0		3PT%	1-4	25.0%
1	-3		FT%	5-6	83.3%
0	4	4 th	FG%	6-16	37.5%
			3PT%	0-7	0.0%
3	-7		FT%	2-4	50%
s::N	ONE	GM	FG%	22-61	36.1%
			3PT%	2-21	9.5%
			FT%	12-18	66.7%

	UIA	UNI
Biggest lead	44 (4 th 2:43)	0 (1 st 10:00)
Best Scoring Run	11(3 rd 8:15)	6(3 rd 7:32)
Lead Changes	()
Times Tied	()
Time with Lead	39:15	00:00

Points from	UIA	UNI	Peri	od l	by P	erioc	Sc	oring
Turnovers	11	11		1st	2nd	3rd	4th	TOT
Paint	40	24		-				٠.
Second Chance	18	3	UIA 2	20	20	35	19	94
Fast Breaks	20	1		- 1			10	
Bench	24	34	UNI 1	11	14	16	12	53

	KSU	UI		
			Points from	KSU
Biggest lead	7 (3 rd 5:58)	6 (4 th 9:04)	Turnovers	14
Best Scoring Run	12(4th 0:02)	13(4th 9:04)	Paint	32
Lead Changes	ę)	Second Chance	18
Times Tied	8		Fast Breaks	4
Time with Lead	18:05	13:21	Bench	24

ints from	KSU	ij	Per	iod b	y Pe	riod	Sco	oring
irnovers	14	5		1st	2nd	3rd	4th	TOT
int	32	30			40	40		05
cond Chance	18	9	KSU	13	16	13	23	65
st Breaks	4	2	UI	10	17	14	14	F0
ench	24	18	UI	13	17	14	14	36



BOX SCORES (GAMES 5-8)

				FG	3P	FT	Re	bou	nds	Fo	uls	TP	:	то		Blo	cks	
NO.	Name		Min	M-A	M-A	M-A	OR	DR	TOT	PF	FD	IP	AS	10	SI	BS	BA	+/-
14	Anna Miller	F	26:08	5-10	1-5	4-4	1	9	10	1	4	15	2	5	1	2	0	-10
32	Courtney Becker	F	27:36	5-5	0-0	0-0	2	0	2	0	2	10	3	1	0	0	0	-15
43	Grace Berg	F	29:45	8-12	1-4	2-2	1	3	4	2	1	19	5	5	0	1	0	-21
3	Taylor McAulay	G	23:48	4-10	0-3	2-3	5	3	8	0	3	10	4	2	2	0	0	-5
10	Katie Dinnebier	G	24:60	6-12	1-5	2-2	0	1	1	1	3	15	4	3	1	0	0	-7
4	Shannon Fornshell		13:16	2-6	1-5	0-0	1	1	2	3	1	5	0	1	0	0	0	-11
12	Ashley Ilams		16:38	1-4	1-4	0-0	0	2	2	0	0	3	0	3	0	0	0	-13
24	Anna Brown		18:48	2-5	2-4	2-2	0	0	0	1	1	8	4	1	1	0	1	-20
21	Ava Hawthorne		15:00	2-3	1-1	0-0	0	0	0	2	0	5	1	0	0	0	0	-16
22	Brooklin Dailey		02:32	0-1	0-0	0-0	0	0	0	0	0	0	0	0	0	0	1	3
1	Hannah Nilges		01:29	0-0	0-0	0-0	0	1	1	0	0	0	0	0	0	0	0	0
Tear	n						3	1	4			0		1				
Γota	ls			35-68	8-31	12-13	13	21	34	10	15	90	23	22	5	3	2	-23

Shooting By Period

1** FG% 10-19 52-5%

5PT% 2-8 2-5.0%

5PT% 2-2 100%

2** FG% 7-15 46.7%

3PT% 1-5 20.0%

3** FG% 10-20 50.0%

3** FT% 2-3 66.7%

4** FG% 8-14 57.1%

3** FT% 2-5 40.0%

FT% 6-100%

GM FG% 35-68 51.5%

3** SF% 12-3%

Dead BM Rebounds: 0.0

				FG	3P	FT	Re	bοι	ınds	Fo	uls	1				Blo	cks	
NO.	Name		Min	M-A	M-A	M-A	OR	DR	тот	PF	FD	TP	AS	то	ST	BS	BA	+/-
30	Renna Schwieterman	F	22:39	1-3	1-3	0-0	0	2	2	1	0	3	2	4	1	0	0	-20
1	Shayla Sellers	G	14:29	2-6	1-2	0-0	2	2	4	5	1	5	1	4	0	0	1	-20
5	Audra Emmerson	G	31:06	3-7	2-5	0-0	0	2	2	1	0	8	1	1	1	0	0	-31
12	Destinee Marshall	G	16:35	1-4	1-1	0-0	0	0	0	1	0	3	0	1	1	0	0	-21
13	Amellia Bromenschenkel	G	32:09	6-11	2-5	2-2	1	5	6	1	1	16	2	1	0	0	1	-38
4	Ryin Ott		18:00	1-4	1-3	0-0	1	2	3	2	1	3	0	1	0	0	1	-14
14	Erin Woodson		24:25	3-11	0-3	6-6	2	2	4	3	3	12	1	1	0	0	1	-21
32	Sydney Graber		15:29	1-4	0-0	0-0	2	2	4	3	2	2	2	1	2	0	2	-14
0	Klea Kaci		18:13	2-11	1-7	2-2	1	0	1	0	1	7	1	5	0	1	1	-7
3	Lauryn Stover		06:55	0-3	0-0	0-0	1	0	1	2	0	0	0	0	0	0	1	-9
Tear	n						3	1	4			0		0				_
Tota	ls			20-64	9-29	10-10	13	18	31	19	9	59	10	19	5	1	8	-39
										-			Te	echn	ical	Fou	ls::N	ONI

+/-		Shooti	ng By P	eriod
+/-	1 st	FG%	7-14	50.0%
-20		3PT%	4-8	50.0%
-20		FT%	2-2	100%
-31	2 nd	FG%	6-18	33.3%
-21		3PT%	2-6	33.3%
-38		FT%	2-2	100%
-14	3 rd	FG%	2-18	11.1%
-21	Ш	3PT%	2-12	16.7%
-14		FT%	0-0	0%
-7	4 th	FG%	5-14	35.7%
-9		3PT%	1-3	33.3%
		FT%	6-6	100%
-39	GM	FG%	20-64	31.3%
ONE	1	3PT%	9-29	31.0%
		FT%	10-10	100.0%

				FG	3P	FT	Re	bou	ınds	Fo	uls	1			~=	Blo	cks	
NO.	Name		Min	M-A	M-A	M-A	OR	DR	тот	PF	FD	TP	AS	10	SI	BS	ВА	+/-
45	Hannah Stuelke	F	13:02	2-3	0-0	0-0	1	0	1	2	0	4	1	1	1	0	0	-3
1	Molly Davis	G	27:27	4-6	2-2	0-0	0	0	0	1	0	10	3	1	0	0	0	9
20	Kate Martin	G	24:08	10-12	3-4	2-2	1	3	4	2	1	25	3	3	1	0	0	12
22	Caitlin Clark	G	30:29	14-22	5-11	2-2	0	6	6	2	3	35	10	3	7	0	1	25
24	Gabbie Marshall	G	22:56	0-3	0-3	0-0	0	1	1	0	0	0	2	0	1	0	0	12
3	Sydney Affolter		21:12	2-3	0-0	1-2	0	4	4	1	2	5	4	0	4	0	1	28
40	Sharon Goodman		15:18	7-11	0-0	1-1	2	1	3	5	2	15	0	2	1	1	0	21
4	Kylie Feuerbach		18:49	2-2	1-1	2-2	0	0	0	0	1	7	0	1	1	0	0	10
44	Addison O'Grady		10:17	1-4	0-0	2-2	0	3	3	1	1	4	3	1	0	0	1	0
2	Taylor McCabe		11:18	2-3	2-3	0-0	0	1	1	0	0	6	1	0	0	1	0	7
13	Kennise Johnson		02:32	0-0	0-0	0-0	0	0	0	1	0	0	0	0	0	0	0	-3
23	Jada Gyamfi		02:32	1-1	0-0	0-0	0	0	0	0	0	2	0	0	0	0	0	-3
Tean	n						1	2	3			0		1				
Γota	ls			45-70	13-24	10-11	5	21	26	15	10	113	27	13	16	2	3	23

+/-			ng By Pe	riod
T/-	1 st	FG%	15-20	75.0%
ယံ		3PT%	4-7	57.1%
9		FT%	3-4	75%
12	2 nd	FG%	11-20	55.0%
25		3PT%	2-6	33.3%
12		FT%	3-3	100%
28	3 rd	FG%	10-17	58.8%
21		зрт%	4-6	66.7%
10		FT%	0-0	0%
0	4 th	FG%	9-13	69.2%
7		зрт%	3-5	60.0%
-3		FT%	4-4	100%
-3	GM	FG%	45-70	64.3%
		3PT%	13-24	54.2%
23		FT%	10-11	90.9%
NE		Dead	Ball Rebo	unds: 0, 0

				FG	3P	FT	Do	hou	nds	Eο	uls					Blo	cke	
NO.	Name		Min	M-A	M-A	M-A			TOT		FD	TP	AS	то	ST	BS	BA	+/-
45	Hannah Stuelke	F	16:08	6-10	0-0	1-1	3	5	8	1	2	13	0	1	1	0	1	16
1	Molly Davis	G	26:36	1-4	0-3	0-0	2	1	3	1	2	2	3	0	1	0	0	36
20	Kate Martin	G	20:45	4-4	1-1	0-0	2	3	5	0	0	9	3	2	0	3	0	25
22	Caitlin Clark	G	22:30	8-13	6-9	7-9	0	3	3	1	6	29	8	5	3	0	0	32
24	Gabbie Marshall	G	26:39	2-5	2-4	0-0	0	0	0	1	0	6	3	2	2	0	0	34
3	Sydney Affolter		19:44	2-4	0-0	3-4	2	7	9	1	2	7	1	0	1	1	0	9
40	Sharon Goodman		10:50	6-7	0-0	4-7	2	1	3	1	4	16	1	0	1	0	0	22
4	Kylie Feuerbach		20:33	0-6	0-5	0-0	0	4	4	0	0	0	1	0	0	0	0	7
2	Taylor McCabe		13:32	1-4	1-4	2-2	0	0	0	1	1	5	1	1	0	0	0	8
44	Addison O'Grady		08:19	2-2	0-0	0-0	0	2	2	1	0	4	0	1	0	2	0	2
23	Jada Gyamfi		06:12	2-3	1-1	0-0	1	1	2	0	1	5	1	1	0	1	0	1
34	AJ Ediger		04:43	0-0	0-0	0-0	0	0	0	2	0	0	0	2	1	1	0	-1
13	Kennise Johnson		03:29	1-1	0-0	0-0	0	1	1	0	1	2	0	1	0	0	0	0
Tear	n						1	2	3			0		0				
Tota	ıls			35-63	11-27	17-23	13	30	43	10	19	98	22	16	10	8	1	39

	Shoot	Shooting By Period												
/-	1st FG%	10-18	55.6%											
6	3PT%	3-6	50.0%											
16	FT%	7-10	70%											
29	2 nd FG%	9-16	56.3%											
32	3PT%	3-7	42.9%											
34	FT%	1-1	100%											
9	3rd FG%	6-12	50.0%											
2	3PT%	2-7	28.6%											
7	FT%	8-10	80%											
В	4th FG%	10-17	58.8%											
2	3PT%	3-7	42.9%											
1	FT%	1-2	50%											
1	GM FG%	35-63	55.6%											
0	3PT%	11-27	40.7%											
	FT%	17-23	73.9%											

	DRK	UI
Biggest lead	4 (1st 6:26)	28 (4 th 6:17)
Best Scoring Run	5(3 rd 8:41)	12(2 nd 0:00)
Lead Changes		4
Times Tied		7
Time with Lead	02:14	35:26

Points from	DRK	J	Period by Period Scoring													
urnovers	14	29		1st	2nd	3rd	4th	TOT								
Paint	52	60	DRK	٠.				90								
Second Chance	15	11	DHK	24	17	25	24	90								
ast Breaks	17	29		07	07	0.4	0.5	113								
Bench	21	39	UI	3/	21	24	25	113								

	PFW	IOW
Biggest lead	1 (1st 9:34)	44 (4 th 7:10)
Best Scoring Run	7(4th 0:42)	22(4 th 7:10)
Lead Changes		4
Times Tied		3
Time with Lead	00:42	38:10

oints from	PFW	IOW	Period by Period Scoring												
ırnovers	11	24			1st	2nd	3rd	4th	TOT						
aint	18	44		DEW	00	40	_	17	59						
econd Chance	7	19		PFW	20	16	ь	17	59						
st Breaks	2	4		IOW	20	22	22	24	00						
ench	24	39		IOW	30	22	22	24	98						

owa	- 100		Re	cord: 6-	1													
				FG	3P	FT	Re	bou	ınds	Fo	uls	TP	AS	то	от	Blo	cks	+/
NO.	Name		Min	M-A	M-A	M-A	OR	DR	TOT	PF	FD	IP	AS	10	51	BS	BA	+/
40	Sharon Goodman	С	17:44	3-3	0-0	2-2	1	4	5	2	2	8	1	1	0	1	0	30
1	Molly Davis	G	26:11	3-4	0-1	1-1	1	4	5	2	1	7	6	4	0	0	0	42
20	Kate Martin	G	18:43	5-10	1-4	0-0	2	3	5	0	1	11	6	0	1	1	0	40
22	Caitlin Clark	G	25:33	7-14	4-8	3-4	2	4	6	1	7	21	6	6	0	0	0	42
24	Gabbie Marshall	G	23:03	4-5	4-5	0-0	0	1	1	0	0	12	1	1	1	0	0	47
3	Sydney Affolter		17:48	4-4	3-3	1-1	0	4	4	1	2	12	1	3	1	0	0	21
44	Addison O'Grady		13:21	2-3	0-0	0-0	1	3	4	4	0	4	1	1	0	0	0	20
4	Kylie Feuerbach		20:30	2-5	2-4	1-2	1	2	3	1	1	7	1	3	0	0	0	2
2	Taylor McCabe		13:59	6-7	6-7	0-0	0	1	1	1	1	18	0	3	1	0	0	-15
23	Jada Gyamfi		07:03	0-3	0-1	0-0	1	1	2	3	0	0	0	1	0	0	0	-14
34	AJ Ediger		08:55	0-1	0-0	0-0	1	3	4	3	3	0	0	1	0	0	0	-12
13	Kennise Johnson		07:10	0-0	0-0	0-0	0	0	0	1	0	0	2	0	0	0	0	-13
Tear	n						1	2	3			0		0				
Tota	ls			36-59	20-33	8-10	11	32	43	19	18	100	25	24	4	2	0	38
													Te	chn	ical	Fou	ls::N	ON

/-	Shooti	ng By Pe	riod
-	1st FG%	9-16	56.3%
0	3PT%	5-10	50.0%
2	FT%	3-3	100%
0	2 nd FG%	12-18	66.7%
2	3PT%	3-5	60.0%
7	FT%	2-3	66.7%
1	3rd FG%	7-13	53.8%
0	3PT%	5-9	55.6%
:	FT%	2-2	100%
5	4th FG%	8-12	66.7%
4	3PT%	7-9	77.8%
2	FT%	1-2	50%
3	GM FG%	36-59	61.0%
	3PT%	20-33	60.6%
8	FT%	8-10	80.0%

owa	wa - 77 Record: 7-1																	
				FG	3P	FT	Re	bou	nds	Fo	uls	TP	AS	то	СТ	Blo	cks	+/-
NO.	O. Name		Min	M-A	M-A	M-A	OR	DR	TOT	PF	FD	11-	AS	10	31	BS	BA	+/-
40	Sharon Goodman	C	17:50	4-6	0-0	0-0	1	5	6	5	1	8	0	1	0	1	0	-1
1	Molly Davis	G	35:10	5-9	1-2	2-2	0	4	4	1	1	13	4	0	1	0	0	2
20	Kate Martin	G	35:23	4-6	2-4	1-2	3	7	10	1	2	11	1	1	1	0	0	10
22	Caitlin Clark	G	38:51	10-25	7-16	5-8	1	4	5	1	7	32	6	2	3	0	0	9
24	Gabbie Marshall	G	31:37	1-7	1-6	0-0	0	0	0	0	1	3	1	1	0	0	0	1
3	Sydney Affolter		14:35	0-3	0-2	1-2	0	3	3	3	1	1	1	0	1	0	1	1
44	Addison O'Grady		14:16	2-5	0-0	2-2	0	2	2	3	2	6	0	0	0	0	1	17
4	Kylie Feuerbach		07:56	1-2	1-1	0-0	0	0	0	0	0	3	0	0	0	0	0	5
34	AJ Ediger		01:36	0-0	0-0	0-0	0	0	0	0	0	0	0	1	0	0	0	-5
2	Taylor McCabe		02:46	0-1	0-1	0-0	0	0	0	0	0	0	0	0	0	0	0	-4
Tear	n						3	2	5			0		0				
Tota	ls			27-64	12-32	11-16	8	27	35	14	15	77	13	6	6	1	2	7

	Shooti	ng By Pe	riod
1 st	FG%	9-18	50.0%
	зрт%	4-9	44.4%
	FT%	5-6	83.3%
2 nd	FG%	5-15	33.3%
	зрт%	2-8	25.0%
	FT%	0-0	0%
3 rd	FG%	9-17	52.9%
	3PT%	4-9	44.4%
	FT%	2-2	100%
4 th	FG%	4-14	28.6%
	зрт%	2-6	33.3%
	FT%	4-8	50%
GM	FG%	27-64	42.2%
	3PT%	12-32	37.5%
	FT%	11-16	68.8%

GCU	- 62		Re	cord: 4-	2													
				FG	3P	FT	Re	bou	nds	Fo	uls	TP	40	то	ст	Blo	cks	+/-
NO.	Name		Min	M-A	M-A	M-A	OR	DR	TOT	PF	FD	11-	AS	10	31	BS	BA	+/-
5	Ajulu Thatha	F	17:15	1-7	0-3	6-6	2	1	3	1	3	8	0	0	1	0	1	-13
24	Uju Ezeudu	F	18:43	2-6	1-2	4-4	1	2	3	2	2	9	0	3	4	0	0	-23
2	Sofia Persson	G	17:55	1-1	0-0	0-0	0	0	0	2	0	2	1	2	1	0	0	-16
4	Dolly Cairns	G	22:44	5-10	3-7	0-0	0	0	0	1	0	13	0	3	1	0	0	-42
11	Maddie Antenucci	G	23:45	1-4	0-1	0-0	0	3	3	1	1	2	0	2	1	0	0	-38
21	Kierra Adams		18:23	0-3	0-2	0-0	0	1	1	3	1	0	2	2	0	0	0	-19
22	Brylee Bartram		17:54	0-5	0-5	0-0	0	0	0	0	0	0	0	0	0	0	0	-25
12	Alyssa Jimenez		13:45	1-3	1-3	2-2	0	0	0	1	1	5	0	1	3	0	0	-15
3	Cerina Rolle		16:07	3-5	1-2	0-0	2	0	2	1	2	7	2	2	2	0	0	5
20	Maca Retamales		17:55	5-10	1-5	5-8	0	2	2	1	9	16	1	1	0	0	1	-2
14	Shekinah Guthrie		09:37	0-2	0-0	0-0	1	1	2	5	0	0	0	0	0	0	0	-6
10	Jordan Campbell		05:57	0-1	0-1	0-0	0	0	0	0	0	0	0	0	0	0	0	4
Tean	n						2	2	4			0		1				
Tota	ls			19-57	7-31	17-20	8	12	20	18	19	62	6	17	13	0	2	-38

Shooti	ng By Pe	riod
1st FG%	3-12	25.0%
3PT%	2-9	22.2%
FT%	0-0	0%
2 nd FG%	3-14	21.4%
3PT%	1-9	11.1%
FT%	4-4	100%
3rd FG%	6-16	37.5%
3PT%	1-5	20.0%
FT%	10-10	100%
4th FG%	7-15	46.7%
3PT%	3-8	37.5%
FT%	3-6	50%
GM FG%	19-57	33.3%
3PT%	7-31	22.6%
FT%	17-20	85.0%

													AS					+/-
NO.	Name		Min	M-A	M-A	M-A	OR	DR	TOT	PF	FD	IP	AS	10	51	BS	BA	+/-
50	Ayoka Lee	О	33:35	8-13	0-0	2-6	0	7	7	1	6	18	0	3	0	1	1	3
3	Jaelyn Glenn	G	32:55	2-4	2-4	0-0	0	1	1	4	0	6	2	2	1	0	0	0
4	Serena Sundell	G	33:54	8-14	2-5	0-0	1	5	6	2	1	18	6	1	1	0	0	-6
5	Brylee Glenn	G	13:32	1-3	1-2	0-0	0	2	2	1	2	3	0	0	0	0	0	-8
12	Gabby Gregory	G	27:29	3-8	2-6	0-2	2	3	5	1	3	8	7	0	0	0	0	-7
1	Zyanna Walker		22:20	5-7	1-2	0-0	0	1	- 1	0	0	11	0	3	1	0	0	-6
21	Eliza Maupin		02:16	0-0	0-0	1-2	0	0	0	2	1	1	0	2	0	1	0	-9
30	Gisela Sanchez		26:28	2-8	0-3	1-1	1	9	10	2	1	5	0	0	2	0	0	1
11	Taryn Sides		06:06	0-1	0-1	0-0	0	2	2	1	0	0	1	1	0	0	0	-1
15	Heavenly Greer		01:25	0-0	0-0	0-0	0	0	0	1	0	0	0	0	0	0	0	-2
Tear	n						0	2	2			0		0				
Tota	ls			29-58	8-23	4-11	4	32	36	15	14	70	16	12	5	2	1	-7
													To	echr	ical	Fou	s::N	ONE

1	Shoot	ing By Pe	riod
ı	1st FG%	6-14	42.9%
1	3PT%	2-5	40.0%
ı	FT%	1-4	25%
l	2 nd FG%	10-16	62.5%
ı	3PT%	3-7	42.9%
ı	FT%	0-1	0%
ı	3rd FG%	7-15	46.7%
ı	3PT%	1-5	20.0%
ı	FT%	1-1	100%
ı	4th FG%	6-13	46.2%
l	3PT%	2-6	33.3%
1	FT%	2-5	40%
	GM FG%	29-58	50.0%
Ξ		8-23	34.8%
	FT%	4-11	36.4%

	IOW	FGC
Biggest lead	47 (4 th 4:29)	1 (1st 8:38)
Best Scoring Run	14(1 st 1:13)	9(4 th 2:23)
Lead Changes	2	!
Times Tied	1	
Time with Lead	39:26	00:17

Points from	IOW	FGC	Period by Period Scoring										
Turnovers	19	30		1st	2nd	3rd	4th	TOT					
Paint	30	24											
Second Chance	8	9	IOW	26	29	21	24	100					
Fast Breaks	3	6	FGC	•		00	00						
Bench	41	28	FGC	g	11	23	20	62					

	IOW	KSU
Biggest lead	13 (1 st 0:51)	2 (3 rd 7:10)
Best Scoring Run	8(3 rd 5:57)	11(2 nd 5:15)
Lead Changes	1	0
Times Tied		3
Time with Lead	35:38	03:06

oints from	IOW	KSU	Peri	Period by Period Scorin				
urnovers	9	7		1st	2nd	3rd	4th	TOT
aint	30	38	IOW					-
econd Chance	10	5	IOW	2/	12	24	14	//
ast Breaks	6	0	KSU	15	22	16	16	70
lonoh	10	17	NOU	13	23	10	10	70

hawkeyesports.com



BOX SCORES (GAMES 9-12)

Bowli	ing Green - 65		Re	cord: 5-2	2																
				FG	3P	FT	Re	bou	nds	Fo	uls	TD	•	то	СТ	Blo	cks	+/-	Shooti	ng By Pe	eriod
NO.	Name		Min	M-A	M-A	M-A	OR	DR	тот	PF	FD	IP	AS	10	51	BS	BA	+/-	1 st FG%	6-14	42.9
13	Olivia Hill	F	32:13	1-3	1-2	0-0	1	1	2	2	2	3	0	1	2	1	1	-31	3PT%	3-7	42.9
32	Erika Porter	F	13:37	0-1	0-0	2-2	1	0	1	1	1	2	0	0	0	1	0	-8	FT%	1-2	509
1	Amy Velasco	G	36:07	5-14	1-4	0-0	2	1	3	4	0	11	6	1	0	0	1	-36	2 nd FG%	5-21	23.89
10	Paige Kohler	G	25:08	2-10	1-4	2-2	0	2	2	4	1	7	1	4	1	0	1	-22	3PT%	2-9	22.2
25	Lexi Fleming	G	38:39	8-22	4-14	4-4	3	4	7	0	5	24	2	2	3	0	2	-32	FT%	4-4	1009
3	Sophie Dziekan		18:21	4-6	0-0	1-2	1	2	3	3	1	9	0	2	0	0	0	-18	3rd FG%	6-18	33.39
0	Morgan Sharps		31:42	4-13	1-7	0-0	0	3	3	0	1	9	0	0	1	0	1	-18	3PT%	1-7	14.39
11	Taya Ellis		02:10	0-0	0-0	0-0	0	0	0	0	0	0	0	1	0	0	0	-3	FT%	2-2	1009
14	Keiryn McGuff		02:02	0-1	0-0	0-0	0	0	0	1	0	0	0	0	0	0	0	-2	4th FG%	7-17	41.29
Tear	n						5	1	6			0		2					3PT%	2-8	25.09
Tota	ıls			24-70	8-31	9-10	13	14	27	15	11	65	9	13	7	2	6	-34	FT%	2-2	1009
													Т	echr	nical	Fou	ls::N	ONE	GM FG%	24-70	34.39
																			3PT%	8-31	25.89

lowa	- 99	Re	cord: 8-															
			FG	3P	FT	Re	bou	ınds	Fo	uls	TP	AS	то	ST	Blo	cks	+/-	١Ī
NO.	Name	Min	M-A	M-A	M-A	OR	DR	TOT	PF	FD		73		٥.	BS	BA	T /-	П
40	Sharon Goodman (25:56	5-8	0-0	2-2	2	9	11	1	2	12	2	4	0	1	1	28	П
1	Molly Davis	26:12	2-3	1-1	0-0	2	2	4	0	3	5	4	2	0	0	0	17	П
20	Kate Martin (23:21	7-9	0-1	3-4	0	5	5	0	2	17	3	2	0	3	1	27	П
22	Caitlin Clark (31:44	10-20	2-11	2-3	0	7	7	3	3	24	11	4	0	2	0	35	П
24	Gabbie Marshall (23:20	2-4	2-3	0-0	0	2	2	2	0	6	1	0	0	0	0	14	П
3	Sydney Affolter	19:47	7-7	0-0	0-1	2	2	4	1	2	14	3	0	3	0	0	11	П
4	Kylie Feuerbach	17:54	0-0	0-0	0-0	0	0	0	3	0	0	2	2	0	0	0	18	П
44	Addison O'Grady	11:51	4-5	0-0	2-4	2	1	3	1	3	10	1	0	0	0	0	6	П
2	Taylor McCabe	09:56	0-1	0-0	0-0	0	0	0	0	0	0	1	0	1	0	0	8	П
23	Jada Gyamfi	05:33	3-3	1-1	0-0	0	0	0	0	0	7	1	0	0	0	0	6	П
13	Kennise Johnson	02:13	0-0	0-0	0-0	0	0	0	0	0	0	0	0	0	0	0	0	П
34	AJ Ediger	02:13	2-3	0-0	0-0	1	0	-1	0	0	4	0	0	0	0	0	0	П
Tear	n					1	6	7			0		0					П
Tota	ls		42-63	6-17	9-14	10	34	44	11	15	99	29	14	4	6	2	34	П

1	28		3PT%	4-6	66.7%
0	17	П	FT%	1-1	100%
1	27	2 nd	FG%	9-16	56.3%
0	35		зрт%	0-4	0.0%
0	14		FT%	1-2	50%
0	11	3 rd	FG%	10-13	76.9%
0	18		зрт%	0-2	0.0%
0	6		FT%	4-7	57.1%
0	8	4 th	FG%	11-16	68.8%
0	6		3PT%	2-5	40.0%
0	0		FT%	3-4	75%
0	0	GM	FG%	42-63	66.7%
		П	зрт%	6-17	35.3%
2	34	П	FT%	9-14	64.3%
:N	ONE		Dead	Ball Rebo	ounds: 2, 0

cal	Fouls::NONE	Dead Ball F	Reboun

Shoot
FG%
3PT%
FT%
d FG%
3PT%
FT%
d FG%
3PT%
FF%
M FG%
3PT%
FT%
M FG%
3PT%
FT%
FT%

42.19 0.09 62.59 42.19 33.39 759 66.79 80.09 759 53.89 66.79 1009 50.09 40.99 8-19 0-5 5-8 8-19 3-9 3-4 10-15 4-5 3-4 7-13 2-3 1-1 33-66 9-22 12-17

7-14 2-3 5-8 5-13 1-5 1-1 8-20 1-7 1-2 4-14 0-5 6-7 24-61 4-20 13-18

		Dead	Ball Rebo	unds: 0, 0
-/-		Shooti	ng By Pe	riod
	1 st	FG%	12-18	66.7%
28		зрт%	4-6	66.7%
17		FT%	1-1	100%
27	2 nd	FG%	9-16	56.3%
35		3PT%	0-4	0.0%
14		FT%	1-2	50%
11	3 rd	FG%	10-13	76.9%
18		зрт%	0-2	0.0%
6		FT%	4-7	57.1%
8	4 th	FG%	11-16	68.8%
6		зрт%	2-5	40.0%
0		FT%	3-4	75%
0	GM	FG%	42-63	66.7%
		3PT%	6-17	35.3%
34		FT%	9-14	64.3%

4 lov	va - 67		Re	cord: 9-	1													
				FG	3P	FT	Re	bou	ınds	Fo	uls	TP	••	то		Blo	cks	+/-
NO.	Name		Min	M-A	M-A	M-A	OR	DR	TOT	PF	FD	IP	AS	10	51	BS	BA	+/-
40	Sharon Goodman	С	19:37	1-3	0-0	0-0	1	5	6	2	0	2	0	1	1	4	0	14
1	Molly Davis	G	33:22	1-3	0-2	0-0	1	4	5	1	0	2	3	1	2	0	0	10
20	Kate Martin	G	27:34	6-12	2-3	2-2	0	4	4	3	3	16	1	3	3	1	1	11
22	Caitlin Clark	G	38:49	12-31	6-16	5-5	2	7	9	4	5	35	5	3	0	0	0	6
24	Gabbie Marshall	G	28:12	0-5	0-5	0-0	0	2	2	1	0	0	2	0	0	0	0	10
3	Sydney Affolter		24:12	1-3	0-2	5-6	0	5	5	1	4	7	1	0	3	0	0	1
45	Hannah Stuelke		13:25	1-4	1-2	2-2	4	2	6	3	4	5	0	1	0	0	0	-3
44	Addison O'Grady		03:01	0-0	0-0	0-0	0	1	1	0	0	0	0	0	0	0	0	-3
4	Kylie Feuerbach		04:44	0-1	0-0	0-0	0	1	1	0	0	0	1	0	0	0	0	-2
2	Taylor McCabe		07:04	0-1	0-1	0-0	0	0	0	0	0	0	0	0	0	0	0	1
Tear	n						1	2	3			0		0				
Tota	ls			22-63	9-31	14-15	9	33	42	15	16	67	13	9	9	5	1	9
					•								Τe	chn	cal	Foul	s::N	NC

| Record: 4-4 | Record: 4-4 | Record: 4-1 | Record: 4-10 | Record: Rebounds
OR DR TOT

1 4 5
1 11 12
2 8 10
0 1 1
3 1 4
1 1 2
0 1 1
3 3 6 No. Name

5 Nyamer Diew
24 Addy Brown
55 Audi Crooks
13 Hannah Belanger
23 Kelsey Joens
0 Isnelle Natabou
2 Arianna Jackson
1 Jalynn Bristow Min F 38:02 F 38:02 C 25:03 G 34:48 G 14:42 06:22 24:59

Shooti	ng By Pe	riod
1st FG%	6-18	33.3%
3PT%	3-9	33.3%
FT%	3-4	75%
2 nd FG%	7-14	50.0%
3PT%	2-4	50.0%
FT%	0-0	0%
3rd FG%	5-17	29.4%
3PT%	0-2	0.0%
FT%	1-2	50%
4th FG%	4-15	26.7%
3PT%	0-5	0.0%
FT%	5-6	83.3%
GM FG%	22-64	34.4%
3PT%	5-20	25.0%
FT%	9-12	75.0%

8-19 4-9 1-1

42.1% 44.4% 100% 22.2% 25.0% 100% 26.7% 33.3% 100% 54.5% 0.0% 87.5% 34.9% 29.0% 93.3% 4-18 3-12 2-2 4-15 2-6 4-4 6-11 0-4 7-8 22-63 9-31 14-15

t FG%
3PT%
FT%
id FG%
3PT%
FT%
d FG%
3PT%
FT%
h FG%
3PT%
FT%
M FG%
3PT%
FT%

	IOWA	ISU
Biggest lead	9 (4 th 0:26)	2 (1 st 2:32)
Best Scoring Run	8(1 st 0:15)	8(4 th 4:30)
Lead Changes	1	2
Times Tied	9	9
Time with Lead	29:01	02:50

oints from	IOWA	ISU	Perio	d by	/ Per	iod	Sco	ring
irnovers	13	9		1st	2nd	3rd	4th	TOT
aint	20	24						
econd Chance	8	13	IOWA	21	13	14	19	6/
ist Breaks	7	0	ISU	10	16	11	12	58
ench	12	10	130	10	10		13	36

lowa -	- 87	Re	cord: 10	-1 (1-0)												
			FG	3P	FT	Re	bou	ınds	Fo	uls	TP	40	то	ет	Blo	cks	+/-
NO.	Name	Min	M-A	M-A	M-A	OR	DR	TOT	PF	FD	110	АЗ	10	31	BS	BA	+/-
40	Sharon Goodman	07:08	2-3	0-0	0-0	2	1	3	2	0	4	0	2	1	1	0	-4
1	Molly Davis	16:13	0-1	0-1	2-2	1	2	3	2	2	2	4	1	1	0	0	-1
20	Kate Martin	3 29:21	2-9	1-5	1-2	1	0	1	2	1	6	1	1	1	0	0	8
22	Caitlin Clark	35:05	11-19	4-8	2-2	1	8	9	1	5	28	5	4	0	0	0	14
24	Gabbie Marshall	24:53	1-4	1-3	0-0	0	2	2	1	1	3	0	1	4	0	0	21
45	Hannah Stuelke	26:15	8-16	0-0	5-8	1	2	3	0	6	21	3	0	2	0	3	22
3	Sydney Affolter	23:31	3-5	0-1	1-2	4	8	12	2	2	7	4	1	1	0	1	38
2	Taylor McCabe	11:30	2-2	2-2	0-0	0	1	1	0	0	6	2	0	0	0	0	3
4	Kylie Feuerbach	15:48	3-4	1-2	1-1	0	2	2	3	3	8	1	2	1	1	0	8
44	Addison O'Grady	04:17	1-2	0-0	0-0	0	0	0	1	0	2	1	1	0	0	0	5
23	Jada Gyamfi	02:26	0-0	0-0	0-0	0	0	0	0	0	0	0	2	0	0	0	-1
34	AJ Ediger	02:20	0-1	0-0	0-0	0	0	0	0	0	0	0	0	0	0	0	-1
13	Kennise Johnson	01:13	0-0	0-0	0-0	0	0	0	1	0	0	0	0	0	0	0	-2
Tean	n					1	3	4			0		0				
Tota	ls		33-66	9-22	12-17	11	29	40	15	20	87	21	15	11	2	4	22

Wisco	onsin - 65		Re	cord: 5-	4 (0-1)														
				FG	3P	FT	Re	bou	ınds	Fo	uls	ΤP	40	то	ет	Blo	cks	+/-	. Г
NO.	Name		Min	M-A	M-A	M-A	OR	DR	TOT	PF	FD	111	АЗ	10	31	BS	BA	+/-	13
25	Serah Williams	F	17:05	6-9	0-1	3-4	2	6	8	4	4	15	2	3	1	1	0	9	ı II
3	Brooke Schramek	G	33:55	3-11	1-4	0-0	0	6	6	4	0	7	2	1	2	0	0	-17	ı II
13	Ronnie Porter	G	39:10	7-12	1-3	2-2	4	3	7	2	2	17	3	5	1	0	0	-23	21
15	Sania Copeland	G	37:29	4-10	1-6	4-5	0	1	1	1	3	13	1	2	4	1	0	-19	
24	Natalie Leuzinger	G	20:22	1-4	0-1	0-0	3	0	3	4	1	2	0	0	1	0	0	9	
10	Halle Douglass		18:55	1-5	0-1	1-2	1	5	6	2	1	3	2	1	1	1	1	-10	31
23	D'Yanis Jimenez		25:40	2-8	1-3	3-5	1	1	2	2	4	8	2	4	1	0	1	-36	, IT
5	Leena Patibandla		00:40	0-0	0-0	0-0	0	0	0	0	0	0	0	1	0	0	0	-3	Ш
11	Ana Guillen		06:44	0-2	0-1	0-0	0	2	2	1	0	0	1	1	0	1	0	-5	4t
Tear	n						0	1	1			0		0					. ["
Tota	ils			24-61	4-20	13-18	11	25	36	20	15	65	13	18	11	4	2	-22	Ш
													_			_			

	UI	UW	Points from	UI	UW	ī	la vi	ad 1	av De	wla.	100	orina
Biggest lead	24 (4 th 1:14)	6 (1 st 5:59)	Turnovers	21	23	F						TOT
Best Scoring Run	8(2 nd 5:23)	5(2 nd 8:17)		46	36	H	_					
Lead Changes	5		Second Chance	14	13	ľ	JI	21	22	27	17	87
Times Tied	4		Fast Breaks	15	11		14/	21	12	18	14	65
Time with Lead	26:59	11:25	Bench	44	11	١	vv	21	12	10	144	65

				FG	3P	FT	Re	bou	ınds	Fo	uls	TO	••	то	от	Blo	cks	,	Shootii	ng By P	eriod
NO.	Name		Min	M-A	M-A	M-A	OR	DR	тот	PF	FD	IP	AS	10	51	BS	BA	+/-	1st FG%	7-19	36.
10	Jordana Reisma	F	18:33	0-0	0-0	0-0	0	1	1	3	1	0	0	0	1	0	0	-6	3PT%	2-3	66.
0	Mickayla Perdue	G	35:52	8-14	5-7	3-4	0	1	1	2	2	24	2	4	1	0	0	-33	FT%	2-2	10
11	Colbi Maples	G	28:32	6-20	2-4	4-6	0	0	0	4	3	18	6	4	1	0	1	-21	2 nd FG%	7-17	41.
12	Sara Guerreiro	G	27:48	4-7	0-0	2-2	1	3	4	2	1	10	1	2	2	0	0	-23	3PT%	4-8	50.
13	Carmen Villalobos	G	30:15	5-9	3-6	0-0	2	3	5	3	2	13	2	2	3	2	1	-32	FT%	0-0	
22	Faith Burch		10:03	0-1	0-0	0-0	0	2	2	3	0	0	0	1	0	0	0	-8	3rd FG%	5-14	35
1	Brooklyn Fort-Davis		07:34	0-3	0-0	0-0	0	0	0	3	1	0	0	1	1	0	0	-3	3PT%	1-2	50
14	Filippa Goula		06:30	1-1	0-0	2-2	0	0	0	0	1	4	1	0	1	0	0	-2	FT%	6-8	
24	Paulina Hernandez		11:28	0-1	0-0	0-0	0	2	2	1	0	0	0	1	0	1	0	-18	4th FG%	8-12	66
3	Shadiya Thomas		09:06	0-2	0-0	0-0	0	1	1	0	0	0	0	0	0	0	0	-2	3PT%	3-4	75
4	Grace Ellis		08:00	0-0	0-0	0-0	0	0	0	1	0	0	0	1	0	0	0	-4	FT%	3-4	7.0
5	Kali Howard		06:20	3-4	0-0	0-0	0	1	1	2	2	6	0	1	1	0	0	7	GM FG%	27-62	43
Tear	m						3	1	4			0		0					3PT%	10-17	58
Tota	ıls			27-62	10-17	11-14	6	15	21	24	13	75	12	17	11	3	2	-29	FT%	11-14	78

t4 lo	wa - 104		Re	cord: 1	1-1																	
				FG	3P	FT	Re	bou	nds	Fo	uls	TP				Blo	cks	١.	SI	nootir	ng By Pe	eriod
NO.	Name		Min	M-A	M-A	M-A	OR	DR	тот	PF	FD	IP	AS	10	SI	BS	BA	+/-	1 st FC	3%	7-18	38.9%
40	Sharon Goodman	С	16:41	3-4	0-0	2-2	3	7	10	3	1	8	0	2	1	1	0	7	3P	T%	3-8	37.5%
1	Molly Davis	G	22:48	4-6	1-1	0-0	0	0	0	0	0	9	3	2	2	0	0	28	FT	96	9-10	90%
20	Kate Martin	G	21:55	3-8	0-0	9-9	2	4	6	1	6	15	5	1	1	0	0	24	2 nd FC	3%	9-16	56.3%
22	Caitlin Clark	G	30:36	13-21	9-16	3-3	0	5	5	3	5	38	5	9	2	0	0	35	3F	T%	1-5	20.0%
24	Gabbie Marshall	G	21:31	2-8	0-6	1-2	0	0	0	0	2	5	1	0	2	0	0	27	FI	1%	8-8	100%
45	Hannah Stuelke		16:59	6-9	0-0	5-6	6	7	13	1	5	17	1	0	2	0	3	29	3rd FC	3%	11-19	57.9%
3	Sydney Affolter		23:00	1-2	0-1	4-4	4	2	6	0	2	6	3	1	2	0	0	13	3F	т%	3-9	33.3%
4	Kylie Feuerbach		19:37	0-2	0-2	2-2	0	0	0	3	1	2	1	2	0	1	0	1	FI	196	6-7	85.7%
2	Taylor McCabe		12:32	0-4	0-4	0-0	0	1	1	0	1	0	0	1	0	0	0	-2	4th FO	3%	7-14	50.0%
44	Addison O'Grady		03:46	1-1	0-0	0-0	0	0	0	0	1	2	0	0	0	0	0	-5	3F	т%	3-9	33.3%
23	Jada Gyamfi		05:27	1-1	0-0	0-0	1	1	2	1	0	2	0	0	0	0	0	-8		1%	3-3	100%
13	Kennise Johnson		02:34	0-1	0-1	0-0	0	1	1	1	0	0	0	1	0	0	0	-2	GM FC	3%	34-67	50.7%
34	AJ Ediger		02:34	0-0	0-0	0-0	0	0	0	0	0	0	0	0	0	0	0	-2		T%	10-31	32.3%
Tear	m						3	2	5			0		0					FI	7%	26-28	92.9%
Tota	ıls			34-67	10-31	26-28	19	30	49	13	24	104	19	19	12	2	3	29		Dead E	Ball Rebo	ounds: 1,
													Te	chni	ical	Foul	s::N	ONE				

	CSU	IOWA	Points from	0011	IOWA						
Biggest lead	0 (48140.00)	37 (4 th 5:41)			-	Perio					
nggest lead	0 (15.10:00)	37 (4" 5:41)	Turnovers	19	20		1st	2nd	3rd	4th	TOT
Best Scoring Run	8(4 th 8:42)	11(3 rd 0:31)	Paint	22	44			_	_	Ė	
ead Changes	-)	Second Chance	2	20	CSU	18	18	17	22	75
imes Tied		1	Fast Breaks	13	16	IOWA	-	27	- 2	3	104
ime with Lead	00:00	39:28	Bench	10	29	IOWA	26	2/	31	20	104

Biggest lead

0 (1st 10:00) 36 (4th 1:14) Best Scoring Run 6(1st 3:41) 15(1st 4:22)



BOX SCORES (GAMES 13-16)

			FG	3P	FT	Re	bou	nds	Fo	uls	1		то		Blo	cks		Shooti	ng
NO.	Name	Min	M-A	M-A	M-A	OR	DR	тот	PF	FD	TP	AS	10	SI	BS	BA	+/-	1 st FG%	
15	Sitori Tanin F	08:29	1-1	0-0	0-0	0	3	3	4	0	2	1	2	0	0	0	-6	3PT%	
3	Alyssa Fisher G	38:35	5-14	2-7	0-0	0	4	4	2	2	12	1	2	1	0	0	-28	FT%	
5	Thoranna Kika Hodge-Carr	14:57	3-7	2-3	0-0	0	3	3	3	1	8	3	4	2	0	2	-15	2 nd FG% 3PT%	
10	Ali Berg G	26:28	1-6	1-5	0-0	0	2	2	2	0	3	0	1	1	0	1	-13	5P1% FT%	
12	Sam Galanopoulos G	36:15	6-11	2-6	0-0	0	1	1	3	0	14	4	3	0	0	0	-30	3rd FG%	
41	Emma Nolan	17:16	5-10	3-7	2-4	1	1	2	2	5	15	0	2	1	0	0	-12	3"- PG %	
1	Aaliyah Moore	12:28	0-3	0-0	0-0	1	2	3	1	1	0	1	2	1	0	0	-9	3P1% FT%	
13	Kira Chivers	10:59	0-0	0-0	0-0	0	0	0	1	0	0	3	2	0	0	0	-3		
14	Sophia Nolan	22:42	3-10	1-5	2-3	0	5	5	3	4	9	3	2	1	1	0	-7	4th FG%	
4	Audrey Deptula	09:22	2-2	2-2	0-0	1	0	1	2	0	6	0	2	0	0	0	-18	3PT%	-
25	Mallory Ramage	02:29	0-0	0-0	0-0	0	0	0	0	0	0	0	1	0	0	0	-4	FT%	
Tear	n					0	3	3			0		0					GM FG% 3PT%	- 2
Tota	ıls		26-64	13-35	4-7	3	24	27	23	13	69	16	23	7	1	3	-29	3P1% FT%	1

	Shooti	ng By Pe	riod
1 st	FG%	8-19	42.1%
	3PT%	3-11	27.3%
	FT%	0-0	0%
2 nd	FG%	10-15	66.7%
	3PT%	5-8	62.5%
	FT%	2-3	66.7%
3 rd	FG%	5-13	38.5%
	3PT%	3-6	50.0%
	FT%	2-4	50%
4 th	FG%	3-17	17.6%
	3PT%	2-10	20.0%
	FT%	0-0	0%
GM	FG%	26-64	40.6%
	3PT%	13-35	37.1%
	FT%	4-7	57.1%

Shooti 1st FG% 3PT% FT% 2nd FG% 3PT% FT% 3PT% FT% 3PT% FT% 4th FG% 3PT% FT% GM FG% 3PT% FT% 7-17 1-5 6-7 10-18 3-6 7-8 10-18 2-6 6-8 8-17 1-7 2-4 35-70 7-24 21-27 41.2% 20.0% 85.7% 55.6% 50.0% 87.5% 55.6% 33.3% 47.1% 14.3% 50% 50.0% 29.2% 77.8%

				FG	3P	FT	Re	bou	nds	Fo	uls					Blo	cks		Shootii	ng By Pe	erio
NO.	Name		Min	M-A	M-A	M-A	OR	DR	тот		FD		AS	то	ST	BS	BA	+/-	1 st FG%	6-20	3
24	Mallory Heyer	F	34:01	3-8	2-5	0-0	3	2	5	1	0	8	0	0	2	0	1	-29	3PT%	0-4	
25	Grace Grocholski	F	37:17	3-9	1-6	0-0	1	4	5	2	2	7	2	4	1	0	0	-25	FT%	0-0	
52	Sophie Hart	С	24:25	6-11	0-0	1-4	2	4	6	4	3	13	0	3	2	0	0	-13	2 nd FG%	7-19	3
3	Amaya Battle	G	31:36	7-17	0-1	2-2	1	2	3	2	2	16	5	2	5	0	0	-19	3PT%	2-6	3
10	Mara Braun	G	35:41	4-16	0-5	7-7	1	4	5	1	5	15	5	1	0	0	1	-27	FT%	3-3	
41	Niamya Holloway		13:53	1-3	0-0	1-2	3	2	5	3	3	3	1	0	0	0	0	1	3rd FG%	7-20	3
30	Janay Sanders		10:01	4-7	0-2	1-2	0	1	1	3	2	9	1	1	0	0	0	-4	3PT%	1-7	1
1	Ayianna Johnson		07:41	0-0	0-0	0-0	0	0	0	2	0	0	0	1	2	0	0	-5	FT%	3-5	
12	Ajok Madol		04:19	0-0	0-0	0-0	0	0	0	0	0	0	0	1	0	0	0	4	4th FG%	8-12	6
34	McKynnlie Dalan		01:06	0-0	0-0	0-0	0	0	0	0	0	0	0	0	0	0	0	2	3PT%	0-2	
Tear	n		-	-	•	-	0	2	2			0		0					FT%	6-9	6
Tota	ıls			28-71	3-19	12-17	11	21	32	18	17	71	14	13	12	0	2	-23	GM FG%	28-71	3
					•								Te	echn	ical	Fou	ls::N	IONE	3PT%	3-19	- 1
													-						FT%	12-17	7

		Die	cks			Chaoti	ng By Pe	ried
то	ST	BS	BA	+/-	. st	FG%	6-20	30.0%
0	2	0	1	-29	1	3PT%	0-4	0.0%
4	1	0	0	-25		FT%	0-4	0.0%
3	2	0	0	-13	and	FG%	7-19	36.8%
2	5	0	0	-19	2	3PT%	2-6	33.3%
1	0	0	1	-19		3P1% FT%	3-3	100%
0	0	0	0	1		FG%		
1	0	0	0	-4	3ra		7-20	35.0%
1	2	0	0	-5		3PT%	1-7	14.3%
1	0	0	0	4		FT%	3-5	60%
0	0	0	0	2	4 th	FG%	8-12	66.7%
-	U	U	U	2		3PT%	0-2	0.0%
0		_				FT%	6-9	66.7%
	12	0	2	-23	GM	FG%	28-71	39.4%
13								15.8%
	ical	Fou	ls::N	ONE		3PT%	3-19	
	ical	Fou	ls::N	ONE		FT%	12-17	70.6%
	ical	Fou	ls::N	ONE		FT%	12-17	70.6%
chn			ls::N		L	FT% Dead	12-17	70.6% ounds: 3, 0
	ST			+/-	1st	FT% Dead	12-17 Ball Rebo	70.6% ounds: 3, 0
chn		Blo	ocks		1 st	FT% Dead	12-17 Ball Rebo	70.6% ounds: 3, 0
TO	ST	Blo	ocks BA	+/-	1 st	Dead Shootii FG%	12-17 Ball Rebo	70.6% bunds: 3, 0 eriod 52.6%
TO 1	ST 0	Blo BS	DCKS BA	+/-		Dead Shootin FG% 3PT%	12-17 Ball Rebo ng By Pe 10-19 3-10	70.6% ounds: 3, 0 eriod 52.6% 30.0%
TO 1	ST 0 1	Blo BS 0	DCKS BA 0 0	+/- 20 7		Dead Shootin FG% 3PT% FT%	12-17 Ball Rebo ng By Pe 10-19 3-10 2-3	70.6% bunds: 3, 0 eriod 52.6% 30.0% 66.7%
TO 1 1	ST 0 1 1	BIG BS 0 0	DCKS BA 0 0	+/- 20 7 30		Dead Shootli FG% 3PT% FT%	12-17 Ball Rebo ng By Pe 10-19 3-10 2-3 9-15	70.6% ounds: 3, 0 eriod 52.6% 30.0% 66.7% 60.0%
TO 1 1 1 9	ST 0 1 1 2	Blo BS 0 0 0 2	0 0 0 0	+/- 20 7 30 29	2 nd	FT% Dead Shootin FG% 3PT% FT% FG% 3PT% FF%	12-17 Ball Rebo ng By Pe 10-19 3-10 2-3 9-15 2-7	70.6% bunds: 3, 0 eriod 52.6% 30.0% 66.7% 60.0% 28.6%
TO 1 1 9 1	0 1 1 2	Bid BS 0 0 0 0 2	0 0 0 0 0	+/- 20 7 30 29 32	2 nd	FT% Dead Shootin FG% 3PT% FG% 3PT% FT% FG% 5PT% FT% FG%	12-17 Ball Rebo ng By Pe 10-19 3-10 2-3 9-15 2-7 4-6 10-15	70.6% bunds: 3, 0 eriod 52.6% 30.0% 66.7% 60.0% 28.6% 66.7% 66.7%
TO 1 1 9 1 0	ST 0 1 1 2 1 0	Bio BS 0 0 0 2 0	0 0 0 0 0 0	+/- 20 7 30 29 32 -1 10	2 nd	FT% Dead Shootin FG% 3PT% FG% 3PT% FT% FG% 3PT% FG% 3PT%	12-17 Ball Rebo ng By Pe 10-19 3-10 2-3 9-15 2-7 4-6 10-15 5-8	70.6% bunds: 3, 0 eriod 52.6% 30.0% 66.7% 60.0% 28.6% 66.7% 62.5%
TO 1 1 1 9 1 0 3	ST 0 1 1 2 1 0 2	Blo BS 0 0 0 2 0 0	0 0 0 0 0 0 0	+/- 20 7 30 29 32 -1	2 nd	FT% Dead Shootii FG% 3PT% FT% FG% 3PT% FT% FG% 3PT% FT% FF%	12-17 Ball Rebo ng By Pe 10-19 3-10 2-3 9-15 2-7 4-6 10-15 5-8 2-5	70.6% bunds: 3, 0 eriod 52.6% 30.0% 66.7% 60.0% 66.7% 66.7% 62.5% 40%
TO 1 1 1 9 1 0 3 0	ST 0 1 1 2 1 0 2 0	Bio 0 0 0 2 0 0 0	0 0 0 0 0 0 0	+/- 20 7 30 29 32 -1 10 8	2 nd	Dead Shootii FG% 3PT% FG% 3PT% FG% 3PT% FT% FG% 3PT% FG% FF% FG%	12-17 Ball Rebo 10-19 3-10 2-3 9-15 2-7 4-6 10-15 5-8 2-5 6-11	70.6% punds: 3, 0
TO 1 1 1 9 1 0 3 0 0	ST 0 1 1 2 1 0 2 0 0	Bid BS 0 0 0 2 0 0 0 0	0 0 0 0 0 0 0 0	+/- 20 7 30 29 32 -1 10 8 -1	2 nd	Dead Shootin FG% 3PT% FG% 3PT% FG% 3PT% FG% 3PT% FG% 3PT% FG% 3PT%	12-17 Ball Rebo ng By Pe 10-19 3-10 2-3 9-15 2-7 4-6 10-15 5-8 2-5 6-11 1-4	70.6% punds: 3, 0
TO 1 1 1 9 1 0 3 0 0 1	ST 0 1 1 2 1 0 2 0 0 0 0 0	Bid BS 0 0 0 0 0 0 0 0 0 0 0 0 0	0 0 0 0 0 0 0 0	+/- 20 7 30 29 32 -1 10 8 -1 -7 -4	2 nd 3 rd 4 th	Dead Shootin FG% 3PT% FT% FG% 3PT% FG% 3PT% FG% 3PT% FG% 3PT% FG% 3PT% FF%	12-17 Ball Rebo ng By Pe 10-19 3-10 2-3 9-15 2-7 4-6 10-15 5-8 2-5 6-11 1-4 5-8	70.6% punds: 3, 0
TO 1 1 1 9 1 0 3 0 0 1 0	ST 0 1 1 2 1 0 2 0 0 0 0	Bid BS 0 0 0 2 0 0 0 0 0 0 0 0	0 0 0 0 0 0 0	+/- 20 7 30 29 32 -1 10 8 -1 -7	2 nd 3 rd 4 th	Dead Shootil FG% 3PT% FT% FG% 3PT% FT% FG% 3PT% FT% FG% 3PT% FG% 5PT% FG% 5PT% FG% 5PT% FG%	12-17 Ball Rebo ng By Pe 10-19 3-10 2-3 9-15 2-7 4-6 10-15 5-8 2-5 6-11 1-4 5-8 35-60	70.6% punds: 3, 0 period 52.6% 30.0% 66.7% 60.0% 62.5% 40% 62.5% 58.3%
TO 1 1 1 9 1 0 3 0 0 1 0 1	ST 0 1 1 2 1 0 2 0 0 0 0 0 0 0	Bic 88 0 0 0 0 0 0 0 0 0 0 0 0 0 0 0 0 0 0	0 0 0 0 0 0 0 0 0 0	+/- 20 7 30 29 32 -1 10 8 -1 -7 -4	2 nd 3 rd 4 th	Dead Shootin FG% 3PT% FT% FG% 3PT% FG% 3PT% FG% 3PT% FG% 3PT% FG% 3PT% FF%	12-17 Ball Rebo ng By Pe 10-19 3-10 2-3 9-15 2-7 4-6 10-15 5-8 2-5 6-11 1-4 5-8	70.6% punds: 3, 0

lowa	- 94		Re	cord: 13	3-1 (2-0)																
				FG	3P	FT	Re	eboι	ınds	Fo	uls	Ŧ	AS	τ0	от	Blo	cks	+/-		Shooti	ng By Per
NO.	Name		Min	M-A	M-A	M-A	OR	DR	TOT	PF	FD	IP	AS	10	51	BS	BA	+/-	1 st	FG%	10-19
45	Hannah Stuelke	F	22:55	9-10	0-0	1-3	2	6	8	2	5	19	1	1	0	0	0	20		3PT%	3-10
1	Molly Davis	G	19:53	0-1	0-1	2-2	0	2	2	5	1	2	2	1	1	0	0	7		FT%	2-3
20	Kate Martin	G	24:28	5-7	1-2	2-2	0	6	6	0	1	13	3	1	1	0	0	30	2 nd	FG%	9-15
22	Caitlin Clark	G	32:28	13-22	8-16	1-3	0	5	5	2	3	35	10	9	2	2	0	29	-	3PT%	2-7
24	Gabbie Marshall	G	29:54	0-2	0-2	0-0	0	1	1	1	1	0	4	1	1	0	0	32		FT%	4-6
3	Sydney Affolter		19:16	2-5	0-2	4-4	1	5	6	0	2	8	2	0	0	0	0	-1	3rd	FG%	10-15
4	Kylie Feuerbach		18:55	2-5	1-3	0-2	2	2	4	3	1	5	1	3	2	0	0	10	ľ	3PT%	5-8
40	Sharon Goodman		08:08	1-1	0-0	0-2	0	4	4	1	2	2	0	0	0	0	0	8		FT%	2-5
44	Addison O'Grady		04:38	2-4	0-0	0-0	1	1	2	2	0	4	0	0	0	0	0	-1	4th	FG%	6-11
2	Taylor McCabe		06:28	1-2	1-2	2-2	0	0	0	1	1	5	0	1	0	0	0	-7	-	3PT%	1-4
13	Kennise Johnson		04:19	0-0	0-0	1-2	0	0	0	0	1	1	0	0	0	0	0	-4		FT%	5-8
23	Jada Gyamfi		04:19	0-1	0-1	0-0	0	0	0	0	0	0	0	1	0	0	0	-4	CM	FG%	35-60
34	AJ Ediger		04:19	0-0	0-0	0-0	0	1	1	0	0	0	0	0	1	0	0	-4		3PT%	11-29
Team								1	4			0		0						FT%	13-22
Tota	ls			35-60	11-29	13-22	9	34	43	17	18	94	23	18	8	2	0	23	_	Dead	Ball Rebou
													Te	chn	ical	Foul	s::N	ONE			

Team			3	1	4			0		0						
Totals			35-60	11-29	13-22	9	34	43	17	18	94	23	18	8	2	-
												Te	chn	ical	Foul	s:
	MIN	UI	⊒ı	Points	from	-	MIN	UI	٦,	D	1	D.		10-	oring	_
Biggest lead	0 (1 st 10:00)	32 (4 th 7		Turnov		ť	20	16	11	Peri					TOT	
Best Scoring Run	7(4 th 5:55)	9(2 nd 2:	57)	Paint			42	48	11							1
Lead Changes		0		Second Chance			7	15	٦1	MIN	12	19	18	22	71	
Times Tied	,	0		Fast Breaks			4	17	1	UI	OF.	24	27	18	94	1
Times with Land	00:00	00:00	$\overline{}$	Banah				0.	71	UI	20	24	21	10	34	ш

wet over 98

NO. Name

15 Hannah Stuelke
1 Molly Davis
3 Sydney Affolter
22 Catllin Clark
4 Kylle Feuerbach
2 Taylor McCabe
40 Sharon Goodman
44 Addison O'Grady
23 Jada Gyamfi
34 AJ Ediger
13 Kennise Johnson FG M-A 9-15 0-3 3-7 6-11 12-21 0-1 0-3 1-2 1-2 2-3 1-2 0-0 Rebounds
OR DR TOT
4 4 8
0 2 2
6 1 7
0 4 4
1 16 17
0 2 2
0 1 1
0 2 2
0 1 1
0 1 1
2 1 3
0 1 1
1 2 FT M-A 2-6 0-0 4-5 4-4 7-8 4-4 0-0 0-0 0-0 0-0 0-0 0-0 3P M-A 0-0 0-2 0-1 3-5 4-12 0-1 0-3 0-0 0-0 0-0 0-0

								ecni	nicai	Fot	uis::N
	LUC	IOWA	Points from	LUC	IOWA	Perio	4 6.	. D		0	
Biggest lead	7 (2 nd 6:38)	29 (4 th 0:26)	Turnovers	10	33						TOT
Best Scoring Run	10(2 nd 8:11)	13(4 th 0:26)	Paint	24	56						
Lead Changes		7	Second Chance	1	14	LUC	19	27	15	8	69
Times Tied		3	Fast Breaks	19	25	IOWA	21	30	28	19	98
Time with Lead	08:19	29:09	Bench	30	14	IOWA	21	30	28	19	98

				FG	3P	FT	Re	bou	ınds	Fo	uls	ΤP	46	то	ет	Blo	cks	+/-
NO.	Name		Min	M-A	M-A	M-A	OR	DR	TOT	PF	FD	11-	AS	10	31	BS	BA	+/-
11	Jocelyn Tate	Ŧ	26:38	4-10	0-3	0-0	2	6	8	3	2	8	2	3	1	1	0	-8
0	DeeDee Hagemann	G	35:23	6-11	0-1	2-3	1	2	3	3	2	14	4	3	0	0	0	0
2	Abbey Kimball	G	22:01	2-6	2-3	0-0	0	2	2	0	1	6	0	1	2	0	0	0
22	Moira Joiner	G	36:17	3-13	2-5	2-2	2	2	4	2	3	10	2	4	2	0	2	6
40	Julia Ayrault	G	26:06	7-12	2-6	0-0	1	7	8	4	0	16	1	1	1	3	0	1
1	Tory Ozment		28:42	5-8	0-1	0-0	1	7	8	2	1	10	1	2	2	0	0	-7
4	Theryn Hallock		24:53	4-7	1-2	0-0	0	3	3	1	1	9	2	1	1	0	1	-7
Tean	n				•		3	0	3			0		0				
Tota	ls			31-67	7-21	4-5	10	29	39	15	10	73	12	15	9	4	3	-3
						•							т	achr	ical	Eau	ls::N	ONE

Shooti	ng By Pe	eriod
1st FG%	7-18	38.9%
3PT%	1-5	20.0%
FT%	2-2	100%
2 nd FG%	9-16	56.3%
3PT%	2-6	33.3%
FT%	0-0	0%
3 rd FG%	8-19	42.1%
3PT%	2-7	28.6%
FT%	0-1	0%
4th FG%	7-14	50.0%
3PT%	2-3	66.7%
FT%	2-2	100%
GM FG%	31-67	46.3%
3PT%	7-21	33.3%
FT%	4-5	80.0%

	Shooti	ng By Pe	eriod
1 st	FG%	7-18	38.9%
	3PT%	1-5	20.0%
	FT%	2-2	100%
2 nd	FG%	9-16	56.3%
	3PT%	2-6	33.3%
	FT%	0-0	0%
3 rd	FG%	8-19	42.1%
	3PT%	2-7	28.6%
	FT%	0-1	0%
4 th	FG%	7-14	50.0%
	3PT%	2-3	66.7%
	FT%	2-2	100%
GM	FG%	31-67	46.3%
	3PT%	7-21	33.3%
	FT%	4-5	80.0%

lowa	- 103		Re	cord: 1	5-1 (4-0))													
				FG	3P	FT	Re	bou	ınds	Fo	uls	TP	••	то		Blo	cks	+/-	Shootin
NO.	Name		Min	M-A	M-A	M-A	OR	DR	тот	PF	FD	IP	AS	10	51	BS	BA	+/-	1st FG%
45	Hannah Stuelke	F	22:19	5-8	0-0	0-1	2	5	7	2	3	10	4	0	0	1	1	26	3PT%
1	Molly Davis	G	26:45	3-4	2-2	0-0	0	1	1	0	2	8	5	0	0	0	0	30	FT%
20	Kate Martin	G	23:41	7-10	0-2	3-3	0	7	7	1	2	17	5	1	0	0	0	32	2 nd FG%
22	Caitlin Clark	G	28:45	10-22	3-9	6-7	1	9	10	3	4	29	10	3	2	0	3	32	3PT%
24	Gabbie Marshall	G	25:41	4-7	4-7	0-0	0	0	0	0	0	12	0	1	1	0	0	29	FT%
3	Sydney Affolter		16:33	3-4	0-0	4-4	4	6	10	1	2	10	1	1	1	0	0	5	3rd FG%
40	Sharon Goodman		10:44	4-7	0-0	0-0	1	3	4	1	0	8	0	1	0	2	1	13	3PT%
4	Kylie Feuerbach		19:37	0-1	0-1	1-2	1	2	3	2	2	1	2	0	1	0	0	9	FT%
2	Taylor McCabe		11:33	1-3	1-2	0-0	0	2	2	0	0	3	1	0	0	0	1	4	4th FG%
44	Addison O'Grady		04:18	2-2	0-0	1-3	0	1	1	1	2	5	0	1	0	0	0	0	3PT%
23	Jada Gyamfi		04:46	0-3	0-1	0-0	0	0	0	2	0	0	0	0	0	0	0	0	FT%
13	Kennise Johnson		02:39	0-1	0-1	0-0	0	1	1	0	0	0	0	0	0	0	0	-5	GM FG%
34	AJ Ediger		02:39	0-0	0-0	0-0	1	1	2	0	0	0	0	0	0	0	0	-5	3PT%
Tear	n						2	1	3			0		1					FT%
Tota	ls			39-72	10-25	15-20	12	39	51	13	17	103	28	9	5	3	6	34	Dead I
													Te	chn	ical	Foul	s::N	ONE	
Rutge	ers - 69		Re	cord: 6	-11 (0-4))													
				FG	3P	FT	T Rebounds Fouls TP AS TO ST Blocks +/-					+/-	Shootin						
NO.	Name		Min	M-A	M-A	M-A	•		TOT	PF	FD		-				BA		1st FG%
1	Destiny Adams	F	19:57	5-9	0-0	1-4	2	4	6	4	3	11	2	3	0	2	0	-7	3PT%
54	Chyna Cornwell	F	20:12	5-6	0-0	2-4	3	3	6	1	3	12	0	0	0	0	0	-13	FT%
0	Jillian Huerter	G	36:38	3-7	1-4	0-0	0	2	2	4	1	7	2	0	2	1	0	-29	2 nd FG%
3	Mya Petticord	G	37:04	3-10	2-6	4-4	0	2	2	0	2	12	4	2	0	1	0	-30	3PT%
24	Liea Thompson	G	32-34	5-18	1.3	0-0	Λ	2	2	1	1	11	0	3	n	Ω	1	-42	FT%

	0		FT%	3-5	60%
	-5	GN	IFG%	39-72	54.2%
_	-5		3PT%	10-25	40.0%
			FT%	15-20	75.0%
	34		Dead	Ball Rebo	unds: 1, 0
V	ONE				
	+/-		Shooti	ng By Pe	eriod
	+/-	1 st	FG%	6-19	31.6%
	-7		3PT%	3-10	30.0%
	-13		FT%	4-4	100%
	-29	2 ^{nc}	FG%	5-16	31.3%
	-30		3PT%	1-7	14.3%
	-42		FT%	0-0	0%
	-18	3rd	FG%	6-18	33.3%
	-27		3PT%	0-2	0.0%
	-4		FT%	4-6	66.7%
		4 th	FG%	9-17	52.9%
	-34		3PT%	1-4	25.0%

45.0% 28.6% 83.3% 63.2% 60.0% 60.0% 50.0% 100% 47.1% 33.3%

				FG	3P	FT	Re	bou	nds	Fo	uls	TP	AS			Blo	cks	٠.
NO.	Name		Min	M-A	M-A	M-A	OR	DR	TOT	PF	FD	IP	AS	10	51	BS	BA	+/
45	Hannah Stuelke	F	31:15	7-11	0-0	1-4	5	3	8	1	5	15	1	0	3	0	2	10
1	Molly Davis	G	30:07	2-3	0-1	4-5	2	5	7	2	3	8	2	4	2	0	0	-1
20	Kate Martin	G	32:19	3-8	0-3	0-0	1	10	11	0	0	6	4	1	0	0	0	-2
22	Caitlin Clark	G	36:47	14-34	8-20	4-4	0	1	1	2	2	40	5	6	3	1	1	9
24	Gabbie Marshall	G	35:31	1-6	1-6	0-0	0	2	2	1	2	3	1	0	1	0	0	5
3	Sydney Affolter		20:30	1-4	0-0	2-2	2	5	7	2	2	4	1	1	0	1	1	-
40	Sharon Goodman		05:24	0-1	0-0	0-0	0	0	0	0	0	0	0	0	0	1	0	-4
4	Kylie Feuerbach		04:46	0-0	0-0	0-0	0	0	0	1	0	0	0	0	0	0	0	2
44	Addison O'Grady		03:21	0-0	0-0	0-0	0	1	1	1	0	0	0	0	0	0	0	-:
Team 1 0 1 0 1																		
Tota	ls			28-67	9-30	11-15	11	27	38	10	14	76	14	13	9	3	4	3

10-18 2-6	55.6% 33.3%
	22 20/
3-3	100%
4-16	25.0%
2-6	33.3%
0-0	0%
8-18	44.4%
2-8	25.0%
2-4	50%
6-15	40.0%
3-10	30.0%
6-8	75%
28-67	41.8%
9-30	30.0%
11-15	73.3%
	2-6 0-0 8-18 2-8 2-4 6-15 3-10 6-8 28-67 9-30

No. Name					FG	3P	FT	Rebounds Fouls		uls	TD	40	Τ0	СТ	Blo	cks	+/-		
54 Chyra Comwell F 2012 5-6 00 2-4 3 3 6 1 3 12 0 0 0 0 0 0 0 0 0 1 0 0 0 0 0 0 0 0	NO.	Name		Min	M-A	M-A	M-A	OR	DR	TOT	PF	FD	110	AS	10	31	BS	BA	+/-
0 Jillian Huenter G 36:38 3-7 1-4 0.0 0 2 2 4 1 7 7 2 0 2 1 1 0 1 2 3 3 Mya Pelticord G 3794 3-10 6 6 4-4 0 2 2 0 2 1 2 1 4 2 2 0 1 0 1 0 5 2 4 1 1 0 1 0 1 0 1 0 1 0 1 0 1 0 1 0 1 0	1	Destiny Adams	F	19:57	5-9	0-0	1-4	2	4	6	4	3	11	2	3	0	2	0	-7
3 Mya Peticord G 37:04 3-10 2-6 4-4 0 2 2 0 2 12 4 2 0 1 1 0 3 24 Lisa Trompson G 32:34 5-18 1-3 0-0 0 2 2 1 1 1 1 0 3 0 0 1 4 4 Antonia Baties 24:28 2-7 0-5 0-0 1 2 3 2 0 4 1 1 1 1 2 0 0 1 4 22 Rassondra Brown 23:34 3-9 1 5-5 3 8 11 3 3 1 2 1 2 2 0 2 2 20 Erica Lafayette 05:33 0-4 0-4 0-0 0 0 0 2 0 0 0 0 0 0 0 0 0 0 0 0 0 0	54	Chyna Cornwell	F	20:12	5-6	0-0	2-4	3	3	6	1	3	12	0	0	0	0	0	-13
24 Lisa Thompson G 32:34 5-18 1-3 0.0 0 2 2 1 1 1 11 0 3 0 0 0 1 1 4 Antonia Bates 24:28 2.7 0.5 0-0 1 2 3 2 0 1 4 1 1 1 2 0 1 2 0 1 4 Antonia Bates 24:28 2.7 0.5 0-0 1 2 3 2 0 1 3 2 1 1 1 1 1 0 2 0 1 1 2 0 1 1 2 1 1 1 1	0	Jillian Huerter	G	36:38	3-7	1-4	0-0	0	2	2	4	1	7	2	0	2	1	0	-29
4 Antonia Bates 24:28 2-7 0-5 0-0 1 2 3 2 0 4 1 1 1 1 2 0 1 1 2 2 Assorted Brown 23:44 3-9 1 5-5 3 8 11 3 3 12 1 2 2 0 2 2 2 Easted Brown 25:34 3-9 1 5-5 3 8 11 3 3 12 1 2 2 0 2 1 2 2 Easted Brown 25:34 3-6 1 2 5 2 5 2 5 2 5 2 5 2 5 2 5 2 5 2 5 2	3	Mya Petticord	G	37:04	3-10	2-6	4-4	0	2	2	0	2	12	4	2	0	1	0	-30
22 Kassondra Brown 23:34 3-9 1-1 5-5 3 8 11 3 3 12 1 2 2 0 0 2 2 2 0 0 6rica Lafayette 05:33 0-4 0-4 0-0 0 0 0 2 0 0 0 2 0 0 0 0 0 0 0 0 0 0	24	Lisa Thompson	G	32:34	5-18	1-3	0-0	0	2	2	1	1	11	0	3	0	0	1	-42
20 Erica Lafayette 05:33 C-4 0-4 0-0 0 0 0 2 0 0 0 0 0 0 0 0 0 0 Totals 26:70 5-23 12:17 9 25 34 17 13 69 10 11 5 1 6 3 1 5 Technical Fouls:NOT	4	Antonia Bates		24:28	2-7	0-5	0-0	1	2	3	2	0	4	1	1	1	2	0	-18
Totals	22	Kassondra Brown		23:34	3-9	1-1	5-5	3	8	11	3	3	12	1	2	2	0	2	-27
26-70 5-23 12-17 9 25 34 17 13 69 10 11 5 6 3 3 3 3 3 3 3 3 3	20	Erica Lafayette		05:33	0-4	0-4	0-0	0	0	0	2	0	0	0	0	0	0	0	-4
Technical Fouls:NOt UI RU Points from UI RU Period by Period Scoring	Tear	n						0	2	2			0		0				
UI RU Points from UI RU Period by Period Scoring	Tota	ls			26-70	5-23	12-17	9	25	34	17	13	69	10	11	5	6	3	-34
Riggest lead	Technical Fouls::NONE																		
	Biggest lead 41 (4th 8:25) 2 (1st 8:27) Turnovers					_	-	12	4 4										

ouls::NO	NE	FT%
		GM FG%
		3PT%
		FT%
		Dea
ing		
ОТ		
03		
_		

	MSU	UI
Biggest lead	8 (1 st 8:07)	10 (1 st 0:22)
Best Scoring Run	9(2 nd 1:15)	14(1st 4:19)
Lead Changes		5
Times Tied		6
Time with Lead	13:02	22:18

Points from	MSU	UI	Perio	d b	y Pe	riod	Sco	ring
urnovers	22	15		1st	2nd	3rd	4th	TOT
Paint	46	38	MSU					
Second Chance	9	8	MSU	1/	20	18	18	/3
ast Breaks	14	16	UI	ć.	10	20	21	70
Bench	19	4	01	23	10	20	21	76

	UI	RU	Points from	UI	RU	D		D			orina
liggest lead	41 (4 th 8:25)	2 (1 st 8:27)	Turnovers	18	12						TOT
lest Scoring Run	8(3 rd 2:23)	9(4th 5:24)	Paint	58	36	-	151	ZIIU	3i u	4111	101
ead Changes	0(0 2.20)	0.24)	Second Chance	16	13	UI	25	30	26	22	103
imes Tied	2		Fast Breaks	23	17	\vdash					-
ime with Lead	38:06	00:44	Bench	27	16	RU	19	11	16	23	69
										_	



Shooti
st FG%
3PT%
FT%
and FG%
3PT%
FT%
apT%
FT%
sth FG%
3PT%
SM FG%
3PT%
FF%
SM FG%
3PT%
FF%
FF%

36.8% 28.6% 100% 50.0% 0.0% 100% 37.5% 16.7% 66.7% 40.0% 40.0% 40.3% 25.0% 94.1% 7-19
2-7
2-2
6-12
0-2
7-7
6-16
1-6
2-3
6-15
2-5
5-5
25-62
5-20
16-17

53.8% 42.9% 100%

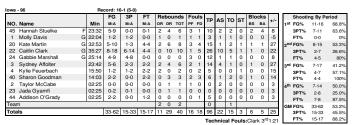
50.0% 90.9% 52.9%

50.0% 87.5% 46.7% 20.0% 80% 47.5% 40.5% 88.5%

7-13 3-7 2-2 6-16 5-10 10-11 9-17 5-10 7-8 7-15 2-10 4-5 29-61 15-37

— @Iowawbb stats

BOX SCORES (GAME 17-20)



				FG	3P	FT	Re	bou	nds	Fo	uls	TP	•	то	от.	Blo	cks	,
NO.	Name		Min	M-A	M-A	M-A	OR	DR	тот	PF	FD	IP	AS	10	51	BS	BA	+/-
20	Mary Ashley Stevenson	F	32:25	3-6	0-1	2-2	1	2	3	3	1	8	0	2	0	0	0	-18
34	Caitlyn Harper	F	31:20	4-10	2-8	3-3	2	2	4	3	4	13	3	0	0	4	0	-16
10	Jeanae Terry	G	27:52	5-9	0-1	0-0	0	1	1	2	0	10	4	3	2	0	0	-12
23	Abbey Ellis	G	36:14	5-11	1-4	4-4	1	2	3	2	4	15	6	2	5	0	0	-22
33	Madison Layden	G	32:08	2-5	1-2	5-6	0	6	6	3	5	10	1	2	0	1	2	-32
2	Rashunda Jones		10:21	1-7	1-1	0-0	0	0	0	2	0	3	0	1	1	0	2	-14
3	Jayla Smith		17:05	4-9	0-2	0-0	1	1	2	1	0	8	1	0	1	0	2	-3
15	Mila Reynolds		06:06	1-3	0-1	2-2	0	0	0	2	1	4	0	1	0	0	0	-3
31	Sophie Swanson		04:34	0-2	0-0	0-0	0	0	0	0	0	0	0	0	0	0	0	-3
11	McKenna Layden		01:55	0-0	0-0	0-0	0	0	0	0	0	0	0	0	0	0	0	-2
Tear	n	•		3	1	4			0		0							
Tota	ls			25-62	5-20	16-17	8	15	23	18	15	71	15	11	9	5	6	-25

IOW PUR 25 (4th 0:41) 3 (1st 6:16) Best Scoring Run 12(1st 1:33) 9(1st 6:16)

10W PUR 11 16 36 20 10e 17 6 9 0 30 15 IOW 29 22 22 23 96

				FG	3P	FT	Re	bou	nds	Fo	uls			то		Blo	cks	
NO.	Name		Min	M-A	M-A	M-A	OR	DR	тот	PF	FD	TP	AS	10	SI	BS	BA	+/-
54	Mackenzie Holmes	F	31:03	6-13	0-0	4-9	2	5	7	2	7	16	4	3	1	2	1	-15
12	Yarden Garzon	G	31:34	4-9	3-7	0-0	0	4	4	2	1	11	1	6	0	1	0	-26
14	Sara Scalia	G	35:35	3-10	0-4	0-0	2	7	9	0	3	6	0	0	1	0	1	-23
22	Chloe Moore-McNeil	G	31:03	4-10	1-4	0-0	0	0	0	4	1	9	6	0	1	0	1	-13
33	Sydney Parrish	G	37:46	4-8	1-4	2-2	1	5	6	3	1	11	0	2	5	1	0	-24
52	Lilly Meister		08:57	0-0	0-0	0-0	0	0	0	2	0	0	0	1	0	0	0	-12
1	Lexus Bargesser		15:00	2-2	0-0	0-0	0	0	0	1	0	4	1	1	0	0	0	-14
5	Lenée Beaumont		05:27	0-2	0-1	0-0	0	1	1	0	2	0	0	1	0	0	0	-5
20	Julianna LaMendola		02:14	0-0	0-0	0-0	0	0	0	1	0	0	0	0	0	0	0	-3
21	Henna Sandvik		01:21	0-0	0-0	0-0	0	0	0	0	0	0	0	0	0	0	0	0
Tear	n				0	1	1			0		1						
Tota	ls			23-54	5-20	6-11	5	23	28	15	15	57	12	15	8	4	3	-27

t3 lo	wa - 84		Re	cord: 17	-1 (6-0)													
				FG	3P	FT	Re	bou	nds	Fo	uls	TP	40	то	ет	Blo	cks	+/-
NO.	Name		Min	M-A	M-A	M-A	OR	DR	TOT	PF	FD	115	АЗ	10	31	BS	BA	+/-
45	Hannah Stuelke	F	23:17	2-4	0-1	1-1	1	4	5	2	2	5	4	2	0	0	0	22
1	Molly Davis	G	31:43	7-10	2-4	2-3	1	2	3	1	3	18	2	1	1	0	0	28
20	Kate Martin	G	31:53	3-8	2-5	2-2	3	9	12	2	2	10	1	1	1	0	0	21
22	Caitlin Clark	G	33:44	10-21	6-16	4-4	0	5	5	4	6	30	11	6	1	1	0	26
24	Gabbie Marshall	G	30:27	4-7	4-7	0-0	0	0	0	0	1	12	1	0	2	0	0	21
40	Sharon Goodman		10:47	2-3	0-0	0-0	2	2	4	3	0	4	0	1	0	0	1	3
3	Sydney Affolter		20:41	2-5	1-2	0-0	1	3	4	2	1	5	0	0	0	0	2	9
4	Kylie Feuerbach		08:40	0-1	0-1	0-0	0	2	2	0	0	0	0	0	0	1	0	2
44	Addison O'Grady		04:37	0-2	0-0	0-0	0	0	0	1	0	0	0	1	0	1	1	2
2	Taylor McCabe		02:52	0-0	0-0	0-0	0	0	0	0	0	0	0	0	0	0	0	1
34	AJ Ediger		01:19	0-0	0-0	0-0	0	1	1	0	0	0	0	0	0	0	0	0
Tear	n		•	0	1	1			0		1							
Tota								29	37	15	15	84	19	13	5	3	4	27
													Τe	chn	ical	Foul	s::N	ONE

 Points from
 IU
 UI

 Turnovers
 11
 16

 Paint
 30
 28

 Second Chance
 4
 4

 Fast Breaks
 8
 15

 Bench
 4
 9

1 (1st 9:13) 27 (4th 2:14)

Best Scoring Run 7(1st 1:50) 9(3rd 4:57)

6-20 2-13 5-5 9-17 5-10 1-1 7-14 5-9 3-4 8-10 3-4 0-0 30-61 15-36 9-10

Shooti
1st FG%
3PT%
FT%
2nd FG%
3PT%
FT%

7-14 1-4 2-3 9-15 2-7 0-2 3-11 1-5 4-4 4-14 1-4 0-2 23-54 5-20 6-11

25.0% 66.7% 60.0% 28.6% 0% 27.3% 20.0% 100% 28.6% 0% 42.6% 25.0% 54.5%

Wisco	onsin - 50		Re	cord: 8-	9 (1-6)															
				FG	3P	FT	Re	bou	nds	Fo	uls	ΤP	40	то	СТ	Blo	cks	+/-	Shootii	ng By
NO.	Name		Min	M-A	M-A	M-A	OR	DR	TOT	PF	FD	11	AS	10	31	BS	BA	+/-	1st FG%	6-17
25	Serah Williams	Т	31:28	8-15	0-0	3-3	4	10	14	2	4	19	2	7	0	3	1	-22	3PT%	2-6
3	Brooke Schramek	G	25:54	2-6	0-2	2-2	2	0	2	4	1	6	3	2	1	0	1	-26	FT%	1-1
13	Ronnie Porter	G	26:12	2-6	2-3	3-4	0	3	3	5	3	9	0	2	0	0	0	-15	2 nd FG%	5-12
15	Sania Copeland	G	33:57	3-8	2-7	0-0	0	3	3	3	0	8	0	2	5	0	0	-33	3PT%	1-4
24	Natalie Leuzinger	G	29:28	1-8	0-4	2-2	2	2	4	4	3	4	1	2	0	0	0	-24	FT%	4-4
10	Halle Douglass		16:17	0-0	0-0	2-2	1	1	2	4	1	2	1	4	1	0	0	-25	3rd FG%	4-14
23	D'Yanis Jimenez		15:56	0-6	0-0	0-0	1	2	3	0	1	0	3	4	0	0	2	-36	3PT%	1-5
12	Tessa Grady		09:41	0-3	0-3	0-0	1	0	1	2	0	0	1	3	0	0	0	-18	FT%	5-6
11	Ana Guillen		04:32	0-0	0-0	0-0	0	0	0	0	0	0	0	0	0	0	0	-15	4th FG%	2-11
4	Lily Krahn		02:23	0-1	0-1	0-0	0	0	0	0	0	0	0	2	0	0	0	-6	3PT%	0-5
5	Leena Patibandla		02:23	0-0	0-0	0-0	0	1	1	0	0	0	0	0	0	0	0	-6	FT%	2-2
31	Imbie Jones		01:49	1-1	0-0	0-0	0	0	0	1	0	2	0	0	0	0	0	-4	GM FG%	17-5
Tear	n			-	•	-	1	1	2			0		0		•			3PT%	4-20
Tota	ls			17-54	4-20	12-13	12	23	35	25	13	50	11	28	7	3	4	-46	FT%	12-1


2 lov	wa - 96		Re	cord: 18	3-1 (7-0)													
				FG	3P	FT	Re	bou	nds	Fo	uls	TP	AS	то.	ОТ.	Blo	cks	+/-
NO.	Name		Min	M-A	M-A	M-A	OR	DR	TOT	PF	FD	IP	AS	10	51	BS	BA	+/-
40	Sharon Goodman	С	10:06	1-1	0-0	0-0	0	2	2	2	2	2	0	1	1	1	0	4
1	Molly Davis	G	23:37	2-6	0-3	1-1	0	2	2	2	1	5	4	0	1	0	0	15
20	Kate Martin	G	24:16	5-8	4-7	2-2	1	4	5	1	3	16	4	2	3	0	0	31
22	Caitlin Clark	G	32:49	8-18	6-14	10-10	0	7	7	1	8	32	5	4	4	1	0	36
24	Gabbie Marshall	G	24:32	1-3	1-2	0-0	0	0	0	1	1	3	3	0	2	0	0	27
44	Addison O'Grady		14:13	3-7	0-0	0-0	2	1	3	3	0	6	1	1	0	2	2	13
3	Sydney Affolter		24:44	3-3	1-1	5-6	2	4	6	1	5	12	4	3	3	0	0	38
4	Kylie Feuerbach		18:00	2-6	2-6	0-0	1	0	1	1	1	6	2	3	0	0	0	20
34	AJ Ediger		11:57	2-4	0-0	3-5	4	0	4	1	3	7	1	0	0	0	1	16
2	Taylor McCabe		10:25	1-4	1-4	0-0	0	0	0	0	0	3	1	0	2	0	0	18
23	Jada Gyamfi		02:58	0-0	0-0	0-0	0	0	0	0	0	0	0	0	1	0	0	6
13	Kennise Johnson		02:23	1-1	0-0	2-2	0	0	0	0	1	4	0	0	0	0	0	6
rear	n			•	•	•	1	6	7			0		0				
Tota	ls			29-61	15-37	23-26	11	26	37	13	25	96	25	14	17	4	3	46

									ecn	nıca	l Fou
	UW	UI	Points from	uw	UI	-					
Biggest lead	6 (1 St 8·42)	46 (4th 0:43)		_		Pei					oring
	/	. (/	Turriovers	14	42		1st	2nd	3rd	4th	TOT
Best Scoring Run	6(1 st 8:42)	17(4 th 9:41)	Paint	20	26		1 15	15	14		50
Lead Changes		3	Second Chance	10	13	UV	115	15	14	ь	50
Times Tied		2	Fast Breaks	7	10	uı	40	27	30	20	96
Time with Lead	04-49	22.22	Rench	4	20	U	19	21	30	20	96

				FG	3P	FT	Re	bou	nds	Fo	uls		AS			Blo	cks	
NO.	Name		Min	M-A	M-A	M-A	OR	DR	тот	PF	FD	TP	AS	10	51	BS	BA	+/-
45	Hannah Stuelke	F	21:30	4-12	0-0	2-5	4	3	7	5	6	10	2	0	1	0	1	10
1	Molly Davis	G	40:29	6-7	1-2	1-1	0	1	1	1	1	14	8	1	1	0	0	1
20	Kate Martin	G	31:46	3-9	2-5	0-0	1	6	7	4	1	8	1	5	1	0	2	-9
22	Caitlin Clark	G	42:33	12-25	7-18	14-16	0	3	3	4	11	45	7	7	2	1	1	-7
24	Gabbie Marshall	G	40:36	1-3	0-2	1-1	0	2	2	3	1	3	2	0	0	0	0	2
3	Sydney Affolter		19:45	1-3	0-0	3-3	2	3	5	2	2	5	0	0	0	0	1	-9
4	Kylie Feuerbach		06:22	0-1	0-1	0-0	0	0	0	1	0	0	0	0	0	0	0	-12
40	Sharon Goodman		01:31	0-0	0-0	0-0	0	0	0	2	0	0	1	1	0	0	0	-6
44	Addison O'Grady		18:03	3-5	0-0	1-1	0	4	4	1	1	7	1	0	0	2	0	-10
34	AJ Ediger		02:26	0-0	0-0	0-0	0	3	3	0	1	0	0	1	0	0	0	0
Tear	n						2	3	5			0		0				
Tota	ls			30-65	10-28	22-27	9	28	37	23	24	92	22	15	5	3	5	-8

hio	St 100		Re	cord: 15	5-3 (6-1)													
				FG	3P	FT	Re	bou	ınds	Fo	uls	тр	۸6	то	ет	Blo	cks	+/-
NO.	Name		Min	M-A	M-A	M-A	OR	DR	TOT	PF	FD		43		31	BS	BA	T /-
23	Rebeka Mikulasikova	F	38:15	4-10	2-3	0-0	0	4	4	2	0	10	5	3	1	2	1	11
32	Cotie McMahon	F	41:21	12-23	0-2	9-14	3	9	12	4	10	33	2	3	1	2	0	5
2	Taylor Thierry	G	29:00	2-5	1-1	6-6	3	4	7	5	4	11	1	3	2	0	0	0
4	Jacy Sheldon	G	45:00	9-16	2-6	4-4	2	5	7	3	6	24	3	3	0	0	0	8
12	Celeste Taylor	G	24:58	4-7	2-2	0-0	3	0	3	4	0	10	4	0	2	0	1	8
1	Rikki Harris		21:13	2-3	2-3	0-0	0	1	1	1	1	6	1	0	0	0	0	8
0	Madison Greene		15:07	0-6	0-3	0-0	0	1	1	3	1	0	2	0	0	0	1	1
14	Taiyier Parks		04:53	0-0	0-0	0-0	0	2	2	1	1	0	0	1	0	1	0	-2
5	Emma Shumate		05:14	2-2	2-2	0-0	0	0	0	1	0	6	0	0	0	0	0	1
Tear	n						2	2	4			0		0				
Tota	ils			35-72	11-22	19-24	13	28	41	24	23	100	18	13	6	5	3	8

	IOWA	OSU	Points from	IOWA	OGII					-10		
Biggest lead	12 (4th 8:55)	8 (1 ^{st OT} 0:30)	Turnovers	10	18	Pe					corin OT1	
Best Scoring Run	10(4 th 8:55)	8(4 th 6:28)	Paint	38	44					_		
ead Changes		8	Second Chance	9	12	IOWA	26	19	20	18	9	92
imes Tied		8	Fast Breaks	17	4	osu	04	19	15	oe.	17	100
ime with Lead	33:24	07:32	Bench	12	12	030	24	19	2	23	17	100



43.8%
50.0%
100%
43.8%
50.0%
60.0%
62.5%
0.0%
63.3%
63.3%
60.0%
64.5%
60.0%
65.5%
60.0%
67.2%
60.0% st FG%
3PT%
FT%
3PT%
3PT%
FT%
4d FG%
3PT%
FT%
5T FG%
3PT%
5TFG%
3PT%
5TFG% 7-16 3-6 7-7 7-16 4-8 1-4 6-18 3-5 0-0 10-16 0-2 5-6 1-1 6-7 35-72 11-22 19-24 OT 92





BOX SCORES (GAMES 21-24)

veora	aska - 73		ne		3-7 (5-4)													_			
				FG	3P	FT	Re	bou	nds	Fo	uls	TD	AS	то.	ет	Blo	cks	+/-	Shooti	ng By Pe	eriod
NO.	Name		Min	M-A	M-A	M-A	OR	DR	TOT	PF	FD	11	AS	10	31	BS	BA	+/-	1st FG%	4-18	22.29
22	Natalie Potts	F	14:58	2-6	1-5	0-0	0	2	2	1	0	5	0	3	0	0	0	-2	3PT%	2-10	20.0%
40	Alexis Markowski	C	31:52	6-12	0-1	5-6	3	8	11	3	6	17	0	7	0	0	1	-16	FT%	1-2	50%
0	Darian White	G	14:23	1-2	0-0	5-8	2	2	4	1	4	7	3	2	0	0	0	-7	2 nd FG%	7-15	46.79
1	Jaz Shelley	G	37:27	7-17	5-11	0-0	2	2	4	2	4	19	5	3	2	0	0	-16	3PT%	2-7	28.6%
42	Maddie Krull	G	13:46	0-3	0-1	0-0	1	1	2	0	0	0	1	1	2	0	0	-14	FT%	4-4	100%
32	Kendall Coley		18:22	1-2	0-0	0-0	2	0	2	0	0	2	0	0	0	0	0	-17	3rd FG%	5-13	38.5%
14	Callin Hake		24:25	3-6	2-3	3-5	1	3	4	3	3	11	1	1	1	0	1	-13	3PT%	3-6	50.0%
21	Annika Stewart		03:35	0-1	0-1	0-0	0	0	0	1	0	0	0	0	0	0	0	-3	FT%	5-10	50%
2	Logan Nissley		19:06	2-4	2-4	1-2	0	3	3	3	1	7	4	2	0	0	0	3	4th FG%	7-13	53.8%
15	Kendall Moriarty		10:53	1-4	0-1	2-2	1	1	2	2	1	4	1	1	0	0	0	-10	3PT%	3-6	50.0%
12	Jessica Petrie		11:13	0-2	0-2	1-2	0	2	2	2	0	1	0	0	0	0	0	0	FT%	7-9	77.8%
Tear	m						1	3	4			0		0					GM FG%	23-59	39.0%
Tota	ıls			23-59	10-29	17-25	13	27	40	18	19	73	15	20	5	0	2	-19	3PT%	10-29	34.5%
							_			_			т.		laal	Faul	laNI	ONE	FT%	17-25	68.0%

#5 lo	wa - 92		Re	cord: 19	9-2 (8-1)														Dead	Ball Reb	ounds: 4, 0
				FG	3P	FT	Re	bou	nds	Fo	uls		AS	τ0	0 T	Blo	cks	+/-	Shooti	ng By P	eriod
NO.	Name		Min	M-A	M-A	M-A	OR	DR	тот	PF	FD	IP	AS	10	51	BS	BA	+/-	1st FG%	5-13	38.5%
45	Hannah Stuelke	F	23:39	2-4	1-1	2-2	0	4	4	4	3	7	0	2	3	0	0	19	3PT%	1-6	16.7%
1	Molly Davis	G	27:14	1-2	0-0	0-0	1	2	3	1	1	2	6	0	1	0	0	10	FT%	3-4	75%
20	Kate Martin	G	31:45	6-11	0-3	4-6	1	4	5	2	4	16	4	2	1	0	0	20	2 nd FG%	8-16	50.0%
22	Caitlin Clark	G	34:38	12-22	8-15	6-7	0	10	10	3	4	38	6	5	2	0	0	24	3PT%	2-7	28.6%
24	Gabbie Marshall	G	28:33	2-6	0-4	0-0	0	0	0	1	2	4	1	0	2	0	0	14	FT%	4-4	100%
3	Sydney Affolter		19:49	4-6	1-2	3-3	2	2	4	1	2	12	1	0	1	1	0	8	3rd FG%	10-14	71.4%
4	Kylie Feuerbach		12:27	0-1	0-1	0-0	0	2	2	3	0	0	1	1	1	0	0	-2	3PT%	5-9	55.6%
44	Addison O'Grady		07:50	1-3	0-0	1-2	0	0	0	2	1	3	0	0	0	1	0	4	FT%	2-4	50%
2	Taylor McCabe		05:34	2-3	2-3	0-0	0	1	1	2	0	6	0	0	0	0	0	2	4th FG%	8-16	50.0%
40	Sharon Goodman		06:42	1-1	0-0	0-0	0	1	1	0	0	2	1	0	1	0	0	-4	3PT%	4-7	57.1%
34	AJ Ediger		01:49	0-0	0-0	2-2	0	1	1	0	1	2	0	1	0	0	0	0	FT%	9-10	90%
Tea	m						0	0	0			0		0					GM FG%	31-59	52.5%
Tota	nis			31-59	12-29	18-22	4	27	31	19	18	92	20	11	12	2	0	19	3PT%	12-29	41.4%
													Te	chni	cal	Foul	s::N	ONE	FT%	18-22	81.8%

				ring
1st	2nd	3rd	4th	TOT

	NEB	UI									
			Points from	NEB	UI	Perio	nd b	v Pe	riod	Sco	rina
Biggest lead	4 (2 nd 1:55)	19 (3 rd 2:00)	Turnovers	12	17						TOT
Best Scoring Run	5(1st 2:10)	11(3 rd 9:17)	Paint	20	36	-					
Lead Changes	1	0	Second Chance	14	8	NEB	11	20	18	24	73
Times Tied		4	Fast Breaks	11	20	UI	14	22	27		92
Time with Lead	03:09	34:58	Bench	25	25	UI	14	22	2/	29	92

owa	- 110		Re	cord: 2)-2 (9-1)																	
				FG	3P	FT	Re	bou	nds	Fo	uls	TP	40	то	СТ	Blo	cks	+/-		Shootii	ng By Pe	eriod
NO.	Name		Min	M-A	M-A	M-A	OR	DR	TOT	PF	FD	110	AS	10	31	BS	BA	+/-	15	FG%	6-14	42.9
45	Hannah Stuelke	F	23:31	6-9	0-0	5-8	2	7	9	1	7	17	2	0	0	0	1	19		3PT%	2-5	40.09
1	Molly Davis	G	26:18	1-4	1-3	0-0	0	3	3	1	1	3	1	1	0	0	0	31		FT%	10-11	90.9
20	Kate Martin	G	20:47	5-9	2-2	4-4	2	3	5	2	2	16	4	1	0	1	0	21	2 ⁿ	FG%	8-17	47.19
22	Caitlin Clark	G	32:01	11-22	3-12	10-10	0	6	6	1	10	35	10	1	2	1	0	32		3PT%	3-9	33.3
24	Gabbie Marshall	G	22:41	4-5	4-5	0-0	0	0	0	1	0	12	2	0	0	0	0	14		FT%	4-4	100
3	Sydney Affolter		22:38	2-4	0-0	0-0	2	5	7	1	0	4	2	0	0	1	2	25	310	FG%	10-18	55.6
4	Kylie Feuerbach		17:19	1-3	0-2	0-0	1	0	1	0	0	2	1	1	0	0	0	8	П	3PT%	3-6	50.0
44	Addison O'Grady		07:17	2-3	0-0	0-1	0	2	2	5	1	4	0	1	0	0	0	12		FT%	3-5	60
40	Sharon Goodman		03:07	0-1	0-0	0-0	0	0	0	0	0	0	1	0	0	0	0	-2	4tt	FG%	14-19	73.7
2	Taylor McCabe		09:26	2-3	2-3	0-0	0	1	1	0	0	6	3	0	0	0	0	9	1	3PT%	5-8	62.5
34	AJ Ediger		06:05	3-3	0-0	2-3	0	2	2	0	3	8	1	0	2	0	0	7		FT%	4-6	66.7
13	Kennise Johnson		04:25	0-0	0-0	0-0	0	0	0	1	0	0	1	0	0	0	0	2	GI	IFG%	38-68	55.9
23	Jada Gyamfi		04:25	1-2	1-1	0-0	0	0	0	0	0	3	0	0	0	0	0	2		3PT%	13-28	46.49
Tear	n						2	4	6			0		0						FT%	21-26	80.8
Tota	ls			38-68	13-28	21-26	9	33	42	13	24	110	28	5	4	3	3	36	_	Dead	Ball Rebo	unds: 3
													Te	chni	cal	Foul	s::N	ONE				

lortř	western - 74		Re	cord: 7-	14 (2-8)															
				FG	3P	FT	Re	bou	nds	Fo	uls	τn	AS	Τ0	СТ	Blo	cks	+/-	Shooti	ng By Pe	eriod
NO.	Name		Min	M-A	M-A	M-A	OR	DR	TOT	PF	FD	110	AS	10	31	BS	BA	+/-	1st FG%	6-17	35.39
10	Caileigh Walsh	F	17:18	3-6	1-2	2-2	0	2	2	5	1	9	0	1	0	1	0	-17	3PT%	2-6	33.3%
2	Caroline Lau	G	26:28	1-7	0-3	1-2	1	4	5	2	1	3	6	1	0	0	1	-28	FT%	1-2	50%
11	Hailey Weaver	G	16:44	5-9	3-4	0-0	0	2	2	3	0	13	0	0	0	0	1	-18	2 nd FG%	6-17	35.3%
12	Casey Harter	G	31:55	3-5	0-0	3-6	0	4	4	0	3	9	2	0	0	1	0	-24	3PT%	1-4	25.0%
23	Jasmine McWilliams	G	13:16	0-4	0-2	0-0	0	4	4	0	0	0	0	1	0	0	0	-12	FT%	4-7	57.1%
20	Paige Mott		27:15	3-4	0-0	4-6	3	2	5	4	5	10	2	1	0	1	0	-20	3rd FG%	7-15	46.7%
21	Melannie Daley		24:29	8-17	0-0	3-4	2	0	2	3	3	19	2	1	2	0	0	-19	3PT%	1-3	33.3%
3	Maggie Pina		22:12	2-5	2-3	0-0	0	0	0	3	0	6	4	0	0	0	1	-21	FT%	3-4	75%
22	Alana Goodchild		10:09	1-5	1-4	0-0	0	1	1	2	0	3	1	1	0	0	0	-11	4th FG%	8-16	50.0%
31	Crystal Wang		05:25	1-2	0-0	0-0	0	1	1	0	0	2	0	1	0	0	0	-3	3PT%	3-5	60.0%
13	Mercy Ademusayo		04:50	0-1	0-0	0-0	0	1	1	2	0	0	1	0	0	0	0	-7	FT%	5-7	71.4%
Tea	n				•		1	2	3			0		0		•		•	GM FG%	27-65	41.5%
Tota	ıls			27-65	7-18	13-20	7	23	30	24	13	74	18	7	2	3	3	-36	3PT%	7-18	38.9%
							_						Te	echn	ical	Fou	ls::N	ONE	FT%	13-20	65.0%

	IOW	NU	Points from	IOW	NU	Peri				~	
Biggest lead	37 (4th 3:19)	3 (1st 9:35)	Turnovers	11	8						
	- , ,	,	Turriovers	- 11			1st	2nd	3rd	4th	TOT
Best Scoring Run	10(2 nd 4:58)	6(2 nd 3:08)	Paint	50	24	low	~ .	23	26	07	110
Lead Changes	1		Second Chance	14	8	IOW	24	23	26	37	110
Times Tied	2		Fast Breaks	19	10	NU	15	17	18	04	74
Time with Lead	36:42	02:07	Bench	27	40	NU	15	17	18	24	/4

lowa	- 93		He	cora: 21	-2 (10-1	,														
				FG	3P	FT	Re	bοι	ınds	Fo	uls	TP	40	то	СТ	Blo	cks	+/-	Sho	oting
NO.	Name		Min	M-A	M-A	M-A	OR	DR	TOT	PF	FD	110	AS	10	31	BS	BA	+/-	1 st FG ⁹	% 1
45	Hannah Stuelke	F	25:39	4-8	0-0	1-2	6	2	8	3	2	9	2	1	1	0	1	7	3PT	%
1	Molly Davis	G	34:48	7-11	3-5	0-0	2	2	4	3	0	17	3	2	1	0	0	2	FT9	6
20	Kate Martin	G	33:04	6-14	0-3	3-3	2	8	10	3	3	15	4	5	1	0	1	7	2 nd FG ^q	% 1
22	Caitlin Clark	G	38:40	13-29	7-17	5-5	0	6	6	1	5	38	12	6	0	1	0	8	3РТ	%
24	Gabbie Marshall	G	31:11	1-5	1-5	0-0	1	2	3	2	1	3	3	0	0	0	0	-3	FT9	6
3	Sydney Affolter		19:54	2-5	1-3	0-0	3	3	6	2	2	5	0	0	1	1	0	16	3rd FG9	% 8
44	Addison O'Grady		14:21	3-6	0-0	0-0	2	5	7	1	1	6	0	0	0	0	0	1	ЗРТ	
4	Kylie Feuerbach		02:23	0-0	0-0	0-0	0	0	0	0	0	0	1	0	0	0	0	2	FT9	
Tear	m		•	•	•	•	1	3	4			0		0		•			4th FG	% E
Tota	nis			36-78	12-33	9-10	17	31	48	15	14	93	25	14	4	2	2	8	ЗРТ	
				•		•							Te	chn	ical	Foul	s::N	ONE		
																			GM FG	% 3

Maryl	land - 85		Re	cord: 12	2-10 (4-	-7)												
				FG	3P	FT	Re	bou	ınds	Fo	uls	TP	40	то	СТ	Blo	cks	+/-
NO.	Name		Min	M-A	M-A	M-A	OR	DR	TOT	PF	FD	110	АЗ	10	31	BS	BA	+/-
5	Brinae Alexander	F	34:57	4-14	4-13	0-0	0	2	2	1	1	12	0	1	3	0	1	-5
0	Shyanne Sellers	G	37:11	5-12	0-4	4-4	2	5	7	4	3	14	8	2	1	0	0	3
3	Lavender Briggs	G	38:59	4-11	0-2	1-2	0	7	7	1	3	9	2	1	2	0	0	-7
11	Jakia Brown-Turner	G	38:57	9-14	4-5	3-4	2	7	9	4	2	25	1	1	0	1	0	-6
24	Bri McDaniel	G	31:45	8-14	0-1	6-8	1	2	3	3	5	22	4	4	1	0	1	4
14	Allie Kubek		05:02	0-0	0-0	0-0	0	1	1	0	0	0	0	1	0	0	0	-9
13	Faith Masonius		10:24	1-1	0-0	0-0	0	0	0	1	0	2	3	0	1	1	0	-1
34	Emily Fisher		02:46	0-1	0-0	1-2	1	0	1	0	1	1	0	0	0	0	0	-6
Tear	n						1	1	2			0		0				
Tota	ıls			31-67	8-25	15-20	7	25	32	14	15	85	18	10	8	2	2	-8
													To	echn	ical	Fou	ls::N	ON

	IOW	UMD	Points from	IOW/	UMD	r		_		_
Biggest lead	18 (3 rd 8:39)	8 (1 st 7:02)	Turnovers	10	19	Perio		y Pe		
Best Scoring Run	8(1 st 4·05)	13(3 rd 5:56)		44	34	-				
Lead Changes	4.00)	10(0 0.00)	Second Chance		7	IOW	27	25	21	20
Times Tied	4		Fast Breaks	13	18					
Time with Lead	32:31	06:02	Bench	11	3	UMD	19	19	28	19

٠H.	Shooti	ng By Pe	riod
1 st	FG%	10-20	50.0%
71	3PT%	7-9	77.8%
:	FT%	0-0	0%
2 ⁿ	FG%	12-20	60.0%
	3PT%	0-5	0.0%
3	FT%	1-1	100%
	FG%	8-17	47.1%
	3PT%	2-7	28.6%
1	FT%	3-4	75%
	FG%	6-21	28.6%
1	3PT%	3-12	25.0%
IE	FT%	5-5	100%
GN	IFG%	36-78	46.2%
	3PT%	12-33	36.4%
	FT%	9-10	90.0%

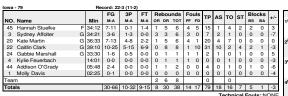
	Shooti	ng By Pe	riod
1st	FG%	8-18	44.4%
	3PT%	2-6	33.3%
	FT%	1-2	50%
2 nd	FG%	8-18	44.4%
	3PT%	3-7	42.9%
	FT%	0-0	0%
3 rd	FG%	9-15	60.0%
	3PT%	2-5	40.0%
	FT%	8-9	88.9%
4 th	FG%	6-16	37.5%
	3PT%	1-7	14.3%
	FT%	6-9	66.7%
GM	FG%	31-67	46.3%
	3PT%	8-25	32.0%
	FT%	15-20	75.0%

	St 93		- 110	FG	6-7 (7-5) 3P	FT	n.	.	ınds	E-						DI-	cks		S
												TP	AS	то	ST			+/-	
NO.	Name		Min	M-A	M-A	M-A	OH	DH	TOT	_	FD					BS	BA		
1	Ali Brigham	С	10:23	3-6	2-2	0-0	1	0	1	2	1	8	1	0	0	1	0	-7	3
0	Ashley Owusu	G	29:54	4-15	0-5	10-14	5	4	9	3	9	18	3	5	3	0	1	-11	F
4	Shay Ciezki	G	10:45	2-6	2-5	0-0	0	0	0	0	0	6	1	0	0	0	0	-6	2 nd F
5	Leilani Kapinus	G	31:03	4-12	1-4	3-5	1	9	10	5	4	12	1	3	2	2	3	-10	3
20	Makenna Marisa	G	24:17	3-12	2-7	4-4	4	1	5	3	2	12	1	3	0	0	1	-14	F
10	Chanaya Pinto		18:45	4-8	1-2	0-0	1	3	4	4	1	9	0	2	1	0	1	-3	3rd F
12	Jayla Oden		20:35	1-4	0-3	0-0	1	2	3	4	1	2	2	2	3	0	0	-9	3
3	Moriah Murray		24:32	2-6	2-5	3-3	1	5	6	2	1	9	3	1	0	0	0	-6	F
22	Alli Campbell		18:01	4-7	2-4	0-0	0	0	0	2	0	10	4	0	0	0	0	-10	4th F
7	Grace Hall		11:30	2-5	1-3	2-2	2	0	2	5	1	7	1	0	0	2	0	-14	3
14	Kylie Lavelle		00:14	0-0	0-0	0-0	0	0	0	1	0	0	0	0	0	0	0	0	F
Tea	n						2	1	3			0		0					GM F
Tota	ıls			29-81	13-40	22-28	18	25	43	31	20	93	17	16	9	5	6	-18	3
													T	ohn	ioal	Eart	lo::N	ONE	Ė

																		ONE	Dead	Ball Rebo
#2 lov	wa - 111		Re	cord: 22	2-2 (11-	-1)														
				FG	3P	FT	Re	bοι	ınds	Fo	uls	TP			~=	Blo	cks	- ,	Shooti	ng By Pe
NO.	Name		Min	M-A	M-A	M-A	OR	DR	TOT	PF	FD	IP	AS	то	51	BS	BA	+/-	1st FG%	8-15
45	Hannah Stuelke	F	31:45	17-20	0-0	13-21	5	4	9	3	13	47	1	1	1	1	3	24	3PT%	1-5
1	Molly Davis	G	03:45	0-0	0-0	0-0	0	1	1	0	0	0	1	1	0	0	0	-2	FT%	6-7
20	Kate Martin	G	32:17	4-6	1-1	7-8	1	15	16	4	6	16	0	2	1	0	0	25	2 nd FG%	10-15
22	Caitlin Clark	G	37:08	8-23	4-14	7-7	0	5	5	3	8	27	15	12	0	1	1	24	3PT%	4-7
24	Gabbie Marshall	G	35:00	2-5	1-4	0-0	0	0	0	2	0	5	1	0	0	1	0	19	FT%	8-9
3	Sydney Affolter		31:19	2-4	1-2	4-4	2	8	10	5	2	9	3	1	3	3	1	12	3rd FG%	9-22
4	Kylie Feuerbach		18:57	0-3	0-2	0-0	0	2	2	3	0	0	3	0	1	0	0	0	3PT%	1-7
44	Addison O'Grady		04:27	2-4	0-0	0-1	0	0	0	0	1	4	0	0	0	0	0	1	FT%	5-8
34	AJ Ediger		03:39	1-2	0-0	0-0	1	0	1	0	0	2	0	0	0	0	0	-8	4th FG%	9-16
2	Taylor McCabe		01:34	0-1	0-1	1-2	0	1	1	0	1	1	0	0	0	0	0	-6	3PT%	1-5
40	Sharon Goodman		00:09	0-0	0-0	0-0	0	0	0	0	0	0	0	0	0	0	0	1	FT%	13-19
Tear	n						3	1	4			0		0					GM FG%	36-68
Tota	ls			36-68	7-24	32-43	12	37	49	20	31	111	24	17	6	6	5	18	3PT%	7-24
													Te	chn	cal	Foul	s::N	ONE	FT%	32-43
																			Dead	Ball Rebo
	_																			

	PSU	IOWA	Points from	DCII	IOWA			_		_	
Biggest lead	4 (2nd 0-2c)	23 (3rd 2:55)				Perio					
33	,	. (,	Turnovers	18	16		1st	2nd	3rd	4th	TOT
Best Scoring Run	9(3 rd 1:35)	9(2 nd 7:15)	Paint	30	56	PSU	05	40	40	-00	-00
Lead Changes		7	Second Chance	9	16	PSU	25	19	19	30	93
Times Tied		3	Fast Breaks	18	14	IOWA	22	20	04	20	
Time with Lead	02:04	36:20	Bench	37	16	IOWA	23	32	24	32	





	eska - 82		110	cord: 1	3P	FT	Re	hou	nds	Fο	uls					Blo	cks	
NO.	Name		Min	M-A	M-A	M-A			тот	PF	FD	TP	AS	то	ST	BS	ВА	+/-
22	Natalie Potts	F	26:18	6-13	0-2	2-3	1	5	6	3	2	14	2	1	0	0	0	6
40	Alexis Markowski	С	31:27	6-13	2-2	1-1	2	9	11	4	1	15	4	2	3	1	1	4
1	Jaz Shelley	G	34:35	7-14	5-10	4-4	1	2	3	3	5	23	5	3	1	0	0	6
14	Callin Hake	G	16:35	0-3	0-2	0-0	0	1	1	2	0	0	1	2	1	0	1	-16
15	Kendall Moriarty	G	23:08	3-7	0-3	1-3	1	1	2	2	3	7	1	0	1	0	0	12
32	Kendall Coley		13:42	0-1	0-0	0-0	0	1	1	2	0	0	0	0	1	0	0	-3
42	Maddie Krull		11:51	0-2	0-2	0-0	0	3	3	1	0	0	1	2	0	0	0	-3
2	Logan Nissley		23:56	5-12	3-7	2-3	3	4	7	0	1	15	0	1	1	0	3	14
12	Jessica Petrie		08:33	2-3	0-1	0-0	0	0	0	0	1	4	1	1	0	0	0	-1
0	Darian White		09:56	2-5	0-2	0-0	0	1	1	0	1	4	1	1	0	0	0	-4
Tear	n						6	4	10			0		0				
Tota	ls			31-73	10-31	10-14	14	31	45	17	14	82	16	13	8	1	5	3

10W	NEB	
Etiggest lead	14 (3°10°,44)	3 (4°10°,19)
Best Scoring Run	7(1°14°,19)	10(4°10°,19)
Lead Changes	1	
Times Tied	1	
Time with Lead	38.24	

Points from	IOW	NEB	Perio	od b	y Pe	riod	Sco	ring
Turnovers	14	11		1st	2nd	3rd	4th	TOT
Paint	40	34						
Second Chance	4	17	IOW	16	23	30	10	79
Fast Breaks	7	6	NEB	10	22	9	07	82
Bench	4	23	MEB	13	22	20	2/	02

1 st	FG%	7-19	36.8%
	3PT%	1-7	14.3%
	FT%	1-3	33.3%
2 nd	FG%	10-18	55.6%
	3PT%	3-8	37.5%
	FT%	0-0	0%
3 rd	FG%	9-12	75.0%
	зрт%	4-6	66.7%
	FT%	8-12	66.7%
4 th	FG%	4-17	23.5%
	3PT%	2-11	18.2%
	FT%	0-0	0%
GM	FG%	30-66	45.5%
	3PT%	10-32	31.3%
ı	FT%	9-15	60.0%

Sh	ooti	ng By Pe	eriod
1 st FG	1%	6-16	37.5%
3P	T%	1-6	16.7%
FT	96	0-0	0%
2 nd FC	3%	9-19	47.4%
3P	T%	3-9	33.3%
FT	%	1-2	50%
3rd FC	3%	8-23	34.8%
3P	T%	3-10	30.0%
FT	%	1-2	50%
4 th FC	3%	8-15	53.3%
3P	T%	3-6	50.0%
FT	%	8-10	80%
GM FG	1%	31-73	42.5%
3P	T%	10-31	32.3%
FT	%	10-14	71.4%

	•			FG	3P	FT	Re	bou	ınds	Fo	uls	TP	AS	то.	СТ	Blo	cks	+/-
NO.	Name		Min	M-A	M-A	M-A	OR	DR	тот	PF	FD	IP	AS	10	51	BS	BA	+/-
22	Chyra Evans	F	29:47	5-7	1-2	2-4	4	1	5	2	3	13	2	2	0	1	0	-2
0	Elissa Brett	G	15:19	2-3	1-2	0-0	1	0	1	5	0	5	1	3	0	0	0	-2
1	Lauren Hansen	G	30:43	6-10	0-2	2-2	1	2	3	1	2	14	1	0	3	0	0	-7
5	Laila Phelia	G	33:09	5-15	0-4	2-2	1	1	2	1	2	12	2	1	1	0	0	-20
10	Jordan Hobbs	G	34:25	6-11	1-3	3-4	0	5	5	3	2	16	1	1	0	2	0	-17
11	Greta Kampschroeder		09:30	0-3	0-3	0-0	0	2	2	0	0	0	0	1	0	0	1	-10
44	Cameron Williams		17:30	3-5	0-0	4-6	0	3	3	4	3	10	2	1	1	0	0	-10
21	Taylor Woodson		10:56	5-6	0-0	3-3	2	2	4	1	2	13	2	0	0	0	0	5
20	Alyssa Crockett		09:28	1-5	0-2	0-0	1	1	2	0	0	2	2	2	0	0	1	-3
30	Elise Stuck		09:13	2-3	0-1	0-0	2	1	3	1	1	4	1	2	0	0	0	0
Tean	n						1	4	5			0		1				
Tota	ls			35-68	3-19	16-21	13	22	35	18	15	89	14	14	5	3	2	-17
													Te	echn	ical	Fou	ls::N	ON

ш.	Shooti	ng By Pe	riod
1 st	FG%	10-17	58.8%
11	3PT%	1-4	25.0%
	FT%	1-2	50%
2 nd	FG%	9-17	52.9%
Ш	3PT%	0-4	0.0%
	FT%	1-2	50%
3 rd	FG%	4-14	28.6%
	3PT%	1-7	14.3%
	FT%	10-12	83.3%
4 th	FG%	12-20	60.0%
	3PT%	1-4	25.0%
	FT%	4-5	80%
	FG%	35-68	51.5%
	3PT%	3-19	15.8%
	FT%	16-21	76.2%

				FG	3P	FT	Re	bou	ınds	Fo	uls	TP	40	то	СТ	Blo	cks	+/-
NO.	Name		Min	M-A	M-A	M-A	OR	DR	TOT	PF	FD	112	AS	10	31	BS	BA	+/
45	Hannah Stuelke	F	27:08	4-6	0-0	5-8	3	2	5	5	4	13	2	1	1	0	1	13
1	Molly Davis	G	23:45	2-3	2-2	0-0	0	2	2	0	0	6	2	1	0	0	0	10
20	Kate Martin	G	32:20	7-11	4-5	2-3	0	3	3	2	3	20	1	1	0	1	2	1
22	Caitlin Clark	G	37:29	16-31	9-18	8-8	0	5	5	1	7	49	13	5	1	0	0	1
24	Gabbie Marshall	G	26:20	2-5	2-5	0-0	0	1	1	1	0	6	1	1	0	0	0	1
3	Sydney Affolter		26:36	0-2	0-2	4-4	2	3	5	2	2	4	4	2	0	0	0	1
4	Kylie Feuerbach		04:17	0-1	0-1	0-0	0	0	0	0	0	0	0	0	0	0	0	-5
44	Addison O'Grady		11:58	2-3	0-0	1-3	1	1	2	3	2	5	1	1	1	1	0	6
2	Taylor McCabe		09:13	1-2	1-2	0-0	0	1	1	0	0	3	1	0	0	0	0	-1
34	AJ Ediger		00:54	0-0	0-0	0-0	0	0	0	1	0	0	0	0	0	0	0	-:
Tear	n						3	2	5			0		0				Т
Tota	ls			34-64	18-35	20-26	9	20	29	15	18	106	25	12	3	2	3	1

Shoot	ing By Pe	riod
1st FG%	12-16	75.0%
3PT%	5-9	55.6%
FT%	4-6	66.7%
2 nd FG%	7-14	50.0%
3PT%	4-6	66.7%
FT%	2-2	100%
3rd FG%	9-19	47.4%
3PT%	6-12	50.0%
FT%	4-6	66.7%
4th FG%	6-15	40.0%
3PT%	3-8	37.5%
FT%	10-12	83.3%
GM FG%	34-64	53.1%
3PT%	18-35	51.4%
FT%	20-26	76.9%

UM	UI	Б
1 (1 st 8:30)	24 (4 th 7:48)	Ė
8(4 th 2:34)	13(3 rd 9:01)	ī
	2	
	1	Ī
00:42	38:58	ī
	1 (1 st 8:30) 8(4 th 2:34)	1 (1 st 8:30) 24 (4 th 7:48) 8(4 th 2:34) 13(3 rd 9:01) 2

from	UM	5	Per	iod	by P	erioc	Sc	oring
vers	7	26		1st	2nd	3rd	4th	TOT
	56	32		00	19		- 00	- 00
d Chance	14	13	UM	22	19	19	29	89
reaks	7	25		22	20	20	O.E.	106
1	29	12	U	33	20	20	25	100

owa -	- 69		Re	cord: 23	3-4 (12-	3)												
				FG	3P	FT	Re	bou	ınds	Fo	uls	ΤP	46	то	СТ	Blo	cks	+/-
NO.	Name		Min	M-A	M-A	M-A	OR	DR	TOT	PF	FD	110	AS	10	31	BS	BA	+/-
45	Hannah Stuelke	П	29:19	4-9	0-0	2-4	1	5	6	2	5	10	1	2	2	1	4	-19
1	Molly Davis	G	25:16	1-5	1-3	0-0	1	2	3	2	0	3	1	1	0	0	1	-15
20	Kate Martin	G	33:04	7-16	0-6	5-6	2	3	5	1	3	19	1	0	2	1	2	-17
22	Caitlin Clark	G	38:34	8-26	3-16	5-8	0	10	10	2	7	24	9	5	2	0	1	-13
24	Gabbie Marshall	G	33:44	1-2	1-2	0-0	0	1	1	3	3	3	1	1	0	0	0	-18
44	Addison O'Grady		09:26	3-5	0-0	0-0	0	1	1	3	0	6	1	1	0	0	0	4
3	Sydney Affolter		21:40	2-3	0-0	0-0	1	0	1	2	0	4	3	1	1	1	1	-6
4	Kylie Feuerbach		02:07	0-0	0-0	0-0	0	0	0	0	0	0	0	0	0	0	0	-2
40	Sharon Goodman		01:15	0-0	0-0	0-0	0	0	0	0	0	0	0	0	0	0	0	-2
2	Taylor McCabe		05:35	0-1	0-1	0-0	0	1	1	0	0	0	1	0	0	0	0	3
Tear																		
Tota	ls			26-67	5-28	12-18	8	25	33	15	18	69	18	12	7	3	9	-17

Technical Fouls::NONE

Shoo	ting By Pe	eriod
1st FG%	8-18	44.4%
3PT%	1-8	12.5%
FT%	5-6	83.3%
2 nd FG%	4-11	36.4%
3PT%	2-6	33.3%
FT%	1-4	25%
3rd FG%	8-18	44.4%
3PT%	2-6	33.3%
FT%	3-3	100%
4th FG%	6-20	30.0%
3PT%	0-8	0.0%
FT%	3-5	60%
GM FG%	26-67	38.8%
3PT%	5-28	17.9%
FT%	12-18	66.7%

ndia	na - 86		Re	cord: 22	-4 (13-	3)												
NO.	Name		Min	FG M-A	3P M-A	FT M-A		bou DR	nds тот		uls FD	TP	AS	то	ST	Blo BS	CKS BA	+/-
54	Mackenzie Holmes	F	35:06	11-16	0-1	2-2	2	7	9	3	4	24	0	4	0	4	0	11
12	Yarden Garzon	G	37:22	6-14	3-5	0-3	0	5	5	3	3	15	5	4	1	2	1	16
14	Sara Scalia	G	37:13	7-14	3-8	8-8	1	3	4	3	4	25	4	0	0	0	1	11
22	Chloe Moore-McNeil	G	29:04	2-8	1-2	1-2	0	5	5	3	2	6	5	1	1	0	1	11
33	Sydney Parrish	G	28:42	2-3	2-3	1-2	1	5	6	4	1	7	3	5	0	2	0	12
20	Julianna LaMendola		08:18	1-4	0-2	1-2	0	2	2	0	1	3	1	0	0	0	0	-1
52	Lilly Meister		04:54	0-0	0-0	0-0	1	2	3	1	0	0	0	0	0	1	0	6
1	Lexus Bargesser		17:37	3-3	0-0	0-0	2	2	4	2	0	6	2	1	1	0	0	17
5	Lenée Beaumont		00:52	0-0	0-0	0-0	0	0	0	0	0	0	0	0	1	0	0	1
21	Henna Sandvik		00:52	0-0	0-0	0-0	0	0	0	0	0	0	0	0	0	0	0	1
Tear	n						1	3	4			0		0				
Tota	ls			32-62	9-21	13-19	8	34	42	19	15	86	20	15	4	9	3	17
												Tec	hnic	al Fo	ouls:	Scal	a 4 th	1:0

						CIII	licai	· ou	13.0	Calla
IOWA	IND	Points from	ΙΟWΔ	IND	D				^	
3 (1st 3:36)	18 (3 rd 6:26)		_							
0(2rd 1.22)	10(2rd e-2e)				-	1st	2nd	3rd	4th	101
9(3 1.33)					IOWA	22	11	21	15	69
	5				_					
04:32	33:22				IND	23	21	18	24	86
	3 (1 st 3:36)	3 (1st 3:36) 18 (3rd 6:26) 9(3rd 1:33) 10(3rd 6:26) 6 5	3 (1st 3:36) 18 (3rd 6:26) 9(3rd 1:33) 10(3rd 6:26) 6 Second Chance 5 Fast Breaks	3 (1 st 3:36) 18 (3 rd 6:26) 9(3 rd 1:33) 10(3 rd 6:26) 6 6 5 5 Fast Breaks 25	3 (1 st 3:36) 18 (3 st 6:26) Points from IOWA IND 9 (3 st 1:33) 10(3 st 6:26) 6 Paint 40 34 Second Chance 5 13 Fast Breaks 25 12	IOWA IND Points from IOWA IND Turnovers 13 16	IOWA IND Points from IOWA IND 16 3 (1st 3:36) 18 (3st 6:28) Points from IOWA IND Turnovers 13 16 1st	IOWA IND Points from IOWA IND	NOWA IND Points from IOWA IND 1	3 (1 st 3:36) 18 (3 st 6:26) Points from IOWA IND Period by Period Scot 1:33 10(3 st 6:26) Points 1:4 Points Poin

3PT%	2-6	33.3%
FT%	5-8	62.5%
2 nd FG%	8-16	50.0%
3PT%	2-4	50.0%
FT%	3-4	75%
3 rd FG%	7-18	38.9%
3PT%	3-8	37.5%
FT%	1-1	100%
4th FG%	9-11	81.8%
3PT%	2-3	66.7%
FT%	4-6	66.7%
GM FG%	32-62	51.6%
3PT%	9-21	42.9%
FT%	13-19	68.4%
Dead	Ball Rebo	ounds: 3, 0

Shooting By Period 1st FG% 8-17 47.1%





@IOWAWBB BIOS

29 NCAA Tournaments | 15 Big Ten Titles | 9 Sweet Sixteens | 5 Elite Eights | 2 Final Fours

#1 Molly Davis



Guard | 5-7 | Fifth Midland, Mich. | Central Michigan

At Central Michigan

- Earned Second Team All-MAC honors
- · Led team with an 18.6 points per game scoring average
- Ranks first in Central Michigan history with a 17.7 points per game average; 11th in points (1,434); seventh in assists (346); sixth in career free throw percentage (.794); eighth in career 3-pointers (187)
- · Scored in double figures in 20 games

In 2022-23

- Had 2 blocks against Oregon State (11/25) to set new single game high.
- Recorded a season-high 17 points against Rutgers (2/12), going 5-7 from the floor and 5-5 from the charity stripe.
- Made first start as a Hawkeye against No. 2 Ohio State (Jan. 23)

In 2023-24

- Recorded fourth career start first of the season for the Hawkeyes against UNI (11/13).
- Earned All-Tournament honors at the Florida Gulf Coast Showcase.
- · Registered six games in double figures.

2023-24 Game-by-Game

#1 DAVIS, Molly

				Tot	al	3-Point	ers	Free th	hrows		Rebo	unds	5							
Opponent	Date	GS	MIN	FG-FGA	PCT	3FG-3FGA	PCT	FT-FTA	PCT	OFF	DEF	тот	AVG	PF	Α	то	BLK	STL	PTS	AVG
FDU	11/06/2023		20:28	1-3	.333	0-1	.000	1-2	.500	1	4	5	5.0	2	4	1	1	0	3	3.0
vs Virginia Tech	11/09/2023	*	15:53	0-2	.000	0-0	.000	0-0	.000	1	1	2	3.5	2	2	0	0	1	0	1.5
at UNI	11/12/2023	*	27:47	1-5	.200	0-3	.000	2-2	1.000	0	4	4	3.7	2	5	4	0	1	4	2.3
Kansas St.	11/16/2023		21:22	3-3	1.000	0-0	.000	4-5	.800	0	1	1	3.0	0	0	1	0	0	10	4.3
Drake	11/19/2023	*	27:27	4-6	.667	2-2	1.000	0-0	.000	0	0	0	2.4	1	3	1	0	0	10	5.4
vs Purdue Fort Wayne	11/24/2023	*	26:36	1-4	.250	0-3	.000	0-0	.000	2	1	3	2.5	1	3	0	0	1	2	4.8
vs FGCU	11/25/2023	*	26:11	3-4	.750	0-1	.000	1-1	1.000	1	4	5	2.9	2	6	4	0	0	7	5.1
vs Kansas St.	11/26/2023	*	35:10	5-9	.556	1-2	.500	2-2	1.000	0	4	4	3.0	1	4	0	0	1	13	6.1
Bowling Green	12/02/2023	*	26:12	2-3	.667	1-1	1.000	0-0	.000	2	2	4	3.1	0	4	2	0	0	5	6.0
at Iowa St.	12/06/2023	*	33:22	1-3	.333	0-2	.000	0-0	.000	1	4	5	3.3	1	3	1	0	2	2	5.6
at Wisconsin	12/10/2023	*	16:13	0-1	.000	0-1	.000	2-2	1.000	1	2	3	3.3	2	4	1	0	1	2	5.3
vs Cleveland St.	12/16/2023	*	22:48	4-6	.667	1-1	1.000	0-0	.000	0	0	0	3.0	0	3	2	0	2	9	5.6
Loyola Chicago	12/21/2023	*	24:34	0-3	.000	0-2	.000	0-0	.000	0	2	2	2.9	0	3	3	0	1	0	5.2
Minnesota	12/30/2023	*	19:53	0-1	.000	0-1	.000	2-2	1.000	0	2	2	2.9	5	2	1	0	1	2	4.9
Michigan St.	01/02/2024	*	30:07	2-3	.667	0-1	.000	4-5	.800	2	5	7	3.1	2	2	4	0	2	8	5.1
at Rutgers	01/05/2024	*	26:45	3-4	.750	2-2	1.000	0-0	.000	0	1	1	3.0	0	5	0	0	0	8	5.3
at Purdue	01/10/2024	*	22:04	1-2	.500	1-2	.500	0-0	.000	1	0	1	2.9	1	1	1	0	0	3	5.2
Indiana	01/13/2024	*	31:43	7-10	.700	2-4	.500	2-3	.667	1	2	3	2.9	1	2	1	0	1	18	5.9
Wisconsin	01/16/2024	*	23:37	2-6	.333	0-3	.000	1-1	1.000	0	2	2	2.8	2	4	0	0	1	5	5.8
at Ohio St.	01/21/2024	*	40:29	6-7	.857	1-2	.500	1-1	1.000	0	1	1	2.8	1	8	1	0	1	14	6.3
Nebraska	01/27/2024	*	27:14	1-2	.500	0-0	.000	0-0	.000	1	2	3	2.8	1	6	0	0	1	2	6.0
at Northwestern	01/31/2024	*	26:18	1-4	.250	1-3	.333	0-0	.000	0	3	3	2.8	1	1	1	0	0	3	5.9
at Maryland	02/03/2024	*	34:48	7-11	.636	3-5	.600	0-0	.000	2	2	4	2.8	3	3	2	0	1	17	6.4
Penn St.	02/08/2024	*	03:45	0-0	.000	0-0	.000	0-0	.000	0	1	1	2.8	0	1	1	0	0	0	6.1
at Nebraska	02/11/2024		02:25	0-1	.000	0-0	.000	0-0	.000	0	0	0	2.6	0	0	0	0	0	0	5.9
Michigan	02/15/2024	*	23:45	2-3	.667	2-2	1.000	0-0	.000	0	2	2	2.6	0	2	1	0	0	6	5.9
at Indiana	02/22/2024	*	25:16	1-5	.200	1-3	.333	0-0	.000	1	2	3	2.6	2	1	1	0	0	3	5.8
Totals		24	662:11	58-111	.523	18-47	.383	22-26	.846	17	54	71	2.6	33	82	34	1	18	156	5.8

Player Averages

Games Played	Minutes/ game	Points/ game	FG Pct	3FG Pct	FT Pct	Rebounds/ game	Assists/ game	Turnovers/ game	Assist/Turnover ratio	Steals/ game	Blocks/ game
27	24.5	5.8	52.3	38.3	84.6	2.6	3.0	1.3	2.4	0.7	0.0

Jingle Game Highs		
Statistic	Value	
Points	33	vs Ohio 03/12/21
Rebounds	10	vs Dayton 11/21/19, at Ohio 01/02/21
Assists	12	at Buffalo 12/29/21
Steals	5	vs Iowa 03/21/21, at Northeastern 11/26/21
Blocks	2	vs Oregon St. 11/25/22
FG Made	12	at Akron 01/23/21
FG Attempts	28	at Toledo 01/12/22
3FG Made	6	at Buffalo 01/29/20, at Akron 01/23/21
3FG Attempts	14	at Green Bay 12/20/21
FT Made	12	vs NIU 03/10/21
FT Attempts	14	vs NIU 03/10/21

				Field Go	als	3-Poir	nt	F-Thro	ws		Rebo	unds							Sco	ring
SEASON	TEAM	GP-GS	MIN/AVG	FG-FGA	FG%	3FG-3FGA	3FG%	FT-FTA	FT%	OFF	DEF	TOT	AVG	PF-FO	Α	то	BLK	STL	PTS	AVG
2019-20	CMU	30-30	1089/36.3	155-317	.489	60-152	.395	60-84	.714	18	110	128	4.3	83-2	133	106	4	40	430	14.3
2020-21	CMU	27-27	1022/37.9	195-398	.490	76-200	.380	96-116	.828	28	98	126	4.7	74-1	101	95	8	45	562	20.8
2021-22	CMU	24-24	862/35.9	150-378	.397	52-186	.280	94-115	.817	18	72	90	3.8	58-4	112	97	7	30	446	18.6
2022-23	lowa	38-2	634/16.7	46-103	.447	16-51	.314	35-40	.875	10	40	50	1.3	50-0	63	42	7	25	143	3.8
2023-24	lowa	27-24	662/24.5	58-111	.523	18-47	.383	22-26	.846	17	54	71	2.6	33-1	82	34	1	18	156	5.8
TOTAL FO	R Iowa	65-26	1296/19.9	104-214	.486	34-98	.347	57-66	.864	27	94	121	1.9	83-1	145	76	8	43	299	4.6
TOTA	AL .	146-107	4269/29.2	604-1307	.462	222-636	.349	307-381	.806	91	374	465	3.2	298-8	491	374	27	158	1737	11.9





@IOWAWBB BIOS

29 NCAA Tournaments | 15 Big Ten Titles | 9 Sweet Sixteens | 5 Elite Eights | 2 Final Fours

#2 Taylor McCabe



Guard | 5-9 | Sophomore Fremont, NE. | Fremont

In High School

- 2022 Nebraska Gatorade Player of the Year and Nebraska Coaches Association Player of the Year
- Ranked No. 88 recruit nationally by ESPN in 2022 the only ranked Nebraska player
- Accumulated over 2000 career points the first Nebraska Class A guard to achieve the feat
- Played for All Iowa Attack (2020-21) under Dickson Jensen, winning the 2021 Nike Nationals Tournament and earned second-team honors

In 2022-23

- Rankes No. 78 by World Exposure Report of top newcomers to watch.
- Had career-high 12 points against Rutgers (2/12), going 4-7 from behind the arc.

In 2023-24

 Registered a career-high 18 points and six three pointers made against FGCU (11/25).

2023-24 Game-by-Game

#2 MCCABE, Taylor

				Tot	al	3-Point	ers	Free tl	nrows		Rebo	unds	5							
Opponent	Date	GS	MIN	FG-FGA	PCT	3FG-3FGA	PCT	FT-FTA	PCT	OFF	DEF	TOT	AVG	PF	Α	то	BLK	STL	PTS	AVG
FDU	11/06/2023		16:35	0-5	.000	0-4	.000	0-0	.000	0	3	3	3.0	0	0	2	0	0	0	0.0
at UNI	11/12/2023		09:46	2-2	1.000	2-2	1.000	0-0	.000	0	2	2	2.5	4	0	1	0	0	6	3.0
Drake	11/19/2023		11:18	2-3	.667	2-3	.667	0-0	.000	0	1	1	2.0	0	1	0	1	0	6	4.0
vs Purdue Fort Wayne	11/24/2023		13:32	1-4	.250	1-4	.250	2-2	1.000	0	0	0	1.5	1	1	1	0	0	5	4.3
vs FGCU	11/25/2023		13:59	6-7	.857	6-7	.857	0-0	.000	0	1	1	1.4	1	0	3	0	1	18	7.0
vs Kansas St.	11/26/2023		02:46	0-1	.000	0-1	.000	0-0	.000	0	0	0	1.2	0	0	0	0	0	0	5.8
Bowling Green	12/02/2023		09:56	0-1	.000	0-0	.000	0-0	.000	0	0	0	1.0	0	1	0	0	1	0	5.0
at Iowa St.	12/06/2023		07:04	0-1	.000	0-1	.000	0-0	.000	0	0	0	0.9	0	0	0	0	0	0	4.4
at Wisconsin	12/10/2023		11:30	2-2	1.000	2-2	1.000	0-0	.000	0	1	1	0.9	0	2	0	0	0	6	4.6
vs Cleveland St.	12/16/2023		12:32	0-4	.000	0-4	.000	0-0	.000	0	1	1	0.9	0	0	1	0	0	0	4.1
Loyola Chicago	12/21/2023		12:60	0-3	.000	0-3	.000	0-0	.000	0	1	1	0.9	0	0	0	0	0	0	3.7
Minnesota	12/30/2023		06:28	1-2	.500	1-2	.500	2-2	1.000	0	0	0	0.8	1	0	1	0	0	5	3.8
at Rutgers	01/05/2024		11:33	1-3	.333	1-2	.500	0-0	.000	0	2	2	0.9	0	1	0	0	0	3	3.8
at Purdue	01/10/2024		02:25	0-0	.000	0-0	.000	0-0	.000	0	1	1	0.9	1	2	0	0	0	0	3.5
Indiana	01/13/2024		02:52	0-0	.000	0-0	.000	0-0	.000	0	0	0	0.9	0	0	0	0	0	0	3.3
Wisconsin	01/16/2024		10:25	1-4	.250	1-4	.250	0-0	.000	0	0	0	0.8	0	1	0	0	2	3	3.3
Nebraska	01/27/2024		05:34	2-3	.667	2-3	.667	0-0	.000	0	1	1	0.8	2	0	0	0	0	6	3.4
at Northwestern	01/31/2024		09:26	2-3	.667	2-3	.667	0-0	.000	0	1	1	0.8	0	3	0	0	0	6	3.6
Penn St.	02/08/2024		01:34	0-1	.000	0-1	.000	1-2	.500	0	1	1	0.8	0	0	0	0	0	1	3.4
Michigan	02/15/2024		09:13	1-2	.500	1-2	.500	0-0	.000	0	1	1	0.9	0	1	0	0	0	3	3.4
at Indiana	02/22/2024		05:35	0-1	.000	0-1	.000	0-0	.000	0	1	1	0.9	0	1	0	0	0	0	3.2
Totals		0	187:01	21-52	.404	21-49	.429	5-6	.833	0	18	18	0.9	10	14	9	1	4	68	3.2

Player Averages

Games Played	Minutes/ game	Points/ game	FG Pct	3FG Pct	FT Pct	Rebounds/ game	Assists/ game	Turnovers/ game	Assist/Turnover ratio	Steals/ game	Blocks/ game
21	8.9	3.2	40.4	42.9	83.3	0.9	0.7	0.4	1.6	0.2	0.0

Statistic	Value	
Points	18	vs FGCU 11/25/23
Rebounds	3	vs Rutgers 02/12/23, vs FDU 11/06/23
Assists	3	at Northwestern 01/31/24
Steals	2	vs Wisconsin 01/16/24
Blocks	1	vs Drake 11/19/23
FG Made	6	vs FGCU 11/25/23
FG Attempts	8	vs Southern U. 11/07/22
3FG Made	6	vs FGCU 11/25/23
3FG Attempts	8	vs Southern U. 11/07/22
FT Made	2	vs Purdue Fort Wayne 11/24/23, vs Minnesota 12/30/23
FT Attempts	2	vs Purdue Fort Wayne 11/24/23, vs Minnesota 12/30/23, vs Penn St. 02/08/24

				Field G	oals	3-Poi	nt	F-Thr	ows	I	Rebo	unds	5						Sco	ring
SEASON T	ГЕАМ	GP-GS	MIN/AVG	FG-FGA	FG%	3FG-3FGA	3FG%	FT-FTA	FT%	OFF	DEF	тот	AVG	PF-FO	Α	то	BLK	STL	PTS	AVG
2022-23 I	Iowa	18-0	140/7.8	21-54	.389	20-48	.417	0-0	.000	1	9	10	0.6	8-0	7	6	0	4	62	3.4
2023-24 I	Iowa	21-0	187/8.9	21-52	.404	21-49	.429	5-6	.833	0	18	18	0.9	10-0	14	9	1	4	68	3.2
TOTAL	L	39-0	327/8.4	42-106	.396	41-97	.423	5-6	.833	1	27	28	0.7	18-0	21	15	1	8	130	3.3





@IOWAWBB BIOS

29 NCAA Tournaments | 15 Big Ten Titles | 9 Sweet Sixteens | 5 Elite Eights | 2 Final Fours

#3 Sydney Affolter



Guard | 5-11 | Junior Chicago, Ill. | Marist

In 2021-22

- Played in 19 games, including eight games with doubledigit minutes on the court.
- Made collegiate debut against New Hampshire (Nov. 9), tallying four rebounds and a block
- Made first NCAA Tournament appearance against Illinois State (March 18), scoring five points and pulling down one rebound
- · Named to Iowa's Dean's List

In 2022-23

- Had career-high 3 steals vs. Minnesota (Dec.10)
- · Dished out a career-high 6 assists against Rutgers (2/12)

In 2023-24

- Had career-high14 rebounds against No. 8 Virginia Tech.
- Recorded first career start against Kansas State.
- Registered three made 3-pointers against FGCU (11/25).
- Tied her career-high in points with 14 against Bowling Green (12/02) and Purdue (1/10).
- Registered six games this season with eight+ rebounds.
- Notched first career double-double with 10 points and 10 rebounds agianst Rutgers (1/5).

2023-24 Game-by-Game

#3 AFFOLTER, Sydney

				Tot	al	3-Point	ers	Free tl	hrows		Rebo	unds	5							
Opponent	Date	GS	MIN	FG-FGA	PCT	3FG-3FGA	PCT	FT-FTA	PCT	OFF	DEF	TOT	AVG	PF	Α	то	BLK	STL	PTS	AVG
FDU	11/06/2023		14:27	4-6	.667	1-3	.333	2-3	.667	1	5	6	6.0	1	2	0	0	1	11	11.0
vs Virginia Tech	11/09/2023		25:56	1-4	.250	0-1	.000	0-0	.000	4	10	14	10.0	1	0	1	0	2	2	6.5
at UNI	11/12/2023		18:45	0-1	.000	0-1	.000	2-4	.500	2	6	8	9.3	2	2	1	0	0	2	5.0
Kansas St.	11/16/2023	*	27:36	2-5	.400	0-1	.000	1-3	.333	2	2	4	8.0	3	1	1	1	2	5	5.0
Drake	11/19/2023		21:12	2-3	.667	0-0	.000	1-2	.500	0	4	4	7.2	1	4	0	0	4	5	5.0
vs Purdue Fort Wayne	11/24/2023		19:44	2-4	.500	0-0	.000	3-4	.750	2	7	9	7.5	1	1	0	1	1	7	5.3
vs FGCU	11/25/2023		17:48	4-4	1.000	3-3	1.000	1-1	1.000	0	4	4	7.0	1	1	3	0	1	12	6.3
vs Kansas St.	11/26/2023		14:35	0-3	.000	0-2	.000	1-2	.500	0	3	3	6.5	3	1	0	0	1	1	5.6
Bowling Green	12/02/2023		19:47	7-7	1.000	0-0	.000	0-1	.000	2	2	4	6.2	1	3	0	0	3	14	6.6
at Iowa St.	12/06/2023		24:12	1-3	.333	0-2	.000	5-6	.833	0	5	5	6.1	1	1	0	0	3	7	6.6
at Wisconsin	12/10/2023		23:31	3-5	.600	0-1	.000	1-2	.500	4	8	12	6.6	2	4	1	0	1	7	6.6
vs Cleveland St.	12/16/2023		23:00	1-2	.500	0-1	.000	4-4	1.000	4	2	6	6.6	0	3	1	0	2	6	6.6
Loyola Chicago	12/21/2023	*	28:15	3-7	.429	0-1	.000	4-5	.800	6	1	7	6.6	3	2	2	2	1	10	6.8
Minnesota	12/30/2023		19:16	2-5	.400	0-2	.000	4-4	1.000	1	5	6	6.6	0	2	0	0	0	8	6.9
Michigan St.	01/02/2024		20:30	1-4	.250	0-0	.000	2-2	1.000	2	5	7	6.6	2	1	1	1	0	4	6.7
at Rutgers	01/05/2024		16:33	3-4	.750	0-0	.000	4-4	1.000	4	6	10	6.8	1	1	1	0	1	10	6.9
at Purdue	01/10/2024		23:42	5-6	.833	2-3	.667	2-2	1.000	2	4	6	6.8	2	4	1	1	0	14	7.4
Indiana	01/13/2024		20:41	2-5	.400	1-2	.500	0-0	.000	1	3	4	6.6	2	0	0	0	0	5	7.2
Wisconsin	01/16/2024		24:44	3-3	1.000	1-1	1.000	5-6	.833	2	4	6	6.6	1	4	3	0	3	12	7.5
at Ohio St.	01/21/2024		19:45	1-3	.333	0-0	.000	3-3	1.000	2	3	5	6.5	2	0	0	0	0	5	7.4
Nebraska	01/27/2024		19:49	4-6	.667	1-2	.500	3-3	1.000	2	2	4	6.4	1	1	0	1	1	12	7.6
at Northwestern	01/31/2024		22:38	2-4	.500	0-0	.000	0-0	.000	2	5	7	6.4	1	2	0	1	0	4	7.4
at Maryland	02/03/2024		19:54	2-5	.400	1-3	.333	0-0	.000	3	3	6	6.4	2	0	0	1	1	5	7.3
Penn St.	02/08/2024		31:19	2-4	.500	1-2	.500	4-4	1.000	2	8	10	6.5	5	3	1	3	3	9	7.4
at Nebraska	02/11/2024	*	34:21	3-6	.500	1-3	.333	0-0	.000	3	3	6	6.5	3	2	1	0	0	7	7.4
Michigan	02/15/2024		26:36	0-2	.000	0-2	.000	4-4	1.000	2	3	5	6.5	2	4	2	0	0	4	7.2
at Indiana	02/22/2024		21:40	2-3	.667	0-0	.000	0-0	.000	1	0	1	6.3	2	3	1	1	1	4	7.1
Totals		3	600:16	62-114	.544	12-36	.333	56-69	.812	56	113	169	6.3	46	52	21	13	32	192	7.1

Player Averages

Games Played	Minutes/ game	Points/ game	FG Pct	3FG Pct	FT Pct	Rebounds/ game	Assists/ game	Turnovers/ game	Assist/Turnover ratio	Steals/ game	Blocks/ game
27	22.2	7.1	54.4	33.3	81.2	6.3	1.9	0.8	2.5	1.2	0.5

Single Game mgns		
Statistic	Value	
Points	14	at Maryland 02/21/23, vs Bowling Green 12/02/23, at Purdue 01/10/24
Rebounds	14	vs Virginia Tech 11/09/23
Assists	6	vs Rutgers 02/12/23
Steals	4	vs Drake 11/19/23
Blocks	3	vs Penn St. 02/08/24
FG Made	7	vs Bowling Green 12/02/23
FG Attempts	11	at Maryland 02/21/23
3FG Made	3	vs FGCU 11/25/23
3FG Attempts	4	at Maryland 02/21/23
FT Made	7	vs Ohio St. 03/05/23
FT Attempts	8	vs Ohio St. 03/05/23

				Field G	oals	3-Poii	nt	F-Thro	ows		Rebo	unds							Sco	ring
SEASON	TEAM	GP-GS	MIN/AVG	FG-FGA	FG%	3FG-3FGA	3FG%	FT-FTA	FT%	OFF	DEF	TOT	AVG	PF-FO	Α	то	BLK	STL	PTS	AVG
2021-22	Iowa	19-0	178/9.4	9-38	.237	2-12	.167	11-12	.917	14	33	47	2.5	19-1	8	12	2	5	31	1.6
2022-23	Iowa	37-0	382/10.3	35-73	.479	5-24	.208	31-36	.861	29	57	86	2.3	33-0	37	19	5	14	106	2.9
2023-24	Iowa	27-3	600/22.2	62-114	.544	12-36	.333	56-69	.812	56	113	169	6.3	46-1	52	21	13	32	192	7.1
TOTA	AL	83-3	1161/14.0	106-225	.471	19-72	.264	98-117	.838	99	203	302	3.6	98-2	97	52	20	51	329	4.0





@IOWAWBB BIOS

29 NCAA Tournaments | 15 Big Ten Titles | 9 Sweet Sixteens | 5 Elite Eights | 2 Final Fours

#4 Kylie Feuerbach



Guard | 6-0 | RS-Junior Sycamore, Ill. | Iowa State

In 2021-22

- Played all 32 games and started two in her first season as a Hawkeye
- Dished out season-high assists (6) in home opener against New Hampshire (Nov. 9)
- Scored season-high points (10) against Illinois (Jan. 23)
- Pulled down season-high rebounds (5) against Evansville (Jan. 3)
- Made first career start as a Hawkeye at Wisconsin (Feb. 3)
- Pulled down four rebounds and scored seven points against No. 6/5 Michigan (Feb. 27), while shooting 3-for-3 from the field, including a 3-pointer

In 2022-23

· OUT with an injury.

In 2023-24

 Set multiple season highs against No. 8 Virginia Tech.

2023-24 Game-by-Game

#4 FEUERBACH, Kylie

				Tot	al	3-Point	ers	Free th	hrows	F	Rebo	und	5							
Opponent	Date	GS	MIN	FG-FGA	PCT	3FG-3FGA	PCT	FT-FTA	PCT	OFF	DEF	тот	AVG	PF	Α	тοι	BLK	STL	PTS	AVG
FDU	11/06/2023		17:26	0-3	.000	0-2	.000	0-0	.000	1	1	2	2.0	1	1	0	0	2	0	0.0
vs Virginia Tech	11/09/2023		17:08	2-4	.500	1-2	.500	3-3	1.000	2	1	3	2.5	2	1	1	1	1	8	4.0
at UNI	11/12/2023		14:29	1-3	.333	1-2	.500	0-0	.000	0	1	1	2.0	2	0	0	0	0	3	3.7
Kansas St.	11/16/2023		05:18	0-2	.000	0-1	.000	0-0	.000	0	0	0	1.5	0	0	0	0	0	0	2.8
Drake	11/19/2023		18:49	2-2	1.000	1-1	1.000	2-2	1.000	0	0	0	1.2	0	0	1	0	1	7	3.6
vs Purdue Fort Wayne	11/24/2023		20:33	0-6	.000	0-5	.000	0-0	.000	0	4	4	1.7	0	1	0	0	0	0	3.0
vs FGCU	11/25/2023		20:30	2-5	.400	2-4	.500	1-2	.500	1	2	3	1.9	1	1	3	0	0	7	3.6
vs Kansas St.	11/26/2023		07:56	1-2	.500	1-1	1.000	0-0	.000	0	0	0	1.6	0	0	0	0	0	3	3.5
Bowling Green	12/02/2023		17:54	0-0	.000	0-0	.000	0-0	.000	0	0	0	1.4	3	2	2	0	0	0	3.1
at Iowa St.	12/06/2023		04:44	0-1	.000	0-0	.000	0-0	.000	0	1	1	1.4	0	1	0	0	0	0	2.8
at Wisconsin	12/10/2023		15:48	3-4	.750	1-2	.500	1-1	1.000	0	2	2	1.5	3	1	2	1	1	8	3.3
vs Cleveland St.	12/16/2023		19:37	0-2	.000	0-2	.000	2-2	1.000	0	0	0	1.3	3	1	2	1	0	2	3.2
Loyola Chicago	12/21/2023		24:11	0-1	.000	0-1	.000	4-4	1.000	0	2	2	1.4	3	1	1	0	3	4	3.2
Minnesota	12/30/2023		18:55	2-5	.400	1-3	.333	0-2	.000	2	2	4	1.6	3	1	3	0	2	5	3.4
Michigan St.	01/02/2024		04:46	0-0	.000	0-0	.000	0-0	.000	0	0	0	1.5	1	0	0	0	0	0	3.1
at Rutgers	01/05/2024		19:37	0-1	.000	0-1	.000	1-2	.500	1	2	3	1.6	2	2	0	0	1	1	3.0
at Purdue	01/10/2024		15:50	1-2	.500	1-2	.500	2-2	1.000	2	0	2	1.6	0	0	0	0	1	5	3.1
Indiana	01/13/2024		08:40	0-1	.000	0-1	.000	0-0	.000	0	2	2	1.6	0	0	0	1	0	0	2.9
Wisconsin	01/16/2024		18:00	2-6	.333	2-6	.333	0-0	.000	1	0	1	1.6	1	2	3	0	0	6	3.1
at Ohio St.	01/21/2024		06:22	0-1	.000	0-1	.000	0-0	.000	0	0	0	1.5	1	0	0	0	0	0	3.0
Nebraska	01/27/2024		12:27	0-1	.000	0-1	.000	0-0	.000	0	2	2	1.5	3	1	1	0	1	0	2.8
at Northwestern	01/31/2024		17:19	1-3	.333	0-2	.000	0-0	.000	1	0	1	1.5	0	1	1	0	0	2	2.8
at Maryland	02/03/2024		02:23	0-0	.000	0-0	.000	0-0	.000	0	0	0	1.4	0	1	0	0	0	0	2.7
Penn St.	02/08/2024		18:57	0-3	.000	0-2	.000	0-0	.000	0	2	2	1.5	3	3	0	0	1	0	2.5
at Nebraska	02/11/2024		14:01	0-0	.000	0-0	.000	0-0	.000	0	1	1	1.4	1	0	1	0	0	0	2.4
Michigan	02/15/2024		04:17	0-1	.000	0-1	.000	0-0	.000	0	0	0	1.4	0	0	0	0	0	0	2.3
at Indiana	02/22/2024		02:07	0-0	.000	0-0	.000	0-0	.000	0	0	0	1.3	0	0	0	0	0	0	2.3
Totals		0	368:03	17-59	.288	11-43	.256	16-20	.800	11	25	36	1.3	33	21	21	4	14	61	2.3

Player Averages

Games Played	Minutes/ game	Points/ game	FG Pct	3FG Pct	FT Pct	Rebounds/ game	Assists/ game	Turnovers/ game	Assist/Turnover ratio	Steals/ game	Blocks/ game
27	13.6	2.3	28.8	25.6	80.0	1.3	0.8	0.8	1.0	0.5	0.1

Statistic	Value	
Points	17	vs Kansas St. 12/18/20
Rebounds	7	vs Kansas 03/03/21, vs Texas A&M 03/24/21
Assists	6	vs New Hampshire 11/09/21
Steals	3	4 times
Blocks	3	vs Omaha 11/25/20
FG Made	6	at UNI 12/15/20, vs Kansas St. 12/18/20
FG Attempts	14	at UNI 12/15/20
3FG Made	2	9 times
3FG Attempts	6	at UNI 12/15/20, vs Wisconsin 01/16/24
FT Made	5	vs Baylor 01/31/21
FT Attempts	6	vs Baylor 01/31/21

				Field G	oals	3-Poii	nt	F-Thr	ows		Rebo	unds	3						Sco	ring
SEASON	TEAM	GP-GS	MIN/AVG	FG-FGA	FG%	3FG-3FGA	3FG%	FT-FTA	FT%	OFF	DEF	TOT	AVG	PF-FO	Α	TO	BLK	STL	PTS	AVG
2020-21	IowaSt	28-24	616/22.0	59-164	.360	19-70	.271	18-28	.643	19	69	88	3.1	46-1	19	36	11	15	155	5.5
2021-22	Iowa	32-2	466/14.6	36-85	.424	11-36	.306	25-29	.862	7	35	42	1.3	37-0	31	43	6	15	108	3.4
2023-24	Iowa	27-0	368/13.6	17-59	.288	11-43	.256	16-20	.800	11	25	36	1.3	33-0	21	21	4	14	61	2.3
TOTAL FO	OR Iowa	59-2	834/14.1	53-144	.368	22-79	.278	41-49	.837	18	60	78	1.3	70-0	52	64	10	29	169	2.9
TOT	AL	87-26	1450/16.7	112-308	.364	41-149	.275	59-77	.766	37	129	166	1.9	116-1	71	100	21	44	324	3.7





@IOWAWBB BIOS

29 NCAA Tournaments | 15 Big Ten Titles | 9 Sweet Sixteens | 5 Elite Eights | 2 Final Fours

#13 Kennise Johnson



Guard | 5-4 | Freshman Joliet, Ill. | Example Academy

In High School

- · No. 3 guard in the state of Illinois
- No. 13 overall prospect in Illinois
- · In her junior year she won the Prep School National Championship Averaged 11.3 PPG, 6.2 APG, 5.9 RPG, and 3.1 SPG
- in her junior season
- Plays for Example Academy under head coach Barry Bradford, who was also her AAU coach for Example Sports

2023-24 Game-by-Game

#13 JOHNSON, Kennise

				Tot	al	3-Point	ers	Free ti	hrows	1	Rebo	und	5							
Opponent	Date	GS	MIN	FG-FGA	PCT	3FG-3FGA	PCT	FT-FTA	PCT	OFF	DEF	тот	AVG	PF	Α	то	BLK	STL	PTS	AVG
FDU	11/06/2023		03:49	0-1	.000	0-1	.000	0-0	.000	0	0	0	0.0	0	0	0	0	1	0	0.0
at UNI	11/12/2023		02:18	0-1	.000	0-0	.000	0-0	.000	0	0	0	0.0	0	0	0	0	0	0	0.0
Drake	11/19/2023		02:32	0-0	.000	0-0	.000	0-0	.000	0	0	0	0.0	1	0	0	0	0	0	0.0
vs Purdue Fort Wayne	11/24/2023		03:29	1-1	1.000	0-0	.000	0-0	.000	0	1	1	0.3	0	0	1	0	0	2	0.5
vs FGCU	11/25/2023		07:10	0-0	.000	0-0	.000	0-0	.000	0	0	0	0.2	1	2	0	0	0	0	0.4
Bowling Green	12/02/2023		02:13	0-0	.000	0-0	.000	0-0	.000	0	0	0	0.2	0	0	0	0	0	0	0.3
at Wisconsin	12/10/2023		01:13	0-0	.000	0-0	.000	0-0	.000	0	0	0	0.1	1	0	0	0	0	0	0.3
vs Cleveland St.	12/16/2023		02:34	0-1	.000	0-1	.000	0-0	.000	0	1	1	0.3	1	0	1	0	0	0	0.3
Loyola Chicago	12/21/2023		02:34	0-0	.000	0-0	.000	0-0	.000	0	1	1	0.3	0	0	0	0	0	0	0.2
Minnesota	12/30/2023		04:19	0-0	.000	0-0	.000	1-2	.500	0	0	0	0.3	0	0	0	0	0	1	0.3
at Rutgers	01/05/2024		02:39	0-1	.000	0-1	.000	0-0	.000	0	1	1	0.4	0	0	0	0	0	0	0.3
Wisconsin	01/16/2024		02:23	1-1	1.000	0-0	.000	2-2	1.000	0	0	0	0.3	0	0	0	0	0	4	0.6
at Northwestern	01/31/2024		04:25	0-0	.000	0-0	.000	0-0	.000	0	0	0	0.3	1	1	0	0	0	0	0.5
Totals		0	41:38	2-6	.333	0-3	.000	3-4	.750	0	4	4	0.3	5	3	2	0	1	7	0.5

Player Averages

Games Played	Minutes/ game	Points/ game	FG Pct	3FG Pct	FT Pct	Rebounds/ game	Assists/ game	Turnovers/ game	Assist/Turnover ratio	Steals/ game	Blocks/ game
13	3.2	0.5	33.3	0.0	75.0	0.3	0.2	0.2	1.5	0.1	0.0

Siligle Gaille Highs		
Statistic	Value	
Points	4	vs Wisconsin 01/16/24
Rebounds	1	4 times
Assists	2	vs FGCU 11/25/23
Steals	1	vs FDU 11/06/23
FG Made	1	vs Purdue Fort Wayne 11/24/23, vs Wisconsin 01/16/24
FG Attempts	1	6 times
3FG Attempts	1	vs FDU 11/06/23, vs Cleveland St. 12/16/23, at Rutgers 01/05/24
FT Made	2	vs Wisconsin 01/16/24
FT Attempts	2	vs Minnesota 12/30/23, vs Wisconsin 01/16/24

				Field G	ioals	3-Poir	nt	F-Thr	ows	R	lebo	unds	;						Scor	ring
SEASON	TEAM	GP-GS	MIN/AVG	FG-FGA	FG%	3FG-3FGA	3FG%	FT-FTA	FT%	OFF	DEF	тот	AVG	PF-FO	Α	то	BLK	STL	PTS	AVG
2023-24	Iowa	13-0	42/3.2	2-6	.333	0-3	.000	3-4	.750	0	4	4	0.3	5-0	3	2	0	1	7	0.5
TOTA	AL	13-0	42/3.2	2-6	.333	0-3	.000	3-4	.750	0	4	4	0.3	5-0	3	2	0	1	7	0.5





@IOWAWBB BIOS

29 NCAA Tournaments | 15 Big Ten Titles | 9 Sweet Sixteens | 5 Elite Eights | 2 Final Fours

#20 Kate Martin



Guard | 6-0 | Grad. Edwardsville, Ill. | Edwardsville

In 2023-24

- Stands as the 43rd Hawkeye in program history to eclipse 1,000-career points.
- Became the 32nd Iowa women's basketball player to notch 500 career rebounds against UNI (11/13).
- Became the 10th player in Iowa WBB history to notch 400 assists in a career.
- First Iowa women's basketball player to have even amassed 900+ points, 500+ rebounds, 400+ assists, 120+ steals, and 60+ blocks in a career.
- Registered a career-high 25 points shooting 10-of-12 from the floor against Drake (11/19).
- Tied her career high for blocks in a game stating three against Purdue Fort Wayne (11/24) and Bowling Green (12/21)
- Recorded her career high in rebounds with 16 against Penn State (2/8).
- Recorded her sixth career double-double and third of the season which is a career-best against Penn State (2/8).
- Scored 10+ points in 19 of the last 23 games this season.
- Scored 15+ points in 15 games this year and 20+ points in three games.

2023-24 Game-by-Game

#20 MARTIN, Kate

				Tota	al	3-Point	ers	Free t	hrows		Rebo	unds								
Opponent	Date	GS	MIN	FG-FGA	PCT	3FG-3FGA	PCT	FT-FTA	PCT	OFF	DEF	TOT	AVG	PF	Α	то	BLK	STL	PTS	AVG
FDU	11/06/2023	*	19:21	3-6	.500	0-2	.000	2-2	1.000	1	3	4	4.0	0	3	1	0	1	8	8.0
vs Virginia Tech	11/09/2023	*	23:24	4-9	.444	0-1	.000	2-2	1.000	0	1	1	2.5	2	1	2	0	1	10	9.0
at UNI	11/12/2023	*	24:04	4-8	.500	0-3	.000	1-2	.500	0	8	8	4.3	2	0	0	0	1	9	9.0
Kansas St.	11/16/2023	*	20:19	0-3	.000	0-2	.000	0-0	.000	3	5	8	5.3	4	1	3	2	0	0	6.8
Drake	11/19/2023	*	24:08	10-12	.833	3-4	.750	2-2	1.000	1	3	4	5.0	2	3	3	0	1	25	10.4
vs Purdue Fort Wayne	11/24/2023	*	20:45	4-4	1.000	1-1	1.000	0-0	.000	2	3	5	5.0	0	3	2	3	0	9	10.2
vs FGCU	11/25/2023	*	18:43	5-10	.500	1-4	.250	0-0	.000	2	3	5	5.0	0	6	0	1	1	11	10.3
vs Kansas St.	11/26/2023	*	35:23	4-6	.667	2-4	.500	1-2	.500	3	7	10	5.6	1	1	1	0	1	11	10.4
Bowling Green	12/02/2023	*	23:21	7-9	.778	0-1	.000	3-4	.750	0	5	5	5.6	0	3	2	3	0	17	11.1
at Iowa St.	12/06/2023	*	27:34	6-12	.500	2-3	.667	2-2	1.000	0	4	4	5.4	3	1	3	1	3	16	11.6
at Wisconsin	12/10/2023	*	29:21	2-9	.222	1-5	.200	1-2	.500	1	0	1	5.0	2	1	1	0	1	6	11.1
vs Cleveland St.	12/16/2023	*	21:55	3-8	.375	0-0	.000	9-9	1.000	2	4	6	5.1	1	5	1	0	1	15	11.4
Loyola Chicago	12/21/2023	*	26:13	6-11	.545	3-5	.600	4-4	1.000	0	4	4	5.0	2	2	2	0	1	19	12.0
Minnesota	12/30/2023	*	24:28	5-7	.714	1-2	.500	2-2	1.000	0	6	6	5.1	0	3	1	0	1	13	12.1
Michigan St.	01/02/2024	*	32:19	3-8	.375	0-3	.000	0-0	.000	1	10	11	5.5	0	4	1	0	0	6	11.7
at Rutgers	01/05/2024	*	23:41	7-10	.700	0-2	.000	3-3	1.000	0	7	7	5.6	1	5	1	0	0	17	12.0
at Purdue	01/10/2024	*	32:53	5-10	.500	1-3	.333	4-4	1.000	2	6	8	5.7	3	1	2	1	1	15	12.2
Indiana	01/13/2024	*	31:53	3-8	.375	2-5	.400	2-2	1.000	3	9	12	6.1	2	1	1	0	1	10	12.1
Wisconsin	01/16/2024	*	24:16	5-8	.625	4-7	.571	2-2	1.000	1	4	5	6.0	1	4	2	0	3	16	12.3
at Ohio St.	01/21/2024	*	31:46	3-9	.333	2-5	.400	0-0	.000	1	6	7	6.1	4	1	5	0	1	8	12.1
Nebraska	01/27/2024	*	31:45	6-11	.545	0-3	.000	4-6	.667	1	4	5	6.0	2	4	2	0	1	16	12.2
at Northwestern	01/31/2024	*	20:47	5-9	.556	2-2	1.000	4-4	1.000	2	3	5	6.0	2	4	1	1	0	16	12.4
at Maryland	02/03/2024	*	33:04	6-14	.429	0-3	.000	3-3	1.000	2	8	10	6.1	3	4	5	0	1	15	12.5
Penn St.	02/08/2024	*	32:17	4-6	.667	1-1	1.000	7-8	.875	1	15	16	6.5	4	0	2	0	1	16	12.7
at Nebraska	02/11/2024	*	36:33	7-13	.538	4-8	.500	2-2	1.000	1	5	6	6.5	4	4	7	0	0	20	13.0
Michigan	02/15/2024	*	32:20	7-11	.636	4-5	.800	2-3	.667	0	3	3	6.4	2	1	1	1	0	20	13.2
at Indiana	02/22/2024	*	33:04	7-16	.438	0-6	.000	5-6	.833	2	3	5	6.3	1	1	0	1	2	19	13.4
Totals		27	735:37	131-247	.530	34-90	.378	67-76	.882	32	139	171	6.3	48	67	52	14	24	363	13.4

Player Averages

Games Played	Minutes/ game	Points/ game	FG Pct	3FG Pct	FT Pct	Rebounds/ game	Assists/ game	Turnovers/ game	Assist/Turnover ratio	Steals/ game	Blocks/ game
27	27.2	13.4	53.0	37.8	88.2	6.3	2.5	1.9	1.3	0.9	0.5

Statistic	Value	
Points	25	vs Drake 11/19/23
Rebounds	16	vs Penn St. 02/08/24
Assists	13	vs Dartmouth 12/21/22
Steals	4	at Minnesota 01/31/21, vs Purdue 03/10/21
Blocks	3	5 times
FG Made	10	vs Drake 11/19/23
FG Attempts	16	at Indiana 02/22/24
3FG Made	6	vs UConn 11/27/22
3FG Attempts	8	at Ohio St. 01/23/23, at Nebraska 02/11/24
FT Made	9	vs Cleveland St. 12/16/23
FT Attempts	11	vs Colorado 03/24/23

			Field G	oals	3-Poi	nt	F-Thro	ws		Rebo	unds							Scor	ring
SEASON TEA	4 GP-GS	MIN/AVG	FG-FGA	FG%	3FG-3FGA	3FG%	FT-FTA	FT%	OFF	DEF	TOT	AVG	PF-FO	Α	то	BLK	STL	PTS	AVG
2019-20 low	24-0	202/8.4	21-64	.328	4-22	.182	12-16	.750	13	30	43	1.8	18-0	18	16	3	8	58	2.4
2020-21 low	30-30	922/30.7	78-181	.431	28-79	.354	27-32	.844	44	88	132	4.4	67-2	120	48	9	37	211	7.0
2021-22 low	32-32	961/30.0	86-190	.453	20-70	.286	37-50	.740	39	119	158	4.9	78-3	111	62	23	36	229	7.2
2022-23 low	38-38	1083/28.5	100-214	.467	46-111	.414	45-54	.833	27	131	158	4.2	75-1	136	63	15	33	291	7.7
2023-24 low	27-27	736/27.2	131-247	.530	34-90	.378	67-76	.882	32	139	171	6.3	48-0	67	52	14	24	363	13.4
TOTAL	151-127	3904/25.9	416-896	.464	132-372	.355	188-228	.825	155	507	662	4.4	286-6	452	241	64	138	1152	7.6





@IOWAWBB BIOS

29 NCAA Tournaments | 15 Big Ten Titles | 9 Sweet Sixteens | 5 Elite Eights | 2 Final Fours

#22 Caitlin Clark



Guard | 6-0 | Senior West Des Moines, Iowa | Dowling

2022-23 Awards

- Naismith Women's College Player of the Year
- Associated Press Women's College Basketball Player of the Year
- First Team All-American by the United States Basketball Writers Association
- Unanimous First Team All-American by the Associated Press
- 2022-23 Academic All-America® of the Year
- The Athletic National Player of the Year
- Named to Naismith Women's Player of the Year Finalist
- 2022-23 Big Ten Player of the Year
- Unanimous First Team All-Big Ten
- 2022-23 Preseason Wooden Award watch list
- 2022-23 Preseason first team All-Big Ten
- Voted ESPN's Midseason Player of the Year
- Named to Nancy Lieberman's Midseason Top 10
- Named to Nancy Lieberman's Finalist
- Named to Wooden Award Finalist
- Tabbed Wade Trophy Finalist
- Named to WBCA Region 4 Finalist
- Earned Dawn Staley Award Late Season Watch List
- Tabbed College Sports Communicators Academic All-District honorees
- Named 2022-23 Academic All-America® of the Year

2023-24 Game-by-Game

#22 CLARK, Caitlin

				Tota	I	3-Point	ers	Free th	rows		Rebo	unds								
Opponent	Date	GS	MIN	FG-FGA	PCT	3FG-3FGA	PCT	FT-FTA	PCT	OFF	DEF	TOT	AVG	PF	Α	TO	BLK	STL	PTS	AVG
FDU	11/06/2023	*	23:39	11-17	.647	4-9	.444	2-3	.667	0	7	7	7.0	1	10	0	0	2	28	28.0
vs Virginia Tech	11/09/2023	*	40:00	13-31	.419	5-16	.313	13-17	.765	0	8	8	7.5	2	6	1	1	0	44	36.0
at UNI	11/12/2023	*	31:27	6-13	.462	2-5	.400	10-12	.833	0	10	10	8.3	1	11	3	0	1	24	32.0
Kansas St.	11/16/2023	*	37:23	9-32	.281	2-16	.125	4-5	.800	0	6	6	7.8	0	3	4	0	0	24	30.0
Drake	11/19/2023	*	30:29	14-22	.636	5-11	.455	2-2	1.000	0	6	6	7.4	2	10	3	0	7	35	31.0
vs Purdue Fort Wayne	11/24/2023	*	22:30	8-13	.615	6-9	.667	7-9	.778	0	3	3	6.7	1	8	5	0	3	29	30.7
vs FGCU	11/25/2023	*	25:33	7-14	.500	4-8	.500	3-4	.750	2	4	6	6.6	1	6	6	0	0	21	29.3
vs Kansas St.	11/26/2023	*	38:51	10-25	.400	7-16	.438	5-8	.625	1	4	5	6.4	1	6	2	0	3	32	29.6
Bowling Green	12/02/2023	*	31:44	10-20	.500	2-11	.182	2-3	.667	0	7	7	6.4	3	11	4	2	0	24	29.0
at Iowa St.	12/06/2023	*	38:49	12-31	.387	6-16	.375	5-5	1.000	2	7	9	6.7	4	5	3	0	0	35	29.6
at Wisconsin	12/10/2023	*	35:05	11-19	.579	4-8	.500	2-2	1.000	1	8	9	6.9	1	5	4	0	0	28	29.5
vs Cleveland St.	12/16/2023	*	30:36	13-21	.619	9-16	.563	3-3	1.000	0	5	5	6.8	3	5	9	0	2	38	30.2
Loyola Chicago	12/21/2023	*	36:23	12-21	.571	4-12	.333	7-8	.875	1	16	17	7.5	1	10	4	1	1	35	30.5
Minnesota	12/30/2023	*	32:28	13-22	.591	8-16	.500	1-3	.333	0	5	5	7.4	2	10	9	2	2	35	30.9
Michigan St.	01/02/2024	*	36:47	14-34	.412	8-20	.400	4-4	1.000	0	1	1	6.9	2	5	6	1	3	40	31.5
at Rutgers	01/05/2024	*	28:45	10-22	.455	3-9	.333	6-7	.857	1	9	10	7.1	3	10	3	0	2	29	31.3
at Purdue	01/10/2024	*	35:27	8-18	.444	6-14	.429	4-4	1.000	0	10	10	7.3	1	10	5	1	1	26	31.0
Indiana	01/13/2024	*	33:44	10-21	.476	6-16	.375	4-4	1.000	0	5	5	7.2	4	11	6	1	1	30	30.9
Wisconsin	01/16/2024	*	32:49	8-18	.444	6-14	.429	10-10	1.000	0	7	7	7.2	1	5	4	1	4	32	31.0
at Ohio St.	01/21/2024	*	42:33	12-25	.480	7-18	.389	14-16	.875	0	3	3	7.0	4	7	7	1	2	45	31.7
Nebraska	01/27/2024	*	34:38	12-22	.545	8-15	.533	6-7	.857	0	10	10	7.1	3	6	5	0	2	38	32.0
at Northwestern	01/31/2024	*	32:01	11-22	.500	3-12	.250	10-10	1.000	0	6	6	7.0	1	10	1	1	2	35	32.1
at Maryland	02/03/2024	*	38:40	13-29	.448	7-17	.412	5-5	1.000	0	6	6	7.0	1	12	6	1	0	38	32.4
Penn St.	02/08/2024	*	37:08	8-23	.348	4-14	.286	7-7	1.000	0	5	5	6.9	3	15	12	1	0	27	32.2
at Nebraska	02/11/2024	*	39:10	10-25	.400	5-15	.333	6-9	.667	0	8	8	7.0	1	10	2	2	4	31	32.1
Michigan	02/15/2024	*	37:29	16-31	.516	9-18	.500	8-8	1.000	0	5	5	6.9	1	13	5	0	1	49	32.8
at Indiana	02/22/2024	*	38:34	8-26	.308	3-16	.188	5-8	.625	0	10	10	7.0	2	9	5	0	2	24	32.4
Totals		27	922:43	289-617	.468	143-367	.390	155-183	.847	8	181	189	7.0	50	229	124	16	45	876	32.4

Player Averages

Games Played	Minutes/ game	Points/ game	FG Pct	3FG Pct	FT Pct	Rebounds/ game	Assists/ game	Turnovers/ game	Assist/Turnover ratio	Steals/ game	Blocks/ game
27	34.2	32.4	46.8	39.0	84.7	7.0	8.5	4.6	1.8	1.7	0.6

Statistic	Value	
Points	49	vs Michigan 02/15/24
Rebounds	17	vs Loyola Chicago 12/21/23
Assists	18	at Penn St. 01/25/22
Steals	7	vs Drake 11/19/23
Blocks	3	vs Northwestern 03/04/22
FG Made	18	vs Evansville 01/02/22
FG Attempts	34	vs Michigan St. 01/02/24
3FG Made	9	at Maryland 02/23/21, vs Cleveland St. 12/16/23, vs Michigan 02/15/24
3FG Attempts	20	vs Michigan St. 01/02/24
FT Made	14	at Purdue 01/13/22, at Ohio St. 01/21/24
FT Attempts	17	vs Virginia Tech 11/09/23

				Field Go	als	3-Poir	nt	F-Thro	ws		Rebo	unds	;						Sco	ring
SEASON	TEAM	GP-GS	MIN/AVG	FG-FGA	FG%	3FG-3FGA	3FG%	FT-FTA	FT%	OFF	DEF	TOT	AVG	PF-FO	Α	то	BLK	STL	PTS	AVG
2020-21	Iowa	30-30	1020/34.0	266-564	.472	116-286	.406	151-176	.858	18	159	177	5.9	69-3	214	144	14	38	799	26.6
2021-22	Iowa	32-32	1147/35.9	286-633	.452	91-274	.332	200-227	.881	14	242	256	8.0	79-0	257	152	20	47	863	27.0
2022-23	Iowa	38-38	1307/34.4	338-715	.473	140-360	.389	239-285	.839	15	255	270	7.1	80-1	327	158	20	57	1055	27.8
2023-24	Iowa	27-27	923/34.2	289-617	.468	143-367	.390	155-183	.847	8	181	189	7.0	50-0	229	124	16	45	876	32.4
TOTA	AL.	127-127	4397/34.6	1179-2529	.466	490-1287	.381	745-871	.855	55	837	892	7.0	278-4	1027	578	70	187	3593	28.3



@IOWAWBB BIOS

29 NCAA Tournaments | 15 Big Ten Titles | 9 Sweet Sixteens | 5 Elite Eights | 2 Final Fours

Caitlin Clark Notes

- · Clark, is the first Division-I player to record 3,500+ points, 1,000+ assists, and 850+ rebounds in a career.
- · She is the third Big Ten and 15th NCAA women's basketball player to eclipse 3,000 points in a career.
- Clark has scored 20 or more points in 112 of her 127 career games, which is the most in Iowa women's basketball history. Megan Gustafson is second in Iowa WBB history. (75/135)
- · Is Iowa's all-time leader in scoring, field goals made, 3-point field goals made, free throws and assists.
- Since 2020-21, Clark has registered four 40-points performances against AP Top 10 teams. All other men or women's basketball players have not done once.
- · Since 2009, only five other players have recorded 35+ points, 5+ assists, 5+ rebounds, and 5+ steals in a single game.
- · Over the last 25 seasons, no other player in MBB or WBB has recorded more 30+ point performances than Clark. (53)
- Iowa is 8-4 when Clark records 40 or more points in her career.
- She has registered 40+ points, 5+ assists, and 5+ rebounds six times in her career and three times against AP Top 25 opponents. Since her career began, the rest of Division I has three such games, period.
- · 59 career double-doubles, and is fifth on the all-time Big Ten double-doubles list. She leads all active Big Ten Players.
- Clark has 60 career games with +25 points, +5 assists, and +5 rebounds which is the most in NCAA WBB history.
- In Clark's 100th game against South Carolina, she netted the most points by a Division I men's or women's basketball player in that time span. Since the 1999-2000 season, only four players have scored 2,500 points. (Elena Delle Donne, Keydren Clark, Steph Curry)
- · Clark had 191 points and 60 assists in the 2023 NCAA Tournament.
- Clark broke the NCAA Tournament title record for most made 3-point field goals. (8)
- She became the first player in Division I women's basketball history to record more than 1,000 points and 300 assists in the same season. Clark has 161 points and 52 assists in this NCAA Tournament. Since 2000, it's one of six instances of a player having 150 points and 50 assists in ANY 5-game span. All six of those belong to Clark.
- Eclipsed 2,000 career points in her 75th career game, which ties her for the fastest NCAA Division I women's basketball player to do so. (Elena Delle Donne). She is the fourth Hawkeye women's basketball player to score 2,000 points and is the seventh Iowa men's or women's basketball player to score 2,000 points. She eclipsed 2,500 career points at the University of Iowa, only the second player in school history to do so.
- Has a streak of scoring in double figures an astounding 117 games, which is a NCAA Division I best.
- Clark also broke the Big Ten single season record for most points (1,055).
- Clark is the second player in Big Ten women's basketball history to have registered more than 2,000 points, 550 assists, 520 rebounds, 110 steals, and 40 blocks in a career.
- Clark recorded her 15th career triple-double against Purdue and joins Sabrina Ionescu as the only players in Division I women's basketball history to record a triple-double in four different seasons.
- Clark is the first player in NCAA Tournament history to record a 40-point triple-double.
- Clark's 41-point performance against Louisville on March 26 ties for the third most in NCAA Tournament Regional Final history. Clark has registered back-to-back 40-point performances. Clark is the second player to score 40 points or more in an NCAA Women's Final Four game. (National or Semis)
- Clark is the only player since 2000 with 30 points per game, 10 assists per game, and 50% field goal percentage over a five-game span.
- Clark has netted a 3-point basket in 84 straight games.
- Set a Big Ten Tournament career record with 86 career assists in her 11 tournament games to date (2021-23).
- Set a Big Ten Tournament championship game record with 17 assists and tied the record with five made three-pointers. The 17 assists were also the second-most in a Big Ten Tournament game.
- · Clark's triple-double against Ohio State in the Big Ten Tournament is the third in Big Ten Tournament history and first in the championship game.





@IOWAWBB BIOS

29 NCAA Tournaments | 15 Big Ten Titles | 9 Sweet Sixteens | 5 Elite Eights | 2 Final Fours

#23 Jada Gyamfi



Forward | 6-1 | Sophomore Johnston, Iowa. | Johnston

In High School

- 2022 Class 5A Iowa State Champion during senior season and was runner-up during junior season at Johnston High School
- Played for All Iowa Attack (2017-2021) under Dickson Jensen, Randy Mauro and Allen Jones, winning three Nike National Championships, two Boo Williams Championships and recorded an undefeated season in 2020

In 2022-23

- Ranked No. 68 by World Exposure Report of top newcomers to watch
- Made first collegiate debut against Darmouth (Dec. 21)

2023-24 Game-by-Game

#23 GYAMFI, Jada

				Tot	al	3-Point	ers	Free th	irows	- 1	Rebo	und	5							
Opponent	Date	GS	MIN	FG-FGA	PCT	3FG-3FGA	PCT	FT-FTA	PCT	OFF	DEF	тот	AVG	PF	Α	то	BLK	STL	PTS	AVG
FDU	11/06/2023		07:44	1-2	.500	0-1	.000	0-0	.000	0	0	0	0.0	0	1	0	0	0	2	2.0
at UNI	11/12/2023		03:46	0-0	.000	0-0	.000	0-0	.000	0	1	1	0.5	0	0	0	0	1	0	1.0
Drake	11/19/2023		02:32	1-1	1.000	0-0	.000	0-0	.000	0	0	0	0.3	0	0	0	0	0	2	1.3
vs Purdue Fort Wayne	11/24/2023		06:12	2-3	.667	1-1	1.000	0-0	.000	1	1	2	0.8	0	1	1	1	0	5	2.3
vs FGCU	11/25/2023		07:03	0-3	.000	0-1	.000	0-0	.000	1	1	2	1.0	3	0	1	0	0	0	1.8
Bowling Green	12/02/2023		05:33	3-3	1.000	1-1	1.000	0-0	.000	0	0	0	0.8	0	1	0	0	0	7	2.7
at Wisconsin	12/10/2023		02:26	0-0	.000	0-0	.000	0-0	.000	0	0	0	0.7	0	0	2	0	0	0	2.3
vs Cleveland St.	12/16/2023		05:27	1-1	1.000	0-0	.000	0-0	.000	1	1	2	0.9	1	0	0	0	0	2	2.3
Loyola Chicago	12/21/2023		04:50	2-3	.667	0-0	.000	0-0	.000	0	1	1	0.9	1	0	1	0	0	4	2.4
Minnesota	12/30/2023		04:19	0-1	.000	0-1	.000	0-0	.000	0	0	0	0.8	0	0	1	0	0	0	2.2
at Rutgers	01/05/2024		04:46	0-3	.000	0-1	.000	0-0	.000	0	0	0	0.7	2	0	0	0	0	0	2.0
at Purdue	01/10/2024		02:25	0-2	.000	0-1	.000	0-0	.000	0	1	1	0.8	0	0	0	0	0	0	1.8
Wisconsin	01/16/2024		02:58	0-0	.000	0-0	.000	0-0	.000	0	0	0	0.7	0	0	0	0	1	0	1.7
at Northwestern	01/31/2024		04:25	1-2	.500	1-1	1.000	0-0	.000	0	0	0	0.6	0	0	0	0	0	3	1.8
Totals		0	64:26	11-24	.458	3-8	.375	0-0	.000	3	6	9	0.6	7	3	6	1	2	25	1.8

Player Averages

Games Played	Minutes/ game	Points/ game	FG Pct	3FG Pct	FT Pct	Rebounds/ game	Assists/ game	Turnovers/ game	Assist/Turnover ratio	Steals/ game	Blocks/ game
14	4.6	1.8	45.8	37.5	0.0	0.6	0.2	0.4	0.5	0.1	0.1

Single dame riighs		
Statistic	Value	
Points	7	vs Bowling Green 12/02/23
Rebounds	4	vs Dartmouth 12/21/22
Assists	1	7 times
Steals	1	vs Penn St. 01/14/23, at UNI 11/12/23, vs Wisconsin 01/16/24
Blocks	1	vs Purdue Fort Wayne 11/24/23
FG Made	3	vs Bowling Green 12/02/23
FG Attempts	3	5 times
3FG Made	1	4 times
3FG Attempts	2	vs Penn St. 01/14/23
FT Made	1	vs Rutgers 02/12/23
FT Attempts	2	vs Rutgers 02/12/23

				Field G	ioals	3-Poir	nt	F-Thr	ows	ı	Rebo	unds							Sco	ring
SEASON	TEAM	GP-GS	MIN/AVG	FG-FGA	FG%	3FG-3FGA	3FG%	FT-FTA	FT%	OFF	DEF	TOT A	VG	PF-FO	Α	то	BLK	STL	PTS	AVG
2022-23	Iowa	8-0	27/3.3	2-7	.286	1-4	.250	1-2	.500	2	6	8	1.0	1-0	4	3	0	1	6	0.8
2023-24	Iowa	14-0	64/4.6	11-24	.458	3-8	.375	0-0	.000	3	6	9 (0.6	7-0	3	6	1	2	25	1.8
TOTA	\L	22-0	91/4.1	13-31	.419	4-12	.333	1-2	.500	5	12	17 (8.0	8-0	7	9	1	3	31	1.4





@IOWAWBB BIOS

29 NCAA Tournaments | 15 Big Ten Titles | 9 Sweet Sixteens | 5 Elite Eights | 2 Final Fours

#24 Gabbie Marshall



Guard | 5-10 | Fifth Cincinnati, Ohio | Mt Notre Dame In 2022-23

- Started all 38 games for the Hawkeyes
- Tabbed College Sports Communicators Academic All-District honorees
- Named Big Ten All-Tournament Team
- Had season-high 21 points against No. 5 Maryland (March 4)
- Ranks eighth all-time for career 3-pointers made with
- Tied her career-high of seven 3-pointers in a single game
- Her 13 three-pointers were third-most in one Big Ten Tournament
- Tied a season-high with four steals against Louisville March 26)
- In postseason play, she was 25-50 from 3-point range.

In 2023-24

- Became the first Iowa women's basketball player to record 200 3-pointers and 200 steals in a career.
- Recorded a season-high 17 points and five 3-pointe made against UNI (11/13).
 Pagint torad a season-high 3-point field goal percentage.
- Registered a season-high 3-point field goal percentage. (57%) against Rutgers (1/5)
- Shot 50%+ in four straight games from deep (1/5 1/16).

2023-24 Game-by-Game

#24 MARSHALL, Gabbie

				Tota	al	3-Point	ers	Free th	irows	F	Rebo	unds	5							
Opponent	Date	GS	MIN	FG-FGA	PCT	3FG-3FGA	PCT	FT-FTA	PCT	OFF	DEF	тот	AVG	PF	Α	то	BLK	STL	PTS	AVG
FDU	11/06/2023	*	21:29	0-3	.000	0-3	.000	0-0	.000	0	0	0	0.0	0	2	1	0	2	0	0.0
vs Virginia Tech	11/09/2023	*	37:45	0-6	.000	0-6	.000	0-0	.000	0	1	1	0.5	1	1	2	0	2	0	0.0
at UNI	11/12/2023	*	24:33	6-12	.500	5-10	.500	0-0	.000	1	1	2	1.0	3	1	1	0	1	17	5.7
Kansas St.	11/16/2023	*	24:04	1-4	.250	0-1	.000	0-0	.000	1	2	3	1.5	2	3	1	0	1	2	4.8
Drake	11/19/2023	*	22:56	0-3	.000	0-3	.000	0-0	.000	0	1	1	1.4	0	2	0	0	1	0	3.8
vs Purdue Fort Wayne	11/24/2023	*	26:39	2-5	.400	2-4	.500	0-0	.000	0	0	0	1.2	1	3	2	0	2	6	4.2
vs FGCU	11/25/2023	*	23:03	4-5	.800	4-5	.800	0-0	.000	0	1	1	1.1	0	1	1	0	1	12	5.3
vs Kansas St.	11/26/2023	*	31:37	1-7	.143	1-6	.167	0-0	.000	0	0	0	1.0	0	1	1	0	0	3	5.0
Bowling Green	12/02/2023	*	23:20	2-4	.500	2-3	.667	0-0	.000	0	2	2	1.1	2	1	0	0	0	6	5.1
at Iowa St.	12/06/2023	*	28:12	0-5	.000	0-5	.000	0-0	.000	0	2	2	1.2	1	2	0	0	0	0	4.6
at Wisconsin	12/10/2023	*	24:53	1-4	.250	1-3	.333	0-0	.000	0	2	2	1.3	1	0	1	0	4	3	4.5
vs Cleveland St.	12/16/2023	*	21:31	2-8	.250	0-6	.000	1-2	.500	0	0	0	1.2	0	1	0	0	2	5	4.5
Minnesota	12/30/2023	*	29:54	0-2	.000	0-2	.000	0-0	.000	0	1	1	1.2	1	4	1	0	1	0	4.2
Michigan St.	01/02/2024	*	35:31	1-6	.167	1-6	.167	0-0	.000	0	2	2	1.2	1	1	0	0	1	3	4.1
at Rutgers	01/05/2024	*	25:41	4-7	.571	4-7	.571	0-0	.000	0	0	0	1.1	0	0	1	0	1	12	4.6
at Purdue	01/10/2024	*	25:14	4-9	.444	4-8	.500	0-0	.000	0	0	0	1.1	3	1	1	0	0	12	5.1
Indiana	01/13/2024	*	30:27	4-7	.571	4-7	.571	0-0	.000	0	0	0	1.0	0	1	0	0	2	12	5.5
Wisconsin	01/16/2024	*	24:32	1-3	.333	1-2	.500	0-0	.000	0	0	0	0.9	1	3	0	0	2	3	5.3
at Ohio St.	01/21/2024	*	40:36	1-3	.333	0-2	.000	1-1	1.000	0	2	2	1.0	3	2	0	0	0	3	5.2
Nebraska	01/27/2024	*	28:33	2-6	.333	0-4	.000	0-0	.000	0	0	0	1.0	1	1	0	0	2	4	5.2
at Northwestern	01/31/2024	*	22:41	4-5	.800	4-5	.800	0-0	.000	0	0	0	0.9	1	2	0	0	0	12	5.5
at Maryland	02/03/2024	*	31:11	1-5	.200	1-5	.200	0-0	.000	1	2	3	1.0	2	3	0	0	0	3	5.4
Penn St.	02/08/2024	*	35:00	2-5	.400	1-4	.250	0-0	.000	0	0	0	1.0	2	1	0	1	0	5	5.3
at Nebraska	02/11/2024	*	33:30	1-6	.167	0-5	.000	0-0	.000	0	1	1	1.0	1	1	0	0	1	2	5.2
Michigan	02/15/2024	*	26:20	2-5	.400	2-5	.400	0-0	.000	0	1	1	1.0	1	1	1	0	0	6	5.2
at Indiana	02/22/2024	*	33:44	1-2	.500	1-2	.500	0-0	.000	0	1	1	1.0	3	1	1	0	0	3	5.2
Totals		26	732:58	47-137	.343	38-119	.319	2-3	.667	3	22	25	1.0	31	40	15	1	26	134	5.2

Player Averages

Games Played	Minutes/ game	Points/ game	FG Pct	3FG Pct	FT Pct	Rebounds/ game	Assists/ game	Turnovers/ game	Assist/Turnover ratio	Steals/ game	Blocks/ game
26	28.2	5.2	34.3	31.9	66.7	1.0	1.5	0.6	2.7	1.0	0.0

Statistic	Value	
Points	27	vs Rutgers 03/11/21
Rebounds	7	vs Rutgers 03/11/21
Assists	6	vs Illinois 12/31/19, vs Rutgers 12/31/20
Steals	6	vs Western III. 12/22/20
Blocks	1	11 times
FG Made	10	vs Rutgers 03/11/21
FG Attempts	15	vs Rutgers 03/11/21
3FG Made	7	vs Rutgers 03/11/21, vs Maryland 03/04/23
3FG Attempts	13	vs Maryland 03/04/23
FT Made	5	at Purdue 01/13/22
FT Attempts	6	at Purdue 01/13/22

				Field G	oals	3-Poir	nt	F-Thre	ows		Rebo	unds							Scor	ring
SEASON 7	ГЕАМ	GP-GS	MIN/AVG	FG-FGA	FG%	3FG-3FGA	3FG%	FT-FTA	FT%	OFF	DEF	TOT	AVG	PF-FO	Α	то	BLK	STL	PTS	AVG
2019-20	Iowa	30-1	492/16.4	49-125	.392	34-91	.374	17-24	.708	5	19	24	0.8	28-0	37	19	1	22	149	5.0
2020-21	Iowa	30-30	901/30.0	96-212	.453	57-121	.471	24-28	.857	14	48	62	2.1	47-1	58	34	3	57	273	9.1
2021-22	Iowa	30-30	951/31.7	67-163	.411	44-112	.393	25-33	.758	10	43	53	1.8	42-0	63	32	4	50	203	6.8
2022-23	Iowa	38-38	1116/29.4	83-211	.393	58-153	.379	12-19	.632	8	54	62	1.6	45-0	59	30	2	62	236	6.2
2023-24	Iowa	26-26	733/28.2	47-137	.343	38-119	.319	2-3	.667	3	22	25	1.0	31-0	40	15	1	26	134	5.2
TOTA	L	154-125	4193/27.2	342-848	.403	231-596	.388	80-107	.748	40	186	226	1.5	193-1	257	130	11	217	995	6.5





@IOWAWBB BIOS

29 NCAA Tournaments | 15 Big Ten Titles | 9 Sweet Sixteens | 5 Elite Eights | 2 Final Fours

#34 AJ Ediger



Forward | 6-2 | Junior Hudsonville, Mich. | Hamilton

In 2021-22

- · Played in 14 games
- Made collegiate debut against New Hampshire (Nov. 9), knocking down two free throws
- Made first NCAA Tournament appearance against Illinois State (March 18)
- Scored a season-high six points at Penn State (Jan. 25) and recorded three rebounds against three opponents

In 2022-23

 Scored a season-high 10 points against Dartmouth and recorded four rebounds (Dec. 21)

In 2023-24

 Notched a career-best seven points against a Big Ten team against Wisconsin (1/16).

2023-24 Game-by-Game

#34 EDIGER, AJ

				Tot	al	3-Pointe	ers	Free th	nrows	1	Rebo	unds	5						
Opponent	Date	GS	MIN	FG-FGA	PCT	3FG-3FGA	PCT	FT-FTA	PCT	OFF	DEF	тот	AVG	PF	Α	TO E	BLK S	L P	TS AVG
vs Purdue Fort Wayne	11/24/2023		04:43	0-0	.000	0-0	.000	0-0	.000	0	0	0	0.0	2	0	2	1	1	0.0
vs FGCU	11/25/2023		08:55	0-1	.000	0-0	.000	0-0	.000	1	3	4	2.0	3	0	1	0	0	0.0
vs Kansas St.	11/26/2023		01:36	0-0	.000	0-0	.000	0-0	.000	0	0	0	1.3	0	0	1	0	0	0.0
Bowling Green	12/02/2023		02:13	2-3	.667	0-0	.000	0-0	.000	1	0	1	1.3	0	0	0	0	0	4 1.0
at Wisconsin	12/10/2023		02:20	0-1	.000	0-0	.000	0-0	.000	0	0	0	1.0	0	0	0	0	0	0 0.8
vs Cleveland St.	12/16/2023		02:34	0-0	.000	0-0	.000	0-0	.000	0	0	0	0.8	0	0	0	0	0	0 0.7
Loyola Chicago	12/21/2023		02:46	1-2	.500	0-0	.000	0-0	.000	2	1	3	1.1	0	0	1	0	0	2 0.9
Minnesota	12/30/2023		04:19	0-0	.000	0-0	.000	0-0	.000	0	1	1	1.1	0	0	0	0	1	0 0.8
at Rutgers	01/05/2024		02:39	0-0	.000	0-0	.000	0-0	.000	1	1	2	1.2	0	0	0	0	0	0 0.7
Indiana	01/13/2024		01:19	0-0	.000	0-0	.000	0-0	.000	0	1	1	1.2	0	0	0	0	0	0 0.6
Wisconsin	01/16/2024		11:57	2-4	.500	0-0	.000	3-5	.600	4	0	4	1.5	1	1	0	0	0	7 1.2
at Ohio St.	01/21/2024		02:26	0-0	.000	0-0	.000	0-0	.000	0	3	3	1.6	0	0	1	0	0	0 1.1
Nebraska	01/27/2024		01:49	0-0	.000	0-0	.000	2-2	1.000	0	1	1	1.5	0	0	1	0	0	2 1.2
at Northwestern	01/31/2024		06:05	3-3	1.000	0-0	.000	2-3	.667	0	2	2	1.6	0	1	0	0	2	8 1.6
Penn St.	02/08/2024		03:39	1-2	.500	0-0	.000	0-0	.000	1	0	1	1.5	0	0	0	0	0	2 1.7
Michigan	02/15/2024		00:54	0-0	.000	0-0	.000	0-0	.000	0	0	0	1.4	1	0	0	0	0	0 1.6
Totals		0	60:14	9-16	.563	0-0	.000	7-10	.700	10	13	23	1.4	7	2	7	1	4 2	25 1.6

Player Averages

Games Played	Minutes/ game	Points/ game	FG Pct	3FG Pct	FT Pct	Rebounds/ game	Assists/ game	Turnovers/ game	Assist/Turnover ratio	Steals/ game	Blocks/ game
16	3.8	1.6	56.3	0.0	70.0	1.4	0.1	0.4	0.3	0.3	0.1

Statistic	Value	
Points	10	vs Dartmouth 12/21/22
Rebounds	4	4 times
Assists	2	at Nebraska 01/09/22
Steals	2	at Northwestern 01/31/24
Blocks	1	vs Purdue Fort Wayne 11/24/23
FG Made	5	vs Dartmouth 12/21/22
FG Attempts	7	vs Dartmouth 12/21/22
3FG Attempts	1	vs Samford 11/11/21, vs Illinois 01/23/22
FT Made	3	vs Wisconsin 01/16/24
FT Attempts	5	vs Wisconsin 01/16/24

				Field G	ioals	3-Poii	nt	F-Thr	ows	ı	Rebo	und	5						Sco	ring
SEASON	TEAM	GP-GS	MIN/AVG	FG-FGA	FG%	3FG-3FGA	3FG%	FT-FTA	FT%	OFF	DEF	тот	AVG	PF-FO	Α	то	BLK	STL	PTS	AVG
2021-22	Iowa	14-0	51/3.7	9-20	.450	0-2	.000	2-2	1.000	4	11	15	1.1	4-0	3	4	0	0	20	1.4
2022-23	Iowa	17-0	54/3.2	12-20	.600	0-0	.000	5-7	.714	9	9	18	1.1	5-0	4	0	0	1	29	1.7
2023-24	Iowa	16-0	60/3.8	9-16	.563	0-0	.000	7-10	.700	10	13	23	1.4	7-0	2	7	1	4	25	1.6
TOTA	AL .	47-0	166/3.5	30-56	.536	0-2	.000	14-19	.737	23	33	56	1.2	16-0	9	11	1	5	74	1.6





@IOWAWBB BIOS

29 NCAA Tournaments | 15 Big Ten Titles | 9 Sweet Sixteens | 5 Elite Eights | 2 Final Fours

#40 Sharon Goodman



Center | 6-3 | RS-Junior Lime Springs, Iowa | Crestwood

In 2022-23

- Made debut against Southern U after being out 2021-22 season due to injury.
- Was awarded the 2023 Elite 90, which honors the player with the highest GPA at the Final Four (4.0).
- Set a new season-high with four points at Wisconsin (Dec. 4)

In 2023-24

- · Made first career start against FDU (11/06).
- Netted a career-high 19 points against FDU (11/06).
- Shot 60%+ from the floor in 16 games this year.
- Recorded her first career double-double agianst Bowling Green (12/02).

2023-24 Game-by-Game

#40 GOODMAN, Sharon

				Tot	al	3-Point	ers	Free ti	irows		Rebo	unds	5							
Opponent	Date	GS	MIN	FG-FGA	PCT	3FG-3FGA	PCT	FT-FTA	PCT	OFF	DEF	тот	AVG	PF	Α	то	BLK	STL	PTS	AVG
FDU	11/06/2023	*	16:03	7-8	.875	0-0	.000	5-5	1.000	1	3	4	4.0	1	0	0	1	0	19	19.0
vs Virginia Tech	11/09/2023		22:34	2-4	.500	0-0	.000	0-0	.000	2	1	3	3.5	3	0	2	0	0	4	11.5
at UNI	11/12/2023		13:50	3-4	.750	0-0	.000	0-0	.000	1	3	4	3.7	3	1	2	1	0	6	9.7
Kansas St.	11/16/2023		18:22	2-3	.667	0-0	.000	2-4	.500	4	4	8	4.8	0	0	1	0	1	6	8.8
Drake	11/19/2023		15:18	7-11	.636	0-0	.000	1-1	1.000	2	1	3	4.4	5	0	2	1	1	15	10.0
vs Purdue Fort Wayne	11/24/2023		10:50	6-7	.857	0-0	.000	4-7	.571	2	1	3	4.2	1	1	0	0	1	16	11.0
vs FGCU	11/25/2023	*	17:44	3-3	1.000	0-0	.000	2-2	1.000	1	4	5	4.3	2	1	1	1	0	8	10.6
vs Kansas St.	11/26/2023	*	17:50	4-6	.667	0-0	.000	0-0	.000	1	5	6	4.5	5	0	1	1	0	8	10.3
Bowling Green	12/02/2023	*	25:56	5-8	.625	0-0	.000	2-2	1.000	2	9	11	5.2	1	2	4	1	0	12	10.4
at Iowa St.	12/06/2023	*	19:37	1-3	.333	0-0	.000	0-0	.000	1	5	6	5.3	2	0	1	4	1	2	9.6
at Wisconsin	12/10/2023	*	07:08	2-3	.667	0-0	.000	0-0	.000	2	1	3	5.1	2	0	2	1	1	4	9.1
vs Cleveland St.	12/16/2023	*	16:41	3-4	.750	0-0	.000	2-2	1.000	3	7	10	5.5	3	0	2	1	1	8	9.0
Loyola Chicago	12/21/2023		07:29	1-2	.500	0-0	.000	0-0	.000	0	2	2	5.2	0	0	0	0	0	2	8.5
Minnesota	12/30/2023		08:08	1-1	1.000	0-0	.000	0-2	.000	0	4	4	5.1	1	0	0	0	0	2	8.0
Michigan St.	01/02/2024		05:24	0-1	.000	0-0	.000	0-0	.000	0	0	0	4.8	0	0	0	1	0	0	7.5
at Rutgers	01/05/2024		10:44	4-7	.571	0-0	.000	0-0	.000	1	3	4	4.8	1	0	1	2	0	8	7.5
at Purdue	01/10/2024		14:03	2-2	1.000	0-0	.000	2-2	1.000	0	3	3	4.6	2	1	2	1	0	6	7.4
Indiana	01/13/2024		10:47	2-3	.667	0-0	.000	0-0	.000	2	2	4	4.6	3	0	1	0	0	4	7.2
Wisconsin	01/16/2024	*	10:06	1-1	1.000	0-0	.000	0-0	.000	0	2	2	4.5	2	0	1	1	1	2	6.9
at Ohio St.	01/21/2024		01:31	0-0	.000	0-0	.000	0-0	.000	0	0	0	4.3	2	1	1	0	0	0	6.6
Nebraska	01/27/2024		06:42	1-1	1.000	0-0	.000	0-0	.000	0	1	1	4.1	0	1	0	0	1	2	6.4
at Northwestern	01/31/2024		03:07	0-1	.000	0-0	.000	0-0	.000	0	0	0	3.9	0	1	0	0	0	0	6.1
Penn St.	02/08/2024		00:09	0-0	.000	0-0	.000	0-0	.000	0	0	0	3.7	0	0	0	0	0	0	5.8
at Indiana	02/22/2024		01:15	0-0	.000	0-0	.000	0-0	.000	0	0	0	3.6	0	0	0	0	0	0	5.6
Totals		8	281:18	57-83	.687	0-0	.000	20-27	.741	25	61	86	3.6	39	9	24	17	8	134	5.6

Player Averages

	Games Played	Minutes/ game	Points/ game	FG Pct	3FG Pct	FT Pct	Rebounds/ game	Assists/ game	Turnovers/ game	Assist/Turnover ratio	Steals/ game	Blocks/ game
ĺ	24	11.7	5.6	68.7	0.0	74.1	3.6	0.4	1.0	0.4	0.3	0.7

Single Game ingns		
Statistic	Value	
Points	19	vs FDU 11/06/23
Rebounds	11	vs Bowling Green 12/02/23
Assists	2	vs Bowling Green 12/02/23
Steals	1	15 times
Blocks	4	at Iowa St. 12/06/23
FG Made	7	vs FDU 11/06/23, vs Drake 11/19/23
FG Attempts	11	vs Drake 11/19/23
FT Made	5	vs Purdue 01/18/21, vs FDU 11/06/23
FT Attempts	7	vs Purdue Fort Wayne 11/24/23

			Field G	oals	3-Point		F-Throws		Rebounds									Scoring		
SEASON TEAM	GP-GS	MIN/AVG	FG-FGA	FG%	3FG-3FGA	3FG%	FT-FTA	FT%	OFF	DEF	TOT	AVG	PF-FO	Α	TO	BLK	STL	PTS	AVG	
2020-21 lowa	30-0	260/8.7	44-80	.550	0-0	.000	24-29	.828	21	42	63	2.1	47-0	3	15	16	5	112	3.7	
2022-23 lowa	13-0	43/3.3	10-21	.476	0-0	.000	2-2	1.000	1	7	8	0.6	3-0	2	4	2	2	22	1.7	
2023-24 Iowa	24-8	281/11.7	57-83	.687	0-0	.000	20-27	.741	25	61	86	3.6	39-2	9	24	17	8	134	5.6	
TOTAL	67-8	584/8.7	111-184	.603	0-0	.000	46-58	.793	47	110	157	2.3	89-2	14	43	35	15	268	4.0	





@IOWAWBB BIOS

29 NCAA Tournaments | 15 Big Ten Titles | 9 Sweet Sixteens | 5 Elite Eights | 2 Final Fours

#44 Addi O'Grady



Center | 6-4 | Junior Aurora, Colo. | Grandview

In 2021-22

- Earned Big Ten Freshman of the Week honors on Jan. 3

 her first Big Ten Weekly honor
- Recorded first career double-double against Evansville (Jan. 2) with 14 points and 12 rebounds
- Scored season-high points (16) against Wisconsin (Feb. 3), shooting 7-for-9 from the field
- Recorded career-high four blocks vs. Nebraska (March 5)
- Made first NCAATournament appearance against Illinois State (March 18) with seven points, two rebounds and a steal
- · Named to Iowa's Dean's List

In 2022-23

 Had a season high six points and grabbed five rebounds against SE Louisiana (March 17)

2023-24 Game-by-Game

#44 O'GRADY, Addison

				Tot	al			Free th												
Opponent	Date	GS	MIN	FG-FGA	PCT	3FG-3FGA	PCT	FT-FTA	PCT	OFF	DEF	TOT	AVG	PF	Α	то	BLK	STL	PTS	AVG
FDU	11/06/2023		20:25	4-9	.444	0-0	.000	1-3	.333	2	2	4	4.0	2	3	0	0	1	9	9.0
at UNI	11/12/2023		17:20	2-2	1.000	0-0	.000	3-4	.750	1	1	2	3.0	2	1	2	1	0	7	8.0
Kansas St.	11/16/2023		12:08	1-3	.333	0-0	.000	0-0	.000	1	3	4	3.3	2	0	0	1	1	2	6.0
Drake	11/19/2023		10:17	1-4	.250	0-0	.000	2-2	1.000	0	3	3	3.3	1	3	1	0	0	4	5.5
vs Purdue Fort Wayne	11/24/2023		08:19	2-2	1.000	0-0	.000	0-0	.000	0	2	2	3.0	1	0	1	2	0	4	5.2
vs FGCU	11/25/2023		13:21	2-3	.667	0-0	.000	0-0	.000	1	3	4	3.2	4	1	1	0	0	4	5.0
vs Kansas St.	11/26/2023		14:16	2-5	.400	0-0	.000	2-2	1.000	0	2	2	3.0	3	0	0	0	0	6	5.1
Bowling Green	12/02/2023		11:51	4-5	.800	0-0	.000	2-4	.500	2	1	3	3.0	1	1	0	0	0	10	5.8
at Iowa St.	12/06/2023		03:01	0-0	.000	0-0	.000	0-0	.000	0	1	1	2.8	0	0	0	0	0	0	5.1
at Wisconsin	12/10/2023		04:17	1-2	.500	0-0	.000	0-0	.000	0	0	0	2.5	1	1	1	0	0	2	4.8
vs Cleveland St.	12/16/2023		03:46	1-1	1.000	0-0	.000	0-0	.000	0	0	0	2.3	0	0	0	0	0	2	4.5
Loyola Chicago	12/21/2023		04:01	1-2	.500	0-0	.000	0-0	.000	0	1	1	2.2	0	0	1	0	0	2	4.3
Minnesota	12/30/2023		04:38	2-4	.500	0-0	.000	0-0	.000	1	1	2	2.2	2	0	0	0	0	4	4.3
Michigan St.	01/02/2024		03:21	0-0	.000	0-0	.000	0-0	.000	0	1	1	2.1	1	0	0	0	0	0	4.0
at Rutgers	01/05/2024		04:18	2-2	1.000	0-0	.000	1-3	.333	0	1	1	2.0	1	0	1	0	0	5	4.1
at Purdue	01/10/2024		02:25	2-2	1.000	0-0	.000	1-2	.500	0	0	0	1.9	0	0	0	0	0	5	4.1
Indiana	01/13/2024		04:37	0-2	.000	0-0	.000	0-0	.000	0	0	0	1.8	1	0	1	1	0	0	3.9
Wisconsin	01/16/2024		14:13	3-7	.429	0-0	.000	0-0	.000	2	1	3	1.8	3	1	1	2	0	6	4.0
at Ohio St.	01/21/2024		18:03	3-5	.600	0-0	.000	1-1	1.000	0	4	4	1.9	1	1	0	2	0	7	4.2
Nebraska	01/27/2024		07:50	1-3	.333	0-0	.000	1-2	.500	0	0	0	1.9	2	0	0	1	0	3	4.1
at Northwestern	01/31/2024		07:17	2-3	.667	0-0	.000	0-1	.000	0	2	2	1.9	5	0	1	0	0	4	4.1
at Maryland	02/03/2024		14:21	3-6	.500	0-0	.000	0-0	.000	2	5	7	2.1	1	0	0	0	0	6	4.2
Penn St.	02/08/2024		04:27	2-4	.500	0-0	.000	0-1	.000	0	0	0	2.0	0	0	0	0	0	4	4.2
at Nebraska	02/11/2024		05:48	2-4	.500	0-0	.000	0-0	.000	1	1	2	2.0	0	0	1	1	0	4	4.2
Michigan	02/15/2024		11:58	2-3	.667	0-0	.000	1-3	.333	1	1	2	2.0	3	1	1	1	1	5	4.2
at Indiana	02/22/2024		09:26	3-5	.600	0-0	.000	0-0	.000	0	1	1	2.0	3	1	1	0	0	6	4.3
Totals		0	235:43	48-88	.545	0-0	.000	15-28	.536	14	37	51	2.0	40	14	14	12	3	111	4.3

Player Averages

Games Played	Minutes/ game	Points/ game	FG Pct	3FG Pct	FT Pct	Rebounds/ game	Assists/ game	Turnovers/ game	Assist/Turnover ratio	Steals/ game	Blocks/ game
26	9.1	4.3	54.5	0.0	53.6	2.0	0.5	0.5	1.0	0.1	0.5

Siligle Gaille Highs		
Statistic	Value	
Points	16	at Wisconsin 02/03/22
Rebounds	12	vs Evansville 01/02/22
Assists	3	vs FDU 11/06/23, vs Drake 11/19/23
Steals	2	vs Maryland 02/14/22, vs Michigan St. 12/05/21
Blocks	4	vs Nebraska 03/05/22
FG Made	7	at Wisconsin 02/03/22, vs Evansville 01/02/22
FG Attempts	10	vs Evansville 01/02/22
3FG Made	1	vs Southern U. 11/07/22
3FG Attempts	3	vs Southern U. 11/17/21
FT Made	3	at UNI 11/12/23
FT Attempts	4	vs LSU 04/02/23, at UNI 11/12/23, vs Bowling Green 12/02/23

				Field G	nals	3-Poi	nt	F-Thr	Rebounds									Sco	rina	
																		:		
SEASON	TEAM	GP-GS	MIN/AVG	FG-FGA	FG%	3FG-3FGA	3FG%	FT-FTA	FT%	OFF	DEF	тот	AVG	PF-FO	Α	то	BLK	STL	PTS	AVG
2021-22	lowa	32-0	319/10.0	58-109	.532	0-4	.000	15-19	.789	32	48	80	2.5	35-0	11	23	26	8	131	4.1
2022-23	Iowa	32-0	179/5.6	28-45	.622	1-1	1.000	8-16	.500	14	31	45	1.4	17-0	5	8	10	2	65	2.0
2023-24	Iowa	26-0	236/9.1	48-88	.545	0-0	.000	15-28	.536	14	37	51	2.0	40-1	14	14	12	3	111	4.3
TOT	AL	90-0	734/8.2	134-242	.554	1-5	.200	38-63	.603	60	116	176	2.0	92-1	30	45	48	13	307	3.4





@IOWAWBB BIOS

29 NCAA Tournaments | 15 Big Ten Titles | 9 Sweet Sixteens | 5 Elite Eights | 2 Final Fours

#45 Hannah Stuelke



Forward | 6-2 | Sophomore Cedar Rapids, Iowa. | Washington In 2022-23

- Led all freshmen in minutes this year
- · 2022-23 Big Ten Sixth Player of the Year
- Scored a career-high 17 points and grabbed 9 rebounds against Northwestern (Jan. 11).
- Registered her first career double-double with 11 points and a career-high 10 rebounds.
- · Had scored in double digits 11 times this year.
- Grabbed a career-high 13 rebounds against No. 2 Ohio State (Jan. 23)

In 2023-24

- Stuelke netted the second-most points in Carver-Hawkeye Arena history scoring 47 points against Penn State (2/8)
- Recorded a career-high with 47 points, on 17-of-20 shooting from the floor against Penn State (2/8). It was the third most points scored in a single game by an Iowa women's basketball player.
- Broke school record for freethrow attempts and CHA record for FG made against Penn State (2/8).
- Netted 10+ points in 15 games this season and 20+ points four times in her career.
- Made first career start against FDU. She finished with 22 points and nine rebounds.

2023-24 Game-by-Game

#45 STUELKE, Hannah

				Tota	I	3-Point	ers	Free t	hrows		Rebo	unds	,							
Opponent	Date	GS	MIN	FG-FGA	PCT	3FG-3FGA	PCT	FT-FTA	PCT	OFF	DEF	TOT	AVG	PF	Α	то	BLK S	STL	PTS	AVG
FDU	11/06/2023	*	18:34	9-10	.900	1-2	.500	3-3	1.000	4	5	9	9.0	0	2	2	0	2	22	22.0
vs Virginia Tech	11/09/2023	*	17:20	6-8	.750	0-0	.000	0-0	.000	1	3	4	6.5	5	0	2	0	1	12	17.0
at UNI	11/12/2023	*	11:55	6-9	.667	1-1	1.000	3-5	.600	3	4	7	6.7	3	1	2	1	0	16	16.7
Kansas St.	11/16/2023	*	33:28	4-6	.667	0-0	.000	1-1	1.000	3	8	11	7.8	1	1	4	0	0	9	14.8
Drake	11/19/2023	*	13:02	2-3	.667	0-0	.000	0-0	.000	1	0	1	6.4	2	1	1	0	1	4	12.6
vs Purdue Fort Wayne	11/24/2023	*	16:08	6-10	.600	0-0	.000	1-1	1.000	3	5	8	6.7	1	0	1	0	1	13	12.7
at Iowa St.	12/06/2023		13:25	1-4	.250	1-2	.500	2-2	1.000	4	2	6	6.6	3	0	1	0	0	5	11.6
at Wisconsin	12/10/2023		26:15	8-16	.500	0-0	.000	5-8	.625	1	2	3	6.1	0	3	0	0	2	21	12.8
vs Cleveland St.	12/16/2023		16:59	6-9	.667	0-0	.000	5-6	.833	6	7	13	6.9	1	1	0	0	2	17	13.2
Loyola Chicago	12/21/2023	*	25:44	9-15	.600	0-0	.000	2-6	.333	4	4	8	7.0	3	0	2	0	1	20	13.9
Minnesota	12/30/2023	*	22:55	9-10	.900	0-0	.000	1-3	.333	2	6	8	7.1	2	1	1	0	0	19	14.4
Michigan St.	01/02/2024	*	31:15	7-11	.636	0-0	.000	1-4	.250	5	3	8	7.2	1	1	0	0	3	15	14.4
at Rutgers	01/05/2024	*	22:19	5-8	.625	0-0	.000	0-1	.000	2	5	7	7.2	2	4	0	1	0	10	14.1
at Purdue	01/10/2024	*	23:32	5-9	.556	0-0	.000	0-1	.000	2	4	6	7.1	3	2	2	2	0	10	13.8
Indiana	01/13/2024	*	23:17	2-4	.500	0-1	.000	1-1	1.000	1	4	5	6.9	2	4	2	0	0	5	13.2
at Ohio St.	01/21/2024	*	21:30	4-12	.333	0-0	.000	2-5	.400	4	3	7	6.9	5	2	0	0	1	10	13.0
Nebraska	01/27/2024	*	23:39	2-4	.500	1-1	1.000	2-2	1.000	0	4	4	6.8	4	0	2	0	3	7	12.6
at Northwestern	01/31/2024	*	23:31	6-9	.667	0-0	.000	5-8	.625	2	7	9	6.9	1	2	0	0	0	17	12.9
at Maryland	02/03/2024	*	25:39	4-8	.500	0-0	.000	1-2	.500	6	2	8	6.9	3	2	1	0	1	9	12.7
Penn St.	02/08/2024	*	31:45	17-20	.850	0-0	.000	13-21	.619	5	4	9	7.1	3	1	1	1	1	47	14.4
at Nebraska	02/11/2024	*	34:12	7-11	.636	0-1	.000	1-4	.250	1	5	6	7.0	4	1	4	2	2	15	14.4
Michigan	02/15/2024	*	27:08	4-6	.667	0-0	.000	5-8	.625	3	2	5	6.9	5	2	1	0	1	13	14.4
at Indiana	02/22/2024	*	29:19	4-9	.444	0-0	.000	2-4	.500	1	5	6	6.9	2	1	2	1	2	10	14.2
Totals		20	532:51	133-211	.630	4-8	.500	56-96	.583	64	94	158	6.9	56	32	31	8	24	326	14.2

Player Averages

Games Played	Minutes/ game	Points/ game	FG Pct	3FG Pct	FT Pct	Rebounds/ game	Assists/ game	Turnovers/ game	Assist/Turnover ratio	Steals/ game	Blocks/ game
23	23.2	14.2	63.0	50.0	58.3	6.9	1.4	1.3	1.0	1.0	0.3

Siligle Gaille Highs		
Statistic	Value	
Points	47	vs Penn St. 02/08/24
Rebounds	13	at Ohio St. 01/23/23, vs Cleveland St. 12/16/23
Assists	4	at Rutgers 01/05/24, vs Indiana 01/13/24
Steals	3	vs Michigan St. 01/02/24, vs Nebraska 01/27/24
Blocks	2	vs Purdue 12/29/22, at Purdue 01/10/24, at Nebraska 02/11/24
FG Made	17	vs Penn St. 02/08/24
FG Attempts	20	vs Penn St. 02/08/24
3FG Made	1	5 times
3FG Attempts	2	vs Southern U. 11/07/22, vs FDU 11/06/23, at Iowa St. 12/06/23
FT Made	13	vs Penn St. 02/08/24
FT Attempts	21	vs Penn St. 02/08/24

			Field Go	oals	3-Poir	nt	F-Thre	Rebounds						Scoring					
SEASON TEAM	GP-GS	MIN/AVG	FG-FGA	FG%	3FG-3FGA	3FG%	FT-FTA	FT%	OFF	DEF	TOT	AVG	PF-FO	Α	то	BLK	STL	PTS	AVG
2022-23 Iowa	37-0	481/13.0	100-164	.610	1-6	.167	40-87	.460	49	95	144	3.9	60-0	21	41	5	18	241	6.5
2023-24 Iowa	23-20	533/23.2	133-211	.630	4-8	.500	56-96	.583	64	94	158	6.9	56-3	32	31	8	24	326	14.2
TOTAL	60-20	1014/16.9	233-375	.621	5-14	.357	96-183	.525	113	189	302	5.0	116-3	53	72	13	42	567	9.5

