

@IOWAWBB GAME NOTES

# 30 NCAA Tournaments | 16 Big Ten Titles | 9 Sweet Sixteens | 5 Elite Eights | 2 Final Fours

## 2023-24 SCHEDULE

10/15	DePaul (exh.)^	W, 94-72
	Clarke University (exh.)	W, 122-49
	Fairleigh Dickinson	W, 102-46
	vs. #8/5 Virginia Tech \$	W, 80-76
	at Northern Iowa	W, 94-53
•	#RV/RV Kansas State	L, 65-58
'	#RV/NR Drake	W, 113-90
•	vs. Purdue-Fort Wayne %	
•	vs. FGCU %	W, 100-62
	vs. #16/22 Kansas State 9	
	Bowling Green	W, 99-65
12/6	•	W, 67-58
	at Wisconsin	W, 87-65
12/16	vs. #NR/RV Cleveland Sta	te # W, 104-75
	Loyola-Chicago	w, 98-69
	#RV/NR Minnesota	w, 94-71
1/2	#RV/NR Michigan State	W, 76-73
1/5	at Rutgers	W, 103-69
1/10	at Purdue	W, 96-71
1/13	#14/13 Indiana	W, 84-57
1/16	Wisconsin	W, 96-50
1/21	at #18/15 Ohio State	L, 100-92 (OT)
1/27	Nebraska	W, 92-73
1/31	at Northwestern	W, 110-74
2/3	at Maryland	W, 93-85
2/8	Penn State	W, 111-93
2/11	at Nebraska	L, 82-79
2/15	Michigan	W, 106-89
2/22	at #14/16 Indiana	L, 86-69
2/25	Illinois	W, 101-85
2/28	at Minnesota	W, 108-60
3/3	#2/2 Ohio State	W, 93-83
3/8	vs. Penn State!	W, 95-62
3/9	vs. Michigan!	W, 95-68
3/10		W, 94-89 (OT)
3/23	Holy Cross &	2 p.m.

- ^ Crossover at Kinnick
- \$ Ally Tipoff
- % Clean Simple Eats Gulf Coast Showcase
- + Iowa Corn Cy-Hawk Series Game
- # Iowa MBB/WBB Doubleheader at Wells Fargo
- ! Big Ten Tournament at Target Center
- & NCAA Tournament

All times are in Central Time (CT) and are subject to change.

#### PRONUNCIATION GUIDE

Lisa Bluder
Sydney Affolter
AJ Ediger
Kylie Feuerbach
Jada Gyamfi
Hannah Stuelke
BLUE-dir
AH-fall-ter
Ed-i-ger
F-yeer-bawk
Jim-fee
Stul-key

# 1-Seed Iowa vs. 16-Seed Holy Cross



Record: 29-4, (15-3)
AP Poll: 2 Coaches Poll: 2
Head Coach: Lisa Bluder
Record at Iowa: 523-253 (24th Yr.)

March 23, 2024 | 2 p.m. (CT)

Carver-Hawkeye Arena -- Iowa City, Iowa

TV: ABC

Talent: Beth Mowins, Stephanie White, Holly Rowe

Live Stats/Audio: hawkeyesports.com

Radio: Hawkeye Radio Network
Talent: Rob Brooks, Tiff Reedy
Social Media: @lowaWBB



Record: 21-12, 11-7 AP Poll: NR Coaches Poll: NR Head Coach: Maureen Magarity Record at School: 71-40 (4th Yr.)

# PROGRAM QUICK HITS

- » Iowa broke the WBB all-time attendance record for a single game with 55,646 on hand for the Crossover at Kinnick exhibition against DePaul.
- » National Player of the Year candidate, Caitlin Clark, is the first Division-I player to record 3,700+ points, 1,000+ assists, and 900+ rebounds in a career.
- » Clark all-time point total coming into Sunday's game: 3,771.
- » Clark is the only player in major college women's basketball to lead her conference in scoring and assists in four consecutive seasons.
- » lowa has beaten all four of the teams it has lost to this season. (Indiana, K-State, Nebraska, and Ohio State.
- Since 2008, Bluder's teams own a 243-43 record inside of Carver-Hawkeye Arena. In that stretch, the Hawkeyes have posted three undefeated seasons at home.
- » Lisa Bluder earned her fifth Big Ten Tournament title (2001, 2019, 2022, 2023 and 2024), to tie Maryland head coach Brenda Frese.
- » lowa has now won four of the last six Big Ten Tournament titles (2019, 2022, 2023 and 2024).
- » Clark is the first Division I women's basketball player to eclipse 1,000-points in back-to-back seasons.
- » lowa is 15-2 in a tournament setting over the past two seasons.
- » Iowa WBB has helped sellout or break an attendance record in 33 of 35 games this regular season. The other two games in which lowa did not set a record was the first round and championship of the Gulf Coast Showcase in Estero, Fla.
- » Over the last two seasons, lowa has won 60 games which is the best two-year stretch in program history.
- » Bluder owns a 523-253 (.674) record and a 262-144 (.645) conference mark at Iowa. In her 39 seasons as a head coach, Bluder is 879-395 (.690).

### **PROBABLE STARTERS**

IOWA	IOWA HAWKEYES								
Pos.	No.	Name	Ht.	Yr.	Hometown	Career Stat Summary			
G	22	Caitlin Clark	6-0	Sr.	West Des Moines, Iowa	28.4 ppg, 8.2 apg, 7.1 rpg			
G	24	Gabbie Marshall	5-9	Sr.+	Cincinnati, Ohio	6.6 ppg, 39% 3FG, 131 GS			
G	3	Sydney Affolter	5-11	Jr.	Chicago, III.	4.4 ppg, 3.9 rpg, 48% FG			
G	20	Kate Martin	6-0	Sr. ++	Edwardsville, Ill.	7.7 ppg, 4.5 rpg, 3.0 apg			
F	45	Hannah Stuelke	6-2	So.	Cedar Rapids, Iowa	10.1 ppg, 63% FG, 5.2 rpg			
Head	Head Coach: Lisa Bluder (Northern Iowa, 1983); 24th Season at Iowa (523-253); 39th Season Overall (879-395)								



## INSIDE THE NUMBERS...

	IOWA	OPP
Scoring Average	92.8	71.9
Scoring Defense	71.9	92.8
Scoring Margin	+20.9	-20.9
FG%	.503	.401
FG% Defense	.401	.503
FT%	.782	.745
3-PT FG%	.382	.311
3-PT FG% Defense	.311	.382
Rebound Margin	+7.5	-7.5
Assists Per Game	21.9	14.2
Turnovers Per Game	13.7	14.7
Turnover Margin	+1.0	-1.0
Steals Per Game	7.5	7.1
Blocks Per Game	3.3	2.8

# IOWA STRATEGIC COMMUNICATIONS

WBB Contact: Bailey Turner

Cell: 515-230-7451

Email: bailey-turner@uiowa.edu

Secondary WBB Contact: Sydney Weber

Cell: 563-513-6115

Scored 30 or More Points

Email: sydney-j-weber@uiowa.edu

### HOW MANY TIMES A Hawk<u>eye Player...</u>

Caitlin Clark 19 Hannah Stuelke 1
Scored 20 or More Points         33           Caitlin Clark         3           Hannah Stuelke         7           Kate Martin         3
Grabbed 12 or More Rebounds Sydney Affolter 2 kate Martin 2 Caitlin Clark 1
Crahhad 9 or Mara Dahaunda
Grabbed 8 or More Rebounds         13           Caitlin Clark         13           Hannah Stuelke         13           Kate Martin         10           Sydney Affolter         9           Sharon Goodman         3
Dished Out 7 or More Assists Caitlin Clark 23 Molly Davis 1 Sydney Affolter 1
Recorded 4 or More Steals Caitlin Clark 3 Sydney Affolter 1 Gabbie Marshall 1 Kylie Feuerbach 1
Display 2 or Mars Shots
Blocked 2 or More Shots
Posted a Double-Double         21           Caitlin Clark         21           Kate Martin         4           Sydney Affolter         2           Sharon Goodman         1           Hannah Stuelke         1
Registered a Triple-Double Caitlin Clark6

MARGIN OF VICTORY/DEFEAT													
Points		1	2	3	4	5	6	7	8	9	10-14	15-19	20+
Wins		-	-	1	1	1	-	1	1	1	1	4	18
Losses		-	-	1	-	-	-	1	1	-	-	1	-

#### THIS WEEK

The 1-Seed Hawkeyes will face 16-Seed Holy Cross in the Round of 64 in the NCAA Tournament on Saturday. Tip-off is set for 2 p.m. (CT) inside a sold-out Carver-Hawkeye Arena.

#### WATCH/FOLLOW ALONG

Saturday's contest will air nationally on ABC and the Hawkeye Radio Network.

#### **AUDIO COVERAGE**

- » Rob Brooks and Tiff Reedy will call the action on the Hawkeye Radio Network.
- » Brooks is in his eighth year as the play-by-play announcer for the Iowa women's basketball team. He has been Iowa football's sideline reporter since 2004. Brooks has called seven different Iowa sports on radio or television.
- » The Hawkeye Radio Network had over 30,000 listeners on YouTube in Iowa's win over Kansas State in the GC Showcase Championship, which is a station record.
- » Reedy is in her first full season providing color for radio with Iowa WBB.
- » Reedy was four-year letterwinner from 2002-06 at lowa and is a native of Dysart, lowa.

#### **THE SERIES**

19

» This is the first meeting between the two teams.

#### **SCOUTING HOLY CROSS**

- » The Crusaders have won five straight games and seven of their last eight including the 2024 Patriot League Championship, their league-best 13th conference title. Holy Cross defeated UT Martin on Thursday in the First Four matchup in Iowa City.
- Bronagh Power-Cassidy, the Patriot League Scholar Athlete of the Year and All-Patriot League First Teamer was voted the MVP of the PL for the second consecutive season.

#### **IOWA'S 1-SEED HISTORY**

- The Hawkeyes have been a No. 1 Seed in the NCAA Tournament three times in school history. (1988, 1992, and 2024)
- » Iowa is 2-2 all-time in the NCAA Tournament as 1-Seed.

#### **2023 NCAA TOURNAMENT IN REVIEW**

- » Clark became the first player in DI women's basketball history to notch a 1,000+ points and 300+ assists single season in 2023. Clark is closing in on that this season.
- » Clark produced the first 40-point triple-double in men's or women's NCAA Tournament history against UL. (41p, 12a, 10r)
- » Against L'ville and South Carolina, Clark was the first player to net back-to-back 40-point performances in the NCAA Tourney.
- In month of March in 2023, Marshall was 23-of-47 from deep.

	2023-24 ROSTER								
No.	Name	Pos.	Ht.	Yr.	Hometown	HS/Prev. School			
1	Molly Davis	G	5-7	Fifth	Midland, Mich.	Central Michigan			
2	Taylor McCabe	G	5-9	So.	Fremont, Neb.	Fremont			
3	Sydney Affolter	G	5-11	Jr.	Chicago, III.	Marist			
4	Kylie Feuerbach	G	6-0	RS-Jr.	Sycamore, Ill.	Iowa State			
13	Kennise Johnson	G	5-4	Fr.	Joliet, III.	Example Academy			
20	Kate Martin	G	6-0	Grad.	Edwardsville, Ill.	Edwardsville			
22	Caitlin Clark	G	6-0	Sr.	West Des Moines, Iowa	Dowling			
23	Jada Gyamfi	F	6-1	So.	Johnston, Iowa	Johnston			
24	Gabbie Marshall	G	5-9	Fifth	Cincinnati, Ohio	Mt. Notre Dame			
34	AJ Ediger	F	6-2	Jr.	Hudsonville, Mich.	Hamilton			
35	Ava Jones	F	6-2	Fr.	Nickerson, Kan.	Nickerson			
40	Sharon Goodman	C	6-3	RS-Jr.		Crestwood			
44	Addison O'Grady	F/C	6-4	Jr.	Aurora, Colo.	Grandview			
45	Hannah Stuelke	F	6-2	So.	Cedar Rapids, Iowa	Washington			
Assoc Assist Assist Direct									



#### **BACK-TO-BACK-TO-BACK BIG TEN TOURNAMENT CHAMPIONS**

- Iowa is the fourth team in conference history to win three straight Big Ten Tournament titles. (Maryland, Ohio State and Purdue)
- Iowa has tallied seven Big Ten Tournament championships in program history.
- Iowa has now won four of the last six Big Ten Tournament titles (2019, 2022, 2023 and 2024).
- Clark set a Big Ten Tournament career record with 112 assists in her 13 tournament games. The previous record was held by Samantha Prahalis of Ohio State (67 assists in 11 games from 2009-12).
- Iowa made 39 three-point baskets during this year's tournament, which is the most in Big Ten Tournament history.

#### WHAT 2 WATCH 4

- Marshall (160) and Martin (158) are eyeing Monika Czinano's games played record. (162)
- lowa is 8-4 when Clark records 40 or more points.
- Marshall is 16-of-32 from deep in the last four games.
- Clark has 63 career games with 25+ points, 5+ assists, and 5+ rebounds. (NCAA Best)
- Over the last 25 seasons, no has recorded more 30+ point games in men's or women's college basketball than Clark. (56)
- Martin has recorded 15+ points in 15 games this year which is a careerbest.
- Martin has registered a career-best four double-doubles this season. >>
- lowa is 4-0 when Martin records a double-double in 2023-24.
- Clark has 19 games in her career with 35+ points, 5+ assists, 5+ rebounds which is the most in women's college basketball since 2009-10.
- Clark has registered 25+ points, 5+ assists, and 5+ rebounds in 21 out of the last 26 games.
- Among active players whom didn't transfer, Marshall (124) and Martin (121) are third and fourth nationally for most active wins in a career.

#### **GROUP EFFORT**

- Since Davis' injury, Affolter is 12-of-25 from the floor, 6-of-9 from three oint range, and 11-of-11 from the charity stripe.
- Affolter is averaging, 13.6 ppg, 9.0 rpg, and 5.3 apg over her last three starts.
- In Iowa's last 11 games, Stuelke is averaging 17.5 ppg. 6.5 rpg, and is shooting 68% from the floor.
- Stuelke is 16-of-21 from the free throw line the last four games.
- Since Feb. 3, 2024, Iowa is shooting 141-359 (39%) from three.

#### LISA BLUDER'S LEGACY

- Bluder owns 18 AP Top 10 wins which is the most in program history.
- Is third among active DI coaches in the country for most wins. (879)
- Longest tenured coach in the Big Ten conference.
- All-time winningest coach in Iowa women's basketball history.
- Owns the most Big Ten conference wins in conference history.
- Has coached six out of the last seven Big Ten POYs.
- Won seven Big Ten titles. (5 BTT's and 2 Regular Season) >>
- Bluder also has earned a BTT record, 32 victories during her career. >>
- Coached two consenus National POYs.
- Has coached the Hawkeyes to 22 postseason appearances in 24 seasons, including NCAA Tournament berths in 14 of the last 16 seasons.
- She has led UI to the Sweet 16 (2021), Elite Eight (2019), National Championship (2023) in three out of the last four championship seasons. (Covid)
- Owns eight straight 20-win seasons. It is the longest streak in her career, C. Vivian Stringer had 10 consecutive 20+ win seasons from 1984-94.

#### **BETTER GUARD US OFF THE BUS**

- lowa has the longest active streak in the nation scoring at least 80 points per game in four consecutive seasons. Oklahoma is second with three.
- Since the start of the 2020-21 season, lowa leads the nation with 104 games of 80+ points.
- lowa also leads the country with 59 games of 90+ points offensively.
- UI has scored 80 or more points 27 times this season.
- Iowa leads the Big Ten with 24 games of 90+ points this season.
- The country's best offense has recorded 90+ points in 13 out of the last 15 games.

### NATIONAL STATISTICAL RANKINGS (TEAM)

STAT	NCAA	B1G
.879	8	1
21.9	1	1
1.59	4	2
3.3	130	8
50.3	2	2
40.1	170	1
41.6	18	1
7.5	25	2
92.8	1	1
71.9	318	11
20.9	7	1
1.0	146	8
7.5	180	7
11.3	1	1
38.2	6	2
31.1	193	4
	.879 21.9 1.59 3.3 50.3 40.1 41.6 7.5 92.8 71.9 20.9 1.0 7.5 11.3 38.2	21.9 1 1.59 4 3.3 130 50.3 2 40.1 170 41.6 18 7.5 25 92.8 1 71.9 318 20.9 7 1.0 146 7.5 180 11.3 1 38.2 6

### NATIONAL STATISTICAL RANKINGS (INDIVIDUAL)

ASSISTS	<b>PLAYER</b> Clark	<b>STAT</b> 8.9	NCAA 1	<b>B1G</b> 1
ASTTO-TURN.	Davis	2.51	17	3
BLOCKS	NA	NA	NR	NR
DOUBLE-DOUBLES	Clark	21	5	1
FG PERCENTAGE	Stuelke	.643	4	2
FT PERCENTAGE	Clark	.858	38	6
SCORING	Clark	31.9	1	1
REBOUNDING	Clark	7.3	174	7
STEALS	Clark	1.76	187	6
3FGS MADE	Clark	5.24	1	1

### NCAA ALL-TIME RECORDS

ROUND	RECORD	LAST APPEARANCE
First Round	14-7	SE Louisiana (Mar. 17, 2023)
Second Round	9-13	Georgia (Mar. 19, 2023)
Sweet 16	5-4	Colorado (Mar. 24, 2023)
Elite Eight	2-3	Louisville (Mar. 26, 2023)
Semifinals	1-1	South Carolina (Mar. 31, 2023)
National Title	0-1	LSU (April 2,2023)

29 NCAA Tournament Appearances - 15 B1G Titles - 9 Sweet Sixteens 5 Elite Eights - 2 Final Fours - 1 Nat'l Champ App.

## HAWKEYE NCAA TOURNAMENT RECORDS

#### INDIVIDUAL

Points FGs Made FG Attempts 3FGs Made 3FG Attempts FTs Made FT Attempts Rebounds Assists Blocks	41, Caitlin Clark vs. Louisville/SC, 2023 15, Caitlin Clark vs. South Carolina, 2023 31, Caitlin Clark vs. South Carolina, 2023 8, Caitlin Clark vs. Louisville, 2023 17, Caitlin Clark, vs. South Carolina, 2023 11, Caitlin Clark, vs. Louisville, 2023 14, Kachine Alexander vs. GT, 2009 10, Caitlin Clark vs. Louisville, 2023 14, Samantha Logic vs. Baylor, 2015 5, Bethany Doolittle vs. Baylor, 2015 5, Tangela Smith vs. Butler, 1996
Steals	7, Laurie Aaron vs. Old Dominion, 1993

TEAM	
Points FGs Made FG Attempts FG Percent 3FGs Made 3FG Attempts FTs Made FT Attempts FT Percent Rebounds Assists Blocks	98 vs. Illinois State, 2022 35, vs. Kentucky, 2021 75 vs. Alabama, 1994 61.8% vs. Tennessee Tech (34-of-55), 1989 16 vs. Louisville, 2023 35 vs. Louisville, 2023 28 vs. Tennessee, 1993 34 vs. Tennessee, 1993 95.2% vs. Illinois State (20-of 21), 2022 48 vs. Southern California, 1988 25 vs. Illinois State, 2022 8 vs. Virginia Tech, 2004 18 vs. S F Austin 1988



# FINAL BIG TEN STANDINGS

<u>Team</u>	Big Ten	Pct.	<u>Overall</u>	Pct.
Ohio State	16-2	.889	25-4	.862
Iowa	15-3	.833	26-4	.867
Indiana	15-3	.833	24-4	.857
Michigan State	12-6	.667	22-7	.759
Nebraska	11-7	.611	19-10	.655
Penn State	9-9	.500	18-11	.621
Michigan	9-9	.500	18-12	.600
Maryland	9-9	.500	17-12	.586
Illinois	8-10	.444	14-14	.500
Wisconsin	6-12	.333	13-15	.464
Minnesota	5-13	.278	15-14	.517
Purdue	5-13	.278	12-17	.414
Northwestern	4-14	.222	9-20	.310
Rutgers	2-16	.111	8-23	.258

## **NATIONAL RANKINGS**

NAIIUNAL	KANKINGS
Associated Press	WBCA Coaches
- March 11, 2024	- March 12, 2024
1. South Carolina	1. South Carolina
2. Iowa	2. Iowa
3. USC	3. USC
4. Stanford	4. Texas
5. Texas	5. Stanford
6. UCLA	6. LSU
7. Ohio State	7. UConn
8. LSU	8. UCLA
9. Notre Dame	9. Ohio State
10. UConn	10. Notre Dame
11. NC State	11. NC State
12. Oregon State	12. Gonzaga
13. Virginia Tech	13. Virginia Tech
14. Gonzaga	14. Oregon State
15. Indiana	15. Indiana
16. Kansas State	16. Kansas State
17. Oklahoma	17. Colorado
18. Colorado	18. Baylor
19. Baylor	19. UNLV
20. Utah	20. Oklahoma
21. UNLV	21. Creighton
22. Syracuse	22. Utah
23. Creighton	23. Syracuse
24. Louisville	24. Princeton
25. Fairlfield	25. Louisville
1	

#### **RECORDS ARE MEANT TO BE BROKEN**

- » Clark is the all-time leading scorer in NCAA men's and women's basketball.
- Stuelke put together one of the most prolific performances in Iowa WBB history against PSU on Feb. 8, 2024. She set the Carver-Hawkeye Arena record for points (47), field goals (17), field goal attempts (20), and free throw attempts (21).
- » The following week, Clark broke the NCAA's all-time leading scorer record, the single game program record, and CHA record with 49 against Michigan.
- » Clark is now lowa's all-time leader in; assists, scoring, field goals, free throws, and three pointers.
- » lowa's 64 points in the first half against Drake, broke its program record for the most points in a first half. (vs. Ohio, 1991)
- » Iowa broke its program, Big Ten, and Williams Arena record for most 3-pointers made in one game against Minnesota on Feb. 28, 2024. (22)
- Clark notched her 29th Big Ten POW honor on March 4, 2024. She broke former Hawkeye, Megan Gustafson's Big Ten record. (23)
- » Clark is the only player in Big Ten history to record 500+ 3-pointers.
- » Iowa broke the Big Ten Tournament single game record with 15 against PSU.
- » Iowa broke the BTT single game record with 30 assists against Michigan.
- Clark is now the BTT all-time leading scorer.

#### **AP NUGGETS**

- » Iowa has 332 appearances in the AP Poll and the Hawkeyes rank 23rd for all-time appearances.
- > Iowa is 35-70 all-time against AP Top 10 teams.
- » Iowa is 100-156 all-time against AP Top 25 teams.
- » Clark is 11-8 against AP Top 10 teams in her career.
- » The Hawkeyes had the longest active streak spent in the AP Top 5 before falling out to No. 6 on Feb. 26, 2024.
- » Lisa Bluder, Jan Jensen, Jenni Fitzgerald have had teams featured in 151 AP Poll appearances. 149 at Iowa and two at Drake.

#### THE SHOW GOES ON

- » lowa sold out every game this season.
- The Hawkeyes helped set the Big Ten Tournament attendance record with is first ever sellout of the Target Center in the tournament's history.
- » 20 of Iowa women's basketball's 22 all-time sellout crowds inside Carver-Hawkeye Arena have happened in the last three seasons, with the other two coming in 1985 and 1988.
- » Against VT, it was the largest attended game in the state of North Carolina history for a women's basketball game ever. Northern Iowa sold out for the first time in its programs history.
- » Against FGCU in the Gulfcoast Showase, the Hawkeyes helped break the all-time attendance record of 4,728 fans on site at Hertz Arena.
- Iowa has/will face sold out crowds at Northern Iowa, Iowa State, Wisconsin, Cleveland State, Rutgers, Purdue, Ohio State, Northwestern, Nebraska, Indiana, Minnesota, and Maryland.
- » lowa has been ranked in the national attendance top 10 each of the past four seasons with fans (2023, 2022, 2021, 2019). The No. 2 ranking last season is the highest in the Lisa Bluder era. (11,143)
- » lowa City's first round attendance last year was higher than nine of the 16 sites' first/ second round combined attendance figure.
- » Iowa City owns four of the top 10 second round, single session attendance numbers in NCAA Division I Women's Basketball Championship history.
- » At 11,143 fans per game last season, lowa has unofficially broken the Big Ten Conference single-season attendance average record (it will become official when the final NCAA statistics and attendance reports are issued after the season). The previous conference mark was held by Wisconsin, which averaged 10,455 fans in 1997-98. lowa also averaged 11,660 fans during conference games this season, finishing second in Big Ten history behind only Wisconsin (12,474 in 1997-98).

#### **DID YOU KNOW?**

- » Caitlin Clark is the only player in the country averaging more than 26 ppg, 7.0 rpg, and 7.0 apg. Since 2009, Clark has averaged more than 25 ppg, 5 apg, and 5 rpg in all four seasons as Hawkeye, no other player has accomplished this feat. Middle Tennessee's Anastasia Hayes, is the only other player to do it in three consecutive seasons.
- » Prior to the NCAA, there was the AIAW, where Lynnette Woodard owns the scoring record of 3,649 points. Woodard played at the University of Kansas (1977-81).
- » Pearl Moore played in the small college division of the AIAW and scored 4,061 points in her career. Moore played at Francis Marion College (1975-79).
- » If Iowa was to hold its 90.0+ ppg this year, they would set a program record.





## 2023-24 PHOTO ROSTER



#1 **Molly Davis** Fifth Year Guard



#2 **Taylor McCabe** Sophomore Guard



#3 **Sydney Affolter** Junior Guard



#4 **Kylie Feuerbach RS-Junior** Guard



#13 **Kennise Johnson** Freshman Guard



#20 **Kate Martin Grad Student** Guard



#22 **Caitlin Clark** Senior Guard



#23 Jada Gyamfi Sophomore Forward



#24 **Gabbie Marshall** Fifth Year Guard



#34 **AJ Ediger** Junior Foward



#35 **Ava Jones** Freshman Foward



#40 **Sharon Goodman RS-Junior** Center



#44 Addi O'Grady Junior Foward/Center



#45 **Hannah Stuelke** Sophomore Forward



Lisa Bluder **Head Coach** 



Jan Jensen Associate Head Coach



**Raina Harmon Assistant Coach** 



**Abby Stamp** Assistant Coach



Jenni Fitzgerald Special Assistant to the Head Coach



**Tania Davis** Director of



**Hannah Bluder** Director of Player Development Basketball Operations



**——** @IOWAWBB STATS

## **Combined Statistics**

Game Records											
Record	Overall	Home	Away	Neutral							
ALL GAMES	29-4	13-1	8-3	8-0							
CONFERENCE	15-3	9-0	6-3	0-0							
NON-CONFERENCE	14-1	4-1	2-0	8-0							

	Score by Periods						
I	Team	1st	2nd	3rd	4th	ОТ	тот
ı	Iowa	806	718	800	714	26	3064
	Opponents	582	566	572	624	29	2373

#### Team Box Score

Na	Player				Total		3-Poir	3-Point		F-Throw		Rebounds										
NO.	Player	GP-GS	MIN	AVG	FG-FGA	FG%	3FG-3FGA	3FG%	FT-FTA	FT%	OFF	DEF	TOT	AVG	PF	DQ	Α	то	BLK	STL	PTS	AVG
22	CLARK, Caitlin	33-33	1132:01	34.3	344-748	.460	173-454	.381	193-225	.858	12	229	241	7.3	64	0	294	158	17	58	1054	31.9
45	STUELKE, Hannah	29-26	701:53	24.2	173-269	.643	4-8	.500	74-120	.617	80	116	196	6.8	74	3	38	48	12	25	424	14.6
20	MARTIN, Kate	33-33	915:59	27.8	156-298	.523	44-114	.386	70-80	.875	43	170	213	6.5	54	0	82	59	17	29	426	12.9
3	AFFOLTER, Sydney	33-6	761:03	23.1	82-151	.543	19-46	.413	70-84	.833	74	143	217	6.6	55	1	77	29	16	37	253	7.7
1	DAVIS, Molly	30-27	728:34	24.3	69-128	.539	22-54	.407	24-28	.857	17	62	79	2.6	39	1	93	37	2	21	184	6.1
24	MARSHALL, Gabbie	32-32	915:33	28.6	67-179	.374	54-154	.351	3-6	.500	5	26	31	1.0	38	0	55	18	2	34	191	6.0
40	GOODMAN, Sharon	29-8	294:05	10.1	57-85	.671	0-0	.000	20-27	.741	27	64	91	3.1	41	2	9	26	18	8	134	4.6
44	O'GRADY, Addison	32-0	280:58	8.8	56-101	.554	0-0	.000	16-30	.533	17	41	58	1.8	45	1	14	16	15	3	128	4.0
2	MCCABE, Taylor	27-0	240:27	8.9	34-74	.459	34-70	.486	5-6	.833	0	20	20	0.7	12	0	18	10	3	4	107	4.0
4	FEUERBACH, Kylie	33-0	475:46	14.4	28-85	.329	20-64	.313	19-24	.792	12	33	45	1.4	39	0	31	27	5	22	95	2.9
34	EDIGER, AJ	20-0	85:06	4.3	14-23	.609	0-1	.000	8-12	.667	11	14	25	1.3	11	0	4	7	2	5	36	1.8
23	GYAMFI, Jada	18-0	75:54	4.2	11-25	.440	3-9	.333	0-0	.000	3	8	11	0.6	8	0	4	6	1	2	25	1.4
13	JOHNSON, Kennise	14-0	42:40	3.0	2-6	.333	0-3	.000	3-4	.750	0	4	4	0.3	5	0	3	2	0	1	7	0.5
Tea	ım										60	83	143					10				
Tot	tal	33	6650		1093-2172	.503	373-977	.382	505-646	.782	361	1013	1374	41.6	485	8	722	453	110	249	3064	92.8
Op	ponents	33	6650		873-2177	.401	259-834	.311	368-494	.745	350	778	1128	34.2	636	14	470	486	94	233	2373	71.9

#### **Team Statistics**

	IOWA	OPI
Scoring	3064	2373
Points per game	92.8	71.9
Scoring margin	+20.9	-
Field goals-att	1093-2172	873-2177
Field goal pct	.503	.401
3 point fg-att	373-977	259-834
3-point FG pct	.382	.311
3-pt FG made per game	11.3	7.8
Free throws-att	505-646	368-494
Free throw pct	.782	.745
F-Throws made per game	15.3	11.2
Rebounds	1374	1128
Rebounds per game	41.6	34.2
Rebounding margin	+7.5	-
Assists	722	470
Assists per game	21.9	14.2
Turnovers	453	486
Turnovers per game	13.7	14.7
Turnover margin	+1.0	-
Assist/turnover ratio	1.6	1.0
Steals	249	233
Steals per game	7.5	7.1
Blocks	110	94
Blocks per game	3.3	2.8
Winning streak	6	
Home win streak	12	
Attendance	209972	148723
Home games-Avg/Game	14-14998	11-13520
Neutral site-Avg/Game	-	8-12052

#### **Team Results**

Date	Opponent		Score	Att.
11/06/2023	FDU	W	102-46	14998
11/09/2023	vs Virginia Tech	W	80-76	15196
11/12/2023	at UNI	W	94-53	6790
11/16/2023	Kansas St.	L	58-65	14998
11/19/2023	Drake	w	113-90	14998
11/24/2023	vs Purdue Fort Wayne	W	98-59	3313
11/25/2023	vs FGCU	w	100-62	4257
11/26/2023	vs Kansas St.	W	77-70	3007
12/02/2023	Bowling Green	w	99-65	14998
12/06/2023	at Iowa St.	W	67-58	14267
12/10/2023	at Wisconsin	w	87-65	14252
12/16/2023	vs Cleveland St.	W	104-75	14786
12/21/2023	Loyola Chicago	W	98-69	14998
12/30/2023	Minnesota	W	94-71	14998
01/02/2024	Michigan St.	W	76-73	14998
01/05/2024	at Rutgers	W	103-69	8000
01/10/2024	at Purdue	w	96-71	14876
01/13/2024	Indiana	W	84-57	14998
01/16/2024	Wisconsin	w	96-50	14998
01/21/2024	at Ohio St.	Lot	92-100	18660
01/27/2024	Nebraska	w	92-73	14998
01/31/2024	at Northwestern	W	110-74	7039
02/03/2024	at Maryland	W	93-85	17950
02/08/2024	Penn St.	W	111-93	14998
02/11/2024	at Nebraska	L	79-82	15042
02/15/2024	Michigan	W	106-89	14998
02/22/2024	at Indiana	L	69-86	17222
02/25/2024	Illinois	W	101-85	14998
02/28/2024	at Minnesota	w	108-60	14625
03/03/2024	Ohio St.	W	93-83	14998
03/08/2024	vs Penn St.	w	95-62	18575
03/09/2024	vs Michigan	W	95-68	18746
03/10/2024	vs Nebraska	Wot	94-89	18534



**—** @IOWAWBB STATS

# **Big Ten Statistics**

Game	Records
------	---------

ounic necoras				
Record	Overall	Home	Away	Neutral
ALL GAMES	15-3	9-0	6-3	0-0
CONFERENCE	15-3	9-0	6-3	0-0
NON-CONFERENCE	0-0	0-0	0-0	0-0

#### Score by Periods

Team	1st	2nd	3rd	4th	ОТ	тот
Iowa	436	397	455	393	9	1690
Opponents	324	318	339	368	17	1366

#### **Team Box Score**

NI -	Diaman				Total		3-Poir	nt	F-Thre	ow		Rebo	ounds	5								
NO.	Player	GP-GS	MIN	AVG	FG-FGA	FG%	3FG-3FGA	3FG%	FT-FTA	FT%	OFF	DEF	TOT	AVG	PF	DQ	Α	то	BLK	STL	PTS	AVG
22	CLARK, Caitlin	18-18	636:57	35.4	192-421	.456	106-267	.397	109-123	.886	4	127	131	7.3	38	0	169	95	12	33	599	33.3
45	STUELKE, Hannah	17-16	450:48	26.5	105-165	.636	1-3	.333	46-83	.554	47	65	112	6.6	46	2	30	28	9	16	257	15.1
20	MARTIN, Kate	18-18	537:46	29.9	86-174	.494	26-71	.366	41-47	.872	21	106	127	7.1	34	0	48	35	4	17	239	13.3
3	AFFOLTER, Sydney	18-1	408:36	22.7	43-77	.558	9-22	.409	35-38	.921	41	75	116	6.4	32	1	40	17	10	12	130	7.2
1	DAVIS, Molly	18-17	420:44	23.4	44-77	.571	17-36	.472	14-16	.875	9	35	44	2.4	27	1	53	18	1	12	119	6.6
24	MARSHALL, Gabbie	18-18	532:13	29.6	40-97	.412	32-84	.381	1-2	.500	2	13	15	0.8	23	0	29	7	1	18	113	6.3
2	MCCABE, Taylor	14-0	99:25	7.1	17-30	.567	17-29	.586	3-4	.750	0	9	9	0.6	5	0	13	2	1	2	54	3.9
44	O'GRADY, Addison	18-0	138:57	7.7	31-60	.517	0-0	.000	5-13	.385	9	21	30	1.7	26	1	5	9	8	1	67	3.7
4	FEUERBACH, Kylie	18-0	229:54	12.8	17-45	.378	12-36	.333	7-11	.636	7	18	25	1.4	21	0	16	13	3	12	53	2.9
34	EDIGER, AJ	12-0	45:07	3.8	8-12	.667	0-0	.000	7-10	.700	6	10	16	1.3	2	0	2	2	0	3	23	1.9
40	GOODMAN, Sharon	15-2	84:55	5.7	13-20	.650	0-0	.000	2-4	.500	6	16	22	1.5	14	0	4	10	7	3	28	1.9
13	JOHNSON, Kennise	6-0	16:01	2.7	1-2	.500	0-1	.000	3-4	.750	0	1	1	0.2	2	0	1	0	0	0	5	0.8
23	GYAMFI, Jada	8-0	23:37	3.0	1-8	.125	1-4	.250	0-0	.000	0	2	2	0.3	3	0	0	3	0	1	3	0.4
Tea	im										30	35	65					5				
Tot	tal	18	3625		598-1188	.503	221-553	.400	273-355	.769	182	533	715	39.7	273	5	410	244	56	130	1690	93.9
Op	ponents	18	3625		504-1199	.420	131-423	.310	227-303	.749	197	442	639	35.5	345	6	267	259	57	133	1366	75.9

#### **Team Statistics**

	IOWA	OPP
Scoring	1690	1366
Points per game	93.9	75.9
Scoring margin	+18.0	-
Field goals-att	598-1188	504-1199
Field goal pct	.503	.420
3 point fg-att	221-553	131-423
3-point FG pct	.400	.310
3-pt FG made per game	12.3	7.3
Free throws-att	273-355	227-303
Free throw pct	.769	.749
F-Throws made per game	15.2	12.6
Rebounds	715	639
Rebounds per game	39.7	35.5
Rebounding margin	+4.2	-
Assists	410	267
Assists per game	22.8	14.8
Turnovers	244	259
Turnovers per game	13.6	14.4
Turnover margin	+0.8	-
Assist/turnover ratio	1.7	1.0
Steals	130	133
Steals per game	7.2	7.4
Blocks	56	57
Blocks per game	3.1	3.2
Winning streak	3	-
Home win streak	9	-
Attendance	134982	127666
Home games-Avg/Game	9-14998	9-14185
Neutral site-Avg/Game	- [	0-0

#### **Team Results**

Date	Opponent		Score	Att.
12/10/2023	at Wisconsin	W	87-65	14252
12/30/2023	Minnesota	W	94-71	14998
01/02/2024	Michigan St.	W	76-73	14998
01/05/2024	at Rutgers	W	103-69	8000
01/10/2024	at Purdue	W	96-71	14876
01/13/2024	Indiana	W	84-57	14998
01/16/2024	Wisconsin	W	96-50	14998
01/21/2024	at Ohio St.	Lot	92-100	18660
01/27/2024	Nebraska	W	92-73	14998
01/31/2024	at Northwestern	W	110-74	7039
02/03/2024	at Maryland	W	93-85	17950
02/08/2024	Penn St.	W	111-93	14998
02/11/2024	at Nebraska	L	79-82	15042
02/15/2024	Michigan	W	106-89	14998
02/22/2024	at Indiana	L	69-86	17222
02/25/2024	Illinois	W	101-85	14998
02/28/2024	at Minnesota	W	108-60	14625
03/03/2024	Ohio St.	W	93-83	14998





**———** @IOWAWBB STATS

## **Team Leaders**

ш	$\mathbf{o}$	ntc	3
	v	1163	٠

##	Player	G	Pts	Pts/G
22	Clark, Caitlin	33	1054	31.9
20	Martin, Kate	33	426	12.9
45	Stuelke, Hannah	29	424	14.6
3	Affolter, Sydney	33	253	7.7
24	Marshall, Gabbie	32	191	6.0
1	Davis, Molly	30	184	6.1
40	Goodman, Sharon	29	134	4.6
44	O'Grady, Addison	32	128	4.0
2	McCabe, Taylor	27	107	4.0
4	Feuerbach, Kylie	33	95	2.9
34	Ediger, AJ	20	36	1.8
23	Gyamfi, Jada	18	25	1.4
13	Johnson, Kennise	14	7	0.5

**Field Goal Percentage** 

Field	a Goai Percentage			
##	Player	FG	Att	Pct
40	Goodman, Sharon	57	85	.671
45	Stuelke, Hannah	173	269	.643
34	Ediger, AJ	14	23	.609
44	O'Grady, Addison	56	101	.554
3	Affolter, Sydney	82	151	.543
1	Davis, Molly	69	128	.539
20	Martin, Kate	156	298	.523
22	Clark, Caitlin	344	748	.460
2	McCabe, Taylor	34	74	.459
23	Gyamfi, Jada	11	25	.440
24	Marshall, Gabbie	67	179	.374
13	Johnson, Kennise	2	6	.333
4	Feuerbach, Kylie	28	85	.329

**Scoring Average** 

##	Player	G	Pts	Pts/G
22	Clark, Caitlin	33	1054	31.9
45	Stuelke, Hannah	29	424	14.6
20	Martin, Kate	33	426	12.9
3	Affolter, Sydney	33	253	7.7
1	Davis, Molly	30	184	6.1
24	Marshall, Gabbie	32	191	6.0
40	Goodman, Sharon	29	134	4.6
44	O'Grady, Addison	32	128	4.0
2	McCabe, Taylor	27	107	4.0
4	Feuerbach, Kylie	33	95	2.9
34	Ediger, AJ	20	36	1.8
23	Gyamfi, Jada	18	25	1.4
13	Johnson, Kennise	14	7	0.5

**Field Goal Attempts** 

	a			
##	Player	G	Att	Att/G
22	Clark, Caitlin	33	748	22.7
20	Martin, Kate	33	298	9.0
45	Stuelke, Hannah	29	269	9.3
24	Marshall, Gabbie	32	179	5.6
3	Affolter, Sydney	33	151	4.6

#### **Field Goals Made**

##	Player	G	Made	Made/G
22	Clark, Caitlin	33	344	10.4
45	Stuelke, Hannah	29	173	6.0
20	Martin, Kate	33	156	4.7
3	Affolter, Sydney	33	82	2.5
1	Davis, Molly	30	69	2.3





**——** @IOWAWBB STATS

# Game Highs

**lowa - Game Highs** 

iowa - Game Highs			
POINTS	113		Drake (11/19/2023)
	111		Penn St. (02/08/2024)
	110		at Northwestern (01/31/2024)
	108		at Minnesota (02/28/2024)
	106		Michigan (02/15/2024)
FIELD GOALS MADE	45		Drake (11/19/2023)
	42		at Minnesota (02/28/2024)
	42		Bowling Green (12/02/2023)
FIELD GOAL ATTEMPTS	78		at Maryland (02/03/2024)
	74		vs Nebraska (N) (03/10/2024)
FIELD GOAL PERCENTAGE	.667	(42-63)	Bowling Green (12/02/2023)
	.643	(45-70)	Drake (11/19/2023)
3 PT FG MADE	22		at Minnesota (02/28/2024)
	20		vs FGCU (N) (11/25/2023)
3 PT FG ATTEMPTS	44		vs Penn St. (N) (03/08/2024)
	39		at Minnesota (02/28/2024)
3 PT FG PERCENTAGE	.606	(20-33)	vs FGCU (N) (11/25/2023)
	.564	(22-39)	at Minnesota (02/28/2024)
FREE THROWS MADE	32		Penn St. (02/08/2024)
	26		vs Penn St. (N) (03/08/2024)
	26		vs Cleveland St. (N) (12/16/2023)
FREE THROW ATTEMPTS	43		Penn St. (02/08/2024)
	30		vs Penn St. (N) (03/08/2024)
FREE THROW PERCENTAGE	1.000	(8-8)	vs Michigan (N) (03/09/2024)
	.933	(14-15)	at lowa St. (12/06/2023)
REBOUNDS	53		at UNI (11/12/2023)
	51		at Rutgers (01/05/2024)
	51		Loyola Chicago (12/21/2023)
ASSISTS	30		vs Michigan (N) (03/09/2024)
	30		at Minnesota (02/28/2024)
STEALS	17		Wisconsin (01/16/2024)
	16		Drake (11/19/2023)
BLOCKED SHOTS	8		vs Purdue Fort Wayne (N) (11/24/2023)
	7		vs Nebraska (N) (03/10/2024)
TURNOVERS	24		vs FGCU (N) (11/25/2023)
	19		vs Cleveland St. (N) (12/16/2023)
FOULS	24		at UNI (11/12/2023)
	23		at Ohio St. (01/21/2024)





**——** @IOWAWBB STATS

#### Season Rests

Plaver	Points	3-Pointers	Rebounds	Assists	Blocks	Steals
#1 Molly Davis	18, vs. IU	3, vs. UMD	7, vs. MSU	8, vs. OSU	1, vs. FDU	2, vs. ISU
#2 Taylor McCabe	18, vs. FGCU	6, vs. FGCU	3, vs. FDU	3, vs. NU	1, vs. Drake	1, vs. FGCU
#3 Sydney Affolter	18, vs. PSU	3, vs. FGCU	14, vs. VT	8, vs. UM	3, vs. PSU	4, vs. Drake
#4 Kylie Feuerbach	13, vs. Minn.	4, vs Minn.	4, vs. PFW	3, vs. PSU	1, vs. VT	4, vs. OSU
#13 Kennise Johnson	4, vs. UW	-	1, vs. PFW	2, vs. FGCU	-	1, vs. FDU
#20 Kate Martin	25, vs. Drake	4, vs. UW	16, vs. PSU	6, vs. FGCU	3, vs. PFW	3, vs. ISU
#22 Caitlin Clark	49, vs. UM	9, vs. CSU	17, vs. LUC	15, vs. PSU	2, vs BG	7, vs. Drake
#23 Jada Gyamfi	7, vs. BG	1, vs. PFW	2, vs. PFW	1, vs. FDU	1, vs. PFW	1, vs. UNI
#24 Gabbie Marshall	17, vs. UNI	5, vs. UNI	3, vs. K-State	4, vs. Minn.	1, vs. PSU	4, vs. UW
#34 AJ Ediger	8, vs. NU	-	4, vs. FGCU	1, vs. NU	1, vs. PFW	2, vs. NU
#40 Sharon Goodman	19, vs. FDU	-	11, vs. BG	2, vs. BG	4, vs. ISU	1, vs. K-State
#44 Addison O'Grady	10, vs. BG	-	7, vs. UMD	3, vs. FDU	2, vs. PFW	1, vs. FDU
#45 Hannah Stuelke	47, vs. PSU	1, vs. FDU	13, vs. CSU	4, vs. Rutgers	2, vs. Purdue	3, vs. MSU

BOLD - set career best during current season

^-- set school single-game record





**-** @IOWAWBB STATS

#### The Last Time..

## The Last Time a Player...

#### Had 30 or more points

Iowa - - 49, Caitlin Clark, vs. Michigan (2/15/24)\*^ Opponent - - 33, Cotie McMahon, Ohio State, 1/21/24

#### Made at least 80% of her FGA (10 att.)

Iowa -- .900 (9-10), Hannah Stuelke vs. FDU, 11/6/23 Opponent -- .800 (8-10), Mackenzie Holmes, Indiana, 2/26/23

#### Made 100% of her FTA (10 att.)

Iowa - - 1.000 (12-12), Caitlin Clark, vs. Nebraska, 1/16/22 Opponent - - 1.000 (10-10), Leigha Brown, Michigan, 2/25/21

#### Had 15 or more rebounds

Iowa -- 17, Caitlin Clark, vs. Loyola Chicago, 12/21/23 Opponent -- 17, Kendall Bostic, Illinois, 2/25/24

#### Had 10 or more assists

Iowa - - 15, Caitlin Clark, vs. Penn State, 2/8/24 Opponent - - 13, Jaz Shelley, Nebraska, 3/10/24

#### Had 5 or more blocks

Iowa - - 8, Amanda Ollinger, vs. Maryland, 1/9/20 Opponent - - 5, Mackenzie Holmes, Indiana, 2/7/21

#### Had 5 or more steals

Iowa - - 7, Caitlin Clark, vs. Drake, 11/19/23 Opponent - - 5, Deja Winters, Minnesota, 2/9/22

#### The Last Time A Team . . .

#### Scored 100 or more points

Iowa - - 113 vs. Drake, 11/19/23 Opponent - - 102, LSU 4/2/23

#### Scored 40 or fewer points

Iowa - - 40, vs. Illinois, 2/10/77 Opponent - - 34, vs. Southern U, 11/7/22

#### Won an overtime game

Iowa - - 94-89, vs. Nebraska BTT, 3/10/24 Opponent - - 100-92, at Ohio State, 1/21/24

#### Made at least 60% of its FGA (20 att.)

Iowa - - .667 (42-63), vs. Drake, 11/19/23 Opponent - - .612 (41-67), Maryland, 2/23/21

#### Made at least 50% of its 3-pt. FGA (8 att.)

Iowa - - .606 (20-33), vs. FGCU (9/25/23) Opponent - - .588 (10-17), Maryland 2/21/23

#### Made at least 90% of its FTA (10 att.)

Iowa - - .933 (14-15), vs. Iowa State, 12/6/23 Opponents - .941 (16-17), Indiana, 2/26/23

\* - Carver-Hawkeye Arena record ^ - school record

#### IOWA RECORD WHEN...

Playing at home: 15 Playing on the road: 8 Playing on a neutral floor: 8	3-3 3-0
Leading at the half:	2-1
Wearing white         14           Wearing black:         12           Wearing gold:         6           Wearing pink:         1	2-2 2-1
Scoring 90+ points         26           Scoring 80-89 points:         3           Scoring 70-79 points:         6           Scoring 60-69 points:         5           Scoring 59 or fewer points:         6	3-0 2-1 1-1
Allowing 80+ points:	3-0 8-1
Shooting at least 50% FG:	
Shooting at least 40% 3-pt. FG:	3-0 3-4
Shooting at least 80% FT:14 Shooting less than 80% FT:15	4-1 5-3
Most 1st half points:	
Fewest opponent 1st half points:Fewest opponent 2nd half points:	.19 20
Iowa has more rebounds: 23 Opponent has more rebounds: E Rebounds are equal: 0	3-3
Iowa has more assists:	1-5
Iowa has fewer turnovers:     1       Opponent has fewer turnovers:     10       Turnovers are equal:     2	)-3
Iowa has more steals:     19       Opponent has more steals:     11       Steals are equal:     3	1-3
Playing on Sunday:       7         Playing on Monday:       1         Playing on Tuesday:       2         Playing on Wednesday:       4         Playing on Thursday:       2         Playing on Friday:       3         Playing on Saturday:       8	1-0 2-0 1-0 1-2 3-0
Playing on BTN.       8         Playing on B1G+       2         Playing on ESPN       0         Playing on ESPN2       2         Playing on ESPNU       0         Playing on ESPN+       1         Playing on FS1.       2         Playing on ABC.       0         Playing on FOX.       2         Largest Iowa lead:       0	3-0 2-0 )-0 2-0 )-0 1-0 2-1 )-0 4-1
Largest Iowa deficit:	





— @IOWAWBB STATS

# Season Highs And Lows/Specialty Statistics

CATEGORY		IOWA	OPPONENTS
Points	High	113, Drake	100, @ Ohio State
	Low	58, Kansas State	46, FDU
<u>FG Made</u>	High	45, Drake	35, Michigan/@ Ohio State
	Low	22, @ Iowa State/Kansas State	16, @ UNI
FG Att.	High	78, @ Maryland	81, Penn State
	Low	59, Nebraska/vs. FGCU	54, Indiana
FG%	High	66.7, Bowling Green	51.6, Indiana
	Low	34.9, @ Iowa State	25.0, @ UNI
3FG Made	High	22, @ Minnesota	14, vs. Nebraska BTT/Ohio State
	Low	2, Kansas State	3, @ UNI
3FG Att.	High	44, vs. Penn State BTT	40, Penn State
	Low	17, Bowling Green	17, vs. Cleveland State
3FG%	High	60.6, vs. FGCU	58.8, vs. Cleveland State
	Low	9.5, Kansas State	10.5, @ UNI
FTM	High	32, Penn State	22, Penn State
	Low	2, @ Minnesota	3, FDU
ETA	High	43, Penn State	33, @ UNI
	Low	3, @ Minnesota	5, Michigan State
FT% (min. 10)	High	100, vs. Michigan BTT	100, vs. Purdue-Fort Wayne
	Low	59.1, Minnesota	36.4, vs. Kansas State
Off. Reb.	High	19, vs. Penn State BTT/vs. Cleveland State	18, Penn State
	Low	4, Nebraska	3, Loyola-Chicago
Def. Reh.	High	44, @ UNI	34, Indiana
	Low	20, Michigan	12, vs. FGCU
Total Reb.	High	53, @ UNI	45, Nebraska
	Low	26, Drake	20, @ UNI
Assists	High	30, vs. Michigan BTT/@Minnesota	28, vs. Nebraska BTT
	Low	9, Kansas State	4, @ UNI
Steals	High	17, Wisconsin	13, vs. FGCU
	Low	3, @ Purdue/Michigan	2, vs. Virginia Tech/@ Northwesteri
Blocks	High	8, vs. Purdue-Fort Wayne	9, Indiana
	Low	O, @ Minnesota	0, vs. FGCU/Minnesota/Nebraska
Turnovers	High	24, vs. FGCU	28, Wisconsin
	Low	5, @ Northwestern	7, @ Northwestern
Fouls	High	24, @ UNI	31, Penn State
	Low	8, FDU	10, Drake

	<u>GAME-BY-GAM</u>	Pts. Off	Pts. in	2nd	= Fast
		TO's	Paint	Chance	Break
Date	Opponent	IA-Opp.	IA-Opp.	IA-Opp.	IA-Opp
11/6	FDU	23-7	66-16	13-4	20-1
11/9	vs. #8/5 Virginia Tech	12-19	42-20	10-13	21-0
11/12	at UNI	11-11	40-24	18-8	20-1
11/16	RV/RV Kansas St.	5-14	30-32	9-18	4-2
11/19	RV/NR Drake	29-14	60-52	11-15	29-17
11/24	vs. Purdue Fort Wayne	24-11	44-18	19-7	4-2
11/25	vs. FGCU	19-30	30-24	8-9	3-6
11/26	vs. #16/22 Kansas St.	9-7	30-38	10-5	6-0
12/2	Bowling Green	20-12	72-28	14-7	19-9
12/6	Iowa State	13-9	20-24	8-13	7-0
12/10	Wisconsin	21-23	46-36	14-13	15-11
12/16	vs. NR/RV Cleveland St.	20-19	44-22	50-5	16-13
12/21	Lovola Chicago	33-10	56-24	14-1	25-19
12/30	RV/NR Minnesota	16-20	48-42	15-7	17-4
1/2	RV/NR Michigan St.	15-22	38-46	8-9	16-14
1/5	at Rutgers	18-12	58-36	16-13	23-17
1/10	at Purdue	11-16	36-20	17-6	9-0
1/13	#14/13 Indiana	16-11	28-30	4-4	15-8
1/16	Wisconsin	42-14	56-50	13-10	10-7
1/21	at #18/15 Ohio State	10-18	38-44	9-12	17-4
1/27	Nebraska	17-12	36-20	8-14	20-11
1/31	at Northwestern	11-8	50-24	14-8	19-10
2/3	at Marvland	10-19	44-34	17-7	13-18
2/8	Penn State	16-18	56-30	16-9	14-18
2/11	at Nebraska	14-11	40-34	4-17	7-6
2/15	Michigan	26-7	32-56	13-14	25-7
5/55	at #14/16 Indiana	13-16	40-34	5-13	25-12
2/25	Illinois	19-10	38-38	15-10	19-15
2/28	at Minnesota	14-13	40-22	7-6	30-1
3/3	#2/2 Ohio State	17-13	42-28	12-10	19-9
3/8	Penn State	30-5	55-55 45-50	16-10 14-6	17-12
3/9	Michigan	25-11	54-16	8-6	16-9
3/9 3/10	Nehraska	15-15	38-32	8-6 18-16	10-9
5/10	Nedraska	15-15	38-32	18-10	14-7
	Total	591-454	1384-1002	401-312	534-264
	Average	17.9-13.8	41.9-30.4	12.2-9.5	16.2-8.0

#### IOWA AND OPPONENT INDIVIDUAL SEASON HIGH PERFORMANCES

CATEGORY		IOWA		OPPONENTS
Points	Caitlin Clark vs. Michigan	49	Cotie McMahon vs. Iowa	33
FG Made	Hannah Stuelke vs. Penn State	17	Cotie McMahon vs. Iowa	12
FG Att.	Caitlin Clark vs. MSU	34	Georgia Amoore vs. Iowa	23
3-Point FG Made	Caitlin Clark vs. CSU	9	Georgia Amoore vs. Iowa	7
3-Point FG Att.	Caitlin Clark vs. MSU	20	Georgia Amoore vs. Iowa	14
FT Made	Caitlin Clark vs. Ohio State	14	Ashley Owusu vs. Iowa	10
FT Att.	Hannah Stuelke vs. Penn State	21	Cotie McMahon vs. Iowa	14
Total Rebounds	Caitlin Clark vs. LUC	17	Kendall Bostic vs. Iowa	17
Assists	Caitlin Clark vs. Penn State	15	Jaz Shelley vs. Iowa	13
Steals	Caitlin Clark vs. Drake	7	Amaya Battle vs. Iowa	5
Blocks	Sharon Goodman vs. Iowa State	4	Caitlyn Harper vs. Iowa	4





**—** @IOWAWBB STATS

FDU -	46		Rec	ord: 0-1		_	_			_									_			
				FG	3P	FT	Re	bou	nds	Fo	uls	TP	ΔS	то	ст	Blo	cks	+/-		Shootii	ng By Pe	eriod
NO.	Name		Min	M-A	M-A	M-A	OR	DR	TOT	PF	FD	11-	AS	10	31	BS	ВА	+/-	1 <sup>st</sup>	FG%	7-16	43.8
20	Teneisia Brown	F	27:16	4-12	0-0	2-4	0	3	3	3	2	10	0	1	2	2	0	-44		3PT%	3-7	42.9
45	Lilly Parke	F	19:27	4-13	3-9	0-0	3	2	5	4	1	11	1	2	0	0	0	-38		FT%	0-0	0
2	Wilma Sorensen	G	09:20	0-1	0-0	0-0	1	1	2	1	0	0	0	2	0	0	0	-20	2 <sup>nd</sup>	FG%	2-12	16.7
11	Abby Conklin	G	24:10	0-5	0-3	0-0	0	2	2	2	1	0	1	2	0	0	0	-38		3PT%	1-6	16.7
13	Abaigeal Babore	G	29:57	2-4	2-4	0-0	0	6	6	2	0	6	0	2	0	0	0	-50		FT%	2-4	50
0	Ciera Cevallos		24:57	3-9	1-3	0-0	1	0	1	3	1	7	3	3	0	0	1	-43	3rd	FG%	5-16	31.3
3	Bella Toomey		18:02	3-4	0-0	1-2	1	5	6	1	2	7	1	3	1	0	0	-15	ľ	3PT%	3-8	37.5
1	Staci Williams		10:46	1-4	0-2	0-0	0	2	2	0	0	2	1	0	0	0	0	-3		FT%	0-0	0
14	Nickie Carter		11:27	1-6	1-6	0-0	0	2	2	0	1	3	1	1	1	0	0	-11	4th	FG%	4-18	22.2
4	Mia Andrews		05:30	0-1	0-1	0-0	0	1	1	1	0	0	0	1	1	0	0	-8		3PT%	0-7	0.0
33	Allie McGinn		08:17	0-0	0-0	0-0	0	0	0	3	0	0	2	0	1	0	0	-3		FT%	1-2	50
21	Rebecca Osei-Owusu		05:22	0-2	0-0	0-0	1	0	1	1	0	0	1	0	0	0	1	-11	GM	FG%	18-62	29.0
22	Jada Elston		03:48	0-1	0-0	0-0	0	1	1	0	0	0	0	0	0	0	0	3		3PT%	7-28	25.0
10	Dominique Garcia Blackwood		01:40	0-0	0-0	0-0	0	0	0	0	0	0	0	0	0	0	0	1		FT%	3-6	50.0
Tear	1						2	1	3			0		1				_		Dead	Ball Rebo	ounds: 3
Tota	ls			18-62	7-28	3-6	9	26	35	21	8	46	11	18	6	2	2	-56				
													T	echr	nical	Fou	ls::N	ONE				

7-16 3-7 0-0 2-12	43.8% 42.9% 0%
0-0	0%
2-12	
	16.7%
1-6	16.7%
2-4	50%
5-16	31.3%
3-8	37.5%
0-0	0%
4-18	22.2%
0-7	0.0%
1-2	50%
18-62	29.0%
7-28	25.0%
3-6	50.0%
	2-4 5-16 3-8 0-0 4-18 0-7 1-2 18-62 7-28

		_																		
a - 80		Re	cord: 2-	_	-	ъ.			F-						DI.	-te-		Ob.	-# P-	Destant
). Name		Min	FG M-A	3P M-A	FT M-A			nds		uls FD	TP	AS	то	ST	BIO	cks BA	+/-	1st FG9	oting By	
	_					-		-				_	_	_		DA.	7			
5 Hannah Stuelke	F	17:20	6-8	0-0	0-0	1	3	4	5	0	12	0	2	1	0	1		3PT		
Molly Davis	G	15:58	0-2	0-0	0-0	1	1	2	2	0	0	2	0	1	0	0	2	FT%		
Kate Martin	G	23:18	4-9	0-1	2-2	0	1	1	2	2	10	1	2	1	0	0	-5	2 <sup>nd</sup> FG9	6 6-16	37.5%
2 Caitlin Clark	G	40:00		5-16	13-17	0	8	8	2	16	44	6	1	0	1	3	4	3PT	% 0-6	0.0%
Gabbie Marshall	G	37:45	0-6	0-6	0-0	0	1	1	1	2	0	1	2	2	0	0	9	FT%	6-8	75%
Sydney Affolter		25:50	1-4	0-1	0-0	4	10	14	1	0	2	0	1	2	0	1	3	3rd FG9	6 6-16	37.5%
Sharon Goodman		22:34	2-4	0-0	0-0	2	1	3	3	1	4	0	2	0	0	1	-4	3РТ	% 3-5	60.0%
Kylie Feuerbach		17:08	2-4	1-2	3-3	2	1	3	2	3	8	1	1	1	1	0	3	FT%	5-5	100%
3 Jada Gyamfi		00:06	0-0	0-0	0-0	0	0	0	0	0	0	0	0	0	0	0	1	4th FG9	6 9-13	69.2%
am						5	6	11			0		1					3PT	% 2-6	33.3%
tals			28-68	6-26	18-22	15	32	47	18	24	80	11	12	8	2	6	4	FT%	7-9	77.8%
												Τe	chni	cal	Foul	s::N	ONE	GM FG9	6 28-6	8 41.2%
																		3PT	% 6-26	3 23.1%
																		FT%	18-2	2 81.8%
																		De	ad Ball R	ebounds: 2, (
iinia Tech - 76		Re	cord: 1-	1																

owa -	102		Re	cord: 1-	0													
				FG	3P	FT	Re	bou	ınds	Fo	uls	TP		то	от.	Blo	cks	+
NO.	Name		Min	M-A	M-A	M-A	OR	DR	тот	PF	FD	IP	AS	10	51	BS	ВА	+
45	Hannah Stuelke	F	18:34	9-10	1-2	3-3	4	5	9	0	6	22	2	2	2	0	0	4
40	Sharon Goodman	С	16:03	7-8	0-0	5-5	1	3	4	1	3	19	0	0	0	1	0	3
20	Kate Martin	G	19:21	3-6	0-2	2-2	1	3	4	0	2	8	3	1	1	0	1	4
22	Caitlin Clark	G	23:39	11-17	4-9	2-3	0	7	7	1	3	28	10	0	2	0	0	5
24	Gabbie Marshall	G	21:29	0-3	0-3	0-0	0	0	0	0	0	0	2	1	2	0	0	4
1	Molly Davis		20:28	1-3	0-1	1-2	1	4	5	2	2	3	4	1	0	1	0	1
44	Addison O'Grady		20:25	4-9	0-0	1-3	2	2	4	2	2	9	3	0	1	0	1	1
2	Taylor McCabe		16:35	0-5	0-4	0-0	0	3	3	0	0	0	0	2	0	0	0	
3	Sydney Affolter		14:27	4-6	1-3	2-3	1	5	6	1	3	11	2	0	1	0	0	1
4	Kylie Feuerbach		17:26	0-3	0-2	0-0	1	1	2	1	0	0	1	0	2	0	0	
13	Kennise Johnson		03:49	0-1	0-1	0-0	0	0	0	0	0	0	0	0	1	0	0	-
23	Jada Gyamfi		07:44	1-2	0-1	0-0	0	0	0	0	0	2	1	0	0	0	0	1
Tear	n						0	2	2			0		0				
Tota	ls			40-73	6-28	16-21	11	35	46	8	21	102	28	7	12	2	2	5
													Te	chni	ical	Foul	s::N	OI

+/-		Shooti	ng By Pe	riod
+/-	1 <sup>st</sup>	FG%	14-21	66.7%
48		3PT%	3-7	42.9%
31		FT%	4-6	66.7%
43	2 <sup>nd</sup>	FG%	10-20	50.0%
53		3PT%	1-8	12.5%
45		FT%	4-4	100%
19	3 <sup>rd</sup>	FG%	10-18	55.6%
16	Ш	3PT%	1-7	14.3%
7		FT%	4-5	80%
15	4 <sup>th</sup>	FG%	6-14	42.9%
7		3PT%	1-6	16.7%
-4		FT%	4-6	66.7%
0	GM	FG%	40-73	54.8%
		3PT%	6-28	21.4%
56	П	FT%	16-21	76.2%

				FG	3P	FT	Re	bou	nds	Fo	uls	TP	•	то	от.	Blo	cks	,
NO.	Name		Min	M-A	M-A	M-A	OR	DR	тот	PF	FD	IP	AS	10	51	BS	BA	+/-
4	Rose Micheaux	F	07:03	0-1	0-0	0-0	0	1	1	0	0	0	0	1	0	0	0	-9
33	Elizabeth Kitley	C	39:39	7-16	0-0	2-2	5	11	16	1	6	16	3	2	1	3	0	-4
5	Georgia Amoore	G	39:58	10-23	7-14	4-4	0	1	1	3	4	31	3	3	0	0	0	-4
11	Matilda Ekh	G	31:16	3-11	1-7	0-0	3	4	7	4	4	7	3	1	1	0	0	5
22	Cayla King	G	17:41	2-9	2-6	0-0	0	0	0	4	1	6	1	1	0	1	1	-2
20	Olivia Summiel		33:16	1-7	0-4	0-0	1	7	8	3	1	2	0	1	0	1	1	-3
1	Carleigh Wenzel		17:24	4-4	2-2	1-2	0	1	1	5	2	11	0	1	0	1	0	7
10	Carys Baker		13:22	1-1	1-1	0-0	0	0	0	4	0	3	0	2	0	0	0	-10
13	Clara Strack		00:21	0-0	0-0	0-0	1	0	1	0	0	0	0	0	0	0	0	0
eam	1						3	2	5			0		0				
otal	ls			28-72	13-34	7-8	13	27	40	24	18	76	10	12	2	6	2	-4
						•							т	echr	nical	Fou	ls::N	ON

,		Shooti	ng By Pe	eriod
-	1 <sup>st</sup>	FG%	7-18	38.9%
9		3PT%	3-9	33.3%
1		FT%	1-1	100%
1	2 <sup>nd</sup>	FG%	4-14	28.6%
;		3PT%	2-7	28.6%
2		FT%	4-5	80%
3	3 <sup>rd</sup>	FG%	6-18	33.3%
- 1		зрт%	2-6	33.3%
0		FT%	2-2	100%
Ц	4 <sup>th</sup>	FG%	11-22	50.0%
_		зрт%	6-12	50.0%
ŀ		FT%	0-0	0%
ΙE	GM	FG%	28-72	38.9%
		3PT%	13-34	38.2%
		FT%	7-8	87.5%
		Dead	Ball Rebo	unds: 0, 0

	FDU	UI
Biggest lead	0 (1 <sup>st</sup> 10:00)	61 (4 <sup>th</sup> 3:48)
Best Scoring Run	5(4 <sup>th</sup> 1:06)	16(2 <sup>nd</sup> 4:32)
Lead Changes	(	Ö
Times Tied		1
Time with Lead	00:00	39:42

Points from	FDU	UI	Perio	nd h	v Do	riod	Sac	rina
urnovers	7	23						TOT
Paint	16	66	FDU	47	-	13	_	46
Second Chance	4	13	FDU	17	/	13	9	46
ast Breaks	1	20	UI	25	25	25	17	102
Bench	19	25	UI	33	23	23	17	102

	UI	VT									
	_		Points from	UI	VT	Per	iod	bv P	erio	d Sc	oring
Biggest lead	12 (4 <sup>th</sup> 4:05)	7 (2 <sup>nd</sup> 4:53)	Turnovers	12	19						TOT
Best Scoring Run	8(2 <sup>nd</sup> 2:55)	8(1 <sup>st</sup> 2:15)	Paint	42	20						
Lead Changes	1	1	Second Chance	10	13	UI	15	18	20	27	80
Times Tied		5	Fast Breaks	21	0	VT	40	14	16	28	76
Time with Lead	29:30	07:28	Bench	14	16	VI	18	14	16	28	/6
	•				•	_					

lowa	- 94		Re	cord: 3	0																
				FG	3P	FT	Re	bοι	ınds	Fo	uls	ΤD	AS	Τ0	СТ	Blo	cks	+/-	Shoot	ing By Pe	eriod
NO.	Name		Min	M-A	M-A	M-A	OR	DR	TOT	PF	FD	IP	AS	10	31	BS	ВА	+/-	1st FG%	7-19	36.89
45	Hannah Stuelke	F	11:55	6-9	1-1	3-5	3	4	7	3	6	16	1	2	0	1	0	20	3PT%	2-12	16.79
1	Molly Davis	G	27:47	1-5	0-3	2-2	0	4	4	2	2	4	5	4	1	0	0	20	FT%	4-5	809
20	Kate Martin	G	24:04	4-8	0-3	1-2	0	8	8	2	1	9	0	0	1	0	1	30	2nd FG%	6-13	46.29
22	Caitlin Clark	G	31:27	6-13	2-5	10-12	0	10	10	1	11	24	11	3	1	0	1	33	3PT%	1-4	25.09
24	Gabbie Marshall	G	24:34	6-12	5-10	0-0	1	1	2	3	1	17	1	1	1	0	0	32	FT%	7-9	77.89
3	Sydney Affolter		18:45	0-1	0-1	2-4	2	6	8	2	2	2	2	1	0	0	1	27	3rd FG%	12-18	66.79
40	Sharon Goodman		13:50	3-4	0-0	0-0	1	3	4	3	0	6	1	2	0	1	0	22	3PT%	6-7	85.79
44	Addison O'Grady		17:20	2-2	0-0	3-4	1	1	2	2	3	7	1	2	0	1	0	5	FT%	5-7	71.49
4	Kylie Feuerbach		14:29	1-3	1-2	0-0	0	1	1	2	0	3	0	0	0	0	0	14	4th FG%	6-10	60.09
2	Taylor McCabe		09:46	2-2	2-2	0-0	0	2	2	4	0	6	0	1	0	0	0	4	3PT%	2-4	50.09
23	Jada Gyamfi		03:46	0-0	0-0	0-0	0	1	1	0	0	0	0	0	1	0	0	-1	FT%	5-8	62.59
13	Kennise Johnson		02:18	0-1	0-0	0-0	0	0	0	0	0	0	0	0	0	0	0	-1	GM FG%	31-60	51.79
Tear	n						1	3	4			0		1					3PT%	11-27	40.79
Tota	ls			31-60	11-27	21-29	9	44	53	24	26	94	22	17	5	3	3	41	FT%	21-29	72.49
													Te	chni	ical	Foul	s::N	ONE	Dead	Ball Rebo	ounds: 8.

S	+/-		Shooti	ng By Pe	eriod						
Α	+/-	1 <sup>st</sup>	FG%	7-19	36.8%						
0	20		3PT%	2-12	16.7%						
)	20		FT%	4-5	80%						
1	30	2 <sup>nd</sup>	FG%	6-13	46.2%						
1	33		3PT%	1-4	25.0%						
)	32		FT%	7-9	77.8%						
1	27	3 <sup>rd</sup>	FG%	12-18	66.7%						
)	22	Ш	3PT%	6-7	85.7%						
0	5		FT%	5-7	71.4%						
0	14	4 <sup>th</sup>	FG%	6-10	60.0%						
)	4	П	3PT%	2-4	50.0%						
)	-1		FT%	5-8	62.5%						
)	-1	GM	FG%	31-60	51.7%						
			3PT%	11-27	40.7%						
3	41		FT%	21-29	72.4%						
NONE Dead Ball Rebounds: 8, 1											

(ans	as St 65		Rec	cord: 3-4	)														_
				FG	3P	FT	Re	bou	nds	Fo	uls	TP	40	то	CT	Blo	cks	+/-	ıI
NO.	Name		Min	M-A	M-A	M-A	OR	DR	TOT	PF	FD	IP	AS	10	31	BS	BA	+/-	П
50	Ayoka Lee	С	27:20	9-14	0-0	4-4	4	8	12	3	3	22	0	0	1	2	0	6	П
3	Jaelyn Glenn	G	24:04	1-3	1-1	0-2	0	3	3	4	1	3	1	2	1	0	1	12	П
4	Serena Sundell	G	39:46	3-10	1-5	0-0	2	3	5	2	4	7	3	2	3	1	1	5	П
5	Brylee Glenn	G	10:36	1-3	0-1	0-0	0	0	0	2	0	2	1	2	0	0	0	3	П
12	Gabby Gregory	G	29:56	3-12	1-6	0-3	0	0	0	1	1	7	2	1	0	0	1	4	П
30	Gisela Sanchez		16:05	2-8	0-3	0-0	2	3	5	4	0	4	2	1	1	0	0	2	П
11	Taryn Sides		23:56	2-6	2-5	2-2	1	5	6	2	2	8	3	1	0	0	0	5	П
1	Zyanna Walker		28:17	5-10	1-2	1-1	1	2	3	2	1	12	2	0	0	0	1	-2	П
Tear	n			•			1	3	4			0		0					
Tota	ls			26-66	6-23	7-12	11	27	38	20	12	65	14	9	6	3	4	7	ıľ

	3110011	ing by re	
1 <sup>st</sup>	FG%	5-17	29.4%
	3PT%	3-8	37.5%
	FT%	0-0	0%
2 <sup>nd</sup>	FG%	6-17	35.3%
	3PT%	2-5	40.0%
	FT%	2-2	100%
3rd	FG%	6-16	37.5%
	3PT%	0-5	0.0%
	FT%	1-1	100%
4 <sup>th</sup>	FG%	9-16	56.3%
	3PT%	1-5	20.0%
	FT%	4-9	44.4%
GM	FG%	26-66	39.4%
	3PT%	6-23	26.1%
	FT%	7-12	58.3%

JNI -	53		Re	cord: 1-	-		_			_					_			_
				FG	3P	FT			ınds	Fo		ТР	AS	то	ST		cks	+/-
NO.	Name		Min	M-A	M-A	M-A	OR	DR	TOT	PF	FD					BS	BA	
42	Grace Boffeli	Т	18:12	4-8	0-1	3-7	3	3	6	3	5	11	1	2	0	0	1	-27
0	Maya McDermott	G	10:27	1-4	1-1	0-0	0	0	0	0	0	3	0	0	0	0	0	-18
2	Cailyn Morgan	G	09:38	0-3	0-2	1-2	0	2	2	4	1	1	0	2	0	0	0	-9
4	Emerson Green	G	25:09	1-12	1-4	1-2	1	2	3	1	3	4	0	0	2	0	0	-27
24	Kayba Laube	G	22:50	0-6	0-5	0-0	1	0	1	3	0	0	0	1	2	1	0	-33
13	Shateah Wetering		24:54	2-6	0-1	0-0	0	2	2	3	0	4	1	1	0	1	0	-26
14	Riley Wright		28:31	5-10	0-2	4-9	3	4	7	2	5	14	0	2	4	0	0	-19
22	Taryn Wharton		26:23	3-8	0-0	3-3	1	3	4	3	4	9	1	1	1	1	1	-29
32	Rachael Heittola		23:15	0-6	0-2	2-4	2	1	3	5	2	2	1	0	0	0	1	-15
23	Bri Robinson		05:30	0-0	0-0	5-6	0	0	0	2	4	5	0	1	0	0	0	0
3	Ellie Foster		03:46	0-1	0-1	0-0	0	0	0	0	0	0	0	0	0	0	0	0
33	Katy Reyerson		01:25	0-0	0-0	0-0	0	0	0	0	0	0	0	0	0	0	0	-2
Tear	n						0	3	3			0		0				
Tota	ls			16-64	2-19	19-33	11	20	31	26	24	53	4	10	9	3	3	-41

+/-	Shoo	oting By Po	eriod
<b>T</b> /-	1st FG%	4-18	22.2%
-27	3PT9	6 0-2	0.0%
-18	FT%	3-6	50%
-9	2 <sup>nd</sup> FG%	3-17	17.6%
-27	3PT9	6 1-6	16.7%
-33	FT%	7-10	70%
-26	3 <sup>rd</sup> FG%	5-14	35.7%
-19	3PT9	6 1-5	20.0%
-29	FT%	5-10	50%
-15	4th FG%	4-15	26.7%
0	3PT9	6 0-6	0.0%
0	FT%	4-7	57.1%
-2	GM FG%	16-64	25.0%
	3PT9	6 2-19	10.5%
-41	FT%	19-33	57.6%
ONE	Dea	d Ball Rebo	ounds: 6, 0

Iowa	- 58	Re	cord: 3-	-1														Dead
			FG	3P	FT	Re	ebou	ınds	Fo	uls	TP	40	то	СТ	Blo	cks	+/-	Shootii
NO.	Name	Min	M-A	M-A	M-A	OR	DR	TOT	PF	FD	IP	AS	10	31	BS	BA	+/-	1st FG%
45	Hannah Stuelke F	33:28	4-6	0-0	1-1	3	8	11	1	2	9	1	4	0	0	1	-10	3PT%
3	Sydney Affolter C	27:36	2-5	0-1	1-3	2	2	4	3	3	5	1	1	2	1	0	6	FT%
20	Kate Martin	20:19	0-3	0-2	0-0	3	5	8	4	2	0	1	3	0	2	0	-15	2 <sup>nd</sup> FG%
22	Caitlin Clark G	37:23	9-32	2-16	4-5	0	6	6	0	8	24	3	4	0	0	1	-8	3PT%
24	Gabbie Marshall G	24:04	1-4	0-1	0-0	1	2	3	2	1	2	3	1	1	0	0	-5	FT%
40	Sharon Goodman	18:22	2-3	0-0	2-4	4	4	8	0	2	6	0	1	1	0	0	-4	3rd FG%
1	Molly Davis	21:22	3-3	0-0	4-5	0	1	1	0	2	10	0	1	0	0	0	0	3PT%
4	Kylie Feuerbach	05:18	0-2	0-1	0-0	0	0	0	0	0	0	0	0	0	0	1	-3	FT%
44	Addison O'Grady	12:08	1-3	0-0	0-0	1	3	4	2	0	2	0	0	1	1	0	4	4th FG%
Tear	n					1	1	2			0		1		•			3PT%
Tota	ls		22-61	2-21	12-18	15	32	47	12	20	58	9	16	5	4	3	-7	FT%
	•											T	echn	ical	Fou	ls::N	ONE	GM FG% 3PT%

cks	+/-		Shooti	ng By Pe	eriod
ВА	+/-	1 <sup>st</sup>	FG%	4-16	25.0%
1	-10		3PT%	0-5	0.0%
0	6		FT%	5-7	71.4%
0	-15	2 <sup>nd</sup>	FG%	8-19	42.1%
1	-8		3PT%	1-5	20.0%
0	-5		FT%	0-1	0%
0	-4	3 <sup>rd</sup>	FG%	4-10	40.0%
0	0		зрт%	1-4	25.0%
1	-3		FT%	5-6	83.3%
0	4	4 <sup>th</sup>	FG%	6-16	37.5%
			3PT%	0-7	0.0%
3	-7		FT%	2-4	50%
s::N	ONE	GM	FG%	22-61	36.1%
			3PT%	2-21	9.5%
			FT%	12-18	66.7%

	UIA	UNI
Biggest lead	44 (4 <sup>th</sup> 2:43)	0 (1st 10:00)
Best Scoring Run	11(3 <sup>rd</sup> 8:15)	6(3 <sup>rd</sup> 7:32)
Lead Changes	(	)
Times Tied	(	)
Time with Lead	39:15	00:00

Points from	UIA	UNI	Peri	od l	by P	erioc	Sc	oring
Turnovers	11	11		1st	2nd	3rd	4th	TOT
Paint	40	24	UIA	-				٠.
Second Chance	18	3	UIA	20	20	35	19	94
Fast Breaks	20	1	UNI	- 1		40	1	
Bench	24	34	UNI	11	14	16	12	53

	KSU	UI		
			Points from	KSU
Biggest lead	7 (3 <sup>rd</sup> 5:58)	6 (4 <sup>th</sup> 9:04)	Turnovers	14
Best Scoring Run	12(4th 0:02)	13(4th 9:04)	Paint	32
Lead Changes		9	Second Chance	18
Times Tied			Fast Breaks	4
Time with Lead	18:05	13:21	Bench	24

ints from	KSU	ij	Pe	Period by Period Scoring								
irnovers	14	5			1st	2nd	3rd	4th	TOT			
int	32	30			10	40	40	-00	0.5			
cond Chance	18	9	KS	U	13	16	13	23	65			
st Breaks	4	2	U		10	17	14	14	EO			
ench	24	18	U		13	17	14	14	36			



**—** @IOWAWBB STATS

### **BOX SCORES (GAMES 5-8)**

				FG	3P	FT	Re	bou	nds	Fo	uls	TP	:	то		Blo	cks	
NO.	Name		Min	M-A	M-A	M-A	OR	DR	TOT	PF	FD	IP	AS	10	SI	BS	BA	+/-
14	Anna Miller	F	26:08	5-10	1-5	4-4	1	9	10	1	4	15	2	5	1	2	0	-10
32	Courtney Becker	F	27:36	5-5	0-0	0-0	2	0	2	0	2	10	3	1	0	0	0	-15
43	Grace Berg	F	29:45	8-12	1-4	2-2	1	3	4	2	1	19	5	5	0	1	0	-21
3	Taylor McAulay	G	23:48	4-10	0-3	2-3	5	3	8	0	3	10	4	2	2	0	0	-5
10	Katie Dinnebier	G	24:60	6-12	1-5	2-2	0	1	1	1	3	15	4	3	1	0	0	-7
4	Shannon Fornshell		13:16	2-6	1-5	0-0	1	1	2	3	1	5	0	1	0	0	0	-11
12	Ashley Ilams		16:38	1-4	1-4	0-0	0	2	2	0	0	3	0	3	0	0	0	-13
24	Anna Brown		18:48	2-5	2-4	2-2	0	0	0	1	1	8	4	1	1	0	1	-20
21	Ava Hawthorne		15:00	2-3	1-1	0-0	0	0	0	2	0	5	1	0	0	0	0	-16
22	Brooklin Dailey		02:32	0-1	0-0	0-0	0	0	0	0	0	0	0	0	0	0	1	3
1	Hannah Nilges		01:29	0-0	0-0	0-0	0	1	1	0	0	0	0	0	0	0	0	0
Tear	n						3	1	4			0		1				
Γota	ls			35-68	8-31	12-13	13	21	34	10	15	90	23	22	5	3	2	-23

Shooting By Period

1\*\* FG% 10-19 52-5%

5PT% 2-8 2-5.0%

5PT% 2-2 100%

2\*\* FG% 7-15 46.7%

3PT% 1-5 20.0%

3\*\* FG% 10-20 50.0%

3\*\* FT% 2-3 66.7%

4\*\* FG% 8-14 57.1%

3\*\* FT% 2-5 40.0%

FT% 6-100%

GM FG% 35-68 51.5%

3\*\* SF% 12-3%

Dead BM Rebounds: 0.0

				FG	3P	FT	Re	bοι	ınds	Fo	uls	1				Blo	cks	
NO.	Name		Min	M-A	M-A	M-A	OR	DR	тот	PF	FD	TP	AS	то	ST	BS	BA	+/-
30	Renna Schwieterman	F	22:39	1-3	1-3	0-0	0	2	2	1	0	3	2	4	1	0	0	-20
1	Shayla Sellers	G	14:29	2-6	1-2	0-0	2	2	4	5	1	5	1	4	0	0	1	-20
5	Audra Emmerson	G	31:06	3-7	2-5	0-0	0	2	2	1	0	8	1	1	1	0	0	-31
12	Destinee Marshall	G	16:35	1-4	1-1	0-0	0	0	0	1	0	3	0	1	1	0	0	-21
13	Amellia Bromenschenkel	G	32:09	6-11	2-5	2-2	1	5	6	1	1	16	2	1	0	0	1	-38
4	Ryin Ott		18:00	1-4	1-3	0-0	1	2	3	2	1	3	0	1	0	0	1	-14
14	Erin Woodson		24:25	3-11	0-3	6-6	2	2	4	3	3	12	1	1	0	0	1	-21
32	Sydney Graber		15:29	1-4	0-0	0-0	2	2	4	3	2	2	2	1	2	0	2	-14
0	Klea Kaci		18:13	2-11	1-7	2-2	1	0	1	0	1	7	1	5	0	1	1	-7
3	Lauryn Stover		06:55	0-3	0-0	0-0	1	0	1	2	0	0	0	0	0	0	1	-9
Tear	n						3	1	4			0		0				_
Tota	ls			20-64	9-29	10-10	13	18	31	19	9	59	10	19	5	1	8	-39
										-			Te	echn	ical	Fou	ls::N	ONI

+/-		Shooti	ng By P	eriod
+/-	1 <sup>st</sup>	FG%	7-14	50.0%
-20		3PT%	4-8	50.0%
-20		FT%	2-2	100%
-31	2 <sup>nd</sup>	FG%	6-18	33.3%
-21		3PT%	2-6	33.3%
-38		FT%	2-2	100%
-14	3 <sup>rd</sup>	FG%	2-18	11.1%
-21	Ш	3PT%	2-12	16.7%
-14		FT%	0-0	0%
-7	4 <sup>th</sup>	FG%	5-14	35.7%
-9		3PT%	1-3	33.3%
		FT%	6-6	100%
-39	GM	FG%	20-64	31.3%
ONE	1	3PT%	9-29	31.0%
		FT%	10-10	100.0%

				FG	3P	FT	Re	bou	nds	Fo	uls	TP	AS			Blo	cks	
NO.	Name		Min	M-A	M-A	M-A	OR	DR	тот	PF	FD	IP	AS	10	SI	BS	ВА	+/-
45	Hannah Stuelke	F	13:02	2-3	0-0	0-0	1	0	1	2	0	4	1	1	1	0	0	-3
1	Molly Davis	G	27:27	4-6	2-2	0-0	0	0	0	1	0	10	3	1	0	0	0	9
20	Kate Martin	G	24:08	10-12	3-4	2-2	1	3	4	2	1	25	3	3	1	0	0	12
22	Caitlin Clark	G	30:29	14-22	5-11	2-2	0	6	6	2	3	35	10	3	7	0	1	25
24	Gabbie Marshall	G	22:56	0-3	0-3	0-0	0	1	1	0	0	0	2	0	1	0	0	12
3	Sydney Affolter		21:12	2-3	0-0	1-2	0	4	4	1	2	5	4	0	4	0	1	28
40	Sharon Goodman		15:18	7-11	0-0	1-1	2	1	3	5	2	15	0	2	1	1	0	21
4	Kylie Feuerbach		18:49	2-2	1-1	2-2	0	0	0	0	1	7	0	1	1	0	0	10
44	Addison O'Grady		10:17	1-4	0-0	2-2	0	3	3	1	1	4	3	1	0	0	1	0
2	Taylor McCabe		11:18	2-3	2-3	0-0	0	1	1	0	0	6	1	0	0	1	0	7
13	Kennise Johnson		02:32	0-0	0-0	0-0	0	0	0	1	0	0	0	0	0	0	0	-3
23	Jada Gyamfi		02:32	1-1	0-0	0-0	0	0	0	0	0	2	0	0	0	0	0	-3
Tean	n						1	2	3			0		1				
Γota	ls			45-70	13-24	10-11	5	21	26	15	10	113	27	13	16	2	3	23

+/-			ng By Pe	riod
T/-	1 <sup>st</sup>	FG%	15-20	75.0%
ယံ		3PT%	4-7	57.1%
9		FT%	3-4	75%
12	2 <sup>nd</sup>	FG%	11-20	55.0%
25		зрт%	2-6	33.3%
12		FT%	3-3	100%
28	3 <sup>rd</sup>	FG%	10-17	58.8%
21		3PT%	4-6	66.7%
10		FT%	0-0	0%
0	4th	FG%	9-13	69.2%
7		зрт%	3-5	60.0%
-3		FT%	4-4	100%
-3	GM	FG%	45-70	64.3%
		3PT%	13-24	54.2%
23		FT%	10-11	90.9%
NE		Dead	Ball Rebo	unds: 0, 0

				FG	3P	FT	Do	hou	nds	Eο	uls					Blo	cke	
NO.	Name		Min	M-A	M-A	M-A			TOT		FD	TP	AS	то	ST	BS	BA	+/
45	Hannah Stuelke	F	16:08	6-10	0-0	1-1	3	5	8	1	2	13	0	1	1	0	1	16
1	Molly Davis	G	26:36	1-4	0-3	0-0	2	1	3	1	2	2	3	0	1	0	0	36
20	Kate Martin	G	20:45	4-4	1-1	0-0	2	3	5	0	0	9	3	2	0	3	0	25
22	Caitlin Clark	G	22:30	8-13	6-9	7-9	0	3	3	1	6	29	8	5	3	0	0	32
24	Gabbie Marshall	G	26:39	2-5	2-4	0-0	0	0	0	1	0	6	3	2	2	0	0	34
3	Sydney Affolter		19:44	2-4	0-0	3-4	2	7	9	1	2	7	1	0	1	1	0	9
40	Sharon Goodman		10:50	6-7	0-0	4-7	2	1	3	1	4	16	1	0	1	0	0	22
4	Kylie Feuerbach		20:33	0-6	0-5	0-0	0	4	4	0	0	0	1	0	0	0	0	7
2	Taylor McCabe		13:32	1-4	1-4	2-2	0	0	0	1	1	5	1	1	0	0	0	8
44	Addison O'Grady		08:19	2-2	0-0	0-0	0	2	2	1	0	4	0	1	0	2	0	2
23	Jada Gyamfi		06:12	2-3	1-1	0-0	1	1	2	0	1	5	1	1	0	1	0	1
34	AJ Ediger		04:43	0-0	0-0	0-0	0	0	0	2	0	0	0	2	1	1	0	-1
13	Kennise Johnson		03:29	1-1	0-0	0-0	0	1	1	0	1	2	0	1	0	0	0	0
Tear	n						1	2	3			0		0				
Tota	ıls			35-63	11-27	17-23	13	30	43	10	19	98	22	16	10	8	1	39

	Shoot	ing By Pe	eriod
/-	1st FG%	10-18	55.6%
6	3PT%	3-6	50.0%
16	FT%	7-10	70%
29	2 <sup>nd</sup> FG%	9-16	56.3%
32	3PT%	3-7	42.9%
34	FT%	1-1	100%
9	3rd FG%	6-12	50.0%
2	3PT%	2-7	28.6%
7	FT%	8-10	80%
В	4th FG%	10-17	58.8%
2	3PT%	3-7	42.9%
1	FT%	1-2	50%
1	GM FG%	35-63	55.6%
0	3PT%	11-27	40.7%
	FT%	17-23	73.9%

	DRK	UI
Biggest lead	4 (1st 6:26)	28 (4 <sup>th</sup> 6:17)
Best Scoring Run	5(3 <sup>rd</sup> 8:41)	12(2 <sup>nd</sup> 0:00)
Lead Changes		4
Times Tied		7
Time with Lead	02:14	35:26

Points from	DRK	J	Period by Period Scoring												
urnovers	14	29		1st	2nd	3rd	4th	TOT							
Paint	52	60	DRK	٠.				90							
Second Chance	15	11	DHK	24	17	25	24	90							
ast Breaks	17	29		07	07	0.4	0.5	113							
Bench	21	39	UI	3/	21	24	25	113							

	PFW	IOW
Biggest lead	1 (1st 9:34)	44 (4 <sup>th</sup> 7:10)
Best Scoring Run	7(4th 0:42)	22(4 <sup>th</sup> 7:10)
Lead Changes		4
Times Tied		3
Time with Lead	00:42	38:10

oints from	PFW	IOW													
ırnovers	11	24			1st	2nd	3rd	4th	TOT						
aint	18	44		PFW	00	40	٠	17	59						
econd Chance	7	19		PFW	20	16	ь	17	59						
st Breaks	2	4		IOW	20	22	22	24	00						
ench	24	39		IOW	30	22	22	24	98						

owa	- 100		Re	cord: 6-	1													
				FG	3P	FT	Re	bou	ınds	Fo	uls	TP	AS	то	от	Blo	cks	+/
NO.	Name		Min	M-A	M-A	M-A	OR	DR	TOT	PF	FD	IP	AS	10	51	BS	BA	+/
40	Sharon Goodman	С	17:44	3-3	0-0	2-2	1	4	5	2	2	8	1	1	0	1	0	30
1	Molly Davis	G	26:11	3-4	0-1	1-1	1	4	5	2	1	7	6	4	0	0	0	42
20	Kate Martin	G	18:43	5-10	1-4	0-0	2	3	5	0	1	11	6	0	1	1	0	40
22	Caitlin Clark	G	25:33	7-14	4-8	3-4	2	4	6	1	7	21	6	6	0	0	0	42
24	Gabbie Marshall	G	23:03	4-5	4-5	0-0	0	1	1	0	0	12	1	1	1	0	0	47
3	Sydney Affolter		17:48	4-4	3-3	1-1	0	4	4	1	2	12	1	3	1	0	0	21
44	Addison O'Grady		13:21	2-3	0-0	0-0	1	3	4	4	0	4	1	1	0	0	0	20
4	Kylie Feuerbach		20:30	2-5	2-4	1-2	1	2	3	1	1	7	1	3	0	0	0	2
2	Taylor McCabe		13:59	6-7	6-7	0-0	0	1	1	1	1	18	0	3	1	0	0	-15
23	Jada Gyamfi		07:03	0-3	0-1	0-0	1	1	2	3	0	0	0	1	0	0	0	-14
34	AJ Ediger		08:55	0-1	0-0	0-0	1	3	4	3	3	0	0	1	0	0	0	-12
13	Kennise Johnson		07:10	0-0	0-0	0-0	0	0	0	1	0	0	2	0	0	0	0	-13
Tear	n						1	2	3			0		0				
Tota	ls			36-59	20-33	8-10	11	32	43	19	18	100	25	24	4	2	0	38
													Τe	chn	ical	Fou	ls::N	ON

1 <sup>st</sup>	FG%	9-16	56.3%
	зрт%	5-10	50.0%
	FT%	3-3	100%
2 <sup>nd</sup>	FG%	12-18	66.7%
	3PT%	3-5	60.0%
	FT%	2-3	66.7%
3 <sup>rd</sup>	FG%	7-13	53.8%
	3PT%	5-9	55.6%
	FT%	2-2	100%
4 <sup>th</sup>	FG%	8-12	66.7%
	3PT%	7-9	77.8%
	FT%	1-2	50%
GM	FG%	36-59	61.0%
	3PT%	20-33	60.6%
l	FT%	8-10	80.0%
	2 <sup>nd</sup> 3 <sup>rd</sup> 4 <sup>th</sup>	FT% 2nd FG% 3PT% FT% 3rd FG% 3PT% FT% 4th FG% 3PT% FT% GM FG% 3PT% FT%	2 <sup>nd</sup> FG% 12-18 3PT% 3-5 FT% 2-3 3rd FG% 7-13 3PT% 6-9 FT% 2-2 4 <sup>th</sup> FG% 8-12 3PT% 7-9 FT% 1-2 GM FG% 36-59 3PT% 20-33

owa	- 77		Re	cord: 7-	1													
				FG	3P	FT	Re	bou	nds	Fo	uls	TP	AS	то	СТ	Blo	cks	+/-
NO.	Name		Min	M-A	M-A	M-A	OR	DR	TOT	PF	FD	11-	AS	10	31	BS	BA	+/-
40	Sharon Goodman	C	17:50	4-6	0-0	0-0	1	5	6	5	1	8	0	1	0	1	0	-1
1	Molly Davis	G	35:10	5-9	1-2	2-2	0	4	4	1	1	13	4	0	1	0	0	2
20	Kate Martin	G	35:23	4-6	2-4	1-2	3	7	10	1	2	11	1	1	1	0	0	10
22	Caitlin Clark	G	38:51	10-25	7-16	5-8	1	4	5	1	7	32	6	2	3	0	0	9
24	Gabbie Marshall	G	31:37	1-7	1-6	0-0	0	0	0	0	1	3	1	1	0	0	0	1
3	Sydney Affolter		14:35	0-3	0-2	1-2	0	3	3	3	1	1	1	0	1	0	1	1
44	Addison O'Grady		14:16	2-5	0-0	2-2	0	2	2	3	2	6	0	0	0	0	1	17
4	Kylie Feuerbach		07:56	1-2	1-1	0-0	0	0	0	0	0	3	0	0	0	0	0	5
34	AJ Ediger		01:36	0-0	0-0	0-0	0	0	0	0	0	0	0	1	0	0	0	-5
2	Taylor McCabe		02:46	0-1	0-1	0-0	0	0	0	0	0	0	0	0	0	0	0	-4
Tear	n						3	2	5			0		0				
Tota	ls			27-64	12-32	11-16	8	27	35	14	15	77	13	6	6	1	2	7

	Shooti	ng By Pe	riod
1 <sup>st</sup>	FG%	9-18	50.0%
	зрт%	4-9	44.4%
	FT%	5-6	83.3%
2 <sup>nd</sup>	FG%	5-15	33.3%
	зрт%	2-8	25.0%
	FT%	0-0	0%
3 <sup>rd</sup>	FG%	9-17	52.9%
	3PT%	4-9	44.4%
	FT%	2-2	100%
4 <sup>th</sup>	FG%	4-14	28.6%
	3PT%	2-6	33.3%
	FT%	4-8	50%
GM	FG%	27-64	42.2%
	3PT%	12-32	37.5%
	FT%	11-16	68.8%

GCU	- 62		Re	cord: 4-	2													
				FG	3P	FT	Re	bou	nds	Fo	uls	ΤP	40	то	от	Blo	cks	+/-
NO.	Name		Min	M-A	M-A	M-A	OR	DR	TOT	PF	FD	IP	AS	10	51	BS	BA	+/-
5	Ajulu Thatha	F	17:15	1-7	0-3	6-6	2	1	3	1	3	8	0	0	1	0	1	-13
24	Uju Ezeudu	F	18:43	2-6	1-2	4-4	1	2	3	2	2	9	0	3	4	0	0	-23
2	Sofia Persson	G	17:55	1-1	0-0	0-0	0	0	0	2	0	2	1	2	1	0	0	-16
4	Dolly Cairns	G	22:44	5-10	3-7	0-0	0	0	0	1	0	13	0	3	1	0	0	-42
11	Maddie Antenucci	G	23:45	1-4	0-1	0-0	0	3	3	1	1	2	0	2	1	0	0	-38
21	Kierra Adams		18:23	0-3	0-2	0-0	0	1	1	3	1	0	2	2	0	0	0	-19
22	Brylee Bartram		17:54	0-5	0-5	0-0	0	0	0	0	0	0	0	0	0	0	0	-25
12	Alyssa Jimenez		13:45	1-3	1-3	2-2	0	0	0	1	1	5	0	1	3	0	0	-15
3	Cerina Rolle		16:07	3-5	1-2	0-0	2	0	2	1	2	7	2	2	2	0	0	5
20	Maca Retamales		17:55	5-10	1-5	5-8	0	2	2	1	9	16	1	1	0	0	1	-2
14	Shekinah Guthrie		09:37	0-2	0-0	0-0	1	1	2	5	0	0	0	0	0	0	0	-6
10	Jordan Campbell		05:57	0-1	0-1	0-0	0	0	0	0	0	0	0	0	0	0	0	4
Tean	n		•	•			2	2	4			0		1				
Tota	ls			19-57	7-31	17-20	8	12	20	18	19	62	6	17	13	0	2	-38

Shooti	ng By Pe	riod
1 <sup>st</sup> FG%	3-12	25.0%
3PT%	2-9	22.2%
FT%	0-0	0%
2 <sup>nd</sup> FG%	3-14	21.4%
3PT%	1-9	11.1%
FT%	4-4	100%
3rd FG%	6-16	37.5%
3PT%	1-5	20.0%
FT%	10-10	100%
4th FG%	7-15	46.7%
3PT%	3-8	37.5%
FT%	3-6	50%
GM FG%	19-57	33.3%
3PT%	7-31	22.6%
FT%	17-20	85.0%

													AS					+/-
NO.	Name		Min	M-A	M-A	M-A	OR	DR	TOT	PF	FD	IP	AS	10	51	BS	BA	+/-
50	Ayoka Lee	О	33:35	8-13	0-0	2-6	0	7	7	1	6	18	0	3	0	1	1	3
3	Jaelyn Glenn	G	32:55	2-4	2-4	0-0	0	1	1	4	0	6	2	2	1	0	0	0
4	Serena Sundell	G	33:54	8-14	2-5	0-0	1	5	6	2	1	18	6	1	1	0	0	-6
5	Brylee Glenn	G	13:32	1-3	1-2	0-0	0	2	2	1	2	3	0	0	0	0	0	-8
12	Gabby Gregory	G	27:29	3-8	2-6	0-2	2	3	5	1	3	8	7	0	0	0	0	-7
1	Zyanna Walker		22:20	5-7	1-2	0-0	0	1	1	0	0	11	0	3	1	0	0	-6
21	Eliza Maupin		02:16	0-0	0-0	1-2	0	0	0	2	1	1	0	2	0	1	0	-9
30	Gisela Sanchez		26:28	2-8	0-3	1-1	1	9	10	2	1	5	0	0	2	0	0	1
11	Taryn Sides		06:06	0-1	0-1	0-0	0	2	2	1	0	0	1	1	0	0	0	-1
15	Heavenly Greer		01:25	0-0	0-0	0-0	0	0	0	1	0	0	0	0	0	0	0	-2
Tear	n						0	2	2			0		0				
Tota	ls			29-58	8-23	4-11	4	32	36	15	14	70	16	12	5	2	1	-7
									To	echr	ical	Fou	s::N	ONE				

1	Shoot	ing By Pe	riod
ı	1st FG%	6-14	42.9%
1	3PT%	2-5	40.0%
ı	FT%	1-4	25%
l	2 <sup>nd</sup> FG%	10-16	62.5%
ı	3PT%	3-7	42.9%
ı	FT%	0-1	0%
ı	3rd FG%	7-15	46.7%
ı	3PT%	1-5	20.0%
ı	FT%	1-1	100%
ı	4th FG%	6-13	46.2%
1	3PT%	2-6	33.3%
1	FT%	2-5	40%
	GM FG%	29-58	50.0%
Ξ		8-23	34.8%
	FT%	4-11	36.4%

	IOW	FGC
Biggest lead	47 (4 <sup>th</sup> 4:29)	1 (1st 8:38)
Best Scoring Run	14(1 <sup>st</sup> 1:13)	9(4 <sup>th</sup> 2:23)
Lead Changes	2	!
Times Tied	1	
Time with Lead	39:26	00:17

Points from	IOW	FGC	Perio	od b	y Pe	riod	Sco	ring
Turnovers	19	30		1st	2nd	3rd	4th	TOT
Paint	30	24						
Second Chance	8	9	IOW	26	29	21	24	100
Fast Breaks	3	6	FGC	•		00	00	
Bench	41	28	FGC	8	11	23	20	62

	IOW	KSU
Biggest lead	13 (1 <sup>st</sup> 0:51)	2 (3 <sup>rd</sup> 7:10)
Best Scoring Run	8(3 <sup>rd</sup> 5:57)	11(2 <sup>nd</sup> 5:15)
Lead Changes	1	0
Times Tied		3
Time with Lead	35:38	03:06

oints from	IOW	KSU	Peri	od b	y Pe	riod	Sco	ring
urnovers	9	7		1st	2nd	3rd	4th	TOT
aint	30	38	IOW					-
econd Chance	10	5	IOW	2/	12	24	14	//
ast Breaks	6	0	KSU	15	22	16	16	70
lonoh	10	17	NOU	13	23	10	10	70

hawkeyesports.com



**-** @IOWAWBB STATS

# BOX SCORES (GAMES 9-12)

Bowli	ng Green - 65		Re	cord: 5-	2																
				FG	3P	FT	Re	bou	ınds	Fo	uls	TP	40	то	от	Blo	cks	+/-	Shoot	ing By P	eriod
NO.	Name		Min	M-A	M-A	M-A	OR	DR	TOT	PF	FD	11-	АЗ	10	31	BS	BA	+/-	1 <sup>st</sup> FG%	6-14	42.9
13	Olivia Hill	F	32:13	1-3	1-2	0-0	1	1	2	2	2	3	0	1	2	1	1	-31	3PT%	3-7	42.9
32	Erika Porter	F	13:37	0-1	0-0	2-2	1	0	1	1	1	2	0	0	0	1	0	-8	FT%	1-2	509
1	Amy Velasco	G	36:07	5-14	1-4	0-0	2	1	3	4	0	11	6	1	0	0	1	-36	2 <sup>nd</sup> FG%	5-21	23.8
10	Paige Kohler	G	25:08	2-10	1-4	2-2	0	2	2	4	1	7	1	4	1	0	1	-22	3PT%	2-9	22.2
25	Lexi Fleming	G	38:39	8-22	4-14	4-4	3	4	7	0	5	24	2	2	3	0	2	-32	FT%	4-4	1009
3	Sophie Dziekan		18:21	4-6	0-0	1-2	1	2	3	3	1	9	0	2	0	0	0	-18	3rd FG%	6-18	33.3
0	Morgan Sharps		31:42	4-13	1-7	0-0	0	3	3	0	1	9	0	0	1	0	1	-18	3PT%	1-7	14.39
11	Taya Ellis		02:10	0-0	0-0	0-0	0	0	0	0	0	0	0	1	0	0	0	-3	FT%	2-2	1009
14	Keiryn McGuff		02:02	0-1	0-0	0-0	0	0	0	1	0	0	0	0	0	0	0	-2	4th FG%	7-17	41.2
Tean	n						5	1	6			0		2					3PT%	2-8	25.09
Tota	ls			24-70	8-31	9-10	13	14	27	15	11	65	9	13	7	2	6	-34	FT%	2-2	100
					•	•							Т	echr	nical	Fou	ls::N	ONE	GM FG%	24-70	34.39
																			3PT%	8-31	25.89

owa-	- 99		Red	ord: 8-1															
				FG	3P	FT	Re	bou	ınds	Fo	uls	TP	Λς.	то	ęт	Blo	cks	+/-	ı İ
NO.	Name		Min	M-A	M-A	M-A	OR	DR	TOT	PF	FD		73		٥.	BS	BA	T/-	ı
40	Sharon Goodman	О	25:56	5-8	0-0	2-2	2	9	11	1	2	12	2	4	0	1	1	28	ì
1	Molly Davis	G	26:12	2-3	1-1	0-0	2	2	4	0	3	5	4	2	0	0	0	17	ı
20	Kate Martin	G	23:21	7-9	0-1	3-4	0	5	5	0	2	17	3	2	0	3	1	27	ı
22	Caitlin Clark	G	31:44	10-20	2-11	2-3	0	7	7	3	3	24	11	4	0	2	0	35	ı
24	Gabbie Marshall	G	23:20	2-4	2-3	0-0	0	2	2	2	0	6	1	0	0	0	0	14	ı
3	Sydney Affolter		19:47	7-7	0-0	0-1	2	2	4	1	2	14	3	0	3	0	0	11	ı
4	Kylie Feuerbach		17:54	0-0	0-0	0-0	0	0	0	3	0	0	2	2	0	0	0	18	ı
44	Addison O'Grady		11:51	4-5	0-0	2-4	2	1	3	1	3	10	1	0	0	0	0	6	ı
2	Taylor McCabe		09:56	0-1	0-0	0-0	0	0	0	0	0	0	1	0	1	0	0	8	ı
23	Jada Gyamfi		05:33	3-3	1-1	0-0	0	0	0	0	0	7	1	0	0	0	0	6	ı
13	Kennise Johnson		02:13	0-0	0-0	0-0	0	0	0	0	0	0	0	0	0	0	0	0	
34	AJ Ediger		02:13	2-3	0-0	0-0	1	0	1	0	0	4	0	0	0	0	0	0	ı
Tear	n						1	6	7			0		0					

12-18
4-6
1-1
9-16
0-4
1-2
10-13
0-2
4-7
11-16
2-5
3-4
42-63
6-17
9-14 riod 66.7% 66.7% 100% 56.3% 0.0% 50% 76.9% 0.0% 57.1% 68.8% 40.0% 75% 66.7% 35.3% 64.3% at FG%
3PT%
FT%
ad FG%
3PT%
FT%
d FG%
3PT%
FT%
FT%
FT%
SPT%
FT%
FT%
FT%
FT%

3	0-0	0-0	1	U	1	U	0	4	0	0	U	0	U	L
			1	6	7			0		0				
63	6-17	9-14	10	34	44	11	15	99	29	14	4	6	2	I
									Te	echn	ical	Fouls	::N	
_			_			_								
Р	oints	from		BG	U	ı	Per	iod	by P	erio	d Sc	oring		
Т	urnov	rers		12	21	0		1st	2nd	3rd	4th	TOT	1	
P	aint			28	7:	2						0.5	1	
S	econ	d Char	nce	7	14	4	BG	16	16	15	18	65		
F	ast B	reaks		9	19	Э	UI	29	19	24	27	99	1	
В	ench			18	3	5	01	29	19	24	21	99		

				FG	3P	FT	Do	hou	ınds	Eο	uls					Blo	cks	
NO.	Name		Min	M-A	M-A	M-A			TOT		FD	TP	AS	то	ST	BS	BA	+/-
40	Sharon Goodman	С	19:37	1-3	0-0	0-0	1	5	6	2	0	2	0	1	1	4	0	14
1	Molly Davis	G	33:22	1-3	0-2	0-0	1	4	5	1	0	2	3	1	2	0	0	10
20	Kate Martin	G	27:34	6-12	2-3	2-2	0	4	4	3	3	16	1	3	3	1	1	11
22	Caitlin Clark	G	38:49	12-31	6-16	5-5	2	7	9	4	5	35	5	3	0	0	0	6
24	Gabbie Marshall	G	28:12	0-5	0-5	0-0	0	2	2	1	0	0	2	0	0	0	0	10
3	Sydney Affolter		24:12	1-3	0-2	5-6	0	5	5	1	4	7	1	0	3	0	0	1
45	Hannah Stuelke		13:25	1-4	1-2	2-2	4	2	6	3	4	5	0	1	0	0	0	-3
44	Addison O'Grady		03:01	0-0	0-0	0-0	0	1	1	0	0	0	0	0	0	0	0	-3
4	Kylie Feuerbach		04:44	0-1	0-0	0-0	0	1	1	0	0	0	1	0	0	0	0	-2
2	Taylor McCabe		07:04	0-1	0-1	0-0	0	0	0	0	0	0	0	0	0	0	0	1
Tear	n						1	2	3			0		0				
Tota	ls			22-63	9-31	14-15	9	33	42	15	16	67	13	9	9	5	1	9

				FG	3P	FT	Re	bou	nds	Fo	uls	TP	AS	то.		Blo	cks	.,
NO.	Name		Min	M-A	M-A	M-A	OR	DR	тот	PF	FD	IP	AS	10	SI	BS	BA	+/-
5	Nyamer Diew	F	38:02	4-10	1-1	0-0	1	4	5	5	1	9	0	1	0	0	0	-6
24	Addy Brown	F	38:02	5-12	1-5	3-4	1	11	12	3	4	14	5	3	2	1	0	-6
55	Audi Crooks	С	25:03	4-10	1-2	6-8	2	8	10	1	4	15	1	2	0	0	3	-6
13	Hannah Belanger	G	34:48	4-10	0-4	0-0	0	1	1	1	0	8	4	1	0	0	0	-11
23	Kelsey Joens	G	14:42	1-6	0-2	0-0	3	1	4	2	3	2	0	2	1	0	2	-15
0	Isnelle Natabou		06:22	1-3	0-0	0-0	1	1	2	0	0	2	0	0	0	0	0	-5
2	Arianna Jackson		24:59	1-2	1-2	0-0	0	1	1	2	1	3	4	1	1	0	0	0
1	Jalynn Bristow		18:02	2-11	1-4	0-0	3	3	6	2	2	5	0	1	0	0	0	4
Tear	n						0	2	2			0		0				
Tota	ls			22-64	5-20	9-12	11	32	43	16	15	58	14	11	4	1	5	-9

Technical Fouls::NON

	Charati	ng By Pe	
ш			
15	t FG%	6-18	33.3%
	3PT%	3-9	33.3%
	FT%	3-4	75%
2 <sup>n</sup>	d FG%	7-14	50.0%
Ш	3PT%	2-4	50.0%
П	FT%	0-0	0%
311	FG%	5-17	29.4%
Ш	3PT%	0-2	0.0%
l I	FT%	1-2	50%
4 <sup>tl</sup>	FG%	4-15	26.7%
H	3PT%	0-5	0.0%
	FT%	5-6	83.3%
GI	M FG%	22-64	34.4%
	3PT%	5-20	25.0%
L	FT%	9-12	75.0%
	Dead	Ball Rebo	unds: 1, 0

8-19 4-9 1-1

42.1% 44.4% 100% 22.2% 25.0% 100% 26.7% 33.3% 100% 54.5% 0.0% 87.5% 34.9% 29.0% 93.3% 4-18 3-12 2-2 4-15 2-6 4-4 6-11 0-4 7-8 22-63 9-31 14-15

	IOWA	ISU									
			Points from	IOWA	ISU	Perio	d b	/ Per	hoi	Sco	rina
	- ( /	2 (1 <sup>st</sup> 2:32)	Turnovers	13	9						TOT
Best Scoring Run	8(1st 0:15)	8(4 <sup>th</sup> 4:30)	Paint	20	24						
Lead Changes	1	2	Second Chance	8	13	IOWA	21	13	14	19	67
Times Tied	9	9	Fast Breaks	7	0	ISU	18	16		40	58
Time with Lead	29:01	02:50	Bench	12	10	150	18	16	11	13	58

				FG	3P	FT	De	harr	nds	Fo	la					Blo	aka		Charat	ng By Pe	and as all
												TP	AS	то	ST			+/-			
NO.	Name		Min	M-A	M-A	M-A	OR	DR	TOT	PF	FD					BS	BA		1 <sup>st</sup> FG%	8-19	42.1%
40	Sharon Goodman	С	07:08	2-3	0-0	0-0	2	1	3	2	0	4	0	2	1	1	0	-4	3PT%	0-5	0.0%
1	Molly Davis	G	16:13	0-1	0-1	2-2	1	2	3	2	2	2	4	1	1	0	0	-1	FT%	5-8	62.5%
20	Kate Martin	G	29:21	2-9	1-5	1-2	1	0	1	2	1	6	1	1	1	0	0	8	2 <sup>nd</sup> FG%	8-19	42.1%
22	Caitlin Clark	G	35:05	11-19	4-8	2-2	1	8	9	1	5	28	5	4	0	0	0	14	3PT%	3-9	33.3%
24	Gabbie Marshall	G	24:53	1-4	1-3	0-0	0	2	2	1	1	3	0	1	4	0	0	21	FT%	3-4	75%
45	Hannah Stuelke		26:15	8-16	0-0	5-8	1	2	3	0	6	21	3	0	2	0	3	22	3rd FG%	10-15	66.7%
3	Sydney Affolter		23:31	3-5	0-1	1-2	4	8	12	2	2	7	4	1	1	0	1	38	3PT%	4-5	80.0%
2	Taylor McCabe		11:30	2-2	2-2	0-0	0	1	1	0	0	6	2	0	0	0	0	3	FT%	3-4	75%
4	Kylie Feuerbach		15:48	3-4	1-2	1-1	0	2	2	3	3	8	1	2	1	1	0	8	4th FG%	7-13	53.8%
44	Addison O'Grady		04:17	1-2	0-0	0-0	0	0	0	1	0	2	1	1	0	0	0	5	3PT%	2-3	66.7%
23	Jada Gyamfi		02:26	0-0	0-0	0-0	0	0	0	0	0	0	0	2	0	0	0	-1	FT%	1-1	100%
34	AJ Ediger		02:20	0-1	0-0	0-0	0	0	0	0	0	0	0	0	0	0	0	-1	GM FG%	33-66	50.0%
13	Kennise Johnson		01:13	0-0	0-0	0-0	0	0	0	1	0	0	0	0	0	0	0	-2	3PT%	9-22	40.9%
Tear	n			•			1	3	4			0		0					FT%	12-17	70.6%
Tota	ls			33-66	9-22	12-17	11	29	40	15	20	87	21	15	11	2	4	22	Dead	Ball Rebo	
										•			Te	chn	ical	Foul	s::N	ONE			

Nisco	onsin - 65		Re	cord: 5-	4 (0-1)																
				FG	3P	FT	Re	bou	nds	Fo	uls	f	AS	τ0	<b>O</b> T	Blo	cks	+/-	Shootii	ng By Pe	erioc
NO.	Name		Min	M-A	M-A	M-A	OR	DR	тот	PF	FD	IP	AS	10	51	BS	BA	+/-	1st FG%	7-14	50
25	Serah Williams	F	17:05	6-9	0-1	3-4	2	6	8	4	4	15	2	3	1	1	0	-6	3PT%	2-3	66
3	Brooke Schramek	G	33:55	3-11	1-4	0-0	0	6	6	4	0	7	2	1	2	0	0	-17	FT%	5-8	62
13	Ronnie Porter	G	39:10	7-12	1-3	2-2	4	3	7	2	2	17	3	5	1	0	0	-23	2 <sup>nd</sup> FG%	5-13	38
15	Sania Copeland	G	37:29	4-10	1-6	4-5	0	1	1	1	3	13	1	2	4	1	0	-19	3PT%	1-5	20
24	Natalie Leuzinger	G	20:22	1-4	0-1	0-0	3	0	3	4	1	2	0	0	1	0	0	9	FT%	1-1	- 1
10	Halle Douglass		18:55	1-5	0-1	1-2	1	5	6	2	1	3	2	1	1	1	1	-10	3rd FG%	8-20	40
23	D'Yanis Jimenez		25:40	2-8	1-3	3-5	1	1	2	2	4	8	2	4	1	0	1	-36	3PT%	1-7	14
5	Leena Patibandla		00:40	0-0	0-0	0-0	0	0	0	0	0	0	0	1	0	0	0	-3	FT%	1-2	
11	Ana Guillen		06:44	0-2	0-1	0-0	0	2	2	1	0	0	1	1	0	1	0	-5	4th FG%	4-14	28
Tear	n			•	•	•	0	1	1			0		0		•			3PT%	0-5	-
Tota	ils			24-61	4-20	13-18	11	25	36	20	15	65	13	18	11	4	2	-22	FT%	6-7	85
					•								Te	chn	ical	Fou	ls::N	ONE	GM FG%	24-61	39
																			3PT%	4-20	20
																			FT%	13-18	72

	UI	UW	Points from	UI	UW	-			D.				1
Biggest lead	24 (4 <sup>th</sup> 1:14)	6 (1 <sup>st</sup> 5:59)	Turnovers	21	23	۲						oring TOT	
Best Scoring Run	8(2 <sup>nd</sup> 5:23)	5(2 <sup>nd</sup> 8:17)		46	36	H		_					ł
Lead Changes	5	,	Second Chance	14	13	ľ	וו	21	22	27	1/	87	ı
Times Tied	4	1	Fast Breaks	15	11		۱۸/	21	12	10	14	65	İ
Time with Lead	26:59	11:25	Bench	44	11	١	vv	21	12	10	144	65	ı

				FG	3P	FT	Re	hou	ınds	Fo	uls					Blo	cks			Shooti	na Bv Pe	riod
NO.	Name		Min	M-A	M-A	M-A		DR		PF		TP	AS	то	ST	BS	BA	+/-	15	t FG%	7-19	36.8
10	Jordana Reisma	F	18:33	0-0	0-0	0-0	0	1	1	3	1	0	0	0	1	0	0	-6	T.	3PT%	2-3	66.7
0	Mickayla Perdue	G	35:52	8-14	5-7	3-4	0	1	1	2	2	24	2	4	1	0	0	-33		FT%	2-2	100
11	Colbi Maples	G	28:32	6-20	2-4	4-6	0	0	0	4	3	18	6	4	1	0	1	-21	21	d FG%	7-17	41.2
12	Sara Guerreiro	G	27:48	4-7	0-0	2-2	1	3	4	2	1	10	1	2	2	0	0	-23	F	3PT%	4-8	50.0
13	Carmen Villalobos	G	30:15	5-9	3-6	0-0	2	3	5	3	2	13	2	2	3	2	1	-32		FT%	0-0	
22	Faith Burch		10:03	0-1	0-0	0-0	0	2	2	3	0	0	0	1	0	0	0	-8	2r	d FG%	5-14	35.7
1	Brooklyn Fort-Davis		07:34	0-3	0-0	0-0	0	0	0	3	1	0	0	1	1	0	0	-3	ľ	3PT%	1-2	50.0
14	Filippa Goula		06:30	1-1	0-0	2-2	0	0	0	0	1	4	1	0	1	0	0	-2		FT%	6-8	75
24	Paulina Hernandez		11:28	0-1	0-0	0-0	0	2	2	1	0	0	0	1	0	1	0	-18	at	h FG%	8-12	66.7
3	Shadiya Thomas		09:06	0-2	0-0	0-0	0	1	1	0	0	0	0	0	0	0	0	-2	•	3PT%	3-4	75.0
4	Grace Ellis		08:00	0-0	0-0	0-0	0	0	0	1	0	0	0	1	0	0	0	-4		FT%	3-4	75.0
5	Kali Howard		06:20	3-4	0-0	0-0	0	1	1	2	2	6	0	1	1	0	0	7	G	M FG%	27-62	43.5
Tear	n		•		•	•	3	1	4			0		0					-	3PT%	10-17	58.8
Tota	ls			27-62	10-17	11-14	6	15	21	24	12	75	12	17	11	3	2	-29		FT%	11-14	78.6
4 Io	wa - 104		Re	cord: 1	1-1								Te	chn	ical	Foul	ls::N	ONE	_	Dead	Ball Rebo	unds:
	wa - 104			cord: 1	1-1 3P	FT	Re	bou	nds	Foi	ıls	TP		•••		Foul	s::N	ONE	_	Dead	Ball Rebo	unds
	wa - 104 Name		Min	cord: 1 FG M-A	1-1 3P M-A	FT M-A	Re	bou	nds TOT	Foi	ıls FD	TP	AS	TO	ical	Foul Blo	s::N	one	15	Dead	Ball Rebo	unds:
	wa - 104  Name Sharon Goodman	С	Min 16:41	cord: 1 FG M-A 3-4	1-1 3P M-A 0-0	FT M-A 2-2	Re or	bou DR 7	nds TOT	Foi PF	ils FD	<b>TP</b>	AS 0	TO 2	ST 1	Foul Bio BS	ocks BA	+/- 7	15	Shootii # FG% 3PT%	ng By Pe 7-18 3-8	riod 38. 37.
NO. 40 1	wa - 104  Name  Sharon Goodman  Molly Davis	G	Min 16:41 22:48	cord: 1 FG M-A 3-4 4-6	1-1 3P M-A 0-0 1-1	FT M-A 2-2 0-0	Re or 3	bou DR 7	nds тот 10	For PF 3	Ils FD 1	<b>TP</b> 8 9	AS 0 3	TO 2 2	ST 1 2	Blo BS 1	DCKS BA 0 0	+/- 7 28	15	Shootli	Ball Rebo	riod 38.1
NO. 40 1 20	wa - 104  Name  Sharon Goodman  Molly Davis Kate Martin	G	Min 16:41 22:48 21:55	cord: 1 FG M-A 3-4 4-6 3-8	1-1 3P M-A 0-0 1-1 0-0	FT M-A 2-2 0-0 9-9	Re or 3 0 2	bou DR 7 0 4	nds TOT 10 0 6	For PF 3 0 1	Ils FD 1 0 6	TP 8 9 15	AS 0 3 5	TO 2 2	ST 1 2 1	Blo BS 1 0 0	DCKS BA 0 0	+/- 7 28 24	Ĺ	Shootii # FG% 3PT%	ng By Pe 7-18 3-8	38.1 37.1
NO. 40 1 20 22	wa - 104  Name Sharon Goodman Molly Davis Kate Martin Caitlin Clark	G G	Min 16:41 22:48 21:55 30:36	cord: 1 FG M-A 3-4 4-6 3-8 13-21	1-1 3P M-A 0-0 1-1 0-0 9-16	FT M-A 2-2 0-0 9-9 3-3	Re or 3 0 2	DR 7 0 4 5	nds TOT 10 0 6 5	For PF 3 0 1 3	Ils FD 1 0 6 5	TP 8 9 15 38	AS 0 3 5 5	TO 2 2 1 9	ST 1 2 1 2	Blo BS 1 0 0	BA 0 0 0	+/- 7 28 24 35	Ĺ	Shootii  FG% 3PT% FT%  GFG% 3PT%	ng By Pe 7-18 3-8 9-10 9-16 1-5	38.1 37.1 91 56.2
NO. 40 1 20 22 24	wa - 104  Name Sharon Goodman Molly Davis Kate Martin Caitlin Clark Gabbie Marshall	G G	Min 16:41 22:48 21:55 30:36 21:31	cord: 1 FG M-A 3-4 4-6 3-8 13-21 2-8	1-1 3P M-A 0-0 1-1 0-0 9-16 0-6	FT M-A 2-2 0-0 9-9 3-3 1-2	Re OR 3 0 2 0	7 0 4 5	nds TOT 10 0 6 5 0	For PF 3 0 1 3 0	1 0 6 5 2	TP 8 9 15 38 5	AS 0 3 5 5	TO 2 2 1 9 0	ST 1 2 1 2 2	Blo BS 1 0 0 0 0	0 0 0 0	+/- 7 28 24 35 27	2 <sup>r</sup>	Shootling FG% 3PT% FG% 3PT% FT% FF%	ng By Pe 7-18 3-8 9-10 9-16	38.1 37.1 91 56.2
NO. 40 1 20 22 24 45	wa - 104  Name  Sharon Goodman  Molly Davis  Kate Martin  Caitlin Clark  Gabbie Marshall  Hannah Stuelike	G G	Min 16:41 22:48 21:55 30:36 21:31 16:59	cord: 1 FG M-A 3-4 4-6 3-8 13-21 2-8 6-9	1-1 3P M-A 0-0 1-1 0-0 9-16 0-6 0-0	FT M-A 2-2 0-0 9-9 3-3 1-2 5-6	Re or 3 0 2 0 0 6	DR 7 0 4 5 0 7	nds TOT 10 0 6 5 0 13	Foi PF 3 0 1 3 0	1 0 6 5 2 5	TP 8 9 15 38 5 17	0 3 5 5 1	TO 2 2 1 9 0 0	ST 1 2 1 2 2 2	Bic BS 1 0 0 0 0 0 0 0	0 0 0 0 0 0	+/- 7 28 24 35 27 29	2 <sup>r</sup>	Shootii  FG% 3PT% FT%  GFG% 3PT%	ng By Pe 7-18 3-8 9-10 9-16 1-5	unds:
NO. 40 1 20 22 24 45 3	wa - 104  Name Sharon Goodman Molly Davis Kate Martin Caitlin Clark Gabbie Marshall Hannah Stuelke Sydney Affolter	G G	Min 16:41 22:48 21:55 30:36 21:31 16:59 23:00	cord: 1 FG M-A 3-4 4-6 3-8 13-21 2-8 6-9 1-2	1-1 3P M-A 0-0 1-1 0-0 9-16 0-6 0-0 0-1	FT M-A 2-2 0-0 9-9 3-3 1-2 5-6 4-4	Re OR 3 0 2 0 0 6 4	5 0 4 5 0 7	nds TOT 10 0 6 5 0 13 6	For pr 3 0 1 3 0 1 0	1 0 6 5 2 5 2	TP 8 9 15 38 5 17 6	AS 0 3 5 5 1 1 3	TO 2 2 1 9 0 0 1	ST 1 2 1 2 2 2 2 2	BIG BS 1 0 0 0 0 0	0 0 0 0 0 0 0	+/- 7 28 24 35 27 29 13	2 <sup>r</sup>	Shootling FG% 3PT% FG% 3PT% FT% FF%	7-18 3-8 9-10 9-16 1-5 8-8	38.9 37.9 56.3 20.1
NO. 40 1 20 22 24 45 3 4	wa - 104  Name Sharon Goodman Molly Davis Kate Martin Caitlin Clark Gabbie Marshall Hannah Stuelke Sydney Alfolter Kylie Feuerbach	G G	Min 16:41 22:48 21:55 30:36 21:31 16:59 23:00 19:37	cord: 1 FG M-A 3-4 4-6 3-8 13-21 2-8 6-9 1-2 0-2	1-1 3P M-A 0-0 1-1 0-0 9-16 0-6 0-0 0-1 0-2	FT M-A 2-2 0-0 9-9 3-3 1-2 5-6 4-4 2-2	Re or 3 0 2 0 0 6 4 0	DR 7 0 4 5 0 7 2 0	nds TOT 10 0 6 5 0 13 6 0	For PF 3 0 1 3 0 1 0 3	1 0 6 5 2 5 2 1	TP  8  9 15 38 5 17 6 2	AS 0 3 5 5 1 1 3	TO 2 2 1 9 0 0 1 2	ST 1 2 1 2 2 2 2 0	Bic BS 1 0 0 0 0 0 0 1	0 0 0 0 0 0 0 0	+/- 7 28 24 35 27 29 13 1	2 <sup>r</sup>	Shooting FG% 3PT% FT% 3PT% FT% dd FG% FG%	7-18 3-8 9-10 9-16 1-5 8-8 11-19	38.1 37.1 90 56.3 20.1 100
NO. 40 1 20 22 24 45 3 4	wa - 104  Name Sharon Goodman Molly Davis Kate Martin Caitlin Clark Gabbie Marshall Hannah Stuelke Sydney Affolter Kylie Feuerbach Taylor McCabe	G G	Min 16:41 22:48 21:55 30:36 21:31 16:59 23:00 19:37 12:32	cord: 1 FG M-A 3-4 4-6 3-8 13-21 2-8 6-9 1-2 0-2 0-4	1-1 3P M-A 0-0 1-1 0-0 9-16 0-6 0-0 0-1 0-2 0-4	FT M-A 2-2 0-0 9-9 3-3 1-2 5-6 4-4 2-2 0-0	Re or 3 0 2 0 0 6 4 0 0	DR 7 0 4 5 0 7 2 0 1	nds TOT 10 0 6 5 0 13 6 0 1	For PF 3 0 1 3 0 1 0 3 0 0	1 0 6 5 2 5 1 1	TP  8  9  15  38  5  17  6  2  0	0 3 5 1 1 3 1 0	TO 2 2 1 9 0 0 1 2 1	ST 1 2 1 2 2 2 0 0	BIG BS 1 0 0 0 0 0 0 1	0 0 0 0 0 0 0 0 0	+/- 7 28 24 35 27 29 13 1 -2	2 <sup>r</sup>	Shooting FG% 3PT% FT% SPT% FT% FG% 3PT% FT% SPT% FT% SPT% FF% SPT% SPT% SPT% SPT% SPT% SPT% SPT% SPT	7-18 3-8 9-10 9-16 1-5 8-8 11-19 3-9	38.1 37.1 90 56.1 20.1 100 57.1 33.1 85.1
NO. 40 1 20 22 24 45 3 4 2 44	wa - 104  Name Sharon Goodman Molly Davis Kate Martin Caltlin Clark Gabbie Marshall Hannah Stuelke Sydney Alfolter Taylor McCabe Addison O'Grady	G G	Min 16:41 22:48 21:55 30:36 21:31 16:59 23:00 19:37 12:32 03:46	cord: 1 FG M-A 3-4 4-6 3-8 13-21 2-8 6-9 1-2 0-2 0-4 1-1	1-1 3P M-A 0-0 1-1 0-0 9-16 0-6 0-0 0-1 0-2 0-4 0-0	FT M-A 2-2 0-0 9-9 3-3 1-2 5-6 4-4 2-2 0-0 0-0	Re OR 3 0 2 0 0 6 4 0 0 0	DR 7 0 4 5 0 7 2 0 1 0	nds TOT 10 0 6 5 0 13 6 0 1	For pp 3 0 1 3 0 1 0 3 0 0 0	1 0 6 5 2 5 2 1 1 1	TP  8  9  15  38  5  17  6  2  0  2	AS 0 3 5 5 1 1 3 1 0 0	TO 2 2 1 9 0 0 1 2 1 0	ST 1 2 1 2 2 2 2 0 0 0	Bld BS 1 0 0 0 0 0 0 1 0 0 0 0	0 0 0 0 0 0 0 0 0 0 0 0 0 0 0 0 0 0 0	+/- 7 28 24 35 27 29 13 1 -2 -5	2 <sup>r</sup>	Dead  Shootliit FG% 3PT% FT% ad FG% 3PT% FT% d FG% 3PT% FT% FF%	7-18 3-8 9-10 9-16 1-5 8-8 11-19 3-9 6-7	38.5 37.5 90 56.3 20.1 100 57.5 33.3 85.3
NO. 40 1 20 22 24 45 3 4 2 44 23	wa - 104  Name Sharon Goodman Molly Davis Kate Martin Catllin Clark Gabbie Marshall Hannah Stuelke Sydney Alfolter Kylie Feuerbach Taylor McCabe Addison O'Grady Jada Gyamfi	G G	Min 16:41 22:48 21:55 30:36 21:31 16:59 23:00 19:37 12:32 03:46 05:27	cord: 1 FG M-A 3-4 4-6 3-8 13-21 2-8 6-9 1-2 0-2 0-4 1-1 1-1	1-1 3P M-A 0-0 1-1 0-0 9-16 0-6 0-0 0-1 0-2 0-4 0-0 0-0	FT M-A 2-2 0-0 9-9 3-3 1-2 5-6 4-4 2-2 0-0 0-0	Re OR 3 0 2 0 0 6 4 0 0 0 1	DR 7 0 4 5 0 7 2 0 1 0 1	nds TOT 10 0 6 5 0 13 6 0 1 0	For PF 3 0 1 3 0 1 0 3 0 0 1	1 0 6 5 2 5 2 1 1 0	TP 8 9 15 38 5 17 6 2 0 2 2	AS 0 3 5 5 1 1 3 1 0 0 0 0	TO 2 2 1 9 0 0 1 2 1 0 0	ST 1 2 2 2 2 0 0 0 0 0	Bio Bs 1 0 0 0 0 0 0 1 0 0 0 0 0 0 0 0 0 0 0	0 0 0 0 0 0 0 0 0 0 0 0 0 0 0 0 0 0 0	+/- 7 28 24 35 27 29 13 1 -2 -5 -8	2 <sup>r</sup>	Dead  Shootli of FG% 3PT% FT% d FG% 3PT% FT% FT% d FG% 3PT% FT% h FG%	7-18 3-8 9-10 9-16 1-5 8-8 11-19 3-9 6-7 7-14	38.5 37.5 90 56.3 20.6 100 57.5 33.3 85.3
NO. 40 1 20 22 24 45 3 4 2 44 23 13	wa - 104  Name Sharon Goodman Molly Davis Kate Martin Caitlin Clark Gabbie Marshall Hannah Stuelke Sydney Alfolter Taylor McCabe Addison O'Grady Jada Gyamfi Kennise Johnson	G G	Min 16:41 22:48 21:55 30:36 21:31 16:59 23:00 19:37 12:32 03:46 05:27 02:34	Cord: 1 FG M-A 3-4 4-6 3-8 13-21 2-8 6-9 1-2 0-2 0-4 1-1 1-1 0-1	1-1 3P M-A 0-0 1-1 0-0 9-16 0-6 0-0 0-1 0-2 0-4 0-0 0-0 0-1	FT M-A 2-2 0-0 9-9 3-3 1-2 5-6 4-4 2-2 0-0 0-0 0-0	Re or 3 0 2 0 0 6 4 0 0 0 1 0	7 0 4 5 0 7 2 0 1 0 1	nds TOT 10 0 6 5 0 13 6 0 1 0 2 1	For pf 3 0 1 3 0 1 0 3 0 0 1 1 1	1 0 6 5 2 5 2 1 1 1 0 0	TP 8 9 15 38 5 17 6 2 0 2 2 0	AS 0 3 5 5 1 1 3 1 0 0 0 0	TO 2 2 1 9 0 0 1 2 1 0 0 0 1	ST 1 2 2 2 2 0 0 0 0 0 0 0	Bld BS 1 0 0 0 0 0 1 0 0 0 0 0 0 0 0 0 0 0 0	0 0 0 0 0 0 0 0 0 0 0 0 0 0 0 0 0 0 0	+/- 7 28 24 35 27 29 13 1 -2 -5 -8 -2	2 <sup>r</sup> 3 <sup>r</sup>	Dead  Shootling FG% 3PT% FT% 4d FG% 3PT% FT% 4d FG% 3PT% FT% FT% FT% AD FG% 3PT% FT% AD FG% 3PT% FT% AD FG% 3PT%	7-18 3-8 9-10 9-16 1-5 8-8 11-19 3-9 6-7 7-14 3-9	38.5 37.5 90 56.3 20.6 100 57.5 33.3
NO. 40 1 20 22 24 45 3 4 2 44 23 13 34	wa - 104  Name Sharon Goodman Molly Davis Kate Martin Cattlin Clark Gabbie Marshall Hannah Stuelke Sydney Affolter Kylie Feuerbach Taylor McCabe Addison O'Grady Jada Gyamfi Kennise Johnson AJ Ediger	G G	Min 16:41 22:48 21:55 30:36 21:31 16:59 23:00 19:37 12:32 03:46 05:27	cord: 1 FG M-A 3-4 4-6 3-8 13-21 2-8 6-9 1-2 0-2 0-4 1-1 1-1	1-1 3P M-A 0-0 1-1 0-0 9-16 0-6 0-0 0-1 0-2 0-4 0-0 0-0	FT M-A 2-2 0-0 9-9 3-3 1-2 5-6 4-4 2-2 0-0 0-0	Re or 3 0 2 0 0 6 4 0 0 0 1 0 0 0	7 0 4 5 0 7 2 0 1 0 1 1	nds TOT 10 0 6 5 0 13 6 0 1 0 2 1 0	For PF 3 0 1 3 0 1 0 3 0 0 1	1 0 6 5 2 5 2 1 1 0	TP  8  9  15  38  5  17  6  2  0  0  0	AS 0 3 5 5 1 1 3 1 0 0 0 0	TO 2 2 1 9 0 0 1 2 1 0 0 1 0 0 1 0 0	ST 1 2 2 2 2 0 0 0 0 0	Bio Bs 1 0 0 0 0 0 0 1 0 0 0 0 0 0 0 0 0 0 0	0 0 0 0 0 0 0 0 0 0 0 0 0 0 0 0 0 0 0	+/- 7 28 24 35 27 29 13 1 -2 -5 -8	2 <sup>r</sup> 3 <sup>r</sup>	Dead  Shootlit FG% 3PT% FT% 3PT% FT% 3PT% FT% 3PT% 5PT% 5PT% 5PT% 5PT% 5PT% 5PT% 5PT%	7-18 3-8 9-10 9-16 1-5 8-8 11-19 3-9 6-7 7-14 3-9 3-3	38.9 37.9 56.3 20.1 101 57.1 33.3 85.3 50.1
NO. 40 1 20 22 24 45 3 4 2 44 23 13	wa - 104  Name Sharon Goodman Molly Davis Kate Martin Cattlin Clark Gabbie Marshall Hannah Stuelke Sydney Affolter Kylie Feuerbach Taylor McCabe Addison O'Grady Jada Gyamfi Kennise Johnson AJ Ediger	G G	Min 16:41 22:48 21:55 30:36 21:31 16:59 23:00 19:37 12:32 03:46 05:27 02:34	Cord: 1 FG M-A 3-4 4-6 3-8 13-21 2-8 6-9 1-2 0-2 0-4 1-1 1-1 0-1	1-1 3P M-A 0-0 1-1 0-0 9-16 0-6 0-0 0-1 0-2 0-4 0-0 0-0 0-1 0-0	FT M-A 2-2 0-0 9-9 3-3 1-2 5-6 4-4 2-2 0-0 0-0 0-0	Re or 3 0 2 0 0 6 4 0 0 0 1 0	7 0 4 5 0 7 2 0 1 0 1	nds TOT 10 0 6 5 0 13 6 0 1 0 2 1 0 5	For pf 3 0 1 3 0 1 0 3 0 0 1 1 1	1 0 6 5 2 5 2 1 1 1 0 0 0	TP 8 9 15 38 5 17 6 2 0 2 2 0	AS 0 3 5 5 1 1 3 1 0 0 0 0	TO 2 2 1 9 0 0 1 2 1 0 0 0 1	ST 1 2 2 2 2 0 0 0 0 0 0 0	Bld BS 1 0 0 0 0 0 1 0 0 0 0 0 0 0 0 0 0 0 0	0 0 0 0 0 0 0 0 0 0 0 0 0 0 0 0 0 0 0	+/- 7 28 24 35 27 29 13 1 -2 -5 -8 -2	2 <sup>r</sup> 3 <sup>r</sup>	Dead  Shootli  FG% 3PT% FT% ad FG% 3PT% FT% FF% 4 FG% 3PT% FT% BFG% 3PT% FT% MFG%	Ball Rebo  7-18 3-8 9-10 9-16 1-5 8-8 11-19 3-9 6-7 7-14 3-9 3-3 34-67	seriod 38. 37. 9 56. 20. 10 57. 33. 85. 50. 33. 10 50.

	CSU	IOWA	Points from	CGII	IOWA	· ·		_		_	
Biggest lead	0 (45] 40,00)	27 (4th E-44)	Turnovers		-	Perio					
Diggest icua	0 (1 10.00)	37 (4 3.41)	Turnovers	19	20		1st	2nd	3rd	4th	TOT
Best Scoring Run	8(4 <sup>th</sup> 8:42)	11(3 <sup>rd</sup> 0:31)	Paint	22	44						
Lead Changes		D	Second Chance	2	20	CSU	18	18	17	22	75
Times Tied		1	Fast Breaks	13	16	IOWA	00	07	3	~	104
Time with Lead	00:00	39:28	Bench	10	29	IOWA	26	2/	31	20	104



Biggest lead

0 (1<sup>st</sup> 10:00) 36 (4<sup>th</sup> 1:14) Best Scoring Run 6(1st 3:41) 15(1st 4:22)



**-** @IOWAWBB STATS

30.0% 0.0% 0% 36.8% 33.3% 100% 35.0% 14.3% 60% 66.7% 0.0% 66.7% 39.4% 15.8% 6-20 0-4 0-0 7-19 2-6 3-3 7-20 1-7 3-5 8-12 0-2 6-9 28-71 3-19

## BOX SCORES (GAMES 13-16)

			FG	3P	FT	Re	bou	ınds	Fo	uls	TP	40	то	ет.	Blo	cks	+/-	Shootii
NO.	Name	Min	M-A	M-A	M-A	OR	DR	TOT	PF	FD	IP	AS	10	51	BS	BA	+/-	1 <sup>st</sup> FG%
15	Sitori Tanin	08:29	1-1	0-0	0-0	0	3	3	4	0	2	1	2	0	0	0	-6	3PT%
3	Alyssa Fisher C	38:35	5-14	2-7	0-0	0	4	4	2	2	12	1	2	1	0	0	-28	FT%
5	Thoranna Kika Hodge-Carr	14:57	3-7	2-3	0-0	0	3	3	3	1	8	3	4	2	0	2	-15	2 <sup>nd</sup> FG% 3PT%
10	Ali Berg C	26:28	1-6	1-5	0-0	0	2	2	2	0	3	0	1	1	0	1	-13	FT%
12	Sam Galanopoulos C	36:15	6-11	2-6	0-0	0	1	1	3	0	14	4	3	0	0	0	-30	ard FG%
41	Emma Nolan	17:16	5-10	3-7	2-4	1	1	2	2	5	15	0	2	1	0	0	-12	3°- PG/8
1	Aaliyah Moore	12:28	0-3	0-0	0-0	1	2	3	1	1	0	1	2	1	0	0	-9	5P1% FT%
13	Kira Chivers	10:59	0-0	0-0	0-0	0	0	0	1	0	0	3	2	0	0	0	-3	
14	Sophia Nolan	22:42	3-10	1-5	2-3	0	5	5	3	4	9	3	2	1	1	0	-7	4th FG%
4	Audrey Deptula	09:22	2-2	2-2	0-0	1	0	1	2	0	6	0	2	0	0	0	-18	3PT%
25	Mallory Ramage	02:29	0-0	0-0	0-0	0	0	0	0	0	0	0	1	0	0	0	-4	FT%
Tear	n					0	3	3			0		0					GM FG% 3PT%
Tota	ls		26-64	13-35	4-7	3	24	27	23	13	69	16	23	7	1	3	-29	3P1% FT%

	Shooti	ng By Pe	riod
1 <sup>st</sup>	FG%	8-19	42.1%
	3PT%	3-11	27.3%
	FT%	0-0	0%
2 <sup>nd</sup>	FG%	10-15	66.7%
	3PT%	5-8	62.5%
	FT%	2-3	66.7%
3 <sup>rd</sup>	FG%	5-13	38.5%
	3PT%	3-6	50.0%
	FT%	2-4	50%
4 <sup>th</sup>	FG%	3-17	17.6%
	3PT%	2-10	20.0%
	FT%	0-0	0%
GM	FG%	26-64	40.6%
	3PT%	13-35	37.1%
	FT%	4-7	57.1%

7-17 1-5 6-7 10-18 3-6 7-8 10-18 2-6 6-8 8-17 1-7 2-4 35-70 7-24 21-27 41.2% 20.0% 85.7% 55.6% 50.0% 87.5% 55.6% 33.3% 47.1% 47.1% 50% 50.0% 29.2% 77.8%

				FG	3P	FT	Re	bοι	ınds	Fo	uls	ΤP	AS	τ0	от	Blo	cks	,	Shootin
NO.	Name		Min	M-A	M-A	M-A	OR	DR	TOT	PF	FD	IP	AS	10	51	BS	BA	+/-	1st FG%
24	Mallory Heyer	F	34:01	3-8	2-5	0-0	3	2	5	1	0	8	0	0	2	0	1	-29	3PT%
25	Grace Grocholski	F	37:17	3-9	1-6	0-0	1	4	5	2	2	7	2	4	1	0	0	-25	FT%
52	Sophie Hart	С	24:25	6-11	0-0	1-4	2	4	6	4	3	13	0	3	2	0	0	-13	2 <sup>nd</sup> FG%
3	Amaya Battle	G	31:36	7-17	0-1	2-2	1	2	3	2	2	16	5	2	5	0	0	-19	3PT%
10	Mara Braun	G	35:41	4-16	0-5	7-7	1	4	5	1	5	15	5	1	0	0	1	-27	FT%
41	Niamya Holloway		13:53	1-3	0-0	1-2	3	2	5	3	3	3	1	0	0	0	0	1	3rd FG%
30	Janay Sanders		10:01	4-7	0-2	1-2	0	1	1	3	2	9	1	1	0	0	0	-4	3PT%
1	Ayianna Johnson		07:41	0-0	0-0	0-0	0	0	0	2	0	0	0	1	2	0	0	-5	FT%
12	Ajok Madol		04:19	0-0	0-0	0-0	0	0	0	0	0	0	0	1	0	0	0	4	4th FG%
34	McKynnlie Dalan		01:06	0-0	0-0	0-0	0	0	0	0	0	0	0	0	0	0	0	2	3PT%
Tean	n						0	2	2			0		0					FT%
Tota	ls			28-71	3-19	12-17	11	21	32	18	17	71	14	13	12	0	2	-23	GM FG%
													Te	echn	ical	Fou	ls::N	ONE	3PT%
																			FT%

																				F176	12-17	70.0%
																				Dead	Ball Rebo	ounds: 3, 0
owa	- 94		Re	cord: 13	3-1 (2-0)														_			
				FG	3P	FT	Re	bou	ınds	Fo	uls	TD	AS	то.	ет	Blo	cks	+/-		Shooti	ng By Pe	riod
NO.	Name		Min	M-A	M-A	M-A	OR	DR	TOT	PF	FD	110	AS	10	31	BS	BA	+/-	1 <sup>st</sup>	FG%	10-19	52.6%
45	Hannah Stuelke	F	22:55	9-10	0-0	1-3	2	6	8	2	5	19	1	1	0	0	0	20		3PT%	3-10	30.0%
1	Molly Davis	G	19:53	0-1	0-1	2-2	0	2	2	5	1	2	2	1	1	0	0	7		FT%	2-3	66.7%
20	Kate Martin	G	24:28	5-7	1-2	2-2	0	6	6	0	1	13	3	1	1	0	0	30	2 <sup>no</sup>	FG%	9-15	60.0%
22	Caitlin Clark	G	32:28	13-22	8-16	1-3	0	5	5	2	3	35	10	9	2	2	0	29		3PT%	2-7	28.6%
24	Gabbie Marshall	G	29:54	0-2	0-2	0-0	0	1	1	1	1	0	4	1	1	0	0	32		FT%	4-6	66.7%
3	Sydney Affolter		19:16	2-5	0-2	4-4	1	5	6	0	2	8	2	0	0	0	0	-1	3rd	FG%	10-15	66.7%
4	Kylie Feuerbach		18:55	2-5	1-3	0-2	2	2	4	3	1	5	1	3	2	0	0	10	ľ	3PT%	5-8	62.5%
40	Sharon Goodman		08:08	1-1	0-0	0-2	0	4	4	1	2	2	0	0	0	0	0	8		FT%	2-5	40%
44	Addison O'Grady		04:38	2-4	0-0	0-0	1	1	2	2	0	4	0	0	0	0	0	-1	4th	FG%	6-11	54.5%
2	Taylor McCabe		06:28	1-2	1-2	2-2	0	0	0	1	1	5	0	1	0	0	0	-7	1	3PT%	1-4	25.0%
13	Kennise Johnson		04:19	0-0	0-0	1-2	0	0	0	0	1	1	0	0	0	0	0	-4		FT%	5-8	62.5%
23	Jada Gyamfi		04:19	0-1	0-1	0-0	0	0	0	0	0	0	0	1	0	0	0	-4	GN	FG%	35-60	58.3%
34	AJ Ediger		04:19	0-0	0-0	0-0	0	1	1	0	0	0	0	0	1	0	0	-4	1	3PT%	11-29	37.9%
Tear	n						3	1	4			0		0					1	FT%	13-22	59.1%
Tota	ıls			35-60	11-29	13-22	9	34	43	17	18	94	23	18	8	2	0	23	_	Dead	Ball Rebo	ounds: 4. 0
				•		•							Ta	ahn	laal I	Earri	e··N/	ONE				

· Otaio			00 00	-	.0	0 0+	P	• •		0.4	ì	2	)	-	_
											Te	chni	cal	Fouls	::1
	MIN	UI		Points	from	MIN	UI	1 6	2	1	n.			orina	1
Biggest lead	0 (1 <sup>st</sup> 10:00)	22 (4th 7						4 Ľ							
55				Turnov	ers	20	16	IJ		1st	2nd	3rd	4th	TOT	
Best Scoring Run	7(4 <sup>th</sup> 5:55)	9(2 <sup>nd</sup> 2:	57)	Paint		42	48	1 t.	MIN	12	19	18	22	71	
Lead Changes		0		Second	Chance	e 7	15	יו ר	MIIN	12	19	18	22	/1	
Times Tied		0		Fast Br	eaks	4	17	16	uı	25	04	27	18	94	
Time with Lead	00:00	39:36	5	Bench		12	25	11	UI	23	24	21	10	34	

NO. Name

15 Hannah Stuelke
1 Molly Davis
20 Kate Martin
22 Catllin Clark
4 Kylie Feuerbach
2 Taylor McCabe
4 Sharon Goodman
44 Addison O'Grady
23 Jada Gyamfi
34 AJ Ediger
1
3am Sennise Johnson
1 9-15 0-3 3-7 6-11 12-21 0-1 0-3 1-2 1-2 2-3 1-2 0-0 Rebounds
OR DR TOT
4 4 8
0 2 2
6 1 7
0 4 4
1 16 17
0 2 2
0 1 1
0 2 2
0 1 1
0 1 1
2 1 3
0 1 1
1 1 2 M-A 0-0 0-2 0-1 3-5 4-12 0-1 0-3 0-0 0-0 0-0 0-0 Min F 25:44 G 24:34 G 28:15 G 26:13 G 36:23 24:11 12:60 07:29 04:01 04:50 02:46 02:34 M-A 2-6 0-0 4-5 4-4 7-8 4-4 0-0 0-0 0-0 0-0 0-0 PF FD
3 4
0 0
3 6
2 2
1 5
3 5
0 0
0 0
0 0
1 0
0 1
0 0 LUC IOWA

					•	eciii	iicai		1131
Points from	LUC	IOWA	Р	erio	d b	y Per	iod	Sco	ring
Turnovers	10	33	Г		1st	2nd	3rd	4th	TOT
Paint	24	56	Ι.			27		_	
Second Chance	1	14		UC	19	2/	15	8	69
Fast Breaks	19	25			~4	30	00	40	98
Bench	30	14	IC	WA	21	30	28	19	98

Name			FG	3P	FT	Re	Dou	nds	Fo	JIS	TP	40	то	CT	BIO	cks	+/-
vallie		Min	M-A	M-A	M-A	OR	DR	TOT	PF	FD	11-	АЗ	10	31	BS	BA	+/
Jocelyn Tate	F	26:38	4-10	0-3	0-0	2	6	8	3	2	8	2	3	1	1	0	-8
DeeDee Hagemann	G	35:23	6-11	0-1	2-3	1	2	3	3	2	14	4	3	0	0	0	0
Abbey Kimball	G	22:01	2-6	2-3	0-0	0	2	2	0	1	6	0	1	2	0	0	0
Moira Joiner	G	36:17	3-13	2-5	2-2	2	2	4	2	3	10	2	4	2	0	2	6
Julia Ayrault	G	26:06	7-12	2-6	0-0	1	7	8	4	0	16	1	1	1	3	0	1
Tory Ozment		28:42	5-8	0-1	0-0	1	7	8	2	1	10	1	2	2	0	0	-3
Theryn Hallock		24:53	4-7	1-2	0-0	0	3	3	1	1	9	2	1	1	0	1	-:
						3	0	ε			0		0				
3			31-67	7-21	4-5	10	29	39	15	10	73	12	15	9	4	3	-3
	DeeDee Hagemann Lobey Kimball Moira Joiner Lulia Ayrault Tory Ozment Theryn Hallock	DeeDee Hagemann G Subbey Kimball G Golira Joiner G Guilia Ayrault G Fory Ozment Cheryn Hallock	DeeDee Hagemann	DeeDee Hagemann G 35:23 6-11 bbby Kimball G 22:01 2-6 floira Joiner G 36:17 3-13 ulia Ayrault G 26:06 7-12 ory Ozment 28:42 5-8 henryn Hallock 24:53 4-7	beeDee Hagemann         G         35:23         6-11         0-1           bbey Kimball         G         22:01         2.6         3           sloira Johner         G         36:17         3-13         2-5           ulla Ayrault         G         26:06         7-12         2-6           ory Ozment         28:42         5-8         0-1           herryn Hallock         24:53         4-7         1-2	JeeDoe Hagemann         G         3:528         6:11         0:1         2:3           Löbey Kimball         G         22:01         2:6         2:3         2:5         2:2           John Strault         G         3:617         3:13         2:5         2:2         2:2         2:0         2:0         2:0         2:0         2:0         1:0         1:0         1:0         1:0         1:0         1:0         1:0         1:2         1:2         0:0         1:0 <td< td=""><td>beeDee Hagemann         G         3523         6-11         0-1         2-3         1           bbby Kimball         G         2201         2-8         2-3         0-3         1           offeira Johner         G         36:17         3-13         2-5         2-2         2           uita Ayrault         G         2806         7-12         2-6         0-0         1           ory Ozment         2845         2-8         0-1         0-0         1           heryn Hallock         2453         4-7         1-2         0-0</td><td>beeDee Hagemann         G         35:23         6-11         0.1         2.3         1         2         0.0         0</td><td>beeDee Hagemann         G         35.23         6-11         0.1         2.3         1         2         3           bbey Kimball         G         22.01         .26         2.3         0         0         2         2         2         1         0         0         0         2         2         0         0         0         2         2         2         4         4         0         1         7         8         0         1         7         8         0         1         7         8         0         1         7         8         0         1         7         8         0         1         7         8         0         1         7         8         0         1         7         8         0         1         7         8         0         1         7         8         0         1         7         8         0         1         7         8         0         3<!--</td--><td>beeDee Hagemann         G         35:23         6-11         0-1         2.9         1         2         3         2         3         2         3         3         2         3<!--</td--><td>beeDee Hagemann         G         35:23         6-11         0-1         2-2         3         3         2           bbey Kimball         G         22:01         2-6         2-3         0         0         2         2         0         0         2         2         0         0         2         2         4         2         3         3         2         2         2         2         2         2         2         2         2         2         2         2         2         2         2         2         2         2         3         3         2<!--</td--><td>beeDee Hagemann         G         3523         6-11         0-1         2-3         1         2         3         3         2         14           bbey Kimball         G         2201         -2e         2-3         0         0         2         2         0         0         1         6         0         1         6         0         1         6         0         1         6         0         1         6         0         1         7         8         4         0         16           cy O Zmrent         2845         5e         0         1         0         0         1         7         8         4         0         1         6         0         1         7         8         4         0         1         6         0         1         7         8         4         0         1         6         2         1         1         0         1         7         8         4         0         1         8         4         0         1         8         4         0         1         8         4         0         1         8         4         1         1         0         3</td><td>beeDee Hagemann         G         35:23         6-11         0-1         2.3         1         2         3         3         2         14         4           bbbey Kimball         G         2201         26         2.3         0         0         2         2         0         1         6         0         1         6         0         0         2         2         0         1         6         0         1         7         8         4         0         16         1         0         2         2         2         4         0         16         1         0         0         2         2         1         10         1         7         8         4         0         16         1         0         0         2         2         2         4         0         16         1         0         0         2         2         1         10         1         0         0         1         8         4         0         16         1         0         0         1         7         8         4         0         1         8         4         0         1         8         4         0</td><td>JeeDee Hagemann         G         35.23         6-11         0-1         2.3         1         2         3         3         2         14         4         3           Usbey Kimball         G         220         2         2         2         2         0         1         6         0         0         2         2         0         1         6         0         0         2         2         0         1         0         1         0         1         0         1         0         1         0         1         7         8         4         0         1         7         8         2         1         1         1         1         2         0         1         7         8         2         1         10         1         2         8         1         1         2         4         1         3         0         3         1         1         2         4         3         3         1         1         2         4         3         3         1         1         2         4         3         3         1         1         2         4         3         4         3         3</td><td>JeeDee Hagemann         G         35:23         6-11         0-1         2-3         1         2         2         1         4         3         0         1         4         3         0         1         4         3         0         1         2         1         0         1         2         0         2         2         0         1         0         1         1         0         1         0         1         0         1         0         1         0         1         0         1         0         1         0         1         0         1         0         1         0         1         0         1         2         2         2         2         2         2         2         3         1         0         2         2         4         2         3         10         2         2         4         2         3         10         2         4         2         2         2         4         2         3         10         1         1         1         1         1         1         1         1         1         1         2         2         2         1         1</td><td>JeeDee Hagemann         G         35:23         6-11         0-1         2-3         1         3         2         1         4         4         3         0         1         4         1         3         0         1         4         4         3         0         1         2         0         0         2         2         0         1         6         0         1         2         0         1         0         0         1         2         0         1         2         2         0         1         2         2         1         1         1         1         1         2         0         0         2         2         2         3         3         2         1         4         2         3         0         2         2         3         0         2         2         3         0         2         2         4         2         3         1         1         2         4         2         3         1         1         1         1         1         1         2         2         3         3         1         1         1         1         1         2         2         3<!--</td--><td>beeDee Hagemann         G         3523         6-11         0-1         2-3         1         3         2         14         4         3         0         0         0         2         2         1         4         4         3         0         0         0         0         2         2         1         4         4         3         0         0         0         0         0         0         1         6         0<!--</td--></td></td></td></td></td></td<>	beeDee Hagemann         G         3523         6-11         0-1         2-3         1           bbby Kimball         G         2201         2-8         2-3         0-3         1           offeira Johner         G         36:17         3-13         2-5         2-2         2           uita Ayrault         G         2806         7-12         2-6         0-0         1           ory Ozment         2845         2-8         0-1         0-0         1           heryn Hallock         2453         4-7         1-2         0-0	beeDee Hagemann         G         35:23         6-11         0.1         2.3         1         2         0.0         0	beeDee Hagemann         G         35.23         6-11         0.1         2.3         1         2         3           bbey Kimball         G         22.01         .26         2.3         0         0         2         2         2         1         0         0         0         2         2         0         0         0         2         2         2         4         4         0         1         7         8         0         1         7         8         0         1         7         8         0         1         7         8         0         1         7         8         0         1         7         8         0         1         7         8         0         1         7         8         0         1         7         8         0         1         7         8         0         1         7         8         0         1         7         8         0         3 </td <td>beeDee Hagemann         G         35:23         6-11         0-1         2.9         1         2         3         2         3         2         3         3         2         3<!--</td--><td>beeDee Hagemann         G         35:23         6-11         0-1         2-2         3         3         2           bbey Kimball         G         22:01         2-6         2-3         0         0         2         2         0         0         2         2         0         0         2         2         4         2         3         3         2         2         2         2         2         2         2         2         2         2         2         2         2         2         2         2         2         2         3         3         2<!--</td--><td>beeDee Hagemann         G         3523         6-11         0-1         2-3         1         2         3         3         2         14           bbey Kimball         G         2201         -2e         2-3         0         0         2         2         0         0         1         6         0         1         6         0         1         6         0         1         6         0         1         6         0         1         7         8         4         0         16           cy O Zmrent         2845         5e         0         1         0         0         1         7         8         4         0         1         6         0         1         7         8         4         0         1         6         0         1         7         8         4         0         1         6         2         1         1         0         1         7         8         4         0         1         8         4         0         1         8         4         0         1         8         4         0         1         8         4         1         1         0         3</td><td>beeDee Hagemann         G         35:23         6-11         0-1         2.3         1         2         3         3         2         14         4           bbbey Kimball         G         2201         26         2.3         0         0         2         2         0         1         6         0         1         6         0         0         2         2         0         1         6         0         1         7         8         4         0         16         1         0         2         2         2         4         0         16         1         0         0         2         2         1         10         1         7         8         4         0         16         1         0         0         2         2         2         4         0         16         1         0         0         2         2         1         10         1         0         0         1         8         4         0         16         1         0         0         1         7         8         4         0         1         8         4         0         1         8         4         0</td><td>JeeDee Hagemann         G         35.23         6-11         0-1         2.3         1         2         3         3         2         14         4         3           Usbey Kimball         G         220         2         2         2         2         0         1         6         0         0         2         2         0         1         6         0         0         2         2         0         1         0         1         0         1         0         1         0         1         0         1         7         8         4         0         1         7         8         2         1         1         1         1         2         0         1         7         8         2         1         10         1         2         8         1         1         2         4         1         3         0         3         1         1         2         4         3         3         1         1         2         4         3         3         1         1         2         4         3         3         1         1         2         4         3         4         3         3</td><td>JeeDee Hagemann         G         35:23         6-11         0-1         2-3         1         2         2         1         4         3         0         1         4         3         0         1         4         3         0         1         2         1         0         1         2         0         2         2         0         1         0         1         1         0         1         0         1         0         1         0         1         0         1         0         1         0         1         0         1         0         1         0         1         0         1         0         1         2         2         2         2         2         2         2         3         1         0         2         2         4         2         3         10         2         2         4         2         3         10         2         4         2         2         2         4         2         3         10         1         1         1         1         1         1         1         1         1         1         2         2         2         1         1</td><td>JeeDee Hagemann         G         35:23         6-11         0-1         2-3         1         3         2         1         4         4         3         0         1         4         1         3         0         1         4         4         3         0         1         2         0         0         2         2         0         1         6         0         1         2         0         1         0         0         1         2         0         1         2         2         0         1         2         2         1         1         1         1         1         2         0         0         2         2         2         3         3         2         1         4         2         3         0         2         2         3         0         2         2         3         0         2         2         4         2         3         1         1         2         4         2         3         1         1         1         1         1         1         2         2         3         3         1         1         1         1         1         2         2         3<!--</td--><td>beeDee Hagemann         G         3523         6-11         0-1         2-3         1         3         2         14         4         3         0         0         0         2         2         1         4         4         3         0         0         0         0         2         2         1         4         4         3         0         0         0         0         0         0         1         6         0<!--</td--></td></td></td></td>	beeDee Hagemann         G         35:23         6-11         0-1         2.9         1         2         3         2         3         2         3         3         2         3 </td <td>beeDee Hagemann         G         35:23         6-11         0-1         2-2         3         3         2           bbey Kimball         G         22:01         2-6         2-3         0         0         2         2         0         0         2         2         0         0         2         2         4         2         3         3         2         2         2         2         2         2         2         2         2         2         2         2         2         2         2         2         2         2         3         3         2<!--</td--><td>beeDee Hagemann         G         3523         6-11         0-1         2-3         1         2         3         3         2         14           bbey Kimball         G         2201         -2e         2-3         0         0         2         2         0         0         1         6         0         1         6         0         1         6         0         1         6         0         1         6         0         1         7         8         4         0         16           cy O Zmrent         2845         5e         0         1         0         0         1         7         8         4         0         1         6         0         1         7         8         4         0         1         6         0         1         7         8         4         0         1         6         2         1         1         0         1         7         8         4         0         1         8         4         0         1         8         4         0         1         8         4         0         1         8         4         1         1         0         3</td><td>beeDee Hagemann         G         35:23         6-11         0-1         2.3         1         2         3         3         2         14         4           bbbey Kimball         G         2201         26         2.3         0         0         2         2         0         1         6         0         1         6         0         0         2         2         0         1         6         0         1         7         8         4         0         16         1         0         2         2         2         4         0         16         1         0         0         2         2         1         10         1         7         8         4         0         16         1         0         0         2         2         2         4         0         16         1         0         0         2         2         1         10         1         0         0         1         8         4         0         16         1         0         0         1         7         8         4         0         1         8         4         0         1         8         4         0</td><td>JeeDee Hagemann         G         35.23         6-11         0-1         2.3         1         2         3         3         2         14         4         3           Usbey Kimball         G         220         2         2         2         2         0         1         6         0         0         2         2         0         1         6         0         0         2         2         0         1         0         1         0         1         0         1         0         1         0         1         7         8         4         0         1         7         8         2         1         1         1         1         2         0         1         7         8         2         1         10         1         2         8         1         1         2         4         1         3         0         3         1         1         2         4         3         3         1         1         2         4         3         3         1         1         2         4         3         3         1         1         2         4         3         4         3         3</td><td>JeeDee Hagemann         G         35:23         6-11         0-1         2-3         1         2         2         1         4         3         0         1         4         3         0         1         4         3         0         1         2         1         0         1         2         0         2         2         0         1         0         1         1         0         1         0         1         0         1         0         1         0         1         0         1         0         1         0         1         0         1         0         1         0         1         0         1         2         2         2         2         2         2         2         3         1         0         2         2         4         2         3         10         2         2         4         2         3         10         2         4         2         2         2         4         2         3         10         1         1         1         1         1         1         1         1         1         1         2         2         2         1         1</td><td>JeeDee Hagemann         G         35:23         6-11         0-1         2-3         1         3         2         1         4         4         3         0         1         4         1         3         0         1         4         4         3         0         1         2         0         0         2         2         0         1         6         0         1         2         0         1         0         0         1         2         0         1         2         2         0         1         2         2         1         1         1         1         1         2         0         0         2         2         2         3         3         2         1         4         2         3         0         2         2         3         0         2         2         3         0         2         2         4         2         3         1         1         2         4         2         3         1         1         1         1         1         1         2         2         3         3         1         1         1         1         1         2         2         3<!--</td--><td>beeDee Hagemann         G         3523         6-11         0-1         2-3         1         3         2         14         4         3         0         0         0         2         2         1         4         4         3         0         0         0         0         2         2         1         4         4         3         0         0         0         0         0         0         1         6         0<!--</td--></td></td></td>	beeDee Hagemann         G         35:23         6-11         0-1         2-2         3         3         2           bbey Kimball         G         22:01         2-6         2-3         0         0         2         2         0         0         2         2         0         0         2         2         4         2         3         3         2         2         2         2         2         2         2         2         2         2         2         2         2         2         2         2         2         2         3         3         2 </td <td>beeDee Hagemann         G         3523         6-11         0-1         2-3         1         2         3         3         2         14           bbey Kimball         G         2201         -2e         2-3         0         0         2         2         0         0         1         6         0         1         6         0         1         6         0         1         6         0         1         6         0         1         7         8         4         0         16           cy O Zmrent         2845         5e         0         1         0         0         1         7         8         4         0         1         6         0         1         7         8         4         0         1         6         0         1         7         8         4         0         1         6         2         1         1         0         1         7         8         4         0         1         8         4         0         1         8         4         0         1         8         4         0         1         8         4         1         1         0         3</td> <td>beeDee Hagemann         G         35:23         6-11         0-1         2.3         1         2         3         3         2         14         4           bbbey Kimball         G         2201         26         2.3         0         0         2         2         0         1         6         0         1         6         0         0         2         2         0         1         6         0         1         7         8         4         0         16         1         0         2         2         2         4         0         16         1         0         0         2         2         1         10         1         7         8         4         0         16         1         0         0         2         2         2         4         0         16         1         0         0         2         2         1         10         1         0         0         1         8         4         0         16         1         0         0         1         7         8         4         0         1         8         4         0         1         8         4         0</td> <td>JeeDee Hagemann         G         35.23         6-11         0-1         2.3         1         2         3         3         2         14         4         3           Usbey Kimball         G         220         2         2         2         2         0         1         6         0         0         2         2         0         1         6         0         0         2         2         0         1         0         1         0         1         0         1         0         1         0         1         7         8         4         0         1         7         8         2         1         1         1         1         2         0         1         7         8         2         1         10         1         2         8         1         1         2         4         1         3         0         3         1         1         2         4         3         3         1         1         2         4         3         3         1         1         2         4         3         3         1         1         2         4         3         4         3         3</td> <td>JeeDee Hagemann         G         35:23         6-11         0-1         2-3         1         2         2         1         4         3         0         1         4         3         0         1         4         3         0         1         2         1         0         1         2         0         2         2         0         1         0         1         1         0         1         0         1         0         1         0         1         0         1         0         1         0         1         0         1         0         1         0         1         0         1         0         1         2         2         2         2         2         2         2         3         1         0         2         2         4         2         3         10         2         2         4         2         3         10         2         4         2         2         2         4         2         3         10         1         1         1         1         1         1         1         1         1         1         2         2         2         1         1</td> <td>JeeDee Hagemann         G         35:23         6-11         0-1         2-3         1         3         2         1         4         4         3         0         1         4         1         3         0         1         4         4         3         0         1         2         0         0         2         2         0         1         6         0         1         2         0         1         0         0         1         2         0         1         2         2         0         1         2         2         1         1         1         1         1         2         0         0         2         2         2         3         3         2         1         4         2         3         0         2         2         3         0         2         2         3         0         2         2         4         2         3         1         1         2         4         2         3         1         1         1         1         1         1         2         2         3         3         1         1         1         1         1         2         2         3<!--</td--><td>beeDee Hagemann         G         3523         6-11         0-1         2-3         1         3         2         14         4         3         0         0         0         2         2         1         4         4         3         0         0         0         0         2         2         1         4         4         3         0         0         0         0         0         0         1         6         0<!--</td--></td></td>	beeDee Hagemann         G         3523         6-11         0-1         2-3         1         2         3         3         2         14           bbey Kimball         G         2201         -2e         2-3         0         0         2         2         0         0         1         6         0         1         6         0         1         6         0         1         6         0         1         6         0         1         7         8         4         0         16           cy O Zmrent         2845         5e         0         1         0         0         1         7         8         4         0         1         6         0         1         7         8         4         0         1         6         0         1         7         8         4         0         1         6         2         1         1         0         1         7         8         4         0         1         8         4         0         1         8         4         0         1         8         4         0         1         8         4         1         1         0         3	beeDee Hagemann         G         35:23         6-11         0-1         2.3         1         2         3         3         2         14         4           bbbey Kimball         G         2201         26         2.3         0         0         2         2         0         1         6         0         1         6         0         0         2         2         0         1         6         0         1         7         8         4         0         16         1         0         2         2         2         4         0         16         1         0         0         2         2         1         10         1         7         8         4         0         16         1         0         0         2         2         2         4         0         16         1         0         0         2         2         1         10         1         0         0         1         8         4         0         16         1         0         0         1         7         8         4         0         1         8         4         0         1         8         4         0	JeeDee Hagemann         G         35.23         6-11         0-1         2.3         1         2         3         3         2         14         4         3           Usbey Kimball         G         220         2         2         2         2         0         1         6         0         0         2         2         0         1         6         0         0         2         2         0         1         0         1         0         1         0         1         0         1         0         1         7         8         4         0         1         7         8         2         1         1         1         1         2         0         1         7         8         2         1         10         1         2         8         1         1         2         4         1         3         0         3         1         1         2         4         3         3         1         1         2         4         3         3         1         1         2         4         3         3         1         1         2         4         3         4         3         3	JeeDee Hagemann         G         35:23         6-11         0-1         2-3         1         2         2         1         4         3         0         1         4         3         0         1         4         3         0         1         2         1         0         1         2         0         2         2         0         1         0         1         1         0         1         0         1         0         1         0         1         0         1         0         1         0         1         0         1         0         1         0         1         0         1         0         1         2         2         2         2         2         2         2         3         1         0         2         2         4         2         3         10         2         2         4         2         3         10         2         4         2         2         2         4         2         3         10         1         1         1         1         1         1         1         1         1         1         2         2         2         1         1	JeeDee Hagemann         G         35:23         6-11         0-1         2-3         1         3         2         1         4         4         3         0         1         4         1         3         0         1         4         4         3         0         1         2         0         0         2         2         0         1         6         0         1         2         0         1         0         0         1         2         0         1         2         2         0         1         2         2         1         1         1         1         1         2         0         0         2         2         2         3         3         2         1         4         2         3         0         2         2         3         0         2         2         3         0         2         2         4         2         3         1         1         2         4         2         3         1         1         1         1         1         1         2         2         3         3         1         1         1         1         1         2         2         3 </td <td>beeDee Hagemann         G         3523         6-11         0-1         2-3         1         3         2         14         4         3         0         0         0         2         2         1         4         4         3         0         0         0         0         2         2         1         4         4         3         0         0         0         0         0         0         1         6         0<!--</td--></td>	beeDee Hagemann         G         3523         6-11         0-1         2-3         1         3         2         14         4         3         0         0         0         2         2         1         4         4         3         0         0         0         0         2         2         1         4         4         3         0         0         0         0         0         0         1         6         0 </td

ting By P	erioa
7-18	38.9%
1-5	20.0%
2-2	100%
9-16	56.3%
2-6	33.3%
0-0	0%
8-19	42.1%
6 2-7	28.6%
0-1	0%
7-14	50.0%
6 2-3	66.7%
2-2	100%
31-67	46.3%
7-21	33.3%
4-5	80.0%
	7-18 1-5 2-2 9-16 2-6 0-0 8-19 2-7 0-1 7-14 2-3 2-2 31-67 7-21

t FG%
3PT%
FT%
d FG%
3PT%
FT%
d FG%
3PT%
FT%
d FG%
3PT%
FT%
h FG%
3PT%
FT%
M FG%
3PT%
FT% 10-18 2-6 3-3 4-16 2-6 0-0 8-18 2-8 2-4 6-15 3-10 6-8 28-67 9-30 11-15 33.3% 100% 25.0% 33.3% 0% 44.4% 25.0% 50% 40.0% 30.0% 75% 41.8% 30.0% 73.3%

	Shooti	ng By Pe	eriod
1 <sup>st</sup>	FG%	7-18	38.9%
	3PT%	1-5	20.0%
	FT%	2-2	100%
2 <sup>nd</sup>	FG%	9-16	56.3%
	3PT%	2-6	33.3%
	FT%	0-0	0%
3 <sup>rd</sup>	FG%	8-19	42.1%
	3PT%	2-7	28.6%
	FT%	0-1	0%
4 <sup>th</sup>	FG%	7-14	50.0%
	3PT%	2-3	66.7%
	FT%	2-2	100%
GM	FG%	31-67	46.3%
	3PT%	7-21	33.3%
	FT%	4-5	80.0%

				FG	3P	FT	Re	bou	ınds	Fo	uls	TP	AS		ST	Blo	cks	+/-
NO.	Name		Min	M-A	M-A	M-A	OR	DR	тот	PF	FD	IP	AS	то	SI	BS	BA	+/-
45	Hannah Stuelke	F	22:19	5-8	0-0	0-1	2	5	7	2	3	10	4	0	0	1	1	26
1	Molly Davis	G	26:45	3-4	2-2	0-0	0	1	1	0	2	8	5	0	0	0	0	30
20	Kate Martin	G	23:41	7-10	0-2	3-3	0	7	7	1	2	17	5	1	0	0	0	32
22	Caitlin Clark	G	28:45	10-22	3-9	6-7	1	9	10	3	4	29	10	3	2	0	3	32
24	Gabbie Marshall	G	25:41	4-7	4-7	0-0	0	0	0	0	0	12	0	1	1	0	0	29
3	Sydney Affolter		16:33	3-4	0-0	4-4	4	6	10	1	2	10	1	1	1	0	0	5
40	Sharon Goodman		10:44	4-7	0-0	0-0	1	3	4	1	0	8	0	1	0	2	1	13
4	Kylie Feuerbach		19:37	0-1	0-1	1-2	1	2	3	2	2	1	2	0	1	0	0	9
2	Taylor McCabe		11:33	1-3	1-2	0-0	0	2	2	0	0	3	1	0	0	0	1	4
44	Addison O'Grady		04:18	2-2	0-0	1-3	0	1	1	1	2	5	0	1	0	0	0	0
23	Jada Gyamfi		04:46	0-3	0-1	0-0	0	0	0	2	0	0	0	0	0	0	0	0
13	Kennise Johnson		02:39	0-1	0-1	0-0	0	1	1	0	0	0	0	0	0	0	0	-5
34	AJ Ediger		02:39	0-0	0-0	0-0	1	1	2	0	0	0	0	0	0	0	0	-5
Tear	m						2	1	3			0		1				
Tear Tota				39-72	10-25	15-20	_	_	3 51	13	17	0 103	28	9	5	3	6	34
Tota	als						_	_	-	13	17	,		_	_		-	
Tota			Re	cord: 6-	11 (0-4	)	12	39	51			,		9	_	Foul	s::N	
Tota	ers - 69			cord: 6-	11 (0-4 3P	FT	12 Re	39 bou	51 nds	Fo	uls	,	Te	9 chni	_	Foul	s::N	
Tota Rutge	als ers - 69	-	Min	cord: 6- FG M-A	11 (0-4 3P M-A	FT M-A	12 Re	39 bou	51 nds TOT	Fo	uls FD	103 TP	AS	9 chni	ST	Foul Blo	s::No	ON +/-
Tota Rutge NO.	ers - 69  Name Destiny Adams	F	Min 19:57	FG M-A 5-9	11 (0-4 3P M-A 0-0	FT M-A 1-4	Re or 2	39 bou DR	51 nds TOT 6	Fo PF	uls FD	103 TP	AS 2	9 chni TO	ST 0	Bloo BS 2	cks BA	+/- -7
Rutge NO. 1	ers - 69  Name Destiny Adams Chyna Cornwell	F	Min 19:57 20:12	FG M-A 5-9 5-6	3P M-A 0-0 0-0	FT M-A 1-4 2-4	Re or 2	bou DR 4	51 nds TOT 6 6	Fo PF 4	uls FD 3	103 TP 11 12	AS 2 0	9 chni TO 3 0	ST 0 0	Bloom BS 2 0	cks BA 0	+/- -7 -13
NO.	ers - 69  Name Destiny Adams Chyna Cornwell Jillian Huerter	F	Min 19:57 20:12 36:38	FG M-A 5-9 5-6 3-7	11 (0-4 3P M-A 0-0 0-0 1-4	FT M-A 1-4 2-4 0-0	12 Re or 2 3 0	39 bou DR 4 3 2	51 nds TOT 6 6 2	Fo PF 4 1	uls FD 3 3	103 TP 11 12 7	AS 2 0 2	TO 3 0 0	ST 0 0 2	Blooms 2 0 1	cks BA 0 0	+/- -7 -13
NO.	Name Destiny Adams Chyna Cornwell Jillian Huerter Mya Petticord	F G G	Min 19:57 20:12 36:38 37:04	5-9 5-6 3-7 3-10	11 (0-4 3P M-A 0-0 0-0 1-4 2-6	FT M-A 1-4 2-4 0-0 4-4	12 Re 0R 2 3 0	39 bou pr 4 3 2	51 nds TOT 6 6 2 2	Fo PF 4 1 4 0	3 3 1 2	103 TP 11 12 7 12	AS 2 0 2 4	TO 3 0 0 2	ST 0 0 2	Blooms 2 0 1 1	s::No cks BA 0 0 0	+/- -7 -13 -29
NO. 1 54 0 3 24	Iss  Name Destiny Adams Chyna Cornwell Jillian Huerter Mya Petticord Lisa Thompson	F	Min 19:57 20:12 36:38 37:04 32:34	5-9 5-6 3-7 3-10 5-18	11 (0-4 3P M-A 0-0 0-0 1-4 2-6 1-3	FT M-A 1-4 2-4 0-0 4-4 0-0	12 Re or 2 3 0 0	39 bou pr 4 3 2 2	51 nds TOT 6 6 2 2	Fo PF 4 1 4 0	uls 3 3 1 2	103 TP 11 12 7 12 11	2 0 2 4 0	9 chni TO 3 0 0 2 3	ST 0 0 2 0 0 0	Blooms 2 0 1 1 0	0 0 0 0	+/- -7 -13 -29 -30
NO. 1 54 0 3 24 4	Is  Pres - 69  Name Destiny Adams Chyna Cornwell Jillian Huerter Mya Petticord Lisa Thompson Antonia Bates	F G G	Min 19:57 20:12 36:38 37:04 32:34 24:28	5-9 5-6 3-10 5-18 2-7	11 (0-4 3P M-A 0-0 0-0 1-4 2-6 1-3 0-5	FT M-A 1-4 2-4 0-0 4-4 0-0 0-0	12 Re OR 2 3 0 0 1	39 DR 4 3 2 2 2	51 nds TOT 6 6 2 2 2 3	Fo PF 4 1 4 0 1 2	uls 3 3 1 2 1	103 TP 11 12 7 12 11 4	2 0 2 4 0	70 3 0 0 2 3 1	ST 0 0 2 0 0 1	Bloom BS 2 0 1 1 0 2	0 0 0 0 1	+/- -7 -13 -29 -30 -42 -18
NO. 1 54 0 3 24 4 22	Iss  In India Series - 69  In India Series -	F G G	Min 19:57 20:12 36:38 37:04 32:34 24:28 23:34	5-9 5-6 3-7 3-10 5-18 2-7 3-9	11 (0-4 3P M-A 0-0 0-0 1-4 2-6 1-3 0-5 1-1	FT M-A 1-4 2-4 0-0 4-4 0-0 0-0 5-5	12 Re or 2 3 0 0 1 3	39 bou 4 3 2 2 2 2 8	51 nds TOT 6 6 2 2 2 3 11	Fo PF 4 1 4 0 1 2 3	3 3 1 2 1 0 3	103 TP 11 12 7 12 11 4 12	7 AS 2 0 2 4 0 1 1	70 3 0 0 2 3 1 2	ST 0 0 2 0 0 1 2	Bloo BS 2 0 1 1 0 2 0	0 0 0 0 1 0 2	+/7 -13 -29 -30 -42 -18 -27
NO. 1 54 0 3 24 4 22 20	ns - 69  Name Destiny Adams Chyna Cornwell Jillian Huerter Mya Petticord Lisa Thompson Antonia Bates Kassondra Brown Ericia Lafayette	F G G	Min 19:57 20:12 36:38 37:04 32:34 24:28	5-9 5-6 3-10 5-18 2-7	11 (0-4 3P M-A 0-0 0-0 1-4 2-6 1-3 0-5	FT M-A 1-4 2-4 0-0 4-4 0-0 0-0	Re on 2 3 0 0 0 1 3 0 0	39 DR 4 3 2 2 2 2 2 8 0	51 nds TOT 6 6 2 2 2 2 3 11 0	Fo PF 4 1 4 0 1 2	uls 3 3 1 2 1	103 TP 11 12 7 12 11 4 12 0	2 0 2 4 0	70 3 0 0 2 3 1 2 0	ST 0 0 2 0 0 1	Bloom BS 2 0 1 1 0 2	0 0 0 0 1	ON
NO. 1 54 0 3 24 4 22	Is ars - 69  Name Destiny Adams Chyna Cornwell Jillian Huerter Mya Petiticord Lisa Thompson Antionia Bates Kassondra Brown Erica Lafayette	F G G	Min 19:57 20:12 36:38 37:04 32:34 24:28 23:34	5-9 5-6 3-7 3-10 5-18 2-7 3-9 0-4	11 (0-4 3P M-A 0-0 0-0 1-4 2-6 1-3 0-5 1-1	FT M-A 1-4 2-4 0-0 4-4 0-0 0-0 5-5 0-0	12 Re or 2 3 0 0 1 3	39 bou 4 3 2 2 2 2 8	51 nds TOT 6 6 2 2 2 3 11	Fo PF 4 1 4 0 1 2 3	3 3 1 2 1 0 3	103 TP 11 12 7 12 11 4 12	7 AS 2 0 2 4 0 1 1	70 3 0 0 2 3 1 2	ST 0 0 2 0 0 1 2	Bloo BS 2 0 1 1 0 2 0	0 0 0 0 1 0 2	+/- -7 -10 -29 -30 -42 -18

-	GM FG /6	35-72	J4.2 /0
-5	3PT%	10-25	40.0%
	FT%	15-20	75.0%
34	Dead	Ball Rebo	unds: 1, 0
IONE	Ē		
+/-	Shooti	ng By Pe	eriod
+/-	1 <sup>st</sup> FG%	6-19	31.6%
-7	3PT%	3-10	30.0%
-13		4-4	100%
-29		5-16	31.3%
-30	3PT%	1-7	14.3%
-42	FT%	0-0	0%
-18	3rd FG%	6-18	33.3%
-27	3PT%	0-2	0.0%
-4	FT%	4-6	66.7%
	4th FG%	9-17	52.9%
-34	3PT%	1-4	25.0%
IONE	FT%	4-7	57.1%
	GM FG%	26-70	37.1%
		5-23	21.7%
	FT%	12-17	70.6%
	FT%		70.6

Technical Fouls::N

1st FG%
3PT%
FT%
2nd FG%
3PT%
FT%
3rd FG%
3PT%
FT%
4th FG%
3PT%
FT%

45.0% 28.6% 83.3% 63.2% 60.0% 60.0% 50.0% 100% 47.1% 33.3% 60%

				FG	3P	FT	Re	bou	nds	Fo	uls	TP	AS	Τ0		Blo	cks	+/
NO.	Name		Min	M-A	M-A	M-A	OR	DR	TOT	PF	FD	IP	AS	10	51	BS	BA	+
45	Hannah Stuelke	F	31:15	7-11	0-0	1-4	5	3	8	1	5	15	1	0	3	0	2	1
1	Molly Davis	G	30:07	2-3	0-1	4-5	2	5	7	2	3	8	2	4	2	0	0	-
20	Kate Martin	G	32:19	3-8	0-3	0-0	1	10	11	0	0	6	4	1	0	0	0	-
22	Caitlin Clark	G	36:47	14-34	8-20	4-4	0	1	1	2	2	40	5	6	3	1	1	-
24	Gabbie Marshall	G	35:31	1-6	1-6	0-0	0	2	2	1	2	3	1	0	1	0	0	
3	Sydney Affolter		20:30	1-4	0-0	2-2	2	5	7	2	2	4	1	1	0	1	1	
40	Sharon Goodman		05:24	0-1	0-0	0-0	0	0	0	0	0	0	0	0	0	1	0	١.
4	Kylie Feuerbach		04:46	0-0	0-0	0-0	0	0	0	1	0	0	0	0	0	0	0	
44	Addison O'Grady		03:21	0-0	0-0	0-0	0	1	1	1	0	0	0	0	0	0	0	١.
Гear	n				•		1	0	1			0		1				_
Tota	ls			28-67	9-30	11-15	11	27	38	10	14	76	14	13	9	3	4	

	MSU	UI	Points from	MSU	UI
Biggest lead	8 (1 <sup>st</sup> 8:07)	10 (1 <sup>st</sup> 0:22)	Turnovers	22	15
Best Scoring Run	9(2 <sup>nd</sup> 1:15)	14(1 <sup>st</sup> 4:19)	Paint	46	38
Lead Changes		5	Second Chance	9	8
Times Tied		6	Fast Breaks	14	16
Time with Lead	13:02	22:18	Bench	19	4

oints from	MSU	UI	Perio	d b	y Pe	riod	Sco	ring
urnovers	22	15		1st	2nd	3rd	4th	TOT
Paint	46	38	MSU					
Second Chance	9	8	MSU	1/	20	18	18	/3
ast Breaks	14	16	UI	OE.	10	20	21	76
Bench	19	4	OI.	23	10	20	21	76

	UI	RU									
		-	Points from	UI	RU	Per	iod l	by Pe	erioc	d Sc	orino
Biggest lead	41 (4 <sup>th</sup> 8:25)	2 (1 <sup>st</sup> 8:27)	Turnovers	18	12			2nd			
Best Scoring Run	8(3 <sup>rd</sup> 2:23)	9(4 <sup>th</sup> 5:24)	Paint	58	36		-	_	-	-	Ĺ
Lead Changes	2		Second Chance	16	13	UI	25	30	26	22	103
Times Tied	2	!	Fast Breaks	23	17						
Time with Lead	38:06	00:44	Bench	27	16	RU	19	11	16	23	69

Biggest lead

7 (2<sup>nd</sup> 6:38) 29 (4<sup>th</sup> 0:26)

| 10(2<sup>nd</sup> 8:11) | 13(4<sup>th</sup> 0:26) | 10(2<sup>nd</sup> 8:11) | 13(4<sup>th</sup> 0:26) | 10(2<sup>nd</sup> 8:11) | 13(4<sup>th</sup> 0:26) | 10(2<sup>nd</sup> 8:11) | 10(2



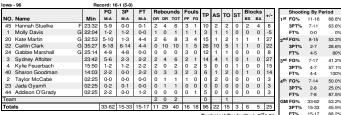
**—** @Iowawbb stats

Shooti 1st FG% 3P7% FT% 2nd FG% 3P7% FT% 3rd FG% 3P7% FT% 4th FG% 3P7% FT% GM FG% 3P7% FT% 7-14 1-4 2-3 9-15 2-7 0-2 3-11 1-5 4-4 4-14 1-4 0-2 23-54 5-20 6-11

25.0% 66.7% 60.0% 28.6% 0% 27.3% 20.0% 100% 28.6% 0% 42.6% 25.0% 54.5%

6-20 2-13 5-5 9-17 5-10 1-1 7-14 5-9 3-4 8-10 3-4 0-0 30-61 15-36 9-10

### BOX SCORES (GAME 17-20)



														· ·	04.0					_
Purd	ue - 71		Re	cord: 9-	6 (2-2)															
				FG	3P	FT	Re	bou	nds	Fo	uls	TP	40	то	ет	Blo	cks	+/-	łſ	
NO.	Name		Min	M-A	M-A	M-A	OR	DR	TOT	PF	FD	110	AS	10	31	BS	BA	+/-	Н	15
20	Mary Ashley Stevenson	F	32:25	3-6	0-1	2-2	1	2	3	3	1	8	0	2	0	0	0	-18	Н	
34	Caitlyn Harper	F	31:20	4-10	2-8	3-3	2	2	4	3	4	13	3	0	0	4	0	-16	Н	
10	Jeanae Terry	G	27:52	5-9	0-1	0-0	0	1	1	2	0	10	4	3	2	0	0	-12	H	2 <sup>n</sup>
23	Abbey Ellis	G	36:14	5-11	1-4	4-4	1	2	3	2	4	15	6	2	5	0	0	-22	Н	
33	Madison Layden	G	32:08	2-5	1-2	5-6	0	6	6	3	5	10	1	2	0	1	2	-32	Н	
2	Rashunda Jones		10:21	1-7	1-1	0-0	0	0	0	2	0	3	0	1	1	0	2	-14	Н	311
3	Jayla Smith		17:05	4-9	0-2	0-0	1	1	2	1	0	8	1	0	1	0	2	-3	Н	
15	Mila Reynolds		06:06	1-3	0-1	2-2	0	0	0	2	1	4	0	1	0	0	0	-3	Н	
31	Sophie Swanson		04:34	0-2	0-0	0-0	0	0	0	0	0	0	0	0	0	0	0	-3	Н	4tl
11	McKenna Layden		01:55	0-0	0-0	0-0	0	0	0	0	0	0	0	0	0	0	0	-2	H	•
Tear	n						3	1	4			0		0					11	

22 22 23 96

	IOW	PUR	Points from	юw	PUR	Perio	
Biggest lead	25 (4 <sup>th</sup> 0:41)	3 (1 <sup>st</sup> 6:16)	Turnovers	11	16	rerio	1st
Best Scoring Run	12(1st 1:33)	9(1st 6:16)	Paint	36	20		-
Lead Changes	4		Second Chance	17	6	IOW	29
Times Tied	2		Fast Breaks	9	0	PUR	10
Time with Lead	37:34	01:02	Bench	30	15	PUN	10

Shoot	ting By Pe	eriod
1 <sup>st</sup> FG%	11-16	68.8%
3PT%	7-11	63.6%
FT%	0-0	0%
2 <sup>nd</sup> FG%	8-15	53.3%
3PT%	2-7	28.6%
FT%	4-5	80%
3rd FG%	7-17	41.2%
3PT%	4-7	57.1%
FT%	4-4	100%
4th FG%	7-14	50.0%
3PT%	2-8	25.0%
FT%	7-8	87.5%
GM FG%	33-62	53.2%
3PT%	15-33	45.5%
FT%	15-17	88.2%

De	ead Ball Reb	ounds: 3, 0
Sho	ooting By P	eriod
1 <sup>st</sup> FG	6 7-19	36.8%
3PT	% 2-7	28.6%
FT9	6 2-2	100%
2 <sup>nd</sup> FG	% 6-12	50.0%
3P1	°% 0-2	0.0%
FT?	6 7-7	100%
3rd FG	% 6-16	37.5%
3P1	°% 1-6	16.7%
FT?	6 2-3	66.7%
4th FG	% 6-15	40.0%
3P1	r% 2-5	40.0%
FT?	6 5-5	100%
GM FG	% 25-62	40.3%
3P1	r% 5-20	25.0%
FT9	6 16-17	94.1%

1st FG%	7-19	36.8%
3PT	% 2-7	28.6%
FT%	2-2	100%
2 <sup>nd</sup> FG%	6-12	50.0%
3PT	% 0-2	0.0%
FT%	7-7	100%
3rd FG%	6-16	37.5%
3PT	% 1-6	16.7%
FT%	2-3	66.7%
4th FG%	6-15	40.0%
3PT	% 2-5	40.0%
FT%	5-5	100%
GM FG%	25-62	40.3%
3PT	% 5-20	25.0%
FT%	16-17	94.1%

7-13 3-7 2-2 6-16 5-10 10-11 9-17 5-10 7-8 7-15 2-10 4-5 29-61 15-37 50.0% 90.9% 52.9%

50.0% 87.5% 46.7% 20.0% 80% 47.5% 40.5% 88.5%

	Dead	Ball Rebo	unds: 3, 0
	Shooti	ing By Pe	eriod
1 <sup>st</sup>	FG%	7-19	36.8%
	зрт%	2-7	28.6%
	FT%	2-2	100%
2nd	FG%	6-12	50.0%
	зрт%	0-2	0.0%
	FT%	7-7	100%
3 <sup>rd</sup>	FG%	6-16	37.5%
	зрт%	1-6	16.7%
	FT%	2-3	66.7%
\$ <sup>th</sup>	FG%	6-15	40.0%
	зрт%	2-5	40.0%
	FT%	5-5	100%
GM	FG%	25-62	40.3%

			FG	3P	FI	HE	BOOL	ınas	FO	uis	TD	40	то	СТ	BIO	CKS	+/-
NO.	Name	Min	M-A	M-A	M-A	OR	DR	TOT	PF	FD	115	AS	10	31	BS	BA	+/-
54	Mackenzie Holmes F	31:03	6-13	0-0	4-9	2	5	7	2	7	16	4	3	1	2	1	-15
12	Yarden Garzon G	31:34	4-9	3-7	0-0	0	4	4	2	1	11	1	6	0	1	0	-26
14	Sara Scalia G	35:35	3-10	0-4	0-0	2	7	9	0	3	6	0	0	1	0	1	-23
22	Chloe Moore-McNeil G	31:03	4-10	1-4	0-0	0	0	0	4	1	9	6	0	1	0	1	-13
33	Sydney Parrish G	37:46	4-8	1-4	2-2	1	5	6	3	1	11	0	2	5	1	0	-24
52	Lilly Meister	08:57	0-0	0-0	0-0	0	0	0	2	0	0	0	1	0	0	0	-12
1	Lexus Bargesser	15:00	2-2	0-0	0-0	0	0	0	1	0	4	1	1	0	0	0	-14
5	Lenée Beaumont	05:27	0-2	0-1	0-0	0	1	1	0	2	0	0	1	0	0	0	-5
20	Julianna LaMendola	02:14	0-0	0-0	0-0	0	0	0	1	0	0	0	0	0	0	0	-3
21	Henna Sandvik	01:21	0-0	0-0	0-0	0	0	0	0	0	0	0	0	0	0	0	0
Tear	n					0	1	1			0		1				
Tota	ils		23-54	5-20	6-11	5	23	28	15	15	57	12	15	8	4	3	-27
												Т	echr	nical	Fou	ls::N	IONE

NO. Name

45 Hannah Stuelke
1 Molly Davis
20 Kate Martin
22 Catillin Clark
24 Gabbie Marshall
40 Sharon Goodman
3 Sydney Affolter
4 Kylle Feuerbach
44 Addison O'Grady
2 Taylor McCabe
34 AJ Ediger
Team FG M-A 2-4 7-10 3-8 10-2: 4-7 2-3 2-5 0-1 0-2 0-0 0-1 2-4 2-5 6-16 4-7 0-0 1-2 0-1 0-0 0-0 5 3 12 5 0 4 4 2 0 2 1 2 4 0 3 2 0 1 30-61 15-36 9-10 8 29 37 15 15 84 19 13 5 3

	IU	UI									
		_	Points from	IU	UI	Per	iod	by P	erio	d Sc	orina
		27 (4 <sup>th</sup> 2:14)	Turnovers	11	16						TOT
Best Scoring Run	7(1st 1:50)	9(3 <sup>rd</sup> 4:57)	Paint	30	28		17	20		Ė	57
Lead Changes		3	Second Chance	4	4	IU	1/	20	11	9	5/
Times Tied		2	Fast Breaks	8	15		19	24	22	19	84
Time with Lead	00:44	36:16	Bench	4	9	UI	19	24	22	19	84

Min	FG	3P																
Min		3F	FT	Re	bou	nds	Fo	uls	Ŧ	AS	Τ0	<b>O</b> T	Blo	cks	+/-	Shooti	ng By Pe	eriod
	M-A	M-A	M-A	OR	DR	TOT	PF	FD	IP	AS	10	51	BS	ВА	+/-	1st FG%	6-17	35.3%
31:28	8-15	0-0	3-3	4	10	14	2	4	19	2	7	0	3	1	-22	3PT%	2-6	33.3%
25:54	2-6	0-2	2-2	2	0	2	4	1	6	3	2	1	0	1	-26	FT%	1-1	100%
26:12	2-6	2-3	3-4	0	3	3	5	3	9	0	2	0	0	0	-15	2 <sup>nd</sup> FG%	5-12	41.7%
33:57	3-8	2-7	0-0	0	3	3	3	0	8	0	2	5	0	0	-33	3PT%	1-4	25.0%
29:28	1-8	0-4	2-2	2	2	4	4	3	4	1	2	0	0	0	-24	FT%	4-4	100%
16:17	0-0	0-0	2-2	1	1	2	4	1	2	1	4	1	0	0	-25	3rd FG%	4-14	28.6%
15:56	0-6	0-0	0-0	1	2	3	0	1	0	3	4	0	0	2	-36	3PT%	1-5	20.0%
09:41	0-3	0-3	0-0	1	0	1	2	0	0	1	3	0	0	0	-18	FT%	5-6	83.3%
04:32	0-0	0-0	0-0	0	0	0	0	0	0	0	0	0	0	0	-15	4th FG%	2-11	18.2%
02:23	0-1	0-1	0-0	0	0	0	0	0	0	0	2	0	0	0	-6			0.0%
02:23	0-0	0-0	0-0	0	1	1	0	0	0	0	0	0	0	0	-6		2-2	100%
01:49	1-1	0-0	0-0	0	0	0	1	0	2	0	0	0	0	0	-4		17-54	31.5%
	-	•		1	1	2			0		0					3PT%	4-20	20.0%
	17-54	4-20	12-13	12	23	35	25	13	50	11	28	7	3	4	-46	FT%	12-13	92.3%
	6 25:54 6 26:12 6 33:57 6 29:28 16:17 15:56 09:41 04:32 02:23 02:23	2 25:54 2-6 3 26:12 2-6 3 33:57 3-8 3 29:28 1-8 16:17 0-0 15:56 0-6 09:41 0-3 04:32 0-0 02:23 0-1 02:23 0-0 01:49 1-1	5 25.54 2.6 0.2 2.3 3.57 3.8 2.7 5.2 2.6 0.0 0.0 0.0 0.0 0.0 0.0 0.0 0.0 0.0 0	3 2554 26 0.2 2.2 3.3 3.5 3.6 2.3 3.4 3.4 3.3 3.5 7 3.8 2.7 0.0 3.2 3.5 1.6 1.7 3.5 3.5 3.5 3.5 3.5 3.5 3.5 3.5 3.5 3.5	2554   26 0.2 2.2 2 3 3.4 0 6 3357 3.8 2.7 0.0 0 0 2.2 1 1 1556 0.6 0.0 0.0 0 1 1 0 0 0 2.2 1 1 0 0 0 0 0 0 0 0 0 0 0 0 0 0 0 0 0	3554   26   0.2   2.2   2   0.3     3612   2.6   2.3   3.4   0.0     3357   3.8   2.7   0.0   0.3     39:28   1.8   0.4   2.2   2   2     15:56   0.6   0.0   0.0   1     15:56   0.6   0.0   0.0   1     0.432   0.0   0.3   0.0   0.1     0.432   0.0   0.0   0.0   0.0     0.223   0.0   0.0   0.0   0.0     0.223   0.0   0.0   0.0   0.1     0.149   1.1   0.0   0.0   0.1     0.149   1.1   0.0   0.0   0.1     1.1   0.0   0.0   0.1     1   1   1   1   1   1   1   1     1   1	3554   26	2554   2-6   0.2   2-2   2   0   2   4   6   6   6   6   6   6   6   6   6	3554   2-6   0-2   2-2   2   0   2   4   1   3   3   5   5   4   1   3   3   4   5   3   3   5   5   3   3   5   5   3   3	3554   26   0.2   2.2   2   0   2   4   1   6     32612   2.6   2.3   3.4   0   3   3   5   3     3357   3.8   2.7   0.0   0   3   3   5   3   0     33567   3.8   2.7   0.0   0   3   3   3   0   8     2926   1.8   0.4   2.2   2   2   4   4   3   4     16:17   0.0   0.0   2.2   1   1   2   4   1   2     15:56   0.6   0.0   0.0   1   2   3   0   1   0     0941   0.3   0.3   0.0   1   0   1   2   0     0432   0.0   0.3   0.0   1   0   1   2   0     0422   0.1   0.1   0.0   0   0   0   0   0     0223   0.1   0.1   0.0   0   0   0   0   0     0223   0.0   0.0   0.0   0   1   1   0   0     01:49   1.1   0.0   0   0   0   0   0   0     01:49   1.1   1.1   1   2   0	3554   26		35554   2-6   0-2   2-2   2   0   2   4   1   6   3   2   1     36812   2-6   2-3   3-4   0   3   3   5   3   6   3     3387   3-8   2-7   0-0   0   3   3   3   5   8   0   2   2     4617   0-0   0-0   2-2   4   4   1   2   1   4   1     1556   0-6   0-0   0-1   2   3   0   1   4   1   4   1     19941   0-3   0-3   0-0   1   0   1   2   0   0   1   3     0941   0-3   0-3   0-0   1   0   1   2   0   0   1   3     0942   0-1   0-1   0-1   0   0   0   0   0   0   0   0     0223   0-1   0-1   0-1   0-1   0   0   0   0   0     0244   0-1   0-1   0-1   0-1   0   0   0   0   0     0544   0-1   0-1   0-1   0-1   0   0   0   0   0     0545   0-1   0-1   0-1   0   0   0   0   0   0   0      0546   0-1   0-1   0-1   0-1   0   0   0   0   0   0      0547   0-1   0-1   0-1   0-1   0   0   0   0   0      0548   0-1   0-1   0-1   0-1   0   0   0   0   0      0548   0-1   0-1   0-1   0-1   0   0   0   0   0      0549   0-1   0-1   0-1   0-1   0   0   0   0   0      0549   0-1   0-1   0-1   0-1   0   0   0   0   0      0549   0-1   0-1   0-1   0-1   0   0   0   0   0      0549   0-1   0-1   0-1   0-1   0   0   0   0   0      0549   0-1   0-1   0-1   0-1   0   0   0   0      0549   0-1   0-1   0-1   0-1   0   0   0   0   0      0549   0-1   0-1   0-1   0-1   0   0   0   0   0      0549   0-1   0-1   0-1   0-1   0   0   0   0   0      0549   0-1   0-1   0-1   0-1   0   0   0   0   0      0549   0-1   0-1   0-1   0-1   0   0   0   0   0      0549   0-1   0-1   0-1   0-1   0   0   0   0   0   0      0549   0-1   0-1   0-1   0-1   0   0   0   0   0   0      0549   0-1   0-1   0-1   0-1   0   0   0   0   0   0   0   0      0549   0-1   0-1   0-1   0-1   0   0   0   0   0   0   0   0   0	SESSE   2-6   0-2   2-2   2   0   2   4   1   6   3   2   1   0			S554   2-6   0-2   2-2   2   0   2   4   1   6   3   2   1   0   1   1   2-5   5   6   6   6   6   6   6   6   6	\$ 2556 2.6 0.2 2.2 2 0 2 4 1 6 6 3 2 1 0 1 1 2.6 FF% 1-1 26 FF% 2.6 2.6 2.3 3.4 0 0 3 3 5 5 3 9 0 0 2 2 0 0 0 0 0 1.5 2 97% 1-1 26 FF% 2.6 2.6 2.3 3.4 0 0 3 3 3 5 0 3 9 0 0 2 0 0 0 0 0 1.5 2 97% 1-1 2 97.5


				FG	3P	FT	Re	hou	nds	Fο	uls					Blo	cks	
NO.	Name		Min	M-A	M-A	M-A			тот	PF		TP	AS	то	ST	BS	BA	+/-
40	Sharon Goodman	С	10:06	1-1	0-0	0-0	0	2	2	2	2	2	0	1	1	1	0	4
1	Molly Davis	G	23:37	2-6	0-3	1-1	0	2	2	2	1	5	4	0	1	0	0	15
20	Kate Martin	G	24:16	5-8	4-7	2-2	1	4	5	1	3	16	4	2	3	0	0	31
22	Caitlin Clark	G	32:49	8-18	6-14	10-10	0	7	7	1	8	32	5	4	4	1	0	36
24	Gabbie Marshall	G	24:32	1-3	1-2	0-0	0	0	0	1	1	3	3	0	2	0	0	27
44	Addison O'Grady		14:13	3-7	0-0	0-0	2	1	3	3	0	6	1	1	0	2	2	13
3	Sydney Affolter		24:44	3-3	1-1	5-6	2	4	6	1	5	12	4	3	3	0	0	38
4	Kylie Feuerbach		18:00	2-6	2-6	0-0	1	0	1	1	1	6	2	3	0	0	0	20
34	AJ Ediger		11:57	2-4	0-0	3-5	4	0	4	1	3	7	1	0	0	0	1	16
2	Taylor McCabe		10:25	1-4	1-4	0-0	0	0	0	0	0	3	1	0	2	0	0	18
23	Jada Gyamfi		02:58	0-0	0-0	0-0	0	0	0	0	0	0	0	0	1	0	0	6
13	Kennise Johnson		02:23	1-1	0-0	2-2	0	0	0	0	1	4	0	0	0	0	0	6
Tear	m						1	6	7			0		0				
Tota	ıls			29-61	15-37	23-26	11	26	37	13	25	96	25	14	17	4	3	46

									Т	echi	nica	Foul
	UW	UI	Points from	uw	UI	100	and a		n.	!	10-	oring
Biggest lead	6 (1st 8:42)	46 (4 <sup>th</sup> 0:43)	Turnovers	14	42	Pe						TOT
Best Scoring Run	6(1st 8:42)	17(4 <sup>th</sup> 9:41)	Paint	20	26	u	+	15	Ė		-	
Lead Changes		3	Second Chance	10	13	U	N	15	15	14	6	50
Times Tied		2	Fast Breaks	7	10	u		19	27	30	20	96
Time with Lead	04-48	22.22	Ronch	4	20	l u	٠.	19	21	JU	20	30

owa	- 92		Re	cord: 18	8-2 (7-1)													
				FG	3P	FT	Re	bou	nds	Fo	uls	TP	40	то	СТ	Blo	cks	+/-
NO.	Name		Min	M-A	M-A	M-A	OR	DR	тот	PF	FD	112	AS	10	31	BS	BA	+/-
45	Hannah Stuelke	Ŧ	21:30	4-12	0-0	2-5	4	3	7	5	6	10	2	0	1	0	1	10
1	Molly Davis	G	40:29	6-7	1-2	1-1	0	1	1	1	1	14	8	1	1	0	0	1
20	Kate Martin	G	31:46	3-9	2-5	0-0	1	6	7	4	1	8	1	5	1	0	2	-9
22	Caitlin Clark	G	42:33	12-25	7-18	14-16	0	3	3	4	11	45	7	7	2	1	1	-7
24	Gabbie Marshall	G	40:36	1-3	0-2	1-1	0	2	2	3	1	3	2	0	0	0	0	2
3	Sydney Affolter		19:45	1-3	0-0	3-3	2	3	5	2	2	5	0	0	0	0	1	-9
4	Kylie Feuerbach		06:22	0-1	0-1	0-0	0	0	0	1	0	0	0	0	0	0	0	-12
40	Sharon Goodman		01:31	0-0	0-0	0-0	0	0	0	2	0	0	1	1	0	0	0	-6
44	Addison O'Grady		18:03	3-5	0-0	1-1	0	4	4	1	1	7	1	0	0	2	0	-10
34	AJ Ediger		02:26	0-0	0-0	0-0	0	3	3	0	1	0	0	1	0	0	0	0
Tear	n					-	2	3	5			0		0				
Tota	ls			30-65	10-28	22-27	9	28	37	23	24	92	22	15	5	3	5	-8

				FG	3P	FT	Re	bou	ınds	Fo	uls	TP	AS			Blo	cks	+/-
NO.	Name		Min	M-A	M-A	M-A	OR	DR	тот	PF	FD	IP	AS	10	51	BS	BA	+/-
23	Rebeka Mikulasikova	F	38:15	4-10	2-3	0-0	0	4	4	2	0	10	5	3	1	2	1	11
32	Cotie McMahon	F	41:21	12-23	0-2	9-14	3	9	12	4	10	33	2	3	1	2	0	5
2	Taylor Thierry	G	29:00	2-5	1-1	6-6	3	4	7	5	4	11	1	3	2	0	0	0
4	Jacy Sheldon	G	45:00	9-16	2-6	4-4	2	5	7	3	6	24	3	3	0	0	0	8
12	Celeste Taylor	G	24:58	4-7	2-2	0-0	3	0	3	4	0	10	4	0	2	0	1	8
1	Rikki Harris		21:13	2-3	2-3	0-0	0	1	1	1	1	6	1	0	0	0	0	8
0	Madison Greene		15:07	0-6	0-3	0-0	0	1	1	3	1	0	2	0	0	0	1	1
14	Taiyier Parks		04:53	0-0	0-0	0-0	0	2	2	1	1	0	0	1	0	1	0	-2
5	Emma Shumate		05:14	2-2	2-2	0-0	0	0	0	1	0	6	0	0	0	0	0	1
Tear	n			•			2	2	4			0		0				
Tota	ls			35-72	11-22	19-24	13	28	41	24	23	100	18	13	6	5	3	8

	IOWA	OSU	Points from	IOWA	OCII							
Biggest lead	12 (4th 8:55)	8 (1 <sup>st OT</sup> 0:30)	Turnovers	10	18						corin	
			1411104015				1st	2nd	3rd	4th	OT1	TOT
Best Scoring Run	10(4" 8:55)	8(4 <sup>th</sup> 6:28)	Paint	38	44	IOWA	00	10	20	10	a	92
Lead Changes		8	Second Chance	9	12	IOWA	26	19	20	10	9	92
Times Tied		8	Fast Breaks	17	4	osu	04	10	15	O.E.	17	100
Time with Lead	33:24	07:32	Bench	12	12	030	24	19	15	25	17	100



	Shoo	tina Bv P	eriod
+/-	1st FG%		
11		3-6	50.0%
5	FT%		100%
0	2nd FG%	7-16	43.8%
8	3PT9	6 4-8	50.0%
8	FT%	1-4	25%
8	3rd FG%	6-18	33.3%
1	3PT9	6 3-5	60.0%
-2	FT%	0-0	0%
1	4th FG%	10-16	62.5%
	3PT9	6 0-2	0.0%
8	FT%	5-6	83.3%
NE	:OTFG%	5-6	83.3%
	3PT%	6 1-1	100.0%
		6-7	85.7%
		35-72	
		11-22	
	FT%	19-24	79.2%



**=** @IOWAWBB STATS

## **BOX SCORES (GAMES 21-24)**

Nebra	aska - 73		Re	cord: 1	3-7 (5-4)																
				FG	3P	FT	Re	bου	ınds	Fo	uls	Ť	AS	τ0	<b>O</b> T	Blo	cks	,	Shoo	ting By P	eriod
NO.	Name		Min	M-A	M-A	M-A	OR	DR	TOT	PF	FD	IP	AS	10	51	BS	BA	+/-	1st FG%	4-18	22.2%
22	Natalie Potts	F	14:58	2-6	1-5	0-0	0	2	2	1	0	5	0	3	0	0	0	-2	3PT9	2-10	20.0%
40	Alexis Markowski	C	31:52	6-12	0-1	5-6	3	8	11	3	6	17	0	7	0	0	1	-16	FT%	1-2	50%
0	Darian White	G	14:23	1-2	0-0	5-8	2	2	4	1	4	7	3	2	0	0	0	-7	2 <sup>nd</sup> FG%	7-15	46.7%
1	Jaz Shelley	G	37:27	7-17	5-11	0-0	2	2	4	2	4	19	5	3	2	0	0	-16	3PT9	6 2-7	28.6%
42	Maddie Krull	G	13:46	0-3	0-1	0-0	1	1	2	0	0	0	1	1	2	0	0	-14	FT%	4-4	100%
32	Kendall Coley		18:22	1-2	0-0	0-0	2	0	2	0	0	2	0	0	0	0	0	-17	3rd FG%	5-13	38.5%
14	Callin Hake		24:25	3-6	2-3	3-5	1	3	4	3	3	11	1	1	1	0	1	-13	3PT9	6 3-6	50.0%
21	Annika Stewart		03:35	0-1	0-1	0-0	0	0	0	1	0	0	0	0	0	0	0	-3	FT%	5-10	50%
2	Logan Nissley		19:06	2-4	2-4	1-2	0	3	3	3	1	7	4	2	0	0	0	3	4th FG%	7-13	53.8%
15	Kendall Moriarty		10:53	1-4	0-1	2-2	1	1	2	2	1	4	1	1	0	0	0	-10	3PT9		50.0%
12	Jessica Petrie		11:13	0-2	0-2	1-2	0	2	2	2	0	1	0	0	0	0	0	0	FT%	7-9	77.8%
Tear	m						1	3	4			0		0					GM FG%	23-59	39.0%
Tota	ıls			23-59	10-29	17-25	13	27	40	18	19	73	15	20	5	0	2	-19	3PT9		34.5%
_							_						Te	chn	ical	Fou	le…N	ONE	FT%	17-25	68.0%
															·vai	. Ju		U.VL			anunda A C

#5 10	wa - 92		Re	cord: 19	L2 (8 <sub>-</sub> 1)														Dead	Ball Rebo	ounds: 4,
,,,,,,,,,,,,,,,,,,,,,,,,,,,,,,,,,,,,,,,	Hu - DL		110	FG	3P	FT	Re	bou	nds	Fo	uls		AS			Blo	cks		Shooti	ng By Pe	eriod
NO.	Name		Min	M-A	M-A	M-A	OR	DR	тот	PF	FD	IP	AS	10	51	BS	BA	+/-	1 <sup>st</sup> FG%	5-13	38.5%
45	Hannah Stuelke	F	23:39	2-4	1-1	2-2	0	4	4	4	3	7	0	2	3	0	0	19	3PT%	1-6	16.7%
1	Molly Davis	G	27:14	1-2	0-0	0-0	1	2	3	1	1	2	6	0	1	0	0	10	FT%	3-4	75%
20	Kate Martin	G	31:45	6-11	0-3	4-6	1	4	5	2	4	16	4	2	1	0	0	20	2 <sup>nd</sup> FG%	8-16	50.0%
22	Caitlin Clark	G	34:38	12-22	8-15	6-7	0	10	10	3	4	38	6	5	2	0	0	24	3PT%	2-7	28.6%
24	Gabbie Marshall	G	28:33	2-6	0-4	0-0	0	0	0	1	2	4	1	0	2	0	0	14	FT%	4-4	100%
3	Sydney Affolter		19:49	4-6	1-2	3-3	2	2	4	1	2	12	1	0	1	1	0	8	3rd FG%	10-14	71.4%
4	Kylie Feuerbach		12:27	0-1	0-1	0-0	0	2	2	3	0	0	1	1	1	0	0	-2	3PT%	5-9	55.6%
44	Addison O'Grady		07:50	1-3	0-0	1-2	0	0	0	2	1	3	0	0	0	1	0	4	FT%	2-4	50%
2	Taylor McCabe		05:34	2-3	2-3	0-0	0	1	1	2	0	6	0	0	0	0	0	2	4th FG%	8-16	50.0%
40	Sharon Goodman		06:42	1-1	0-0	0-0	0	1	1	0	0	2	1	0	1	0	0	-4	3PT%	4-7	57.1%
34	AJ Ediger		01:49	0-0	0-0	2-2	0	1	1	0	1	2	0	1	0	0	0	0	FT%	9-10	90%
Tear	m			•		•	0	0	0			0		0		•			GM FG%	31-59	52.5%
Tota	nis			31-59	12-29	18-22	4	27	31	19	18	92	20	11	12	2	0	19	3PT%	12-29	41.4%
							_			_			Te	chni	cal	Foul	s::N	ONE	FT%	18-22	81.8%

| NEB | UI | | Period by Period Scoring | 12 | 17 | | 181 | 2nd | 3rd | 4th | TOT | | 181 | 2nd | 3rd | 4th | TOT | | 181 | 2nd | 3rd | 4th | TOT | | 181 | 2nd | 3rd |

hooti	ng By Pe	riod
G%	4-18	22.2%
PT%	2-10	20.0%
T%	1-2	50%
G%	7-15	46.7%
PT%	2-7	28.6%
T%	4-4	100%
G%	5-13	38.5%
PT%	3-6	50.0%
T%	5-10	50%
G%	7-13	53.8%
PT%	3-6	50.0%
T%	7-9	77.8%
G%	23-59	39.0%
PT%	10-29	34.5%
T%	17-25	68.0%

	Dead	Ball Reb	ounds: 4, 0
,	Shootii	ng By P	eriod
+/-	1st FG%	5-13	38.5%
19	3PT%	1-6	16.7%
10	FT%	3-4	75%
20	2 <sup>nd</sup> FG%	8-16	50.0%
24	3PT%	2-7	28.6%
14	FT%	4-4	100%
8	3rd FG%	10-14	71.4%
-2	3PT%	5-9	55.6%
4	FT%	2-4	50%
-2 4 2 -4 0	4th FG%	8-16	50.0%
-4	3PT%	4-7	57.1%
O	FT%	9-10	90%
	GM FG%	31-59	52.5%
19		12-29	
NE	FT%	18-22	81.8%

	FT%	4-4	100%		23	Jasmine McV
ord	FG%	10-14	71.4%		20	Paige Mott
,	3PT%	5-9	55.6%		21	Melannie Dale
	FT%	2-4	50%		3	Maggie Pina
					22	Alana Goodcl
th	FG%	8-16	50.0%		31	Crystal Wang
	3PT%	4-7	57.1%		13	Mercy Ademi
	FT%	9-10	90%	1	Tear	n
ЗM	FG%	31-59	52.5%		Tota	ls
	3PT%	12-29	41.4%	Į.		
	FT%	18-22	81.8%			
	Dead B	Ball Rebou	ınds: 1, 0			
					Bigg	jest lead

owa	- 110		Re	cord: 2	0-2 (9-1)	)																
				FG	3P	FT	Re	bou	nds	Fo	uls	TP	40	то	СТ	Blo	cks	+/-		Shooti	ng By Pe	riod
NO.	Name		Min	M-A	M-A	M-A	OR	DR	тот	PF	FD	112	AS	10	31	BS	BA	+/-	1 <sup>st</sup>	FG%	6-14	42.9%
45	Hannah Stuelke	Т	23:31	6-9	0-0	5-8	2	7	9	1	7	17	2	0	0	0	1	19		3PT%	2-5	40.0%
1	Molly Davis	G	26:18	1-4	1-3	0-0	0	3	3	1	1	3	1	1	0	0	0	31		FT%	10-11	90.9%
20	Kate Martin	G	20:47	5-9	2-2	4-4	2	3	5	2	2	16	4	1	0	1	0	21	2 <sup>nd</sup>	FG%	8-17	47.1%
22	Caitlin Clark	G	32:01	11-22	3-12	10-10	0	6	6	1	10	35	10	1	2	1	0	32		зрт%	3-9	33.3%
24	Gabbie Marshall	G	22:41	4-5	4-5	0-0	0	0	0	1	0	12	2	0	0	0	0	14		FT%	4-4	100%
3	Sydney Affolter		22:38	2-4	0-0	0-0	2	5	7	1	0	4	2	0	0	1	2	25	3rd	FG%	10-18	55.6%
4	Kylie Feuerbach		17:19	1-3	0-2	0-0	1	0	1	0	0	2	1	1	0	0	0	8		3PT%	3-6	50.0%
44	Addison O'Grady		07:17	2-3	0-0	0-1	0	2	2	5	1	4	0	1	0	0	0	12		FT%	3-5	60%
40	Sharon Goodman		03:07	0-1	0-0	0-0	0	0	0	0	0	0	1	0	0	0	0	-2	4th	FG%	14-19	73.7%
2	Taylor McCabe		09:26	2-3	2-3	0-0	0	1	1	0	0	6	3	0	0	0	0	9	-	3PT%	5-8	62.5%
34	AJ Ediger		06:05	3-3	0-0	2-3	0	2	2	0	3	8	1	0	2	0	0	7		FT%	4-6	66.7%
13	Kennise Johnson		04:25	0-0	0-0	0-0	0	0	0	1	0	0	1	0	0	0	0	2	GM	FG%	38-68	55.9%
23	Jada Gyamfi		04:25	1-2	1-1	0-0	0	0	0	0	0	3	0	0	0	0	0	2	1	3PT%	13-28	46.4%
Tear	n						2	4	6			0		0					1	FT%	21-26	80.8%
Tota	ls			38-68	13-28	21-26	9	33	42	13	24	110	28	_	4	3	3	36	_	Dead	Ball Rebo	unds: 3, 1

lorth	western - 74		Re	cord: 7-	14 (2-8	1)															
				FG	3P	FT	Re	bou	ınds	Fo	uls	ΤD	AS	Τ0	СТ	Blo	cks	+/-	Shooti	ng By Pe	eriod
NO.	Name		Min	M-A	M-A	M-A	OR	DR	TOT	PF	FD	110	AS	10	31	BS	BA	+/-	1st FG%	6-17	35.3
10	Caileigh Walsh	F	17:18	3-6	1-2	2-2	0	2	2	5	1	9	0	1	0	1	0	-17	3PT%	2-6	33.3
2	Caroline Lau	G	26:28	1-7	0-3	1-2	1	4	5	2	1	3	6	1	0	0	1	-28	FT%	1-2	509
11	Hailey Weaver	G	16:44	5-9	3-4	0-0	0	2	2	3	0	13	0	0	0	0	1	-18	2 <sup>nd</sup> FG%	6-17	35.3
12	Casey Harter	G	31:55	3-5	0-0	3-6	0	4	4	0	3	9	2	0	0	1	0	-24	3PT%	1-4	25.0
23	Jasmine McWilliams	G	13:16	0-4	0-2	0-0	0	4	4	0	0	0	0	1	0	0	0	-12	FT%	4-7	57.19
20	Paige Mott		27:15	3-4	0-0	4-6	3	2	5	4	5	10	2	1	0	1	0	-20	3rd FG%	7-15	46.7
21	Melannie Daley		24:29	8-17	0-0	3-4	2	0	2	3	3	19	2	1	2	0	0	-19	3PT%	1-3	33.3
3	Maggie Pina		22:12	2-5	2-3	0-0	0	0	0	3	0	6	4	0	0	0	1	-21	FT%	3-4	75
22	Alana Goodchild		10:09	1-5	1-4	0-0	0	1	1	2	0	3	1	1	0	0	0	-11	4th FG%	8-16	50.0
31	Crystal Wang		05:25	1-2	0-0	0-0	0	1	1	0	0	2	0	1	0	0	0	-3	3PT%	3-5	60.0
13	Mercy Ademusayo		04:50	0-1	0-0	0-0	0	1	1	2	0	0	1	0	0	0	0	-7	FT%	5-7	71.4
Tear	n						1	2	3			0		0					GM FG%	27-65	41.5
Tota	ls			27-65	7-18	13-20	7	23	30	24	13	74	18	7	2	3	3	-36	3PT%	7-18	38.99
					•	•							Te	ochn	ical	Fou	eN	ONE	FT%	13-20	65.09

	IOW	NU	Points from	IOW	NU	_				_	
Biggest lead	37 (4 <sup>th</sup> 3:19)	3 (1 <sup>st</sup> 9:35)	Turnovers	11	8	Peri					TOT
Best Scoring Run	10(2 <sup>nd</sup> 4:58)	6(2 <sup>nd</sup> 3:08)	Paint	50	24	IOW	-				
Lead Changes	1		Second Chance	14	8	IOW	24	23	26	37	110
Times Tied	2		Fast Breaks	19	10	NU	15	17	18	04	74
Time with Lead	36:42	02:07	Bench	27	40	NU	15	17	10	24	74

owa -	- 93		Re	cord: 21	-2 (10-1)													
				FG	3P	FT	Re	bοι	ınds	Fo	uls	TP	40	то	ст	Blo	cks	+/-
NO.	Name		Min	M-A	M-A	M-A	OR	DR	TOT	PF	FD	110	AS	10	31	BS	BA	+/-
45	Hannah Stuelke	F	25:39	4-8	0-0	1-2	6	2	8	3	2	9	2	1	1	0	1	7
1	Molly Davis	G	34:48	7-11	3-5	0-0	2	2	4	3	0	17	3	2	1	0	0	2
20	Kate Martin	G	33:04	6-14	0-3	3-3	2	8	10	3	3	15	4	5	1	0	1	7
22	Caitlin Clark	G	38:40	13-29	7-17	5-5	0	6	6	1	5	38	12	6	0	1	0	8
24	Gabbie Marshall	G	31:11	1-5	1-5	0-0	1	2	3	2	1	3	3	0	0	0	0	-3
3	Sydney Affolter		19:54	2-5	1-3	0-0	3	3	6	2	2	5	0	0	1	1	0	16
44	Addison O'Grady		14:21	3-6	0-0	0-0	2	5	7	1	1	6	0	0	0	0	0	1
4	Kylie Feuerbach		02:23	0-0	0-0	0-0	0	0	0	0	0	0	1	0	0	0	0	2
Tear	n						1	3	4			0		0				_
Tota	ls			36-78	12-33	9-10	17	31	48	15	14	93	25	14	4	2	2	8
													Te	echn	ical	Foul	s::N	ONE

NEB UI 4 (2<sup>nd</sup> 1:55) 19 (3<sup>rd</sup> 2:00)

Best Scoring Run 5(1st 2:10) 11(3rd 9:17)

NO. Name
5 Brinae Alexander
0 Shyanne Sellers
3 Lavender Briggs
11 Jakia Brown-Turne
24 Bri McDaniel
14 Allie Kubek
13 Faith Masonius
34 Emily Fisher
Team | FG | 3P | MsA | MsA | F | 34:57 | 4-14 | 4-13 | G | 37:11 | 5-12 | 0-4 | G | 38:59 | 4-11 | 0-2 | G | 38:55 | 4-11 | 0-2 | 05:02 | 0-0 | 0-0 | 01:24 | 1-1 | 0-0 | 02:46 | 0-1 | 0-0 | M-A 0-0 4-4 1-2 3-4 6-8 0-0 0-0 1-2

	IOW	UMD	Points from	IOW/	UMD	·		_		_	
Biggest lead	18 (3 <sup>rd</sup> 8:39)	0 (15) 7,000				Perio	od b	y Pe	riod	Sco	ring
			Turnovers	10	19		1st	2nd	3rd	4th	TOT
Best Scoring Run	8(1 <sup>st</sup> 4:05)	13(3 <sup>rd</sup> 5:56)	Paint	44	34	IOW	07	05	21	- 0	93
Lead Changes	4		Second Chance	17	7	IOW	27	25	21	20	93
Times Tied	4		Fast Breaks	13	18	UMD	10	19	28	19	85
Time with Lead	32:31	06:02	Bench	11	3	OWID	19	19	20	19	65

+	Π.		Shooti	ng By Pe	riod
+/	-	1 <sup>st</sup>	FG%	10-20	50.0%
7	П.		3PT%	7-9	77.8%
7	:		FT%	0-0	0%
		2 <sup>nd</sup>	FG%	12-20	60.0%
8			3PT%	0-5	0.0%
-3			FT%	1-1	100%
16		3 <sup>rd</sup>	FG%	8-17	47.1%
1			3PT%	2-7	28.6%
2	:		FT%	3-4	75%
_	⊥.	4 <sup>th</sup>	FG%	6-21	28.6%
8			3PT%	3-12	25.0%
AC	ΙE		FT%	5-5	100%
		GM	FG%	36-78	46.2%
			3PT%	12-33	36.4%
		ı	FT%	9-10	90.0%

Dead	Ball Rebo	unds: 1, 0
Shooti	ng By Pe	riod
1st FG%	8-18	44.4%
3PT%	2-6	33.3%
FT%	1-2	50%
2 <sup>nd</sup> FG%	8-18	44.4%
3PT%	3-7	42.9%
FT%	0-0	0%
3rd FG%	9-15	60.0%
3PT%	2-5	40.0%
FT%	8-9	88.9%
4th FG%	6-16	37.5%
3PT%	1-7	14.3%
FT%	6-9	66.7%
GM FG%	31-67	46.3%
	8-25	32.0%
FT%	15-20	75.0%

C.III.	St 93		- 110	FG	6-7 (7-5) 3P	FT	n.	<b>.</b>	ınds	E-						DI-	cks		01	ng By Pe
												TP	AS	то	ST			+/-		
NO.	Name		Min	M-A	M-A	M-A	OR	DR	TOT	_	FD					BS	BA		1st FG%	10-24
1	Ali Brigham	С	10:23	3-6	2-2	0-0	1	0	1	2	1	8	1	0	0	1	0	-7	3PT%	5-14
0	Ashley Owusu	G	29:54	4-15	0-5	10-14	5	4	9	3	9	18	3	5	3	0	1	-11	FT%	0-0
4	Shay Ciezki	G	10:45	2-6	2-5	0-0	0	0	0	0	0	6	1	0	0	0	0	-6	2 <sup>nd</sup> FG%	7-20
5	Leilani Kapinus	G	31:03	4-12	1-4	3-5	1	9	10	5	4	12	1	3	2	2	3	-10	3PT%	4-12
20	Makenna Marisa	G	24:17	3-12	2-7	4-4	4	1	5	3	2	12	1	3	0	0	1	-14	FT%	1-2
10	Chanaya Pinto		18:45	4-8	1-2	0-0	1	3	4	4	1	9	0	2	1	0	1	-3	3rd FG%	6-20
12	Jayla Oden		20:35	1-4	0-3	0-0	1	2	3	4	1	2	2	2	3	0	0	-9	3PT%	2-8
3	Moriah Murray		24:32	2-6	2-5	3-3	1	5	6	2	1	9	3	1	0	0	0	-6	FT%	5-7
22	Alli Campbell		18:01	4-7	2-4	0-0	0	0	0	2	0	10	4	0	0	0	0	-10	4th FG%	6-17
7	Grace Hall		11:30	2-5	1-3	2-2	2	0	2	5	1	7	1	0	0	2	0	-14	3PT%	2-6
14	Kylie Lavelle		00:14	0-0	0-0	0-0	0	0	0	1	0	0	0	0	0	0	0	0	FT%	16-19
Tear	n						2	1	3			0		0					GM FG%	29-81
Tota	ls			29-81	13-40	22-28	18	25	43	31	20	93	17	16	9	5	6	-18	3PT%	13-40
													Te	echn	ical	Fou	ls::N	IONE	FT%	22-28
																			Dead	Ball Rebo

				FG	3P	FT	Re	bou	nds	Fo	uls	1	••	то		Blo	cks	٠,
NO.	Name		Min	M-A	M-A	M-A	OR	DR	тот	PF	FD	TP	AS	10	51	BS	BA	+/-
45	Hannah Stuelke	F	31:45	17-20	0-0	13-21	5	4	9	3	13	47	1	1	1	1	3	24
1	Molly Davis	G	03:45	0-0	0-0	0-0	0	1	1	0	0	0	1	1	0	0	0	-2
20	Kate Martin	G	32:17	4-6	1-1	7-8	1	15	16	4	6	16	0	2	1	0	0	25
22	Caitlin Clark	G	37:08	8-23	4-14	7-7	0	5	5	3	8	27	15	12	0	1	1	24
24	Gabbie Marshall	G	35:00	2-5	1-4	0-0	0	0	0	2	0	5	1	0	0	1	0	19
3	Sydney Affolter		31:19	2-4	1-2	4-4	2	8	10	5	2	9	3	1	3	3	1	12
4	Kylie Feuerbach		18:57	0-3	0-2	0-0	0	2	2	3	0	0	3	0	1	0	0	0
44	Addison O'Grady		04:27	2-4	0-0	0-1	0	0	0	0	1	4	0	0	0	0	0	1
34	AJ Ediger		03:39	1-2	0-0	0-0	1	0	1	0	0	2	0	0	0	0	0	-8
2	Taylor McCabe		01:34	0-1	0-1	1-2	0	1	1	0	1	1	0	0	0	0	0	-6
40	Sharon Goodman		00:09	0-0	0-0	0-0	0	0	0	0	0	0	0	0	0	0	0	1
Fear	n			•			3	1	4			0		0				
Tota	ls			36-68	7-24	32-43	12	37	49	20	31	111	24	17	6	6	5	18


	PSU	IOWA	Points from	PSII	IOWA	D					
Biggest lead	4 (2nd 9:26)	23 (3rd 2:55)	Turnovers	18	16	Perio					TOT
Best Scoring Run	9(3 <sup>rd</sup> 1:35)	9(2 <sup>nd</sup> 7:15)	Paint	30	56						
Lead Changes	.,	7	Second Chance	9	16	PSU	25	19	19	30	93
Times Tied		3	Fast Breaks	18	14		-			-	
Time with Lead	02:04	36:20	Bench	37	16	IOWA	23	32	24	32	111



8-15 1-5 6-7 10-15 4-7 8-9 9-22 1-7 5-8 9-16 1-5 13-19 36-68 7-24 32-43



**—** @Iowawbb stats



1st FG%
3PT%
FT%
2nd FG%
3PT%
FT%
3PT%
FT%
4th FG%
3PT%
FT%
GM FG%
3PT%
FT%
FT% 36.8% 14.3% 33.3% 55.6% 0% 75.0% 66.7% 23.5% 18.2% 0% 45.5% 53.3% 60.0%

				FG	3P	FT	Re	bou	nds	Fo	uls	тв	AS	то	ет	Blo	cks
NO.	Name		Min	M-A	M-A	M-A	OR	DR	TOT	PF	FD		AS		31	BS	BA
22	Chyra Evans	F	29:47	5-7	1-2	2-4	4	1	5	2	3	13	2	2	0	1	0
0	Elissa Brett	G	15:19	2-3	1-2	0-0	1	0	1	5	0	5	1	3	0	0	0
1	Lauren Hansen	G	30:43	6-10	0-2	2-2	1	2	3	1	2	14	1	0	3	0	0
5	Laila Phelia	G	33:09	5-15	0-4	2-2	1	1	2	1	2	12	2	1	1	0	0
10	Jordan Hobbs	G	34:25	6-11	1-3	3-4	0	5	5	3	2	16	1	1	0	2	0
11	Greta Kampschroeder		09:30	0-3	0-3	0-0	0	2	2	0	0	0	0	1	0	0	1
44	Cameron Williams		17:30	3-5	0-0	4-6	0	3	3	4	3	10	2	1	1	0	0
21	Taylor Woodson		10:56	5-6	0-0	3-3	2	2	4	1	2	13	2	0	0	0	0
20	Alyssa Crockett		09:28	1-5	0-2	0-0	1	1	2	0	0	2	2	2	0	0	1
30	Elise Stuck		09:13	2-3	0-1	0-0	2	1	3	1	1	4	1	2	0	0	0
Tear	n						1	4	5			0		1			
Tota	is			35-68	3-19	16-21	13	22	35	18	15	89	14	14	5	3	2
													Te	echn	ical	Foul	ls::

	ng By Pe	riod
1st FG%	10-17	58.8%
3PT%	1-4	25.0%
FT%	1-2	50%
2 <sup>nd</sup> FG%	9-17	52.9%
3PT%	0-4	0.0%
FT%	1-2	50%
3rd FG%	4-14	28.6%
3PT%	1-7	14.3%
FT%	10-12	83.3%
4th FG%	12-20	60.0%
3PT%	1-4	25.0%
FT%	4-5	80%
GM FG%	35-68	51.5%
3PT%	3-19	15.8%
FT%	16-21	76.2%

	ıska - 82		ne	cord: 1			_		_	-	-					_		_
				FG	3P	FT			ınds	Fo	uls	TP	AS	TΩ	ST	Blo	cks	+/-
NO.	Name		Min	M-A	M-A	M-A	OR	DR	TOT	PF	FD				٠.	BS	BA	**
22	Natalie Potts	П	26:18	6-13	0-2	2-3	1	5	6	3	2	14	2	1	0	0	0	6
40	Alexis Markowski	С	31:27	6-13	2-2	1-1	2	9	11	4	1	15	4	2	3	1	1	4
1	Jaz Shelley	G	34:35	7-14	5-10	4-4	1	2	3	3	5	23	5	3	1	0	0	6
14	Callin Hake	G	16:35	0-3	0-2	0-0	0	1	1	2	0	0	1	2	1	0	1	-16
15	Kendall Moriarty	G	23:08	3-7	0-3	1-3	1	1	2	2	3	7	1	0	1	0	0	12
32	Kendall Coley		13:42	0-1	0-0	0-0	0	1	1	2	0	0	0	0	1	0	0	-3
42	Maddie Krull		11:51	0-2	0-2	0-0	0	3	3	1	0	0	1	2	0	0	0	-3
2	Logan Nissley		23:56	5-12	3-7	2-3	3	4	7	0	1	15	0	1	1	0	3	14
12	Jessica Petrie		08:33	2-3	0-1	0-0	0	0	0	0	1	4	1	1	0	0	0	-1
0	Darian White		09:56	2-5	0-2	0-0	0	1	1	0	1	4	1	1	0	0	0	-4
Tea	n					-	6	4	10			0		0				•
Tota	ls			31-73	10-31	10-14	14	31	45	17	14	82	16	13	8	1	5	3

6-16 1-6 0-0	37.5% 16.7% 0%
0-0	
	0%
9-19	47.4%
3-9	33.3%
1-2	50%
8-23	34.8%
3-10	30.0%
1-2	50%
8-15	53.3%
3-6	50.0%
8-10	80%
31-73	42.5%
10-31	32.3%
10-14	71.4%
	1-2 8-23 3-10 1-2 8-15 3-6 8-10 31-73

owa	- 106		Re	cord: 2														
				FG	3P	FT	Re	bou	ınds	Fo	uls	ТР	۸6	то	ет	Blo	cks	+/-
NO.	Name		Min	M-A	M-A	M-A	OR	DR	TOT	PF	FD		AS	.0	31	BS	BA	-/-
45	Hannah Stuelke	F	27:08	4-6	0-0	5-8	3	2	5	5	4	13	2	1	1	0	1	13
1	Molly Davis	G	23:45	2-3	2-2	0-0	0	2	2	0	0	6	2	1	0	0	0	10
20	Kate Martin	G	32:20	7-11	4-5	2-3	0	3	3	2	3	20	1	1	0	1	2	17
22	Caitlin Clark	G	37:29	16-31	9-18	8-8	0	5	5	1	7	49	13	5	1	0	0	17
24	Gabbie Marshall	G	26:20	2-5	2-5	0-0	0	1	1	1	0	6	1	1	0	0	0	19
3	Sydney Affolter		26:36	0-2	0-2	4-4	2	3	5	2	2	4	4	2	0	0	0	16
4	Kylie Feuerbach		04:17	0-1	0-1	0-0	0	0	0	0	0	0	0	0	0	0	0	-5
44	Addison O'Grady		11:58	2-3	0-0	1-3	1	1	2	3	2	5	1	1	1	1	0	6
2	Taylor McCabe		09:13	1-2	1-2	0-0	0	1	1	0	0	3	1	0	0	0	0	-6
34	AJ Ediger		00:54	0-0	0-0	0-0	0	0	0	1	0	0	0	0	0	0	0	-2
Tear	n						3	2	5			0		0				_
Tota	ls			34-64	18-35	20-26	9	20	29	15	18	106	25	12	3	2	3	17
													Te	chni	cal l	Foul	s::N	ONE

	Shooti	ng By Pe	riod
1 <sup>st</sup>	FG%	12-16	75.0%
	3PT%	5-9	55.6%
	FT%	4-6	66.7%
2 <sup>nd</sup>	FG%	7-14	50.0%
	3PT%	4-6	66.7%
	FT%	2-2	100%
3 <sup>rd</sup>	FG%	9-19	47.4%
	3PT%	6-12	50.0%
	FT%	4-6	66.7%
4 <sup>th</sup>	FG%	6-15	40.0%
	3PT%	3-8	37.5%
	FT%	10-12	83.3%
GM	FG%	34-64	53.1%
ı	3PT%	18-35	51.4%
I	FT%	20-26	76.9%

	IOW	NEB
Biggest lead	14 (3 <sup>rd</sup> 0:44)	3 (4 <sup>th</sup> 0:19)
Best Scoring Run	7(1 <sup>st</sup> 4:19)	10(4 <sup>th</sup> 0:19)
Lead Changes	1	
Times Tied	1	
Time with Lead	38:24	00:32

IOW	NEB	Perio	od b	y Pe	riod	Scc	ring
14	11		1st	2nd	3rd	4th	TOT
40	34				-		
4	17	low	16	23	30	10	79
7	6	MED	10	22	20	07	00
4	23	IVED	13	22	20	21	02
	14 40 4 7	40 34 4 17 7 6	14 11 40 34 4 17 7 6 NFB	14 11 1st 1oW 16 7 6 NFB 13	14 11 1st 2nd 40 34 17 1OW 16 23 7 6 NFR 13 22	14 11 1st 2nd 3rd 40 34 17 6 NFR 13 22 20	14 11 1st 2nd 3rd 4th 40 34 17 10W 16 23 30 10 7 6 NFR 13 22 20 27

	UM	UI	Points from	UM	UI	_			_
Biggest lead	1 (1 <sup>st</sup> 8:30)	24 (4th 7:48)	Turnovers	7	26	Per		by P	
Best Scoring Run	8(4 <sup>th</sup> 2:34)	13(3rd 9:01)		56	32	$\vdash$			ł
ead Changes	u(: =:0:)	2	Second Chance		13	UM	22	19	ı
imes Tied		1	Fast Breaks	7	25	T	1		t
ime with Lead	00:42	38:58	Bench	29	12	UI	33	20	ı
						_			•

owa	- 69		Re	cord: 23	3-4 (12-	3)															
				FG	3P	FT	Re	bou	nds	Fo	uls	70	••	то	<b>0.</b> T	Blo	cks	,	Shootii	ng By P	erio
NO.	Name		Min	M-A	M-A	M-A	OR	DR	тот	PF	FD	IP	AS	10	51	BS	BA	+/-	1st FG%	8-18	4
45	Hannah Stuelke	F	29:19	4-9	0-0	2-4	1	5	6	2	5	10	1	2	2	1	4	-19	3PT%	1-8	1
1	Molly Davis	G	25:16	1-5	1-3	0-0	1	2	3	2	0	3	1	1	0	0	1	-15	FT%	5-6	8
20	Kate Martin	G	33:04	7-16	0-6	5-6	2	3	5	1	3	19	1	0	2	1	2	-17	2 <sup>nd</sup> FG%	4-11	3
22	Caitlin Clark	G	38:34	8-26	3-16	5-8	0	10	10	2	7	24	9	5	2	0	1	-13	3PT%	2-6	3
24	Gabbie Marshall	G	33:44	1-2	1-2	0-0	0	1	1	3	3	3	1	1	0	0	0	-18	FT%	1-4	
44	Addison O'Grady		09:26	3-5	0-0	0-0	0	1	1	3	0	6	1	1	0	0	0	4	3rd FG%	8-18	-
3	Sydney Affolter		21:40	2-3	0-0	0-0	1	0	1	2	0	4	3	1	1	1	1	-6	3PT%	2-6	3
4	Kylie Feuerbach		02:07	0-0	0-0	0-0	0	0	0	0	0	0	0	0	0	0	0	-2	FT%	3-3	
40	Sharon Goodman		01:15	0-0	0-0	0-0	0	0	0	0	0	0	0	0	0	0	0	-2	4th FG%	6-20	- 5
2	Taylor McCabe		05:35	0-1	0-1	0-0	0	1	1	0	0	0	1	0	0	0	0	3	3PT%	0-8	
Tear	n			-	•		3	2	5			0		1		•			FT%	3-5	
Tota	ls			26-67	5-28	12-18	8	25	33	15	18	69	18	12	7	3	9	-17	GM FG%	26-67	3
													Т	echn	ical	Fou	ls::N	ONE	3PT%	5-28	1
																			FT%	12-18	6

+/-		Shooti	ng By Pe	riod
+/-	1 <sup>st</sup>	FG%	8-18	44.4%
-19		3PT%	1-8	12.5%
-15		FT%	5-6	83.3%
-17	2 <sup>nd</sup>	FG%	4-11	36.4%
-13		3PT%	2-6	33.3%
-18		FT%	1-4	25%
4	3 <sup>rd</sup>	FG%	8-18	44.4%
-6		3PT%	2-6	33.3%
-2 -2		FT%	3-3	100%
	4 <sup>th</sup>	FG%	6-20	30.0%
3		3PT%	0-8	0.0%
		FT%	3-5	60%
-17	GM	FG%	26-67	38.8%
ONE		3PT%	5-28	17.9%
	1	FT%	12-18	66.7%

llino	s - 85		Re	cord: 13	3-13 (7-	9)												
				FG	3P	FT			ınds		uls	TP	AS	то	ST		cks	+/-
NO.	Name		Min	M-A	M-A	M-A	OR	DR	TOT	PF	FD				٠.	BS	BA	
44	Kendall Bostic	F	34:24	5-12	0-0	0-0	5	12	17	1	1	10	1	0	2	1	0	-10
41	Camille Hobby	С	28:17	3-10	0-0	6-6	2	1	3	3	3	12	0	1	1	0	1	-10
1	Genesis Bryant	G	39:32	7-15	3-8	2-2	0	6	6	3	4	19	6	3	1	0	2	-13
3	Makira Cook	G	33:53	8-19	4-10	6-6	1	2	3	2	4	26	3	4	3	0	0	-8
24	Adalia McKenzie	G	29:38	6-11	0-0	1-2	1	3	4	4	1	13	3	4	1	0	1	-11
5	Gretchen Dolan		28:39	2-10	1-5	0-0	1	1	2	3	2	5	0	1	3	0	0	-17
22	Shay Bollin		02:12	0-0	0-0	0-0	0	0	0	1	1	0	0	0	0	0	0	-5
4	Kam'ren Rhodes		01:27	0-0	0-0	0-0	0	0	0	0	0	0	0	0	0	0	0	-1
23	Brynn Shoup-Hill		01:02	0-0	0-0	0-0	0	0	0	0	0	0	0	0	0	0	0	1
2	Cori Allen		00:28	0-0	0-0	0-0	0	0	0	0	0	0	0	0	0	0	0	-3
21	Aicha Ndour		00:28	0-0	0-0	0-0	0	0	0	0	0	0	0	0	0	0	0	-3
Tear	n						5	1	6			0		0				
Tota	ls			31-77	8-23	15-16	15	26	41	17	16	85	13	13	11	1	4	-16

ŢΓ	Shooti	ng By Pe	riod
1	st FG%	7-18	38.9%
īΙ	3PT%	1-5	20.0%
ш	FT%	3-4	75%
	nd FG%	7-22	31.8%
ш	3PT%	2-6	33.3%
ш	FT%	0-0	0%
3	rd FG%	9-18	50.0%
Ш	3PT%	3-7	42.9%
ш	FT%	6-6	100%
4	th FG%	8-19	42.1%
ш	3PT%	2-5	40.0%
41	FT%	6-6	100%
1 0	M FG%	31-77	40.3%
Πľ	3PT%	8-23	34.8%
ĒΙ	FT%	15-16	93.8%

							_			_							_	
				FG	3P	FT					uls	TP	AS	TO	ST	Blo		١.
NO.	Name		Min	M-A	M-A	M-A	OR	DR	TOT	PF	FD					BS	BA	Ι.
54	Mackenzie Holmes	F	35:06	11-16	0-1	2-2	2	7	9	3	4	24	0	4	0	4	0	
12	Yarden Garzon	G	37:22	6-14	3-5	0-3	0	5	5	3	3	15	5	4	1	2	1	1
14	Sara Scalia	G	37:13	7-14	3-8	8-8	1	3	4	3	4	25	4	0	0	0	1	1
22	Chloe Moore-McNeil	G	29:04	2-8	1-2	1-2	0	5	5	3	2	6	5	1	1	0	1	ŀ
33	Sydney Parrish	G	28:42	2-3	2-3	1-2	1	5	6	4	1	7	3	5	0	2	0	ŀ
20	Julianna LaMendola		08:18	1-4	0-2	1-2	0	2	2	0	1	3	1	0	0	0	0	١.
52	Lilly Meister		04:54	0-0	0-0	0-0	1	2	3	1	0	0	0	0	0	1	0	П
1	Lexus Bargesser		17:37	3-3	0-0	0-0	2	2	4	2	0	6	2	1	1	0	0	ŀ
5	Lenée Beaumont		00:52	0-0	0-0	0-0	0	0	0	0	0	0	0	0	1	0	0	
21	Henna Sandvik		00:52	0-0	0-0	0-0	0	0	0	0	0	0	0	0	0	0	0	
Tear	n				•	-	1	3	4			0		0				Ī
Tota	ls			32-62	9-21	13-19	8	34	42	19	15	86	20	15	4	9	3	
					•	•						<b>T</b>				Scali	- ath	

+/-		Shooti	ng By Pe	eriod
+/-	1 <sup>st</sup>	FG%	8-17	47.1%
11		3PT%	2-6	33.3%
16		FT%	5-8	62.5%
11	2 <sup>nd</sup>	FG%	8-16	50.0%
11		3PT%	2-4	50.0%
12		FT%	3-4	75%
-1	3 <sup>rd</sup>	FG%	7-18	38.9%
6		3PT%	3-8	37.5%
17		FT%	1-1	100%
1	4 <sup>th</sup>	FG%	9-11	81.8%
1		3PT%	2-3	66.7%
		FT%	4-6	66.7%
17	GM	FG%	32-62	51.6%
1:03		3PT%	9-21	42.9%
		FT%	13-19	68.4%
		Dead	Ball Rebo	unds: 3, 0

#4 lo	wa - 101		Re	cord: 2	4-4 (13-3	3)														Detta	Diam I I I
				FG	3P	FT	Re	bοι	ınds	Fo	uls	TP	40	то	ет	Blo	cks	+/-	5	Shootii	ng By
NO.	Name		Min	M-A	M-A	M-A	OR	DR	TOT	PF	FD	112	AS	10	31	BS	BA	+/-	1 <sup>st</sup> F	FG%	10-20
45	Hannah Stuelke	F	30:07	9-12	0-0	2-3	5	4	9	3	3	20	1	4	0	1	1	23	3	BPT%	4-9
1	Molly Davis	G	29:20	6-12	3-6	2-2	0	1	1	3	2	17	5	2	1	1	0	15	F	FT%	6-6
20	Kate Martin	G	29:12	5-11	3-6	0-0	3	3	6	2	0	13	4	1	2	0	0	19	2 <sup>nd</sup> F	FG%	8-17
22	Caitlin Clark	G	32:54	6-18	5-14	7-8	1	14	15	2	8	24	10	5	2	0	0	7	3	BPT%	4-9
24	Gabbie Marshall	G	23:38	1-4	0-3	0-0	0	0	0	2	0	2	3	1	0	0	0	13	F	FT%	0-1
3	Sydney Affolter		20:12	3-4	1-1	1-2	1	4	5	1	1	8	4	2	1	0	0	11	3rd F	G%	9-20
44	Addison O'Grady		04:44	1-3	0-0	0-0	0	1	1	0	1	2	0	0	0	0	0	1	,	BPT%	4-13
4	Kylie Feuerbach		15:57	3-6	3-5	0-0	0	3	3	1	1	9	0	0	0	0	0	-1		FT%	2-2
2	Taylor McCabe		06:43	2-2	2-2	0-0	0	0	0	0	0	6	1	0	0	1	0	-3	4 <sup>th</sup> F	G%	9-15
40	Sharon Goodman		04:07	0-0	0-0	0-0	1	0	1	1	1	0	0	2	0	1	0	-10		BPT%	5-6
13	Kennise Johnson		01:02	0-0	0-0	0-0	0	0	0	0	0	0	0	0	0	0	0	1		FT%	4-6
23	Jada Gyamfi		01:02	0-0	0-0	0-0	0	0	0	1	0	0	0	0	0	0	0	2	GM F		36-72
34	AJ Ediger		01:02	0-0	0-0	0-0	0	0	0	0	0	0	0	0	0	0	0	2		BPT%	17-37
Tear	n		•	•			1	0	1			0		0		•				FT%	12-15
Tota	ls			36-72	17-37	12-15	12	30	42	16	17	101	28	17	6	4	1	16	_	Dead I	Ball Re
													Τe	chn	ical	Fou	ls::N	ONE			

+/-		Shooti	ng By Pe	riod
+/-	1 <sup>st</sup>	FG%	10-20	50.0%
23		3РТ%	4-9	44.4%
15		FT%	6-6	100%
19	2 <sup>nd</sup>	FG%	8-17	47.1%
7		3PT%	4-9	44.4%
13		FT%	0-1	0%
11	3rd	FG%	9-20	45.0%
1		3PT%	4-13	30.8%
-1		FT%	2-2	100%
-3	4 <sup>th</sup>	FG%	9-15	60.0%
-10		3PT%	5-6	83.3%
1		FT%	4-6	66.7%
2	GM	FG%	36-72	50.0%
2		3PT%	17-37	45.9%
		FT%	12-15	80.0%
16		Dead	Ball Rebo	unds: 1, 1

	IOWA	IND
Biggest lead	3 (1 <sup>st</sup> 3:36)	18 (3 <sup>rd</sup> 6:26)
Best Scoring Run	9(3 <sup>rd</sup> 1:33)	10(3 <sup>rd</sup> 6:26)
Lead Changes		6
Times Tied		5
Time with Lead	04:32	33:22

Points from	IOWA	IND	ľ	Perio	d by	/ Per	iod	Sco	ring
Turnovers	13	16	ľ		1st	2nd	3rd	4th	TOT
Paint	40	34	l	IOWA	20		01	15	69
Second Chance	5	13		IOWA	22		21	15	69
ast Breaks	25	12		IND	22	21	10	24	86
Bench	10	9	ĺ	IND	23	21	10	24	00

		Te	echn	ical	Fouls
ILL UI Points from ILL UI Po	riod	hy D	orio	4 50	oring
iggest lead 0 (1st 10:00) 21 (4th 5:03) Turnovers 10 19					TOT
est Scoring Run 9(4 <sup>th</sup> 2:43) 10(1 <sup>st</sup> 2:42) Paint 38 38	18	16	27	24	85
ead Changes 0 Second Chance 10 15	18	16	2/	24	85
imes Tied 0 Fast Breaks 15 19	30	20	24	27	101
ime with Lead 00:00 39:17 Bench 5 25	30	20	24	27	101





**-** @IOWAWBB STATS

				FG	3P	FT	Re	bou	nds	Fo	uls	1	••	то	~=	Blo	cks	,	Г
NO.	Name		Min	M-A	M-A	M-A	OR	DR	TOT	PF	FD	TP	AS	10	SI	BS	ВА	+/-	15
45	Hannah Stuelke	F	21:55	3-4	0-0	0-0	1	2	3	3	4	6	1	3	0	0	0	22	ı I
1	Molly Davis	G	28:37	5-5	1-1	0-0	0	4	4	2	1	11	5	0	1	0	0	31	ı I
20	Kate Martin	G	21:26	1-4	0-2	0-0	0	5	5	1	1	2	4	1	1	0	0	37	2r
22	Caitlin Clark	G	29:22	12-20	8-14	1-1	1	9	10	3	1	33	12	5	2	0	0	48	. I
24	Gabbie Marshall	G	25:31	6-10	4-7	0-0	0	1	1	0	1	16	2	0	2	0	0	29	Ш
44	Addison O'Grady		10:11	1-4	0-0	0-0	2	2	4	2	0	2	0	1	0	0	1	14	31
3	Sydney Affolter		20:31	3-4	0-0	0-0	5	4	9	0	2	6	3	1	0	0	0	15	ľ
4	Kylie Feuerbach		20:45	4-8	4-8	1-2	0	2	2	1	2	13	2	0	1	0	0	13	, I
2	Taylor McCabe		12:33	5-7	5-7	0-0	0	0	0	1	0	15	1	1	0	0	0	15	41
34	AJ Ediger		06:38	2-2	0-0	0-0	0	1	1	0	0	4	0	0	0	0	0	8	. [
23	Jada Gyamfi		01:16	0-0	0-0	0-0	0	1	1	0	0	0	0	0	0	0	0	4	. I
40	Sharon Goodman		01:16	0-0	0-0	0-0	0	0	0	0	0	0	0	0	0	0	0	4	G
Tear	n						1	1	2			0		0					·Γ
Tota	ls			42-68	22-39	2-3	10	32	42	13	12	108	30	12	7	0	1	48	. 1

+/-				
+/-	1 <sup>st</sup>	FG%	11-18	61.1%
22	ĺ	3PT%	7-12	58.3%
31		FT%	1-1	100%
37	2 <sup>nd</sup>	FG%	9-17	52.9%
48		3PT%	5-9	55.6%
29		FT%	0-0	0%
14	3 <sup>rd</sup>	FG%	14-20	70.0%
15	П	3PT%	4-8	50.0%
13		FT%	1-2	50%
15	4th	FG%	8-13	61.5%
8		3PT%	6-10	60.0%
4		FT%	0-0	0%
4	GM	FG%	42-68	61.8%
		3PT%	22-39	56.4%
48		FT%	2-3	66.7%
JVIE		Dead	Ball Rebo	unde: 1 0

2 Oh	iio St 83		Re	cord: 25	-4 (16-2)	)												
				FG	3P	FT	Re	bou	ınds	Fo	uls	TP	40	то	ст	Blo	cks	+/-
NO.	Name		Min	M-A	M-A	M-A	OR	DR	TOT	PF	FD	11-	AS	10	31	BS	BA	+/-
23	Rebeka Mikulasikova	F	33:24	5-9	4-8	0-0	1	7	8	3	1	14	3	4	0	1	0	2
32	Cotie McMahon	F	34:56	5-11	0-2	0-2	1	4	5	4	2	10	1	3	1	0	0	-15
2	Taylor Thierry	G	34:48	5-8	1-1	0-2	2	5	7	2	2	11	2	2	2	0	0	0
4	Jacy Sheldon	G	40:00	9-17	4-7	2-2	1	1	2	4	4	24	9	1	2	0	2	-10
12	Celeste Taylor	G	26:01	4-10	2-5	0-0	0	3	3	4	1	10	3	4	1	0	0	-1
1	Rikki Harris		15:43	3-6	2-4	1-2	0	1	1	2	1	9	3	0	0	0	1	-10
0	Madison Greene		13:26	2-4	1-3	0-0	0	0	0	2	0	5	1	1	2	0	0	-9
14	Taiyier Parks		01:42	0-0	0-0	0-0	0	0	0	2	0	0	0	0	0	0	0	-7
Tear	n						2	3	5			0		1				
Tota	ls			33-65	14-30	3-8	7	24	31	23	11	83	22	16	8	1	3	-10

Shoot	ing By Pe	eriod
1st FG%	7-17	41.2%
3PT%	3-6	50.0%
FT%	2-4	50%
2 <sup>nd</sup> FG%	8-18	44.4%
3PT%	4-10	40.0%
FT%	0-0	0%
3 <sup>rd</sup> FG%	10-14	71.4%
3PT%	4-6	66.7%
FT%	1-4	25%
4th FG%	8-16	50.0%
3PT%	3-8	37.5%
FT%	0-0	0%
GM FG%	33-65	50.8%
3PT%	14-30	46.7%
FT%	3-8	37.5%

Minnesota - 60	Re	cord: 15	-13 (5-	12)	
		FG	3P	FT	Reboun

				FG	3P	FT	Re	bοι	ınds	Fo	uls	TP		то	СТ	Blo	cks	+/-	ĺ
NO.	Name		Min	M-A	M-A	M-A	OR	DR	TOT	PF	FD	IP	AS	10	31	BS	BA	+/-	ı
1	Ayianna Johnson	F	16:49	1-3	0-0	0-0	2	1	3	3	1	2	0	0	0	0	0	-26	Ī
24	Mallory Heyer	F	36:01	0-7	0-5	0-0	3	8	11	0	1	0	0	2	0	0	0	-40	ı
25	Grace Grocholski	F	34:26	5-19	2-11	0-0	3	2	5	1	0	12	1	4	0	0	0	-48	ı
3	Amaya Battle	G	34:14	8-19	0-1	2-2	0	0	0	2	2	18	4	3	2	0	0	-38	ı
30	Janay Sanders	G	32:29	5-11	1-3	6-6	0	2	2	0	7	17	1	0	0	0	0	-36	ı
5	Maggie Czinano		20:58	1-2	1-1	0-0	1	1	2	2	0	3	0	1	3	0	0	-19	ı
41	Niamya Holloway		19:59	2-7	1-1	1-2	3	2	5	4	2	6	2	0	1	1	0	-17	ı
11	Aminata Zie		01:16	1-1	0-0	0-0	0	0	0	0	0	2	0	0	0	0	0	-4	ı
12	Ajok Madol		01:16	0-1	0-0	0-0	0	0	0	0	0	0	1	0	0	0	0	-4	ı
15	Brynn Senden		01:16	0-1	0-0	0-0	1	0	1	0	0	0	0	0	0	0	0	-4	ı
34	McKynnlie Dalan		01:16	0-0	0-0	0-0	0	0	0	0	0	0	0	0	0	0	0	-4	ı
Tear	n						3	0	3			0		1				_	t
Tota	ls			23-71	5-22	9-10	16	16	32	12	13	60	9	11	6	1	0	-48	ľ
							•						Т	echi	nical	Fou	ls::N	IONE	i
													•	CCIII	licai	1 00	13	.011	

./-	Sh	ooting By F	eriod
	1 <sup>st</sup> FG	% 7-18	38.9%
26	3P1	Γ% 2-5	40.0%
40	FT	% 0-0	0%
18	2 <sup>nd</sup> FG	% 5-18	27.8%
38	3P	T% 0-4	0.0%
36	FT	% 0-0	0%
19	3rd FG	% 6-16	37.5%
17	3P	T% 3-7	42.9%
4	FT	% 7-8	87.5%
4	4 <sup>th</sup> FG	% 5-19	26.3%
4	3P	T% 0-6	0.0%
4	FT	% 2-2	100%
	GM FG	% 23-71	32.4%
18	3P	T% 5-22	22.7%
NE	FT	% 9-10	90.0%
	D	ead Ball Reb	ounds: 1, 0

- 00		-																Dead	Ball Rebo	unds: 3,
a - 93	_	не	cord: 26			_			-		_	_	_		ъ.					
			FG	3P	FT			ınds			ΤP	AS	то	ST		cks	+/-		ing By Pe	
Name		Min	M-A	M-A	M-A	OR	DR	TOT	PF	FD	•			,	BS	BA		1st FG%	9-18	50.09
Hannah Stuelke	F	32:29	9-12	0-0	5-8	6	3	9	3	9	23	2	5	0	1	1	13	3PT%	4-8	50.09
Molly Davis	G	08:26	0-0	0-0	0-0	0	3	3	1	2	0	1	1	1	0	0	-2	FT%	6-8	759
Kate Martin (	G	36:42	5-10	1-3	0-0	0	9	9	0	0	11	2	1	1	0	0	13	2 <sup>nd</sup> FG%	7-14	50.09
Caitlin Clark (	G	39:23	10-26	6-17	9-10	0	6	6	3	4	35	9	5	3	0	0	10	3PT%	2-6	33.39
Gabbie Marshall (	G	35:16	4-8	4-7	0-1	1	0	1	0	3	12	2	0	2	0	0	3	FT%	4-4	1009
Sydney Affolter		22:55	2-4	0-0	2-2	2	5	7	3	1	6	2	2	0	1	0	4	3rd FG%	9-15	60.09
Addison O'Grady		07:03	1-1	0-0	0-0	0	0	0	0	0	2	0	0	0	0	0	-3	3PT%	4-8	50.09
Kylie Feuerbach		13:44	1-3	0-1	2-2	0	0	0	1	2	4	2	2	4	1	0	12	FT%	5-6	83.39
Taylor McCabe		03:35	0-0	0-0	0-0	0	0	0	0	0	0	0	0	0	0	0	0	4th FG%	7-17	41.29
Sharon Goodman		00:28	0-0	0-0	0-0	0	0	0	0	0	0	0	0	0	0	0	0	3PT%	1-6	16.79
1						2	1	3			0		0					FT%	3-5	609
S			32-64	11-28	18-23	11	27	38	11	21	93	20	16	11	3	1	10	GM FG%	32-64	50.09
												Te	chni	cal	Foul	s::N0	ONE	3PT%	11-28	39.39
																		FT%	18-23	78.39
																		Dead	Ball Rebo	unds: 2,

	lowa	Minn
Biggest lead	48 (4 <sup>th</sup> 0:40)	0 (1 <sup>st</sup> 10:00)
Best Scoring Run	18(2 <sup>nd</sup> 3:45)	8(1 <sup>st</sup> 1:33)
Lead Changes	(	)
Times Tied	(	)
Time with Load	30:47	00.00

Iowa	Minn		Perio	d b	y Pe	riod	Sco	ring
14	13	ľ		1st	2nd	3rd	4th	TOT
40	22			00		- 0	00	400
7	6		iowa	30	23	33	22	108
30	1	1	Minn	16	10	3	12	60
40	11		willin	10	10	22	12	00
	14 40 7 30	14 13 40 22 7 6 30 1	14 13 40 22 7 6 30 1	14 13 40 22 7 6 30 1 Minn	14 13 1st 40 22 7 6 lowa 30 30 1 Minn 16	14 13 1st 2nd 40 22 7 6 lowa 30 23 30 1 Minn 16 10	14 13   1st 2nd 3rd   3rd   40 22   10wa 30 23 33   30 1   Minn 16 10 22	14 13   1st 2nd 3rd 4th 40 22   1owa 30 23 33 22   30 1   Minn 16 10 22 12

Ĭ	OSU	UI
Biggest lead	2 (1 <sup>st</sup> 9:13)	17 (3 <sup>rd</sup> 2:01)
Best Scoring Run	7(3 <sup>rd</sup> 7:40)	10(1 <sup>st</sup> 1:50)
Lead Changes		3
Times Tied		2
Time with Lead	00:43	37:51

٦										
┨	Points from	OSU	5		Perio	d b	y Pe	riod	Sco	ring
ļ	Turnovers	13	17			1st	2nd	3rd	4th	TOT
l	Paint	28	42	1	osu	- 1		٥.		
1	Second Chance	10	12	1	OSU	19	20	25	19	83
1	Fast Breaks	9	19	1		2	2	07	40	93
1	Bench	14	12	1	UI	28	20	2/	18	93

enn	St 62		Re	cord: 19-	-12														
				FG	3P	FT	Re	bou	nds	Fo	uls	TP	AS	то	ет	Blo	cks	+/-	
NO.	Name		Min	M-A	M-A	M-A	OR	DR	TOT	PF	FD	11-	AS	10	31	BS	BA	+/-	1 <sup>st</sup> i
1	Ali Brigham	С	15:45	2-3	0-0	1-2	3	0	3	3	2	5	0	1	1	1	0	0	
0	Ashley Owusu	G	31:09	8-20	1-6	1-1	1	5	6	1	1	18	3	2	1	0	1	-2	- 1
4	Shay Ciezki	G	17:46	2-6	1-4	2-2	2	1	3	2	1	7	1	4	0	0	0	-23	2 <sup>nd</sup> I
5	Leilani Kapinus	G	32:58	7-11	3-6	2-2	1	4	5	2	2	19	2	3	2	0	1	-25	
20	Makenna Marisa	G	28:18	3-9	1-6	0-0	0	1	1	2	1	7	3	0	0	0	1	-14	1
12	Jayla Oden		13:27	1-5	1-2	1-2	0	2	2	2	3	4	0	1	0	0	1	-25	3 <sup>rd</sup>
10	Chanaya Pinto		13:21	0-3	0-1	0-0	4	1	5	2	1	0	1	2	1	0	0	-5	Γ.
14	Kylie Lavelle		11:51	0-1	0-1	0-0	0	1	1	3	1	0	0	1	0	1	0	-26	
3	Moriah Murray		07:57	0-3	0-3	0-0	1	1	2	3	0	0	0	0	0	1	0	-17	⊿th
22	Alli Campbell		16:23	0-3	0-2	0-0	1	2	3	2	0	0	2	0	0	0	0	-23	Γ.
7	Grace Hall		11:05	1-5	0-2	0-0	1	1	2	1	0	2	0	0	1	0	0	-5	
Tear	n					•	1	3	4			0		1					GM
Tota	ls			24-69	7-33	7-9	15	22	37	23	12	62	12	15	6	3	4	-33	
							_			_				echi	nical	Fou	le··N	ONE	
													•					0	_

·/-	hooti	ng By Pe	riod
1150	G%	6-16	37.5%
	PT%	1-5	20.0%
2 F	T%	0-0	0%
	G%	5-17	29.4%
	PT%	0-8	0.0%
	T%	3-3	100%
	G%	8-16	50.0%
	PT%	4-10	40.0%
	T%	2-2	100%
4 <sup>th</sup> F	G%	5-20	25.0%
23	PT%	2-10	20.0%
5 F	T%	2-4	50%
	G%	24-69	34.8%
33 3	PT%	7-33	21.2%
NE F	T%	7-9	77.8%

lich	gan - 68		Re	cord: 2															
				FG	3P	FT	Re	bou	nds	Fo	uls	ТР	AS	то.	ет	Blo	cks	+/-	Shootii
NO.	Name		Min	M-A	M-A	M-A	OR	DR	TOT	PF	FD	11	AS	10	31	BS	BA	+/-	1st FG%
22	Chyra Evans	F	19:58	0-2	0-0	0-0	1	2	3	1	1	0	2	1	0	0	2	-25	3PT%
0	Elissa Brett	G	20:26	3-7	3-5	0-0	0	0	0	5	2	9	0	3	0	0	1	-21	FT%
1	Lauren Hansen	G	30:07	4-10	3-7	2-2	1	2	3	0	1	13	5	2	2	0	0	-18	2 <sup>nd</sup> FG%
5	Laila Phelia	G	36:41	8-16	2-4	3-3	1	2	3	2	2	21	7	3	0	0	0	-22	3PT%
10	Jordan Hobbs	G	29:19	4-10	3-6	3-3	0	4	4	0	2	14	0	2	0	0	0	-36	FT%
21	Taylor Woodson		16:16	2-4	0-0	3-4	0	1	1	3	2	7	0	3	2	0	0	1	3rd FG%
44	Cameron Williams		24:20	1-7	0-0	0-0	0	3	3	2	1	2	0	0	1	0	0	-15	3PT%
30	Elise Stuck		11:53	0-3	0-0	0-0	2	3	5	1	1	0	4	0	0	0	0	8	FT%
11	Greta Kampschroeder		08:01	1-1	0-0	0-0	0	0	0	0	0	2	0	0	0	1	0	-5	4th FG%
20	Alyssa Crockett		02:00	0-1	0-1	0-0	0	0	0	0	0	0	0	0	0	0	0	-1	3PT%
25	Whitney Sollom		00:59	0-0	0-0	0-0	0	0	0	0	0	0	0	0	0	0	0	-1	FT%
Tea	n						3	1	4			0		1					GM FG%
Tota	ıls			23-61	11-23	11-12	8	18	26	14	12	68	18	15	5	1	3	-27	3PT%
							_	_					Te	chn	ical	Fou	le::N	ONE	FT%

													Cillin	cai	oui	J	JIVL	-
wa	- 95	Re	cord: 27	-4														
			FG	3P	FT	Re	bou	ınds	Fo	uls	тп	AS	то	ет	Blo	cks	+/-	Г
10	. Name	Min	M-A	M-A	M-A	OR	DR	TOT	PF	FD	11-	AS	10	31	BS	BA	+/-	15
45	Hannah Stuelke F	27:13	1-5	0-0	6-6	2	3	5	2	6	8	0	2	0	0	1	28	
3	Sydney Affolter G	29:53	5-9	3-4	5-5	3	6	9	2	6	18	5	1	1	1	2	23	
20	Kate Martin G	29:03	5-11	1-6	0-0	5	4	9	1	0	11	1	2	0	1	0	16	2r
22	Caitlin Clark G	32:07	5-19	2-14	12-13	0	10	10	1	8	24	7	6	1	1	0	35	
24	Gabbie Marshall G	28:50	5-8	4-7	1-2	1	1	2	1	1	15	2	0	3	0	0	25	
4	Kylie Feuerbach	19:08	2-6	1-4	0-0	1	2	3	1	0	5	3	1	1	0	0	15	3r
2	Taylor McCabe	15:22	4-8	4-8	0-0	0	2	2	1	0	12	2	0	0	1	0	13	Г
44	Addison O'Grady	08:42	0-0	0-0	1-2	1	0	1	1	1	1	0	0	0	0	0	-2	
34	AJ Ediger	04:05	0-0	0-0	1-2	0	0	0	1	1	1	1	0	1	0	0	7	4 <sup>t</sup>
23	Jada Gyamfi	03:15	0-1	0-1	0-0	0	0	0	0	0	0	0	0	0	0	0	5	1
40	Sharon Goodman	02:22	0-0	0-0	0-0	0	1	1	1	0	0	0	0	0	0	0	0	

	Shootii	ng By Pe	eriod
1 <sup>st</sup>	FG%	7-13	53.8%
	3PT%	4-8	50.0%
	FT%	13-16	81.3%
2 <sup>nd</sup>	FG%	4-16	25.0%
	3PT%	1-10	10.0%
	FT%	6-6	100%
3 <sup>rd</sup>	FG%	7-20	35.0%
	3PT%	4-11	36.4%
	FT%	1-1	100%
4 <sup>th</sup>	FG%	9-18	50.0%
	3PT%	6-15	40.0%
	FT%	6-7	85.7%
GM	FG%	27-67	40.3%
	3PT%	15-44	34.1%
	FT%	26-30	86.7%

																				Dead E
owa -	- 95		Rec	ord: 28-	4															
				FG	3P	FT	Re	bou	nds	Fo	uls	TP	AS	Τ0	7	Blo	cks	+/-	8	Shootin
NO.	Name	1	Min	M-A	M-A	M-A	OR	DR	тот	PF	FD	IP	AS	10	31	BS	BA	+/-	1 <sup>st</sup> F	G%
45	Hannah Stuelke	F 1	7:14	7-7	0-0	2-2	0	3	3	3	З	16	0	1	0	0	0	13	3	BPT%
3	Sydney Affolter	3 2	8:20	5-6	2-3	0-0	1	6	7	0	1	12	8	1	2	0	0	35	F	T%
20	Kate Martin	3 2	9:18	5-9	1-2	2-2	1	5	6	1	2	13	0	0	1	0	0	29	2 <sup>nd</sup> F	G%
22	Caitlin Clark	3	1:53	10-19	4-11	4-4	0	4	4	2	4	28	15	6	2	0	0	26	3	BPT%
24	Gabbie Marshall	3 2	8:56	2-4	2-4	0-0	0	1	1	1	2	6	3	1	1	0	0	29	F	T%
4	Kylie Feuerbach	15	9:21	1-2	1-2	0-0	0	1	1	1	1	3	2	2	1	0	0	-3	3 <sup>rd</sup> F	G%
44	Addison O'Grady	0	9:39	4-4	0-0	0-0	0	0	0	1	1	8	0	0	0	2	0	8		BPT%
2	Taylor McCabe	1	1:45	1-4	1-3	0-0	0	0	0	0	0	3	0	0	0	0	0	0	F	т%
34	AJ Ediger	13	3:07	3-5	0-1	0-0	1	0	1	3	0	6	1	0	0	1	1	6	4th F	G%
23	Jada Gyamfi	0	5:55	0-0	0-0	0-0	0	1	1	0	0	0	1	0	0	0	0	-4		BPT%
40	Sharon Goodman	0	14:34	0-2	0-0	0-0	1	2	3	0	0	0	0	0	0	0	0	-4		T%
Tean	n		•				2	7	9			0		1					GM F	
Γota	ls			38-62	11-26	8-8	6	30	36	12	14	95	30	12	7	3	1	27		PT%
													Te	echn	ical	Foul	s::N	ONE	F	т%
																			_	D D

l	1 <sup>st</sup>	FG%	10-15	66.7%
1		3PT%	2-5	40.0%
l		FT%	0-0	0%
	2 <sup>nd</sup>	FG%	12-17	70.6%
l		3PT%	3-7	42.9%
ı		FT%	2-2	100%
ı	3 <sup>rd</sup>	FG%	7-14	50.0%
ı		3PT%	1-6	16.7%
ı		FT%	6-6	100%
	4 <sup>th</sup>	FG%	9-16	56.3%
		3PT%	5-8	62.5%
		FT%	0-0	0%
ı	GM	FG%	38-62	61.3%
]		3PT%	11-26	42.3%
		FT%	8-8	100.0%

	PSU	IOWA	Points
Biggest lead	0 (1 <sup>st</sup> 10:00)	34 (4 <sup>th</sup> 0:16)	Turnov

D:			Points from	PSU	IOWA	Peri	od b	v Per	iod	Sco	rina
			Turnovers	5	30		1st	2nd	3rd	4th	TOT
Best Scoring Run	7(3 <sup>rd</sup> 5:25)	11(2 <sup>nd</sup> 1:49)	Paint	22	22		1				
Lead Changes		0	Second Chance	6	14	PSU	13	13	22	14	62
Times Tied		0	Fast Breaks	12	17	IOW/		15	19	20	95
Time with Lead	00:00	39:50	Bench	6	19	IOW	31	15	19	30	95

i	MIC	IOWA	
Biggest lead	8 (1 <sup>st</sup> 1:54)	31 (4 <sup>th</sup> 6:17)	
Best Scoring Run	10(1 <sup>st</sup> 1:54)	11(4 <sup>th</sup> 6:17)	
Lead Changes		4	
Times Tied		2	
Time with Lead	04:04	33:29	

Points from	MIC	IOWA		Perio	d b	/ Per	iod	Sco	ring
Turnovers	11	25			1st	2nd	3rd	4th	TO
Paint	16	54	1	міс	٥.			40	-
Second Chance	6	8	1	MIC	25	17	13	13	68
Fast Breaks	9	16	1	IOWA	00	00	01	00	0.5
Bench	11	20		IOWA	22	29	2	23	5



**—** @IOWAWBB STATS

### BOX SCORES (GAMES 33-36)

Nebra	aska - 89		Re	cord: 2	2-11																
				FG	3P	FT	Re	bοι	ınds	Fo	uls	τn	AS	τ0	СТ	Blo	cks			Shootin	ng By P
NO.	Name		Min	M-A	M-A	M-A	OR	DR	TOT	PF	FD	IP	AS	10	51	BS	ВА	+/-	1 <sup>st</sup> F	G%	9-19
22	Natalie Potts	F	33:59	8-17	1-4	4-4	3	6	9	5	4	21	0	0	2	1	0	-4	3	BPT%	4-10
40	Alexis Markowski	С	39:45	9-21	2-2	3-4	6	7	13	4	4	23	5	3	2	0	3	-1	F	T%	1-2
1	Jaz Shelley	G	42:19	5-12	3-10	3-4	2	4	6	2	3	16	13	5	2	2	0	-9	2 <sup>nd</sup> F	FG%	8-18
2	Logan Nissley	G	33:49	4-12	4-10	1-2	0	2	2	3	3	13	5	1	1	0	2	3	- 3	BPT%	3-6
15	Kendall Moriarty	G	18:36	1-2	0-1	0-0	0	0	0	0	0	2	1	1	1	0	0	-14	F	FT%	4-4
14	Callin Hake		31:15	3-7	2-4	0-0	1	2	3	2	0	8	1	1	0	0	0	6	3rd F	FG%	4-18
32	Kendall Coley		10:24	1-2	1-2	0-0	0	0	0	5	0	3	3	2	1	2	0	2	11 ,	BPT%	2-7
21	Annika Stewart		04:18	1-2	1-1	0-0	0	1	-1	1	1	3	0	1	0	0	1	-4		FT%	2-4
42	Maddie Krull		06:56	0-1	0-0	0-0	0	1	1	1	1	0	0	0	0	0	1	-8	4 <sup>th</sup> F	FG%	6-14
12	Jessica Petrie		00:57	0-0	0-0	0-0	0	0	0	0	0	0	0	0	0	0	0	0		BPT%	3-8
0	Darian White		02:42	0-1	0-0	0-0	0	0	0	0	0	0	0	0	0	1	0	4		FT%	4-4
Tear	n			-			3	5	8			0		0					:ОТ Е		5-8
Tota	ıls			32-77	14-34	11-14	15	28	43	23	16	89	28	14	9	6	7	-5		BPT%	2-3
							-			-			Te	echn	ical	Fou	ls::N	ONE		T%	0-0
																			GM F	G%	32-77
																				DT0/	

FT% 11-14 78.

owa -	- 94		Re	cord: 29	9-4													
				FG	3P	FT	Re	bou	ınds	Fo	uls	TP	AS	то	ст	Blo	cks	+/-
NO.	Name		Min	M-A	M-A	M-A	OR	DR	TOT	PF	FD	11	АЗ	10	31	BS	BA	+/
45	Hannah Stuelke	F	40:04	11-18	0-0	3-5	2	7	9	4	8	25	2	2	1	2	1	4
3	Sydney Affolter	G	38:58	2-10	1-2	6-6	6	5	11	3	4	11	3	1	1	1	3	-3
20	Kate Martin	G	34:41	4-6	4-5	1-2	2	5	7	1	3	13	4	2	0	2	1	7
22	Caitlin Clark	G	43:40	12-29	5-17	5-6	2	5	7	3	6	34	12	7	3	0	1	9
24	Gabbie Marshall	G	40:24	2-8	2-7	0-0	0	1	1	3	1	6	3	1	0	1	0	9
44	Addison O'Grady		04:56	1-1	0-0	0-0	0	1	1	1	0	2	0	1	0	1	0	1
4	Kylie Feuerbach		18:49	0-1	0-1	0-0	0	0	0	1	1	0	1	1	1	0	0	1
2	Taylor McCabe		03:28	1-1	1-1	0-0	0	0	0	0	0	3	0	0	0	0	0	-3
Tear	n						3	9	12			0		0				
Tota	lo.			22.74	12 22	15 10	15	22	40	16	22	04	25	15	6	7	6	_

	NEB	IOWA	ı
Biggest lead	13 (2 <sup>nd</sup> 1:27)	5 (1st OT4:03)	1 1
Best Scoring Run	12(1 <sup>st</sup> 4:26)	10(1st OT 4:03)	F
Lead Changes		16	1
Times Tied		4	ı
Time with Lead	33:56	08:54	E

oints from	NEB	IOWA	Per	riod	by F	erio	d S	corin	g
urnovers	12	12		1st	2nd	3rd	4th	OT1	TO
aint	32	38	NEB	- 6	- 6				~
econd Chance	16	18	NEB	23	23	12	19	12	89
ast Breaks	7	14	IOWA	47	10	00	40	47	94
ench	1/	7	IOWA	17	10	23	19	17	92



@IOWAWBB BIOS

# 30 NCAA Tournaments | 16 Big Ten Titles | 9 Sweet Sixteens | 5 Elite Eights | 2 Final Fours

# #1 Molly Davis



Guard | 5-7 | Fifth Midland, Mich. | Central Michigan

#### **At Central Michigan**

- Earned Second Team All-MAC honors
- · Led team with an 18.6 points per game scoring average
- Ranks first in Central Michigan history with a 17.7 points per game average; 11th in points (1,434); seventh in assists (346); sixth in career free throw percentage (.794); eighth in career 3-pointers (187)
- · Scored in double figures in 20 games

#### In 2022-23

- Had 2 blocks against Oregon State (11/25) to set new single game high.
- Recorded a season-high 17 points against Rutgers (2/12), going 5-7 from the floor and 5-5 from the charity stripe.
- Made first start as a Hawkeye against No. 2 Ohio State (Jan. 23)

#### In 2023-24

- Recorded fourth career start first of the season for the Hawkeyes against UNI (11/13).
- Earned All-Tournament honors at the Florida Gulf Coast Showcase.
- · Registered eight games in double figures.

## 2023-24 Game-by-Game

#1 DAVIS, Molly

					al	3-Point	ers	Free ti	irows	ı	Rebo	unds	5							
Opponent	Date	GS	MIN	FG-FGA	PCT	3FG-3FGA	PCT	FT-FTA	PCT	OFF	DEF	тот	AVG	PF	Α	то	BLK	STL	PTS	AVG
FDU	11/06/2023		20:28	1-3	.333	0-1	.000	1-2	.500	1	4	5	5.0	2	4	1	1	0	3	3.0
vs Virginia Tech	11/09/2023	*	15:53	0-2	.000	0-0	.000	0-0	.000	1	1	2	3.5	2	2	0	0	1	0	1.5
at UNI	11/12/2023	*	27:47	1-5	.200	0-3	.000	2-2	1.000	0	4	4	3.7	2	5	4	0	1	4	2.3
Kansas St.	11/16/2023		21:22	3-3	1.000	0-0	.000	4-5	.800	0	1	1	3.0	0	0	1	0	0	10	4.3
Drake	11/19/2023	*	27:27	4-6	.667	2-2	1.000	0-0	.000	0	0	0	2.4	1	3	1	0	0	10	5.4
vs Purdue Fort Wayne	11/24/2023	*	26:36	1-4	.250	0-3	.000	0-0	.000	2	1	3	2.5	1	3	0	0	1	2	4.8
vs FGCU	11/25/2023	*	26:11	3-4	.750	0-1	.000	1-1	1.000	1	4	5	2.9	2	6	4	0	0	7	5.1
vs Kansas St.	11/26/2023	*	35:10	5-9	.556	1-2	.500	2-2	1.000	0	4	4	3.0	1	4	0	0	1	13	6.1
Bowling Green	12/02/2023	*	26:12	2-3	.667	1-1	1.000	0-0	.000	2	2	4	3.1	0	4	2	0	0	5	6.0
at Iowa St.	12/06/2023	*	33:22	1-3	.333	0-2	.000	0-0	.000	1	4	5	3.3	1	3	1	0	2	2	5.6
at Wisconsin	12/10/2023	*	16:13	0-1	.000	0-1	.000	2-2	1.000	1	2	3	3.3	2	4	1	0	1	2	5.3
vs Cleveland St.	12/16/2023	*	22:48	4-6	.667	1-1	1.000	0-0	.000	0	0	0	3.0	0	3	2	0	2	9	5.6
Loyola Chicago	12/21/2023	*	24:34	0-3	.000	0-2	.000	0-0	.000	0	2	2	2.9	0	3	3	0	1	0	5.2
Minnesota	12/30/2023	*	19:53	0-1	.000	0-1	.000	2-2	1.000	0	2	2	2.9	5	2	1	0	1	2	4.9
Michigan St.	01/02/2024	*	30:07	2-3	.667	0-1	.000	4-5	.800	2	5	7	3.1	2	2	4	0	2	8	5.1
at Rutgers	01/05/2024	*	26:45	3-4	.750	2-2	1.000	0-0	.000	0	1	1	3.0	0	5	0	0	0	8	5.3
at Purdue	01/10/2024	*	22:04	1-2	.500	1-2	.500	0-0	.000	1	0	1	2.9	1	1	1	0	0	3	5.2
Indiana	01/13/2024	*	31:43	7-10	.700	2-4	.500	2-3	.667	1	2	3	2.9	1	2	1	0	1	18	5.9
Wisconsin	01/16/2024	*	23:37	2-6	.333	0-3	.000	1-1	1.000	0	2	2	2.8	2	4	0	0	1	5	5.8
at Ohio St.	01/21/2024	*	40:29	6-7	.857	1-2	.500	1-1	1.000	0	1	1	2.8	1	8	1	0	1	14	6.3
Nebraska	01/27/2024	*	27:14	1-2	.500	0-0	.000	0-0	.000	1	2	3	2.8	1	6	0	0	1	2	6.0
at Northwestern	01/31/2024	*	26:18	1-4	.250	1-3	.333	0-0	.000	0	3	3	2.8	1	1	1	0	0	3	5.9
at Maryland	02/03/2024	*	34:48	7-11	.636	3-5	.600	0-0	.000	2	2	4	2.8	3	3	2	0	1	17	6.4
Penn St.	02/08/2024	*	03:45	0-0	.000	0-0	.000	0-0	.000	0	1	1	2.8	0	1	1	0	0	0	6.1
at Nebraska	02/11/2024		02:25	0-1	.000	0-0	.000	0-0	.000	0	0	0	2.6	0	0	0	0	0	0	5.9
Michigan	02/15/2024	*	23:45	2-3	.667	2-2	1.000	0-0	.000	0	2	2	2.6	0	2	1	0	0	6	5.9
at Indiana	02/22/2024	*	25:16	1-5	.200	1-3	.333	0-0	.000	1	2	3	2.6	2	1	1	0	0	3	5.8
Illinois	02/25/2024	*	29:20	6-12	.500	3-6	.500	2-2	1.000	0	1	1	2.6	3	5	2	1	1	17	6.2
at Minnesota	02/28/2024	*	28:37	5-5	1.000	1-1	1.000	0-0	.000	0	4	4	2.6	2	5	0	0	1	11	6.3
Ohio St.	03/03/2024	*	08:26	0-0	.000	0-0	.000	0-0	.000	0	3	3	2.6	1	1	1	0	1	0	6.1
Totals		27	728:34	69-128	.539	22-54	.407	24-28	.857	17	62	79	2.6	39	93	37	2	21	184	6.1

**Player Averages** 

Games Played	Minutes/ game	Points/ game	FG Pct	3FG Pct	FT Pct	Rebounds/ game	Assists/ game	Turnovers/ game	Assist/Turnover ratio	Steals/ game	Blocks/ game
30	24.3	6.1	53.9	40.7	85.7	2.6	3.1	1.2	2.5	0.7	0.1

<u> </u>		
Statistic	Value	
Points	33	vs Ohio 03/12/21
Rebounds	10	vs Dayton 11/21/19, at Ohio 01/02/21
Assists	12	at Buffalo 12/29/21
Steals	5	vs Iowa 03/21/21, at Northeastern 11/26/21
Blocks	2	vs Oregon St. 11/25/22
FG Made	12	at Akron 01/23/21
FG Attempts	28	at Toledo 01/12/22
3FG Made	6	at Buffalo 01/29/20, at Akron 01/23/21
3FG Attempts	14	at Green Bay 12/20/21
FT Made	12	vs NIU 03/10/21
FT Attempts	14	vs NIU 03/10/21

				Field Go	als	3-Poir	nt	F-Thro	ws		Rebo	unds							Sco	ring
SEASON	TEAM	GP-GS	MIN/AVG	FG-FGA	FG%	3FG-3FGA	3FG%	FT-FTA	FT%	OFF	DEF	TOT	AVG	PF-FO	Α	то	BLK	STL	PTS	AVG
2019-20	CMU	30-30	1089/36.3	155-317	.489	60-152	.395	60-84	.714	18	110	128	4.3	83-2	133	106	4	40	430	14.3
2020-21	CMU	27-27	1022/37.9	195-398	.490	76-200	.380	96-116	.828	28	98	126	4.7	74-1	101	95	8	45	562	20.8
2021-22	CMU	24-24	862/35.9	150-378	.397	52-186	.280	94-115	.817	18	72	90	3.8	58-4	112	97	7	30	446	18.6
2022-23	lowa	38-2	634/16.7	46-103	.447	16-51	.314	35-40	.875	10	40	50	1.3	50-0	63	42	7	25	143	3.8
2023-24	lowa	30-27	729/24.3	69-128	.539	22-54	.407	24-28	.857	17	62	79	2.6	39-1	93	37	2	21	184	6.1
TOTAL FO	R Iowa	68-29	1363/20.0	115-231	.498	38-105	.362	59-68	.868	27	102	129	1.9	89-1	156	79	9	46	327	4.8
TOTA	AL .	149-110	4335/29.1	615-1324	.465	226-643	.351	309-383	.807	91	382	473	3.2	304-8	502	377	28	161	1765	11.8





@IOWAWBB BIOS

# 30 NCAA Tournaments | 16 Big Ten Titles | 9 Sweet Sixteens | 5 Elite Eights | 2 Final Fours

# #2 Taylor McCabe



Guard | 5-9 | Sophomore Fremont, NE. | Fremont

#### **In High School**

- 2022 Nebraska Gatorade Player of the Year and Nebraska Coaches Association Player of the Year
- Ranked No. 88 recruit nationally by ESPN in 2022 the only ranked Nebraska player
- Accumulated over 2000 career points the first Nebraska Class A guard to achieve the feat
- Played for All Iowa Attack (2020-21) under Dickson Jensen, winning the 2021 Nike Nationals Tournament and earned second-team honors

#### In 2022-23

- Rankes No. 78 by World Exposure Report of top newcomers to watch.
- Had career-high 12 points against Rutgers (2/12), going 4-7 from behind the arc.

#### In 2023-24

- Registered a career-high 18 points and six three pointers made against FGCU (11/25).
- Made a career-high five threes, shooting 71.4% from the arc, against Minnesota (2/28).

### 2023-24 Game-by-Game

#### #2 MCCABE, Taylor

				Tot	al	3-Point	ers	Free th	nrows	Rebounds										
Opponent	Date	GS	MIN	FG-FGA	PCT	3FG-3FGA	PCT	FT-FTA	PCT	OFF	DEF	TOT	AVG	PF	Α	TO I	BLK	STL	PTS	AVG
FDU	11/06/2023		16:35	0-5	.000	0-4	.000	0-0	.000	0	3	3	3.0	0	0	2	0	0	0	0.0
at UNI	11/12/2023		09:46	2-2	1.000	2-2	1.000	0-0	.000	0	2	2	2.5	4	0	1	0	0	6	3.0
Drake	11/19/2023		11:18	2-3	.667	2-3	.667	0-0	.000	0	1	1	2.0	0	1	0	1	0	6	4.0
vs Purdue Fort Wayne	11/24/2023		13:32	1-4	.250	1-4	.250	2-2	1.000	0	0	0	1.5	1	1	1	0	0	5	4.3
vs FGCU	11/25/2023		13:59	6-7	.857	6-7	.857	0-0	.000	0	1	1	1.4	1	0	3	0	1	18	7.0
vs Kansas St.	11/26/2023		02:46	0-1	.000	0-1	.000	0-0	.000	0	0	0	1.2	0	0	0	0	0	0	5.8
Bowling Green	12/02/2023		09:56	0-1	.000	0-0	.000	0-0	.000	0	0	0	1.0	0	1	0	0	1	0	5.0
at Iowa St.	12/06/2023		07:04	0-1	.000	0-1	.000	0-0	.000	0	0	0	0.9	0	0	0	0	0	0	4.4
at Wisconsin	12/10/2023		11:30	2-2	1.000	2-2	1.000	0-0	.000	0	1	1	0.9	0	2	0	0	0	6	4.6
vs Cleveland St.	12/16/2023		12:32	0-4	.000	0-4	.000	0-0	.000	0	1	1	0.9	0	0	1	0	0	0	4.1
Loyola Chicago	12/21/2023		12:60	0-3	.000	0-3	.000	0-0	.000	0	1	1	0.9	0	0	0	0	0	0	3.7
Minnesota	12/30/2023		06:28	1-2	.500	1-2	.500	2-2	1.000	0	0	0	0.8	1	0	1	0	0	5	3.8
at Rutgers	01/05/2024		11:33	1-3	.333	1-2	.500	0-0	.000	0	2	2	0.9	0	1	0	0	0	3	3.8
at Purdue	01/10/2024		02:25	0-0	.000	0-0	.000	0-0	.000	0	1	1	0.9	1	2	0	0	0	0	3.5
Indiana	01/13/2024		02:52	0-0	.000	0-0	.000	0-0	.000	0	0	0	0.9	0	0	0	0	0	0	3.3
Wisconsin	01/16/2024		10:25	1-4	.250	1-4	.250	0-0	.000	0	0	0	0.8	0	1	0	0	2	3	3.3
Nebraska	01/27/2024		05:34	2-3	.667	2-3	.667	0-0	.000	0	1	1	0.8	2	0	0	0	0	6	3.4
at Northwestern	01/31/2024		09:26	2-3	.667	2-3	.667	0-0	.000	0	1	1	0.8	0	3	0	0	0	6	3.6
Penn St.	02/08/2024		01:34	0-1	.000	0-1	.000	1-2	.500	0	1	1	0.8	0	0	0	0	0	1	3.4
Michigan	02/15/2024		09:13	1-2	.500	1-2	.500	0-0	.000	0	1	1	0.9	0	1	0	0	0	3	3.4
at Indiana	02/22/2024		05:35	0-1	.000	0-1	.000	0-0	.000	0	1	1	0.9	0	1	0	0	0	0	3.2
Illinois	02/25/2024		06:43	2-2	1.000	2-2	1.000	0-0	.000	0	0	0	0.8	0	1	0	1	0	6	3.4
at Minnesota	02/28/2024		12:33	5-7	.714	5-7	.714	0-0	.000	0	0	0	0.8	1	1	1	0	0	15	3.9
Ohio St.	03/03/2024		03:35	0-0	.000	0-0	.000	0-0	.000	0	0	0	0.8	0	0	0	0	0	0	3.7
vs Penn St.	03/08/2024		15:22	4-8	.500	4-8	.500	0-0	.000	0	2	2	0.8	1	2	0	1	0	12	4.0
vs Michigan	03/09/2024		11:45	1-4	.250	1-3	.333	0-0	.000	0	0	0	0.8	0	0	0	0	0	3	4.0
vs Nebraska	03/10/2024		03:28	1-1	1.000	1-1	1.000	0-0	.000	0	0	0	0.7	0	0	0	0	0	3	4.0
Totals		0	240:27	34-74	.459	34-70	.486	5-6	.833	0	20	20	0.7	12	18	10	3	4	107	4.0

#### **Player Averages**

Games Played	Minutes/ game	Points/ game	FG Pct	3FG Pct	FT Pct	Rebounds/ game	Assists/ game	Turnovers/ game	Assist/Turnover ratio	Steals/ game	Blocks/ game
27	8.9	4.0	45.9	48.6	83.3	0.7	0.7	0.4	1.8	0.1	0.1

Statistic	Value	
Points	18	vs FGCU 11/25/23
Rebounds	3	vs Rutgers 02/12/23, vs FDU 11/06/23
Assists	3	at Northwestern 01/31/24
Steals	2	vs Wisconsin 01/16/24
Blocks	1	vs Drake 11/19/23, vs Illinois 02/25/24, vs Penn St. 03/08/24
FG Made	6	vs FGCU 11/25/23
FG Attempts	8	vs Southern U. 11/07/22, vs Penn St. 03/08/24
3FG Made	6	vs FGCU 11/25/23
3FG Attempts	8	vs Southern U. 11/07/22, vs Penn St. 03/08/24
FT Made	2	vs Purdue Fort Wayne 11/24/23, vs Minnesota 12/30/23
FT Attempts	2	vs Purdue Fort Wayne 11/24/23, vs Minnesota 12/30/23, vs Penn St. 02/08/24

				Field G	oals	3-Poi	nt	F-Thr	ows	I	Rebo	unds	5						Sco	ring
SEASON	TEAM	GP-GS	MIN/AVG	FG-FGA	FG%	3FG-3FGA	3FG%	FT-FTA	FT%	OFF	DEF	TOT	AVG	PF-FO	Α	то	BLK	STL	PTS	AVG
2022-23	Iowa	18-0	140/7.8	21-54	.389	20-48	.417	0-0	.000	1	9	10	0.6	8-0	7	6	0	4	62	3.4
2023-24	Iowa	27-0	240/8.9	34-74	.459	34-70	.486	5-6	.833	0	20	20	0.7	12-0	18	10	3	4	107	4.0
TOTA	\L	45-0	380/8.4	55-128	.430	54-118	.458	5-6	.833	1	29	30	0.7	20-0	25	16	3	8	169	3.8





@IOWAWBB BIOS

# 30 NCAA Tournaments | 16 Big Ten Titles | 9 Sweet Sixteens | 5 Elite Eights | 2 Final Fours

# #3 Sydney Affolter



Guard | 5-11 | Junior Chicago, Ill. | Marist

#### In 2022-23

- Had career-high 3 steals vs. Minnesota (Dec.10)
- Dished out a career-high 6 assists against Rutgers (2/12)

#### In 2023-24

- · Named to the Big Ten's All-Tournament Team
- Had career-high 14 rebounds against Virginia Tech (11/9).
- Recorded first career start against Kansas State.
- Registered three made 3-pointers against FGCU (11/25) and Penn State (3/8).
- Recorded career-high in points with 18 against Penn State (3/8).
- Registered nine games this season with eight+ rehounds
- Notched first career double-double with 10 points and 10 rebounds against Rutgers (1/5).
- · Registered three 10+ point performances at the BTT.
- Tallied a career best eight assists against Michigan (3/9).

### 2023-24 Game-by-Game

#3 AFFOLTER, Sydney

				Tot	al	3-Point	ers	Free tl	hrows		Rebo	unds	,							
Opponent	Date	GS	MIN	FG-FGA	PCT	3FG-3FGA	PCT	FT-FTA	PCT	OFF	DEF	TOT	AVG	PF	Α	то	BLK	STL	PTS	AVG
FDU	11/06/2023		14:27	4-6	.667	1-3	.333	2-3	.667	1	5	6	6.0	1	2	0	0	1	11	11.0
vs Virginia Tech	11/09/2023		25:56	1-4	.250	0-1	.000	0-0	.000	4	10	14	10.0	1	0	1	0	2	2	6.5
at UNI	11/12/2023		18:45	0-1	.000	0-1	.000	2-4	.500	2	6	8	9.3	2	2	1	0	0	2	5.0
Kansas St.	11/16/2023	*	27:36	2-5	.400	0-1	.000	1-3	.333	2	2	4	8.0	3	1	1	1	2	5	5.0
Drake	11/19/2023		21:12	2-3	.667	0-0	.000	1-2	.500	0	4	4	7.2	1	4	0	0	4	5	5.0
vs Purdue Fort Wayne	11/24/2023		19:44	2-4	.500	0-0	.000	3-4	.750	2	7	9	7.5	1	1	0	1	1	7	5.3
vs FGCU	11/25/2023		17:48	4-4	1.000	3-3	1.000	1-1	1.000	0	4	4	7.0	1	1	3	0	1	12	6.3
vs Kansas St.	11/26/2023		14:35	0-3	.000	0-2	.000	1-2	.500	0	3	3	6.5	3	1	0	0	1	1	5.6
Bowling Green	12/02/2023		19:47	7-7	1.000	0-0	.000	0-1	.000	2	2	4	6.2	1	3	0	0	3	14	6.6
at Iowa St.	12/06/2023		24:12	1-3	.333	0-2	.000	5-6	.833	0	5	5	6.1	1	1	0	0	3	7	6.6
at Wisconsin	12/10/2023		23:31	3-5	.600	0-1	.000	1-2	.500	4	8	12	6.6	2	4	1	0	1	7	6.6
vs Cleveland St.	12/16/2023		23:00	1-2	.500	0-1	.000	4-4	1.000	4	2	6	6.6	0	3	1	0	2	6	6.6
Loyola Chicago	12/21/2023	*	28:15	3-7	.429	0-1	.000	4-5	.800	6	1	7	6.6	3	2	2	2	1	10	6.8
Minnesota	12/30/2023		19:16	2-5	.400	0-2	.000	4-4	1.000	1	5	6	6.6	0	2	0	0	0	8	6.9
Michigan St.	01/02/2024		20:30	1-4	.250	0-0	.000	2-2	1.000	2	5	7	6.6	2	1	1	1	0	4	6.7
at Rutgers	01/05/2024		16:33	3-4	.750	0-0	.000	4-4	1.000	4	6	10	6.8	1	1	1	0	1	10	6.9
at Purdue	01/10/2024		23:42	5-6	.833	2-3	.667	2-2	1.000	2	4	6	6.8	2	4	1	1	0	14	7.4
Indiana	01/13/2024		20:41	2-5	.400	1-2	.500	0-0	.000	1	3	4	6.6	2	0	0	0	0	5	7.2
Wisconsin	01/16/2024		24:44	3-3	1.000	1-1	1.000	5-6	.833	2	4	6	6.6	1	4	3	0	3	12	7.5
at Ohio St.	01/21/2024		19:45	1-3	.333	0-0	.000	3-3	1.000	2	3	5	6.5	2	0	0	0	0	5	7.4
Nebraska	01/27/2024		19:49	4-6	.667	1-2	.500	3-3	1.000	2	2	4	6.4	1	1	0	1	1	12	7.6
at Northwestern	01/31/2024		22:38	2-4	.500	0-0	.000	0-0	.000	2	5	7	6.4	1	2	0	1	0	4	7.4
at Maryland	02/03/2024		19:54	2-5	.400	1-3	.333	0-0	.000	3	3	6	6.4	2	0	0	1	1	5	7.3
Penn St.	02/08/2024		31:19	2-4	.500	1-2	.500	4-4	1.000	2	8	10	6.5	5	3	1	3	3	9	7.4
at Nebraska	02/11/2024	*	34:21	3-6	.500	1-3	.333	0-0	.000	3	3	6	6.5	3	2	1	0	0	7	7.4
Michigan	02/15/2024		26:36	0-2	.000	0-2	.000	4-4	1.000	2	3	5	6.5	2	4	2	0	0	4	7.2
at Indiana	02/22/2024		21:40	2-3	.667	0-0	.000	0-0	.000	1	0	1	6.3	2	3	1	1	1	4	7.1
Illinois	02/25/2024		20:12	3-4	.750	1-1	1.000	1-2	.500	1	4	5	6.2	1	4	2	0	1	8	7.1
at Minnesota	02/28/2024		20:30	3-4	.750	0-0	.000	0-0	.000	5	4	9	6.3	0	3	1	0	0	6	7.1
Ohio St.	03/03/2024		22:55	2-4	.500	0-0	.000	2-2	1.000	2	5	7	6.3	3	2	2	1	0	6	7.1
vs Penn St.	03/08/2024	*	29:53	5-9	.556	3-4	.750	5-5	1.000	3	6	9	6.4	2	5	1	1	1	18	7.4
vs Michigan	03/09/2024	*	28:20	5-6	.833	2-3	.667	0-0	.000	1	6	7	6.4	0	8	1	0	2	12	7.6
vs Nebraska	03/10/2024	*	38:58	2-10	.200	1-2	.500	6-6	1.000	6	5	11	6.6	3	3	1	1	1	11	7.7
Totals		6	761:03	82-151	.543	19-46	.413	70-84	.833	74	143	217	6.6	55	77	29	16	37	253	7.7

**Player Averages** 

Games Played	Minutes/ game	Points/ game	FG Pct	3FG Pct	FT Pct	Rebounds/ game	Assists/ game	Turnovers/ game	Assist/Turnover ratio	Steals/ game	Blocks/ game
33	23.1	7.7	54.3	41.3	83.3	6.6	2.3	0.9	2.7	1.1	0.5

Statistic	Value	
Points	18	vs Penn St. 03/08/24
Rebounds	14	vs Virginia Tech 11/09/23
Assists	8	vs Michigan 03/09/24
Steals	4	vs Drake 11/19/23
Blocks	3	vs Penn St. 02/08/24
FG Made	7	vs Bowling Green 12/02/23
FG Attempts	11	at Maryland 02/21/23
3FG Made	3	vs FGCU 11/25/23, vs Penn St. 03/08/24
3FG Attempts	4	at Maryland 02/21/23, vs Penn St. 03/08/24
FT Made	7	vs Ohio St. 03/05/23
FT Attempts	8	vs Ohio St. 03/05/23

				Field G	oals	3-Poir	nt	F-Thro	ws		Rebo	unds							Sco	ring
SEASON	I TEAM	GP-GS	MIN/AVG	FG-FGA	FG%	3FG-3FGA	3FG%	FT-FTA	FT%	OFF	DEF	TOT	AVG	PF-FO	Α	то	BLK	STL	PTS	AVG
2021-22	Iowa	19-0	178/9.4	9-38	.237	2-12	.167	11-12	.917	14	33	47	2.5	19-1	8	12	2	5	31	1.6
2022-23	lowa	37-0	382/10.3	35-73	.479	5-24	.208	31-36	.861	29	57	86	2.3	33-0	37	19	5	14	106	2.9
2023-24	lowa	33-6	761/23.1	82-151	.543	19-46	.413	70-84	.833	74	143	217	6.6	55-1	77	29	16	37	253	7.7
тот	AL	89-6	1321/14.8	126-262	.481	26-82	.317	112-132	.848	117	233	350	3.9	107-2	122	60	23	56	390	4.4





@IOWAWBB BIOS

# 30 NCAA Tournaments | 16 Big Ten Titles | 9 Sweet Sixteens | 5 Elite Eights | 2 Final Fours

# #4 Kylie Feuerbach



## Guard | 6-0 | RS-Junior Sycamore, Ill. | Iowa State

#### In 2021-22

- Played all 32 games and started two in her first season as a Hawkeye
- Dished out season-high assists (6) in home opener against New Hampshire (Nov. 9)
- Scored season-high points (10) against Illinois (Jan. 23)
- Pulled down season-high rebounds (5) against Evansville (Jan. 3)
- Made first career start as a Hawkeye at Wisconsin (Feb. 3)
- Pulled down four rebounds and scored seven points against No. 6/5 Michigan (Feb. 27), while shooting 3-for-3 from the field, including a 3-pointer

#### In 2022-23

OUT with an injury.

#### In 2023-24

- Netted a career-high four treys against Minnesota (2/28).
- Registered a season-high with 13 points against Minnesota (2/28).
- Recorded a career-best four steals against Ohio State (3/3), the second-most by an Iowa Hawkeye in a single game this season.

### 2023-24 Game-by-Game

#### #4 FEUERBACH, Kylie

				Tot		3-Point	ers	Free t	hrows		Rebo	und	5							
Opponent	Date	GS	MIN	FG-FGA	PCT	3FG-3FGA	PCT	FT-FTA	PCT	OFF	DEF	тот	AVG	PF	Α	то	BLK	STL	PTS	AVG
FDU	11/06/2023		17:26	0-3	.000	0-2	.000	0-0	.000	1	1	2	2.0	1	1	0	0	2	0	0.0
vs Virginia Tech	11/09/2023		17:08	2-4	.500	1-2	.500	3-3	1.000	2	1	3	2.5	2	1	1	1	1	8	4.0
at UNI	11/12/2023		14:29	1-3	.333	1-2	.500	0-0	.000	0	1	1	2.0	2	0	0	0	0	3	3.7
Kansas St.	11/16/2023		05:18	0-2	.000	0-1	.000	0-0	.000	0	0	0	1.5	0	0	0	0	0	0	2.8
Drake	11/19/2023		18:49	2-2	1.000	1-1	1.000	2-2	1.000	0	0	0	1.2	0	0	1	0	1	7	3.6
vs Purdue Fort Wayne	11/24/2023		20:33	0-6	.000	0-5	.000	0-0	.000	0	4	4	1.7	0	1	0	0	0	0	3.0
vs FGCU	11/25/2023		20:30	2-5	.400	2-4	.500	1-2	.500	1	2	3	1.9	1	1	3	0	0	7	3.6
vs Kansas St.	11/26/2023		07:56	1-2	.500	1-1	1.000	0-0	.000	0	0	0	1.6	0	0	0	0	0	3	3.5
Bowling Green	12/02/2023		17:54	0-0	.000	0-0	.000	0-0	.000	0	0	0	1.4	3	2	2	0	0	0	3.1
at Iowa St.	12/06/2023		04:44	0-1	.000	0-0	.000	0-0	.000	0	1	1	1.4	0	1	0	0	0	0	2.8
at Wisconsin	12/10/2023		15:48	3-4	.750	1-2	.500	1-1	1.000	0	2	2	1.5	3	1	2	1	1	8	3.3
vs Cleveland St.	12/16/2023		19:37	0-2	.000	0-2	.000	2-2	1.000	0	0	0	1.3	3	1	2	1	0	2	3.2
Loyola Chicago	12/21/2023		24:11	0-1	.000	0-1	.000	4-4	1.000	0	2	2	1.4	3	1	1	0	3	4	3.2
Minnesota	12/30/2023		18:55	2-5	.400	1-3	.333	0-2	.000	2	2	4	1.6	3	1	3	0	2	5	3.4
Michigan St.	01/02/2024		04:46	0-0	.000	0-0	.000	0-0	.000	0	0	0	1.5	1	0	0	0	0	0	3.1
at Rutgers	01/05/2024		19:37	0-1	.000	0-1	.000	1-2	.500	1	2	3	1.6	2	2	0	0	1	1	3.0
at Purdue	01/10/2024		15:50	1-2	.500	1-2	.500	2-2	1.000	2	0	2	1.6	0	0	0	0	1	5	3.1
Indiana	01/13/2024		08:40	0-1	.000	0-1	.000	0-0	.000	0	2	2	1.6	0	0	0	1	0	0	2.9
Wisconsin	01/16/2024		18:00	2-6	.333	2-6	.333	0-0	.000	1	0	1	1.6	1	2	3	0	0	6	3.1
at Ohio St.	01/21/2024		06:22	0-1	.000	0-1	.000	0-0	.000	0	0	0	1.5	1	0	0	0	0	0	3.0
Nebraska	01/27/2024		12:27	0-1	.000	0-1	.000	0-0	.000	0	2	2	1.5	3	1	1	0	1	0	2.8
at Northwestern	01/31/2024		17:19	1-3	.333	0-2	.000	0-0	.000	1	0	1	1.5	0	1	1	0	0	2	2.8
at Maryland	02/03/2024		02:23	0-0	.000	0-0	.000	0-0	.000	0	0	0	1.4	0	1	0	0	0	0	2.7
Penn St.	02/08/2024		18:57	0-3	.000	0-2	.000	0-0	.000	0	2	2	1.5	3	3	0	0	1	0	2.5
at Nebraska	02/11/2024		14:01	0-0	.000	0-0	.000	0-0	.000	0	1	1	1.4	1	0	1	0	0	0	2.4
Michigan	02/15/2024		04:17	0-1	.000	0-1	.000	0-0	.000	0	0	0	1.4	0	0	0	0	0	0	2.3
at Indiana	02/22/2024		02:07	0-0	.000	0-0	.000	0-0	.000	0	0	0	1.3	0	0	0	0	0	0	2.3
Illinois	02/25/2024		15:57	3-6	.500	3-5	.600	0-0	.000	0	3	3	1.4	1	0	0	0	0	9	2.5
at Minnesota	02/28/2024		20:45	4-8	.500	4-8	.500	1-2	.500	0	2	2	1.4	1	2	0	0	1	13	2.9
Ohio St.	03/03/2024		13:44	1-3	.333	0-1	.000	2-2	1.000	0	0	0	1.4	1	2	2	1	4	4	2.9
vs Penn St.	03/08/2024		19:08	2-6	.333	1-4	.250	0-0	.000	1	2	3	1.4	1	3	1	0	1	5	3.0
vs Michigan	03/09/2024		19:21	1-2	.500	1-2	.500	0-0	.000	0	1	1	1.4	1	2	2	0	1	3	3.0
vs Nebraska	03/10/2024		18:49	0-1	.000	0-1	.000	0-0	.000	0	0	0	1.4	1	1	1	0	1	0	2.9
Totals		0	475:46	28-85	.329	20-64	.313	19-24	.792	12	33	45	1.4	39	31	27	5	22	95	2.9

#### **Player Averages**

	Games Played	Minutes/ game	Points/ game	FG Pct	3FG Pct	FT Pct	Rebounds/ game	Assists/ game	Turnovers/ game	Assist/Turnover ratio	Steals/ game	Blocks/ game
[	33	14.4	2.9	32.9	31.3	79.2	1.4	0.9	0.8	1.1	0.7	0.2

Siligle Galile riiglis		
Statistic	Value	
Points	17	vs Kansas St. 12/18/20
Rebounds	7	vs Kansas 03/03/21, vs Texas A&M 03/24/21
Assists	6	vs New Hampshire 11/09/21
Steals	4	vs Ohio St. 03/03/24
Blocks	3	vs Omaha 11/25/20
FG Made	6	at UNI 12/15/20, vs Kansas St. 12/18/20
FG Attempts	14	at UNI 12/15/20
3FG Made	4	at Minnesota 02/28/24
3FG Attempts	8	at Minnesota 02/28/24
FT Made	5	vs Baylor 01/31/21
FT Attempts	6	vs Baylor 01/31/21

				Field G	oals	3-Poii	nt	F-Thr	ows		Rebo	unds							Sco	ring
SEASON	TEAM	GP-GS	MIN/AVG	FG-FGA	FG%	3FG-3FGA	3FG%	FT-FTA	FT%	OFF	DEF	TOT	AVG	PF-FO	Α	то	BLK	STL	PTS	AVG
2020-21	IowaSt	28-24	616/22.0	59-164	.360	19-70	.271	18-28	.643	19	69	88	3.1	46-1	19	36	11	15	155	5.5
2021-22	Iowa	32-2	466/14.6	36-85	.424	11-36	.306	25-29	.862	7	35	42	1.3	37-0	31	43	6	15	108	3.4
2023-24	Iowa	33-0	476/14.4	28-85	.329	20-64	.313	19-24	.792	12	33	45	1.4	39-0	31	27	5	22	95	2.9
TOTAL FO	OR Iowa	65-2	942/14.5	64-170	.376	31-100	.310	44-53	.830	19	68	87	1.3	76-0	62	70	11	37	203	3.1
тот	AL	93-26	1558/16.8	123-334	.368	50-170	.294	62-81	.765	38	137	175	1.9	122-1	81	106	22	52	358	3.8





@IOWAWBB BIOS

# 30 NCAA Tournaments | 16 Big Ten Titles | 9 Sweet Sixteens | 5 Elite Eights | 2 Final Fours

# #13 Kennise Johnson



Guard | 5-4 | Freshman Joliet, Ill. | Example Academy

#### **In High School**

- · No. 3 guard in the state of Illinois
- No. 13 overall prospect in Illinois
- · In her junior year she won the Prep School National Championship Averaged 11.3 PPG, 6.2 APG, 5.9 RPG, and 3.1 SPG
- in her junior season
- Plays for Example Academy under head coach Barry Bradford, who was also her AAU coach for Example Sports

## 2023-24 Game-by-Game

#### #13 JOHNSON, Kennise

				Tot	al	3-Point	ers	Free ti	hrows		Rebo	und	5							
Opponent	Date	GS	MIN	FG-FGA	PCT	3FG-3FGA	PCT	FT-FTA	PCT	OFF	DEF	TOT	AVG	PF	Α	то	BLK	STL	PTS	AVG
FDU	11/06/2023		03:49	0-1	.000	0-1	.000	0-0	.000	0	0	0	0.0	0	0	0	0	1	0	0.0
at UNI	11/12/2023		02:18	0-1	.000	0-0	.000	0-0	.000	0	0	0	0.0	0	0	0	0	0	0	0.0
Drake	11/19/2023		02:32	0-0	.000	0-0	.000	0-0	.000	0	0	0	0.0	1	0	0	0	0	0	0.0
vs Purdue Fort Wayne	11/24/2023		03:29	1-1	1.000	0-0	.000	0-0	.000	0	1	1	0.3	0	0	1	0	0	2	0.5
vs FGCU	11/25/2023		07:10	0-0	.000	0-0	.000	0-0	.000	0	0	0	0.2	1	2	0	0	0	0	0.4
Bowling Green	12/02/2023		02:13	0-0	.000	0-0	.000	0-0	.000	0	0	0	0.2	0	0	0	0	0	0	0.3
at Wisconsin	12/10/2023		01:13	0-0	.000	0-0	.000	0-0	.000	0	0	0	0.1	1	0	0	0	0	0	0.3
vs Cleveland St.	12/16/2023		02:34	0-1	.000	0-1	.000	0-0	.000	0	1	1	0.3	1	0	1	0	0	0	0.3
Loyola Chicago	12/21/2023		02:34	0-0	.000	0-0	.000	0-0	.000	0	1	1	0.3	0	0	0	0	0	0	0.2
Minnesota	12/30/2023		04:19	0-0	.000	0-0	.000	1-2	.500	0	0	0	0.3	0	0	0	0	0	1	0.3
at Rutgers	01/05/2024		02:39	0-1	.000	0-1	.000	0-0	.000	0	1	1	0.4	0	0	0	0	0	0	0.3
Wisconsin	01/16/2024		02:23	1-1	1.000	0-0	.000	2-2	1.000	0	0	0	0.3	0	0	0	0	0	4	0.6
at Northwestern	01/31/2024		04:25	0-0	.000	0-0	.000	0-0	.000	0	0	0	0.3	1	1	0	0	0	0	0.5
Illinois	02/25/2024		01:02	0-0	.000	0-0	.000	0-0	.000	0	0	0	0.3	0	0	0	0	0	0	0.5
Totals		0	42:40	2-6	.333	0-3	.000	3-4	.750	0	4	4	0.3	5	3	2	0	1	7	0.5

#### **Player Averages**

Games Played	Minutes/ game	Points/ game	FG Pct	3FG Pct	FT Pct	Rebounds/ game	Assists/ game	Turnovers/ game	Assist/Turnover ratio	Steals/ game	Blocks/ game
14	3.0	0.5	33.3	0.0	75.0	0.3	0.2	0.1	1.5	0.1	0.0

Single Game Highs		
Statistic	Value	
Points	4	vs Wisconsin 01/16/24
Rebounds	1	4 times
Assists	2	vs FGCU 11/25/23
Steals	1	vs FDU 11/06/23
FG Made	1	vs Purdue Fort Wayne 11/24/23, vs Wisconsin 01/16/24
FG Attempts	1	6 times
3FG Attempts	1	vs FDU 11/06/23, vs Cleveland St. 12/16/23, at Rutgers 01/05/24
FT Made	2	vs Wisconsin 01/16/24
FT Attempts	2	vs Minnesota 12/30/23, vs Wisconsin 01/16/24

				Field G	ioals	3-Poir	nt	F-Thr	ows	R	lebo	unds	5						Scor	ring
<b>SEASON</b>	TEAM	GP-GS	MIN/AVG	FG-FGA	FG%	3FG-3FGA	3FG%	FT-FTA	FT%	OFF	DEF	тот	AVG	PF-FO	Α	то	BLK	STL	PTS	AVG
2023-24	Iowa	14-0	43/3.0	2-6	.333	0-3	.000	3-4	.750	0	4	4	0.3	5-0	3	2	0	1	7	0.5
TOTA	<b>AL</b>	14-0	43/3.0	2-6	.333	0-3	.000	3-4	.750	0	4	4	0.3	5-0	3	2	0	1	7	0.5





@IOWAWBB BIOS

# 30 NCAA Tournaments | 16 Big Ten Titles | 9 Sweet Sixteens | 5 Elite Eights | 2 Final Fours

# #20 Kate Martin



Guard | 6-0 | Grad. Edwardsville, Ill. | Edwardsville

#### In 2023-24

- Stands as the 43rd Hawkeye in program history to eclipse 1,000-career points.
- Became 18th Hawkeye record 700+ rebounds in a career.
- Became the 10th player in Iowa WBB history to notch 400 assists in a career.
- First Iowa women's basketball player to have even amassed 900+ points, 500+ rebounds, 400+ assists, 120+ steals, and 60+ blocks in a career.
- Is the Third Hawkeye in school history to net 1,200+ points, 700+ rebounds, and 450+ assists. (Caitlin Clark and Sam Logic)
- Registered a career-high 25 points shooting 10-of-12 from the floor against Drake (11/19).
- Tied her career high for blocks in a game stating three against Purdue Fort Wayne (11/24) and Bowling Green (12/2).
- Recorded her career high in rebounds with 16 against Penn State (2/8).
- Recorded her sixth career double-double and third of the season which is a career-best against Penn State (2/8).
- Scored 10+ points in 24 of the last 29 games this season.
- Scored 15+ points in 15 games this year and 20+ points in three games.

### 2023-24 Game-by-Game

#### #20 MARTIN, Kate

				Tota	al	3-Point	ers	Free t	hrows		Rebo	unds								
Opponent	Date	GS	MIN	FG-FGA	PCT	3FG-3FGA	PCT	FT-FTA	PCT	OFF	DEF	TOT	AVG	PF	Α	то	BLK	STL	PTS	AVG
FDU	11/06/2023	*	19:21	3-6	.500	0-2	.000	2-2	1.000	1	3	4	4.0	0	3	1	0	1	8	8.0
vs Virginia Tech	11/09/2023	*	23:24	4-9	.444	0-1	.000	2-2	1.000	0	1	1	2.5	2	1	2	0	1	10	9.0
at UNI	11/12/2023	*	24:04	4-8	.500	0-3	.000	1-2	.500	0	8	8	4.3	2	0	0	0	1	9	9.0
Kansas St.	11/16/2023	*	20:19	0-3	.000	0-2	.000	0-0	.000	3	5	8	5.3	4	1	3	2	0	0	6.8
Drake	11/19/2023	*	24:08	10-12	.833	3-4	.750	2-2	1.000	1	3	4	5.0	2	3	3	0	1	25	10.4
vs Purdue Fort Wayne	11/24/2023	*	20:45	4-4	1.000	1-1	1.000	0-0	.000	2	3	5	5.0	0	3	2	3	0	9	10.2
vs FGCU	11/25/2023	*	18:43	5-10	.500	1-4	.250	0-0	.000	2	3	5	5.0	0	6	0	1	1	11	10.3
vs Kansas St.	11/26/2023	*	35:23	4-6	.667	2-4	.500	1-2	.500	3	7	10	5.6	1	1	1	0	1	11	10.4
Bowling Green	12/02/2023	*	23:21	7-9	.778	0-1	.000	3-4	.750	0	5	5	5.6	0	3	2	3	0	17	11.1
at Iowa St.	12/06/2023	*	27:34	6-12	.500	2-3	.667	2-2	1.000	0	4	4	5.4	3	1	3	1	3	16	11.6
at Wisconsin	12/10/2023	*	29:21	2-9	.222	1-5	.200	1-2	.500	1	0	1	5.0	2	1	1	0	1	6	11.1
vs Cleveland St.	12/16/2023	*	21:55	3-8	.375	0-0	.000	9-9	1.000	2	4	6	5.1	1	5	1	0	1	15	11.4
Loyola Chicago	12/21/2023	*	26:13	6-11	.545	3-5	.600	4-4	1.000	0	4	4	5.0	2	2	2	0	1	19	12.0
Minnesota	12/30/2023	*	24:28	5-7	.714	1-2	.500	2-2	1.000	0	6	6	5.1	0	3	1	0	1	13	12.1
Michigan St.	01/02/2024	*	32:19	3-8	.375	0-3	.000	0-0	.000	1	10	11	5.5	0	4	1	0	0	6	11.7
at Rutgers	01/05/2024	*	23:41	7-10	.700	0-2	.000	3-3	1.000	0	7	7	5.6	1	5	1	0	0	17	12.0
at Purdue	01/10/2024	*	32:53	5-10	.500	1-3	.333	4-4	1.000	2	6	8	5.7	3	1	2	1	1	15	12.2
Indiana	01/13/2024	*	31:53	3-8	.375	2-5	.400	2-2	1.000	3	9	12	6.1	2	1	1	0	1	10	12.1
Wisconsin	01/16/2024	*	24:16	5-8	.625	4-7	.571	2-2	1.000	1	4	5	6.0	1	4	2	0	3	16	12.3
at Ohio St.	01/21/2024	*	31:46	3-9	.333	2-5	.400	0-0	.000	1	6	7	6.1	4	1	5	0	1	8	12.1
Nebraska	01/27/2024	*	31:45	6-11	.545	0-3	.000	4-6	.667	1	4	5	6.0	2	4	2	0	1	16	12.2
at Northwestern	01/31/2024	*	20:47	5-9	.556	2-2	1.000	4-4	1.000	2	3	5	6.0	2	4	1	1	0	16	12.4
at Maryland	02/03/2024	*	33:04	6-14	.429	0-3	.000	3-3	1.000	2	8	10	6.1	3	4	5	0	1	15	12.5
Penn St.	02/08/2024	*	32:17	4-6	.667	1-1	1.000	7-8	.875	1	15	16	6.5	4	0	2	0	1	16	12.7
at Nebraska	02/11/2024	*	36:33	7-13	.538	4-8	.500	2-2	1.000	1	5	6	6.5	4	4	7	0	0	20	13.0
Michigan	02/15/2024	*	32:20	7-11	.636	4-5	.800	2-3	.667	0	3	3	6.4	2	1	1	1	0	20	13.2
at Indiana	02/22/2024	*	33:04	7-16	.438	0-6	.000	5-6	.833	2	3	5	6.3	1	1	0	1	2	19	13.4
Illinois	02/25/2024	*	29:12	5-11	.455	3-6	.500	0-0	.000	3	3	6	6.3	2	4	1	0	2	13	13.4
at Minnesota	02/28/2024	*	21:26	1-4	.250	0-2	.000	0-0	.000	0	5	5	6.3	1	4	1	0	1	2	13.0
Ohio St.	03/03/2024	*	36:42	5-10	.500	1-3	.333	0-0	.000	0	9	9	6.4	0	2	1	0	1	11	13.0
vs Penn St.	03/08/2024	*	29:03	5-11	.455	1-6	.167	0-0	.000	5	4	9	6.5	1	1	2	1	0	11	12.9
vs Michigan	03/09/2024	*	29:18	5-9	.556	1-2	.500	2-2	1.000	1	5	6	6.4	1	0	0	0	1	13	12.9
vs Nebraska	03/10/2024	*	34:41	4-6	.667	4-5	.800	1-2	.500	2	5	7	6.5	1	4	2	2	0	13	12.9
Totals		33	915:59	156-298	.523	44-114	.386	70-80	.875	43	170	213	6.5	54	82	59	17	29	426	12.9

#### **Player Averages**

Games Played	Minutes/ game	Points/ game	FG Pct	3FG Pct	FT Pct	Rebounds/ game	Assists/ game	Turnovers/ game	Assist/Turnover ratio	Steals/ game	Blocks/ game
33	27.8	12.9	52.3	38.6	87.5	6.5	2.5	1.8	1.4	0.9	0.5

Statistic	Value	
Points	25	vs Drake 11/19/23
Rebounds	16	vs Penn St. 02/08/24
Assists	13	vs Dartmouth 12/21/22
Steals	4	at Minnesota 01/31/21, vs Purdue 03/10/21
Blocks	3	5 times
FG Made	10	vs Drake 11/19/23
FG Attempts	16	at Indiana 02/22/24
3FG Made	6	vs UConn 11/27/22
3FG Attempts	8	at Ohio St. 01/23/23, at Nebraska 02/11/24
FT Made	9	vs Cleveland St. 12/16/23
FT Attempts	11	vs Colorado 03/24/23

	-																		
			Field G	oals	3-Poi	nt	F-Thro	ws		Rebo	unds							Scor	ing
<b>SEASON TEAM</b>	GP-GS	MIN/AVG	FG-FGA	FG%	3FG-3FGA	3FG%	FT-FTA	FT%	OFF	DEF	TOT	AVG	PF-FO	Α	то	BLK	STL	PTS	AVG
2019-20 lowa	24-0	202/8.4	21-64	.328	4-22	.182	12-16	.750	13	30	43	1.8	18-0	18	16	3	8	58	2.4
2020-21 lowa	30-30	922/30.7	78-181	.431	28-79	.354	27-32	.844	44	88	132	4.4	67-2	120	48	9	37	211	7.0
2021-22 lowa	32-32	961/30.0	86-190	.453	20-70	.286	37-50	.740	39	119	158	4.9	78-3	111	62	23	36	229	7.2
2022-23 lowa	38-38	1083/28.5	100-214	.467	46-111	.414	45-54	.833	27	131	158	4.2	75-1	136	63	15	33	291	7.7
2023-24 lowa	33-33	916/27.8	156-298	.523	44-114	.386	70-80	.875	43	170	213	6.5	54-0	82	59	17	29	426	12.9
TOTAL	157-133	4085/26.0	441-947	.466	142-396	.359	191-232	.823	166	538	704	4.5	292-6	467	248	67	143	1215	7.7





@IOWAWBB BIOS

# 30 NCAA Tournaments | 16 Big Ten Titles | 9 Sweet Sixteens | 5 Elite Eights | 2 Final Fours

# #22 Caitlin Clark



Guard | 6-0 | Senior West Des Moines, Iowa | Dowling

#### 2023-24 Awards

- Named Big Ten Player of the Year for the third consecutive season.
- Named The Athletic National Player of the Year for the second consecutive season.
- Named ESPN's NPOY for the second consecutive season.

### 2023-24 Game-by-Game

#### #22 CLARK, Caitlin

				Tota	ı	3-Pointe	ers	Free th	rows		Rebo	unds								
Opponent	Date	GS	MIN	FG-FGA	PCT	3FG-3FGA	PCT	FT-FTA	PCT	OFF	DEF	тот	AVG	PF	Α	то	BLK	STL	PTS	AVG
FDU	11/06/2023	*	23:39	11-17	.647	4-9	.444	2-3	.667	0	7	7	7.0	1	10	0	0	2	28	28.0
vs Virginia Tech	11/09/2023	*	40:00	13-31	.419	5-16	.313	13-17	.765	0	8	8	7.5	2	6	1	1	0	44	36.0
at UNI	11/12/2023	*	31:27	6-13	.462	2-5	.400	10-12	.833	0	10	10	8.3	1	11	3	0	1	24	32.0
Kansas St.	11/16/2023	*	37:23	9-32	.281	2-16	.125	4-5	.800	0	6	6	7.8	0	3	4	0	0	24	30.0
Drake	11/19/2023	*	30:29	14-22	.636	5-11	.455	2-2	1.000	0	6	6	7.4	2	10	3	0	7	35	31.0
vs Purdue Fort Wayne	11/24/2023	*	22:30	8-13	.615	6-9	.667	7-9	.778	0	3	3	6.7	1	8	5	0	3	29	30.7
vs FGCU	11/25/2023	*	25:33	7-14	.500	4-8	.500	3-4	.750	2	4	6	6.6	1	6	6	0	0	21	29.3
vs Kansas St.	11/26/2023	*	38:51	10-25	.400	7-16	.438	5-8	.625	1	4	5	6.4	1	6	2	0	3	32	29.6
Bowling Green	12/02/2023	*	31:44	10-20	.500	2-11	.182	2-3	.667	0	7	7	6.4	3	11	4	2	0	24	29.0
at Iowa St.	12/06/2023	*	38:49	12-31	.387	6-16	.375	5-5	1.000	2	7	9	6.7	4	5	3	0	0	35	29.6
at Wisconsin	12/10/2023	*	35:05	11-19	.579	4-8	.500	2-2	1.000	1	8	9	6.9	1	5	4	0	0	28	29.5
vs Cleveland St.	12/16/2023	*	30:36	13-21	.619	9-16	.563	3-3	1.000	0	5	5	6.8	3	5	9	0	2	38	30.2
Loyola Chicago	12/21/2023	*	36:23	12-21	.571	4-12	.333	7-8	.875	1	16	17	7.5	1	10	4	1	1	35	30.5
Minnesota	12/30/2023	*	32:28	13-22	.591	8-16	.500	1-3	.333	0	5	5	7.4	2	10	9	2	2	35	30.9
Michigan St.	01/02/2024	*	36:47	14-34	.412	8-20	.400	4-4	1.000	0	1	1	6.9	2	5	6	1	3	40	31.5
at Rutgers	01/05/2024	*	28:45	10-22	.455	3-9	.333	6-7	.857	1	9	10	7.1	3	10	3	0	2	29	31.3
at Purdue	01/10/2024	*	35:27	8-18	.444	6-14	.429	4-4	1.000	0	10	10	7.3	1	10	5	1	1	26	31.0
Indiana	01/13/2024	*	33:44	10-21	.476	6-16	.375	4-4	1.000	0	5	5	7.2	4	11	6	1	1	30	30.9
Wisconsin	01/16/2024	*	32:49	8-18	.444	6-14	.429	10-10	1.000	0	7	7	7.2	1	5	4	1	4	32	31.0
at Ohio St.	01/21/2024	*	42:33	12-25	.480	7-18	.389	14-16	.875	0	3	3	7.0	4	7	7	1	2	45	31.7
Nebraska	01/27/2024	*	34:38	12-22	.545	8-15	.533	6-7	.857	0	10	10	7.1	3	6	5	0	2	38	32.0
at Northwestern	01/31/2024	*	32:01	11-22	.500	3-12	.250	10-10	1.000	0	6	6	7.0	1	10	1	1	2	35	32.1
at Maryland	02/03/2024	*	38:40	13-29	.448	7-17	.412	5-5	1.000	0	6	6	7.0	1	12	6	1	0	38	32.4
Penn St.	02/08/2024	*	37:08	8-23	.348	4-14	.286	7-7	1.000	0	5	5	6.9	3	15	12	1	0	27	32.2
at Nebraska	02/11/2024	*	39:10	10-25	.400	5-15	.333	6-9	.667	0	8	8	7.0	1	10	2	2	4	31	32.1
Michigan	02/15/2024	*	37:29	16-31	.516	9-18	.500	8-8	1.000	0	5	5	6.9	1	13	5	0	1	49	32.8
at Indiana	02/22/2024	*	38:34	8-26	.308	3-16	.188	5-8	.625	0	10	10	7.0	2	9	5	0	2	24	32.4
Illinois	02/25/2024	*	32:54	6-18	.333	5-14	.357	7-8	.875	1	14	15	7.3	2	10	5	0	2	24	32.1
at Minnesota	02/28/2024	*	29:22	12-20	.600	8-14	.571	1-1	1.000	1	9	10	7.4	3	12	5	0	2	33	32.2
Ohio St.	03/03/2024	*	39:23	10-26	.385	6-17	.353	9-10	.900	0	6	6	7.3	3	9	5	0	3	35	32.3
vs Penn St.	03/08/2024	*	32:07	5-19	.263	2-14	.143	12-13	.923	0	10	10	7.4	1	7	6	1	1	24	32.0
vs Michigan	03/09/2024	*	31:53	10-19	.526	4-11	.364	4-4	1.000	0	4	4	7.3	2	15	6	0	2	28	31.9
vs Nebraska	03/10/2024	*	43:40	12-29	.414	5-17	.294	5-6	.833	2	5	7	7.3	3	12	7	0	3	34	31.9
Totals		33	1132:01	344-748	.460	173-454	.381	193-225	.858	12	229	241	7.3	64	294	158	17	58	1054	31.9

#### **Player Averages**

Games Played	Minutes/ game	Points/ game	FG Pct	3FG Pct	FT Pct	Rebounds/ game	Assists/ game	Turnovers/ game	Assist/Turnover ratio	Steals/ game	Blocks/ game
33	34.3	31.9	46.0	38.1	85.8	7.3	8.9	4.8	1.9	1.8	0.5

Statistic	Value	
Points	49	vs Michigan 02/15/24
Rebounds	17	vs Loyola Chicago 12/21/23
Assists	18	at Penn St. 01/25/22
Steals	7	vs Drake 11/19/23
Blocks	3	vs Northwestern 03/04/22
FG Made	18	vs Evansville 01/02/22
FG Attempts	34	vs Michigan St. 01/02/24
3FG Made	9	at Maryland 02/23/21, vs Cleveland St. 12/16/23, vs Michigan 02/15/24
3FG Attempts	20	vs Michigan St. 01/02/24
FT Made	14	at Purdue 01/13/22, at Ohio St. 01/21/24
FT Attempts	17	vs Virginia Tech 11/09/23

			Field Go	als	3-Poir	nt	F-Thro	ws		Rebo	unds							Sco	ring
<b>SEASON TEAM</b>	GP-GS	MIN/AVG	FG-FGA	FG%	3FG-3FGA	3FG%	FT-FTA	FT%	OFF	DEF	TOT	AVG	PF-FO	Α	то	BLK	STL	PTS	AVG
2020-21 lowa	30-30	1020/34.0	266-564	.472	116-286	.406	151-176	.858	18	159	177	5.9	69-3	214	144	14	38	799	26.6
2021-22 lowa	32-32	1147/35.9	286-633	.452	91-274	.332	200-227	.881	14	242	256	8.0	79-0	257	152	20	47	863	27.0
2022-23 lowa	38-38	1307/34.4	338-715	.473	140-360	.389	239-285	.839	15	255	270	7.1	80-1	327	158	20	57	1055	27.8
2023-24 lowa	33-33	1132/34.3	344-748	.460	173-454	.381	193-225	.858	12	229	241	7.3	64-0	294	158	17	58	1054	31.9
TOTAL	133-133	4606/34.6	1234-2660	.464	520-1374	.378	783-913	.858	59	885	944	7.1	292-4	1092	612	71	200	3771	28.4



30 NCAA Tournaments | 16 Big Ten Titles | 9 Sweet Sixteens | 5 Elite Eights | 2 Final Fours

# Caitlin Clark Notes

- She is first on the all-time NCAA MBB and WBB scoring list.
- Surpassed the NCAA men's basketball scorer, Pete Maravich, in her 130th career game against Ohio State on March 3, 2024.
- Surpassed the AIAW all-time leading scorer, Lynette Woodard, in her 129th career game against Minnesota on Feb. 28, 2024.
- Surpassed the NCAA's all-time leading scorer, Kelsey Plum, in her 126th career game against Michigan on Feb. 15, 2024.
- She is the only player in NCAA women's basketball history to lead her conference in scoring and assists in four consecutive seasons.
- She is the sixth player to ever amass 1,000+ career assists.
- Clark is the first Division-I player to record 3,700+ points, 1,000+ assists, and 900+ rebounds in a career.
- · She is the third Big Ten and 15th NCAA women's basketball player to eclipse 3,000 points in a career.
- Clark is the all-time leader in 30+ point performances in men's and women's college basketball over the last 25 seasons. (56)
- She has 20 career games with 30+ points and 10+ assists, no one in college women's basketball in past 25 seasons has more than two such games. Five of those have come against ranked teams.
- Since 2020-21, Clark has registered four 40-points performances against AP Top 10 teams. All other men or women's basketball players have not done once.
- Since 2009, no player has recorded more games of 35+ points, 5+ assists, and 5+ rebounds. She has done it 19 times.
- · Has 64 career double-doubles, she is 3rd on the Big Ten's all-time list. She leads all Big Ten active players in career double-doubles.
- Iowa is 8-4 when Clark records 40 or more points in her career.
- In Clark's 103rd game, she became Iowa's all-time leading scorer.
- Iowa is 17-0 when Clark registers a triple-double.
- She has registered 40+ points, 5+ assists, and 5+ rebounds six times in her career and three times against AP Top 25 opponents. Since her career began, the rest of Division I has three such games, period.
- Tabbed as the GC Showcase Most Valuable Player of the Tournament.
- Is the first Big Ten women's basketball player to amass 500+ career 3-pointers.
- Registered her 17th career triple-double against Minnesota, her and Sabrina Ionescu are the only players in college women's basketball history to record a triple-double in four consecutive seasons. She has six triple-doubles this season.
- Is Iowa's all-time leader in assists, 3-point field goals, field goals and scoring.
- In Clark's 100th game against South Carolina, she netted the most points by a Division I men's or women's basketball player in that time span. Since the 1999-2000 season, only four players have scored 2,500 points. (Elena Delle Donne, Keydren Clark, Steph Curry)
- Clark is the first player in NCAA Tournament history to record a 40-point triple-double.
- She became the first player in Division I women's basketball history to record more than 1,000 points and 300 assists in the same season. Clark has 161 points and 52 assists in this NCAA Tournament. Since 2000, it's one of six instances of a player having 150 points and 50 assists in ANY 5-game span. All six of those belong to Clark.
- Named Big Ten Player of the Week; Nov. 13, Nov. 27, Dec. 11, Dec. 18, Jan. 2, Jan. 8, Jan. 15, Feb. 5, Feb. 19, Feb. 26, Mar. 3.
- Named WBCA National Player of the Week; Nov. 14, Nov. 28, Jan. 3, Jan. 9, Jan. 16, Jan. 31, Feb. 6, Feb. 20.
- Named AP National Player of the Week; Nov. 14, Jan. 9, Feb. 20.
- Is the first three-time AP NPOW this season.
- Clark holds the Big Ten record for most weekly awards at 29.





@IOWAWBB BIOS

# 30 NCAA Tournaments | 16 Big Ten Titles | 9 Sweet Sixteens | 5 Elite Eights | 2 Final Fours

# #23 Jada Gyamfi



# Forward | 6-1 | Sophomore Johnston, Iowa. | Johnston

#### **In High School**

- 2022 Class 5A Iowa State Champion during senior season and was runner-up during junior season at Johnston High School
- Played for All Iowa Attack (2017-2021) under Dickson Jensen, Randy Mauro and Allen Jones, winning three Nike National Championships, two Boo Williams Championships and recorded an undefeated season in 2020

#### In 2022-23

- Ranked No. 68 by World Exposure Report of top newcomers to watch
- Made first collegiate debut against Darmouth (Dec. 21)

## 2023-24 Game-by-Game

#23	GYA	MFI,	Jada

				Tot	al	3-Point	ers	Free th	rows	F	Rebo	unds	5							
Opponent	Date	GS	MIN	FG-FGA	PCT	3FG-3FGA	PCT	FT-FTA	PCT	OFF	DEF	тот	AVG	PF	Α	тов	SLK S	TLI	PTS	AVG
FDU	11/06/2023		07:44	1-2	.500	0-1	.000	0-0	.000	0	0	0	0.0	0	1	0	0	0	2	2.0
at UNI	11/12/2023		03:46	0-0	.000	0-0	.000	0-0	.000	0	1	1	0.5	0	0	0	0	1	0	1.0
Drake	11/19/2023		02:32	1-1	1.000	0-0	.000	0-0	.000	0	0	0	0.3	0	0	0	0	0	2	1.3
vs Purdue Fort Wayne	11/24/2023		06:12	2-3	.667	1-1	1.000	0-0	.000	1	1	2	0.8	0	1	1	1	0	5	2.3
vs FGCU	11/25/2023		07:03	0-3	.000	0-1	.000	0-0	.000	1	1	2	1.0	3	0	1	0	0	0	1.8
Bowling Green	12/02/2023		05:33	3-3	1.000	1-1	1.000	0-0	.000	0	0	0	0.8	0	1	0	0	0	7	2.7
at Wisconsin	12/10/2023		02:26	0-0	.000	0-0	.000	0-0	.000	0	0	0	0.7	0	0	2	0	0	0	2.3
vs Cleveland St.	12/16/2023		05:27	1-1	1.000	0-0	.000	0-0	.000	1	1	2	0.9	1	0	0	0	0	2	2.3
Loyola Chicago	12/21/2023		04:50	2-3	.667	0-0	.000	0-0	.000	0	1	1	0.9	1	0	1	0	0	4	2.4
Minnesota	12/30/2023		04:19	0-1	.000	0-1	.000	0-0	.000	0	0	0	0.8	0	0	1	0	0	0	2.2
at Rutgers	01/05/2024		04:46	0-3	.000	0-1	.000	0-0	.000	0	0	0	0.7	2	0	0	0	0	0	2.0
at Purdue	01/10/2024		02:25	0-2	.000	0-1	.000	0-0	.000	0	1	1	0.8	0	0	0	0	0	0	1.8
Wisconsin	01/16/2024		02:58	0-0	.000	0-0	.000	0-0	.000	0	0	0	0.7	0	0	0	0	1	0	1.7
at Northwestern	01/31/2024		04:25	1-2	.500	1-1	1.000	0-0	.000	0	0	0	0.6	0	0	0	0	0	3	1.8
Illinois	02/25/2024		01:02	0-0	.000	0-0	.000	0-0	.000	0	0	0	0.6	1	0	0	0	0	0	1.7
at Minnesota	02/28/2024		01:16	0-0	.000	0-0	.000	0-0	.000	0	1	1	0.6	0	0	0	0	0	0	1.6
vs Penn St.	03/08/2024		03:15	0-1	.000	0-1	.000	0-0	.000	0	0	0	0.6	0	0	0	0	0	0	1.5
vs Michigan	03/09/2024		05:55	0-0	.000	0-0	.000	0-0	.000	0	1	1	0.6	0	1	0	0	0	0	1.4
Totals		0	75:54	11-25	.440	3-9	.333	0-0	.000	3	8	11	0.6	8	4	6	1	2	25	1.4

#### **Player Averages**

Games Played	Minutes/ game	Points/ game	FG Pct	3FG Pct	FT Pct	Rebounds/ game	Assists/ game	Turnovers/ game	Assist/Turnover ratio	Steals/ game	Blocks/ game
18	4.2	1.4	44.0	33.3	0.0	0.6	0.2	0.3	0.7	0.1	0.1

Jiligie Gaille Highs		
Statistic	Value	
Points	7	vs Bowling Green 12/02/23
Rebounds	4	vs Dartmouth 12/21/22
Assists	1	8 times
Steals	1	vs Penn St. 01/14/23, at UNI 11/12/23, vs Wisconsin 01/16/24
Blocks	1	vs Purdue Fort Wayne 11/24/23
FG Made	3	vs Bowling Green 12/02/23
FG Attempts	3	5 times
3FG Made	1	4 times
3FG Attempts	2	vs Penn St. 01/14/23
FT Made	1	vs Rutgers 02/12/23
FT Attempts	2	vs Rutgers 02/12/23

				Field G	ioals	3-Poir	nt	F-Thr	ows	ı	Rebo	und	5						Sco	ring
SEASON	TEAM	GP-GS	MIN/AVG	FG-FGA	FG%	3FG-3FGA	3FG%	FT-FTA	FT%	OFF	DEF	TOT	AVG	PF-FO	Α	то	BLK	STL	PTS	AVG
2022-23	Iowa	8-0	27/3.3	2-7	.286	1-4	.250	1-2	.500	2	6	8	1.0	1-0	4	3	0	1	6	0.8
2023-24	Iowa	18-0	76/4.2	11-25	.440	3-9	.333	0-0	.000	3	8	11	0.6	8-0	4	6	1	2	25	1.4
TOTA	<b>AL</b>	26-0	103/3.9	13-32	.406	4-13	.308	1-2	.500	5	14	19	0.7	9-0	8	9	1	3	31	1.2





@IOWAWBB BIOS

# 30 NCAA Tournaments | 16 Big Ten Titles | 9 Sweet Sixteens | 5 Elite Eights | 2 Final Fours

# #24 Gabbie Marshall



# Guard | 5-10 | Fifth Cincinnati, Ohio | Mt Notre Dame In 2023-24

- Became the first Iowa women's basketball player to record 200 3-pointers and 200 steals in a career.
- Is the 44th Hawkeye women's basketball player to record 1,000 career points
- · Sixth on Iowa's all-time list for steals.
- Recorded a season-high 17 points and five 3-pointe made against UNI (11/13).
- Registered a season-high 3-point field goal percentage (80%) against FGCU (11/25) and Northwestern (1/31).
- Shot 50%+ in four straight games from deep (1/5 1/16).
- Is 16-of-32 in her last four games from 3-point range.

## 2023-24 Game-by-Game

#### #24 MARSHALL, Gabbie

				Tota	al	3-Point	ers	Free th	irows	1	Rebo	unds	5							
Opponent	Date	GS	MIN	FG-FGA	PCT	3FG-3FGA	PCT	FT-FTA	PCT	OFF	DEF	тот	AVG	PF	Α	то	BLK	STL	PTS	AVG
FDU	11/06/2023	*	21:29	0-3	.000	0-3	.000	0-0	.000	0	0	0	0.0	0	2	1	0	2	0	0.0
vs Virginia Tech	11/09/2023	*	37:45	0-6	.000	0-6	.000	0-0	.000	0	1	1	0.5	1	1	2	0	2	0	0.0
at UNI	11/12/2023	*	24:33	6-12	.500	5-10	.500	0-0	.000	1	1	2	1.0	3	1	1	0	1	17	5.7
Kansas St.	11/16/2023	*	24:04	1-4	.250	0-1	.000	0-0	.000	1	2	3	1.5	2	3	1	0	1	2	4.8
Drake	11/19/2023	*	22:56	0-3	.000	0-3	.000	0-0	.000	0	1	1	1.4	0	2	0	0	1	0	3.8
vs Purdue Fort Wayne	11/24/2023	*	26:39	2-5	.400	2-4	.500	0-0	.000	0	0	0	1.2	1	3	2	0	2	6	4.2
vs FGCU	11/25/2023	*	23:03	4-5	.800	4-5	.800	0-0	.000	0	1	1	1.1	0	1	1	0	1	12	5.3
vs Kansas St.	11/26/2023	*	31:37	1-7	.143	1-6	.167	0-0	.000	0	0	0	1.0	0	1	1	0	0	3	5.0
Bowling Green	12/02/2023	*	23:20	2-4	.500	2-3	.667	0-0	.000	0	2	2	1.1	2	1	0	0	0	6	5.1
at Iowa St.	12/06/2023	*	28:12	0-5	.000	0-5	.000	0-0	.000	0	2	2	1.2	1	2	0	0	0	0	4.6
at Wisconsin	12/10/2023	*	24:53	1-4	.250	1-3	.333	0-0	.000	0	2	2	1.3	1	0	1	0	4	3	4.5
vs Cleveland St.	12/16/2023	*	21:31	2-8	.250	0-6	.000	1-2	.500	0	0	0	1.2	0	1	0	0	2	5	4.5
Minnesota	12/30/2023	*	29:54	0-2	.000	0-2	.000	0-0	.000	0	1	1	1.2	1	4	1	0	1	0	4.2
Michigan St.	01/02/2024	*	35:31	1-6	.167	1-6	.167	0-0	.000	0	2	2	1.2	1	1	0	0	1	3	4.1
at Rutgers	01/05/2024	*	25:41	4-7	.571	4-7	.571	0-0	.000	0	0	0	1.1	0	0	1	0	1	12	4.6
at Purdue	01/10/2024	*	25:14	4-9	.444	4-8	.500	0-0	.000	0	0	0	1.1	3	1	1	0	0	12	5.1
Indiana	01/13/2024	*	30:27	4-7	.571	4-7	.571	0-0	.000	0	0	0	1.0	0	1	0	0	2	12	5.5
Wisconsin	01/16/2024	*	24:32	1-3	.333	1-2	.500	0-0	.000	0	0	0	0.9	1	3	0	0	2	3	5.3
at Ohio St.	01/21/2024	*	40:36	1-3	.333	0-2	.000	1-1	1.000	0	2	2	1.0	3	2	0	0	0	3	5.2
Nebraska	01/27/2024	*	28:33	2-6	.333	0-4	.000	0-0	.000	0	0	0	1.0	1	1	0	0	2	4	5.2
at Northwestern	01/31/2024	*	22:41	4-5	.800	4-5	.800	0-0	.000	0	0	0	0.9	1	2	0	0	0	12	5.5
at Maryland	02/03/2024	*	31:11	1-5	.200	1-5	.200	0-0	.000	1	2	3	1.0	2	3	0	0	0	3	5.4
Penn St.	02/08/2024	*	35:00	2-5	.400	1-4	.250	0-0	.000	0	0	0	1.0	2	1	0	1	0	5	5.3
at Nebraska	02/11/2024	*	33:30	1-6	.167	0-5	.000	0-0	.000	0	1	1	1.0	1	1	0	0	1	2	5.2
Michigan	02/15/2024	*	26:20	2-5	.400	2-5	.400	0-0	.000	0	1	1	1.0	1	1	1	0	0	6	5.2
at Indiana	02/22/2024	*	33:44	1-2	.500	1-2	.500	0-0	.000	0	1	1	1.0	3	1	1	0	0	3	5.2
Illinois	02/25/2024	*	23:38	1-4	.250	0-3	.000	0-0	.000	0	0	0	0.9	2	3	1	0	0	2	5.0
at Minnesota	02/28/2024	*	25:31	6-10	.600	4-7	.571	0-0	.000	0	1	1	0.9	0	2	0	0	2	16	5.4
Ohio St.	03/03/2024	*	35:16	4-8	.500	4-7	.571	0-1	.000	1	0	1	0.9	0	2	0	0	2	12	5.7
vs Penn St.	03/08/2024	*	28:50	5-8	.625	4-7	.571	1-2	.500	1	1	2	1.0	1	2	0	0	3	15	6.0
vs Michigan	03/09/2024	*	28:56	2-4	.500	2-4	.500	0-0	.000	0	1	1	1.0	1	3	1	0	1	6	6.0
vs Nebraska	03/10/2024	*	40:24	2-8	.250	2-7	.286	0-0	.000	0	1	1	1.0	3	3	1	1	0	6	6.0
Totals		32	915:33	67-179	.374	54-154	.351	3-6	.500	5	26	31	1.0	38	55	18	2	34	191	6.0

#### Player Averages

P	layed	game	game	FG Pct	Pct	FT Pct	game	game	game	ratio	game	game
	32	28.6	6.0	37.4	35.1	50.0	1.0	1.7	0.6	3.1	1.1	0.1

Single dame nights		
Statistic	Value	
Points	27	vs Rutgers 03/11/21
Rebounds	7	vs Rutgers 03/11/21
Assists	6	vs Illinois 12/31/19, vs Rutgers 12/31/20
Steals	6	vs Western III. 12/22/20
Blocks	1	12 times
FG Made	10	vs Rutgers 03/11/21
FG Attempts	15	vs Rutgers 03/11/21
3FG Made	7	vs Rutgers 03/11/21, vs Maryland 03/04/23
3FG Attempts	13	vs Maryland 03/04/23
FT Made	5	at Purdue 01/13/22
FT Attempts	6	at Purdue 01/13/22

				Field G	oals	3-Poi	nt	F-Thro	ows		Rebo	unds							Scor	ing
SEASON	TEAM	GP-GS	MIN/AVG	FG-FGA	FG%	3FG-3FGA	3FG%	FT-FTA	FT%	OFF	DEF	TOT	AVG	PF-FO	Α	то	BLK	STL	PTS	AVG
2019-20	Iowa	30-1	492/16.4	49-125	.392	34-91	.374	17-24	.708	5	19	24	0.8	28-0	37	19	1	22	149	5.0
2020-21	Iowa	30-30	901/30.0	96-212	.453	57-121	.471	24-28	.857	14	48	62	2.1	47-1	58	34	3	57	273	9.1
2021-22	Iowa	30-30	951/31.7	67-163	.411	44-112	.393	25-33	.758	10	43	53	1.8	42-0	63	32	4	50	203	6.8
2022-23	Iowa	38-38	1116/29.4	83-211	.393	58-153	.379	12-19	.632	8	54	62	1.6	45-0	59	30	2	62	236	6.2
2023-24	Iowa	32-32	916/28.6	67-179	.374	54-154	.351	3-6	.500	5	26	31	1.0	38-0	55	18	2	34	191	6.0
TOT	AL	160-131	4376/27.3	362-890	.407	247-631	.391	81-110	.736	42	190	232	1.5	200-1	272	133	12	225	1052	6.6





@IOWAWBB BIOS

## 30 NCAA Tournaments | 16 Big Ten Titles | 9 Sweet Sixteens | 5 Elite Eights | 2 Final Fours

# #34 AJ Ediger



# Forward | 6-2 | Junior Hudsonville, Mich. | Hamilton

#### In 2021-22

- · Played in 14 games
- Made collegiate debut against New Hampshire (Nov. 9), knocking down two free throws
- Made first NCAA Tournament appearance against Illinois State (March 18)
- Scored a season-high six points at Penn State (Jan. 25) and recorded three rebounds against three opponents

#### In 2022-23

 Scored a season-high 10 points against Dartmouth and recorded four rebounds (Dec. 21)

#### In 2023-24

 Notched a career-best seven points against a Big Ten team against Wisconsin (1/16).

### 2023-24 Game-by-Game

#### #34 EDIGER, AJ

				Tot	al	3-Pointe	ers	Free t	hrows	-	Rebo	unds	5							
Opponent	Date	GS	MIN	FG-FGA	PCT	3FG-3FGA	PCT	FT-FTA	PCT	OFF	DEF	тот	AVG	PF	Α	то	BLK :	STL	PTS	AVG
vs Purdue Fort Wayne	11/24/2023		04:43	0-0	.000	0-0	.000	0-0	.000	0	0	0	0.0	2	0	2	1	1	0	0.0
vs FGCU	11/25/2023		08:55	0-1	.000	0-0	.000	0-0	.000	1	3	4	2.0	3	0	1	0	0	0	0.0
vs Kansas St.	11/26/2023		01:36	0-0	.000	0-0	.000	0-0	.000	0	0	0	1.3	0	0	1	0	0	0	0.0
Bowling Green	12/02/2023		02:13	2-3	.667	0-0	.000	0-0	.000	1	0	1	1.3	0	0	0	0	0	4	1.0
at Wisconsin	12/10/2023		02:20	0-1	.000	0-0	.000	0-0	.000	0	0	0	1.0	0	0	0	0	0	0	0.8
vs Cleveland St.	12/16/2023		02:34	0-0	.000	0-0	.000	0-0	.000	0	0	0	0.8	0	0	0	0	0	0	0.7
Loyola Chicago	12/21/2023		02:46	1-2	.500	0-0	.000	0-0	.000	2	1	3	1.1	0	0	1	0	0	2	0.9
Minnesota	12/30/2023		04:19	0-0	.000	0-0	.000	0-0	.000	0	1	1	1.1	0	0	0	0	1	0	0.8
at Rutgers	01/05/2024		02:39	0-0	.000	0-0	.000	0-0	.000	1	1	2	1.2	0	0	0	0	0	0	0.7
Indiana	01/13/2024		01:19	0-0	.000	0-0	.000	0-0	.000	0	1	1	1.2	0	0	0	0	0	0	0.6
Wisconsin	01/16/2024		11:57	2-4	.500	0-0	.000	3-5	.600	4	0	4	1.5	1	1	0	0	0	7	1.2
at Ohio St.	01/21/2024		02:26	0-0	.000	0-0	.000	0-0	.000	0	3	3	1.6	0	0	1	0	0	0	1.1
Nebraska	01/27/2024		01:49	0-0	.000	0-0	.000	2-2	1.000	0	1	1	1.5	0	0	1	0	0	2	1.2
at Northwestern	01/31/2024		06:05	3-3	1.000	0-0	.000	2-3	.667	0	2	2	1.6	0	1	0	0	2	8	1.6
Penn St.	02/08/2024		03:39	1-2	.500	0-0	.000	0-0	.000	1	0	1	1.5	0	0	0	0	0	2	1.7
Michigan	02/15/2024		00:54	0-0	.000	0-0	.000	0-0	.000	0	0	0	1.4	1	0	0	0	0	0	1.6
Illinois	02/25/2024		01:02	0-0	.000	0-0	.000	0-0	.000	0	0	0	1.4	0	0	0	0	0	0	1.5
at Minnesota	02/28/2024		06:38	2-2	1.000	0-0	.000	0-0	.000	0	1	1	1.3	0	0	0	0	0	4	1.6
vs Penn St.	03/08/2024		04:05	0-0	.000	0-0	.000	1-2	.500	0	0	0	1.3	1	1	0	0	1	1	1.6
vs Michigan	03/09/2024		13:07	3-5	.600	0-1	.000	0-0	.000	1	0	1	1.3	3	1	0	1	0	6	1.8
Totals		0	85:06	14-23	.609	0-1	.000	8-12	.667	11	14	25	1.3	11	4	7	2	5	36	1.8

#### **Player Averages**

Games Played	Minutes/ game	Points/ game	FG Pct	3FG Pct	FT Pct	Rebounds/ game	Assists/ game	Turnovers/ game	Assist/Turnover ratio	Steals/ game	Blocks/ game
20	4.3	1.8	60.9	0.0	66.7	1.3	0.2	0.4	0.6	0.3	0.1

Siligle Gaille Highs		
Statistic	Value	
Points	10	vs Dartmouth 12/21/22
Rebounds	4	4 times
Assists	2	at Nebraska 01/09/22
Steals	2	at Northwestern 01/31/24
Blocks	1	vs Purdue Fort Wayne 11/24/23, vs Michigan 03/09/24
FG Made	5	vs Dartmouth 12/21/22
FG Attempts	7	vs Dartmouth 12/21/22
3FG Attempts	1	vs Samford 11/11/21, vs Illinois 01/23/22, vs Michigan 03/09/24
FT Made	3	vs Wisconsin 01/16/24
FT Attempts	5	vs Wisconsin 01/16/24

				Field G	ioals	3-Poir	nt	F-Thr	ows	F	Rebo	und	5						Sco	ring
<b>SEASON</b>	TEAM	GP-GS	MIN/AVG	FG-FGA	FG%	3FG-3FGA	3FG%	FT-FTA	FT%	OFF	DEF	тот	AVG	PF-FO	Α	то	BLK	STL	PTS	AVG
2021-22	lowa	14-0	51/3.7	9-20	.450	0-2	.000	2-2	1.000	4	11	15	1.1	4-0	3	4	0	0	20	1.4
2022-23	lowa	17-0	54/3.2	12-20	.600	0-0	.000	5-7	.714	9	9	18	1.1	5-0	4	0	0	1	29	1.7
2023-24	lowa	20-0	85/4.3	14-23	.609	0-1	.000	8-12	.667	11	14	25	1.3	11-0	4	7	2	5	36	1.8
TOT	AL	51-0	191/3.7	35-63	.556	0-3	.000	15-21	.714	24	34	58	1.1	20-0	11	11	2	6	85	1.7





@IOWAWBB BIOS

# 30 NCAA Tournaments | 16 Big Ten Titles | 9 Sweet Sixteens | 5 Elite Eights | 2 Final Fours

# #40 Sharon Goodman



Center | 6-3 | RS-Junior Lime Springs, Iowa | Crestwood

#### In 2022-23

- Made debut against Southern U after being out 2021-22 season due to injury.
- Was awarded the 2023 Elite 90, which honors the player with the highest GPA at the Final Four (4.0).
- Set a new season-high with four points at Wisconsin (Dec. 4)

#### In 2023-24

- · Made first career start against FDU (11/06).
- Netted a career-high 19 points against FDU (11/06).
- Shot 60%+ from the floor in 15 games this year.
- Recorded her first career double-double against Bowling Green (12/02).

### 2023-24 Game-by-Game

#### #40 GOODMAN, Sharon

				Tot	al	3-Point	ers	Free th	irows	1	Rebo	unds	;							
Opponent	Date	GS	MIN	FG-FGA	PCT	3FG-3FGA	PCT	FT-FTA	PCT	OFF	DEF	TOT	AVG	PF	Α	то	BLK	STL	PTS	AVG
FDU	11/06/2023	*	16:03	7-8	.875	0-0	.000	5-5	1.000	1	3	4	4.0	1	0	0	1	0	19	19.0
vs Virginia Tech	11/09/2023		22:34	2-4	.500	0-0	.000	0-0	.000	2	1	3	3.5	3	0	2	0	0	4	11.5
at UNI	11/12/2023		13:50	3-4	.750	0-0	.000	0-0	.000	1	3	4	3.7	3	1	2	1	0	6	9.7
Kansas St.	11/16/2023		18:22	2-3	.667	0-0	.000	2-4	.500	4	4	8	4.8	0	0	1	0	1	6	8.8
Drake	11/19/2023		15:18	7-11	.636	0-0	.000	1-1	1.000	2	1	3	4.4	5	0	2	1	1	15	10.0
vs Purdue Fort Wayne	11/24/2023		10:50	6-7	.857	0-0	.000	4-7	.571	2	1	3	4.2	1	1	0	0	1	16	11.0
vs FGCU	11/25/2023	*	17:44	3-3	1.000	0-0	.000	2-2	1.000	1	4	5	4.3	2	1	1	1	0	8	10.6
vs Kansas St.	11/26/2023	*	17:50	4-6	.667	0-0	.000	0-0	.000	1	5	6	4.5	5	0	1	1	0	8	10.3
Bowling Green	12/02/2023	*	25:56	5-8	.625	0-0	.000	2-2	1.000	2	9	11	5.2	1	2	4	1	0	12	10.4
at Iowa St.	12/06/2023	*	19:37	1-3	.333	0-0	.000	0-0	.000	1	5	6	5.3	2	0	1	4	1	2	9.6
at Wisconsin	12/10/2023	*	07:08	2-3	.667	0-0	.000	0-0	.000	2	1	3	5.1	2	0	2	1	1	4	9.1
vs Cleveland St.	12/16/2023	*	16:41	3-4	.750	0-0	.000	2-2	1.000	3	7	10	5.5	3	0	2	1	1	8	9.0
Loyola Chicago	12/21/2023		07:29	1-2	.500	0-0	.000	0-0	.000	0	2	2	5.2	0	0	0	0	0	2	8.5
Minnesota	12/30/2023		08:08	1-1	1.000	0-0	.000	0-2	.000	0	4	4	5.1	1	0	0	0	0	2	8.0
Michigan St.	01/02/2024		05:24	0-1	.000	0-0	.000	0-0	.000	0	0	0	4.8	0	0	0	1	0	0	7.5
at Rutgers	01/05/2024		10:44	4-7	.571	0-0	.000	0-0	.000	1	3	4	4.8	1	0	1	2	0	8	7.5
at Purdue	01/10/2024		14:03	2-2	1.000	0-0	.000	2-2	1.000	0	3	3	4.6	2	1	2	1	0	6	7.4
Indiana	01/13/2024		10:47	2-3	.667	0-0	.000	0-0	.000	2	2	4	4.6	3	0	1	0	0	4	7.2
Wisconsin	01/16/2024	*	10:06	1-1	1.000	0-0	.000	0-0	.000	0	2	2	4.5	2	0	1	1	1	2	6.9
at Ohio St.	01/21/2024		01:31	0-0	.000	0-0	.000	0-0	.000	0	0	0	4.3	2	1	1	0	0	0	6.6
Nebraska	01/27/2024		06:42	1-1	1.000	0-0	.000	0-0	.000	0	1	1	4.1	0	1	0	0	1	2	6.4
at Northwestern	01/31/2024		03:07	0-1	.000	0-0	.000	0-0	.000	0	0	0	3.9	0	1	0	0	0	0	6.1
Penn St.	02/08/2024		00:09	0-0	.000	0-0	.000	0-0	.000	0	0	0	3.7	0	0	0	0	0	0	5.8
at Indiana	02/22/2024		01:15	0-0	.000	0-0	.000	0-0	.000	0	0	0	3.6	0	0	0	0	0	0	5.6
Illinois	02/25/2024		04:07	0-0	.000	0-0	.000	0-0	.000	1	0	1	3.5	1	0	2	1	0	0	5.4
at Minnesota	02/28/2024		01:16	0-0	.000	0-0	.000	0-0	.000	0	0	0	3.3	0	0	0	0	0	0	5.2
Ohio St.	03/03/2024		00:28	0-0	.000	0-0	.000	0-0	.000	0	0	0	3.2	0	0	0	0	0	0	5.0
vs Penn St.	03/08/2024		02:22	0-0	.000	0-0	.000	0-0	.000	0	1	1	3.1	1	0	0	0	0	0	4.8
vs Michigan	03/09/2024		04:34	0-2	.000	0-0	.000	0-0	.000	1	2	3	3.1	0	0	0	0	0	0	4.6
Totals		8	294:05	57-85	.671	0-0	.000	20-27	.741	27	64	91	3.1	41	9	26	18	8	134	4.6

#### Player Averages

Games Played	Minutes/ game	Points/ game	FG Pct	3FG Pct	FT Pct	Rebounds/ game	Assists/ game	Turnovers/ game	Assist/Turnover ratio	Steals/ game	Blocks/ game
29	10.1	4.6	67.1	0.0	74.1	3.1	0.3	0.9	0.3	0.3	0.6

Jingie Game riigiis		
Statistic	Value	
Points	19	vs FDU 11/06/23
Rebounds	11	vs Bowling Green 12/02/23
Assists	2	vs Bowling Green 12/02/23
Steals	1	15 times
Blocks	4	at Iowa St. 12/06/23
FG Made	7	vs FDU 11/06/23, vs Drake 11/19/23
FG Attempts	11	vs Drake 11/19/23
FT Made	5	vs Purdue 01/18/21, vs FDU 11/06/23
FT Attempts	7	vs Purdue Fort Wayne 11/24/23

				Field G				F-Thr	Rebounds									Scoring		
SEASON	TEAM	GP-GS	MIN/AVG	FG-FGA	FG%	3FG-3FGA	3FG%	FT-FTA	FT%	OFF	DEF	TOT	AVG	PF-FO	Α	то	BLK	STL	PTS	AVG
2020-21	Iowa	30-0	260/8.7	44-80	.550	0-0	.000	24-29	.828	21	42	63	2.1	47-0	3	15	16	5	112	3.7
2022-23	Iowa	13-0	43/3.3	10-21	.476	0-0	.000	2-2	1.000	1	7	8	0.6	3-0	2	4	2	2	22	1.7
2023-24	Iowa	29-8	294/10.1	57-85	.671	0-0	.000	20-27	.741	27	64	91	3.1	41-2	9	26	18	8	134	4.6
TOT	AL	72-8	596/8.3	111-186	.597	0-0	.000	46-58	.793	49	113	162	2.3	91-2	14	45	36	15	268	3.7





@IOWAWBB BIOS

# 30 NCAA Tournaments | 16 Big Ten Titles | 9 Sweet Sixteens | 5 Elite Eights | 2 Final Fours

# #44 Addi O'Grady



# Center | 6-4 | Junior Aurora, Colo. | Grandview

- In 2021-22
   Earned Big Ten Freshman of the Week honors on Jan. 3
   her first Big Ten Weekly honor
- Recorded first career double-double against Evansville (Jan. 2) with 14 points and 12 rebounds
- Scored season-high points (16) against Wisconsin (Feb. 3), shooting 7-for-9 from the field
- Recorded career-high four blocks vs. Nebraska (March 5)
- Made first NCAATournament appearance against Illinois State (March 18) with seven points, two rebounds and a steal
- · Named to Iowa's Dean's List

#### In 2022-23

 Had a season high six points and grabbed five rebounds against SE Louisiana (March 17)

### 2023-24 Game-by-Game

#### #44 O'GRADY, Addison

				Tot	al	3-Point	ers	Free th	irows	F	Rebo	unds	5							
Opponent	Date	GS	MIN	FG-FGA	PCT	3FG-3FGA	PCT	FT-FTA	PCT	OFF	DEF	тот	AVG	PF	Α	то	BLK S	TL P1	rs A	٧G
FDU	11/06/2023		20:25	4-9	.444	0-0	.000	1-3	.333	2	2	4	4.0	2	3	0	0	1	9	9.0
at UNI	11/12/2023		17:20	2-2	1.000	0-0	.000	3-4	.750	1	1	2	3.0	2	1	2	1	0	7	8.0
Kansas St.	11/16/2023		12:08	1-3	.333	0-0	.000	0-0	.000	1	3	4	3.3	2	0	0	1	1	2	6.0
Drake	11/19/2023		10:17	1-4	.250	0-0	.000	2-2	1.000	0	3	3	3.3	1	3	1	0	0	4	5.5
vs Purdue Fort Wayne	11/24/2023		08:19	2-2	1.000	0-0	.000	0-0	.000	0	2	2	3.0	1	0	1	2	0	4	5.2
vs FGCU	11/25/2023		13:21	2-3	.667	0-0	.000	0-0	.000	1	3	4	3.2	4	1	1	0	0	4	5.0
vs Kansas St.	11/26/2023		14:16	2-5	.400	0-0	.000	2-2	1.000	0	2	2	3.0	3	0	0	0	0	6	5.1
Bowling Green	12/02/2023		11:51	4-5	.800	0-0	.000	2-4	.500	2	1	3	3.0	1	1	0	0	0	10	5.8
at Iowa St.	12/06/2023		03:01	0-0	.000	0-0	.000	0-0	.000	0	1	1	2.8	0	0	0	0	0	0	5.1
at Wisconsin	12/10/2023		04:17	1-2	.500	0-0	.000	0-0	.000	0	0	0	2.5	1	1	1	0	0	2	4.8
vs Cleveland St.	12/16/2023		03:46	1-1	1.000	0-0	.000	0-0	.000	0	0	0	2.3	0	0	0	0	0	2	4.5
Loyola Chicago	12/21/2023		04:01	1-2	.500	0-0	.000	0-0	.000	0	1	1	2.2	0	0	1	0	0	2	4.3
Minnesota	12/30/2023		04:38	2-4	.500	0-0	.000	0-0	.000	1	1	2	2.2	2	0	0	0	0	4	4.3
Michigan St.	01/02/2024		03:21	0-0	.000	0-0	.000	0-0	.000	0	1	1	2.1	1	0	0	0	0	0	4.0
at Rutgers	01/05/2024		04:18	2-2	1.000	0-0	.000	1-3	.333	0	1	1	2.0	1	0	1	0	0		4.1
at Purdue	01/10/2024		02:25	2-2	1.000	0-0	.000	1-2	.500	0	0	0	1.9	0	0	0	0	0	5	4.1
Indiana	01/13/2024		04:37	0-2	.000	0-0	.000	0-0	.000	0	0	0	1.8	1	0	1	1	0	0	3.9
Wisconsin	01/16/2024		14:13	3-7	.429	0-0	.000	0-0	.000	2	1	3	1.8	3	1	1	2	0	6	4.0
at Ohio St.	01/21/2024		18:03	3-5	.600	0-0	.000	1-1	1.000	0	4	4	1.9	1	1	0	2	0	7	4.2
Nebraska	01/27/2024		07:50	1-3	.333	0-0	.000	1-2	.500	0	0	0	1.9	2	0	0	1	0	3	4.1
at Northwestern	01/31/2024		07:17	2-3	.667	0-0	.000	0-1	.000	0	2	2	1.9	5	0	1	0	0		4.1
at Maryland	02/03/2024		14:21	3-6	.500	0-0	.000	0-0	.000	2	5	7	2.1	1	0	0	0	0	6	4.2
Penn St.	02/08/2024		04:27	2-4	.500	0-0	.000	0-1	.000	0	0	0	2.0	0	0	0	0	0	4	4.2
at Nebraska	02/11/2024		05:48	2-4	.500	0-0	.000	0-0	.000	1	1	2	2.0	0	0	1	1	0	4	4.2
Michigan	02/15/2024		11:58	2-3	.667	0-0	.000	1-3	.333	1	1	2	2.0	3	1	1	1	1	5	4.2
at Indiana	02/22/2024		09:26	3-5	.600	0-0	.000	0-0	.000	0	1	1	2.0	3	1	1	0	0	6	4.3
Illinois	02/25/2024		04:44	1-3	.333	0-0	.000	0-0	.000	0	1	1	1.9	0	0	0	0	0	2	4.2
at Minnesota	02/28/2024		10:11	1-4	.250	0-0	.000	0-0	.000	2	2	4	2.0	2	0	1	0	0	2	4.1
Ohio St.	03/03/2024		07:03	1-1	1.000	0-0	.000	0-0	.000	0	0	0	1.9	0	0	0	0	0	2	4.0
vs Penn St.	03/08/2024		08:42	0-0	.000	0-0	.000	1-2	.500	1	0	1	1.9	1	0	0	0	0	1	3.9
vs Michigan	03/09/2024		09:39	4-4	1.000	0-0	.000	0-0	.000	0	0	0	1.8	1	0	0	2	0	8	4.1
vs Nebraska	03/10/2024		04:56	1-1	1.000	0-0	.000	0-0	.000	0	1	1	1.8	1	0	1	1	0	2	4.0
Totals		0	280:58	56-101	.554	0-0	.000	16-30	.533	17	41	58	1.8	45	14	16	15	3 12	28	4.0

#### **Player Averages**

32 8.8 4.0 55.4 0.0 53.3 1.8 0.4 0.5	Played	game game FG Po	Pct FT Pct	game	game	game	ratio	game	game
	32	8.8 4.0 55.	0.0 53.3	1.8	0.4	0.5	0.9	0.1	0.5

Jiligie Gaille Highs		
Statistic	Value	
Points	16	at Wisconsin 02/03/22
Rebounds	12	vs Evansville 01/02/22
Assists	3	vs FDU 11/06/23, vs Drake 11/19/23
Steals	2	vs Maryland 02/14/22, vs Michigan St. 12/05/21
Blocks	4	vs Nebraska 03/05/22
FG Made	7	at Wisconsin 02/03/22, vs Evansville 01/02/22
FG Attempts	10	vs Evansville 01/02/22
3FG Made	1	vs Southern U. 11/07/22
3FG Attempts	3	vs Southern U. 11/17/21
FT Made	3	at UNI 11/12/23
FT Attempts	4	vs LSU 04/02/23, at UNI 11/12/23, vs Bowling Green 12/02/23

				Field G	oals	3-Poi	nt	F-Throws Rebounds								Scoring				
SEASO	N TEAM	GP-GS	MIN/AVG	FG-FGA	FG%	3FG-3FGA	3FG%	FT-FTA	FT%	OFF	DEF	TOT	AVG	PF-FO	Α	то	BLK	STL	PTS	AVG
2021-2	2 lowa	32-0	319/10.0	58-109	.532	0-4	.000	15-19	.789	32	48	80	2.5	35-0	11	23	26	8	131	4.1
2022-23	3 Iowa	32-0	179/5.6	28-45	.622	1-1	1.000	8-16	.500	14	31	45	1.4	17-0	5	8	10	2	65	2.0
2023-2	1 Iowa	32-0	281/8.8	56-101	.554	0-0	.000	16-30	.533	17	41	58	1.8	45-1	14	16	15	3	128	4.0
TO.	ΓAL	96-0	779/8.1	142-255	.557	1-5	.200	39-65	.600	63	120	183	1.9	97-1	30	47	51	13	324	3.4





@IOWAWBB BIOS

## 30 NCAA Tournaments | 16 Big Ten Titles | 9 Sweet Sixteens | 5 Elite Eights | 2 Final Fours

## #45 Hannah Stuelke



## Forward | 6-2 | Sophomore Cedar Rapids, Iowa. | Washington In 2022-23

- Led all freshmen in minutes this year
- 2022-23 Big Ten Sixth Player of the Year
- Scored a career-high 17 points and grabbed 9 rebounds against Northwestern (Jan. 11).
- Registered her first career double-double with 11 points and a career-high 10 rebounds.
- · Had scored in double digits 11 times this year.
- Grabbed a career-high 13 rebounds against No. 2 Ohio State (Jan. 23)

#### In 2023-24

- Was named to the WBCA Ann Meyers-Drysdale Starting Five of the Week on Feb. 13, 2024.
- The 47-point performance was the third-most points scored by an Iowa women's basketball player in school history.
   It is the second-most points ever scored in Carver-Hawkeve Arena history.
- Was also named the to the Big Ten Honor Roll on Feb. 12,
- Broke school record for free throw attempts and CHA record for FG made against Penn State (2/8).
- Netted 10+ points in 21 games this season and 20+ points seventh times in her career.
- Made first career start against FDU. She finished with 22 points and nine rebounds.

## 2023-24 Game-by-Game

#### #45 STUELKE, Hannah

				Total FG-FGA PCT 3		3-Point	ers	Free th	irows		Rebo	unds								
Opponent	Date	GS	MIN	FG-FGA	PCT	3FG-3FGA	PCT	FT-FTA	PCT	OFF	DEF	TOT	AVG	PF	Α	то	BLK	STL	PTS	AVG
FDU	11/06/2023	*	18:34	9-10	.900	1-2	.500	3-3	1.000	4	5	9	9.0	0	2	2	0	2	22	22.0
vs Virginia Tech	11/09/2023	*	17:20	6-8	.750	0-0	.000	0-0	.000	1	3	4	6.5	5	0	2	0	1	12	17.0
at UNI	11/12/2023	*	11:55	6-9	.667	1-1	1.000	3-5	.600	3	4	7	6.7	3	1	2	1	0	16	16.7
Kansas St.	11/16/2023	*	33:28	4-6	.667	0-0	.000	1-1	1.000	3	8	11	7.8	1	1	4	0	0	9	14.8
Drake	11/19/2023	*	13:02	2-3	.667	0-0	.000	0-0	.000	1	0	1	6.4	2	1	1	0	1	4	12.6
vs Purdue Fort Wayne	11/24/2023	*	16:08	6-10	.600	0-0	.000	1-1	1.000	3	5	8	6.7	1	0	1	0	1	13	12.7
at Iowa St.	12/06/2023		13:25	1-4	.250	1-2	.500	2-2	1.000	4	2	6	6.6	3	0	1	0	0	5	11.6
at Wisconsin	12/10/2023		26:15	8-16	.500	0-0	.000	5-8	.625	1	2	3	6.1	0	3	0	0	2	21	12.8
vs Cleveland St.	12/16/2023		16:59	6-9	.667	0-0	.000	5-6	.833	6	7	13	6.9	1	1	0	0	2	17	13.2
Loyola Chicago	12/21/2023	*	25:44	9-15	.600	0-0	.000	2-6	.333	4	4	8	7.0	3	0	2	0	1	20	13.9
Minnesota	12/30/2023	*	22:55	9-10	.900	0-0	.000	1-3	.333	2	6	8	7.1	2	1	1	0	0	19	14.4
Michigan St.	01/02/2024	*	31:15	7-11	.636	0-0	.000	1-4	.250	5	3	8	7.2	1	1	0	0	3	15	14.4
at Rutgers	01/05/2024	*	22:19	5-8	.625	0-0	.000	0-1	.000	2	5	7	7.2	2	4	0	1	0	10	14.1
at Purdue	01/10/2024	*	23:32	5-9	.556	0-0	.000	0-1	.000	2	4	6	7.1	3	2	2	2	0	10	13.8
Indiana	01/13/2024	*	23:17	2-4	.500	0-1	.000	1-1	1.000	1	4	5	6.9	2	4	2	0	0	5	13.2
at Ohio St.	01/21/2024	*	21:30	4-12	.333	0-0	.000	2-5	.400	4	3	7	6.9	5	2	0	0	1	10	13.0
Nebraska	01/27/2024	*	23:39	2-4	.500	1-1	1.000	2-2	1.000	0	4	4	6.8	4	0	2	0	3	7	12.6
at Northwestern	01/31/2024	*	23:31	6-9	.667	0-0	.000	5-8	.625	2	7	9	6.9	1	2	0	0	0	17	12.9
at Maryland	02/03/2024	*	25:39	4-8	.500	0-0	.000	1-2	.500	6	2	8	6.9	3	2	1	0	1	9	12.7
Penn St.	02/08/2024	*	31:45	17-20	.850	0-0	.000	13-21	.619	5	4	9	7.1	3	1	1	1	1	47	14.4
at Nebraska	02/11/2024	*	34:12	7-11	.636	0-1	.000	1-4	.250	1	5	6	7.0	4	1	4	2	2	15	14.4
Michigan	02/15/2024	*	27:08	4-6	.667	0-0	.000	5-8	.625	3	2	5	6.9	5	2	1	0	1	13	14.4
at Indiana	02/22/2024	*	29:19	4-9	.444	0-0	.000	2-4	.500	1	5	6	6.9	2	1	2	1	2	10	14.2
Illinois	02/25/2024	*	30:07	9-12	.750	0-0	.000	2-3	.667	5	4	9	7.0	3	1	4	1	0	20	14.4
at Minnesota	02/28/2024	*	21:55	3-4	.750	0-0	.000	0-0	.000	1	2	3	6.8	3	1	3	0	0	6	14.1
Ohio St.	03/03/2024	*	32:29	9-12	.750	0-0	.000	5-8	.625	6	3	9	6.9	3	2	5	1	0	23	14.4
vs Penn St.	03/08/2024	*	27:13	1-5	.200	0-0	.000	6-6	1.000	2	3	5	6.8	2	0	2	0	0	8	14.2
vs Michigan	03/09/2024	*	17:14	7-7	1.000	0-0	.000	2-2	1.000	0	3	3	6.7	3	0	1	0	0	16	14.3
vs Nebraska	03/10/2024	*	40:04	11-18	.611	0-0	.000	3-5	.600	2	7	9	6.8	4	2	2	2	1	25	14.6
Totals		26	701:53	173-269	.643	4-8	.500	74-120	.617	80	116	196	6.8	74	38	48	12	25	424	14.6

#### **Player Averages**

Games Played	Minutes/ game	Points/ game	FG Pct	3FG Pct	FT Pct	Rebounds/ game	Assists/ game	Turnovers/ game	Assist/Turnover ratio	Steals/ game	Blocks/ game
29	24.2	14.6	64.3	50.0	61.7	6.8	1.3	1.7	0.8	0.9	0.4

Statistic	Value	
Points	47	vs Penn St. 02/08/24
Rebounds	13	at Ohio St. 01/23/23, vs Cleveland St. 12/16/23
Assists	4	at Rutgers 01/05/24, vs Indiana 01/13/24
Steals	3	vs Michigan St. 01/02/24, vs Nebraska 01/27/24
Blocks	2	4 times
FG Made	17	vs Penn St. 02/08/24
FG Attempts	20	vs Penn St. 02/08/24
3FG Made	1	5 times
3FG Attempts	2	vs Southern U. 11/07/22, vs FDU 11/06/23, at Iowa St. 12/06/23
FT Made	13	vs Penn St. 02/08/24
FT Attempts	21	vs Penn St. 02/08/24

	Field Goals				oals						Rebo	unds				Scoring				
SEASON	TEAM	GP-GS	MIN/AVG	FG-FGA	FG%	3FG-3FGA	3FG%	FT-FTA	FT%	OFF	DEF	TOT	AVG	PF-FO	Α	то	BLK	STL	PTS	AVG
2022-23	lowa	37-0	481/13.0	100-164	.610	1-6	.167	40-87	.460	49	95	144	3.9	60-0	21	41	5	18	241	6.5
2023-24	Iowa	29-26	702/24.2	173-269	.643	4-8	.500	74-120	.617	80	116	196	6.8	74-3	38	48	12	25	424	14.6
тот	AL	66-26	1183/17.9	273-433	.630	5-14	.357	114-207	.551	129	211	340	5.2	134-3	59	89	17	43	665	10.1

