

@IOWAWBB GAME NOTES

30 NCAA Tournaments | 16 Big Ten Titles | 10 Sweet 16s | 6 Elite Eights | 2 Final Fours

2023-24 SCHEDULE

| 10/15 | DePaul (exh.)^ | W, 94-72 |
|-------|---------------------------|----------------|
| 10/22 | Clarke University (exh.) | W, 122-49 |
| 11/6 | Fairleigh Dickinson | W, 102-46 |
| 11/9 | vs. #8/5 Virginia Tech \$ | W, 80-76 |
| 11/12 | at Northern Iowa | W, 94-53 |
| 11/16 | #RV/RV Kansas State | L, 65-58 |
| 11/19 | #RV/NR Drake | W, 113-90 |
| 11/24 | vs. Purdue-Fort Wayne % | W, 98-59 |
| 11/25 | vs. FGCU % | W, 100-62 |
| 11/26 | vs. #16/22 Kansas State % | 6 W, 77-70 |
| 12/2 | Bowling Green | W, 99-65 |
| 12/6 | at Iowa State + | W, 67-58 |
| 12/10 | at Wisconsin | W, 87-65 |
| 12/16 | vs. #NR/RV Cleveland Sta | te # W, 104-75 |
| 12/21 | Loyola-Chicago | W, 98-69 |
| 12/30 | #RV/NR Minnesota | W, 94-71 |
| 1/2 | #RV/NR Michigan State | W, 76-73 |
| 1/5 | at Rutgers | W, 103-69 |
| 1/10 | | W, 96-71 |
| 1/13 | #14/13 Indiana | W, 84-57 |
| 1/16 | Wisconsin | W, 96-50 |
| 1/21 | at #18/15 Ohio State | L, 100-92 (OT) |
| 1/27 | Nebraska | W, 92-73 |
| 1/31 | at Northwestern | W, 110-74 |
| 2/3 | at Maryland | W, 93-85 |
| 2/8 | Penn State | W, 111-93 |
| 2/11 | at Nebraska | L, 82-79 |
| 2/15 | Michigan | W, 106-89 |
| 2/22 | at #14/16 Indiana | L, 86-69 |
| 2/25 | Illinois | W, 101-85 |
| 2/28 | at Minnesota | W, 108-60 |
| 3/3 | #2/2 Ohio State | W, 93-83 |
| 3/8 | vs. Penn State! | W, 95-62 |
| 3/9 | vs. Michigan! | W, 95-68 |
| 3/10 | vs. Nebraska! | W, 94-89 (OT) |
| 3/23 | Holy Cross & | W, 91-65 |
| 3/25 | West Virginia & | W, 64-54 |
| 3/30 | Colorado & | W, 89-68 |
| 4/1 | LSU & | 6:15 p.m. |
| | | |

- ^ Crossover at Kinnick
- \$ Ally Tipoff
- % Clean Simple Eats Gulf Coast Showcase
- + Iowa Corn Cy-Hawk Series Game
- # Iowa MBB/WBB Doubleheader at Wells Fargo
- ! Big Ten Tournament at Target Center
- & NCAA Tournament

All times are in Central Time (CT) and are subject to change.

PRONUNCIATION GUIDE

Lisa **Bluder**Sydney **Affolter**AJ **Ediger**Kylie **Feuerbach**Jada **Gyamfi**Hannah **Stuelke**BLUE-dir
AH-fall-ter
AH-fall-ter
Ed-i-ger
F-yeer-bawk
Jim-fee

1-Seed Iowa vs. 3-Seed LSU



Record: 32-4, 15-3 AP Poll: 2 Coaches Poll: 2 Head Coach: Lisa Bluder

Record at Iowa: 526-253 (24th Yr.)

April 1, 2024 | 6:15 p.m. (CT) MVP Arena -- Albany, New York

TV: ESPN

Talent: Ryan Ruocco, Rebecca Lobo, Holly Rowe Live Stats/Audio: hawkeyesports.com

Radio: Hawkeye Radio Network, Sirius XM CH 210/203

Talent: Rob Brooks, Tiff Reedy Social Media: @IowaWBB

LSU

Record: 31-5, 13-3 AP Poll: 8 Coaches Poll: 6 Head Coach: Kim Mulkey Record at School: 90-13 (3rd Yr.)

PROGRAM QUICK HITS

- » Iowa broke the WBB all-time attendance record for a single game with 55,646 on hand for the Crossover at Kinnick exhibition against DePaul.
- » National Player of the Year candidate, Caitlin Clark, is the first Division-I player to record 3,800+ points, 1,000+ assists, and 950+ rebounds in a career.
- » Clark all-time point total coming into today's game: 3,830.
- » Clark is the only player in major college women's basketball to lead her conference in scoring and assists in four consecutive seasons.
- » Iowa has beaten all four of the teams it has lost to this season. (Indiana, K-State, Nebraska, and Ohio State.
- » Iowa broke its program record for most wins in school history against Colorado. (32)
- » The 32 wins ties Maryland (2016-17) for the fourth most in Big Ten history.
- » The Hawkeyes have won 15+ games inside Carver-Hawkeye Arena in four out of the last six seasons, which is the best six-year stretch in program history.
- » lowa has now won four of the last six Big Ten Tournament titles (2019, 2022, 2023 and 2024).
- » Clark is the first Division I women's basketball player to eclipse 1,000-points in back-to-back seasons.
- » lowa is 18-2 in a tournament setting over the past two seasons.
- » Iowa WBB has helped sellout or break an attendance record in 35 of 37 games this regular season. The other two games in which lowa did not set a record was the first round and championship of the Gulf Coast Showcase in Estero, Fla.
- » Over the last two seasons, lowa has won 63 games which is the best two-year stretch in program history.
- » Bluder owns a 526-253 (.674) record and a 262-144 (.645) conference mark at lowa. In her 39 seasons as a head coach, Bluder is 882-395 (.690).

PROBABLE STARTERS

| IOWA | IOWA HAWKEYES | | | | | | | | |
|------|---------------|---------------------------|---------|----------|------------------------------------|----------------------------|--|--|--|
| Pos. | No. | Name | Ht. | Yr. | Hometown | Career Stat Summary | | | |
| G | 22 | Caitlin Clark | 6-0 | Sr. | West Des Moines, Iowa | 28.4 ppg, 8.1 apg, 7.1 rpg | | | |
| G | 24 | Gabbie Marshall | 5-9 | Sr.+ | Cincinnati, Ohio | 6.6 ppg, 39% 3FG, 133 GS | | | |
| G | 3 | Sydney Affolter | 5-11 | Jr. | Chicago, III. | 4.5 ppg, 4.0 rpg, 48% FG | | | |
| G | 20 | Kate Martin | 6-0 | Sr. ++ | Edwardsville, Ill. | 7.8 ppg, 4.6 rpg, 3.0 apg | | | |
| F | 45 | Hannah Stuelke | 6-2 | So. | Cedar Rapids, Iowa | 10.0 ppg, 63% FG, 5.2 rpg | | | |
| Head | Coach: | Lisa Bluder (Northern Iow | a, 1983 |); 24th. | Season at Iowa (526-253); 39th Sea | ason Overall (882-395) | | | |



INSIDE THE NUMBERS...

| | IOWA | OPP |
|--------------------|-------|-------|
| Scoring Average | 91.9 | 71.1 |
| Scoring Defense | 71.1 | 91.9 |
| Scoring Margin | +20.8 | -20.8 |
| FG% | .500 | .396 |
| FG% Defense | .396 | .500 |
| FT% | .781 | .734 |
| 3-PT FG% | .377 | .304 |
| 3-PT FG% Defense | .304 | .374 |
| Rebound Margin | +7.6 | -7.6 |
| Assists Per Game | 21.4 | 14.4 |
| Turnovers Per Game | 13.9 | 14.5 |
| Turnover Margin | +0.6 | -0.6 |
| Steals Per Game | 7.5 | 7.3 |
| Blocks Per Game | 3.4 | 2.9 |

IOWA STRATEGIC COMMUNICATIONS

WBB Contact: Bailey Turner

Cell: 515-230-7451

Email: bailey-turner@uiowa.edu

Secondary WBB Contact: Sydney Weber

Cell: 563-513-6115

Scored 30 or More Points

Email: sydney-j-weber@uiowa.edu

HOW MANY TIMES A Hawk<u>eye Player..</u>

| Caitlin Clark |
|--|
| |
| Scored 20 or More Points 36 Scored 20 or More Points 36 Hannah Stuelke 7 Kate Martin 3 3 3 |
| Grabbed 12 or More Rebounds Kate Martin |
| |
| Grabbed 8 or More Rebounds Caitlin Clark 15 Hannah Stuelke 15 Kate Martin 13 Sydney Affolter 9 Sharon Goodman 3 |
| Dished Out 7 or More Assists Caitlin Clark 25 Molly Davis 1 Sydney Affolter 1 |
| Recorded 4 or More Steals Caitlin Clark |
| Blocked 2 or More Shots |
| Posted a Double-Double 23 Caitlin Clark 23 Kate Martin 5 Hannah Stuelke 3 Sydney Affolter 2 Sharon Goodman 1 |
| Registered a Triple-Double Caitlin Clark6 |
| |

| MARGIN OF VICTORY/DEFEAT | | | | | | | | | | | | | |
|--------------------------|--|---|---|---|---|---|---|---|---|---|-------|-------|-----|
| Points | | 1 | 2 | 3 | 4 | 5 | 6 | 7 | 8 | 9 | 10-14 | 15-19 | 20+ |
| Wins | | - | - | 1 | 1 | 1 | - | 1 | 1 | 1 | 2 | 4 | 20 |
| Losses | | - | - | 1 | - | - | - | 1 | 1 | - | - | 1 | - |

THIS WEEK

1-Seed Iowa will face 3-Seed LSU in the Elite Eight of the NCAA Tournament on Monday. Tip-off is set for 6:15 p.m. (CT) inside MVP Arena in Albany, New York.

WATCH/FOLLOW ALONG

» Monday's contest will air nationally on ESPN, the Hawkeye Radio Network, and Sirius XM Channel 210/203.

AUDIO COVERAGE

- » Rob Brooks and Tiff Reedy will call the action on the Hawkeye Radio Network.
- » Brooks is in his eighth year as the play-by-play announcer for the Iowa women's basketball team. He has been Iowa football's sideline reporter since 2004. Brooks has called seven different Iowa sports on radio or television.
- Reedy was four-year letterwinner from 2002-06 at Iowa and is a native of Dysart, Iowa.

THE SERIES

- The all-time series is tied, 2-2.
- In the last meeting, LSU beat Iowa in the 2023 National Championship, 102-85 in Dallas, Texas.

SCOUTING LSU

- » Features two players who coniststently get double-doubles in Angel Reese and Aneesah Morrow. They are the only teammates in the country to both have 20+ double-doubles.
- » Morrow and Reese both have over 2,000 career points and 1,000 career rebounds. They are only two of five active players across NCAA DI.
- » LSU's path: 14-Seed Rice, 11-Seed Middle Tennesee, and 2-Seed UCLA.

IOWA'S 1-SEED HISTORY

- » The Hawkeyes have been a No. 1 Seed in the NCAA Tournament three times in school history. (1988, 1992, and 2024)
- » Iowa is 5-2 all-time in the NCAA Tournament as 1-Seed.
- » UI has never played in the Elite Eight as a No. 1 Seed.

2023 NCAA TOURNAMENT IN REVIEW

- » Clark became the first player in DI women's basketball history to notch a 1,000+ points and 300+ assists single season in 2023. Clark is closing in on that this season.
- » Clark produced the first 40-point triple-double in men's or women's NCAA Tournament history against UL. (41p, 12a, 10r)
- » Against Louisville and South Carolina, Clark was the first player to net back-to-back 40-point performances in the NCAA Tourney.
- In month of March in 2023, Marshall was 23-of-47 from deep.

| 2023-24 ROSTER | | | | | | | | | |
|----------------|---|---------|----------|--------|-----------------------|------------------|--|--|--|
| No. | Name | Pos. | Ht. | Yr. | Hometown | HS/Prev. School | | | |
| 1 | Molly Davis | G | 5-7 | Fifth | Midland, Mich. | Central Michigan | | | |
| 2 | Taylor McCabe | G | 5-9 | So. | Fremont, Neb. | Fremont | | | |
| 3 | Sydney Affolter | G | 5-11 | Jr. | Chicago, Ill. | Marist | | | |
| 4 | Kylie Feuerbach | G | 6-0 | RS-Jr. | Sycamore, Ill. | Iowa State | | | |
| 13 | Kennise Johnson | G | 5-4 | Fr. | Joliet, Ill. | Example Academy | | | |
| 20 | Kate Martin | G | 6-0 | Grad. | Edwardsville, III. | Edwardsville | | | |
| 22 | Caitlin Clark | G | 6-0 | Sr. | West Des Moines, Iowa | Dowling | | | |
| 23 | Jada Gyamfi | F | 6-1 | So. | Johnston, Iowa | Johnston | | | |
| 24 | Gabbie Marshall | G | 5-9 | Fifth | Cincinnati, Ohio | Mt. Notre Dame | | | |
| 34 | AJ Ediger | F | 6-2 | Jr. | Hudsonville, Mich. | Hamilton | | | |
| 35 | Ava Jones | F | 6-2 | Fr. | Nickerson, Kan. | Nickerson | | | |
| 40 | Sharon Goodman | C | 6-3 | RS-Jr. | Lime Springs, Iowa | Crestwood | | | |
| 44 | Addison O'Grady | F/C | 6-4 | Jr. | Aurora, Colo. | Grandview | | | |
| 45 | Hannah Stuelke | F | 6-2 | So. | Cedar Rapids, Iowa | Washington | | | |
| Assoc | Coach: Lisa Bluder (24) iate Head Coach: Jan Jo ant Coach: Raina Harm | enśen (| 24th yea | r Dral | ke, 1991) | - | | | |

Head Coach: Lisa Bluder (24th year -- Northern Iowa, 1983)
Associate Head Coach: Jan Jensen (24th year -- Drake, 1991)
Assistant Coach: Raina Harmon (7th year -- Central Michigan, 2004)
Assistant Coach: Abby (Emmert) Stamp (15th year -- Iowa, 2008)
Director of Player Development: Tania Davis (1st year -- Iowa, 2019)
Special Assistant to the Head Coach: Jenni Fitzgerald (24th year -- Drake, 1990)



BACK-TO-BACK-TO-BACK BIG TEN TOURNAMENT CHAMPIONS

- » lowa is the fourth team in conference history to win three straight Big Ten Tournament titles. (Maryland, Ohio State and Purdue)
- » Iowa has tallied seven Big Ten Tournament championships in program history.
- » Iowa has now won four of the last six Big Ten Tournament titles (2019, 2022, 2023 and 2024).
- » Clark set a Big Ten Tournament career record with 112 assists in her 13 tournament games. The previous record was held by Samantha Prahalis of Ohio State (67 assists in 11 games from 2009-12).

WHAT 2 WATCH 4

- » Clark is seven 3-pointers from breaking Taylor Robertson's (Oklahoma) 3-point career field goal record. (537)
- » Iowa is 8-4 when Clark records 40 or more points.
- » Marshall is 23-of-47 from deep in the last six games.
- » Clark has 65 career games with 25+ points, 5+ assists, and 5+ rebounds. (NCAA Best)
- » Over the last 25 seasons, no has recorded more 30+ point games in men's or women's college basketball than Clark. (57)
- » Martin has recorded 15+ points in 16 games this year which is a careerbest.
- » Clark has seven games of 10+ assists in the NCAA Tournament, which ties Baylor's Niya Johnson since 2009.
- » Since 2019, the Hawkeyes are 14-4 in the NCAA Tournament.
- » Martin has registered a career-best five double-doubles this season.
- » Iowa is 5-0 when Martin records a double-double in 2023-24.
- » Clark has 20 games in her career with 35+ points, 5+ assists, 5+ rebounds which is the most in women's college basketball since 2009-10.
- » Clark has registered 25+ points, 5+ assists, and 5+ rebounds in 23 out of the last 29 games.
- » Among active players whom didn't transfer, Marshall (127) and Martin (124) are third and fourth nationally for most active wins in a career.

GROUP EFFORT

- » Since Davis' injury, Affolter is 25-of-43 from the floor, 7-of-12 from three oint range, and 21-of-22 from the charity stripe.
- » Iowa broke the Big Ten's single season record for 3-pointers made which was set by Iowa (350) a season ago. They Hawkeyes have made 397 treys this season.
- » Iowa has made 63 three-point baskets in postseason play.
- » Stuelke is 27-of-37 from the free throw line the last six games.
- » Since February, Iowa is shooting 174-430 (40%) from three.
- » Iowa has assisted on 66% of its field goals this year.

LISA BLUDER'S LEGACY

- » Bluder owns 18 AP Top 10 wins which is the most in program history.
- » Has the 10th most wins in Division-I women's basketball history and is third among active DI head coaches. (882)
- » Bluder is 21-17 all-time in NCAA Tournaments at Iowa.
- » Owns the most Big Ten conference wins in conference history.
- » Won seven Big Ten titles. (5 BTT's and 2 Regular Season)
- » 1-of-27 Division I women's basketball coaches to win 20+ games in the NCAA Tournament at one institution.
- » Coached two consenus National POYs.
- » Has coached the Hawkeyes to two Elite Eights since 2019.
- » She has led UI to the Sweet 16 (2021), Elite Eight (2019), National Championship (2023) in three out of the last four championship seasons. (Covid)
- » Owns eight straight 20-win seasons. It is the longest streak in her career, C. Vivian Stringer had 10 consecutive 20+ win seasons from 1984-94.

BETTER GUARD US OFF THE BUS

- » lowa has the longest active streak in the nation scoring at least 80 points per game in four consecutive seasons. Oklahoma is second with three.
- » Since the start of the 2020-21 season, lowa leads the nation with 106 games of 80+ points.
- » lowa also leads the country with 61 games of 90+ points offensively.
- » Iowa leads the Big Ten with 25 games of 90+ points this season.
- » The country's best offense has recorded 90+ points in 14 out of the last 18 games.

FINAL STATISTICAL RANKINGS (TEAM)

| | STAT | NCAA | B1G |
|-------------------|------|------|-----|
| W-L% | .879 | 8 | 1 |
| ASSISTS | 21.9 | 1 | 1 |
| ASSIST-TO RATIO | 1.59 | 4 | 2 |
| BLOCKED SHOTS | 3.3 | 130 | 8 |
| FG% | 50.3 | 2 | 2 |
| FG% DEFENSE | 40.1 | 170 | 1 |
| REBOUNDING | 41.6 | 18 | 1 |
| REBOUNDING MARGIN | 7.5 | 25 | 2 |
| SCORING | 92.8 | 1 | 1 |
| SCORING DEF. | 71.9 | 318 | 11 |
| SCORING MARGIN | 20.9 | 7 | 1 |
| TURNOVER MARGIN | 1.0 | 146 | 8 |
| STEALS | 7.5 | 180 | 7 |
| 3FG MADE | 11.3 | 1 | 1 |
| 3FG% | 38.2 | 6 | 2 |
| 3FG% DEFENSE | 31.1 | 193 | 4 |
| | | | |

FINAL STATISTICAL RANKINGS (INDIVIDUAL)

| ASSISTS | PLAYER Clark | STAT 8.9 | NCAA 1 | B1G 1 |
|----------------|------------------------|-----------------|-----------|-----------------|
| ASTTO-TURN. | Davis | 2.51 | 17 | 3 |
| BLOCKS | NA | NA | NR | NR |
| DOUBLE-DOUBLES | Clark | 21 | 5 | 1 |
| FG PERCENTAGE | Stuelke | .643 | 4 | 2 |
| FT PERCENTAGE | Clark | .858 | 38 | 6 |
| SCORING | Clark | 31.9 | 1 | 1 |
| REBOUNDING | Clark | 7.3 | 174 | 7 |
| STEALS | Clark | 1.76 | 187 | 6 |
| 3FGS MADE | Clark | 5.24 | 1 | 1 |

NCAA ALL-TIME RECORDS

| ROUND | RECORD | LAST APPEARANCE |
|----------------|--------|--------------------------------|
| First Round | 15-7 | Holy Cross (March 23, 2024) |
| Second Round | 10-13 | West Virginia (March 25, 2024) |
| Sweet 16 | 6-4 | Colorado (Mar. 30, 2024) |
| Elite Eight | 2-3 | Louisville (Mar. 26, 2023) |
| Semifinals | 1-1 | South Carolina (Mar. 31, 2023) |
| National Title | 0-1 | LSU (April 2,2023) |
| | | |

30 NCAA Tournament Appearances - 16 B1G Titles - 10 Sweet 16s 6 Elite Eights - 2 Final Fours - 1 Nat'l Champ App.

HAWKEYE NCAA TOURNAMENT RECORDS

INDIVIDUAL

| Points FGs Made FG Attempts 3FGs Made 3FG Attempts FTs Made FT Attempts Rebounds Assists Blocks | 41, Caitlin Clark vs. Louisville/SC, 2023 15, Caitlin Clark vs. South Carolina, 2023 31, Caitlin Clark vs. South Carolina, 2023 8, Caitlin Clark vs. Louisville, 2023 17, Caitlin Clark, vs. South Carolina, 2023 11, Caitlin Clark, vs. WVU, 2024 14, Kachine Alexander vs. GT, 2009 10, Caitlin Clark vs. Louisville, 2023 15, Caitlin Clark vs. Colorado, 2024 5, Bethany Doolittle vs. Baylor, 2015 5, Tangela Smith vs. Butler, 1996 |
|--|---|
| Steals | 7, Laurie Aaron vs. Old Dominion, 1993 |

| TEAM | |
|--|---|
| Points FGs Made FG Attempts FG Percent 3FGs Made 3FG Attempts FTs Made FT Attempts FT Percent Rebounds Assists Blocks Steals | 98 vs. Illinois State, 2022 35, vs. Kentucky, 2021 75 vs. Alabama, 1994 61.8% vs. Tennessee Tech (34-of-55), 1989 16 vs. Louisville, 2023 35 vs. Louisville, 2023 28 vs. Tennessee, 1993 34 vs. Tennessee, 1993 95.2% vs. Illinois State (20-of 21), 2022 48 vs. Southern California, 1988 25 vs. Illinois State, 2022 8 vs. Virginia Tech, 2004 18 vs. S.F. Austin, 1988 |



FINAL BIG TEN STANDINGS

| <u>Team</u> | Big Ten | Pct. | Overall | Pct. |
|----------------|---------|------|---------|------|
| Ohio State | 16-2 | .889 | 25-4 | .862 |
| Iowa | 15-3 | .833 | 26-4 | .867 |
| Indiana | 15-3 | .833 | 24-4 | .857 |
| Michigan State | 2 12-6 | .667 | 22-7 | .759 |
| Nebraska | 11-7 | .611 | 19-10 | .655 |
| Penn State | 9-9 | .500 | 18-11 | .621 |
| Michigan | 9-9 | .500 | 18-12 | .600 |
| Maryland | 9-9 | .500 | 17-12 | .586 |
| Illinois | 8-10 | .444 | 14-14 | .500 |
| Wisconsin | 6-12 | .333 | 13-15 | .464 |
| Minnesota | 5-13 | .278 | 15-14 | .517 |
| Purdue | 5-13 | .278 | 12-17 | .414 |
| Northwestern | 4-14 | .222 | 9-20 | .310 |
| Rutgers | 2-16 | .111 | 8-23 | .258 |

NATIONAL RANKINGS

| NATIONAL | KANNINUS |
|-------------------|-------------------|
| Associated Press | WBCA Coaches |
| - March 11, 2024 | - March 12, 2024 |
| 1. South Carolina | 1. South Carolina |
| 2. Iowa | 2. Iowa |
| 3. USC | 3. USC |
| 4. Stanford | 4. Texas |
| 5. Texas | 5. Stanford |
| 6. UCLA | 6. LSU |
| 7. Ohio State | 7. UConn |
| 8. LSU | 8. UCLA |
| 9. Notre Dame | 9. Ohio State |
| 10. UConn | 10. Notre Dame |
| 11. NC State | 11. NC State |
| 12. Oregon State | 12. Gonzaga |
| 13. Virginia Tech | 13. Virginia Tech |
| 14. Gonzaga | 14. Oregon State |
| 15. Indiana | 15. Indiana |
| 16. Kansas State | 16. Kansas State |
| 17. Oklahoma | 17. Colorado |
| 18. Colorado | 18. Baylor |
| 19. Baylor | 19. UNLV |
| 20. Utah | 20. Oklahoma |
| 21. UNLV | 21. Creighton |
| 22. Syracuse | 22. Utah |
| 23. Creighton | 23. Syracuse |
| 24. Louisville | 24. Princeton |
| 25. Fairlfield | 25. Louisville |
| | |
| | I |

RECORDS ARE MEANT TO BE BROKEN

- » Clark is the all-time leading scorer in NCAA men's and women's basketball.
- Stuelke put together one of the most prolific performances in Iowa WBB history against PSU on Feb. 8, 2024. She set the Carver-Hawkeye Arena record for points (47), field goals (17), field goal attempts (20), and free throw attempts (21).
- » The following week, Clark broke the NCAA's all-time leading scorer record, the single game program record, and CHA record with 49 against Michigan.
- » Clark is now lowa's all-time leader in; assists, scoring, field goals, free throws, and three pointers.
- » lowa's 64 points in the first half against Drake, broke its program record for the most points in a first half. (vs. Ohio, 1991)
- » Iowa broke its program, Big Ten, and Williams Arena record for most 3-pointers made in one game against Minnesota on Feb. 28, 2024. (22)
- Clark notched her 29th Big Ten POW honor on March 4, 2024. She broke former Hawkeye, Megan Gustafson's Big Ten record. (23)
- » Clark broke Kelsey Plum's single season scoring record against West Virginia.
- » Iowa broke the Big Ten Tournament single game record with 15 against PSU.
- » Iowa broke the BTT single game record with 30 assists against Michigan.
- Clark is now the BTT all-time leading scorer.

AP NUGGETS

- » Iowa has 332 appearances in the AP Poll and the Hawkeyes rank 23rd for all-time appearances.
- Now Iowa is 35-70 all-time against AP Top 10 teams.
- » Iowa is 101-156 all-time against AP Top 25 teams.
- » Clark is 11-8 against AP Top 10 teams in her career.
- » The Hawkeyes had the longest active streak spent in the AP Top 5 before falling out to No. 6 on Feb. 26, 2024.
- » Bluder, Jensen, Fitzgerald have had teams featured in 151 AP Poll appearances. 149 at lowa and two at Drake.

THE SHOW GOES ON

- » Iowa sold out every game this season.
- The Hawkeyes helped set the Big Ten Tournament attendance record with is first ever sellout of the Target Center in the tournament's history.
- » 22 of Iowa women's basketball's 24 all-time sellout crowds inside Carver-Hawkeye Arena have happened in the last three seasons, with the other two coming in 1985 and 1988.
- » Against VT, it was the largest attended game in the state of North Carolina history for a women's basketball game ever. Northern Iowa sold out for the first time in its programs history.
- » Against FGCU in the Gulfcoast Showase, the Hawkeyes helped break the all-time attendance record of 4,728 fans on site at Hertz Arena.
- Iowa has/will face sold out crowds at Northern Iowa, Iowa State, Wisconsin, Cleveland State, Rutgers, Purdue, Ohio State, Northwestern, Nebraska, Indiana, Minnesota, and Maryland.
- » lowa has been ranked in the national attendance top 10 each of the past four seasons with fans (2023, 2022, 2021, 2019). The No. 2 ranking last season is the highest in the Lisa Bluder era. (11,143)
- Fifth highest first round attendance in NCAA Women's Basketball Championship history. Iowa owns three of the top five first round attendance numbers in NCAA Women's Basketball Championship history. (16,151 The Pit, New Mexico, 2003, 16,029 The Pit, New Mexico, 2004, 14,382 Carver, Iowa, 2022 and 2023, 14,324 Carver, Iowa, 2024)
- » At 14,914 fans per game this season, lowa has unofficially broke the Big Ten Conference single-season attendance average record (it will become official when the final NCAA statistics and attendance reports are issued after the season).

DID YOU KNOW?

- » Stuelke became the fifth Hawkeye since 2009 to have 650+ points and 350+ rebounds by the end of their sophomore seasons. (Ally Disterhoff, Caitlin Clark, Megan Gustafson, and Jamie Printy)
- Clark is the only player in the country averaging more than 26 ppg, 7.0 rpg, and 7.0 apg. Since 2009, Clark has averaged more than 25 ppg, 5 apg, and 5 rpg in all four seasons as Hawkeye, no other player has accomplished this feat. Middle Tennessee's Anastasia Hayes, is the only other player to do it in three consecutive seasons.
- » Pearl Moore played in the small college division of the AIAW and scored 4,061 points in her career. Moore played at Francis Marion College (1975-79).
- » If Iowa was to hold its 90.0+ ppg this year, they would set a program record.





2023-24 PHOTO ROSTER



#1 **Molly Davis** Fifth Year Guard



#2 **Taylor McCabe** Sophomore Guard



#3 **Sydney Affolter** Junior Guard



#4 **Kylie Feuerbach RS-Junior** Guard



#13 **Kennise Johnson** Freshman Guard



#20 **Kate Martin Grad Student** Guard



#22 **Caitlin Clark** Senior Guard



#23 Jada Gyamfi Sophomore Forward



#24 **Gabbie Marshall** Fifth Year Guard



#34 **AJ Ediger** Junior Foward



#35 **Ava Jones** Freshman Foward



#40 **Sharon Goodman RS-Junior** Center



#44 Addi O'Grady Junior Foward/Center



#45 **Hannah Stuelke** Sophomore Forward



Lisa Bluder **Head Coach**



Jan Jensen Associate Head Coach



Raina Harmon Assistant Coach



Abby Stamp Assistant Coach



Jenni Fitzgerald Special Assistant to the Head Coach



Tania Davis Director of



Hannah Bluder Director of Player Development Basketball Operations



—— @IOWAWBB STATS

Combined Statistics

| Game Records | | | | | | | | | | | | |
|----------------|---------|------|------|---------|--|--|--|--|--|--|--|--|
| Record | Overall | Home | Away | Neutral | | | | | | | | |
| ALL GAMES | 32-4 | 15-1 | 8-3 | 9-0 | | | | | | | | |
| CONFERENCE | 15-3 | 9-0 | 6-3 | 0-0 | | | | | | | | |
| NON-CONFERENCE | 17-1 | 6-1 | 2-0 | 9-0 | | | | | | | | |

| Score by Periods | | | | | | |
|------------------|-----|-----|-----|-----|----|------|
| Team | 1st | 2nd | 3rd | 4th | ОТ | тот |
| Iowa | 871 | 775 | 865 | 771 | 26 | 3308 |
| Opponents | 632 | 605 | 618 | 676 | 29 | 2560 |

Team Box Score

| NI. | Diamen | | | | Total | | 3-Poir | ıt | F-Thro | w | | Rebo | unds | | | | | | | | | |
|-----|------------------|-------|---------|------|-----------|------|----------|------|---------|------|-----|------|------|------|-----|----|-----|-----|-----|-----|------|------|
| NO. | Player | GP-GS | MIN | AVG | FG-FGA | FG% | 3FG-3FGA | 3FG% | FT-FTA | FT% | OFF | DEF | TOT | AVG | PF | DQ | Α | то | BLK | STL | PTS | AVG |
| 22 | CLARK, Caitlin | 36-36 | 1239:16 | 34.4 | 373-811 | .460 | 184-488 | .377 | 212-246 | .862 | 13 | 250 | 263 | 7.3 | 71 | 0 | 322 | 172 | 19 | 64 | 1142 | 31.7 |
| 45 | STUELKE, Hannah | 32-29 | 772:17 | 24.1 | 179-286 | .626 | 4-8 | .500 | 85-136 | .625 | 91 | 128 | 219 | 6.8 | 82 | 3 | 39 | 55 | 16 | 26 | 447 | 14.0 |
| 20 | MARTIN, Kate | 36-36 | 1006:55 | 28.0 | 167-325 | .514 | 48-125 | .384 | 80-93 | .860 | 49 | 197 | 246 | 6.8 | 57 | 0 | 87 | 67 | 20 | 30 | 462 | 12.8 |
| 3 | AFFOLTER, Sydney | 36-9 | 857:53 | 23.8 | 95-169 | .562 | 20-51 | .392 | 80-95 | .842 | 78 | 158 | 236 | 6.6 | 61 | 1 | 83 | 32 | 16 | 39 | 290 | 8.1 |
| 24 | MARSHALL, Gabbie | 35-35 | 1016:05 | 29.0 | 75-198 | .379 | 61-169 | .361 | 5-10 | .500 | 5 | 30 | 35 | 1.0 | 42 | 0 | 58 | 22 | 3 | 38 | 216 | 6.2 |
| 1 | DAVIS, Molly | 30-27 | 728:34 | 24.3 | 69-128 | .539 | 22-54 | .407 | 24-28 | .857 | 17 | 62 | 79 | 2.6 | 39 | 1 | 93 | 37 | 2 | 21 | 184 | 6.1 |
| 40 | GOODMAN, Sharon | 31-8 | 299:51 | 9.7 | 59-88 | .670 | 0-0 | .000 | 21-28 | .750 | 28 | 64 | 92 | 3.0 | 41 | 2 | 9 | 26 | 18 | 9 | 139 | 4.5 |
| 44 | O'GRADY, Addison | 35-0 | 304:54 | 8.7 | 64-114 | .561 | 0-0 | .000 | 16-32 | .500 | 20 | 45 | 65 | 1.9 | 49 | 1 | 14 | 19 | 17 | 3 | 144 | 4.1 |
| 2 | MCCABE, Taylor | 30-0 | 268:56 | 9.0 | 35-80 | .438 | 35-76 | .461 | 5-6 | .833 | 1 | 22 | 23 | 0.8 | 14 | 0 | 21 | 10 | 3 | 5 | 110 | 3.7 |
| 4 | FEUERBACH, Kylie | 36-0 | 526:01 | 14.6 | 29-93 | .312 | 20-69 | .290 | 20-26 | .769 | 12 | 37 | 49 | 1.4 | 41 | 0 | 33 | 29 | 6 | 27 | 98 | 2.7 |
| 34 | EDIGER, AJ | 22-0 | 104:59 | 4.8 | 17-27 | .630 | 0-1 | .000 | 8-12 | .667 | 15 | 14 | 29 | 1.3 | 13 | 0 | 4 | 9 | 2 | 6 | 42 | 1.9 |
| 23 | GYAMFI, Jada | 20-0 | 81:40 | 4.1 | 12-26 | .462 | 3-9 | .333 | 0-0 | .000 | 3 | 8 | 11 | 0.6 | 9 | 0 | 4 | 8 | 1 | 2 | 27 | 1.4 |
| 13 | JOHNSON, Kennise | 14-0 | 42:40 | 3.0 | 2-6 | .333 | 0-3 | .000 | 3-4 | .750 | 0 | 4 | 4 | 0.3 | 5 | 0 | 3 | 2 | 0 | 1 | 7 | 0.5 |
| Tea | im | | | | | | | | | | 67 | 91 | 158 | | | | | 13 | | | | |
| Tot | tal | 36 | 7250 | | 1176-2351 | .500 | 397-1053 | .377 | 559-716 | .781 | 399 | 1110 | 1509 | 41.9 | 524 | 8 | 770 | 501 | 123 | 271 | 3308 | 91.9 |
| Op | ponents | 36 | 7250 | | 943-2379 | .396 | 283-931 | .304 | 391-533 | .734 | 390 | 844 | 1234 | 34.3 | 697 | 16 | 518 | 521 | 105 | 263 | 2560 | 71.1 |

Team Statistics

| | IOWA | OPI |
|------------------------|-----------|----------|
| Scoring | 3308 | 2560 |
| Points per game | 91.9 | 71.1 |
| Scoring margin | +20.8 | |
| Field goals-att | 1176-2351 | 943-2379 |
| Field goal pct | .500 | .396 |
| 3 point fg-att | 397-1053 | 283-931 |
| 3-point FG pct | .377 | .304 |
| 3-pt FG made per game | 11.0 | 7.9 |
| Free throws-att | 559-716 | 391-533 |
| Free throw pct | .781 | .734 |
| F-Throws made per game | 15.5 | 10.9 |
| Rebounds | 1509 | 1234 |
| Rebounds per game | 41.9 | 34.3 |
| Rebounding margin | +7.6 | |
| Assists | 770 | 518 |
| Assists per game | 21.4 | 14.4 |
| Turnovers | 501 | 523 |
| Turnovers per game | 13.9 | 14. |
| Turnover margin | +0.6 | |
| Assist/turnover ratio | 1.5 | 1.0 |
| Steals | 271 | 263 |
| Steals per game | 7.5 | 7.3 |
| Blocks | 123 | 105 |
| Blocks per game | 3.4 | 2.9 |
| Winning streak | 9 | |
| Home win streak | 14 | |
| Attendance | 238620 | 148723 |
| Home games-Avg/Game | 16-14914 | 11-13520 |
| Neutral site-Avg/Game | - | 9-10713 |

Team Results

| Date | Opponent | | Score | Att. |
|------------|----------------------|-----|--------|-------|
| 11/06/2023 | FDU | W | 102-46 | 14998 |
| 11/09/2023 | vs Virginia Tech | W | 80-76 | 15196 |
| 11/12/2023 | at UNI | W | 94-53 | 6790 |
| 11/16/2023 | Kansas St. | L | 58-65 | 14998 |
| 11/19/2023 | Drake | W | 113-90 | 14998 |
| 11/24/2023 | vs Purdue Fort Wayne | W | 98-59 | 3313 |
| 11/25/2023 | vs FGCU | W | 100-62 | 4257 |
| 11/26/2023 | vs Kansas St. | W | 77-70 | 3007 |
| 12/02/2023 | Bowling Green | W | 99-65 | 14998 |
| 12/06/2023 | at Iowa St. | W | 67-58 | 14267 |
| 12/10/2023 | at Wisconsin | W | 87-65 | 14252 |
| 12/16/2023 | vs Cleveland St. | W | 104-75 | 14786 |
| 12/21/2023 | Loyola Chicago | W | 98-69 | 14998 |
| 12/30/2023 | Minnesota | W | 94-71 | 14998 |
| 01/02/2024 | Michigan St. | W | 76-73 | 14998 |
| 01/05/2024 | at Rutgers | W | 103-69 | 8000 |
| 01/10/2024 | at Purdue | W | 96-71 | 14876 |
| 01/13/2024 | Indiana | W | 84-57 | 14998 |
| 01/16/2024 | Wisconsin | W | 96-50 | 14998 |
| 01/21/2024 | at Ohio St. | Lot | 92-100 | 18660 |
| 01/27/2024 | Nebraska | W | 92-73 | 14998 |
| 01/31/2024 | at Northwestern | W | 110-74 | 7039 |
| 02/03/2024 | at Maryland | W | 93-85 | 17950 |
| 02/08/2024 | Penn St. | W | 111-93 | 14998 |
| 02/11/2024 | at Nebraska | L | 79-82 | 15042 |
| 02/15/2024 | Michigan | W | 106-89 | 14998 |
| 02/22/2024 | at Indiana | L | 69-86 | 17222 |
| 02/25/2024 | Illinois | W | 101-85 | 14998 |
| 02/28/2024 | at Minnesota | W | 108-60 | 14625 |
| 03/03/2024 | Ohio St. | W | 93-83 | 14998 |
| 03/08/2024 | vs Penn St. | W | 95-62 | 18575 |
| 03/09/2024 | vs Michigan | W | 95-68 | 18746 |
| 03/10/2024 | vs Nebraska | Wot | 94-89 | 18534 |
| 03/23/2024 | Holy Cross | W | 91-65 | 14324 |
| 03/25/2024 | West Virginia | W | 64-54 | 14324 |
| 03/30/2024 | vs Colorado | W | 89-68 | 0 |



— @IOWAWBB STATS

Big Ten Statistics

| Game Records | | | | | | | | | | | | | |
|----------------|---------|------|------|---------|--|--|--|--|--|--|--|--|--|
| Record | Overall | Home | Away | Neutral | | | | | | | | | |
| ALL GAMES | 15-3 | 9-0 | 6-3 | 0-0 | | | | | | | | | |
| CONFERENCE | 15-3 | 9-0 | 6-3 | 0-0 | | | | | | | | | |
| NON-CONFERENCE | 0-0 | 0-0 | 0-0 | 0-0 | | | | | | | | | |

| Score by Periods | | | | | | |
|------------------|-----|-----|-----|-----|----|------|
| Team | 1st | 2nd | 3rd | 4th | ОТ | тот |
| Iowa | 436 | 397 | 455 | 393 | 9 | 1690 |
| Opponents | 324 | 318 | 339 | 368 | 17 | 1366 |

Team Box Score

| | III BOX SCOIC | 1 | | | | | | | | | | | | _ | | | | | | | | |
|------|------------------|-------|--------|------|----------|------|----------|------|---------|------|-----|------|------|------|-----|----|-----|-----|-----|-----|------|------|
| No | Player | | | | Total | | 3-Poir | nt | F-Thro | ow | | Rebo | unds | | | | | | | | | |
| IVO. | riayei | GP-GS | MIN | AVG | FG-FGA | FG% | 3FG-3FGA | 3FG% | FT-FTA | FT% | OFF | DEF | тот | AVG | PF | DQ | Α | то | BLK | STL | PTS | AVG |
| 22 | CLARK, Caitlin | 18-18 | 636:57 | 35.4 | 192-421 | .456 | 106-267 | .397 | 109-123 | .886 | 4 | 127 | 131 | 7.3 | 38 | 0 | 169 | 95 | 12 | 33 | 599 | 33.3 |
| 45 | STUELKE, Hannah | 17-16 | 450:48 | 26.5 | 105-165 | .636 | 1-3 | .333 | 46-83 | .554 | 47 | 65 | 112 | 6.6 | 46 | 2 | 30 | 28 | 9 | 16 | 257 | 15.1 |
| 20 | MARTIN, Kate | 18-18 | 537:46 | 29.9 | 86-174 | .494 | 26-71 | .366 | 41-47 | .872 | 21 | 106 | 127 | 7.1 | 34 | 0 | 48 | 35 | 4 | 17 | 239 | 13.3 |
| 3 | AFFOLTER, Sydney | 18-1 | 408:36 | 22.7 | 43-77 | .558 | 9-22 | .409 | 35-38 | .921 | 41 | 75 | 116 | 6.4 | 32 | 1 | 40 | 17 | 10 | 12 | 130 | 7.2 |
| 1 | DAVIS, Molly | 18-17 | 420:44 | 23.4 | 44-77 | .571 | 17-36 | .472 | 14-16 | .875 | 9 | 35 | 44 | 2.4 | 27 | 1 | 53 | 18 | 1 | 12 | 119 | 6.6 |
| 24 | MARSHALL, Gabbie | 18-18 | 532:13 | 29.6 | 40-97 | .412 | 32-84 | .381 | 1-2 | .500 | 2 | 13 | 15 | 0.8 | 23 | 0 | 29 | 7 | 1 | 18 | 113 | 6.3 |
| 2 | MCCABE, Taylor | 14-0 | 99:25 | 7.1 | 17-30 | .567 | 17-29 | .586 | 3-4 | .750 | 0 | 9 | 9 | 0.6 | 5 | 0 | 13 | 2 | 1 | 2 | 54 | 3.9 |
| 44 | O'GRADY, Addison | 18-0 | 138:57 | 7.7 | 31-60 | .517 | 0-0 | .000 | 5-13 | .385 | 9 | 21 | 30 | 1.7 | 26 | 1 | 5 | 9 | 8 | 1 | 67 | 3.7 |
| 4 | FEUERBACH, Kylie | 18-0 | 229:54 | 12.8 | 17-45 | .378 | 12-36 | .333 | 7-11 | .636 | 7 | 18 | 25 | 1.4 | 21 | 0 | 16 | 13 | 3 | 12 | 53 | 2.9 |
| 34 | EDIGER, AJ | 12-0 | 45:07 | 3.8 | 8-12 | .667 | 0-0 | .000 | 7-10 | .700 | 6 | 10 | 16 | 1.3 | 2 | 0 | 2 | 2 | 0 | 3 | 23 | 1.9 |
| 40 | GOODMAN, Sharon | 15-2 | 84:55 | 5.7 | 13-20 | .650 | 0-0 | .000 | 2-4 | .500 | 6 | 16 | 22 | 1.5 | 14 | 0 | 4 | 10 | 7 | 3 | 28 | 1.9 |
| 13 | JOHNSON, Kennise | 6-0 | 16:01 | 2.7 | 1-2 | .500 | 0-1 | .000 | 3-4 | .750 | 0 | 1 | 1 | 0.2 | 2 | 0 | 1 | 0 | 0 | 0 | 5 | 0.8 |
| 23 | GYAMFI, Jada | 8-0 | 23:37 | 3.0 | 1-8 | .125 | 1-4 | .250 | 0-0 | .000 | 0 | 2 | 2 | 0.3 | 3 | 0 | 0 | 3 | 0 | 1 | 3 | 0.4 |
| Tea | im | | | | | | | | | | 30 | 35 | 65 | | | | | 5 | | | | |
| Tot | :al | 18 | 3625 | | 598-1188 | .503 | 221-553 | .400 | 273-355 | .769 | 182 | 533 | 715 | 39.7 | 273 | 5 | 410 | 244 | 56 | 130 | 1690 | 93.9 |
| Op | ponents | 18 | 3625 | | 504-1199 | .420 | 131-423 | .310 | 227-303 | .749 | 197 | 442 | 639 | 35.5 | 345 | 6 | 267 | 259 | 57 | 133 | 1366 | 75.9 |

Team Statistics

| | IOWA | OPF |
|------------------------|----------|----------|
| Scoring | 1690 | 1366 |
| Points per game | 93.9 | 75.9 |
| Scoring margin | +18.0 | - |
| Field goals-att | 598-1188 | 504-1199 |
| Field goal pct | .503 | .420 |
| 3 point fg-att | 221-553 | 131-423 |
| 3-point FG pct | .400 | .310 |
| 3-pt FG made per game | 12.3 | 7.3 |
| Free throws-att | 273-355 | 227-303 |
| Free throw pct | .769 | .749 |
| F-Throws made per game | 15.2 | 12.6 |
| Rebounds | 715 | 639 |
| Rebounds per game | 39.7 | 35.5 |
| Rebounding margin | +4.2 | - |
| Assists | 410 | 267 |
| Assists per game | 22.8 | 14.8 |
| Turnovers | 244 | 259 |
| Turnovers per game | 13.6 | 14.4 |
| Turnover margin | +0.8 | - |
| Assist/turnover ratio | 1.7 | 1.0 |
| Steals | 130 | 133 |
| Steals per game | 7.2 | 7.4 |
| Blocks | 56 | 57 |
| Blocks per game | 3.1 | 3.2 |
| Winning streak | 3 | - |
| Home win streak | 9 | - |
| Attendance | 134982 | 127666 |
| Home games-Avg/Game | 9-14998 | 9-14185 |
| Neutral site-Avg/Game | - | 0-0 |

Team Results

| Date | Opponent | | Score | Att. |
|------------|-----------------|-----|--------|-------|
| 12/10/2023 | at Wisconsin | w | 87-65 | 14252 |
| 12/30/2023 | Minnesota | w | 94-71 | 14998 |
| 01/02/2024 | Michigan St. | w | 76-73 | 14998 |
| 01/05/2024 | at Rutgers | w | 103-69 | 8000 |
| 01/10/2024 | at Purdue | w | 96-71 | 14876 |
| 01/13/2024 | Indiana | w | 84-57 | 14998 |
| 01/16/2024 | Wisconsin | w | 96-50 | 14998 |
| 01/21/2024 | at Ohio St. | Lot | 92-100 | 18660 |
| 01/27/2024 | Nebraska | w | 92-73 | 14998 |
| 01/31/2024 | at Northwestern | w | 110-74 | 7039 |
| 02/03/2024 | at Maryland | w | 93-85 | 17950 |
| 02/08/2024 | Penn St. | w | 111-93 | 14998 |
| 02/11/2024 | at Nebraska | L | 79-82 | 15042 |
| 02/15/2024 | Michigan | w | 106-89 | 14998 |
| 02/22/2024 | at Indiana | L | 69-86 | 17222 |
| 02/25/2024 | Illinois | w | 101-85 | 14998 |
| 02/28/2024 | at Minnesota | w | 108-60 | 14625 |
| 03/03/2024 | Ohio St. | W | 93-83 | 14998 |





——— @IOWAWBB STATS

Team Leaders

Points

| ## | Player | G | Pts | Pts/G |
|----|------------------|----|------|-------|
| 22 | Clark, Caitlin | 36 | 1142 | 31.7 |
| 20 | Martin, Kate | 36 | 462 | 12.8 |
| 45 | Stuelke, Hannah | 32 | 447 | 14.0 |
| 3 | Affolter, Sydney | 36 | 290 | 8.1 |
| 24 | Marshall, Gabbie | 35 | 216 | 6.2 |
| 1 | Davis, Molly | 30 | 184 | 6.1 |
| 44 | O'Grady, Addison | 35 | 144 | 4.1 |
| 40 | Goodman, Sharon | 31 | 139 | 4.5 |
| 2 | McCabe, Taylor | 30 | 110 | 3.7 |
| 4 | Feuerbach, Kylie | 36 | 98 | 2.7 |
| 34 | Ediger, AJ | 22 | 42 | 1.9 |
| 23 | Gyamfi, Jada | 20 | 27 | 1.4 |
| 13 | Johnson, Kennise | 14 | 7 | 0.5 |

Field Goal Percentage

| Liei | u Goar Percentage | | | |
|------|-------------------|-----|-----|------|
| ## | Player | FG | Att | Pct |
| 40 | Goodman, Sharon | 59 | 88 | .670 |
| 34 | Ediger, AJ | 17 | 27 | .630 |
| 45 | Stuelke, Hannah | 179 | 286 | .626 |
| 3 | Affolter, Sydney | 95 | 169 | .562 |
| 44 | O'Grady, Addison | 64 | 114 | .561 |
| 1 | Davis, Molly | 69 | 128 | .539 |
| 20 | Martin, Kate | 167 | 325 | .514 |
| 23 | Gyamfi, Jada | 12 | 26 | .462 |
| 22 | Clark, Caitlin | 373 | 811 | .460 |
| 2 | McCabe, Taylor | 35 | 80 | .438 |
| 24 | Marshall, Gabbie | 75 | 198 | .379 |
| 13 | Johnson, Kennise | 2 | 6 | .333 |
| 4 | Feuerbach, Kylie | 29 | 93 | .312 |

Scoring Average

| | mig Average | | | |
|----|------------------|----|------|-------|
| ## | Player | G | Pts | Pts/G |
| 22 | Clark, Caitlin | 36 | 1142 | 31.7 |
| 45 | Stuelke, Hannah | 32 | 447 | 14.0 |
| 20 | Martin, Kate | 36 | 462 | 12.8 |
| 3 | Affolter, Sydney | 36 | 290 | 8.1 |
| 24 | Marshall, Gabbie | 35 | 216 | 6.2 |
| 1 | Davis, Molly | 30 | 184 | 6.1 |
| 40 | Goodman, Sharon | 31 | 139 | 4.5 |
| 44 | O'Grady, Addison | 35 | 144 | 4.1 |
| 2 | McCabe, Taylor | 30 | 110 | 3.7 |
| 4 | Feuerbach, Kylie | 36 | 98 | 2.7 |
| 34 | Ediger, AJ | 22 | 42 | 1.9 |
| 23 | Gyamfi, Jada | 20 | 27 | 1.4 |
| 13 | Johnson, Kennise | 14 | 7 | 0.5 |

Field Goal Attempts

| | • | | | |
|----|------------------|----|-----|-------|
| ## | Player | G | Att | Att/G |
| 22 | Clark, Caitlin | 36 | 811 | 22.5 |
| 20 | Martin, Kate | 36 | 325 | 9.0 |
| 45 | Stuelke, Hannah | 32 | 286 | 8.9 |
| 24 | Marshall, Gabbie | 35 | 198 | 5.7 |
| 3 | Affolter, Sydney | 36 | 169 | 4.7 |

Field Goals Made

| ## | Player | G | Made | Made/G |
|----|------------------|----|------|--------|
| 22 | Clark, Caitlin | 36 | 373 | 10.4 |
| 45 | Stuelke, Hannah | 32 | 179 | 5.6 |
| 20 | Martin, Kate | 36 | 167 | 4.6 |
| 3 | Affolter, Sydney | 36 | 95 | 2.6 |
| 24 | Marshall, Gabbie | 35 | 75 | 2.1 |





—— @IOWAWBB STATS

Game Highs

Iowa - Game Highs

| Iowa - Game Highs | | | |
|-----------------------|-------|---------|---------------------------------------|
| POINTS | 113 | | Drake (11/19/2023) |
| | 111 | | Penn St. (02/08/2024) |
| | 110 | | at Northwestern (01/31/2024) |
| | 108 | | at Minnesota (02/28/2024) |
| | 106 | | Michigan (02/15/2024) |
| FIELD GOALS MADE | 45 | | Drake (11/19/2023) |
| | 42 | | at Minnesota (02/28/2024) |
| | 42 | | Bowling Green (12/02/2023) |
| FIELD GOAL ATTEMPTS | 78 | | at Maryland (02/03/2024) |
| | 74 | | vs Nebraska (N) (03/10/2024) |
| FIELD GOAL PERCENTAGE | .667 | (42-63) | Bowling Green (12/02/2023) |
| | .643 | (45-70) | Drake (11/19/2023) |
| 3 PT FG MADE | 22 | | at Minnesota (02/28/2024) |
| | 20 | | vs FGCU (N) (11/25/2023) |
| 3 PT FG ATTEMPTS | 44 | | vs Penn St. (N) (03/08/2024) |
| | 39 | | at Minnesota (02/28/2024) |
| 3 PT FG PERCENTAGE | .606 | (20-33) | vs FGCU (N) (11/25/2023) |
| | .564 | (22-39) | at Minnesota (02/28/2024) |
| FREE THROWS MADE | 32 | | Penn St. (02/08/2024) |
| | 26 | | vs Penn St. (N) (03/08/2024) |
| | 26 | | vs Cleveland St. (N) (12/16/2023) |
| FREE THROW ATTEMPTS | 43 | | Penn St. (02/08/2024) |
| | 30 | | West Virginia (03/25/2024) |
| | 30 | | vs Penn St. (N) (03/08/2024) |
| FREE THROW PERCENTAGE | 1.000 | (8-8) | vs Michigan (N) (03/09/2024) |
| | .933 | (14-15) | at Iowa St. (12/06/2023) |
| REBOUNDS | 53 | | at UNI (11/12/2023) |
| | 51 | | at Rutgers (01/05/2024) |
| | 51 | | Loyola Chicago (12/21/2023) |
| ASSISTS | 30 | | vs Michigan (N) (03/09/2024) |
| | 30 | | at Minnesota (02/28/2024) |
| STEALS | 17 | | Wisconsin (01/16/2024) |
| | 16 | | Drake (11/19/2023) |
| BLOCKED SHOTS | 8 | | vs Purdue Fort Wayne (N) (11/24/2023) |
| | 7 | | vs Nebraska (N) (03/10/2024) |
| TURNOVERS | 24 | | vs FGCU (N) (11/25/2023) |
| | 19 | | vs Colorado (N) (03/30/2024) |
| | 19 | | vs Cleveland St. (N) (12/16/2023) |
| FOULS | 24 | | at UNI (11/12/2023) |
| | 23 | | at Ohio St. (01/21/2024) |





—— @IOWAWBB STATS

Season Bests

| Plaver | Points | 3-Pointers | Rebounds | Assists | Blocks | Steals |
|---------------------|---------------|-------------|----------------|----------------|--------------|----------------|
| #1 Molly Davis | 18, vs. IU | 3, vs. UMD | 7, vs. MSU | 8, vs. OSU | 1, vs. FDU | 2, vs. ISU |
| #2 Taylor McCabe | 18, vs. FGCU | 6, vs. FGCU | 3, vs. FDU | 3, vs. NU | 1, vs. Drake | 1, vs. FGCU |
| #3 Sydney Affolter | 18, vs. PSU | 3, vs. FGCU | 14, vs. VT | 8, vs. UM | 3, vs. PSU | 4, vs. Drake |
| #4 Kylie Feuerbach | 13, vs. Minn. | 4, vs Minn. | 4, vs. PFW | 3, vs. PSU | 1, vs. VT | 4, vs. OSU |
| #13 Kennise Johnson | 4, vs. UW | - | 1, vs. PFW | 2, vs. FGCU | - | 1, vs. FDU |
| #20 Kate Martin | 25, vs. Drake | 4, vs. UW | 16, vs. PSU | 6, vs. FGCU | 3, vs. PFW | 3, vs. ISU |
| #22 Caitlin Clark | 49, vs. UM | 9, vs. CSU | 17, vs. LUC | 15, vs. PSU | 2, vs BG | 7, vs. Drake |
| #23 Jada Gyamfi | 7, vs. BG | 1, vs. PFW | 2, vs. PFW | 1, vs. FDU | 1, vs. PFW | 1, vs. UNI |
| #24 Gabbie Marshall | 17, vs. UNI | 5, vs. UNI | 3, vs. K-State | 4, vs. Minn. | l, vs. PSU | 4, vs. UW |
| #34 AJ Ediger | 8, vs. NU | - | 4, vs. FGCU | 1, vs. NU | 1, vs. PFW | 2, vs. NU |
| #40 Sharon Goodman | 19, vs. FDU | - | 11, vs. BG | 2, vs. BG | 4, vs. ISU | 1, vs. K-State |
| #44 Addison O'Grady | 14, vs. HC | - | 7, vs. UMD | 3, vs. FDU | 2, vs. PFW | 1, vs. FDU |
| #45 Hannah Stuelke | 47, vs. PSU | 1, vs. FDU | 13, vs. CSU | 4, vs. Rutgers | 4, vs. WVU | 3, vs. MSU |

BOLD - set career best during current season

^-- set school single-game record





= @IOWAWBB STATS

The Last Time...

The Last Time a Player...

Had 30 or more points

Iowa - - 49, Caitlin Clark, vs. Michigan (2/15/24)*^ Opponent - - 33, Cotie McMahon, Ohio State, 1/21/24

Made at least 80% of her FGA (10 att.)

Iowa -- .900 (9-10), Hannah Stuelke vs. FDU, 11/6/23 Opponent -- .800 (8-10), Mackenzie Holmes, Indiana, 2/26/23

Made 100% of her FTA (10 att.)

Iowa - - 1.000 (12-12), Caitlin Clark, vs. Nebraska, 1/16/22 Opponent - - 1.000 (10-10), Leigha Brown, Michigan, 2/25/21

Had 15 or more rebounds

Iowa -- 17, Caitlin Clark, vs. Loyola Chicago, 12/21/23 Opponent -- 17, Kendall Bostic, Illinois, 2/25/24

Had 10 or more assists

Iowa - - 15, Caitlin Clark, vs. Penn State, 2/8/24 Opponent - - 13, Jaz Shelley, Nebraska, 3/10/24

Had 5 or more blocks

Iowa - - 8, Amanda Ollinger, vs. Maryland, 1/9/20 Opponent - - 5, Mackenzie Holmes, Indiana, 2/7/21

Had 5 or more steals

Iowa - - 7, Caitlin Clark, vs. Drake, 11/19/23 Opponent - - 5, Deja Winters, Minnesota, 2/9/22

The Last Time A Team . . .

Scored 100 or more points

Iowa - - 113 vs. Drake, 11/19/23 Opponent - - 102, LSU 4/2/23

Scored 40 or fewer points

Iowa - - 40, vs. Illinois, 2/10/77 Opponent - - 34, vs. Southern U, 11/7/22

Won an overtime game

Iowa - - 94-89, vs. Nebraska BTT, 3/10/24 Opponent - - 100-92, at Ohio State, 1/21/24

Made at least 60% of its FGA (20 att.)

Iowa - - .667 (42-63), vs. Drake, 11/19/23 Opponent - - .612 (41-67), Maryland, 2/23/21

Made at least 50% of its 3-pt. FGA (8 att.)

Iowa - - .606 (20-33), vs. FGCU (9/25/23) Opponent - - .588 (10-17), Maryland 2/21/23

Made at least 90% of its FTA (10 att.)

Iowa - - .933 (14-15), vs. Iowa State, 12/6/23 Opponents - .941 (16-17), Indiana, 2/26/23

* - Carver-Hawkeye Arena record ^ - school record

IOWA RECORD WHEN...

| Playing at home: | 8-3 |
|---|---|
| Leading at the half: | 2-1 |
| Wearing white | 12-2 2-1 |
| Scoring 90+ points | 4-0 2-1 2-1 |
| Allowing 80+ points: | 8-0 10-1 |
| Shooting at least 50% FG:Shooting less than 50% FG: | 21-0 11-4 |
| Shooting at least 40% 3-pt. FG:Shooting less than 40% 3-pt. FG: | 17-0 15-4 |
| Shooting at least 80% FT: | 15-1 17-3 |
| Most 1st half points: | |
| Fewest opponent 1st half points:Fewest opponent 2nd half points: | 19 20 |
| Iowa has more rebounds: Opponent has more rebounds: Rebounds are equal: | 6-3 |
| Iowa has more assists: | 5-2 |
| Iowa has fewer turnovers: | 13-3 |
| Iowa has more steals: | 13-3 |
| Playing on Sunday: Playing on Monday: Playing on Tuesday: Playing on Wednesday: Playing on Thursday: Playing on Friday: Playing on Saturday: | 2-0 2-0 4-0 4-2 3-0 |
| Playing on BTN Playing on B16+ Playing on ESPN Playing on ESPN2 Playing on ESPNU Playing on ESPN+ Playing on FSL Playing on ABC Playing on FOX Largest Iowa lead: | 8-0 2-0 2-0 2-0 1-0 2-1 2-0 |
| Largest Iowa deficit: | |





— @IOWAWBB STATS

Season Highs And Lows/Specialty Statistics

| CATEGORY | | IOWA | OPPONENTS |
|---------------|------|--|-------------------------------------|
| Points | High | 113, Drake | 100, @ Ohio State |
| | Low | 58, Kansas State | 46, FDU |
| FG Made | High | 45, Drake | 35, Michigan/@ Ohio State |
| | Low | 17, West Virginia | 16, @ UNI |
| FG Att. | High | 78, @ Maryland | 81, Penn State |
| | Low | 47, West Virginia | 54, Indiana |
| FG% | High | 66.7, Bowling Green | 51.6, Indiana |
| | Low | 34.9, @ Iowa State | 25.0, @ UNI |
| 3FG Made | High | 22, @ Minnesota | 14, vs. Nebraska BTT/Ohio State |
| | Low | 2, Kansas State | 3, @ UNI |
| 3FG Att. | High | 44, vs. Penn State BTT | 40, Penn State |
| | Low | 17, Bowling Green | 17, vs. Cleveland State |
| 3FG% | High | 60.6, vs. FGCU | 58.8, vs. Cleveland State |
| | Low | 9.5, Kansas State | 10.5, @ UNI |
| <u>FTM</u> | High | 32, Penn State | 22, Penn State |
| | Low | 2, @ Minnesota | 3, FDU/West Virginia |
| <u>eta</u> | High | 43, Penn State | 33, @ UNI |
| | Low | 3, @ Minnesota | 5, Michigan State/West Virginia |
| FT% (min. 10) | High | 100, vs. Michigan BTT | 100, vs. Purdue-Fort Wayne |
| | Low | 59.1, Minnesota | 36.4, vs. Kansas State |
| Off. Reh. | High | 19, vs. Penn State BTT/vs. Cleveland State | 18, Penn State |
| | Low | 4, Nebraska | 3, Loyola-Chicago |
| Def. Reh. | High | 44, @ UNI | 34, Indiana |
| | Low | 20, Michigan | 12, vs. FGCU |
| Total Reb. | High | 53, @ UNI | 45, Nebraska |
| | Low | 26, Drake | 20, @ UNI |
| Assists | High | 30, vs. Michigan BTT/@Minnesota | 28, vs. Nebraska BTT |
| | Low | 7, West Virginia | 4, @ UNI |
| Steals | High | 17, Wisconsin | 14, vs. Colorado |
| | Low | 3, @ Purdue/Michigan | 2, vs. Virginia Tech/@ Northwestern |
| Blocks | High | 8, vs. Purdue-Fort Wayne | 9, Indiana |
| | Low | O, @ Minnesota | O, vs. FGCU/Minnesota/Nebraska |
| Turnovers | High | 24, vs. FGCU | 28, Wisconsin |
| | Low | 5, @ Northwestern | 7, @ Northwestern |
| Fouls | High | 24, @ UNI | 31, Penn State |
| | Low | 8, FDU | 10, Drake |

| | | Pts. Off | Pts. in | 2nd | Fast |
|-------|-------------------------|-----------|-----------|----------|----------|
| | | TO's | Paint | Chance | Break |
| Date | Opponent | IA-Opp. | IA-Opp. | IA-Opp. | IA-Opp. |
| 11/6 | FÖÜ | 23-7 | 66-16 | 13-4 | 20-1 |
| 11/9 | vs. #8/5 Virginia Tech | 12-19 | 42-20 | 10-13 | 21-0 |
| 11/12 | at UNI | 11-11 | 40-24 | 18-8 | 20-1 |
| 11/16 | RV/RV Kansas St. | 5-14 | 30-32 | 9-18 | 4-2 |
| 11/19 | RV/NR Drake | 29-14 | 60-52 | 11-15 | 29-17 |
| 11/24 | vs. Purdue Fort Wayne | 24-11 | 44-18 | 19-7 | 4-2 |
| 11/25 | vs. FGCU | 19-30 | 30-24 | 8-9 | 3-6 |
| 11/26 | vs. #16/22 Kansas St. | 9-7 | 30-38 | 10-5 | 6-0 |
| 12/2 | Bowling Green | 20-12 | 72-28 | 14-7 | 19-9 |
| 12/6 | Iowa State | 13-9 | 20-24 | 8-13 | 7-0 |
| 12/10 | Wisconsin | 21-23 | 46-36 | 14-13 | 15-11 |
| 12/16 | vs. NR/RV Cleveland St. | 20-19 | 44-22 | 20-2 | 16-13 |
| 12/21 | Loyola Chicago | 33-10 | 56-24 | 14-1 | 25-19 |
| 12/30 | RV/NR Minnesota | 16-20 | 48-42 | 15-7 | 17-4 |
| 1/2 | RV/NR Michigan St. | 15-22 | 38-46 | 8-9 | 16-14 |
| 1/5 | at Rutgers | 18-12 | 58-36 | 16-13 | 23-17 |
| 1/10 | at Purdue | 11-16 | 36-20 | 17-6 | 9-0 |
| 1/13 | #14/13 Indiana | 16-11 | 28-30 | 4-4 | 15-8 |
| 1/16 | Wisconsin | 42-14 | 26-20 | 13-10 | 10-7 |
| 1/21 | at #18/15 Ohio State | 10-18 | 38-44 | 9-12 | 17-4 |
| 1/27 | Nebraska | 17-12 | 36-20 | 8-14 | 20-11 |
| 1/31 | at Northwestern | 11-8 | 50-24 | 14-8 | 19-10 |
| 2/3 | at Maryland | 10-19 | 44-34 | 17-7 | 13-18 |
| 2/8 | Penn State | 16-18 | 56-30 | 16-9 | 14-18 |
| 2/11 | at Nebraska | 14-11 | 40-34 | 4-17 | 7-6 |
| 2/15 | Michigan | 26-7 | 32-56 | 13-14 | 25-7 |
| 5/55 | at #14/16 Indiana | 13-16 | 40-34 | 5-13 | 25-12 |
| 2/25 | Illinois | 19-10 | 38-38 | 15-10 | 19-15 |
| 2/28 | at Minnesota | 14-13 | 40-22 | 7-6 | 30-1 |
| 3/3 | #2/2 Ohio State | 17-13 | 42-28 | 12-10 | 19-9 |
| 3/8 | Penn State | 30-5 | 22-22 | 14-6 | 17-12 |
| 3/9 | Michigan | 25-11 | 54-16 | 8-6 | 16-9 |
| 3/10 | Nebraska | 12-12 | 38-32 | 18-16 | 14-7 |
| 3/23 | Holy Cross | 12-12 | 40-20 | 16-9 | 13-3 |
| 3/25 | West Virginia | 7-19 | 24-24 | 9-9 | 6-13 |
| 3/30 | Colorado | 11-14 | 46-36 | 13-12 | 10-11 |
| | Total | 621-499 | 1494-1082 | 439-342 | 563-29 |
| | Average | 17.3-13.9 | 41.5-30.1 | 12.2-9.5 | 15.6-8.1 |

IOWA AND OPPONENT INDIVIDUAL SEASON HIGH PERFORMANCES

| CATEGORY | | IOWA | | OPPONENTS |
|-----------------|-------------------------------|------|-------------------------|-----------|
| Points | Caitlin Clark vs. Michigan | 49 | Cotie McMahon vs. Iowa | 33 |
| FG Made | Hannah Stuelke vs. Penn State | 17 | Cotie McMahon vs. Iowa | 12 |
| FG Att. | Caitlin Clark vs. MSU | 34 | Georgia Amoore vs. Iowa | 23 |
| 3-Point FG Made | Caitlin Clark vs. CSU | 9 | Georgia Amoore vs. Iowa | 7 |
| 3-Point FG Att. | Caitlin Clark vs. MSU | 20 | Georgia Amoore vs. Iowa | 14 |
| FT Made | Caitlin Clark vs. Ohio State | 14 | Ashley Owusu vs. Iowa | 10 |
| FT Att. | Hannah Stuelke vs. Penn State | 21 | Cotie McMahon vs. Iowa | 14 |
| Total Rebounds | Caitlin Clark vs. LUC | 17 | Kendall Bostic vs. Iowa | 17 |
| Assists | Caitlin Clark vs. Penn State | 15 | Jaz Shelley vs. Iowa | 13 |
| Steals | Caitlin Clark vs. Drake | 7 | Amaya Battle vs. Iowa | 5 |
| Blocks | Sharon Goodman vs. Iowa State | 4 | Caitlyn Harper vs. Iowa | 4 |





— @IOWAWBB STATS

| FDU - | 46 | | Rec | ord: 0-1 | | | | | | | | | | | | | | | _ | | | |
|-------|-------------------------------|---|-------|----------|------|-----|----|-----|-----|----|-----|----|----|------|-------|-----|-------|-----|-----------------|---------|-----------|----------|
| | | | | FG | 3P | FT | Re | bou | nds | Fo | uls | TP | ΔS | то | ст | Blo | cks | +/- | | Shootii | ng By Pe | eriod |
| NO. | Name | | Min | M-A | M-A | M-A | OR | DR | TOT | PF | FD | | 70 | | ٥. | BS | BA | T/- | 1 st | FG% | 7-16 | 43.8 |
| 20 | Teneisia Brown | F | 27:16 | 4-12 | 0-0 | 2-4 | 0 | 3 | 3 | 3 | 2 | 10 | 0 | 1 | 2 | 2 | 0 | -44 | | 3PT% | 3-7 | 42.9 |
| 45 | Lilly Parke | F | 19:27 | 4-13 | 3-9 | 0-0 | 3 | 2 | 5 | 4 | 1 | 11 | 1 | 2 | 0 | 0 | 0 | -38 | | FT% | 0-0 | 0 |
| 2 | Wilma Sorensen | G | 09:20 | 0-1 | 0-0 | 0-0 | 1 | 1 | 2 | 1 | 0 | 0 | 0 | 2 | 0 | 0 | 0 | -20 | 2 nd | FG% | 2-12 | 16.7 |
| 11 | Abby Conklin | G | 24:10 | 0-5 | 0-3 | 0-0 | 0 | 2 | 2 | 2 | 1 | 0 | 1 | 2 | 0 | 0 | 0 | -38 | | 3PT% | 1-6 | 16.7 |
| 13 | Abaigeal Babore | G | 29:57 | 2-4 | 2-4 | 0-0 | 0 | 6 | 6 | 2 | 0 | 6 | 0 | 2 | 0 | 0 | 0 | -50 | | FT% | 2-4 | 50 |
| 0 | Ciera Cevallos | | 24:57 | 3-9 | 1-3 | 0-0 | 1 | 0 | 1 | 3 | 1 | 7 | 3 | 3 | 0 | 0 | 1 | -43 | 3 rd | FG% | 5-16 | 31.3 |
| 3 | Bella Toomey | | 18:02 | 3-4 | 0-0 | 1-2 | 1 | 5 | 6 | 1 | 2 | 7 | 1 | 3 | 1 | 0 | 0 | -15 | | 3PT% | 3-8 | 37.5 |
| 1 | Staci Williams | | 10:46 | 1-4 | 0-2 | 0-0 | 0 | 2 | 2 | 0 | 0 | 2 | 1 | 0 | 0 | 0 | 0 | -3 | | FT% | 0-0 | 0 |
| 14 | Nickie Carter | | 11:27 | 1-6 | 1-6 | 0-0 | 0 | 2 | 2 | 0 | 1 | 3 | 1 | 1 | 1 | 0 | 0 | -11 | 4th | FG% | 4-18 | 22.2 |
| 4 | Mia Andrews | | 05:30 | 0-1 | 0-1 | 0-0 | 0 | 1 | 1 | 1 | 0 | 0 | 0 | 1 | 1 | 0 | 0 | -8 | | 3PT% | 0-7 | 0.0 |
| 33 | Allie McGinn | | 08:17 | 0-0 | 0-0 | 0-0 | 0 | 0 | 0 | 3 | 0 | 0 | 2 | 0 | 1 | 0 | 0 | -3 | | FT% | 1-2 | 50 |
| 21 | Rebecca Osei-Owusu | | 05:22 | 0-2 | 0-0 | 0-0 | 1 | 0 | 1 | 1 | 0 | 0 | 1 | 0 | 0 | 0 | 1 | -11 | GM | IFG% | 18-62 | 29.0 |
| 22 | Jada Elston | | 03:48 | 0-1 | 0-0 | 0-0 | 0 | 1 | 1 | 0 | 0 | 0 | 0 | 0 | 0 | 0 | 0 | 3 | | 3PT% | 7-28 | 25.0 |
| 10 | Dominique Garcia Blackwood | | 01:40 | 0-0 | 0-0 | 0-0 | 0 | 0 | 0 | 0 | 0 | 0 | 0 | 0 | 0 | 0 | 0 | 1 | | FT% | 3-6 | 50.0 |
| Tean | 1 | | | | | | 2 | 1 | 3 | | | 0 | | 1 | | | | _ | | Dead | Ball Rebo | ounds: 3 |
| Tota | ls | | | 18-62 | 7-28 | 3-6 | 9 | 26 | 35 | 21 | 8 | 46 | 11 | 18 | 6 | 2 | 2 | -56 | | | | |
| | | | | | | | | | | | | | T | echr | nical | Fou | ls::N | ONE | | | | |

| 7-16 3-7 0-0 2-12 | 43.8% 42.9% 0% |
|----------------------------|--|
| 0-0 | 0% |
| | |
| 2-12 | |
| | 16.7% |
| 1-6 | 16.7% |
| 2-4 | 50% |
| 5-16 | 31.3% |
| 3-8 | 37.5% |
| 0-0 | 0% |
| 4-18 | 22.2% |
| 0-7 | 0.0% |
| 1-2 | 50% |
| 18-62 | 29.0% |
| 7-28 | 25.0% |
| 3-6 | 50.0% |
| | 2-4 5-16 3-8 0-0 4-18 0-7 1-2 18-62 7-28 |

| | | _ | | | | | | | | | | | | | | | | | | |
|------------------|---|-------|-----------|-----------|-----------|----|----|-----|----|-----------|----|----|------|-----|------|-----------|-----|---------------------|-----------|---------------|
| a - 80 | | Re | cord: 2- | _ | - | ъ. | | | F- | | | | | | DI. | -te- | | Ob. | -# P- | Destant |
|). Name | | Min | FG M-A | 3P M-A | FT M-A | | | nds | | uls FD | TP | AS | то | ST | BIO | cks BA | +/- | 1st FG9 | oting By | |
| | _ | | | | | - | | - | | | | _ | _ | _ | | DA. | 7 | | | |
| 5 Hannah Stuelke | F | 17:20 | 6-8 | 0-0 | 0-0 | 1 | 3 | 4 | 5 | 0 | 12 | 0 | 2 | 1 | 0 | 1 | | 3PT | | |
| Molly Davis | G | 15:58 | 0-2 | 0-0 | 0-0 | 1 | 1 | 2 | 2 | 0 | 0 | 2 | 0 | 1 | 0 | 0 | 2 | FT% | | |
| Kate Martin | G | 23:18 | 4-9 | 0-1 | 2-2 | 0 | 1 | 1 | 2 | 2 | 10 | 1 | 2 | 1 | 0 | 0 | -5 | 2 nd FG9 | 6 6-16 | 37.5% |
| 2 Caitlin Clark | G | 40:00 | | 5-16 | 13-17 | 0 | 8 | 8 | 2 | 16 | 44 | 6 | 1 | 0 | 1 | 3 | 4 | 3PT | % 0-6 | 0.0% |
| Gabbie Marshall | G | 37:45 | 0-6 | 0-6 | 0-0 | 0 | 1 | 1 | 1 | 2 | 0 | 1 | 2 | 2 | 0 | 0 | 9 | FT% | 6-8 | 75% |
| Sydney Affolter | | 25:50 | 1-4 | 0-1 | 0-0 | 4 | 10 | 14 | 1 | 0 | 2 | 0 | 1 | 2 | 0 | 1 | 3 | 3rd FG9 | 6 6-16 | 37.5% |
| Sharon Goodman | | 22:34 | 2-4 | 0-0 | 0-0 | 2 | 1 | 3 | 3 | 1 | 4 | 0 | 2 | 0 | 0 | 1 | -4 | 3РТ | % 3-5 | 60.0% |
| Kylie Feuerbach | | 17:08 | 2-4 | 1-2 | 3-3 | 2 | 1 | 3 | 2 | 3 | 8 | 1 | 1 | 1 | 1 | 0 | 3 | FT% | 5-5 | 100% |
| 3 Jada Gyamfi | | 00:06 | 0-0 | 0-0 | 0-0 | 0 | 0 | 0 | 0 | 0 | 0 | 0 | 0 | 0 | 0 | 0 | 1 | 4th FG9 | 6 9-13 | 69.2% |
| am | | | | | | 5 | 6 | 11 | | | 0 | | 1 | | | | | 3PT | % 2-6 | 33.3% |
| tals | | | 28-68 | 6-26 | 18-22 | 15 | 32 | 47 | 18 | 24 | 80 | 11 | 12 | 8 | 2 | 6 | 4 | FT% | 7-9 | 77.8% |
| | | | | | | | | | | | | Τe | chni | cal | Foul | s::N | ONE | GM FG9 | 6 28-6 | 8 41.2% |
| | | | | | | | | | | | | | | | | | | 3PT | % 6-26 | 3 23.1% |
| | | | | | | | | | | | | | | | | | | FT% | 18-2 | 2 81.8% |
| | | | | | | | | | | | | | | | | | | De | ad Ball R | ebounds: 2, (|
| iinia Tech - 76 | | Re | cord: 1- | 1 | | | | | | | | | | | | | | | | |

| owa - | - 102 | | Re | cord: 1- | 0 | | | | | | | | | | | | | |
|-------|-----------------|---|-------|----------|------|-------|----|-----|------|----|-----|-----|----|------|------|------|------|----|
| | | | | FG | 3P | FT | Re | bou | ınds | Fo | uls | TP | | то | от. | Blo | cks | + |
| NO. | Name | | Min | M-A | M-A | M-A | OR | DR | TOT | PF | FD | IP | AS | 10 | 51 | BS | ВА | + |
| 45 | Hannah Stuelke | F | 18:34 | 9-10 | 1-2 | 3-3 | 4 | 5 | 9 | 0 | 6 | 22 | 2 | 2 | 2 | 0 | 0 | 4 |
| 40 | Sharon Goodman | С | 16:03 | 7-8 | 0-0 | 5-5 | 1 | 3 | 4 | 1 | 3 | 19 | 0 | 0 | 0 | 1 | 0 | 3 |
| 20 | Kate Martin | G | 19:21 | 3-6 | 0-2 | 2-2 | 1 | 3 | 4 | 0 | 2 | 8 | 3 | 1 | 1 | 0 | 1 | 4 |
| 22 | Caitlin Clark | G | 23:39 | 11-17 | 4-9 | 2-3 | 0 | 7 | 7 | 1 | 3 | 28 | 10 | 0 | 2 | 0 | 0 | 5 |
| 24 | Gabbie Marshall | G | 21:29 | 0-3 | 0-3 | 0-0 | 0 | 0 | 0 | 0 | 0 | 0 | 2 | 1 | 2 | 0 | 0 | 4 |
| 1 | Molly Davis | | 20:28 | 1-3 | 0-1 | 1-2 | 1 | 4 | 5 | 2 | 2 | 3 | 4 | 1 | 0 | 1 | 0 | 1 |
| 44 | Addison O'Grady | | 20:25 | 4-9 | 0-0 | 1-3 | 2 | 2 | 4 | 2 | 2 | 9 | 3 | 0 | 1 | 0 | 1 | 1 |
| 2 | Taylor McCabe | | 16:35 | 0-5 | 0-4 | 0-0 | 0 | 3 | 3 | 0 | 0 | 0 | 0 | 2 | 0 | 0 | 0 | |
| 3 | Sydney Affolter | | 14:27 | 4-6 | 1-3 | 2-3 | 1 | 5 | 6 | 1 | 3 | 11 | 2 | 0 | 1 | 0 | 0 | 1 |
| 4 | Kylie Feuerbach | | 17:26 | 0-3 | 0-2 | 0-0 | 1 | 1 | 2 | 1 | 0 | 0 | 1 | 0 | 2 | 0 | 0 | |
| 13 | Kennise Johnson | | 03:49 | 0-1 | 0-1 | 0-0 | 0 | 0 | 0 | 0 | 0 | 0 | 0 | 0 | 1 | 0 | 0 | ١. |
| 23 | Jada Gyamfi | | 07:44 | 1-2 | 0-1 | 0-0 | 0 | 0 | 0 | 0 | 0 | 2 | 1 | 0 | 0 | 0 | 0 | 1 |
| Tear | n | | | | | | 0 | 2 | 2 | | | 0 | | 0 | | | | |
| Tota | ls | | | 40-73 | 6-28 | 16-21 | 11 | 35 | 46 | 8 | 21 | 102 | 28 | 7 | 12 | 2 | 2 | 5 |
| | | | | | | | | | | | | | Te | chni | ical | Foul | s::N | OI |

| +/- | | Shooti | ng By Pe | riod |
|-----|-----------------|--------|----------|-------|
| +/- | 1 st | FG% | 14-21 | 66.7% |
| 48 | | 3PT% | 3-7 | 42.9% |
| 31 | | FT% | 4-6 | 66.7% |
| 43 | 2 nd | FG% | 10-20 | 50.0% |
| 53 | | 3PT% | 1-8 | 12.5% |
| 45 | | FT% | 4-4 | 100% |
| 19 | 3 rd | FG% | 10-18 | 55.6% |
| 16 | Ш | 3PT% | 1-7 | 14.3% |
| 7 | | FT% | 4-5 | 80% |
| 15 | 4 th | FG% | 6-14 | 42.9% |
| 7 | | 3PT% | 1-6 | 16.7% |
| -4 | | FT% | 4-6 | 66.7% |
| 0 | GM | FG% | 40-73 | 54.8% |
| | | 3PT% | 6-28 | 21.4% |
| 56 | П | FT% | 16-21 | 76.2% |

| | | | | FG | 3P | FT | Re | bou | nds | Fo | uls | TP | • | то | от. | Blo | cks | , |
|------|------------------|---|-------|-------|-------|-----|----|-----|-----|----|-----|----|----|------|-------|-----|-------|-----|
| NO. | Name | | Min | M-A | M-A | M-A | OR | DR | тот | PF | FD | IP | AS | 10 | 51 | BS | BA | +/- |
| 4 | Rose Micheaux | F | 07:03 | 0-1 | 0-0 | 0-0 | 0 | 1 | 1 | 0 | 0 | 0 | 0 | 1 | 0 | 0 | 0 | -9 |
| 33 | Elizabeth Kitley | C | 39:39 | 7-16 | 0-0 | 2-2 | 5 | 11 | 16 | 1 | 6 | 16 | 3 | 2 | 1 | 3 | 0 | -4 |
| 5 | Georgia Amoore | G | 39:58 | 10-23 | 7-14 | 4-4 | 0 | 1 | 1 | 3 | 4 | 31 | 3 | 3 | 0 | 0 | 0 | -4 |
| 11 | Matilda Ekh | G | 31:16 | 3-11 | 1-7 | 0-0 | 3 | 4 | 7 | 4 | 4 | 7 | 3 | 1 | 1 | 0 | 0 | 5 |
| 22 | Cayla King | G | 17:41 | 2-9 | 2-6 | 0-0 | 0 | 0 | 0 | 4 | 1 | 6 | 1 | 1 | 0 | 1 | 1 | -2 |
| 20 | Olivia Summiel | | 33:16 | 1-7 | 0-4 | 0-0 | 1 | 7 | 8 | 3 | 1 | 2 | 0 | 1 | 0 | 1 | 1 | -3 |
| 1 | Carleigh Wenzel | | 17:24 | 4-4 | 2-2 | 1-2 | 0 | 1 | 1 | 5 | 2 | 11 | 0 | 1 | 0 | 1 | 0 | 7 |
| 10 | Carys Baker | | 13:22 | 1-1 | 1-1 | 0-0 | 0 | 0 | 0 | 4 | 0 | 3 | 0 | 2 | 0 | 0 | 0 | -10 |
| 13 | Clara Strack | | 00:21 | 0-0 | 0-0 | 0-0 | 1 | 0 | 1 | 0 | 0 | 0 | 0 | 0 | 0 | 0 | 0 | 0 |
| eam | 1 | | | | | | 3 | 2 | 5 | | | 0 | | 0 | | | | |
| otal | ls | | | 28-72 | 13-34 | 7-8 | 13 | 27 | 40 | 24 | 18 | 76 | 10 | 12 | 2 | 6 | 2 | -4 |
| | | | | | | • | | | | | | | т | echr | nical | Fou | ls::N | ON |

| | | Shooti | ng By Pe | eriod |
|-----|-----------------|--------|-----------|------------|
| - | 1 st | FG% | 7-18 | 38.9% |
| 9 | | 3PT% | 3-9 | 33.3% |
| 1 | | FT% | 1-1 | 100% |
| 1 | 2 nd | FG% | 4-14 | 28.6% |
| ; | | 3PT% | 2-7 | 28.6% |
| 2 | | FT% | 4-5 | 80% |
| 3 | 3 rd | FG% | 6-18 | 33.3% |
| - 1 | | зрт% | 2-6 | 33.3% |
| 0 | | FT% | 2-2 | 100% |
|) | 4 th | FG% | 11-22 | 50.0% |
| _ | | зрт% | 6-12 | 50.0% |
| ŀ | | FT% | 0-0 | 0% |
| ΝE | GM | FG% | 28-72 | 38.9% |
| | | зрт% | 13-34 | 38.2% |
| | | FT% | 7-8 | 87.5% |
| | | Dead | Ball Rebo | unds: 0, 0 |
| | | | | |

| | FDU | UI |
|------------------|---------------------------|---------------------------|
| Biggest lead | 0 (1 st 10:00) | 61 (4 th 3:48) |
| Best Scoring Run | 5(4 th 1:06) | 16(2 nd 4:32) |
| Lead Changes | (|) |
| Times Tied | | 1 |
| Time with Lead | 00:00 | 39:42 |

| Points from | FDU | UI | Perio | od b | v Pe | riod | Sco | orina |
|---------------|-----|----|-------|------|------|------|-----|-------|
| urnovers | 7 | 23 | | | | | | TOT |
| Paint | 16 | 66 | FDU | 47 | - | 13 | _ | 46 |
| Second Chance | 4 | 13 | FDU | 17 | / | 13 | 9 | 46 |
| ast Breaks | 1 | 20 | UI | 25 | 25 | 25 | 17 | 102 |
| Bench | 19 | 25 | OI. | 3 | 23 | 25 | | 102 |

| | UI | VT | | | | | | | | | |
|------------------|---------------------------|--------------------------|---------------|----|----|-----|-----|------|------|------|-------|
| | _ | | Points from | UI | VT | Per | iod | bv P | erio | d Sc | oring |
| Biggest lead | 12 (4 th 4:05) | 7 (2 nd 4:53) | Turnovers | 12 | 19 | | | | | | TOT |
| Best Scoring Run | 8(2 nd 2:55) | 8(1 st 2:15) | Paint | 42 | 20 | | | | | | |
| Lead Changes | 1 | 1 | Second Chance | 10 | 13 | UI | 15 | 18 | 20 | 27 | 80 |
| Times Tied | | 5 | Fast Breaks | 21 | 0 | VT | 40 | 14 | 16 | 28 | 76 |
| Time with Lead | 29:30 | 07:28 | Bench | 14 | 16 | VI | 18 | 14 | 16 | 28 | /6 |
| | • | | | | | | | | | | |

| lowa | - 94 | | Re | cord: 3 | 0 | | | | | | | | | | | | | | | | |
|------|-----------------|---|-------|---------|-------|-------|----|-----|------|----|-----|----|----|------|------|------|------|-----|---------|-----------|-----------|
| | | | | FG | 3P | FT | Re | bοι | ınds | Fo | uls | TD | AS | Τ0 | СТ | Blo | cks | +/- | Shoot | ing By Pe | eriod |
| NO. | Name | | Min | M-A | M-A | M-A | OR | DR | TOT | PF | FD | IP | AS | 10 | 31 | BS | ВА | +/- | 1st FG% | 7-19 | 36.89 |
| 45 | Hannah Stuelke | F | 11:55 | 6-9 | 1-1 | 3-5 | 3 | 4 | 7 | 3 | 6 | 16 | 1 | 2 | 0 | 1 | 0 | 20 | 3PT% | 2-12 | 16.79 |
| 1 | Molly Davis | G | 27:47 | 1-5 | 0-3 | 2-2 | 0 | 4 | 4 | 2 | 2 | 4 | 5 | 4 | 1 | 0 | 0 | 20 | FT% | 4-5 | 809 |
| 20 | Kate Martin | G | 24:04 | 4-8 | 0-3 | 1-2 | 0 | 8 | 8 | 2 | 1 | 9 | 0 | 0 | 1 | 0 | 1 | 30 | 2nd FG% | 6-13 | 46.29 |
| 22 | Caitlin Clark | G | 31:27 | 6-13 | 2-5 | 10-12 | 0 | 10 | 10 | 1 | 11 | 24 | 11 | 3 | 1 | 0 | 1 | 33 | 3PT% | 1-4 | 25.09 |
| 24 | Gabbie Marshall | G | 24:34 | 6-12 | 5-10 | 0-0 | 1 | 1 | 2 | 3 | 1 | 17 | 1 | 1 | 1 | 0 | 0 | 32 | FT% | 7-9 | 77.89 |
| 3 | Sydney Affolter | | 18:45 | 0-1 | 0-1 | 2-4 | 2 | 6 | 8 | 2 | 2 | 2 | 2 | 1 | 0 | 0 | 1 | 27 | 3rd FG% | 12-18 | 66.79 |
| 40 | Sharon Goodman | | 13:50 | 3-4 | 0-0 | 0-0 | 1 | 3 | 4 | 3 | 0 | 6 | 1 | 2 | 0 | 1 | 0 | 22 | 3PT% | 6-7 | 85.79 |
| 44 | Addison O'Grady | | 17:20 | 2-2 | 0-0 | 3-4 | 1 | 1 | 2 | 2 | 3 | 7 | 1 | 2 | 0 | 1 | 0 | 5 | FT% | 5-7 | 71.49 |
| 4 | Kylie Feuerbach | | 14:29 | 1-3 | 1-2 | 0-0 | 0 | 1 | 1 | 2 | 0 | 3 | 0 | 0 | 0 | 0 | 0 | 14 | 4th FG% | 6-10 | 60.09 |
| 2 | Taylor McCabe | | 09:46 | 2-2 | 2-2 | 0-0 | 0 | 2 | 2 | 4 | 0 | 6 | 0 | 1 | 0 | 0 | 0 | 4 | 3PT% | 2-4 | 50.09 |
| 23 | Jada Gyamfi | | 03:46 | 0-0 | 0-0 | 0-0 | 0 | 1 | 1 | 0 | 0 | 0 | 0 | 0 | 1 | 0 | 0 | -1 | FT% | 5-8 | 62.59 |
| 13 | Kennise Johnson | | 02:18 | 0-1 | 0-0 | 0-0 | 0 | 0 | 0 | 0 | 0 | 0 | 0 | 0 | 0 | 0 | 0 | -1 | GM FG% | 31-60 | 51.79 |
| Tear | n | | | | | | 1 | 3 | 4 | | | 0 | | 1 | | | | | 3PT% | 11-27 | 40.79 |
| Tota | ls | | | 31-60 | 11-27 | 21-29 | 9 | 44 | 53 | 24 | 26 | 94 | 22 | 17 | 5 | 3 | 3 | 41 | FT% | 21-29 | 72.49 |
| | | | | | | | | | | | | | Te | chni | ical | Foul | s::N | ONE | Dead | Ball Rebo | ounds: 8. |

| S | +/- | | Shooti | ng By Pe | eriod |
|----|-----|-----------------|--------|-----------|------------|
| Α | +/- | 1 st | FG% | 7-19 | 36.8% |
| 0 | 20 | | 3PT% | 2-12 | 16.7% |
|) | 20 | | FT% | 4-5 | 80% |
| 1 | 30 | 2 nd | FG% | 6-13 | 46.2% |
| 1 | 33 | | 3PT% | 1-4 | 25.0% |
|) | 32 | | FT% | 7-9 | 77.8% |
| 1 | 27 | 3 rd | FG% | 12-18 | 66.7% |
|) | 22 | Ш | 3PT% | 6-7 | 85.7% |
| 0 | 5 | | FT% | 5-7 | 71.4% |
| 0 | 14 | 4 th | FG% | 6-10 | 60.0% |
|) | 4 | П | 3PT% | 2-4 | 50.0% |
|) | -1 | | FT% | 5-8 | 62.5% |
|) | -1 | GM | FG% | 31-60 | 51.7% |
| | | | 3PT% | 11-27 | 40.7% |
| 3 | 41 | | FT% | 21-29 | 72.4% |
| NO | ONE | | Dead | Ball Rebo | unds: 8, 1 |
| | | | | | |

| (ans | as St 65 | | Red | cord: 3-4 |) | | | | | | | | | | | | | | _ |
|------|----------------|---|-------|-----------|------|------|----|-----|-----|----|-----|----|----|----|----|-----|-----|-----|----|
| | | | | FG | 3P | FT | Re | bou | nds | Fo | uls | ΤP | 40 | то | CT | Blo | cks | +/- | ıI |
| NO. | Name | | Min | M-A | M-A | M-A | OR | DR | TOT | PF | FD | IP | AS | 10 | 31 | BS | BA | +/- | П |
| 50 | Ayoka Lee | С | 27:20 | 9-14 | 0-0 | 4-4 | 4 | 8 | 12 | 3 | 3 | 22 | 0 | 0 | 1 | 2 | 0 | 6 | П |
| 3 | Jaelyn Glenn | G | 24:04 | 1-3 | 1-1 | 0-2 | 0 | 3 | 3 | 4 | 1 | 3 | 1 | 2 | 1 | 0 | 1 | 12 | П |
| 4 | Serena Sundell | G | 39:46 | 3-10 | 1-5 | 0-0 | 2 | 3 | 5 | 2 | 4 | 7 | 3 | 2 | 3 | 1 | 1 | 5 | П |
| 5 | Brylee Glenn | G | 10:36 | 1-3 | 0-1 | 0-0 | 0 | 0 | 0 | 2 | 0 | 2 | 1 | 2 | 0 | 0 | 0 | 3 | П |
| 12 | Gabby Gregory | G | 29:56 | 3-12 | 1-6 | 0-3 | 0 | 0 | 0 | 1 | 1 | 7 | 2 | 1 | 0 | 0 | 1 | 4 | П |
| 30 | Gisela Sanchez | | 16:05 | 2-8 | 0-3 | 0-0 | 2 | 3 | 5 | 4 | 0 | 4 | 2 | 1 | 1 | 0 | 0 | 2 | П |
| 11 | Taryn Sides | | 23:56 | 2-6 | 2-5 | 2-2 | 1 | 5 | 6 | 2 | 2 | 8 | 3 | 1 | 0 | 0 | 0 | 5 | П |
| 1 | Zyanna Walker | | 28:17 | 5-10 | 1-2 | 1-1 | 1 | 2 | 3 | 2 | 1 | 12 | 2 | 0 | 0 | 0 | 1 | -2 | П |
| Tear | n | | | • | | | 1 | 3 | 4 | | | 0 | | 0 | | | | | |
| Tota | ls | | | 26-66 | 6-23 | 7-12 | 11 | 27 | 38 | 20 | 12 | 65 | 14 | 9 | 6 | 3 | 4 | 7 | ıľ |

| | 000 | ing by re | |
|-----------------|------|-----------|-------|
| 1 st | FG% | 5-17 | 29.4% |
| | 3PT% | 3-8 | 37.5% |
| | FT% | 0-0 | 0% |
| 2 nd | FG% | 6-17 | 35.3% |
| | 3PT% | 2-5 | 40.0% |
| | FT% | 2-2 | 100% |
| 3 rd | FG% | 6-16 | 37.5% |
| | 3PT% | 0-5 | 0.0% |
| | FT% | 1-1 | 100% |
| 4 th | FG% | 9-16 | 56.3% |
| | 3PT% | 1-5 | 20.0% |
| | FT% | 4-9 | 44.4% |
| GM | FG% | 26-66 | 39.4% |
| | 3PT% | 6-23 | 26.1% |
| | FT% | 7-12 | 58.3% |

| JNI - | 53 | | He | cord: 1- | - | | | | | _ | | _ | | | _ | | | |
|-------|------------------|---|-------|----------|------|-------|----|----|-----|----|----|----|----|----|----|----|-----|-----|
| | | | | FG | 3P | FT | | | nds | Fo | | ТР | AS | то | ST | | cks | +/- |
| NO. | Name | | Min | M-A | M-A | M-A | OR | DR | TOT | PF | FD | | | | | BS | BA | |
| 42 | Grace Boffeli | F | 18:12 | 4-8 | 0-1 | 3-7 | 3 | 3 | 6 | 3 | 5 | 11 | 1 | 2 | 0 | 0 | 1 | -27 |
| 0 | Maya McDermott | G | 10:27 | 1-4 | 1-1 | 0-0 | 0 | 0 | 0 | 0 | 0 | 3 | 0 | 0 | 0 | 0 | 0 | -18 |
| 2 | Cailyn Morgan | G | 09:38 | 0-3 | 0-2 | 1-2 | 0 | 2 | 2 | 4 | 1 | 1 | 0 | 2 | 0 | 0 | 0 | -9 |
| 4 | Emerson Green | G | 25:09 | 1-12 | 1-4 | 1-2 | 1 | 2 | 3 | 1 | 3 | 4 | 0 | 0 | 2 | 0 | 0 | -27 |
| 24 | Kayba Laube | G | 22:50 | 0-6 | 0-5 | 0-0 | 1 | 0 | 1 | 3 | 0 | 0 | 0 | 1 | 2 | 1 | 0 | -33 |
| 13 | Shateah Wetering | | 24:54 | 2-6 | 0-1 | 0-0 | 0 | 2 | 2 | 3 | 0 | 4 | 1 | 1 | 0 | 1 | 0 | -26 |
| 14 | Riley Wright | | 28:31 | 5-10 | 0-2 | 4-9 | 3 | 4 | 7 | 2 | 5 | 14 | 0 | 2 | 4 | 0 | 0 | -19 |
| 22 | Taryn Wharton | | 26:23 | 3-8 | 0-0 | 3-3 | 1 | 3 | 4 | 3 | 4 | 9 | 1 | 1 | 1 | 1 | 1 | -29 |
| 32 | Rachael Heittola | | 23:15 | 0-6 | 0-2 | 2-4 | 2 | 1 | 3 | 5 | 2 | 2 | 1 | 0 | 0 | 0 | 1 | -15 |
| 23 | Bri Robinson | | 05:30 | 0-0 | 0-0 | 5-6 | 0 | 0 | 0 | 2 | 4 | 5 | 0 | 1 | 0 | 0 | 0 | 0 |
| 3 | Ellie Foster | | 03:46 | 0-1 | 0-1 | 0-0 | 0 | 0 | 0 | 0 | 0 | 0 | 0 | 0 | 0 | 0 | 0 | 0 |
| 33 | Katy Reyerson | | 01:25 | 0-0 | 0-0 | 0-0 | 0 | 0 | 0 | 0 | 0 | 0 | 0 | 0 | 0 | 0 | 0 | -2 |
| Геап | n | | | | | | 0 | 3 | 3 | | | 0 | | 0 | | | | |
| Tota | ls | | | 16-64 | 2-19 | 19-33 | 11 | 20 | 31 | 26 | 24 | 53 | 4 | 10 | 9 | 3 | 3 | -4 |

| +/- | Shoo | oting By Po | eriod |
|-------------|---------------------|-------------|-------------|
| T /- | 1st FG% | 4-18 | 22.2% |
| -27 | 3PT9 | 6 0-2 | 0.0% |
| -18 | FT% | 3-6 | 50% |
| -9 | 2 nd FG% | 3-17 | 17.6% |
| -27 | 3PT9 | 6 1-6 | 16.7% |
| -33 | FT% | 7-10 | 70% |
| -26 | 3 rd FG% | 5-14 | 35.7% |
| -19 | 3PT9 | 6 1-5 | 20.0% |
| -29 | FT% | 5-10 | 50% |
| -15 | 4th FG% | 4-15 | 26.7% |
| 0 | 3PT9 | 6 0-6 | 0.0% |
| 0 | FT% | 4-7 | 57.1% |
| -2 | GM FG% | 16-64 | 25.0% |
| | 3PT9 | 6 2-19 | 10.5% |
| -41 | FT% | 19-33 | 57.6% |
| ONE | Dea | d Ball Rebo | ounds: 6, 0 |

| Iowa | - 58 | Re | cord: 3- | -1 | | | | | | | | | | | | | | Dead |
|------|-------------------|-------|----------|------|-------|----|------|------|----|-----|----|----|------|------|-----|-------|-----|---------------------|
| | | | FG | 3P | FT | Re | ebou | ınds | Fo | uls | ΤP | 40 | то | СТ | Blo | cks | +/- | Shootin |
| NO. | Name | Min | M-A | M-A | M-A | OR | DR | TOT | PF | FD | IP | AS | 10 | 31 | BS | BA | +/- | 1st FG% |
| 45 | Hannah Stuelke F | 33:28 | 4-6 | 0-0 | 1-1 | 3 | 8 | 11 | 1 | 2 | 9 | 1 | 4 | 0 | 0 | 1 | -10 | 3PT% |
| 3 | Sydney Affolter G | 27:36 | 2-5 | 0-1 | 1-3 | 2 | 2 | 4 | 3 | 3 | 5 | 1 | 1 | 2 | 1 | 0 | 6 | FT% |
| 20 | Kate Martin | 20:19 | 0-3 | 0-2 | 0-0 | 3 | 5 | 8 | 4 | 2 | 0 | 1 | 3 | 0 | 2 | 0 | -15 | 2 nd FG% |
| 22 | Caitlin Clark G | 37:23 | 9-32 | 2-16 | 4-5 | 0 | 6 | 6 | 0 | 8 | 24 | 3 | 4 | 0 | 0 | 1 | -8 | 3PT% |
| 24 | Gabbie Marshall G | 24:04 | 1-4 | 0-1 | 0-0 | 1 | 2 | 3 | 2 | 1 | 2 | 3 | 1 | 1 | 0 | 0 | -5 | FT% |
| 40 | Sharon Goodman | 18:22 | 2-3 | 0-0 | 2-4 | 4 | 4 | 8 | 0 | 2 | 6 | 0 | 1 | 1 | 0 | 0 | -4 | 3rd FG% |
| 1 | Molly Davis | 21:22 | 3-3 | 0-0 | 4-5 | 0 | 1 | 1 | 0 | 2 | 10 | 0 | 1 | 0 | 0 | 0 | 0 | 3PT% |
| 4 | Kylie Feuerbach | 05:18 | 0-2 | 0-1 | 0-0 | 0 | 0 | 0 | 0 | 0 | 0 | 0 | 0 | 0 | 0 | 1 | -3 | FT% |
| 44 | Addison O'Grady | 12:08 | 1-3 | 0-0 | 0-0 | 1 | 3 | 4 | 2 | 0 | 2 | 0 | 0 | 1 | 1 | 0 | 4 | 4th FG% |
| Tear | n | | | | | 1 | 1 | 2 | | | 0 | | 1 | | • | | | 3PT% |
| Tota | ls | | 22-61 | 2-21 | 12-18 | 15 | 32 | 47 | 12 | 20 | 58 | 9 | 16 | 5 | 4 | 3 | -7 | FT% |
| | | | | | | | | | | | | T | echn | ical | Fou | ls::N | ONE | GM FG% 3PT% |

| cks | +/- | | Shooti | ng By Pe | eriod |
|------|-----|-----------------|--------|----------|-------|
| ВА | +/- | 1 st | FG% | 4-16 | 25.0% |
| 1 | -10 | | 3PT% | 0-5 | 0.0% |
| 0 | 6 | | FT% | 5-7 | 71.4% |
| 0 | -15 | 2 nd | FG% | 8-19 | 42.1% |
| 1 | -8 | | 3PT% | 1-5 | 20.0% |
| 0 | -5 | | FT% | 0-1 | 0% |
| 0 | -4 | 3 rd | FG% | 4-10 | 40.0% |
| 0 | 0 | | зрт% | 1-4 | 25.0% |
| 1 | -3 | | FT% | 5-6 | 83.3% |
| 0 | 4 | 4 th | FG% | 6-16 | 37.5% |
| | | | 3PT% | 0-7 | 0.0% |
| 3 | -7 | | FT% | 2-4 | 50% |
| s::N | ONE | GM | FG% | 22-61 | 36.1% |
| | | | 3PT% | 2-21 | 9.5% |
| | | | FT% | 12-18 | 66.7% |

| | UIA | UNI |
|------------------|---------------------------|---------------------------|
| Biggest lead | 44 (4 th 2:43) | 0 (1 st 10:00) |
| Best Scoring Run | 11(3 rd 8:15) | 6(3 rd 7:32) |
| Lead Changes | (|) |
| Times Tied | (|) |
| Time with Lead | 39:15 | 00:00 |

| Points from | UIA | UNI | Peri | od l | by P | erioc | Sc | oring |
|---------------|-----|-----|-------|------|------|-------|-----|-------|
| Turnovers | 11 | 11 | | 1st | 2nd | 3rd | 4th | TOT |
| Paint | 40 | 24 | UIA | - | | | | ٠. |
| Second Chance | 18 | 3 | UIA | 20 | 20 | 35 | 19 | 94 |
| Fast Breaks | 20 | 1 | | - 1 | | | 10 | |
| Bench | 24 | 34 | UNI 1 | 11 | 14 | 16 | 12 | 53 |

| | KSU | UI | | |
|------------------|--------------------------|--------------------------|---------------|-----|
| | | | Points from | KSU |
| Biggest lead | 7 (3 rd 5:58) | 6 (4 th 9:04) | Turnovers | 14 |
| Best Scoring Run | 12(4th 0:02) | 13(4th 9:04) | Paint | 32 |
| Lead Changes | ę |) | Second Chance | 18 |
| Times Tied | 8 | | Fast Breaks | 4 |
| Time with Lead | 18:05 | 13:21 | Bench | 24 |
| | | | | |

| ints from | KSU | ij | Per | iod b | y Pe | riod | Sco | oring |
|-------------|-----|----|-----|-------|------|------|-----|-------|
| irnovers | 14 | 5 | | 1st | 2nd | 3rd | 4th | TOT |
| int | 32 | 30 | KSI | | 40 | 40 | | 05 |
| cond Chance | 18 | 9 | KSI | 13 | 16 | 13 | 23 | 65 |
| st Breaks | 4 | 2 | UI | 10 | 17 | 14 | 14 | F0 |
| ench | 24 | 18 | U | 13 | 17 | 14 | 14 | 36 |



— @IOWAWBB STATS

BOX SCORES (GAMES 5-8)

| | | | | FG | 3P | FT | Re | bou | nds | Fo | uls | TP | : | то | | Blo | cks | |
|------|-------------------|---|-------|-------|------|-------|----|-----|-----|----|-----|----|----|----|----|-----|-----|-----|
| NO. | Name | | Min | M-A | M-A | M-A | OR | DR | TOT | PF | FD | IP | AS | 10 | SI | BS | BA | +/- |
| 14 | Anna Miller | F | 26:08 | 5-10 | 1-5 | 4-4 | 1 | 9 | 10 | 1 | 4 | 15 | 2 | 5 | 1 | 2 | 0 | -10 |
| 32 | Courtney Becker | F | 27:36 | 5-5 | 0-0 | 0-0 | 2 | 0 | 2 | 0 | 2 | 10 | 3 | 1 | 0 | 0 | 0 | -15 |
| 43 | Grace Berg | F | 29:45 | 8-12 | 1-4 | 2-2 | 1 | 3 | 4 | 2 | 1 | 19 | 5 | 5 | 0 | 1 | 0 | -21 |
| 3 | Taylor McAulay | G | 23:48 | 4-10 | 0-3 | 2-3 | 5 | 3 | 8 | 0 | 3 | 10 | 4 | 2 | 2 | 0 | 0 | -5 |
| 10 | Katie Dinnebier | G | 24:60 | 6-12 | 1-5 | 2-2 | 0 | 1 | 1 | 1 | 3 | 15 | 4 | 3 | 1 | 0 | 0 | -7 |
| 4 | Shannon Fornshell | | 13:16 | 2-6 | 1-5 | 0-0 | 1 | 1 | 2 | 3 | 1 | 5 | 0 | 1 | 0 | 0 | 0 | -11 |
| 12 | Ashley Ilams | | 16:38 | 1-4 | 1-4 | 0-0 | 0 | 2 | 2 | 0 | 0 | 3 | 0 | 3 | 0 | 0 | 0 | -13 |
| 24 | Anna Brown | | 18:48 | 2-5 | 2-4 | 2-2 | 0 | 0 | 0 | 1 | 1 | 8 | 4 | 1 | 1 | 0 | 1 | -20 |
| 21 | Ava Hawthorne | | 15:00 | 2-3 | 1-1 | 0-0 | 0 | 0 | 0 | 2 | 0 | 5 | 1 | 0 | 0 | 0 | 0 | -16 |
| 22 | Brooklin Dailey | | 02:32 | 0-1 | 0-0 | 0-0 | 0 | 0 | 0 | 0 | 0 | 0 | 0 | 0 | 0 | 0 | 1 | 3 |
| 1 | Hannah Nilges | | 01:29 | 0-0 | 0-0 | 0-0 | 0 | 1 | 1 | 0 | 0 | 0 | 0 | 0 | 0 | 0 | 0 | 0 |
| Tear | n | | | | | | 3 | 1 | 4 | | | 0 | | 1 | | | | |
| Γota | ls | | | 35-68 | 8-31 | 12-13 | 13 | 21 | 34 | 10 | 15 | 90 | 23 | 22 | 5 | 3 | 2 | -23 |

Shooting By Period

1** FG% 10-19 52-5%

5PT% 2-8 2-5.0%

5PT% 2-2 100%

2** FG% 7-15 46.7%

3PT% 1-5 20.0%

3** FG% 10-20 50.0%

3** FT% 2-3 66.7%

4** FG% 8-14 57.1%

3** FT% 2-5 40.0%

FT% 6-100%

GM FG% 35-68 51.5%

3** SF% 12-3%

Dead BM Rebounds: 0.0

| | | | | FG | 3P | FT | Re | bοι | ınds | Fo | uls | 1 | | | | Blo | cks | |
|------|------------------------|---|-------|-------|------|-------|----|-----|------|----|-----|----|----|------|------|-----|-------|-----|
| NO. | Name | | Min | M-A | M-A | M-A | OR | DR | тот | PF | FD | TP | AS | то | ST | BS | BA | +/- |
| 30 | Renna Schwieterman | F | 22:39 | 1-3 | 1-3 | 0-0 | 0 | 2 | 2 | 1 | 0 | 3 | 2 | 4 | 1 | 0 | 0 | -20 |
| 1 | Shayla Sellers | G | 14:29 | 2-6 | 1-2 | 0-0 | 2 | 2 | 4 | 5 | 1 | 5 | 1 | 4 | 0 | 0 | 1 | -20 |
| 5 | Audra Emmerson | G | 31:06 | 3-7 | 2-5 | 0-0 | 0 | 2 | 2 | 1 | 0 | 8 | 1 | 1 | 1 | 0 | 0 | -31 |
| 12 | Destinee Marshall | G | 16:35 | 1-4 | 1-1 | 0-0 | 0 | 0 | 0 | 1 | 0 | 3 | 0 | 1 | 1 | 0 | 0 | -21 |
| 13 | Amellia Bromenschenkel | G | 32:09 | 6-11 | 2-5 | 2-2 | 1 | 5 | 6 | 1 | 1 | 16 | 2 | 1 | 0 | 0 | 1 | -38 |
| 4 | Ryin Ott | | 18:00 | 1-4 | 1-3 | 0-0 | 1 | 2 | 3 | 2 | 1 | 3 | 0 | 1 | 0 | 0 | 1 | -14 |
| 14 | Erin Woodson | | 24:25 | 3-11 | 0-3 | 6-6 | 2 | 2 | 4 | 3 | 3 | 12 | 1 | 1 | 0 | 0 | 1 | -21 |
| 32 | Sydney Graber | | 15:29 | 1-4 | 0-0 | 0-0 | 2 | 2 | 4 | 3 | 2 | 2 | 2 | 1 | 2 | 0 | 2 | -14 |
| 0 | Klea Kaci | | 18:13 | 2-11 | 1-7 | 2-2 | 1 | 0 | 1 | 0 | 1 | 7 | 1 | 5 | 0 | 1 | 1 | -7 |
| 3 | Lauryn Stover | | 06:55 | 0-3 | 0-0 | 0-0 | 1 | 0 | 1 | 2 | 0 | 0 | 0 | 0 | 0 | 0 | 1 | -9 |
| Tear | n | | | | | | 3 | 1 | 4 | | | 0 | | 0 | | | | _ |
| Tota | ls | | | 20-64 | 9-29 | 10-10 | 13 | 18 | 31 | 19 | 9 | 59 | 10 | 19 | 5 | 1 | 8 | -39 |
| | | | | | | | | | | - | | | Te | echn | ical | Fou | ls::N | ONI |

| +/- | | Shooti | ng By P | eriod |
|-----|-----------------|--------|---------|--------|
| +/- | 1 st | FG% | 7-14 | 50.0% |
| -20 | | 3PT% | 4-8 | 50.0% |
| -20 | | FT% | 2-2 | 100% |
| -31 | 2 nd | FG% | 6-18 | 33.3% |
| -21 | | 3PT% | 2-6 | 33.3% |
| -38 | | FT% | 2-2 | 100% |
| -14 | 3 rd | FG% | 2-18 | 11.1% |
| -21 | Ш | 3PT% | 2-12 | 16.7% |
| -14 | | FT% | 0-0 | 0% |
| -7 | 4 th | FG% | 5-14 | 35.7% |
| -9 | | 3PT% | 1-3 | 33.3% |
| | | FT% | 6-6 | 100% |
| -39 | GM | FG% | 20-64 | 31.3% |
| ONE | 1 | 3PT% | 9-29 | 31.0% |
| | | FT% | 10-10 | 100.0% |

| | | | | FG | 3P | FT | Re | bou | ınds | Fo | uls | 1 | | | ~= | Blo | cks | |
|------|-----------------|---|-------|-------|-------|-------|----|-----|------|----|-----|-----|----|----|----|-----|-----|-----|
| NO. | Name | | Min | M-A | M-A | M-A | OR | DR | тот | PF | FD | TP | AS | 10 | SI | BS | ВА | +/- |
| 45 | Hannah Stuelke | F | 13:02 | 2-3 | 0-0 | 0-0 | 1 | 0 | 1 | 2 | 0 | 4 | 1 | 1 | 1 | 0 | 0 | -3 |
| 1 | Molly Davis | G | 27:27 | 4-6 | 2-2 | 0-0 | 0 | 0 | 0 | 1 | 0 | 10 | 3 | 1 | 0 | 0 | 0 | 9 |
| 20 | Kate Martin | G | 24:08 | 10-12 | 3-4 | 2-2 | 1 | 3 | 4 | 2 | 1 | 25 | 3 | 3 | 1 | 0 | 0 | 12 |
| 22 | Caitlin Clark | G | 30:29 | 14-22 | 5-11 | 2-2 | 0 | 6 | 6 | 2 | 3 | 35 | 10 | 3 | 7 | 0 | 1 | 25 |
| 24 | Gabbie Marshall | G | 22:56 | 0-3 | 0-3 | 0-0 | 0 | 1 | 1 | 0 | 0 | 0 | 2 | 0 | 1 | 0 | 0 | 12 |
| 3 | Sydney Affolter | | 21:12 | 2-3 | 0-0 | 1-2 | 0 | 4 | 4 | 1 | 2 | 5 | 4 | 0 | 4 | 0 | 1 | 28 |
| 40 | Sharon Goodman | | 15:18 | 7-11 | 0-0 | 1-1 | 2 | 1 | 3 | 5 | 2 | 15 | 0 | 2 | 1 | 1 | 0 | 21 |
| 4 | Kylie Feuerbach | | 18:49 | 2-2 | 1-1 | 2-2 | 0 | 0 | 0 | 0 | 1 | 7 | 0 | 1 | 1 | 0 | 0 | 10 |
| 44 | Addison O'Grady | | 10:17 | 1-4 | 0-0 | 2-2 | 0 | 3 | 3 | 1 | 1 | 4 | 3 | 1 | 0 | 0 | 1 | 0 |
| 2 | Taylor McCabe | | 11:18 | 2-3 | 2-3 | 0-0 | 0 | 1 | 1 | 0 | 0 | 6 | 1 | 0 | 0 | 1 | 0 | 7 |
| 13 | Kennise Johnson | | 02:32 | 0-0 | 0-0 | 0-0 | 0 | 0 | 0 | 1 | 0 | 0 | 0 | 0 | 0 | 0 | 0 | -3 |
| 23 | Jada Gyamfi | | 02:32 | 1-1 | 0-0 | 0-0 | 0 | 0 | 0 | 0 | 0 | 2 | 0 | 0 | 0 | 0 | 0 | -3 |
| Tean | n | | | | | | 1 | 2 | 3 | | | 0 | | 1 | | | | |
| Γota | ls | | | 45-70 | 13-24 | 10-11 | 5 | 21 | 26 | 15 | 10 | 113 | 27 | 13 | 16 | 2 | 3 | 23 |

| +/- | | | ng By Pe | riod |
|-----|-----------------|------|-----------|------------|
| T/- | 1 st | FG% | 15-20 | 75.0% |
| ယံ | | 3PT% | 4-7 | 57.1% |
| 9 | | FT% | 3-4 | 75% |
| 12 | 2 nd | FG% | 11-20 | 55.0% |
| 25 | | 3PT% | 2-6 | 33.3% |
| 12 | | FT% | 3-3 | 100% |
| 28 | 3 rd | FG% | 10-17 | 58.8% |
| 21 | | зрт% | 4-6 | 66.7% |
| 10 | | FT% | 0-0 | 0% |
| 0 | 4 th | FG% | 9-13 | 69.2% |
| 7 | | зрт% | 3-5 | 60.0% |
| -3 | | FT% | 4-4 | 100% |
| -3 | GM | FG% | 45-70 | 64.3% |
| | | 3PT% | 13-24 | 54.2% |
| 23 | | FT% | 10-11 | 90.9% |
| NE | | Dead | Ball Rebo | unds: 0, 0 |

| | | | | FG | 3P | FT | Do | hou | nds | Eο | uls | | | | | Blo | cke | |
|------|-----------------|---|-------|-------|-------|-------|----|-----|-----|----|-----|----|----|----|----|-----|-----|-----|
| NO. | Name | | Min | M-A | M-A | M-A | | | TOT | | FD | TP | AS | то | ST | BS | BA | +/- |
| 45 | Hannah Stuelke | F | 16:08 | 6-10 | 0-0 | 1-1 | 3 | 5 | 8 | 1 | 2 | 13 | 0 | 1 | 1 | 0 | 1 | 16 |
| 1 | Molly Davis | G | 26:36 | 1-4 | 0-3 | 0-0 | 2 | 1 | 3 | 1 | 2 | 2 | 3 | 0 | 1 | 0 | 0 | 36 |
| 20 | Kate Martin | G | 20:45 | 4-4 | 1-1 | 0-0 | 2 | 3 | 5 | 0 | 0 | 9 | 3 | 2 | 0 | 3 | 0 | 25 |
| 22 | Caitlin Clark | G | 22:30 | 8-13 | 6-9 | 7-9 | 0 | 3 | 3 | 1 | 6 | 29 | 8 | 5 | 3 | 0 | 0 | 32 |
| 24 | Gabbie Marshall | G | 26:39 | 2-5 | 2-4 | 0-0 | 0 | 0 | 0 | 1 | 0 | 6 | 3 | 2 | 2 | 0 | 0 | 34 |
| 3 | Sydney Affolter | | 19:44 | 2-4 | 0-0 | 3-4 | 2 | 7 | 9 | 1 | 2 | 7 | 1 | 0 | 1 | 1 | 0 | 9 |
| 40 | Sharon Goodman | | 10:50 | 6-7 | 0-0 | 4-7 | 2 | 1 | 3 | 1 | 4 | 16 | 1 | 0 | 1 | 0 | 0 | 22 |
| 4 | Kylie Feuerbach | | 20:33 | 0-6 | 0-5 | 0-0 | 0 | 4 | 4 | 0 | 0 | 0 | 1 | 0 | 0 | 0 | 0 | 7 |
| 2 | Taylor McCabe | | 13:32 | 1-4 | 1-4 | 2-2 | 0 | 0 | 0 | 1 | 1 | 5 | 1 | 1 | 0 | 0 | 0 | 8 |
| 44 | Addison O'Grady | | 08:19 | 2-2 | 0-0 | 0-0 | 0 | 2 | 2 | 1 | 0 | 4 | 0 | 1 | 0 | 2 | 0 | 2 |
| 23 | Jada Gyamfi | | 06:12 | 2-3 | 1-1 | 0-0 | 1 | 1 | 2 | 0 | 1 | 5 | 1 | 1 | 0 | 1 | 0 | 1 |
| 34 | AJ Ediger | | 04:43 | 0-0 | 0-0 | 0-0 | 0 | 0 | 0 | 2 | 0 | 0 | 0 | 2 | 1 | 1 | 0 | -1 |
| 13 | Kennise Johnson | | 03:29 | 1-1 | 0-0 | 0-0 | 0 | 1 | 1 | 0 | 1 | 2 | 0 | 1 | 0 | 0 | 0 | 0 |
| Tear | n | | | | | | 1 | 2 | 3 | | | 0 | | 0 | | | | |
| Tota | ıls | | | 35-63 | 11-27 | 17-23 | 13 | 30 | 43 | 10 | 19 | 98 | 22 | 16 | 10 | 8 | 1 | 39 |

| | Shoot | ing By Pe | eriod |
|----|---------------------|-----------|-------|
| /- | 1st FG% | 10-18 | 55.6% |
| 6 | 3PT% | 3-6 | 50.0% |
| 16 | FT% | 7-10 | 70% |
| 29 | 2 nd FG% | 9-16 | 56.3% |
| 32 | 3PT% | 3-7 | 42.9% |
| 34 | FT% | 1-1 | 100% |
| 9 | 3rd FG% | 6-12 | 50.0% |
| 2 | 3PT% | 2-7 | 28.6% |
| 7 | FT% | 8-10 | 80% |
| В | 4th FG% | 10-17 | 58.8% |
| 2 | 3PT% | 3-7 | 42.9% |
| 1 | FT% | 1-2 | 50% |
| 1 | GM FG% | 35-63 | 55.6% |
| 0 | 3PT% | 11-27 | 40.7% |
| | FT% | 17-23 | 73.9% |

| | DRK | UI |
|------------------|-------------------------|---------------------------|
| Biggest lead | 4 (1st 6:26) | 28 (4 th 6:17) |
| Best Scoring Run | 5(3 rd 8:41) | 12(2 nd 0:00) |
| Lead Changes | | 4 |
| Times Tied | | 7 |
| Time with Lead | 02:14 | 35:26 |

| Points from | DRK | J | Perio | od b | y Pe | riod | Sco | ring |
|---------------|-----|----|-------|------|------|------|-----|------|
| urnovers | 14 | 29 | | 1st | 2nd | 3rd | 4th | TOT |
| Paint | 52 | 60 | DRK | ٠. | | | | 90 |
| Second Chance | 15 | 11 | DHK | 24 | 17 | 25 | 24 | 90 |
| ast Breaks | 17 | 29 | | 07 | 07 | 0.4 | 0.5 | 113 |
| Bench | 21 | 39 | UI | 3/ | 21 | 24 | 25 | 113 |

| | PFW | IOW |
|------------------|--------------|---------------------------|
| Biggest lead | 1 (1st 9:34) | 44 (4 th 7:10) |
| Best Scoring Run | 7(4th 0:42) | 22(4 th 7:10) |
| Lead Changes | | 4 |
| Times Tied | | 3 |
| Time with Lead | 00:42 | 38:10 |

| oints from | PFW | IOW | | | | | | | | | | | |
|--------------|-----|-----|--|-----|-----|-----|-----|-----|-----|--|--|--|--|
| ırnovers | 11 | 24 | | | 1st | 2nd | 3rd | 4th | TOT | | | | |
| aint | 18 | 44 | | PFW | 00 | 40 | _ | 17 | 59 | | | | |
| econd Chance | 7 | 19 | | PFW | 20 | 16 | ь | 17 | 59 | | | | |
| st Breaks | 2 | 4 | | IOW | 20 | 22 | 22 | 24 | 00 | | | | |
| ench | 24 | 39 | | IOW | 30 | 22 | 22 | 24 | 98 | | | | |

| owa | - 100 | | Re | cord: 6- | 1 | | | | | | | | | | | | | |
|------|-----------------|---|-------|----------|-------|------|----|-----|------|----|-----|-----|----|-----|------|-----|-------|-----|
| | | | | FG | 3P | FT | Re | bou | ınds | Fo | uls | TP | AS | то | от | Blo | cks | +/ |
| NO. | Name | | Min | M-A | M-A | M-A | OR | DR | TOT | PF | FD | IP | AS | 10 | 51 | BS | BA | +/ |
| 40 | Sharon Goodman | С | 17:44 | 3-3 | 0-0 | 2-2 | 1 | 4 | 5 | 2 | 2 | 8 | 1 | 1 | 0 | 1 | 0 | 30 |
| 1 | Molly Davis | G | 26:11 | 3-4 | 0-1 | 1-1 | 1 | 4 | 5 | 2 | 1 | 7 | 6 | 4 | 0 | 0 | 0 | 42 |
| 20 | Kate Martin | G | 18:43 | 5-10 | 1-4 | 0-0 | 2 | 3 | 5 | 0 | 1 | 11 | 6 | 0 | 1 | 1 | 0 | 40 |
| 22 | Caitlin Clark | G | 25:33 | 7-14 | 4-8 | 3-4 | 2 | 4 | 6 | 1 | 7 | 21 | 6 | 6 | 0 | 0 | 0 | 42 |
| 24 | Gabbie Marshall | G | 23:03 | 4-5 | 4-5 | 0-0 | 0 | 1 | 1 | 0 | 0 | 12 | 1 | 1 | 1 | 0 | 0 | 47 |
| 3 | Sydney Affolter | | 17:48 | 4-4 | 3-3 | 1-1 | 0 | 4 | 4 | 1 | 2 | 12 | 1 | 3 | 1 | 0 | 0 | 21 |
| 44 | Addison O'Grady | | 13:21 | 2-3 | 0-0 | 0-0 | 1 | 3 | 4 | 4 | 0 | 4 | 1 | 1 | 0 | 0 | 0 | 20 |
| 4 | Kylie Feuerbach | | 20:30 | 2-5 | 2-4 | 1-2 | 1 | 2 | 3 | 1 | 1 | 7 | 1 | 3 | 0 | 0 | 0 | 2 |
| 2 | Taylor McCabe | | 13:59 | 6-7 | 6-7 | 0-0 | 0 | 1 | 1 | 1 | 1 | 18 | 0 | 3 | 1 | 0 | 0 | -15 |
| 23 | Jada Gyamfi | | 07:03 | 0-3 | 0-1 | 0-0 | 1 | 1 | 2 | 3 | 0 | 0 | 0 | 1 | 0 | 0 | 0 | -14 |
| 34 | AJ Ediger | | 08:55 | 0-1 | 0-0 | 0-0 | 1 | 3 | 4 | 3 | 3 | 0 | 0 | 1 | 0 | 0 | 0 | -12 |
| 13 | Kennise Johnson | | 07:10 | 0-0 | 0-0 | 0-0 | 0 | 0 | 0 | 1 | 0 | 0 | 2 | 0 | 0 | 0 | 0 | -13 |
| Tear | n | | | | | | 1 | 2 | 3 | | | 0 | | 0 | | | | |
| Tota | ls | | | 36-59 | 20-33 | 8-10 | 11 | 32 | 43 | 19 | 18 | 100 | 25 | 24 | 4 | 2 | 0 | 38 |
| | | | | | | | | | | | | | Te | chn | ical | Fou | ls::N | ON |

| /- | Shooti | ng By Pe | riod |
|----|---------------------|----------|-------|
| - | 1st FG% | 9-16 | 56.3% |
| 0 | 3PT% | 5-10 | 50.0% |
| 2 | FT% | 3-3 | 100% |
| 0 | 2 nd FG% | 12-18 | 66.7% |
| 2 | 3PT% | 3-5 | 60.0% |
| 7 | FT% | 2-3 | 66.7% |
| 1 | 3rd FG% | 7-13 | 53.8% |
| 0 | 3PT% | 5-9 | 55.6% |
| : | FT% | 2-2 | 100% |
| 5 | 4th FG% | 8-12 | 66.7% |
| 4 | 3PT% | 7-9 | 77.8% |
| 2 | FT% | 1-2 | 50% |
| 3 | GM FG% | 36-59 | 61.0% |
| | 3PT% | 20-33 | 60.6% |
| 8 | FT% | 8-10 | 80.0% |

| owa | - 77 | | Re | cord: 7- | 1 | | | | | | | | | | | | | |
|------|-----------------|---|-------|----------|-------|-------|----|-----|-----|----|-----|-----|----|----|----|-----|-----|-----|
| | | | | FG | 3P | FT | Re | bou | nds | Fo | uls | TP | AS | то | СТ | Blo | cks | +/- |
| NO. | Name | | Min | M-A | M-A | M-A | OR | DR | TOT | PF | FD | 11- | AS | 10 | 31 | BS | BA | +/- |
| 40 | Sharon Goodman | C | 17:50 | 4-6 | 0-0 | 0-0 | 1 | 5 | 6 | 5 | 1 | 8 | 0 | 1 | 0 | 1 | 0 | -1 |
| 1 | Molly Davis | G | 35:10 | 5-9 | 1-2 | 2-2 | 0 | 4 | 4 | 1 | 1 | 13 | 4 | 0 | 1 | 0 | 0 | 2 |
| 20 | Kate Martin | G | 35:23 | 4-6 | 2-4 | 1-2 | 3 | 7 | 10 | 1 | 2 | 11 | 1 | 1 | 1 | 0 | 0 | 10 |
| 22 | Caitlin Clark | G | 38:51 | 10-25 | 7-16 | 5-8 | 1 | 4 | 5 | 1 | 7 | 32 | 6 | 2 | 3 | 0 | 0 | 9 |
| 24 | Gabbie Marshall | G | 31:37 | 1-7 | 1-6 | 0-0 | 0 | 0 | 0 | 0 | 1 | 3 | 1 | 1 | 0 | 0 | 0 | 1 |
| 3 | Sydney Affolter | | 14:35 | 0-3 | 0-2 | 1-2 | 0 | 3 | 3 | 3 | 1 | 1 | 1 | 0 | 1 | 0 | 1 | 1 |
| 44 | Addison O'Grady | | 14:16 | 2-5 | 0-0 | 2-2 | 0 | 2 | 2 | 3 | 2 | 6 | 0 | 0 | 0 | 0 | 1 | 17 |
| 4 | Kylie Feuerbach | | 07:56 | 1-2 | 1-1 | 0-0 | 0 | 0 | 0 | 0 | 0 | 3 | 0 | 0 | 0 | 0 | 0 | 5 |
| 34 | AJ Ediger | | 01:36 | 0-0 | 0-0 | 0-0 | 0 | 0 | 0 | 0 | 0 | 0 | 0 | 1 | 0 | 0 | 0 | -5 |
| 2 | Taylor McCabe | | 02:46 | 0-1 | 0-1 | 0-0 | 0 | 0 | 0 | 0 | 0 | 0 | 0 | 0 | 0 | 0 | 0 | -4 |
| Tear | n | | | | | | 3 | 2 | 5 | | | 0 | | 0 | | | | |
| Tota | ls | | | 27-64 | 12-32 | 11-16 | 8 | 27 | 35 | 14 | 15 | 77 | 13 | 6 | 6 | 1 | 2 | 7 |

| | Shooti | ng By Pe | riod |
|-----------------|--------|----------|-------|
| 1 st | FG% | 9-18 | 50.0% |
| | зрт% | 4-9 | 44.4% |
| | FT% | 5-6 | 83.3% |
| 2 nd | FG% | 5-15 | 33.3% |
| | зрт% | 2-8 | 25.0% |
| | FT% | 0-0 | 0% |
| 3 rd | FG% | 9-17 | 52.9% |
| | 3PT% | 4-9 | 44.4% |
| | FT% | 2-2 | 100% |
| 4 th | FG% | 4-14 | 28.6% |
| | зрт% | 2-6 | 33.3% |
| | FT% | 4-8 | 50% |
| GM | FG% | 27-64 | 42.2% |
| | 3PT% | 12-32 | 37.5% |
| | FT% | 11-16 | 68.8% |

| GCU | - 62 | | Re | cord: 4- | 2 | | | | | | | | | | | | | |
|------|------------------|---|-------|----------|------|-------|----|-----|-----|----|-----|-----|----|----|----|-----|-----|-----|
| | | | | FG | 3P | FT | Re | bou | nds | Fo | uls | TP | 40 | то | ст | Blo | cks | +/- |
| NO. | Name | | Min | M-A | M-A | M-A | OR | DR | TOT | PF | FD | 11- | AS | 10 | 31 | BS | BA | +/- |
| 5 | Ajulu Thatha | F | 17:15 | 1-7 | 0-3 | 6-6 | 2 | 1 | 3 | 1 | 3 | 8 | 0 | 0 | 1 | 0 | 1 | -13 |
| 24 | Uju Ezeudu | F | 18:43 | 2-6 | 1-2 | 4-4 | 1 | 2 | 3 | 2 | 2 | 9 | 0 | 3 | 4 | 0 | 0 | -23 |
| 2 | Sofia Persson | G | 17:55 | 1-1 | 0-0 | 0-0 | 0 | 0 | 0 | 2 | 0 | 2 | 1 | 2 | 1 | 0 | 0 | -16 |
| 4 | Dolly Cairns | G | 22:44 | 5-10 | 3-7 | 0-0 | 0 | 0 | 0 | 1 | 0 | 13 | 0 | 3 | 1 | 0 | 0 | -42 |
| 11 | Maddie Antenucci | G | 23:45 | 1-4 | 0-1 | 0-0 | 0 | 3 | 3 | 1 | 1 | 2 | 0 | 2 | 1 | 0 | 0 | -38 |
| 21 | Kierra Adams | | 18:23 | 0-3 | 0-2 | 0-0 | 0 | 1 | 1 | 3 | 1 | 0 | 2 | 2 | 0 | 0 | 0 | -19 |
| 22 | Brylee Bartram | | 17:54 | 0-5 | 0-5 | 0-0 | 0 | 0 | 0 | 0 | 0 | 0 | 0 | 0 | 0 | 0 | 0 | -25 |
| 12 | Alyssa Jimenez | | 13:45 | 1-3 | 1-3 | 2-2 | 0 | 0 | 0 | 1 | 1 | 5 | 0 | 1 | 3 | 0 | 0 | -15 |
| 3 | Cerina Rolle | | 16:07 | 3-5 | 1-2 | 0-0 | 2 | 0 | 2 | 1 | 2 | 7 | 2 | 2 | 2 | 0 | 0 | 5 |
| 20 | Maca Retamales | | 17:55 | 5-10 | 1-5 | 5-8 | 0 | 2 | 2 | 1 | 9 | 16 | 1 | 1 | 0 | 0 | 1 | -2 |
| 14 | Shekinah Guthrie | | 09:37 | 0-2 | 0-0 | 0-0 | 1 | 1 | 2 | 5 | 0 | 0 | 0 | 0 | 0 | 0 | 0 | -6 |
| 10 | Jordan Campbell | | 05:57 | 0-1 | 0-1 | 0-0 | 0 | 0 | 0 | 0 | 0 | 0 | 0 | 0 | 0 | 0 | 0 | 4 |
| Tean | n | | | | | | 2 | 2 | 4 | | | 0 | | 1 | | | | |
| Tota | ls | | | 19-57 | 7-31 | 17-20 | 8 | 12 | 20 | 18 | 19 | 62 | 6 | 17 | 13 | 0 | 2 | -38 |

| Shooti | ng By Pe | riod |
|---------------------|----------|-------|
| 1st FG% | 3-12 | 25.0% |
| 3PT% | 2-9 | 22.2% |
| FT% | 0-0 | 0% |
| 2 nd FG% | 3-14 | 21.4% |
| 3PT% | 1-9 | 11.1% |
| FT% | 4-4 | 100% |
| 3rd FG% | 6-16 | 37.5% |
| 3PT% | 1-5 | 20.0% |
| FT% | 10-10 | 100% |
| 4th FG% | 7-15 | 46.7% |
| 3PT% | 3-8 | 37.5% |
| FT% | 3-6 | 50% |
| GM FG% | 19-57 | 33.3% |
| 3PT% | 7-31 | 22.6% |
| FT% | 17-20 | 85.0% |

| | | | | | | | | | | | | | AS | | | | | +/- |
|------|----------------|---|-------|-------|------|------|----|----|-----|----|----|----|----|------|------|-----|------|-----|
| NO. | Name | | Min | M-A | M-A | M-A | OR | DR | TOT | PF | FD | IP | AS | 10 | 51 | BS | BA | +/- |
| 50 | Ayoka Lee | О | 33:35 | 8-13 | 0-0 | 2-6 | 0 | 7 | 7 | 1 | 6 | 18 | 0 | 3 | 0 | 1 | 1 | 3 |
| 3 | Jaelyn Glenn | G | 32:55 | 2-4 | 2-4 | 0-0 | 0 | 1 | 1 | 4 | 0 | 6 | 2 | 2 | 1 | 0 | 0 | 0 |
| 4 | Serena Sundell | G | 33:54 | 8-14 | 2-5 | 0-0 | 1 | 5 | 6 | 2 | 1 | 18 | 6 | 1 | 1 | 0 | 0 | -6 |
| 5 | Brylee Glenn | G | 13:32 | 1-3 | 1-2 | 0-0 | 0 | 2 | 2 | 1 | 2 | 3 | 0 | 0 | 0 | 0 | 0 | -8 |
| 12 | Gabby Gregory | G | 27:29 | 3-8 | 2-6 | 0-2 | 2 | 3 | 5 | 1 | 3 | 8 | 7 | 0 | 0 | 0 | 0 | -7 |
| 1 | Zyanna Walker | | 22:20 | 5-7 | 1-2 | 0-0 | 0 | 1 | - 1 | 0 | 0 | 11 | 0 | 3 | 1 | 0 | 0 | -6 |
| 21 | Eliza Maupin | | 02:16 | 0-0 | 0-0 | 1-2 | 0 | 0 | 0 | 2 | 1 | 1 | 0 | 2 | 0 | 1 | 0 | -9 |
| 30 | Gisela Sanchez | | 26:28 | 2-8 | 0-3 | 1-1 | 1 | 9 | 10 | 2 | 1 | 5 | 0 | 0 | 2 | 0 | 0 | 1 |
| 11 | Taryn Sides | | 06:06 | 0-1 | 0-1 | 0-0 | 0 | 2 | 2 | 1 | 0 | 0 | 1 | 1 | 0 | 0 | 0 | -1 |
| 15 | Heavenly Greer | | 01:25 | 0-0 | 0-0 | 0-0 | 0 | 0 | 0 | 1 | 0 | 0 | 0 | 0 | 0 | 0 | 0 | -2 |
| Tear | n | | | | | | 0 | 2 | 2 | | | 0 | | 0 | | | | |
| Tota | ls | | | 29-58 | 8-23 | 4-11 | 4 | 32 | 36 | 15 | 14 | 70 | 16 | 12 | 5 | 2 | 1 | -7 |
| | | | | | | | | | | | | | To | echr | ical | Fou | s::N | ONE |
| | | | | | | | | | | | | | | | | | | |

| 1 | Shoot | ing By Pe | riod |
|---|---------------------|-----------|-------|
| ı | 1st FG% | 6-14 | 42.9% |
| 1 | 3PT% | 2-5 | 40.0% |
| ı | FT% | 1-4 | 25% |
| l | 2 nd FG% | 10-16 | 62.5% |
| ı | 3PT% | 3-7 | 42.9% |
| ı | FT% | 0-1 | 0% |
| ı | 3rd FG% | 7-15 | 46.7% |
| ı | 3PT% | 1-5 | 20.0% |
| ı | FT% | 1-1 | 100% |
| ı | 4th FG% | 6-13 | 46.2% |
| l | 3PT% | 2-6 | 33.3% |
| 1 | FT% | 2-5 | 40% |
| | GM FG% | 29-58 | 50.0% |
| Ξ | | 8-23 | 34.8% |
| | FT% | 4-11 | 36.4% |

| | IOW | FGC |
|------------------|---------------------------|-------------------------|
| Biggest lead | 47 (4 th 4:29) | 1 (1st 8:38) |
| Best Scoring Run | 14(1 st 1:13) | 9(4 th 2:23) |
| Lead Changes | 2 | ! |
| Times Tied | 1 | |
| Time with Lead | 39:26 | 00:17 |

| Points from | IOW | FGC | Perio | od b | y Pe | riod | Sco | ring |
|---------------|-----|-----|-------|------|------|------|-----|------|
| Turnovers | 19 | 30 | | 1st | 2nd | 3rd | 4th | TOT |
| Paint | 30 | 24 | | | | | | |
| Second Chance | 8 | 9 | IOW | 26 | 29 | 21 | 24 | 100 |
| Fast Breaks | 3 | 6 | FGC | • | | 00 | 00 | |
| Bench | 41 | 28 | FGC | g | 11 | 23 | 20 | 62 |

| | IOW | KSU |
|------------------|---------------------------|--------------------------|
| Biggest lead | 13 (1 st 0:51) | 2 (3 rd 7:10) |
| Best Scoring Run | 8(3 rd 5:57) | 11(2 nd 5:15) |
| Lead Changes | 1 | 0 |
| Times Tied | | 3 |
| Time with Lead | 35:38 | 03:06 |

| oints from | IOW | KSU | Peri | od b | y Pe | riod | Sco | ring |
|--------------|-----|-----|------|------|------|------|-----|------|
| urnovers | 9 | 7 | | 1st | 2nd | 3rd | 4th | TOT |
| aint | 30 | 38 | IOW | | | | | - |
| econd Chance | 10 | 5 | IOW | 2/ | 12 | 24 | 14 | // |
| ast Breaks | 6 | 0 | KSU | 15 | 22 | 16 | 16 | 70 |
| lonoh | 10 | 17 | NOU | 13 | 23 | 10 | 10 | 70 |

hawkeyesports.com



- @IOWAWBB STATS

BOX SCORES (GAMES 9-12)

| Bowli | ing Green - 65 | | Re | cord: 5-2 | 2 | | | | | | | | | | | | | | | | |
|-------|----------------|---|-------|-----------|------|------|----|-----|-----|----|-----|----|----|------|-------|-----|-------|-----|---------------------|----------|-------|
| | | | | FG | 3P | FT | Re | bou | nds | Fo | uls | TD | • | то | СТ | Blo | cks | +/- | Shooti | ng By Pe | eriod |
| NO. | Name | | Min | M-A | M-A | M-A | OR | DR | тот | PF | FD | IP | AS | 10 | 51 | BS | BA | +/- | 1 st FG% | 6-14 | 42.9 |
| 13 | Olivia Hill | F | 32:13 | 1-3 | 1-2 | 0-0 | 1 | 1 | 2 | 2 | 2 | 3 | 0 | 1 | 2 | 1 | 1 | -31 | 3PT% | 3-7 | 42.9 |
| 32 | Erika Porter | F | 13:37 | 0-1 | 0-0 | 2-2 | 1 | 0 | 1 | 1 | 1 | 2 | 0 | 0 | 0 | 1 | 0 | -8 | FT% | 1-2 | 509 |
| 1 | Amy Velasco | G | 36:07 | 5-14 | 1-4 | 0-0 | 2 | 1 | 3 | 4 | 0 | 11 | 6 | 1 | 0 | 0 | 1 | -36 | 2 nd FG% | 5-21 | 23.89 |
| 10 | Paige Kohler | G | 25:08 | 2-10 | 1-4 | 2-2 | 0 | 2 | 2 | 4 | 1 | 7 | 1 | 4 | 1 | 0 | 1 | -22 | 3PT% | 2-9 | 22.2 |
| 25 | Lexi Fleming | G | 38:39 | 8-22 | 4-14 | 4-4 | 3 | 4 | 7 | 0 | 5 | 24 | 2 | 2 | 3 | 0 | 2 | -32 | FT% | 4-4 | 1009 |
| 3 | Sophie Dziekan | | 18:21 | 4-6 | 0-0 | 1-2 | 1 | 2 | 3 | 3 | 1 | 9 | 0 | 2 | 0 | 0 | 0 | -18 | 3rd FG% | 6-18 | 33.39 |
| 0 | Morgan Sharps | | 31:42 | 4-13 | 1-7 | 0-0 | 0 | 3 | 3 | 0 | 1 | 9 | 0 | 0 | 1 | 0 | 1 | -18 | 3PT% | 1-7 | 14.39 |
| 11 | Taya Ellis | | 02:10 | 0-0 | 0-0 | 0-0 | 0 | 0 | 0 | 0 | 0 | 0 | 0 | 1 | 0 | 0 | 0 | -3 | FT% | 2-2 | 1009 |
| 14 | Keiryn McGuff | | 02:02 | 0-1 | 0-0 | 0-0 | 0 | 0 | 0 | 1 | 0 | 0 | 0 | 0 | 0 | 0 | 0 | -2 | 4th FG% | 7-17 | 41.29 |
| Tear | n | | | | | | 5 | 1 | 6 | | | 0 | | 2 | | | | | 3PT% | 2-8 | 25.09 |
| Tota | ıls | | | 24-70 | 8-31 | 9-10 | 13 | 14 | 27 | 15 | 11 | 65 | 9 | 13 | 7 | 2 | 6 | -34 | FT% | 2-2 | 1009 |
| | | | | | | | | | | | | | Т | echr | nical | Fou | ls::N | ONE | GM FG% | 24-70 | 34.39 |
| | | | | | | | | | | | | | | | | | | | 3PT% | 8-31 | 25.89 |

| lowa | - 99 | Re | cord: 8- | | | | | | | | | | | | | | | |
|------|-------------------|-------|----------|------|------|----|-----|------|----|-----|----|----|----|----|-----|-----|-------------|----|
| | | | FG | 3P | FT | Re | bou | ınds | Fo | uls | TP | AS | то | ST | Blo | cks | +/- | ١Ī |
| NO. | Name | Min | M-A | M-A | M-A | OR | DR | TOT | PF | FD | | 73 | | ٥. | BS | BA | T /- | П |
| 40 | Sharon Goodman (| 25:56 | 5-8 | 0-0 | 2-2 | 2 | 9 | 11 | 1 | 2 | 12 | 2 | 4 | 0 | 1 | 1 | 28 | П |
| 1 | Molly Davis | 26:12 | 2-3 | 1-1 | 0-0 | 2 | 2 | 4 | 0 | 3 | 5 | 4 | 2 | 0 | 0 | 0 | 17 | П |
| 20 | Kate Martin (| 23:21 | 7-9 | 0-1 | 3-4 | 0 | 5 | 5 | 0 | 2 | 17 | 3 | 2 | 0 | 3 | 1 | 27 | П |
| 22 | Caitlin Clark (| 31:44 | 10-20 | 2-11 | 2-3 | 0 | 7 | 7 | 3 | 3 | 24 | 11 | 4 | 0 | 2 | 0 | 35 | П |
| 24 | Gabbie Marshall (| 23:20 | 2-4 | 2-3 | 0-0 | 0 | 2 | 2 | 2 | 0 | 6 | 1 | 0 | 0 | 0 | 0 | 14 | П |
| 3 | Sydney Affolter | 19:47 | 7-7 | 0-0 | 0-1 | 2 | 2 | 4 | 1 | 2 | 14 | 3 | 0 | 3 | 0 | 0 | 11 | П |
| 4 | Kylie Feuerbach | 17:54 | 0-0 | 0-0 | 0-0 | 0 | 0 | 0 | 3 | 0 | 0 | 2 | 2 | 0 | 0 | 0 | 18 | П |
| 44 | Addison O'Grady | 11:51 | 4-5 | 0-0 | 2-4 | 2 | 1 | 3 | 1 | 3 | 10 | 1 | 0 | 0 | 0 | 0 | 6 | П |
| 2 | Taylor McCabe | 09:56 | 0-1 | 0-0 | 0-0 | 0 | 0 | 0 | 0 | 0 | 0 | 1 | 0 | 1 | 0 | 0 | 8 | П |
| 23 | Jada Gyamfi | 05:33 | 3-3 | 1-1 | 0-0 | 0 | 0 | 0 | 0 | 0 | 7 | 1 | 0 | 0 | 0 | 0 | 6 | П |
| 13 | Kennise Johnson | 02:13 | 0-0 | 0-0 | 0-0 | 0 | 0 | 0 | 0 | 0 | 0 | 0 | 0 | 0 | 0 | 0 | 0 | П |
| 34 | AJ Ediger | 02:13 | 2-3 | 0-0 | 0-0 | 1 | 0 | -1 | 0 | 0 | 4 | 0 | 0 | 0 | 0 | 0 | 0 | П |
| Tear | n | | | | | 1 | 6 | 7 | | | 0 | | 0 | | | | | П |
| Tota | ls | | 42-63 | 6-17 | 9-14 | 10 | 34 | 44 | 11 | 15 | 99 | 29 | 14 | 4 | 6 | 2 | 34 | П |

| 1 | 28 | | 3PT% | 4-6 | 66.7% |
|----|-----|-----------------|------|-----------|-------------|
| 0 | 17 | П | FT% | 1-1 | 100% |
| 1 | 27 | 2 nd | FG% | 9-16 | 56.3% |
| 0 | 35 | | зрт% | 0-4 | 0.0% |
| 0 | 14 | | FT% | 1-2 | 50% |
| 0 | 11 | 3 rd | FG% | 10-13 | 76.9% |
| 0 | 18 | | зрт% | 0-2 | 0.0% |
| 0 | 6 | | FT% | 4-7 | 57.1% |
| 0 | 8 | 4 th | FG% | 11-16 | 68.8% |
| 0 | 6 | | 3PT% | 2-5 | 40.0% |
| 0 | 0 | | FT% | 3-4 | 75% |
| 0 | 0 | GM | FG% | 42-63 | 66.7% |
| | | П | зрт% | 6-17 | 35.3% |
| 2 | 34 | П | FT% | 9-14 | 64.3% |
| :N | ONE | | Dead | Ball Rebo | ounds: 2, 0 |
| | | | | | |
| | | | | | |

| cal | Fouls::NONE | Dead Ball F | Reboun |
|-----|-------------|-------------|--------|

Shoot
FG%
3PT%
FT%
d FG%
3PT%
FT%
d FG%
3PT%
FF%
MFG%
3PT%
FF%
MFG%
3PT%
FT%
FF%
FF%
FF%
FF%
FF%
FF%
FF%
FF%

42.19 0.09 62.59 42.19 33.39 759 66.79 80.09 759 53.89 66.79 1009 50.09 40.99 8-19 0-5 5-8 8-19 3-9 3-4 10-15 4-5 3-4 7-13 2-3 1-1 33-66 9-22 12-17

7-14 2-3 5-8 5-13 1-5 1-1 8-20 1-7 1-2 4-14 0-5 6-7 24-61 4-20 13-18

| | | Dead | Ball Rebo | unds: 0, 0 |
|-----|-----------------|--------|-----------|------------|
| -/- | | Shooti | ng By Pe | riod |
| | 1 st | FG% | 12-18 | 66.7% |
| 28 | | 3PT% | 4-6 | 66.7% |
| 17 | | FT% | 1-1 | 100% |
| 27 | 2 nd | FG% | 9-16 | 56.3% |
| 35 | | 3PT% | 0-4 | 0.0% |
| 14 | | FT% | 1-2 | 50% |
| 11 | 3 rd | FG% | 10-13 | 76.9% |
| 18 | | зрт% | 0-2 | 0.0% |
| 6 | | FT% | 4-7 | 57.1% |
| 8 | 4 th | FG% | 11-16 | 68.8% |
| 6 | | зрт% | 2-5 | 40.0% |
| 0 | | FT% | 3-4 | 75% |
| 0 | GM | FG% | 42-63 | 66.7% |
| | | 3PT% | 6-17 | 35.3% |
| 34 | | FT% | 9-14 | 64.3% |

| 4 lov | va - 67 | | Re | cord: 9- | 1 | | | | | | | | | | | | | |
|-------|-----------------|---|-------|----------|------|-------|----|-----|------|----|-----|----|----|-----|-----|------|------|-----|
| | | | | FG | 3P | FT | Re | bou | ınds | Fo | uls | TP | •• | то | | Blo | cks | +/- |
| NO. | Name | | Min | M-A | M-A | M-A | OR | DR | TOT | PF | FD | IP | AS | 10 | 51 | BS | BA | +/- |
| 40 | Sharon Goodman | С | 19:37 | 1-3 | 0-0 | 0-0 | 1 | 5 | 6 | 2 | 0 | 2 | 0 | 1 | 1 | 4 | 0 | 14 |
| 1 | Molly Davis | G | 33:22 | 1-3 | 0-2 | 0-0 | 1 | 4 | 5 | 1 | 0 | 2 | 3 | 1 | 2 | 0 | 0 | 10 |
| 20 | Kate Martin | G | 27:34 | 6-12 | 2-3 | 2-2 | 0 | 4 | 4 | 3 | 3 | 16 | 1 | 3 | 3 | 1 | 1 | 11 |
| 22 | Caitlin Clark | G | 38:49 | 12-31 | 6-16 | 5-5 | 2 | 7 | 9 | 4 | 5 | 35 | 5 | 3 | 0 | 0 | 0 | 6 |
| 24 | Gabbie Marshall | G | 28:12 | 0-5 | 0-5 | 0-0 | 0 | 2 | 2 | 1 | 0 | 0 | 2 | 0 | 0 | 0 | 0 | 10 |
| 3 | Sydney Affolter | | 24:12 | 1-3 | 0-2 | 5-6 | 0 | 5 | 5 | 1 | 4 | 7 | 1 | 0 | 3 | 0 | 0 | 1 |
| 45 | Hannah Stuelke | | 13:25 | 1-4 | 1-2 | 2-2 | 4 | 2 | 6 | 3 | 4 | 5 | 0 | 1 | 0 | 0 | 0 | -3 |
| 44 | Addison O'Grady | | 03:01 | 0-0 | 0-0 | 0-0 | 0 | 1 | 1 | 0 | 0 | 0 | 0 | 0 | 0 | 0 | 0 | -3 |
| 4 | Kylie Feuerbach | | 04:44 | 0-1 | 0-0 | 0-0 | 0 | 1 | 1 | 0 | 0 | 0 | 1 | 0 | 0 | 0 | 0 | -2 |
| 2 | Taylor McCabe | | 07:04 | 0-1 | 0-1 | 0-0 | 0 | 0 | 0 | 0 | 0 | 0 | 0 | 0 | 0 | 0 | 0 | 1 |
| Tear | n | | | | | | 1 | 2 | 3 | | | 0 | | 0 | | | | |
| Tota | ls | | | 22-63 | 9-31 | 14-15 | 9 | 33 | 42 | 15 | 16 | 67 | 13 | 9 | 9 | 5 | 1 | 9 |
| | | | | | • | | | | | | | | Τe | chn | cal | Foul | s::N | NC |

| Record: 4-4 | Record: 4-4 | Record: 4-1 | Record: 4-10 | Record: Rebounds
OR DR TOT

1 4 5
1 11 12
2 8 10
0 1 1
3 1 4
1 1 2
0 1 1
3 3 6 No. Name

5 Nyamer Diew
24 Addy Brown
55 Audi Crooks
13 Hannah Belanger
23 Kelsey Joens
0 Isnelle Natabou
2 Arianna Jackson
1 Jalynn Bristow Min F 38:02 F 38:02 C 25:03 G 34:48 G 14:42 06:22 24:59

| Shooti | ng By Pe | riod |
|---------------------|----------|-------|
| 1st FG% | 6-18 | 33.3% |
| 3PT% | 3-9 | 33.3% |
| FT% | 3-4 | 75% |
| 2 nd FG% | 7-14 | 50.0% |
| 3PT% | 2-4 | 50.0% |
| FT% | 0-0 | 0% |
| 3rd FG% | 5-17 | 29.4% |
| 3PT% | 0-2 | 0.0% |
| FT% | 1-2 | 50% |
| 4th FG% | 4-15 | 26.7% |
| 3PT% | 0-5 | 0.0% |
| FT% | 5-6 | 83.3% |
| GM FG% | 22-64 | 34.4% |
| 3PT% | 5-20 | 25.0% |
| FT% | 9-12 | 75.0% |

8-19 4-9 1-1

42.1% 44.4% 100% 22.2% 25.0% 100% 26.7% 33.3% 100% 54.5% 0.0% 87.5% 34.9% 29.0% 93.3% 4-18 3-12 2-2 4-15 2-6 4-4 6-11 0-4 7-8 22-63 9-31 14-15

t FG%
3PT%
FT%
id FG%
3PT%
FT%
d FG%
3PT%
FT%
h FG%
3PT%
FT%
M FG%
3PT%
FT%

| | IOWA | ISU |
|------------------|--------------------------|--------------------------|
| Biggest lead | 9 (4 th 0:26) | 2 (1 st 2:32) |
| Best Scoring Run | 8(1 st 0:15) | 8(4 th 4:30) |
| Lead Changes | 1 | 2 |
| Times Tied | 9 | 9 |
| Time with Lead | 29:01 | 02:50 |

| oints from | IOWA | ISU | Perio | d by | / Per | iod | Sco | ring |
|--------------|------|-----|-------|------|-------|-----|-----|------|
| irnovers | 13 | 9 | | 1st | 2nd | 3rd | 4th | TOT |
| aint | 20 | 24 | | | | | | |
| econd Chance | 8 | 13 | IOWA | 21 | 13 | 14 | 19 | 6/ |
| ist Breaks | 7 | 0 | ISU | 10 | 16 | 11 | 12 | 58 |
| ench | 12 | 10 | 130 | 10 | 10 | | 13 | 36 |

| lowa - | - 87 | Re | cord: 10 | -1 (1-0 |) | | | | | | | | | | | | |
|--------|-----------------|---------|----------|---------|-------|----|-----|------|----|-----|-----|----|----|----|-----|-----|-----|
| | | | FG | 3P | FT | Re | bou | ınds | Fo | uls | TP | 40 | то | ет | Blo | cks | +/- |
| NO. | Name | Min | M-A | M-A | M-A | OR | DR | TOT | PF | FD | 110 | AS | 10 | 31 | BS | BA | +/- |
| 40 | Sharon Goodman | 07:08 | 2-3 | 0-0 | 0-0 | 2 | 1 | 3 | 2 | 0 | 4 | 0 | 2 | 1 | 1 | 0 | -4 |
| 1 | Molly Davis | 16:13 | 0-1 | 0-1 | 2-2 | 1 | 2 | 3 | 2 | 2 | 2 | 4 | 1 | 1 | 0 | 0 | -1 |
| 20 | Kate Martin | 3 29:21 | 2-9 | 1-5 | 1-2 | 1 | 0 | 1 | 2 | 1 | 6 | 1 | 1 | 1 | 0 | 0 | 8 |
| 22 | Caitlin Clark | 35:05 | 11-19 | 4-8 | 2-2 | 1 | 8 | 9 | 1 | 5 | 28 | 5 | 4 | 0 | 0 | 0 | 14 |
| 24 | Gabbie Marshall | 24:53 | 1-4 | 1-3 | 0-0 | 0 | 2 | 2 | 1 | 1 | 3 | 0 | 1 | 4 | 0 | 0 | 21 |
| 45 | Hannah Stuelke | 26:15 | 8-16 | 0-0 | 5-8 | 1 | 2 | 3 | 0 | 6 | 21 | 3 | 0 | 2 | 0 | 3 | 22 |
| 3 | Sydney Affolter | 23:31 | 3-5 | 0-1 | 1-2 | 4 | 8 | 12 | 2 | 2 | 7 | 4 | 1 | 1 | 0 | 1 | 38 |
| 2 | Taylor McCabe | 11:30 | 2-2 | 2-2 | 0-0 | 0 | 1 | 1 | 0 | 0 | 6 | 2 | 0 | 0 | 0 | 0 | 3 |
| 4 | Kylie Feuerbach | 15:48 | 3-4 | 1-2 | 1-1 | 0 | 2 | 2 | 3 | 3 | 8 | 1 | 2 | 1 | 1 | 0 | 8 |
| 44 | Addison O'Grady | 04:17 | 1-2 | 0-0 | 0-0 | 0 | 0 | 0 | 1 | 0 | 2 | 1 | 1 | 0 | 0 | 0 | 5 |
| 23 | Jada Gyamfi | 02:26 | 0-0 | 0-0 | 0-0 | 0 | 0 | 0 | 0 | 0 | 0 | 0 | 2 | 0 | 0 | 0 | -1 |
| 34 | AJ Ediger | 02:20 | 0-1 | 0-0 | 0-0 | 0 | 0 | 0 | 0 | 0 | 0 | 0 | 0 | 0 | 0 | 0 | -1 |
| 13 | Kennise Johnson | 01:13 | 0-0 | 0-0 | 0-0 | 0 | 0 | 0 | 1 | 0 | 0 | 0 | 0 | 0 | 0 | 0 | -2 |
| Tean | n | | | | | 1 | 3 | 4 | | | 0 | | 0 | | | | |
| Tota | ls | | 33-66 | 9-22 | 12-17 | 11 | 29 | 40 | 15 | 20 | 87 | 21 | 15 | 11 | 2 | 4 | 22 |

| Wisco | onsin - 65 | | Re | cord: 5- | 4 (0-1) | | | | | | | | | | | | | | |
|-------|-------------------|---|-------|----------|---------|-------|----|-----|------|----|-----|-----|----|----|----|-----|-----|-----|------|
| | | | | FG | 3P | FT | Re | bou | ınds | Fo | uls | ΤP | 40 | то | ет | Blo | cks | +/- | . Г |
| NO. | Name | | Min | M-A | M-A | M-A | OR | DR | TOT | PF | FD | 111 | АЗ | 10 | 31 | BS | BA | +/- | 13 |
| 25 | Serah Williams | F | 17:05 | 6-9 | 0-1 | 3-4 | 2 | 6 | 8 | 4 | 4 | 15 | 2 | 3 | 1 | 1 | 0 | 9 | ı II |
| 3 | Brooke Schramek | G | 33:55 | 3-11 | 1-4 | 0-0 | 0 | 6 | 6 | 4 | 0 | 7 | 2 | 1 | 2 | 0 | 0 | -17 | ı II |
| 13 | Ronnie Porter | G | 39:10 | 7-12 | 1-3 | 2-2 | 4 | 3 | 7 | 2 | 2 | 17 | 3 | 5 | 1 | 0 | 0 | -23 | 21 |
| 15 | Sania Copeland | G | 37:29 | 4-10 | 1-6 | 4-5 | 0 | 1 | 1 | 1 | 3 | 13 | 1 | 2 | 4 | 1 | 0 | -19 | |
| 24 | Natalie Leuzinger | G | 20:22 | 1-4 | 0-1 | 0-0 | 3 | 0 | 3 | 4 | 1 | 2 | 0 | 0 | 1 | 0 | 0 | 9 | |
| 10 | Halle Douglass | | 18:55 | 1-5 | 0-1 | 1-2 | 1 | 5 | 6 | 2 | 1 | 3 | 2 | 1 | 1 | 1 | 1 | -10 | 31 |
| 23 | D'Yanis Jimenez | | 25:40 | 2-8 | 1-3 | 3-5 | 1 | 1 | 2 | 2 | 4 | 8 | 2 | 4 | 1 | 0 | 1 | -36 | , IT |
| 5 | Leena Patibandla | | 00:40 | 0-0 | 0-0 | 0-0 | 0 | 0 | 0 | 0 | 0 | 0 | 0 | 1 | 0 | 0 | 0 | -3 | Ш |
| 11 | Ana Guillen | | 06:44 | 0-2 | 0-1 | 0-0 | 0 | 2 | 2 | 1 | 0 | 0 | 1 | 1 | 0 | 1 | 0 | -5 | 4t |
| Tear | n | | | | | | 0 | 1 | 1 | | | 0 | | 0 | | | | | . [" |
| Tota | ils | | | 24-61 | 4-20 | 13-18 | 11 | 25 | 36 | 20 | 15 | 65 | 13 | 18 | 11 | 4 | 2 | -22 | Ш |
| | | | | | | | | | | | | | _ | | | _ | | | |

| | UI | UW | Points from | UI | UW | ī | la vi | ad 1 | av De | wla. | 100 | orina |
|------------------|---------------------------|--------------------------|---------------|----|----|---|-------|------|-------|------|-----|-------|
| Biggest lead | 24 (4 th 1:14) | 6 (1 st 5:59) | Turnovers | 21 | 23 | F | | | | | | TOT |
| Best Scoring Run | 8(2 nd 5:23) | 5(2 nd 8:17) | | 46 | 36 | H | _ | | | | | |
| Lead Changes | 5 | | Second Chance | 14 | 13 | ľ | JI | 21 | 22 | 27 | 17 | 87 |
| Times Tied | 4 | | Fast Breaks | 15 | 11 | | 14/ | 21 | 12 | 18 | 14 | 65 |
| Time with Lead | 26:59 | 11:25 | Bench | 44 | 11 | ١ | vv | 21 | 12 | 10 | 144 | 65 |

| | | | | FG | 3P | FT | Re | bou | ınds | Fo | uls | TO | •• | то | от | Blo | cks | , | Shootii | ng By P | eriod |
|------|---------------------|---|-------|-------|-------|-------|----|-----|------|----|-----|----|----|----|----|-----|-----|-----|---------------------|---------|-------|
| NO. | Name | | Min | M-A | M-A | M-A | OR | DR | тот | PF | FD | IP | AS | 10 | 51 | BS | BA | +/- | 1st FG% | 7-19 | 36. |
| 10 | Jordana Reisma | F | 18:33 | 0-0 | 0-0 | 0-0 | 0 | 1 | 1 | 3 | 1 | 0 | 0 | 0 | 1 | 0 | 0 | -6 | 3PT% | 2-3 | 66. |
| 0 | Mickayla Perdue | G | 35:52 | 8-14 | 5-7 | 3-4 | 0 | 1 | 1 | 2 | 2 | 24 | 2 | 4 | 1 | 0 | 0 | -33 | FT% | 2-2 | 10 |
| 11 | Colbi Maples | G | 28:32 | 6-20 | 2-4 | 4-6 | 0 | 0 | 0 | 4 | 3 | 18 | 6 | 4 | 1 | 0 | 1 | -21 | 2 nd FG% | 7-17 | 41. |
| 12 | Sara Guerreiro | G | 27:48 | 4-7 | 0-0 | 2-2 | 1 | 3 | 4 | 2 | 1 | 10 | 1 | 2 | 2 | 0 | 0 | -23 | 3PT% | 4-8 | 50. |
| 13 | Carmen Villalobos | G | 30:15 | 5-9 | 3-6 | 0-0 | 2 | 3 | 5 | 3 | 2 | 13 | 2 | 2 | 3 | 2 | 1 | -32 | FT% | 0-0 | |
| 22 | Faith Burch | | 10:03 | 0-1 | 0-0 | 0-0 | 0 | 2 | 2 | 3 | 0 | 0 | 0 | 1 | 0 | 0 | 0 | -8 | 3rd FG% | 5-14 | 35 |
| 1 | Brooklyn Fort-Davis | | 07:34 | 0-3 | 0-0 | 0-0 | 0 | 0 | 0 | 3 | 1 | 0 | 0 | 1 | 1 | 0 | 0 | -3 | 3PT% | 1-2 | 50 |
| 14 | Filippa Goula | | 06:30 | 1-1 | 0-0 | 2-2 | 0 | 0 | 0 | 0 | 1 | 4 | 1 | 0 | 1 | 0 | 0 | -2 | FT% | 6-8 | |
| 24 | Paulina Hernandez | | 11:28 | 0-1 | 0-0 | 0-0 | 0 | 2 | 2 | 1 | 0 | 0 | 0 | 1 | 0 | 1 | 0 | -18 | 4th FG% | 8-12 | 66 |
| 3 | Shadiya Thomas | | 09:06 | 0-2 | 0-0 | 0-0 | 0 | 1 | 1 | 0 | 0 | 0 | 0 | 0 | 0 | 0 | 0 | -2 | 3PT% | 3-4 | 75 |
| 4 | Grace Ellis | | 08:00 | 0-0 | 0-0 | 0-0 | 0 | 0 | 0 | 1 | 0 | 0 | 0 | 1 | 0 | 0 | 0 | -4 | FT% | 3-4 | 7.0 |
| 5 | Kali Howard | | 06:20 | 3-4 | 0-0 | 0-0 | 0 | 1 | 1 | 2 | 2 | 6 | 0 | 1 | 1 | 0 | 0 | 7 | GM FG% | 27-62 | 43 |
| Tear | m | | | | | | 3 | 1 | 4 | | | 0 | | 0 | | | | | 3PT% | 10-17 | 58 |
| Tota | ıls | | | 27-62 | 10-17 | 11-14 | 6 | 15 | 21 | 24 | 13 | 75 | 12 | 17 | 11 | 3 | 2 | -29 | FT% | 11-14 | 78 |

| t4 lo | wa - 104 | | Re | cord: 1 | 1-1 | | | | | | | | | | | | | | | | | |
|-------|-----------------|---|-------|---------|-------|-------|----|-----|-----|----|-----|-----|----|------|------|------|------|-----|--------------------|--------|-----------|-----------|
| | | | | FG | 3P | FT | Re | bou | nds | Fo | uls | TP | | | | Blo | cks | ١. | SI | nootir | ng By Pe | eriod |
| NO. | Name | | Min | M-A | M-A | M-A | OR | DR | тот | PF | FD | IP | AS | 10 | SI | BS | BA | +/- | 1 st FC | 3% | 7-18 | 38.9% |
| 40 | Sharon Goodman | С | 16:41 | 3-4 | 0-0 | 2-2 | 3 | 7 | 10 | 3 | 1 | 8 | 0 | 2 | 1 | 1 | 0 | 7 | 3P | T% | 3-8 | 37.5% |
| 1 | Molly Davis | G | 22:48 | 4-6 | 1-1 | 0-0 | 0 | 0 | 0 | 0 | 0 | 9 | 3 | 2 | 2 | 0 | 0 | 28 | FT | 96 | 9-10 | 90% |
| 20 | Kate Martin | G | 21:55 | 3-8 | 0-0 | 9-9 | 2 | 4 | 6 | 1 | 6 | 15 | 5 | 1 | 1 | 0 | 0 | 24 | 2 nd FC | 3% | 9-16 | 56.3% |
| 22 | Caitlin Clark | G | 30:36 | 13-21 | 9-16 | 3-3 | 0 | 5 | 5 | 3 | 5 | 38 | 5 | 9 | 2 | 0 | 0 | 35 | 3F | T% | 1-5 | 20.0% |
| 24 | Gabbie Marshall | G | 21:31 | 2-8 | 0-6 | 1-2 | 0 | 0 | 0 | 0 | 2 | 5 | 1 | 0 | 2 | 0 | 0 | 27 | FI | 1% | 8-8 | 100% |
| 45 | Hannah Stuelke | | 16:59 | 6-9 | 0-0 | 5-6 | 6 | 7 | 13 | 1 | 5 | 17 | 1 | 0 | 2 | 0 | 3 | 29 | 3rd FC | 3% | 11-19 | 57.9% |
| 3 | Sydney Affolter | | 23:00 | 1-2 | 0-1 | 4-4 | 4 | 2 | 6 | 0 | 2 | 6 | 3 | 1 | 2 | 0 | 0 | 13 | 3F | т% | 3-9 | 33.3% |
| 4 | Kylie Feuerbach | | 19:37 | 0-2 | 0-2 | 2-2 | 0 | 0 | 0 | 3 | 1 | 2 | 1 | 2 | 0 | 1 | 0 | 1 | FI | 196 | 6-7 | 85.7% |
| 2 | Taylor McCabe | | 12:32 | 0-4 | 0-4 | 0-0 | 0 | 1 | 1 | 0 | 1 | 0 | 0 | 1 | 0 | 0 | 0 | -2 | 4th FO | 3% | 7-14 | 50.0% |
| 44 | Addison O'Grady | | 03:46 | 1-1 | 0-0 | 0-0 | 0 | 0 | 0 | 0 | 1 | 2 | 0 | 0 | 0 | 0 | 0 | -5 | 3F | т% | 3-9 | 33.3% |
| 23 | Jada Gyamfi | | 05:27 | 1-1 | 0-0 | 0-0 | 1 | 1 | 2 | 1 | 0 | 2 | 0 | 0 | 0 | 0 | 0 | -8 | | 1% | 3-3 | 100% |
| 13 | Kennise Johnson | | 02:34 | 0-1 | 0-1 | 0-0 | 0 | 1 | 1 | 1 | 0 | 0 | 0 | 1 | 0 | 0 | 0 | -2 | GM FC | 3% | 34-67 | 50.7% |
| 34 | AJ Ediger | | 02:34 | 0-0 | 0-0 | 0-0 | 0 | 0 | 0 | 0 | 0 | 0 | 0 | 0 | 0 | 0 | 0 | -2 | | T% | 10-31 | 32.3% |
| Tear | m | | | | | | 3 | 2 | 5 | | | 0 | | 0 | | | | | FI | 7% | 26-28 | 92.9% |
| Tota | ıls | | | 34-67 | 10-31 | 26-28 | 19 | 30 | 49 | 13 | 24 | 104 | 19 | 19 | 12 | 2 | 3 | 29 | | Dead E | Ball Rebo | ounds: 1, |
| | | | | | | | | | | | | | Te | chni | ical | Foul | s::N | ONE | | | | |

| | CSU | IOWA | Points from | 0011 | IOWA | | | | | | |
|------------------|-------------------------|---------------------------|---------------|------|------|-------|-----|-----|-----|-----|-----|
| Biggest lead | 0 (48140.00) | 37 (4 th 5:41) | | | - | Perio | | | | | |
| nggest lead | 0 (15.10:00) | 37 (4" 5:41) | Turnovers | 19 | 20 | | 1st | 2nd | 3rd | 4th | TOT |
| Best Scoring Run | 8(4 th 8:42) | 11(3 rd 0:31) | Paint | 22 | 44 | | | _ | _ | Ė | |
| ead Changes | |) | Second Chance | 2 | 20 | CSU | 18 | 18 | 17 | 22 | 75 |
| imes Tied | | 1 | Fast Breaks | 13 | 16 | IOWA | - | 27 | - 2 | 3 | 104 |
| ime with Lead | 00:00 | 39:28 | Bench | 10 | 29 | IOWA | 26 | 2/ | 31 | 20 | 104 |

Biggest lead

0 (1st 10:00) 36 (4th 1:14) Best Scoring Run 6(1st 3:41) 15(1st 4:22)



- @IOWAWBB STATS

BOX SCORES (GAMES 13-16)

| | | | FG | 3P | FT | Re | bou | nds | Fo | uls | 1 | | то | | Blo | cks | | Shooti | ng |
|------|--------------------------|-------|-------|-------|-----|----|-----|-----|----|-----|----|----|----|----|-----|-----|-----|-----------------------------|-----|
| NO. | Name | Min | M-A | M-A | M-A | OR | DR | тот | PF | FD | TP | AS | 10 | SI | BS | BA | +/- | 1 st FG% | |
| 15 | Sitori Tanin F | 08:29 | 1-1 | 0-0 | 0-0 | 0 | 3 | 3 | 4 | 0 | 2 | 1 | 2 | 0 | 0 | 0 | -6 | 3PT% | |
| 3 | Alyssa Fisher G | 38:35 | 5-14 | 2-7 | 0-0 | 0 | 4 | 4 | 2 | 2 | 12 | 1 | 2 | 1 | 0 | 0 | -28 | FT% | |
| 5 | Thoranna Kika Hodge-Carr | 14:57 | 3-7 | 2-3 | 0-0 | 0 | 3 | 3 | 3 | 1 | 8 | 3 | 4 | 2 | 0 | 2 | -15 | 2 nd FG% 3PT% | |
| 10 | Ali Berg G | 26:28 | 1-6 | 1-5 | 0-0 | 0 | 2 | 2 | 2 | 0 | 3 | 0 | 1 | 1 | 0 | 1 | -13 | 5P1% FT% | |
| 12 | Sam Galanopoulos G | 36:15 | 6-11 | 2-6 | 0-0 | 0 | 1 | 1 | 3 | 0 | 14 | 4 | 3 | 0 | 0 | 0 | -30 | 3rd FG% | |
| 41 | Emma Nolan | 17:16 | 5-10 | 3-7 | 2-4 | 1 | 1 | 2 | 2 | 5 | 15 | 0 | 2 | 1 | 0 | 0 | -12 | 3"- PG % | |
| 1 | Aaliyah Moore | 12:28 | 0-3 | 0-0 | 0-0 | 1 | 2 | 3 | 1 | 1 | 0 | 1 | 2 | 1 | 0 | 0 | -9 | 3P1% FT% | |
| 13 | Kira Chivers | 10:59 | 0-0 | 0-0 | 0-0 | 0 | 0 | 0 | 1 | 0 | 0 | 3 | 2 | 0 | 0 | 0 | -3 | | |
| 14 | Sophia Nolan | 22:42 | 3-10 | 1-5 | 2-3 | 0 | 5 | 5 | 3 | 4 | 9 | 3 | 2 | 1 | 1 | 0 | -7 | 4th FG% | |
| 4 | Audrey Deptula | 09:22 | 2-2 | 2-2 | 0-0 | 1 | 0 | 1 | 2 | 0 | 6 | 0 | 2 | 0 | 0 | 0 | -18 | 3PT% | - |
| 25 | Mallory Ramage | 02:29 | 0-0 | 0-0 | 0-0 | 0 | 0 | 0 | 0 | 0 | 0 | 0 | 1 | 0 | 0 | 0 | -4 | FT% | |
| Tear | n | | | | | 0 | 3 | 3 | | | 0 | | 0 | | | | | GM FG% 3PT% | - 2 |
| Tota | ıls | | 26-64 | 13-35 | 4-7 | 3 | 24 | 27 | 23 | 13 | 69 | 16 | 23 | 7 | 1 | 3 | -29 | 3P1% FT% | 1 |

| | Shooti | ng By Pe | riod |
|-----------------|--------|----------|-------|
| 1 st | FG% | 8-19 | 42.1% |
| | 3PT% | 3-11 | 27.3% |
| | FT% | 0-0 | 0% |
| 2 nd | FG% | 10-15 | 66.7% |
| | 3PT% | 5-8 | 62.5% |
| | FT% | 2-3 | 66.7% |
| 3 rd | FG% | 5-13 | 38.5% |
| | 3PT% | 3-6 | 50.0% |
| | FT% | 2-4 | 50% |
| 4 th | FG% | 3-17 | 17.6% |
| | 3PT% | 2-10 | 20.0% |
| | FT% | 0-0 | 0% |
| GM | FG% | 26-64 | 40.6% |
| | 3PT% | 13-35 | 37.1% |
| | FT% | 4-7 | 57.1% |

Shooti 1st FG% 3PT% FT% 2nd FG% 3PT% FT% 3PT% FT% 3PT% FT% 4th FG% 3PT% FT% GM FG% 3PT% FT% 7-17 1-5 6-7 10-18 3-6 7-8 10-18 2-6 6-8 8-17 1-7 2-4 35-70 7-24 21-27 41.2% 20.0% 85.7% 55.6% 50.0% 87.5% 55.6% 33.3% 47.1% 14.3% 50% 50.0% 29.2% 77.8%

| | | | | FG | 3P | FT | Re | bou | nds | Fo | uls | | | | | Blo | cks | | Shootii | ng By Pe | erio |
|------|------------------|---|-------|-------|------|-------|----|-----|-----|----|-----|----|----|------|------|-----|-------|------|---------------------|----------|------|
| NO. | Name | | Min | M-A | M-A | M-A | OR | DR | тот | | FD | | AS | то | ST | BS | BA | +/- | 1 st FG% | 6-20 | 3 |
| 24 | Mallory Heyer | F | 34:01 | 3-8 | 2-5 | 0-0 | 3 | 2 | 5 | 1 | 0 | 8 | 0 | 0 | 2 | 0 | 1 | -29 | 3PT% | 0-4 | |
| 25 | Grace Grocholski | F | 37:17 | 3-9 | 1-6 | 0-0 | 1 | 4 | 5 | 2 | 2 | 7 | 2 | 4 | 1 | 0 | 0 | -25 | FT% | 0-0 | |
| 52 | Sophie Hart | С | 24:25 | 6-11 | 0-0 | 1-4 | 2 | 4 | 6 | 4 | 3 | 13 | 0 | 3 | 2 | 0 | 0 | -13 | 2 nd FG% | 7-19 | 3 |
| 3 | Amaya Battle | G | 31:36 | 7-17 | 0-1 | 2-2 | 1 | 2 | 3 | 2 | 2 | 16 | 5 | 2 | 5 | 0 | 0 | -19 | 3PT% | 2-6 | 3 |
| 10 | Mara Braun | G | 35:41 | 4-16 | 0-5 | 7-7 | 1 | 4 | 5 | 1 | 5 | 15 | 5 | 1 | 0 | 0 | 1 | -27 | FT% | 3-3 | |
| 41 | Niamya Holloway | | 13:53 | 1-3 | 0-0 | 1-2 | 3 | 2 | 5 | 3 | 3 | 3 | 1 | 0 | 0 | 0 | 0 | 1 | 3rd FG% | 7-20 | 3 |
| 30 | Janay Sanders | | 10:01 | 4-7 | 0-2 | 1-2 | 0 | 1 | 1 | 3 | 2 | 9 | 1 | 1 | 0 | 0 | 0 | -4 | 3PT% | 1-7 | 1 |
| 1 | Ayianna Johnson | | 07:41 | 0-0 | 0-0 | 0-0 | 0 | 0 | 0 | 2 | 0 | 0 | 0 | 1 | 2 | 0 | 0 | -5 | FT% | 3-5 | |
| 12 | Ajok Madol | | 04:19 | 0-0 | 0-0 | 0-0 | 0 | 0 | 0 | 0 | 0 | 0 | 0 | 1 | 0 | 0 | 0 | 4 | 4th FG% | 8-12 | 6 |
| 34 | McKynnlie Dalan | | 01:06 | 0-0 | 0-0 | 0-0 | 0 | 0 | 0 | 0 | 0 | 0 | 0 | 0 | 0 | 0 | 0 | 2 | 3PT% | 0-2 | |
| Tear | n | | - | - | • | - | 0 | 2 | 2 | | | 0 | | 0 | | | | | FT% | 6-9 | 6 |
| Tota | ıls | | | 28-71 | 3-19 | 12-17 | 11 | 21 | 32 | 18 | 17 | 71 | 14 | 13 | 12 | 0 | 2 | -23 | GM FG% | 28-71 | 3 |
| | | | | | • | | | | | | | | Te | echn | ical | Fou | ls::N | IONE | 3PT% | 3-19 | - 1 |
| | | | | | | | | | | | | | - | | | | | | FT% | 12-17 | 7 |

| | | Die | cks | | | Chaoti | ng By Pe | ried |
|----------------------------|---------------------------------------|---|--|---|---|---|--|---|
| то | ST | BS | BA | +/- | . st | FG% | 6-20 | 30.0% |
| 0 | 2 | 0 | 1 | -29 | 1 | 3PT% | 0-4 | 0.0% |
| 4 | 1 | 0 | 0 | -25 | | FT% | 0-4 | 0.0% |
| 3 | 2 | 0 | 0 | -13 | and | FG% | 7-19 | 36.8% |
| 2 | 5 | 0 | 0 | -19 | 2 | 3PT% | 2-6 | 33.3% |
| 1 | 0 | 0 | 1 | -19 | | 3P1% FT% | 3-3 | 100% |
| 0 | 0 | 0 | 0 | 1 | | FG% | | |
| 1 | 0 | 0 | 0 | -4 | 3ra | | 7-20 | 35.0% |
| 1 | 2 | 0 | 0 | -5 | | 3PT% | 1-7 | 14.3% |
| 1 | 0 | 0 | 0 | 4 | | FT% | 3-5 | 60% |
| 0 | 0 | 0 | 0 | 2 | 4 th | FG% | 8-12 | 66.7% |
| - | U | U | U | 2 | | 3PT% | 0-2 | 0.0% |
| 0 | | _ | | | | FT% | 6-9 | 66.7% |
| | 12 | 0 | 2 | -23 | GM | FG% | 28-71 | 39.4% |
| 13 | | | | | | | | 15.8% |
| | ical | Fou | ls::N | ONE | | 3PT% | 3-19 | |
| | ical | Fou | ls::N | ONE | | FT% | 12-17 | 70.6% |
| | ical | Fou | ls::N | ONE | | FT% | 12-17 | 70.6% |
| chn | | | ls::N | | L | FT% Dead | 12-17 | 70.6% ounds: 3, 0 |
| | ST | | | +/- | 1st | FT% Dead | 12-17 Ball Rebo | 70.6% ounds: 3, 0 |
| chn | | Blo | ocks | | 1 st | FT% Dead | 12-17 Ball Rebo | 70.6% ounds: 3, 0 |
| TO | ST | Blo | ocks BA | +/- | 1 st | Dead Shootii FG% | 12-17 Ball Rebo | 70.6% bunds: 3, 0 eriod 52.6% |
| TO 1 | ST 0 | Blo BS | DCKS BA | +/- | | Dead Shootin FG% 3PT% | 12-17 Ball Rebo ng By Pe 10-19 3-10 | 70.6% ounds: 3, 0 eriod 52.6% 30.0% |
| TO 1 | ST 0 1 | Blo BS 0 | DCKS BA 0 0 | +/- 20 7 | | Dead Shootin FG% 3PT% FT% | 12-17 Ball Rebo ng By Pe 10-19 3-10 2-3 | 70.6% bunds: 3, 0 eriod 52.6% 30.0% 66.7% |
| TO 1 1 | ST 0 1 1 | BIG BS 0 0 | DCKS BA 0 0 | +/- 20 7 30 | | Dead Shootli FG% 3PT% FT% | 12-17 Ball Rebo ng By Pe 10-19 3-10 2-3 9-15 | 70.6% ounds: 3, 0 eriod 52.6% 30.0% 66.7% 60.0% |
| TO 1 1 1 9 | ST 0 1 1 2 | Blo BS 0 0 0 2 | 0 0 0 0 | +/- 20 7 30 29 | 2 nd | FT% Dead Shootin FG% 3PT% FT% FG% 3PT% FF% | 12-17 Ball Rebo ng By Pe 10-19 3-10 2-3 9-15 2-7 | 70.6% bunds: 3, 0 eriod 52.6% 30.0% 66.7% 60.0% 28.6% |
| TO 1 1 9 1 | 0 1 1 2 | Bid BS 0 0 0 0 2 | 0 0 0 0 0 | +/- 20 7 30 29 32 | 2 nd | FT% Dead Shootin FG% 3PT% FG% 3PT% FT% FG% 5PT% FT% FG% | 12-17 Ball Rebo ng By Pe 10-19 3-10 2-3 9-15 2-7 4-6 10-15 | 70.6% bunds: 3, 0 eriod 52.6% 30.0% 66.7% 60.0% 28.6% 66.7% 66.7% |
| TO 1 1 9 1 0 | ST 0 1 1 2 1 0 | Bio BS 0 0 0 2 0 | 0 0 0 0 0 0 | +/- 20 7 30 29 32 -1 10 | 2 nd | FT% Dead Shootin FG% 3PT% FG% 3PT% FT% FG% 3PT% FG% 3PT% | 12-17 Ball Rebo ng By Pe 10-19 3-10 2-3 9-15 2-7 4-6 10-15 5-8 | 70.6% bunds: 3, 0 eriod 52.6% 30.0% 66.7% 60.0% 28.6% 66.7% 62.5% |
| TO 1 1 1 9 1 0 3 | ST 0 1 1 2 1 0 2 | Blo BS 0 0 0 2 0 0 | 0 0 0 0 0 0 0 | +/- 20 7 30 29 32 -1 | 2 nd | FT% Dead Shootii FG% 3PT% FT% FG% 3PT% FT% FG% 3PT% FT% FF% | 12-17 Ball Rebo ng By Pe 10-19 3-10 2-3 9-15 2-7 4-6 10-15 5-8 2-5 | 70.6% bunds: 3, 0 eriod 52.6% 30.0% 66.7% 60.0% 66.7% 66.7% 62.5% 40% |
| TO 1 1 1 9 1 0 3 0 | ST 0 1 1 2 1 0 2 0 | Bio 0 0 0 2 0 0 0 | 0 0 0 0 0 0 0 | +/- 20 7 30 29 32 -1 10 8 | 2 nd | Dead Shootii FG% 3PT% FG% 3PT% FG% 3PT% FT% FG% 3PT% FG% FF% FG% | 12-17 Ball Rebo 10-19 3-10 2-3 9-15 2-7 4-6 10-15 5-8 2-5 6-11 | 70.6% punds: 3, 0 |
| TO 1 1 1 9 1 0 3 0 0 | ST 0 1 1 2 1 0 2 0 0 | Bid BS 0 0 0 2 0 0 0 0 | 0 0 0 0 0 0 0 0 | +/- 20 7 30 29 32 -1 10 8 -1 | 2 nd | Dead Shootin FG% 3PT% FG% 3PT% FG% 3PT% FG% 3PT% FG% 3PT% FG% 3PT% | 12-17 Ball Rebo 10-19 3-10 2-3 9-15 2-7 4-6 10-15 5-8 2-5 6-11 1-4 | 70.6% punds: 3, 0 |
| TO 1 1 1 9 1 0 3 0 0 1 | ST 0 1 1 2 1 0 2 0 0 0 0 0 | Bid BS 0 0 0 0 0 0 0 0 0 0 0 0 0 | 0 0 0 0 0 0 0 0 | +/- 20 7 30 29 32 -1 10 8 -1 -7 -4 | 2 nd 3 rd 4 th | Dead Shootin FG% 3PT% FT% FG% 3PT% FG% 3PT% FG% 3PT% FG% 3PT% FG% 3PT% FF% | 12-17 Ball Rebo ng By Pe 10-19 3-10 2-3 9-15 2-7 4-6 10-15 5-8 2-5 6-11 1-4 5-8 | 70.6% punds: 3, 0 |
| TO 1 1 1 9 1 0 3 0 0 1 0 | ST 0 1 1 2 1 0 2 0 0 0 0 | Bid BS 0 0 0 2 0 0 0 0 0 0 0 0 | 0 0 0 0 0 0 0 | +/- 20 7 30 29 32 -1 10 8 -1 -7 | 2 nd 3 rd 4 th | Dead Shootil FG% 3PT% FT% FG% 3PT% FT% FG% 3PT% FT% FG% 3PT% FG% 5PT% FG% 5PT% FG% 5PT% FG% | 12-17 Ball Rebo ng By Pe 10-19 3-10 2-3 9-15 2-7 4-6 10-15 5-8 2-5 6-11 1-4 5-8 35-60 | 70.6% punds: 3, 0 period 52.6% 30.0% 66.7% 60.0% 62.5% 40% 62.5% 58.3% |
| TO 1 1 1 9 1 0 3 0 0 1 0 1 | ST 0 1 1 2 1 0 2 0 0 0 0 0 0 | Bic 88 0 0 0 0 0 0 0 0 0 0 0 0 0 0 0 0 0 0 | 0 0 0 0 0 0 0 0 0 0 | +/- 20 7 30 29 32 -1 10 8 -1 -7 -4 | 2 nd 3 rd 4 th | Dead Shootin FG% 3PT% FT% FG% 3PT% FG% 3PT% FG% 3PT% FG% 3PT% FG% 3PT% FF% | 12-17 Ball Rebo ng By Pe 10-19 3-10 2-3 9-15 2-7 4-6 10-15 5-8 2-5 6-11 1-4 5-8 | 70.6% punds: 3, 0 |

| lowa | - 94 | | Re | cord: 13 | 3-1 (2-0) | | | | | | | | | | | | | | | | |
|------|-----------------|---|-------|----------|-----------|-------|----|------|------|----|-----|----|----|-----|------|------|------|-----|-----------------|--------|------------|
| | | | | FG | 3P | FT | Re | eboι | ınds | Fo | uls | Ŧ | AS | τ0 | от | Blo | cks | +/- | | Shooti | ng By Per |
| NO. | Name | | Min | M-A | M-A | M-A | OR | DR | TOT | PF | FD | IP | AS | 10 | 51 | BS | BA | +/- | 1 st | FG% | 10-19 |
| 45 | Hannah Stuelke | F | 22:55 | 9-10 | 0-0 | 1-3 | 2 | 6 | 8 | 2 | 5 | 19 | 1 | 1 | 0 | 0 | 0 | 20 | | 3PT% | 3-10 |
| 1 | Molly Davis | G | 19:53 | 0-1 | 0-1 | 2-2 | 0 | 2 | 2 | 5 | 1 | 2 | 2 | 1 | 1 | 0 | 0 | 7 | | FT% | 2-3 |
| 20 | Kate Martin | G | 24:28 | 5-7 | 1-2 | 2-2 | 0 | 6 | 6 | 0 | 1 | 13 | 3 | 1 | 1 | 0 | 0 | 30 | 2 nd | FG% | 9-15 |
| 22 | Caitlin Clark | G | 32:28 | 13-22 | 8-16 | 1-3 | 0 | 5 | 5 | 2 | 3 | 35 | 10 | 9 | 2 | 2 | 0 | 29 | - | 3PT% | 2-7 |
| 24 | Gabbie Marshall | G | 29:54 | 0-2 | 0-2 | 0-0 | 0 | 1 | 1 | 1 | 1 | 0 | 4 | 1 | 1 | 0 | 0 | 32 | | FT% | 4-6 |
| 3 | Sydney Affolter | | 19:16 | 2-5 | 0-2 | 4-4 | 1 | 5 | 6 | 0 | 2 | 8 | 2 | 0 | 0 | 0 | 0 | -1 | 3rd | FG% | 10-15 |
| 4 | Kylie Feuerbach | | 18:55 | 2-5 | 1-3 | 0-2 | 2 | 2 | 4 | 3 | 1 | 5 | 1 | 3 | 2 | 0 | 0 | 10 | ľ | 3PT% | 5-8 |
| 40 | Sharon Goodman | | 08:08 | 1-1 | 0-0 | 0-2 | 0 | 4 | 4 | 1 | 2 | 2 | 0 | 0 | 0 | 0 | 0 | 8 | | FT% | 2-5 |
| 44 | Addison O'Grady | | 04:38 | 2-4 | 0-0 | 0-0 | 1 | 1 | 2 | 2 | 0 | 4 | 0 | 0 | 0 | 0 | 0 | -1 | 4th | FG% | 6-11 |
| 2 | Taylor McCabe | | 06:28 | 1-2 | 1-2 | 2-2 | 0 | 0 | 0 | 1 | 1 | 5 | 0 | 1 | 0 | 0 | 0 | -7 | - | 3PT% | 1-4 |
| 13 | Kennise Johnson | | 04:19 | 0-0 | 0-0 | 1-2 | 0 | 0 | 0 | 0 | 1 | 1 | 0 | 0 | 0 | 0 | 0 | -4 | | FT% | 5-8 |
| 23 | Jada Gyamfi | | 04:19 | 0-1 | 0-1 | 0-0 | 0 | 0 | 0 | 0 | 0 | 0 | 0 | 1 | 0 | 0 | 0 | -4 | CM | FG% | 35-60 |
| 34 | AJ Ediger | | 04:19 | 0-0 | 0-0 | 0-0 | 0 | 1 | 1 | 0 | 0 | 0 | 0 | 0 | 1 | 0 | 0 | -4 | | 3PT% | 11-29 |
| Tear | n | | | | | | 3 | 1 | 4 | | | 0 | | 0 | | | | | | FT% | 13-22 |
| Tota | ls | | | 35-60 | 11-29 | 13-22 | 9 | 34 | 43 | 17 | 18 | 94 | 23 | 18 | 8 | 2 | 0 | 23 | _ | Dead | Ball Rebou |
| | | | | | | | | | | | | | Te | chn | ical | Foul | s::N | ONE | | | |
| | | | | | | | | | | | | | | | | | | | | | |

| Team | | | | | | 3 | - 1 | 4 | | | 0 | | 0 | | | |
|------------------|---------------------------|-----------------------|---------------|---------|-------|---|-----|----|----|------|-----|----|-----|------|-------|----|
| Totals | | | 35-60 | 11-29 | 13-22 | 9 | 34 | 43 | 17 | 18 | 94 | 23 | 18 | 8 | 2 | - |
| | | | | | | | | | | | | Te | chn | ical | Foul | s: |
| | MIN | UI | ⊒ı | Points | from | - | MIN | UI | ٦, | D | 1 | D. | | 10- | oring | _ |
| Biggest lead | 0 (1 st 10:00) | 32 (4 th 7 | | Turnov | | ť | 20 | 16 | 11 | Peri | | | | | TOT | |
| Best Scoring Run | 7(4 th 5:55) | 9(2 nd 2: | 57) | Paint | | Т | 42 | 48 | 11 | | | | | | | 1 |
| Lead Changes | | 0 | | Second | Chanc | е | 7 | 15 | ٦1 | MIN | 12 | 19 | 18 | 22 | 71 | |
| Times Tied | , | 0 | | Fast Br | eaks | Т | 4 | 17 | 1 | UI | OF. | 24 | 27 | 18 | 94 | 1 |
| Times with Land | 00:00 | 00:00 | $\overline{}$ | D | | _ | 10 | 0. | 71 | UI | 20 | 24 | 21 | 10 | 34 | ш |

wet over 98

NO. Name

15 Hannah Stuelke
1 Molly Davis
3 Sydney Affolter
22 Catllin Clark
4 Kylle Feuerbach
2 Taylor McCabe
40 Sharon Goodman
44 Addison O'Grady
23 Jada Gyamfi
34 AJ Ediger
13 Kennise Johnson FG M-A 9-15 0-3 3-7 6-11 12-21 0-1 0-3 1-2 1-2 2-3 1-2 0-0 Rebounds
OR DR TOT
4 4 8
0 2 2
6 1 7
0 4 4
1 16 17
0 2 2
0 1 1
0 2 2
0 1 1
0 1 1
2 1 3
0 1 1
1 2 1 FT M-A 2-6 0-0 4-5 4-4 7-8 4-4 0-0 0-0 0-0 0-0 0-0 0-0 3P M-A 0-0 0-2 0-1 3-5 4-12 0-1 0-3 0-0 0-0 0-0 0-0

| | | | | | | | | ecni | nicai | Fot | uis::N |
|------------------|--------------------------|---------------------------|---------------|-----|------|-------|------|------|-------|-----|--------|
| | LUC | IOWA | Points from | LUC | IOWA | Perio | 4 6. | . D | | 0 | |
| Biggest lead | 7 (2 nd 6:38) | 29 (4 th 0:26) | Turnovers | 10 | 33 | | | | | | TOT |
| Best Scoring Run | 10(2 nd 8:11) | 13(4 th 0:26) | Paint | 24 | 56 | | | | | | |
| Lead Changes | | 7 | Second Chance | 1 | 14 | LUC | 19 | 27 | 15 | 8 | 69 |
| Times Tied | | 3 | Fast Breaks | 19 | 25 | IOWA | 21 | 30 | 28 | 19 | 98 |
| Time with Lead | 08:19 | 29:09 | Bench | 30 | 14 | IOWA | 21 | 30 | 28 | 19 | 98 |

| | | | | FG | 3P | FT | Re | bou | ınds | Fo | uls | ΤP | 46 | то | ет | Blo | cks | +/- |
|------|-----------------|---|-------|-------|------|-----|----|-----|------|----|-----|-----|----|------|------|-----|-------|-----|
| NO. | Name | | Min | M-A | M-A | M-A | OR | DR | TOT | PF | FD | 11- | AS | 10 | 31 | BS | BA | +/- |
| 11 | Jocelyn Tate | Ŧ | 26:38 | 4-10 | 0-3 | 0-0 | 2 | 6 | 8 | 3 | 2 | 8 | 2 | 3 | 1 | 1 | 0 | -8 |
| 0 | DeeDee Hagemann | G | 35:23 | 6-11 | 0-1 | 2-3 | 1 | 2 | 3 | 3 | 2 | 14 | 4 | 3 | 0 | 0 | 0 | 0 |
| 2 | Abbey Kimball | G | 22:01 | 2-6 | 2-3 | 0-0 | 0 | 2 | 2 | 0 | 1 | 6 | 0 | 1 | 2 | 0 | 0 | 0 |
| 22 | Moira Joiner | G | 36:17 | 3-13 | 2-5 | 2-2 | 2 | 2 | 4 | 2 | 3 | 10 | 2 | 4 | 2 | 0 | 2 | 6 |
| 40 | Julia Ayrault | G | 26:06 | 7-12 | 2-6 | 0-0 | 1 | 7 | 8 | 4 | 0 | 16 | 1 | 1 | 1 | 3 | 0 | 1 |
| 1 | Tory Ozment | | 28:42 | 5-8 | 0-1 | 0-0 | 1 | 7 | 8 | 2 | 1 | 10 | 1 | 2 | 2 | 0 | 0 | -7 |
| 4 | Theryn Hallock | | 24:53 | 4-7 | 1-2 | 0-0 | 0 | 3 | 3 | 1 | 1 | 9 | 2 | 1 | 1 | 0 | 1 | -7 |
| Tean | n | | | | • | | 3 | 0 | 3 | | | 0 | | 0 | | | | |
| Tota | ls | | | 31-67 | 7-21 | 4-5 | 10 | 29 | 39 | 15 | 10 | 73 | 12 | 15 | 9 | 4 | 3 | -3 |
| | | | | | | • | | | | | | | т | achr | ical | Eau | ls::N | ONE |

| Shooti | ng By Pe | eriod |
|---------------------|----------|-------|
| 1st FG% | 7-18 | 38.9% |
| 3PT% | 1-5 | 20.0% |
| FT% | 2-2 | 100% |
| 2 nd FG% | 9-16 | 56.3% |
| 3PT% | 2-6 | 33.3% |
| FT% | 0-0 | 0% |
| 3 rd FG% | 8-19 | 42.1% |
| 3PT% | 2-7 | 28.6% |
| FT% | 0-1 | 0% |
| 4th FG% | 7-14 | 50.0% |
| 3PT% | 2-3 | 66.7% |
| FT% | 2-2 | 100% |
| GM FG% | 31-67 | 46.3% |
| 3PT% | 7-21 | 33.3% |
| FT% | 4-5 | 80.0% |

| | Shooti | ng By Pe | eriod |
|-----------------|--------|----------|-------|
| 1 st | FG% | 7-18 | 38.9% |
| | 3PT% | 1-5 | 20.0% |
| | FT% | 2-2 | 100% |
| 2 nd | FG% | 9-16 | 56.3% |
| | 3PT% | 2-6 | 33.3% |
| | FT% | 0-0 | 0% |
| 3 rd | FG% | 8-19 | 42.1% |
| | 3PT% | 2-7 | 28.6% |
| | FT% | 0-1 | 0% |
| 4 th | FG% | 7-14 | 50.0% |
| | 3PT% | 2-3 | 66.7% |
| | FT% | 2-2 | 100% |
| GM | FG% | 31-67 | 46.3% |
| | 3PT% | 7-21 | 33.3% |
| | FT% | 4-5 | 80.0% |

| lowa | - 103 | | Re | cord: 1 | 5-1 (4-0) |) | | | | | | | | | | | | | |
|-------|-----------------|---|-------|---------|-----------|-------|----|-----|------|----|-----|-----|----|-----|------|------|------|-----|---------------------|
| | | | | FG | 3P | FT | Re | bou | ınds | Fo | uls | TP | •• | то | 0.7 | Blo | cks | +/- | Shootin |
| NO. | Name | | Min | M-A | M-A | M-A | OR | DR | тот | PF | FD | IP | AS | 10 | 51 | BS | BA | +/- | 1st FG% |
| 45 | Hannah Stuelke | F | 22:19 | 5-8 | 0-0 | 0-1 | 2 | 5 | 7 | 2 | 3 | 10 | 4 | 0 | 0 | 1 | 1 | 26 | 3PT% |
| 1 | Molly Davis | G | 26:45 | 3-4 | 2-2 | 0-0 | 0 | 1 | 1 | 0 | 2 | 8 | 5 | 0 | 0 | 0 | 0 | 30 | FT% |
| 20 | Kate Martin | G | 23:41 | 7-10 | 0-2 | 3-3 | 0 | 7 | 7 | 1 | 2 | 17 | 5 | 1 | 0 | 0 | 0 | 32 | 2 nd FG% |
| 22 | Caitlin Clark | G | 28:45 | 10-22 | 3-9 | 6-7 | 1 | 9 | 10 | 3 | 4 | 29 | 10 | 3 | 2 | 0 | 3 | 32 | 3PT% |
| 24 | Gabbie Marshall | G | 25:41 | 4-7 | 4-7 | 0-0 | 0 | 0 | 0 | 0 | 0 | 12 | 0 | 1 | 1 | 0 | 0 | 29 | FT% |
| 3 | Sydney Affolter | | 16:33 | 3-4 | 0-0 | 4-4 | 4 | 6 | 10 | 1 | 2 | 10 | 1 | 1 | 1 | 0 | 0 | 5 | 3rd FG% |
| 40 | Sharon Goodman | | 10:44 | 4-7 | 0-0 | 0-0 | 1 | 3 | 4 | 1 | 0 | 8 | 0 | 1 | 0 | 2 | 1 | 13 | 3PT% |
| 4 | Kylie Feuerbach | | 19:37 | 0-1 | 0-1 | 1-2 | 1 | 2 | 3 | 2 | 2 | 1 | 2 | 0 | 1 | 0 | 0 | 9 | FT% |
| 2 | Taylor McCabe | | 11:33 | 1-3 | 1-2 | 0-0 | 0 | 2 | 2 | 0 | 0 | 3 | 1 | 0 | 0 | 0 | 1 | 4 | 4th FG% |
| 44 | Addison O'Grady | | 04:18 | 2-2 | 0-0 | 1-3 | 0 | 1 | 1 | 1 | 2 | 5 | 0 | 1 | 0 | 0 | 0 | 0 | 3PT% |
| 23 | Jada Gyamfi | | 04:46 | 0-3 | 0-1 | 0-0 | 0 | 0 | 0 | 2 | 0 | 0 | 0 | 0 | 0 | 0 | 0 | 0 | FT% |
| 13 | Kennise Johnson | | 02:39 | 0-1 | 0-1 | 0-0 | 0 | 1 | 1 | 0 | 0 | 0 | 0 | 0 | 0 | 0 | 0 | -5 | GM FG% |
| 34 | AJ Ediger | | 02:39 | 0-0 | 0-0 | 0-0 | 1 | 1 | 2 | 0 | 0 | 0 | 0 | 0 | 0 | 0 | 0 | -5 | 3PT% |
| Tear | n | | | | | | 2 | 1 | 3 | | | 0 | | 1 | | | | | FT% |
| Tota | ls | | | 39-72 | 10-25 | 15-20 | 12 | 39 | 51 | 13 | 17 | 103 | 28 | 9 | 5 | 3 | 6 | 34 | Dead I |
| | | | | | | | | | | | | | Te | chn | ical | Foul | s::N | ONE | |
| Rutge | ers - 69 | | Re | cord: 6 | -11 (0-4) |) | | | | | | | | | | | | | |
| | | | | FG | 3P | FT | | | nds | | uls | TP | AS | то | ST | Bloc | | +/- | Shootin |
| NO. | Name | | Min | M-A | M-A | M-A | • | | TOT | PF | FD | | - | | | | BA | | 1st FG% |
| 1 | Destiny Adams | F | 19:57 | 5-9 | 0-0 | 1-4 | 2 | 4 | 6 | 4 | 3 | 11 | 2 | 3 | 0 | 2 | 0 | -7 | 3PT% |
| 54 | Chyna Cornwell | F | 20:12 | 5-6 | 0-0 | 2-4 | 3 | 3 | 6 | 1 | 3 | 12 | 0 | 0 | 0 | 0 | 0 | -13 | FT% |
| 0 | Jillian Huerter | G | 36:38 | 3-7 | 1-4 | 0-0 | 0 | 2 | 2 | 4 | 1 | 7 | 2 | 0 | 2 | 1 | 0 | -29 | 2 nd FG% |
| 3 | Mya Petticord | G | 37:04 | 3-10 | 2-6 | 4-4 | 0 | 2 | 2 | 0 | 2 | 12 | 4 | 2 | 0 | 1 | 0 | -30 | 3PT% |
| 24 | Liea Thompson | G | 32-34 | 5-18 | 1.3 | 0-0 | Λ | 2 | 2 | 1 | 1 | 11 | 0 | 3 | n | Ω | 1 | -42 | FT% |

| | 0 | | FT% | 3-5 | 60% |
|---|-----|-----------------|--------|-----------|------------|
| | -5 | GN | IFG% | 39-72 | 54.2% |
| _ | -5 | | 3PT% | 10-25 | 40.0% |
| | | | FT% | 15-20 | 75.0% |
| | 34 | | Dead | Ball Rebo | unds: 1, 0 |
| V | ONE | | | | |
| | | | | | |
| | +/- | | Shooti | ng By Pe | eriod |
| | +/- | 1 st | FG% | 6-19 | 31.6% |
| | -7 | | 3PT% | 3-10 | 30.0% |
| | -13 | | FT% | 4-4 | 100% |
| | -29 | 2 ^{nc} | FG% | 5-16 | 31.3% |
| | -30 | | 3PT% | 1-7 | 14.3% |
| | -42 | | FT% | 0-0 | 0% |
| | -18 | 3rd | FG% | 6-18 | 33.3% |
| | -27 | | 3PT% | 0-2 | 0.0% |
| | -4 | | FT% | 4-6 | 66.7% |
| | | 4 th | FG% | 9-17 | 52.9% |
| | -34 | | 3PT% | 1-4 | 25.0% |

45.0% 28.6% 83.3% 63.2% 60.0% 60.0% 50.0% 100% 47.1% 33.3%

| | | | | FG | 3P | FT | Re | bou | nds | Fo | uls | TP | AS | | | Blo | cks | ٠. |
|------|-----------------|---|-------|-------|------|-------|----|-----|-----|----|-----|----|----|----|----|-----|-----|----|
| NO. | Name | | Min | M-A | M-A | M-A | OR | DR | TOT | PF | FD | IP | AS | 10 | 51 | BS | BA | +/ |
| 45 | Hannah Stuelke | F | 31:15 | 7-11 | 0-0 | 1-4 | 5 | 3 | 8 | 1 | 5 | 15 | 1 | 0 | 3 | 0 | 2 | 10 |
| 1 | Molly Davis | G | 30:07 | 2-3 | 0-1 | 4-5 | 2 | 5 | 7 | 2 | 3 | 8 | 2 | 4 | 2 | 0 | 0 | -1 |
| 20 | Kate Martin | G | 32:19 | 3-8 | 0-3 | 0-0 | 1 | 10 | 11 | 0 | 0 | 6 | 4 | 1 | 0 | 0 | 0 | -2 |
| 22 | Caitlin Clark | G | 36:47 | 14-34 | 8-20 | 4-4 | 0 | 1 | 1 | 2 | 2 | 40 | 5 | 6 | 3 | 1 | 1 | 9 |
| 24 | Gabbie Marshall | G | 35:31 | 1-6 | 1-6 | 0-0 | 0 | 2 | 2 | 1 | 2 | 3 | 1 | 0 | 1 | 0 | 0 | 5 |
| 3 | Sydney Affolter | | 20:30 | 1-4 | 0-0 | 2-2 | 2 | 5 | 7 | 2 | 2 | 4 | 1 | 1 | 0 | 1 | 1 | - |
| 40 | Sharon Goodman | | 05:24 | 0-1 | 0-0 | 0-0 | 0 | 0 | 0 | 0 | 0 | 0 | 0 | 0 | 0 | 1 | 0 | -4 |
| 4 | Kylie Feuerbach | | 04:46 | 0-0 | 0-0 | 0-0 | 0 | 0 | 0 | 1 | 0 | 0 | 0 | 0 | 0 | 0 | 0 | 2 |
| 44 | Addison O'Grady | | 03:21 | 0-0 | 0-0 | 0-0 | 0 | 1 | 1 | 1 | 0 | 0 | 0 | 0 | 0 | 0 | 0 | -: |
| Tean | n | | | | | | 1 | 0 | 1 | | | 0 | | 1 | | | | |
| Tota | ls | | | 28-67 | 9-30 | 11-15 | 11 | 27 | 38 | 10 | 14 | 76 | 14 | 13 | 9 | 3 | 4 | 3 |

| 10-18 2-6 | 55.6% 33.3% |
|--------------|--|
| | 22 20/ |
| | |
| 3-3 | 100% |
| 4-16 | 25.0% |
| 2-6 | 33.3% |
| 0-0 | 0% |
| 8-18 | 44.4% |
| 2-8 | 25.0% |
| 2-4 | 50% |
| 6-15 | 40.0% |
| 3-10 | 30.0% |
| 6-8 | 75% |
| 28-67 | 41.8% |
| 9-30 | 30.0% |
| 11-15 | 73.3% |
| | 2-6 0-0 8-18 2-8 2-4 6-15 3-10 6-8 28-67 9-30 |

| No. Name | | | | | FG | 3P | FT | Re | bou | ınds | Fo | uls | TD | 40 | Τ0 | СТ | Blo | cks | +/- |
|--|------|-----------------|------|-------|-------|------|-------|----|-----|------|-----|-----|-----|----|----|----|-----|-----|-----|
| 54 Chyra Comwell F 2012 5-6 00 2-4 3 3 6 1 3 12 0 0 0 0 0 0 0 0 0 1 0 0 0 0 0 0 0 0 | NO. | Name | | Min | M-A | M-A | M-A | OR | DR | TOT | PF | FD | 110 | AS | 10 | 31 | BS | BA | +/- |
| 0 Jillian Huenter G 36:38 3-7 1-4 0.0 0 2 2 4 1 7 7 2 0 2 1 1 0 1 2 3 3 Mya Pelticord G 3794 3-10 6 6 4-4 0 2 2 0 2 1 2 1 4 2 2 0 1 0 1 0 5 2 4 1 1 0 1 0 1 0 1 0 1 0 1 0 1 0 1 0 1 0 | 1 | Destiny Adams | F | 19:57 | 5-9 | 0-0 | 1-4 | 2 | 4 | 6 | 4 | 3 | 11 | 2 | 3 | 0 | 2 | 0 | -7 |
| 3 Mya Peticord G 37:04 3-10 2-6 4-4 0 2 2 0 2 12 4 2 0 1 1 0 3 24 Lisa Trompson G 32:34 5-18 1-3 0-0 0 2 2 1 1 1 1 0 3 0 0 1 4 4 Antonia Baties 24:28 2-7 0-5 0-0 1 2 3 2 0 4 1 1 1 1 2 0 0 1 4 22 Rassondra Brown 23:34 3-9 1 5-5 3 8 11 3 3 1 2 1 2 2 0 2 2 20 Erica Lafayette 05:33 0-4 0-4 0-0 0 0 0 2 0 0 0 0 0 0 0 0 0 0 0 0 0 0 | 54 | Chyna Cornwell | F | 20:12 | 5-6 | 0-0 | 2-4 | 3 | 3 | 6 | 1 | 3 | 12 | 0 | 0 | 0 | 0 | 0 | -13 |
| 24 Lisa Thompson G 32:34 5-18 1-3 0.0 0 2 2 1 1 1 11 0 3 0 0 0 1 1 4 Antonia Bates 24:28 2.7 0.5 0-0 1 2 3 2 0 1 4 1 1 1 2 0 1 2 0 1 4 Antonia Bates 24:28 2.7 0.5 0-0 1 2 3 2 0 1 3 2 1 1 1 1 1 0 2 0 1 1 2 0 1 1 2 1 1 1 1 | 0 | Jillian Huerter | G | 36:38 | 3-7 | 1-4 | 0-0 | 0 | 2 | 2 | 4 | 1 | 7 | 2 | 0 | 2 | 1 | 0 | -29 |
| 4 Antonia Bates 24:28 2-7 0-5 0-0 1 2 3 2 0 4 1 1 1 1 2 0 1 1 2 2 Assorted Brown 23:44 3-9 1 5-5 3 8 11 3 3 12 1 2 2 0 2 1 2 2 Easted Brown 25:34 3-9 1 5-5 3 8 11 3 3 1 2 1 2 2 0 2 1 2 0 Erica Lafayette 05:33 0-4 0-4 0-0 0 0 0 0 2 0 0 0 0 0 0 0 0 0 0 0 0 0 | 3 | Mya Petticord | G | 37:04 | 3-10 | 2-6 | 4-4 | 0 | 2 | 2 | 0 | 2 | 12 | 4 | 2 | 0 | 1 | 0 | -30 |
| 22 Kassondra Brown 23:34 3-9 1-1 5-5 3 8 11 3 3 12 1 2 2 0 0 2 2 2 0 0 6rica Lafayette 05:33 0-4 0-4 0-0 0 0 0 2 0 0 0 2 0 0 0 0 0 0 0 0 0 0 | 24 | Lisa Thompson | G | 32:34 | 5-18 | 1-3 | 0-0 | 0 | 2 | 2 | 1 | 1 | 11 | 0 | 3 | 0 | 0 | 1 | -42 |
| 20 Erica Lafayette 05:33 C-4 0-4 0-0 0 0 0 2 0 0 0 0 0 0 0 0 0 0 Totals 26:70 5-23 12:17 9 25 34 17 13 69 10 11 5 1 6 3 1 5 Technical Fouls:NOT | 4 | Antonia Bates | | 24:28 | 2-7 | 0-5 | 0-0 | 1 | 2 | 3 | 2 | 0 | 4 | 1 | 1 | 1 | 2 | 0 | -18 |
| Totals | 22 | Kassondra Brown | | 23:34 | 3-9 | 1-1 | 5-5 | 3 | 8 | 11 | 3 | 3 | 12 | 1 | 2 | 2 | 0 | 2 | -27 |
| 26-70 5-23 12-17 9 25 34 17 13 69 10 11 5 6 3 3 3 3 3 3 3 3 3 | 20 | Erica Lafayette | | 05:33 | 0-4 | 0-4 | 0-0 | 0 | 0 | 0 | 2 | 0 | 0 | 0 | 0 | 0 | 0 | 0 | -4 |
| Technical Fouls:NOt UI RU Points from UI RU Period by Period Scoring | Tear | n | | | | | | 0 | 2 | 2 | | | 0 | | 0 | | | | |
| UI RU Points from UI RU Period by Period Scoring | Tota | ls | | | 26-70 | 5-23 | 12-17 | 9 | 25 | 34 | 17 | 13 | 69 | 10 | 11 | 5 | 6 | 3 | -34 |
| Riggest lead | | | UI . | RU | 7.5 | | | | | | 1 - | | | | | | | | ONE |
| | Bigg | est lead 41 (4 | _ | | 200 | | | _ | - | 12 | 4 4 | | | | | | | | |

| ouls::NO | NE | FT% |
|----------|----|--------|
| | | GM FG% |
| | | 3PT% |
| | | FT% |
| | | Dea |
| | | |
| ing | | |
| ОТ | | |
| 03 | | |
| _ | | |

| | MSU | UI |
|------------------|--------------------------|---------------------------|
| Biggest lead | 8 (1 st 8:07) | 10 (1 st 0:22) |
| Best Scoring Run | 9(2 nd 1:15) | 14(1st 4:19) |
| Lead Changes | | 5 |
| Times Tied | | 6 |
| Time with Lead | 13:02 | 22:18 |

| Points from | MSU | UI | Perio | d b | y Pe | riod | Sco | ring |
|---------------|-----|----|-------|-----|------|------|-----|------|
| urnovers | 22 | 15 | | 1st | 2nd | 3rd | 4th | TOT |
| Paint | 46 | 38 | MSU | | | | | |
| Second Chance | 9 | 8 | MSU | 1/ | 20 | 18 | 18 | /3 |
| ast Breaks | 14 | 16 | UI | č | 10 | 20 | 21 | 70 |
| Bench | 19 | 4 | 01 | 23 | 10 | 20 | 21 | 76 |

| | UI | RU | Points from | UI | RU | D | | D | | | orina |
|------------------|---------------------------|--------------------------|---------------|----|----|----------|-----|------|------|------|-------|
| liggest lead | 41 (4 th 8:25) | 2 (1 st 8:27) | Turnovers | 18 | 12 | | | | | | TOT |
| lest Scoring Run | 8(3 rd 2:23) | 9(4th 5:24) | Paint | 58 | 36 | - | 151 | ZIIU | 3i u | 4111 | 101 |
| ead Changes | 0(0 2.20) | 0(4 0.24) | Second Chance | 16 | 13 | UI | 25 | 30 | 26 | 22 | 103 |
| imes Tied | 2 | | Fast Breaks | 23 | 17 | \vdash | | | | | - |
| ime with Lead | 38:06 | 00:44 | Bench | 27 | 16 | RU | 19 | 11 | 16 | 23 | 69 |
| | | | | | | | | | | _ | |



Shooti
st FG%
3PT%
FT%
and FG%
3PT%
FT%
apT%
FT%
sth FG%
3PT%
SM FG%
3PT%
FF%
SM FG%
3PT%
FF%
FF%

36.8% 28.6% 100% 50.0% 0.0% 100% 37.5% 16.7% 66.7% 40.0% 40.0% 40.3% 25.0% 94.1% 7-19
2-7
2-2
6-12
0-2
7-7
6-16
1-6
2-3
6-15
2-5
5-5
25-62
5-20
16-17

53.8% 42.9% 100%

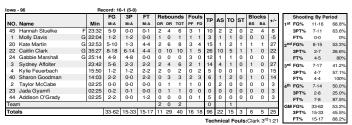
50.0% 90.9% 52.9%

50.0% 87.5% 46.7% 20.0% 80% 47.5% 40.5% 88.5%

7-13 3-7 2-2 6-16 5-10 10-11 9-17 5-10 7-8 7-15 2-10 4-5 29-61 15-37

— @Iowawbb stats

BOX SCORES (GAME 17-20)



| | | | | FG | 3P | FT | Re | bou | nds | Fo | uls | ΤP | • | то | от | Blo | cks | , |
|------|-----------------------|---|-------|-------|------|-------|----|-----|-----|----|-----|----|----|----|----|-----|-----|-----|
| NO. | Name | | Min | M-A | M-A | M-A | OR | DR | тот | PF | FD | IP | AS | 10 | 51 | BS | BA | +/- |
| 20 | Mary Ashley Stevenson | F | 32:25 | 3-6 | 0-1 | 2-2 | 1 | 2 | 3 | 3 | 1 | 8 | 0 | 2 | 0 | 0 | 0 | -18 |
| 34 | Caitlyn Harper | F | 31:20 | 4-10 | 2-8 | 3-3 | 2 | 2 | 4 | 3 | 4 | 13 | 3 | 0 | 0 | 4 | 0 | -16 |
| 10 | Jeanae Terry | G | 27:52 | 5-9 | 0-1 | 0-0 | 0 | 1 | 1 | 2 | 0 | 10 | 4 | 3 | 2 | 0 | 0 | -12 |
| 23 | Abbey Ellis | G | 36:14 | 5-11 | 1-4 | 4-4 | 1 | 2 | 3 | 2 | 4 | 15 | 6 | 2 | 5 | 0 | 0 | -22 |
| 33 | Madison Layden | G | 32:08 | 2-5 | 1-2 | 5-6 | 0 | 6 | 6 | 3 | 5 | 10 | 1 | 2 | 0 | 1 | 2 | -32 |
| 2 | Rashunda Jones | | 10:21 | 1-7 | 1-1 | 0-0 | 0 | 0 | 0 | 2 | 0 | 3 | 0 | 1 | 1 | 0 | 2 | -14 |
| 3 | Jayla Smith | | 17:05 | 4-9 | 0-2 | 0-0 | 1 | 1 | 2 | 1 | 0 | 8 | 1 | 0 | 1 | 0 | 2 | -3 |
| 15 | Mila Reynolds | | 06:06 | 1-3 | 0-1 | 2-2 | 0 | 0 | 0 | 2 | 1 | 4 | 0 | 1 | 0 | 0 | 0 | -3 |
| 31 | Sophie Swanson | | 04:34 | 0-2 | 0-0 | 0-0 | 0 | 0 | 0 | 0 | 0 | 0 | 0 | 0 | 0 | 0 | 0 | -3 |
| 11 | McKenna Layden | | 01:55 | 0-0 | 0-0 | 0-0 | 0 | 0 | 0 | 0 | 0 | 0 | 0 | 0 | 0 | 0 | 0 | -2 |
| Tear | n | | | | • | | 3 | 1 | 4 | | | 0 | | 0 | | | | |
| Tota | ls | | | 25-62 | 5-20 | 16-17 | 8 | 15 | 23 | 18 | 15 | 71 | 15 | 11 | 9 | 5 | 6 | -25 |

IOW PUR 25 (4th 0:41) 3 (1st 6:16) Best Scoring Run 12(1st 1:33) 9(1st 6:16)

10W PUR 11 16 36 20 10e 17 6 9 0 30 15 IOW 29 22 22 23 96

| | | | | FG | 3P | FT | Re | bou | nds | Fo | uls | | | то | | Blo | cks | |
|------|--------------------|---|-------|-------|------|------|----|-----|-----|----|-----|----|----|----|----|-----|-----|-----|
| NO. | Name | | Min | M-A | M-A | M-A | OR | DR | тот | PF | FD | TP | AS | 10 | SI | BS | BA | +/- |
| 54 | Mackenzie Holmes | F | 31:03 | 6-13 | 0-0 | 4-9 | 2 | 5 | 7 | 2 | 7 | 16 | 4 | 3 | 1 | 2 | 1 | -15 |
| 12 | Yarden Garzon | G | 31:34 | 4-9 | 3-7 | 0-0 | 0 | 4 | 4 | 2 | 1 | 11 | 1 | 6 | 0 | 1 | 0 | -26 |
| 14 | Sara Scalia | G | 35:35 | 3-10 | 0-4 | 0-0 | 2 | 7 | 9 | 0 | 3 | 6 | 0 | 0 | 1 | 0 | 1 | -23 |
| 22 | Chloe Moore-McNeil | G | 31:03 | 4-10 | 1-4 | 0-0 | 0 | 0 | 0 | 4 | 1 | 9 | 6 | 0 | 1 | 0 | 1 | -13 |
| 33 | Sydney Parrish | G | 37:46 | 4-8 | 1-4 | 2-2 | 1 | 5 | 6 | 3 | 1 | 11 | 0 | 2 | 5 | 1 | 0 | -24 |
| 52 | Lilly Meister | | 08:57 | 0-0 | 0-0 | 0-0 | 0 | 0 | 0 | 2 | 0 | 0 | 0 | 1 | 0 | 0 | 0 | -12 |
| 1 | Lexus Bargesser | | 15:00 | 2-2 | 0-0 | 0-0 | 0 | 0 | 0 | 1 | 0 | 4 | 1 | 1 | 0 | 0 | 0 | -14 |
| 5 | Lenée Beaumont | | 05:27 | 0-2 | 0-1 | 0-0 | 0 | 1 | 1 | 0 | 2 | 0 | 0 | 1 | 0 | 0 | 0 | -5 |
| 20 | Julianna LaMendola | | 02:14 | 0-0 | 0-0 | 0-0 | 0 | 0 | 0 | 1 | 0 | 0 | 0 | 0 | 0 | 0 | 0 | -3 |
| 21 | Henna Sandvik | | 01:21 | 0-0 | 0-0 | 0-0 | 0 | 0 | 0 | 0 | 0 | 0 | 0 | 0 | 0 | 0 | 0 | 0 |
| Tear | n | | | | | | 0 | 1 | 1 | | | 0 | | 1 | | | | |
| Tota | ls | | | 23-54 | 5-20 | 6-11 | 5 | 23 | 28 | 15 | 15 | 57 | 12 | 15 | 8 | 4 | 3 | -27 |

| t3 lo | wa - 84 | | Re | cord: 17 | -1 (6-0) | | | | | | | | | | | | | |
|-------|-----------------|---|-------|----------|----------|------|----|-----|-----|----|-----|-----|----|-----|------|------|------|-----|
| | | | | FG | 3P | FT | Re | bou | nds | Fo | uls | TP | 40 | то | ет | Blo | cks | +/- |
| NO. | Name | | Min | M-A | M-A | M-A | OR | DR | TOT | PF | FD | 115 | АЗ | 10 | 31 | BS | BA | +/- |
| 45 | Hannah Stuelke | F | 23:17 | 2-4 | 0-1 | 1-1 | 1 | 4 | 5 | 2 | 2 | 5 | 4 | 2 | 0 | 0 | 0 | 22 |
| 1 | Molly Davis | G | 31:43 | 7-10 | 2-4 | 2-3 | 1 | 2 | 3 | 1 | 3 | 18 | 2 | 1 | 1 | 0 | 0 | 28 |
| 20 | Kate Martin | G | 31:53 | 3-8 | 2-5 | 2-2 | 3 | 9 | 12 | 2 | 2 | 10 | 1 | 1 | 1 | 0 | 0 | 21 |
| 22 | Caitlin Clark | G | 33:44 | 10-21 | 6-16 | 4-4 | 0 | 5 | 5 | 4 | 6 | 30 | 11 | 6 | 1 | 1 | 0 | 26 |
| 24 | Gabbie Marshall | G | 30:27 | 4-7 | 4-7 | 0-0 | 0 | 0 | 0 | 0 | 1 | 12 | 1 | 0 | 2 | 0 | 0 | 21 |
| 40 | Sharon Goodman | | 10:47 | 2-3 | 0-0 | 0-0 | 2 | 2 | 4 | 3 | 0 | 4 | 0 | 1 | 0 | 0 | 1 | 3 |
| 3 | Sydney Affolter | | 20:41 | 2-5 | 1-2 | 0-0 | 1 | 3 | 4 | 2 | 1 | 5 | 0 | 0 | 0 | 0 | 2 | 9 |
| 4 | Kylie Feuerbach | | 08:40 | 0-1 | 0-1 | 0-0 | 0 | 2 | 2 | 0 | 0 | 0 | 0 | 0 | 0 | 1 | 0 | 2 |
| 44 | Addison O'Grady | | 04:37 | 0-2 | 0-0 | 0-0 | 0 | 0 | 0 | 1 | 0 | 0 | 0 | 1 | 0 | 1 | 1 | 2 |
| 2 | Taylor McCabe | | 02:52 | 0-0 | 0-0 | 0-0 | 0 | 0 | 0 | 0 | 0 | 0 | 0 | 0 | 0 | 0 | 0 | 1 |
| 34 | AJ Ediger | | 01:19 | 0-0 | 0-0 | 0-0 | 0 | 1 | 1 | 0 | 0 | 0 | 0 | 0 | 0 | 0 | 0 | 0 |
| Tear | n | | | | | • | 0 | 1 | 1 | | | 0 | | 1 | | | | |
| Tota | ls | | | 30-61 | 15-36 | 9-10 | 8 | 29 | 37 | 15 | 15 | 84 | 19 | 13 | 5 | 3 | 4 | 27 |
| | | | | | | | | | | | | | Τe | chn | ical | Foul | s::N | ONE |

 Points from
 IU
 UI

 Turnovers
 11
 16

 Paint
 30
 28

 Second Chance
 4
 4

 Fast Breaks
 8
 15

 Bench
 4
 9

1 (1st 9:13) 27 (4th 2:14)

Best Scoring Run 7(1st 1:50) 9(3rd 4:57)

6-20 2-13 5-5 9-17 5-10 1-1 7-14 5-9 3-4 8-10 3-4 0-0 30-61 15-36 9-10

Shooti
1st FG%
3PT%
FT%
2nd FG%
3PT%
FT%

7-14 1-4 2-3 9-15 2-7 0-2 3-11 1-5 4-4 4-14 1-4 0-2 23-54 5-20 6-11

25.0% 66.7% 60.0% 28.6% 0% 27.3% 20.0% 100% 28.6% 0% 42.6% 25.0% 54.5%

| Wisco | onsin - 50 | | Re | cord: 8- | 9 (1-6) | | | | | | | | | | | | | | | |
|-------|-------------------|---|-------|----------|---------|-------|----|-----|-----|----|-----|----|----|----|----|-----|-----|-----|---------------------|-------|
| | | | | FG | 3P | FT | Re | bou | nds | Fo | uls | ΤP | 46 | то | СТ | Blo | cks | +/- | Shootii | ng By |
| NO. | Name | | Min | M-A | M-A | M-A | OR | DR | TOT | PF | FD | 11 | AS | 10 | 31 | BS | BA | +/- | 1st FG% | 6-17 |
| 25 | Serah Williams | Т | 31:28 | 8-15 | 0-0 | 3-3 | 4 | 10 | 14 | 2 | 4 | 19 | 2 | 7 | 0 | 3 | 1 | -22 | 3PT% | 2-6 |
| 3 | Brooke Schramek | G | 25:54 | 2-6 | 0-2 | 2-2 | 2 | 0 | 2 | 4 | 1 | 6 | 3 | 2 | 1 | 0 | 1 | -26 | FT% | 1-1 |
| 13 | Ronnie Porter | G | 26:12 | 2-6 | 2-3 | 3-4 | 0 | 3 | 3 | 5 | 3 | 9 | 0 | 2 | 0 | 0 | 0 | -15 | 2 nd FG% | 5-12 |
| 15 | Sania Copeland | G | 33:57 | 3-8 | 2-7 | 0-0 | 0 | 3 | 3 | 3 | 0 | 8 | 0 | 2 | 5 | 0 | 0 | -33 | 3PT% | 1-4 |
| 24 | Natalie Leuzinger | G | 29:28 | 1-8 | 0-4 | 2-2 | 2 | 2 | 4 | 4 | 3 | 4 | 1 | 2 | 0 | 0 | 0 | -24 | FT% | 4-4 |
| 10 | Halle Douglass | | 16:17 | 0-0 | 0-0 | 2-2 | 1 | 1 | 2 | 4 | 1 | 2 | 1 | 4 | 1 | 0 | 0 | -25 | 3rd FG% | 4-14 |
| 23 | D'Yanis Jimenez | | 15:56 | 0-6 | 0-0 | 0-0 | 1 | 2 | 3 | 0 | 1 | 0 | 3 | 4 | 0 | 0 | 2 | -36 | 3PT% | 1-5 |
| 12 | Tessa Grady | | 09:41 | 0-3 | 0-3 | 0-0 | 1 | 0 | 1 | 2 | 0 | 0 | 1 | 3 | 0 | 0 | 0 | -18 | FT% | 5-6 |
| 11 | Ana Guillen | | 04:32 | 0-0 | 0-0 | 0-0 | 0 | 0 | 0 | 0 | 0 | 0 | 0 | 0 | 0 | 0 | 0 | -15 | 4th FG% | 2-11 |
| 4 | Lily Krahn | | 02:23 | 0-1 | 0-1 | 0-0 | 0 | 0 | 0 | 0 | 0 | 0 | 0 | 2 | 0 | 0 | 0 | -6 | 3PT% | 0-5 |
| 5 | Leena Patibandla | | 02:23 | 0-0 | 0-0 | 0-0 | 0 | 1 | 1 | 0 | 0 | 0 | 0 | 0 | 0 | 0 | 0 | -6 | FT% | 2-2 |
| 31 | Imbie Jones | | 01:49 | 1-1 | 0-0 | 0-0 | 0 | 0 | 0 | 1 | 0 | 2 | 0 | 0 | 0 | 0 | 0 | -4 | GM FG% | 17-5 |
| Tear | n | | | - | • | - | 1 | 1 | 2 | | | 0 | | 0 | | • | | | 3PT% | 4-20 |
| Tota | ls | | | 17-54 | 4-20 | 12-13 | 12 | 23 | 35 | 25 | 13 | 50 | 11 | 28 | 7 | 3 | 4 | -46 | FT% | 12-1 |


| 2 lov | wa - 96 | | Re | cord: 18 | 3-1 (7-0) | | | | | | | | | | | | | |
|-------|-----------------|---|-------|----------|-----------|-------|----|-----|-----|----|-----|----|----|----|-----|-----|-----|-----|
| | | | | FG | 3P | FT | Re | bou | nds | Fo | uls | TP | AS | τ0 | ОТ. | Blo | cks | +/- |
| NO. | Name | | Min | M-A | M-A | M-A | OR | DR | TOT | PF | FD | IP | AS | 10 | 51 | BS | BA | +/- |
| 40 | Sharon Goodman | С | 10:06 | 1-1 | 0-0 | 0-0 | 0 | 2 | 2 | 2 | 2 | 2 | 0 | 1 | 1 | 1 | 0 | 4 |
| 1 | Molly Davis | G | 23:37 | 2-6 | 0-3 | 1-1 | 0 | 2 | 2 | 2 | 1 | 5 | 4 | 0 | 1 | 0 | 0 | 15 |
| 20 | Kate Martin | G | 24:16 | 5-8 | 4-7 | 2-2 | 1 | 4 | 5 | 1 | 3 | 16 | 4 | 2 | 3 | 0 | 0 | 31 |
| 22 | Caitlin Clark | G | 32:49 | 8-18 | 6-14 | 10-10 | 0 | 7 | 7 | 1 | 8 | 32 | 5 | 4 | 4 | 1 | 0 | 36 |
| 24 | Gabbie Marshall | G | 24:32 | 1-3 | 1-2 | 0-0 | 0 | 0 | 0 | 1 | 1 | 3 | 3 | 0 | 2 | 0 | 0 | 27 |
| 44 | Addison O'Grady | | 14:13 | 3-7 | 0-0 | 0-0 | 2 | 1 | 3 | 3 | 0 | 6 | 1 | 1 | 0 | 2 | 2 | 13 |
| 3 | Sydney Affolter | | 24:44 | 3-3 | 1-1 | 5-6 | 2 | 4 | 6 | 1 | 5 | 12 | 4 | 3 | 3 | 0 | 0 | 38 |
| 4 | Kylie Feuerbach | | 18:00 | 2-6 | 2-6 | 0-0 | 1 | 0 | 1 | 1 | 1 | 6 | 2 | 3 | 0 | 0 | 0 | 20 |
| 34 | AJ Ediger | | 11:57 | 2-4 | 0-0 | 3-5 | 4 | 0 | 4 | 1 | 3 | 7 | 1 | 0 | 0 | 0 | 1 | 16 |
| 2 | Taylor McCabe | | 10:25 | 1-4 | 1-4 | 0-0 | 0 | 0 | 0 | 0 | 0 | 3 | 1 | 0 | 2 | 0 | 0 | 18 |
| 23 | Jada Gyamfi | | 02:58 | 0-0 | 0-0 | 0-0 | 0 | 0 | 0 | 0 | 0 | 0 | 0 | 0 | 1 | 0 | 0 | 6 |
| 13 | Kennise Johnson | | 02:23 | 1-1 | 0-0 | 2-2 | 0 | 0 | 0 | 0 | 1 | 4 | 0 | 0 | 0 | 0 | 0 | 6 |
| rear | n | | | • | • | • | 1 | 6 | 7 | | | 0 | | 0 | | | | |
| Tota | ls | | | 29-61 | 15-37 | 23-26 | 11 | 26 | 37 | 13 | 25 | 96 | 25 | 14 | 17 | 4 | 3 | 46 |

| | | | | | | | | | ecn | nıca | l Fou |
|------------------|--------------------------|--------------------------|---------------|----|----|-----|------|-----|-----|------|-------|
| | UW | UI | Points from | uw | UI | - | | | | | |
| Biggest lead | 6 (1 St 8·42) | 46 (4th 0:43) | | _ | | Pei | | | | | oring |
| | / | . (/ | Turriovers | 14 | 42 | | 1st | 2nd | 3rd | 4th | TOT |
| Best Scoring Run | 6(1 st 8:42) | 17(4 th 9:41) | Paint | 20 | 26 | | 1 15 | 15 | 14 | | 50 |
| Lead Changes | | 3 | Second Chance | 10 | 13 | UV | 115 | 15 | 14 | ь | 50 |
| Times Tied | | 2 | Fast Breaks | 7 | 10 | uı | 40 | 27 | 30 | 20 | 96 |
| Time with Lead | 04-49 | 22.22 | Rench | 4 | 20 | U | 19 | 21 | 30 | 20 | 96 |

| | | | | FG | 3P | FT | Re | bou | nds | Fo | uls | | AS | | | Blo | cks | |
|------|-----------------|---|-------|-------|-------|-------|----|-----|-----|----|-----|----|----|----|----|-----|-----|-----|
| NO. | Name | | Min | M-A | M-A | M-A | OR | DR | тот | PF | FD | TP | AS | 10 | 51 | BS | BA | +/- |
| 45 | Hannah Stuelke | F | 21:30 | 4-12 | 0-0 | 2-5 | 4 | 3 | 7 | 5 | 6 | 10 | 2 | 0 | 1 | 0 | 1 | 10 |
| 1 | Molly Davis | G | 40:29 | 6-7 | 1-2 | 1-1 | 0 | 1 | 1 | 1 | 1 | 14 | 8 | 1 | 1 | 0 | 0 | 1 |
| 20 | Kate Martin | G | 31:46 | 3-9 | 2-5 | 0-0 | 1 | 6 | 7 | 4 | 1 | 8 | 1 | 5 | 1 | 0 | 2 | -9 |
| 22 | Caitlin Clark | G | 42:33 | 12-25 | 7-18 | 14-16 | 0 | 3 | 3 | 4 | 11 | 45 | 7 | 7 | 2 | 1 | 1 | -7 |
| 24 | Gabbie Marshall | G | 40:36 | 1-3 | 0-2 | 1-1 | 0 | 2 | 2 | 3 | 1 | 3 | 2 | 0 | 0 | 0 | 0 | 2 |
| 3 | Sydney Affolter | | 19:45 | 1-3 | 0-0 | 3-3 | 2 | 3 | 5 | 2 | 2 | 5 | 0 | 0 | 0 | 0 | 1 | -9 |
| 4 | Kylie Feuerbach | | 06:22 | 0-1 | 0-1 | 0-0 | 0 | 0 | 0 | 1 | 0 | 0 | 0 | 0 | 0 | 0 | 0 | -12 |
| 40 | Sharon Goodman | | 01:31 | 0-0 | 0-0 | 0-0 | 0 | 0 | 0 | 2 | 0 | 0 | 1 | 1 | 0 | 0 | 0 | -6 |
| 44 | Addison O'Grady | | 18:03 | 3-5 | 0-0 | 1-1 | 0 | 4 | 4 | 1 | 1 | 7 | 1 | 0 | 0 | 2 | 0 | -10 |
| 34 | AJ Ediger | | 02:26 | 0-0 | 0-0 | 0-0 | 0 | 3 | 3 | 0 | 1 | 0 | 0 | 1 | 0 | 0 | 0 | 0 |
| Tear | n | | | | | | 2 | 3 | 5 | | | 0 | | 0 | | | | |
| Tota | ls | | | 30-65 | 10-28 | 22-27 | 9 | 28 | 37 | 23 | 24 | 92 | 22 | 15 | 5 | 3 | 5 | -8 |

| hio | St 100 | | Re | cord: 15 | 5-3 (6-1) | | | | | | | | | | | | | |
|------|---------------------|---|-------|----------|-----------|------|----|-----|------|----|-----|----|----|----|----|-----|-----|-------------|
| | | | | FG | 3P | FT | Re | bou | ınds | Fo | uls | тр | ۸6 | то | ет | Blo | cks | +/- |
| NO. | Name | | Min | M-A | M-A | M-A | OR | DR | TOT | PF | FD | | 43 | | 31 | BS | BA | T /- |
| 23 | Rebeka Mikulasikova | F | 38:15 | 4-10 | 2-3 | 0-0 | 0 | 4 | 4 | 2 | 0 | 10 | 5 | 3 | 1 | 2 | 1 | 11 |
| 32 | Cotie McMahon | F | 41:21 | 12-23 | 0-2 | 9-14 | 3 | 9 | 12 | 4 | 10 | 33 | 2 | 3 | 1 | 2 | 0 | 5 |
| 2 | Taylor Thierry | G | 29:00 | 2-5 | 1-1 | 6-6 | 3 | 4 | 7 | 5 | 4 | 11 | 1 | 3 | 2 | 0 | 0 | 0 |
| 4 | Jacy Sheldon | G | 45:00 | 9-16 | 2-6 | 4-4 | 2 | 5 | 7 | 3 | 6 | 24 | 3 | 3 | 0 | 0 | 0 | 8 |
| 12 | Celeste Taylor | G | 24:58 | 4-7 | 2-2 | 0-0 | 3 | 0 | 3 | 4 | 0 | 10 | 4 | 0 | 2 | 0 | 1 | 8 |
| 1 | Rikki Harris | | 21:13 | 2-3 | 2-3 | 0-0 | 0 | 1 | 1 | 1 | 1 | 6 | 1 | 0 | 0 | 0 | 0 | 8 |
| 0 | Madison Greene | | 15:07 | 0-6 | 0-3 | 0-0 | 0 | 1 | 1 | 3 | 1 | 0 | 2 | 0 | 0 | 0 | 1 | 1 |
| 14 | Taiyier Parks | | 04:53 | 0-0 | 0-0 | 0-0 | 0 | 2 | 2 | 1 | 1 | 0 | 0 | 1 | 0 | 1 | 0 | -2 |
| 5 | Emma Shumate | | 05:14 | 2-2 | 2-2 | 0-0 | 0 | 0 | 0 | 1 | 0 | 6 | 0 | 0 | 0 | 0 | 0 | 1 |
| Tear | n | | | | | | 2 | 2 | 4 | | | 0 | | 0 | | | | |
| Tota | ils | | 35-72 | 11-22 | 19-24 | 13 | 28 | 41 | 24 | 23 | 100 | 18 | 13 | 6 | 5 | 3 | 8 | |

| | IOWA | OSU | Points from | IOWA | OGII | | | | | -10 | | |
|------------------|--------------------------|-----------------------------|---------------|------|------|------|----|----|----|-----|--------------|-----|
| Biggest lead | 12 (4th 8:55) | 8 (1 ^{st OT} 0:30) | Turnovers | 10 | 18 | Pe | | | | | corin OT1 | |
| Best Scoring Run | 10(4 th 8:55) | 8(4 th 6:28) | Paint | 38 | 44 | | | | | _ | | |
| ead Changes | | 8 | Second Chance | 9 | 12 | IOWA | 26 | 19 | 20 | 18 | 9 | 92 |
| imes Tied | | 8 | Fast Breaks | 17 | 4 | osu | 04 | 19 | 15 | oe. | 17 | 100 |
| ime with Lead | 33:24 | 07:32 | Bench | 12 | 12 | 030 | 24 | 19 | 2 | 23 | 17 | 100 |
| | | | | | | | | | | | | |



43.8%
50.0%
100%
43.8%
50.0%
60.0%
62.5%
0.0%
63.3%
63.3%
60.0%
64.5%
60.0%
65.5%
60.0%
67.2%
60.0% st FG%
3PT%
FT%
3PT%
3PT%
FT%
7d FG%
3PT%
FT%
5T FG%
3PT%
5TFG%
3PT%
5TFG% 7-16 3-6 7-7 7-16 4-8 1-4 6-18 3-5 0-0 10-16 0-2 5-6 1-1 6-7 35-72 11-22 19-24 OT 92





— @IOWAWBB STATS

BOX SCORES (GAMES 21-24)

| veora | aska - 73 | | ne | | 3-7 (5-4) | | | | | | | | | | | | | _ | | | |
|-------|------------------|---|-------|-------|-----------|-------|----|-----|-----|----|-----|----|----|-----|------|------|------|-----|---------------------|----------|-------|
| | | | | FG | 3P | FT | Re | bou | nds | Fo | uls | TD | AS | то. | ет | Blo | cks | +/- | Shooti | ng By Pe | eriod |
| NO. | Name | | Min | M-A | M-A | M-A | OR | DR | TOT | PF | FD | 11 | AS | 10 | 31 | BS | BA | +/- | 1st FG% | 4-18 | 22.29 |
| 22 | Natalie Potts | F | 14:58 | 2-6 | 1-5 | 0-0 | 0 | 2 | 2 | 1 | 0 | 5 | 0 | 3 | 0 | 0 | 0 | -2 | 3PT% | 2-10 | 20.0% |
| 40 | Alexis Markowski | C | 31:52 | 6-12 | 0-1 | 5-6 | 3 | 8 | 11 | 3 | 6 | 17 | 0 | 7 | 0 | 0 | 1 | -16 | FT% | 1-2 | 50% |
| 0 | Darian White | G | 14:23 | 1-2 | 0-0 | 5-8 | 2 | 2 | 4 | 1 | 4 | 7 | 3 | 2 | 0 | 0 | 0 | -7 | 2 nd FG% | 7-15 | 46.79 |
| 1 | Jaz Shelley | G | 37:27 | 7-17 | 5-11 | 0-0 | 2 | 2 | 4 | 2 | 4 | 19 | 5 | 3 | 2 | 0 | 0 | -16 | 3PT% | 2-7 | 28.6% |
| 42 | Maddie Krull | G | 13:46 | 0-3 | 0-1 | 0-0 | 1 | 1 | 2 | 0 | 0 | 0 | 1 | 1 | 2 | 0 | 0 | -14 | FT% | 4-4 | 100% |
| 32 | Kendall Coley | | 18:22 | 1-2 | 0-0 | 0-0 | 2 | 0 | 2 | 0 | 0 | 2 | 0 | 0 | 0 | 0 | 0 | -17 | 3rd FG% | 5-13 | 38.5% |
| 14 | Callin Hake | | 24:25 | 3-6 | 2-3 | 3-5 | 1 | 3 | 4 | 3 | 3 | 11 | 1 | 1 | 1 | 0 | 1 | -13 | 3PT% | 3-6 | 50.0% |
| 21 | Annika Stewart | | 03:35 | 0-1 | 0-1 | 0-0 | 0 | 0 | 0 | 1 | 0 | 0 | 0 | 0 | 0 | 0 | 0 | -3 | FT% | 5-10 | 50% |
| 2 | Logan Nissley | | 19:06 | 2-4 | 2-4 | 1-2 | 0 | 3 | 3 | 3 | 1 | 7 | 4 | 2 | 0 | 0 | 0 | 3 | 4th FG% | 7-13 | 53.8% |
| 15 | Kendall Moriarty | | 10:53 | 1-4 | 0-1 | 2-2 | 1 | 1 | 2 | 2 | 1 | 4 | 1 | 1 | 0 | 0 | 0 | -10 | 3PT% | 3-6 | 50.0% |
| 12 | Jessica Petrie | | 11:13 | 0-2 | 0-2 | 1-2 | 0 | 2 | 2 | 2 | 0 | 1 | 0 | 0 | 0 | 0 | 0 | 0 | FT% | 7-9 | 77.8% |
| Tear | m | | | | | | 1 | 3 | 4 | | | 0 | | 0 | | | | | GM FG% | 23-59 | 39.0% |
| Tota | ıls | | | 23-59 | 10-29 | 17-25 | 13 | 27 | 40 | 18 | 19 | 73 | 15 | 20 | 5 | 0 | 2 | -19 | 3PT% | 10-29 | 34.5% |
| | | | | | | | _ | | | _ | | | т. | | laal | Faul | laNI | ONE | FT% | 17-25 | 68.0% |

| #5 lo | wa - 92 | | Re | cord: 19 | 9-2 (8-1) | | | | | | | | | | | | | | Dead | Ball Reb | ounds: 4, 0 |
|-------|-----------------|---|-------|----------|-----------|-------|----|-----|-----|----|-----|----|----|------|------------|------|------|-----|---------------------|----------|-------------|
| | | | | FG | 3P | FT | Re | bou | nds | Fo | uls | | AS | τ0 | 0 T | Blo | cks | +/- | Shooti | ng By P | eriod |
| NO. | Name | | Min | M-A | M-A | M-A | OR | DR | тот | PF | FD | IP | AS | 10 | 51 | BS | BA | +/- | 1st FG% | 5-13 | 38.5% |
| 45 | Hannah Stuelke | F | 23:39 | 2-4 | 1-1 | 2-2 | 0 | 4 | 4 | 4 | 3 | 7 | 0 | 2 | 3 | 0 | 0 | 19 | 3PT% | 1-6 | 16.7% |
| 1 | Molly Davis | G | 27:14 | 1-2 | 0-0 | 0-0 | 1 | 2 | 3 | 1 | 1 | 2 | 6 | 0 | 1 | 0 | 0 | 10 | FT% | 3-4 | 75% |
| 20 | Kate Martin | G | 31:45 | 6-11 | 0-3 | 4-6 | 1 | 4 | 5 | 2 | 4 | 16 | 4 | 2 | 1 | 0 | 0 | 20 | 2 nd FG% | 8-16 | 50.0% |
| 22 | Caitlin Clark | G | 34:38 | 12-22 | 8-15 | 6-7 | 0 | 10 | 10 | 3 | 4 | 38 | 6 | 5 | 2 | 0 | 0 | 24 | 3PT% | 2-7 | 28.6% |
| 24 | Gabbie Marshall | G | 28:33 | 2-6 | 0-4 | 0-0 | 0 | 0 | 0 | 1 | 2 | 4 | 1 | 0 | 2 | 0 | 0 | 14 | FT% | 4-4 | 100% |
| 3 | Sydney Affolter | | 19:49 | 4-6 | 1-2 | 3-3 | 2 | 2 | 4 | 1 | 2 | 12 | 1 | 0 | 1 | 1 | 0 | 8 | 3rd FG% | 10-14 | 71.4% |
| 4 | Kylie Feuerbach | | 12:27 | 0-1 | 0-1 | 0-0 | 0 | 2 | 2 | 3 | 0 | 0 | 1 | 1 | 1 | 0 | 0 | -2 | 3PT% | 5-9 | 55.6% |
| 44 | Addison O'Grady | | 07:50 | 1-3 | 0-0 | 1-2 | 0 | 0 | 0 | 2 | 1 | 3 | 0 | 0 | 0 | 1 | 0 | 4 | FT% | 2-4 | 50% |
| 2 | Taylor McCabe | | 05:34 | 2-3 | 2-3 | 0-0 | 0 | 1 | 1 | 2 | 0 | 6 | 0 | 0 | 0 | 0 | 0 | 2 | 4th FG% | 8-16 | 50.0% |
| 40 | Sharon Goodman | | 06:42 | 1-1 | 0-0 | 0-0 | 0 | 1 | 1 | 0 | 0 | 2 | 1 | 0 | 1 | 0 | 0 | -4 | 3PT% | 4-7 | 57.1% |
| 34 | AJ Ediger | | 01:49 | 0-0 | 0-0 | 2-2 | 0 | 1 | 1 | 0 | 1 | 2 | 0 | 1 | 0 | 0 | 0 | 0 | FT% | 9-10 | 90% |
| Tea | m | | | | | | 0 | 0 | 0 | | | 0 | | 0 | | | | | GM FG% | 31-59 | 52.5% |
| Tota | nis | | | 31-59 | 12-29 | 18-22 | 4 | 27 | 31 | 19 | 18 | 92 | 20 | 11 | 12 | 2 | 0 | 19 | 3PT% | 12-29 | 41.4% |
| | | | | | | | | | | | | | Te | chni | cal | Foul | s::N | ONE | FT% | 18-22 | 81.8% |

| | | | | ring |
|-----|-----|-----|-----|------|
| 1st | 2nd | 3rd | 4th | TOT |

| | NEB | UI | | | | | | | | | |
|------------------|--------------------------|---------------------------|---------------|-----|----|-------|------|------|------|-----|------|
| | | | Points from | NEB | UI | Perio | nd b | v Pe | riod | Sco | rina |
| Biggest lead | 4 (2 nd 1:55) | 19 (3 rd 2:00) | Turnovers | 12 | 17 | | | | | | TOT |
| Best Scoring Run | 5(1st 2:10) | 11(3 rd 9:17) | Paint | 20 | 36 | - | | | | | |
| Lead Changes | 1 | 0 | Second Chance | 14 | 8 | NEB | 11 | 20 | 18 | 24 | 73 |
| Times Tied | | 4 | Fast Breaks | 11 | 20 | UI | 14 | 22 | 27 | | 92 |
| Time with Lead | 03:09 | 34:58 | Bench | 25 | 25 | UI | 14 | 22 | 2/ | 29 | 92 |

| owa | - 110 | | Re | cord: 2 |)-2 (9-1) | | | | | | | | | | | | | | | | | |
|------|-----------------|---|-------|---------|-----------|-------|----|-----|-----|----|-----|-----|----|------|-----|------|------|-----|----------------|---------|-----------|---------|
| | | | | FG | 3P | FT | Re | bou | nds | Fo | uls | TP | 40 | то | СТ | Blo | cks | +/- | | Shootii | ng By Pe | eriod |
| NO. | Name | | Min | M-A | M-A | M-A | OR | DR | TOT | PF | FD | 110 | AS | 10 | 31 | BS | BA | +/- | 15 | FG% | 6-14 | 42.9 |
| 45 | Hannah Stuelke | F | 23:31 | 6-9 | 0-0 | 5-8 | 2 | 7 | 9 | 1 | 7 | 17 | 2 | 0 | 0 | 0 | 1 | 19 | | 3PT% | 2-5 | 40.09 |
| 1 | Molly Davis | G | 26:18 | 1-4 | 1-3 | 0-0 | 0 | 3 | 3 | 1 | 1 | 3 | 1 | 1 | 0 | 0 | 0 | 31 | | FT% | 10-11 | 90.9 |
| 20 | Kate Martin | G | 20:47 | 5-9 | 2-2 | 4-4 | 2 | 3 | 5 | 2 | 2 | 16 | 4 | 1 | 0 | 1 | 0 | 21 | 2 ⁿ | FG% | 8-17 | 47.19 |
| 22 | Caitlin Clark | G | 32:01 | 11-22 | 3-12 | 10-10 | 0 | 6 | 6 | 1 | 10 | 35 | 10 | 1 | 2 | 1 | 0 | 32 | | 3PT% | 3-9 | 33.3 |
| 24 | Gabbie Marshall | G | 22:41 | 4-5 | 4-5 | 0-0 | 0 | 0 | 0 | 1 | 0 | 12 | 2 | 0 | 0 | 0 | 0 | 14 | | FT% | 4-4 | 100 |
| 3 | Sydney Affolter | | 22:38 | 2-4 | 0-0 | 0-0 | 2 | 5 | 7 | 1 | 0 | 4 | 2 | 0 | 0 | 1 | 2 | 25 | 310 | FG% | 10-18 | 55.6 |
| 4 | Kylie Feuerbach | | 17:19 | 1-3 | 0-2 | 0-0 | 1 | 0 | 1 | 0 | 0 | 2 | 1 | 1 | 0 | 0 | 0 | 8 | П | 3PT% | 3-6 | 50.0 |
| 44 | Addison O'Grady | | 07:17 | 2-3 | 0-0 | 0-1 | 0 | 2 | 2 | 5 | 1 | 4 | 0 | 1 | 0 | 0 | 0 | 12 | | FT% | 3-5 | 60 |
| 40 | Sharon Goodman | | 03:07 | 0-1 | 0-0 | 0-0 | 0 | 0 | 0 | 0 | 0 | 0 | 1 | 0 | 0 | 0 | 0 | -2 | 4tt | FG% | 14-19 | 73.7 |
| 2 | Taylor McCabe | | 09:26 | 2-3 | 2-3 | 0-0 | 0 | 1 | 1 | 0 | 0 | 6 | 3 | 0 | 0 | 0 | 0 | 9 | 1 | 3PT% | 5-8 | 62.5 |
| 34 | AJ Ediger | | 06:05 | 3-3 | 0-0 | 2-3 | 0 | 2 | 2 | 0 | 3 | 8 | 1 | 0 | 2 | 0 | 0 | 7 | | FT% | 4-6 | 66.7 |
| 13 | Kennise Johnson | | 04:25 | 0-0 | 0-0 | 0-0 | 0 | 0 | 0 | 1 | 0 | 0 | 1 | 0 | 0 | 0 | 0 | 2 | GI | IFG% | 38-68 | 55.9 |
| 23 | Jada Gyamfi | | 04:25 | 1-2 | 1-1 | 0-0 | 0 | 0 | 0 | 0 | 0 | 3 | 0 | 0 | 0 | 0 | 0 | 2 | | 3PT% | 13-28 | 46.49 |
| Tear | n | | | | | | 2 | 4 | 6 | | | 0 | | 0 | | | | | | FT% | 21-26 | 80.8 |
| Tota | ls | | | 38-68 | 13-28 | 21-26 | 9 | 33 | 42 | 13 | 24 | 110 | 28 | 5 | 4 | 3 | 3 | 36 | _ | Dead | Ball Rebo | unds: 3 |
| | | | | | | | | | | | | | Te | chni | cal | Foul | s::N | ONE | | | | |

| lortř | western - 74 | | Re | cord: 7- | 14 (2-8 |) | | | | | | | | | | | | | | | |
|-------|--------------------|---|-------|----------|---------|-------|----|-----|-----|----|-----|-----|----|------|------|-----|-------|-----|---------------------|----------|-------|
| | | | | FG | 3P | FT | Re | bou | nds | Fo | uls | τn | AS | Τ0 | СТ | Blo | cks | +/- | Shooti | ng By Pe | eriod |
| NO. | Name | | Min | M-A | M-A | M-A | OR | DR | TOT | PF | FD | 110 | AS | 10 | 31 | BS | BA | +/- | 1st FG% | 6-17 | 35.39 |
| 10 | Caileigh Walsh | F | 17:18 | 3-6 | 1-2 | 2-2 | 0 | 2 | 2 | 5 | 1 | 9 | 0 | 1 | 0 | 1 | 0 | -17 | 3PT% | 2-6 | 33.3% |
| 2 | Caroline Lau | G | 26:28 | 1-7 | 0-3 | 1-2 | 1 | 4 | 5 | 2 | 1 | 3 | 6 | 1 | 0 | 0 | 1 | -28 | FT% | 1-2 | 50% |
| 11 | Hailey Weaver | G | 16:44 | 5-9 | 3-4 | 0-0 | 0 | 2 | 2 | 3 | 0 | 13 | 0 | 0 | 0 | 0 | 1 | -18 | 2 nd FG% | 6-17 | 35.3% |
| 12 | Casey Harter | G | 31:55 | 3-5 | 0-0 | 3-6 | 0 | 4 | 4 | 0 | 3 | 9 | 2 | 0 | 0 | 1 | 0 | -24 | 3PT% | 1-4 | 25.0% |
| 23 | Jasmine McWilliams | G | 13:16 | 0-4 | 0-2 | 0-0 | 0 | 4 | 4 | 0 | 0 | 0 | 0 | 1 | 0 | 0 | 0 | -12 | FT% | 4-7 | 57.1% |
| 20 | Paige Mott | | 27:15 | 3-4 | 0-0 | 4-6 | 3 | 2 | 5 | 4 | 5 | 10 | 2 | 1 | 0 | 1 | 0 | -20 | 3rd FG% | 7-15 | 46.7% |
| 21 | Melannie Daley | | 24:29 | 8-17 | 0-0 | 3-4 | 2 | 0 | 2 | 3 | 3 | 19 | 2 | 1 | 2 | 0 | 0 | -19 | 3PT% | 1-3 | 33.3% |
| 3 | Maggie Pina | | 22:12 | 2-5 | 2-3 | 0-0 | 0 | 0 | 0 | 3 | 0 | 6 | 4 | 0 | 0 | 0 | 1 | -21 | FT% | 3-4 | 75% |
| 22 | Alana Goodchild | | 10:09 | 1-5 | 1-4 | 0-0 | 0 | 1 | 1 | 2 | 0 | 3 | 1 | 1 | 0 | 0 | 0 | -11 | 4th FG% | 8-16 | 50.0% |
| 31 | Crystal Wang | | 05:25 | 1-2 | 0-0 | 0-0 | 0 | 1 | 1 | 0 | 0 | 2 | 0 | 1 | 0 | 0 | 0 | -3 | 3PT% | 3-5 | 60.0% |
| 13 | Mercy Ademusayo | | 04:50 | 0-1 | 0-0 | 0-0 | 0 | 1 | 1 | 2 | 0 | 0 | 1 | 0 | 0 | 0 | 0 | -7 | FT% | 5-7 | 71.4% |
| Tea | n | | | | • | | 1 | 2 | 3 | | | 0 | | 0 | | • | | • | GM FG% | 27-65 | 41.5% |
| Tota | ıls | | | 27-65 | 7-18 | 13-20 | 7 | 23 | 30 | 24 | 13 | 74 | 18 | 7 | 2 | 3 | 3 | -36 | 3PT% | 7-18 | 38.9% |
| | | | | | | | _ | | | | | | Te | echn | ical | Fou | ls::N | ONE | FT% | 13-20 | 65.0% |

| | IOW | NU | Points from | IOW | NU | Peri | | | | ~ | |
|------------------|--------------------------|-------------------------|---------------|------|----|------|-----|-----|-----|----------|-----|
| Biggest lead | 37 (4th 3:19) | 3 (1st 9:35) | Turnovers | 11 | 8 | | | | | | |
| | - , , | , | Turriovers | - 11 | | | 1st | 2nd | 3rd | 4th | TOT |
| Best Scoring Run | 10(2 nd 4:58) | 6(2 nd 3:08) | Paint | 50 | 24 | low | ~ . | 23 | 26 | 07 | 110 |
| Lead Changes | 1 | | Second Chance | 14 | 8 | IOW | 24 | 23 | 26 | 37 | 110 |
| Times Tied | 2 | | Fast Breaks | 19 | 10 | NU | 15 | 17 | 18 | 04 | 74 |
| Time with Lead | 36:42 | 02:07 | Bench | 27 | 40 | NU | 15 | 17 | 18 | 24 | /4 |

| lowa | - 93 | | He | cora: 21 | -2 (10-1 | , | | | | | | | | | | | | | | |
|------|-----------------|---|-------|----------|----------|------|----|-----|------|----|-----|-----|----|-----|------|------|------|-----|---------------------------------|-------|
| | | | | FG | 3P | FT | Re | bοι | ınds | Fo | uls | TP | 40 | то | СТ | Blo | cks | +/- | Sho | oting |
| NO. | Name | | Min | M-A | M-A | M-A | OR | DR | TOT | PF | FD | 110 | AS | 10 | 31 | BS | BA | +/- | 1 st FG ⁹ | % 1 |
| 45 | Hannah Stuelke | F | 25:39 | 4-8 | 0-0 | 1-2 | 6 | 2 | 8 | 3 | 2 | 9 | 2 | 1 | 1 | 0 | 1 | 7 | 3PT | % |
| 1 | Molly Davis | G | 34:48 | 7-11 | 3-5 | 0-0 | 2 | 2 | 4 | 3 | 0 | 17 | 3 | 2 | 1 | 0 | 0 | 2 | FT9 | 6 |
| 20 | Kate Martin | G | 33:04 | 6-14 | 0-3 | 3-3 | 2 | 8 | 10 | 3 | 3 | 15 | 4 | 5 | 1 | 0 | 1 | 7 | 2 nd FG ^q | % 1 |
| 22 | Caitlin Clark | G | 38:40 | 13-29 | 7-17 | 5-5 | 0 | 6 | 6 | 1 | 5 | 38 | 12 | 6 | 0 | 1 | 0 | 8 | 3РТ | % |
| 24 | Gabbie Marshall | G | 31:11 | 1-5 | 1-5 | 0-0 | 1 | 2 | 3 | 2 | 1 | 3 | 3 | 0 | 0 | 0 | 0 | -3 | FT9 | 6 |
| 3 | Sydney Affolter | | 19:54 | 2-5 | 1-3 | 0-0 | 3 | 3 | 6 | 2 | 2 | 5 | 0 | 0 | 1 | 1 | 0 | 16 | 3rd FG9 | % 8 |
| 44 | Addison O'Grady | | 14:21 | 3-6 | 0-0 | 0-0 | 2 | 5 | 7 | 1 | 1 | 6 | 0 | 0 | 0 | 0 | 0 | 1 | ЗРТ | |
| 4 | Kylie Feuerbach | | 02:23 | 0-0 | 0-0 | 0-0 | 0 | 0 | 0 | 0 | 0 | 0 | 1 | 0 | 0 | 0 | 0 | 2 | FT9 | |
| Tear | m | | • | • | • | • | 1 | 3 | 4 | | | 0 | | 0 | | • | | | 4th FG | % E |
| Tota | nis | | | 36-78 | 12-33 | 9-10 | 17 | 31 | 48 | 15 | 14 | 93 | 25 | 14 | 4 | 2 | 2 | 8 | ЗРТ | |
| | | | | • | | • | | | | | | | Te | chn | ical | Foul | s::N | ONE | | |
| | | | | | | | | | | | | | | | | | | | GM FG | % 3 |

| Maryl | land - 85 | | Re | cord: 12 | 2-10 (4- | -7) | | | | | | | | | | | | |
|-------|--------------------|---|-------|----------|----------|-------|----|-----|------|----|-----|-----|----|------|------|-----|-------|-----|
| | | | | FG | 3P | FT | Re | bou | ınds | Fo | uls | TP | 40 | то | СТ | Blo | cks | +/- |
| NO. | Name | | Min | M-A | M-A | M-A | OR | DR | TOT | PF | FD | 110 | АЗ | 10 | 31 | BS | BA | +/- |
| 5 | Brinae Alexander | F | 34:57 | 4-14 | 4-13 | 0-0 | 0 | 2 | 2 | 1 | 1 | 12 | 0 | 1 | 3 | 0 | 1 | -5 |
| 0 | Shyanne Sellers | G | 37:11 | 5-12 | 0-4 | 4-4 | 2 | 5 | 7 | 4 | 3 | 14 | 8 | 2 | 1 | 0 | 0 | 3 |
| 3 | Lavender Briggs | G | 38:59 | 4-11 | 0-2 | 1-2 | 0 | 7 | 7 | 1 | 3 | 9 | 2 | 1 | 2 | 0 | 0 | -7 |
| 11 | Jakia Brown-Turner | G | 38:57 | 9-14 | 4-5 | 3-4 | 2 | 7 | 9 | 4 | 2 | 25 | 1 | 1 | 0 | 1 | 0 | -6 |
| 24 | Bri McDaniel | G | 31:45 | 8-14 | 0-1 | 6-8 | 1 | 2 | 3 | 3 | 5 | 22 | 4 | 4 | 1 | 0 | 1 | 4 |
| 14 | Allie Kubek | | 05:02 | 0-0 | 0-0 | 0-0 | 0 | 1 | 1 | 0 | 0 | 0 | 0 | 1 | 0 | 0 | 0 | -9 |
| 13 | Faith Masonius | | 10:24 | 1-1 | 0-0 | 0-0 | 0 | 0 | 0 | 1 | 0 | 2 | 3 | 0 | 1 | 1 | 0 | -1 |
| 34 | Emily Fisher | | 02:46 | 0-1 | 0-0 | 1-2 | 1 | 0 | 1 | 0 | 1 | 1 | 0 | 0 | 0 | 0 | 0 | -6 |
| Tear | n | | | | | | 1 | 1 | 2 | | | 0 | | 0 | | | | |
| Tota | ıls | | | 31-67 | 8-25 | 15-20 | 7 | 25 | 32 | 14 | 15 | 85 | 18 | 10 | 8 | 2 | 2 | -8 |
| | | | | | | | | | | | | | To | echn | ical | Fou | ls::N | ON |
| | | | | | | | | | | | | | | | | | | |

| | IOW | UMD | Points from | IOW/ | UMD | r | | _ | | _ |
|------------------|---------------------------|--------------------------|---------------|------|-----|-------|----|------|----|----|
| Biggest lead | 18 (3 rd 8:39) | 8 (1 st 7:02) | Turnovers | 10 | 19 | Perio | | y Pe | | |
| Best Scoring Run | 8(1 st 4·05) | 13(3 rd 5:56) | | 44 | 34 | - | | | | |
| Lead Changes | 4.00) | 10(0 0.00) | Second Chance | | 7 | IOW | 27 | 25 | 21 | 20 |
| Times Tied | 4 | | Fast Breaks | 13 | 18 | | | | | |
| Time with Lead | 32:31 | 06:02 | Bench | 11 | 3 | UMD | 19 | 19 | 28 | 19 |
| | | | | | | | | | | |

| ٠H. | Shooti | ng By Pe | riod |
|-----------------|--------|----------|-------|
| 1 st | FG% | 10-20 | 50.0% |
| 71 | 3PT% | 7-9 | 77.8% |
| : | FT% | 0-0 | 0% |
| 2 ⁿ | FG% | 12-20 | 60.0% |
| | 3PT% | 0-5 | 0.0% |
| 3 | FT% | 1-1 | 100% |
| | FG% | 8-17 | 47.1% |
| | 3PT% | 2-7 | 28.6% |
| 1 | FT% | 3-4 | 75% |
| | FG% | 6-21 | 28.6% |
| 1 | 3PT% | 3-12 | 25.0% |
| IE | FT% | 5-5 | 100% |
| GN | IFG% | 36-78 | 46.2% |
| | 3PT% | 12-33 | 36.4% |
| | FT% | 9-10 | 90.0% |

| | Shooti | ng By Pe | riod |
|-----------------|--------|----------|-------|
| 1st | FG% | 8-18 | 44.4% |
| | 3PT% | 2-6 | 33.3% |
| | FT% | 1-2 | 50% |
| 2 nd | FG% | 8-18 | 44.4% |
| | 3PT% | 3-7 | 42.9% |
| | FT% | 0-0 | 0% |
| 3 rd | FG% | 9-15 | 60.0% |
| | 3PT% | 2-5 | 40.0% |
| | FT% | 8-9 | 88.9% |
| 4 th | FG% | 6-16 | 37.5% |
| | 3PT% | 1-7 | 14.3% |
| | FT% | 6-9 | 66.7% |
| GM | FG% | 31-67 | 46.3% |
| | 3PT% | 8-25 | 32.0% |
| | FT% | 15-20 | 75.0% |


| | St 93 | | - 110 | FG | 6-7 (7-5) 3P | FT | n. | . | ınds | E- | | | | | | DI- | cks | | S |
|------|-----------------|---|-------|-------|-----------------|-------|----|----------|------|----|----|----|----|-----|------|------|-------|-----|-------------------|
| | | | | | | | | | | | | TP | AS | то | ST | | | +/- | |
| NO. | Name | | Min | M-A | M-A | M-A | OH | DH | TOT | _ | FD | | | | | BS | BA | | |
| 1 | Ali Brigham | С | 10:23 | 3-6 | 2-2 | 0-0 | 1 | 0 | 1 | 2 | 1 | 8 | 1 | 0 | 0 | 1 | 0 | -7 | 3 |
| 0 | Ashley Owusu | G | 29:54 | 4-15 | 0-5 | 10-14 | 5 | 4 | 9 | 3 | 9 | 18 | 3 | 5 | 3 | 0 | 1 | -11 | F |
| 4 | Shay Ciezki | G | 10:45 | 2-6 | 2-5 | 0-0 | 0 | 0 | 0 | 0 | 0 | 6 | 1 | 0 | 0 | 0 | 0 | -6 | 2 nd F |
| 5 | Leilani Kapinus | G | 31:03 | 4-12 | 1-4 | 3-5 | 1 | 9 | 10 | 5 | 4 | 12 | 1 | 3 | 2 | 2 | 3 | -10 | 3 |
| 20 | Makenna Marisa | G | 24:17 | 3-12 | 2-7 | 4-4 | 4 | 1 | 5 | 3 | 2 | 12 | 1 | 3 | 0 | 0 | 1 | -14 | F |
| 10 | Chanaya Pinto | | 18:45 | 4-8 | 1-2 | 0-0 | 1 | 3 | 4 | 4 | 1 | 9 | 0 | 2 | 1 | 0 | 1 | -3 | 3rd F |
| 12 | Jayla Oden | | 20:35 | 1-4 | 0-3 | 0-0 | 1 | 2 | 3 | 4 | 1 | 2 | 2 | 2 | 3 | 0 | 0 | -9 | 3 |
| 3 | Moriah Murray | | 24:32 | 2-6 | 2-5 | 3-3 | 1 | 5 | 6 | 2 | 1 | 9 | 3 | 1 | 0 | 0 | 0 | -6 | F |
| 22 | Alli Campbell | | 18:01 | 4-7 | 2-4 | 0-0 | 0 | 0 | 0 | 2 | 0 | 10 | 4 | 0 | 0 | 0 | 0 | -10 | 4th F |
| 7 | Grace Hall | | 11:30 | 2-5 | 1-3 | 2-2 | 2 | 0 | 2 | 5 | 1 | 7 | 1 | 0 | 0 | 2 | 0 | -14 | 3 |
| 14 | Kylie Lavelle | | 00:14 | 0-0 | 0-0 | 0-0 | 0 | 0 | 0 | 1 | 0 | 0 | 0 | 0 | 0 | 0 | 0 | 0 | F |
| Tea | n | | | | | | 2 | 1 | 3 | | | 0 | | 0 | | | | | GM F |
| Tota | ıls | | | 29-81 | 13-40 | 22-28 | 18 | 25 | 43 | 31 | 20 | 93 | 17 | 16 | 9 | 5 | 6 | -18 | 3 |
| | | | | | | | | | | | | | T | ohn | ical | Eart | lo::N | ONE | Ė |

| | | | | | | | | | | | | | | | | | | ONE | Dead | Ball Rebo |
|--------|-----------------|---|-------|----------|----------|-------|----|-----|------|----|-----|-----|----|-----|-----|------|------|-----|---------------------|-----------|
| #2 lov | wa - 111 | | Re | cord: 22 | 2-2 (11- | -1) | | | | | | | | | | | | | | |
| | | | | FG | 3P | FT | Re | bοι | ınds | Fo | uls | TP | | | ~= | Blo | cks | - , | Shooti | ng By Pe |
| NO. | Name | | Min | M-A | M-A | M-A | OR | DR | TOT | PF | FD | IP | AS | то | 51 | BS | BA | +/- | 1st FG% | 8-15 |
| 45 | Hannah Stuelke | F | 31:45 | 17-20 | 0-0 | 13-21 | 5 | 4 | 9 | 3 | 13 | 47 | 1 | 1 | 1 | 1 | 3 | 24 | 3PT% | 1-5 |
| 1 | Molly Davis | G | 03:45 | 0-0 | 0-0 | 0-0 | 0 | 1 | 1 | 0 | 0 | 0 | 1 | 1 | 0 | 0 | 0 | -2 | FT% | 6-7 |
| 20 | Kate Martin | G | 32:17 | 4-6 | 1-1 | 7-8 | 1 | 15 | 16 | 4 | 6 | 16 | 0 | 2 | 1 | 0 | 0 | 25 | 2 nd FG% | 10-15 |
| 22 | Caitlin Clark | G | 37:08 | 8-23 | 4-14 | 7-7 | 0 | 5 | 5 | 3 | 8 | 27 | 15 | 12 | 0 | 1 | 1 | 24 | 3PT% | 4-7 |
| 24 | Gabbie Marshall | G | 35:00 | 2-5 | 1-4 | 0-0 | 0 | 0 | 0 | 2 | 0 | 5 | 1 | 0 | 0 | 1 | 0 | 19 | FT% | 8-9 |
| 3 | Sydney Affolter | | 31:19 | 2-4 | 1-2 | 4-4 | 2 | 8 | 10 | 5 | 2 | 9 | 3 | 1 | 3 | 3 | 1 | 12 | 3rd FG% | 9-22 |
| 4 | Kylie Feuerbach | | 18:57 | 0-3 | 0-2 | 0-0 | 0 | 2 | 2 | 3 | 0 | 0 | 3 | 0 | 1 | 0 | 0 | 0 | 3PT% | 1-7 |
| 44 | Addison O'Grady | | 04:27 | 2-4 | 0-0 | 0-1 | 0 | 0 | 0 | 0 | 1 | 4 | 0 | 0 | 0 | 0 | 0 | 1 | FT% | 5-8 |
| 34 | AJ Ediger | | 03:39 | 1-2 | 0-0 | 0-0 | 1 | 0 | 1 | 0 | 0 | 2 | 0 | 0 | 0 | 0 | 0 | -8 | 4th FG% | 9-16 |
| 2 | Taylor McCabe | | 01:34 | 0-1 | 0-1 | 1-2 | 0 | 1 | 1 | 0 | 1 | 1 | 0 | 0 | 0 | 0 | 0 | -6 | 3PT% | 1-5 |
| 40 | Sharon Goodman | | 00:09 | 0-0 | 0-0 | 0-0 | 0 | 0 | 0 | 0 | 0 | 0 | 0 | 0 | 0 | 0 | 0 | 1 | FT% | 13-19 |
| Tear | n | | | | | | 3 | 1 | 4 | | | 0 | | 0 | | | | | GM FG% | 36-68 |
| Tota | ls | | | 36-68 | 7-24 | 32-43 | 12 | 37 | 49 | 20 | 31 | 111 | 24 | 17 | 6 | 6 | 5 | 18 | 3PT% | 7-24 |
| | | | | | | | | | | | | | Te | chn | cal | Foul | s::N | ONE | FT% | 32-43 |
| | | | | | | | | | | | | | | | | | | | Dead | Ball Rebo |
| | _ | | | | | | | | | | | | | | | | | | | |

| | PSU | IOWA | Points from | DCII | IOWA | | | _ | | _ | |
|------------------|-------------------------|-------------------------|---------------|------|------|-------|-----|-----|-----|-----|-----|
| Biggest lead | 4 (2nd 0-2c) | 23 (3rd 2:55) | | | | Perio | | | | | |
| 33 | , | . (, | Turnovers | 18 | 16 | | 1st | 2nd | 3rd | 4th | TOT |
| Best Scoring Run | 9(3 rd 1:35) | 9(2 nd 7:15) | Paint | 30 | 56 | PSU | 05 | 40 | 40 | -00 | -00 |
| Lead Changes | | 7 | Second Chance | 9 | 16 | PSU | 25 | 19 | 19 | 30 | 93 |
| Times Tied | | 3 | Fast Breaks | 18 | 14 | IOWA | 22 | 20 | 04 | 20 | |
| Time with Lead | 02:04 | 36:20 | Bench | 37 | 16 | IOWA | 23 | 32 | 24 | 32 | |



— @Iowawbb stats



1st FG%
3PT%
FT%
2nd FG%
3PT%
FT%
3PT%
FT%
4th FG%
3PT%
FT%
GM FG%
3PT%
FT%
FT% 36.8% 14.3% 33.3% 55.6% 0% 75.0% 66.7% 23.5% 18.2% 0% 45.5% 53.3% 60.0%

| | | | | FG | 3P | FT | Re | hou | nds | Fο | uls | | | | | Blo | cks | |
|------|---------------------|---|-------|-------|------|-------|----|-----|-----|----|-----|----|----|-----|------|-----|------|----|
| NO. | Name | | Min | M-A | M-A | M-A | | | тот | | FD | TP | AS | то | ST | BS | ВА | +/ |
| 22 | Chyra Evans | F | 29:47 | 5-7 | 1-2 | 2-4 | 4 | 1 | 5 | 2 | 3 | 13 | 2 | 2 | 0 | 1 | 0 | -2 |
| 0 | Elissa Brett | G | 15:19 | 2-3 | 1-2 | 0-0 | 1 | 0 | 1 | 5 | 0 | 5 | 1 | 3 | 0 | 0 | 0 | -2 |
| 1 | Lauren Hansen | G | 30:43 | 6-10 | 0-2 | 2-2 | 1 | 2 | 3 | 1 | 2 | 14 | 1 | 0 | 3 | 0 | 0 | -7 |
| 5 | Laila Phelia | G | 33:09 | 5-15 | 0-4 | 2-2 | 1 | 1 | 2 | 1 | 2 | 12 | 2 | 1 | 1 | 0 | 0 | -2 |
| 10 | Jordan Hobbs | G | 34:25 | 6-11 | 1-3 | 3-4 | 0 | 5 | 5 | 3 | 2 | 16 | 1 | 1 | 0 | 2 | 0 | -1 |
| 11 | Greta Kampschroeder | | 09:30 | 0-3 | 0-3 | 0-0 | 0 | 2 | 2 | 0 | 0 | 0 | 0 | 1 | 0 | 0 | 1 | -1 |
| 44 | Cameron Williams | | 17:30 | 3-5 | 0-0 | 4-6 | 0 | 3 | 3 | 4 | 3 | 10 | 2 | 1 | 1 | 0 | 0 | -1 |
| 21 | Taylor Woodson | | 10:56 | 5-6 | 0-0 | 3-3 | 2 | 2 | 4 | 1 | 2 | 13 | 2 | 0 | 0 | 0 | 0 | 5 |
| 20 | Alyssa Crockett | | 09:28 | 1-5 | 0-2 | 0-0 | 1 | 1 | 2 | 0 | 0 | 2 | 2 | 2 | 0 | 0 | 1 | -3 |
| 30 | Elise Stuck | | 09:13 | 2-3 | 0-1 | 0-0 | 2 | 1 | 3 | 1 | 1 | 4 | 1 | 2 | 0 | 0 | 0 | 0 |
| Tear | n | | | | | | 1 | 4 | 5 | | | 0 | | 1 | | | | _ |
| Γota | ls | | | 35-68 | 3-19 | 16-21 | 13 | 22 | 35 | 18 | 15 | 89 | 14 | 14 | 5 | 3 | 2 | -1 |
| | | | | | • | • | | | | | | | Te | chn | ical | Fou | s::N | 10 |

| | | | | FG | 3P | FT | Re | bοι | ınds | Fo | uls | ΤP | AS | | | Blo | cks | |
|------|------------------|---|-------|-------|-------|-------|----|-----|------|----|-----|----|----|----|----|-----|-----|-----|
| NO. | Name | | Min | M-A | M-A | M-A | OR | DR | тот | PF | FD | IP | AS | 10 | SI | BS | BA | +/- |
| 22 | Natalie Potts | F | 26:18 | 6-13 | 0-2 | 2-3 | 1 | 5 | 6 | 3 | 2 | 14 | 2 | 1 | 0 | 0 | 0 | 6 |
| 40 | Alexis Markowski | С | 31:27 | 6-13 | 2-2 | 1-1 | 2 | 9 | 11 | 4 | 1 | 15 | 4 | 2 | 3 | 1 | 1 | 4 |
| 1 | Jaz Shelley | G | 34:35 | 7-14 | 5-10 | 4-4 | 1 | 2 | 3 | 3 | 5 | 23 | 5 | 3 | 1 | 0 | 0 | 6 |
| 14 | Callin Hake | G | 16:35 | 0-3 | 0-2 | 0-0 | 0 | 1 | 1 | 2 | 0 | 0 | 1 | 2 | 1 | 0 | 1 | -16 |
| 15 | Kendall Moriarty | G | 23:08 | 3-7 | 0-3 | 1-3 | 1 | 1 | 2 | 2 | 3 | 7 | 1 | 0 | 1 | 0 | 0 | 12 |
| 32 | Kendall Coley | | 13:42 | 0-1 | 0-0 | 0-0 | 0 | 1 | 1 | 2 | 0 | 0 | 0 | 0 | 1 | 0 | 0 | -3 |
| 42 | Maddie Krull | | 11:51 | 0-2 | 0-2 | 0-0 | 0 | 3 | 3 | 1 | 0 | 0 | 1 | 2 | 0 | 0 | 0 | -3 |
| 2 | Logan Nissley | | 23:56 | 5-12 | 3-7 | 2-3 | 3 | 4 | 7 | 0 | 1 | 15 | 0 | 1 | 1 | 0 | 3 | 14 |
| 12 | Jessica Petrie | | 08:33 | 2-3 | 0-1 | 0-0 | 0 | 0 | 0 | 0 | 1 | 4 | 1 | 1 | 0 | 0 | 0 | -1 |
| 0 | Darian White | | 09:56 | 2-5 | 0-2 | 0-0 | 0 | 1 | 1 | 0 | 1 | 4 | 1 | 1 | 0 | 0 | 0 | -4 |
| Tear | n | | | | | | 6 | 4 | 10 | | | 0 | | 0 | | | | |
| Γota | is | | | 31-73 | 10-31 | 10-14 | 14 | 31 | 45 | 17 | 14 | 82 | 16 | 13 | 8 | 1 | 5 | 3 |

| | Sh | ooting By P | eriod |
|----|--------------------|-------------|-------|
| | 1 st FG | % 6-16 | 37.5% |
| 1 | 3P | T% 1-6 | 16.7% |
| ı | FT | % 0-0 | 0% |
| | 2 nd FG | % 9-19 | 47.4% |
| 6 | 3P | T% 3-9 | 33.3% |
| 2 | FT | % 1-2 | 50% |
| | 3 rd FG | % 8-23 | 34.8% |
| 1 | 3P | T% 3-10 | 30.0% |
| | FT | % 1-2 | 50% |
| П | 4th FG | % 8-15 | 53.3% |
| | 3P | T% 3-6 | 50.0% |
| ╝ | FT | % 8-10 | 80% |
| | GM FG | % 31-73 | 42.5% |
| 51 | 3P | T% 10-31 | 32.3% |
| | FT | % 10-14 | 71.4% |

| owa | - 106 | | Re | cord: 2 | | | | | | | | | | | | | | |
|------|-----------------|---|-------|---------|-------|-------|----|-----|------|----|-----|-----|----|------|-------|------|------|-----|
| | | | | FG | 3P | FT | Re | bou | ınds | Fo | uls | ТР | ۸6 | то | ет | Blo | cks | +/- |
| NO. | Name | | Min | M-A | M-A | M-A | OR | DR | TOT | PF | FD | | AS | .0 | 31 | BS | BA | -/- |
| 45 | Hannah Stuelke | F | 27:08 | 4-6 | 0-0 | 5-8 | 3 | 2 | 5 | 5 | 4 | 13 | 2 | 1 | 1 | 0 | 1 | 13 |
| 1 | Molly Davis | G | 23:45 | 2-3 | 2-2 | 0-0 | 0 | 2 | 2 | 0 | 0 | 6 | 2 | 1 | 0 | 0 | 0 | 10 |
| 20 | Kate Martin | G | 32:20 | 7-11 | 4-5 | 2-3 | 0 | 3 | 3 | 2 | 3 | 20 | 1 | 1 | 0 | 1 | 2 | 17 |
| 22 | Caitlin Clark | G | 37:29 | 16-31 | 9-18 | 8-8 | 0 | 5 | 5 | 1 | 7 | 49 | 13 | 5 | 1 | 0 | 0 | 17 |
| 24 | Gabbie Marshall | G | 26:20 | 2-5 | 2-5 | 0-0 | 0 | 1 | 1 | 1 | 0 | 6 | 1 | 1 | 0 | 0 | 0 | 19 |
| 3 | Sydney Affolter | | 26:36 | 0-2 | 0-2 | 4-4 | 2 | 3 | 5 | 2 | 2 | 4 | 4 | 2 | 0 | 0 | 0 | 16 |
| 4 | Kylie Feuerbach | | 04:17 | 0-1 | 0-1 | 0-0 | 0 | 0 | 0 | 0 | 0 | 0 | 0 | 0 | 0 | 0 | 0 | -5 |
| 44 | Addison O'Grady | | 11:58 | 2-3 | 0-0 | 1-3 | 1 | 1 | 2 | 3 | 2 | 5 | 1 | 1 | 1 | 1 | 0 | 6 |
| 2 | Taylor McCabe | | 09:13 | 1-2 | 1-2 | 0-0 | 0 | 1 | 1 | 0 | 0 | 3 | 1 | 0 | 0 | 0 | 0 | -6 |
| 34 | AJ Ediger | | 00:54 | 0-0 | 0-0 | 0-0 | 0 | 0 | 0 | 1 | 0 | 0 | 0 | 0 | 0 | 0 | 0 | -2 |
| Tear | n | | | | | | 3 | 2 | 5 | | | 0 | | 0 | | | | _ |
| Tota | ls | | | 34-64 | 18-35 | 20-26 | 9 | 20 | 29 | 15 | 18 | 106 | 25 | 12 | 3 | 2 | 3 | 17 |
| | | | | | | | | | | | | | Te | chni | cal l | Foul | s::N | ONE |
| | | | | | | | | | | | | | | | | | | |

| | Shooti | ng By Pe | riod |
|-----------------|--------|----------|-------|
| 1 st | FG% | 12-16 | 75.0% |
| | 3PT% | 5-9 | 55.6% |
| | FT% | 4-6 | 66.7% |
| 2 nd | FG% | 7-14 | 50.0% |
| | 3PT% | 4-6 | 66.7% |
| | FT% | 2-2 | 100% |
| 3 rd | FG% | 9-19 | 47.4% |
| | 3PT% | 6-12 | 50.0% |
| | FT% | 4-6 | 66.7% |
| 4 th | FG% | 6-15 | 40.0% |
| | 3PT% | 3-8 | 37.5% |
| | FT% | 10-12 | 83.3% |
| GM | FG% | 34-64 | 53.1% |
| | 3PT% | 18-35 | 51.4% |
| | FT% | 20-26 | 76.9% |

| | IOW | NEB |
|------------------|---------------------------|--------------------------|
| Biggest lead | 14 (3 rd 0:44) | 3 (4 th 0:19) |
| Best Scoring Run | 7(1 st 4:19) | 10(4 th 0:19) |
| Lead Changes | 1 | |
| Times Tied | 1 | |
| Time with Lead | 38:24 | 00:32 |

| IOW | NEB | Perio | od b | y Pe | riod | Scc | ring |
|-----|--------------------|----------------------|-----------------------------------|-----------------------------|--|--|--|
| 14 | 11 | | 1st | 2nd | 3rd | 4th | TOT |
| 40 | 34 | | | | | | |
| 4 | 17 | low | 16 | 23 | 30 | 10 | 79 |
| 7 | 6 | MED | 10 | 22 | 20 | 07 | 00 |
| 4 | 23 | IVED | 13 | 22 | 20 | 21 | 02 |
| | 14 40 4 7 | 40 34 4 17 7 6 | 14 11 40 34 4 17 7 6 NEB | 14 11 1st 1oW 16 7 6 NEB 13 | 14 11 1st 2nd 40 34 17 1OW 16 23 7 6 NFR 13 22 | 14 11 1st 2nd 3rd 40 34 17 10W 16 23 30 7 6 NFR 13 22 20 | 14 11 1st 2nd 3rd 4th 40 34 17 10W 16 23 30 10 7 6 NFR 13 22 20 27 |

| | UM | UI | | Points from | UM | UI | Pe |
|------------------|--------------------------|--------------------------|---|---------------|----|----|----|
| Biggest lead | 1 (1 st 8:30) | 24 (4th 7:48) | ĺ | Turnovers | 7 | 26 | Pe |
| Best Scoring Run | 8(4 th 2:34) | 13(3 rd 9:01) | ĺ | Paint | 56 | 32 | Н |
| _ead Changes | | 2 | ľ | Second Chance | 14 | 13 | UN |
| Times Tied | | 1 | | Fast Breaks | 7 | 25 | U |
| Time with Lead | 00:42 | 38:58 | i | Bench | 29 | 12 | U |
| | | | | | | | |

| | | | _ | | | | | | | | | | | | | | | | | | |
|------|-----------------|---|-------|----------|----------------|----------|----|-----|-----|----|-----|----|----|----|------|-----|-----|-----|---------------------|----------|--------|
| lowa | - 69 | | Re | cord: 23 | 3-4 (12- 3P | 3) FT | Re | bou | nds | Fo | uls | | | | | Blo | cks | | Shooti | ng By Pe | riod |
| NO. | Name | | Min | M-A | M-A | M-A | | | тот | | FD | TP | AS | то | ST | BS | BA | +/- | 1 st FG% | 8-18 | 44.4% |
| 45 | Hannah Stuelke | F | 29:19 | 4-9 | 0-0 | 2-4 | 1 | 5 | 6 | 2 | 5 | 10 | 1 | 2 | 2 | 1 | 4 | -19 | 3PT% | 1-8 | 12.5% |
| 1 | Molly Davis | G | 25:16 | 1-5 | 1-3 | 0-0 | 1 | 2 | 3 | 2 | 0 | 3 | 1 | 1 | 0 | 0 | 1 | -15 | FT% | 5-6 | 83.3% |
| 20 | Kate Martin | G | 33:04 | 7-16 | 0-6 | 5-6 | 2 | 3 | 5 | 1 | 3 | 19 | 1 | 0 | 2 | 1 | 2 | -17 | 2 nd FG% | 4-11 | 36.4% |
| 22 | Caitlin Clark | G | 38:34 | 8-26 | 3-16 | 5-8 | 0 | 10 | 10 | 2 | 7 | 24 | 9 | 5 | 2 | 0 | 1 | -13 | 3PT% | 2-6 | 33.3% |
| 24 | Gabbie Marshall | G | 33:44 | 1-2 | 1-2 | 0-0 | 0 | 1 | 1 | 3 | 3 | 3 | 1 | 1 | 0 | 0 | 0 | -18 | FT% | 1-4 | 25% |
| 44 | Addison O'Grady | | 09:26 | 3-5 | 0-0 | 0-0 | 0 | 1 | 1 | 3 | 0 | 6 | 1 | 1 | 0 | 0 | 0 | 4 | 3rd FG% | 8-18 | 44.4% |
| 3 | Sydney Affolter | | 21:40 | 2-3 | 0-0 | 0-0 | 1 | 0 | 1 | 2 | 0 | 4 | 3 | 1 | 1 | 1 | 1 | -6 | 3PT% | 2-6 | 33.3% |
| 4 | Kylie Feuerbach | | 02:07 | 0-0 | 0-0 | 0-0 | 0 | 0 | 0 | 0 | 0 | 0 | 0 | 0 | 0 | 0 | 0 | -2 | FT% | 3-3 | 100% |
| 40 | Sharon Goodman | | 01:15 | 0-0 | 0-0 | 0-0 | 0 | 0 | 0 | 0 | 0 | 0 | 0 | 0 | 0 | 0 | 0 | -2 | 4th FG% | 6-20 | 30.0% |
| 2 | Taylor McCabe | | 05:35 | 0-1 | 0-1 | 0-0 | 0 | 1 | 1 | 0 | 0 | 0 | 1 | 0 | 0 | 0 | 0 | 3 | 3PT% | 0-8 | 0.0% |
| Tear | n | | | | | | 3 | 2 | 5 | | | 0 | | 1 | | | | | FT% | 3-5 | 60% |
| Tota | ls | | | 26-67 | 5-28 | 12-18 | 8 | 25 | 33 | 15 | 18 | 69 | 18 | 12 | 7 | 3 | 9 | -17 | GM FG% | 26-67 | 38.8% |
| | | | | | | | | | | | | | т. | | iaal | E | laN | ONE | 2DT9/ | E 20 | 17.09/ |

| | | | Ш |
|---|-----------|----------|----|
| i | ng By Pe | riod | |
| | 8-18 | 44.4% | N |
| | 1-8 | 12.5% | 4 |
| | 5-6 | 83.3% | 4 |
| | 4-11 | 36.4% | |
| | 2-6 | 33.3% | |
| | 1-4 | 25% | 2 |
| | 8-18 | 44.4% | |
| | 2-6 | 33.3% | 2 |
| | 3-3 | 100% | |
| | 6-20 | 30.0% | 2 |
| | 0-8 | 0.0% | 2 |
| | 3-5 | 60% | 2 |
| | 26-67 | 38.8% | Τe |
| | 5-28 | 17.9% | Τđ |
| | 12-18 | 66.7% | - |
| | Dall Dake | undo E O | |

| Ilino | s - 85 | | Rec | cord: 13 | 3-13 (7- | 9) | | | | | | | | | | | | | | | |
|-------|------------------|---|-------|----------|----------|-------|----|-----|-----|----|-----|-----|----|-----|------|-----|-----|-----|---------------------|----------|-------|
| | | | | FG | 3P | FT | Re | bou | nds | Fo | uls | ΤP | AS | Τ0 | 13 | Blo | cks | +/- | Shootii | ng By Pe | eriod |
| NO. | Name | | Min | M-A | M-A | M-A | OR | DR | TOT | PF | FD | 110 | AS | 10 | 31 | BS | BA | +/- | 1st FG% | 7-18 | 38.9% |
| 44 | Kendall Bostic | F | 34:24 | 5-12 | 0-0 | 0-0 | 5 | 12 | 17 | 1 | 1 | 10 | 1 | 0 | 2 | 1 | 0 | -10 | 3PT% | 1-5 | 20.0% |
| 41 | Camille Hobby | C | 28:17 | 3-10 | 0-0 | 6-6 | 2 | 1 | 3 | 3 | 3 | 12 | 0 | 1 | 1 | 0 | 1 | -10 | FT% | 3-4 | 75% |
| 1 | Genesis Bryant | G | 39:32 | 7-15 | 3-8 | 2-2 | 0 | 6 | 6 | 3 | 4 | 19 | 6 | 3 | 1 | 0 | 2 | -13 | 2 nd FG% | 7-22 | 31.8% |
| 3 | Makira Cook | G | 33:53 | 8-19 | 4-10 | 6-6 | 1 | 2 | 3 | 2 | 4 | 26 | 3 | 4 | 3 | 0 | 0 | -8 | 3PT% | 2-6 | 33.3% |
| 24 | Adalia McKenzie | G | 29:38 | 6-11 | 0-0 | 1-2 | 1 | 3 | 4 | 4 | 1 | 13 | 3 | 4 | 1 | 0 | 1 | -11 | FT% | 0-0 | 0% |
| 5 | Gretchen Dolan | | 28:39 | 2-10 | 1-5 | 0-0 | 1 | 1 | 2 | 3 | 2 | 5 | 0 | 1 | 3 | 0 | 0 | -17 | 3rd FG% | 9-18 | 50.0% |
| 22 | Shay Bollin | | 02:12 | 0-0 | 0-0 | 0-0 | 0 | 0 | 0 | 1 | 1 | 0 | 0 | 0 | 0 | 0 | 0 | -5 | 3PT% | 3-7 | 42.9% |
| 4 | Kam'ren Rhodes | | 01:27 | 0-0 | 0-0 | 0-0 | 0 | 0 | 0 | 0 | 0 | 0 | 0 | 0 | 0 | 0 | 0 | -1 | FT% | 6-6 | 100% |
| 23 | Brynn Shoup-Hill | | 01:02 | 0-0 | 0-0 | 0-0 | 0 | 0 | 0 | 0 | 0 | 0 | 0 | 0 | 0 | 0 | 0 | 1 | 4th FG% | 8-19 | 42.1% |
| 2 | Cori Allen | | 00:28 | 0-0 | 0-0 | 0-0 | 0 | 0 | 0 | 0 | 0 | 0 | 0 | 0 | 0 | 0 | 0 | -3 | 3PT% | 2-5 | 40.0% |
| 21 | Aicha Ndour | | 00:28 | 0-0 | 0-0 | 0-0 | 0 | 0 | 0 | 0 | 0 | 0 | 0 | 0 | 0 | 0 | 0 | -3 | FT% | 6-6 | 100% |
| Tear | n | | | | , | | 5 | 1 | 6 | | | 0 | | 0 | , T | | | | GM FG% | 31-77 | 40.3% |
| Tota | ls | | | 31-77 | 8-23 | 15-16 | 15 | 26 | 41 | 17 | 16 | 85 | 13 | 13 | 11 | 1 | 4 | -16 | 3PT% | 8-23 | 34.8% |
| | | | | | | | | | | _ | | | т, | ohn | ical | Eou | leN | ONE | FT% | 15-16 | 93.8% |

| ndiar | na - 86 | | Re | cord: 22 | | | | | | _ | | _ | _ | _ | _ | _ | | _ |
|-------|--------------------|---|-------|----------|------|-------|----|-----|------|----|-----|-----|------|-------|------|------|--------------------|-----|
| | | | | FG | 3P | FT | Re | bou | ınds | Fo | uls | TP | AS | то | ет | Blo | cks | +/ |
| NO. | Name | | Min | M-A | M-A | M-A | OR | DR | TOT | PF | FD | | Α3 | | 31 | BS | BA | Ψ, |
| 54 | Mackenzie Holmes | П | 35:06 | 11-16 | 0-1 | 2-2 | 2 | 7 | 9 | 3 | 4 | 24 | 0 | 4 | 0 | 4 | 0 | 11 |
| 12 | Yarden Garzon | G | 37:22 | 6-14 | 3-5 | 0-3 | 0 | 5 | 5 | 3 | 3 | 15 | 5 | 4 | 1 | 2 | 1 | 16 |
| 14 | Sara Scalia | G | 37:13 | 7-14 | 3-8 | 8-8 | 1 | 3 | 4 | 3 | 4 | 25 | 4 | 0 | 0 | 0 | 1 | 11 |
| 22 | Chloe Moore-McNeil | G | 29:04 | 2-8 | 1-2 | 1-2 | 0 | 5 | 5 | 3 | 2 | 6 | 5 | 1 | 1 | 0 | 1 | 11 |
| 33 | Sydney Parrish | G | 28:42 | 2-3 | 2-3 | 1-2 | 1 | 5 | 6 | 4 | 1 | 7 | 3 | 5 | 0 | 2 | 0 | 12 |
| 20 | Julianna LaMendola | | 08:18 | 1-4 | 0-2 | 1-2 | 0 | 2 | 2 | 0 | 1 | 3 | 1 | 0 | 0 | 0 | 0 | -1 |
| 52 | Lilly Meister | | 04:54 | 0-0 | 0-0 | 0-0 | 1 | 2 | 3 | 1 | 0 | 0 | 0 | 0 | 0 | 1 | 0 | 6 |
| 1 | Lexus Bargesser | | 17:37 | 3-3 | 0-0 | 0-0 | 2 | 2 | 4 | 2 | 0 | 6 | 2 | 1 | 1 | 0 | 0 | 17 |
| 5 | Lenée Beaumont | | 00:52 | 0-0 | 0-0 | 0-0 | 0 | 0 | 0 | 0 | 0 | 0 | 0 | 0 | 1 | 0 | 0 | 1 |
| 21 | Henna Sandvik | | 00:52 | 0-0 | 0-0 | 0-0 | 0 | 0 | 0 | 0 | 0 | 0 | 0 | 0 | 0 | 0 | 0 | 1 |
| Tean | n | | | | • | | 1 | 3 | 4 | | | 0 | | 0 | | • | | |
| Tota | ls | | | 32-62 | 9-21 | 13-19 | 8 | 34 | 42 | 19 | 15 | 86 | 20 | 15 | 4 | 9 | 3 | 17 |
| | | | | | | | | | | • | | Tec | hnic | al Fo | uls: | Scal | ia 4 th | 1:0 |

| ootii | ng By Pe | riod | г |
|-------|-----------|------------|----|
| 1% | 8-17 | 47.1% | ١. |
| T% | 2-6 | 33.3% | ľ |
| % | 5-8 | 62.5% | l |
| 1% | 8-16 | 50.0% | ı |
| T% | 2-4 | 50.0% | l |
| % | 3-4 | 75% | ı |
| 196 | 7-18 | 38.9% | l |
| T% | 3-8 | 37.5% | ı |
| % | 1-1 | 100% | l |
| 1% | 9-11 | 81.8% | ı |
| T% | 2-3 | 66.7% | l |
| % | 4-6 | 66.7% | ı |
| 1% | 32-62 | 51.6% | l |
| | | 42.9% | ı |
| | 13-19 | | Ļ |
| ead | Ball Rebo | unds: 3, 0 | - |
| | | | Ľ |

| | | | | | | | | | | | | | | | | | | Dead | Ball Rebo | unds: 1, 0 |
|------|-------------------|---------|---------|----------|-------|----|-----|------|----|-----|-----|----|-----|----|-----|-----|-----|---------------------|-----------|------------|
| 4 Io | wa - 101 | Re | cord: 2 | 1-4 (13- | 3) | | | | | | | | | | | | | | | |
| | | | FG | 3P | FT | Re | bou | ınds | Fo | uls | TP | AS | то | ет | Blo | cks | +/- | Shooti | ng By Pe | riod |
| NO. | Name | Min | M-A | M-A | M-A | OR | DR | TOT | PF | FD | 115 | AS | 10 | 31 | BS | BA | +/- | 1st FG% | 10-20 | 50.0% |
| 45 | Hannah Stuelke | F 30:07 | 9-12 | 0-0 | 2-3 | 5 | 4 | 9 | 3 | ω | 20 | 1 | 4 | 0 | 1 | 1 | 23 | 3PT% | 4-9 | 44.4% |
| 1 | Molly Davis | 3 29:20 | 6-12 | 3-6 | 2-2 | 0 | 1 | 1 | 3 | 2 | 17 | 5 | 2 | 1 | 1 | 0 | 15 | FT% | 6-6 | 100% |
| 20 | Kate Martin (| 3 29:12 | 5-11 | 3-6 | 0-0 | 3 | 3 | 6 | 2 | 0 | 13 | 4 | 1 | 2 | 0 | 0 | 19 | 2 nd FG% | 8-17 | 47.1% |
| 22 | Caitlin Clark (| 32:54 | 6-18 | 5-14 | 7-8 | 1 | 14 | 15 | 2 | 8 | 24 | 10 | 5 | 2 | 0 | 0 | 7 | 3PT% | 4-9 | 44.4% |
| 24 | Gabbie Marshall (| 3 23:38 | 1-4 | 0-3 | 0-0 | 0 | 0 | 0 | 2 | 0 | 2 | 3 | 1 | 0 | 0 | 0 | 13 | FT% | 0-1 | 0% |
| 3 | Sydney Affolter | 20:12 | 3-4 | 1-1 | 1-2 | 1 | 4 | 5 | 1 | 1 | 8 | 4 | 2 | 1 | 0 | 0 | 11 | 3rd FG% | 9-20 | 45.0% |
| 44 | Addison O'Grady | 04:44 | 1-3 | 0-0 | 0-0 | 0 | 1 | 1 | 0 | 1 | 2 | 0 | 0 | 0 | 0 | 0 | 1 | 3PT% | 4-13 | 30.8% |
| 4 | Kylie Feuerbach | 15:57 | 3-6 | 3-5 | 0-0 | 0 | 3 | 3 | 1 | 1 | 9 | 0 | 0 | 0 | 0 | 0 | -1 | FT% | 2-2 | 100% |
| 2 | Taylor McCabe | 06:43 | 2-2 | 2-2 | 0-0 | 0 | 0 | 0 | 0 | 0 | 6 | 1 | 0 | 0 | 1 | 0 | -3 | 4th FG% | 9-15 | 60.0% |
| 40 | Sharon Goodman | 04:07 | 0-0 | 0-0 | 0-0 | 1 | 0 | 1 | 1 | 1 | 0 | 0 | 2 | 0 | 1 | 0 | -10 | 3PT% | 5-6 | 83.3% |
| 13 | Kennise Johnson | 01:02 | 0-0 | 0-0 | 0-0 | 0 | 0 | 0 | 0 | 0 | 0 | 0 | 0 | 0 | 0 | 0 | 1 | FT% | 4-6 | 66.7% |
| 23 | Jada Gyamfi | 01:02 | 0-0 | 0-0 | 0-0 | 0 | 0 | 0 | 1 | 0 | 0 | 0 | 0 | 0 | 0 | 0 | 2 | GM FG% | 36-72 | 50.0% |
| 34 | AJ Ediger | 01:02 | 0-0 | 0-0 | 0-0 | 0 | 0 | 0 | 0 | 0 | 0 | 0 | 0 | 0 | 0 | 0 | 2 | 3PT% | 17-37 | 45.9% |
| Tear | n | • | • | | | 1 | 0 | 1 | | | 0 | | 0 | | | | | FT% | 12-15 | 80.0% |
| Tota | ls | | 36-72 | 17-37 | 12-15 | 12 | 30 | 42 | 16 | 17 | 101 | 28 | 17 | 6 | 4 | 1 | 16 | | | unds: 1, 1 |
| | | | | | | _ | | | _ | | _ | - | - 1 | | | | ONE | Deud | Dun Hobo | unus. 1, 1 |

| | 1st FG% | 10-20 | 50.0% |
|-----|---------------------|-----------|------------|
| 23 | 3PT% | 4-9 | 44.4% |
| 15 | FT% | 6-6 | 100% |
| 19 | 2 nd FG% | 8-17 | 47.1% |
| 7 | 3PT% | 4-9 | 44.4% |
| 13 | FT% | 0-1 | 0% |
| 11 | 3rd FG% | 9-20 | 45.0% |
| 1 | 3PT% | 4-13 | 30.8% |
| -1 | FT% | 2-2 | 100% |
| -3 | 4th FG% | 9-15 | 60.0% |
| -10 | 3PT% | 5-6 | 83.3% |
| 1 | FT% | 4-6 | 66.7% |
| 2 | GM FG% | 36-72 | 50.0% |
| 2 | 3PT% | 17-37 | 45.9% |
| | FT% | 12-15 | 80.0% |
| 16 | Dead | Ball Rebo | unds: 1, 1 |

| | IOWA | IND |
|------------------|-------------------------|---------------------------|
| Biggest lead | - | 18 (3 rd 6:26) |
| Best Scoring Run | 9(3 rd 1:33) | 10(3 rd 6:26) |
| Lead Changes | | 6 |
| Times Tied | | 5 |
| Time with Lead | 04:32 | 33:22 |

| Points from | IOWA | IND | Perio | d b | / Per | iod | Sco | ring |
|---------------|------|-----|-------|-----|-------|-----|-----|------|
| Turnovers | 13 | 16 | | 1st | 2nd | 3rd | 4th | TOT |
| Paint | 40 | 34 | IOWA | 20 | -11 | 01 | 15 | 60 |
| Second Chance | 5 | 13 | IOWA | ~~ | | 21 | 15 | 69 |
| ast Breaks | 25 | 12 | IND | 22 | 21 | 10 | 24 | 86 |
| Bench | 10 | 9 | | 23 | 2 | 1.0 | 24 | 06 |

| | ILL | IU |
|------------------|---------------------------|---------------------------|
| Biggest lead | 0 (1 st 10:00) | 21 (4 th 5:03) |
| Best Scoring Run | 9(4 th 2:43) | 10(1st 2:42) |
| Lead Changes | | 0 |
| Times Tied | | 0 |
| Time with Lead | 00:00 | 39:17 |

| Points from | 닐 | UI | P | er | iod I | by P | erioc | Sc | oring |
|---------------|----|----|-----|----|-------|------|-------|-----|-------|
| Turnovers | 10 | 19 | ΙТ | | 1st | 2nd | 3rd | 4th | TOT |
| Paint | 38 | 38 | | | 4 | 16 | 07 | | 85 |
| Second Chance | 10 | 15 | II. | L | 18 | 16 | 2/ | 24 | 85 |
| Fast Breaks | 15 | 19 | ٠. | | - | -00 | ~4 | - | 101 |
| Bench | 5 | 25 | U | " | 30 | 20 | 24 | 2/ | 101 |





— @IOWAWBB STATS

| | | | | FG | 3P | FT | Re | bou | nds | Fo | uls | 1 | • | | ~= | Blo | cks | , | łΓ |
|------|-----------------|---|-------|-------|-------|-----|----|-----|-----|----|-----|-----|----|----|----|-----|-----|-----|----|
| NO. | Name | | Min | M-A | M-A | M-A | OR | DR | тот | PF | FD | TP | AS | то | ST | BS | ВА | +/- | 1 |
| 45 | Hannah Stuelke | F | 21:55 | 3-4 | 0-0 | 0-0 | 1 | 2 | 3 | 3 | 4 | 6 | 1 | 3 | 0 | 0 | 0 | 22 | П |
| 1 | Molly Davis | G | 28:37 | 5-5 | 1-1 | 0-0 | 0 | 4 | 4 | 2 | 1 | 11 | 5 | 0 | 1 | 0 | 0 | 31 | Н |
| 20 | Kate Martin | G | 21:26 | 1-4 | 0-2 | 0-0 | 0 | 5 | 5 | 1 | 1 | 2 | 4 | 1 | 1 | 0 | 0 | 37 | 2 |
| 22 | Caitlin Clark | G | 29:22 | 12-20 | 8-14 | 1-1 | 1 | 9 | 10 | 3 | 1 | 33 | 12 | 5 | 2 | 0 | 0 | 48 | Н |
| 24 | Gabbie Marshall | G | 25:31 | 6-10 | 4-7 | 0-0 | 0 | 1 | 1 | 0 | 1 | 16 | 2 | 0 | 2 | 0 | 0 | 29 | Н |
| 44 | Addison O'Grady | | 10:11 | 1-4 | 0-0 | 0-0 | 2 | 2 | 4 | 2 | 0 | 2 | 0 | 1 | 0 | 0 | 1 | 14 | 3 |
| 3 | Sydney Affolter | | 20:31 | 3-4 | 0-0 | 0-0 | 5 | 4 | 9 | 0 | 2 | 6 | 3 | 1 | 0 | 0 | 0 | 15 | Ιľ |
| 4 | Kylie Feuerbach | | 20:45 | 4-8 | 4-8 | 1-2 | 0 | 2 | 2 | 1 | 2 | 13 | 2 | 0 | 1 | 0 | 0 | 13 | Н |
| 2 | Taylor McCabe | | 12:33 | 5-7 | 5-7 | 0-0 | 0 | 0 | 0 | 1 | 0 | 15 | 1 | 1 | 0 | 0 | 0 | 15 | 4 |
| 34 | AJ Ediger | | 06:38 | 2-2 | 0-0 | 0-0 | 0 | 1 | 1 | 0 | 0 | 4 | 0 | 0 | 0 | 0 | 0 | 8 | П |
| 23 | Jada Gyamfi | | 01:16 | 0-0 | 0-0 | 0-0 | 0 | 1 | 1 | 0 | 0 | 0 | 0 | 0 | 0 | 0 | 0 | 4 | Н |
| 40 | Sharon Goodman | | 01:16 | 0-0 | 0-0 | 0-0 | 0 | 0 | 0 | 0 | 0 | 0 | 0 | 0 | 0 | 0 | 0 | 4 | G |
| Tean | n | | | | | • | 1 | 1 | 2 | | | 0 | | 0 | | | | | Ιľ |
| Tota | ls | | | 42-68 | 22-39 | 2-3 | 10 | 32 | 42 | 13 | 12 | 108 | 30 | 12 | 7 | 0 | 1 | 48 | П |

| +/- | | | Shooti | ng By Pe | riod |
|-----|---|-----------------|--------|-----------|------------|
| | | 1 st | FG% | 11-18 | 61.1% |
| 22 | | | 3PT% | 7-12 | 58.3% |
| 31 | | | FT% | 1-1 | 100% |
| 37 | | 2 nd | FG% | 9-17 | 52.9% |
| 48 | | | 3PT% | 5-9 | 55.6% |
| 29 | | | FT% | 0-0 | 0% |
| 14 | | 3 rd | FG% | 14-20 | 70.0% |
| 15 | | | 3PT% | 4-8 | 50.0% |
| 13 | | | FT% | 1-2 | 50% |
| 15 | | 4th | FG% | 8-13 | 61.5% |
| 8 | | | 3PT% | 6-10 | 60.0% |
| 4 | | | FT% | 0-0 | 0% |
| 4 | l | GM | FG% | 42-68 | 61.8% |
| | L | | 3PT% | 22-39 | 56.4% |
| 48 | | | FT% | 2-3 | 66.7% |
| NE | | | Dead | Ball Rebo | unds: 1, 0 |

| | | | | FG | 3P | FT | Re | bou | ınds | Fo | uls | TP | 40 | то | СТ | Blo | cks | +/- |
|------|---------------------|---|-------|-------|-------|-----|----|-----|------|----|-----|----|----|----|----|-----|-----|-----|
| NO. | Name | | Min | M-A | M-A | M-A | OR | DR | TOT | PF | FD | IP | AS | 10 | 31 | BS | BA | +/- |
| 23 | Rebeka Mikulasikova | F | 33:24 | 5-9 | 4-8 | 0-0 | 1 | 7 | 8 | 3 | 1 | 14 | 3 | 4 | 0 | 1 | 0 | 2 |
| 32 | Cotie McMahon | F | 34:56 | 5-11 | 0-2 | 0-2 | 1 | 4 | 5 | 4 | 2 | 10 | 1 | 3 | 1 | 0 | 0 | -15 |
| 2 | Taylor Thierry | G | 34:48 | 5-8 | 1-1 | 0-2 | 2 | 5 | 7 | 2 | 2 | 11 | 2 | 2 | 2 | 0 | 0 | 0 |
| 4 | Jacy Sheldon | G | 40:00 | 9-17 | 4-7 | 2-2 | 1 | 1 | 2 | 4 | 4 | 24 | 9 | 1 | 2 | 0 | 2 | -10 |
| 12 | Celeste Taylor | G | 26:01 | 4-10 | 2-5 | 0-0 | 0 | 3 | 3 | 4 | 1 | 10 | 3 | 4 | 1 | 0 | 0 | -1 |
| 1 | Rikki Harris | | 15:43 | 3-6 | 2-4 | 1-2 | 0 | 1 | 1 | 2 | 1 | 9 | 3 | 0 | 0 | 0 | 1 | -10 |
| 0 | Madison Greene | | 13:26 | 2-4 | 1-3 | 0-0 | 0 | 0 | 0 | 2 | 0 | 5 | 1 | 1 | 2 | 0 | 0 | -9 |
| 14 | Taiyier Parks | | 01:42 | 0-0 | 0-0 | 0-0 | 0 | 0 | 0 | 2 | 0 | 0 | 0 | 0 | 0 | 0 | 0 | -7 |
| Tear | n | | | | | • | 2 | 3 | 5 | | | 0 | | 1 | | • | | |
| Tota | ls | | | 33-65 | 14-30 | 3-8 | 7 | 24 | 31 | 23 | 11 | 83 | 22 | 16 | 8 | 1 | 3 | -10 |

| Shooti | ng By Pe | riod |
|---------------------|----------|-------|
| 1st FG% | 7-17 | 41.2% |
| 3PT% | 3-6 | 50.0% |
| FT% | 2-4 | 50% |
| 2 nd FG% | 8-18 | 44.4% |
| 3PT% | 4-10 | 40.0% |
| FT% | 0-0 | 0% |
| 3 rd FG% | 10-14 | 71.4% |
| 3PT% | 4-6 | 66.7% |
| FT% | 1-4 | 25% |
| 4th FG% | 8-16 | 50.0% |
| 3PT% | 3-8 | 37.5% |
| FT% | 0-0 | 0% |
| GM FG% | 33-65 | 50.8% |
| 3PT% | 14-30 | 46.7% |
| FT% | 3-8 | 37.5% |

| Minn | esota - 60 | | Re | cord: 15 | 5-13 (5- | 12) | | | | | | | | | | | | | | |
|------|------------------|---|-------|----------|----------|------|----|-----|-----|----|-----|----|----|------|-------|-----|-------|-----|---------------------|------------|
| | | | | FG | 3P | FT | Re | bou | nds | Fo | uls | | AS | | ~= | Blo | cks | , | Shooti | ng By Per |
| NO. | Name | | Min | M-A | M-A | M-A | OR | DR | TOT | PF | FD | IP | AS | 10 | SI | BS | ВА | +/- | 1st FG% | 7-18 |
| 1 | Ayianna Johnson | F | 16:49 | 1-3 | 0-0 | 0-0 | 2 | 1 | 3 | 3 | 1 | 2 | 0 | 0 | 0 | 0 | 0 | -26 | 3PT% | 2-5 |
| 24 | Mallory Heyer | F | 36:01 | 0-7 | 0-5 | 0-0 | 3 | 8 | 11 | 0 | 1 | 0 | 0 | 2 | 0 | 0 | 0 | -40 | FT% | 0-0 |
| 25 | Grace Grocholski | F | 34:26 | 5-19 | 2-11 | 0-0 | 3 | 2 | 5 | 1 | 0 | 12 | 1 | 4 | 0 | 0 | 0 | -48 | 2 nd FG% | 5-18 |
| 3 | Amaya Battle | G | 34:14 | 8-19 | 0-1 | 2-2 | 0 | 0 | 0 | 2 | 2 | 18 | 4 | 3 | 2 | 0 | 0 | -38 | 3PT% | 0-4 |
| 30 | Janay Sanders | G | 32:29 | 5-11 | 1-3 | 6-6 | 0 | 2 | 2 | 0 | 7 | 17 | 1 | 0 | 0 | 0 | 0 | -36 | FT% | 0-0 |
| 5 | Maggie Czinano | | 20:58 | 1-2 | 1-1 | 0-0 | 1 | 1 | 2 | 2 | 0 | 3 | 0 | 1 | 3 | 0 | 0 | -19 | 3rd FG% | 6-16 |
| 41 | Niamya Holloway | | 19:59 | 2-7 | 1-1 | 1-2 | 3 | 2 | 5 | 4 | 2 | 6 | 2 | 0 | 1 | 1 | 0 | -17 | 3PT% | 3-7 |
| 11 | Aminata Zie | | 01:16 | 1-1 | 0-0 | 0-0 | 0 | 0 | 0 | 0 | 0 | 2 | 0 | 0 | 0 | 0 | 0 | -4 | FT% | 7-8 |
| 12 | Ajok Madol | | 01:16 | 0-1 | 0-0 | 0-0 | 0 | 0 | 0 | 0 | 0 | 0 | 1 | 0 | 0 | 0 | 0 | -4 | 4 th FG% | 5-19 |
| 15 | Brynn Senden | | 01:16 | 0-1 | 0-0 | 0-0 | 1 | 0 | 1 | 0 | 0 | 0 | 0 | 0 | 0 | 0 | 0 | -4 | 3PT% | 0-6 |
| 34 | McKynnlie Dalan | | 01:16 | 0-0 | 0-0 | 0-0 | 0 | 0 | 0 | 0 | 0 | 0 | 0 | 0 | 0 | 0 | 0 | -4 | FT% | 2-2 |
| Tear | n | | | • | | • | 3 | 0 | 3 | | | 0 | | 1 | | • | | | GM FG% | 23-71 |
| Tota | ıls | | | 23-71 | 5-22 | 9-10 | 16 | 16 | 32 | 12 | 13 | 60 | 9 | 11 | 6 | 1 | 0 | -48 | 3PT% | 5-22 |
| | | | | | | | | | | | | | Т | echr | nical | Fou | ls::N | ONE | FT% | 9-10 |
| | | | | | | | | | | | | | | | | | | | Dead | Ball Rebou |

| ame | | FG | | | | | | | | | | |
|------------------|--|--|--|--|--|---|--|--|--|--|--|--|
| ame | | ru | 3P | FT | Re | bou | ınds | Fo | uls | TP | AS | то |
| | Min | M-A | M-A | M-A | OR | DR | TOT | PF | FD | 11- | АЗ | 10 |
| annah Stuelke F | 32:29 | 9-12 | 0-0 | 5-8 | 6 | 3 | 9 | 3 | 9 | 23 | 2 | 5 |
| Iolly Davis | 08:26 | 0-0 | 0-0 | 0-0 | 0 | 3 | 3 | 1 | 2 | 0 | 1 | 1 |
| ate Martin C | 36:42 | 5-10 | 1-3 | 0-0 | 0 | 9 | 9 | 0 | 0 | 11 | 2 | 1 |
| aitlin Clark G | 39:23 | 10-26 | 6-17 | 9-10 | 0 | 6 | 6 | 3 | 4 | 35 | 9 | 5 |
| abbie Marshall C | 35:16 | 4-8 | 4-7 | 0-1 | 1 | 0 | 1 | 0 | 3 | 12 | 2 | 0 |
| ydney Affolter | 22:55 | 2-4 | 0-0 | 2-2 | 2 | 5 | 7 | 3 | 1 | 6 | 2 | 2 |
| ddison O'Grady | 07:03 | 1-1 | 0-0 | 0-0 | 0 | 0 | 0 | 0 | 0 | 2 | 0 | 0 |
| ylie Feuerbach | 13:44 | 1-3 | 0-1 | 2-2 | 0 | 0 | 0 | 1 | 2 | 4 | 2 | 2 |
| aylor McCabe | 03:35 | 0-0 | 0-0 | 0-0 | 0 | 0 | 0 | 0 | 0 | 0 | 0 | 0 |
| haron Goodman | 00:28 | 0-0 | 0-0 | 0-0 | 0 | 0 | 0 | 0 | 0 | 0 | 0 | 0 |
| | | | | | 2 | 1 | 3 | | | 0 | | 0 |
| | | 32-64 | 11-28 | 18-23 | 11 | 27 | 38 | 11 | 21 | 93 | 20 | 16 |
| | | | | | | | | | | | Te | chn |
| | | | | | | | | | | | | |
| | ate Martin G aitlin Clark G abbie Marshall G ydney Affolter ddison O'Grady ylie Feuerbach aylor McCabe | atle Martin G 36:42 attilities Clark G 39:42 attilities Clark G 39:23 abbite Marshall G 35:16 (2) cycley Micholber Cddson O'Grady O'70:30 yille Feuerbach 13:44 aylor McCabe 03:35 haron Goodman 00:28 | ate Martin G 36:42 5-10 aitlin Clark G 39:23 10-26 40:8 40:8 40:9 40:9 40:9 40:9 40:9 40:9 40:9 40:9 | ate Martin G 36:42 5-10 1.3 attifin Clark G 39:23 10:26 6-17 abbie Marshall G 35:16 48 4.7 ydney Affolter 22:55 2.4 0.0 ddison O'Grady 07:03 1-1 0.0 ylor Mecabe 03:35 0.0 0.0 atronom Goodman 00:28 0.0 0.0 | ate Martin 3 842 5-10 1-3 0-0 attin Clark 3 9928 1-026 6-17 0-0 abbie Marshall 6 35-16 4-8 4-7 0-1 dythey Affolte 2255 2-24 0-0 25 5-2 4 0-0 0 0-0 48 7 0-1 0 0-0 48 7 0-1 0 0-0 48 7 0-1 0 0-0 48 7 0-1 0 0-0 48 7 0-1 0 0-0 48 7 0-1 0 0-0 48 7 0-1 0 0-0 48 7 0-1 0 0-0 48 7 0-1 0 0-0 48 7 0-1 0 0-0 48 7 0-1 0 0-0 48 7 0-1 0 0-0 48 7 0-1 0 0-0 48 7 0-1 0 0-0 48 7 0-1 0 0-0 48 7 0-1 0 0-0 48 7 0-1 0 0-0 48 7 0-1 0 0-0 49 0-1 0 0-0 40 0-1 0 0-0 40 0-1 0 0-0 40 0-1 0 0-0 40 0-1 0 0-0 40 0-1 0 0-0 | ate Martin G 36:42 5:10 1-3 0-0 0 0 altitin Clark G 39:23 10-26 6:17 9:10 1 1 1 1 1 1 1 1 1 1 1 1 1 1 1 1 1 1 | late Martin G 38-42 5-10 1-3 0-0 0 0 0 0 0 0 0 0 | late Martin G 36-42 5-10 1-3 0-0 0 9 9 8 14 15 15 15 15 15 15 15 | late Martin G 38:42 5:10 1-3 0-0 0 9 9 0 0 0 1 0 0 0 0 0 0 0 0 0 0 0 0 | late Martin G 38-42 5-10 1-3 0-0 0 9 9 0 0 0 0 0 0 | late Martin G 38-42 5-10 1-3 0-0 0 9 9 0 0 1 1 1 1 1 1 1 1 | atio Martin Gl 36:42 5-10 1-3 0-0 0 9 9 0 0 11 2 altini Clark Gl 38:23 10-26 6-17 9-10 0 6 6 6 3 4 35 9 ydney Affolter 22:55 12-4 0-0 2-2 2 7 3 1 6 2 discon O'Grady 07:03 1-1 0-0 0 |

| | Shooti | ng By Pe | eriod |
|---|---------------------|----------|-------|
| - | 1st FG% | 9-18 | 50.0% |
| 3 | 3PT% | 4-8 | 50.0% |
| 2 | FT% | 6-8 | 75% |
| 3 | 2 nd FG% | 7-14 | 50.0% |
|) | 3PT% | 2-6 | 33.3% |
| | FT% | 4-4 | 100% |
| | 3 rd FG% | 9-15 | 60.0% |
| 3 | 3PT% | 4-8 | 50.0% |
| 2 | FT% | 5-6 | 83.3% |
| | 4th FG% | 7-17 | 41.2% |
| | 3PT% | 1-6 | 16.7% |
| _ | FT% | 3-5 | 60% |
|) | GM FG% | 32-64 | 50.0% |
| Ε | 3PT% | 11-28 | 39.3% |
| | FT% | 18-23 | 78.3% |

| | Iowa | Minn |
|------------------|---------------------------|---------------------------|
| Biggest lead | 48 (4 th 0:40) | 0 (1 st 10:00) |
| Best Scoring Run | 18(2 nd 3:45) | 8(1st 1:33) |
| Lead Changes | | |
| Times Tied | |) |
| Time with Lead | 39:47 | 00:00 |

| oints from | lowa | Minn | Perio | d b | y Pe | riod | Sco | ring |
|--------------|------|------|----------|-----|------|------|-----|------|
| urnovers | 14 | 13 | | 1st | 2nd | 3rd | 4th | TOT |
| aint | 40 | 22 | | | | - 0 | 00 | 400 |
| econd Chance | 7 | 6 | Iowa | 30 | 23 | 33 | 22 | 108 |
| ast Breaks | 30 | 1 | Minn | 16 | 10 | 3 | 10 | 60 |
| ench | 40 | 11 | IVIIIIII | 10 | 10 | ~~ | 12 | 00 |
| 011011 | -10 | | | | | | | |

| | OSU | UI | Points |
|------------------|--------------------------|---------------------------|---------|
| Biggest lead | 2 (1 st 9:13) | 17 (3 rd 2:01) | Turnov |
| Best Scoring Run | 7(3 rd 7:40) | 10(1 st 1:50) | Paint |
| Lead Changes | | 3 | Second |
| Times Tied | | 2 | Fast Br |
| Time with Lead | 00:43 | 37:51 | Bench |

| Points from | osu | 5 | | Perio | d b | y Pe | riod | Sco | ring |
|---------------|-----|----|---|-------|-----|------|------|-----|------|
| Turnovers | 13 | 17 | 1 | | | | | | TOT |
| Paint | 28 | 42 | 1 | osu | - 1 | | 05 | 40 | 83 |
| Second Chance | 10 | 12 | 1 | OSU | 19 | 20 | 25 | 19 | 83 |
| Fast Breaks | 9 | 19 | 1 | UI | 00 | 20 | 07 | 40 | -00 |
| Bench | 14 | 12 | 1 | UI | 28 | 20 | 21 | 10 | 93 |

| | | | FG | 3P | FT | Re | ebou | ınds | Fo | uls | TD | AS | то | ст | Blo | cks | +/- | Shooti | ing By Pe | eriod |
|------|-------------------|-------|-------|------|-----|----|------|------|----|-----|-----|----|-----|-------|-----|-------|-----|---------------------|-----------|-----------|
| NO. | Name | Min | M-A | M-A | M-A | OR | DR | TOT | PF | FD | 11- | AS | 10 | 31 | BS | BA | +/- | 1st FG% | 6-16 | 37.59 |
| 1 | Ali Brigham C | 15:45 | 2-3 | 0-0 | 1-2 | 3 | 0 | 3 | 3 | 2 | 5 | 0 | 1 | 1 | 1 | 0 | 0 | 3PT% | 1-5 | 20.09 |
| 0 | Ashley Owusu G | 31:09 | 8-20 | 1-6 | 1-1 | 1 | 5 | 6 | 1 | 1 | 18 | 3 | 2 | 1 | 0 | 1 | -2 | FT% | 0-0 | 09 |
| 4 | Shay Ciezki G | 17:46 | 2-6 | 1-4 | 2-2 | 2 | 1 | 3 | 2 | 1 | 7 | 1 | 4 | 0 | 0 | 0 | -23 | 2 nd FG% | 5-17 | 29.49 |
| 5 | Leilani Kapinus G | 32:58 | 7-11 | 3-6 | 2-2 | 1 | 4 | 5 | 2 | 2 | 19 | 2 | 3 | 2 | 0 | 1 | -25 | 3PT% | 0-8 | 0.09 |
| 20 | Makenna Marisa G | 28:18 | 3-9 | 1-6 | 0-0 | 0 | 1 | 1 | 2 | 1 | 7 | 3 | 0 | 0 | 0 | 1 | -14 | FT% | 3-3 | 1009 |
| 12 | Jayla Oden | 13:27 | 1-5 | 1-2 | 1-2 | 0 | 2 | 2 | 2 | 3 | 4 | 0 | 1 | 0 | 0 | 1 | -25 | 3rd FG% | 8-16 | 50.09 |
| 10 | Chanaya Pinto | 13:21 | 0-3 | 0-1 | 0-0 | 4 | 1 | 5 | 2 | 1 | 0 | 1 | 2 | 1 | 0 | 0 | -5 | 3PT% | 4-10 | 40.09 |
| 14 | Kylie Lavelle | 11:51 | 0-1 | 0-1 | 0-0 | 0 | 1 | 1 | 3 | 1 | 0 | 0 | 1 | 0 | 1 | 0 | -26 | FT% | 2-2 | 1009 |
| 3 | Moriah Murray | 07:57 | 0-3 | 0-3 | 0-0 | 1 | 1 | 2 | 3 | 0 | 0 | 0 | 0 | 0 | 1 | 0 | -17 | ₄th FG% | 5-20 | 25.09 |
| 22 | Alli Campbell | 16:23 | 0-3 | 0-2 | 0-0 | 1 | 2 | 3 | 2 | 0 | 0 | 2 | 0 | 0 | 0 | 0 | -23 | 3PT% | 2-10 | 20.09 |
| 7 | Grace Hall | 11:05 | 1-5 | 0-2 | 0-0 | 1 | 1 | 2 | 1 | 0 | 2 | 0 | 0 | 1 | 0 | 0 | -5 | FT% | 2-4 | 509 |
| Tear | n | | | | | 1 | 3 | 4 | | | 0 | | 1 | | | | | GM FG% | 24-69 | 34.89 |
| Tota | ls | | 24-69 | 7-33 | 7-9 | 15 | 22 | 37 | 23 | 12 | 62 | 12 | 15 | 6 | 3 | 4 | -33 | 3PT% | 7-33 | 21.29 |
| | | | | | | | | | | | | 1 | ech | nical | Fou | ls::N | ONE | FT% | 7-9 | 77.89 |
| | | | | | | | | | | | | | | | | | | Dead | Ball Rebo | ounds: 2, |

| lichi | gan - 68 | | Re | cord: 2 | 0-13 | | | | | | | | | | | | | | | |
|-------|---------------------|---|-------|---------|-------|-------|----|-----|-----|----|-----|-----|----|-----|------|-----|-------|-----|---------------------|----------|
| | | | | FG | 3P | FT | Re | bou | nds | Fo | uls | ТР | AS | то. | ст | Blo | cks | +/- | Shooti | ng By Pe |
| NO. | Name | | Min | M-A | M-A | M-A | OR | DR | TOT | PF | FD | 115 | AS | 10 | 31 | BS | BA | +/- | 1st FG% | 7-13 |
| 22 | Chyra Evans | F | 19:58 | 0-2 | 0-0 | 0-0 | 1 | 2 | 3 | 1 | 1 | 0 | 2 | 1 | 0 | 0 | 2 | -25 | 3PT% | 6-6 |
| 0 | Elissa Brett | G | 20:26 | 3-7 | 3-5 | 0-0 | 0 | 0 | 0 | 5 | 2 | 9 | 0 | 3 | 0 | 0 | -1 | -21 | FT% | 5-5 |
| 1 | Lauren Hansen | G | 30:07 | 4-10 | 3-7 | 2-2 | 1 | 2 | 3 | 0 | 1 | 13 | 5 | 2 | 2 | 0 | 0 | -18 | 2 nd FG% | 6-17 |
| 5 | Laila Phelia | G | 36:41 | 8-16 | 2-4 | 3-3 | 1 | 2 | 3 | 2 | 2 | 21 | 7 | 3 | 0 | 0 | 0 | -22 | 3PT% | 3-7 |
| 10 | Jordan Hobbs | G | 29:19 | 4-10 | 3-6 | 3-3 | 0 | 4 | 4 | 0 | 2 | 14 | 0 | 2 | 0 | 0 | 0 | -36 | FT% | 2-2 |
| 21 | Taylor Woodson | | 16:16 | 2-4 | 0-0 | 3-4 | 0 | 1 | 1 | 3 | 2 | 7 | 0 | 3 | 2 | 0 | 0 | 1 | 3rd FG% | 4-19 |
| 44 | Cameron Williams | | 24:20 | 1-7 | 0-0 | 0-0 | 0 | 3 | 3 | 2 | 1 | 2 | 0 | 0 | 1 | 0 | 0 | -15 | 3PT% | 1-6 |
| 30 | Elise Stuck | | 11:53 | 0-3 | 0-0 | 0-0 | 2 | 3 | 5 | 1 | 1 | 0 | 4 | 0 | 0 | 0 | 0 | 8 | FT% | 4-5 |
| 11 | Greta Kampschroeder | | 08:01 | 1-1 | 0-0 | 0-0 | 0 | 0 | 0 | 0 | 0 | 2 | 0 | 0 | 0 | 1 | 0 | -5 | ₄th FG% | 6-12 |
| 20 | Alyssa Crockett | | 02:00 | 0-1 | 0-1 | 0-0 | 0 | 0 | 0 | 0 | 0 | 0 | 0 | 0 | 0 | 0 | 0 | -1 | 3PT% | 1-4 |
| 25 | Whitney Sollom | | 00:59 | 0-0 | 0-0 | 0-0 | 0 | 0 | 0 | 0 | 0 | 0 | 0 | 0 | 0 | 0 | 0 | -1 | FT% | 0-0 |
| Tear | n | | | | | | 3 | 1 | 4 | | | 0 | | 1 | | | | | GM FG% | 23-61 |
| Tota | ls | | | 23-61 | 11-23 | 11-12 | 8 | 18 | 26 | 14 | 12 | 68 | 18 | 15 | 5 | 1 | 3 | -27 | 3PT% | 11-23 |
| | | | | | | | | | | _ | | | T | ohn | iool | Fou | le::N | ONE | FT% | 11-12 |

| | - 95 | | | FG | 3P | FT | Do | hou | ınds | Ea | ulo | _ | | | | Dia | cks | |
|------|-----------------|---|-------|-------|-------|-------|----|-----|------|----|-----|----|----|----|----|-----|-----|-----|
| | | | | - | - | | | | | - | | TP | AS | то | ST | - | | +/- |
| NO. | Name | | Min | M-A | M-A | M-A | OR | DR | TOT | PF | FD | | | | | BS | BA | |
| 45 | Hannah Stuelke | F | 27:13 | 1-5 | 0-0 | 6-6 | 2 | 3 | 5 | 2 | 6 | 8 | 0 | 2 | 0 | 0 | 1 | 28 |
| 3 | Sydney Affolter | G | 29:53 | 5-9 | 3-4 | 5-5 | 3 | 6 | 9 | 2 | 6 | 18 | 5 | 1 | 1 | 1 | 2 | 23 |
| 20 | Kate Martin | G | 29:03 | 5-11 | 1-6 | 0-0 | 5 | 4 | 9 | 1 | 0 | 11 | 1 | 2 | 0 | 1 | 0 | 16 |
| 22 | Caitlin Clark | G | 32:07 | 5-19 | 2-14 | 12-13 | 0 | 10 | 10 | 1 | 8 | 24 | 7 | 6 | 1 | 1 | 0 | 35 |
| 24 | Gabbie Marshall | G | 28:50 | 5-8 | 4-7 | 1-2 | 1 | 1 | 2 | 1 | 1 | 15 | 2 | 0 | 3 | 0 | 0 | 25 |
| 4 | Kylie Feuerbach | | 19:08 | 2-6 | 1-4 | 0-0 | 1 | 2 | 3 | 1 | 0 | 5 | 3 | 1 | 1 | 0 | 0 | 15 |
| 2 | Taylor McCabe | | 15:22 | 4-8 | 4-8 | 0-0 | 0 | 2 | 2 | 1 | 0 | 12 | 2 | 0 | 0 | 1 | 0 | 13 |
| 44 | Addison O'Grady | | 08:42 | 0-0 | 0-0 | 1-2 | 1 | 0 | 1 | 1 | 1 | 1 | 0 | 0 | 0 | 0 | 0 | -2 |
| 34 | AJ Ediger | | 04:05 | 0-0 | 0-0 | 1-2 | 0 | 0 | 0 | 1 | 1 | 1 | 1 | 0 | 1 | 0 | 0 | 7 |
| 23 | Jada Gyamfi | | 03:15 | 0-1 | 0-1 | 0-0 | 0 | 0 | 0 | 0 | 0 | 0 | 0 | 0 | 0 | 0 | 0 | 5 |
| 40 | Sharon Goodman | | 02:22 | 0-0 | 0-0 | 0-0 | 0 | 1 | 1 | 1 | 0 | 0 | 0 | 0 | 0 | 0 | 0 | 0 |
| Tear | n | | | | | | 6 | 1 | 7 | | | 0 | | 0 | | | | |
| Tota | ls | | | 27-67 | 15-44 | 26-30 | 19 | 30 | 49 | 12 | 23 | 95 | 21 | 12 | 7 | 4 | 3 | 33 |

| | Shooti | ng By Pe | riod |
|-----------------|--------|----------|-------|
| 1 st | FG% | 7-13 | 53.8% |
| | зрт% | 4-8 | 50.0% |
| | FT% | 13-16 | 81.3% |
| 2 nd | FG% | 4-16 | 25.0% |
| | 3PT% | 1-10 | 10.0% |
| | FT% | 6-6 | 100% |
| 3 rd | FG% | 7-20 | 35.0% |
| | зрт% | 4-11 | 36.4% |
| | FT% | 1-1 | 100% |
| 4 th | FG% | 9-18 | 50.0% |
| | зрт% | 6-15 | 40.0% |
| | FT% | 6-7 | 85.7% |
| GM | FG% | 27-67 | 40.3% |
| | 3PT% | 15-44 | 34.1% |
| | FT% | 26-30 | 86.7% |

| | | | | | | | | | | | | | | | | | | | Dead | sall Hebo | una |
|-----|-------------------|-------|---------|-------|-----|----|-----|-----|----|-----|-----|----|-------|------|------|-------|------|-------------------|---------|-----------|------|
| 9 • | - 95 | Rec | ord: 28 | | | | | | | | | | | | | | | | | | |
| | | | FG | 3P | FT | Re | bou | nds | Fo | uls | TP | ۸. | то | ст | Blo | cks | +/- | S | Shootir | ng By Pe | erio |
|). | Name | Min | M-A | M-A | M-A | OR | DR | TOT | PF | FD | 11- | AS | 10 | 31 | BS | BA | +/- | 1 st F | G% | 10-15 | 6 |
| 5 | Hannah Stuelke F | 17:14 | 7-7 | 0-0 | 2-2 | 0 | 3 | 3 | 3 | 3 | 16 | 0 | 1 | 0 | 0 | 0 | 13 | 3 | PT% | 2-5 | 4 |
| | Sydney Affolter G | 28:20 | 5-6 | 2-3 | 0-0 | 1 | 6 | 7 | 0 | 1 | 12 | 8 | 1 | 2 | 0 | 0 | 35 | F | T% | 0-0 | |
|) | Kate Martin G | 29:18 | 5-9 | 1-2 | 2-2 | 1 | 5 | 6 | 1 | 2 | 13 | 0 | 0 | 1 | 0 | 0 | 29 | 2 nd F | G% | 12-17 | 7 |
| 2 | Caitlin Clark G | 31:53 | 10-19 | 4-11 | 4-4 | 0 | 4 | 4 | 2 | 4 | 28 | 15 | 6 | 2 | 0 | 0 | 26 | 3 | BPT% | 3-7 | 4 |
| 1 | Gabbie Marshall G | 28:56 | 2-4 | 2-4 | 0-0 | 0 | 1 | 1 | 1 | 2 | 6 | 3 | 1 | 1 | 0 | 0 | 29 | F | T% | 2-2 | - 1 |
| | Kylie Feuerbach | 19:21 | 1-2 | 1-2 | 0-0 | 0 | 1 | 1 | 1 | 1 | 3 | 2 | 2 | 1 | 0 | 0 | -3 | 3rd F | G% | 7-14 | 5 |
| 1 | Addison O'Grady | 09:39 | 4-4 | 0-0 | 0-0 | 0 | 0 | 0 | 1 | 1 | 8 | 0 | 0 | 0 | 2 | 0 | 8 | - | BPT% | 1-6 | 1 |
| | Taylor McCabe | 11:45 | 1-4 | 1-3 | 0-0 | 0 | 0 | 0 | 0 | 0 | 3 | 0 | 0 | 0 | 0 | 0 | 0 | | T% | 6-6 | 1 |
| 1 | AJ Ediger | 13:07 | 3-5 | 0-1 | 0-0 | 1 | 0 | 1 | 3 | 0 | 6 | 1 | 0 | 0 | 1 | 1 | 6 | 4th F | G% | 9-16 | 5 |
| 3 | Jada Gyamfi | 05:55 | 0-0 | 0-0 | 0-0 | 0 | 1 | 1 | 0 | 0 | 0 | 1 | 0 | 0 | 0 | 0 | -4 | | PT% | 5-8 | 6 |
|) | Sharon Goodman | 04:34 | 0-2 | 0-0 | 0-0 | 1 | 2 | 3 | 0 | 0 | 0 | 0 | 0 | 0 | 0 | 0 | -4 | | T% | 0-0 | · · |
| an | n | | | | | 2 | 7 | 9 | | | 0 | | 1 | | | | | GM F | | 38-62 | 6 |
| ta | ls | | 38-62 | 11-26 | 8-8 | 6 | 30 | 36 | 12 | 14 | 95 | 30 | 12 | 7 | 3 | 1 | 27 | | BPT% | 11-26 | 4 |
| | | | | | | Ť | | | _ | _ | | | | iool | Eaul | ou:Ni | ONE | | T% | 8-8 | 10 |
| | | | | | | | | | | | | 10 | BUILL | ıcaı | roui | 5IV | OINE | <u> </u> | | 0-0 | |

| | +/- | | Shooti | ng By P | eriod |
|---|-----|-----------------|--------|---------|--------|
| | +/- | 1 st | FG% | 10-15 | 66.7% |
| | 13 | | 3PT% | 2-5 | 40.0% |
| | 35 | | FT% | 0-0 | 0% |
| | 29 | 2 nd | FG% | 12-17 | 70.6% |
| | 26 | | 3PT% | 3-7 | 42.9% |
| | 29 | | FT% | 2-2 | 100% |
| | -3 | 3 rd | FG% | 7-14 | 50.0% |
| | 8 | | 3PT% | 1-6 | 16.7% |
| | 0 | | FT% | 6-6 | 100% |
| | 6 | 4 th | FG% | 9-16 | 56.3% |
| | -4 | | 3PT% | 5-8 | 62.5% |
| | -4 | | FT% | 0-0 | 0% |
| | | GM | FG% | 38-62 | 61.3% |
| | 27 | | зрт% | 11-26 | 42.3% |
| ı | ONE | | FT% | 8-8 | 100.0% |
| | | _ | | | |

| | PSU | IOWA | | | | |
|------------------|---------------------------|---------------------------|--|--|--|--|
| Biggest lead | 0 (1 st 10:00) | 34 (4 th 0:16) | | | | |
| Best Scoring Run | 7(3 rd 5:25) | 11(2 nd 1:49) | | | | |
| Lead Changes | 0 | | | | | |
| Times Tied | 0 | | | | | |

| | | . — | | | | | | |
|--------------|-----|------|-------|-----|-------|-----|-----|------|
| oints from | PSU | IOWA | Perio | d b | / Per | iod | Sco | ring |
| urnovers | 5 | 30 | | 1st | 2nd | 3rd | 4th | TOT |
| aint | 22 | 22 | PSU | | 40 | | | |
| econd Chance | 6 | 14 | PSU | 13 | 13 | 22 | 14 | 62 |
| ast Breaks | 12 | 17 | IOWA | 04 | 45 | 40 | 20 | 95 |
| ench | 6 | 19 | IOWA | 31 | 15 | 19 | 30 | 95 |
| | | | | | | | | |

| Ï | MIC | IOWA | Points |
|------------------|--------------------------|---------------------------|---------|
| Biggest lead | 8 (1 st 1:54) | 31 (4 th 6:17) | Turnov |
| Best Scoring Run | 10(1 st 1:54) | 11(4 th 6:17) | Paint |
| Lead Changes | | 4 | Second |
| Times Tied | | 2 | Fast Br |
| Time with Lead | 04:04 | 33:29 | Bench |
| | | | |

| Points from | MIC | IOWA | П | Perio | d by | / Per | iod | Sco | ring |
|---------------|-----|------|--------|--------|------|-------|-----|-----|------|
| Turnovers | 11 | 25 | | | 1st | 2nd | 3rd | 4th | TOT |
| Paint | 16 | 54 | | MIC | ٥. | | | - 1 | 68 |
| Second Chance | 6 | 8 | | MIC | 25 | 17 | 13 | 13 | 68 |
| ast Breaks | 9 | 16 | | 1014/4 | 00 | 00 | 04 | 00 | ٥٢ |
| Bench | 11 | 20 | IOWA : | 22 | 29 | 21 | 23 | 95 | |



— @IOWAWBB STATS

BOX SCORES (GAMES 33-36)

| | | | | FG | 3P | FT | Re | bou | nds | Fo | uls | TP | • | то | 7 | Blo | cks | +/- |
|------|------------------|---|-------|-------|-------|-------|----|-----|-----|----|-----|----|----|----|----|-----|-----|-----|
| NO. | Name | | Min | M-A | M-A | M-A | OR | DR | тот | PF | FD | IP | AS | 10 | 31 | BS | BA | +/- |
| 22 | Natalie Potts | F | 33:59 | 8-17 | 1-4 | 4-4 | 3 | 6 | 9 | 5 | 4 | 21 | 0 | 0 | 2 | 1 | 0 | -4 |
| 40 | Alexis Markowski | С | 39:45 | 9-21 | 2-2 | 3-4 | 6 | 7 | 13 | 4 | 4 | 23 | 5 | 3 | 2 | 0 | 3 | -1 |
| 1 | Jaz Shelley | G | 42:19 | 5-12 | 3-10 | 3-4 | 2 | 4 | 6 | 2 | 3 | 16 | 13 | 5 | 2 | 2 | 0 | -9 |
| 2 | Logan Nissley | G | 33:49 | 4-12 | 4-10 | 1-2 | 0 | 2 | 2 | 3 | 3 | 13 | 5 | 1 | 1 | 0 | 2 | 3 |
| 15 | Kendall Moriarty | G | 18:36 | 1-2 | 0-1 | 0-0 | 0 | 0 | 0 | 0 | 0 | 2 | 1 | 1 | 1 | 0 | 0 | -14 |
| 14 | Callin Hake | | 31:15 | 3-7 | 2-4 | 0-0 | 1 | 2 | 3 | 2 | 0 | 8 | 1 | 1 | 0 | 0 | 0 | 6 |
| 32 | Kendall Coley | | 10:24 | 1-2 | 1-2 | 0-0 | 0 | 0 | 0 | 5 | 0 | 3 | 3 | 2 | 1 | 2 | 0 | 2 |
| 21 | Annika Stewart | | 04:18 | 1-2 | 1-1 | 0-0 | 0 | 1 | 1 | 1 | 1 | 3 | 0 | 1 | 0 | 0 | 1 | -4 |
| 42 | Maddie Krull | | 06:56 | 0-1 | 0-0 | 0-0 | 0 | 1 | 1 | 1 | 1 | 0 | 0 | 0 | 0 | 0 | 1 | -8 |
| 12 | Jessica Petrie | | 00:57 | 0-0 | 0-0 | 0-0 | 0 | 0 | 0 | 0 | 0 | 0 | 0 | 0 | 0 | 0 | 0 | 0 |
| 0 | Darian White | | 02:42 | 0-1 | 0-0 | 0-0 | 0 | 0 | 0 | 0 | 0 | 0 | 0 | 0 | 0 | 1 | 0 | 4 |
| Tear | n | | | | | | 3 | 5 | 8 | | | 0 | | 0 | | | | |
| Tota | ls | | | 32-77 | 14-34 | 11-14 | 15 | 28 | 43 | 23 | 16 | 89 | 28 | 14 | 9 | 6 | 7 | -5 |

Shooting By Period at FG% 9-19 47.4% 3PT% 4-10 40.0% FT% 1-2 50% at FG% 8-18 44.4% 9-19
4-10
1-2
8-18
3-6
4-4
4-18
2-7
2-4
6-14
3-8
4-4
5-8
2-3
0-0
32-77
14-34
11-14 50.0% 100% 22.2% 28.6% 50% 42.9% 3PT% FT% Pd FG% 3PT% FT% Ith FG% 3PT% FT% OT FG% 3PT% 5PT% SM FG% 3PT% FT% 37.5% 100%

Holy Cross - 65 M-A 1-2 6-10 1-2 3-3 0-0 1-1 2-2 0-0 0-0 0-0 0-0 0-0 3 4 7 1 2 3 0 3 3 2 2 4 1 4 5 1 3 4 2 4 6 0 0 0 0 0 0 0 0 0 0 0 0 0 1 0 1 1 0 1 0 0 0 2 1 4 6 2 1 3 2 3 2 1 1 3 1 0 0 0 0 1 2 0 0 0 0 0 0 0-0 Technical Fouls::NONE

FG% FT% FG% 8-22 4-11 1-2 1-12 0-5 7-11 8-18 1-6 3-3 5-16 2-12 3-4 22-68 7-34 14-20 36.4% 36.4% 50% 8.3% 0.0% 63.6% 44.4% 16.7% 3PT% FT% d FG% 3PT% FT% h FG% 3PT% FT% 31.39 16.79 759

| wa - 94 | Record: 29-4 |
|---------|--------------|

| | | | | FG | 3P | FT | Re | bοι | ınds | Fo | uls | TP | ۸. | то | ет | Blo | cks | +/- |
|------|-----------------|---|-------|-------|------|-------|----|-----|------|----|-----|----|----|----|----|-----|-------|------|
| NO. | Name | | Min | M-A | M-A | M-A | OR | DR | TOT | PF | FD | 11 | AS | 10 | 31 | BS | BA | +/- |
| 45 | Hannah Stuelke | F | 40:04 | 11-18 | 0-0 | 3-5 | 2 | 7 | 9 | 4 | 8 | 25 | 2 | 2 | 1 | 2 | 1 | 4 |
| 3 | Sydney Affolter | G | 38:58 | 2-10 | 1-2 | 6-6 | 6 | 5 | 11 | 3 | 4 | 11 | 3 | 1 | 1 | 1 | 3 | -3 |
| 20 | Kate Martin | G | 34:41 | 4-6 | 4-5 | 1-2 | 2 | 5 | 7 | 1 | 3 | 13 | 4 | 2 | 0 | 2 | 1 | 7 |
| 22 | Caitlin Clark | G | 43:40 | 12-29 | 5-17 | 5-6 | 2 | 5 | 7 | 3 | 6 | 34 | 12 | 7 | 3 | 0 | 1 | 9 |
| 24 | Gabbie Marshall | G | 40:24 | 2-8 | 2-7 | 0-0 | 0 | 1 | 1 | 3 | 1 | 6 | 3 | 1 | 0 | 1 | 0 | 9 |
| 44 | Addison O'Grady | | 04:56 | 1-1 | 0-0 | 0-0 | 0 | 1 | -1 | 1 | 0 | 2 | 0 | 1 | 0 | 1 | 0 | 1 |
| 4 | Kylie Feuerbach | | 18:49 | 0-1 | 0-1 | 0-0 | 0 | 0 | 0 | 1 | 1 | 0 | 1 | 1 | 1 | 0 | 0 | 1 |
| 2 | Taylor McCabe | | 03:28 | 1-1 | 1-1 | 0-0 | 0 | 0 | 0 | 0 | 0 | 3 | 0 | 0 | 0 | 0 | 0 | -3 |
| Tear | n | | | | | | 3 | 9 | 12 | | | 0 | | 0 | | | | |
| Tota | Totals 33-7 | | | | | 15-19 | 15 | 33 | 48 | 16 | 23 | 94 | 25 | 15 | 6 | 7 | 6 | 5 |
| | | | | | | | | | | | | | т. | | | | ov:NI | ONIE |

| 3PT% FT% od FG% 3PT% | 2-10 3-3 7-20 2-6 2-2 8-15 | 33.3% |
|--------------------------------------|---|--|
| 3PT% FT% ad FG% 3PT% FT% | 2-10 3-3 7-20 2-6 2-2 8-15 | 20.0% 100% 35.0% 33.3% 100% |
| FT% d FG% 3PT% FT% d FG% | 3-3 7-20 2-6 2-2 8-15 | 100% 35.0% 33.3% 100% |
| 3PT% FT% d FG% | 7-20 2-6 2-2 8-15 | 35.0% 33.3% 100% |
| 3PT% FT% d FG% | 2-6 2-2 8-15 | 33.3% 100% |
| FT% d FG% | 2-2 8-15 | 100% |
| d FG% | 8-15 | |
| | | 53.3% |
| 3PT% | | |
| | 3-6 | 50.0% |
| FT% | 4-4 | 100% |
| h FG% | 8-14 | 57.1% |
| 3PT% | 3-7 | 42.9% |
| FT% | 0-0 | 0% |
| TFG% | 4-7 | 57.1% |
| 3PT% | 3-4 | 75.0% |
| FT% | 6-10 | 60% |
| M FG% | 33-74 | 44.6% |
| 3PT% | 13-33 | 39.4% |
| FT% | 15-19 | 78.9% |
| | 3PT% FT% M FG% 3PT% | 3PT% 3-4 FT% 6-10 M FG% 33-74 3PT% 13-33 FT% 15-19 |

| | | | FG | 3P | FT | Re | bou | nds | Fo | uls | TP | ۸. | то | ст | Blo | cks | +/- |
|------|-------------------|-------|-------|-------|-------|----|-----|-----|----|-----|-----|----|------|-------|------|-------|------|
| NO. | Name | Min | M-A | M-A | M-A | OR | DR | TOT | PF | FD | 11- | AS | 10 | 31 | BS | BA | +/- |
| 45 | Hannah Stuelke F | 10:10 | 0-2 | 0-0 | 0-0 | 2 | 0 | 2 | 2 | 0 | 0 | 0 | 1 | 0 | 0 | 0 | 1 |
| 3 | Sydney Affolter G | 28:43 | 3-6 | 1-3 | 2-2 | 3 | 4 | 7 | 2 | 2 | 9 | 3 | 0 | 2 | 0 | 0 | 9 |
| 20 | Kate Martin G | 29:06 | 4-9 | 2-5 | 5-7 | 3 | 11 | 14 | 1 | 6 | 15 | 2 | 2 | 1 | 2 | 2 | 24 |
| 22 | Caitlin Clark G | 31:37 | 8-19 | 3-9 | 8-9 | 1 | 7 | 8 | 3 | 6 | 27 | 10 | 6 | 3 | 1 | 0 | 24 |
| 24 | Gabbie Marshall G | 29:53 | 3-7 | 3-7 | 2-4 | 0 | 2 | 2 | 0 | 2 | 11 | 3 | 1 | 2 | 0 | 0 | 20 |
| 4 | Kylie Feuerbach | 22:33 | 1-5 | 0-3 | 1-2 | 0 | 2 | 2 | 0 | 1 | 3 | 1 | 0 | 2 | 1 | 0 | 16 |
| 44 | Addison O'Grady | 13:57 | 7-9 | 0-0 | 0-2 | 2 | 3 | 5 | 4 | 1 | 14 | 0 | 3 | 0 | 1 | 1 | 7 |
| 2 | Taylor McCabe | 14:54 | 1-5 | 1-5 | 0-0 | 1 | 2 | 3 | 1 | 0 | 3 | 2 | 0 | 0 | 0 | 0 | 8 |
| 34 | AJ Ediger | 12:39 | 2-2 | 0-0 | 0-0 | 3 | 0 | 3 | 2 | 0 | 4 | 0 | 0 | 1 | 0 | 0 | 15 |
| 23 | Jada Gyamfi | 03:14 | 0-0 | 0-0 | 0-0 | 0 | 0 | 0 | 1 | 0 | 0 | 0 | 0 | 0 | 0 | 0 | 3 |
| 40 | Sharon Goodman | 03:14 | 2-3 | 0-0 | 1-1 | 0 | 0 | 0 | 0 | 1 | 5 | 0 | 0 | 0 | 0 | 0 | 3 |
| Tea | m | | | | | 1 | 3 | 4 | | | 0 | | 1 | | | | |
| Tota | als | | 31-67 | 10-32 | 19-27 | 16 | 34 | 50 | 16 | 19 | 91 | 21 | 14 | 11 | 5 | 3 | 26 |
| | | | | | | | | | | | | To | ohni | aal I | Coul | 01:NI | JVIE |

6-13 3-5 8-9 7-16 5-11 6-10 9-23 2-11 3-5 9-15 0-5 2-3 31-67 10-32 19-27 2nd FG%
3PT%
FT%
3rd FG%
3PT%
FT%
4th FG%
3PT%
FT%
GM FG%
3PT%
FT% 43.8% 45.5% 60% 39.1% 18.2% 60.0% 60.0% 66.7% 46.3% 31.3% 70.4%

60.0% 88.9%

| | NEB | IOWA |
|------------------|---------------------------|-----------------------------|
| Biggest lead | 13 (2 nd 1:27) | 5 (1st OT4:03) |
| Best Scoring Run | 12(1 st 4:26) | 10(1 ^{st OT} 4:03) |
| | | |

| Points from | NEB | IOWA | Per | riod | by F | eric | d S | corin | q |
|---------------|-----|------|------|------|------|------|-----|-------|-----|
| Turnovers | 12 | 12 | | 1st | 2nd | 3rd | 4th | OT1 | TOT |
| Paint | 32 | 38 | NEB | - | | | 40 | 40 | |
| Second Chance | 16 | 18 | NEB | 23 | 23 | 12 | 19 | 12 | 89 |
| Fast Breaks | 7 | 14 | IOWA | 47 | 40 | 00 | 10 | 47 | 94 |
| Rench | 1/ | - 5 | IUWA | 17 | 18 | 23 | 19 | 17 | 94 |

| | HC | IOWA |
|------------------|-------------------------|---------------------------|
| Biggest lead | 1 (1st 6:46) | 31 (4 th 4:23) |
| Best Scoring Run | 8(4 th 3:16) | 10(1st 2:32) |
| Lead Changes | | 4 |
| Times Tied | | 2 |
| Time with Lead | 01:33 | 37:01 |

| ٦ | | | | | | | | | |
|---|---------------|----|------|-------|------|-------|-----|-----|------|
| + | Points from | НС | IOWA | Perio | d by | / Per | iod | Sco | ring |
| ١ | Turnovers | 12 | 12 | | 1st | 2nd | 3rd | 4th | TOT |
| ı | Paint | 20 | 40 | нс | 21 | 9 | 20 | , | 65 |
| 1 | Second Chance | 9 | 16 | HC | 21 | 9 | 20 | 15 | 65 |
| 1 | Fast Breaks | 3 | 13 | IOWA | 00 | 0.5 | 3 | 00 | 01 |
| 1 | Bench | 13 | 29 | IOWA | 23 | 25 | 23 | 20 | 91 |

| Lead Changes | | 16 | Second Chance |
|--------------------|-------|------------|---------------|
| Times Tied | | 4 | Fast Breaks |
| Time with Lead | 33:56 | 08:54 | Bench |
| | • | | |
| | | | |
| | | | |
| | | | |
| | | | |
| | | | |
| | | | |
| Vest Virginia - 54 | | Record: 25 | -8 |
| | | | |

| 10 Jord 11 Ja'N 23 Laur | me ee Blacksten dan Harrison Naiya Quinerly uren Fields | F G G | Min 15:40 35:32 34:36 | M-A 2-4 1-3 6-14 | | M-A 0-0 1-2 | 2 | 0 | тот 2 | 4 | FD 0 | TP 5 | 0 | TO | 1 | BS 2 | BA O | -20 |
|-------------------------------|---|-------------|--------------------------------|---------------------------|------|-------------------|----|----|-----------------|----|---------|-------------|----|-----------|---|---------|---------|-----|
| 10 Jord 11 Ja'N 23 Laur | dan Harrison Naiya Quinerly | G | 35:32 34:36 | 1-3 | 0-1 | | | 0 | | 4 | 0 | 5 | 0 | 0 | 1 | 2 | 0 | -20 |
| 11 Ja'N 23 Lau | Naiya Quinerly | G | 34:36 | | | 1.2 | 0 | | | | | | | | | | | |
| 23 Laui | | - | | 6.14 | | | 2 | 4 | 6 | 5 | 6 | 3 | 9 | 2 | 1 | 0 | 0 | -4 |
| | ıren Fields | G | | | 3-6 | 0-0 | 0 | 2 | 2 | 5 | 2 | 15 | 2 | 3 | 3 | 0 | 3 | -8 |
| 32 Kva | | | 22:08 | 0-7 | 0-7 | 0-0 | 0 | 5 | 5 | 1 | 1 | 0 | 0 | 0 | 1 | 1 | 0 | -9 |
| | ah Watson | G | 38:36 | 5-12 | 3-7 | 0-0 | 1 | 6 | 7 | 4 | 0 | 13 | 1 | 1 | 2 | 1 | 0 | -8 |
| 00 Jayl | la Hemingway | | 27:54 | 3-15 | 2-10 | 2-2 | 1 | 1 | 2 | 4 | 1 | 10 | 1 | 1 | 0 | 0 | 1 | -2 |
| 33 Tirza | ah Moore | | 25:27 | 4-7 | 0-0 | 0-1 | 1 | 3 | 4 | 4 | 1 | 8 | 1 | 1 | 0 | 0 | 1 | 3 |
| 13 Mes | ssiah Hunter | | 00:08 | 0-0 | 0-0 | 0-0 | 0 | 0 | 0 | 0 | 0 | 0 | 0 | 0 | 0 | 0 | 0 | -2 |
| eam | | | | | • | • | 3 | 4 | 7 | | | 0 | | 1 | | | | |
| otals | | | | 21-62 | 9-34 | 3-5 | 10 | 25 | 35 | 27 | 11 | 54 | 14 | 9 | 8 | 4 | 5 | -10 |

| , | | Shooti | ng By Pe | eriod |
|-----|-----------------|--------|-----------|------------|
| +/- | 1 st | FG% | 5-14 | 35.7% |
| -20 | ſ I | 3PT% | 3-8 | 37.5% |
| -4 | | FT% | 2-2 | 100% |
| -8 | 2 ^{no} | FG% | 4-15 | 26.7% |
| -9 | | 3PT% | 1-7 | 14.3% |
| -8 | | FT% | 0-0 | 0% |
| -2 | 3 rd | FG% | 5-13 | 38.5% |
| 3 | Ш | 3PT% | 3-8 | 37.5% |
| -2 | Ш | FT% | 1-2 | 50% |
| | 4 th | FG% | 7-20 | 35.0% |
| -10 | Ш | 3PT% | 2-11 | 18.2% |
| ONE | | FT% | 0-1 | 0% |
| | GN | IFG% | 21-62 | 33.9% |
| | | 3PT% | 9-34 | 26.5% |
| | | FT% | 3-5 | 60.0% |
| | | Dead | Ball Rebo | unds: 0, 0 |

| Color | ado - 68 | Re | cord: 24 | -10 | | | | | | | | | | | | | |
|-------|---------------------|-------|----------|------|------|----|-----|-----|----|-----|-----|----|----|----|-----|-----|-----|
| | | | FG | 3P | FT | Re | bou | nds | Fo | uls | TP | ۸6 | то | ет | Blo | cks | +/- |
| NO. | Name | Min | M-A | M-A | M-A | OR | DR | TOT | PF | FD | 115 | 2 | 10 | 31 | BS | ВА | 4/- |
| 21 | Aaronette Vonleh F | 23:23 | 6-9 | 0-0 | 1-2 | 0 | 5 | 5 | 3 | 2 | 13 | 0 | 1 | 2 | 2 | 0 | -23 |
| 11 | Quay Miller C | 18:18 | 2-8 | 1-4 | 0-0 | 1 | 4 | 5 | 2 | 1 | 5 | 1 | 0 | 0 | 0 | 0 | -8 |
| 00 | Jaylyn Sherrod G | 32:10 | 4-9 | 0-2 | 1-4 | 2 | 0 | 2 | 3 | 3 | 9 | 10 | 4 | 2 | 0 | 1 | -14 |
| 3 | Frida Formann G | 28:12 | 4-13 | 3-8 | 1-2 | 0 | 0 | 0 | 2 | 1 | 12 | 2 | 1 | 1 | 0 | 0 | -11 |
| 24 | Maddie Nolan G | 23:23 | 4-11 | 3-9 | 1-2 | 4 | 1 | 5 | 1 | 1 | 12 | 0 | 3 | 1 | 0 | 1 | -11 |
| 15 | Kindyll Wetta | 29:35 | 2-5 | 1-3 | 2-4 | 4 | 0 | 4 | 3 | 3 | 7 | 2 | 2 | 5 | 0 | 1 | -8 |
| 2 | Tameiya Sadler | 16:08 | 3-8 | 0-1 | 0-0 | 1 | 0 | 1 | 0 | 1 | 6 | 2 | 0 | 2 | 0 | 0 | -22 |
| 45 | Charlotte Whittaker | 08:11 | 1-3 | 0-0 | 0-0 | 1 | 2 | 3 | 0 | 0 | 2 | 0 | 1 | 0 | 1 | 0 | 2 |
| 4 | Sara-Rose Smith | 10:35 | 0-3 | 0-1 | 0-0 | 0 | 3 | 3 | 0 | 0 | 0 | 1 | 0 | 0 | 0 | 0 | -8 |
| 25 | Brianna McLeod | 08:26 | 1-2 | 0-0 | 0-0 | 3 | 0 | 3 | 1 | 0 | 2 | 1 | 1 | 1 | 1 | 0 | 0 |
| 31 | Sophie Gerber | 01:39 | 0-1 | 0-1 | 0-0 | 0 | 0 | 0 | 0 | 0 | 0 | 0 | 0 | 0 | 0 | 0 | -2 |
| Tean | eam | | | | | | | 3 | | | 0 | | 0 | | • | | |
| Tota | ls | | 27-72 | 8-29 | 6-14 | 16 | 18 | 34 | 15 | 12 | 68 | 19 | 13 | 14 | 4 | 3 | -21 |

| ıs | то | ST | Blo | cks | +/- | Shoo | ting By P | eriod |
|----|------|-------|-----|-------|-----|---------------------|-----------|-------|
| | | 31 | BS | BA | 4/- | 1st FG% | 6-20 | 30.0% |
| 0 | 1 | 2 | 2 | 0 | -23 | 3PT% | 0-6 | 0.0% |
| 1 | 0 | 0 | 0 | 0 | -8 | FT% | 2-4 | 50% |
| 0 | 4 | 2 | 0 | 1 | -14 | 2 nd FG% | 8-21 | 38.1% |
| 2 | 1 | 1 | 0 | 0 | -11 | 3PT% | 3-8 | 37.5% |
| 0 | 3 | 1 | 0 | 1 | -11 | FT% | 2-4 | 50% |
| 2 | 2 | 5 | 0 | 1 | -8 | 3rd FG% | 5-16 | 31.3% |
| 2 | 0 | 2 | 0 | 0 | -22 | 3PT% | 1-8 | 12.5% |
| 0 | 1 | 0 | 1 | 0 | 2 | FT% | 1-4 | 25% |
| 1 | 0 | 0 | 0 | 0 | -8 | 4th FG% | 8-15 | 53.3% |
| 1 | 1 | 1 | 1 | 0 | 0 | 3PT% | 4-7 | 57.1% |
| 0 | 0 | 0 | 0 | 0 | -2 | FT% | 1-2 | 50% |
| | 0 | | | | | GM FG% | 27-72 | 37.5% |
| 9 | 13 | 14 | 4 | 3 | -21 | 3PT% | 8-29 | 27.6% |
| Т | echr | nical | Fou | ls::N | ONE | FT% | 6-14 | 42.9% |

| owa- | - 64 | | Re | cord: 31 | -4 | | | | | | | | | | | | | |
|------|-----------------|---|-------|----------|------|-------|----|-----|------|----|-----|----|----|-----|------|------|------|-----|
| | | | | FG | 3P | FT | Re | bou | ınds | Fo | uls | TD | AS | τ0 | от. | Blo | cks | +/- |
| NO. | Name | | Min | M-A | M-A | M-A | OR | DR | TOT | PF | FD | IP | AS | 10 | 51 | BS | BA | +/- |
| 45 | Hannah Stuelke | F | 36:48 | 3-6 | 0-0 | 6-9 | 5 | 6 | 11 | 3 | 9 | 12 | 0 | 4 | 0 | 4 | 1 | 12 |
| 3 | Sydney Affolter | G | 34:49 | 4-6 | 0-2 | 5-5 | 1 | 6 | 7 | 3 | 3 | 13 | 2 | 1 | 0 | 0 | 0 | 6 |
| 20 | Kate Martin | G | 35:30 | 2-7 | 0-2 | 3-4 | 2 | 8 | 10 | 0 | 2 | 7 | 2 | 3 | 0 | 0 | 0 | 12 |
| 22 | Caitlin Clark | G | 39:50 | 8-22 | 5-14 | 11-12 | 0 | 8 | 8 | 1 | 11 | 32 | 3 | 6 | 2 | 0 | 2 | 8 |
| 24 | Gabbie Marshall | G | 36:02 | 0-4 | 0-3 | 0-0 | 0 | 1 | 1 | 3 | 2 | 0 | 0 | 0 | 1 | 1 | 0 | 0 |
| 4 | Kylie Feuerbach | | 09:51 | 0-1 | 0-1 | 0-0 | 0 | 1 | 1 | 1 | 0 | 0 | 0 | 0 | 1 | 0 | 0 | 4 |
| 44 | Addison O'Grady | | 03:09 | 0-1 | 0-0 | 0-0 | 0 | 0 | 0 | 0 | 0 | 0 | 0 | 0 | 0 | 0 | 1 | -2 |
| 2 | Taylor McCabe | | 04:00 | 0-0 | 0-0 | 0-0 | 0 | 0 | 0 | 0 | 0 | 0 | 0 | 0 | 0 | 0 | 0 | 10 |
| Tear | n | | | | | | 1 | 3 | 4 | | | 0 | | 1 | | | | _ |
| Tota | ls | | | 17-47 | 5-22 | 25-30 | 9 | 33 | 42 | 11 | 27 | 64 | 7 | 15 | 4 | 5 | 4 | 10 |
| | | | | | | | • | | | | | | Te | chn | ical | Foul | s::N | ONI |

| Ш | | Shootii | ng By Pe | eriod |
|-----|-----------------|---------|----------|-------|
| Ш | 1 st | FG% | 7-13 | 53.8% |
| Τl | | 3PT% | 3-7 | 42.9% |
| П | | FT% | 3-3 | 100% |
| П | 2 nd | FG% | 3-11 | 27.3% |
| П | | 3PT% | 0-5 | 0.0% |
| П | | FT% | 0-0 | 0% |
| П | 3rd | FG% | 6-13 | 46.2% |
| П | | 3PT% | 2-6 | 33.3% |
| Į I | | FT% | 8-10 | 80% |
| IJ | 4 th | FG% | 1-10 | 10.0% |
| l | | 3PT% | 0-4 | 0.0% |
| : | | FT% | 14-17 | 82.4% |
| | GM | FG% | 17-47 | 36.2% |
| | | 3PT% | 5-22 | 22.7% |
| | | FT% | 25-30 | 83.3% |

| owa - | - 89 | | Re | cord: 32 | -4 | | | | | | | | | | | | | |
|-------|-----------------|---|-------|----------|------|-------|----|-----|------|----|-----|-----|----|-----|------|------|------|-----|
| | | | | FG | 3P | FT | Re | bou | ınds | Fo | uls | тв | AS | то | ет | Blo | cks | +/- |
| NO. | Name | | Min | M-A | M-A | M-A | OR | DR | TOT | PF | FD | 110 | AS | 10 | 31 | BS | BA | +/- |
| 45 | Hannah Stuelke | F | 23:25 | 3-9 | 0-0 | 5-7 | 4 | 6 | 10 | 3 | 5 | 11 | 1 | 2 | 1 | 0 | 2 | 19 |
| 3 | Sydney Affolter | G | 33:18 | 6-6 | 0-0 | 3-4 | 0 | 5 | 5 | 1 | 4 | 15 | 1 | 2 | 0 | 0 | 0 | 32 |
| 20 | Kate Martin | G | 26:20 | 5-11 | 2-4 | 2-2 | 1 | 8 | 9 | 2 | 2 | 14 | 1 | 3 | 0 | 1 | 1 | 19 |
| 22 | Caitlin Clark | G | 35:47 | 13-22 | 3-11 | 0-0 | 0 | 6 | 6 | 3 | 2 | 29 | 15 | 2 | 1 | 1 | 0 | 22 |
| 24 | Gabbie Marshall | G | 34:38 | 5-8 | 4-5 | 0-0 | 0 | 1 | 1 | 1 | 0 | 14 | 0 | 3 | 1 | 0 | 0 | 19 |
| 44 | Addison O'Grady | | 06:49 | 1-3 | 0-0 | 0-0 | 1 | 1 | 2 | 0 | 0 | 2 | 0 | 0 | 0 | 1 | 1 | -2 |
| 4 | Kylie Feuerbach | | 17:50 | 0-2 | 0-1 | 0-0 | 0 | 1 | 1 | 1 | 2 | 0 | 1 | 2 | 2 | 0 | 0 | -8 |
| 2 | Taylor McCabe | | 09:35 | 0-1 | 0-1 | 0-0 | 0 | 0 | 0 | 1 | 0 | 0 | 1 | 0 | 1 | 0 | 0 | 1 |
| 34 | AJ Ediger | | 07:14 | 1-2 | 0-0 | 0-0 | 1 | 0 | 1 | 0 | 0 | 2 | 0 | 2 | 0 | 0 | 0 | 5 |
| 23 | Jada Gyamfi | | 02:32 | 1-1 | 0-0 | 0-0 | 0 | 0 | 0 | 0 | 0 | 2 | 0 | 2 | 0 | 0 | 0 | -1 |
| 40 | Sharon Goodman | | 02:32 | 0-0 | 0-0 | 0-0 | 1 | 0 | 1 | 0 | 0 | 0 | 0 | 0 | 1 | 0 | 0 | -1 |
| Гear | n | | | | | | 5 | 2 | 7 | | | 0 | | 1 | | | | |
| Γota | ls | | | 35-65 | 9-22 | 10-13 | 13 | 30 | 43 | 12 | 15 | 89 | 20 | 19 | 7 | 3 | 4 | 21 |
| | | | | | | | • | | | | | | Te | chn | ical | Foul | s::N | ONE |
| | | | | | | | | | | | | | | | | | | |

| - | | Shooti | ng By Pe | riod |
|-----|-----------------|--------|----------|-------|
| - 1 | 1 st | FG% | 10-18 | 55.6% |
| 9 | | 3PT% | 2-7 | 28.6% |
| 2 | | FT% | 0-1 | 0% |
| 9 | 2 nd | FG% | 9-13 | 69.2% |
| 2 | | 3PT% | 1-2 | 50.0% |
| 9 | | FT% | 7-9 | 77.8% |
| 2 | 3 rd | FG% | 8-17 | 47.1% |
| 3 | | 3PT% | 3-6 | 50.0% |
| | | FT% | 1-1 | 100% |
| | 4 th | FG% | 8-17 | 47.1% |
| | | 3PT% | 3-7 | 42.9% |
| _ | | FT% | 2-2 | 100% |
| | GM | FG% | 35-65 | 53.8% |
| 1 | | 3PT% | 9-22 | 40.9% |
| Е | 1 | FT% | 10-13 | 76.9% |

| | WVU | IOWA |
|------------------|--------------------------|---------------------------|
| Biggest lead | 6 (1 st 5:43) | 12 (3 rd 5:20) |
| Best Scoring Run | 10(4 th 5:18) | 10(3 rd 5:20) |
| Lead Changes | | 1 |
| Times Tied | | 5 |
| Time with Lead | 04:51 | 31:06 |

| Points from | wvu | IOWA | Perio | d by | / Per | iod | Sco | ring |
|---------------|-----|------|-------|------|-------|-----|-----|------|
| Turnovers | 19 | 7 | | 1st | 2nd | 3rd | 4th | TOT |
| Paint | 24 | 24 | wvu | , | 9 | 14 | 40 | 54 |
| Second Chance | 9 | 9 | WVU | 15 | 9 | 14 | 16 | 54 |
| Fast Breaks | 13 | 6 | IOWA | - | , | 00 | 40 | |
| Bench | 18 | 0 | IOWA | 20 | ь | 22 | 16 | 64 |

| | COL | AWOI | Points from | C |
|------------------|--------------------------|---------------------------|---------------|---|
| Biggest lead | 1 (1 st 9:49) | 27 (4 th 7:01) | Turnovers | – |
| Best Scoring Run | 6(4 th 3:26) | 10(2 nd 9:02) | Paint | Н |
| ead Changes | | 1 | Second Chance | Т |
| imes Tied | | 0 | Fast Breaks | |
| ime with Lead | 00:14 | 39:35 | Bench | |
| | | | | |

| Points from | COL | IOWA | Perio | d b | y Per | iod | Sco | ring |
|---------------|-----|------|-------|-----|-------|-----|-----|------|
| Turnovers | 14 | 11 | | 1st | 2nd | 3rd | 4th | TOT |
| Paint | 36 | 46 | | | | | | |
| Second Chance | 12 | 13 | COL | 14 | 21 | 12 | 21 | 68 |
| Fast Breaks | 11 | 10 | IOWA | | | | | 89 |
| Bench | 17 | 6 | IOWA | 22 | 26 | 20 | 21 | 89 |



@IOWAWBB BIOS

30 NCAA Tournaments | 16 Big Ten Titles | 10 Sweet 16s | 6 Elite Eights | 2 Final Fours

#1 Molly Davis



Guard | 5-7 | Fifth Midland, Mich. | Central Michigan

At Central Michigan

- Earned Second Team All-MAC honors
- · Led team with an 18.6 points per game scoring average
- Ranks first in Central Michigan history with a 17.7 points per game average; 11th in points (1,434); seventh in assists (346); sixth in career free throw percentage (.794); eighth in career 3-pointers (187)
- · Scored in double figures in 20 games

In 2022-23

- Had 2 blocks against Oregon State (11/25) to set new single game high.
- Recorded a season-high 17 points against Rutgers (2/12), going 5-7 from the floor and 5-5 from the charity stripe.
- Made first start as a Hawkeye against No. 2 Ohio State (Jan. 23)

In 2023-24

- Recorded fourth career start first of the season for the Hawkeyes against UNI (11/13).
- Earned All-Tournament honors at the Florida Gulf Coast Showcase.
- · Registered eight games in double figures.

2023-24 Game-by-Game

#1 DAVIS, Molly

| | | | | Tot | al | 3-Point | ers | Free th | irows | F | Rebo | unds | 5 | | | | | | | |
|----------------------|------------|----|--------|--------|-------|----------|-------|---------|-------|-----|------|------|-----|----|----|----|-----|-----|-----|-----|
| Opponent | Date | GS | MIN | FG-FGA | PCT | 3FG-3FGA | PCT | FT-FTA | PCT | OFF | DEF | тот | AVG | PF | Α | то | BLK | STL | PTS | AVG |
| FDU | 11/06/2023 | | 20:28 | 1-3 | .333 | 0-1 | .000 | 1-2 | .500 | 1 | 4 | 5 | 5.0 | 2 | 4 | 1 | 1 | 0 | 3 | 3.0 |
| vs Virginia Tech | 11/09/2023 | * | 15:53 | 0-2 | .000 | 0-0 | .000 | 0-0 | .000 | 1 | 1 | 2 | 3.5 | 2 | 2 | 0 | 0 | 1 | 0 | 1.5 |
| at UNI | 11/12/2023 | * | 27:47 | 1-5 | .200 | 0-3 | .000 | 2-2 | 1.000 | 0 | 4 | 4 | 3.7 | 2 | 5 | 4 | 0 | 1 | 4 | 2.3 |
| Kansas St. | 11/16/2023 | | 21:22 | 3-3 | 1.000 | 0-0 | .000 | 4-5 | .800 | 0 | 1 | 1 | 3.0 | 0 | 0 | 1 | 0 | 0 | 10 | 4.3 |
| Drake | 11/19/2023 | * | 27:27 | 4-6 | .667 | 2-2 | 1.000 | 0-0 | .000 | 0 | 0 | 0 | 2.4 | 1 | 3 | 1 | 0 | 0 | 10 | 5.4 |
| vs Purdue Fort Wayne | 11/24/2023 | * | 26:36 | 1-4 | .250 | 0-3 | .000 | 0-0 | .000 | 2 | 1 | 3 | 2.5 | 1 | 3 | 0 | 0 | 1 | 2 | 4.8 |
| vs FGCU | 11/25/2023 | * | 26:11 | 3-4 | .750 | 0-1 | .000 | 1-1 | 1.000 | 1 | 4 | 5 | 2.9 | 2 | 6 | 4 | 0 | 0 | 7 | 5.1 |
| vs Kansas St. | 11/26/2023 | * | 35:10 | 5-9 | .556 | 1-2 | .500 | 2-2 | 1.000 | 0 | 4 | 4 | 3.0 | 1 | 4 | 0 | 0 | 1 | 13 | 6.1 |
| Bowling Green | 12/02/2023 | * | 26:12 | 2-3 | .667 | 1-1 | 1.000 | 0-0 | .000 | 2 | 2 | 4 | 3.1 | 0 | 4 | 2 | 0 | 0 | 5 | 6.0 |
| at Iowa St. | 12/06/2023 | * | 33:22 | 1-3 | .333 | 0-2 | .000 | 0-0 | .000 | 1 | 4 | 5 | 3.3 | 1 | 3 | 1 | 0 | 2 | 2 | 5.6 |
| at Wisconsin | 12/10/2023 | * | 16:13 | 0-1 | .000 | 0-1 | .000 | 2-2 | 1.000 | 1 | 2 | 3 | 3.3 | 2 | 4 | 1 | 0 | 1 | 2 | 5.3 |
| vs Cleveland St. | 12/16/2023 | * | 22:48 | 4-6 | .667 | 1-1 | 1.000 | 0-0 | .000 | 0 | 0 | 0 | 3.0 | 0 | 3 | 2 | 0 | 2 | 9 | 5.6 |
| Loyola Chicago | 12/21/2023 | * | 24:34 | 0-3 | .000 | 0-2 | .000 | 0-0 | .000 | 0 | 2 | 2 | 2.9 | 0 | 3 | 3 | 0 | 1 | 0 | 5.2 |
| Minnesota | 12/30/2023 | * | 19:53 | 0-1 | .000 | 0-1 | .000 | 2-2 | 1.000 | 0 | 2 | 2 | 2.9 | 5 | 2 | 1 | 0 | 1 | 2 | 4.9 |
| Michigan St. | 01/02/2024 | * | 30:07 | 2-3 | .667 | 0-1 | .000 | 4-5 | .800 | 2 | 5 | 7 | 3.1 | 2 | 2 | 4 | 0 | 2 | 8 | 5.1 |
| at Rutgers | 01/05/2024 | * | 26:45 | 3-4 | .750 | 2-2 | 1.000 | 0-0 | .000 | 0 | 1 | 1 | 3.0 | 0 | 5 | 0 | 0 | 0 | 8 | 5.3 |
| at Purdue | 01/10/2024 | * | 22:04 | 1-2 | .500 | 1-2 | .500 | 0-0 | .000 | 1 | 0 | 1 | 2.9 | 1 | 1 | 1 | 0 | 0 | 3 | 5.2 |
| Indiana | 01/13/2024 | * | 31:43 | 7-10 | .700 | 2-4 | .500 | 2-3 | .667 | 1 | 2 | 3 | 2.9 | 1 | 2 | 1 | 0 | 1 | 18 | 5.9 |
| Wisconsin | 01/16/2024 | * | 23:37 | 2-6 | .333 | 0-3 | .000 | 1-1 | 1.000 | 0 | 2 | 2 | 2.8 | 2 | 4 | 0 | 0 | 1 | 5 | 5.8 |
| at Ohio St. | 01/21/2024 | * | 40:29 | 6-7 | .857 | 1-2 | .500 | 1-1 | 1.000 | 0 | 1 | 1 | 2.8 | 1 | 8 | 1 | 0 | 1 | 14 | 6.3 |
| Nebraska | 01/27/2024 | * | 27:14 | 1-2 | .500 | 0-0 | .000 | 0-0 | .000 | 1 | 2 | 3 | 2.8 | 1 | 6 | 0 | 0 | 1 | 2 | 6.0 |
| at Northwestern | 01/31/2024 | * | 26:18 | 1-4 | .250 | 1-3 | .333 | 0-0 | .000 | 0 | 3 | 3 | 2.8 | 1 | 1 | 1 | 0 | 0 | 3 | 5.9 |
| at Maryland | 02/03/2024 | * | 34:48 | 7-11 | .636 | 3-5 | .600 | 0-0 | .000 | 2 | 2 | 4 | 2.8 | 3 | 3 | 2 | 0 | 1 | 17 | 6.4 |
| Penn St. | 02/08/2024 | * | 03:45 | 0-0 | .000 | 0-0 | .000 | 0-0 | .000 | 0 | 1 | 1 | 2.8 | 0 | 1 | 1 | 0 | 0 | 0 | 6.1 |
| at Nebraska | 02/11/2024 | | 02:25 | 0-1 | .000 | 0-0 | .000 | 0-0 | .000 | 0 | 0 | 0 | 2.6 | 0 | 0 | 0 | 0 | 0 | 0 | 5.9 |
| Michigan | 02/15/2024 | * | 23:45 | 2-3 | .667 | 2-2 | 1.000 | 0-0 | .000 | 0 | 2 | 2 | 2.6 | 0 | 2 | 1 | 0 | 0 | 6 | 5.9 |
| at Indiana | 02/22/2024 | * | 25:16 | 1-5 | .200 | 1-3 | .333 | 0-0 | .000 | 1 | 2 | 3 | 2.6 | 2 | 1 | 1 | 0 | 0 | 3 | 5.8 |
| Illinois | 02/25/2024 | * | 29:20 | 6-12 | .500 | 3-6 | .500 | 2-2 | 1.000 | 0 | 1 | 1 | 2.6 | 3 | 5 | 2 | 1 | 1 | 17 | 6.2 |
| at Minnesota | 02/28/2024 | * | 28:37 | 5-5 | 1.000 | 1-1 | 1.000 | 0-0 | .000 | 0 | 4 | 4 | 2.6 | 2 | 5 | 0 | 0 | 1 | 11 | 6.3 |
| Ohio St. | 03/03/2024 | * | 08:26 | 0-0 | .000 | 0-0 | .000 | 0-0 | .000 | 0 | 3 | 3 | 2.6 | 1 | 1 | 1 | 0 | 1 | 0 | 6.1 |
| Totals | | 27 | 728:34 | 69-128 | .539 | 22-54 | .407 | 24-28 | .857 | 17 | 62 | 79 | 2.6 | 39 | 93 | 37 | 2 | 21 | 184 | 6.1 |

Player Averages

| Games Played | Minutes/ game | Points/ game | FG Pct | 3FG Pct | FT Pct | Rebounds/ game | Assists/ game | Turnovers/ game | Assist/Turnover ratio | Steals/ game | Blocks/ game |
|-----------------|------------------|-----------------|--------|------------|--------|-------------------|------------------|--------------------|-----------------------|-----------------|-----------------|
| 30 | 24.3 | 6.1 | 53.9 | 40.7 | 85.7 | 2.6 | 3.1 | 1.2 | 2.5 | 0.7 | 0.1 |

| <u> </u> | | |
|--------------|-------|--|
| Statistic | Value | |
| Points | 33 | vs Ohio 03/12/21 |
| Rebounds | 10 | vs Dayton 11/21/19, at Ohio 01/02/21 |
| Assists | 12 | at Buffalo 12/29/21 |
| Steals | 5 | vs Iowa 03/21/21, at Northeastern 11/26/21 |
| Blocks | 2 | vs Oregon St. 11/25/22 |
| FG Made | 12 | at Akron 01/23/21 |
| FG Attempts | 28 | at Toledo 01/12/22 |
| 3FG Made | 6 | at Buffalo 01/29/20, at Akron 01/23/21 |
| 3FG Attempts | 14 | at Green Bay 12/20/21 |
| FT Made | 12 | vs NIU 03/10/21 |
| FT Attempts | 14 | vs NIU 03/10/21 |

| | | | | Field Go | als | 3-Poir | nt | F-Thro | ws | | Rebo | unds | | | | | | | Sco | ring |
|----------|--------|---------|-----------|----------|------|----------|------|---------|------|-----|------|------|-----|-------|-----|-----|-----|-----|------|------|
| SEASON | TEAM | GP-GS | MIN/AVG | FG-FGA | FG% | 3FG-3FGA | 3FG% | FT-FTA | FT% | OFF | DEF | TOT | AVG | PF-FO | Α | то | BLK | STL | PTS | AVG |
| 2019-20 | CMU | 30-30 | 1089/36.3 | 155-317 | .489 | 60-152 | .395 | 60-84 | .714 | 18 | 110 | 128 | 4.3 | 83-2 | 133 | 106 | 4 | 40 | 430 | 14.3 |
| 2020-21 | CMU | 27-27 | 1022/37.9 | 195-398 | .490 | 76-200 | .380 | 96-116 | .828 | 28 | 98 | 126 | 4.7 | 74-1 | 101 | 95 | 8 | 45 | 562 | 20.8 |
| 2021-22 | CMU | 24-24 | 862/35.9 | 150-378 | .397 | 52-186 | .280 | 94-115 | .817 | 18 | 72 | 90 | 3.8 | 58-4 | 112 | 97 | 7 | 30 | 446 | 18.6 |
| 2022-23 | lowa | 38-2 | 634/16.7 | 46-103 | .447 | 16-51 | .314 | 35-40 | .875 | 10 | 40 | 50 | 1.3 | 50-0 | 63 | 42 | 7 | 25 | 143 | 3.8 |
| 2023-24 | lowa | 30-27 | 729/24.3 | 69-128 | .539 | 22-54 | .407 | 24-28 | .857 | 17 | 62 | 79 | 2.6 | 39-1 | 93 | 37 | 2 | 21 | 184 | 6.1 |
| TOTAL FO | R Iowa | 68-29 | 1363/20.0 | 115-231 | .498 | 38-105 | .362 | 59-68 | .868 | 27 | 102 | 129 | 1.9 | 89-1 | 156 | 79 | 9 | 46 | 327 | 4.8 |
| TOTA | AL . | 149-110 | 4335/29.1 | 615-1324 | .465 | 226-643 | .351 | 309-383 | .807 | 91 | 382 | 473 | 3.2 | 304-8 | 502 | 377 | 28 | 161 | 1765 | 11.8 |





@IOWAWBB BIOS

30 NCAA Tournaments | 16 Big Ten Titles | 10 Sweet 16s | 6 Elite Eights | 2 Final Fours

#2 Taylor McCabe



Guard | 5-9 | Sophomore Fremont, NE. | Fremont

In High School

- 2022 Nebraska Gatorade Player of the Year and Nebraska Coaches Association Player of the Year
- Ranked No. 88 recruit nationally by ESPN in 2022 the only ranked Nebraska player
- Accumulated over 2000 career points the first Nebraska Class A guard to achieve the feat
- Played for All Iowa Attack (2020-21) under Dickson Jensen, winning the 2021 Nike Nationals Tournament and earned second-team honors

In 2022-23

- Rankes No. 78 by World Exposure Report of top newcomers to watch.
- Had career-high 12 points against Rutgers (2/12), going 4-7 from behind the arc.

In 2023-24

- Registered a career-high 18 points and six three pointers made against FGCU (11/25).
- Made a career-high five threes, shooting 71.4% from the arc, against Minnesota (2/28).

2023-24 Game-by-Game

#2 MCCABE, Taylor

| | | | | Tot | al | 3-Point | ers | Free t | hrows | | Rebo | unds | 5 | | | | | | | |
|----------------------|------------|----|--------|--------|-------|----------|-------|--------|-------|-----|------|------|-----|----|----|----|-----|-----|-----|-----|
| Opponent | Date | GS | MIN | FG-FGA | PCT | 3FG-3FGA | PCT | FT-FTA | PCT | OFF | DEF | тот | AVG | PF | Α | то | BLK | STL | PTS | AVG |
| FDU | 11/06/2023 | | 16:35 | 0-5 | .000 | 0-4 | .000 | 0-0 | .000 | 0 | 3 | 3 | 3.0 | 0 | 0 | 2 | 0 | 0 | 0 | 0.0 |
| at UNI | 11/12/2023 | | 09:46 | 2-2 | 1.000 | 2-2 | 1.000 | 0-0 | .000 | 0 | 2 | 2 | 2.5 | 4 | 0 | 1 | 0 | 0 | 6 | 3.0 |
| Drake | 11/19/2023 | | 11:18 | 2-3 | .667 | 2-3 | .667 | 0-0 | .000 | 0 | 1 | 1 | 2.0 | 0 | 1 | 0 | 1 | 0 | 6 | 4.0 |
| vs Purdue Fort Wayne | 11/24/2023 | | 13:32 | 1-4 | .250 | 1-4 | .250 | 2-2 | 1.000 | 0 | 0 | 0 | 1.5 | 1 | 1 | 1 | 0 | 0 | 5 | 4.3 |
| vs FGCU | 11/25/2023 | | 13:59 | 6-7 | .857 | 6-7 | .857 | 0-0 | .000 | 0 | 1 | 1 | 1.4 | 1 | 0 | 3 | 0 | 1 | 18 | 7.0 |
| vs Kansas St. | 11/26/2023 | | 02:46 | 0-1 | .000 | 0-1 | .000 | 0-0 | .000 | 0 | 0 | 0 | 1.2 | 0 | 0 | 0 | 0 | 0 | 0 | 5.8 |
| Bowling Green | 12/02/2023 | | 09:56 | 0-1 | .000 | 0-0 | .000 | 0-0 | .000 | 0 | 0 | 0 | 1.0 | 0 | 1 | 0 | 0 | 1 | 0 | 5.0 |
| at Iowa St. | 12/06/2023 | | 07:04 | 0-1 | .000 | 0-1 | .000 | 0-0 | .000 | 0 | 0 | 0 | 0.9 | 0 | 0 | 0 | 0 | 0 | 0 | 4.4 |
| at Wisconsin | 12/10/2023 | | 11:30 | 2-2 | 1.000 | 2-2 | 1.000 | 0-0 | .000 | 0 | 1 | 1 | 0.9 | 0 | 2 | 0 | 0 | 0 | 6 | 4.6 |
| vs Cleveland St. | 12/16/2023 | | 12:32 | 0-4 | .000 | 0-4 | .000 | 0-0 | .000 | 0 | 1 | 1 | 0.9 | 0 | 0 | 1 | 0 | 0 | 0 | 4.1 |
| Loyola Chicago | 12/21/2023 | | 12:60 | 0-3 | .000 | 0-3 | .000 | 0-0 | .000 | 0 | 1 | 1 | 0.9 | 0 | 0 | 0 | 0 | 0 | 0 | 3.7 |
| Minnesota | 12/30/2023 | | 06:28 | 1-2 | .500 | 1-2 | .500 | 2-2 | 1.000 | 0 | 0 | 0 | 0.8 | 1 | 0 | 1 | 0 | 0 | 5 | 3.8 |
| at Rutgers | 01/05/2024 | | 11:33 | 1-3 | .333 | 1-2 | .500 | 0-0 | .000 | 0 | 2 | 2 | 0.9 | 0 | 1 | 0 | 0 | 0 | 3 | 3.8 |
| at Purdue | 01/10/2024 | | 02:25 | 0-0 | .000 | 0-0 | .000 | 0-0 | .000 | 0 | 1 | 1 | 0.9 | 1 | 2 | 0 | 0 | 0 | 0 | 3.5 |
| Indiana | 01/13/2024 | | 02:52 | 0-0 | .000 | 0-0 | .000 | 0-0 | .000 | 0 | 0 | 0 | 0.9 | 0 | 0 | 0 | 0 | 0 | 0 | 3.3 |
| Wisconsin | 01/16/2024 | | 10:25 | 1-4 | .250 | 1-4 | .250 | 0-0 | .000 | 0 | 0 | 0 | 0.8 | 0 | 1 | 0 | 0 | 2 | 3 | 3.3 |
| Nebraska | 01/27/2024 | | 05:34 | 2-3 | .667 | 2-3 | .667 | 0-0 | .000 | 0 | 1 | 1 | 0.8 | 2 | 0 | 0 | 0 | 0 | 6 | 3.4 |
| at Northwestern | 01/31/2024 | | 09:26 | 2-3 | .667 | 2-3 | .667 | 0-0 | .000 | 0 | 1 | 1 | 0.8 | 0 | 3 | 0 | 0 | 0 | 6 | 3.6 |
| Penn St. | 02/08/2024 | | 01:34 | 0-1 | .000 | 0-1 | .000 | 1-2 | .500 | 0 | 1 | 1 | 0.8 | 0 | 0 | 0 | 0 | 0 | 1 | 3.4 |
| Michigan | 02/15/2024 | | 09:13 | 1-2 | .500 | 1-2 | .500 | 0-0 | .000 | 0 | 1 | 1 | 0.9 | 0 | 1 | 0 | 0 | 0 | 3 | 3.4 |
| at Indiana | 02/22/2024 | | 05:35 | 0-1 | .000 | 0-1 | .000 | 0-0 | .000 | 0 | 1 | 1 | 0.9 | 0 | 1 | 0 | 0 | 0 | 0 | 3.2 |
| Illinois | 02/25/2024 | | 06:43 | 2-2 | 1.000 | 2-2 | 1.000 | 0-0 | .000 | 0 | 0 | 0 | 0.8 | 0 | 1 | 0 | 1 | 0 | 6 | 3.4 |
| at Minnesota | 02/28/2024 | | 12:33 | 5-7 | .714 | 5-7 | .714 | 0-0 | .000 | 0 | 0 | 0 | 0.8 | 1 | 1 | 1 | 0 | 0 | 15 | 3.9 |
| Ohio St. | 03/03/2024 | | 03:35 | 0-0 | .000 | 0-0 | .000 | 0-0 | .000 | 0 | 0 | 0 | 0.8 | 0 | 0 | 0 | 0 | 0 | 0 | 3.7 |
| vs Penn St. | 03/08/2024 | | 15:22 | 4-8 | .500 | 4-8 | .500 | 0-0 | .000 | 0 | 2 | 2 | 0.8 | 1 | 2 | 0 | 1 | 0 | 12 | 4.0 |
| vs Michigan | 03/09/2024 | | 11:45 | 1-4 | .250 | 1-3 | .333 | 0-0 | .000 | 0 | 0 | 0 | 0.8 | 0 | 0 | 0 | 0 | 0 | 3 | 4.0 |
| vs Nebraska | 03/10/2024 | | 03:28 | 1-1 | 1.000 | 1-1 | 1.000 | 0-0 | .000 | 0 | 0 | 0 | 0.7 | 0 | 0 | 0 | 0 | 0 | 3 | 4.0 |
| Holy Cross | 03/23/2024 | | 14:54 | 1-5 | .200 | 1-5 | .200 | 0-0 | .000 | 1 | 2 | 3 | 0.8 | 1 | 2 | 0 | 0 | 0 | 3 | 3.9 |
| West Virginia | 03/25/2024 | | 04:00 | 0-0 | .000 | 0-0 | .000 | 0-0 | .000 | 0 | 0 | 0 | 0.8 | 0 | 0 | 0 | 0 | 0 | 0 | 3.8 |
| vs Colorado | 03/30/2024 | | 09:35 | 0-1 | .000 | 0-1 | .000 | 0-0 | .000 | 0 | 0 | 0 | 0.8 | 1 | 1 | 0 | 0 | 1 | 0 | 3.7 |
| Totals | | 0 | 268:56 | 35-80 | .438 | 35-76 | .461 | 5-6 | .833 | 1 | 22 | 23 | 0.8 | 14 | 21 | 10 | 3 | 5 | 110 | 3.7 |

Player Averages

| Gam Play | | Minutes/ game | Points/ game | FG Pct | 3FG Pct | FT Pct | Rebounds/ game | Assists/ game | Turnovers/ game | Assist/Turnover ratio | Steals/ game | Blocks/ game |
|-------------|----|------------------|-----------------|--------|------------|--------|-------------------|------------------|--------------------|-----------------------|-----------------|-----------------|
| | 30 | 9.0 | 3.7 | 43.8 | 46.1 | 83.3 | 0.8 | 0.7 | 0.3 | 2.1 | 0.2 | 0.1 |

| Statistic | Value | |
|--------------|-------|--|
| Points | 18 | vs FGCU 11/25/23 |
| Rebounds | 3 | vs Rutgers 02/12/23, vs FDU 11/06/23, vs Holy Cross 03/23/24 |
| Assists | 3 | at Northwestern 01/31/24 |
| Steals | 2 | vs Wisconsin 01/16/24 |
| Blocks | 1 | vs Drake 11/19/23, vs Illinois 02/25/24, vs Penn St. 03/08/24 |
| FG Made | 6 | vs FGCU 11/25/23 |
| FG Attempts | 8 | vs Southern U. 11/07/22, vs Penn St. 03/08/24 |
| 3FG Made | 6 | vs FGCU 11/25/23 |
| 3FG Attempts | 8 | vs Southern U. 11/07/22, vs Penn St. 03/08/24 |
| FT Made | 2 | vs Purdue Fort Wayne 11/24/23, vs Minnesota 12/30/23 |
| FT Attempts | 2 | vs Purdue Fort Wayne 11/24/23, vs Minnesota 12/30/23, vs Penn St. 02/08/24 |

| | | | | Field G | oals | 3-Poi | nt | F-Thr | ows | I | Rebo | unds | 5 | | | | | | Sco | ring |
|----------|------|-------|---------|---------|------|----------|------|--------|------|-----|------|------|-----|-------|----|----|-----|-----|-----|------|
| SEASON 1 | ГЕАМ | GP-GS | MIN/AVG | FG-FGA | FG% | 3FG-3FGA | 3FG% | FT-FTA | FT% | OFF | DEF | TOT | AVG | PF-FO | Α | то | BLK | STL | PTS | AVG |
| 2022-23 | lowa | 18-0 | 140/7.8 | 21-54 | .389 | 20-48 | .417 | 0-0 | .000 | 1 | 9 | 10 | 0.6 | 8-0 | 7 | 6 | 0 | 4 | 62 | 3.4 |
| 2023-24 | lowa | 30-0 | 269/9.0 | 35-80 | .438 | 35-76 | .461 | 5-6 | .833 | 1 | 22 | 23 | 8.0 | 14-0 | 21 | 10 | 3 | 5 | 110 | 3.7 |
| TOTA | L | 48-0 | 409/8.5 | 56-134 | .418 | 55-124 | .444 | 5-6 | .833 | 2 | 31 | 33 | 0.7 | 22-0 | 28 | 16 | 3 | 9 | 172 | 3.6 |





@IOWAWBB BIOS

30 NCAA Tournaments | 16 Big Ten Titles | 10 Sweet 16s | 6 Elite Eights | 2 Final Fours

#3 Sydney Affolter



Guard | 5-11 | Junior Chicago, Ill. | Marist

In 2022-23

- · Had career-high 3 steals vs. Minnesota (Dec.10)
- · Dished out a career-high 6 assists against Rutgers (2/12)

In 2023-24

- · Named to the Big Ten's All-Tournament Team
- Had career-high 14 rebounds against Virginia Tech (11/9).
- Recorded first career start against Kansas State.
- Registered three made 3-pointers against FGCU (11/25) and Penn State (3/8).
- Recorded career-high in points with 18 against Penn State (3/8).
- Registered nine games this season with eight+ rehounds
- Notched first career double-double with 10 points and 10 rebounds against Rutgers (1/5).
- · Registered three 10+ point performances at the BTT.
- Tallied a career best eight assists against Michigan
- Is 21-22 from the free throw line in the last seven games.

2023-24 Game-by-Game

#3 AFFOLTER, Sydney

| | | | | Tot | al | 3-Point | ers | Free ti | nrows | | Rebo | unds | | | | | | | | |
|----------------------|------------|----|--------|--------|-------|----------|-------|---------|-------|-----|------|------|------|----|----|----|-----|-----|-----|-----|
| Opponent | Date | GS | MIN | FG-FGA | PCT | 3FG-3FGA | PCT | FT-FTA | PCT | OFF | DEF | тот | AVG | PF | Α | то | BLK | STL | PTS | ΑV |
| FDU | 11/06/2023 | | 14:27 | 4-6 | .667 | 1-3 | .333 | 2-3 | .667 | 1 | 5 | 6 | 6.0 | 1 | 2 | 0 | 0 | 1 | 11 | 11. |
| vs Virginia Tech | 11/09/2023 | | 25:56 | 1-4 | .250 | 0-1 | .000 | 0-0 | .000 | 4 | 10 | 14 | 10.0 | 1 | 0 | 1 | 0 | 2 | 2 | 6. |
| at UNI | 11/12/2023 | | 18:45 | 0-1 | .000 | 0-1 | .000 | 2-4 | .500 | 2 | 6 | 8 | 9.3 | 2 | 2 | 1 | 0 | 0 | 2 | 5 |
| Kansas St. | 11/16/2023 | * | 27:36 | 2-5 | .400 | 0-1 | .000 | 1-3 | .333 | 2 | 2 | 4 | 8.0 | 3 | 1 | 1 | 1 | 2 | 5 | 5 |
| Drake | 11/19/2023 | | 21:12 | 2-3 | .667 | 0-0 | .000 | 1-2 | .500 | 0 | 4 | 4 | 7.2 | 1 | 4 | 0 | 0 | 4 | 5 | 5 |
| vs Purdue Fort Wayne | 11/24/2023 | | 19:44 | 2-4 | .500 | 0-0 | .000 | 3-4 | .750 | 2 | 7 | 9 | 7.5 | 1 | 1 | 0 | 1 | 1 | 7 | 5 |
| vs FGCU | 11/25/2023 | | 17:48 | 4-4 | 1.000 | 3-3 | 1.000 | 1-1 | 1.000 | 0 | 4 | 4 | 7.0 | 1 | 1 | 3 | 0 | 1 | 12 | 6 |
| vs Kansas St. | 11/26/2023 | | 14:35 | 0-3 | .000 | 0-2 | .000 | 1-2 | .500 | 0 | 3 | 3 | 6.5 | 3 | 1 | 0 | 0 | 1 | 1 | 5 |
| Bowling Green | 12/02/2023 | | 19:47 | 7-7 | 1.000 | 0-0 | .000 | 0-1 | .000 | 2 | 2 | 4 | 6.2 | 1 | 3 | 0 | 0 | 3 | 14 | 6 |
| at Iowa St. | 12/06/2023 | | 24:12 | 1-3 | .333 | 0-2 | .000 | 5-6 | .833 | 0 | 5 | 5 | 6.1 | 1 | 1 | 0 | 0 | 3 | 7 | 6 |
| at Wisconsin | 12/10/2023 | | 23:31 | 3-5 | .600 | 0-1 | .000 | 1-2 | .500 | 4 | 8 | 12 | 6.6 | 2 | 4 | 1 | 0 | 1 | 7 | 6 |
| vs Cleveland St. | 12/16/2023 | | 23:00 | 1-2 | .500 | 0-1 | .000 | 4-4 | 1.000 | 4 | 2 | 6 | 6.6 | 0 | 3 | 1 | 0 | 2 | 6 | 6 |
| Loyola Chicago | 12/21/2023 | * | 28:15 | 3-7 | .429 | 0-1 | .000 | 4-5 | .800 | 6 | 1 | 7 | 6.6 | 3 | 2 | 2 | 2 | 1 | 10 | 6 |
| Minnesota | 12/30/2023 | | 19:16 | 2-5 | .400 | 0-2 | .000 | 4-4 | 1.000 | 1 | 5 | 6 | 6.6 | 0 | 2 | 0 | 0 | 0 | 8 | 6 |
| Michigan St. | 01/02/2024 | | 20:30 | 1-4 | .250 | 0-0 | .000 | 2-2 | 1.000 | 2 | 5 | 7 | 6.6 | 2 | 1 | 1 | 1 | 0 | 4 | 6 |
| at Rutgers | 01/05/2024 | | 16:33 | 3-4 | .750 | 0-0 | .000 | 4-4 | 1.000 | 4 | 6 | 10 | 6.8 | 1 | 1 | 1 | 0 | 1 | 10 | 6 |
| at Purdue | 01/10/2024 | | 23:42 | 5-6 | .833 | 2-3 | .667 | 2-2 | 1.000 | 2 | 4 | 6 | 6.8 | 2 | 4 | 1 | 1 | 0 | 14 | |
| Indiana | 01/13/2024 | | 20:41 | 2-5 | .400 | 1-2 | .500 | 0-0 | .000 | 1 | 3 | 4 | 6.6 | 2 | 0 | 0 | 0 | 0 | 5 | 7 |
| Wisconsin | 01/16/2024 | | 24:44 | 3-3 | 1.000 | 1-1 | 1.000 | 5-6 | .833 | 2 | 4 | 6 | 6.6 | 1 | 4 | 3 | 0 | 3 | 12 | 7 |
| at Ohio St. | 01/21/2024 | | 19:45 | 1-3 | .333 | 0-0 | .000 | 3-3 | 1.000 | 2 | 3 | 5 | 6.5 | 2 | 0 | 0 | 0 | 0 | 5 | 7 |
| Nebraska | 01/27/2024 | | 19:49 | 4-6 | .667 | 1-2 | .500 | 3-3 | 1.000 | 2 | 2 | 4 | 6.4 | 1 | 1 | 0 | 1 | 1 | 12 | 7 |
| at Northwestern | 01/31/2024 | | 22:38 | 2-4 | .500 | 0-0 | .000 | 0-0 | .000 | 2 | 5 | 7 | 6.4 | 1 | 2 | 0 | 1 | 0 | 4 | - |
| at Maryland | 02/03/2024 | | 19:54 | 2-5 | .400 | 1-3 | .333 | 0-0 | .000 | 3 | 3 | 6 | 6.4 | 2 | 0 | 0 | 1 | 1 | 5 | |
| Penn St. | 02/08/2024 | | 31:19 | 2-4 | .500 | 1-2 | .500 | 4-4 | 1.000 | 2 | 8 | 10 | 6.5 | 5 | 3 | 1 | 3 | 3 | 9 | 7 |
| at Nebraska | 02/11/2024 | * | 34:21 | 3-6 | .500 | 1-3 | .333 | 0-0 | .000 | 3 | 3 | 6 | 6.5 | 3 | 2 | 1 | 0 | 0 | 7 | 7 |
| Michigan | 02/15/2024 | | 26:36 | 0-2 | .000 | 0-2 | .000 | 4-4 | 1.000 | 2 | 3 | 5 | 6.5 | 2 | 4 | 2 | 0 | 0 | 4 | 7 |
| at Indiana | 02/22/2024 | | 21:40 | 2-3 | .667 | 0-0 | .000 | 0-0 | .000 | 1 | 0 | 1 | 6.3 | 2 | 3 | 1 | 1 | 1 | 4 | |
| Illinois | 02/25/2024 | | 20:12 | 3-4 | .750 | 1-1 | 1.000 | 1-2 | .500 | 1 | 4 | 5 | 6.2 | 1 | 4 | 2 | 0 | 1 | 8 | 7 |
| at Minnesota | 02/28/2024 | | 20:30 | 3-4 | .750 | 0-0 | .000 | 0-0 | .000 | 5 | 4 | 9 | 6.3 | 0 | 3 | 1 | 0 | 0 | 6 | |
| Ohio St. | 03/03/2024 | | 22:55 | 2-4 | .500 | 0-0 | .000 | 2-2 | 1.000 | 2 | 5 | 7 | 6.3 | 3 | 2 | 2 | 1 | 0 | 6 | 7 |
| vs Penn St. | 03/08/2024 | * | 29:53 | 5-9 | .556 | 3-4 | .750 | 5-5 | 1.000 | 3 | 6 | 9 | 6.4 | 2 | 5 | 1 | 1 | 1 | 18 | |
| vs Michigan | 03/09/2024 | * | 28:20 | 5-6 | .833 | 2-3 | .667 | 0-0 | .000 | 1 | 6 | 7 | 6.4 | 0 | 8 | 1 | 0 | 2 | 12 | 7 |
| vs Nebraska | 03/10/2024 | * | 38:58 | 2-10 | .200 | 1-2 | .500 | 6-6 | 1.000 | 6 | 5 | 11 | 6.6 | 3 | 3 | 1 | 1 | 1 | 11 | 7 |
| Holy Cross | 03/23/2024 | * | 28:43 | 3-6 | .500 | 1-3 | .333 | 2-2 | 1.000 | 3 | 4 | 7 | 6.6 | 2 | 3 | 0 | 0 | 2 | 9 | |
| West Virginia | 03/25/2024 | * | 34:49 | 4-6 | .667 | 0-2 | .000 | 5-5 | 1.000 | 1 | 6 | 7 | 6.6 | 3 | 2 | 1 | 0 | 0 | 13 | |
| vs Colorado | 03/30/2024 | * | 33:18 | 6-6 | 1.000 | 0-0 | .000 | 3-4 | .750 | 0 | 5 | 5 | 6.6 | 1 | 1 | 2 | 0 | 0 | 15 | 8 |
| Totals | | 9 | 857:53 | 95-169 | .562 | 20-51 | .392 | 80-95 | .842 | 78 | 158 | 236 | 6.6 | 61 | 83 | 32 | 16 | 39 | 290 | 8 |

Player Averages

| Games Played | Minutes/ game | Points/ game | FG Pct | 3FG Pct | FT Pct | Rebounds/ game | Assists/ game | Turnovers/ game | Assist/Turnover ratio | Steals/ game | Blocks/ game |
|-----------------|------------------|-----------------|--------|------------|--------|-------------------|------------------|--------------------|-----------------------|-----------------|-----------------|
| 36 | 23.8 | 8.1 | 56.2 | 39.2 | 84.2 | 6.6 | 2.3 | 0.9 | 2.6 | 1.1 | 0.4 |

| Statistic | Value | |
|--------------|-------|--|
| Points | 18 | vs Penn St. 03/08/24 |
| Rebounds | 14 | vs Virginia Tech 11/09/23 |
| Assists | 8 | vs Michigan 03/09/24 |
| Steals | 4 | vs Drake 11/19/23 |
| Blocks | 3 | vs Penn St. 02/08/24 |
| FG Made | 7 | vs Bowling Green 12/02/23 |
| FG Attempts | 11 | at Maryland 02/21/23 |
| 3FG Made | 3 | vs FGCU 11/25/23, vs Penn St. 03/08/24 |
| 3FG Attempts | 4 | at Maryland 02/21/23, vs Penn St. 03/08/24 |
| FT Made | 7 | vs Ohio St. 03/05/23 |
| FT Attempts | 8 | vs Ohio St. 03/05/23 |

| | | | | Field G | oals | 3-Poir | nt | F-Thro | ws | | Rebo | unds | | | | | | | Scor | ring |
|---------|------|-------|-----------|---------|------|----------|------|---------|------|-----|------|------|-----|-------|-----|----|-----|-----|------|------|
| SEASON | TEAM | GP-GS | MIN/AVG | FG-FGA | FG% | 3FG-3FGA | 3FG% | FT-FTA | FT% | OFF | DEF | TOT | AVG | PF-FO | Α | то | BLK | STL | PTS | AVG |
| 2021-22 | Iowa | 19-0 | 178/9.4 | 9-38 | .237 | 2-12 | .167 | 11-12 | .917 | 14 | 33 | 47 | 2.5 | 19-1 | 8 | 12 | 2 | 5 | 31 | 1.6 |
| 2022-23 | lowa | 37-0 | 382/10.3 | 35-73 | .479 | 5-24 | .208 | 31-36 | .861 | 29 | 57 | 86 | 2.3 | 33-0 | 37 | 19 | 5 | 14 | 106 | 2.9 |
| 2023-24 | lowa | 36-9 | 858/23.8 | 95-169 | .562 | 20-51 | .392 | 80-95 | .842 | 78 | 158 | 236 | 6.6 | 61-1 | 83 | 32 | 16 | 39 | 290 | 8.1 |
| TOT | AL | 92-9 | 1418/15.4 | 139-280 | .496 | 27-87 | .310 | 122-143 | .853 | 121 | 248 | 369 | 4.0 | 113-2 | 128 | 63 | 23 | 58 | 427 | 4.6 |





@IOWAWBB BIOS

30 NCAA Tournaments | 16 Big Ten Titles | 10 Sweet 16s | 6 Elite Eights | 2 Final Fours

#4 Kylie Feuerbach



Guard | 6-0 | RS-Junior Sycamore, Ill. | Iowa State

In 2021-22

- Played all 32 games and started two in her first season as a Hawkeye
- Dished out season-high assists (6) in home opener against New Hampshire (Nov. 9)
- Scored season-high points (10) against Illinois (Jan. 23)
- Pulled down season-high rebounds (5) against Evansville (Jan. 3)
- Made first career start as a Hawkeye at Wisconsin (Feb. 3)
- Pulled down four rebounds and scored seven points against No. 6/5 Michigan (Feb. 27), while shooting 3-for-3 from the field, including a 3-pointer

In 2022-23

OUT with an injury.

In 2023-24

- Netted a career-high four treys against Minnesota (2/28).
- Registered a season-high with 13 points against Minnesota (2/28).
- Recorded a career-best four steals against Ohio State (3/3), the second-most by an Iowa Hawkeye in a single game this season.

2023-24 Game-by-Game

#4 FEUERBACH, Kylie

| | | | | Tot | al | 3-Point | ers | Free t | hrows | F | Rebo | unds | 5 | | | | | | | |
|----------------------|------------|----|--------|--------|-------|----------|-------|--------|-------|-----|------|------|-----|----|----|----|-----|-----|-----|-----|
| Opponent | Date | GS | MIN | FG-FGA | PCT | 3FG-3FGA | PCT | FT-FTA | PCT | OFF | DEF | тот | AVG | PF | Α | то | BLK | STL | PTS | AVG |
| FDU | 11/06/2023 | | 17:26 | 0-3 | .000 | 0-2 | .000 | 0-0 | .000 | 1 | 1 | 2 | 2.0 | 1 | 1 | 0 | 0 | 2 | 0 | 0.0 |
| vs Virginia Tech | 11/09/2023 | | 17:08 | 2-4 | .500 | 1-2 | .500 | 3-3 | 1.000 | 2 | 1 | 3 | 2.5 | 2 | 1 | 1 | 1 | 1 | 8 | 4.0 |
| at UNI | 11/12/2023 | | 14:29 | 1-3 | .333 | 1-2 | .500 | 0-0 | .000 | 0 | 1 | 1 | 2.0 | 2 | 0 | 0 | 0 | 0 | 3 | 3.7 |
| Kansas St. | 11/16/2023 | | 05:18 | 0-2 | .000 | 0-1 | .000 | 0-0 | .000 | 0 | 0 | 0 | 1.5 | 0 | 0 | 0 | 0 | 0 | 0 | 2.8 |
| Drake | 11/19/2023 | | 18:49 | 2-2 | 1.000 | 1-1 | 1.000 | 2-2 | 1.000 | 0 | 0 | 0 | 1.2 | 0 | 0 | 1 | 0 | 1 | 7 | 3.6 |
| vs Purdue Fort Wayne | 11/24/2023 | | 20:33 | 0-6 | .000 | 0-5 | .000 | 0-0 | .000 | 0 | 4 | 4 | 1.7 | 0 | 1 | 0 | 0 | 0 | 0 | 3.0 |
| vs FGCU | 11/25/2023 | | 20:30 | 2-5 | .400 | 2-4 | .500 | 1-2 | .500 | 1 | 2 | 3 | 1.9 | 1 | 1 | 3 | 0 | 0 | 7 | 3.6 |
| vs Kansas St. | 11/26/2023 | | 07:56 | 1-2 | .500 | 1-1 | 1.000 | 0-0 | .000 | 0 | 0 | 0 | 1.6 | 0 | 0 | 0 | 0 | 0 | 3 | 3.5 |
| Bowling Green | 12/02/2023 | | 17:54 | 0-0 | .000 | 0-0 | .000 | 0-0 | .000 | 0 | 0 | 0 | 1.4 | 3 | 2 | 2 | 0 | 0 | 0 | 3.1 |
| at Iowa St. | 12/06/2023 | | 04:44 | 0-1 | .000 | 0-0 | .000 | 0-0 | .000 | 0 | 1 | 1 | 1.4 | 0 | 1 | 0 | 0 | 0 | 0 | 2.8 |
| at Wisconsin | 12/10/2023 | | 15:48 | 3-4 | .750 | 1-2 | .500 | 1-1 | 1.000 | 0 | 2 | 2 | 1.5 | 3 | 1 | 2 | 1 | 1 | 8 | 3.3 |
| vs Cleveland St. | 12/16/2023 | | 19:37 | 0-2 | .000 | 0-2 | .000 | 2-2 | 1.000 | 0 | 0 | 0 | 1.3 | 3 | 1 | 2 | 1 | 0 | 2 | 3.2 |
| Loyola Chicago | 12/21/2023 | | 24:11 | 0-1 | .000 | 0-1 | .000 | 4-4 | 1.000 | 0 | 2 | 2 | 1.4 | 3 | 1 | 1 | 0 | 3 | 4 | 3.2 |
| Minnesota | 12/30/2023 | | 18:55 | 2-5 | .400 | 1-3 | .333 | 0-2 | .000 | 2 | 2 | 4 | 1.6 | 3 | 1 | 3 | 0 | 2 | 5 | 3.4 |
| Michigan St. | 01/02/2024 | | 04:46 | 0-0 | .000 | 0-0 | .000 | 0-0 | .000 | 0 | 0 | 0 | 1.5 | 1 | 0 | 0 | 0 | 0 | 0 | 3.1 |
| at Rutgers | 01/05/2024 | | 19:37 | 0-1 | .000 | 0-1 | .000 | 1-2 | .500 | 1 | 2 | 3 | 1.6 | 2 | 2 | 0 | 0 | 1 | 1 | 3.0 |
| at Purdue | 01/10/2024 | | 15:50 | 1-2 | .500 | 1-2 | .500 | 2-2 | 1.000 | 2 | 0 | 2 | 1.6 | 0 | 0 | 0 | 0 | 1 | 5 | 3.1 |
| Indiana | 01/13/2024 | | 08:40 | 0-1 | .000 | 0-1 | .000 | 0-0 | .000 | 0 | 2 | 2 | 1.6 | 0 | 0 | 0 | 1 | 0 | 0 | 2.9 |
| Wisconsin | 01/16/2024 | | 18:00 | 2-6 | .333 | 2-6 | .333 | 0-0 | .000 | 1 | 0 | 1 | 1.6 | 1 | 2 | 3 | 0 | 0 | 6 | 3.1 |
| at Ohio St. | 01/21/2024 | | 06:22 | 0-1 | .000 | 0-1 | .000 | 0-0 | .000 | 0 | 0 | 0 | 1.5 | 1 | 0 | 0 | 0 | 0 | 0 | 3.0 |
| Nebraska | 01/27/2024 | | 12:27 | 0-1 | .000 | 0-1 | .000 | 0-0 | .000 | 0 | 2 | 2 | 1.5 | 3 | 1 | 1 | 0 | 1 | 0 | 2.8 |
| at Northwestern | 01/31/2024 | | 17:19 | 1-3 | .333 | 0-2 | .000 | 0-0 | .000 | 1 | 0 | 1 | 1.5 | 0 | 1 | 1 | 0 | 0 | 2 | 2.8 |
| at Maryland | 02/03/2024 | | 02:23 | 0-0 | .000 | 0-0 | .000 | 0-0 | .000 | 0 | 0 | 0 | 1.4 | 0 | 1 | 0 | 0 | 0 | 0 | 2.7 |
| Penn St. | 02/08/2024 | | 18:57 | 0-3 | .000 | 0-2 | .000 | 0-0 | .000 | 0 | 2 | 2 | 1.5 | 3 | 3 | 0 | 0 | 1 | 0 | 2.5 |
| at Nebraska | 02/11/2024 | | 14:01 | 0-0 | .000 | 0-0 | .000 | 0-0 | .000 | 0 | 1 | 1 | 1.4 | 1 | 0 | 1 | 0 | 0 | 0 | 2.4 |
| Michigan | 02/15/2024 | | 04:17 | 0-1 | .000 | 0-1 | .000 | 0-0 | .000 | 0 | 0 | 0 | 1.4 | 0 | 0 | 0 | 0 | 0 | 0 | 2.3 |
| at Indiana | 02/22/2024 | | 02:07 | 0-0 | .000 | 0-0 | .000 | 0-0 | .000 | 0 | 0 | 0 | 1.3 | 0 | 0 | 0 | 0 | 0 | 0 | 2.3 |
| Illinois | 02/25/2024 | | 15:57 | 3-6 | .500 | 3-5 | .600 | 0-0 | .000 | 0 | 3 | 3 | 1.4 | 1 | 0 | 0 | 0 | 0 | 9 | 2.5 |
| at Minnesota | 02/28/2024 | | 20:45 | 4-8 | .500 | 4-8 | .500 | 1-2 | .500 | 0 | 2 | 2 | 1.4 | 1 | 2 | 0 | 0 | 1 | 13 | 2.9 |
| Ohio St. | 03/03/2024 | | 13:44 | 1-3 | .333 | 0-1 | .000 | 2-2 | 1.000 | 0 | 0 | 0 | 1.4 | 1 | 2 | 2 | 1 | 4 | 4 | 2.9 |
| vs Penn St. | 03/08/2024 | | 19:08 | 2-6 | .333 | 1-4 | .250 | 0-0 | .000 | 1 | 2 | 3 | 1.4 | 1 | 3 | 1 | 0 | 1 | 5 | 3.0 |
| vs Michigan | 03/09/2024 | | 19:21 | 1-2 | .500 | 1-2 | .500 | 0-0 | .000 | 0 | 1 | 1 | 1.4 | 1 | 2 | 2 | 0 | 1 | 3 | 3.0 |
| vs Nebraska | 03/10/2024 | | 18:49 | 0-1 | .000 | 0-1 | .000 | 0-0 | .000 | 0 | 0 | 0 | 1.4 | 1 | 1 | 1 | 0 | 1 | 0 | 2.9 |
| Holy Cross | 03/23/2024 | | 22:33 | 1-5 | .200 | 0-3 | .000 | 1-2 | .500 | 0 | 2 | 2 | 1.4 | 0 | 1 | 0 | 1 | 2 | 3 | 2.9 |
| West Virginia | 03/25/2024 | | 09:51 | 0-1 | .000 | 0-1 | .000 | 0-0 | .000 | 0 | 1 | 1 | 1.4 | 1 | 0 | 0 | 0 | 1 | 0 | 2.8 |
| vs Colorado | 03/30/2024 | | 17:50 | 0-2 | .000 | 0-1 | .000 | 0-0 | .000 | 0 | 1 | 1 | 1.4 | 1 | 1 | 2 | 0 | 2 | 0 | 2.7 |
| Totals | | 0 | 526:01 | 29-93 | .312 | 20-69 | .290 | 20-26 | .769 | 12 | 37 | 49 | 1.4 | 41 | 33 | 29 | 6 | 27 | 98 | 2.7 |

Player Averages

| Games Played | Minutes/ game | Points/ game | FG Pct | 3FG Pct | FT Pct | Rebounds/ game | Assists/ game | Turnovers/ game | Assist/Turnover ratio | Steals/ game | Blocks/ game |
|-----------------|------------------|-----------------|--------|------------|--------|-------------------|------------------|--------------------|--------------------------|-----------------|-----------------|
| 36 | 14.6 | 2.7 | 31.2 | 29.0 | 76.9 | 1.4 | 0.9 | 0.8 | 1.1 | 0.8 | 0.2 |

| Siligle Gaille riiglis | | |
|------------------------|-------|---|
| Statistic | Value | |
| Points | 17 | vs Kansas St. 12/18/20 |
| Rebounds | 7 | vs Kansas 03/03/21, vs Texas A&M 03/24/21 |
| Assists | 6 | vs New Hampshire 11/09/21 |
| Steals | 4 | vs Ohio St. 03/03/24 |
| Blocks | 3 | vs Omaha 11/25/20 |
| FG Made | 6 | at UNI 12/15/20, vs Kansas St. 12/18/20 |
| FG Attempts | 14 | at UNI 12/15/20 |
| 3FG Made | 4 | at Minnesota 02/28/24 |
| 3FG Attempts | 8 | at Minnesota 02/28/24 |
| FT Made | 5 | vs Baylor 01/31/21 |
| FT Attempts | 6 | vs Baylor 01/31/21 |

| | | | | Field G | oals | 3-Poii | nt | F-Thr | ows | | Rebo | unds | | | | | | | Sco | ring |
|----------|---------|-------|-----------|---------|------|----------|------|--------|------|-----|------|------|-----|-------|----|-----|-----|-----|-----|------|
| SEASON | TEAM | GP-GS | MIN/AVG | FG-FGA | FG% | 3FG-3FGA | 3FG% | FT-FTA | FT% | OFF | DEF | TOT | AVG | PF-FO | Α | TO | BLK | STL | PTS | AVG |
| 2020-21 | IowaSt | 28-24 | 616/22.0 | 59-164 | .360 | 19-70 | .271 | 18-28 | .643 | 19 | 69 | 88 | 3.1 | 46-1 | 19 | 36 | 11 | 15 | 155 | 5.5 |
| 2021-22 | Iowa | 32-2 | 466/14.6 | 36-85 | .424 | 11-36 | .306 | 25-29 | .862 | 7 | 35 | 42 | 1.3 | 37-0 | 31 | 43 | 6 | 15 | 108 | 3.4 |
| 2023-24 | Iowa | 36-0 | 526/14.6 | 29-93 | .312 | 20-69 | .290 | 20-26 | .769 | 12 | 37 | 49 | 1.4 | 41-0 | 33 | 29 | 6 | 27 | 98 | 2.7 |
| TOTAL FO | OR Iowa | 68-2 | 992/14.6 | 65-178 | .365 | 31-105 | .295 | 45-55 | .818 | 19 | 72 | 91 | 1.3 | 78-0 | 64 | 72 | 12 | 42 | 206 | 3.0 |
| тот | AL | 96-26 | 1608/16.8 | 124-342 | .363 | 50-175 | .286 | 63-83 | .759 | 38 | 141 | 179 | 1.9 | 124-1 | 83 | 108 | 23 | 57 | 361 | 3.8 |





@IOWAWBB BIOS

30 NCAA Tournaments | 16 Big Ten Titles | 10 Sweet 16s | 6 Elite Eights | 2 Final Fours

#13 Kennise Johnson



Guard | 5-4 | Freshman Joliet, Ill. | Example Academy

In High School

- · No. 3 guard in the state of Illinois
- No. 13 overall prospect in Illinois
- · In her junior year she won the Prep School National Championship Averaged 11.3 PPG, 6.2 APG, 5.9 RPG, and 3.1 SPG
- in her junior season
- Plays for Example Academy under head coach Barry Bradford, who was also her AAU coach for Example Sports

2023-24 Game-by-Game

#13 JOHNSON, Kennise

| | | | | Tot | al | 3-Point | ers | Free ti | hrows | | Rebo | und | 5 | | | | | | | |
|----------------------|------------|----|-------|--------|-------|----------|------|---------|-------|-----|------|-----|-----|----|---|----|-----|-----|-----|-----|
| Opponent | Date | GS | MIN | FG-FGA | PCT | 3FG-3FGA | PCT | FT-FTA | PCT | OFF | DEF | TOT | AVG | PF | Α | то | BLK | STL | PTS | AVG |
| FDU | 11/06/2023 | | 03:49 | 0-1 | .000 | 0-1 | .000 | 0-0 | .000 | 0 | 0 | 0 | 0.0 | 0 | 0 | 0 | 0 | 1 | 0 | 0.0 |
| at UNI | 11/12/2023 | | 02:18 | 0-1 | .000 | 0-0 | .000 | 0-0 | .000 | 0 | 0 | 0 | 0.0 | 0 | 0 | 0 | 0 | 0 | 0 | 0.0 |
| Drake | 11/19/2023 | | 02:32 | 0-0 | .000 | 0-0 | .000 | 0-0 | .000 | 0 | 0 | 0 | 0.0 | 1 | 0 | 0 | 0 | 0 | 0 | 0.0 |
| vs Purdue Fort Wayne | 11/24/2023 | | 03:29 | 1-1 | 1.000 | 0-0 | .000 | 0-0 | .000 | 0 | 1 | 1 | 0.3 | 0 | 0 | 1 | 0 | 0 | 2 | 0.5 |
| vs FGCU | 11/25/2023 | | 07:10 | 0-0 | .000 | 0-0 | .000 | 0-0 | .000 | 0 | 0 | 0 | 0.2 | 1 | 2 | 0 | 0 | 0 | 0 | 0.4 |
| Bowling Green | 12/02/2023 | | 02:13 | 0-0 | .000 | 0-0 | .000 | 0-0 | .000 | 0 | 0 | 0 | 0.2 | 0 | 0 | 0 | 0 | 0 | 0 | 0.3 |
| at Wisconsin | 12/10/2023 | | 01:13 | 0-0 | .000 | 0-0 | .000 | 0-0 | .000 | 0 | 0 | 0 | 0.1 | 1 | 0 | 0 | 0 | 0 | 0 | 0.3 |
| vs Cleveland St. | 12/16/2023 | | 02:34 | 0-1 | .000 | 0-1 | .000 | 0-0 | .000 | 0 | 1 | 1 | 0.3 | 1 | 0 | 1 | 0 | 0 | 0 | 0.3 |
| Loyola Chicago | 12/21/2023 | | 02:34 | 0-0 | .000 | 0-0 | .000 | 0-0 | .000 | 0 | 1 | 1 | 0.3 | 0 | 0 | 0 | 0 | 0 | 0 | 0.2 |
| Minnesota | 12/30/2023 | | 04:19 | 0-0 | .000 | 0-0 | .000 | 1-2 | .500 | 0 | 0 | 0 | 0.3 | 0 | 0 | 0 | 0 | 0 | 1 | 0.3 |
| at Rutgers | 01/05/2024 | | 02:39 | 0-1 | .000 | 0-1 | .000 | 0-0 | .000 | 0 | 1 | 1 | 0.4 | 0 | 0 | 0 | 0 | 0 | 0 | 0.3 |
| Wisconsin | 01/16/2024 | | 02:23 | 1-1 | 1.000 | 0-0 | .000 | 2-2 | 1.000 | 0 | 0 | 0 | 0.3 | 0 | 0 | 0 | 0 | 0 | 4 | 0.6 |
| at Northwestern | 01/31/2024 | | 04:25 | 0-0 | .000 | 0-0 | .000 | 0-0 | .000 | 0 | 0 | 0 | 0.3 | 1 | 1 | 0 | 0 | 0 | 0 | 0.5 |
| Illinois | 02/25/2024 | | 01:02 | 0-0 | .000 | 0-0 | .000 | 0-0 | .000 | 0 | 0 | 0 | 0.3 | 0 | 0 | 0 | 0 | 0 | 0 | 0.5 |
| Totals | | 0 | 42:40 | 2-6 | .333 | 0-3 | .000 | 3-4 | .750 | 0 | 4 | 4 | 0.3 | 5 | 3 | 2 | 0 | 1 | 7 | 0.5 |

Player Averages

| Games Played | Minutes/ game | Points/ game | FG Pct | 3FG Pct | FT Pct | Rebounds/ game | Assists/ game | Turnovers/ game | Assist/Turnover ratio | Steals/ game | Blocks/ game |
|-----------------|------------------|-----------------|--------|------------|--------|-------------------|------------------|--------------------|-----------------------|-----------------|-----------------|
| 14 | 3.0 | 0.5 | 33.3 | 0.0 | 75.0 | 0.3 | 0.2 | 0.1 | 1.5 | 0.1 | 0.0 |

| Single Game Highs | | |
|-------------------|-------|---|
| Statistic | Value | |
| Points | 4 | vs Wisconsin 01/16/24 |
| Rebounds | 1 | 4 times |
| Assists | 2 | vs FGCU 11/25/23 |
| Steals | 1 | vs FDU 11/06/23 |
| FG Made | 1 | vs Purdue Fort Wayne 11/24/23, vs Wisconsin 01/16/24 |
| FG Attempts | 1 | 6 times |
| 3FG Attempts | 1 | vs FDU 11/06/23, vs Cleveland St. 12/16/23, at Rutgers 01/05/24 |
| FT Made | 2 | vs Wisconsin 01/16/24 |
| FT Attempts | 2 | vs Minnesota 12/30/23, vs Wisconsin 01/16/24 |

| | | | | Field G | ioals | 3-Poi | nt | F-Thr | ows | Re | ebou | ınds | | | | | | | Scoring |
|---------------|------|-------|---------|---------|-------|----------|------|--------|------|-------|------|------|-----|-------|---|------|-----|-----|---------|
| SEASON | TEAM | GP-GS | MIN/AVG | FG-FGA | FG% | 3FG-3FGA | 3FG% | FT-FTA | FT% | OFF D | EF T | OT A | VG | PF-FO | Α | TO F | 3LK | STL | PTS AVG |
| 2023-24 | Iowa | 14-0 | 43/3.0 | 2-6 | .333 | 0-3 | .000 | 3-4 | .750 | 0 | 4 | 4 C |).3 | 5-0 | 3 | 2 | 0 | 1 | 7 0.5 |
| TOT | 4L | 14-0 | 43/3.0 | 2-6 | .333 | 0-3 | .000 | 3-4 | .750 | 0 | 4 | 4 0 | .3 | 5-0 | 3 | 2 | 0 | 1 | 7 0.5 |





@IOWAWBB BIOS

30 NCAA Tournaments | 16 Big Ten Titles | 10 Sweet 16s | 6 Elite Eights | 2 Final Fours

#20 Kate Martin



Guard | 6-0 | Grad. Edwardsville, Ill. | Edwardsville

In 2023-24

- Stands as the 43rd Hawkeye in program history to eclipse 1,000-career points.
- Became 18th Hawkeye record 700+ rebounds in a career.
- Became the 10th player in Iowa WBB history to notch 400 assists in a career.
- First Iowa women's basketball player to have even amassed 900+ points, 500+ rebounds, 400+ assists, 120+ steals, and 60+ blocks in a career.
- Is the Third Hawkeye in school history to net 1,200+ points, 700+ rebounds, and 450+ assists. (Caitlin Clark and Sam Logic)
- Registered a career-high 25 points shooting 10-of-12 from the floor against Drake (11/19).
- Tied her career high for blocks in a game stating three against Purdue Fort Wayne (11/24) and Bowling Green (12/2).
- Recorded her career high in rebounds with 16 against Penn State (2/8).
- Recorded her sixth career double-double and third of the season which is a career-best against Penn State (2/8).
- · Scored 10+ points in 27 games this season.
- Scored 15+ points in 16 games this year and 20+ points in three games.

2023-24 Game-by-Game

#20 MARTIN. Kate

| | | | | Tota | al | 3-Point | ers | Free t | hrows | | Rebo | unds | | | | | | | | |
|----------------------|------------|----|---------|---------|-------|----------|-------|--------|-------|-----|------|------|-----|----|----|----|-----|-----|-----|------|
| Opponent | Date | GS | MIN | FG-FGA | PCT | 3FG-3FGA | PCT | FT-FTA | PCT | OFF | DEF | TOT | AVG | PF | Α | то | BLK | STL | PTS | AVG |
| FDU | 11/06/2023 | * | 19:21 | 3-6 | .500 | 0-2 | .000 | 2-2 | 1.000 | 1 | 3 | 4 | 4.0 | 0 | 3 | 1 | 0 | 1 | 8 | 8.0 |
| vs Virginia Tech | 11/09/2023 | * | 23:24 | 4-9 | .444 | 0-1 | .000 | 2-2 | 1.000 | 0 | 1 | 1 | 2.5 | 2 | 1 | 2 | 0 | 1 | 10 | 9.0 |
| at UNI | 11/12/2023 | * | 24:04 | 4-8 | .500 | 0-3 | .000 | 1-2 | .500 | 0 | 8 | 8 | 4.3 | 2 | 0 | 0 | 0 | 1 | 9 | 9.0 |
| Kansas St. | 11/16/2023 | * | 20:19 | 0-3 | .000 | 0-2 | .000 | 0-0 | .000 | 3 | 5 | 8 | 5.3 | 4 | 1 | 3 | 2 | 0 | 0 | 6.8 |
| Drake | 11/19/2023 | * | 24:08 | 10-12 | .833 | 3-4 | .750 | 2-2 | 1.000 | 1 | 3 | 4 | 5.0 | 2 | 3 | 3 | 0 | 1 | 25 | 10.4 |
| vs Purdue Fort Wayne | 11/24/2023 | * | 20:45 | 4-4 | 1.000 | 1-1 | 1.000 | 0-0 | .000 | 2 | 3 | 5 | 5.0 | 0 | 3 | 2 | 3 | 0 | 9 | 10.2 |
| vs FGCU | 11/25/2023 | * | 18:43 | 5-10 | .500 | 1-4 | .250 | 0-0 | .000 | 2 | 3 | 5 | 5.0 | 0 | 6 | 0 | 1 | 1 | 11 | 10.3 |
| vs Kansas St. | 11/26/2023 | * | 35:23 | 4-6 | .667 | 2-4 | .500 | 1-2 | .500 | 3 | 7 | 10 | 5.6 | 1 | 1 | 1 | 0 | 1 | 11 | 10.4 |
| Bowling Green | 12/02/2023 | * | 23:21 | 7-9 | .778 | 0-1 | .000 | 3-4 | .750 | 0 | 5 | 5 | 5.6 | 0 | 3 | 2 | 3 | 0 | 17 | 11.1 |
| at Iowa St. | 12/06/2023 | * | 27:34 | 6-12 | .500 | 2-3 | .667 | 2-2 | 1.000 | 0 | 4 | 4 | 5.4 | 3 | 1 | 3 | 1 | 3 | 16 | 11.6 |
| at Wisconsin | 12/10/2023 | * | 29:21 | 2-9 | .222 | 1-5 | .200 | 1-2 | .500 | 1 | 0 | 1 | 5.0 | 2 | 1 | 1 | 0 | 1 | 6 | 11.1 |
| vs Cleveland St. | 12/16/2023 | * | 21:55 | 3-8 | .375 | 0-0 | .000 | 9-9 | 1.000 | 2 | 4 | 6 | 5.1 | 1 | 5 | 1 | 0 | 1 | 15 | 11.4 |
| Loyola Chicago | 12/21/2023 | * | 26:13 | 6-11 | .545 | 3-5 | .600 | 4-4 | 1.000 | 0 | 4 | 4 | 5.0 | 2 | 2 | 2 | 0 | 1 | 19 | 12.0 |
| Minnesota | 12/30/2023 | * | 24:28 | 5-7 | .714 | 1-2 | .500 | 2-2 | 1.000 | 0 | 6 | 6 | 5.1 | 0 | 3 | 1 | 0 | 1 | 13 | 12.1 |
| Michigan St. | 01/02/2024 | * | 32:19 | 3-8 | .375 | 0-3 | .000 | 0-0 | .000 | 1 | 10 | 11 | 5.5 | 0 | 4 | 1 | 0 | 0 | 6 | 11.7 |
| at Rutgers | 01/05/2024 | * | 23:41 | 7-10 | .700 | 0-2 | .000 | 3-3 | 1.000 | 0 | 7 | 7 | 5.6 | 1 | 5 | 1 | 0 | 0 | 17 | 12.0 |
| at Purdue | 01/10/2024 | * | 32:53 | 5-10 | .500 | 1-3 | .333 | 4-4 | 1.000 | 2 | 6 | 8 | 5.7 | 3 | 1 | 2 | 1 | 1 | 15 | 12.2 |
| Indiana | 01/13/2024 | * | 31:53 | 3-8 | .375 | 2-5 | .400 | 2-2 | 1.000 | 3 | 9 | 12 | 6.1 | 2 | 1 | 1 | 0 | 1 | 10 | 12.1 |
| Wisconsin | 01/16/2024 | * | 24:16 | 5-8 | .625 | 4-7 | .571 | 2-2 | 1.000 | 1 | 4 | 5 | 6.0 | 1 | 4 | 2 | 0 | 3 | 16 | 12.3 |
| at Ohio St. | 01/21/2024 | * | 31:46 | 3-9 | .333 | 2-5 | .400 | 0-0 | .000 | 1 | 6 | 7 | 6.1 | 4 | 1 | 5 | 0 | 1 | 8 | 12.1 |
| Nebraska | 01/27/2024 | * | 31:45 | 6-11 | .545 | 0-3 | .000 | 4-6 | .667 | 1 | 4 | 5 | 6.0 | 2 | 4 | 2 | 0 | 1 | 16 | 12.2 |
| at Northwestern | 01/31/2024 | * | 20:47 | 5-9 | .556 | 2-2 | 1.000 | 4-4 | 1.000 | 2 | 3 | 5 | 6.0 | 2 | 4 | 1 | 1 | 0 | 16 | 12.4 |
| at Maryland | 02/03/2024 | * | 33:04 | 6-14 | .429 | 0-3 | .000 | 3-3 | 1.000 | 2 | 8 | 10 | 6.1 | 3 | 4 | 5 | 0 | 1 | 15 | 12.5 |
| Penn St. | 02/08/2024 | * | 32:17 | 4-6 | .667 | 1-1 | 1.000 | 7-8 | .875 | 1 | 15 | 16 | 6.5 | 4 | 0 | 2 | 0 | 1 | 16 | 12.7 |
| at Nebraska | 02/11/2024 | * | 36:33 | 7-13 | .538 | 4-8 | .500 | 2-2 | 1.000 | 1 | 5 | 6 | 6.5 | 4 | 4 | 7 | 0 | 0 | 20 | 13.0 |
| Michigan | 02/15/2024 | * | 32:20 | 7-11 | .636 | 4-5 | .800 | 2-3 | .667 | 0 | 3 | 3 | 6.4 | 2 | 1 | 1 | 1 | 0 | 20 | 13.2 |
| at Indiana | 02/22/2024 | * | 33:04 | 7-16 | .438 | 0-6 | .000 | 5-6 | .833 | 2 | 3 | 5 | 6.3 | 1 | 1 | 0 | 1 | 2 | 19 | 13.4 |
| Illinois | 02/25/2024 | * | 29:12 | 5-11 | .455 | 3-6 | .500 | 0-0 | .000 | 3 | 3 | 6 | 6.3 | 2 | 4 | 1 | 0 | 2 | 13 | 13.4 |
| at Minnesota | 02/28/2024 | * | 21:26 | 1-4 | .250 | 0-2 | .000 | 0-0 | .000 | 0 | 5 | 5 | 6.3 | 1 | 4 | 1 | 0 | 1 | 2 | 13.0 |
| Ohio St. | 03/03/2024 | * | 36:42 | 5-10 | .500 | 1-3 | .333 | 0-0 | .000 | 0 | 9 | 9 | 6.4 | 0 | 2 | 1 | 0 | 1 | 11 | 13.0 |
| vs Penn St. | 03/08/2024 | * | 29:03 | 5-11 | .455 | 1-6 | .167 | 0-0 | .000 | 5 | 4 | 9 | 6.5 | 1 | 1 | 2 | 1 | 0 | 11 | 12.9 |
| vs Michigan | 03/09/2024 | * | 29:18 | 5-9 | .556 | 1-2 | .500 | 2-2 | 1.000 | 1 | 5 | 6 | 6.4 | 1 | 0 | 0 | 0 | 1 | 13 | 12.9 |
| vs Nebraska | 03/10/2024 | * | 34:41 | 4-6 | .667 | 4-5 | .800 | 1-2 | .500 | 2 | 5 | 7 | 6.5 | 1 | 4 | 2 | 2 | 0 | 13 | 12.9 |
| Holy Cross | 03/23/2024 | * | 29:06 | 4-9 | .444 | 2-5 | .400 | 5-7 | .714 | 3 | 11 | 14 | 6.7 | 1 | 2 | 2 | 2 | 1 | 15 | 13.0 |
| West Virginia | 03/25/2024 | * | 35:30 | 2-7 | .286 | 0-2 | .000 | 3-4 | .750 | 2 | 8 | 10 | 6.8 | 0 | 2 | 3 | 0 | 0 | 7 | 12.8 |
| vs Colorado | 03/30/2024 | * | 26:20 | 5-11 | .455 | 2-4 | .500 | 2-2 | 1.000 | 1 | 8 | 9 | 6.8 | 2 | 1 | 3 | 1 | 0 | 14 | 12.8 |
| Totals | | 36 | 1006:55 | 167-325 | .514 | 48-125 | .384 | 80-93 | .860 | 49 | 197 | 246 | 6.8 | 57 | 87 | 67 | 20 | 30 | 462 | 12.8 |

Player Averages

| Played | | Points/ game | FG Pct | 3FG Pct | FT Pct | Rebounds/ game | Assists/ game | Turnovers/ game | Assist/Turnover ratio | Steals/ game | Blocks/ game |
|--------|--------|-----------------|--------|------------|--------|-------------------|------------------|--------------------|--------------------------|-----------------|-----------------|
| 3 | 5 28.0 | 12.8 | 51.4 | 38.4 | 86.0 | 6.8 | 2.4 | 1.9 | 1.3 | 0.8 | 0.6 |

| Statistic | Value | |
|--------------|-------|--|
| Points | 25 | vs Drake 11/19/23 |
| Rebounds | 16 | vs Penn St. 02/08/24 |
| Assists | 13 | vs Dartmouth 12/21/22 |
| Steals | 4 | at Minnesota 01/31/21, vs Purdue 03/10/21 |
| Blocks | 3 | 5 times |
| FG Made | 10 | vs Drake 11/19/23 |
| FG Attempts | 16 | at Indiana 02/22/24 |
| 3FG Made | 6 | vs UConn 11/27/22 |
| 3FG Attempts | 8 | at Ohio St. 01/23/23, at Nebraska 02/11/24 |
| FT Made | 9 | vs Cleveland St. 12/16/23 |
| FT Attempts | 11 | vs Colorado 03/24/23 |

| | | | Field G | oals | 3-Poi | nt | F-Thro | ws | | Rebo | unds | | | | | | | Scor | ing |
|--------------------|---------|-----------|---------|------|----------|------|---------|------|-----|------|------|-----|-------|-----|-----|-----|-----|------|------|
| SEASON TEAM | GP-GS | MIN/AVG | FG-FGA | FG% | 3FG-3FGA | 3FG% | FT-FTA | FT% | OFF | DEF | TOT | AVG | PF-FO | Α | то | BLK | STL | PTS | AVG |
| 2019-20 lowa | 24-0 | 202/8.4 | 21-64 | .328 | 4-22 | .182 | 12-16 | .750 | 13 | 30 | 43 | 1.8 | 18-0 | 18 | 16 | 3 | 8 | 58 | 2.4 |
| 2020-21 lowa | 30-30 | 922/30.7 | 78-181 | .431 | 28-79 | .354 | 27-32 | .844 | 44 | 88 | 132 | 4.4 | 67-2 | 120 | 48 | 9 | 37 | 211 | 7.0 |
| 2021-22 lowa | 32-32 | 961/30.0 | 86-190 | .453 | 20-70 | .286 | 37-50 | .740 | 39 | 119 | 158 | 4.9 | 78-3 | 111 | 62 | 23 | 36 | 229 | 7.2 |
| 2022-23 lowa | 38-38 | 1083/28.5 | 100-214 | .467 | 46-111 | .414 | 45-54 | .833 | 27 | 131 | 158 | 4.2 | 75-1 | 136 | 63 | 15 | 33 | 291 | 7.7 |
| 2023-24 lowa | 36-36 | 1007/28.0 | 167-325 | .514 | 48-125 | .384 | 80-93 | .860 | 49 | 197 | 246 | 6.8 | 57-0 | 87 | 67 | 20 | 30 | 462 | 12.8 |
| TOTAL | 160-136 | 4176/26.1 | 452-974 | .464 | 146-407 | .359 | 201-245 | .820 | 172 | 565 | 737 | 4.6 | 295-6 | 472 | 256 | 70 | 144 | 1251 | 7.8 |





@IOWAWBB BIOS

30 NCAA Tournaments | 16 Big Ten Titles | 10 Sweet 16s | 6 Elite Eights | 2 Final Fours

#22 Caitlin Clark



Guard | 6-0 | Senior West Des Moines, Iowa | Dowling

2023-24 Awards

- Named Big Ten Player of the Year for the third consecutive season.
- Named The Athletic National Player of the Year for the second consecutive season.
- Named ESPN's NPOY for the second consecutive season.
- Named AP and USBWA First Team All-American.

2023-24 Game-by-Game

#22 CLARK, Caitlin

| | | | | Tota | I | 3-Point | ers | Free th | rows | | Rebo | unds | | | | | | | | |
|----------------------|------------|----|---------|---------|------|----------|------|---------|-------|-----|------|------|-----|----|-----|-----|-----|-----|------|------|
| Opponent | Date | GS | MIN | FG-FGA | PCT | 3FG-3FGA | PCT | FT-FTA | PCT | OFF | DEF | тот | AVG | PF | Α | TO | BLK | STL | PTS | AVG |
| FDU | 11/06/2023 | * | 23:39 | 11-17 | .647 | 4-9 | .444 | 2-3 | .667 | 0 | 7 | 7 | 7.0 | 1 | 10 | 0 | 0 | 2 | 28 | 28.0 |
| vs Virginia Tech | 11/09/2023 | * | 40:00 | 13-31 | .419 | 5-16 | .313 | 13-17 | .765 | 0 | 8 | 8 | 7.5 | 2 | 6 | 1 | 1 | 0 | 44 | 36.0 |
| at UNI | 11/12/2023 | * | 31:27 | 6-13 | .462 | 2-5 | .400 | 10-12 | .833 | 0 | 10 | 10 | 8.3 | 1 | 11 | 3 | 0 | 1 | 24 | 32.0 |
| Kansas St. | 11/16/2023 | * | 37:23 | 9-32 | .281 | 2-16 | .125 | 4-5 | .800 | 0 | 6 | 6 | 7.8 | 0 | 3 | 4 | 0 | 0 | 24 | 30.0 |
| Drake | 11/19/2023 | * | 30:29 | 14-22 | .636 | 5-11 | .455 | 2-2 | 1.000 | 0 | 6 | 6 | 7.4 | 2 | 10 | 3 | 0 | 7 | 35 | 31.0 |
| vs Purdue Fort Wayne | 11/24/2023 | * | 22:30 | 8-13 | .615 | 6-9 | .667 | 7-9 | .778 | 0 | 3 | 3 | 6.7 | 1 | 8 | 5 | 0 | 3 | 29 | 30.7 |
| vs FGCU | 11/25/2023 | * | 25:33 | 7-14 | .500 | 4-8 | .500 | 3-4 | .750 | 2 | 4 | 6 | 6.6 | 1 | 6 | 6 | 0 | 0 | 21 | 29.3 |
| vs Kansas St. | 11/26/2023 | * | 38:51 | 10-25 | .400 | 7-16 | .438 | 5-8 | .625 | 1 | 4 | 5 | 6.4 | 1 | 6 | 2 | 0 | 3 | 32 | 29.6 |
| Bowling Green | 12/02/2023 | * | 31:44 | 10-20 | .500 | 2-11 | .182 | 2-3 | .667 | 0 | 7 | 7 | 6.4 | 3 | 11 | 4 | 2 | 0 | 24 | 29.0 |
| at Iowa St. | 12/06/2023 | * | 38:49 | 12-31 | .387 | 6-16 | .375 | 5-5 | 1.000 | 2 | 7 | 9 | 6.7 | 4 | 5 | 3 | 0 | 0 | 35 | 29.6 |
| at Wisconsin | 12/10/2023 | * | 35:05 | 11-19 | .579 | 4-8 | .500 | 2-2 | 1.000 | 1 | 8 | 9 | 6.9 | 1 | 5 | 4 | 0 | 0 | 28 | 29.5 |
| vs Cleveland St. | 12/16/2023 | * | 30:36 | 13-21 | .619 | 9-16 | .563 | 3-3 | 1.000 | 0 | 5 | 5 | 6.8 | 3 | 5 | 9 | 0 | 2 | 38 | 30.2 |
| Loyola Chicago | 12/21/2023 | * | 36:23 | 12-21 | .571 | 4-12 | .333 | 7-8 | .875 | 1 | 16 | 17 | 7.5 | 1 | 10 | 4 | 1 | 1 | 35 | 30.5 |
| Minnesota | 12/30/2023 | * | 32:28 | 13-22 | .591 | 8-16 | .500 | 1-3 | .333 | 0 | 5 | 5 | 7.4 | 2 | 10 | 9 | 2 | 2 | 35 | 30.9 |
| Michigan St. | 01/02/2024 | * | 36:47 | 14-34 | .412 | 8-20 | .400 | 4-4 | 1.000 | 0 | 1 | 1 | 6.9 | 2 | 5 | 6 | 1 | 3 | 40 | 31.5 |
| at Rutgers | 01/05/2024 | * | 28:45 | 10-22 | .455 | 3-9 | .333 | 6-7 | .857 | 1 | 9 | 10 | 7.1 | 3 | 10 | 3 | 0 | 2 | 29 | 31.3 |
| at Purdue | 01/10/2024 | * | 35:27 | 8-18 | .444 | 6-14 | .429 | 4-4 | 1.000 | 0 | 10 | 10 | 7.3 | 1 | 10 | 5 | 1 | 1 | 26 | 31.0 |
| Indiana | 01/13/2024 | * | 33:44 | 10-21 | .476 | 6-16 | .375 | 4-4 | 1.000 | 0 | 5 | 5 | 7.2 | 4 | 11 | 6 | 1 | 1 | 30 | 30.9 |
| Wisconsin | 01/16/2024 | * | 32:49 | 8-18 | .444 | 6-14 | .429 | 10-10 | 1.000 | 0 | 7 | 7 | 7.2 | 1 | 5 | 4 | 1 | 4 | 32 | 31.0 |
| at Ohio St. | 01/21/2024 | * | 42:33 | 12-25 | .480 | 7-18 | .389 | 14-16 | .875 | 0 | 3 | 3 | 7.0 | 4 | 7 | 7 | 1 | 2 | 45 | 31.7 |
| Nebraska | 01/27/2024 | * | 34:38 | 12-22 | .545 | 8-15 | .533 | 6-7 | .857 | 0 | 10 | 10 | 7.1 | 3 | 6 | 5 | 0 | 2 | 38 | 32.0 |
| at Northwestern | 01/31/2024 | * | 32:01 | 11-22 | .500 | 3-12 | .250 | 10-10 | 1.000 | 0 | 6 | 6 | 7.0 | 1 | 10 | 1 | 1 | 2 | 35 | 32.1 |
| at Maryland | 02/03/2024 | * | 38:40 | 13-29 | .448 | 7-17 | .412 | 5-5 | 1.000 | 0 | 6 | 6 | 7.0 | 1 | 12 | 6 | 1 | 0 | 38 | 32.4 |
| Penn St. | 02/08/2024 | * | 37:08 | 8-23 | .348 | 4-14 | .286 | 7-7 | 1.000 | 0 | 5 | 5 | 6.9 | 3 | 15 | 12 | 1 | 0 | 27 | 32.2 |
| at Nebraska | 02/11/2024 | * | 39:10 | 10-25 | .400 | 5-15 | .333 | 6-9 | .667 | 0 | 8 | 8 | 7.0 | 1 | 10 | 2 | 2 | 4 | 31 | 32.1 |
| Michigan | 02/15/2024 | * | 37:29 | 16-31 | .516 | 9-18 | .500 | 8-8 | 1.000 | 0 | 5 | 5 | 6.9 | 1 | 13 | 5 | 0 | 1 | 49 | 32.8 |
| at Indiana | 02/22/2024 | * | 38:34 | 8-26 | .308 | 3-16 | .188 | 5-8 | .625 | 0 | 10 | 10 | 7.0 | 2 | 9 | 5 | 0 | 2 | 24 | 32.4 |
| Illinois | 02/25/2024 | * | 32:54 | 6-18 | .333 | 5-14 | .357 | 7-8 | .875 | 1 | 14 | 15 | 7.3 | 2 | 10 | 5 | 0 | 2 | 24 | 32.1 |
| at Minnesota | 02/28/2024 | * | 29:22 | 12-20 | .600 | 8-14 | .571 | 1-1 | 1.000 | 1 | 9 | 10 | 7.4 | 3 | 12 | 5 | 0 | 2 | 33 | 32.2 |
| Ohio St. | 03/03/2024 | * | 39:23 | 10-26 | .385 | 6-17 | .353 | 9-10 | .900 | 0 | 6 | 6 | 7.3 | 3 | 9 | 5 | 0 | 3 | 35 | 32.3 |
| vs Penn St. | 03/08/2024 | * | 32:07 | 5-19 | .263 | 2-14 | .143 | 12-13 | .923 | 0 | 10 | 10 | 7.4 | 1 | 7 | 6 | 1 | 1 | 24 | 32.0 |
| vs Michigan | 03/09/2024 | * | 31:53 | 10-19 | .526 | 4-11 | .364 | 4-4 | 1.000 | 0 | 4 | 4 | 7.3 | 2 | 15 | 6 | 0 | 2 | 28 | 31.9 |
| vs Nebraska | 03/10/2024 | * | 43:40 | 12-29 | .414 | 5-17 | .294 | 5-6 | .833 | 2 | 5 | 7 | 7.3 | 3 | 12 | 7 | 0 | 3 | 34 | 31.9 |
| Holy Cross | 03/23/2024 | * | 31:37 | 8-19 | .421 | 3-9 | .333 | 8-9 | .889 | 1 | 7 | 8 | 7.3 | 3 | 10 | 6 | 1 | 3 | 27 | 31.8 |
| West Virginia | 03/25/2024 | * | 39:50 | 8-22 | .364 | 5-14 | .357 | 11-12 | .917 | 0 | 8 | 8 | 7.3 | 1 | 3 | 6 | 0 | 2 | 32 | 31.8 |
| vs Colorado | 03/30/2024 | * | 35:47 | 13-22 | .591 | 3-11 | .273 | 0-0 | .000 | 0 | 6 | 6 | 7.3 | 3 | 15 | 2 | 1 | 1 | 29 | 31.7 |
| Totals | | 36 | 1239:16 | 373-811 | .460 | 184-488 | .377 | 212-246 | .862 | 13 | 250 | 263 | 7.3 | 71 | 322 | 172 | 19 | 64 | 1142 | 31.7 |

Player Averages

| Games Played | Minutes/ game | Points/ game | FG Pct | 3FG Pct | FT Pct | Rebounds/ game | Assists/ game | Turnovers/ game | Assist/Turnover ratio | Steals/ game | Blocks/ game |
|-----------------|------------------|-----------------|--------|------------|--------|-------------------|------------------|--------------------|-----------------------|-----------------|-----------------|
| 36 | 34.4 | 31.7 | 46.0 | 37.7 | 86.2 | 7.3 | 8.9 | 4.8 | 1.9 | 1.8 | 0.5 |

| Statistic | Value | |
|--------------|-------|---|
| Points | 49 | vs Michigan 02/15/24 |
| Rebounds | 17 | vs Loyola Chicago 12/21/23 |
| Assists | 18 | at Penn St. 01/25/22 |
| Steals | 7 | vs Drake 11/19/23 |
| Blocks | 3 | vs Northwestern 03/04/22 |
| FG Made | 18 | vs Evansville 01/02/22 |
| FG Attempts | 34 | vs Michigan St. 01/02/24 |
| 3FG Made | 9 | at Maryland 02/23/21, vs Cleveland St. 12/16/23, vs Michigan 02/15/24 |
| 3FG Attempts | 20 | vs Michigan St. 01/02/24 |
| FT Made | 14 | at Purdue 01/13/22, at Ohio St. 01/21/24 |
| FT Attempts | 17 | vs Virginia Tech 11/09/23 |

| | | | Field Go | als | 3-Poir | nt | F-Thro | ws | | Rebo | unds | 3 | | | | | | Sco | ing |
|--------------------|---------|-----------|-----------|------|----------|------|---------|------|-----|------|------|-----|-------|------|-----|-----|-----|------|------|
| SEASON TEAM | GP-GS | MIN/AVG | FG-FGA | FG% | 3FG-3FGA | 3FG% | FT-FTA | FT% | OFF | DEF | TOT | AVG | PF-FO | Α | то | BLK | STL | PTS | AVG |
| 2020-21 lowa | 30-30 | 1020/34.0 | 266-564 | .472 | 116-286 | .406 | 151-176 | .858 | 18 | 159 | 177 | 5.9 | 69-3 | 214 | 144 | 14 | 38 | 799 | 26.6 |
| 2021-22 lowa | 32-32 | 1147/35.9 | 286-633 | .452 | 91-274 | .332 | 200-227 | .881 | 14 | 242 | 256 | 8.0 | 79-0 | 257 | 152 | 20 | 47 | 863 | 27.0 |
| 2022-23 lowa | 38-38 | 1307/34.4 | 338-715 | .473 | 140-360 | .389 | 239-285 | .839 | 15 | 255 | 270 | 7.1 | 80-1 | 327 | 158 | 20 | 57 | 1055 | 27.8 |
| 2023-24 lowa | 36-36 | 1239/34.4 | 373-811 | .460 | 184-488 | .377 | 212-246 | .862 | 13 | 250 | 263 | 7.3 | 71-0 | 322 | 172 | 19 | 64 | 1142 | 31.7 |
| TOTAL | 136-136 | 4713/34.7 | 1263-2723 | .464 | 531-1408 | .377 | 802-934 | .859 | 60 | 906 | 966 | 7.1 | 299-4 | 1120 | 626 | 73 | 206 | 3859 | 28.4 |



@IOWAWBB BIOS

30 NCAA Tournaments | 16 Big Ten Titles | 10 Sweet 16s | 6 Elite Eights | 2 Final Fours

Caitlin Clark Notes

- She is first on the all-time NCAA MBB and WBB scoring list.
- Broke the NCAA's career field goals made record against Colorado on March 30, 2024.
- Broke Kelsey Plum's single season scoring record against West Virginia on March 25, 2024.
- Surpassed the NCAA men's basketball scorer, Pete Maravich, in her 130th career game against Ohio State on March 3, 2024.
- Surpassed the AIAW all-time leading scorer, Lynette Woodard, in her 129th career game against Minnesota on Feb. 28, 2024.
- Surpassed the NCAA's all-time leading scorer, Kelsey Plum, in her 126th career game against Michigan on Feb. 15, 2024.
- She is the only player in NCAA women's basketball history to lead her conference in scoring and assists in four consecutive seasons.
- She is the sixth player to ever amass 1,000+ career assists.
- Clark is the first Division-I player to record 3,700+ points, 1,000+ assists, and 900+ rebounds in a career.
- She is the third Big Ten and 15th NCAA women's basketball player to eclipse 3,000 points in a career.
- Clark is the all-time leader in 30+ point performances in men's and women's college basketball over the last 25 seasons. (57)
- She has 19 career games with 30+ points and 10+ assists, no one in college women's basketball in past 25 seasons has more than two such games. Five of those have come against ranked teams.
- Since 2020-21, Clark has registered four 40-points performances against AP Top 10 teams. All other men or women's basketball players have not done once.
- Since 2009, no player has recorded more games of 35+ points, 5+ assists, and 5+ rebounds. She has done it 20 times.
- · Has 65 career double-doubles, she is 3rd on the Big Ten's all-time list. She leads all Big Ten active players in career double-doubles.
- Iowa is 8-4 when Clark records 40 or more points in her career.
- In Clark's 103rd game, she became Iowa's all-time leading scorer.
- Iowa is 17-0 when Clark registers a triple-double.
- She has registered 40+ points, 5+ assists, and 5+ rebounds six times in her career and three times against AP Top 25 opponents. Since her career began, the rest of Division I has three such games, period.
- Tabbed as the GC Showcase Most Valuable Player of the Tournament.
- Is the first Big Ten women's basketball player to amass 500+ career 3-pointers.
- Registered her 17th career triple-double against Minnesota, her and Sabrina Ionescu are the only players in college women's basketball history to record a triple-double in four consecutive seasons. She has six triple-doubles this season.
- Is Iowa's all-time leader in assists, 3-point field goals, field goals and scoring.
- In Clark's 100th game against South Carolina, she netted the most points by a Division I men's or women's basketball player in that time span. Since the 1999-2000 season, only four players have scored 2,500 points. (Elena Delle Donne, Keydren Clark, Steph Curry)
- Clark is the first player in NCAA Tournament history to record a 40-point triple-double.
- She became the first player in Division I women's basketball history to record more than 1,000 points and 300 assists in the same season. Clark had 161 points and 52 assists in the 2023 NCAA Tournament. Since 2000, it's one of six instances of a player having 150 points and 50 assists in ANY 5-game span. All six of those belong to Clark.
- Named Big Ten Player of the Week; Nov. 13, Nov. 27, Dec. 11, Dec. 18, Jan. 2, Jan. 8, Jan. 15, Feb. 5, Feb. 19, Feb. 26, Mar. 3.
- · Named WBCA National Player of the Week; Nov. 14, Nov. 28, Jan. 3, Jan. 9, Jan. 16, Jan. 31, Feb. 6, Feb. 20.
- Named AP National Player of the Week; Nov. 14, Jan. 9, Feb. 20.
- Is the first three-time AP NPOW this season.
- Clark holds the Big Ten record for most weekly awards at 29.





@IOWAWBB BIOS

30 NCAA Tournaments | 16 Big Ten Titles | 10 Sweet 16s | 6 Elite Eights | 2 Final Fours

#23 Jada Gyamfi



Forward | 6-1 | Sophomore Johnston, Iowa. | Johnston

In High School

- 2022 Class 5A Iowa State Champion during senior season and was runner-up during junior season at Johnston High School
- Played for All Iowa Attack (2017-2021) under Dickson Jensen, Randy Mauro and Allen Jones, winning three Nike National Championships, two Boo Williams Championships and recorded an undefeated season in 2020

In 2022-23

- Ranked No. 68 by World Exposure Report of top newcomers to watch
- Made first collegiate debut against Darmouth (Dec. 21)

2023-24 Game-by-Game

#23 GYAMFI, Jada

| | | | | Tot | al | 3-Point | ers | Free th | rows | F | Rebo | unds | 6 | | | | | | | |
|----------------------|------------|----|-------|--------|-------|----------|-------|---------|------|-----|------|------|-----|----|---|------|------|-----|-----|-----|
| Opponent | Date | GS | MIN | FG-FGA | PCT | 3FG-3FGA | PCT | FT-FTA | PCT | OFF | DEF | тот | AVG | PF | Α | TO E | LK S | TLI | PTS | AVG |
| FDU | 11/06/2023 | | 07:44 | 1-2 | .500 | 0-1 | .000 | 0-0 | .000 | 0 | 0 | 0 | 0.0 | 0 | 1 | 0 | 0 | 0 | 2 | 2.0 |
| at UNI | 11/12/2023 | | 03:46 | 0-0 | .000 | 0-0 | .000 | 0-0 | .000 | 0 | 1 | 1 | 0.5 | 0 | 0 | 0 | 0 | 1 | 0 | 1.0 |
| Drake | 11/19/2023 | | 02:32 | 1-1 | 1.000 | 0-0 | .000 | 0-0 | .000 | 0 | 0 | 0 | 0.3 | 0 | 0 | 0 | 0 | 0 | 2 | 1.3 |
| vs Purdue Fort Wayne | 11/24/2023 | | 06:12 | 2-3 | .667 | 1-1 | 1.000 | 0-0 | .000 | 1 | 1 | 2 | 0.8 | 0 | 1 | 1 | 1 | 0 | 5 | 2.3 |
| vs FGCU | 11/25/2023 | | 07:03 | 0-3 | .000 | 0-1 | .000 | 0-0 | .000 | 1 | 1 | 2 | 1.0 | 3 | 0 | 1 | 0 | 0 | 0 | 1.8 |
| Bowling Green | 12/02/2023 | | 05:33 | 3-3 | 1.000 | 1-1 | 1.000 | 0-0 | .000 | 0 | 0 | 0 | 0.8 | 0 | 1 | 0 | 0 | 0 | 7 | 2.7 |
| at Wisconsin | 12/10/2023 | | 02:26 | 0-0 | .000 | 0-0 | .000 | 0-0 | .000 | 0 | 0 | 0 | 0.7 | 0 | 0 | 2 | 0 | 0 | 0 | 2.3 |
| vs Cleveland St. | 12/16/2023 | | 05:27 | 1-1 | 1.000 | 0-0 | .000 | 0-0 | .000 | 1 | 1 | 2 | 0.9 | 1 | 0 | 0 | 0 | 0 | 2 | 2.3 |
| Loyola Chicago | 12/21/2023 | | 04:50 | 2-3 | .667 | 0-0 | .000 | 0-0 | .000 | 0 | 1 | 1 | 0.9 | 1 | 0 | 1 | 0 | 0 | 4 | 2.4 |
| Minnesota | 12/30/2023 | | 04:19 | 0-1 | .000 | 0-1 | .000 | 0-0 | .000 | 0 | 0 | 0 | 0.8 | 0 | 0 | 1 | 0 | 0 | 0 | 2.2 |
| at Rutgers | 01/05/2024 | | 04:46 | 0-3 | .000 | 0-1 | .000 | 0-0 | .000 | 0 | 0 | 0 | 0.7 | 2 | 0 | 0 | 0 | 0 | 0 | 2.0 |
| at Purdue | 01/10/2024 | | 02:25 | 0-2 | .000 | 0-1 | .000 | 0-0 | .000 | 0 | 1 | 1 | 0.8 | 0 | 0 | 0 | 0 | 0 | 0 | 1.8 |
| Wisconsin | 01/16/2024 | | 02:58 | 0-0 | .000 | 0-0 | .000 | 0-0 | .000 | 0 | 0 | 0 | 0.7 | 0 | 0 | 0 | 0 | 1 | 0 | 1.7 |
| at Northwestern | 01/31/2024 | | 04:25 | 1-2 | .500 | 1-1 | 1.000 | 0-0 | .000 | 0 | 0 | 0 | 0.6 | 0 | 0 | 0 | 0 | 0 | 3 | 1.8 |
| Illinois | 02/25/2024 | | 01:02 | 0-0 | .000 | 0-0 | .000 | 0-0 | .000 | 0 | 0 | 0 | 0.6 | 1 | 0 | 0 | 0 | 0 | 0 | 1.7 |
| at Minnesota | 02/28/2024 | | 01:16 | 0-0 | .000 | 0-0 | .000 | 0-0 | .000 | 0 | 1 | 1 | 0.6 | 0 | 0 | 0 | 0 | 0 | 0 | 1.6 |
| vs Penn St. | 03/08/2024 | | 03:15 | 0-1 | .000 | 0-1 | .000 | 0-0 | .000 | 0 | 0 | 0 | 0.6 | 0 | 0 | 0 | 0 | 0 | 0 | 1.5 |
| vs Michigan | 03/09/2024 | | 05:55 | 0-0 | .000 | 0-0 | .000 | 0-0 | .000 | 0 | 1 | 1 | 0.6 | 0 | 1 | 0 | 0 | 0 | 0 | 1.4 |
| Holy Cross | 03/23/2024 | | 03:14 | 0-0 | .000 | 0-0 | .000 | 0-0 | .000 | 0 | 0 | 0 | 0.6 | 1 | 0 | 0 | 0 | 0 | 0 | 1.3 |
| vs Colorado | 03/30/2024 | | 02:32 | 1-1 | 1.000 | 0-0 | .000 | 0-0 | .000 | 0 | 0 | 0 | 0.6 | 0 | 0 | 2 | 0 | 0 | 2 | 1.4 |
| Totals | | 0 | 81:40 | 12-26 | .462 | 3-9 | .333 | 0-0 | .000 | 3 | 8 | 11 | 0.6 | 9 | 4 | 8 | 1 | 2 | 27 | 1.4 |

Player Averages

| Games Played | Minutes/ game | Points/ game | FG Pct | 3FG Pct | FT Pct | Rebounds/ game | Assists/ game | Turnovers/ game | Assist/Turnover ratio | Steals/ game | Blocks/ game |
|-----------------|------------------|-----------------|--------|------------|-----------|-------------------|------------------|--------------------|--------------------------|-----------------|-----------------|
| 20 | 4.1 | 1.4 | 46.2 | 33.3 | 0.0 | 0.6 | 0.2 | 0.4 | 0.5 | 0.1 | 0.1 |

| Single Gaine riighs | | |
|---------------------|-------|--|
| Statistic | Value | |
| Points | 7 | vs Bowling Green 12/02/23 |
| Rebounds | 4 | vs Dartmouth 12/21/22 |
| Assists | 1 | 8 times |
| Steals | 1 | vs Penn St. 01/14/23, at UNI 11/12/23, vs Wisconsin 01/16/24 |
| Blocks | 1 | vs Purdue Fort Wayne 11/24/23 |
| FG Made | 3 | vs Bowling Green 12/02/23 |
| FG Attempts | 3 | 5 times |
| 3FG Made | 1 | 4 times |
| 3FG Attempts | 2 | vs Penn St. 01/14/23 |
| FT Made | 1 | vs Rutgers 02/12/23 |
| FT Attempts | 2 | vs Rutgers 02/12/23 |

| | | | | Field G | ioals | 3-Poii | nt | F-Thr | ows | ı | Rebo | unds | | | | | Sco | ring |
|---------|-----------|-------|---------|---------|-------|----------|------|--------|------|-----|------|---------|-------|------|-------|-----|-----|------|
| SEASON | TEAM | GP-GS | MIN/AVG | FG-FGA | FG% | 3FG-3FGA | 3FG% | FT-FTA | FT% | OFF | DEF | TOT AVG | PF-FO | A TO |) BLK | STL | PTS | AVG |
| 2022-23 | lowa | 8-0 | 27/3.3 | 2-7 | .286 | 1-4 | .250 | 1-2 | .500 | 2 | 6 | 8 1.0 | 1-0 | 4 3 | 3 0 | 1 | 6 | 0.8 |
| 2023-24 | lowa | 20-0 | 82/4.1 | 12-26 | .462 | 3-9 | .333 | 0-0 | .000 | 3 | 8 | 11 0.6 | 9-0 | 4 8 | 3 1 | 2 | 27 | 1.4 |
| TOT | AL | 28-0 | 108/3.9 | 14-33 | .424 | 4-13 | .308 | 1-2 | .500 | 5 | 14 | 19 0.7 | 10-0 | 8 1 | l 1 | 3 | 33 | 1.2 |





@IOWAWBB BIOS

30 NCAA Tournaments | 16 Big Ten Titles | 10 Sweet 16s | 6 Elite Eights | 2 Final Fours

#24 Gabbie Marshall



Guard | 5-10 | Fifth
Cincinnati, Ohio | Mt Notre Dame
In 2023-24

- Became the first Iowa women's basketball player to record 200 3-pointers and 200 steals in a career.
- Is the 44th Hawkeye women's basketball player to record 1,000 career points
- Sixth on Iowa's all-time list for steals.
- Recorded a season-high 17 points and five 3-pointe made against UNI (11/13).
- Registered a season-high 3-point field goal percentage (80%) against FGCU (11/25) and Northwestern (1/31).
- Shot 50%+ in four straight games from deep (1/5 1/16).
- Broke Monika Czinano's games played record at the University of Iowa. (163)

2023-24 Game-by-Game

#24 MARSHALL, Gabbie

| | | | | Tota | al | 3-Point | ers | Free t | hrows | 1 | Rebo | unds | 5 | | | | | | | |
|----------------------|------------|----|---------|--------|------|----------|------|--------|-------|-----|------|------|-----|----|----|----|-----|-----|-----|-----|
| Opponent | Date | GS | MIN | FG-FGA | PCT | 3FG-3FGA | PCT | FT-FTA | PCT | OFF | DEF | тот | AVG | PF | Α | то | BLK | STL | PTS | AVG |
| FDU | 11/06/2023 | * | 21:29 | 0-3 | .000 | 0-3 | .000 | 0-0 | .000 | 0 | 0 | 0 | 0.0 | 0 | 2 | 1 | 0 | 2 | 0 | 0.0 |
| vs Virginia Tech | 11/09/2023 | * | 37:45 | 0-6 | .000 | 0-6 | .000 | 0-0 | .000 | 0 | 1 | 1 | 0.5 | 1 | 1 | 2 | 0 | 2 | 0 | 0.0 |
| at UNI | 11/12/2023 | * | 24:33 | 6-12 | .500 | 5-10 | .500 | 0-0 | .000 | 1 | 1 | 2 | 1.0 | 3 | 1 | 1 | 0 | 1 | 17 | 5.7 |
| Kansas St. | 11/16/2023 | * | 24:04 | 1-4 | .250 | 0-1 | .000 | 0-0 | .000 | 1 | 2 | 3 | 1.5 | 2 | 3 | 1 | 0 | 1 | 2 | 4.8 |
| Drake | 11/19/2023 | * | 22:56 | 0-3 | .000 | 0-3 | .000 | 0-0 | .000 | 0 | 1 | 1 | 1.4 | 0 | 2 | 0 | 0 | 1 | 0 | 3.8 |
| vs Purdue Fort Wayne | 11/24/2023 | * | 26:39 | 2-5 | .400 | 2-4 | .500 | 0-0 | .000 | 0 | 0 | 0 | 1.2 | 1 | 3 | 2 | 0 | 2 | 6 | 4.2 |
| vs FGCU | 11/25/2023 | * | 23:03 | 4-5 | .800 | 4-5 | .800 | 0-0 | .000 | 0 | 1 | 1 | 1.1 | 0 | 1 | 1 | 0 | 1 | 12 | 5.3 |
| vs Kansas St. | 11/26/2023 | * | 31:37 | 1-7 | .143 | 1-6 | .167 | 0-0 | .000 | 0 | 0 | 0 | 1.0 | 0 | 1 | 1 | 0 | 0 | 3 | 5.0 |
| Bowling Green | 12/02/2023 | * | 23:20 | 2-4 | .500 | 2-3 | .667 | 0-0 | .000 | 0 | 2 | 2 | 1.1 | 2 | 1 | 0 | 0 | 0 | 6 | 5.1 |
| at Iowa St. | 12/06/2023 | * | 28:12 | 0-5 | .000 | 0-5 | .000 | 0-0 | .000 | 0 | 2 | 2 | 1.2 | 1 | 2 | 0 | 0 | 0 | 0 | 4.6 |
| at Wisconsin | 12/10/2023 | * | 24:53 | 1-4 | .250 | 1-3 | .333 | 0-0 | .000 | 0 | 2 | 2 | 1.3 | 1 | 0 | 1 | 0 | 4 | 3 | 4.5 |
| vs Cleveland St. | 12/16/2023 | * | 21:31 | 2-8 | .250 | 0-6 | .000 | 1-2 | .500 | 0 | 0 | 0 | 1.2 | 0 | 1 | 0 | 0 | 2 | 5 | 4.5 |
| Minnesota | 12/30/2023 | * | 29:54 | 0-2 | .000 | 0-2 | .000 | 0-0 | .000 | 0 | 1 | 1 | 1.2 | 1 | 4 | 1 | 0 | 1 | 0 | 4.2 |
| Michigan St. | 01/02/2024 | * | 35:31 | 1-6 | .167 | 1-6 | .167 | 0-0 | .000 | 0 | 2 | 2 | 1.2 | 1 | 1 | 0 | 0 | 1 | 3 | 4.1 |
| at Rutgers | 01/05/2024 | * | 25:41 | 4-7 | .571 | 4-7 | .571 | 0-0 | .000 | 0 | 0 | 0 | 1.1 | 0 | 0 | 1 | 0 | 1 | 12 | 4.6 |
| at Purdue | 01/10/2024 | * | 25:14 | 4-9 | .444 | 4-8 | .500 | 0-0 | .000 | 0 | 0 | 0 | 1.1 | 3 | 1 | 1 | 0 | 0 | 12 | 5.1 |
| Indiana | 01/13/2024 | * | 30:27 | 4-7 | .571 | 4-7 | .571 | 0-0 | .000 | 0 | 0 | 0 | 1.0 | 0 | 1 | 0 | 0 | 2 | 12 | 5.5 |
| Wisconsin | 01/16/2024 | * | 24:32 | 1-3 | .333 | 1-2 | .500 | 0-0 | .000 | 0 | 0 | 0 | 0.9 | 1 | 3 | 0 | 0 | 2 | 3 | 5.3 |
| at Ohio St. | 01/21/2024 | * | 40:36 | 1-3 | .333 | 0-2 | .000 | 1-1 | 1.000 | 0 | 2 | 2 | 1.0 | 3 | 2 | 0 | 0 | 0 | 3 | 5.2 |
| Nebraska | 01/27/2024 | * | 28:33 | 2-6 | .333 | 0-4 | .000 | 0-0 | .000 | 0 | 0 | 0 | 1.0 | 1 | 1 | 0 | 0 | 2 | 4 | 5.2 |
| at Northwestern | 01/31/2024 | * | 22:41 | 4-5 | .800 | 4-5 | .800 | 0-0 | .000 | 0 | 0 | 0 | 0.9 | 1 | 2 | 0 | 0 | 0 | 12 | 5.5 |
| at Maryland | 02/03/2024 | * | 31:11 | 1-5 | .200 | 1-5 | .200 | 0-0 | .000 | 1 | 2 | 3 | 1.0 | 2 | 3 | 0 | 0 | 0 | 3 | 5.4 |
| Penn St. | 02/08/2024 | * | 35:00 | 2-5 | .400 | 1-4 | .250 | 0-0 | .000 | 0 | 0 | 0 | 1.0 | 2 | 1 | 0 | 1 | 0 | 5 | 5.3 |
| at Nebraska | 02/11/2024 | * | 33:30 | 1-6 | .167 | 0-5 | .000 | 0-0 | .000 | 0 | 1 | 1 | 1.0 | 1 | 1 | 0 | 0 | 1 | 2 | 5.2 |
| Michigan | 02/15/2024 | * | 26:20 | 2-5 | .400 | 2-5 | .400 | 0-0 | .000 | 0 | 1 | 1 | 1.0 | 1 | 1 | 1 | 0 | 0 | 6 | 5.2 |
| at Indiana | 02/22/2024 | * | 33:44 | 1-2 | .500 | 1-2 | .500 | 0-0 | .000 | 0 | 1 | 1 | 1.0 | 3 | 1 | 1 | 0 | 0 | 3 | 5.2 |
| Illinois | 02/25/2024 | * | 23:38 | 1-4 | .250 | 0-3 | .000 | 0-0 | .000 | 0 | 0 | 0 | 0.9 | 2 | 3 | 1 | 0 | 0 | 2 | 5.0 |
| at Minnesota | 02/28/2024 | * | 25:31 | 6-10 | .600 | 4-7 | .571 | 0-0 | .000 | 0 | 1 | 1 | 0.9 | 0 | 2 | 0 | 0 | 2 | 16 | 5.4 |
| Ohio St. | 03/03/2024 | * | 35:16 | 4-8 | .500 | 4-7 | .571 | 0-1 | .000 | 1 | 0 | 1 | 0.9 | 0 | 2 | 0 | 0 | 2 | 12 | 5.7 |
| vs Penn St. | 03/08/2024 | * | 28:50 | 5-8 | .625 | 4-7 | .571 | 1-2 | .500 | 1 | 1 | 2 | 1.0 | 1 | 2 | 0 | 0 | 3 | 15 | 6.0 |
| vs Michigan | 03/09/2024 | * | 28:56 | 2-4 | .500 | 2-4 | .500 | 0-0 | .000 | 0 | 1 | 1 | 1.0 | 1 | 3 | 1 | 0 | 1 | 6 | 6.0 |
| vs Nebraska | 03/10/2024 | * | 40:24 | 2-8 | .250 | 2-7 | .286 | 0-0 | .000 | 0 | 1 | 1 | 1.0 | 3 | 3 | 1 | 1 | 0 | 6 | 6.0 |
| Holy Cross | 03/23/2024 | * | 29:53 | 3-7 | .429 | 3-7 | .429 | 2-4 | .500 | 0 | 2 | 2 | 1.0 | 0 | 3 | 1 | 0 | 2 | 11 | 6.1 |
| West Virginia | 03/25/2024 | * | 36:02 | 0-4 | .000 | 0-3 | .000 | 0-0 | .000 | 0 | 1 | 1 | 1.0 | 3 | 0 | 0 | 1 | 1 | 0 | 5.9 |
| vs Colorado | 03/30/2024 | * | 34:38 | 5-8 | .625 | 4-5 | .800 | 0-0 | .000 | 0 | 1 | 1 | 1.0 | 1 | 0 | 3 | 0 | 1 | 14 | 6.2 |
| Totals | | 35 | 1016:05 | 75-198 | .379 | 61-169 | .361 | 5-10 | .500 | 5 | 30 | 35 | 1.0 | 42 | 58 | 22 | 3 | 38 | 216 | 6.2 |

Player Averages

| | Games Played | Minutes/ game | Points/ game | FG Pct | 3FG Pct | FT Pct | Rebounds/ game | Assists/ game | Turnovers/ game | Assist/Turnover ratio | Steals/ game | Blocks/ game |
|---|-----------------|------------------|-----------------|--------|------------|--------|-------------------|------------------|--------------------|-----------------------|-----------------|-----------------|
| ſ | 35 | 29.0 | 6.2 | 37.9 | 36.1 | 50.0 | 1.0 | 1.7 | 0.6 | 2.6 | 1.1 | 0.1 |

| Statistic | Value | |
|--------------|-------|---|
| Points | 27 | vs Rutgers 03/11/21 |
| Rebounds | 7 | vs Rutgers 03/11/21 |
| Assists | 6 | vs Illinois 12/31/19, vs Rutgers 12/31/20 |
| Steals | 6 | vs Western III. 12/22/20 |
| Blocks | 1 | 13 times |
| FG Made | 10 | vs Rutgers 03/11/21 |
| FG Attempts | 15 | vs Rutgers 03/11/21 |
| 3FG Made | 7 | vs Rutgers 03/11/21, vs Maryland 03/04/23 |
| 3FG Attempts | 13 | vs Maryland 03/04/23 |
| FT Made | 5 | at Purdue 01/13/22 |
| FT Attempts | 6 | at Purdue 01/13/22 |

| | | | | Field G | oals | 3-Poi | nt | F-Thro | ows | | Rebo | unds | | | | | | | Scor | ing |
|---------|------|---------|-----------|---------|------|----------|------|--------|------|-----|------|------|-----|-------|-----|-----|-----|-----|------|-----|
| SEASON | TEAM | GP-GS | MIN/AVG | FG-FGA | FG% | 3FG-3FGA | 3FG% | FT-FTA | FT% | OFF | DEF | TOT | AVG | PF-FO | Α | то | BLK | STL | PTS | AVG |
| 2019-20 | Iowa | 30-1 | 492/16.4 | 49-125 | .392 | 34-91 | .374 | 17-24 | .708 | 5 | 19 | 24 | 8.0 | 28-0 | 37 | 19 | 1 | 22 | 149 | 5.0 |
| 2020-21 | Iowa | 30-30 | 901/30.0 | 96-212 | .453 | 57-121 | .471 | 24-28 | .857 | 14 | 48 | 62 | 2.1 | 47-1 | 58 | 34 | 3 | 57 | 273 | 9.1 |
| 2021-22 | Iowa | 30-30 | 951/31.7 | 67-163 | .411 | 44-112 | .393 | 25-33 | .758 | 10 | 43 | 53 | 1.8 | 42-0 | 63 | 32 | 4 | 50 | 203 | 6.8 |
| 2022-23 | Iowa | 38-38 | 1116/29.4 | 83-211 | .393 | 58-153 | .379 | 12-19 | .632 | 8 | 54 | 62 | 1.6 | 45-0 | 59 | 30 | 2 | 62 | 236 | 6.2 |
| 2023-24 | Iowa | 35-35 | 1016/29.0 | 75-198 | .379 | 61-169 | .361 | 5-10 | .500 | 5 | 30 | 35 | 1.0 | 42-0 | 58 | 22 | 3 | 38 | 216 | 6.2 |
| TOTA | AL | 163-134 | 4476/27.5 | 370-909 | .407 | 254-646 | .393 | 83-114 | .728 | 42 | 194 | 236 | 1.4 | 204-1 | 275 | 137 | 13 | 229 | 1077 | 6.6 |





@IOWAWBB BIOS

30 NCAA Tournaments | 16 Big Ten Titles | 10 Sweet 16s | 6 Elite Eights | 2 Final Fours

#34 AJ Ediger



Forward | 6-2 | Junior Hudsonville, Mich. | Hamilton

In 2021-22

- · Played in 14 games
- Made collegiate debut against New Hampshire (Nov. 9), knocking down two free throws
- Made first NCAA Tournament appearance against Illinois State (March 18)
- Scored a season-high six points at Penn State (Jan. 25) and recorded three rebounds against three opponents

In 2022-23

 Scored a season-high 10 points against Dartmouth and recorded four rebounds (Dec. 21)

In 2023-24

 Notched a career-best seven points against a Big Ten team against Wisconsin (1/16).

2023-24 Game-by-Game

#34 EDIGER, AJ

| | | | | Tot | al | 3-Pointe | ers | Free ti | nrows | 1 | Rebo | und | 5 | | | | | | | |
|----------------------|------------|----|--------|--------|-------|----------|------|---------|-------|-----|------|-----|-----|----|---|----|-----|-----|-----|-----|
| Opponent | Date | GS | MIN | FG-FGA | PCT | 3FG-3FGA | PCT | FT-FTA | PCT | OFF | DEF | тот | AVG | PF | Α | то | BLK | STL | PTS | AVG |
| vs Purdue Fort Wayne | 11/24/2023 | | 04:43 | 0-0 | .000 | 0-0 | .000 | 0-0 | .000 | 0 | 0 | 0 | 0.0 | 2 | 0 | 2 | 1 | 1 | 0 | 0.0 |
| vs FGCU | 11/25/2023 | | 08:55 | 0-1 | .000 | 0-0 | .000 | 0-0 | .000 | 1 | 3 | 4 | 2.0 | 3 | 0 | 1 | 0 | 0 | 0 | 0.0 |
| vs Kansas St. | 11/26/2023 | | 01:36 | 0-0 | .000 | 0-0 | .000 | 0-0 | .000 | 0 | 0 | 0 | 1.3 | 0 | 0 | 1 | 0 | 0 | 0 | 0.0 |
| Bowling Green | 12/02/2023 | | 02:13 | 2-3 | .667 | 0-0 | .000 | 0-0 | .000 | 1 | 0 | 1 | 1.3 | 0 | 0 | 0 | 0 | 0 | 4 | 1.0 |
| at Wisconsin | 12/10/2023 | | 02:20 | 0-1 | .000 | 0-0 | .000 | 0-0 | .000 | 0 | 0 | 0 | 1.0 | 0 | 0 | 0 | 0 | 0 | 0 | 0.8 |
| vs Cleveland St. | 12/16/2023 | | 02:34 | 0-0 | .000 | 0-0 | .000 | 0-0 | .000 | 0 | 0 | 0 | 0.8 | 0 | 0 | 0 | 0 | 0 | 0 | 0.7 |
| Loyola Chicago | 12/21/2023 | | 02:46 | 1-2 | .500 | 0-0 | .000 | 0-0 | .000 | 2 | 1 | 3 | 1.1 | 0 | 0 | 1 | 0 | 0 | 2 | 0.9 |
| Minnesota | 12/30/2023 | | 04:19 | 0-0 | .000 | 0-0 | .000 | 0-0 | .000 | 0 | 1 | 1 | 1.1 | 0 | 0 | 0 | 0 | 1 | 0 | 0.8 |
| at Rutgers | 01/05/2024 | | 02:39 | 0-0 | .000 | 0-0 | .000 | 0-0 | .000 | 1 | 1 | 2 | 1.2 | 0 | 0 | 0 | 0 | 0 | 0 | 0.7 |
| Indiana | 01/13/2024 | | 01:19 | 0-0 | .000 | 0-0 | .000 | 0-0 | .000 | 0 | 1 | 1 | 1.2 | 0 | 0 | 0 | 0 | 0 | 0 | 0.6 |
| Wisconsin | 01/16/2024 | | 11:57 | 2-4 | .500 | 0-0 | .000 | 3-5 | .600 | 4 | 0 | 4 | 1.5 | 1 | 1 | 0 | 0 | 0 | 7 | 1.2 |
| at Ohio St. | 01/21/2024 | | 02:26 | 0-0 | .000 | 0-0 | .000 | 0-0 | .000 | 0 | 3 | 3 | 1.6 | 0 | 0 | 1 | 0 | 0 | 0 | 1.1 |
| Nebraska | 01/27/2024 | | 01:49 | 0-0 | .000 | 0-0 | .000 | 2-2 | 1.000 | 0 | 1 | 1 | 1.5 | 0 | 0 | 1 | 0 | 0 | 2 | 1.2 |
| at Northwestern | 01/31/2024 | | 06:05 | 3-3 | 1.000 | 0-0 | .000 | 2-3 | .667 | 0 | 2 | 2 | 1.6 | 0 | 1 | 0 | 0 | 2 | 8 | 1.6 |
| Penn St. | 02/08/2024 | | 03:39 | 1-2 | .500 | 0-0 | .000 | 0-0 | .000 | 1 | 0 | 1 | 1.5 | 0 | 0 | 0 | 0 | 0 | 2 | 1.7 |
| Michigan | 02/15/2024 | | 00:54 | 0-0 | .000 | 0-0 | .000 | 0-0 | .000 | 0 | 0 | 0 | 1.4 | 1 | 0 | 0 | 0 | 0 | 0 | 1.6 |
| Illinois | 02/25/2024 | | 01:02 | 0-0 | .000 | 0-0 | .000 | 0-0 | .000 | 0 | 0 | 0 | 1.4 | 0 | 0 | 0 | 0 | 0 | 0 | 1.5 |
| at Minnesota | 02/28/2024 | | 06:38 | 2-2 | 1.000 | 0-0 | .000 | 0-0 | .000 | 0 | 1 | 1 | 1.3 | 0 | 0 | 0 | 0 | 0 | 4 | 1.6 |
| vs Penn St. | 03/08/2024 | | 04:05 | 0-0 | .000 | 0-0 | .000 | 1-2 | .500 | 0 | 0 | 0 | 1.3 | 1 | 1 | 0 | 0 | 1 | 1 | 1.6 |
| vs Michigan | 03/09/2024 | | 13:07 | 3-5 | .600 | 0-1 | .000 | 0-0 | .000 | 1 | 0 | 1 | 1.3 | 3 | 1 | 0 | 1 | 0 | 6 | 1.8 |
| Holy Cross | 03/23/2024 | | 12:39 | 2-2 | 1.000 | 0-0 | .000 | 0-0 | .000 | 3 | 0 | 3 | 1.3 | 2 | 0 | 0 | 0 | 1 | 4 | 1.9 |
| vs Colorado | 03/30/2024 | | 07:14 | 1-2 | .500 | 0-0 | .000 | 0-0 | .000 | 1 | 0 | 1 | 1.3 | 0 | 0 | 2 | 0 | 0 | 2 | 1.9 |
| Totals | | 0 | 104:59 | 17-27 | .630 | 0-1 | .000 | 8-12 | .667 | 15 | 14 | 29 | 1.3 | 13 | 4 | 9 | 2 | 6 | 42 | 1.9 |

Player Averages

| Games Played | Minutes/ game | Points/ game | FG Pct | 3FG Pct | FT Pct | Rebounds/ game | Assists/ game | Turnovers/ game | Assist/Turnover ratio | Steals/ game | Blocks/ game |
|-----------------|------------------|-----------------|--------|------------|--------|-------------------|------------------|--------------------|-----------------------|-----------------|-----------------|
| 22 | 4.8 | 1.9 | 63.0 | 0.0 | 66.7 | 1.3 | 0.2 | 0.4 | 0.4 | 0.3 | 0.1 |

| Siligle Gaille Highs | | |
|----------------------|-------|---|
| Statistic | Value | |
| Points | 10 | vs Dartmouth 12/21/22 |
| Rebounds | 4 | 4 times |
| Assists | 2 | at Nebraska 01/09/22 |
| Steals | 2 | at Northwestern 01/31/24 |
| Blocks | 1 | vs Purdue Fort Wayne 11/24/23, vs Michigan 03/09/24 |
| FG Made | 5 | vs Dartmouth 12/21/22 |
| FG Attempts | 7 | vs Dartmouth 12/21/22 |
| 3FG Attempts | 1 | vs Samford 11/11/21, vs Illinois 01/23/22, vs Michigan 03/09/24 |
| FT Made | 3 | vs Wisconsin 01/16/24 |
| FT Attempts | 5 | vs Wisconsin 01/16/24 |

| | SEASON TEAM GP-GS MIN/A 2021-22 Iowa 14-0 51/ | | | | ioals | 3-Poir | nt | F-Thr | ows | F | Rebo | und | 5 | | | | | | Sco | ring |
|---------------|---|-------|---------|--------|-------|----------|------|--------|-------|-----|------|-----|-----|-------|----|----|-----|-----|-----|------|
| SEASON | TEAM | GP-GS | MIN/AVG | FG-FGA | FG% | 3FG-3FGA | 3FG% | FT-FTA | FT% | OFF | DEF | тот | AVG | PF-FO | Α | то | BLK | STL | PTS | AVG |
| 2021-22 | lowa | 14-0 | 51/3.7 | 9-20 | .450 | 0-2 | .000 | 2-2 | 1.000 | 4 | 11 | 15 | 1.1 | 4-0 | 3 | 4 | 0 | 0 | 20 | 1.4 |
| 2022-23 | lowa | 17-0 | 54/3.2 | 12-20 | .600 | 0-0 | .000 | 5-7 | .714 | 9 | 9 | 18 | 1.1 | 5-0 | 4 | 0 | 0 | 1 | 29 | 1.7 |
| 2023-24 | lowa | 22-0 | 105/4.8 | 17-27 | .630 | 0-1 | .000 | 8-12 | .667 | 15 | 14 | 29 | 1.3 | 13-0 | 4 | 9 | 2 | 6 | 42 | 1.9 |
| TOT | AL | 53-0 | 211/4.0 | 38-67 | .567 | 0-3 | .000 | 15-21 | .714 | 28 | 34 | 62 | 1.2 | 22-0 | 11 | 13 | 2 | 7 | 91 | 1.7 |





@IOWAWBB BIOS

30 NCAA Tournaments | 16 Big Ten Titles | 10 Sweet 16s | 6 Elite Eights | 2 Final Fours

#40 Sharon Goodman



Center | 6-3 | RS-Junior Lime Springs, Iowa | Crestwood

In 2022-23

- Made debut against Southern U after being out 2021-22 season due to injury.
- Was awarded the 2023 Elite 90, which honors the player with the highest GPA at the Final Four (4.0).
- Set a new season-high with four points at Wisconsin (Dec. 4)

In 2023-24

- · Made first career start against FDU (11/06).
- Netted a career-high 19 points against FDU (11/06).
- Shot 60%+ from the floor in 15 games this year.
- Recorded her first career double-double against Bowling Green (12/02).

2023-24 Game-by-Game

#40 GOODMAN, Sharon

| | | | | Tot | al | 3-Point | ers | Free ti | irows | F | Rebo | unds | ; | | | | | | | |
|----------------------|------------|----|--------|--------|-------|----------|------|---------|-------|-----|------|------|-----|----|----|----|-------|-----|-----|------|
| Opponent | Date | GS | MIN | FG-FGA | | 3FG-3FGA | PCT | FT-FTA | PCT | OFF | DEF | тот | AVG | PF | Α. | то | BLK 9 | STL | PTS | AVG |
| FDU | 11/06/2023 | * | 16:03 | 7-8 | .875 | 0-0 | .000 | 5-5 | 1.000 | 1 | 3 | 4 | 4.0 | 1 | 0 | 0 | 1 | 0 | 19 | 19.0 |
| vs Virginia Tech | 11/09/2023 | | 22:34 | 2-4 | .500 | 0-0 | .000 | 0-0 | .000 | 2 | 1 | 3 | 3.5 | 3 | 0 | 2 | 0 | 0 | 4 | 11.5 |
| at UNI | 11/12/2023 | | 13:50 | 3-4 | .750 | 0-0 | .000 | 0-0 | .000 | 1 | 3 | 4 | 3.7 | 3 | 1 | 2 | 1 | 0 | 6 | 9.7 |
| Kansas St. | 11/16/2023 | | 18:22 | 2-3 | .667 | 0-0 | .000 | 2-4 | .500 | 4 | 4 | 8 | 4.8 | 0 | 0 | 1 | 0 | 1 | 6 | 8.8 |
| Drake | 11/19/2023 | | 15:18 | 7-11 | .636 | 0-0 | .000 | 1-1 | 1.000 | 2 | 1 | 3 | 4.4 | 5 | 0 | 2 | 1 | 1 | 15 | 10.0 |
| vs Purdue Fort Wayne | 11/24/2023 | | 10:50 | 6-7 | .857 | 0-0 | .000 | 4-7 | .571 | 2 | 1 | 3 | 4.2 | 1 | 1 | 0 | 0 | 1 | 16 | 11.0 |
| vs FGCU | 11/25/2023 | * | 17:44 | 3-3 | 1.000 | 0-0 | .000 | 2-2 | 1.000 | 1 | 4 | 5 | 4.3 | 2 | 1 | 1 | 1 | 0 | 8 | 10.6 |
| vs Kansas St. | 11/26/2023 | * | 17:50 | 4-6 | .667 | 0-0 | .000 | 0-0 | .000 | 1 | 5 | 6 | 4.5 | 5 | 0 | 1 | 1 | 0 | 8 | 10.3 |
| Bowling Green | 12/02/2023 | * | 25:56 | 5-8 | .625 | 0-0 | .000 | 2-2 | 1.000 | 2 | 9 | 11 | 5.2 | 1 | 2 | 4 | 1 | 0 | 12 | 10.4 |
| at Iowa St. | 12/06/2023 | * | 19:37 | 1-3 | .333 | 0-0 | .000 | 0-0 | .000 | 1 | 5 | 6 | 5.3 | 2 | 0 | 1 | 4 | 1 | 2 | 9.6 |
| at Wisconsin | 12/10/2023 | * | 07:08 | 2-3 | .667 | 0-0 | .000 | 0-0 | .000 | 2 | 1 | 3 | 5.1 | 2 | 0 | 2 | 1 | 1 | 4 | 9.1 |
| vs Cleveland St. | 12/16/2023 | * | 16:41 | 3-4 | .750 | 0-0 | .000 | 2-2 | 1.000 | 3 | 7 | 10 | 5.5 | 3 | 0 | 2 | 1 | 1 | 8 | 9.0 |
| Loyola Chicago | 12/21/2023 | | 07:29 | 1-2 | .500 | 0-0 | .000 | 0-0 | .000 | 0 | 2 | 2 | 5.2 | 0 | 0 | 0 | 0 | 0 | 2 | 8.5 |
| Minnesota | 12/30/2023 | | 08:08 | 1-1 | 1.000 | 0-0 | .000 | 0-2 | .000 | 0 | 4 | 4 | 5.1 | 1 | 0 | 0 | 0 | 0 | 2 | 8.0 |
| Michigan St. | 01/02/2024 | | 05:24 | 0-1 | .000 | 0-0 | .000 | 0-0 | .000 | 0 | 0 | 0 | 4.8 | 0 | 0 | 0 | 1 | 0 | 0 | 7.5 |
| at Rutgers | 01/05/2024 | | 10:44 | 4-7 | .571 | 0-0 | .000 | 0-0 | .000 | 1 | 3 | 4 | 4.8 | 1 | 0 | 1 | 2 | 0 | 8 | 7.5 |
| at Purdue | 01/10/2024 | | 14:03 | 2-2 | 1.000 | 0-0 | .000 | 2-2 | 1.000 | 0 | 3 | 3 | 4.6 | 2 | 1 | 2 | 1 | 0 | 6 | 7.4 |
| Indiana | 01/13/2024 | | 10:47 | 2-3 | .667 | 0-0 | .000 | 0-0 | .000 | 2 | 2 | 4 | 4.6 | 3 | 0 | 1 | 0 | 0 | 4 | 7.2 |
| Wisconsin | 01/16/2024 | * | 10:06 | 1-1 | 1.000 | 0-0 | .000 | 0-0 | .000 | 0 | 2 | 2 | 4.5 | 2 | 0 | 1 | 1 | 1 | 2 | 6.9 |
| at Ohio St. | 01/21/2024 | | 01:31 | 0-0 | .000 | 0-0 | .000 | 0-0 | .000 | 0 | 0 | 0 | 4.3 | 2 | 1 | 1 | 0 | 0 | 0 | 6.6 |
| Nebraska | 01/27/2024 | | 06:42 | 1-1 | 1.000 | 0-0 | .000 | 0-0 | .000 | 0 | 1 | 1 | 4.1 | 0 | 1 | 0 | 0 | 1 | 2 | 6.4 |
| at Northwestern | 01/31/2024 | | 03:07 | 0-1 | .000 | 0-0 | .000 | 0-0 | .000 | 0 | 0 | 0 | 3.9 | 0 | 1 | 0 | 0 | 0 | 0 | 6.1 |
| Penn St. | 02/08/2024 | | 00:09 | 0-0 | .000 | 0-0 | .000 | 0-0 | .000 | 0 | 0 | 0 | 3.7 | 0 | 0 | 0 | 0 | 0 | 0 | 5.8 |
| at Indiana | 02/22/2024 | | 01:15 | 0-0 | .000 | 0-0 | .000 | 0-0 | .000 | 0 | 0 | 0 | 3.6 | 0 | 0 | 0 | 0 | 0 | 0 | 5.6 |
| Illinois | 02/25/2024 | | 04:07 | 0-0 | .000 | 0-0 | .000 | 0-0 | .000 | 1 | 0 | 1 | 3.5 | 1 | 0 | 2 | 1 | 0 | 0 | 5.4 |
| at Minnesota | 02/28/2024 | | 01:16 | 0-0 | .000 | 0-0 | .000 | 0-0 | .000 | 0 | 0 | 0 | 3.3 | 0 | 0 | 0 | 0 | 0 | 0 | 5.2 |
| Ohio St. | 03/03/2024 | | 00:28 | 0-0 | .000 | 0-0 | .000 | 0-0 | .000 | 0 | 0 | 0 | 3.2 | 0 | 0 | 0 | 0 | 0 | 0 | 5.0 |
| vs Penn St. | 03/08/2024 | | 02:22 | 0-0 | .000 | 0-0 | .000 | 0-0 | .000 | 0 | 1 | 1 | 3.1 | 1 | 0 | 0 | 0 | 0 | 0 | 4.8 |
| vs Michigan | 03/09/2024 | | 04:34 | 0-2 | .000 | 0-0 | .000 | 0-0 | .000 | 1 | 2 | 3 | 3.1 | 0 | 0 | 0 | 0 | 0 | 0 | 4.6 |
| Holy Cross | 03/23/2024 | | 03:14 | 2-3 | .667 | 0-0 | .000 | 1-1 | 1.000 | 0 | 0 | 0 | 3.0 | 0 | 0 | 0 | 0 | 0 | 5 | 4.6 |
| vs Colorado | 03/30/2024 | | 02:32 | 0-0 | .000 | 0-0 | .000 | 0-0 | .000 | 1 | 0 | 1 | 3.0 | 0 | 0 | 0 | 0 | 1 | 0 | 4.5 |
| Totals | | 8 | 299:51 | 59-88 | .670 | 0-0 | .000 | 21-28 | .750 | 28 | 64 | 92 | 3.0 | 41 | 9 | 26 | 18 | 9 | 139 | 4.5 |

Player Averages

| | | | | Pct | | game | game | game | ratio | game | game |
|----|-----|-----|------|-----|------|------|------|------|-------|------|------|
| 31 | 9.7 | 4.5 | 67.0 | 0.0 | 75.0 | 3.0 | 0.3 | 0.8 | 0.3 | 0.3 | 0.6 |

| Single dunic riigns | | |
|---------------------|-------|-------------------------------------|
| Statistic | Value | |
| Points | 19 | vs FDU 11/06/23 |
| Rebounds | 11 | vs Bowling Green 12/02/23 |
| Assists | 2 | vs Bowling Green 12/02/23 |
| Steals | 1 | 16 times |
| Blocks | 4 | at Iowa St. 12/06/23 |
| FG Made | 7 | vs FDU 11/06/23, vs Drake 11/19/23 |
| FG Attempts | 11 | vs Drake 11/19/23 |
| FT Made | 5 | vs Purdue 01/18/21, vs FDU 11/06/23 |
| FT Attempts | 7 | vs Purdue Fort Wayne 11/24/23 |

| | | | | Field G | oals | 3-Poi | nt | F-Thr | ows | | Rebo | unds | ; | | | | | | Scor | ring |
|---------|------|-------|---------|---------|------|----------|------|--------|-------|-----|------|------|-----|-------|----|----|-----|-----|------|------|
| SEASON | TEAM | GP-GS | MIN/AVG | FG-FGA | FG% | 3FG-3FGA | 3FG% | FT-FTA | FT% | OFF | DEF | TOT | AVG | PF-FO | Α | то | BLK | STL | PTS | AVG |
| 2020-21 | Iowa | 30-0 | 260/8.7 | 44-80 | .550 | 0-0 | .000 | 24-29 | .828 | 21 | 42 | 63 | 2.1 | 47-0 | 3 | 15 | 16 | 5 | 112 | 3.7 |
| 2022-23 | Iowa | 13-0 | 43/3.3 | 10-21 | .476 | 0-0 | .000 | 2-2 | 1.000 | 1 | 7 | 8 | 0.6 | 3-0 | 2 | 4 | 2 | 2 | 22 | 1.7 |
| 2023-24 | Iowa | 31-8 | 300/9.7 | 59-88 | .670 | 0-0 | .000 | 21-28 | .750 | 28 | 64 | 92 | 3.0 | 41-2 | 9 | 26 | 18 | 9 | 139 | 4.5 |
| TOT | AL | 74-8 | 602/8.1 | 113-189 | .598 | 0-0 | .000 | 47-59 | .797 | 50 | 113 | 163 | 2.2 | 91-2 | 14 | 45 | 36 | 16 | 273 | 3.7 |





@IOWAWBB BIOS

30 NCAA Tournaments | 16 Big Ten Titles | 10 Sweet 16s | 6 Elite Eights | 2 Final Fours

#44 Addi O'Grady



Center | 6-4 | Junior Aurora, Colo. | Grandview

In 2021-22

- Earned Big Ten Freshman of the Week honors on Jan. 3

 her first Big Ten Weekly honor
- Recorded first career double-double against Evansville (Jan. 2) with 14 points and 12 rebounds
- Scored season-high points (16) against Wisconsin (Feb. 3), shooting 7-for-9 from the field
- Recorded career-high four blocks vs. Nebraska (March 5)
- Made first NCAA Tournament appearance against Illinois State (March 18) with seven points, two rebounds and a steal
- Named to Iowa's Dean's List

In 2022-23

 Had a season high six points and grabbed five rebounds against SE Louisiana (March 17)

2023-24 Game-by-Game

#44 O'GRADY, Addison

| | | | | Tot | al | 3-Point | ers | Free th | nrows | F | Rebo | unds | 5 | | | | | | | |
|----------------------|------------|----|--------|--------|-------|----------|------|---------|-------|-----|------|------|-----|----|----|----|-----|-----|-----|-----|
| Opponent | Date | GS | MIN | FG-FGA | PCT | 3FG-3FGA | PCT | FT-FTA | PCT | OFF | DEF | тот | AVG | PF | Α | то | BLK | STL | PTS | AVG |
| FDU | 11/06/2023 | | 20:25 | 4-9 | .444 | 0-0 | .000 | 1-3 | .333 | 2 | 2 | 4 | 4.0 | 2 | 3 | 0 | 0 | 1 | 9 | 9.0 |
| at UNI | 11/12/2023 | | 17:20 | 2-2 | 1.000 | 0-0 | .000 | 3-4 | .750 | 1 | 1 | 2 | 3.0 | 2 | 1 | 2 | 1 | 0 | 7 | 8.0 |
| Kansas St. | 11/16/2023 | | 12:08 | 1-3 | .333 | 0-0 | .000 | 0-0 | .000 | 1 | 3 | 4 | 3.3 | 2 | 0 | 0 | 1 | 1 | 2 | 6.0 |
| Drake | 11/19/2023 | | 10:17 | 1-4 | .250 | 0-0 | .000 | 2-2 | 1.000 | 0 | 3 | 3 | 3.3 | 1 | 3 | 1 | 0 | 0 | 4 | 5.5 |
| vs Purdue Fort Wayne | 11/24/2023 | | 08:19 | 2-2 | 1.000 | 0-0 | .000 | 0-0 | .000 | 0 | 2 | 2 | 3.0 | 1 | 0 | 1 | 2 | 0 | 4 | 5.2 |
| vs FGCU | 11/25/2023 | | 13:21 | 2-3 | .667 | 0-0 | .000 | 0-0 | .000 | 1 | 3 | 4 | 3.2 | 4 | 1 | 1 | 0 | 0 | 4 | 5.0 |
| vs Kansas St. | 11/26/2023 | | 14:16 | 2-5 | .400 | 0-0 | .000 | 2-2 | 1.000 | 0 | 2 | 2 | 3.0 | 3 | 0 | 0 | 0 | 0 | 6 | 5.1 |
| Bowling Green | 12/02/2023 | | 11:51 | 4-5 | .800 | 0-0 | .000 | 2-4 | .500 | 2 | 1 | 3 | 3.0 | 1 | 1 | 0 | 0 | 0 | 10 | 5.8 |
| at Iowa St. | 12/06/2023 | | 03:01 | 0-0 | .000 | 0-0 | .000 | 0-0 | .000 | 0 | 1 | 1 | 2.8 | 0 | 0 | 0 | 0 | 0 | 0 | 5.1 |
| at Wisconsin | 12/10/2023 | | 04:17 | 1-2 | .500 | 0-0 | .000 | 0-0 | .000 | 0 | 0 | 0 | 2.5 | 1 | 1 | 1 | 0 | 0 | 2 | 4.8 |
| vs Cleveland St. | 12/16/2023 | | 03:46 | 1-1 | 1.000 | 0-0 | .000 | 0-0 | .000 | 0 | 0 | 0 | 2.3 | 0 | 0 | 0 | 0 | 0 | 2 | 4.5 |
| Loyola Chicago | 12/21/2023 | | 04:01 | 1-2 | .500 | 0-0 | .000 | 0-0 | .000 | 0 | 1 | 1 | 2.2 | 0 | 0 | 1 | 0 | 0 | 2 | 4.3 |
| Minnesota | 12/30/2023 | | 04:38 | 2-4 | .500 | 0-0 | .000 | 0-0 | .000 | 1 | 1 | 2 | 2.2 | 2 | 0 | 0 | 0 | 0 | 4 | 4.3 |
| Michigan St. | 01/02/2024 | | 03:21 | 0-0 | .000 | 0-0 | .000 | 0-0 | .000 | 0 | 1 | 1 | 2.1 | 1 | 0 | 0 | 0 | 0 | 0 | 4.0 |
| at Rutgers | 01/05/2024 | | 04:18 | 2-2 | 1.000 | 0-0 | .000 | 1-3 | .333 | 0 | 1 | 1 | 2.0 | 1 | 0 | 1 | 0 | 0 | 5 | 4.1 |
| at Purdue | 01/10/2024 | | 02:25 | 2-2 | 1.000 | 0-0 | .000 | 1-2 | .500 | 0 | 0 | 0 | 1.9 | 0 | 0 | 0 | 0 | 0 | 5 | 4.1 |
| Indiana | 01/13/2024 | | 04:37 | 0-2 | .000 | 0-0 | .000 | 0-0 | .000 | 0 | 0 | 0 | 1.8 | 1 | 0 | 1 | 1 | 0 | 0 | 3.9 |
| Wisconsin | 01/16/2024 | | 14:13 | 3-7 | .429 | 0-0 | .000 | 0-0 | .000 | 2 | 1 | 3 | 1.8 | 3 | 1 | 1 | 2 | 0 | 6 | 4.0 |
| at Ohio St. | 01/21/2024 | | 18:03 | 3-5 | .600 | 0-0 | .000 | 1-1 | 1.000 | 0 | 4 | 4 | 1.9 | 1 | 1 | 0 | 2 | 0 | 7 | 4.2 |
| Nebraska | 01/27/2024 | | 07:50 | 1-3 | .333 | 0-0 | .000 | 1-2 | .500 | 0 | 0 | 0 | 1.9 | 2 | 0 | 0 | 1 | 0 | 3 | 4.1 |
| at Northwestern | 01/31/2024 | | 07:17 | 2-3 | .667 | 0-0 | .000 | 0-1 | .000 | 0 | 2 | 2 | 1.9 | 5 | 0 | 1 | 0 | 0 | 4 | 4.1 |
| at Maryland | 02/03/2024 | | 14:21 | 3-6 | .500 | 0-0 | .000 | 0-0 | .000 | 2 | 5 | 7 | 2.1 | 1 | 0 | 0 | 0 | 0 | 6 | 4.2 |
| Penn St. | 02/08/2024 | | 04:27 | 2-4 | .500 | 0-0 | .000 | 0-1 | .000 | 0 | 0 | 0 | 2.0 | 0 | 0 | 0 | 0 | 0 | 4 | 4.2 |
| at Nebraska | 02/11/2024 | | 05:48 | 2-4 | .500 | 0-0 | .000 | 0-0 | .000 | 1 | 1 | 2 | 2.0 | 0 | 0 | 1 | 1 | 0 | 4 | 4.2 |
| Michigan | 02/15/2024 | | 11:58 | 2-3 | .667 | 0-0 | .000 | 1-3 | .333 | 1 | 1 | 2 | 2.0 | 3 | 1 | 1 | 1 | 1 | 5 | 4.2 |
| at Indiana | 02/22/2024 | | 09:26 | 3-5 | .600 | 0-0 | .000 | 0-0 | .000 | 0 | 1 | 1 | 2.0 | 3 | 1 | 1 | 0 | 0 | 6 | 4.3 |
| Illinois | 02/25/2024 | | 04:44 | 1-3 | .333 | 0-0 | .000 | 0-0 | .000 | 0 | 1 | 1 | 1.9 | 0 | 0 | 0 | 0 | 0 | 2 | 4.2 |
| at Minnesota | 02/28/2024 | | 10:11 | 1-4 | .250 | 0-0 | .000 | 0-0 | .000 | 2 | 2 | 4 | 2.0 | 2 | 0 | 1 | 0 | 0 | 2 | 4.1 |
| Ohio St. | 03/03/2024 | | 07:03 | 1-1 | 1.000 | 0-0 | .000 | 0-0 | .000 | 0 | 0 | 0 | 1.9 | 0 | 0 | 0 | 0 | 0 | 2 | 4.0 |
| vs Penn St. | 03/08/2024 | | 08:42 | 0-0 | .000 | 0-0 | .000 | 1-2 | .500 | 1 | 0 | 1 | 1.9 | 1 | 0 | 0 | 0 | 0 | 1 | 3.9 |
| vs Michigan | 03/09/2024 | | 09:39 | 4-4 | 1.000 | 0-0 | .000 | 0-0 | .000 | 0 | 0 | 0 | 1.8 | 1 | 0 | 0 | 2 | 0 | 8 | 4.1 |
| vs Nebraska | 03/10/2024 | | 04:56 | 1-1 | 1.000 | 0-0 | .000 | 0-0 | .000 | 0 | 1 | 1 | 1.8 | 1 | 0 | 1 | 1 | 0 | 2 | 4.0 |
| Holy Cross | 03/23/2024 | | 13:57 | 7-9 | .778 | 0-0 | .000 | 0-2 | .000 | 2 | 3 | 5 | 1.9 | 4 | 0 | 3 | 1 | 0 | 14 | 4.3 |
| West Virginia | 03/25/2024 | | 03:09 | 0-1 | .000 | 0-0 | .000 | 0-0 | .000 | 0 | 0 | 0 | 1.9 | 0 | 0 | 0 | 0 | 0 | 0 | 4.2 |
| vs Colorado | 03/30/2024 | | 06:49 | 1-3 | .333 | 0-0 | .000 | 0-0 | .000 | 1 | 1 | 2 | 1.9 | 0 | 0 | 0 | 1 | 0 | 2 | 4.1 |
| Totals | | 0 | 304:54 | 64-114 | .561 | 0-0 | .000 | 16-32 | .500 | 20 | 45 | 65 | 1.9 | 49 | 14 | 19 | 17 | 3 | 144 | 4.1 |

Player Averages

| Games Played | Minutes/ game | Points/ game | FG Pct | 3FG Pct | FT Pct | Rebounds/ game | Assists/ game | Turnovers/ game | Assist/Turnover ratio | Steals/ game | Blocks/ game |
|-----------------|------------------|-----------------|--------|------------|--------|-------------------|------------------|--------------------|--------------------------|-----------------|-----------------|
| 35 | 8.7 | 4.1 | 56.1 | 0.0 | 50.0 | 1.9 | 0.4 | 0.5 | 0.7 | 0.1 | 0.5 |

| Jiligic Gaille Iligi | | |
|----------------------|-------|---|
| Statistic | Value | |
| Points | 16 | at Wisconsin 02/03/22 |
| Rebounds | 12 | vs Evansville 01/02/22 |
| Assists | 3 | vs FDU 11/06/23, vs Drake 11/19/23 |
| Steals | 2 | vs Maryland 02/14/22, vs Michigan St. 12/05/21 |
| Blocks | 4 | vs Nebraska 03/05/22 |
| FG Made | 7 | at Wisconsin 02/03/22, vs Evansville 01/02/22, vs Holy Cross 03/23/24 |
| FG Attempts | 10 | vs Evansville 01/02/22 |
| 3FG Made | 1 | vs Southern U. 11/07/22 |
| 3FG Attempts | 3 | vs Southern U. 11/17/21 |
| FT Made | 3 | at UNI 11/12/23 |
| FT Attempts | 4 | vs LSU 04/02/23, at UNI 11/12/23, vs Bowling Green 12/02/23 |

| | | | | | Field G | oals | 3-Poi | nt | F-Thr | ows | | Rebo | unds | | | | | | | Sco | ring |
|----|---------|------|-------|----------|---------|------|----------|-------|--------|------|-----|------|------|-----|-------|----|----|-----|-----|-----|------|
| S | EASON | TEAM | GP-GS | MIN/AVG | FG-FGA | FG% | 3FG-3FGA | 3FG% | FT-FTA | FT% | OFF | DEF | TOT | AVG | PF-FO | Α | то | BLK | STL | PTS | AVG |
| [2 | 2021-22 | Iowa | 32-0 | 319/10.0 | 58-109 | .532 | 0-4 | .000 | 15-19 | .789 | 32 | 48 | 80 | 2.5 | 35-0 | 11 | 23 | 26 | 8 | 131 | 4.1 |
| 2 | 2022-23 | Iowa | 32-0 | 179/5.6 | 28-45 | .622 | 1-1 | 1.000 | 8-16 | .500 | 14 | 31 | 45 | 1.4 | 17-0 | 5 | 8 | 10 | 2 | 65 | 2.0 |
| 2 | 2023-24 | Iowa | 35-0 | 305/8.7 | 64-114 | .561 | 0-0 | .000 | 16-32 | .500 | 20 | 45 | 65 | 1.9 | 49-1 | 14 | 19 | 17 | 3 | 144 | 4.1 |
| | TOT | AL | 99-0 | 803/8.1 | 150-268 | .560 | 1-5 | .200 | 39-67 | .582 | 66 | 124 | 190 | 1.9 | 101-1 | 30 | 50 | 53 | 13 | 340 | 3.4 |





@IOWAWBB BIOS

30 NCAA Tournaments | 16 Big Ten Titles | 10 Sweet 16s | 6 Elite Eights | 2 Final Fours

#45 Hannah Stuelke



Forward | 6-2 | Sophomore Cedar Rapids, Iowa. | Washington In 2022-23

- · Led all freshmen in minutes this year
- 2022-23 Big Ten Sixth Player of the Year
- Scored a career-high 17 points and grabbed 9 rebounds against Northwestern (Jan. 11).
- Registered her first career double-double with 11 points and a career-high 10 rebounds.
- · Had scored in double digits 11 times this year.
- Grabbed a career-high 13 rebounds against No. 2 Ohio State (Jan. 23)

In 2023-24

- Was named to the WBCA Ann Meyers-Drysdale Starting Five of the Week on Feb. 13, 2024.
- The 47-point performance was the third-most points scored by an Iowa women's basketball player in school history.
 It is the second-most points ever scored in Carver-Hawkeye Arena history.
- Was also named the to the Big Ten Honor Roll on Feb. 12,
- Broke school record for free throw attempts and CHA record for FG made against Penn State (2/8).
- Netted 10+ points in 23 games this season and 20+ points seventh times in her career.
- Made first career start against FDU. She finished with 22 points and nine rebounds.
- Registered her second double-double of the season and third of her career against West Virginia (3/25).

2023-24 Game-by-Game

#45 STUELKE, Hannah

| | | | | Tota | ıl | 3-Point | ers | Free th | | | | unds | | | | | | | | |
|----------------------|------------|----|--------|---------|-------|----------|-------|---------|-------|-----|-----|------|-----|----|----|----|-----|-----|-----|------|
| Opponent | Date | GS | MIN | FG-FGA | PCT | 3FG-3FGA | PCT | FT-FTA | PCT | OFF | DEF | TOT | AVG | PF | Α | TO | BLK | STL | PTS | AVG |
| FDU | 11/06/2023 | * | 18:34 | 9-10 | .900 | 1-2 | .500 | 3-3 | 1.000 | 4 | 5 | 9 | 9.0 | 0 | 2 | 2 | 0 | 2 | 22 | 22.0 |
| vs Virginia Tech | 11/09/2023 | * | 17:20 | 6-8 | .750 | 0-0 | .000 | 0-0 | .000 | 1 | 3 | 4 | 6.5 | 5 | 0 | 2 | 0 | 1 | 12 | 17.0 |
| at UNI | 11/12/2023 | * | 11:55 | 6-9 | .667 | 1-1 | 1.000 | 3-5 | .600 | 3 | 4 | 7 | 6.7 | 3 | 1 | 2 | 1 | 0 | 16 | 16.7 |
| Kansas St. | 11/16/2023 | * | 33:28 | 4-6 | .667 | 0-0 | .000 | 1-1 | 1.000 | 3 | 8 | 11 | 7.8 | 1 | 1 | 4 | 0 | 0 | 9 | 14.8 |
| Drake | 11/19/2023 | * | 13:02 | 2-3 | .667 | 0-0 | .000 | 0-0 | .000 | 1 | 0 | 1 | 6.4 | 2 | 1 | 1 | 0 | 1 | 4 | 12.6 |
| vs Purdue Fort Wayne | 11/24/2023 | * | 16:08 | 6-10 | .600 | 0-0 | .000 | 1-1 | 1.000 | 3 | 5 | 8 | 6.7 | 1 | 0 | 1 | 0 | 1 | 13 | 12.7 |
| at Iowa St. | 12/06/2023 | | 13:25 | 1-4 | .250 | 1-2 | .500 | 2-2 | 1.000 | 4 | 2 | 6 | 6.6 | 3 | 0 | 1 | 0 | 0 | 5 | 11.6 |
| at Wisconsin | 12/10/2023 | | 26:15 | 8-16 | .500 | 0-0 | .000 | 5-8 | .625 | 1 | 2 | 3 | 6.1 | 0 | 3 | 0 | 0 | 2 | 21 | 12.8 |
| vs Cleveland St. | 12/16/2023 | | 16:59 | 6-9 | .667 | 0-0 | .000 | 5-6 | .833 | 6 | 7 | 13 | 6.9 | 1 | 1 | 0 | 0 | 2 | 17 | 13.2 |
| Loyola Chicago | 12/21/2023 | * | 25:44 | 9-15 | .600 | 0-0 | .000 | 2-6 | .333 | 4 | 4 | 8 | 7.0 | 3 | 0 | 2 | 0 | 1 | 20 | 13.9 |
| Minnesota | 12/30/2023 | * | 22:55 | 9-10 | .900 | 0-0 | .000 | 1-3 | .333 | 2 | 6 | 8 | 7.1 | 2 | 1 | 1 | 0 | 0 | 19 | 14.4 |
| Michigan St. | 01/02/2024 | * | 31:15 | 7-11 | .636 | 0-0 | .000 | 1-4 | .250 | 5 | 3 | 8 | 7.2 | 1 | 1 | 0 | 0 | 3 | 15 | 14.4 |
| at Rutgers | 01/05/2024 | * | 22:19 | 5-8 | .625 | 0-0 | .000 | 0-1 | .000 | 2 | 5 | 7 | 7.2 | 2 | 4 | 0 | 1 | 0 | 10 | 14.1 |
| at Purdue | 01/10/2024 | * | 23:32 | 5-9 | .556 | 0-0 | .000 | 0-1 | .000 | 2 | 4 | 6 | 7.1 | 3 | 2 | 2 | 2 | 0 | 10 | 13.8 |
| Indiana | 01/13/2024 | * | 23:17 | 2-4 | .500 | 0-1 | .000 | 1-1 | 1.000 | 1 | 4 | 5 | 6.9 | 2 | 4 | 2 | 0 | 0 | 5 | 13.2 |
| at Ohio St. | 01/21/2024 | * | 21:30 | 4-12 | .333 | 0-0 | .000 | 2-5 | .400 | 4 | 3 | 7 | 6.9 | 5 | 2 | 0 | 0 | 1 | 10 | 13.0 |
| Nebraska | 01/27/2024 | * | 23:39 | 2-4 | .500 | 1-1 | 1.000 | 2-2 | 1.000 | 0 | 4 | 4 | 6.8 | 4 | 0 | 2 | 0 | 3 | 7 | 12.6 |
| at Northwestern | 01/31/2024 | * | 23:31 | 6-9 | .667 | 0-0 | .000 | 5-8 | .625 | 2 | 7 | 9 | 6.9 | 1 | 2 | 0 | 0 | 0 | 17 | 12.9 |
| at Maryland | 02/03/2024 | * | 25:39 | 4-8 | .500 | 0-0 | .000 | 1-2 | .500 | 6 | 2 | 8 | 6.9 | 3 | 2 | 1 | 0 | 1 | 9 | 12.7 |
| Penn St. | 02/08/2024 | * | 31:45 | 17-20 | .850 | 0-0 | .000 | 13-21 | .619 | 5 | 4 | 9 | 7.1 | 3 | 1 | 1 | 1 | 1 | 47 | 14.4 |
| at Nebraska | 02/11/2024 | * | 34:12 | 7-11 | .636 | 0-1 | .000 | 1-4 | .250 | 1 | 5 | 6 | 7.0 | 4 | 1 | 4 | 2 | 2 | 15 | 14.4 |
| Michigan | 02/15/2024 | * | 27:08 | 4-6 | .667 | 0-0 | .000 | 5-8 | .625 | 3 | 2 | 5 | 6.9 | 5 | 2 | 1 | 0 | 1 | 13 | 14.4 |
| at Indiana | 02/22/2024 | * | 29:19 | 4-9 | .444 | 0-0 | .000 | 2-4 | .500 | 1 | 5 | 6 | 6.9 | 2 | 1 | 2 | 1 | 2 | 10 | 14.2 |
| Illinois | 02/25/2024 | * | 30:07 | 9-12 | .750 | 0-0 | .000 | 2-3 | .667 | 5 | 4 | 9 | 7.0 | 3 | 1 | 4 | 1 | 0 | 20 | 14.4 |
| at Minnesota | 02/28/2024 | * | 21:55 | 3-4 | .750 | 0-0 | .000 | 0-0 | .000 | 1 | 2 | 3 | 6.8 | 3 | 1 | 3 | 0 | 0 | 6 | 14.1 |
| Ohio St. | 03/03/2024 | * | 32:29 | 9-12 | .750 | 0-0 | .000 | 5-8 | .625 | 6 | 3 | 9 | 6.9 | 3 | 2 | 5 | 1 | 0 | 23 | 14.4 |
| vs Penn St. | 03/08/2024 | * | 27:13 | 1-5 | .200 | 0-0 | .000 | 6-6 | 1.000 | 2 | 3 | 5 | 6.8 | 2 | 0 | 2 | 0 | 0 | 8 | 14.2 |
| vs Michigan | 03/09/2024 | * | 17:14 | 7-7 | 1.000 | 0-0 | .000 | 2-2 | 1.000 | 0 | 3 | 3 | 6.7 | 3 | 0 | 1 | 0 | 0 | 16 | 14.3 |
| vs Nebraska | 03/10/2024 | * | 40:04 | 11-18 | .611 | 0-0 | .000 | 3-5 | .600 | 2 | 7 | 9 | 6.8 | 4 | 2 | 2 | 2 | 1 | 25 | 14.6 |
| Holy Cross | 03/23/2024 | * | 10:10 | 0-2 | .000 | 0-0 | .000 | 0-0 | .000 | 2 | 0 | 2 | 6.6 | 2 | 0 | 1 | 0 | 0 | 0 | 14.1 |
| West Virginia | 03/25/2024 | * | 36:48 | 3-6 | .500 | 0-0 | .000 | 6-9 | .667 | 5 | 6 | 11 | 6.7 | 3 | 0 | 4 | 4 | 0 | 12 | 14.1 |
| vs Colorado | 03/30/2024 | * | 23:25 | 3-9 | .333 | 0-0 | .000 | 5-7 | .714 | 4 | 6 | 10 | 6.8 | 3 | 1 | 2 | 0 | 1 | 11 | 14.0 |
| Totals | | 29 | 772:17 | 179-286 | .626 | 4-8 | .500 | 85-136 | .625 | 91 | 128 | 219 | 6.8 | 82 | 39 | 55 | 16 | 26 | 447 | 14.0 |

Player Averages

| Played | game | game | FG Pct | Pct | FT Pct | game | game | game | ratio | game | game |
|--------|------|------|--------|------|--------|------|------|------|-------|------|------|
| 32 | 24.1 | 14.0 | 62.6 | 50.0 | 62.5 | 6.8 | 1.2 | 1.7 | 0.7 | 0.8 | 0.5 |

| Statistic | Value | |
|--------------|-------|--|
| Points | 47 | vs Penn St. 02/08/24 |
| Rebounds | 13 | at Ohio St. 01/23/23, vs Cleveland St. 12/16/23 |
| Assists | 4 | at Rutgers 01/05/24, vs Indiana 01/13/24 |
| Steals | 3 | vs Michigan St. 01/02/24, vs Nebraska 01/27/24 |
| Blocks | 4 | vs West Virginia 03/25/24 |
| FG Made | 17 | vs Penn St. 02/08/24 |
| FG Attempts | 20 | vs Penn St. 02/08/24 |
| 3FG Made | 1 | 5 times |
| 3FG Attempts | 2 | vs Southern U. 11/07/22, vs FDU 11/06/23, at Iowa St. 12/06/23 |
| FT Made | 13 | vs Penn St. 02/08/24 |
| FT Attempts | 21 | vs Penn St. 02/08/24 |

| | | | | Field G | oals | 3-Poir | nt | F-Thro | ws | | Rebo | unds | | | | | | | Sco | ring |
|---------|--------|-------|-----------|---------|------|----------|------|---------|------|-----|------|------|-----|-------|----|----|-----|-----|-----|------|
| SEASON | I TEAM | GP-GS | MIN/AVG | FG-FGA | FG% | 3FG-3FGA | 3FG% | FT-FTA | FT% | OFF | DEF | TOT | AVG | PF-FO | Α | то | BLK | STL | PTS | AVG |
| 2022-23 | Iowa | 37-0 | 481/13.0 | 100-164 | .610 | 1-6 | .167 | 40-87 | .460 | 49 | 95 | 144 | 3.9 | 60-0 | 21 | 41 | 5 | 18 | 241 | 6.5 |
| 2023-24 | lowa | 32-29 | 772/24.1 | 179-286 | .626 | 4-8 | .500 | 85-136 | .625 | 91 | 128 | 219 | 6.8 | 82-3 | 39 | 55 | 16 | 26 | 447 | 14.0 |
| тот | AL | 69-29 | 1253/18.2 | 279-450 | .620 | 5-14 | .357 | 125-223 | .561 | 140 | 223 | 363 | 5.3 | 142-3 | 60 | 96 | 21 | 44 | 688 | 10.0 |

