

@IOWAWBB GAME NOTES

30 NCAA Tournaments | 16 Big Ten Titles | 10 Sweet 16s | 5 Elite Eights | 2 Final Fours

2023-24 SCHEDULE

10/15	DePaul (exh.)^	W, 94-72
10/22	Clarke University (exh.)	W, 122-49
11/6	Fairleigh Dickinson	W, 102-46
11/9	vs. #8/5 Virginia Tech \$	W, 80-76
11/12	at Northern Iowa	W, 94-53
11/16	#RV/RV Kansas State	L, 65-58
11/19	#RV/NR Drake	W, 113-90
11/24	vs. Purdue-Fort Wayne %	W, 98-59
11/25	vs. FGCU %	W, 100-62
11/26	vs. #16/22 Kansas State %	6 W, 77-70
12/2	Bowling Green	W, 99-65
12/6	at Iowa State +	W, 67-58
12/10	at Wisconsin	W, 87-65
12/16	vs. #NR/RV Cleveland Sta	te # W, 104-75
12/21	Loyola-Chicago	W, 98-69
12/30	#RV/NR Minnesota	W, 94-71
1/2	#RV/NR Michigan State	W, 76-73
1/5	at Rutgers	W, 103-69
1/10	at Purdue	W, 96-71
1/13	#14/13 Indiana	W, 84-57
1/16	Wisconsin	W, 96-50
1/21	at #18/15 Ohio State	L, 100-92 (OT)
1/27	Nebraska	W, 92-73
1/31	at Northwestern	W, 110-74
2/3	at Maryland	W, 93-85
2/8	Penn State	W, 111-93
2/11	at Nebraska	L, 82-79
2/15	Michigan	W, 106-89
2/22	at #14/16 Indiana	L, 86-69
2/25	Illinois	W, 101-85
2/28	at Minnesota	W, 108-60
3/3	#2/2 Ohio State	W, 93-83
3/8	vs. Penn State!	W, 95-62
3/9	vs. Michigan!	W, 95-68
3/10	vs. Nebraska!	W, 94-89 (OT)
3/23	Holy Cross &	W, 91-65
3/25	West Virginia &	W, 64-54
3/30	Colorado &	2:30 p.m.

- ^ Crossover at Kinnick
- \$ Ally Tipoff
- % Clean Simple Eats Gulf Coast Showcase
- + Iowa Corn Cy-Hawk Series Game
- # Iowa MBB/WBB Doubleheader at Wells Fargo
- ! Big Ten Tournament at Target Center
- & NCAA Tournament

All times are in Central Time (CT) and are subject to change.

PRONUNCIATION GUIDE

Lisa **Bluder** BLUE-dir Sydney Affolter AH-fall-ter AJ Ediger Ed-i-ger Kylie Feuerbach F-yeer-bawk Jim-fee Jada **Gyamfi** Hannah Stuelke Stul-key

1-Seed Iowa vs. 5-Seed Colorado



Record: 31-4, 15-3 AP Poll: 2 Coaches Poll: 2 Head Coach: Lisa Bluder

Record at Iowa: 525-253 (24th Yr.)

March 30, 2024 | 2:30 p.m. (CT) MVP Arena -- Albany, New York

TV: ARC

Talent: Ryan Ruocco, Rebecca Lobo, Holly Rowe Live Stats/Audio: hawkeyesports.com

Radio: Hawkeye Radio Network, Sirius XM CH 210/203

Talent: Rob Brooks, Tiff Reedy Social Media: @IowaWBB

Record: 24-9. 11-7 AP Poll: 18 Coaches Poll: 17 Head Coach: JR Payne Record at School: 143-102 (8th Yr.)

PROGRAM QUICK HITS

- Iowa broke the WBB all-time attendance record for a single game with 55,646 on hand for the Crossover at Kinnick exhibition against DePaul.
- National Player of the Year candidate, Caitlin Clark, is the first Division-I player to record 3,800+ points, 1,000+ assists, and 950+ rebounds in a career.
- Clark all-time point total coming into today's game: 3,830.
- Clark is the only player in major college women's basketball to lead her conference in scoring and assists in four consecutive seasons.
- lowa has beaten all four of the teams it has lost to this season. (Indiana, K-State, Nebraska, and Ohio State.
- Since 2008, Bluder's teams own a 245-43 record inside of Carver-Hawkeye Arena. In that stretch, the Hawkeyes have posted three undefeated seasons at home.
- The Hawkeyes have won 15+ games inside Carver-Hawkeye Arena in four out of the last six seasons, which is the best six-year stretch in program history.
- Iowa has now won four of the last six Big Ten Tournament titles (2019, 2022, 2023 and
- Clark is the first Division I women's basketball player to eclipse 1,000-points in back-toback seasons.
- lowa is 17-2 in a tournament setting over the past two seasons.
- Iowa WBB has helped sellout or break an attendance record in 34 of 36 games this regular season. The other two games in which lowa did not set a record was the first round and championship of the Gulf Coast Showcase in Estero, Fla.
- Over the last two seasons, Iowa has won 62 games which is the best two-year stretch in program history.
- Bluder owns a 525-253 (.674) record and a 262-144 (.645) conference mark at Iowa. In her 39 seasons as a head coach, Bluder is 881-395 (.690).

PROBABLE STARTERS

IOWA	IOWA HAWKEYES									
Pos.	No.	Name	Ht.	Yr.	Hometown	Career Stat Summary				
G	22	Caitlin Clark	6-0	Sr.	West Des Moines, Iowa	28.4 ppg, 8.1 apg, 7.1 rpg				
G	24	Gabbie Marshall	5-9	Sr.+	Cincinnati, Ohio	6.6 ppg, 39% 3FG, 133 GS				
G	3	Sydney Affolter	5-11	Jr.	Chicago, III.	4.5 ppg, 4.0 rpg, 48% FG				
G	20	Kate Martin	6-0	Sr. ++	Edwardsville, Ill.	7.8 ppg, 4.6 rpg, 3.0 apg				
F	45	Hannah Stuelke	6-2	So.	Cedar Rapids, Iowa	10.0 ppg, 63% FG, 5.2 rpg				
Head	Coach:	Lisa Bluder (Northern Iow	a, 1983); 24th.	Season at Iowa (525-253); 39th Sea	ason Overall (881-395)				



INSIDE THE NUMBERS...

	IOWA	OPP
Scoring Average	92.0	71.2
Scoring Defense	71.2	92.0
Scoring Margin	+20.8	-20.8
FG%	.499	.397
FG% Defense	.397	.499
FT%	.781	.742
3-PT FG%	.376	.305
3-PT FG% Defense	.305	.376
Rebound Margin	+7.6	-7.6
Assists Per Game	21.4	14.3
Turnovers Per Game	13.8	14.5
Turnover Margin	+0.7	-0.7
Steals Per Game	7.5	7.1
Blocks Per Game	3.4	2.9

IOWA STRATEGIC COMMUNICATIONS

WBB Contact: Bailey Turner

Cell: 515-230-7451

Email: bailey-turner@uiowa.edu

Secondary WBB Contact: Sydney Weber

Cell: 563-513-6115

Scored 30 or More Points

Email: sydney-j-weber@uiowa.edu

HOW MANY TIMES A Hawk<u>eye Player...</u>

Caitlin Clark20 Hannah Stuelke1
Scored 20 or More Points Caitlin Clark
Graphed 12 or More Rehounds
Kate Martin 3 Sydney Affolter 2 Caitlin Clark 1
Grabbed 8 or More Rebounds Caitlin Clark
Dished Out 7 or More Assists Caitlin Clark
Recorded 4 or More Steals
Caitlin Clark 3 Sydney Affolter 1 Gabbie Marshall 1 Kylie Feuerbach 1
Blocked 2 or More Shots 4 Addi O'Grady 4 Kate Martin 4 Caitlin Clark 3 Hannah Stuelke 3 Sharon Goodman 2 Sydney Affolter 2
Posted a Double-Double 22 Caitlin Clark 22 Kate Martin 5 Sydney Affolter 2 Hannah Stuelke 2 Sharon Goodman 1
Registered a Triple-Double Caitlin Clark6

MARGIN OF VICTORY/DEFEAT													
Points		1	2	3	4	5	6	7	8	9	10-14	15-19	20+
Wins	-	-	-	1	1	1	-	1	1	1	2	4	19
Losses	-		-	1	-	-	-	1	1	-	-	1	-

THIS WEEK

1-Seed Iowa will face 5-Seed Colorado in the Sweet 16 in the NCAA Tournament on Saturday. Tip-off is set for 2:30 p.m. (CT) inside MVP Arena in Albany, New York.

WATCH/FOLLOW ALONG

» Saturday's contest will air nationally on ABC, the Hawkeye Radio Network, and Sirius XM Channel 210/203.

AUDIO COVERAGE

- » Rob Brooks and Tiff Reedy will call the action on the Hawkeye Radio Network.
- » Brooks is in his eighth year as the play-by-play announcer for the Iowa women's basketball team. He has been Iowa football's sideline reporter since 2004. Brooks has called seven different Iowa sports on radio or television.
- Reedy was four-year letterwinner from 2002-06 at Iowa and is a native of Dysart, Iowa.

THE SERIES

- Iowa leads the all-time series, 4-3.
- In the last meeting, Iowa beat CU in the Sweet 16 of the NCAA Tournament, 87-77.
- » Iowa has won three straight against the Buffs dating back to 2014.

SCOUTING COLORADO

- » Colorado had five players earn six Pac-12 postseason honors. Jaylyn Sherrod and Aaronette Vonleh earned All-Conference. Frida Fromann and Quay Miller were honorable mention All-Conference. Sherrod was All-Defensive team and Kindyll Wetta as honorable mention All-Defensive.
- » The Buffs are 5-2 on a neutral floor this season.
- » Colorado's path: R64: Drake (W, 86-72) and R32: Kansas State (W, 63-50)

IOWA'S 1-SEED HISTORY

- The Hawkeyes have been a No. 1 Seed in the NCAA Tournament three times in school history. (1988, 1992, and 2024)
- » Iowa is 4-2 all-time in the NCAA Tournament as 1-Seed.
- » UI has advanced to the Sweet 16 twice as a No. 1 Seed. (1987 and 2024)

2023 NCAA TOURNAMENT IN REVIEW

- » Clark became the first player in DI women's basketball history to notch a 1,000+ points and 300+ assists single season in 2023. Clark is closing in on that this season.
- » Clark produced the first 40-point triple-double in men's or women's NCAA Tournament history against UL. (41p, 12a, 10r)
- » Against Louisville and South Carolina, Clark was the first player to net back-to-back 40-point performances in the NCAA Tourney.
- » In month of March in 2023, Marshall was 23-of-47 from deep.

No.	Name	Pos.	2023- Ht.	Yr.	Hometown	HS/Prev. School				
1	Molly Davis	G	5-7	Fifth	Midland, Mich.	Central Michigan				
2	Taylor McCabe	Ğ	5-9	So.	Fremont, Neb.	Fremont				
3	Sydney Affolter	Ğ	5-11	Jr.	Chicago, Ill.	Marist				
4	Kylie Feuerbach	G	6-0	RS-Jr.	Sycamore, Ill.	Iowa State				
13	Kennise Johnson	G	5-4	Fr.	Joliet, Ill.	Example Academy				
20	Kate Martin	G	6-0	Grad.	Edwardsville, Ill.	Edwardsville				
22	Caitlin Clark	G	6-0	Sr.	West Des Moines, Iowa	Dowling				
23	Jada Gyamfi	F	6-1	So.	Johnston, Iowa	Johnston				
24	Gabbie Marshall	G	5-9	Fifth	Cincinnati, Ohio	Mt. Notre Dame				
34	AJ Ediger	F	6-2	Jr.	Hudsonville, Mich.	Hamilton				
35	Ava Jones	F	6-2	Fr.	Nickerson, Kan.	Nickerson				
40	Sharon Goodman	C	6-3	RS-Jr.	Lime Springs, Iowa	Crestwood				
44	Addison O'Grady	F/C	6-4	Jr.	Aurora, Colo.	Grandview				
45	Hannah Stuelke	F	6-2	So.	Cedar Rapids, Iowa	Washington				
Assoc	Head Coach: Lisa Bluder (24th year Northern Iowa, 1983) Associate Head Coach: Jan Jensen (24th year Drake, 1991) Assistant Coach: Raina Harmon (7th year Central Michigan, 2004)									

Head Coach: Lisa Bluder (24th year -- Northern Iowa, 1983)
Associate Head Coach: Jan Jensen (24th year -- Drake, 1991)
Assistant Coach: Raina Harmon (7th year -- Central Michigan, 2004)
Assistant Coach: Abby (Emmert) Stamp (15th year -- Iowa, 2008)
Director of Player Development: Tania Davis (1st year -- Iowa, 2019)
Special Assistant to the Head Coach: Jenni Fitzgerald (24th year -- Drake, 1990)



BACK-TO-BACK-TO-BACK BIG TEN TOURNAMENT CHAMPIONS

- Iowa is the fourth team in conference history to win three straight Big Ten Tournament titles. (Maryland, Ohio State and Purdue)
- Iowa has tallied seven Big Ten Tournament championships in program his-
- Iowa has now won four of the last six Big Ten Tournament titles (2019, 2022, 2023 and 2024).
- Clark set a Big Ten Tournament career record with 112 assists in her 13 tournament games. The previous record was held by Samantha Prahalis of Ohio State (67 assists in 11 games from 2009-12).

WHAT 2 WATCH 4

- Marshall (162) and Martin (160) are eyeing Monika Czinano's games played record. (162)
- lowa is 8-4 when Clark records 40 or more points.
- Marshall is 19-of-42 from deep in the last five games.
- Clark has 64 career games with 25+ points, 5+ assists, and 5+ rebounds. (NCAA Best)
- Over the last 25 seasons, no has recorded more 30+ point games in men's or women's college basketball than Clark. (57)
- Martin has recorded 15+ points in 16 games this year which is a career-
- lowa is looking to break its program record for most wins in a single season. (2023, 31)
- Since 2019, the Hawkeyes are 13-4 in the NCAA Tournament. >>
- Martin has registered a career-best five double-doubles this season.
- Iowa is 5-0 when Martin records a double-double in 2023-24.
- Clark has 20 games in her career with 35+ points, 5+ assists, 5+ rebounds which is the most in women's college basketball since 2009-10.
- Clark has registered 25+ points, 5+ assists, and 5+ rebounds in 22 out of the last 28 games.
- Among active players whom didn't transfer, Marshall (126) and Martin (123) are third and fourth nationally for most active wins in a career.

GROUP EFFORT

- Since Davis' injury, Affolter is 19-of-37 from the floor, 7-of-12 from three oint range, and 18-of-18 from the charity stripe.
- Iowa broke the Big Ten's single season record for 3-pointers made which was set by Iowa (350) a season ago. They Hawkeyes have made 388 treys this season.
- Iowa has made 54 three-point baskets in postseason play.
- Stuelke is 22-of-30 from the free throw line the last six games.
- Since February, Iowa is shooting 165-408 (40%) from three. >>
- lowa has assisted on 66% of its field goals this year.

LISA BLUDER'S LEGACY

- Bluder owns 18 AP Top 10 wins which is the most in program history.
- Has the 10th most wins in Division-I women's basketball history and is third among active DI head coaches. (881)
- Bluder is 20-17 all-time in NCAA Tournaments at Iowa.
- Owns the most Big Ten conference wins in conference history.
- Won seven Big Ten titles. (5 BTT's and 2 Regular Season) >>
- 1-of-27 Division I women's basketball coaches to win 20+ games in the >> NCAA Tournament at one institution.
- Coached two consenus National POYs.
- Has coached the Hawkeyes to four Sweet 16s since 2019.
- She has led UI to the Sweet 16 (2021), Elite Eight (2019), National Championship (2023) in three out of the last four championship seasons. (Covid)
- Owns eight straight 20-win seasons. It is the longest streak in her career, C. Vivian Stringer had 10 consecutive 20+ win seasons from 1984-94.

BETTER GUARD US OFF THE BUS

- Iowa has the longest active streak in the nation scoring at least 80 points per game in four consecutive seasons. Oklahoma is second with three.
- Since the start of the 2020-21 season, Iowa leads the nation with 105 games of 80+ points.
- lowa also leads the country with 60 games of 90+ points offensively.
- Iowa leads the Big Ten with 25 games of 90+ points this season.
- The country's best offense has recorded 90+ points in 14 out of the last 17 games.

FINAL STATISTICAL RANKINGS (TEAM)

	STAT	NCAA	B1G
W-L%	.879	8	1
ASSISTS	21.9	1	1
ASSIST-TO RATIO	1.59	4	2
BLOCKED SHOTS	3.3	130	8
FG%	50.3	2	2
FG% DEFENSE	40.1	170	1
REBOUNDING	41.6	18	1
REBOUNDING MARGIN	7.5	25	2
SCORING	92.8	1	1
SCORING DEF.	71.9	318	11
SCORING MARGIN	20.9	7	1
TURNOVER MARGIN	1.0	146	8
STEALS	7.5	180	7
3FG MADE	11.3	1	1
3FG%	38.2	6	2
3FG% DEFENSE	31.1	193	4

FINAL STATISTICAL RANKINGS (INDIVIDUAL)

ASSISTS	PLAYER Clark	STAT 8.9	NCAA 1	B1G 1
ASTTO-TURN.	Davis	2.51	17	3
BLOCKS	NA	NA	NR	NR
DOUBLE-DOUBLES	Clark	21	5	1
FG PERCENTAGE	Stuelke	.643	4	2
FT PERCENTAGE	Clark	.858	38	6
SCORING	Clark	31.9	1	1
REBOUNDING	Clark	7.3	174	7
STEALS	Clark	1.76	187	6
3FGS MADE	Clark	5.24	1	1

NCAA ALL-TIME RECORDS

ROUND	RECORD	LAST APPEARANCE
First Round	15-7	Holy Cross (March 23, 2024)
Second Round	10-13	West Virginia (March 25, 2024)
Sweet 16	5-4	Colorado (Mar. 24, 2023)
Elite Eight	2-3	Louisville (Mar. 26, 2023)
Semifinals	1-1	South Carolina (Mar. 31, 2023)
National Title	0-1	LSU (April 2,2023)

30 NCAA Tournament Appearances - 16 B1G Titles - 10 Sweet 16s 5 Elite Eights - 2 Final Fours - 1 Nat'l Champ App.

HAWKEYE NCAA TOURNAMENT RECORDS

INDIVIDUAL

Points FGs Made FG Attempts 3FGs Made 3FG Attempts FTs Made FT Attempts Rebounds Assists Blocks	41, Caitlin Clark vs. Louisville/SC, 2023 15, Caitlin Clark vs. South Carolina, 2023 31, Caitlin Clark vs. South Carolina, 2023 8, Caitlin Clark vs. Louisville, 2023 17, Caitlin Clark, vs. South Carolina, 2023 11, Caitlin Clark, vs. WVU, 2024 14, Kachine Alexander vs. GT, 2009 10, Caitlin Clark vs. Louisville, 2023 14, Samantha Logic vs. Baylor, 2015 5, Bethany Doolittle vs. Baylor, 2015
Steals	5, Tangela Smith vs. Butler, 1996 7, Laurie Aaron vs. Old Dominion, 1993

TEAM	
Points FGs Made FG Attempts FG Percent 3FGs Made 3FG Attempts FTs Made FT Attempts FT Percent Rebounds Assists Blocks	98 vs. Illinois State, 2022 35, vs. Kentucky, 2021 75 vs. Alabama, 1994 61.8% vs. Tennessee Tech (34-of-55), 1989 16 vs. Louisville, 2023 35 vs. Louisville, 2023 28 vs. Tennessee, 1993 34 vs. Tennessee, 1993 95.2% vs. Illinois State (20-of 21), 2022 48 vs. Southern California, 1988 25 vs. Illinois State, 2022 8 vs. Virginia Tech, 2004
Steals	18 vs. S.F. Austin, 1988



FINAL BIG TEN STANDINGS

<u>Team</u>	Big Ten	Pct.	<u>Overall</u>	Pct.
Ohio State	16-2	.889	25-4	.862
Iowa	15-3	.833	26-4	.867
Indiana	15-3	.833	24-4	.857
Michigan State	12-6	.667	22-7	.759
Nebraska	11-7	.611	19-10	.655
Penn State	9-9	.500	18-11	.621
Michigan	9-9	.500	18-12	.600
Maryland	9-9	.500	17-12	.586
Illinois	8-10	.444	14-14	.500
Wisconsin	6-12	.333	13-15	.464
Minnesota	5-13	.278	15-14	.517
Purdue	5-13	.278	12-17	.414
Northwestern	4-14	.222	9-20	.310
Rutgers	2-16	.111	8-23	.258

NATIONAL RANKINGS

NAIIUNAL	KANKING5							
Associated Press	WBCA Coaches							
- March 11, 2024	- March 12, 2024							
1. South Carolina	1. South Carolina							
2. Iowa	2. Iowa							
3. USC	3. USC							
4. Stanford	4. Texas							
5. Texas	5. Stanford							
6. UCLA	6. LSU							
7. Ohio State	7. UConn							
8. LSU	8. UCLA							
9. Notre Dame	9. Ohio State							
10. UConn	10. Notre Dame							
11. NC State	11. NC State							
12. Oregon State	12. Gonzaga							
13. Virginia Tech	13. Virginia Tech							
14. Gonzaga	14. Oregon State							
15. Indiana	15. Indiana							
16. Kansas State	16. Kansas State							
17. Oklahoma	17. Colorado							
18. Colorado	18. Baylor							
19. Baylor	19. UNLV							
20. Utah	20. Oklahoma							
21. UNLV	21. Creighton							
22. Syracuse	22. Utah							
23. Creighton	23. Syracuse							
24. Louisville	24. Princeton							
25. Fairlfield	25. Louisville							
l	1							

RECORDS ARE MEANT TO BE BROKEN

- » Clark is the all-time leading scorer in NCAA men's and women's basketball.
- Stuelke put together one of the most prolific performances in Iowa WBB history against PSU on Feb. 8, 2024. She set the Carver-Hawkeye Arena record for points (47), field goals (17), field goal attempts (20), and free throw attempts (21).
- » The following week, Clark broke the NCAA's all-time leading scorer record, the single game program record, and CHA record with 49 against Michigan.
- » Clark is now lowa's all-time leader in; assists, scoring, field goals, free throws, and three pointers.
- Nowa's 64 points in the first half against Drake, broke its program record for the most points in a first half. (vs. Ohio, 1991)
- » lowa broke its program, Big Ten, and Williams Arena record for most 3-pointers made in one game against Minnesota on Feb. 28, 2024. (22)
- Clark notched her 29th Big Ten POW honor on March 4, 2024. She broke former Hawkeye, Megan Gustafson's Big Ten record. (23)
- » Clark broke Kelsey Plum's single season scoring record against West Virginia.
- » Iowa broke the Big Ten Tournament single game record with 15 against PSU.
- » Iowa broke the BTT single game record with 30 assists against Michigan.
- Clark is now the BTT all-time leading scorer.

AP NUGGETS

- » Iowa has 332 appearances in the AP Poll and the Hawkeyes rank 23rd for all-time appearances.
- > Iowa is 35-70 all-time against AP Top 10 teams.
- » Iowa is 100-156 all-time against AP Top 25 teams.
- » Clark is 11-8 against AP Top 10 teams in her career.
- » The Hawkeyes had the longest active streak spent in the AP Top 5 before falling out to No. 6 on Feb. 26, 2024.
- » Bluder, Jensen, Fitzgerald have had teams featured in 151 AP Poll appearances. 149 at lowa and two at Drake.

THE SHOW GOES ON

- » Iowa sold out every game this season.
- The Hawkeyes helped set the Big Ten Tournament attendance record with is first ever sellout of the Target Center in the tournament's history.
- » 22 of lowa women's basketball's 24 all-time sellout crowds inside Carver-Hawkeye Arena have happened in the last three seasons, with the other two coming in 1985 and 1988.
- » Against VT, it was the largest attended game in the state of North Carolina history for a women's basketball game ever. Northern Iowa sold out for the first time in its programs history.
- Against FGCU in the Gulfcoast Showase, the Hawkeyes helped break the all-time attendance record of 4,728 fans on site at Hertz Arena.
- Iowa has/will face sold out crowds at Northern Iowa, Iowa State, Wisconsin, Cleveland State, Rutgers, Purdue, Ohio State, Northwestern, Nebraska, Indiana, Minnesota, and Maryland.
- » lowa has been ranked in the national attendance top 10 each of the past four seasons with fans (2023, 2022, 2021, 2019). The No. 2 ranking last season is the highest in the Lisa Bluder era. (11,143)
- » Fifth highest first round attendance in NCAA Women's Basketball Championship history. Iowa owns three of the top five first round attendance numbers in NCAA Women's Basketball Championship history. (16,151 The Pit, New Mexico, 2003, 16,029 The Pit, New Mexico, 2004, 14,382 Carver, Iowa, 2022 and 2023, 14,324 Carver, Iowa, 2024)
- » At 14,914 fans per game this season, lowa has unofficially broke the Big Ten Conference single-season attendance average record (it will become official when the final NCAA statistics and attendance reports are issued after the season).

DID YOU KNOW?

- » Stuelke became the fifth Hawkeye since 2009 to have 650+ points and 350+ rebounds by the end of their sophomore seasons. (Ally Disterhoff, Caitlin Clark, Megan Gustafson, and Jamie Printy)
- Clark is the only player in the country averaging more than 26 ppg, 7.0 rpg, and 7.0 apg. Since 2009, Clark has averaged more than 25 ppg, 5 apg, and 5 rpg in all four seasons as Hawkeye, no other player has accomplished this feat. Middle Tennessee's Anastasia Hayes, is the only other player to do it in three consecutive seasons.
- » Pearl Moore played in the small college division of the AIAW and scored 4,061 points in her career. Moore played at Francis Marion College (1975-79).
- » If Iowa was to hold its 90.0+ ppg this year, they would set a program record.





2023-24 PHOTO ROSTER



#1 **Molly Davis** Fifth Year Guard



#2 **Taylor McCabe** Sophomore Guard



#3 **Sydney Affolter** Junior Guard



#4 **Kylie Feuerbach RS-Junior** Guard



#13 **Kennise Johnson** Freshman Guard



#20 **Kate Martin Grad Student** Guard



#22 **Caitlin Clark** Senior Guard



#23 Jada Gyamfi Sophomore Forward



#24 **Gabbie Marshall** Fifth Year Guard



#34 **AJ Ediger** Junior Foward



#35 **Ava Jones** Freshman Foward



#40 **Sharon Goodman RS-Junior** Center



#44 Addi O'Grady Junior Foward/Center



#45 **Hannah Stuelke** Sophomore Forward



Lisa Bluder **Head Coach**



Jan Jensen Associate Head Coach



Raina Harmon Assistant Coach



Abby Stamp Assistant Coach



Jenni Fitzgerald Special Assistant to the Head Coach



Tania Davis Director of



Hannah Bluder Director of Player Development Basketball Operations



Combined Statistics

Game Records											
Record	Overall	Home	Away	Neutral							
ALL GAMES	31-4	15-1	8-3	8-0							
CONFERENCE	15-3	9-0	6-3	0-0							
NON-CONFERENCE	16-1	6-1	2-0	8-0							

Score by Periods						
Team	1st	2nd	3rd	4th	ОТ	тот
Iowa	849	749	845	750	26	3219
Opponents	618	584	606	655	29	2492

Team Box Score

NI -	DI				Total		3-Poir	nt	F-Thro	w		Rebo	unds									
NO.	Player	GP-GS	MIN	AVG	FG-FGA	FG%	3FG-3FGA	3FG%	FT-FTA	FT%	OFF	DEF	TOT	AVG	PF	DQ	Α	то	BLK	STL	PTS	AVG
22	CLARK, Caitlin	35-35	1203:28	34.4	360-789	.456	181-477	.379	212-246	.862	13	244	257	7.3	68	0	307	170	18	63	1113	31.8
45	STUELKE, Hannah	31-28	748:52	24.2	176-277	.635	4-8	.500	80-129	.620	87	122	209	6.7	79	3	38	53	16	25	436	14.1
20	MARTIN, Kate	35-35	980:35	28.0	162-314	.516	46-121	.380	78-91	.857	48	189	237	6.8	55	0	86	64	19	30	448	12.8
3	AFFOLTER, Sydney	35-8	824:35	23.6	89-163	.546	20-51	.392	77-91	.846	78	153	231	6.6	60	1	82	30	16	39	275	7.9
1	DAVIS, Molly	30-27	728:34	24.3	69-128	.539	22-54	.407	24-28	.857	17	62	79	2.6	39	1	93	37	2	21	184	6.1
24	MARSHALL, Gabbie	34-34	981:27	28.9	70-190	.368	57-164	.348	5-10	.500	5	29	34	1.0	41	0	58	19	3	37	202	5.9
40	GOODMAN, Sharon	30-8	297:19	9.9	59-88	.670	0-0	.000	21-28	.750	27	64	91	3.0	41	2	9	26	18	8	139	4.6
44	O'GRADY, Addison	34-0	298:05	8.8	63-111	.568	0-0	.000	16-32	.500	19	44	63	1.9	49	1	14	19	16	3	142	4.2
2	MCCABE, Taylor	29-0	259:21	8.9	35-79	.443	35-75	.467	5-6	.833	1	22	23	0.8	13	0	20	10	3	4	110	3.8
4	FEUERBACH, Kylie	35-0	508:11	14.5	29-91	.319	20-68	.294	20-26	.769	12	36	48	1.4	40	0	32	27	6	25	98	2.8
34	EDIGER, AJ	21-0	97:45	4.7	16-25	.640	0-1	.000	8-12	.667	14	14	28	1.3	13	0	4	7	2	6	40	1.9
23	GYAMFI, Jada	19-0	79:08	4.2	11-25	.440	3-9	.333	0-0	.000	3	8	11	0.6	9	0	4	6	1	2	25	1.3
13	JOHNSON, Kennise	14-0	42:40	3.0	2-6	.333	0-3	.000	3-4	.750	0	4	4	0.3	5	0	3	2	0	1	7	0.5
Tea	m										62	89	151					12				
Tot	al	35	7050		1141-2286	.499	388-1031	.376	549-703	.781	386	1080	1466	41.9	512	8	750	482	120	264	3219	92.0
Op	ponents	35	7050		916-2307	.397	275-902	.305	385-519	.742	374	826	1200	34.3	682	16	499	508	101	249	2492	71.2

Team Statistics

	IOWA	OPF
Scoring	3219	2492
Points per game	92.0	71.2
Scoring margin	+20.8	-
Field goals-att	1141-2286	916-2307
Field goal pct	.499	.397
3 point fg-att	388-1031	275-902
3-point FG pct	.376	.305
3-pt FG made per game	11.1	7.9
Free throws-att	549-703	385-519
Free throw pct	.781	.742
F-Throws made per game	15.7	11.0
Rebounds	1466	1200
Rebounds per game	41.9	34.3
Rebounding margin	+7.6	-
Assists	750	499
Assists per game	21.4	14.3
Turnovers	482	508
Turnovers per game	13.8	14.5
Turnover margin	+0.7	-
Assist/turnover ratio	1.6	1.0
Steals	264	249
Steals per game	7.5	7.1
Blocks	120	101
Blocks per game	3.4	2.9
Winning streak	8	-
Home win streak	14	-
Attendance	238620	148723
Home games-Avg/Game	16-14914	11-13520
Neutral site-Avg/Game	-	8-12052

Team Results

Date	Opponent		Score	Att.
11/06/2023	FDU	W	102-46	14998
11/09/2023	vs Virginia Tech	W	80-76	15196
11/12/2023	at UNI	l w	94-53	6790
11/16/2023	Kansas St.	L	58-65	14998
11/19/2023	Drake	w	113-90	14998
11/24/2023	vs Purdue Fort Wayne	W	98-59	3313
11/25/2023	vs FGCU	W	100-62	4257
11/26/2023	vs Kansas St.	W	77-70	3007
12/02/2023	Bowling Green	w	99-65	14998
12/06/2023	at Iowa St.	W	67-58	14267
12/10/2023	at Wisconsin	l w	87-65	14252
12/16/2023	vs Cleveland St.	W	104-75	14786
12/21/2023	Loyola Chicago	l w	98-69	14998
12/30/2023	Minnesota	W	94-71	14998
01/02/2024	Michigan St.	l w	76-73	14998
01/05/2024	at Rutgers	W	103-69	8000
01/10/2024	at Purdue	w	96-71	14876
01/13/2024	Indiana	W	84-57	14998
01/16/2024	Wisconsin	W	96-50	14998
01/21/2024	at Ohio St.	Lot	92-100	18660
01/27/2024	Nebraska	W	92-73	14998
01/31/2024	at Northwestern	W	110-74	7039
02/03/2024	at Maryland	W	93-85	17950
02/08/2024	Penn St.	W	111-93	14998
02/11/2024	at Nebraska	L	79-82	15042
02/15/2024	Michigan	W	106-89	14998
02/22/2024	at Indiana	L	69-86	17222
02/25/2024	Illinois	W	101-85	14998
02/28/2024	at Minnesota	W	108-60	14625
03/03/2024	Ohio St.	W	93-83	14998
03/08/2024	vs Penn St.	W	95-62	18575
03/09/2024	vs Michigan	W	95-68	18746
03/10/2024	vs Nebraska	Wot	94-89	18534
03/23/2024	Holy Cross	W	91-65	14324
03/25/2024	West Virginia	W	64-54	14324



Big Ten Statistics

Game Records											
Record	Overall	Home	Away	Neutral							
ALL GAMES	15-3	9-0	6-3	0-0							
CONFERENCE	15-3	9-0	6-3	0-0							
NON-CONFERENCE	0-0	0-0	0-0	0-0							

Score by Periods						
Team	1st	2nd	3rd	4th	ОТ	тот
Iowa	436	397	455	393	9	1690
Opponents	324	318	339	368	17	1366

Team Box Score

	III BOX SCOIC	1												_								
No	Player				Total		3-Poir	nt	F-Thro	ow		Rebo	unds									
IVO.	riayei	GP-GS	MIN	AVG	FG-FGA	FG%	3FG-3FGA	3FG%	FT-FTA	FT%	OFF	DEF	тот	AVG	PF	DQ	Α	то	BLK	STL	PTS	AVG
22	CLARK, Caitlin	18-18	636:57	35.4	192-421	.456	106-267	.397	109-123	.886	4	127	131	7.3	38	0	169	95	12	33	599	33.3
45	STUELKE, Hannah	17-16	450:48	26.5	105-165	.636	1-3	.333	46-83	.554	47	65	112	6.6	46	2	30	28	9	16	257	15.1
20	MARTIN, Kate	18-18	537:46	29.9	86-174	.494	26-71	.366	41-47	.872	21	106	127	7.1	34	0	48	35	4	17	239	13.3
3	AFFOLTER, Sydney	18-1	408:36	22.7	43-77	.558	9-22	.409	35-38	.921	41	75	116	6.4	32	1	40	17	10	12	130	7.2
1	DAVIS, Molly	18-17	420:44	23.4	44-77	.571	17-36	.472	14-16	.875	9	35	44	2.4	27	1	53	18	1	12	119	6.6
24	MARSHALL, Gabbie	18-18	532:13	29.6	40-97	.412	32-84	.381	1-2	.500	2	13	15	0.8	23	0	29	7	1	18	113	6.3
2	MCCABE, Taylor	14-0	99:25	7.1	17-30	.567	17-29	.586	3-4	.750	0	9	9	0.6	5	0	13	2	1	2	54	3.9
44	O'GRADY, Addison	18-0	138:57	7.7	31-60	.517	0-0	.000	5-13	.385	9	21	30	1.7	26	1	5	9	8	1	67	3.7
4	FEUERBACH, Kylie	18-0	229:54	12.8	17-45	.378	12-36	.333	7-11	.636	7	18	25	1.4	21	0	16	13	3	12	53	2.9
34	EDIGER, AJ	12-0	45:07	3.8	8-12	.667	0-0	.000	7-10	.700	6	10	16	1.3	2	0	2	2	0	3	23	1.9
40	GOODMAN, Sharon	15-2	84:55	5.7	13-20	.650	0-0	.000	2-4	.500	6	16	22	1.5	14	0	4	10	7	3	28	1.9
13	JOHNSON, Kennise	6-0	16:01	2.7	1-2	.500	0-1	.000	3-4	.750	0	1	1	0.2	2	0	1	0	0	0	5	0.8
23	GYAMFI, Jada	8-0	23:37	3.0	1-8	.125	1-4	.250	0-0	.000	0	2	2	0.3	3	0	0	3	0	1	3	0.4
Tea	im										30	35	65					5				
Tot	:al	18	3625		598-1188	.503	221-553	.400	273-355	.769	182	533	715	39.7	273	5	410	244	56	130	1690	93.9
Op	ponents	18	3625		504-1199	.420	131-423	.310	227-303	.749	197	442	639	35.5	345	6	267	259	57	133	1366	75.9

Team Statistics

	IOWA	OPF
Scoring	1690	1366
Points per game	93.9	75.9
Scoring margin	+18.0	-
Field goals-att	598-1188	504-1199
Field goal pct	.503	.420
3 point fg-att	221-553	131-423
3-point FG pct	.400	.310
3-pt FG made per game	12.3	7.3
Free throws-att	273-355	227-303
Free throw pct	.769	.749
F-Throws made per game	15.2	12.6
Rebounds	715	639
Rebounds per game	39.7	35.5
Rebounding margin	+4.2	-
Assists	410	267
Assists per game	22.8	14.8
Turnovers	244	259
Turnovers per game	13.6	14.4
Turnover margin	+0.8	-
Assist/turnover ratio	1.7	1.0
Steals	130	133
Steals per game	7.2	7.4
Blocks	56	57
Blocks per game	3.1	3.2
Winning streak	3	-
Home win streak	9	-
Attendance	134982	127666
Home games-Avg/Game	9-14998	9-14185
Neutral site-Avg/Game	-	0-0

Team Results

Date	Opponent		Score	Att.		
12/10/2023	at Wisconsin	w	87-65	14252		
12/30/2023	Minnesota	w	94-71	14998		
01/02/2024	Michigan St.	w	76-73	14998		
01/05/2024	at Rutgers	w	103-69	8000		
01/10/2024	at Purdue	w	96-71	14876		
01/13/2024	Indiana	w	84-57	14998		
01/16/2024	Wisconsin	w	96-50	14998		
01/21/2024	at Ohio St.	Lot	92-100	18660		
01/27/2024	Nebraska	w	92-73	14998		
01/31/2024	at Northwestern	w	110-74	7039		
02/03/2024	at Maryland	w	93-85	17950		
02/08/2024	Penn St.	w	111-93	14998		
02/11/2024	at Nebraska	L	79-82	15042		
02/15/2024	Michigan	w	106-89	14998		
02/22/2024	at Indiana	L	69-86	17222		
02/25/2024	Illinois	w	101-85	14998		
02/28/2024	at Minnesota	w	108-60	14625		
03/03/2024	Ohio St.	W	93-83	14998		





Team Leaders

P	oi	'n	ts

##	Player	G	Pts	Pts/G
		G	r L S	PLS/G
22	Clark, Caitlin	35	1113	31.8
20	Martin, Kate	35	448	12.8
45	Stuelke, Hannah	31	436	14.1
3	Affolter, Sydney	35	275	7.9
24	Marshall, Gabbie	34	202	5.9
1	Davis, Molly	30	184	6.1
44	O'Grady, Addison	34	142	4.2
40	Goodman, Sharon	30	139	4.6
2	McCabe, Taylor	29	110	3.8
4	Feuerbach, Kylie	35	98	2.8
34	Ediger, AJ	21	40	1.9
23	Gyamfi, Jada	19	25	1.3
13	Johnson, Kennise	14	7	0.5

Field Goal Percentage

	u courrercentage	:		
##	Player	FG	Att	Pct
40	Goodman, Sharon	59	88	.670
34	Ediger, AJ	16	25	.640
45	Stuelke, Hannah	176	277	.635
44	O'Grady, Addison	63	111	.568
3	Affolter, Sydney	89	163	.546
1	Davis, Molly	69	128	.539
20	Martin, Kate	162	314	.516
22	Clark, Caitlin	360	789	.456
2	McCabe, Taylor	35	79	.443
23	Gyamfi, Jada	11	25	.440
24	Marshall, Gabbie	70	190	.368
13	Johnson, Kennise	2	6	.333
4	Feuerbach, Kylie	29	91	.319

Scoring Average

##	Player	G	Pts	Pts/G
22	Clark, Caitlin	35	1113	31.8
45	Stuelke, Hannah	31	436	14.1
20	Martin, Kate	35	448	12.8
3	Affolter, Sydney	35	275	7.9
1	Davis, Molly	30	184	6.1
24	Marshall, Gabbie	34	202	5.9
40	Goodman, Sharon	30	139	4.6
44	O'Grady, Addison	34	142	4.2
2	McCabe, Taylor	29	110	3.8
4	Feuerbach, Kylie	35	98	2.8
34	Ediger, AJ	21	40	1.9
23	Gyamfi, Jada	19	25	1.3
13	Johnson, Kennise	14	7	0.5

Field Goal Attempts

##	Player	G	Att	Att/G
22	Clark, Caitlin	35	789	22.5
20	Martin, Kate	35	314	9.0
45	Stuelke, Hannah	31	277	8.9
24	Marshall, Gabbie	34	190	5.6
3	Affolter, Sydney	35	163	4.7

Field Goals Made

##	Player	G	Made	Made/G
22	Clark, Caitlin	35	360	10.3
45	Stuelke, Hannah	31	176	5.7
20	Martin, Kate	35	162	4.6
3	Affolter, Sydney	35	89	2.5
24	Marshall, Gabbie	34	70	2.1





Game Highs

lowa - Gan	ne Highs
------------	----------

lowa - Game Highs			
POINTS	113		Drake (11/19/2023)
	111		Penn St. (02/08/2024)
	110		at Northwestern (01/31/2024)
	108		at Minnesota (02/28/2024)
	106		Michigan (02/15/2024)
FIELD GOALS MADE	45		Drake (11/19/2023)
	42		at Minnesota (02/28/2024)
	42		Bowling Green (12/02/2023)
FIELD GOAL ATTEMPTS	78		at Maryland (02/03/2024)
	74		vs Nebraska (N) (03/10/2024)
FIELD GOAL PERCENTAGE	.667	(42-63)	Bowling Green (12/02/2023)
	.643	(45-70)	Drake (11/19/2023)
3 PT FG MADE	22		at Minnesota (02/28/2024)
	20		vs FGCU (N) (11/25/2023)
3 PT FG ATTEMPTS	44		vs Penn St. (N) (03/08/2024)
	39		at Minnesota (02/28/2024)
3 PT FG PERCENTAGE	.606	(20-33)	vs FGCU (N) (11/25/2023)
	.564	(22-39)	at Minnesota (02/28/2024)
FREE THROWS MADE	32		Penn St. (02/08/2024)
	26		vs Penn St. (N) (03/08/2024)
	26		vs Cleveland St. (N) (12/16/2023)
FREE THROW ATTEMPTS	43		Penn St. (02/08/2024)
	30		West Virginia (03/25/2024)
	30		vs Penn St. (N) (03/08/2024)
FREE THROW PERCENTAGE	1.000	(8-8)	vs Michigan (N) (03/09/2024)
	.933	(14-15)	at lowa St. (12/06/2023)
REBOUNDS	53		at UNI (11/12/2023)
	51		at Rutgers (01/05/2024)
	51		Loyola Chicago (12/21/2023)
ASSISTS	30		vs Michigan (N) (03/09/2024)
	30		at Minnesota (02/28/2024)
STEALS	17		Wisconsin (01/16/2024)
	16		Drake (11/19/2023)
BLOCKED SHOTS	8		vs Purdue Fort Wayne (N) (11/24/2023)
	7		vs Nebraska (N) (03/10/2024)
TURNOVERS	24		vs FGCU (N) (11/25/2023)
	19		vs Cleveland St. (N) (12/16/2023)
FOULS	24		at UNI (11/12/2023)
	23		at Ohio St. (01/21/2024)





Season Bests

Plaver	Points	3-Pointers	Rebounds	Assists	Blocks	Steals
#1 Molly Davis	18, vs. IU	3, vs. UMD	7, vs. MSU	8, vs. OSU	1, vs. FDU	2, vs. ISU
#2 Taylor McCabe	18, vs. FGCU	6, vs. FGCU	3, vs. FDU	3, vs. NU	1, vs. Drake	1, vs. FGCU
#3 Sydney Affolter	18, vs. PSU	3, vs. FGCU	14, vs. VT	8, vs. UM	3, vs. PSU	4, vs. Drake
#4 Kylie Feuerbach	13, vs. Minn.	4, vs Minn.	4, vs. PFW	3, vs. PSU	1, vs. VT	4, vs. OSU
#13 Kennise Johnson	4, vs. UW	-	1, vs. PFW	2, vs. FGCU	-	1, vs. FDU
#20 Kate Martin	25, vs. Drake	4, vs. UW	16, vs. PSU	6, vs. FGCU	3, vs. PFW	3, vs. ISU
#22 Caitlin Clark	49, vs. UM	9, vs. CSU	17, vs. LUC	15, vs. PSU	2, vs BG	7, vs. Drake
#23 Jada Gyamfi	7, vs. BG	1, vs. PFW	2, vs. PFW	1, vs. FDU	1, vs. PFW	1, vs. UNI
#24 Gabbie Marshall	17, vs. UNI	5, vs. UNI	3, vs. K-State	4, vs. Minn.	l, vs. PSU	4, vs. UW
#34 AJ Ediger	8, vs. NU	-	4, vs. FGCU	1, vs. NU	1, vs. PFW	2, vs. NU
#40 Sharon Goodman	19, vs. FDU	-	11, vs. BG	2, vs. BG	4, vs. ISU	1, vs. K-State
#44 Addison O'Grady	14, vs. HC	-	7, vs. UMD	3, vs. FDU	2, vs. PFW	1, vs. FDU
#45 Hannah Stuelke	47, vs. PSU	1, vs. FDU	13, vs. CSU	4, vs. Rutgers	4, vs. WVU	3, vs. MSU

BOLD - set career best during current season

^-- set school single-game record





The Last Time..

The Last Time a Player . . .

Had 30 or more points

Iowa - - 49, Caitlin Clark, vs. Michigan (2/15/24)*^ Opponent - - 33, Cotie McMahon, Ohio State, 1/21/24

Made at least 80% of her FGA (10 att.)

Iowa -- .900 (9-10), Hannah Stuelke vs. FDU, 11/6/23 Opponent -- .800 (8-10), Mackenzie Holmes, Indiana, 2/26/23

Made 100% of her FTA (10 att.)

Iowa - - 1.000 (12-12), Caitlin Clark, vs. Nebraska, 1/16/22 Opponent - - 1.000 (10-10), Leigha Brown, Michigan, 2/25/21

Had 15 or more rebounds

Iowa -- 17, Caitlin Clark, vs. Loyola Chicago, 12/21/23 Opponent -- 17, Kendall Bostic, Illinois, 2/25/24

Had 10 or more assists

Iowa - - 15, Caitlin Clark, vs. Penn State, 2/8/24 Opponent - - 13, Jaz Shelley, Nebraska, 3/10/24

Had 5 or more blocks

Iowa - - 8, Amanda Ollinger, vs. Maryland, 1/9/20 Opponent - - 5, Mackenzie Holmes, Indiana, 2/7/21

Had 5 or more steals

Iowa - - 7, Caitlin Clark, vs. Drake, 11/19/23 Opponent - - 5, Deja Winters, Minnesota, 2/9/22

The Last Time A Team . . .

Scored 100 or more points

Iowa - - 113 vs. Drake, 11/19/23 Opponent - - 102, LSU 4/2/23

Scored 40 or fewer points

Iowa - - 40, vs. Illinois, 2/10/77 Opponent - - 34, vs. Southern U, 11/7/22

Won an overtime game

Iowa -- 94-89, vs. Nebraska BTT, 3/10/24 Opponent -- 100-92, at Ohio State, 1/21/24

Made at least 60% of its FGA (20 att.)

Iowa - - .667 (42-63), vs. Drake, 11/19/23 Opponent - - .612 (41-67), Maryland, 2/23/21

Made at least 50% of its 3-pt. FGA (8 att.)

Iowa - - .606 (20-33), vs. FGCU (9/25/23) Opponent - - .588 (10-17), Maryland 2/21/23

Made at least 90% of its FTA (10 att.)

Iowa - - .933 (14-15), vs. Iowa State, 12/6/23 Opponents - .941 (16-17), Indiana, 2/26/23

* - Carver-Hawkeye Arena record ^ - school record

IOWA RECORD WHEN...

Playing at home:	8-3
Leading at the half:	2-1
Wearing white	12-2 2-1
Scoring 90+ points Scoring 80-89 points: Scoring 70-79 points: Scoring 60-69 points: Scoring 59 or fewer points:	3-0 2-1 2-1
Allowing 80+ points: Allowing 70-79 points: Allowing 60-69 points: Allowing 59 or fewer points:	8-0 9-1
Shooting at least 50% FG:Shooting less than 50% FG:	20-0 11-4
Shooting at least 40% 3-pt. FG:Shooting less than 40% 3-pt. FG:	16-0 15-4
Shooting at least 80% FT:	15-1 16-3
Most 1st half points:	
Fewest opponent 1st half points:Fewest opponent 2nd half points:	
Iowa has more rebounds:	6-3
Iowa has more assists:	5-2
Iowa has fewer turnovers:	12-3
Iowa has more steals:	12-3
Playing on Sunday: Playing on Monday: Playing on Tuesday: Playing on Wednesday: Playing on Friday: Playing on Saturday: Playing on Saturday:	2-0 4-0 4-2 3-0
Playing on Monday:	2-0 4-0 4-2 3-0 9-0 2-0 1-0 2-1 1-0 4-1





Season Highs And Lows/Specialty Statistics

CATEGORY		IOWA	OPPONENTS
<u>Pnints</u>	High	113, Drake	100, @ Ohio State
	Low	58, Kansas State	46, FDU
FG Made	High	45, Drake	35, Michigan/@ Ohio State
	Low	17, West Virginia	16, @ UNI
FG Att.	High	78, @ Maryland	81, Penn State
	Low	47, West Virginia	54, Indiana
FG%	High	66.7, Bowling Green	51.6, Indiana
	Low	34.9, @ Iowa State	25.0, @ UNI
3FG Made	High	22, @ Minnesota	14, vs. Nebraska BTT/Ohio State
	Low	2, Kansas State	3, @ UNI
3FG Att.	High	44, vs. Penn State BTT	40, Penn State
	Low	17, Bowling Green	17, vs. Cleveland State
3FG%	High	60.6, vs. FGCU	58.8, vs. Cleveland State
	Low	9.5, Kansas State	10.5, @ UNI
FTM	High	32, Penn State	22, Penn State
	Low	2, @ Minnesota	3, FDU/West Virginia
<u>FTA</u>	High	43, Penn State	33, @ UNI
	Low	3, @ Minnesota	5, Michigan State/West Virginia
FT% (min. 10)	High	100, vs. Michigan BTT	100, vs. Purdue-Fort Wayne
	Low	59.1, Minnesota	36.4, vs. Kansas State
Off. Reb.	High	19, vs. Penn State BTT/vs. Cleveland State	18, Penn State
	Low	4, Nebraska	3, Loyola-Chicago
<u>Def. Reh.</u>	High	44, @ UNI	34, Indiana
	Low	20, Michigan	12, vs. FGCU
Total Reb.	High	53, @ UNI	45, Nebraska
	Low	26, Drake	20, @ UNI
Assists	High	30, vs. Michigan BTT/@Minnesota	28, vs. Nebraska BTT
	Low	7, West Virginia	4, @ UNI
Steals	High	17, Wisconsin	13, vs. FGCU
	Low	3, @ Purdue/Michigan	2, vs. Virginia Tech/@ Northwestern
Blocks	High	8, vs. Purdue-Fort Wayne	9, Indiana
	Low	O, @ Minnesota	O, vs. FGCU/Minnesota/Nebraska
Turnovers	High	24, vs. FGCU	28, Wisconsin
	Low	5, @ Northwestern	7, @ Northwestern
Fouls	High	24, @ UNI	31, Penn State
	Low	8, FDU	10, Drake

		Pts. Off	Pts. in	2nd	Fast
		TO's	Paint	Chance	Break
Date	Opponent	IA-Opp.	IA-Opp.	IA-Opp.	IA-Opp.
11/6	FÖÜ	23-7	66-16	13-4	20-1
11/9	vs. #8/5 Virginia Tech	12-19	42-20	10-13	21-0
11/12	at UNI	11-11	40-24	18-8	20-1
11/16	RV/RV Kansas St.	5-14	30-32	9-18	4-2
11/19	RV/NR Drake	29-14	60-52	11-15	29-17
11/24	vs. Purdue Fort Wayne	24-11	44-18	19-7	4-2
11/25	vs. FGCU	19-30	30-24	8-9	3-6
11/26	vs. #16/22 Kansas St.	9-7	30-38	10-5	6-0
12/2	Bowling Green	20-12	72-28	14-7	19-9
12/6	Iowa State	13-9	20-24	8-13	7-0
12/10	Wisconsin	21-23	46-36	14-13	15-11
12/16	vs. NR/RV Cleveland St.	20-19	44-22	20-2	16-13
12/21	Loyola Chicago	33-10	56-24	14-1	25-19
12/30	RV/NR Minnesota	16-20	48-42	15-7	17-4
1/2	RV/NR Michigan St.	15-22	38-46	8-9	16-14
1/5	at Rutgers	18-12	58-36	16-13	23-17
1/10	at Purdue	11-16	36-20	17-6	9-0
1/13	#14/13 Indiana	16-11	28-30	4-4	15-8
1/16	Wisconsin	42-14	26-20	13-10	10-7
1/21	at #18/15 Ohio State	10-18	38-44	9-12	17-4
1/27	Nebraska	17-12	36-20	8-14	20-11
1/31	at Northwestern	11-8	50-24	14-8	19-10
2/3	at Maryland	10-19	44-34	17-7	13-18
2/8	Penn State	16-18	56-30	16-9	14-18
2/11	at Nebraska	14-11	40-34	4-17	7-6
2/15	Michigan	26-7	32-56	13-14	25-7
2/22	at #14/16 Indiana	13-16	40-34	5-13	25-12
2/25	Illinois	19-10	38-38	15-10	19-15
2/28	at Minnesota	14-13	40-22	7-6	30-1
3/3	#2/2 Ohio State	17-13	42-28	12-10	19-9
3/8	Penn State	30-5	22-22	14-6	17-12
3/9	Michigan	25-11	54-16	8-6	16-9
3/10	Nebraska	12-12	38-32	18-16	14-7
3/23	Holy Cross	12-12	40-20	16-9	13-3
3/25	West Virginia	7-19	24-24	9-9	6-13
	Total	610-485	1448-1046	426-330	553-280
	Average	17.4-13.9	41.4-29.9	12.2-9.4	15.8-8.0

IOWA AND OPPONENT INDIVIDUAL SEASON HIGH PERFORMANCES

CATEGORY		IOWA		OPPONENTS
Points	Caitlin Clark vs. Michigan	49	Cotie McMahon vs. Iowa	33
FG Made	Hannah Stuelke vs. Penn State	17	Cotie McMahon vs. Iowa	12
FG Att.	Caitlin Clark vs. MSU	34	Georgia Amoore vs. Iowa	23
3-Point FG Made	Caitlin Clark vs. CSU	9	Georgia Amoore vs. Iowa	7
3-Point FG Att.	Caitlin Clark vs. MSU	20	Georgia Amoore vs. Iowa	14
FT Made	Caitlin Clark vs. Ohio State	14	Ashley Owusu vs. Iowa	10
FT Att.	Hannah Stuelke vs. Penn State	21	Cotie McMahon vs. Iowa	14
Total Rebounds	Caitlin Clark vs. LUC	17	Kendall Bostic vs. Iowa	17
Assists	Caitlin Clark vs. Penn State	15	Jaz Shelley vs. Iowa	13
Steals	Caitlin Clark vs. Drake	7	Amaya Battle vs. Iowa	5
Blocks	Sharon Goodman vs. Iowa State	4	Caitlyn Harper vs. Iowa	4





— @IOWAWBB STATS

FDU -	46		Rec	ord: 0-1															_			
				FG	3P	FT	Re	bou	nds	Fo	uls	TP	ΔS	то	ст	Blo	cks	+/-		Shootii	ng By Pe	eriod
NO.	Name		Min	M-A	M-A	M-A	OR	DR	TOT	PF	FD		70		٥.	BS	BA	T/-	1 st	FG%	7-16	43.8
20	Teneisia Brown	F	27:16	4-12	0-0	2-4	0	3	3	3	2	10	0	1	2	2	0	-44		3PT%	3-7	42.9
45	Lilly Parke	F	19:27	4-13	3-9	0-0	3	2	5	4	1	11	1	2	0	0	0	-38		FT%	0-0	0
2	Wilma Sorensen	G	09:20	0-1	0-0	0-0	1	1	2	1	0	0	0	2	0	0	0	-20	2 nd	FG%	2-12	16.7
11	Abby Conklin	G	24:10	0-5	0-3	0-0	0	2	2	2	1	0	1	2	0	0	0	-38		3PT%	1-6	16.7
13	Abaigeal Babore	G	29:57	2-4	2-4	0-0	0	6	6	2	0	6	0	2	0	0	0	-50		FT%	2-4	50
0	Ciera Cevallos		24:57	3-9	1-3	0-0	1	0	1	3	1	7	3	3	0	0	1	-43	3 rd	FG%	5-16	31.3
3	Bella Toomey		18:02	3-4	0-0	1-2	1	5	6	1	2	7	1	3	1	0	0	-15		3PT%	3-8	37.5
1	Staci Williams		10:46	1-4	0-2	0-0	0	2	2	0	0	2	1	0	0	0	0	-3		FT%	0-0	0
14	Nickie Carter		11:27	1-6	1-6	0-0	0	2	2	0	1	3	1	1	1	0	0	-11	4th	FG%	4-18	22.2
4	Mia Andrews		05:30	0-1	0-1	0-0	0	1	1	1	0	0	0	1	1	0	0	-8		3PT%	0-7	0.0
33	Allie McGinn		08:17	0-0	0-0	0-0	0	0	0	3	0	0	2	0	1	0	0	-3		FT%	1-2	50
21	Rebecca Osei-Owusu		05:22	0-2	0-0	0-0	1	0	1	1	0	0	1	0	0	0	1	-11	GM	IFG%	18-62	29.0
22	Jada Elston		03:48	0-1	0-0	0-0	0	1	1	0	0	0	0	0	0	0	0	3		3PT%	7-28	25.0
10	Dominique Garcia Blackwood		01:40	0-0	0-0	0-0	0	0	0	0	0	0	0	0	0	0	0	1		FT%	3-6	50.0
Tean	1						2	1	3			0		1				_		Dead	Ball Rebo	ounds: 3
Tota	ls			18-62	7-28	3-6	9	26	35	21	8	46	11	18	6	2	2	-56				
													T	echr	nical	Fou	ls::N	ONE				

7-16 3-7 0-0 2-12	43.8% 42.9% 0%
0-0	0%
2-12	
	16.7%
1-6	16.7%
2-4	50%
5-16	31.3%
3-8	37.5%
0-0	0%
4-18	22.2%
0-7	0.0%
1-2	50%
18-62	29.0%
7-28	25.0%
3-6	50.0%
	2-4 5-16 3-8 0-0 4-18 0-7 1-2 18-62 7-28

		_																		
a - 80		Re	cord: 2-	_	-	ъ.			F-						DI.	-te-		Ob.	-# P-	Destant
). Name		Min	FG M-A	3P M-A	FT M-A			nds		uls FD	TP	AS	то	ST	BIO	cks BA	+/-	1st FG9	oting By	
	_					-		-				_	_	_		DA.	7			
5 Hannah Stuelke	F	17:20	6-8	0-0	0-0	1	3	4	5	0	12	0	2	1	0	1		3PT		
Molly Davis	G	15:58	0-2	0-0	0-0	1	1	2	2	0	0	2	0	1	0	0	2	FT%		
Kate Martin	G	23:18	4-9	0-1	2-2	0	1	1	2	2	10	1	2	1	0	0	-5	2 nd FG9	6 6-16	37.5%
2 Caitlin Clark	G	40:00		5-16	13-17	0	8	8	2	16	44	6	1	0	1	3	4	3PT	% 0-6	0.0%
Gabbie Marshall	G	37:45	0-6	0-6	0-0	0	1	1	1	2	0	1	2	2	0	0	9	FT%	6-8	75%
Sydney Affolter		25:50	1-4	0-1	0-0	4	10	14	1	0	2	0	1	2	0	1	3	3rd FG9	6 6-16	37.5%
Sharon Goodman		22:34	2-4	0-0	0-0	2	1	3	3	1	4	0	2	0	0	1	-4	3РТ	% 3-5	60.0%
Kylie Feuerbach		17:08	2-4	1-2	3-3	2	1	3	2	3	8	1	1	1	1	0	3	FT%	5-5	100%
3 Jada Gyamfi		00:06	0-0	0-0	0-0	0	0	0	0	0	0	0	0	0	0	0	1	4th FG9	6 9-13	69.2%
am						5	6	11			0		1					3PT	% 2-6	33.3%
tals			28-68	6-26	18-22	15	32	47	18	24	80	11	12	8	2	6	4	FT%	7-9	77.8%
												Τe	chni	cal	Foul	s::N	ONE	GM FG9	6 28-6	8 41.2%
																		3PT	% 6-26	3 23.1%
																		FT%	18-2	2 81.8%
																		De	ad Ball R	ebounds: 2, (
iinia Tech - 76		Re	cord: 1-	1																

owa -	- 102		Re	cord: 1-	0													
				FG	3P	FT	Re	bou	ınds	Fo	uls	TP		то	от.	Blo	cks	+
NO.	Name		Min	M-A	M-A	M-A	OR	DR	TOT	PF	FD	IP	AS	10	51	BS	ВА	+
45	Hannah Stuelke	F	18:34	9-10	1-2	3-3	4	5	9	0	6	22	2	2	2	0	0	4
40	Sharon Goodman	С	16:03	7-8	0-0	5-5	1	3	4	1	3	19	0	0	0	1	0	3
20	Kate Martin	G	19:21	3-6	0-2	2-2	1	3	4	0	2	8	3	1	1	0	1	4
22	Caitlin Clark	G	23:39	11-17	4-9	2-3	0	7	7	1	3	28	10	0	2	0	0	5
24	Gabbie Marshall	G	21:29	0-3	0-3	0-0	0	0	0	0	0	0	2	1	2	0	0	4
1	Molly Davis		20:28	1-3	0-1	1-2	1	4	5	2	2	3	4	1	0	1	0	1
44	Addison O'Grady		20:25	4-9	0-0	1-3	2	2	4	2	2	9	3	0	1	0	1	1
2	Taylor McCabe		16:35	0-5	0-4	0-0	0	3	3	0	0	0	0	2	0	0	0	
3	Sydney Affolter		14:27	4-6	1-3	2-3	1	5	6	1	3	11	2	0	1	0	0	1
4	Kylie Feuerbach		17:26	0-3	0-2	0-0	1	1	2	1	0	0	1	0	2	0	0	
13	Kennise Johnson		03:49	0-1	0-1	0-0	0	0	0	0	0	0	0	0	1	0	0	١.
23	Jada Gyamfi		07:44	1-2	0-1	0-0	0	0	0	0	0	2	1	0	0	0	0	1
Tear	n						0	2	2			0		0				
Tota	ls			40-73	6-28	16-21	11	35	46	8	21	102	28	7	12	2	2	5
													Te	chni	ical	Foul	s::N	OI

+/-		Shooti	ng By Pe	riod
+/-	1 st	FG%	14-21	66.7%
48		3PT%	3-7	42.9%
31		FT%	4-6	66.7%
43	2 nd	FG%	10-20	50.0%
53		3PT%	1-8	12.5%
45		FT%	4-4	100%
19	3 rd	FG%	10-18	55.6%
16	Ш	3PT%	1-7	14.3%
7		FT%	4-5	80%
15	4 th	FG%	6-14	42.9%
7		3PT%	1-6	16.7%
-4		FT%	4-6	66.7%
0	GM	FG%	40-73	54.8%
		3PT%	6-28	21.4%
56	П	FT%	16-21	76.2%

				FG	3P	FT	Re	bou	nds	Fo	uls	TP	•	то	от.	Blo	cks	,
NO.	Name		Min	M-A	M-A	M-A	OR	DR	тот	PF	FD	IP	AS	10	51	BS	BA	+/-
4	Rose Micheaux	F	07:03	0-1	0-0	0-0	0	1	1	0	0	0	0	1	0	0	0	-9
33	Elizabeth Kitley	C	39:39	7-16	0-0	2-2	5	11	16	1	6	16	3	2	1	3	0	-4
5	Georgia Amoore	G	39:58	10-23	7-14	4-4	0	1	1	3	4	31	3	3	0	0	0	-4
11	Matilda Ekh	G	31:16	3-11	1-7	0-0	3	4	7	4	4	7	3	1	1	0	0	5
22	Cayla King	G	17:41	2-9	2-6	0-0	0	0	0	4	1	6	1	1	0	1	1	-2
20	Olivia Summiel		33:16	1-7	0-4	0-0	1	7	8	3	1	2	0	1	0	1	1	-3
1	Carleigh Wenzel		17:24	4-4	2-2	1-2	0	1	1	5	2	11	0	1	0	1	0	7
10	Carys Baker		13:22	1-1	1-1	0-0	0	0	0	4	0	3	0	2	0	0	0	-10
13	Clara Strack		00:21	0-0	0-0	0-0	1	0	1	0	0	0	0	0	0	0	0	0
eam	1						3	2	5			0		0				
otal	ls			28-72	13-34	7-8	13	27	40	24	18	76	10	12	2	6	2	-4
						•							т	echr	nical	Fou	ls::N	ON

		Shooti	ng By Pe	eriod
-	1 st	FG%	7-18	38.9%
9		3PT%	3-9	33.3%
1		FT%	1-1	100%
1	2 nd	FG%	4-14	28.6%
;		3PT%	2-7	28.6%
2		FT%	4-5	80%
3	3 rd	FG%	6-18	33.3%
- 1		зрт%	2-6	33.3%
0		FT%	2-2	100%
)	4 th	FG%	11-22	50.0%
_		зрт%	6-12	50.0%
ŀ		FT%	0-0	0%
ΝE	GM	FG%	28-72	38.9%
		зрт%	13-34	38.2%
		FT%	7-8	87.5%
		Dead	Ball Rebo	unds: 0, 0

	FDU	UI
Biggest lead	0 (1 st 10:00)	61 (4 th 3:48)
Best Scoring Run	5(4 th 1:06)	16(2 nd 4:32)
Lead Changes	()
Times Tied		1
Time with Lead	00:00	39:42

Points from	FDU	UI	Perio	od b	v Pe	riod	Sco	orina
urnovers	7	23						TOT
Paint	16	66	FDU	47	-	13	_	46
Second Chance	4	13	FDU	17	/	13	9	46
ast Breaks	1	20	UI	25	25	25	17	102
Bench	19	25	OI.	3	23	25		102

	UI	VT									
	_		Points from	UI	VT	Per	iod	bv P	erio	d Sc	oring
Biggest lead	12 (4 th 4:05)	7 (2 nd 4:53)	Turnovers	12	19						TOT
Best Scoring Run	8(2 nd 2:55)	8(1 st 2:15)	Paint	42	20						
Lead Changes	1	1	Second Chance	10	13	UI	15	18	20	27	80
Times Tied		5	Fast Breaks	21	0	VT	40	14	16	28	76
Time with Lead	29:30	07:28	Bench	14	16	VI	18	14	16	28	/6
	•										

lowa	- 94		Re	cord: 3	0																
				FG	3P	FT	Re	bοι	ınds	Fo	uls	TD	AS	τ0	СТ	Blo	cks	+/-	Shoot	ing By Pe	eriod
NO.	Name		Min	M-A	M-A	M-A	OR	DR	TOT	PF	FD	IP	AS	10	31	BS	ВА	+/-	1st FG%	7-19	36.89
45	Hannah Stuelke	F	11:55	6-9	1-1	3-5	3	4	7	3	6	16	1	2	0	1	0	20	3PT%	2-12	16.79
1	Molly Davis	G	27:47	1-5	0-3	2-2	0	4	4	2	2	4	5	4	1	0	0	20	FT%	4-5	809
20	Kate Martin	G	24:04	4-8	0-3	1-2	0	8	8	2	1	9	0	0	1	0	1	30	2 nd FG%	6-13	46.29
22	Caitlin Clark	G	31:27	6-13	2-5	10-12	0	10	10	1	11	24	11	3	1	0	1	33	3PT%	1-4	25.09
24	Gabbie Marshall	G	24:34	6-12	5-10	0-0	1	1	2	3	1	17	1	1	1	0	0	32	FT%	7-9	77.89
3	Sydney Affolter		18:45	0-1	0-1	2-4	2	6	8	2	2	2	2	1	0	0	1	27	3rd FG%	12-18	66.79
40	Sharon Goodman		13:50	3-4	0-0	0-0	1	3	4	3	0	6	1	2	0	1	0	22	3PT%	6-7	85.79
44	Addison O'Grady		17:20	2-2	0-0	3-4	1	1	2	2	3	7	1	2	0	1	0	5	FT%	5-7	71.49
4	Kylie Feuerbach		14:29	1-3	1-2	0-0	0	1	1	2	0	3	0	0	0	0	0	14	4th FG%	6-10	60.09
2	Taylor McCabe		09:46	2-2	2-2	0-0	0	2	2	4	0	6	0	1	0	0	0	4	3PT%	2-4	50.09
23	Jada Gyamfi		03:46	0-0	0-0	0-0	0	1	1	0	0	0	0	0	1	0	0	-1	FT%	5-8	62.59
13	Kennise Johnson		02:18	0-1	0-0	0-0	0	0	0	0	0	0	0	0	0	0	0	-1	GM FG%	31-60	51.79
Tear	n						1	3	4			0		1					3PT%	11-27	40.79
Tota	ls			31-60	11-27	21-29	9	44	53	24	26	94	22	17	5	3	3	41	FT%	21-29	72.49
													Te	chni	ical	Foul	s::N	ONE	Dead	Ball Rebo	ounds: 8.

S	+/-		Shooti	ng By Pe	eriod						
Α	+/-	1 st	FG%	7-19	36.8%						
0	20		3PT%	2-12	16.7%						
)	20		FT%	4-5	80%						
1	30	2 nd	FG%	6-13	46.2%						
1	33		3PT%	1-4	25.0%						
)	32		FT%	7-9	77.8%						
1	27	3 rd	FG%	12-18	66.7%						
)	22	Ш	3PT%	6-7	85.7%						
0	5		FT%	5-7	71.4%						
0	14	4 th	FG%	6-10	60.0%						
)	4	П	3PT%	2-4	50.0%						
)	-1		FT%	5-8	62.5%						
)	-1	GM	FG%	31-60	51.7%						
			3PT%	11-27	40.7%						
3	41		FT%	21-29	72.4%						
NONE Dead Ball Rebounds: 8, 1											

(ans	as St 65		Red	cord: 3-4)														_
				FG	3P	FT	Re	bou	nds	Fo	uls	TP	40	то	CT	Blo	cks	+/-	ıI
NO.	Name		Min	M-A	M-A	M-A	OR	DR	TOT	PF	FD	IP	AS	10	31	BS	BA	+/-	П
50	Ayoka Lee	С	27:20	9-14	0-0	4-4	4	8	12	3	3	22	0	0	1	2	0	6	П
3	Jaelyn Glenn	G	24:04	1-3	1-1	0-2	0	3	3	4	1	3	1	2	1	0	1	12	П
4	Serena Sundell	G	39:46	3-10	1-5	0-0	2	3	5	2	4	7	3	2	3	1	1	5	П
5	Brylee Glenn	G	10:36	1-3	0-1	0-0	0	0	0	2	0	2	1	2	0	0	0	3	П
12	Gabby Gregory	G	29:56	3-12	1-6	0-3	0	0	0	1	1	7	2	1	0	0	1	4	П
30	Gisela Sanchez		16:05	2-8	0-3	0-0	2	3	5	4	0	4	2	1	1	0	0	2	П
11	Taryn Sides		23:56	2-6	2-5	2-2	1	5	6	2	2	8	3	1	0	0	0	5	П
1	Zyanna Walker		28:17	5-10	1-2	1-1	1	2	3	2	1	12	2	0	0	0	1	-2	П
Tear	n			•			1	3	4			0		0					
Tota	ls			26-66	6-23	7-12	11	27	38	20	12	65	14	9	6	3	4	7	ıľ

	000	ing by re	
1 st	FG%	5-17	29.4%
	3PT%	3-8	37.5%
	FT%	0-0	0%
2 nd	FG%	6-17	35.3%
	3PT%	2-5	40.0%
	FT%	2-2	100%
3 rd	FG%	6-16	37.5%
	3PT%	0-5	0.0%
	FT%	1-1	100%
4 th	FG%	9-16	56.3%
	3PT%	1-5	20.0%
	FT%	4-9	44.4%
GM	FG%	26-66	39.4%
	3PT%	6-23	26.1%
	FT%	7-12	58.3%

JNI -	53		He	cord: 1-	-					_		_			_			
				FG	3P	FT			nds	Fo		ТР	AS	то	ST		cks	+/-
NO.	Name		Min	M-A	M-A	M-A	OR	DR	TOT	PF	FD					BS	BA	
42	Grace Boffeli	F	18:12	4-8	0-1	3-7	3	3	6	3	5	11	1	2	0	0	1	-27
0	Maya McDermott	G	10:27	1-4	1-1	0-0	0	0	0	0	0	3	0	0	0	0	0	-18
2	Cailyn Morgan	G	09:38	0-3	0-2	1-2	0	2	2	4	1	1	0	2	0	0	0	-9
4	Emerson Green	G	25:09	1-12	1-4	1-2	1	2	3	1	3	4	0	0	2	0	0	-27
24	Kayba Laube	G	22:50	0-6	0-5	0-0	1	0	1	3	0	0	0	1	2	1	0	-33
13	Shateah Wetering		24:54	2-6	0-1	0-0	0	2	2	3	0	4	1	1	0	1	0	-26
14	Riley Wright		28:31	5-10	0-2	4-9	3	4	7	2	5	14	0	2	4	0	0	-19
22	Taryn Wharton		26:23	3-8	0-0	3-3	1	3	4	3	4	9	1	1	1	1	1	-29
32	Rachael Heittola		23:15	0-6	0-2	2-4	2	1	3	5	2	2	1	0	0	0	1	-15
23	Bri Robinson		05:30	0-0	0-0	5-6	0	0	0	2	4	5	0	1	0	0	0	0
3	Ellie Foster		03:46	0-1	0-1	0-0	0	0	0	0	0	0	0	0	0	0	0	0
33	Katy Reyerson		01:25	0-0	0-0	0-0	0	0	0	0	0	0	0	0	0	0	0	-2
Геап	n						0	3	3			0		0				
Tota	ls			16-64	2-19	19-33	11	20	31	26	24	53	4	10	9	3	3	-4

+/-	Shoo	oting By Po	eriod
T /-	1st FG%	4-18	22.2%
-27	3PT9	6 0-2	0.0%
-18	FT%	3-6	50%
-9	2 nd FG%	3-17	17.6%
-27	3PT9	6 1-6	16.7%
-33	FT%	7-10	70%
-26	3 rd FG%	5-14	35.7%
-19	3PT9	6 1-5	20.0%
-29	FT%	5-10	50%
-15	4th FG%	4-15	26.7%
0	3PT9	6 0-6	0.0%
0	FT%	4-7	57.1%
-2	GM FG%	16-64	25.0%
	3PT9	6 2-19	10.5%
-41	FT%	19-33	57.6%
ONE	Dea	d Ball Rebo	ounds: 6, 0

Iowa	- 58	Re	cord: 3-	-1														Dead
			FG	3P	FT	Re	ebou	ınds	Fo	uls	ΤP	40	то	СТ	Blo	cks	+/-	Shootin
NO.	Name	Min	M-A	M-A	M-A	OR	DR	TOT	PF	FD	IP	AS	10	31	BS	BA	+/-	1st FG%
45	Hannah Stuelke F	33:28	4-6	0-0	1-1	3	8	11	1	2	9	1	4	0	0	1	-10	3PT%
3	Sydney Affolter C	27:36	2-5	0-1	1-3	2	2	4	3	3	5	1	1	2	1	0	6	FT%
20	Kate Martin	20:19	0-3	0-2	0-0	3	5	8	4	2	0	1	3	0	2	0	-15	2 nd FG%
22	Caitlin Clark G	37:23	9-32	2-16	4-5	0	6	6	0	8	24	3	4	0	0	1	-8	3PT%
24	Gabbie Marshall G	24:04	1-4	0-1	0-0	1	2	3	2	1	2	3	1	1	0	0	-5	FT%
40	Sharon Goodman	18:22	2-3	0-0	2-4	4	4	8	0	2	6	0	1	1	0	0	-4	3rd FG%
1	Molly Davis	21:22	3-3	0-0	4-5	0	1	1	0	2	10	0	1	0	0	0	0	3PT%
4	Kylie Feuerbach	05:18	0-2	0-1	0-0	0	0	0	0	0	0	0	0	0	0	1	-3	FT%
44	Addison O'Grady	12:08	1-3	0-0	0-0	1	3	4	2	0	2	0	0	1	1	0	4	4th FG%
Tear	n					1	1	2			0		1		•			3PT%
Tota	ls		22-61	2-21	12-18	15	32	47	12	20	58	9	16	5	4	3	-7	FT%
												T	echn	ical	Fou	ls::N	ONE	GM FG% 3PT%

cks	+/-		Shooti	ng By Pe	eriod
ВА	+/-	1 st	FG%	4-16	25.0%
1	-10		3PT%	0-5	0.0%
0	6		FT%	5-7	71.4%
0	-15	2 nd	FG%	8-19	42.1%
1	-8		3PT%	1-5	20.0%
0	-5		FT%	0-1	0%
0	-4	3 rd	FG%	4-10	40.0%
0	0		зрт%	1-4	25.0%
1	-3		FT%	5-6	83.3%
0	4	4 th	FG%	6-16	37.5%
			3PT%	0-7	0.0%
3	-7		FT%	2-4	50%
s::N	ONE	GM	FG%	22-61	36.1%
			3PT%	2-21	9.5%
			FT%	12-18	66.7%

	UIA	UNI
Biggest lead	44 (4 th 2:43)	0 (1 st 10:00)
Best Scoring Run	11(3 rd 8:15)	6(3 rd 7:32)
Lead Changes	()
Times Tied	()
Time with Lead	39:15	00:00

Points from	UIA	UNI	Peri	od l	by P	erioc	Sc	oring
Turnovers	11	11		1st	2nd	3rd	4th	TOT
Paint	40	24	UIA	-				٠.
Second Chance	18	3	UIA	20	20	35	19	94
Fast Breaks	20	1	UNI	- 1		40	10	
Bench	24	34	UNI	11	14	16	12	53

	KSU	UI		
			Points from	KSU
Biggest lead	7 (3 rd 5:58)	6 (4 th 9:04)	Turnovers	14
Best Scoring Run	12(4th 0:02)	13(4th 9:04)	Paint	32
Lead Changes	ę)	Second Chance	18
Times Tied	8		Fast Breaks	4
Time with Lead	18:05	13:21	Bench	24

ints from	KSU	ij	Period by Period Scoring								
irnovers	14	5		1st	2nd	3rd	4th	TOT			
int	32	30			40	40		05			
cond Chance	18	9	KSI	13	16	13	23	65			
st Breaks	4	2	UI	10	17	14	14	F0			
ench	24	18	U	13	17	14	14	36			



BOX SCORES (GAMES 5-8)

				FG	3P	FT	Re	bou	nds	Fo	uls	TP	:	то		Blo	cks	
NO.	Name		Min	M-A	M-A	M-A	OR	DR	TOT	PF	FD	IP	AS	10	SI	BS	BA	+/-
14	Anna Miller	F	26:08	5-10	1-5	4-4	1	9	10	1	4	15	2	5	1	2	0	-10
32	Courtney Becker	F	27:36	5-5	0-0	0-0	2	0	2	0	2	10	3	1	0	0	0	-15
43	Grace Berg	F	29:45	8-12	1-4	2-2	1	3	4	2	1	19	5	5	0	1	0	-21
3	Taylor McAulay	G	23:48	4-10	0-3	2-3	5	3	8	0	3	10	4	2	2	0	0	-5
10	Katie Dinnebier	G	24:60	6-12	1-5	2-2	0	1	1	1	3	15	4	3	1	0	0	-7
4	Shannon Fornshell		13:16	2-6	1-5	0-0	1	1	2	3	1	5	0	1	0	0	0	-11
12	Ashley Ilams		16:38	1-4	1-4	0-0	0	2	2	0	0	3	0	3	0	0	0	-13
24	Anna Brown		18:48	2-5	2-4	2-2	0	0	0	1	1	8	4	1	1	0	1	-20
21	Ava Hawthorne		15:00	2-3	1-1	0-0	0	0	0	2	0	5	1	0	0	0	0	-16
22	Brooklin Dailey		02:32	0-1	0-0	0-0	0	0	0	0	0	0	0	0	0	0	1	3
1	Hannah Nilges		01:29	0-0	0-0	0-0	0	1	1	0	0	0	0	0	0	0	0	0
Tear	n						3	1	4			0		1				
Γota	ls			35-68	8-31	12-13	13	21	34	10	15	90	23	22	5	3	2	-23

Shooting By Period

1** FG% 10-19 52-5%

5PT% 2-8 2-5.0%

5PT% 2-2 100%

2** FG% 7-15 46.7%

3PT% 1-5 20.0%

3** FG% 10-20 50.0%

3** FT% 2-3 66.7%

4** FG% 8-14 57.1%

3** FT% 2-5 40.0%

FT% 6-100%

GM FG% 35-68 51.5%

3** SF% 12-3%

Dead BM Rebounds: 0.0

				FG	3P	FT	Re	bοι	ınds	Fo	uls	1				Blo	cks	
NO.	Name		Min	M-A	M-A	M-A	OR	DR	тот	PF	FD	TP	AS	то	ST	BS	BA	+/-
30	Renna Schwieterman	F	22:39	1-3	1-3	0-0	0	2	2	1	0	3	2	4	1	0	0	-20
1	Shayla Sellers	G	14:29	2-6	1-2	0-0	2	2	4	5	1	5	1	4	0	0	1	-20
5	Audra Emmerson	G	31:06	3-7	2-5	0-0	0	2	2	1	0	8	1	1	1	0	0	-31
12	Destinee Marshall	G	16:35	1-4	1-1	0-0	0	0	0	1	0	3	0	1	1	0	0	-21
13	Amellia Bromenschenkel	G	32:09	6-11	2-5	2-2	1	5	6	1	1	16	2	1	0	0	1	-38
4	Ryin Ott		18:00	1-4	1-3	0-0	1	2	3	2	1	3	0	1	0	0	1	-14
14	Erin Woodson		24:25	3-11	0-3	6-6	2	2	4	3	3	12	1	1	0	0	1	-21
32	Sydney Graber		15:29	1-4	0-0	0-0	2	2	4	3	2	2	2	1	2	0	2	-14
0	Klea Kaci		18:13	2-11	1-7	2-2	1	0	1	0	1	7	1	5	0	1	1	-7
3	Lauryn Stover		06:55	0-3	0-0	0-0	1	0	1	2	0	0	0	0	0	0	1	-9
Tear	n						3	1	4			0		0				_
Tota	ls			20-64	9-29	10-10	13	18	31	19	9	59	10	19	5	1	8	-39
										-			Te	echn	ical	Fou	ls::N	ONI

+/-		Shooti	ng By P	eriod
+/-	1 st	FG%	7-14	50.0%
-20		3PT%	4-8	50.0%
-20		FT%	2-2	100%
-31	2 nd	FG%	6-18	33.3%
-21		3PT%	2-6	33.3%
-38		FT%	2-2	100%
-14	3 rd	FG%	2-18	11.1%
-21	Ш	3PT%	2-12	16.7%
-14		FT%	0-0	0%
-7	4 th	FG%	5-14	35.7%
-9		3PT%	1-3	33.3%
		FT%	6-6	100%
-39	GM	FG%	20-64	31.3%
ONE	1	3PT%	9-29	31.0%
		FT%	10-10	100.0%

				FG	3P	FT	Re	bou	ınds	Fo	uls	1				Blo	cks	
NO.	Name		Min	M-A	M-A	M-A	OR	DR	тот	PF	FD	TP	AS	10	SI	BS	ВА	+/-
45	Hannah Stuelke	F	13:02	2-3	0-0	0-0	1	0	1	2	0	4	1	1	1	0	0	-3
1	Molly Davis	G	27:27	4-6	2-2	0-0	0	0	0	1	0	10	3	1	0	0	0	9
20	Kate Martin	G	24:08	10-12	3-4	2-2	1	3	4	2	1	25	3	3	1	0	0	12
22	Caitlin Clark	G	30:29	14-22	5-11	2-2	0	6	6	2	3	35	10	3	7	0	1	25
24	Gabbie Marshall	G	22:56	0-3	0-3	0-0	0	1	1	0	0	0	2	0	1	0	0	12
3	Sydney Affolter		21:12	2-3	0-0	1-2	0	4	4	1	2	5	4	0	4	0	1	28
40	Sharon Goodman		15:18	7-11	0-0	1-1	2	1	3	5	2	15	0	2	1	1	0	21
4	Kylie Feuerbach		18:49	2-2	1-1	2-2	0	0	0	0	1	7	0	1	1	0	0	10
44	Addison O'Grady		10:17	1-4	0-0	2-2	0	3	3	1	1	4	3	1	0	0	1	0
2	Taylor McCabe		11:18	2-3	2-3	0-0	0	1	1	0	0	6	1	0	0	1	0	7
13	Kennise Johnson		02:32	0-0	0-0	0-0	0	0	0	1	0	0	0	0	0	0	0	-3
23	Jada Gyamfi		02:32	1-1	0-0	0-0	0	0	0	0	0	2	0	0	0	0	0	-3
Tean	n						1	2	3			0		1				
Γota	ls			45-70	13-24	10-11	5	21	26	15	10	113	27	13	16	2	3	23

+/-			ng By Pe	riod
T/-	1 st	FG%	15-20	75.0%
ယံ		3PT%	4-7	57.1%
9		FT%	3-4	75%
12	2 nd	FG%	11-20	55.0%
25		3PT%	2-6	33.3%
12		FT%	3-3	100%
28	3 rd	FG%	10-17	58.8%
21		зрт%	4-6	66.7%
10		FT%	0-0	0%
0	4 th	FG%	9-13	69.2%
7		зрт%	3-5	60.0%
-3		FT%	4-4	100%
-3	GM	FG%	45-70	64.3%
		3PT%	13-24	54.2%
23		FT%	10-11	90.9%
NE		Dead	Ball Rebo	unds: 0, 0

				FG	3P	FT	Do	hou	nds	Eο	uls					Blo	cke	
NO.	Name		Min	M-A	M-A	M-A			TOT		FD	TP	AS	то	ST	BS	BA	+/-
45	Hannah Stuelke	F	16:08	6-10	0-0	1-1	3	5	8	1	2	13	0	1	1	0	1	16
1	Molly Davis	G	26:36	1-4	0-3	0-0	2	1	3	1	2	2	3	0	1	0	0	36
20	Kate Martin	G	20:45	4-4	1-1	0-0	2	3	5	0	0	9	3	2	0	3	0	25
22	Caitlin Clark	G	22:30	8-13	6-9	7-9	0	3	3	1	6	29	8	5	3	0	0	32
24	Gabbie Marshall	G	26:39	2-5	2-4	0-0	0	0	0	1	0	6	3	2	2	0	0	34
3	Sydney Affolter		19:44	2-4	0-0	3-4	2	7	9	1	2	7	1	0	1	1	0	9
40	Sharon Goodman		10:50	6-7	0-0	4-7	2	1	3	1	4	16	1	0	1	0	0	22
4	Kylie Feuerbach		20:33	0-6	0-5	0-0	0	4	4	0	0	0	1	0	0	0	0	7
2	Taylor McCabe		13:32	1-4	1-4	2-2	0	0	0	1	1	5	1	1	0	0	0	8
44	Addison O'Grady		08:19	2-2	0-0	0-0	0	2	2	1	0	4	0	1	0	2	0	2
23	Jada Gyamfi		06:12	2-3	1-1	0-0	1	1	2	0	1	5	1	1	0	1	0	1
34	AJ Ediger		04:43	0-0	0-0	0-0	0	0	0	2	0	0	0	2	1	1	0	-1
13	Kennise Johnson		03:29	1-1	0-0	0-0	0	1	1	0	1	2	0	1	0	0	0	0
Tear	n						1	2	3			0		0				
Tota	ıls			35-63	11-27	17-23	13	30	43	10	19	98	22	16	10	8	1	39

	Shoot	ing By Pe	riod
/-	1st FG%	10-18	55.6%
6	3PT%	3-6	50.0%
16	FT%	7-10	70%
29	2 nd FG%	9-16	56.3%
32	3PT%	3-7	42.9%
34	FT%	1-1	100%
9	3rd FG%	6-12	50.0%
2	3PT%	2-7	28.6%
7	FT%	8-10	80%
В	4th FG%	10-17	58.8%
2	3PT%	3-7	42.9%
1	FT%	1-2	50%
1	GM FG%	35-63	55.6%
0	3PT%	11-27	40.7%
	FT%	17-23	73.9%

	DRK	UI
Biggest lead	4 (1st 6:26)	28 (4 th 6:17)
Best Scoring Run	5(3 rd 8:41)	12(2 nd 0:00)
Lead Changes		4
Times Tied		7
Time with Lead	02:14	35:26

Points from	DRK	J	Period by Period Scoring												
urnovers	14	29		1st	2nd	3rd	4th	TOT							
Paint	52	60	DRK	٠.				90							
Second Chance	15	11	DHK	24	17	25	24	90							
ast Breaks	17	29		07	07	0.4	0.5	113							
Bench	21	39	UI	3/	21	24	25	113							

	PFW	IOW
Biggest lead	1 (1st 9:34)	44 (4 th 7:10)
Best Scoring Run	7(4th 0:42)	22(4 th 7:10)
Lead Changes		4
Times Tied		3
Time with Lead	00:42	38:10

oints from	PFW	IOW													
ırnovers	11	24			1st	2nd	3rd	4th	TOT						
aint	18	44		PFW	00	40	_	17	59						
econd Chance	7	19		PFW	20	16	ь	17	59						
st Breaks	2	4		IOW	20	22	22	24	00						
ench	24	39		IOW	30	22	22	24	98						

owa	- 100		Re	cord: 6-	1													
				FG	3P	FT	Re	bou	ınds	Fo	uls	TP	AS	то	от	Blo	cks	+/
NO.	Name		Min	M-A	M-A	M-A	OR	DR	TOT	PF	FD	IP	AS	10	51	BS	BA	+/
40	Sharon Goodman	С	17:44	3-3	0-0	2-2	1	4	5	2	2	8	1	1	0	1	0	30
1	Molly Davis	G	26:11	3-4	0-1	1-1	1	4	5	2	1	7	6	4	0	0	0	42
20	Kate Martin	G	18:43	5-10	1-4	0-0	2	3	5	0	1	11	6	0	1	1	0	40
22	Caitlin Clark	G	25:33	7-14	4-8	3-4	2	4	6	1	7	21	6	6	0	0	0	42
24	Gabbie Marshall	G	23:03	4-5	4-5	0-0	0	1	1	0	0	12	1	1	1	0	0	47
3	Sydney Affolter		17:48	4-4	3-3	1-1	0	4	4	1	2	12	1	3	1	0	0	21
44	Addison O'Grady		13:21	2-3	0-0	0-0	1	3	4	4	0	4	1	1	0	0	0	20
4	Kylie Feuerbach		20:30	2-5	2-4	1-2	1	2	3	1	1	7	1	3	0	0	0	2
2	Taylor McCabe		13:59	6-7	6-7	0-0	0	1	1	1	1	18	0	3	1	0	0	-15
23	Jada Gyamfi		07:03	0-3	0-1	0-0	1	1	2	3	0	0	0	1	0	0	0	-14
34	AJ Ediger		08:55	0-1	0-0	0-0	1	3	4	3	3	0	0	1	0	0	0	-12
13	Kennise Johnson		07:10	0-0	0-0	0-0	0	0	0	1	0	0	2	0	0	0	0	-13
Tear	n						1	2	3			0		0				
Tota	ls			36-59	20-33	8-10	11	32	43	19	18	100	25	24	4	2	0	38
													Te	chn	ical	Fou	ls::N	ON

/-	Shooti	ng By Pe	riod
-	1st FG%	9-16	56.3%
0	3PT%	5-10	50.0%
2	FT%	3-3	100%
0	2 nd FG%	12-18	66.7%
2	3PT%	3-5	60.0%
7	FT%	2-3	66.7%
1	3rd FG%	7-13	53.8%
0	3PT%	5-9	55.6%
:	FT%	2-2	100%
5	4th FG%	8-12	66.7%
4	3PT%	7-9	77.8%
2	FT%	1-2	50%
3	GM FG%	36-59	61.0%
	3PT%	20-33	60.6%
8	FT%	8-10	80.0%

owa	- 77		Re	cord: 7-	1													
				FG	3P	FT	Re	bou	nds	Fo	uls	TP	AS	то	СТ	Blo	cks	+/-
NO.	Name		Min	M-A	M-A	M-A	OR	DR	TOT	PF	FD	11-	AS	10	31	BS	BA	+/-
40	Sharon Goodman	C	17:50	4-6	0-0	0-0	1	5	6	5	1	8	0	1	0	1	0	-1
1	Molly Davis	G	35:10	5-9	1-2	2-2	0	4	4	1	1	13	4	0	1	0	0	2
20	Kate Martin	G	35:23	4-6	2-4	1-2	3	7	10	1	2	11	1	1	1	0	0	10
22	Caitlin Clark	G	38:51	10-25	7-16	5-8	1	4	5	1	7	32	6	2	3	0	0	9
24	Gabbie Marshall	G	31:37	1-7	1-6	0-0	0	0	0	0	1	3	1	1	0	0	0	1
3	Sydney Affolter		14:35	0-3	0-2	1-2	0	3	3	3	1	1	1	0	1	0	1	1
44	Addison O'Grady		14:16	2-5	0-0	2-2	0	2	2	3	2	6	0	0	0	0	1	17
4	Kylie Feuerbach		07:56	1-2	1-1	0-0	0	0	0	0	0	3	0	0	0	0	0	5
34	AJ Ediger		01:36	0-0	0-0	0-0	0	0	0	0	0	0	0	1	0	0	0	-5
2	Taylor McCabe		02:46	0-1	0-1	0-0	0	0	0	0	0	0	0	0	0	0	0	-4
Tear	n						3	2	5			0		0				
Tota	ls			27-64	12-32	11-16	8	27	35	14	15	77	13	6	6	1	2	7

	Shooti	ng By Pe	riod
1 st	FG%	9-18	50.0%
	зрт%	4-9	44.4%
	FT%	5-6	83.3%
2 nd	FG%	5-15	33.3%
	зрт%	2-8	25.0%
	FT%	0-0	0%
3 rd	FG%	9-17	52.9%
	3PT%	4-9	44.4%
	FT%	2-2	100%
4 th	FG%	4-14	28.6%
	зрт%	2-6	33.3%
	FT%	4-8	50%
GM	FG%	27-64	42.2%
	3PT%	12-32	37.5%
	FT%	11-16	68.8%

GCU	- 62		Re	cord: 4-	2													
				FG	3P	FT	Re	bou	nds	Fo	uls	TP	40	то	ст	Blo	cks	+/-
NO.	Name		Min	M-A	M-A	M-A	OR	DR	TOT	PF	FD	11-	AS	10	31	BS	BA	+/-
5	Ajulu Thatha	F	17:15	1-7	0-3	6-6	2	1	3	1	3	8	0	0	1	0	1	-13
24	Uju Ezeudu	F	18:43	2-6	1-2	4-4	1	2	3	2	2	9	0	3	4	0	0	-23
2	Sofia Persson	G	17:55	1-1	0-0	0-0	0	0	0	2	0	2	1	2	1	0	0	-16
4	Dolly Cairns	G	22:44	5-10	3-7	0-0	0	0	0	1	0	13	0	3	1	0	0	-42
11	Maddie Antenucci	G	23:45	1-4	0-1	0-0	0	3	3	1	1	2	0	2	1	0	0	-38
21	Kierra Adams		18:23	0-3	0-2	0-0	0	1	1	3	1	0	2	2	0	0	0	-19
22	Brylee Bartram		17:54	0-5	0-5	0-0	0	0	0	0	0	0	0	0	0	0	0	-25
12	Alyssa Jimenez		13:45	1-3	1-3	2-2	0	0	0	1	1	5	0	1	3	0	0	-15
3	Cerina Rolle		16:07	3-5	1-2	0-0	2	0	2	1	2	7	2	2	2	0	0	5
20	Maca Retamales		17:55	5-10	1-5	5-8	0	2	2	1	9	16	1	1	0	0	1	-2
14	Shekinah Guthrie		09:37	0-2	0-0	0-0	1	1	2	5	0	0	0	0	0	0	0	-6
10	Jordan Campbell		05:57	0-1	0-1	0-0	0	0	0	0	0	0	0	0	0	0	0	4
Tean	n						2	2	4			0		1				
Tota	ls			19-57	7-31	17-20	8	12	20	18	19	62	6	17	13	0	2	-38

Shooti	ng By Pe	riod
1st FG%	3-12	25.0%
3PT%	2-9	22.2%
FT%	0-0	0%
2 nd FG%	3-14	21.4%
3PT%	1-9	11.1%
FT%	4-4	100%
3rd FG%	6-16	37.5%
3PT%	1-5	20.0%
FT%	10-10	100%
4th FG%	7-15	46.7%
3PT%	3-8	37.5%
FT%	3-6	50%
GM FG%	19-57	33.3%
3PT%	7-31	22.6%
FT%	17-20	85.0%

													AS					+/-
NO.	Name		Min	M-A	M-A	M-A	OR	DR	TOT	PF	FD	IP	AS	10	51	BS	BA	+/-
50	Ayoka Lee	О	33:35	8-13	0-0	2-6	0	7	7	1	6	18	0	3	0	1	1	3
3	Jaelyn Glenn	G	32:55	2-4	2-4	0-0	0	1	1	4	0	6	2	2	1	0	0	0
4	Serena Sundell	G	33:54	8-14	2-5	0-0	1	5	6	2	1	18	6	1	1	0	0	-6
5	Brylee Glenn	G	13:32	1-3	1-2	0-0	0	2	2	1	2	3	0	0	0	0	0	-8
12	Gabby Gregory	G	27:29	3-8	2-6	0-2	2	3	5	1	3	8	7	0	0	0	0	-7
1	Zyanna Walker		22:20	5-7	1-2	0-0	0	1	- 1	0	0	11	0	3	1	0	0	-6
21	Eliza Maupin		02:16	0-0	0-0	1-2	0	0	0	2	1	1	0	2	0	1	0	-9
30	Gisela Sanchez		26:28	2-8	0-3	1-1	1	9	10	2	1	5	0	0	2	0	0	1
11	Taryn Sides		06:06	0-1	0-1	0-0	0	2	2	1	0	0	1	1	0	0	0	-1
15	Heavenly Greer		01:25	0-0	0-0	0-0	0	0	0	1	0	0	0	0	0	0	0	-2
Tear	n						0	2	2			0		0				
Tota	ls			29-58	8-23	4-11	4	32	36	15	14	70	16	12	5	2	1	-7
													To	echr	ical	Fou	s::N	ONE

1	Shoot	ing By Pe	riod
ı	1st FG%	6-14	42.9%
1	3PT%	2-5	40.0%
ı	FT%	1-4	25%
l	2 nd FG%	10-16	62.5%
ı	3PT%	3-7	42.9%
ı	FT%	0-1	0%
ı	3rd FG%	7-15	46.7%
ı	3PT%	1-5	20.0%
ı	FT%	1-1	100%
ı	4th FG%	6-13	46.2%
l	3PT%	2-6	33.3%
1	FT%	2-5	40%
	GM FG%	29-58	50.0%
Ξ		8-23	34.8%
	FT%	4-11	36.4%

	IOW	FGC
Biggest lead	47 (4 th 4:29)	1 (1st 8:38)
Best Scoring Run	14(1 st 1:13)	9(4 th 2:23)
Lead Changes	2	!
Times Tied	1	
Time with Lead	39:26	00:17

Points from	IOW	FGC	renou by renou aconing										
Turnovers	19	30		1st	2nd	3rd	4th	TOT					
Paint	30	24											
Second Chance	8	9	IOW	26	29	21	24	100					
Fast Breaks	3	6	FGC	•		00	00						
Bench	41	28	FGC	g	11	23	20	62					

	IOW	KSU
Biggest lead	13 (1 st 0:51)	2 (3 rd 7:10)
Best Scoring Run	8(3 rd 5:57)	11(2 nd 5:15)
Lead Changes	1	0
Times Tied		3
Time with Lead	35:38	03:06

oints from	IOW	KSU	Peri	od b	y Pe	riod	Sco	ring
urnovers	9	7		1st	2nd	3rd	4th	TOT
aint	30	38	IOW					-
econd Chance	10	5	IOW	2/	12	24	14	//
ast Breaks	6	0	KSU	15	22	16	16	70
lonoh	10	17	N30	13	23	10	10	70

hawkeyesports.com



BOX SCORES (GAMES 9-12)

Bowli	ing Green - 65		Re	cord: 5-2	2																
				FG	3P	FT	Re	bou	nds	Fo	uls	TD	•	то	СТ	Blo	cks	+/-	Shooti	ng By Pe	eriod
NO.	Name		Min	M-A	M-A	M-A	OR	DR	тот	PF	FD	IP	AS	10	51	BS	BA	+/-	1 st FG%	6-14	42.9
13	Olivia Hill	F	32:13	1-3	1-2	0-0	1	1	2	2	2	3	0	1	2	1	1	-31	3PT%	3-7	42.9
32	Erika Porter	F	13:37	0-1	0-0	2-2	1	0	1	1	1	2	0	0	0	1	0	-8	FT%	1-2	509
1	Amy Velasco	G	36:07	5-14	1-4	0-0	2	1	3	4	0	11	6	1	0	0	1	-36	2 nd FG%	5-21	23.89
10	Paige Kohler	G	25:08	2-10	1-4	2-2	0	2	2	4	1	7	1	4	1	0	1	-22	3PT%	2-9	22.2
25	Lexi Fleming	G	38:39	8-22	4-14	4-4	3	4	7	0	5	24	2	2	3	0	2	-32	FT%	4-4	1009
3	Sophie Dziekan		18:21	4-6	0-0	1-2	1	2	3	3	1	9	0	2	0	0	0	-18	3rd FG%	6-18	33.39
0	Morgan Sharps		31:42	4-13	1-7	0-0	0	3	3	0	1	9	0	0	1	0	1	-18	3PT%	1-7	14.39
11	Taya Ellis		02:10	0-0	0-0	0-0	0	0	0	0	0	0	0	1	0	0	0	-3	FT%	2-2	1009
14	Keiryn McGuff		02:02	0-1	0-0	0-0	0	0	0	1	0	0	0	0	0	0	0	-2	4th FG%	7-17	41.29
Tear	n						5	1	6			0		2					3PT%	2-8	25.09
Tota	ıls			24-70	8-31	9-10	13	14	27	15	11	65	9	13	7	2	6	-34	FT%	2-2	1009
													Т	echr	nical	Fou	ls::N	ONE	GM FG%	24-70	34.39
																			3PT%	8-31	25.89

lowa	- 99	Re	cord: 8-															
			FG	3P	FT	Re	bou	ınds	Fo	uls	TP	AS	то	ST	Blo	cks	+/-	١Ī
NO.	Name	Min	M-A	M-A	M-A	OR	DR	TOT	PF	FD		73		٥.	BS	BA	T /-	П
40	Sharon Goodman (25:56	5-8	0-0	2-2	2	9	11	1	2	12	2	4	0	1	1	28	П
1	Molly Davis	26:12	2-3	1-1	0-0	2	2	4	0	3	5	4	2	0	0	0	17	П
20	Kate Martin (23:21	7-9	0-1	3-4	0	5	5	0	2	17	3	2	0	3	1	27	П
22	Caitlin Clark (31:44	10-20	2-11	2-3	0	7	7	3	3	24	11	4	0	2	0	35	П
24	Gabbie Marshall (23:20	2-4	2-3	0-0	0	2	2	2	0	6	1	0	0	0	0	14	П
3	Sydney Affolter	19:47	7-7	0-0	0-1	2	2	4	1	2	14	3	0	3	0	0	11	П
4	Kylie Feuerbach	17:54	0-0	0-0	0-0	0	0	0	3	0	0	2	2	0	0	0	18	П
44	Addison O'Grady	11:51	4-5	0-0	2-4	2	1	3	1	3	10	1	0	0	0	0	6	П
2	Taylor McCabe	09:56	0-1	0-0	0-0	0	0	0	0	0	0	1	0	1	0	0	8	П
23	Jada Gyamfi	05:33	3-3	1-1	0-0	0	0	0	0	0	7	1	0	0	0	0	6	П
13	Kennise Johnson	02:13	0-0	0-0	0-0	0	0	0	0	0	0	0	0	0	0	0	0	П
34	AJ Ediger	02:13	2-3	0-0	0-0	1	0	-1	0	0	4	0	0	0	0	0	0	П
Tear	n					1	6	7			0		0					П
Tota	ls		42-63	6-17	9-14	10	34	44	11	15	99	29	14	4	6	2	34	П

1	28		3PT%	4-6	66.7%
0	17	П	FT%	1-1	100%
1	27	2 nd	FG%	9-16	56.3%
0	35		зрт%	0-4	0.0%
0	14		FT%	1-2	50%
0	11	3 rd	FG%	10-13	76.9%
0	18		зрт%	0-2	0.0%
0	6		FT%	4-7	57.1%
0	8	4 th	FG%	11-16	68.8%
0	6		зрт%	2-5	40.0%
0	0		FT%	3-4	75%
0	0	GM	FG%	42-63	66.7%
		П	зрт%	6-17	35.3%
2	34	П	FT%	9-14	64.3%
:N	ONE		Dead	Ball Rebo	ounds: 2, 0

cal	Fouls::NONE	Dead Ball F	Reboun

Shoot
FG%
3PT%
FT%
d FG%
3PT%
FT%
d FG%
3PT%
FF%
MFG%
3PT%
FF%
MFG%
3PT%
FT%
FF%
FF%
FF%
FF%
FF%
FF%
FF%
FF%

42.19 0.09 62.59 42.19 33.39 759 66.79 80.09 759 53.89 66.79 1009 50.09 40.99 8-19 0-5 5-8 8-19 3-9 3-4 10-15 4-5 3-4 7-13 2-3 1-1 33-66 9-22 12-17

7-14 2-3 5-8 5-13 1-5 1-1 8-20 1-7 1-2 4-14 0-5 6-7 24-61 4-20 13-18

		Dead	Ball Rebo	unds: 0, 0
-/-		Shooti	ng By Pe	riod
	1 st	FG%	12-18	66.7%
28		3PT%	4-6	66.7%
17		FT%	1-1	100%
27	2 nd	FG%	9-16	56.3%
35		3PT%	0-4	0.0%
14		FT%	1-2	50%
11	3 rd	FG%	10-13	76.9%
18		зрт%	0-2	0.0%
6		FT%	4-7	57.1%
8	4 th	FG%	11-16	68.8%
6		зрт%	2-5	40.0%
0		FT%	3-4	75%
0	GM	FG%	42-63	66.7%
		3PT%	6-17	35.3%
34		FT%	9-14	64.3%

4 lov	va - 67		Re	cord: 9-	1													
				FG	3P	FT	Re	bou	ınds	Fo	uls	TP	••	то		Blo	cks	+/-
NO.	Name		Min	M-A	M-A	M-A	OR	DR	TOT	PF	FD	IP	AS	10	51	BS	BA	+/-
40	Sharon Goodman	С	19:37	1-3	0-0	0-0	1	5	6	2	0	2	0	1	1	4	0	14
1	Molly Davis	G	33:22	1-3	0-2	0-0	1	4	5	1	0	2	3	1	2	0	0	10
20	Kate Martin	G	27:34	6-12	2-3	2-2	0	4	4	3	3	16	1	3	3	1	1	11
22	Caitlin Clark	G	38:49	12-31	6-16	5-5	2	7	9	4	5	35	5	3	0	0	0	6
24	Gabbie Marshall	G	28:12	0-5	0-5	0-0	0	2	2	1	0	0	2	0	0	0	0	10
3	Sydney Affolter		24:12	1-3	0-2	5-6	0	5	5	1	4	7	1	0	3	0	0	1
45	Hannah Stuelke		13:25	1-4	1-2	2-2	4	2	6	3	4	5	0	1	0	0	0	-3
44	Addison O'Grady		03:01	0-0	0-0	0-0	0	1	1	0	0	0	0	0	0	0	0	-3
4	Kylie Feuerbach		04:44	0-1	0-0	0-0	0	1	1	0	0	0	1	0	0	0	0	-2
2	Taylor McCabe		07:04	0-1	0-1	0-0	0	0	0	0	0	0	0	0	0	0	0	1
Tear	n						1	2	3			0		0				
Tota	ls			22-63	9-31	14-15	9	33	42	15	16	67	13	9	9	5	1	9
					•								Τe	chn	cal	Foul	s::N	NC

| Record: 4-4 | Record: 4-4 | Record: 4-4 | Record: 4-10 | Record: | Four | Rebounds
OR DR TOT

1 4 5
1 11 12
2 8 10
0 1 1
3 1 4
1 1 2
0 1 1
3 3 6 No. Name

5 Nyamer Diew
24 Addy Brown
55 Audi Crooks
13 Hannah Belanger
23 Kelsey Joens
0 Isnelle Natabou
2 Arianna Jackson
1 Jalynn Bristow Min F 38:02 F 38:02 C 25:03 G 34:48 G 14:42 06:22 24:59 18:02

Shooti	ng By Pe	riod
1st FG%	6-18	33.3%
3PT%	3-9	33.3%
FT%	3-4	75%
2 nd FG%	7-14	50.0%
3PT%	2-4	50.0%
FT%	0-0	0%
3rd FG%	5-17	29.4%
3PT%	0-2	0.0%
FT%	1-2	50%
4th FG%	4-15	26.7%
3PT%	0-5	0.0%
FT%	5-6	83.3%
GM FG%	22-64	34.4%
3PT%	5-20	25.0%
FT%	9-12	75.0%

8-19 4-9 1-1

42.1% 44.4% 100% 22.2% 25.0% 100% 26.7% 33.3% 100% 54.5% 0.0% 87.5% 34.9% 29.0% 93.3% 4-18 3-12 2-2 4-15 2-6 4-4 6-11 0-4 7-8 22-63 9-31 14-15

t FG%
3PT%
FT%
id FG%
3PT%
FT%
d FG%
3PT%
FT%
h FG%
3PT%
FT%
M FG%
3PT%
FT%

	IOWA	ISU
Biggest lead	9 (4 th 0:26)	2 (1 st 2:32)
Best Scoring Run	8(1 st 0:15)	8(4 th 4:30)
Lead Changes	1	2
Times Tied	9	9
Time with Lead	29:01	02:50

oints from	IOWA	ISU	Perio	d by	/ Per	iod	Sco	ring
irnovers	13	9		1st	2nd	3rd	4th	TOT
aint	20	24						
econd Chance	8	13	IOWA	21	13	14	19	6/
ist Breaks	7	0	ISU	10	16	11	12	58
ench	12	10	130	10	10		13	36

lowa -	- 87	Re	cord: 10	-1 (1-0)												
			FG	3P	FT	Re	bou	ınds	Fo	uls	TP	40	то	ет	Blo	cks	+/-
NO.	Name	Min	M-A	M-A	M-A	OR	DR	TOT	PF	FD	110	АЗ	10	31	BS	BA	+/-
40	Sharon Goodman	07:08	2-3	0-0	0-0	2	1	3	2	0	4	0	2	1	1	0	-4
1	Molly Davis	16:13	0-1	0-1	2-2	1	2	3	2	2	2	4	1	1	0	0	-1
20	Kate Martin	3 29:21	2-9	1-5	1-2	1	0	1	2	1	6	1	1	1	0	0	8
22	Caitlin Clark	35:05	11-19	4-8	2-2	1	8	9	1	5	28	5	4	0	0	0	14
24	Gabbie Marshall	24:53	1-4	1-3	0-0	0	2	2	1	1	3	0	1	4	0	0	21
45	Hannah Stuelke	26:15	8-16	0-0	5-8	1	2	3	0	6	21	3	0	2	0	3	22
3	Sydney Affolter	23:31	3-5	0-1	1-2	4	8	12	2	2	7	4	1	1	0	1	38
2	Taylor McCabe	11:30	2-2	2-2	0-0	0	1	1	0	0	6	2	0	0	0	0	3
4	Kylie Feuerbach	15:48	3-4	1-2	1-1	0	2	2	3	3	8	1	2	1	1	0	8
44	Addison O'Grady	04:17	1-2	0-0	0-0	0	0	0	1	0	2	1	1	0	0	0	5
23	Jada Gyamfi	02:26	0-0	0-0	0-0	0	0	0	0	0	0	0	2	0	0	0	-1
34	AJ Ediger	02:20	0-1	0-0	0-0	0	0	0	0	0	0	0	0	0	0	0	-1
13	Kennise Johnson	01:13	0-0	0-0	0-0	0	0	0	1	0	0	0	0	0	0	0	-2
Tean	n		1	3	4			0		0							
Tota	ls		33-66	9-22	12-17	11	29	40	15	20	87	21	15	11	2	4	22

Wisco	onsin - 65		Re	cord: 5-	4 (0-1)														
				FG	3P	FT	Re	bou	ınds	Fo	uls	ΤP	40	то	ет	Blo	cks	+/-	. Г
NO.	Name		Min	M-A	M-A	M-A	OR	DR	TOT	PF	FD	111	АЗ	10	31	BS	BA	+/-	13
25	Serah Williams	F	17:05	6-9	0-1	3-4	2	6	8	4	4	15	2	3	1	1	0	9	ı II
3	Brooke Schramek	G	33:55	3-11	1-4	0-0	0	6	6	4	0	7	2	1	2	0	0	-17	ı II
13	Ronnie Porter	G	39:10	7-12	1-3	2-2	4	3	7	2	2	17	3	5	1	0	0	-23	21
15	Sania Copeland	G	37:29	4-10	1-6	4-5	0	1	1	1	3	13	1	2	4	1	0	-19	
24	Natalie Leuzinger	G	20:22	1-4	0-1	0-0	3	0	3	4	1	2	0	0	1	0	0	9	
10	Halle Douglass		18:55	1-5	0-1	1-2	1	5	6	2	1	3	2	1	1	1	1	-10	31
23	D'Yanis Jimenez		25:40	2-8	1-3	3-5	1	1	2	2	4	8	2	4	1	0	1	-36	, IT
5	Leena Patibandla		00:40	0-0	0-0	0-0	0	0	0	0	0	0	0	1	0	0	0	-3	Ш
11	Ana Guillen		06:44	0-2	0-1	0-0	0	2	2	1	0	0	1	1	0	1	0	-5	4t
Tear	n						0	1	1			0		0					. ["
Tota	ils			24-61	4-20	13-18	11	25	36	20	15	65	13	18	11	4	2	-22	Ш
													_			_			

	UI	UW	Points from	UI	UW	ī	la vi	ad 1	av De	wla.	100	orina
Biggest lead	24 (4 th 1:14)	6 (1 st 5:59)	Turnovers	21	23	F						TOT
Best Scoring Run				46	36	H	_					
Lead Changes	5		Second Chance	14	13	ľ	JI	21	22	27	17	87
Times Tied	4		Fast Breaks	15	11		14/	21	12	18	14	65
Time with Lead	26:59	11:25	Bench	44	11	١	vv	21	12	10	144	65

				FG	3P	FT	Re	bou	ınds	Fo	uls	TO	••	то	от	Blo	cks	,	Shootii	ng By P	eriod
NO.	Name		Min	M-A	M-A	M-A	OR	DR	тот	PF	FD	IP	AS	10	51	BS	BA	+/-	1st FG%	7-19	36.
10	Jordana Reisma	F	18:33	0-0	0-0	0-0	0	1	1	3	1	0	0	0	1	0	0	-6	3PT%	2-3	66.
0	Mickayla Perdue	G	35:52	8-14	5-7	3-4	0	1	1	2	2	24	2	4	1	0	0	-33	FT%	2-2	10
11	Colbi Maples	G	28:32	6-20	2-4	4-6	0	0	0	4	3	18	6	4	1	0	1	-21	2 nd FG%	7-17	41.
12	Sara Guerreiro	G	27:48	4-7	0-0	2-2	1	3	4	2	1	10	1	2	2	0	0	-23	3PT%	4-8	50.
13	Carmen Villalobos	G	30:15	5-9	3-6	0-0	2	3	5	3	2	13	2	2	3	2	1	-32	FT%	0-0	
22	Faith Burch		10:03	0-1	0-0	0-0	0	2	2	3	0	0	0	1	0	0	0	-8	3rd FG%	5-14	35
1	Brooklyn Fort-Davis		07:34	0-3	0-0	0-0	0	0	0	3	1	0	0	1	1	0	0	-3	3PT%	1-2	50
14	Filippa Goula		06:30	1-1	0-0	2-2	0	0	0	0	1	4	1	0	1	0	0	-2	FT%	6-8	
24	Paulina Hernandez		11:28	0-1	0-0	0-0	0	2	2	1	0	0	0	1	0	1	0	-18	4th FG%	8-12	66
3	Shadiya Thomas		09:06	0-2	0-0	0-0	0	1	1	0	0	0	0	0	0	0	0	-2	3PT%	3-4	75
4	Grace Ellis		08:00	0-0	0-0	0-0	0	0	0	1	0	0	0	1	0	0	0	-4	FT%	3-4	7.0
5	Kali Howard		06:20	3-4	0-0	0-0	0	1	1	2	2	6	0	1	1	0	0	7	GM FG%	27-62	43
Tear	m						3	1	4			0		0					3PT%	10-17	58
Tota	ıls			27-62	10-17	11-14	6	15	21	24	13	75	12	17	11	3	2	-29	FT%	11-14	78

t4 lo	wa - 104		Re	cord: 1	1-1																	
				FG	3P	FT	Re	bou	nds	Fo	uls	TP				Blo	cks	١.	SI	nootir	ng By Pe	eriod
NO.	Name		Min	M-A	M-A	M-A	OR	DR	тот	PF	FD	IP	AS	10	SI	BS	BA	+/-	1 st FC	3%	7-18	38.9%
40	Sharon Goodman	С	16:41	3-4	0-0	2-2	3	7	10	3	1	8	0	2	1	1	0	7	3P	T%	3-8	37.5%
1	Molly Davis	G	22:48	4-6	1-1	0-0	0	0	0	0	0	9	3	2	2	0	0	28	FT	96	9-10	90%
20	Kate Martin	G	21:55	3-8	0-0	9-9	2	4	6	1	6	15	5	1	1	0	0	24	2 nd FC	3%	9-16	56.3%
22	Caitlin Clark	G	30:36	13-21	9-16	3-3	0	5	5	3	5	38	5	9	2	0	0	35	3F	T%	1-5	20.0%
24	Gabbie Marshall	G	21:31	2-8	0-6	1-2	0	0	0	0	2	5	1	0	2	0	0	27	FI	1%	8-8	100%
45	Hannah Stuelke		16:59	6-9	0-0	5-6	6	7	13	1	5	17	1	0	2	0	3	29	3rd FC	3%	11-19	57.9%
3	Sydney Affolter		23:00	1-2	0-1	4-4	4	2	6	0	2	6	3	1	2	0	0	13	3F	т%	3-9	33.3%
4	Kylie Feuerbach		19:37	0-2	0-2	2-2	0	0	0	3	1	2	1	2	0	1	0	1	FI	196	6-7	85.7%
2	Taylor McCabe		12:32	0-4	0-4	0-0	0	1	1	0	1	0	0	1	0	0	0	-2	4th FO	3%	7-14	50.0%
44	Addison O'Grady		03:46	1-1	0-0	0-0	0	0	0	0	1	2	0	0	0	0	0	-5	3F	т%	3-9	33.3%
23	Jada Gyamfi		05:27	1-1	0-0	0-0	1	1	2	1	0	2	0	0	0	0	0	-8		1%	3-3	100%
13	Kennise Johnson		02:34	0-1	0-1	0-0	0	1	1	1	0	0	0	1	0	0	0	-2	GM FC	3%	34-67	50.7%
34	AJ Ediger		02:34	0-0	0-0	0-0	0	0	0	0	0	0	0	0	0	0	0	-2		T%	10-31	32.3%
Tear	m						3	2	5			0		0					FI	7%	26-28	92.9%
Tota	ıls			34-67	10-31	26-28	19	30	49	13	24	104	19	19	12	2	3	29		Dead E	Ball Rebo	ounds: 1,
													Te	chni	ical	Foul	s::N	ONE				

	CSU	IOWA	Points from	0011	IOWA						
Biggest lead	0 (48140.00)	37 (4 th 5:41)			-	Perio					
nggest lead	0 (15.10:00)	37 (4" 5:41)	Turnovers	19	20		1st	2nd	3rd	4th	TOT
Best Scoring Run	8(4 th 8:42)	11(3 rd 0:31)	Paint	22	44			_	_	Ė	
ead Changes)	Second Chance	2	20	CSU	18	18	17	22	75
imes Tied		1	Fast Breaks	13	16	IOWA	-	27	- 2	3	104
ime with Lead	00:00	39:28	Bench	10	29	IOWA	26	2/	31	20	104

Biggest lead

0 (1st 10:00) 36 (4th 1:14) Best Scoring Run 6(1st 3:41) 15(1st 4:22)



BOX SCORES (GAMES 13-16)

			FG	3P	FT	Re	bou	nds	Fo	uls	1		то		Blo	cks		Shooti	ng
NO.	Name	Min	M-A	M-A	M-A	OR	DR	тот	PF	FD	TP	AS	10	SI	BS	BA	+/-	1 st FG%	
15	Sitori Tanin F	08:29	1-1	0-0	0-0	0	3	3	4	0	2	1	2	0	0	0	-6	3PT%	
3	Alyssa Fisher G	38:35	5-14	2-7	0-0	0	4	4	2	2	12	1	2	1	0	0	-28	FT%	
5	Thoranna Kika Hodge-Carr	14:57	3-7	2-3	0-0	0	3	3	3	1	8	3	4	2	0	2	-15	2 nd FG% 3PT%	
10	Ali Berg G	26:28	1-6	1-5	0-0	0	2	2	2	0	3	0	1	1	0	1	-13	5P1% FT%	
12	Sam Galanopoulos G	36:15	6-11	2-6	0-0	0	1	1	3	0	14	4	3	0	0	0	-30	3rd FG%	
41	Emma Nolan	17:16	5-10	3-7	2-4	1	1	2	2	5	15	0	2	1	0	0	-12	3"- PG %	
1	Aaliyah Moore	12:28	0-3	0-0	0-0	1	2	3	1	1	0	1	2	1	0	0	-9	3P1% FT%	
13	Kira Chivers	10:59	0-0	0-0	0-0	0	0	0	1	0	0	3	2	0	0	0	-3		
14	Sophia Nolan	22:42	3-10	1-5	2-3	0	5	5	3	4	9	3	2	1	1	0	-7	4th FG%	
4	Audrey Deptula	09:22	2-2	2-2	0-0	1	0	1	2	0	6	0	2	0	0	0	-18	3PT%	-
25	Mallory Ramage	02:29	0-0	0-0	0-0	0	0	0	0	0	0	0	1	0	0	0	-4	FT%	
Tear	n					0	3	3			0		0					GM FG% 3PT%	- 2
Tota	ıls		26-64	13-35	4-7	3	24	27	23	13	69	16	23	7	1	3	-29	3P1% FT%	1

	Shooti	ng By Pe	riod
1 st	FG%	8-19	42.1%
	3PT%	3-11	27.3%
	FT%	0-0	0%
2 nd	FG%	10-15	66.7%
	3PT%	5-8	62.5%
	FT%	2-3	66.7%
3 rd	FG%	5-13	38.5%
	3PT%	3-6	50.0%
	FT%	2-4	50%
4 th	FG%	3-17	17.6%
	3PT%	2-10	20.0%
	FT%	0-0	0%
GM	FG%	26-64	40.6%
	3PT%	13-35	37.1%
	FT%	4-7	57.1%

Shooti 1st FG% 3PT% FT% 2nd FG% 3PT% FT% 3PT% FT% 3PT% FT% 4th FG% 3PT% FT% GM FG% 3PT% FT% 7-17 1-5 6-7 10-18 3-6 7-8 10-18 2-6 6-8 8-17 1-7 2-4 35-70 7-24 21-27 41.2% 20.0% 85.7% 55.6% 50.0% 87.5% 55.6% 33.3% 47.1% 14.3% 50% 50.0% 29.2% 77.8%

				FG	3P	FT	Re	bou	nds	Fo	uls					Blo	cks		Shootii	ng By Pe	erio
NO.	Name		Min	M-A	M-A	M-A	OR	DR	тот		FD		AS	то	ST	BS	BA	+/-	1 st FG%	6-20	3
24	Mallory Heyer	F	34:01	3-8	2-5	0-0	3	2	5	1	0	8	0	0	2	0	1	-29	3PT%	0-4	
25	Grace Grocholski	F	37:17	3-9	1-6	0-0	1	4	5	2	2	7	2	4	1	0	0	-25	FT%	0-0	
52	Sophie Hart	С	24:25	6-11	0-0	1-4	2	4	6	4	3	13	0	3	2	0	0	-13	2 nd FG%	7-19	3
3	Amaya Battle	G	31:36	7-17	0-1	2-2	1	2	3	2	2	16	5	2	5	0	0	-19	3PT%	2-6	3
10	Mara Braun	G	35:41	4-16	0-5	7-7	1	4	5	1	5	15	5	1	0	0	1	-27	FT%	3-3	
41	Niamya Holloway		13:53	1-3	0-0	1-2	3	2	5	3	3	3	1	0	0	0	0	1	3rd FG%	7-20	3
30	Janay Sanders		10:01	4-7	0-2	1-2	0	1	1	3	2	9	1	1	0	0	0	-4	3PT%	1-7	1
1	Ayianna Johnson		07:41	0-0	0-0	0-0	0	0	0	2	0	0	0	1	2	0	0	-5	FT%	3-5	
12	Ajok Madol		04:19	0-0	0-0	0-0	0	0	0	0	0	0	0	1	0	0	0	4	4th FG%	8-12	6
34	McKynnlie Dalan		01:06	0-0	0-0	0-0	0	0	0	0	0	0	0	0	0	0	0	2	3PT%	0-2	
Tear	n		-	-	•	-	0	2	2			0		0					FT%	6-9	6
Tota	ıls			28-71	3-19	12-17	11	21	32	18	17	71	14	13	12	0	2	-23	GM FG%	28-71	3
					•								Te	echn	ical	Fou	ls::N	IONE	3PT%	3-19	- 1
													-						FT%	12-17	7

		Die	cks			Chaoti	ng By Pe	ried
то	ST	BS	BA	+/-	. st	FG%	6-20	30.0%
0	2	0	1	-29	1	3PT%	0-4	0.0%
4	1	0	0	-25		FT%	0-4	0.0%
3	2	0	0	-13	and	FG%	7-19	36.8%
2	5	0	0	-19	2	3PT%	2-6	33.3%
1	0	0	1	-19		3P1% FT%	3-3	100%
0	0	0	0	1		FG%		
1	0	0	0	-4	3ra		7-20	35.0%
1	2	0	0	-5		3PT%	1-7	14.3%
1	0	0	0	4		FT%	3-5	60%
0	0	0	0	2	4 th	FG%	8-12	66.7%
-	U	U	U	2		3PT%	0-2	0.0%
0		_				FT%	6-9	66.7%
	12	0	2	-23	GM	FG%	28-71	39.4%
13								15.8%
	ical	Fou	ls::N	ONE		3PT%	3-19	
	ical	Fou	ls::N	ONE		FT%	12-17	70.6%
	ical	Fou	ls::N	ONE		FT%	12-17	70.6%
chn			ls::N		L	FT% Dead	12-17	70.6% ounds: 3, 0
	ST			+/-	1st	FT% Dead	12-17 Ball Rebo	70.6% ounds: 3, 0
chn		Blo	ocks		1 st	FT% Dead	12-17 Ball Rebo	70.6% ounds: 3, 0
TO	ST	Blo	ocks BA	+/-	1 st	Dead Shootii FG%	12-17 Ball Rebo ng By Pe 10-19	70.6% bunds: 3, 0 eriod 52.6%
TO 1	ST 0	Blo BS	DCKS BA	+/-		Dead Shootin FG% 3PT%	12-17 Ball Rebo ng By Pe 10-19 3-10	70.6% ounds: 3, 0 eriod 52.6% 30.0%
TO 1	ST 0 1	Blo BS 0	DCKS BA 0 0	+/- 20 7		Dead Shootin FG% 3PT% FT%	12-17 Ball Rebo ng By Pe 10-19 3-10 2-3	70.6% bunds: 3, 0 eriod 52.6% 30.0% 66.7%
TO 1 1	ST 0 1 1	BIG BS 0 0	DCKS BA 0 0	+/- 20 7 30		Dead Shootli FG% 3PT% FT%	12-17 Ball Rebo ng By Pe 10-19 3-10 2-3 9-15	70.6% ounds: 3, 0 eriod 52.6% 30.0% 66.7% 60.0%
TO 1 1 1 9	ST 0 1 1 2	Blo BS 0 0 0 2	0 0 0 0	+/- 20 7 30 29	2 nd	FT% Dead Shootin FG% 3PT% FT% FG% 3PT% FF%	12-17 Ball Rebo ng By Pe 10-19 3-10 2-3 9-15 2-7	70.6% bunds: 3, 0 eriod 52.6% 30.0% 66.7% 60.0% 28.6%
TO 1 1 9 1	0 1 1 2	Bid BS 0 0 0 0 2	0 0 0 0 0	+/- 20 7 30 29 32	2 nd	FT% Dead Shootin FG% 3PT% FG% 3PT% FT% FG% 5PT% FT% FG%	12-17 Ball Rebo ng By Pe 10-19 3-10 2-3 9-15 2-7 4-6 10-15	70.6% bunds: 3, 0 eriod 52.6% 30.0% 66.7% 60.0% 28.6% 66.7% 66.7%
TO 1 1 9 1 0	ST 0 1 1 2 1 0	Bio BS 0 0 0 2 0	0 0 0 0 0 0	+/- 20 7 30 29 32 -1 10	2 nd	FT% Dead Shootin FG% 3PT% FG% 3PT% FT% FG% 3PT% FG% 3PT%	12-17 Ball Rebo ng By Pe 10-19 3-10 2-3 9-15 2-7 4-6 10-15 5-8	70.6% bunds: 3, 0 eriod 52.6% 30.0% 66.7% 60.0% 28.6% 66.7% 62.5%
TO 1 1 1 9 1 0 3	ST 0 1 1 2 1 0 2	Blo BS 0 0 0 2 0 0	0 0 0 0 0 0 0	+/- 20 7 30 29 32 -1	2 nd	Dead Shootii FG% 3PT% FG% 3PT% FG% 3PT% FG% 3PT% FG% 3PT% FF%	12-17 Ball Rebo ng By Pe 10-19 3-10 2-3 9-15 2-7 4-6 10-15 5-8 2-5	70.6% punds: 3, 0 punds: 30.0% 66.7% 60.0% 66.7% 62.5% 40%
TO 1 1 1 9 1 0 3 0	ST 0 1 1 2 1 0 2 0	Bio 0 0 0 2 0 0 0	0 0 0 0 0 0 0	+/- 20 7 30 29 32 -1 10 8	2 nd	Dead Shootii FG% 3PT% FG% 3PT% FG% 3PT% FT% FG% 3PT% FG% FF% FG%	12-17 Ball Rebo 10-19 3-10 2-3 9-15 2-7 4-6 10-15 5-8 2-5 6-11	70.6% punds: 3, 0
TO 1 1 1 9 1 0 3 0 0	ST 0 1 1 2 1 0 2 0 0	Bid BS 0 0 0 2 0 0 0 0	0 0 0 0 0 0 0 0	+/- 20 7 30 29 32 -1 10 8 -1	2 nd	Dead Shootii FG% 3PT% FG% 3PT% FG% 3PT% FG% 3PT% FG% 3PT% FG% 3PT%	12-17 Ball Rebo ng By Pe 10-19 3-10 2-3 9-15 2-7 4-6 10-15 5-8 2-5 6-11 1-4	70.6% punds: 3, 0
TO 1 1 1 9 1 0 3 0 0 1	ST 0 1 1 2 1 0 2 0 0 0 0 0	Bid BS 0 0 0 0 0 0 0 0 0 0 0 0 0	0 0 0 0 0 0 0 0	+/- 20 7 30 29 32 -1 10 8 -1 -7 -4	2 nd 3 rd 4 th	Dead Shootin FG% 3PT% FT% FG% 3PT% FG% 3PT% FG% 3PT% FG% 3PT% FG% 3PT% FF%	12-17 Ball Rebo ng By Pe 10-19 3-10 2-3 9-15 2-7 4-6 10-15 5-8 2-5 6-11 1-4 5-8	70.6% punds: 3, 0
TO 1 1 1 9 1 0 3 0 0 1 0	ST 0 1 1 2 1 0 2 0 0 0 0	Bid BS 0 0 0 0 0 0 0 0 0 0 0 0 0	0 0 0 0 0 0 0	+/- 20 7 30 29 32 -1 10 8 -1 -7	2 nd 3 rd 4 th	Dead Shootil FG% 3PT% FG% 3PT% FG% 3PT% FG% 3PT% FG% 3PT% FG% 5PT% FG% 5PT% FG% 5PT% FG%	12-17 Ball Rebo ng By Pe 10-19 3-10 2-3 9-15 2-7 4-6 10-15 5-8 2-5 6-11 1-4 5-8 35-60	70.6% punds: 3, 0 period 52.6% 30.0% 66.7% 60.0% 62.5% 40% 62.5% 58.3%
TO 1 1 1 9 1 0 3 0 0 1 0 1	ST 0 1 1 2 1 0 2 0 0 0 0 0 0	Bic 88 0 0 0 0 0 0 0 0 0 0 0 0 0 0 0 0 0 0	0 0 0 0 0 0 0 0 0 0	+/- 20 7 30 29 32 -1 10 8 -1 -7 -4	2 nd 3 rd 4 th	Dead Shootin FG% 3PT% FT% FG% 3PT% FG% 3PT% FG% 3PT% FG% 3PT% FG% 3PT% FF%	12-17 Ball Rebo ng By Pe 10-19 3-10 2-3 9-15 2-7 4-6 10-15 5-8 2-5 6-11 1-4 5-8	70.6% punds: 3, 0

lowa	- 94		Re	cord: 13	3-1 (2-0)																
				FG	3P	FT	Re	eboι	ınds	Fo	uls	Ŧ	AS	τ0	от	Blo	cks	+/-		Shooti	ng By Per
NO.	Name		Min	M-A	M-A	M-A	OR	DR	TOT	PF	FD	IP	AS	10	51	BS	BA	+/-	1 st	FG%	10-19
45	Hannah Stuelke	F	22:55	9-10	0-0	1-3	2	6	8	2	5	19	1	1	0	0	0	20		3PT%	3-10
1	Molly Davis	G	19:53	0-1	0-1	2-2	0	2	2	5	1	2	2	1	1	0	0	7		FT%	2-3
20	Kate Martin	G	24:28	5-7	1-2	2-2	0	6	6	0	1	13	3	1	1	0	0	30	2 nd	FG%	9-15
22	Caitlin Clark	G	32:28	13-22	8-16	1-3	0	5	5	2	3	35	10	9	2	2	0	29	-	3PT%	2-7
24	Gabbie Marshall	G	29:54	0-2	0-2	0-0	0	1	1	1	1	0	4	1	1	0	0	32		FT%	4-6
3	Sydney Affolter		19:16	2-5	0-2	4-4	1	5	6	0	2	8	2	0	0	0	0	-1	3rd	FG%	10-15
4	Kylie Feuerbach		18:55	2-5	1-3	0-2	2	2	4	3	1	5	1	3	2	0	0	10	ľ	3PT%	5-8
40	Sharon Goodman		08:08	1-1	0-0	0-2	0	4	4	1	2	2	0	0	0	0	0	8		FT%	2-5
44	Addison O'Grady		04:38	2-4	0-0	0-0	1	1	2	2	0	4	0	0	0	0	0	-1	4th	FG%	6-11
2	Taylor McCabe		06:28	1-2	1-2	2-2	0	0	0	1	1	5	0	1	0	0	0	-7	-	3PT%	1-4
13	Kennise Johnson		04:19	0-0	0-0	1-2	0	0	0	0	1	1	0	0	0	0	0	-4		FT%	5-8
23	Jada Gyamfi		04:19	0-1	0-1	0-0	0	0	0	0	0	0	0	1	0	0	0	-4	CM	FG%	35-60
34	AJ Ediger		04:19	0-0	0-0	0-0	0	1	1	0	0	0	0	0	1	0	0	-4		3PT%	11-29
Tear	n						3	1	4			0		0						FT%	13-22
Tota	ls			35-60	11-29	13-22	9	34	43	17	18	94	23	18	8	2	0	23	_	Dead	Ball Rebou
													Te	chn	ical	Foul	s::N	ONE			

Team						3	- 1	4			0		0			
Totals			35-60	11-29	13-22	9	34	43	17	18	94	23	18	8	2	-
												Te	chn	ical	Foul	s:
	MIN	UI	⊒ı	Points	from	-	MIN	UI	٦,	D	1	D.		10-	oring	_
Biggest lead	0 (1 st 10:00)	32 (4 th 7		Turnov		ť	20	16	11	Peri					TOT	
Best Scoring Run	7(4 th 5:55)	9(2 nd 2:	57)	Paint		Т	42	48	11							1
Lead Changes		0		Second	Chanc	е	7	15	٦1	MIN	12	19	18	22	71	
Times Tied	,	0		Fast Br	eaks	Т	4	17	1	UI	OF.	24	27	18	94	1
Times with Land	00:00	00:00	$\overline{}$	D		_	10	0.	71	UI	20	24	21	10	34	ш

wet owar - 98

NO. Name

15 Hannah Stuelke
1 Molly Davis
3 Sydney Affolter
22 Catllin Clark
4 Kylle Feuerbach
2 Taylor McCabe
40 Sharon Goodman
44 Addison O'Grady
23 Jada Gyamfi
34 AJ Ediger
13 Kennise Johnson FG M-A 9-15 0-3 3-7 6-11 12-21 0-1 0-3 1-2 1-2 2-3 1-2 0-0 Rebounds
OR DR TOT
4 4 8
0 2 2
6 1 7
0 4 4
1 16 17
0 2 2
0 1 1
0 2 2
0 1 1
0 1 1
2 1 3
0 1 1
1 2 1 FT M-A 2-6 0-0 4-5 4-4 7-8 4-4 0-0 0-0 0-0 0-0 0-0 0-0 3P M-A 0-0 0-2 0-1 3-5 4-12 0-1 0-3 0-0 0-0 0-0 0-0

								ecni	nicai	Fot	uis::N
	LUC	IOWA	Points from	LUC	IOWA	Perio	4 6.	. D		0	
Biggest lead	7 (2 nd 6:38)	29 (4 th 0:26)	Turnovers	10	33						TOT
Best Scoring Run	10(2 nd 8:11)	13(4 th 0:26)	Paint	24	56						
Lead Changes		7	Second Chance	1	14	LUC	19	27	15	8	69
Times Tied		3	Fast Breaks	19	25	IOWA	21	30	28	19	98
Time with Lead	08:19	29:09	Bench	30	14	IOWA	21	30	28	19	98

				FG	3P	FT	Re	bou	ınds	Fo	uls	ΤP	46	то	ет	Blo	cks	+/-
NO.	Name		Min	M-A	M-A	M-A	OR	DR	TOT	PF	FD	11-	AS	10	31	BS	BA	+/-
11	Jocelyn Tate	Ŧ	26:38	4-10	0-3	0-0	2	6	8	3	2	8	2	3	1	1	0	-8
0	DeeDee Hagemann	G	35:23	6-11	0-1	2-3	1	2	3	3	2	14	4	3	0	0	0	0
2	Abbey Kimball	G	22:01	2-6	2-3	0-0	0	2	2	0	1	6	0	1	2	0	0	0
22	Moira Joiner	G	36:17	3-13	2-5	2-2	2	2	4	2	3	10	2	4	2	0	2	6
40	Julia Ayrault	G	26:06	7-12	2-6	0-0	1	7	8	4	0	16	1	1	1	3	0	1
1	Tory Ozment		28:42	5-8	0-1	0-0	1	7	8	2	1	10	1	2	2	0	0	-7
4	Theryn Hallock		24:53	4-7	1-2	0-0	0	3	3	1	1	9	2	1	1	0	1	-7
Tean	n				•		3	0	3			0		0				
Tota	ls			31-67	7-21	4-5	10	29	39	15	10	73	12	15	9	4	3	-3
						•							т	achr	ical	Eau	ls::N	ONE

Shooti	ng By Pe	eriod
1st FG%	7-18	38.9%
3PT%	1-5	20.0%
FT%	2-2	100%
2 nd FG%	9-16	56.3%
3PT%	2-6	33.3%
FT%	0-0	0%
3 rd FG%	8-19	42.1%
3PT%	2-7	28.6%
FT%	0-1	0%
4th FG%	7-14	50.0%
3PT%	2-3	66.7%
FT%	2-2	100%
GM FG%	31-67	46.3%
3PT%	7-21	33.3%
FT%	4-5	80.0%

	Shooti	ng By Pe	eriod
1 st	FG%	7-18	38.9%
	3PT%	1-5	20.0%
	FT%	2-2	100%
2 nd	FG%	9-16	56.3%
	3PT%	2-6	33.3%
	FT%	0-0	0%
3 rd	FG%	8-19	42.1%
	3PT%	2-7	28.6%
	FT%	0-1	0%
4 th	FG%	7-14	50.0%
	3PT%	2-3	66.7%
	FT%	2-2	100%
GM	FG%	31-67	46.3%
	3PT%	7-21	33.3%
	FT%	4-5	80.0%

lowa	- 103		Re	cord: 1	5-1 (4-0))													
				FG	3P	FT	Re	bou	ınds	Fo	uls	TP	••	то	0.7	Blo	cks	+/-	Shootin
NO.	Name		Min	M-A	M-A	M-A	OR	DR	тот	PF	FD	IP	AS	10	51	BS	BA	+/-	1st FG%
45	Hannah Stuelke	F	22:19	5-8	0-0	0-1	2	5	7	2	3	10	4	0	0	1	1	26	3PT%
1	Molly Davis	G	26:45	3-4	2-2	0-0	0	1	1	0	2	8	5	0	0	0	0	30	FT%
20	Kate Martin	G	23:41	7-10	0-2	3-3	0	7	7	1	2	17	5	1	0	0	0	32	2 nd FG%
22	Caitlin Clark	G	28:45	10-22	3-9	6-7	1	9	10	3	4	29	10	3	2	0	3	32	3PT%
24	Gabbie Marshall	G	25:41	4-7	4-7	0-0	0	0	0	0	0	12	0	1	1	0	0	29	FT%
3	Sydney Affolter		16:33	3-4	0-0	4-4	4	6	10	1	2	10	1	1	1	0	0	5	3rd FG%
40	Sharon Goodman		10:44	4-7	0-0	0-0	1	3	4	1	0	8	0	1	0	2	1	13	3PT%
4	Kylie Feuerbach		19:37	0-1	0-1	1-2	1	2	3	2	2	1	2	0	1	0	0	9	FT%
2	Taylor McCabe		11:33	1-3	1-2	0-0	0	2	2	0	0	3	1	0	0	0	1	4	4th FG%
44	Addison O'Grady		04:18	2-2	0-0	1-3	0	1	1	1	2	5	0	1	0	0	0	0	3PT%
23	Jada Gyamfi		04:46	0-3	0-1	0-0	0	0	0	2	0	0	0	0	0	0	0	0	FT%
13	Kennise Johnson		02:39	0-1	0-1	0-0	0	1	1	0	0	0	0	0	0	0	0	-5	GM FG%
34	AJ Ediger		02:39	0-0	0-0	0-0	1	1	2	0	0	0	0	0	0	0	0	-5	3PT%
Tear	n						2	1	3			0		1					FT%
Tota	ls			39-72	10-25	15-20	12	39	51	13	17	103	28	9	5	3	6	34	Dead I
													Te	chn	ical	Foul	s::N	ONE	
Rutge	ers - 69		Re	cord: 6	-11 (0-4))													
				FG	3P	FT			nds		uls	TP	AS	то	ST	Bloc		+/-	Shootin
NO.	Name		Min	M-A	M-A	M-A	•		TOT	PF	FD		-				BA		1st FG%
1	Destiny Adams	F	19:57	5-9	0-0	1-4	2	4	6	4	3	11	2	3	0	2	0	-7	3PT%
54	Chyna Cornwell	F	20:12	5-6	0-0	2-4	3	3	6	1	3	12	0	0	0	0	0	-13	FT%
0	Jillian Huerter	G	36:38	3-7	1-4	0-0	0	2	2	4	1	7	2	0	2	1	0	-29	2 nd FG%
3	Mya Petticord	G	37:04	3-10	2-6	4-4	0	2	2	0	2	12	4	2	0	1	0	-30	3PT%
24	Liea Thompson	G	32-34	5-18	1.3	0-0	Λ	2	2	1	1	11	0	3	n	Ω	1	-42	FT%

	0		FT%	3-5	60%
	-5	GN	IFG%	39-72	54.2%
_	-5		3PT%	10-25	40.0%
			FT%	15-20	75.0%
	34		Dead	Ball Rebo	unds: 1, 0
V	ONE				
	+/-		Shooti	ng By Pe	eriod
	+/-	1 st	FG%	6-19	31.6%
	-7		3PT%	3-10	30.0%
	-13		FT%	4-4	100%
	-29	2 ^{nc}	FG%	5-16	31.3%
	-30		3PT%	1-7	14.3%
	-42		FT%	0-0	0%
	-18	3rd	FG%	6-18	33.3%
	-27		3PT%	0-2	0.0%
	-4		FT%	4-6	66.7%
		4 th	FG%	9-17	52.9%
	-34		3PT%	1-4	25.0%

45.0% 28.6% 83.3% 63.2% 60.0% 60.0% 50.0% 100% 47.1% 33.3%

				FG	3P	FT	Re	bou	nds	Fo	uls	TP	AS			Blo	cks	٠.
NO.	Name		Min	M-A	M-A	M-A	OR	DR	TOT	PF	FD	IP	AS	10	51	BS	BA	+/
45	Hannah Stuelke	F	31:15	7-11	0-0	1-4	5	3	8	1	5	15	1	0	3	0	2	10
1	Molly Davis	G	30:07	2-3	0-1	4-5	2	5	7	2	3	8	2	4	2	0	0	-1
20	Kate Martin	G	32:19	3-8	0-3	0-0	1	10	11	0	0	6	4	1	0	0	0	-2
22	Caitlin Clark	G	36:47	14-34	8-20	4-4	0	1	1	2	2	40	5	6	3	1	1	9
24	Gabbie Marshall	G	35:31	1-6	1-6	0-0	0	2	2	1	2	3	1	0	1	0	0	5
3	Sydney Affolter		20:30	1-4	0-0	2-2	2	5	7	2	2	4	1	1	0	1	1	-
40	Sharon Goodman		05:24	0-1	0-0	0-0	0	0	0	0	0	0	0	0	0	1	0	-4
4	Kylie Feuerbach		04:46	0-0	0-0	0-0	0	0	0	1	0	0	0	0	0	0	0	2
44	Addison O'Grady		03:21	0-0	0-0	0-0	0	1	1	1	0	0	0	0	0	0	0	-:
Tean	n						1	0	1			0		1				
Tota	ls			28-67	9-30	11-15	11	27	38	10	14	76	14	13	9	3	4	3

10-18 2-6	55.6% 33.3%
	22 20/
3-3	100%
4-16	25.0%
2-6	33.3%
0-0	0%
8-18	44.4%
2-8	25.0%
2-4	50%
6-15	40.0%
3-10	30.0%
6-8	75%
28-67	41.8%
9-30	30.0%
11-15	73.3%
	2-6 0-0 8-18 2-8 2-4 6-15 3-10 6-8 28-67 9-30

No. Name					FG	3P	FT	Re	bou	ınds	Fo	uls	TD	40	Τ0	СТ	Blo	cks	+/-
54 Chyra Comwell F 2012 5-6 00 2-4 3 3 6 1 3 12 0 0 0 0 0 0 0 0 0 1 0 0 0 0 0 0 0 0	NO.	Name		Min	M-A	M-A	M-A	OR	DR	TOT	PF	FD	110	AS	10	31	BS	BA	+/-
0 Jillian Huenter G 36:38 3-7 1-4 0.0 0 2 2 4 1 7 7 2 0 2 1 1 0 1 2 3 3 Mya Pelticord G 3794 3-10 6 6 4-4 0 2 2 0 2 1 2 1 4 2 2 0 1 0 1 0 5 2 4 1 1 0 1 0 1 0 1 0 1 0 1 0 1 0 1 0 1 0	1	Destiny Adams	F	19:57	5-9	0-0	1-4	2	4	6	4	3	11	2	3	0	2	0	-7
3 Mya Peticord G 37:04 3-10 2-6 4-4 0 2 2 0 2 12 4 2 0 1 1 0 3 24 Lisa Trompson G 32:34 5-18 1-3 0-0 0 2 2 1 1 1 1 0 3 0 0 1 4 4 Antonia Baties 24:28 2-7 0-5 0-0 1 2 3 2 0 4 1 1 1 1 2 0 0 1 4 22 Rassondra Brown 23:34 3-9 1 5-5 3 8 11 3 3 1 2 1 2 2 0 2 2 20 Erica Lafayette 05:33 0-4 0-4 0-0 0 0 0 2 0 0 0 0 0 0 0 0 0 0 0 0 0 0	54	Chyna Cornwell	F	20:12	5-6	0-0	2-4	3	3	6	1	3	12	0	0	0	0	0	-13
24 Lisa Thompson G 32:34 5-18 1-3 0.0 0 2 2 1 1 1 11 0 3 0 0 0 1 1 4 Antonia Bates 24:28 2.7 0.5 0-0 1 2 3 2 0 1 4 1 1 1 2 0 1 2 0 1 4 Antonia Bates 24:28 2.7 0.5 0-0 1 2 3 2 0 1 3 2 1 1 1 1 1 0 2 0 1 1 2 0 1 1 2 1 1 1 1	0	Jillian Huerter	G	36:38	3-7	1-4	0-0	0	2	2	4	1	7	2	0	2	1	0	-29
4 Antonia Bates 24:28 2-7 0-5 0-0 1 2 3 2 0 4 1 1 1 1 2 0 1 1 2 2 Assorted Brown 23:44 3-9 1 5-5 3 8 11 3 3 12 1 2 2 0 2 2 2 Easted Brown 25:34 3-9 1 5-5 3 8 11 3 3 12 1 2 2 0 2 1 2 2 Easted Brown 25:34 3-6 1 2 5 2 5 2 5 2 5 2 5 2 5 2 5 2 5 2 5 2	3	Mya Petticord	G	37:04	3-10	2-6	4-4	0	2	2	0	2	12	4	2	0	1	0	-30
22 Kassondra Brown 23:34 3-9 1-1 5-5 3 8 11 3 3 12 1 2 2 0 0 2 2 2 0 0 6rica Lafayette 05:33 0-4 0-4 0-0 0 0 0 2 0 0 0 2 0 0 0 0 0 0 0 0 0 0	24	Lisa Thompson	G	32:34	5-18	1-3	0-0	0	2	2	1	1	11	0	3	0	0	1	-42
20 Erica Lafayette 05:33 C-4 0-4 0-0 0 0 0 2 0 0 0 0 0 0 0 0 0 0 Totals 26:70 5-23 12:17 9 25 34 17 13 69 10 11 5 1 6 3 1 5 Technical Fouls:NOT	4	Antonia Bates		24:28	2-7	0-5	0-0	1	2	3	2	0	4	1	1	1	2	0	-18
Totals	22	Kassondra Brown		23:34	3-9	1-1	5-5	3	8	11	3	3	12	1	2	2	0	2	-27
26-70 5-23 12-17 9 25 34 17 13 69 10 11 5 6 3 3 3 3 3 3 3 3 3	20	Erica Lafayette		05:33	0-4	0-4	0-0	0	0	0	2	0	0	0	0	0	0	0	-4
Technical Fouls:NOt UI RU Points from UI RU Period by Period Scoring	Tear	n						0	2	2			0		0				
UI RU Points from UI RU Period by Period Scoring	Tota	ls			26-70	5-23	12-17	9	25	34	17	13	69	10	11	5	6	3	-34
Riggest lead			UI .	RU	7.5						1 -								ONE
	Bigg	est lead 41 (4	_		200			_	-	12	4 4								

ouls::NO	NE	FT%
		GM FG%
		3PT%
		FT%
		Dea
ing		
ОТ		
03		
_		

	MSU	UI
Biggest lead	8 (1 st 8:07)	10 (1 st 0:22)
Best Scoring Run	9(2 nd 1:15)	14(1st 4:19)
Lead Changes		5
Times Tied		6
Time with Lead	13:02	22:18

Points from	MSU	UI	Perio	d b	y Pe	riod	Sco	ring
urnovers	22	15		1st	2nd	3rd	4th	TOT
Paint	46	38						
Second Chance	9	8	MSU	1/	20	18	18	/3
ast Breaks	14	16		ć.	10	20	21	70
Unrovers 22 15 1st 2nd 3rd 4t	21	76						

	UI	RU	Points from	UI	RU	D		D			orina
liggest lead	41 (4 th 8:25)	2 (1 st 8:27)	Turnovers	18	12						TOT
lest Scoring Run	8(3 rd 2:23)	9(4th 5:24)	Paint	58	36	-	151	ZIIU	3i u	4111	101
ead Changes	0(0 2.20)	0(4 0.24)	Second Chance	16	13	UI	25	30	26	22	103
imes Tied	2		Fast Breaks	23	17	\vdash					-
ime with Lead	38:06	00:44	Bench	27	16	RU	19	11	16	23	69
										_	



Shooti
st FG%
3PT%
FT%
and FG%
3PT%
FT%
apT%
FT%
sth FG%
3PT%
SM FG%
3PT%
FF%
SM FG%
3PT%
FF%
FF%

36.8% 28.6% 100% 50.0% 0.0% 100% 37.5% 16.7% 66.7% 40.0% 40.0% 40.3% 25.0% 94.1% 7-19
2-7
2-2
6-12
0-2
7-7
6-16
1-6
2-3
6-15
2-5
5-5
25-62
5-20
16-17

53.8% 42.9% 100%

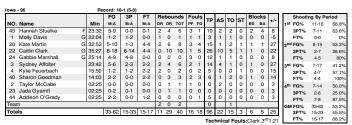
50.0% 90.9% 52.9%

50.0% 87.5% 46.7% 20.0% 80% 47.5% 40.5% 88.5%

7-13 3-7 2-2 6-16 5-10 10-11 9-17 5-10 7-8 7-15 2-10 4-5 29-61 15-37

— @Iowawbb stats

BOX SCORES (GAME 17-20)



				FG	3P	FT	Re	bou	nds	Fo	uls	ΤP	•	то	от.	Blo	cks	,
NO.	Name		Min	M-A	M-A	M-A	OR	DR	тот	PF	FD	IP	AS	10	51	BS	BA	+/-
20	Mary Ashley Stevenson	F	32:25	3-6	0-1	2-2	1	2	3	3	1	8	0	2	0	0	0	-18
34	Caitlyn Harper	F	31:20	4-10	2-8	3-3	2	2	4	3	4	13	3	0	0	4	0	-16
10	Jeanae Terry	G	27:52	5-9	0-1	0-0	0	1	1	2	0	10	4	3	2	0	0	-12
23	Abbey Ellis	G	36:14	5-11	1-4	4-4	1	2	3	2	4	15	6	2	5	0	0	-22
33	Madison Layden	G	32:08	2-5	1-2	5-6	0	6	6	3	5	10	1	2	0	1	2	-32
2	Rashunda Jones		10:21	1-7	1-1	0-0	0	0	0	2	0	3	0	1	1	0	2	-14
3	Jayla Smith		17:05	4-9	0-2	0-0	1	1	2	1	0	8	1	0	1	0	2	-3
15	Mila Reynolds		06:06	1-3	0-1	2-2	0	0	0	2	1	4	0	1	0	0	0	-3
31	Sophie Swanson		04:34	0-2	0-0	0-0	0	0	0	0	0	0	0	0	0	0	0	-3
11	McKenna Layden		01:55	0-0	0-0	0-0	0	0	0	0	0	0	0	0	0	0	0	-2
Tear	n				•		3	1	4			0		0				
Tota	ls			25-62	5-20	16-17	8	15	23	18	15	71	15	11	9	5	6	-25

IOW PUR 25 (4th 0:41) 3 (1st 6:16) Best Scoring Run 12(1st 1:33) 9(1st 6:16)

10W PUR 11 16 36 20 10e 17 6 9 0 30 15 IOW 29 22 22 23 96

				FG	3P	FT	Re	bou	nds	Fo	uls			то		Blo	cks	
NO.	Name		Min	M-A	M-A	M-A	OR	DR	тот	PF	FD	TP	AS	10	SI	BS	BA	+/-
54	Mackenzie Holmes	F	31:03	6-13	0-0	4-9	2	5	7	2	7	16	4	3	1	2	1	-15
12	Yarden Garzon	G	31:34	4-9	3-7	0-0	0	4	4	2	1	11	1	6	0	1	0	-26
14	Sara Scalia	G	35:35	3-10	0-4	0-0	2	7	9	0	3	6	0	0	1	0	1	-23
22	Chloe Moore-McNeil	G	31:03	4-10	1-4	0-0	0	0	0	4	1	9	6	0	1	0	1	-13
33	Sydney Parrish	G	37:46	4-8	1-4	2-2	1	5	6	3	1	11	0	2	5	1	0	-24
52	Lilly Meister		08:57	0-0	0-0	0-0	0	0	0	2	0	0	0	1	0	0	0	-12
1	Lexus Bargesser		15:00	2-2	0-0	0-0	0	0	0	1	0	4	1	1	0	0	0	-14
5	Lenée Beaumont		05:27	0-2	0-1	0-0	0	1	1	0	2	0	0	1	0	0	0	-5
20	Julianna LaMendola		02:14	0-0	0-0	0-0	0	0	0	1	0	0	0	0	0	0	0	-3
21	Henna Sandvik		01:21	0-0	0-0	0-0	0	0	0	0	0	0	0	0	0	0	0	0
Tear	n						0	1	1			0		1				
Tota	ls			23-54	5-20	6-11	5	23	28	15	15	57	12	15	8	4	3	-27

t3 lo	wa - 84		Re	cord: 17	-1 (6-0)													
				FG	3P	FT	Re	bou	nds	Fo	uls	TP	40	то	ет	Blo	cks	+/-
NO.	Name		Min	M-A	M-A	M-A	OR	DR	TOT	PF	FD	115	АЗ	10	31	BS	BA	+/-
45	Hannah Stuelke	F	23:17	2-4	0-1	1-1	1	4	5	2	2	5	4	2	0	0	0	22
1	Molly Davis	G	31:43	7-10	2-4	2-3	1	2	3	1	3	18	2	1	1	0	0	28
20	Kate Martin	G	31:53	3-8	2-5	2-2	3	9	12	2	2	10	1	1	1	0	0	21
22	Caitlin Clark	G	33:44	10-21	6-16	4-4	0	5	5	4	6	30	11	6	1	1	0	26
24	Gabbie Marshall	G	30:27	4-7	4-7	0-0	0	0	0	0	1	12	1	0	2	0	0	21
40	Sharon Goodman		10:47	2-3	0-0	0-0	2	2	4	3	0	4	0	1	0	0	1	3
3	Sydney Affolter		20:41	2-5	1-2	0-0	1	3	4	2	1	5	0	0	0	0	2	9
4	Kylie Feuerbach		08:40	0-1	0-1	0-0	0	2	2	0	0	0	0	0	0	1	0	2
44	Addison O'Grady		04:37	0-2	0-0	0-0	0	0	0	1	0	0	0	1	0	1	1	2
2	Taylor McCabe		02:52	0-0	0-0	0-0	0	0	0	0	0	0	0	0	0	0	0	1
34	AJ Ediger		01:19	0-0	0-0	0-0	0	1	1	0	0	0	0	0	0	0	0	0
Tear	n					•	0	1	1			0		1				
Tota	ls			30-61	15-36	9-10	8	29	37	15	15	84	19	13	5	3	4	27
													Τe	chn	ical	Foul	s::N	ONE

 Points from
 IU
 UI

 Turnovers
 11
 16

 Paint
 30
 28

 Second Chance
 4
 4

 Fast Breaks
 8
 15

 Bench
 4
 9

1 (1st 9:13) 27 (4th 2:14)

Best Scoring Run 7(1st 1:50) 9(3rd 4:57)

6-20 2-13 5-5 9-17 5-10 1-1 7-14 5-9 3-4 8-10 3-4 0-0 30-61 15-36 9-10

Shooti
1st FG%
3PT%
FT%
2nd FG%
3PT%
FT%

7-14 1-4 2-3 9-15 2-7 0-2 3-11 1-5 4-4 4-14 1-4 0-2 23-54 5-20 6-11

25.0% 66.7% 60.0% 28.6% 0% 27.3% 20.0% 100% 28.6% 0% 42.6% 25.0% 54.5%

Wisco	onsin - 50		Re	cord: 8-	9 (1-6)															
				FG	3P	FT	Re	bou	nds	Fo	uls	ΤP	40	то	СТ	Blo	cks	+/-	Shootii	ng By
NO.	Name		Min	M-A	M-A	M-A	OR	DR	TOT	PF	FD	11	AS	10	31	BS	BA	+/-	1st FG%	6-17
25	Serah Williams	Т	31:28	8-15	0-0	3-3	4	10	14	2	4	19	2	7	0	3	1	-22	3PT%	2-6
3	Brooke Schramek	G	25:54	2-6	0-2	2-2	2	0	2	4	1	6	3	2	1	0	1	-26	FT%	1-1
13	Ronnie Porter	G	26:12	2-6	2-3	3-4	0	3	3	5	3	9	0	2	0	0	0	-15	2 nd FG%	5-12
15	Sania Copeland	G	33:57	3-8	2-7	0-0	0	3	3	3	0	8	0	2	5	0	0	-33	3PT%	1-4
24	Natalie Leuzinger	G	29:28	1-8	0-4	2-2	2	2	4	4	3	4	1	2	0	0	0	-24	FT%	4-4
10	Halle Douglass		16:17	0-0	0-0	2-2	1	1	2	4	1	2	1	4	1	0	0	-25	3rd FG%	4-14
23	D'Yanis Jimenez		15:56	0-6	0-0	0-0	1	2	3	0	1	0	3	4	0	0	2	-36	3PT%	1-5
12	Tessa Grady		09:41	0-3	0-3	0-0	1	0	1	2	0	0	1	3	0	0	0	-18	FT%	5-6
11	Ana Guillen		04:32	0-0	0-0	0-0	0	0	0	0	0	0	0	0	0	0	0	-15	4th FG%	2-11
4	Lily Krahn		02:23	0-1	0-1	0-0	0	0	0	0	0	0	0	2	0	0	0	-6	3PT%	0-5
5	Leena Patibandla		02:23	0-0	0-0	0-0	0	1	1	0	0	0	0	0	0	0	0	-6	FT%	2-2
31	Imbie Jones		01:49	1-1	0-0	0-0	0	0	0	1	0	2	0	0	0	0	0	-4	GM FG%	17-5
Tear	n			-	•	-	1	1	2			0		0		•			3PT%	4-20
Tota	ls			17-54	4-20	12-13	12	23	35	25	13	50	11	28	7	3	4	-46	FT%	12-1


2 lov	wa - 96		Re	cord: 18	3-1 (7-0)													
				FG	3P	FT	Re	bou	nds	Fo	uls	TP	AS	то.	ОТ.	Blo	cks	+/-
NO.	Name		Min	M-A	M-A	M-A	OR	DR	TOT	PF	FD	IP	AS	10	51	BS	BA	+/-
40	Sharon Goodman	С	10:06	1-1	0-0	0-0	0	2	2	2	2	2	0	1	1	1	0	4
1	Molly Davis	G	23:37	2-6	0-3	1-1	0	2	2	2	1	5	4	0	1	0	0	15
20	Kate Martin	G	24:16	5-8	4-7	2-2	1	4	5	1	3	16	4	2	3	0	0	31
22	Caitlin Clark	G	32:49	8-18	6-14	10-10	0	7	7	1	8	32	5	4	4	1	0	36
24	Gabbie Marshall	G	24:32	1-3	1-2	0-0	0	0	0	1	1	3	3	0	2	0	0	27
44	Addison O'Grady		14:13	3-7	0-0	0-0	2	1	3	3	0	6	1	1	0	2	2	13
3	Sydney Affolter		24:44	3-3	1-1	5-6	2	4	6	1	5	12	4	3	3	0	0	38
4	Kylie Feuerbach		18:00	2-6	2-6	0-0	1	0	1	1	1	6	2	3	0	0	0	20
34	AJ Ediger		11:57	2-4	0-0	3-5	4	0	4	1	3	7	1	0	0	0	1	16
2	Taylor McCabe		10:25	1-4	1-4	0-0	0	0	0	0	0	3	1	0	2	0	0	18
23	Jada Gyamfi		02:58	0-0	0-0	0-0	0	0	0	0	0	0	0	0	1	0	0	6
13	Kennise Johnson		02:23	1-1	0-0	2-2	0	0	0	0	1	4	0	0	0	0	0	6
rear	n			•	•	•	1	6	7			0		0				
Tota	ls			29-61	15-37	23-26	11	26	37	13	25	96	25	14	17	4	3	46

									ecn	nıca	l Fou
	UW	UI	Points from	uw	UI	-					
Biggest lead	6 (1 St 8·42)	46 (4th 0:43)		_		Pei					oring
	/	. (/	Turriovers	14	42		1st	2nd	3rd	4th	TOT
Best Scoring Run	6(1 st 8:42)	17(4 th 9:41)	Paint	20	26		1 15	15	14		50
Lead Changes		3	Second Chance	10	13	UV	115	15	14	ь	50
Times Tied		2	Fast Breaks	7	10	uı	40	27	30	20	96
Time with Lead	04-49	22.22	Rench	4	20	U	19	21	30	20	96

				FG	3P	FT	Re	bou	nds	Fo	uls		AS			Blo	cks	
NO.	Name		Min	M-A	M-A	M-A	OR	DR	тот	PF	FD	TP	AS	10	51	BS	BA	+/-
45	Hannah Stuelke	F	21:30	4-12	0-0	2-5	4	3	7	5	6	10	2	0	1	0	1	10
1	Molly Davis	G	40:29	6-7	1-2	1-1	0	1	1	1	1	14	8	1	1	0	0	1
20	Kate Martin	G	31:46	3-9	2-5	0-0	1	6	7	4	1	8	1	5	1	0	2	-9
22	Caitlin Clark	G	42:33	12-25	7-18	14-16	0	3	3	4	11	45	7	7	2	1	1	-7
24	Gabbie Marshall	G	40:36	1-3	0-2	1-1	0	2	2	3	1	3	2	0	0	0	0	2
3	Sydney Affolter		19:45	1-3	0-0	3-3	2	3	5	2	2	5	0	0	0	0	1	-9
4	Kylie Feuerbach		06:22	0-1	0-1	0-0	0	0	0	1	0	0	0	0	0	0	0	-12
40	Sharon Goodman		01:31	0-0	0-0	0-0	0	0	0	2	0	0	1	1	0	0	0	-6
44	Addison O'Grady		18:03	3-5	0-0	1-1	0	4	4	1	1	7	1	0	0	2	0	-10
34	AJ Ediger		02:26	0-0	0-0	0-0	0	3	3	0	1	0	0	1	0	0	0	0
Tear	n						2	3	5			0		0				
Tota	ls			30-65	10-28	22-27	9	28	37	23	24	92	22	15	5	3	5	-8

hio	St 100		Re	cord: 15	5-3 (6-1)													
				FG	3P	FT	Re	bou	ınds	Fo	uls	тр	۸6	то	ет	Blo	cks	+/-
NO.	Name		Min	M-A	M-A	M-A	OR	DR	TOT	PF	FD		43		31	BS	BA	T /-
23	Rebeka Mikulasikova	F	38:15	4-10	2-3	0-0	0	4	4	2	0	10	5	3	1	2	1	11
32	Cotie McMahon	F	41:21	12-23	0-2	9-14	3	9	12	4	10	33	2	3	1	2	0	5
2	Taylor Thierry	G	29:00	2-5	1-1	6-6	3	4	7	5	4	11	1	3	2	0	0	0
4	Jacy Sheldon	G	45:00	9-16	2-6	4-4	2	5	7	3	6	24	3	3	0	0	0	8
12	Celeste Taylor	G	24:58	4-7	2-2	0-0	3	0	3	4	0	10	4	0	2	0	1	8
1	Rikki Harris		21:13	2-3	2-3	0-0	0	1	1	1	1	6	1	0	0	0	0	8
0	Madison Greene		15:07	0-6	0-3	0-0	0	1	1	3	1	0	2	0	0	0	1	1
14	Taiyier Parks		04:53	0-0	0-0	0-0	0	2	2	1	1	0	0	1	0	1	0	-2
5	Emma Shumate		05:14	2-2	2-2	0-0	0	0	0	1	0	6	0	0	0	0	0	1
Tear	n		2	2	4			0		0								
Tota	ils		35-72	11-22	19-24	13	28	41	24	23	100	18	13	6	5	3	8	

	IOWA	OSU	Points from	IOWA	OGII					-10		
Biggest lead	12 (4th 8:55)	8 (1 ^{st OT} 0:30)	Turnovers	10	18	Pe					corin OT1	
Best Scoring Run	10(4 th 8:55)	8(4 th 6:28)	Paint	38	44					_		
ead Changes		8	Second Chance	9	12	IOWA	26	19	20	18	9	92
imes Tied		8	Fast Breaks	17	4	osu	04	19	15	oe.	17	100
ime with Lead	33:24	07:32	Bench	12	12	030	24	19	2	23	17	100



43.8%
50.0%
100%
43.8%
50.0%
60.0%
62.5%
0.0%
63.3%
63.3%
60.0%
64.5%
60.0%
65.5%
60.0%
67.9%
68.3% st FG%
3PT%
FT%
3PT%
3PT%
FT%
7d FG%
3PT%
FT%
5T FG%
3PT%
5TFG%
3PT%
5TFG%
3PT%
5TFG%
3PT%
5TFG%
3PT%
5TFG%
3PT%
5TFG%
3PT%
5TFG% 7-16 3-6 7-7 7-16 4-8 1-4 6-18 3-5 0-0 10-16 0-2 5-6 1-1 6-7 35-72 11-22 19-24 OT 92





BOX SCORES (GAMES 21-24)

veora	aska - 73		ne		3-7 (5-4)													_			
				FG	3P	FT	Re	bou	nds	Fo	uls	TD	AS	то.	ет	Blo	cks	+/-	Shooti	ng By Pe	eriod
NO.	Name		Min	M-A	M-A	M-A	OR	DR	TOT	PF	FD	11	AS	10	31	BS	BA	+/-	1st FG%	4-18	22.29
22	Natalie Potts	F	14:58	2-6	1-5	0-0	0	2	2	1	0	5	0	3	0	0	0	-2	3PT%	2-10	20.0%
40	Alexis Markowski	C	31:52	6-12	0-1	5-6	3	8	11	3	6	17	0	7	0	0	1	-16	FT%	1-2	50%
0	Darian White	G	14:23	1-2	0-0	5-8	2	2	4	1	4	7	3	2	0	0	0	-7	2 nd FG%	7-15	46.79
1	Jaz Shelley	G	37:27	7-17	5-11	0-0	2	2	4	2	4	19	5	3	2	0	0	-16	3PT%	2-7	28.6%
42	Maddie Krull	G	13:46	0-3	0-1	0-0	1	1	2	0	0	0	1	1	2	0	0	-14	FT%	4-4	100%
32	Kendall Coley		18:22	1-2	0-0	0-0	2	0	2	0	0	2	0	0	0	0	0	-17	3rd FG%	5-13	38.5%
14	Callin Hake		24:25	3-6	2-3	3-5	1	3	4	3	3	11	1	1	1	0	1	-13	3PT%	3-6	50.0%
21	Annika Stewart		03:35	0-1	0-1	0-0	0	0	0	1	0	0	0	0	0	0	0	-3	FT%	5-10	50%
2	Logan Nissley		19:06	2-4	2-4	1-2	0	3	3	3	1	7	4	2	0	0	0	3	4th FG%	7-13	53.8%
15	Kendall Moriarty		10:53	1-4	0-1	2-2	1	1	2	2	1	4	1	1	0	0	0	-10	3PT%	3-6	50.0%
12	Jessica Petrie		11:13	0-2	0-2	1-2	0	2	2	2	0	1	0	0	0	0	0	0	FT%	7-9	77.8%
Tear	m						1	3	4			0		0					GM FG%	23-59	39.0%
Tota	ıls			23-59	10-29	17-25	13	27	40	18	19	73	15	20	5	0	2	-19	3PT%	10-29	34.5%
			_			_			т.		laal	Faul	laNI	ONE	FT%	17-25	68.0%				

#5 lo	wa - 92		Re	cord: 19	9-2 (8-1)														Dead	Ball Reb	ounds: 4, 0
				FG	3P	FT	Re	bou	nds	Fo	uls		AS	τ0	0 T	Blo	cks	+/-	Shooti	ng By P	eriod
NO.	Name		Min	M-A	M-A	M-A	OR	DR	тот	PF	FD	IP	AS	10	51	BS	BA	+/-	1st FG%	5-13	38.5%
45	Hannah Stuelke	F	23:39	2-4	1-1	2-2	0	4	4	4	3	7	0	2	3	0	0	19	3PT%	1-6	16.7%
1	Molly Davis	G	27:14	1-2	0-0	0-0	1	2	3	1	1	2	6	0	1	0	0	10	FT%	3-4	75%
20	Kate Martin	G	31:45	6-11	0-3	4-6	1	4	5	2	4	16	4	2	1	0	0	20	2 nd FG%	8-16	50.0%
22	Caitlin Clark	G	34:38	12-22	8-15	6-7	0	10	10	3	4	38	6	5	2	0	0	24	3PT%	2-7	28.6%
24	Gabbie Marshall	G	28:33	2-6	0-4	0-0	0	0	0	1	2	4	1	0	2	0	0	14	FT%	4-4	100%
3	Sydney Affolter		19:49	4-6	1-2	3-3	2	2	4	1	2	12	1	0	1	1	0	8	3rd FG%	10-14	71.4%
4	Kylie Feuerbach		12:27	0-1	0-1	0-0	0	2	2	3	0	0	1	1	1	0	0	-2	3PT%	5-9	55.6%
44	Addison O'Grady		07:50	1-3	0-0	1-2	0	0	0	2	1	3	0	0	0	1	0	4	FT%	2-4	50%
2	Taylor McCabe		05:34	2-3	2-3	0-0	0	1	1	2	0	6	0	0	0	0	0	2	4th FG%	8-16	50.0%
40	Sharon Goodman		06:42	1-1	0-0	0-0	0	1	1	0	0	2	1	0	1	0	0	-4	3PT%	4-7	57.1%
34	AJ Ediger		01:49	0-0	0-0	2-2	0	1	1	0	1	2	0	1	0	0	0	0	FT%	9-10	90%
Tea	m						0	0	0			0		0					GM FG%	31-59	52.5%
Tota	nis			31-59	12-29	18-22	4	27	31	19	18	92	20	11	12	2	0	19	3PT%	12-29	41.4%
													Te	chni	cal	Foul	s::N	ONE	FT%	18-22	81.8%

				ring
1st	2nd	3rd	4th	TOT

	NEB	UI									
			Points from	NEB	UI	Perio	nd b	v Pe	riod	Sco	rina
Biggest lead	4 (2 nd 1:55)	19 (3 rd 2:00)	Turnovers	12	17						TOT
Best Scoring Run	5(1st 2:10)	11(3 rd 9:17)	Paint	20	36	-					
Lead Changes	1	0	Second Chance	14	8	NEB	11	20	18	24	73
Times Tied		4	Fast Breaks	11	20	UI	14	22	27		92
Time with Lead	03:09	34:58	Bench	25	25	UI	14	22	2/	29	92

owa	- 110		Re	cord: 2)-2 (9-1)																	
				FG	3P	FT	Re	bou	nds	Fo	uls	TP	40	то	СТ	Blo	cks	+/-		Shootii	ng By Pe	eriod
NO.	Name		Min	M-A	M-A	M-A	OR	DR	TOT	PF	FD	110	AS	10	31	BS	BA	+/-	15	FG%	6-14	42.9
45	Hannah Stuelke	F	23:31	6-9	0-0	5-8	2	7	9	1	7	17	2	0	0	0	1	19		3PT%	2-5	40.09
1	Molly Davis	G	26:18	1-4	1-3	0-0	0	3	3	1	1	3	1	1	0	0	0	31		FT%	10-11	90.9
20	Kate Martin	G	20:47	5-9	2-2	4-4	2	3	5	2	2	16	4	1	0	1	0	21	2 ⁿ	FG%	8-17	47.19
22	Caitlin Clark	G	32:01	11-22	3-12	10-10	0	6	6	1	10	35	10	1	2	1	0	32		3PT%	3-9	33.3
24	Gabbie Marshall	G	22:41	4-5	4-5	0-0	0	0	0	1	0	12	2	0	0	0	0	14		FT%	4-4	100
3	Sydney Affolter		22:38	2-4	0-0	0-0	2	5	7	1	0	4	2	0	0	1	2	25	310	FG%	10-18	55.6
4	Kylie Feuerbach		17:19	1-3	0-2	0-0	1	0	1	0	0	2	1	1	0	0	0	8	П	3PT%	3-6	50.0
44	Addison O'Grady		07:17	2-3	0-0	0-1	0	2	2	5	1	4	0	1	0	0	0	12		FT%	3-5	60
40	Sharon Goodman		03:07	0-1	0-0	0-0	0	0	0	0	0	0	1	0	0	0	0	-2	4tt	FG%	14-19	73.7
2	Taylor McCabe		09:26	2-3	2-3	0-0	0	1	1	0	0	6	3	0	0	0	0	9	1	3PT%	5-8	62.5
34	AJ Ediger		06:05	3-3	0-0	2-3	0	2	2	0	3	8	1	0	2	0	0	7		FT%	4-6	66.7
13	Kennise Johnson		04:25	0-0	0-0	0-0	0	0	0	1	0	0	1	0	0	0	0	2	GI	IFG%	38-68	55.9
23	Jada Gyamfi		04:25	1-2	1-1	0-0	0	0	0	0	0	3	0	0	0	0	0	2		3PT%	13-28	46.49
Tear	n						2	4	6			0		0						FT%	21-26	80.8
Tota	ls			38-68	13-28	21-26	9	33	42	13	24	110	28	5	4	3	3	36	_	Dead	Ball Rebo	unds: 3
													Te	chni	cal	Foul	s::N	ONE				

lortř	western - 74		Re	cord: 7-	14 (2-8)															
				FG	3P	FT	Re	bou	nds	Fo	uls	τn	AS	Τ0	СТ	Blo	cks	+/-	Shooti	ng By Pe	eriod
NO.	Name		Min	M-A	M-A	M-A	OR	DR	TOT	PF	FD	110	AS	10	31	BS	BA	+/-	1st FG%	6-17	35.39
10	Caileigh Walsh	F	17:18	3-6	1-2	2-2	0	2	2	5	1	9	0	1	0	1	0	-17	3PT%	2-6	33.3%
2	Caroline Lau	G	26:28	1-7	0-3	1-2	1	4	5	2	1	3	6	1	0	0	1	-28	FT%	1-2	50%
11	Hailey Weaver	G	16:44	5-9	3-4	0-0	0	2	2	3	0	13	0	0	0	0	1	-18	2 nd FG%	6-17	35.3%
12	Casey Harter	G	31:55	3-5	0-0	3-6	0	4	4	0	3	9	2	0	0	1	0	-24	3PT%	1-4	25.0%
23	Jasmine McWilliams	G	13:16	0-4	0-2	0-0	0	4	4	0	0	0	0	1	0	0	0	-12	FT%	4-7	57.1%
20	Paige Mott		27:15	3-4	0-0	4-6	3	2	5	4	5	10	2	1	0	1	0	-20	3rd FG%	7-15	46.7%
21	Melannie Daley		24:29	8-17	0-0	3-4	2	0	2	3	3	19	2	1	2	0	0	-19	3PT%	1-3	33.3%
3	Maggie Pina		22:12	2-5	2-3	0-0	0	0	0	3	0	6	4	0	0	0	1	-21	FT%	3-4	75%
22	Alana Goodchild		10:09	1-5	1-4	0-0	0	1	1	2	0	3	1	1	0	0	0	-11	4th FG%	8-16	50.0%
31	Crystal Wang		05:25	1-2	0-0	0-0	0	1	1	0	0	2	0	1	0	0	0	-3	3PT%	3-5	60.0%
13	Mercy Ademusayo		04:50	0-1	0-0	0-0	0	1	1	2	0	0	1	0	0	0	0	-7	FT%	5-7	71.4%
Tea	n				•		1	2	3			0		0		•		•	GM FG%	27-65	41.5%
Tota	ıls			27-65	7-18	13-20	7	23	30	24	13	74	18	7	2	3	3	-36	3PT%	7-18	38.9%
	Technical Fouls::NONE													FT%	13-20	65.0%					

	IOW	NU	Points from	IOW	NU	Peri				~	
Biggest lead	37 (4th 3:19)	3 (1st 9:35)	Turnovers	11	8						
	- , ,	,	Turriovers	- 11			1st	2nd	3rd	4th	TOT
Best Scoring Run	10(2 nd 4:58)	6(2 nd 3:08)	Paint	50	24	low	~ .	23	26	07	110
Lead Changes	1		Second Chance	14	8	IOW	24	23	26	37	110
Times Tied	2		Fast Breaks	19	10	NU	15	17	18	04	74
Time with Lead	36:42	02:07	Bench	27	40	NU	15	17	18	24	/4

lowa	- 93		He	cora: 21	-2 (10-1	,														
				FG	3P	FT	Re	bοι	ınds	Fo	uls	TP	40	то	СТ	Blo	cks	+/-	Sho	oting
NO.	Name		Min	M-A	M-A	M-A	OR	DR	TOT	PF	FD	110	AS	10	31	BS	BA	+/-	1 st FG ⁹	% 1
45	Hannah Stuelke	F	25:39	4-8	0-0	1-2	6	2	8	3	2	9	2	1	1	0	1	7	3PT	%
1	Molly Davis	G	34:48	7-11	3-5	0-0	2	2	4	3	0	17	3	2	1	0	0	2	FT9	6
20	Kate Martin	G	33:04	6-14	0-3	3-3	2	8	10	3	3	15	4	5	1	0	1	7	2 nd FG ^q	% 1
22	Caitlin Clark	G	38:40	13-29	7-17	5-5	0	6	6	1	5	38	12	6	0	1	0	8	3РТ	%
24	Gabbie Marshall	G	31:11	1-5	1-5	0-0	1	2	3	2	1	3	3	0	0	0	0	-3	FT9	6
3	Sydney Affolter		19:54	2-5	1-3	0-0	3	3	6	2	2	5	0	0	1	1	0	16	3rd FG9	% 8
44	Addison O'Grady		14:21	3-6	0-0	0-0	2	5	7	1	1	6	0	0	0	0	0	1	ЗРТ	
4	Kylie Feuerbach		02:23	0-0	0-0	0-0	0	0	0	0	0	0	1	0	0	0	0	2	FT9	
Tear	m		•	•	•	•	1	3	4			0		0		•			4th FG	% E
Tota	nis			36-78	12-33	9-10	17	31	48	15	14	93	25	14	4	2	2	8	ЗРТ	
				•		•							Te	chn	ical	Foul	s::N	ONE		
																			GM FG	% 3

Maryl	land - 85		Re	cord: 12	2-10 (4-	-7)												
				FG	3P	FT	Re	bou	ınds	Fo	uls	TP	40	то	СТ	Blo	cks	+/-
NO.	Name		Min	M-A	M-A	M-A	OR	DR	TOT	PF	FD	110	АЗ	10	31	BS	BA	+/-
5	Brinae Alexander	F	34:57	4-14	4-13	0-0	0	2	2	1	1	12	0	1	3	0	1	-5
0	Shyanne Sellers	G	37:11	5-12	0-4	4-4	2	5	7	4	3	14	8	2	1	0	0	3
3	Lavender Briggs	G	38:59	4-11	0-2	1-2	0	7	7	1	3	9	2	1	2	0	0	-7
11	Jakia Brown-Turner	G	38:57	9-14	4-5	3-4	2	7	9	4	2	25	1	1	0	1	0	-6
24	Bri McDaniel	G	31:45	8-14	0-1	6-8	1	2	3	3	5	22	4	4	1	0	1	4
14	Allie Kubek		05:02	0-0	0-0	0-0	0	1	1	0	0	0	0	1	0	0	0	-9
13	Faith Masonius		10:24	1-1	0-0	0-0	0	0	0	1	0	2	3	0	1	1	0	-1
34	Emily Fisher		02:46	0-1	0-0	1-2	1	0	1	0	1	1	0	0	0	0	0	-6
Tear	n						1	1	2			0		0				
Tota	ıls			31-67	8-25	15-20	7	25	32	14	15	85	18	10	8	2	2	-8
													To	echn	ical	Fou	ls::N	ON

	IOW	UMD	Points from	IOW/	UMD	r		_		_
Biggest lead	18 (3 rd 8:39)	8 (1 st 7:02)	Turnovers	10	19	Perio		y Pe		
Best Scoring Run	8(1 st 4·05)	13(3 rd 5:56)		44	34	-				
Lead Changes	4.00)	10(0 0.00)	Second Chance		7	IOW	27	25	21	20
Times Tied	4		Fast Breaks	13	18					
Time with Lead	32:31	06:02	Bench	11	3	UMD	19	19	28	19

٠H.	Shooti	ng By Pe	riod
1 st	FG%	10-20	50.0%
71	3PT%	7-9	77.8%
:	FT%	0-0	0%
2 ⁿ	FG%	12-20	60.0%
	3PT%	0-5	0.0%
3	FT%	1-1	100%
	FG%	8-17	47.1%
	3PT%	2-7	28.6%
1	FT%	3-4	75%
	FG%	6-21	28.6%
1	3PT%	3-12	25.0%
IE	FT%	5-5	100%
GN	IFG%	36-78	46.2%
	3PT%	12-33	36.4%
	FT%	9-10	90.0%


	Shooti	ng By Pe	riod
1st	FG%	8-18	44.4%
	3PT%	2-6	33.3%
	FT%	1-2	50%
2 nd	FG%	8-18	44.4%
	3PT%	3-7	42.9%
	FT%	0-0	0%
3 rd	FG%	9-15	60.0%
	3PT%	2-5	40.0%
	FT%	8-9	88.9%
4 th	FG%	6-16	37.5%
	3PT%	1-7	14.3%
	FT%	6-9	66.7%
GM	FG%	31-67	46.3%
	3PT%	8-25	32.0%
	FT%	15-20	75.0%

	St 93		- 110	FG	6-7 (7-5) 3P	FT	n.	.	ınds	E-						DI-	cks		S
												TP	AS	то	ST			+/-	
NO.	Name		Min	M-A	M-A	M-A	OH	DH	TOT	_	FD					BS	BA		
1	Ali Brigham	С	10:23	3-6	2-2	0-0	1	0	1	2	1	8	1	0	0	1	0	-7	3
0	Ashley Owusu	G	29:54	4-15	0-5	10-14	5	4	9	3	9	18	3	5	3	0	1	-11	F
4	Shay Ciezki	G	10:45	2-6	2-5	0-0	0	0	0	0	0	6	1	0	0	0	0	-6	2 nd F
5	Leilani Kapinus	G	31:03	4-12	1-4	3-5	1	9	10	5	4	12	1	3	2	2	3	-10	3
20	Makenna Marisa	G	24:17	3-12	2-7	4-4	4	1	5	3	2	12	1	3	0	0	1	-14	F
10	Chanaya Pinto		18:45	4-8	1-2	0-0	1	3	4	4	1	9	0	2	1	0	1	-3	3rd F
12	Jayla Oden		20:35	1-4	0-3	0-0	1	2	3	4	1	2	2	2	3	0	0	-9	3
3	Moriah Murray		24:32	2-6	2-5	3-3	1	5	6	2	1	9	3	1	0	0	0	-6	F
22	Alli Campbell		18:01	4-7	2-4	0-0	0	0	0	2	0	10	4	0	0	0	0	-10	4th F
7	Grace Hall		11:30	2-5	1-3	2-2	2	0	2	5	1	7	1	0	0	2	0	-14	3
14	Kylie Lavelle		00:14	0-0	0-0	0-0	0	0	0	1	0	0	0	0	0	0	0	0	F
Tea	n						2	1	3			0		0					GM F
Tota	ıls			29-81	13-40	22-28	18	25	43	31	20	93	17	16	9	5	6	-18	3
													T	ohn	ical	Eart	lo::N	ONE	Ė

																		ONE	Dead	Ball Rebo
#2 lov	wa - 111		Re	cord: 22	2-2 (11-	-1)														
				FG	3P	FT	Re	bοι	ınds	Fo	uls	TP			~=	Blo	cks	- ,	Shooti	ng By Pe
NO.	Name		Min	M-A	M-A	M-A	OR	DR	TOT	PF	FD	IP	AS	то	51	BS	BA	+/-	1st FG%	8-15
45	Hannah Stuelke	F	31:45	17-20	0-0	13-21	5	4	9	3	13	47	1	1	1	1	3	24	3PT%	1-5
1	Molly Davis	G	03:45	0-0	0-0	0-0	0	1	1	0	0	0	1	1	0	0	0	-2	FT%	6-7
20	Kate Martin	G	32:17	4-6	1-1	7-8	1	15	16	4	6	16	0	2	1	0	0	25	2 nd FG%	10-15
22	Caitlin Clark	G	37:08	8-23	4-14	7-7	0	5	5	3	8	27	15	12	0	1	1	24	3PT%	4-7
24	Gabbie Marshall	G	35:00	2-5	1-4	0-0	0	0	0	2	0	5	1	0	0	1	0	19	FT%	8-9
3	Sydney Affolter		31:19	2-4	1-2	4-4	2	8	10	5	2	9	3	1	3	3	1	12	3rd FG%	9-22
4	Kylie Feuerbach		18:57	0-3	0-2	0-0	0	2	2	3	0	0	3	0	1	0	0	0	3PT%	1-7
44	Addison O'Grady		04:27	2-4	0-0	0-1	0	0	0	0	1	4	0	0	0	0	0	1	FT%	5-8
34	AJ Ediger		03:39	1-2	0-0	0-0	1	0	1	0	0	2	0	0	0	0	0	-8	4th FG%	9-16
2	Taylor McCabe		01:34	0-1	0-1	1-2	0	1	1	0	1	1	0	0	0	0	0	-6	3PT%	1-5
40	Sharon Goodman		00:09	0-0	0-0	0-0	0	0	0	0	0	0	0	0	0	0	0	1	FT%	13-19
Tear	n						3	1	4			0		0					GM FG%	36-68
Tota	ls			36-68	7-24	32-43	12	37	49	20	31	111	24	17	6	6	5	18	3PT%	7-24
													Te	chn	cal	Foul	s::N	ONE	FT%	32-43
																			Dead	Ball Rebo
	_																			

	PSU	IOWA	Points from	DCII	IOWA			_		_	
Biggest lead	4 (2nd 0-2c)	23 (3rd 2:55)				Perio					
33	,	. (,	Turnovers	18	16		1st	2nd	3rd	4th	TOT
Best Scoring Run	9(3 rd 1:35)	9(2 nd 7:15)	Paint	30	56	PSU	05	40	40		-00
Lead Changes		7	Second Chance	9	16	PSU	25	19	19	30	93
Times Tied		3	Fast Breaks	18	14	IOWA	22	20	04	20	
Time with Lead	02:04	36:20	Bench	37	16	IOWA	23	32	24	32	





1st FG%
3PT%
FT%
2nd FG%
3PT%
FT%
3PT%
FT%
4th FG%
3PT%
FT%
GM FG%
3PT%
FT%
FT% 36.8% 14.3% 33.3% 55.6% 0% 75.0% 66.7% 23.5% 18.2% 0% 45.5% 53.3% 60.0%

				FG	3P	FT	Re	hou	nds	Fο	uls					Blo	cks	
NO.	Name		Min	M-A	M-A	M-A			тот		FD	TP	AS	то	ST	BS	ВА	+/
22	Chyra Evans	F	29:47	5-7	1-2	2-4	4	1	5	2	3	13	2	2	0	1	0	-2
0	Elissa Brett	G	15:19	2-3	1-2	0-0	1	0	1	5	0	5	1	3	0	0	0	-2
1	Lauren Hansen	G	30:43	6-10	0-2	2-2	1	2	3	1	2	14	1	0	3	0	0	-7
5	Laila Phelia	G	33:09	5-15	0-4	2-2	1	1	2	1	2	12	2	1	1	0	0	-2
10	Jordan Hobbs	G	34:25	6-11	1-3	3-4	0	5	5	3	2	16	1	1	0	2	0	-1
11	Greta Kampschroeder		09:30	0-3	0-3	0-0	0	2	2	0	0	0	0	1	0	0	1	-1
44	Cameron Williams		17:30	3-5	0-0	4-6	0	3	3	4	3	10	2	1	1	0	0	-1
21	Taylor Woodson		10:56	5-6	0-0	3-3	2	2	4	1	2	13	2	0	0	0	0	5
20	Alyssa Crockett		09:28	1-5	0-2	0-0	1	1	2	0	0	2	2	2	0	0	1	-3
30	Elise Stuck		09:13	2-3	0-1	0-0	2	1	3	1	1	4	1	2	0	0	0	0
Tear	n						1	4	5			0		1				_
Γota	ls			35-68	3-19	16-21	13	22	35	18	15	89	14	14	5	3	2	-1
					•	•							Te	chn	ical	Fou	s::N	10

				FG	3P	FT	Re	bοι	ınds	Fo	uls	ΤP	AS			Blo	cks	
NO.	Name		Min	M-A	M-A	M-A	OR	DR	тот	PF	FD	IP	AS	10	SI	BS	BA	+/-
22	Natalie Potts	F	26:18	6-13	0-2	2-3	1	5	6	3	2	14	2	1	0	0	0	6
40	Alexis Markowski	С	31:27	6-13	2-2	1-1	2	9	11	4	1	15	4	2	3	1	1	4
1	Jaz Shelley	G	34:35	7-14	5-10	4-4	1	2	3	3	5	23	5	3	1	0	0	6
14	Callin Hake	G	16:35	0-3	0-2	0-0	0	1	1	2	0	0	1	2	1	0	1	-16
15	Kendall Moriarty	G	23:08	3-7	0-3	1-3	1	1	2	2	3	7	1	0	1	0	0	12
32	Kendall Coley		13:42	0-1	0-0	0-0	0	1	1	2	0	0	0	0	1	0	0	-3
42	Maddie Krull		11:51	0-2	0-2	0-0	0	3	3	1	0	0	1	2	0	0	0	-3
2	Logan Nissley		23:56	5-12	3-7	2-3	3	4	7	0	1	15	0	1	1	0	3	14
12	Jessica Petrie		08:33	2-3	0-1	0-0	0	0	0	0	1	4	1	1	0	0	0	-1
0	Darian White		09:56	2-5	0-2	0-0	0	1	1	0	1	4	1	1	0	0	0	-4
Tear	n						6	4	10			0		0				
Γota	is			31-73	10-31	10-14	14	31	45	17	14	82	16	13	8	1	5	3

	Sh	ooting By P	eriod
	1 st FG	% 6-16	37.5%
1	3P	T% 1-6	16.7%
ı	FT	% 0-0	0%
	2 nd FG	% 9-19	47.4%
6	3P	T% 3-9	33.3%
2	FT	% 1-2	50%
	3 rd FG	% 8-23	34.8%
1	3P	T% 3-10	30.0%
	FT	% 1-2	50%
П	4th FG	% 8-15	53.3%
	3P	T% 3-6	50.0%
╝	FT	% 8-10	80%
	GM FG	% 31-73	42.5%
51	3P	T% 10-31	32.3%
	FT	% 10-14	71.4%

owa	- 106		Re	cord: 2														
				FG	3P	FT	Re	bou	ınds	Fo	uls	ТР	۸6	то	ет	Blo	cks	+/-
NO.	Name		Min	M-A	M-A	M-A	OR	DR	TOT	PF	FD		AS	.0	31	BS	BA	-/-
45	Hannah Stuelke	F	27:08	4-6	0-0	5-8	3	2	5	5	4	13	2	1	1	0	1	13
1	Molly Davis	G	23:45	2-3	2-2	0-0	0	2	2	0	0	6	2	1	0	0	0	10
20	Kate Martin	G	32:20	7-11	4-5	2-3	0	3	3	2	3	20	1	1	0	1	2	17
22	Caitlin Clark	G	37:29	16-31	9-18	8-8	0	5	5	1	7	49	13	5	1	0	0	17
24	Gabbie Marshall	G	26:20	2-5	2-5	0-0	0	1	1	1	0	6	1	1	0	0	0	19
3	Sydney Affolter		26:36	0-2	0-2	4-4	2	3	5	2	2	4	4	2	0	0	0	16
4	Kylie Feuerbach		04:17	0-1	0-1	0-0	0	0	0	0	0	0	0	0	0	0	0	-5
44	Addison O'Grady		11:58	2-3	0-0	1-3	1	1	2	3	2	5	1	1	1	1	0	6
2	Taylor McCabe		09:13	1-2	1-2	0-0	0	1	1	0	0	3	1	0	0	0	0	-6
34	AJ Ediger		00:54	0-0	0-0	0-0	0	0	0	1	0	0	0	0	0	0	0	-2
Tear	n						3	2	5			0		0				_
Tota	ls			34-64	18-35	20-26	9	20	29	15	18	106	25	12	3	2	3	17
													Te	chni	cal l	Foul	s::N	ONE

	Shooti	ng By Pe	riod
1 st	FG%	12-16	75.0%
	3PT%	5-9	55.6%
	FT%	4-6	66.7%
2 nd	FG%	7-14	50.0%
	3PT%	4-6	66.7%
	FT%	2-2	100%
3 rd	FG%	9-19	47.4%
	3PT%	6-12	50.0%
	FT%	4-6	66.7%
4 th	FG%	6-15	40.0%
	3PT%	3-8	37.5%
	FT%	10-12	83.3%
GM	FG%	34-64	53.1%
	3PT%	18-35	51.4%
	FT%	20-26	76.9%

	IOW	NEB
Biggest lead	14 (3 rd 0:44)	3 (4 th 0:19)
Best Scoring Run	7(1 st 4:19)	10(4 th 0:19)
Lead Changes	1	
Times Tied	1	
Time with Lead	38:24	00:32

IOW	NEB	Perio	od b	y Pe	riod	Scc	ring
14	11		1st	2nd	3rd	4th	TOT
40	34						
4	17	low	16	23	30	10	79
7	6	MED	10	22	20	07	00
4	23	IVED	13	22	20	21	02
	14 40 4 7	40 34 4 17 7 6	14 11 40 34 4 17 7 6 NEB	14 11 1st 1oW 16 7 6 NEB 13	14 11 1st 2nd 40 34 17 1OW 16 23 7 6 NFR 13 22	14 11 1st 2nd 3rd 40 34 17 10W 16 23 30 7 6 NFR 13 22 20	14 11 1st 2nd 3rd 4th 40 34 17 10W 16 23 30 10 7 6 NFR 13 22 20 27

	UM	UI		Points from	UM	UI	Pe
Biggest lead	1 (1st 8:30)	24 (4th 7:48)	ĺ	Turnovers	7	26	Pe
Best Scoring Run	8(4 th 2:34)	13(3 rd 9:01)	ĺ	Paint	56	32	Н
_ead Changes		2	ľ	Second Chance	14	13	UN
Times Tied		1		Fast Breaks	7	25	U
Time with Lead	00:42	38:58	i	Bench	29	12	U

			_																		
lowa	- 69		Re	cord: 23	3-4 (12- 3P	3) FT	Re	bou	nds	Fo	uls					Blo	cks		Shooti	ng By Pe	riod
NO.	Name		Min	M-A	M-A	M-A			тот		FD	TP	AS	то	ST	BS	BA	+/-	1 st FG%	8-18	44.4%
45	Hannah Stuelke	F	29:19	4-9	0-0	2-4	1	5	6	2	5	10	1	2	2	1	4	-19	3PT%	1-8	12.5%
1	Molly Davis	G	25:16	1-5	1-3	0-0	1	2	3	2	0	3	1	1	0	0	1	-15	FT%	5-6	83.3%
20	Kate Martin	G	33:04	7-16	0-6	5-6	2	3	5	1	3	19	1	0	2	1	2	-17	2 nd FG%	4-11	36.4%
22	Caitlin Clark	G	38:34	8-26	3-16	5-8	0	10	10	2	7	24	9	5	2	0	1	-13	3PT%	2-6	33.3%
24	Gabbie Marshall	G	33:44	1-2	1-2	0-0	0	1	1	3	3	3	1	1	0	0	0	-18	FT%	1-4	25%
44	Addison O'Grady		09:26	3-5	0-0	0-0	0	1	1	3	0	6	1	1	0	0	0	4	3rd FG%	8-18	44.4%
3	Sydney Affolter		21:40	2-3	0-0	0-0	1	0	1	2	0	4	3	1	1	1	1	-6	3PT%	2-6	33.3%
4	Kylie Feuerbach		02:07	0-0	0-0	0-0	0	0	0	0	0	0	0	0	0	0	0	-2	FT%	3-3	100%
40	Sharon Goodman		01:15	0-0	0-0	0-0	0	0	0	0	0	0	0	0	0	0	0	-2	4th FG%	6-20	30.0%
2	Taylor McCabe		05:35	0-1	0-1	0-0	0	1	1	0	0	0	1	0	0	0	0	3	3PT%	0-8	0.0%
Tear	n						3	2	5			0		1					FT%	3-5	60%
Tota	ls			26-67	5-28	12-18	8	25	33	15	18	69	18	12	7	3	9	-17	GM FG%	26-67	38.8%
													т.		iaal	E	laN	ONE	2DT9/	E 20	17.09/

			Ш
i	ng By Pe	riod	
	8-18	44.4%	N
	1-8	12.5%	4
	5-6	83.3%	4
	4-11	36.4%	
	2-6	33.3%	
	1-4	25%	2
	8-18	44.4%	
	2-6	33.3%	2
	3-3	100%	
	6-20	30.0%	2
	0-8	0.0%	2
	3-5	60%	2
	26-67	38.8%	Τe
	5-28	17.9%	Τđ
	12-18	66.7%	-
	Dall Dake	undo E A	

Ilino	s - 85		Rec	cord: 13	3-13 (7-	9)															
				FG	3P	FT	Re	bou	nds	Fo	uls	ΤP	AS	Τ0	-23	Blo	cks	+/-	Shootii	ng By Pe	eriod
NO.	Name		Min	M-A	M-A	M-A	OR	DR	TOT	PF	FD	110	AS	10	31	BS	BA	+/-	1st FG%	7-18	38.9%
44	Kendall Bostic	F	34:24	5-12	0-0	0-0	5	12	17	1	1	10	1	0	2	1	0	-10	3PT%	1-5	20.0%
41	Camille Hobby	C	28:17	3-10	0-0	6-6	2	1	3	3	3	12	0	1	1	0	1	-10	FT%	3-4	75%
1	Genesis Bryant	G	39:32	7-15	3-8	2-2	0	6	6	3	4	19	6	3	1	0	2	-13	2 nd FG%	7-22	31.8%
3	Makira Cook	G	33:53	8-19	4-10	6-6	1	2	3	2	4	26	3	4	3	0	0	-8	3PT%	2-6	33.3%
24	Adalia McKenzie	G	29:38	6-11	0-0	1-2	1	3	4	4	1	13	3	4	1	0	1	-11	FT%	0-0	0%
5	Gretchen Dolan		28:39	2-10	1-5	0-0	1	1	2	3	2	5	0	1	3	0	0	-17	3rd FG%	9-18	50.0%
22	Shay Bollin		02:12	0-0	0-0	0-0	0	0	0	1	1	0	0	0	0	0	0	-5	3PT%	3-7	42.9%
4	Kam'ren Rhodes		01:27	0-0	0-0	0-0	0	0	0	0	0	0	0	0	0	0	0	-1	FT%	6-6	100%
23	Brynn Shoup-Hill		01:02	0-0	0-0	0-0	0	0	0	0	0	0	0	0	0	0	0	1	4th FG%	8-19	42.1%
2	Cori Allen		00:28	0-0	0-0	0-0	0	0	0	0	0	0	0	0	0	0	0	-3	3PT%	2-5	40.0%
21	Aicha Ndour		00:28	0-0	0-0	0-0	0	0	0	0	0	0	0	0	0	0	0	-3	FT%	6-6	100%
Tear	n				,		5	1	6			0		0	, T				GM FG%	31-77	40.3%
Tota	ls			31-77	8-23	15-16	15	26	41	17	16	85	13	13	11	1	4	-16	3PT%	8-23	34.8%
										_			т,	ohn	ical	Eou	leN	ONE	FT%	15-16	93.8%

ndiar	na - 86		Re	cord: 22						_		_	_	_	_	_		_				
				FG	3P	FT	Re	bou	ınds	Fo	uls	TP	AS	то	ет	Blo	cks	+/				
NO.	Name		Min	M-A	M-A	M-A	OR	DR	TOT	PF	FD		Α3		31	BS	BA	Ψ,				
54	Mackenzie Holmes	П	35:06	11-16	0-1	2-2	2	7	9	3	4	24	0	4	0	4	0	11				
12	Yarden Garzon	G	37:22	6-14	3-5	0-3	0	5	5	3	3	15	5	4	1	2	1	16				
14	Sara Scalia	G	37:13	7-14	3-8	8-8	1	3	4	3	4	25	4	0	0	0	1	11				
22	Chloe Moore-McNeil	G	29:04	2-8	1-2	1-2	0	5	5	3	2	6	5	1	1	0	1	11				
33	Sydney Parrish	G	28:42	2-3	2-3	1-2	1	5	6	4	1	7	3	5	0	2	0	12				
20	Julianna LaMendola		08:18	1-4	0-2	1-2	0	2	2	0	1	3	1	0	0	0	0	-1				
52	Lilly Meister		04:54	0-0	0-0	0-0	1	2	3	1	0	0	0	0	0	1	0	6				
1	Lexus Bargesser		17:37	3-3	0-0	0-0	2	2	4	2	0	6	2	1	1	0	0	17				
5	Lenée Beaumont		00:52	0-0	0-0	0-0	0	0	0	0	0	0	0	0	1	0	0	1				
21	Henna Sandvik		00:52	0-0	0-0	0-0	0	0	0	0	0	0	0	0	0	0	0	1				
Tean	n				•		1	3	4			0		0		•						
Tota	ls			32-62	9-21	13-19	8	34	42	19	15	86	20	15	4	9	3	17				
										Technical Fouls: Scalia 4th 1:03												

ootii	ng By Pe	riod	г
1%	8-17	47.1%	١.
T%	2-6	33.3%	Ľ
%	5-8	62.5%	l
1%	8-16	50.0%	ı
T%	2-4	50.0%	l
%	3-4	75%	ı
196	7-18	38.9%	l
T%	3-8	37.5%	ı
%	1-1	100%	l
1%	9-11	81.8%	ı
T%	2-3	66.7%	l
%	4-6	66.7%	ı
1%	32-62	51.6%	l
		42.9%	ı
	13-19		ŀ
ead	Ball Rebo	unds: 3, 0	7
			Ľ

																		Dead	Ball Rebo	unds: 1, 0
4 Io	wa - 101	Re	cord: 2	1-4 (13-	3)															
			FG	3P	FT	Re	bou	ınds	Fo	uls	TP	AS	т0	ет	Blo	cks	+/-	Shooti	ng By Pe	riod
NO.	Name	Min	M-A	M-A	M-A	OR	DR	TOT	PF	FD	115	AS	10	31	BS	BA	+/-	1st FG%	10-20	50.0%
45	Hannah Stuelke	F 30:07	9-12	0-0	2-3	5	4	9	3	ω	20	1	4	0	1	1	23	3PT%	4-9	44.4%
1	Molly Davis	3 29:20	6-12	3-6	2-2	0	1	1	3	2	17	5	2	1	1	0	15	FT%	6-6	100%
20	Kate Martin (3 29:12	5-11	3-6	0-0	3	3	6	2	0	13	4	1	2	0	0	19	2 nd FG%	8-17	47.1%
22	Caitlin Clark (32:54	6-18	5-14	7-8	1	14	15	2	8	24	10	5	2	0	0	7	3PT%	4-9	44.4%
24	Gabbie Marshall (3 23:38	1-4	0-3	0-0	0	0	0	2	0	2	3	1	0	0	0	13	FT%	0-1	0%
3	Sydney Affolter	20:12	3-4	1-1	1-2	1	4	5	1	1	8	4	2	1	0	0	11	3rd FG%	9-20	45.0%
44	Addison O'Grady	04:44	1-3	0-0	0-0	0	1	1	0	1	2	0	0	0	0	0	1	3PT%	4-13	30.8%
4	Kylie Feuerbach	15:57	3-6	3-5	0-0	0	3	3	1	1	9	0	0	0	0	0	-1	FT%	2-2	100%
2	Taylor McCabe	06:43	2-2	2-2	0-0	0	0	0	0	0	6	1	0	0	1	0	-3	4th FG%	9-15	60.0%
40	Sharon Goodman	04:07	0-0	0-0	0-0	1	0	1	1	1	0	0	2	0	1	0	-10	3PT%	5-6	83.3%
13	Kennise Johnson	01:02	0-0	0-0	0-0	0	0	0	0	0	0	0	0	0	0	0	1	FT%	4-6	66.7%
23	Jada Gyamfi	01:02	0-0	0-0	0-0	0	0	0	1	0	0	0	0	0	0	0	2	GM FG%	36-72	50.0%
34	AJ Ediger	01:02	0-0	0-0	0-0	0	0	0	0	0	0	0	0	0	0	0	2	3PT%	17-37	45.9%
Tear	n	•	•			1	0	1			0		0					FT%	12-15	80.0%
Tota	ls		36-72	17-37	12-15	12	30	42	16	17	101	28	17	6	4	1	16			unds: 1, 1
						_			_		_	-	- 1				ONE	Deud	Dun Hobo	unus. 1, 1

	1st FG%	10-20	50.0%
23	3PT%	4-9	44.4%
15	FT%	6-6	100%
19	2 nd FG%	8-17	47.1%
7	3PT%	4-9	44.4%
13	FT%	0-1	0%
11	3rd FG%	9-20	45.0%
1	3PT%	4-13	30.8%
-1	FT%	2-2	100%
-3	4th FG%	9-15	60.0%
-10	3PT%	5-6	83.3%
1	FT%	4-6	66.7%
2	GM FG%	36-72	50.0%
2	3PT%	17-37	45.9%
	FT%	12-15	80.0%
16	Dead	Ball Rebo	unds: 1, 1

	IOWA	IND
Biggest lead	-	18 (3 rd 6:26)
Best Scoring Run	9(3 rd 1:33)	10(3 rd 6:26)
Lead Changes		6
Times Tied		5
Time with Lead	04:32	33:22

Points from	IOWA	IND	Perio	d b	/ Per	iod	Sco	ring
Turnovers	13	16		1st	2nd	3rd	4th	TOT
Paint	40	34	IOWA	20	-11	01	15	60
Second Chance	5	13	IOWA	~~		21	15	69
ast Breaks	25	12	IND	22	21	10	24	86
Bench	10	9		23	2	1.0	24	06

	ILL	IU
Biggest lead	0 (1 st 10:00)	21 (4 th 5:03)
Best Scoring Run	9(4 th 2:43)	10(1st 2:42)
Lead Changes		0
Times Tied		0
Time with Lead	00:00	39:17

Points from	닐	UI	P	er	iod I	by P	erioc	Sc	oring
Turnovers	10	19	ΙТ		1st	2nd	3rd	4th	TOT
Paint	38	38			4	16	07		85
Second Chance	10	15	II.	L	18	16	2/	24	85
Fast Breaks	15	19	٠.		-	-00	~4	-7	101
Bench	5	25	U	"	30	20	24	2/	101





				FG	3P	FT	Re	bou	nds	Fo	uls	1	•		~=	Blo	cks	,	łΓ
NO.	Name		Min	M-A	M-A	M-A	OR	DR	тот	PF	FD	TP	AS	то	ST	BS	ВА	+/-	1
45	Hannah Stuelke	F	21:55	3-4	0-0	0-0	1	2	3	3	4	6	1	3	0	0	0	22	П
1	Molly Davis	G	28:37	5-5	1-1	0-0	0	4	4	2	1	11	5	0	1	0	0	31	Н
20	Kate Martin	G	21:26	1-4	0-2	0-0	0	5	5	1	1	2	4	1	1	0	0	37	2
22	Caitlin Clark	G	29:22	12-20	8-14	1-1	1	9	10	3	1	33	12	5	2	0	0	48	Н
24	Gabbie Marshall	G	25:31	6-10	4-7	0-0	0	1	1	0	1	16	2	0	2	0	0	29	Н
44	Addison O'Grady		10:11	1-4	0-0	0-0	2	2	4	2	0	2	0	1	0	0	1	14	3
3	Sydney Affolter		20:31	3-4	0-0	0-0	5	4	9	0	2	6	3	1	0	0	0	15	Ιľ
4	Kylie Feuerbach		20:45	4-8	4-8	1-2	0	2	2	1	2	13	2	0	1	0	0	13	Н
2	Taylor McCabe		12:33	5-7	5-7	0-0	0	0	0	1	0	15	1	1	0	0	0	15	4
34	AJ Ediger		06:38	2-2	0-0	0-0	0	1	1	0	0	4	0	0	0	0	0	8	П
23	Jada Gyamfi		01:16	0-0	0-0	0-0	0	1	1	0	0	0	0	0	0	0	0	4	Н
40	Sharon Goodman		01:16	0-0	0-0	0-0	0	0	0	0	0	0	0	0	0	0	0	4	G
Tean	n					•	1	1	2			0		0					Ιľ
Tota	ls			42-68	22-39	2-3	10	32	42	13	12	108	30	12	7	0	1	48	П

+/-			Shooti	ng By Pe	riod
		1 st	FG%	11-18	61.1%
22			3PT%	7-12	58.3%
31			FT%	1-1	100%
37		2 nd	FG%	9-17	52.9%
48			3PT%	5-9	55.6%
29			FT%	0-0	0%
14		3 rd	FG%	14-20	70.0%
15			3PT%	4-8	50.0%
13			FT%	1-2	50%
15		4th	FG%	8-13	61.5%
8			3PT%	6-10	60.0%
4			FT%	0-0	0%
4	l	GM	FG%	42-68	61.8%
	L		3PT%	22-39	56.4%
48			FT%	2-3	66.7%
NE			Dead	Ball Rebo	unds: 1, 0

				FG	3P	FT	Re	bou	ınds	Fo	uls	TP	40	то	СТ	Blo	cks	+/-
NO.	Name		Min	M-A	M-A	M-A	OR	DR	TOT	PF	FD	IP	AS	10	31	BS	BA	+/-
23	Rebeka Mikulasikova	F	33:24	5-9	4-8	0-0	1	7	8	3	1	14	3	4	0	1	0	2
32	Cotie McMahon	F	34:56	5-11	0-2	0-2	1	4	5	4	2	10	1	3	1	0	0	-15
2	Taylor Thierry	G	34:48	5-8	1-1	0-2	2	5	7	2	2	11	2	2	2	0	0	0
4	Jacy Sheldon	G	40:00	9-17	4-7	2-2	1	1	2	4	4	24	9	1	2	0	2	-10
12	Celeste Taylor	G	26:01	4-10	2-5	0-0	0	3	3	4	1	10	3	4	1	0	0	-1
1	Rikki Harris		15:43	3-6	2-4	1-2	0	1	1	2	1	9	3	0	0	0	1	-10
0	Madison Greene		13:26	2-4	1-3	0-0	0	0	0	2	0	5	1	1	2	0	0	-9
14	Taiyier Parks		01:42	0-0	0-0	0-0	0	0	0	2	0	0	0	0	0	0	0	-7
Tear	n					•	2	3	5			0		1		•		
Tota	ls			33-65	14-30	3-8	7	24	31	23	11	83	22	16	8	1	3	-10

Shooti	ng By Pe	riod
1st FG%	7-17	41.2%
3PT%	3-6	50.0%
FT%	2-4	50%
2 nd FG%	8-18	44.4%
3PT%	4-10	40.0%
FT%	0-0	0%
3 rd FG%	10-14	71.4%
3PT%	4-6	66.7%
FT%	1-4	25%
4th FG%	8-16	50.0%
3PT%	3-8	37.5%
FT%	0-0	0%
GM FG%	33-65	50.8%
3PT%	14-30	46.7%
FT%	3-8	37.5%

Minn	esota - 60		Re	cord: 15	5-13 (5-	12)														
				FG	3P	FT	Re	bou	nds	Fo	uls		AS		~=	Blo	cks	,	Shooti	ng By Per
NO.	Name		Min	M-A	M-A	M-A	OR	DR	TOT	PF	FD	IP	AS	10	SI	BS	ВА	+/-	1st FG%	7-18
1	Ayianna Johnson	F	16:49	1-3	0-0	0-0	2	1	3	3	1	2	0	0	0	0	0	-26	3PT%	2-5
24	Mallory Heyer	F	36:01	0-7	0-5	0-0	3	8	11	0	1	0	0	2	0	0	0	-40	FT%	0-0
25	Grace Grocholski	F	34:26	5-19	2-11	0-0	3	2	5	1	0	12	1	4	0	0	0	-48	2 nd FG%	5-18
3	Amaya Battle	G	34:14	8-19	0-1	2-2	0	0	0	2	2	18	4	3	2	0	0	-38	3PT%	0-4
30	Janay Sanders	G	32:29	5-11	1-3	6-6	0	2	2	0	7	17	1	0	0	0	0	-36	FT%	0-0
5	Maggie Czinano		20:58	1-2	1-1	0-0	1	1	2	2	0	3	0	1	3	0	0	-19	3rd FG%	6-16
41	Niamya Holloway		19:59	2-7	1-1	1-2	3	2	5	4	2	6	2	0	1	1	0	-17	3PT%	3-7
11	Aminata Zie		01:16	1-1	0-0	0-0	0	0	0	0	0	2	0	0	0	0	0	-4	FT%	7-8
12	Ajok Madol		01:16	0-1	0-0	0-0	0	0	0	0	0	0	1	0	0	0	0	-4	4 th FG%	5-19
15	Brynn Senden		01:16	0-1	0-0	0-0	1	0	1	0	0	0	0	0	0	0	0	-4	3PT%	0-6
34	McKynnlie Dalan		01:16	0-0	0-0	0-0	0	0	0	0	0	0	0	0	0	0	0	-4	FT%	2-2
Tear	n			•		•	3	0	3			0		1		•			GM FG%	23-71
Tota	ıls			23-71	5-22	9-10	16	16	32	12	13	60	9	11	6	1	0	-48	3PT%	5-22
													Т	echr	nical	Fou	ls::N	ONE	FT%	9-10
																			Dead	Ball Rebou

ame		FG										
ame		ru	3P	FT	Re	bou	ınds	Fo	uls	TP	AS	то
	Min	M-A	M-A	M-A	OR	DR	TOT	PF	FD	11-	АЗ	10
annah Stuelke F	32:29	9-12	0-0	5-8	6	3	9	3	9	23	2	5
Iolly Davis	08:26	0-0	0-0	0-0	0	3	3	1	2	0	1	1
ate Martin C	36:42	5-10	1-3	0-0	0	9	9	0	0	11	2	1
aitlin Clark G	39:23	10-26	6-17	9-10	0	6	6	3	4	35	9	5
abbie Marshall C	35:16	4-8	4-7	0-1	1	0	1	0	3	12	2	0
ydney Affolter	22:55	2-4	0-0	2-2	2	5	7	3	1	6	2	2
ddison O'Grady	07:03	1-1	0-0	0-0	0	0	0	0	0	2	0	0
ylie Feuerbach	13:44	1-3	0-1	2-2	0	0	0	1	2	4	2	2
aylor McCabe	03:35	0-0	0-0	0-0	0	0	0	0	0	0	0	0
haron Goodman	00:28	0-0	0-0	0-0	0	0	0	0	0	0	0	0
					2	1	3			0		0
		32-64	11-28	18-23	11	27	38	11	21	93	20	16
											Te	chn
	ate Martin G aitlin Clark G abbie Marshall G ydney Affolter ddison O'Grady ylie Feuerbach aylor McCabe	atle Martin G 36:42 attilities Clark G 39:42 attilities Clark G 39:23 abbite Marshall G 35:16 (2) cycley Micholber Cddson O'Grady O'70:30 yille Feuerbach 13:44 aylor McCabe 03:35 haron Goodman 00:28	ate Martin G 36:42 5-10 aitlin Clark G 39:23 10-26 40:8 40:8 40:9 40:9 40:9 40:9 40:9 40:9 40:9 40:9	ate Martin G 36:42 5-10 1.3 attifin Clark G 39:23 10:26 6-17 abbie Marshall G 35:16 48 4.7 ydney Affolter 22:55 2.4 0.0 ddison O'Grady 07:03 1-1 0.0 ylor Mecabe 03:35 0.0 0.0 abround Goodman 00:28 0.0 0.0	ate Martin 3 842 5-10 1-3 0-0 attin Clark 3 9928 1-026 6-17 0-0 abbie Marshall 6 35-16 4-8 4-7 0-1 dythey Affolte 2255 2-24 0-0 25 5-2 4 0-0 0 0-0 48 1-3 0-1 0 0-0 49 1-4 0-0 0 0-0 49 1-4 0-0 0 0-0 49 1-4 0-0 0 0-0 49 1-4 0-0 0 0-0 49 1-4 0-0 0 0-0 49 1-4 0-0 0 0-0 49 1-4 0-0 0 0-0 49 1-4 0-0 0 0-0 49 1-4 0-0 0 0-0 49 1-4 0-0 0 0-0 49 1-4 0-0 0 0-0 49 1-4 0-0 0 0-0 40 1-4 0-0 0 0-0 40 1-4 0-0 0 0-0 40 1-4 0-0 0 0-0 40 1-4 0-0 0 0-0 40 1-4 0-0 0 0-0 40 1-4 0-0 0 0-0 40 1-4 0-0 0 0-0 40 1-4 0-0 0 0-0 40 1-4 0-0 0 0-0 40 1-4 0-0 0 0-0 4	ate Martin G 36:42 5:10 1-3 0-0 0 0 altitin Clark G 39:23 10-26 6:17 9:10 1 1 1 1 1 1 1 1 1 1 1 1 1 1 1 1 1 1	late Martin G 38-42 5-10 1-3 0-0 0 0 0 0 0 0 0 0	late Martin G 36-42 5-10 1-3 0-0 0 9 9 8 14 15 15 15 15 15 15 15	late Martin G 38:42 5:10 1-3 0-0 0 9 9 0 0 0 1 0 0 0 0 0 0 0 0 0 0 0 0	late Martin G 38-42 5-10 1-3 0-0 0 9 9 0 0 0 0 0 0	late Martin G 38-42 5-10 1-3 0-0 0 9 9 0 0 1 1 1 1 1 1 1 1	atio Martin Gl 36:42 5-10 1-3 0-0 0 9 9 0 0 11 2 altini Clark Gl 38:23 10-26 6-17 9-10 0 6 6 6 3 4 35 9 ydney Affolter 22:55 12-4 0-0 2-2 2 7 3 1 6 2 discon O'Grady 07:03 1-1 0-0 0 0 0 0 0 0 0 0 0 0 0 0 0 0 0 0 0 0 0 0 0 0 0 0 0 0 0 0 0 0 0 0 0 0 0 0 0 0 0 0 0 0 0 0 0 0 0 0 0 0 0 0 0 0 0 0 0 0 0 0 0 0 0 0 0 0 0 0 0 0 0 0 0 0 0 0 0 0 0 0 0 0 0 0 0 0

	Shooti	ng By Pe	eriod
-	1st FG%	9-18	50.0%
3	3PT%	4-8	50.0%
2	FT%	6-8	75%
3	2 nd FG%	7-14	50.0%
)	3PT%	2-6	33.3%
	FT%	4-4	100%
	3 rd FG%	9-15	60.0%
3	3PT%	4-8	50.0%
2	FT%	5-6	83.3%
	4th FG%	7-17	41.2%
	3PT%	1-6	16.7%
_	FT%	3-5	60%
)	GM FG%	32-64	50.0%
Ε	3PT%	11-28	39.3%
	FT%	18-23	78.3%

	Iowa	Minn
Biggest lead	48 (4 th 0:40)	0 (1 st 10:00)
Best Scoring Run	18(2 nd 3:45)	8(1st 1:33)
Lead Changes		
Times Tied)
Time with Lead	39:47	00:00

oints from	lowa	Minn	Perio	d b	y Pe	riod	Sco	ring
urnovers	14	13		1st	2nd	3rd	4th	TOT
aint	40	22				- 0	00	400
econd Chance	7	6	Iowa	30	23	33	22	108
ast Breaks	30	1	Minn	16	10	3	10	60
ench	40	11	IVIIIIII	10	10	~~	12	00
011011	-10							

	OSU	UI	Points
Biggest lead	2 (1 st 9:13)	17 (3 rd 2:01)	Turnov
Best Scoring Run	7(3 rd 7:40)	10(1 st 1:50)	Paint
Lead Changes		3	Second
Times Tied		2	Fast Br
Time with Lead	00:43	37:51	Bench

Points from	osu	5		Perio	d b	y Pe	riod	Sco	ring
Turnovers	13	17	1						TOT
Paint	28	42	1	osu	- 1		05	40	83
Second Chance	10	12	1		19	20	25	19	83
Fast Breaks	9	19	1		00	20	07	40	-00
Bench	14	12	UI 2	28	20	21	10	93	

			FG	3P	FT	Re	ebou	ınds	Fo	uls	TD	AS	то	ст	Blo	cks	+/-	Shooti	ing By Pe	eriod
NO.	Name	Min	M-A	M-A	M-A	OR	DR	TOT	PF	FD	11-	AS	10	31	BS	BA	+/-	1st FG%	6-16	37.59
1	Ali Brigham C	15:45	2-3	0-0	1-2	3	0	3	3	2	5	0	1	1	1	0	0	3PT%	1-5	20.09
0	Ashley Owusu G	31:09	8-20	1-6	1-1	1	5	6	1	1	18	3	2	1	0	1	-2	FT%	0-0	09
4	Shay Ciezki G	17:46	2-6	1-4	2-2	2	1	3	2	1	7	1	4	0	0	0	-23	2 nd FG%	5-17	29.49
5	Leilani Kapinus G	32:58	7-11	3-6	2-2	1	4	5	2	2	19	2	3	2	0	1	-25	3PT%	0-8	0.09
20	Makenna Marisa G	28:18	3-9	1-6	0-0	0	1	1	2	1	7	3	0	0	0	1	-14	FT%	3-3	1009
12	Jayla Oden	13:27	1-5	1-2	1-2	0	2	2	2	3	4	0	1	0	0	1	-25	3rd FG%	8-16	50.09
10	Chanaya Pinto	13:21	0-3	0-1	0-0	4	1	5	2	1	0	1	2	1	0	0	-5	3PT%	4-10	40.09
14	Kylie Lavelle	11:51	0-1	0-1	0-0	0	1	1	3	1	0	0	1	0	1	0	-26	FT%	2-2	1009
3	Moriah Murray	07:57	0-3	0-3	0-0	1	1	2	3	0	0	0	0	0	1	0	-17	₄th FG%	5-20	25.09
22	Alli Campbell	16:23	0-3	0-2	0-0	1	2	3	2	0	0	2	0	0	0	0	-23	3PT%	2-10	20.09
7	Grace Hall	11:05	1-5	0-2	0-0	1	1	2	1	0	2	0	0	1	0	0	-5	FT%	2-4	509
Tear	n					1	3	4			0		1					GM FG%	24-69	34.89
Tota	ls		24-69	7-33	7-9	15	22	37	23	12	62	12	15	6	3	4	-33	3PT%	7-33	21.29
												1	ech	nical	Fou	ls::N	ONE	FT%	7-9	77.89
																		Dead	Ball Rebo	ounds: 2,

lichi	gan - 68		Re	cord: 2	0-13															
				FG	3P	FT	Re	bou	nds	Fo	uls	ТР	AS	то.	ст	Blo	cks	+/-	Shooti	ng By Pe
NO.	Name		Min	M-A	M-A	M-A	OR	DR	TOT	PF	FD	115	AS	10	31	BS	BA	+/-	1st FG%	7-13
22	Chyra Evans	F	19:58	0-2	0-0	0-0	1	2	3	1	1	0	2	1	0	0	2	-25	3PT%	6-6
0	Elissa Brett	G	20:26	3-7	3-5	0-0	0	0	0	5	2	9	0	3	0	0	-1	-21	FT%	5-5
1	Lauren Hansen	G	30:07	4-10	3-7	2-2	1	2	3	0	1	13	5	2	2	0	0	-18	2 nd FG%	6-17
5	Laila Phelia	G	36:41	8-16	2-4	3-3	1	2	3	2	2	21	7	3	0	0	0	-22	3PT%	3-7
10	Jordan Hobbs	G	29:19	4-10	3-6	3-3	0	4	4	0	2	14	0	2	0	0	0	-36	FT%	2-2
21	Taylor Woodson		16:16	2-4	0-0	3-4	0	1	1	3	2	7	0	3	2	0	0	1	3rd FG%	4-19
44	Cameron Williams		24:20	1-7	0-0	0-0	0	3	3	2	1	2	0	0	1	0	0	-15	3PT%	1-6
30	Elise Stuck		11:53	0-3	0-0	0-0	2	3	5	1	1	0	4	0	0	0	0	8	FT%	4-5
11	Greta Kampschroeder		08:01	1-1	0-0	0-0	0	0	0	0	0	2	0	0	0	1	0	-5	₄th FG%	6-12
20	Alyssa Crockett		02:00	0-1	0-1	0-0	0	0	0	0	0	0	0	0	0	0	0	-1	3PT%	1-4
25	Whitney Sollom		00:59	0-0	0-0	0-0	0	0	0	0	0	0	0	0	0	0	0	-1	FT%	0-0
Tear	n						3	1	4			0		1					GM FG%	23-61
Tota	ls			23-61	11-23	11-12	8	18	26	14	12	68	18	15	5	1	3	-27	3PT%	11-23
										_			T	ohn	iool	Fou	le::N	ONE	FT%	11-12

	- 95			FG	3P	FT	Do	hou	ınds	Ea	ulo	_				Dia	cks	
				-	-					-		TP	AS	то	ST	-		+/-
NO.	Name		Min	M-A	M-A	M-A	OR	DR	TOT	PF	FD					BS	BA	
45	Hannah Stuelke	F	27:13	1-5	0-0	6-6	2	3	5	2	6	8	0	2	0	0	1	28
3	Sydney Affolter	G	29:53	5-9	3-4	5-5	3	6	9	2	6	18	5	1	1	1	2	23
20	Kate Martin	G	29:03	5-11	1-6	0-0	5	4	9	1	0	11	1	2	0	1	0	16
22	Caitlin Clark	G	32:07	5-19	2-14	12-13	0	10	10	1	8	24	7	6	1	1	0	35
24	Gabbie Marshall	G	28:50	5-8	4-7	1-2	1	1	2	1	1	15	2	0	3	0	0	25
4	Kylie Feuerbach		19:08	2-6	1-4	0-0	1	2	3	1	0	5	3	1	1	0	0	15
2	Taylor McCabe		15:22	4-8	4-8	0-0	0	2	2	1	0	12	2	0	0	1	0	13
44	Addison O'Grady		08:42	0-0	0-0	1-2	1	0	1	1	1	1	0	0	0	0	0	-2
34	AJ Ediger		04:05	0-0	0-0	1-2	0	0	0	1	1	1	1	0	1	0	0	7
23	Jada Gyamfi		03:15	0-1	0-1	0-0	0	0	0	0	0	0	0	0	0	0	0	5
40	Sharon Goodman		02:22	0-0	0-0	0-0	0	1	1	1	0	0	0	0	0	0	0	0
Tear	n						6	1	7			0		0				
Tota	ls			27-67	15-44	26-30	19	30	49	12	23	95	21	12	7	4	3	33

	Shooti	ng By Pe	riod
1 st	FG%	7-13	53.8%
	зрт%	4-8	50.0%
	FT%	13-16	81.3%
2 nd	FG%	4-16	25.0%
	3PT%	1-10	10.0%
	FT%	6-6	100%
3 rd	FG%	7-20	35.0%
	зрт%	4-11	36.4%
	FT%	1-1	100%
4 th	FG%	9-18	50.0%
	зрт%	6-15	40.0%
	FT%	6-7	85.7%
GM	FG%	27-67	40.3%
	3PT%	15-44	34.1%
	FT%	26-30	86.7%

																			Dead	sall Hebo	una
9 •	- 95	Rec	ord: 28																		
			FG	3P	FT	Re	bou	nds	Fo	uls	TP	۸.	то	ст	Blo	cks	+/-	S	Shootir	ng By Pe	erio
).	Name	Min	M-A	M-A	M-A	OR	DR	TOT	PF	FD	11-	AS	10	31	BS	BA	+/-	1 st F	G%	10-15	6
5	Hannah Stuelke F	17:14	7-7	0-0	2-2	0	3	3	3	3	16	0	1	0	0	0	13	3	BPT%	2-5	4
	Sydney Affolter G	28:20	5-6	2-3	0-0	1	6	7	0	1	12	8	1	2	0	0	35	F	T%	0-0	
)	Kate Martin G	29:18	5-9	1-2	2-2	1	5	6	1	2	13	0	0	1	0	0	29	2 nd F	G%	12-17	7
2	Caitlin Clark G	31:53	10-19	4-11	4-4	0	4	4	2	4	28	15	6	2	0	0	26	3	BPT%	3-7	4
1	Gabbie Marshall G	28:56	2-4	2-4	0-0	0	1	1	1	2	6	3	1	1	0	0	29	F	T%	2-2	- 1
	Kylie Feuerbach	19:21	1-2	1-2	0-0	0	1	1	1	1	3	2	2	1	0	0	-3	3rd F	G%	7-14	5
1	Addison O'Grady	09:39	4-4	0-0	0-0	0	0	0	1	1	8	0	0	0	2	0	8	-	BPT%	1-6	1
	Taylor McCabe	11:45	1-4	1-3	0-0	0	0	0	0	0	3	0	0	0	0	0	0		T%	6-6	1
1	AJ Ediger	13:07	3-5	0-1	0-0	1	0	1	3	0	6	1	0	0	1	1	6	4th F	G%	9-16	5
3	Jada Gyamfi	05:55	0-0	0-0	0-0	0	1	1	0	0	0	1	0	0	0	0	-4		PT%	5-8	6
)	Sharon Goodman	04:34	0-2	0-0	0-0	1	2	3	0	0	0	0	0	0	0	0	-4		T%	0-0	· ·
an	n					2	7	9			0		1					GM F		38-62	6
ta	ls		38-62	11-26	8-8	6	30	36	12	14	95	30	12	7	3	1	27		BPT%	11-26	4
						Ť			_	_				iool	Eaul	ou:Ni	ONE		T%	8-8	10
												10	BUILL	ıcaı	roui	5IV	OINE	<u> </u>		0-0	

	+/-		Shooti	ng By P	eriod
	+/-	1 st	FG%	10-15	66.7%
	13		3PT%	2-5	40.0%
	35		FT%	0-0	0%
	29	2 nd	FG%	12-17	70.6%
	26		3PT%	3-7	42.9%
	29		FT%	2-2	100%
	-3	3 rd	FG%	7-14	50.0%
	8		3PT%	1-6	16.7%
	0		FT%	6-6	100%
	6	4 th	FG%	9-16	56.3%
	-4		3PT%	5-8	62.5%
	-4		FT%	0-0	0%
		GM	FG%	38-62	61.3%
	27		зрт%	11-26	42.3%
ı	ONE		FT%	8-8	100.0%
		_			

	PSU	IOWA
Biggest lead	0 (1 st 10:00)	34 (4 th 0:16)
Best Scoring Run	7(3 rd 5:25)	11(2 nd 1:49)
Lead Changes		0
Times Tied		0

		. —							
oints from	PSU	IOWA		Perio	d b	/ Per	iod	Sco	ring
urnovers	5	30			1st	2nd	3rd	4th	TOT
aint	22	22	PSU		40				
econd Chance	6	14		13	13	22	14	62	
ast Breaks	12	17		04	45	40	20	95	
ench	6	19	IOWA		31	15	19	30	95

Ï	MIC	IOWA	Points
Biggest lead	8 (1 st 1:54)	31 (4 th 6:17)	Turnov
Best Scoring Run	10(1 st 1:54)	11(4 th 6:17)	Paint
Lead Changes		4	Second
Times Tied		2	Fast Br
Time with Lead	04:04	33:29	Bench

Points from	MIC	IOWA	П	Perio	d by	/ Per	iod	Sco	ring
Turnovers	11	25			1st	2nd	3rd	4th	TOT
Paint	16	54	MIC	٥.			- 1	68	
Second Chance	6	8		25	17	13	13	68	
ast Breaks	9	16	IOWA	00	00	04	00	٥٢	
Bench	11	20		22	29	21	23	95	



BOX SCORES (GAMES 33-36)

					200	-				-						ъ.		
				FG	3P	FT			nds	-	uls	TP	AS	то	ST		cks	+/-
NO.	Name		Min	M-A	M-A	M-A	OR	DR	TOT	PF	FD		~~		٠.	BS	BA	• /
22	Natalie Potts	Т	33:59	8-17	1-4	4-4	3	6	9	5	4	21	0	0	2	1	0	-4
40	Alexis Markowski	С	39:45	9-21	2-2	3-4	6	7	13	4	4	23	5	3	2	0	3	-1
1	Jaz Shelley	G	42:19	5-12	3-10	3-4	2	4	6	2	3	16	13	5	2	2	0	-9
2	Logan Nissley	G	33:49	4-12	4-10	1-2	0	2	2	3	3	13	5	1	1	0	2	3
15	Kendall Moriarty	G	18:36	1-2	0-1	0-0	0	0	0	0	0	2	1	1	1	0	0	-14
14	Callin Hake		31:15	3-7	2-4	0-0	1	2	3	2	0	8	1	1	0	0	0	6
32	Kendall Coley		10:24	1-2	1-2	0-0	0	0	0	5	0	3	3	2	1	2	0	2
21	Annika Stewart		04:18	1-2	1-1	0-0	0	1	1	1	1	3	0	1	0	0	1	-4
42	Maddie Krull		06:56	0-1	0-0	0-0	0	1	1	1	1	0	0	0	0	0	1	-8
12	Jessica Petrie		00:57	0-0	0-0	0-0	0	0	0	0	0	0	0	0	0	0	0	0
0	Darian White		02:42	0-1	0-0	0-0	0	0	0	0	0	0	0	0	0	1	0	4
Гear	n						3	5	8			0		0				
Tota	ıls			32-77	14-34	11-14	15	28	43	23	16	89	28	14	9	6	7	-5

Shooting By Period

1** FG% 9-19 47-4%

3PT% 4-10 40.0%

FT% 1-2 50%

3PT% 3-6 50.0%

FT% 3-4 41 100%

3P* FG% 4-18 22-2%

3PT% 2-4 50%

\$FT% 2-4 50%

\$FT% 2-4 50%

\$FT% 3-8 37-5%

\$FT% 3-8 41.00%

\$FT% 3-8 41.00%

\$FT% 4-1 100%

\$FT\$ 4-1 1

				FG	3P	FT	Re	bou	nds	Fo	uls	ТР		то	от.	Blo	cks	+/-
NO.	Name		Min	M-A	M-A	M-A	OR	DR	TOT	PF	FD	IP	AS	10	31	BS	ВА	+/-
0	Callie Wright	F	15:01	0-3	0-0	1-2	3	4	7	2	1	1	0	0	0	2	1	-10
10	Janelle Allen	F	22:49	6-14	0-2	6-10	1	2	3	4	6	18	2	1	0	0	1	-17
5	Kaitlyn Flanagan	G	23:57	1-4	0-2	1-2	0	3	3	2	1	3	3	3	1	0	0	-17
13	Bronagh Power-Cassidy	G	33:35	6-14	4-10	3-3	2	2	4	3	2	19	3	2	3	0	1	-20
15	Cara McCormack	G	35:21	4-16	3-12	0-0	1	4	5	3	2	11	1	3	2	0	2	-27
24	Simone Foreman		20:44	2-8	0-5	1-1	1	3	4	1	1	5	2	1	2	1	0	-7
35	Lindsay Berger		20:18	1-3	0-0	2-2	2	4	6	3	1	4	3	0	0	0	0	-17
23	Grace Munt		05:23	0-0	0-0	0-0	0	0	0	0	0	0	0	1	0	0	0	5
4	Meg Cahalan		04:26	0-2	0-2	0-0	0	0	0	0	0	0	0	0	0	0	0	-6
33	Mary-Elizabeth Donnelly		07:58	1-3	0-1	0-0	0	0	0	1	2	2	0	0	0	0	0	-6
25	Hannah Griffin		03:14	0-0	0-0	0-0	0	0	0	0	0	0	1	1	0	0	0	-3
34	Lauren Huber		03:14	0-0	0-0	0-0	1	0	1	0	0	0	0	0	0	0	0	-3
21	Janie Bachmann		02:00	0-0	0-0	0-0	0	1	1	0	0	0	0	0	0	0	0	-1
22	Simone Lewis		02:00	1-1	0-0	0-0	0	0	0	0	0	2	0	1	0	0	0	-1
Tear	n						3	0	3			0		0				
Γota	ls			22-68	7-34	14-20	14	23	37	19	16	65	15	13	8	3	5	-26

| Shooting By Pt | 14 FG% | 8-22 | 3PT% | 4-11 | FT% | 1-2 | 2nd FG% | 1-12 | 3PT% | 0-5 | FT% | 7-11 | 3rd FG% | 8-18 | 3PT% | 1-6 | 5PT% | 3-3 | 4th FG% | 5-16 | 3PT% | 2-16 | 5PT% | 3-4 | 6M FG% | 2-84 | 5PT% | 14-20 | Dead Ball Robb 36.4% 36.4% 50% 8.3% 0.0% 63.6% 44.4% 16.7% 75% 31.3% 16.7% 75% 32.4% 20.6% 70.0%

46.2% 60.0% 88.9%

43.8% 45.5% 60% 39.1% 18.2% 60.0% 60.0% 66.7% 46.3% 31.3% 70.4%

6-13 3-5 8-9 7-16 5-11 6-10 9-23 2-11 3-5 9-15 0-5 2-3 31-67 10-32 19-27

owa - 94	Record: 29-4
	FO

			FG	3P	FT	Re	bou	ınds	Fo	uls	тп	AS	то	ет	Blo	cks	+/-
NO.	Name	Min	M-A	M-A	M-A	OR	DR	TOT	PF	FD	11	AS	10	31	BS	ВА	+/-
45	Hannah Stuelke F	40:04	11-18	0-0	3-5	2	7	9	4	8	25	2	2	1	2	1	4
3	Sydney Affolter G	38:58	2-10	1-2	6-6	6	5	11	3	4	11	3	1	1	1	3	-3
20	Kate Martin G	34:41	4-6	4-5	1-2	2	5	7	1	3	13	4	2	0	2	1	7
22	Caitlin Clark G	43:40	12-29	5-17	5-6	2	5	7	3	6	34	12	7	3	0	1	9
24	Gabbie Marshall G	40:24	2-8	2-7	0-0	0	1	1	3	1	6	3	1	0	1	0	9
44	Addison O'Grady	04:56	1-1	0-0	0-0	0	1	-1	1	0	2	0	1	0	1	0	1
4	Kylie Feuerbach	18:49	0-1	0-1	0-0	0	0	0	1	1	0	1	1	1	0	0	1
2	Taylor McCabe	03:28	1-1	1-1	0-0	0	0	0	0	0	3	0	0	0	0	0	-3
Tear	n					3	9	12			0		0				•
Tota	ıls		33-74	13-33	15-19	15	33	48	16	23	94	25	15	6	7	6	5
												Te	chni	ical I	Foul	s::N	ONE

/-	3110011	ing by re	iiiou
	1 st FG%	6-18	33.3%
1	3PT%	2-10	20.0%
3	FT%	3-3	100%
'	2 nd FG%	7-20	35.0%
)	3PT%	2-6	33.3%
)	FT%	2-2	100%
	3rd FG%	8-15	53.3%
	3PT%	3-6	50.0%
3	FT%	4-4	100%
_	4th FG%	8-14	57.1%
	3PT%	3-7	42.9%
ΙE	FT%	0-0	0%
	:OTFG%	4-7	57.1%
	3PT%	3-4	75.0%
	FT%	6-10	60%
	GM FG%	33-74	44.6%
	3PT%	13-33	39.4%
	FT%	15-19	78.9%

owa	- 91	Re	cord: 30)-4														
			FG	3P	FT	Re	bοι	ınds	Fo	uls	ΤP	۸.	то	ет	Blo	cks	+/-	Shootin
NO.	Name	Min	M-A	M-A	M-A	OR	DR	TOT	PF	FD	11-	AS	10	31	BS	BA	+/-	1st FG%
45	Hannah Stuelke F	10:10	0-2	0-0	0-0	2	0	2	2	0	0	0	1	0	0	0	1	3PT%
3	Sydney Affolter G	28:43	3-6	1-3	2-2	3	4	7	2	2	9	3	0	2	0	0	9	FT%
20	Kate Martin G	29:06	4-9	2-5	5-7	3	11	14	1	6	15	2	2	1	2	2	24	2 nd FG%
22	Caitlin Clark G	31:37	8-19	3-9	8-9	1	7	8	3	6	27	10	6	3	1	0	24	3PT%
24	Gabbie Marshall G	29:53	3-7	3-7	2-4	0	2	2	0	2	11	3	1	2	0	0	20	FT%
4	Kylie Feuerbach	22:33	1-5	0-3	1-2	0	2	2	0	1	3	1	0	2	1	0	16	3rd FG%
44	Addison O'Grady	13:57	7-9	0-0	0-2	2	3	5	4	1	14	0	3	0	1	1	7	3PT%
2	Taylor McCabe	14:54	1-5	1-5	0-0	1	2	3	1	0	3	2	0	0	0	0	8	FT%
34	AJ Ediger	12:39	2-2	0-0	0-0	3	0	3	2	0	4	0	0	1	0	0	15	4th FG%
23	Jada Gyamfi	03:14	0-0	0-0	0-0	0	0	0	1	0	0	0	0	0	0	0	3	3PT%
	Sharon Goodman	03:14	2-3	0-0	1-1	0	0	0	0	1	5	0	0	0	0	0	3	FT%
Tear	n					1	3	4			0		1					GM FG%
Tota	ls		31-67	10-32	19-27	16	34	50	16	19	91	21	14	11	5	3	26	3PT%
												Te	chni	cal	Foul	s::NO	ONE	FT%

5	5	ì	٥	0.	00	·	.0	5	i	•	•		_	-
									To	ohni	aal I	ouls	NIC	7
									16	CIIIII	Cai	Ouis	5140	יוכ

	NEB	IOWA	h
Biggest lead	13 (2 nd 1:27)	5 (1st OT4:03)	ŀ
Best Scoring Run	12(1 st 4:26)	10(1st OT 4:03)	lf
Lead Changes		16	ı
Times Tied		4	П
Times with I and	00.50	00-54	ΙГ

Points from	NEB	IOWA	Period by Period Scoring										
Turnovers	12	12			1st	2nd	3rd	4th	OT1	TOT			
Paint	32	38		NEB	-			40					
Second Chance	16	18		NEB	23	23	12	19	12	89			
Fast Breaks	7	14		IOWA	47	40	00	10	47	04			
Bench	14	5		IOWA	17	10	23	19	17	94			

	HC	IOWA	IE
Biggest lead	1 (1st 6:46)	31 (4 th 4:23)	
Best Scoring Run	8(4th 3:16)	10(1st 2:32)	F
Lead Changes		4	S
Times Tied		2	F
Time with Lead	01:33	37:01	E

Points from	НС	IOWA	Perio	d by	/ Per	iod	Sco	ring
Turnovers	12	12		1st	2nd	3rd	4th	TOT
Paint	20	40	нс	- 2	9			65
Second Chance	9	16	HC	21	9	20	15	65
Fast Breaks	3	13	IOWA	00	0.5	200	00	01
Ponch	12	20	IOWA	23	25	23	20	91

West Virginia - 54	Record: 25-8
	FG 3F

			FG	3P	FT	Re	bou	ınds	Fo	uls	TD			OT.	Blo	cks	
Name		Min	M-A	M-A	M-A	OR	DR	TOT	PF	FD	IP	AS	10	51	BS	BA	+/-
Kylee Blacksten	F	15:40	2-4	1-3	0-0	2	0	2	4	0	5	0	0	1	2	0	-20
Jordan Harrison	G	35:32	1-3	0-1	1-2	2	4	6	5	6	3	9	2	1	0	0	-4
Ja'Naiya Quinerly	G	34:36	6-14	3-6	0-0	0	2	2	5	2	15	2	3	3	0	3	-8
Lauren Fields	G	22:08	0-7	0-7	0-0	0	5	5	1	1	0	0	0	1	1	0	-9
Kyah Watson	G	38:36	5-12	3-7	0-0	1	6	7	4	0	13	1	1	2	1	0	-8
Jayla Hemingway		27:54	3-15	2-10	2-2	1	1	2	4	1	10	1	1	0	0	1	-2
Tirzah Moore		25:27	4-7	0-0	0-1	1	3	4	4	1	8	1	1	0	0	1	3
Messiah Hunter		00:08	0-0	0-0	0-0	0	0	0	0	0	0	0	0	0	0	0	-2
n						3	4	7			0		1				
ls			21-62	9-34	3-5	10	25	35	27	11	54	14	9	8	4	5	-10
												Т	ech	nical	Fou	ls::N	ONE
	Kylee Blacksten Jordan Harrison Ja'Naiya Quinerly Lauren Fields Kyah Watson Jayla Hemingway Tirzah Moore Messiah Hunter	Kylee Blacksten F Jordan Harrison G Ja'Naiya Quinerly G Lauren Fields G Kyah Watson G Jayla Hemingway Tirzah Moore Messiah Hunter	Kylee Blacksten F 15:40 Jordan Harrison G 35:52 Jan'Nalya Quinerly G 34:36 Lauren Fields G 22:08 Kyah Watson G 38:36 Jayla Herningway 27:54 Tirzah Moore 25:27 Messiah Hunter 00:08	Name Min Max Kylee Blacksten F 1540 2-4 Jordan Harrison G 3532 1-3 Ja Nalya Quinerly G 3436 6-14 Lauren Fleids G 200 0-7 Kyah Watson G 3363 5-12 Jayla Hemingway 27-54 3-15 Tirzah Moore 25-27 4-7 Messiah Hunter 0000 10-10	Name MIn Mas LA Kylee Blackets F 1540 2.4 1.3 Jordan Harrison G 3532 1.3 0.1 Ja Nalya Quinerly G 3436 6.14 3-6 Lauren Fleids G 2808 5.12 3-7 Kyah Watson G 3836 5.12 3-7 Jayla Hemingwa 27.2 4.7 0.0 Messian Hunter 0030 70.0 0.0	Name Min Max Usa Vac Kylee Blacksten F 15:40 2-4 1-3 0-1 1-2 0-1 1-2 0-1 1-2 0-1 1-2 0-1 1-2 0-1 1-2 0-1 1-2 0-1 1-2 0-1 1-2 0-1 1-2 0-1 1-2 0-1 1-2 0-2 0-1 1-2 0-2 0-1 1-2 0-2 0-2 0-2 0-2 0-2 0-2 0-2 0-2 0-2 0-2 0-2 0-2 0-2 0-2 0-2 0-2 0-2 0-2 0-2 0-2 0-2 0-2 0-2 0-2 0-2 0-2 0-2 0-2 0-2 0-2 0-2 0-2 0-2 0-2 0-2 0-2 0-2 0-2 0-2 0-2 0-2 0-2 0-2 0-2 0-2 0-2 0-2 0-2 0-2 0-2 0-2 0-2 0-2 0-2 0-2	Name Min MA MA <th< td=""><td>Name Min Ms.4 Ms.4 or. Roy Kylee Blacksten F 15:40 2.4 1.3 0.0 2 2 Jordan Harrison G 36:322 1.3 0.1 1.2 2 4 Jar Naiya Quinerly G 36:36 6-14 36 0.0 0 0 0 5 Lauren Flields G 22:08 0.7 0.7 0.0 0 5 5 Kysh Watson G 38:36 5-12 3.7 0.0 1 2 1 1 Jayla Hemingway 27:57 3-15 2-10 2 1 1 Tirzah Moore 25:27 4.7 0.0 0.1 1 3 3 Messiah Hunter 0:008 70.0 10.1 0 0 0 0 0 0 0 0 0 0 0 0 0 0 0 0 0 0 0</td><td>Name Min Ms. a Ms. b 08. D TOT Kylee Blacksten F 15.40 2.4 1.3 0.0 2 2 0 2 2 0 2 2 0 2 2 0 2 2 0 1.0 2 2 2 0 2 2 2 0 0 0 0 0 0 2 2 2 2 2 2 2 2 2 2 2 2 2 2 2 2 2 2 2 2 2 2 2 2 2 2 2 2 2 2 2 2 2 2 2 2 2 2 2 2 2 2 2 2 2 2 2 2 2 1 6 7 3 4 3 4 4 3 4 4 3 4 4<</td><td>Name MI Ms Lo Lo 08 R TOT FP Kylee Blacksten F 1540 2.4 1.3 0.0 2 2 0 2 2 6 5 Jordan Harrison G 3532 1.3 0.1 1.2 2 4 6 5 Jan Nalya Quinerly G 3436 6-14 3-6 0.0 0 2 2 5 5 5 5 5 5 5 5 5 1 Kyah Watson 0 0 0 0 0 5 5 5 1 Xyah Watson 0 0 0 0 0 0 0 0 0 0 0 0 0 0 0 0 0 0 0 0 0 0 0 0 0 0 0 0 0 0 0 0 0 0 0 0</td><td>Name MIn Max UsA UsA 0 R DT F F D Kylee Blacksten F 15x0 2 4 1-3 0 2 0 2 5 6 5 6 Jordan Harrison G 95322 1-3 0 1 1-2 2 4 6 5 6 5 6 5 6 5 6 5 6 5 6 5 6 5 6 5 6 5 6 5 6 5 6 7 0 0 2 2 5 5 6 1 2 2 1 2 1 1 1 2 1 1 1 2 1 1 1 4 1 1 4 1 1 4 1 1 1 4 1 1 1 2 1 1 2 1</td><td> Name</td><td> Name</td><td> Man</td><td> Name</td><td> Name</td><td>Name Min Ms. a Ms. a Ns. or or</td></th<>	Name Min Ms.4 Ms.4 or. Roy Kylee Blacksten F 15:40 2.4 1.3 0.0 2 2 Jordan Harrison G 36:322 1.3 0.1 1.2 2 4 Jar Naiya Quinerly G 36:36 6-14 36 0.0 0 0 0 5 Lauren Flields G 22:08 0.7 0.7 0.0 0 5 5 Kysh Watson G 38:36 5-12 3.7 0.0 1 2 1 1 Jayla Hemingway 27:57 3-15 2-10 2 1 1 Tirzah Moore 25:27 4.7 0.0 0.1 1 3 3 Messiah Hunter 0:008 70.0 10.1 0 0 0 0 0 0 0 0 0 0 0 0 0 0 0 0 0 0 0	Name Min Ms. a Ms. b 08. D TOT Kylee Blacksten F 15.40 2.4 1.3 0.0 2 2 0 2 2 0 2 2 0 2 2 0 2 2 0 1.0 2 2 2 0 2 2 2 0 0 0 0 0 0 2 2 2 2 2 2 2 2 2 2 2 2 2 2 2 2 2 2 2 2 2 2 2 2 2 2 2 2 2 2 2 2 2 2 2 2 2 2 2 2 2 2 2 2 2 2 2 2 2 1 6 7 3 4 3 4 4 3 4 4 3 4 4<	Name MI Ms Lo Lo 08 R TOT FP Kylee Blacksten F 1540 2.4 1.3 0.0 2 2 0 2 2 6 5 Jordan Harrison G 3532 1.3 0.1 1.2 2 4 6 5 Jan Nalya Quinerly G 3436 6-14 3-6 0.0 0 2 2 5 5 5 5 5 5 5 5 5 1 Kyah Watson 0 0 0 0 0 5 5 5 1 Xyah Watson 0 0 0 0 0 0 0 0 0 0 0 0 0 0 0 0 0 0 0 0 0 0 0 0 0 0 0 0 0 0 0 0 0 0 0 0	Name MIn Max UsA UsA 0 R DT F F D Kylee Blacksten F 15x0 2 4 1-3 0 2 0 2 5 6 5 6 Jordan Harrison G 95322 1-3 0 1 1-2 2 4 6 5 6 5 6 5 6 5 6 5 6 5 6 5 6 5 6 5 6 5 6 5 6 5 6 7 0 0 2 2 5 5 6 1 2 2 1 2 1 1 1 2 1 1 1 2 1 1 1 4 1 1 4 1 1 4 1 1 1 4 1 1 1 2 1 1 2 1	Name	Name	Man	Name	Name	Name Min Ms. a Ms. a Ns. or

	Shooti	ng By Pe	eriod
1 st	FG%	5-14	35.7%
	3PT%	3-8	37.5%
	FT%	2-2	100%
2 nd	FG%	4-15	26.7%
	3PT%	1-7	14.3%
	FT%	0-0	0%
3 rd	FG%	5-13	38.5%
	зрт%	3-8	37.5%
	FT%	1-2	50%
4 th	FG%	7-20	35.0%
	зрт%	2-11	18.2%
	FT%	0-1	0%
GM	FG%	21-62	33.9%
l	3PT%	9-34	26.5%
	FT%	3-5	60.0%

				FG	3P	FT	Re	ebou	nds	Fo	uls	TP	AS		-	Blo	cks	+/-
NO.	Name		Min	M-A	M-A	M-A	OR	DR	TOT	PF	FD	IP	AS	10	51	BS	BA	+/-
45	Hannah Stuelke	F	36:48	3-6	0-0	6-9	5	6	11	3	9	12	0	4	0	4	1	12
3	Sydney Affolter	G	34:49	4-6	0-2	5-5	1	6	7	3	3	13	2	1	0	0	0	6
20	Kate Martin	G	35:30	2-7	0-2	3-4	2	8	10	0	2	7	2	3	0	0	0	12
22	Caitlin Clark	G	39:50	8-22	5-14	11-12	0	8	8	1	11	32	3	6	2	0	2	8
24	Gabbie Marshall	G	36:02	0-4	0-3	0-0	0	1	1	3	2	0	0	0	1	1	0	0
4	Kylie Feuerbach		09:51	0-1	0-1	0-0	0	1	1	1	0	0	0	0	1	0	0	4
44	Addison O'Grady		03:09	0-1	0-0	0-0	0	0	0	0	0	0	0	0	0	0	1	-2
2	Taylor McCabe		04:00	0-0	0-0	0-0	0	0	0	0	0	0	0	0	0	0	0	10
Tean	n		,				1	3	4			0		1				
Tota	ls			17-47	5-22	25-30	9	33	42	11	27	64	7	15	4	5	4	10
													Te	chn	ical	Foul	s::N	ONE

Shoot	ing By Pe	eriod
1 st FG%	7-13	53.8%
3PT%	3-7	42.9%
FT%	3-3	100%
2 nd FG%	3-11	27.3%
3PT%	0-5	0.0%
FT%	0-0	0%
3rd FG%	6-13	46.2%
3PT%	2-6	33.3%
FT%	8-10	80%
4th FG%	1-10	10.0%
3PT%	0-4	0.0%
FT%	14-17	82.4%
GM FG%	17-47	36.2%
3PT%	5-22	22.7%
FT%	25-30	83.3%

Ï	WVU	IOWA
Biggest lead	6 (1 st 5:43)	12 (3 rd 5:20)
Best Scoring Run	10(4 th 5:18)	10(3 rd 5:20)
Lead Changes		1
Times Tied		5
Time with Lead	04:51	31:06

Points from		IOWA	Perio					
Turnovers	19	7		1st	2nd	3rd	4th	TOT
Paint	24	24	wvu	15	0	14	16	EA
Second Chance	9	9	WVO	13	9	14	10	34
ast Breaks	13	6	IOWA	00	_		40	
Bench	18	0	IOWA	20	ь	22	16	64



@IOWAWBB BIOS

30 NCAA Tournaments | 16 Big Ten Titles | 10 Sweet 16s | 5 Elite Eights | 2 Final Fours

#1 Molly Davis



Guard | 5-7 | Fifth Midland, Mich. | Central Michigan

At Central Michigan

- Earned Second Team All-MAC honors
- · Led team with an 18.6 points per game scoring average
- Ranks first in Central Michigan history with a 17.7 points per game average; 11th in points (1,434); seventh in assists (346); sixth in career free throw percentage (.794); eighth in career 3-pointers (187)
- · Scored in double figures in 20 games

In 2022-23

- Had 2 blocks against Oregon State (11/25) to set new single game high.
- Recorded a season-high 17 points against Rutgers (2/12), going 5-7 from the floor and 5-5 from the charity stripe.
- Made first start as a Hawkeye against No. 2 Ohio State (Jan. 23)

In 2023-24

- Recorded fourth career start first of the season for the Hawkeyes against UNI (11/13).
- Earned All-Tournament honors at the Florida Gulf Coast Showcase.
- · Registered eight games in double figures.

2023-24 Game-by-Game

#1 DAVIS, Molly

				Tot	al	3-Point	ers	Free th	irows	F	Rebo	unds	5							
Opponent	Date	GS	MIN	FG-FGA	PCT	3FG-3FGA	PCT	FT-FTA	PCT	OFF	DEF	тот	AVG	PF	Α	то	BLK	STL	PTS	AVG
FDU	11/06/2023		20:28	1-3	.333	0-1	.000	1-2	.500	1	4	5	5.0	2	4	1	1	0	3	3.0
vs Virginia Tech	11/09/2023	*	15:53	0-2	.000	0-0	.000	0-0	.000	1	1	2	3.5	2	2	0	0	1	0	1.5
at UNI	11/12/2023	*	27:47	1-5	.200	0-3	.000	2-2	1.000	0	4	4	3.7	2	5	4	0	1	4	2.3
Kansas St.	11/16/2023		21:22	3-3	1.000	0-0	.000	4-5	.800	0	1	1	3.0	0	0	1	0	0	10	4.3
Drake	11/19/2023	*	27:27	4-6	.667	2-2	1.000	0-0	.000	0	0	0	2.4	1	3	1	0	0	10	5.4
vs Purdue Fort Wayne	11/24/2023	*	26:36	1-4	.250	0-3	.000	0-0	.000	2	1	3	2.5	1	3	0	0	1	2	4.8
vs FGCU	11/25/2023	*	26:11	3-4	.750	0-1	.000	1-1	1.000	1	4	5	2.9	2	6	4	0	0	7	5.1
vs Kansas St.	11/26/2023	*	35:10	5-9	.556	1-2	.500	2-2	1.000	0	4	4	3.0	1	4	0	0	1	13	6.1
Bowling Green	12/02/2023	*	26:12	2-3	.667	1-1	1.000	0-0	.000	2	2	4	3.1	0	4	2	0	0	5	6.0
at Iowa St.	12/06/2023	*	33:22	1-3	.333	0-2	.000	0-0	.000	1	4	5	3.3	1	3	1	0	2	2	5.6
at Wisconsin	12/10/2023	*	16:13	0-1	.000	0-1	.000	2-2	1.000	1	2	3	3.3	2	4	1	0	1	2	5.3
vs Cleveland St.	12/16/2023	*	22:48	4-6	.667	1-1	1.000	0-0	.000	0	0	0	3.0	0	3	2	0	2	9	5.6
Loyola Chicago	12/21/2023	*	24:34	0-3	.000	0-2	.000	0-0	.000	0	2	2	2.9	0	3	3	0	1	0	5.2
Minnesota	12/30/2023	*	19:53	0-1	.000	0-1	.000	2-2	1.000	0	2	2	2.9	5	2	1	0	1	2	4.9
Michigan St.	01/02/2024	*	30:07	2-3	.667	0-1	.000	4-5	.800	2	5	7	3.1	2	2	4	0	2	8	5.1
at Rutgers	01/05/2024	*	26:45	3-4	.750	2-2	1.000	0-0	.000	0	1	1	3.0	0	5	0	0	0	8	5.3
at Purdue	01/10/2024	*	22:04	1-2	.500	1-2	.500	0-0	.000	1	0	1	2.9	1	1	1	0	0	3	5.2
Indiana	01/13/2024	*	31:43	7-10	.700	2-4	.500	2-3	.667	1	2	3	2.9	1	2	1	0	1	18	5.9
Wisconsin	01/16/2024	*	23:37	2-6	.333	0-3	.000	1-1	1.000	0	2	2	2.8	2	4	0	0	1	5	5.8
at Ohio St.	01/21/2024	*	40:29	6-7	.857	1-2	.500	1-1	1.000	0	1	1	2.8	1	8	1	0	1	14	6.3
Nebraska	01/27/2024	*	27:14	1-2	.500	0-0	.000	0-0	.000	1	2	3	2.8	1	6	0	0	1	2	6.0
at Northwestern	01/31/2024	*	26:18	1-4	.250	1-3	.333	0-0	.000	0	3	3	2.8	1	1	1	0	0	3	5.9
at Maryland	02/03/2024	*	34:48	7-11	.636	3-5	.600	0-0	.000	2	2	4	2.8	3	3	2	0	1	17	6.4
Penn St.	02/08/2024	*	03:45	0-0	.000	0-0	.000	0-0	.000	0	1	1	2.8	0	1	1	0	0	0	6.1
at Nebraska	02/11/2024		02:25	0-1	.000	0-0	.000	0-0	.000	0	0	0	2.6	0	0	0	0	0	0	5.9
Michigan	02/15/2024	*	23:45	2-3	.667	2-2	1.000	0-0	.000	0	2	2	2.6	0	2	1	0	0	6	5.9
at Indiana	02/22/2024	*	25:16	1-5	.200	1-3	.333	0-0	.000	1	2	3	2.6	2	1	1	0	0	3	5.8
Illinois	02/25/2024	*	29:20	6-12	.500	3-6	.500	2-2	1.000	0	1	1	2.6	3	5	2	1	1	17	6.2
at Minnesota	02/28/2024	*	28:37	5-5	1.000	1-1	1.000	0-0	.000	0	4	4	2.6	2	5	0	0	1	11	6.3
Ohio St.	03/03/2024	*	08:26	0-0	.000	0-0	.000	0-0	.000	0	3	3	2.6	1	1	1	0	1	0	6.1
Totals		27	728:34	69-128	.539	22-54	.407	24-28	.857	17	62	79	2.6	39	93	37	2	21	184	6.1

Player Averages

Games Played	Minutes/ game	Points/ game	FG Pct	3FG Pct	FT Pct	Rebounds/ game	Assists/ game	Turnovers/ game	Assist/Turnover ratio	Steals/ game	Blocks/ game
30	24.3	6.1	53.9	40.7	85.7	2.6	3.1	1.2	2.5	0.7	0.1

<u> </u>		
Statistic	Value	
Points	33	vs Ohio 03/12/21
Rebounds	10	vs Dayton 11/21/19, at Ohio 01/02/21
Assists	12	at Buffalo 12/29/21
Steals	5	vs Iowa 03/21/21, at Northeastern 11/26/21
Blocks	2	vs Oregon St. 11/25/22
FG Made	12	at Akron 01/23/21
FG Attempts	28	at Toledo 01/12/22
3FG Made	6	at Buffalo 01/29/20, at Akron 01/23/21
3FG Attempts	14	at Green Bay 12/20/21
FT Made	12	vs NIU 03/10/21
FT Attempts	14	vs NIU 03/10/21

				Field Go	als	3-Poir	nt	F-Thro	ws		Rebo	unds							Sco	ring
SEASON	TEAM	GP-GS	MIN/AVG	FG-FGA	FG%	3FG-3FGA	3FG%	FT-FTA	FT%	OFF	DEF	TOT	AVG	PF-FO	Α	то	BLK	STL	PTS	AVG
2019-20	CMU	30-30	1089/36.3	155-317	.489	60-152	.395	60-84	.714	18	110	128	4.3	83-2	133	106	4	40	430	14.3
2020-21	CMU	27-27	1022/37.9	195-398	.490	76-200	.380	96-116	.828	28	98	126	4.7	74-1	101	95	8	45	562	20.8
2021-22	CMU	24-24	862/35.9	150-378	.397	52-186	.280	94-115	.817	18	72	90	3.8	58-4	112	97	7	30	446	18.6
2022-23	lowa	38-2	634/16.7	46-103	.447	16-51	.314	35-40	.875	10	40	50	1.3	50-0	63	42	7	25	143	3.8
2023-24	lowa	30-27	729/24.3	69-128	.539	22-54	.407	24-28	.857	17	62	79	2.6	39-1	93	37	2	21	184	6.1
TOTAL FO	R Iowa	68-29	1363/20.0	115-231	.498	38-105	.362	59-68	.868	27	102	129	1.9	89-1	156	79	9	46	327	4.8
TOTA	AL .	149-110	4335/29.1	615-1324	.465	226-643	.351	309-383	.807	91	382	473	3.2	304-8	502	377	28	161	1765	11.8





@IOWAWBB BIOS

30 NCAA Tournaments | 16 Big Ten Titles | 10 Sweet 16s | 5 Elite Eights | 2 Final Fours

#2 Taylor McCabe



Guard | 5-9 | Sophomore Fremont, NE. | Fremont

In High School

- 2022 Nebraska Gatorade Player of the Year and Nebraska Coaches Association Player of the Year
- Ranked No. 88 recruit nationally by ESPN in 2022 the only ranked Nebraska player
- Accumulated over 2000 career points the first Nebraska Class A guard to achieve the feat
- Played for All Iowa Attack (2020-21) under Dickson Jensen, winning the 2021 Nike Nationals Tournament and earned second-team honors

In 2022-23

- Rankes No. 78 by World Exposure Report of top newcomers to watch.
- Had career-high 12 points against Rutgers (2/12), going 4-7 from behind the arc.

In 2023-24

- Registered a career-high 18 points and six three pointers made against FGCU (11/25).
- Made a career-high five threes, shooting 71.4% from the arc, against Minnesota (2/28).

2023-24 Game-by-Game

#2 MCCABE, Taylor

				Tot	al	3-Point	ers	Free th	irows	F	Rebo	unds	5							
Opponent	Date	GS	MIN	FG-FGA	PCT	3FG-3FGA	PCT	FT-FTA	PCT	OFF	DEF	тот	AVG	PF	Α	то	BLK S	STL	PTS	AVG
FDU	11/06/2023		16:35	0-5	.000	0-4	.000	0-0	.000	0	3	3	3.0	0	0	2	0	0	0	0.0
at UNI	11/12/2023		09:46	2-2	1.000	2-2	1.000	0-0	.000	0	2	2	2.5	4	0	1	0	0	6	3.0
Drake	11/19/2023		11:18	2-3	.667	2-3	.667	0-0	.000	0	1	1	2.0	0	1	0	1	0	6	4.0
vs Purdue Fort Wayne	11/24/2023		13:32	1-4	.250	1-4	.250	2-2	1.000	0	0	0	1.5	1	1	1	0	0	5	4.3
vs FGCU	11/25/2023		13:59	6-7	.857	6-7	.857	0-0	.000	0	1	1	1.4	1	0	3	0	1	18	7.0
vs Kansas St.	11/26/2023		02:46	0-1	.000	0-1	.000	0-0	.000	0	0	0	1.2	0	0	0	0	0	0	5.8
Bowling Green	12/02/2023		09:56	0-1	.000	0-0	.000	0-0	.000	0	0	0	1.0	0	1	0	0	1	0	5.0
at Iowa St.	12/06/2023		07:04	0-1	.000	0-1	.000	0-0	.000	0	0	0	0.9	0	0	0	0	0	0	4.4
at Wisconsin	12/10/2023		11:30	2-2	1.000	2-2	1.000	0-0	.000	0	1	1	0.9	0	2	0	0	0	6	4.6
vs Cleveland St.	12/16/2023		12:32	0-4	.000	0-4	.000	0-0	.000	0	1	1	0.9	0	0	1	0	0	0	4.1
Loyola Chicago	12/21/2023		12:60	0-3	.000	0-3	.000	0-0	.000	0	1	1	0.9	0	0	0	0	0	0	3.7
Minnesota	12/30/2023		06:28	1-2	.500	1-2	.500	2-2	1.000	0	0	0	0.8	1	0	1	0	0	5	3.8
at Rutgers	01/05/2024		11:33	1-3	.333	1-2	.500	0-0	.000	0	2	2	0.9	0	1	0	0	0	3	3.8
at Purdue	01/10/2024		02:25	0-0	.000	0-0	.000	0-0	.000	0	1	1	0.9	1	2	0	0	0	0	3.5
Indiana	01/13/2024		02:52	0-0	.000	0-0	.000	0-0	.000	0	0	0	0.9	0	0	0	0	0	0	3.3
Wisconsin	01/16/2024		10:25	1-4	.250	1-4	.250	0-0	.000	0	0	0	0.8	0	1	0	0	2	3	3.3
Nebraska	01/27/2024		05:34	2-3	.667	2-3	.667	0-0	.000	0	1	1	0.8	2	0	0	0	0	6	3.4
at Northwestern	01/31/2024		09:26	2-3	.667	2-3	.667	0-0	.000	0	1	1	0.8	0	3	0	0	0	6	3.6
Penn St.	02/08/2024		01:34	0-1	.000	0-1	.000	1-2	.500	0	1	1	0.8	0	0	0	0	0	1	3.4
Michigan	02/15/2024		09:13	1-2	.500	1-2	.500	0-0	.000	0	1	1	0.9	0	1	0	0	0	3	3.4
at Indiana	02/22/2024		05:35	0-1	.000	0-1	.000	0-0	.000	0	1	1	0.9	0	1	0	0	0	0	3.2
Illinois	02/25/2024		06:43	2-2	1.000	2-2	1.000	0-0	.000	0	0	0	0.8	0	1	0	1	0	6	3.4
at Minnesota	02/28/2024		12:33	5-7	.714	5-7	.714	0-0	.000	0	0	0	0.8	1	1	1	0	0	15	3.9
Ohio St.	03/03/2024		03:35	0-0	.000	0-0	.000	0-0	.000	0	0	0	0.8	0	0	0	0	0	0	3.7
vs Penn St.	03/08/2024		15:22	4-8	.500	4-8	.500	0-0	.000	0	2	2	0.8	1	2	0	1	0	12	4.0
vs Michigan	03/09/2024		11:45	1-4	.250	1-3	.333	0-0	.000	0	0	0	0.8	0	0	0	0	0	3	4.0
vs Nebraska	03/10/2024		03:28	1-1	1.000	1-1	1.000	0-0	.000	0	0	0	0.7	0	0	0	0	0	3	4.0
Holy Cross	03/23/2024		14:54	1-5	.200	1-5	.200	0-0	.000	1	2	3	0.8	1	2	0	0	0	3	3.9
West Virginia	03/25/2024		04:00	0-0	.000	0-0	.000	0-0	.000	0	0	0	0.8	0	0	0	0	0	0	3.8
Totals		0	259:21	35-79	.443	35-75	.467	5-6	.833	1	22	23	0.8	13	20	10	3	4	110	3.8

Player Averages

Games Played	Minutes/ game	Points/ game	FG Pct	3FG Pct	FT Pct	Rebounds/ game	Assists/ game	Turnovers/ game	Assist/Turnover ratio	Steals/ game	Blocks/ game
29	8.9	3.8	44.3	46.7	83.3	0.8	0.7	0.3	2.0	0.1	0.1

Statistic	Value	
Points	18	vs FGCU 11/25/23
Rebounds	3	vs Rutgers 02/12/23, vs FDU 11/06/23, vs Holy Cross 03/23/24
Assists	3	at Northwestern 01/31/24
Steals	2	vs Wisconsin 01/16/24
Blocks	1	vs Drake 11/19/23, vs Illinois 02/25/24, vs Penn St. 03/08/24
FG Made	6	vs FGCU 11/25/23
FG Attempts	8	vs Southern U. 11/07/22, vs Penn St. 03/08/24
3FG Made	6	vs FGCU 11/25/23
3FG Attempts	8	vs Southern U. 11/07/22, vs Penn St. 03/08/24
FT Made	2	vs Purdue Fort Wayne 11/24/23, vs Minnesota 12/30/23
FT Attempts	2	vs Purdue Fort Wayne 11/24/23, vs Minnesota 12/30/23, vs Penn St. 02/08/24

	_			Field G	oals	3-Poi	nt	F-Thr	ows	I	Rebo	unds	5						Sco	ring
SEASON 7	ТЕАМ	GP-GS	MIN/AVG	FG-FGA	FG%	3FG-3FGA	3FG%	FT-FTA	FT%	OFF	DEF	тот	AVG	PF-FO	Α	то	BLK	STL	PTS	AVG
2022-23	Iowa	18-0	140/7.8	21-54	.389	20-48	.417	0-0	.000	1	9	10	0.6	8-0	7	6	0	4	62	3.4
2023-24	Iowa	29-0	259/8.9	35-79	.443	35-75	.467	5-6	.833	1	22	23	8.0	13-0	20	10	3	4	110	3.8
TOTA	.L	47-0	399/8.5	56-133	.421	55-123	.447	5-6	.833	2	31	33	0.7	21-0	27	16	3	8	172	3.7





@IOWAWBB BIOS

30 NCAA Tournaments | 16 Big Ten Titles | 10 Sweet 16s | 5 Elite Eights | 2 Final Fours

#3 Sydney Affolter



Guard | 5-11 | Junior Chicago, Ill. | Marist

In 2022-23

- · Had career-high 3 steals vs. Minnesota (Dec.10)
- · Dished out a career-high 6 assists against Rutgers (2/12)

In 2023-24

- · Named to the Big Ten's All-Tournament Team
- Had career-high 14 rebounds against Virginia Tech (11/9).
- Recorded first career start against Kansas State.
- Registered three made 3-pointers against FGCU (11/25) and Penn State (3/8).
- Recorded career-high in points with 18 against Penn State (3/8).
- Registered nine games this season with eight+ rehounds
- Notched first career double-double with 10 points and 10 rebounds against Rutgers (1/5).
- · Registered three 10+ point performances at the BTT.
- Tallied a career best eight assists against Michigan (3/9).
- Is 18-18 from the free throw line in the last six games.

2023-24 Game-by-Game

#3 AFFOLTER, Sydney

				Tot	al	3-Point	ers	Free ti				ounds								
Opponent	Date	GS	MIN	FG-FGA	PCT	3FG-3FGA	PCT	FT-FTA	PCT	OFF	DEF	TOT	AVG	PF	Α	то	BLK	STL	PTS	AVC
FDU	11/06/2023		14:27	4-6	.667	1-3	.333	2-3	.667	1	5	6	6.0	1	2	0	0	1	11	11.0
vs Virginia Tech	11/09/2023		25:56	1-4	.250	0-1	.000	0-0	.000	4	10	14	10.0	1	0	1	0	2	2	6.5
at UNI	11/12/2023		18:45	0-1	.000	0-1	.000	2-4	.500	2	6	8	9.3	2	2	1	0	0	2	5.0
Kansas St.	11/16/2023	*	27:36	2-5	.400	0-1	.000	1-3	.333	2	2	4	8.0	3	1	1	1	2	5	5.0
Drake	11/19/2023		21:12	2-3	.667	0-0	.000	1-2	.500	0	4	4	7.2	1	4	0	0	4	5	5.0
vs Purdue Fort Wayne	11/24/2023		19:44	2-4	.500	0-0	.000	3-4	.750	2	7	9	7.5	1	1	0	1	1	7	5.3
vs FGCU	11/25/2023		17:48	4-4	1.000	3-3	1.000	1-1	1.000	0	4	4	7.0	1	1	3	0	1	12	6.3
vs Kansas St.	11/26/2023		14:35	0-3	.000	0-2	.000	1-2	.500	0	3	3	6.5	3	1	0	0	1	1	5.6
Bowling Green	12/02/2023		19:47	7-7	1.000	0-0	.000	0-1	.000	2	2	4	6.2	1	3	0	0	3	14	6.6
at Iowa St.	12/06/2023		24:12	1-3	.333	0-2	.000	5-6	.833	0	5	5	6.1	1	1	0	0	3	7	6.6
at Wisconsin	12/10/2023		23:31	3-5	.600	0-1	.000	1-2	.500	4	8	12	6.6	2	4	1	0	1	7	6.6
vs Cleveland St.	12/16/2023		23:00	1-2	.500	0-1	.000	4-4	1.000	4	2	6	6.6	0	3	1	0	2	6	6.6
Loyola Chicago	12/21/2023	*	28:15	3-7	.429	0-1	.000	4-5	.800	6	1	7	6.6	3	2	2	2	1	10	6.8
Minnesota	12/30/2023		19:16	2-5	.400	0-2	.000	4-4	1.000	1	5	6	6.6	0	2	0	0	0	8	6.9
Michigan St.	01/02/2024		20:30	1-4	.250	0-0	.000	2-2	1.000	2	5	7	6.6	2	1	1	1	0	4	6.7
at Rutgers	01/05/2024		16:33	3-4	.750	0-0	.000	4-4	1.000	4	6	10	6.8	1	1	1	0	1	10	6.9
at Purdue	01/10/2024		23:42	5-6	.833	2-3	.667	2-2	1.000	2	4	6	6.8	2	4	1	1	0	14	7.4
Indiana	01/13/2024		20:41	2-5	.400	1-2	.500	0-0	.000	1	3	4	6.6	2	0	0	0	0	5	7.2
Wisconsin	01/16/2024		24:44	3-3	1.000	1-1	1.000	5-6	.833	2	4	6	6.6	1	4	3	0	3	12	7.5
at Ohio St.	01/21/2024		19:45	1-3	.333	0-0	.000	3-3	1.000	2	3	5	6.5	2	0	0	0	0	5	7.4
Nebraska	01/27/2024		19:49	4-6	.667	1-2	.500	3-3	1.000	2	2	4	6.4	1	1	0	1	1	12	7.6
at Northwestern	01/31/2024		22:38	2-4	.500	0-0	.000	0-0	.000	2	5	7	6.4	1	2	0	1	0	4	7.4
at Maryland	02/03/2024		19:54	2-5	.400	1-3	.333	0-0	.000	3	3	6	6.4	2	0	0	1	1	5	7.3
Penn St.	02/08/2024		31:19	2-4	.500	1-2	.500	4-4	1.000	2	8	10	6.5	5	3	1	3	3	9	7.4
at Nebraska	02/11/2024	*	34:21	3-6	.500	1-3	.333	0-0	.000	3	3	6	6.5	3	2	1	0	0	7	7.4
Michigan	02/15/2024		26:36	0-2	.000	0-2	.000	4-4	1.000	2	3	5	6.5	2	4	2	0	0	4	7.2
at Indiana	02/22/2024		21:40	2-3	.667	0-0	.000	0-0	.000	1	0	1	6.3	2	3	1	1	1	4	7.1
Illinois	02/25/2024		20:12	3-4	.750	1-1	1.000	1-2	.500	1	4	5	6.2	1	4	2	0	1	8	7.1
at Minnesota	02/28/2024		20:30	3-4	.750	0-0	.000	0-0	.000	5	4	9	6.3	0	3	1	0	0	6	7.1
Ohio St.	03/03/2024		22:55	2-4	.500	0-0	.000	2-2	1.000	2	5	7	6.3	3	2	2	1	0	6	7.1
vs Penn St.	03/08/2024	*	29:53	5-9	.556	3-4	.750	5-5	1.000	3	6	9	6.4	2	5	1	1	1	18	7.4
vs Michigan	03/09/2024	*	28:20	5-6	.833	2-3	.667	0-0	.000	1	6	7	6.4	0	8	1	0	2	12	7.6
vs Nebraska	03/10/2024	*	38:58	2-10	.200	1-2	.500	6-6	1.000	6	5	11	6.6	3	3	1	1	1	11	7.7
Holy Cross	03/23/2024	*	28:43	3-6	.500	1-3	.333	2-2	1.000	3	4	7	6.6	2	3	0	0	2	9	7.7
West Virginia	03/25/2024	*	34:49	4-6	.667	0-2	.000	5-5	1.000	1	6	7	6.6	3	2	1	0	0	13	7.9
Totals		8	824:35	89-163	.546	20-51	.392	77-91	.846	78	153	231	6.6	60	82	30	16	39	275	7.9

Player Averages

Games Played	Minutes/ game	Points/ game	FG Pct	3FG Pct	FT Pct	Rebounds/ game	Assists/ game	Turnovers/ game	Assist/Turnover ratio	Steals/ game	Blocks/ game
35	23.6	7.9	54.6	39.2	84.6	6.6	2.3	0.9	2.7	1.1	0.5

Statistic	Value	
Points	18	vs Penn St. 03/08/24
Rebounds	14	vs Virginia Tech 11/09/23
Assists	8	vs Michigan 03/09/24
Steals	4	vs Drake 11/19/23
Blocks	3	vs Penn St. 02/08/24
FG Made	7	vs Bowling Green 12/02/23
FG Attempts	11	at Maryland 02/21/23
3FG Made	3	vs FGCU 11/25/23, vs Penn St. 03/08/24
3FG Attempts	4	at Maryland 02/21/23, vs Penn St. 03/08/24
FT Made	7	vs Ohio St. 03/05/23
FT Attempts	8	vs Ohio St. 03/05/23

										1									-	
				Field G	oals	3-Poir	nt	F-Thro	WS		Rebo	unds							Sco	ring
SEASON	TEAM	GP-GS	MIN/AVG	FG-FGA	FG%	3FG-3FGA	3FG%	FT-FTA	FT%	OFF	DEF	TOT	AVG	PF-FO	Α	то	BLK	STL	PTS	AVG
2021-22	Iowa	19-0	178/9.4	9-38	.237	2-12	.167	11-12	.917	14	33	47	2.5	19-1	8	12	2	5	31	1.6
2022-23	lowa	37-0	382/10.3	35-73	.479	5-24	.208	31-36	.861	29	57	86	2.3	33-0	37	19	5	14	106	2.9
2023-24	Iowa	35-8	825/23.6	89-163	.546	20-51	.392	77-91	.846	78	153	231	6.6	60-1	82	30	16	39	275	7.9
TOT	AL	91-8	1385/15.2	133-274	.485	27-87	.310	119-139	.856	121	243	364	4.0	112-2	127	61	23	58	412	4.5





@IOWAWBB BIOS

30 NCAA Tournaments | 16 Big Ten Titles | 10 Sweet 16s | 5 Elite Eights | 2 Final Fours

#4 Kylie Feuerbach



Guard | 6-0 | RS-Junior Sycamore, Ill. | Iowa State

In 2021-22

- Played all 32 games and started two in her first season as a Hawkeye
- Dished out season-high assists (6) in home opener against New Hampshire (Nov. 9)
- Scored season-high points (10) against Illinois (Jan. 23)
- Pulled down season-high rebounds (5) against Evansville (Jan. 3)
- Made first career start as a Hawkeye at Wisconsin (Feb. 3)
- Pulled down four rebounds and scored seven points against No. 6/5 Michigan (Feb. 27), while shooting 3-for-3 from the field, including a 3-pointer

In 2022-23

OUT with an injury.

In 2023-24

- Netted a career-high four treys against Minnesota (2/28).
- Registered a season-high with 13 points against Minnesota (2/28).
- Recorded a career-best four steals against Ohio State (3/3), the second-most by an Iowa Hawkeye in a single game this season.

2023-24 Game-by-Game

#4 FEUERBACH, Kylie

				Tot		3-Point	ers	Free t			Rebo									
Opponent	Date	GS	MIN	FG-FGA	PCT	3FG-3FGA	PCT	FT-FTA	PCT	OFF	DEF	тот	AVG	PF	Α	то	BLK	STL	PTS	AVG
FDU	11/06/2023		17:26	0-3	.000	0-2	.000	0-0	.000	1	1	2	2.0	1	1	0	0	2	0	0.0
vs Virginia Tech	11/09/2023		17:08	2-4	.500	1-2	.500	3-3	1.000	2	1	3	2.5	2	1	1	1	1	8	4.0
at UNI	11/12/2023		14:29	1-3	.333	1-2	.500	0-0	.000	0	1	1	2.0	2	0	0	0	0	3	3.7
Kansas St.	11/16/2023		05:18	0-2	.000	0-1	.000	0-0	.000	0	0	0	1.5	0	0	0	0	0	0	2.8
Drake	11/19/2023		18:49	2-2	1.000	1-1	1.000	2-2	1.000	0	0	0	1.2	0	0	1	0	1	7	3.6
vs Purdue Fort Wayne	11/24/2023		20:33	0-6	.000	0-5	.000	0-0	.000	0	4	4	1.7	0	1	0	0	0	0	3.0
vs FGCU	11/25/2023		20:30	2-5	.400	2-4	.500	1-2	.500	1	2	3	1.9	1	1	3	0	0	7	3.6
vs Kansas St.	11/26/2023		07:56	1-2	.500	1-1	1.000	0-0	.000	0	0	0	1.6	0	0	0	0	0	3	3.5
Bowling Green	12/02/2023		17:54	0-0	.000	0-0	.000	0-0	.000	0	0	0	1.4	3	2	2	0	0	0	3.1
at Iowa St.	12/06/2023		04:44	0-1	.000	0-0	.000	0-0	.000	0	1	1	1.4	0	1	0	0	0	0	2.8
at Wisconsin	12/10/2023		15:48	3-4	.750	1-2	.500	1-1	1.000	0	2	2	1.5	3	1	2	1	1	8	3.3
vs Cleveland St.	12/16/2023		19:37	0-2	.000	0-2	.000	2-2	1.000	0	0	0	1.3	3	1	2	1	0	2	3.2
Loyola Chicago	12/21/2023		24:11	0-1	.000	0-1	.000	4-4	1.000	0	2	2	1.4	3	1	1	0	3	4	3.2
Minnesota	12/30/2023		18:55	2-5	.400	1-3	.333	0-2	.000	2	2	4	1.6	3	1	3	0	2	5	3.4
Michigan St.	01/02/2024		04:46	0-0	.000	0-0	.000	0-0	.000	0	0	0	1.5	1	0	0	0	0	0	3.1
at Rutgers	01/05/2024		19:37	0-1	.000	0-1	.000	1-2	.500	1	2	3	1.6	2	2	0	0	1	1	3.0
at Purdue	01/10/2024		15:50	1-2	.500	1-2	.500	2-2	1.000	2	0	2	1.6	0	0	0	0	1	5	3.1
Indiana	01/13/2024		08:40	0-1	.000	0-1	.000	0-0	.000	0	2	2	1.6	0	0	0	1	0	0	2.9
Wisconsin	01/16/2024		18:00	2-6	.333	2-6	.333	0-0	.000	1	0	1	1.6	1	2	3	0	0	6	3.1
at Ohio St.	01/21/2024		06:22	0-1	.000	0-1	.000	0-0	.000	0	0	0	1.5	1	0	0	0	0	0	3.0
Nebraska	01/27/2024		12:27	0-1	.000	0-1	.000	0-0	.000	0	2	2	1.5	3	1	1	0	1	0	2.8
at Northwestern	01/31/2024		17:19	1-3	.333	0-2	.000	0-0	.000	1	0	1	1.5	0	1	1	0	0	2	2.8
at Maryland	02/03/2024		02:23	0-0	.000	0-0	.000	0-0	.000	0	0	0	1.4	0	1	0	0	0	0	2.7
Penn St.	02/08/2024		18:57	0-3	.000	0-2	.000	0-0	.000	0	2	2	1.5	3	3	0	0	1	0	2.5
at Nebraska	02/11/2024		14:01	0-0	.000	0-0	.000	0-0	.000	0	1	1	1.4	1	0	1	0	0	0	2.4
Michigan	02/15/2024		04:17	0-1	.000	0-1	.000	0-0	.000	0	0	0	1.4	0	0	0	0	0	0	2.3
at Indiana	02/22/2024		02:07	0-0	.000	0-0	.000	0-0	.000	0	0	0	1.3	0	0	0	0	0	0	2.3
Illinois	02/25/2024		15:57	3-6	.500	3-5	.600	0-0	.000	0	3	3	1.4	1	0	0	0	0	9	2.5
at Minnesota	02/28/2024		20:45	4-8	.500	4-8	.500	1-2	.500	0	2	2	1.4	1	2	0	0	1	13	2.9
Ohio St.	03/03/2024		13:44	1-3	.333	0-1	.000	2-2	1.000	0	0	0	1.4	1	2	2	1	4	4	2.9
vs Penn St.	03/08/2024		19:08	2-6	.333	1-4	.250	0-0	.000	1	2	3	1.4	1	3	1	0	1	5	3.0
vs Michigan	03/09/2024		19:21	1-2	.500	1-2	.500	0-0	.000	0	1	1	1.4	1	2	2	0	1	3	3.0
vs Nebraska	03/10/2024		18:49	0-1	.000	0-1	.000	0-0	.000	0	0	0	1.4	1	1	1	0	1	0	2.9
Holy Cross	03/23/2024		22:33	1-5	.200	0-3	.000	1-2	.500	0	2	2	1.4	0	1	0	1	2	3	2.9
West Virginia	03/25/2024		09:51	0-1	.000	0-1	.000	0-0	.000	0	1	1	1.4	1	0	0	0	1	0	2.8
Totals		0	508:11	29-91	.319	20-68	.294	20-26	.769	12	36	48	1.4	40	32	27	6	25	98	2.8

Player Averages

Games Played	Minutes/ game	Points/ game	FG Pct	3FG Pct	FT Pct	Rebounds/ game	Assists/ game	Turnovers/ game	Assist/Turnover ratio	Steals/ game	game
35	14.5	2.8	31.9	29.4	76.9	1.4	0.9	0.8	1.2	0.7	0.2

Siligle Gaille riiglis		
Statistic	Value	
Points	17	vs Kansas St. 12/18/20
Rebounds	7	vs Kansas 03/03/21, vs Texas A&M 03/24/21
Assists	6	vs New Hampshire 11/09/21
Steals	4	vs Ohio St. 03/03/24
Blocks	3	vs Omaha 11/25/20
FG Made	6	at UNI 12/15/20, vs Kansas St. 12/18/20
FG Attempts	14	at UNI 12/15/20
3FG Made	4	at Minnesota 02/28/24
3FG Attempts	8	at Minnesota 02/28/24
FT Made	5	vs Baylor 01/31/21
FT Attempts	6	vs Baylor 01/31/21

				Field G	oals	3-Poii	nt	F-Thr	ows		Rebo	unds							Scor	ring
SEASON	TEAM	GP-GS	MIN/AVG	FG-FGA	FG%	3FG-3FGA	3FG%	FT-FTA	FT%	OFF	DEF	TOT	AVG	PF-FO	Α	TO	BLK	STL	PTS	AVG
2020-21	IowaSt	28-24	616/22.0	59-164	.360	19-70	.271	18-28	.643	19	69	88	3.1	46-1	19	36	11	15	155	5.5
2021-22	Iowa	32-2	466/14.6	36-85	.424	11-36	.306	25-29	.862	7	35	42	1.3	37-0	31	43	6	15	108	3.4
2023-24	Iowa	35-0	508/14.5	29-91	.319	20-68	.294	20-26	.769	12	36	48	1.4	40-0	32	27	6	25	98	2.8
TOTAL FO	OR Iowa	67-2	974/14.5	65-176	.369	31-104	.298	45-55	.818	19	71	90	1.3	77-0	63	70	12	40	206	3.1
тот	AL	95-26	1590/16.7	124-340	.365	50-174	.287	63-83	.759	38	140	178	1.9	123-1	82	106	23	55	361	3.8





@IOWAWBB BIOS

30 NCAA Tournaments | 16 Big Ten Titles | 10 Sweet 16s | 5 Elite Eights | 2 Final Fours

#13 Kennise Johnson



Guard | 5-4 | Freshman Joliet, Ill. | Example Academy

In High School

- · No. 3 guard in the state of Illinois
- No. 13 overall prospect in Illinois
- · In her junior year she won the Prep School National Championship Averaged 11.3 PPG, 6.2 APG, 5.9 RPG, and 3.1 SPG
- in her junior season
- Plays for Example Academy under head coach Barry Bradford, who was also her AAU coach for Example Sports

2023-24 Game-by-Game

#13 JOHNSON, Kennise

				Tot	al	3-Point	ers	Free ti	hrows		Rebo	und	5							
Opponent	Date	GS	MIN	FG-FGA	PCT	3FG-3FGA	PCT	FT-FTA	PCT	OFF	DEF	тот	AVG	PF	Α	то	BLK	STL	PTS	AVG
FDU	11/06/2023		03:49	0-1	.000	0-1	.000	0-0	.000	0	0	0	0.0	0	0	0	0	1	0	0.0
at UNI	11/12/2023		02:18	0-1	.000	0-0	.000	0-0	.000	0	0	0	0.0	0	0	0	0	0	0	0.0
Drake	11/19/2023		02:32	0-0	.000	0-0	.000	0-0	.000	0	0	0	0.0	1	0	0	0	0	0	0.0
vs Purdue Fort Wayne	11/24/2023		03:29	1-1	1.000	0-0	.000	0-0	.000	0	1	1	0.3	0	0	1	0	0	2	0.5
vs FGCU	11/25/2023		07:10	0-0	.000	0-0	.000	0-0	.000	0	0	0	0.2	1	2	0	0	0	0	0.4
Bowling Green	12/02/2023		02:13	0-0	.000	0-0	.000	0-0	.000	0	0	0	0.2	0	0	0	0	0	0	0.3
at Wisconsin	12/10/2023		01:13	0-0	.000	0-0	.000	0-0	.000	0	0	0	0.1	1	0	0	0	0	0	0.3
vs Cleveland St.	12/16/2023		02:34	0-1	.000	0-1	.000	0-0	.000	0	1	1	0.3	1	0	1	0	0	0	0.3
Loyola Chicago	12/21/2023		02:34	0-0	.000	0-0	.000	0-0	.000	0	1	1	0.3	0	0	0	0	0	0	0.2
Minnesota	12/30/2023		04:19	0-0	.000	0-0	.000	1-2	.500	0	0	0	0.3	0	0	0	0	0	1	0.3
at Rutgers	01/05/2024		02:39	0-1	.000	0-1	.000	0-0	.000	0	1	1	0.4	0	0	0	0	0	0	0.3
Wisconsin	01/16/2024		02:23	1-1	1.000	0-0	.000	2-2	1.000	0	0	0	0.3	0	0	0	0	0	4	0.6
at Northwestern	01/31/2024		04:25	0-0	.000	0-0	.000	0-0	.000	0	0	0	0.3	1	1	0	0	0	0	0.5
Illinois	02/25/2024		01:02	0-0	.000	0-0	.000	0-0	.000	0	0	0	0.3	0	0	0	0	0	0	0.5
Totals		0	42:40	2-6	.333	0-3	.000	3-4	.750	0	4	4	0.3	5	3	2	0	1	7	0.5

Player Averages

Games Played	Minutes/ game	Points/ game	FG Pct	3FG Pct	FT Pct	Rebounds/ game	Assists/ game	Turnovers/ game	Assist/Turnover ratio	Steals/ game	Blocks/ game
14	3.0	0.5	33.3	0.0	75.0	0.3	0.2	0.1	1.5	0.1	0.0

Jiligie Gaille Highs		
Statistic	Value	
Points	4	vs Wisconsin 01/16/24
Rebounds	1	4 times
Assists	2	vs FGCU 11/25/23
Steals	1	vs FDU 11/06/23
FG Made	1	vs Purdue Fort Wayne 11/24/23, vs Wisconsin 01/16/24
FG Attempts	1	6 times
3FG Attempts	1	vs FDU 11/06/23, vs Cleveland St. 12/16/23, at Rutgers 01/05/24
FT Made	2	vs Wisconsin 01/16/24
FT Attempts	2	vs Minnesota 12/30/23, vs Wisconsin 01/16/24

					Field C	oals	3-Poi	nt	F-Thr	ows	I	Rebo	unds						Scoring
SEAS	SON	TEAM	GP-GS	MIN/AVG	FG-FGA	FG%	3FG-3FGA	3FG%	FT-FTA	FT%	OFF	DEF	TOT AVG	PF-FO	Α	το ι	BLK	STL	PTS AVG
2023	3-24	Iowa	14-0	43/3.0	2-6	.333	0-3	.000	3-4	.750	0	4	4 0.3	5-0	3	2	0	1	7 0.5
7	ГОТА	\L	14-0	43/3.0	2-6	.333	0-3	.000	3-4	.750	0	4	4 0.3	5-0	3	2	0	1	7 0.5





@IOWAWBB BIOS

30 NCAA Tournaments | 16 Big Ten Titles | 10 Sweet 16s | 5 Elite Eights | 2 Final Fours

#20 Kate Martin



Guard | 6-0 | Grad. Edwardsville, Ill. | Edwardsville

In 2023-24

- Stands as the 43rd Hawkeye in program history to eclipse 1,000-career points.
- Became 18th Hawkeye record 700+ rebounds in a career.
- Became the 10th player in Iowa WBB history to notch 400 assists in a career.
- First Iowa women's basketball player to have even amassed 900+ points, 500+ rebounds, 400+ assists, 120+ steals, and 60+ blocks in a career.
- Is the Third Hawkeye in school history to net 1,200+ points, 700+ rebounds, and 450+ assists. (Caitlin Clark and Sam Logic)
- Registered a career-high 25 points shooting 10-of-12 from the floor against Drake (11/19).
- Tied her career high for blocks in a game stating three against Purdue Fort Wayne (11/24) and Bowling Green (12/2).
- Recorded her career high in rebounds with 16 against Penn State (2/8).
- Recorded her sixth career double-double and third of the season which is a career-best against Penn State (2/8).
- Scored 10+ points in 25 of the last 31 games this season.
- Scored 15+ points in 16 games this year and 20+ points in three games.

2023-24 Game-by-Game

#20 MARTIN. Kate

				Tota	al	3-Point	ers	Free t	hrows		Rebo	unds								
Opponent	Date	GS	MIN	FG-FGA	PCT	3FG-3FGA	PCT	FT-FTA	PCT	OFF	DEF	TOT	AVG	PF	Α	то	BLK	STL	PTS	AVG
FDU	11/06/2023	*	19:21	3-6	.500	0-2	.000	2-2	1.000	1	3	4	4.0	0	3	1	0	1	8	8.0
vs Virginia Tech	11/09/2023	*	23:24	4-9	.444	0-1	.000	2-2	1.000	0	1	1	2.5	2	1	2	0	1	10	9.0
at UNI	11/12/2023	*	24:04	4-8	.500	0-3	.000	1-2	.500	0	8	8	4.3	2	0	0	0	1	9	9.0
Kansas St.	11/16/2023	*	20:19	0-3	.000	0-2	.000	0-0	.000	3	5	8	5.3	4	1	3	2	0	0	6.8
Drake	11/19/2023	*	24:08	10-12	.833	3-4	.750	2-2	1.000	1	3	4	5.0	2	3	3	0	1	25	10.4
vs Purdue Fort Wayne	11/24/2023	*	20:45	4-4	1.000	1-1	1.000	0-0	.000	2	3	5	5.0	0	3	2	3	0	9	10.2
vs FGCU	11/25/2023	*	18:43	5-10	.500	1-4	.250	0-0	.000	2	3	5	5.0	0	6	0	1	1	11	10.3
vs Kansas St.	11/26/2023	*	35:23	4-6	.667	2-4	.500	1-2	.500	3	7	10	5.6	1	1	1	0	1	11	10.4
Bowling Green	12/02/2023	*	23:21	7-9	.778	0-1	.000	3-4	.750	0	5	5	5.6	0	3	2	3	0	17	11.1
at Iowa St.	12/06/2023	*	27:34	6-12	.500	2-3	.667	2-2	1.000	0	4	4	5.4	3	1	3	1	3	16	11.6
at Wisconsin	12/10/2023	*	29:21	2-9	.222	1-5	.200	1-2	.500	1	0	1	5.0	2	1	1	0	1	6	11.1
vs Cleveland St.	12/16/2023	*	21:55	3-8	.375	0-0	.000	9-9	1.000	2	4	6	5.1	1	5	1	0	1	15	11.4
Loyola Chicago	12/21/2023	*	26:13	6-11	.545	3-5	.600	4-4	1.000	0	4	4	5.0	2	2	2	0	1	19	12.0
Minnesota	12/30/2023	*	24:28	5-7	.714	1-2	.500	2-2	1.000	0	6	6	5.1	0	3	1	0	1	13	12.1
Michigan St.	01/02/2024	*	32:19	3-8	.375	0-3	.000	0-0	.000	1	10	11	5.5	0	4	1	0	0	6	11.7
at Rutgers	01/05/2024	*	23:41	7-10	.700	0-2	.000	3-3	1.000	0	7	7	5.6	1	5	1	0	0	17	12.0
at Purdue	01/10/2024	*	32:53	5-10	.500	1-3	.333	4-4	1.000	2	6	8	5.7	3	1	2	1	1	15	12.2
Indiana	01/13/2024	*	31:53	3-8	.375	2-5	.400	2-2	1.000	3	9	12	6.1	2	1	1	0	1	10	12.1
Wisconsin	01/16/2024	*	24:16	5-8	.625	4-7	.571	2-2	1.000	1	4	5	6.0	1	4	2	0	3	16	12.3
at Ohio St.	01/21/2024	*	31:46	3-9	.333	2-5	.400	0-0	.000	1	6	7	6.1	4	1	5	0	1	8	12.1
Nebraska	01/27/2024	*	31:45	6-11	.545	0-3	.000	4-6	.667	1	4	5	6.0	2	4	2	0	1	16	12.2
at Northwestern	01/31/2024	*	20:47	5-9	.556	2-2	1.000	4-4	1.000	2	3	5	6.0	2	4	1	1	0	16	12.4
at Maryland	02/03/2024	*	33:04	6-14	.429	0-3	.000	3-3	1.000	2	8	10	6.1	3	4	5	0	1	15	12.5
Penn St.	02/08/2024	*	32:17	4-6	.667	1-1	1.000	7-8	.875	1	15	16	6.5	4	0	2	0	1	16	12.7
at Nebraska	02/11/2024	*	36:33	7-13	.538	4-8	.500	2-2	1.000	1	5	6	6.5	4	4	7	0	0	20	13.0
Michigan	02/15/2024	*	32:20	7-11	.636	4-5	.800	2-3	.667	0	3	3	6.4	2	1	1	1	0	20	13.2
at Indiana	02/22/2024	*	33:04	7-16	.438	0-6	.000	5-6	.833	2	3	5	6.3	1	1	0	1	2	19	13.4
Illinois	02/25/2024	*	29:12	5-11	.455	3-6	.500	0-0	.000	3	3	6	6.3	2	4	1	0	2	13	13.4
at Minnesota	02/28/2024	*	21:26	1-4	.250	0-2	.000	0-0	.000	0	5	5	6.3	1	4	1	0	1	2	13.0
Ohio St.	03/03/2024	*	36:42	5-10	.500	1-3	.333	0-0	.000	0	9	9	6.4	0	2	1	0	1	11	13.0
vs Penn St.	03/08/2024	*	29:03	5-11	.455	1-6	.167	0-0	.000	5	4	9	6.5	1	1	2	1	0	11	12.9
vs Michigan	03/09/2024	*	29:18	5-9	.556	1-2	.500	2-2	1.000	1	5	6	6.4	1	0	0	0	1	13	12.9
vs Nebraska	03/10/2024	*	34:41	4-6	.667	4-5	.800	1-2	.500	2	5	7	6.5	1	4	2	2	0	13	12.9
Holy Cross	03/23/2024	*	29:06	4-9	.444	2-5	.400	5-7	.714	3	11	14	6.7	1	2	2	2	1	15	13.0
West Virginia	03/25/2024	*	35:30	2-7	.286	0-2	.000	3-4	.750	2	8	10	6.8	0	2	3	0	0	7	12.8
Totals		35	980:35	162-314	.516	46-121	.380	78-91	.857	48	189	237	6.8	55	86	64	19	30	448	12.8

Player Averages

	Games Played	Minutes/ game	Points/ game	FG Pct	3FG Pct	FT Pct	Rebounds/ game	Assists/ game	Turnovers/ game	Assist/Turnover ratio	Steals/ game	Blocks/ game
I	35	28.0	12.8	51.6	38.0	85.7	6.8	2.5	1.8	1.3	0.9	0.5

Statistic	Value	
Points	25	vs Drake 11/19/23
Rebounds	16	vs Penn St. 02/08/24
Assists	13	vs Dartmouth 12/21/22
Steals	4	at Minnesota 01/31/21, vs Purdue 03/10/21
Blocks	3	5 times
FG Made	10	vs Drake 11/19/23
FG Attempts	16	at Indiana 02/22/24
3FG Made	6	vs UConn 11/27/22
3FG Attempts	8	at Ohio St. 01/23/23, at Nebraska 02/11/24
FT Made	9	vs Cleveland St. 12/16/23
FT Attempts	11	vs Colorado 03/24/23

				Field G	oals	3-Poi	nt	F-Thro	ws		Rebo	unds							Scor	ring
SEASON T	ГЕАМ	GP-GS	MIN/AVG	FG-FGA	FG%	3FG-3FGA	3FG%	FT-FTA	FT%	OFF	DEF	TOT	AVG	PF-FO	Α	то	BLK	STL	PTS	AVG
2019-20	Iowa	24-0	202/8.4	21-64	.328	4-22	.182	12-16	.750	13	30	43	1.8	18-0	18	16	3	8	58	2.4
2020-21	Iowa	30-30	922/30.7	78-181	.431	28-79	.354	27-32	.844	44	88	132	4.4	67-2	120	48	9	37	211	7.0
2021-22	Iowa	32-32	961/30.0	86-190	.453	20-70	.286	37-50	.740	39	119	158	4.9	78-3	111	62	23	36	229	7.2
2022-23	Iowa	38-38	1083/28.5	100-214	.467	46-111	.414	45-54	.833	27	131	158	4.2	75-1	136	63	15	33	291	7.7
2023-24	lowa	35-35	981/28.0	162-314	.516	46-121	.380	78-91	.857	48	189	237	6.8	55-0	86	64	19	30	448	12.8
TOTA	L	159-135	4149/26.1	447-963	.464	144-403	.357	199-243	.819	171	557	728	4.6	293-6	471	253	69	144	1237	7.8





@IOWAWBB BIOS

30 NCAA Tournaments | 16 Big Ten Titles | 10 Sweet 16s | 5 Elite Eights | 2 Final Fours

#22 Caitlin Clark



Guard | 6-0 | Senior West Des Moines, Iowa | Dowling

2023-24 Awards

- Named Big Ten Player of the Year for the third consecutive season.
- Named The Athletic National Player of the Year for the second consecutive season.
- Named ESPN's NPOY for the second consecutive season.
- Named AP and USBWA First Team All-American.

2023-24 Game-by-Game

#22 CLARK, Caitlin

				Tota	I	3-Point	ers	Free th	rows		Rebo	unds								
Opponent	Date	GS	MIN	FG-FGA	PCT	3FG-3FGA	PCT	FT-FTA		OFF	DEF	TOT	AVG	PF	Α	TO	BLK	STL	PTS	AVG
FDU	11/06/2023	*	23:39	11-17	.647	4-9	.444	2-3	.667	0	7	7	7.0	1	10	0	0	2	28	28.0
vs Virginia Tech	11/09/2023	*	40:00	13-31	.419	5-16	.313	13-17	.765	0	8	8	7.5	2	6	1	1	0	44	36.0
at UNI	11/12/2023	*	31:27	6-13	.462	2-5	.400	10-12	.833	0	10	10	8.3	1	11	3	0	1	24	32.0
Kansas St.	11/16/2023	*	37:23	9-32	.281	2-16	.125	4-5	.800	0	6	6	7.8	0	3	4	0	0	24	30.0
Drake	11/19/2023	*	30:29	14-22	.636	5-11	.455	2-2	1.000	0	6	6	7.4	2	10	3	0	7	35	31.0
vs Purdue Fort Wayne	11/24/2023	*	22:30	8-13	.615	6-9	.667	7-9	.778	0	3	3	6.7	1	8	5	0	3	29	30.7
vs FGCU	11/25/2023	*	25:33	7-14	.500	4-8	.500	3-4	.750	2	4	6	6.6	1	6	6	0	0	21	29.3
vs Kansas St.	11/26/2023	*	38:51	10-25	.400	7-16	.438	5-8	.625	1	4	5	6.4	1	6	2	0	3	32	29.6
Bowling Green	12/02/2023	*	31:44	10-20	.500	2-11	.182	2-3	.667	0	7	7	6.4	3	11	4	2	0	24	29.0
at Iowa St.	12/06/2023	*	38:49	12-31	.387	6-16	.375	5-5	1.000	2	7	9	6.7	4	5	3	0	0	35	29.6
at Wisconsin	12/10/2023	*	35:05	11-19	.579	4-8	.500	2-2	1.000	1	8	9	6.9	1	5	4	0	0	28	29.5
vs Cleveland St.	12/16/2023	*	30:36	13-21	.619	9-16	.563	3-3	1.000	0	5	5	6.8	3	5	9	0	2	38	30.2
Loyola Chicago	12/21/2023	*	36:23	12-21	.571	4-12	.333	7-8	.875	1	16	17	7.5	1	10	4	1	1	35	30.5
Minnesota	12/30/2023	*	32:28	13-22	.591	8-16	.500	1-3	.333	0	5	5	7.4	2	10	9	2	2	35	30.9
Michigan St.	01/02/2024	*	36:47	14-34	.412	8-20	.400	4-4	1.000	0	1	1	6.9	2	5	6	1	3	40	31.5
at Rutgers	01/05/2024	*	28:45	10-22	.455	3-9	.333	6-7	.857	1	9	10	7.1	3	10	3	0	2	29	31.3
at Purdue	01/10/2024	*	35:27	8-18	.444	6-14	.429	4-4	1.000	0	10	10	7.3	1	10	5	1	1	26	31.0
Indiana	01/13/2024	*	33:44	10-21	.476	6-16	.375	4-4	1.000	0	5	5	7.2	4	11	6	1	1	30	30.9
Wisconsin	01/16/2024	*	32:49	8-18	.444	6-14	.429	10-10	1.000	0	7	7	7.2	1	5	4	1	4	32	31.0
at Ohio St.	01/21/2024	*	42:33	12-25	.480	7-18	.389	14-16	.875	0	3	3	7.0	4	7	7	1	2	45	31.7
Nebraska	01/27/2024	*	34:38	12-22	.545	8-15	.533	6-7	.857	0	10	10	7.1	3	6	5	0	2	38	32.0
at Northwestern	01/31/2024	*	32:01	11-22	.500	3-12	.250	10-10	1.000	0	6	6	7.0	1	10	1	1	2	35	32.1
at Maryland	02/03/2024	*	38:40	13-29	.448	7-17	.412	5-5	1.000	0	6	6	7.0	1	12	6	1	0	38	32.4
Penn St.	02/08/2024	*	37:08	8-23	.348	4-14	.286	7-7	1.000	0	5	5	6.9	3	15	12	1	0	27	32.2
at Nebraska	02/11/2024	*	39:10	10-25	.400	5-15	.333	6-9	.667	0	8	8	7.0	1	10	2	2	4	31	32.1
Michigan	02/15/2024	*	37:29	16-31	.516	9-18	.500	8-8	1.000	0	5	5	6.9	1	13	5	0	1	49	32.8
at Indiana	02/22/2024	*	38:34	8-26	.308	3-16	.188	5-8	.625	0	10	10	7.0	2	9	5	0	2	24	32.4
Illinois	02/25/2024	*	32:54	6-18	.333	5-14	.357	7-8	.875	1	14	15	7.3	2	10	5	0	2	24	32.1
at Minnesota	02/28/2024	*	29:22	12-20	.600	8-14	.571	1-1	1.000	1	9	10	7.4	3	12	5	0	2	33	32.2
Ohio St.	03/03/2024	*	39:23	10-26	.385	6-17	.353	9-10	.900	0	6	6	7.3	3	9	5	0	3	35	32.3
vs Penn St.	03/08/2024	*	32:07	5-19	.263	2-14	.143	12-13	.923	0	10	10	7.4	1	7	6	1	1	24	32.0
vs Michigan	03/09/2024	*	31:53	10-19	.526	4-11	.364	4-4	1.000	0	4	4	7.3	2	15	6	0	2	28	31.9
vs Nebraska	03/10/2024	*	43:40	12-29	.414	5-17	.294	5-6	.833	2	5	7	7.3	3	12	7	0	3	34	31.9
Holy Cross	03/23/2024	*	31:37	8-19	.421	3-9	.333	8-9	.889	1	7	8	7.3	3	10	6	1	3	27	31.8
West Virginia	03/25/2024	*	39:50	8-22	.364	5-14	.357	11-12	.917	0	8	8	7.3	1	3	6	0	2	32	31.8
Totals		35	1203:28	360-789	.456	181-477	.379	212-246	.862	13	244	257	7.3	68	307	170	18	63	1113	31.8

Player Averages

Played	game	game	FG Pct	Pct	FT Pct	game	game	game	ratio	game	game
35	34.4	31.8	45.6	37.9	86.2	7.3	8.8	4.9	1.8	1.8	0.5

Statistic	Value	
Points	49	vs Michigan 02/15/24
Rebounds	17	vs Loyola Chicago 12/21/23
Assists	18	at Penn St. 01/25/22
Steals	7	vs Drake 11/19/23
Blocks	3	vs Northwestern 03/04/22
FG Made	18	vs Evansville 01/02/22
FG Attempts	34	vs Michigan St. 01/02/24
3FG Made	9	at Maryland 02/23/21, vs Cleveland St. 12/16/23, vs Michigan 02/15/24
3FG Attempts	20	vs Michigan St. 01/02/24
FT Made	14	at Purdue 01/13/22, at Ohio St. 01/21/24
FT Attempts	17	vs Virginia Tech 11/09/23

			Field Go	als	3-Poir	nt	F-Thro	ws		Rebo	unds	3						Sco	ring
SEASON TEAM	GP-GS	MIN/AVG	FG-FGA	FG%	3FG-3FGA	3FG%	FT-FTA	FT%	OFF	DEF	TOT	AVG	PF-FO	Α	то	BLK	STL	PTS	AVG
2020-21 lowa	30-30	1020/34.0	266-564	.472	116-286	.406	151-176	.858	18	159	177	5.9	69-3	214	144	14	38	799	26.6
2021-22 lowa	32-32	1147/35.9	286-633	.452	91-274	.332	200-227	.881	14	242	256	8.0	79-0	257	152	20	47	863	27.0
2022-23 lowa	38-38	1307/34.4	338-715	.473	140-360	.389	239-285	.839	15	255	270	7.1	80-1	327	158	20	57	1055	27.8
2023-24 lowa	35-35	1203/34.4	360-789	.456	181-477	.379	212-246	.862	13	244	257	7.3	68-0	307	170	18	63	1113	31.8
TOTAL	135-135	4678/34.6	1250-2701	.463	528-1397	.378	802-934	.859	60	900	960	7.1	296-4	1105	624	72	205	3830	28.4



- @IOWAWBB BIOS

30 NCAA Tournaments | 16 Big Ten Titles | 10 Sweet 16s | 5 Elite Eights | 2 Final Fours

Caitlin Clark Notes

- She is first on the all-time NCAA MBB and WBB scoring list.
- Broke Kelsey Plum's single season scoring record against West Virginia on March 25, 2024.
- Surpassed the NCAA men's basketball scorer, Pete Maravich, in her 130th career game against Ohio State on March 3, 2024.
- Surpassed the AIAW all-time leading scorer, Lynette Woodard, in her 129th career game against Minnesota on Feb. 28, 2024.
- Surpassed the NCAA's all-time leading scorer, Kelsey Plum, in her 126th career game against Michigan on Feb. 15, 2024.
- · She is the only player in NCAA women's basketball history to lead her conference in scoring and assists in four consecutive seasons.
- She is the sixth player to ever amass 1,000+ career assists.
- Clark is the first Division-I player to record 3,700+ points, 1,000+ assists, and 900+ rebounds in a career.
- · She is the third Big Ten and 15th NCAA women's basketball player to eclipse 3,000 points in a career.
- · Clark is the all-time leader in 30+ point performances in men's and women's college basketball over the last 25 seasons. [57]
- She has 19 career games with 30+ points and 10+ assists, no one in college women's basketball in past 25 seasons has more than two such games. Five of those have come against ranked teams.
- Since 2020-21, Clark has registered four 40-points performances against AP Top 10 teams. All other men or women's basketball players have not done once.
- Since 2009, no player has recorded more games of 35+ points, 5+ assists, and 5+ rebounds. She has done it 20 times.
- Has 65 career double-doubles, she is 3rd on the Big Ten's all-time list. She leads all Big Ten active players in career double-doubles.
- Iowa is 8-4 when Clark records 40 or more points in her career.
- In Clark's 103rd game, she became Iowa's all-time leading scorer.
- Iowa is 17-0 when Clark registers a triple-double.
- She has registered 40+ points, 5+ assists, and 5+ rebounds six times in her career and three times against AP Top 25 opponents. Since her career began, the rest of Division I has three such games, period.
- Tabbed as the GC Showcase Most Valuable Player of the Tournament.
- Is the first Big Ten women's basketball player to amass 500+ career 3-pointers.
- Registered her 17th career triple-double against Minnesota, her and Sabrina Ionescu are the only players in college women's basketball history to record a triple-double in four consecutive seasons. She has six triple-doubles this season.
- Is Iowa's all-time leader in assists, 3-point field goals, field goals and scoring.
- In Clark's 100th game against South Carolina, she netted the most points by a Division I men's or women's basketball player in that time span. Since the 1999-2000 season, only four players have scored 2,500 points. (Elena Delle Donne, Keydren Clark, Steph Curry)
- Clark is the first player in NCAA Tournament history to record a 40-point triple-double.
- She became the first player in Division I women's basketball history to record more than 1,000 points and 300 assists in the same season. Clark had 161 points and 52 assists in the 2023 NCAA Tournament. Since 2000, it's one of six instances of a player having 150 points and 50 assists in ANY 5-game span. All six of those belong to Clark.
- Named Big Ten Player of the Week; Nov. 13, Nov. 27, Dec. 11, Dec. 18, Jan. 2, Jan. 8, Jan. 15, Feb. 5, Feb. 19, Feb. 26, Mar. 3.
- Named WBCA National Player of the Week; Nov. 14, Nov. 28, Jan. 3, Jan. 9, Jan. 16, Jan. 31, Feb. 6, Feb. 20.
- Named AP National Player of the Week; Nov. 14, Jan. 9, Feb. 20.
- Is the first three-time AP NPOW this season.
- Clark holds the Big Ten record for most weekly awards at 29.





@IOWAWBB BIOS

30 NCAA Tournaments | 16 Big Ten Titles | 10 Sweet 16s | 5 Elite Eights | 2 Final Fours

#23 Jada Gyamfi



Forward | 6-1 | Sophomore Johnston, Iowa. | Johnston

In High School

- 2022 Class 5A Iowa State Champion during senior season and was runner-up during junior season at Johnston High School
- Played for All Iowa Attack (2017-2021) under Dickson Jensen, Randy Mauro and Allen Jones, winning three Nike National Championships, two Boo Williams Championships and recorded an undefeated season in 2020

In 2022-23

- Ranked No. 68 by World Exposure Report of top newcomers to watch
- Made first collegiate debut against Darmouth (Dec. 21)

2023-24 Game-by-Game

#23 GYAMFI, Jada

				Tot	al	3-Point	ers	Free th	rows	F	lebo	unds	5							
Opponent	Date	GS	MIN	FG-FGA	PCT	3FG-3FGA	PCT	FT-FTA	PCT	OFF	DEF	тот	AVG	PF	Α	TO E	LK S	TL	PTS	AVG
FDU	11/06/2023		07:44	1-2	.500	0-1	.000	0-0	.000	0	0	0	0.0	0	1	0	0	0	2	2.0
at UNI	11/12/2023		03:46	0-0	.000	0-0	.000	0-0	.000	0	1	1	0.5	0	0	0	0	1	0	1.0
Drake	11/19/2023		02:32	1-1	1.000	0-0	.000	0-0	.000	0	0	0	0.3	0	0	0	0	0	2	1.3
vs Purdue Fort Wayne	11/24/2023		06:12	2-3	.667	1-1	1.000	0-0	.000	1	1	2	0.8	0	1	1	1	0	5	2.3
vs FGCU	11/25/2023		07:03	0-3	.000	0-1	.000	0-0	.000	1	1	2	1.0	3	0	1	0	0	0	1.8
Bowling Green	12/02/2023		05:33	3-3	1.000	1-1	1.000	0-0	.000	0	0	0	0.8	0	1	0	0	0	7	2.7
at Wisconsin	12/10/2023		02:26	0-0	.000	0-0	.000	0-0	.000	0	0	0	0.7	0	0	2	0	0	0	2.3
vs Cleveland St.	12/16/2023		05:27	1-1	1.000	0-0	.000	0-0	.000	1	1	2	0.9	1	0	0	0	0	2	2.3
Loyola Chicago	12/21/2023		04:50	2-3	.667	0-0	.000	0-0	.000	0	1	1	0.9	1	0	1	0	0	4	2.4
Minnesota	12/30/2023		04:19	0-1	.000	0-1	.000	0-0	.000	0	0	0	0.8	0	0	1	0	0	0	2.2
at Rutgers	01/05/2024		04:46	0-3	.000	0-1	.000	0-0	.000	0	0	0	0.7	2	0	0	0	0	0	2.0
at Purdue	01/10/2024		02:25	0-2	.000	0-1	.000	0-0	.000	0	1	1	0.8	0	0	0	0	0	0	1.8
Wisconsin	01/16/2024		02:58	0-0	.000	0-0	.000	0-0	.000	0	0	0	0.7	0	0	0	0	1	0	1.7
at Northwestern	01/31/2024		04:25	1-2	.500	1-1	1.000	0-0	.000	0	0	0	0.6	0	0	0	0	0	3	1.8
Illinois	02/25/2024		01:02	0-0	.000	0-0	.000	0-0	.000	0	0	0	0.6	1	0	0	0	0	0	1.7
at Minnesota	02/28/2024		01:16	0-0	.000	0-0	.000	0-0	.000	0	1	1	0.6	0	0	0	0	0	0	1.6
vs Penn St.	03/08/2024		03:15	0-1	.000	0-1	.000	0-0	.000	0	0	0	0.6	0	0	0	0	0	0	1.5
vs Michigan	03/09/2024		05:55	0-0	.000	0-0	.000	0-0	.000	0	1	1	0.6	0	1	0	0	0	0	1.4
Holy Cross	03/23/2024		03:14	0-0	.000	0-0	.000	0-0	.000	0	0	0	0.6	1	0	0	0	0	0	1.3
Totals		0	79:08	11-25	.440	3-9	.333	0-0	.000	3	8	11	0.6	9	4	6	1	2	25	1.3

Player Averages

Games Played	Minutes/ game	Points/ game	FG Pct	3FG Pct	FT Pct	Rebounds/ game	Assists/ game	Turnovers/ game	Assist/Turnover ratio	Steals/ game	Blocks/ game
19	4.2	1.3	44.0	33.3	0.0	0.6	0.2	0.3	0.7	0.1	0.1

Single Gaine rights		
Statistic	Value	
Points	7	vs Bowling Green 12/02/23
Rebounds	4	vs Dartmouth 12/21/22
Assists	1	8 times
Steals	1	vs Penn St. 01/14/23, at UNI 11/12/23, vs Wisconsin 01/16/24
Blocks	1	vs Purdue Fort Wayne 11/24/23
FG Made	3	vs Bowling Green 12/02/23
FG Attempts	3	5 times
3FG Made	1	4 times
3FG Attempts	2	vs Penn St. 01/14/23
FT Made	1	vs Rutgers 02/12/23
FT Attempts	2	vs Rutgers 02/12/23

				Field G	ioals	3-Poir	nt	F-Thr	ows	ı	Rebo	unds	5						Sco	ring
SEASON	TEAM	GP-GS	MIN/AVG	FG-FGA	FG%	3FG-3FGA	3FG%	FT-FTA	FT%	OFF	DEF	тот	AVG	PF-FO	Α	то	BLK	STL	PTS	AVG
2022-23	Iowa	8-0	27/3.3	2-7	.286	1-4	.250	1-2	.500	2	6	8	1.0	1-0	4	3	0	1	6	0.8
2023-24	Iowa	19-0	79/4.2	11-25	.440	3-9	.333	0-0	.000	3	8	11	0.6	9-0	4	6	1	2	25	1.3
TOTA	AL	27-0	106/3.9	13-32	.406	4-13	.308	1-2	.500	5	14	19	0.7	10-0	8	9	1	3	31	1.1





@IOWAWBB BIOS

30 NCAA Tournaments | 16 Big Ten Titles | 10 Sweet 16s | 5 Elite Eights | 2 Final Fours

#24 Gabbie Marshall



Guard | 5-10 | Fifth Cincinnati, Ohio | Mt Notre Dame In 2023-24

- Became the first Iowa women's basketball player to record 200 3-pointers and 200 steals in a career.
- Is the 44th Hawkeye women's basketball player to record 1,000 career points
- Sixth on Iowa's all-time list for steals.
- Recorded a season-high 17 points and five 3-pointe made against UNI (11/13).
- Registered a season-high 3-point field goal percentage (80%) against FGCU (11/25) and Northwestern (1/31).
- Shot 50%+ in four straight games from deep (1/5 1/16).

2023-24 Game-by-Game

#24 MARSHALL, Gabbie

				Tota	al	3-Point		Free t			Rebo									
Opponent	Date	GS	MIN	FG-FGA	PCT	3FG-3FGA	PCT	FT-FTA	PCT	OFF	DEF	тот	AVG	PF	Α	то	BLK	STL	PTS	AVG
FDU	11/06/2023	*	21:29	0-3	.000	0-3	.000	0-0	.000	0	0	0	0.0	0	2	1	0	2	0	0.0
vs Virginia Tech	11/09/2023	*	37:45	0-6	.000	0-6	.000	0-0	.000	0	1	1	0.5	1	1	2	0	2	0	0.0
at UNI	11/12/2023	*	24:33	6-12	.500	5-10	.500	0-0	.000	1	1	2	1.0	3	1	1	0	1	17	5.7
Kansas St.	11/16/2023	*	24:04	1-4	.250	0-1	.000	0-0	.000	1	2	3	1.5	2	3	1	0	1	2	4.8
Drake	11/19/2023	*	22:56	0-3	.000	0-3	.000	0-0	.000	0	1	1	1.4	0	2	0	0	1	0	3.8
vs Purdue Fort Wayne	11/24/2023	*	26:39	2-5	.400	2-4	.500	0-0	.000	0	0	0	1.2	1	3	2	0	2	6	4.2
vs FGCU	11/25/2023	*	23:03	4-5	.800	4-5	.800	0-0	.000	0	1	1	1.1	0	1	1	0	1	12	5.3
vs Kansas St.	11/26/2023	*	31:37	1-7	.143	1-6	.167	0-0	.000	0	0	0	1.0	0	1	1	0	0	3	5.0
Bowling Green	12/02/2023	*	23:20	2-4	.500	2-3	.667	0-0	.000	0	2	2	1.1	2	1	0	0	0	6	5.1
at Iowa St.	12/06/2023	*	28:12	0-5	.000	0-5	.000	0-0	.000	0	2	2	1.2	1	2	0	0	0	0	4.6
at Wisconsin	12/10/2023	*	24:53	1-4	.250	1-3	.333	0-0	.000	0	2	2	1.3	1	0	1	0	4	3	4.5
vs Cleveland St.	12/16/2023	*	21:31	2-8	.250	0-6	.000	1-2	.500	0	0	0	1.2	0	1	0	0	2	5	4.5
Minnesota	12/30/2023	*	29:54	0-2	.000	0-2	.000	0-0	.000	0	1	1	1.2	1	4	1	0	1	0	4.2
Michigan St.	01/02/2024	*	35:31	1-6	.167	1-6	.167	0-0	.000	0	2	2	1.2	1	1	0	0	1	3	4.1
at Rutgers	01/05/2024	*	25:41	4-7	.571	4-7	.571	0-0	.000	0	0	0	1.1	0	0	1	0	1	12	4.6
at Purdue	01/10/2024	*	25:14	4-9	.444	4-8	.500	0-0	.000	0	0	0	1.1	3	1	1	0	0	12	5.1
Indiana	01/13/2024	*	30:27	4-7	.571	4-7	.571	0-0	.000	0	0	0	1.0	0	1	0	0	2	12	5.5
Wisconsin	01/16/2024	*	24:32	1-3	.333	1-2	.500	0-0	.000	0	0	0	0.9	1	3	0	0	2	3	5.3
at Ohio St.	01/21/2024	*	40:36	1-3	.333	0-2	.000	1-1	1.000	0	2	2	1.0	3	2	0	0	0	3	5.2
Nebraska	01/27/2024	*	28:33	2-6	.333	0-4	.000	0-0	.000	0	0	0	1.0	1	1	0	0	2	4	5.2
at Northwestern	01/31/2024	*	22:41	4-5	.800	4-5	.800	0-0	.000	0	0	0	0.9	1	2	0	0	0	12	5.5
at Maryland	02/03/2024	*	31:11	1-5	.200	1-5	.200	0-0	.000	1	2	3	1.0	2	3	0	0	0	3	5.4
Penn St.	02/08/2024	*	35:00	2-5	.400	1-4	.250	0-0	.000	0	0	0	1.0	2	1	0	1	0	5	5.3
at Nebraska	02/11/2024	*	33:30	1-6	.167	0-5	.000	0-0	.000	0	1	1	1.0	1	1	0	0	1	2	5.2
Michigan	02/15/2024	*	26:20	2-5	.400	2-5	.400	0-0	.000	0	1	1	1.0	1	1	1	0	0	6	5.2
at Indiana	02/22/2024	*	33:44	1-2	.500	1-2	.500	0-0	.000	0	1	1	1.0	3	1	1	0	0	3	5.2
Illinois	02/25/2024	*	23:38	1-4	.250	0-3	.000	0-0	.000	0	0	0	0.9	2	3	1	0	0	2	5.0
at Minnesota	02/28/2024	*	25:31	6-10	.600	4-7	.571	0-0	.000	0	1	1	0.9	0	2	0	0	2	16	5.4
Ohio St.	03/03/2024	*	35:16	4-8	.500	4-7	.571	0-1	.000	1	0	1	0.9	0	2	0	0	2	12	5.7
vs Penn St.	03/08/2024	*	28:50	5-8	.625	4-7	.571	1-2	.500	1	1	2	1.0	1	2	0	0	3	15	6.0
vs Michigan	03/09/2024	*	28:56	2-4	.500	2-4	.500	0-0	.000	0	1	1	1.0	1	3	1	0	1	6	6.0
vs Nebraska	03/10/2024	*	40:24	2-8	.250	2-7	.286	0-0	.000	0	1	1	1.0	3	3	1	1	0	6	6.0
Holy Cross	03/23/2024	*	29:53	3-7	.429	3-7	.429	2-4	.500	0	2	2	1.0	0	3	1	0	2	11	6.1
West Virginia	03/25/2024	*	36:02	0-4	.000	0-3	.000	0-0	.000	0	1	1	1.0	3	0	0	1	1	0	5.9
Totals		34	981:27	70-190	.368	57-164	.348	5-10	.500	5	29	34	1.0	41	58	19	3	37	202	5.9

Player Averages

Games Played	Minutes/ game	Points/ game	FG Pct	3FG Pct	FT Pct	Rebounds/ game	Assists/ game	Turnovers/ game	Assist/Turnover ratio	Steals/ game	Blocks/ game	
34	28.9	5.9	36.8	34.8	50.0	1.0	1.7	0.6	3.1	1.1	0.1	

Single Game righs		
Statistic	Value	
Points	27	vs Rutgers 03/11/21
Rebounds	7	vs Rutgers 03/11/21
Assists	6	vs Illinois 12/31/19, vs Rutgers 12/31/20
Steals	6	vs Western III. 12/22/20
Blocks	1	13 times
FG Made	10	vs Rutgers 03/11/21
FG Attempts	15	vs Rutgers 03/11/21
3FG Made	7	vs Rutgers 03/11/21, vs Maryland 03/04/23
3FG Attempts	13	vs Maryland 03/04/23
FT Made	5	at Purdue 01/13/22
FT Attempts	6	at Purdue 01/13/22

				Field G	oals	3-Poi	nt	F-Thro	ows		Rebo	unds							Scor	ing
SEASON	TEAM	GP-GS	MIN/AVG	FG-FGA	FG%	3FG-3FGA	3FG%	FT-FTA	FT%	OFF	DEF	TOT	AVG	PF-FO	Α	то	BLK	STL	PTS	AVG
2019-20	Iowa	30-1	492/16.4	49-125	.392	34-91	.374	17-24	.708	5	19	24	0.8	28-0	37	19	1	22	149	5.0
2020-21	Iowa	30-30	901/30.0	96-212	.453	57-121	.471	24-28	.857	14	48	62	2.1	47-1	58	34	3	57	273	9.1
2021-22	Iowa	30-30	951/31.7	67-163	.411	44-112	.393	25-33	.758	10	43	53	1.8	42-0	63	32	4	50	203	6.8
2022-23	Iowa	38-38	1116/29.4	83-211	.393	58-153	.379	12-19	.632	8	54	62	1.6	45-0	59	30	2	62	236	6.2
2023-24	Iowa	34-34	981/28.9	70-190	.368	57-164	.348	5-10	.500	5	29	34	1.0	41-0	58	19	3	37	202	5.9
TOT	AL	162-133	4442/27.4	365-901	.405	250-641	.390	83-114	.728	42	193	235	1.5	203-1	275	134	13	228	1063	6.6





@IOWAWBB BIOS

30 NCAA Tournaments | 16 Big Ten Titles | 10 Sweet 16s | 5 Elite Eights | 2 Final Fours

#34 AJ Ediger



Forward | 6-2 | Junior Hudsonville, Mich. | Hamilton

In 2021-22

- · Played in 14 games
- Made collegiate debut against New Hampshire (Nov. 9), knocking down two free throws
- Made first NCAA Tournament appearance against Illinois State (March 18)
- Scored a season-high six points at Penn State (Jan. 25) and recorded three rebounds against three opponents

In 2022-23

 Scored a season-high 10 points against Dartmouth and recorded four rebounds (Dec. 21)

In 2023-24

 Notched a career-best seven points against a Big Ten team against Wisconsin (1/16).

2023-24 Game-by-Game

#34 EDIGER, AJ

				Tot	al	3-Pointe	ers	Free ti	nrows	-	Rebo	unds	5							
Opponent	Date	GS	MIN	FG-FGA	PCT	3FG-3FGA	PCT	FT-FTA	PCT	OFF	DEF	тот	AVG	PF	Α	TO E	LK	STL	PTS	AVG
vs Purdue Fort Wayne	11/24/2023		04:43	0-0	.000	0-0	.000	0-0	.000	0	0	0	0.0	2	0	2	1	1	0	0.0
vs FGCU	11/25/2023		08:55	0-1	.000	0-0	.000	0-0	.000	1	3	4	2.0	3	0	1	0	0	0	0.0
vs Kansas St.	11/26/2023		01:36	0-0	.000	0-0	.000	0-0	.000	0	0	0	1.3	0	0	1	0	0	0	0.0
Bowling Green	12/02/2023		02:13	2-3	.667	0-0	.000	0-0	.000	1	0	1	1.3	0	0	0	0	0	4	1.0
at Wisconsin	12/10/2023		02:20	0-1	.000	0-0	.000	0-0	.000	0	0	0	1.0	0	0	0	0	0	0	0.8
vs Cleveland St.	12/16/2023		02:34	0-0	.000	0-0	.000	0-0	.000	0	0	0	0.8	0	0	0	0	0	0	0.7
Loyola Chicago	12/21/2023		02:46	1-2	.500	0-0	.000	0-0	.000	2	1	3	1.1	0	0	1	0	0	2	0.9
Minnesota	12/30/2023		04:19	0-0	.000	0-0	.000	0-0	.000	0	1	1	1.1	0	0	0	0	1	0	0.8
at Rutgers	01/05/2024		02:39	0-0	.000	0-0	.000	0-0	.000	1	1	2	1.2	0	0	0	0	0	0	0.7
Indiana	01/13/2024		01:19	0-0	.000	0-0	.000	0-0	.000	0	1	1	1.2	0	0	0	0	0	0	0.6
Wisconsin	01/16/2024		11:57	2-4	.500	0-0	.000	3-5	.600	4	0	4	1.5	1	1	0	0	0	7	1.2
at Ohio St.	01/21/2024		02:26	0-0	.000	0-0	.000	0-0	.000	0	3	3	1.6	0	0	1	0	0	0	1.1
Nebraska	01/27/2024		01:49	0-0	.000	0-0	.000	2-2	1.000	0	1	1	1.5	0	0	1	0	0	2	1.2
at Northwestern	01/31/2024		06:05	3-3	1.000	0-0	.000	2-3	.667	0	2	2	1.6	0	1	0	0	2	8	1.6
Penn St.	02/08/2024		03:39	1-2	.500	0-0	.000	0-0	.000	1	0	1	1.5	0	0	0	0	0	2	1.7
Michigan	02/15/2024		00:54	0-0	.000	0-0	.000	0-0	.000	0	0	0	1.4	1	0	0	0	0	0	1.6
Illinois	02/25/2024		01:02	0-0	.000	0-0	.000	0-0	.000	0	0	0	1.4	0	0	0	0	0	0	1.5
at Minnesota	02/28/2024		06:38	2-2	1.000	0-0	.000	0-0	.000	0	1	1	1.3	0	0	0	0	0	4	1.6
vs Penn St.	03/08/2024		04:05	0-0	.000	0-0	.000	1-2	.500	0	0	0	1.3	1	1	0	0	1	1	1.6
vs Michigan	03/09/2024		13:07	3-5	.600	0-1	.000	0-0	.000	1	0	1	1.3	3	1	0	1	0	6	1.8
Holy Cross	03/23/2024		12:39	2-2	1.000	0-0	.000	0-0	.000	3	0	3	1.3	2	0	0	0	1	4	1.9
Totals		0	97:45	16-25	.640	0-1	.000	8-12	.667	14	14	28	1.3	13	4	7	2	6	40	1.9

Player Averages

Games Played	Minutes/ game	Points/ game	FG Pct	3FG Pct	FT Pct	Rebounds/ game	Assists/ game	Turnovers/ game	Assist/Turnover ratio	Steals/ game	Blocks/ game
21	4.7	1.9	64.0	0.0	66.7	1.3	0.2	0.3	0.6	0.3	0.1

Statistic	Value	
Points	10	vs Dartmouth 12/21/22
Rebounds	4	4 times
Assists	2	at Nebraska 01/09/22
Steals	2	at Northwestern 01/31/24
Blocks	1	vs Purdue Fort Wayne 11/24/23, vs Michigan 03/09/24
FG Made	5	vs Dartmouth 12/21/22
FG Attempts	7	vs Dartmouth 12/21/22
3FG Attempts	1	vs Samford 11/11/21, vs Illinois 01/23/22, vs Michigan 03/09/24
FT Made	3	vs Wisconsin 01/16/24
FT Attempts	5	vs Wisconsin 01/16/24

				Field G	ioals	3-Poir	nt	F-Thr	ows	I	Rebo	unds	5						Sco	ring
SEASON	TEAM	GP-GS	MIN/AVG	FG-FGA	FG%	3FG-3FGA	3FG%	FT-FTA	FT%	OFF	DEF	тот	AVG	PF-FO	Α	то	BLK	STL	PTS	AVG
2021-22	Iowa	14-0	51/3.7	9-20	.450	0-2	.000	2-2	1.000	4	11	15	1.1	4-0	3	4	0	0	20	1.4
2022-23	Iowa	17-0	54/3.2	12-20	.600	0-0	.000	5-7	.714	9	9	18	1.1	5-0	4	0	0	1	29	1.7
2023-24	Iowa	21-0	98/4.7	16-25	.640	0-1	.000	8-12	.667	14	14	28	1.3	13-0	4	7	2	6	40	1.9
TOT	AL	52-0	203/3.9	37-65	.569	0-3	.000	15-21	.714	27	34	61	1.2	22-0	11	11	2	7	89	1.7





@IOWAWBB BIOS

30 NCAA Tournaments | 16 Big Ten Titles | 10 Sweet 16s | 5 Elite Eights | 2 Final Fours

#40 Sharon Goodman



Center | 6-3 | RS-Junior Lime Springs, Iowa | Crestwood

In 2022-23

- Made debut against Southern U after being out 2021-22 season due to injury.
- Was awarded the 2023 Elite 90, which honors the player with the highest GPA at the Final Four (4.0).
- Set a new season-high with four points at Wisconsin (Dec. 4)

In 2023-24

- · Made first career start against FDU (11/06).
- Netted a career-high 19 points against FDU (11/06).
- Shot 60%+ from the floor in 15 games this year.
- Recorded her first career double-double against Bowling Green (12/02).

2023-24 Game-by-Game

#40 GOODMAN, Sharon

				Tot	al	3-Point	ers	Free ti	irows		Rebo	unds	5							
Opponent	Date	GS	MIN	FG-FGA	PCT	3FG-3FGA	PCT	FT-FTA	PCT	OFF	DEF	тот	AVG	PF	Α	то	BLK	STL	PTS	AVG
FDU	11/06/2023	*	16:03	7-8	.875	0-0	.000	5-5	1.000	1	3	4	4.0	1	0	0	1	0	19	19.0
vs Virginia Tech	11/09/2023		22:34	2-4	.500	0-0	.000	0-0	.000	2	1	3	3.5	3	0	2	0	0	4	11.5
at UNI	11/12/2023		13:50	3-4	.750	0-0	.000	0-0	.000	1	3	4	3.7	3	1	2	1	0	6	9.7
Kansas St.	11/16/2023		18:22	2-3	.667	0-0	.000	2-4	.500	4	4	8	4.8	0	0	1	0	1	6	8.8
Drake	11/19/2023		15:18	7-11	.636	0-0	.000	1-1	1.000	2	1	3	4.4	5	0	2	1	1	15	10.0
vs Purdue Fort Wayne	11/24/2023		10:50	6-7	.857	0-0	.000	4-7	.571	2	1	3	4.2	1	1	0	0	1	16	11.0
vs FGCU	11/25/2023	*	17:44	3-3	1.000	0-0	.000	2-2	1.000	1	4	5	4.3	2	1	1	1	0	8	10.6
vs Kansas St.	11/26/2023	*	17:50	4-6	.667	0-0	.000	0-0	.000	1	5	6	4.5	5	0	1	1	0	8	10.3
Bowling Green	12/02/2023	*	25:56	5-8	.625	0-0	.000	2-2	1.000	2	9	11	5.2		2	4	1	0	12	10.4
at Iowa St.	12/06/2023	*	19:37	1-3	.333	0-0	.000	0-0	.000	1	5	6	5.3	2	0	1	4	1	2	9.6
at Wisconsin	12/10/2023	*	07:08	2-3	.667	0-0	.000	0-0	.000	2	1	3	5.1	2	0	2	1	1	4	9.1
vs Cleveland St.	12/16/2023	*	16:41	3-4	.750	0-0	.000	2-2	1.000	3	7	10	5.5	3	0	2	1	1	8	9.0
Loyola Chicago	12/21/2023		07:29	1-2	.500	0-0	.000	0-0	.000	0	2	2	5.2	0	0	0	0	0	2	8.5
Minnesota	12/30/2023		08:08	1-1	1.000	0-0	.000	0-2	.000	0	4	4	5.1	1	0	0	0	0	2	8.0
Michigan St.	01/02/2024		05:24	0-1	.000	0-0	.000	0-0	.000	0	0	0	4.8	0	0	0	1	0	0	7.5
at Rutgers	01/05/2024		10:44	4-7	.571	0-0	.000	0-0	.000	1	3	4	4.8	1	0	1	2	0	8	7.5
at Purdue	01/10/2024		14:03	2-2	1.000	0-0	.000	2-2	1.000	0	3	3	4.6		1	2	1	0	6	7.4
Indiana	01/13/2024		10:47	2-3	.667	0-0	.000	0-0	.000	2	2	4	4.6	3	0	1	0	0	4	7.2
Wisconsin	01/16/2024	*	10:06	1-1	1.000	0-0	.000	0-0	.000	0	2	2	4.5	2	0	1	1	1	2	6.9
at Ohio St.	01/21/2024		01:31	0-0	.000	0-0	.000	0-0	.000	0	0	0	4.3	2	1	1	0	0	0	6.6
Nebraska	01/27/2024		06:42	1-1	1.000	0-0	.000	0-0	.000	0	1	1	4.1	0	1	0	0	1	2	6.4
at Northwestern	01/31/2024		03:07	0-1	.000	0-0	.000	0-0	.000	0	0	0	3.9	0	1	0	0	0	0	6.1
Penn St.	02/08/2024		00:09	0-0	.000	0-0	.000	0-0	.000	0	0	0	3.7	0	0	0	0	0	0	5.8
at Indiana	02/22/2024		01:15	0-0	.000	0-0	.000	0-0	.000	0	0	0	3.6	0	0	0	0	0	0	5.6
Illinois	02/25/2024		04:07	0-0	.000	0-0	.000	0-0	.000	1	0	1	3.5		0	2	1	0	0	5.4
at Minnesota	02/28/2024		01:16	0-0	.000	0-0	.000	0-0	.000	0	0	0	3.3	0	0	0	0	0	0	5.2
Ohio St.	03/03/2024		00:28	0-0	.000	0-0	.000	0-0	.000	0	0	0	3.2	0	0	0	0	0	0	5.0
vs Penn St.	03/08/2024		02:22	0-0	.000	0-0	.000	0-0	.000	0	1	1	3.1	1	0	0	0	0	0	4.8
vs Michigan	03/09/2024		04:34	0-2	.000	0-0	.000	0-0	.000	1	2	3	3.1	0	0	0	0	0	0	4.6
Holy Cross	03/23/2024		03:14	2-3	.667	0-0	.000	1-1	1.000	0	0	0	3.0	0	0	0	0	0	5	4.6
Totals		8	297:19	59-88	.670	0-0	.000	21-28	.750	27	64	91	3.0	41	9	26	18	8	139	4.6

Player Averages

P	Played	game	game	FG Pct	Pct	FT Pct	game	game	game	ratio	game	game
	30	9.9	4.6	67.0	0.0	75.0	3.0	0.3	0.9	0.3	0.3	0.6

Jingie Game riigiis		
Statistic	Value	
Points	19	vs FDU 11/06/23
Rebounds	11	vs Bowling Green 12/02/23
Assists	2	vs Bowling Green 12/02/23
Steals	1	15 times
Blocks	4	at Iowa St. 12/06/23
FG Made	7	vs FDU 11/06/23, vs Drake 11/19/23
FG Attempts	11	vs Drake 11/19/23
FT Made	5	vs Purdue 01/18/21, vs FDU 11/06/23
FT Attempts	7	vs Purdue Fort Wayne 11/24/23

				Field G	oals	3-Point		F-Throws		Rebounds									Scoi	ring
SEASO	N TEAM	GP-GS	MIN/AVG	FG-FGA	FG%	3FG-3FGA	3FG%	FT-FTA	FT%	OFF	DEF	TOT	AVG	PF-FO	Α	то	BLK	STL	PTS	AVG
2020-2	1 lowa	30-0	260/8.7	44-80	.550	0-0	.000	24-29	.828	21	42	63	2.1	47-0	3	15	16	5	112	3.7
2022-2	3 Iowa	13-0	43/3.3	10-21	.476	0-0	.000	2-2	1.000	1	7	8	0.6	3-0	2	4	2	2	22	1.7
2023-2	4 Iowa	30-8	297/9.9	59-88	.670	0-0	.000	21-28	.750	27	64	91	3.0	41-2	9	26	18	8	139	4.6
ТО	TAL	73-8	600/8.2	113-189	.598	0-0	.000	47-59	.797	49	113	162	2.2	91-2	14	45	36	15	273	3.7





@IOWAWBB BIOS

30 NCAA Tournaments | 16 Big Ten Titles | 10 Sweet 16s | 5 Elite Eights | 2 Final Fours

#44 Addi O'Grady



Center | 6-4 | Junior Aurora, Colo. | Grandview In 2021-22

- Earned Big Ten Freshman of the Week honors on Jan. 3 — her first Big Ten Weekly honor
- Recorded first career double-double against Evansville (Jan. 2) with 14 points and 12 rebounds
- Scored season-high points (16) against Wisconsin (Feb.
 3), shooting 7-for-9 from the field
- Recorded career-high four blocks vs. Nebraska (March 5)
- Made first NCAATournament appearance against Illinois State (March 18) with seven points, two rebounds and a steal
- · Named to Iowa's Dean's List

In 2022-23

 Had a season high six points and grabbed five rebounds against SE Louisiana (March 17)

2023-24 Game-by-Game

#44 O'GRADY, Addison

				Tot	al	3-Point	ers	Free th	nrows	F	Rebo	unds	;							
Opponent	Date	GS	MIN	FG-FGA	PCT	3FG-3FGA	PCT	FT-FTA	PCT	OFF	DEF	тот	AVG	PF	Α	то	BLK S	TL P	PTS	AVG
FDU	11/06/2023		20:25	4-9	.444	0-0	.000	1-3	.333	2	2	4	4.0	2	3	0	0	1	9	9.0
at UNI	11/12/2023		17:20	2-2	1.000	0-0	.000	3-4	.750	1	1	2	3.0	2	1	2	1	0	7	8.0
Kansas St.	11/16/2023		12:08	1-3	.333	0-0	.000	0-0	.000	1	3	4	3.3	2	0	0	1	1	2	6.0
Drake	11/19/2023		10:17	1-4	.250	0-0	.000	2-2	1.000	0	3	3	3.3	1	3	1	0	0	4	5.5
vs Purdue Fort Wayne	11/24/2023		08:19	2-2	1.000	0-0	.000	0-0	.000	0	2	2	3.0	1	0	1	2	0	4	5.2
vs FGCU	11/25/2023		13:21	2-3	.667	0-0	.000	0-0	.000	1	3	4	3.2	4	1	1	0	0	4	5.0
vs Kansas St.	11/26/2023		14:16	2-5	.400	0-0	.000	2-2	1.000	0	2	2	3.0	3	0	0	0	0	6	5.1
Bowling Green	12/02/2023		11:51	4-5	.800	0-0	.000	2-4	.500	2	1	3	3.0	1	1	0	0	0	10	5.8
at Iowa St.	12/06/2023		03:01	0-0	.000	0-0	.000	0-0	.000	0	1	1	2.8	0	0	0	0	0	0	5.1
at Wisconsin	12/10/2023		04:17	1-2	.500	0-0	.000	0-0	.000	0	0	0	2.5	1	1	1	0	0	2	4.8
vs Cleveland St.	12/16/2023		03:46	1-1	1.000	0-0	.000	0-0	.000	0	0	0	2.3	0	0	0	0	0	2	4.5
Loyola Chicago	12/21/2023		04:01	1-2	.500	0-0	.000	0-0	.000	0	1	1	2.2	0	0	1	0	0	2	4.3
Minnesota	12/30/2023		04:38	2-4	.500	0-0	.000	0-0	.000	1	1	2	2.2	2	0	0	0	0	4	4.3
Michigan St.	01/02/2024		03:21	0-0	.000	0-0	.000	0-0	.000	0	1	1	2.1	1	0	0	0	0	0	4.0
at Rutgers	01/05/2024		04:18	2-2	1.000	0-0	.000	1-3	.333	0	1	1	2.0	1	0	1	0	0	5	4.1
at Purdue	01/10/2024		02:25	2-2	1.000	0-0	.000	1-2	.500	0	0	0	1.9	0	0	0	0	0	5	4.1
Indiana	01/13/2024		04:37	0-2	.000	0-0	.000	0-0	.000	0	0	0	1.8	1	0	1	1	0	0	3.9
Wisconsin	01/16/2024		14:13	3-7	.429	0-0	.000	0-0	.000	2	1	3	1.8	3	1	1	2	0	6	4.0
at Ohio St.	01/21/2024		18:03	3-5	.600	0-0	.000	1-1	1.000	0	4	4	1.9	1	1	0	2	0	7	4.2
Nebraska	01/27/2024		07:50	1-3	.333	0-0	.000	1-2	.500	0	0	0	1.9	2	0	0	1	0	3	4.1
at Northwestern	01/31/2024		07:17	2-3	.667	0-0	.000	0-1	.000	0	2	2	1.9	5	0	1	0	0	4	4.1
at Maryland	02/03/2024		14:21	3-6	.500	0-0	.000	0-0	.000	2	5	7	2.1	1	0	0	0	0	6	4.2
Penn St.	02/08/2024		04:27	2-4	.500	0-0	.000	0-1	.000	0	0	0	2.0	0	0	0	0	0	4	4.2
at Nebraska	02/11/2024		05:48	2-4	.500	0-0	.000	0-0	.000	1	1	2	2.0	0	0	1	1	0	4	4.2
Michigan	02/15/2024		11:58	2-3	.667	0-0	.000	1-3	.333	1	1	2	2.0	3	1	1	1	1	5	4.2
at Indiana	02/22/2024		09:26	3-5	.600	0-0	.000	0-0	.000	0	1	1	2.0	3	1	1	0	0	6	4.3
Illinois	02/25/2024		04:44	1-3	.333	0-0	.000	0-0	.000	0	1	1	1.9	0	0	0	0	0	2	4.2
at Minnesota	02/28/2024		10:11	1-4	.250	0-0	.000	0-0	.000	2	2	4	2.0	2	0	1	0	0	2	4.1
Ohio St.	03/03/2024		07:03	1-1	1.000	0-0	.000	0-0	.000	0	0	0	1.9	0	0	0	0	0	2	4.0
vs Penn St.	03/08/2024		08:42	0-0	.000	0-0	.000	1-2	.500	1	0	1	1.9	1	0	0	0	0	1	3.9
vs Michigan	03/09/2024		09:39	4-4	1.000	0-0	.000	0-0	.000	0	0	0	1.8	1	0	0	2	0	8	4.1
vs Nebraska	03/10/2024		04:56	1-1	1.000	0-0	.000	0-0	.000	0	1	1	1.8	1	0	1	1	0	2	4.0
Holy Cross	03/23/2024		13:57	7-9	.778	0-0	.000	0-2	.000	2	3	5	1.9	4	0	3	1	0	14	4.3
West Virginia	03/25/2024		03:09	0-1	.000	0-0	.000	0-0	.000	0	0	0	1.9	0	0	0	0	0	0	4.2
Totals		0	298:05	63-111	.568	0-0	.000	16-32	.500	19	44	63	1.9	49	14	19	16	3 1	L42	4.2

Player Averages

Games Played	Minutes/ game	Points/ game	FG Pct	3FG Pct	FT Pct	Rebounds/ game	Assists/ game	Turnovers/ game	Assist/Turnover ratio	Steals/ game	Blocks/ game
34	8.8	4.2	56.8	0.0	50.0	1.9	0.4	0.6	0.7	0.1	0.5

Single Gaine High		
Statistic	Value	
Points	16	at Wisconsin 02/03/22
Rebounds	12	vs Evansville 01/02/22
Assists	3	vs FDU 11/06/23, vs Drake 11/19/23
Steals	2	vs Maryland 02/14/22, vs Michigan St. 12/05/21
Blocks	4	vs Nebraska 03/05/22
FG Made	7	at Wisconsin 02/03/22, vs Evansville 01/02/22, vs Holy Cross 03/23/24
FG Attempts	10	vs Evansville 01/02/22
3FG Made	1	vs Southern U. 11/07/22
3FG Attempts	3	vs Southern U. 11/17/21
FT Made	3	at UNI 11/12/23
FT Attempts	4	vs LSU 04/02/23, at UNI 11/12/23, vs Bowling Green 12/02/23

	Field						oals 3-Point			F-Throws			1100000								
SEAS	ON 1	ГЕАМ	GP-GS	MIN/AVG	FG-FGA	FG%	3FG-3FGA	3FG%	FT-FTA	FT%	OFF	DEF	TOT	AVG	PF-FO	Α	то	BLK	STL	PTS	AVG
2021-	-22	Iowa	32-0	319/10.0	58-109	.532	0-4	.000	15-19	.789	32	48	80	2.5	35-0	11	23	26	8	131	4.1
2022-	23	Iowa	32-0	179/5.6	28-45	.622	1-1	1.000	8-16	.500	14	31	45	1.4	17-0	5	8	10	2	65	2.0
2023-	24	Iowa	34-0	298/8.8	63-111	.568	0-0	.000	16-32	.500	19	44	63	1.9	49-1	14	19	16	3	142	4.2
T	ОТА	L	98-0	796/8.1	149-265	.562	1-5	.200	39-67	.582	65	123	188	1.9	101-1	30	50	52	13	338	3.4





@IOWAWBB BIOS

30 NCAA Tournaments | 16 Big Ten Titles | 10 Sweet 16s | 5 Elite Eights | 2 Final Fours

#45 Hannah Stuelke



Forward | 6-2 | Sophomore Cedar Rapids, Iowa. | Washington In 2022-23

- · Led all freshmen in minutes this year
- 2022-23 Big Ten Sixth Player of the Year
- Scored a career-high 17 points and grabbed 9 rebounds against Northwestern (Jan. 11).
- Registered her first career double-double with 11 points and a career-high 10 rebounds.
- · Had scored in double digits 11 times this year.
- Grabbed a career-high 13 rebounds against No. 2 Ohio State (Jan. 23)

In 2023-24

- Was named to the WBCA Ann Meyers-Drysdale Starting Five of the Week on Feb. 13, 2024.
- The 47-point performance was the third-most points scored by an Iowa women's basketball player in school history.
 It is the second-most points ever scored in Carver-Hawkeye Arena history.
- Was also named the to the Big Ten Honor Roll on Feb. 12,
- Broke school record for free throw attempts and CHA record for FG made against Penn State (2/8).
- Netted 10+ points in 22 games this season and 20+ points seventh times in her career.
- Made first career start against FDU. She finished with 22 points and nine rebounds.
- Registered her second double-double of the season and third of her career against West Virginia (3/25).

2023-24 Game-by-Game

#45 STUELKE, Hannah

				Tota	ı	3-Pointers		Free throws			Rebo	unds								
Opponent	Date	GS	MIN	FG-FGA	PCT	3FG-3FGA	PCT	FT-FTA	PCT	OFF	DEF	TOT	AVG	PF	Α	то	BLK	STL	PTS	AVG
FDU	11/06/2023	*	18:34	9-10	.900	1-2	.500	3-3	1.000	4	5	9	9.0	0	2	2	0	2	22	22.0
vs Virginia Tech	11/09/2023	*	17:20	6-8	.750	0-0	.000	0-0	.000	1	3	4	6.5	5	0	2	0	1	12	17.0
at UNI	11/12/2023	*	11:55	6-9	.667	1-1	1.000	3-5	.600	3	4	7	6.7	3	1	2	1	0	16	16.7
Kansas St.	11/16/2023	*	33:28	4-6	.667	0-0	.000	1-1	1.000	3	8	11	7.8	1	1	4	0	0	9	14.8
Drake	11/19/2023	*	13:02	2-3	.667	0-0	.000	0-0	.000	1	0	1	6.4	2	1	1	0	1	4	12.6
vs Purdue Fort Wayne	11/24/2023	*	16:08	6-10	.600	0-0	.000	1-1	1.000	3	5	8	6.7	1	0	1	0	1	13	12.7
at Iowa St.	12/06/2023		13:25	1-4	.250	1-2	.500	2-2	1.000	4	2	6	6.6	3	0	1	0	0	5	11.6
at Wisconsin	12/10/2023		26:15	8-16	.500	0-0	.000	5-8	.625	1	2	3	6.1	0	3	0	0	2	21	12.8
vs Cleveland St.	12/16/2023		16:59	6-9	.667	0-0	.000	5-6	.833	6	7	13	6.9	1	1	0	0	2	17	13.2
Loyola Chicago	12/21/2023	*	25:44	9-15	.600	0-0	.000	2-6	.333	4	4	8	7.0	3	0	2	0	1	20	13.9
Minnesota	12/30/2023	*	22:55	9-10	.900	0-0	.000	1-3	.333	2	6	8	7.1	2	1	1	0	0	19	14.4
Michigan St.	01/02/2024	*	31:15	7-11	.636	0-0	.000	1-4	.250	5	3	8	7.2	1	1	0	0	3	15	14.4
at Rutgers	01/05/2024	*	22:19	5-8	.625	0-0	.000	0-1	.000	2	5	7	7.2	2	4	0	1	0	10	14.1
at Purdue	01/10/2024	*	23:32	5-9	.556	0-0	.000	0-1	.000	2	4	6	7.1	3	2	2	2	0	10	13.8
Indiana	01/13/2024	*	23:17	2-4	.500	0-1	.000	1-1	1.000	1	4	5	6.9	2	4	2	0	0	5	13.2
at Ohio St.	01/21/2024	*	21:30	4-12	.333	0-0	.000	2-5	.400	4	3	7	6.9	5	2	0	0	1	10	13.0
Nebraska	01/27/2024	*	23:39	2-4	.500	1-1	1.000	2-2	1.000	0	4	4	6.8	4	0	2	0	3	7	12.6
at Northwestern	01/31/2024	*	23:31	6-9	.667	0-0	.000	5-8	.625	2	7	9	6.9	1	2	0	0	0	17	12.9
at Maryland	02/03/2024	*	25:39	4-8	.500	0-0	.000	1-2	.500	6	2	8	6.9	3	2	1	0	1	9	12.7
Penn St.	02/08/2024	*	31:45	17-20	.850	0-0	.000	13-21	.619	5	4	9	7.1	3	1	1	1	1	47	14.4
at Nebraska	02/11/2024	*	34:12	7-11	.636	0-1	.000	1-4	.250	1	5	6	7.0	4	1	4	2	2	15	14.4
Michigan	02/15/2024	*	27:08	4-6	.667	0-0	.000	5-8	.625	3	2	5	6.9	5	2	1	0	1	13	14.4
at Indiana	02/22/2024	*	29:19	4-9	.444	0-0	.000	2-4	.500	1	5	6	6.9	2	1	2	1	2	10	14.2
Illinois	02/25/2024	*	30:07	9-12	.750	0-0	.000	2-3	.667	5	4	9	7.0	3	1	4	1	0	20	14.4
at Minnesota	02/28/2024	*	21:55	3-4	.750	0-0	.000	0-0	.000	1	2	3	6.8	3	1	3	0	0	6	14.1
Ohio St.	03/03/2024	*	32:29	9-12	.750	0-0	.000	5-8	.625	6	3	9	6.9	3	2	5	1	0	23	14.4
vs Penn St.	03/08/2024	*	27:13	1-5	.200	0-0	.000	6-6	1.000	2	3	5	6.8	2	0	2	0	0	8	14.2
vs Michigan	03/09/2024	*	17:14	7-7	1.000	0-0	.000	2-2	1.000	0	3	3	6.7	3	0	1	0	0	16	14.3
vs Nebraska	03/10/2024	*	40:04	11-18	.611	0-0	.000	3-5	.600	2	7	9	6.8	4	2	2	2	1	25	14.6
Holy Cross	03/23/2024	*	10:10	0-2	.000	0-0	.000	0-0	.000	2	0	2	6.6	2	0	1	0	0	0	14.1
West Virginia	03/25/2024	*	36:48	3-6	.500	0-0	.000	6-9	.667	5	6	11	6.7	3	0	4	4	0	12	14.1
Totals		28	748:52	176-277	.635	4-8	.500	80-129	.620	87	122	209	6.7	79	38	53	16	25	436	14.1

Player Averages

Games Played	Minutes/ game	Points/ game	FG Pct	3FG Pct	FT Pct	Rebounds/ game	Assists/ game	Turnovers/ game	Assist/Turnover ratio	Steals/ game	Blocks/ game
31	24.2	14.1	63.5	50.0	62.0	6.7	1.2	1.7	0.7	0.8	0.5

Statistic	Value	
Points	47	vs Penn St. 02/08/24
Rebounds	13	at Ohio St. 01/23/23, vs Cleveland St. 12/16/23
Assists	4	at Rutgers 01/05/24, vs Indiana 01/13/24
Steals	3	vs Michigan St. 01/02/24, vs Nebraska 01/27/24
Blocks	4	vs West Virginia 03/25/24
FG Made	17	vs Penn St. 02/08/24
FG Attempts	20	vs Penn St. 02/08/24
3FG Made	1	5 times
3FG Attempts	2	vs Southern U. 11/07/22, vs FDU 11/06/23, at Iowa St. 12/06/23
FT Made	13	vs Penn St. 02/08/24
FT Attempts	21	vs Penn St. 02/08/24

				Field G	oals	3-Point		F-Throws			Rebo	unds							Scoring		
SEASON	TEAM	GP-GS	MIN/AVG	FG-FGA	FG%	3FG-3FGA	3FG%	FT-FTA	FT%	OFF	DEF	TOT	AVG	PF-FO	Α	то	BLK	STL	PTS	AVG	
2022-23	Iowa	37-0	481/13.0	100-164	.610	1-6	.167	40-87	.460	49	95	144	3.9	60-0	21	41	5	18	241	6.5	
2023-24	Iowa	31-28	749/24.2	176-277	.635	4-8	.500	80-129	.620	87	122	209	6.7	79-3	38	53	16	25	436	14.1	
тот	AL	68-28	1230/18.1	276-441	.626	5-14	.357	120-216	.556	136	217	353	5.2	139-3	59	94	21	43	677	10.0	

