

2020 MIAMI BASEBALL GAME NOTES

Contact: David Villavicencio • Miami Athletic Communications • 5821 San Amaro Drive • Coral Gables, FL 33146

Website: HurricaneSports.com • Facebook • Twitter • Instagram: @CanesBaseball

Home to Four National Championships (1982, 1985, 1999, 2001) and 46 NCAA Postseason Appearances

MIDWEEK INFORMATION

Dates: Wednesday, February 19, 2020

Game Time (ET): 6:00 p.m.

Site: Coral Gables, Fla. | Mark Light Field (3,771)

TV: ACC Network Extra (all home games)

Student Radio: WVUM 90.5 FM | WVUM.org (all games)

Twitter Updates: @CanesBaseball / @MiamiHurricanes

Live Stats: HurricaneSports.com **Postgame Recap:** HurricaneSports.com

Series History: Miami leads, 2-0 Coral Gables: Miami leads, 1-0 Neutral Site: Miami leads, 1-0

First Meeting: May 28, 1994 - Miami won, 4-1 Last Meeting: June 2, 2007 - Miami won, 8-7

Streak: Miami, two wins

#1 MIAMI 3-0, 0-0 ACC

2019: 41-20, 18-12 ACC (second place, Coastal) **Last Game:** Feb. 16, 2020 (Coral Gables, Fla.)

13-6 win, vs. Rutgers

Head Coach: Gino DiMare (Miami, 1992)
DI Career: 44-20 (second season)
at Miami: 44-20 (first season)

vs. Kent State: 0-0

Proj. Starter: FR RHP **Alex McFarlane** (0-0, 0.00 ERA)

KENT STATE

2019: 30-24, 17-8 MAC (3rd place, MAC) **Last Game:** Feb. 16, 2020 (Port Charlotte, Fla.)

11-3 win, vs. St. Joseph's

2-1, 0-0 MAC

Head Coach: Jeff Duncan (Arizona State, 2000)

DI Career: 220-120 (8th season) **at Kent State:** 220-120 (8th season)

Twitter: @KentStBaseball

Proj. Starter: SR RHP Zach Schultz (0-0, 0.00 ERA)



GAME 4

CORAL GABLES, Fla. (Alex Rodriguez Park at Mark Light Field)



1 MIAMI HURRICANES (3-0, 0-0 ACC)

Head Coach: Gino DiMare (Miami, 1992)

Career Division | Record: 44-20 (second season) | Record at Miami: 44-20 (second season)



KENT STATE GOLDEN FLASHES (2-1, 0-0 MAC)

Head Coach: Jeff Duncan (Arizona State, 2000)

Career Division | Record: 220-120 (8th season) | Record at Kent State: 220-120 (8th season)

MIDWEEK STORY LINES & NEWS


- After sweeping Rutgers on Opening Weekend, the Canes will host Kent State their first midweek game of the season.
- · Wednesday's game marks the first regular season meeting between the Canes and Golden Flashes after two postseason tilts.
- Miami was 10-3 in midweek games in 2019 after struggling in those games the prior two years (3-8 in '18, 8-6 in 17').
- The Hurricanes climbed in the rankings after opening weekend, reaching as high as No. 1 in the D1 Baseball Top 25.
 The Canes, who finished 41-20 a season ago, added a recruiting class ranked first in the ACC by Baseball America to a
- group of 22 returning players from a 2019 team that returned to the NCAA tournament for the 46th time.

 Freshman RHP **Alex McFarlane** will make his first career start Wednesday opposite Kent State RHP **Zach Schultz**.
- Sophomore captain Adrian Del Castillo leads all returning hitters in hits (.303), doubles (22) and runs batted in (72).
- Del Castillo is one of five Hurricanes that were named Preseason All-America in 2020. The catcher was joined by fellow team captain and RHP Brian Van Belle, 1B Alex Toral, 3B Raymond Gil and RHP Slade Cecconi as preseason honorees.
- Miami returns nine hitters who made at least 26 starts a year ago, while four returning hitters started all 61 games.
- Miami has qualified for the College World Series 25 times the second-most of any program nationwide, trailing only Texas (36). The Hurricanes' four national championships (1982, 1985, 1999, 2001) are tied for fifth-most all-time.

PROJECTED STARTERS



Kent State: RHP **Zach Schultz** 0-0, 0.00 ERA, 3.0 IP



Miami: RHP **Alex McFarlane** 0-0, 0.00 ERA, 2.0 IP

POTENTIAL STARTING LINEUP											
Pos.	#	Player	AVG	AB	R	Н	2B	3B	HR	RBI	SB-SBA
С	44	Adrian Del Castillo	.556	9	3	5	1	0	2	6	0-0
1B	30	Alex Toral	.125	8	2	1	0	0	0	1	0-0
2B	13	Tyler Paige	.125	8	0	1	0	0	0	1	0-0
SS	27	Anthony Vilar	.417	12	3	5	1	0	0	3	1-1
3B	16	Raymond Gil	.273	11	2	3	2	0	0	0	0-1
LF	28	Jordan Lala	.182	11	1	2	0	0	0	0	0-2
CF	51	Tony Jenkins	.400	10	3	4	1	0	0	0	1-2
RF	43	Gabe Rivera	.444	9	2	4	0	0	1	5	0-1
DH	10	JP Gates	.400	10	2	4	0	0	1	2	0-0
C/OF	36	Jared Thomas	.000	2	3	0	0	0	0	0	0-0
INF	38	Luis Tuero	.000	1	1	0	0	0	0	0	0-0
OF	35	Chad Crosbie	.500	2	0	1	1	0	0	0	0-0



EBRUAR' DATE FEB 8 FEB. 14 FEB. 15 FEB. 16 FEB. 19 FEB. 21	DAY Saturday	OPPONENT	TIME / RESUL
EB 8 EB. 14 EB. 15 EB. 16 EB. 19	Saturday		TIME / RESUL
EB. 14 EB. 15 EB. 16 EB. 19			
EB. 15 EB. 16 EB. 19		ALUMNI GAME (EXH.)	W, 3-
EB. 16 EB. 19	Friday	RUTGERS	W, 2-
EB. 19	Saturday	RUTGERS	W, 8-
EB. 19	Sunday	RUTGERS	W, 13-
	Wednesday	KENT STATE	6 p.m
	Friday	FLORIDA	7 p.m
EB. 22	Saturday	FLORIDA	7 p.m
EB. 23		FLORIDA	
	Sunday	USF	1 p.m
EB. 26	Wednesday		3 p.m
EB. 28 EB. 29	Friday Saturday	TOWSON TOWSON	7 p.m 7 p.m
MARCH (0-	-0)		
DATE	DAY	OPPONENT	TIME / RESUL
MAR. 1	Sunday	TOWSON	12 p.m
Mar. 4	Wednesday	at FAU	6:30 p.m
MAR. 6	Friday	PITTSBURGH*	3 p.m
MAR. 7	Saturday	PITTSBURGH*	7 p.m
MAR. 8	Sunday	PITTSBURGH*	1 p.m
/lar. 11	Wednesday	at UCF	6 p.m
Mar. 13	Friday	at Virginia Tech*	4 p.m
Mar. 14	Saturday	at Virginia Tech*	3 p.m
Mar. 15	Sunday	at Virginia Tech*	1 p.m
MAR. 17	Tuesday	LAFAYETTE COLLEGE	6 p.m
MAR. 18	Wednesday	FIU	6 p.m
MAR. 20	Friday	VIRGINIA*	7 p.m
WAR. 20		VIRGINIA*	
	Saturday		7 p.m
MAR. 22	Sunday	VIRGINIA*	1 p.m
MAR. 24	Tuesday	FAU	6 p.m
Mar. 27	Friday	at Duke*	<u>7</u> p.m
Mar. 28	Saturday	at Duke*	7 p.m
Var. 29	Sunday	at Duke*	4 p.m
APRIL (0-0 DATE Apr. 1	DAY Wednesday	OPPONENT at FIU	TIME / RESUL 7 p.m
Apr. 3	Friday	at Notre Dame*	7 p.m
Apr. 4	Saturday	at Notre Dame*	2 p.m
Apr. 5	Sunday	at Notre Dame*	1 p.m
APR. 7	Tuesday	FGCU	6 p.m
APR. 8	Wednesday	BETHUNE-COOKMAN	6 p.m
APR. 10	Friday	NORTH CAROLINA*	7 p.m
APR. 11	Saturday	NORTH CAROLINA*	7 p.m
APR. 12	Sunday	NORTH CAROLINA*	1 p.m
APR. 15	Wednesday	FAU	7 p.m
APR. 17		LOUISVILLE*	
APR. 17 APR. 18	Friday	LOUISVILLE*	7 p.m
	Saturday		7 p.m
APR. 19	Sunday	LOUISVILLE*	1 p.n
Apr. 21	Tuesday	at FGCU	<u>6</u> p.m
Apr. 24	Friday	at Florida State*	7 p.n
Apr. 25	Saturday	at Florida State*	8 p.m
Apr. 26	Sunday	at Florida State*	2:30 p.m
MAY (0-0)			
DATE	DAY	OPPONENT	TIME / RESUL
/IAY 1	Friday	PRINCETON	7 p.n
/IAY 2	Saturday	PRINCETON	7 p.m
MAY 3	Sunday	PRINCETON	1 p.n
MAY 6	Wednesday	UCF	6 p.m
MAY 8	Friday	CLEMSON*	7 p.m
MAY 9	Saturday	CLEMSON*	7:30 p.m
MAY 10	Sunday	CLEMSON*	4 p.m
MAY 12	Tuesday	FGCU	7 p.n
/lay 14	Thursday	at Georgia Tech*	4 p.m
May 15	Friday	at Georgia Tech*	7 p.n
Иау 16	Saturday	at Georgia Tech*	12 p.m
May 19-24	Tuesday-Sunday	ACC Tournament (Charlott	e, N.C.) TB
Home games indicates At indicates g	, ,	ight Field in Coral Gables, Fla. me IThe Ticket	e, N.C.) TB

All home games carried on ACC Network Extra

UNIVERSITY INFORMATION

Location	Coral Gables, Fla.
Enrollment	17,348
Founded	1925
Nickname	Hurricanes
Colors	Orange (PMS 1665), Green (PMS 3435) and White
President	Dr. Julio Frenk
Athletics Director	Blake James
Conference	Atlantic Coast Conference
Stadium / Capacity	Alex Rodriguez Park at Mark Light Field / 3,771
Ticket Office Phone	305-284-2263

BASEBALL COACHING / SUPPORT STAFF

Head Coach	Gino DiMare
Record at Miami	44-20 (second season)
Career Overall Record	44-20 (second season)

Associate Head Coach / Pitching
Assis. Coach / Recruiting / Catchers
Assistant Coach / Infielders
J.D. Arteaga (Miami, 2002)
Norberto Lopez (Nova Southeastern, 1999)
Matt Cleveland (Nova Southeastern, 2001)

Strength & Conditioning CoachH.R. Powell (Montclair State, 2013)Athletic TrainerBrandon Platt (Franklin College, 2010)Physical TherapistJulian Rivera (3rd season, Ithaca College '13)Director of Baseball Operations / CampsRobert "G.M." McDaniel (FIU, 2003)Director of Player DevelopmentJonathan Anderson (1st season, Duke, '07)

PROGRAM HISTORY

First Year of Baseball	1940
All-Time Program Record	2,644-1,102-18 (.702)
College World Series Appearances / Las	t 25 / 2016
College World Series Record	48-42 (.533)
NCAA Regional Appearances/ Last	46 / 2019
NCAA Regional Record	127-46 (.734)
NCAA Super Regional Appearances / La	st 12 / 2016
NCAA Super Regional Record	18-11 (.621)
Last Postseason Opponent	Mississippi State / 2019
	Starkville Regional Final (Starkville, Miss.)
Docult	Loct 2-5

POSTSEASON HISTORY

National Championships: 4 (1982, 1985, 1999, 2001)

College World Series Appearances: 25 (1974, 1978, 1979, 1980, 1981, 1982, 1984, 1985, 1986, 1988, 1989, 1992, 1994, 1995, 1996, 1997, 1998, 1999, 2001, 2003, 2004, 2006, 2008, 2015, 2016)

Super Regional Appearances: 12 (1999, 2000, 2001, 2002, 2003, 2004, 2005, 2006, 2008, 2010, 2015, 2016)


Super Regional Titles: 8 (1999, 2001, 2003, 2004, 2006, 2008, 2015, 2016)

NCAA Regional Appearances: 46 (1971, 1973, 1974, 1975, 1976, 1977, 1978, 1979, 1980, 1981, 1982, 1983, 1984, 1985, 1986, 1987, 1988, 1989, 1990, 1991, 1992, 1993, 1994, 1995, 1996, 1997, 1998, 1999, 2000, 2001, 2002, 2003, 2004, 2005, 2006, 2007, 2008, 2009, 2010, 2011, 2012, 2013, 2014, 2015, 2016, 2019)

NCAA Regional Titles: 29 (1974, 1978, 1979, 1980, 1981, 1982, 1984, 1985, 1986, 1988, 1989, 1992, 1994, 1995, 1996, 1997, 1998, 1999, 2001, 2002, 2003, 2004, 2005, 2006, 2008, 2010, 2015, 2016)









2020 UNIVERSITY OF MIAMI BASEBALL ROSTER

NO.	NAME	POS.	B/T	HT.	WT.	CL.	HOMETOWN / PREVIOUS SCHOOL
0	Mykanthony Valdez	INF/OF	R/R	6-1	226	Fr.	Davie, Fla. / Calvary Christian
2	Freddy Zamora	INF	R/R	6-1	189	Jr.	Miami, Fla. / Miami Killian
7	Christopher McMahon	RHP	RHP	6-2	217	Jr.	West Chester, Pa. / West Chester Bayard Rustin
9	Josh Lauck	INF	R/R	6-1	215	Jr.	Saratoga, Calif. / Mission College / Saint Francis
10	JP Gates	LHP/UT	L/L	6-1	222	So.	Brooksville, Fla. / Nature Coast
13	Tyler Paige	INF	R/R	5-8	179	Jr.	Miami, Fla. / Westminster Christian
14	Carson Palmquist	LHP	L/L	6-3	180	Fr.	Fort Myers, Fla. / Riverdale
16	Raymond Gil	INF	R/R	6-0	209	Jr.	Miami, Fla. / Gulliver Prep
17	Spencer Bodanza	LHP	L/L	6-1	192	Jr.	Tampa, Fla. / Hillsborough CC / Alonso
18	Alex McFarlane	RHP	R/R	6-4	186	Fr.	St. Thomas, U.S. Virgin Islands / Habersham Central
19	Alex Munroe	LHP	L/L	5-10	208	Fr.	Clermont, Fla. / Ridge Community
21	Slade Cecconi	RHP	R/R	6-4	219	So.	Oviedo, Fla. / Trinity Prep
22	Albert Maury, Jr.	RHP	R/R	6-2	192	R-Jr.	Miami, Fla. / Belen Jesuit
27	Anthony Vilar	INF	L/R	5-10	190	So.	Miami, Fla. / Westminster Christian
28	Jordan Lala	OF	L/R	5-10	174	So.	Tampa, Fla. / Steinbrenner
30	Alex Toral	INF	L/L	6-1	229	Jr.	Davie, Fla. / Archbishop McCarthy
31	Isaac Quinones	С	R/R	5-9	198	Jr.	Pembroke Pines, Fla. / West Broward
32	Alex Ruiz	RHP	R/R	6-1	208	R-So.	Miami, Fla / Westminster Christian
35	Chad Crosbie	OF	L/R	5-10	183	Sr.	Mission Viejo, Calif. / Saddleback J.C. / Trabuco Hills
36	Jared Thomas	C/OF	L/R	6-0	181	Fr.	Lakewood, Calif. / Orange Lutheran
37	Daniel Labrador	С	R/R	6-0	219	Fr.	Miami, Fla. / TERRA
38	Luis Tuero	INF	L/R	5-11	184	R-Fr.	Hialeah, Fla. / Monsignor Pace
40	Austin Pollak	INF	R/R	5-9	180	So.	Miami, Fla. / Miami Country Day
41	Chet Moore	OF	R/R	5-8	183	So.	Hattiesburg, Miss. / Satellite Beach
43	Gabe Rivera	OF	R/R	5-11	215	Jr.	Miami, Fla. / Miami Killian
44	Adrian Del Castillo	С	L/R	5-11	208	So.	Miami, Fla. / Gulliver Prep
47	Tyler Keysor	RHP	R/R	6-5	224	Sr.	Windermere, Fla. / Eastern Florida State College / Olympia
51	Tony Jenkins	OF	R/R	6-0	181	Jr.	Rockledge, Fla. / Holy Trinity Episcopal
52	Jake Garland	RHP	R/R	6-4	232	Fr.	Jupiter, Fla. / Jupiter
53	Brian Van Belle	RHP	R/R	6-2	187	R-Sr.	Pembroke Pines, Fla. / Broward College / Archbishop McCarthy
61	Yordani Carmona	LHP	L/L	6-0	207	Fr.	Hialeah, Fla. / Monsignor Pace
99	Daniel Federman	RHP	L/R	6-0	209	Jr.	Pembroke Pines, Fla. / Archbishop McCarthy

COACHING STAFF

Head Coach: 6 Gino DiMare (2nd season, 21st season at Miami, Miami '92) Associate Head Coach / Pitching: 33 J.D. Arteaga (18th season, Miami '97)

Assistant Coach / Recruiting Coordinator / Catchers / Hitters: 8 Norberto Lopez (5th season, Nova Southeastern '99)

Assistant Coach / Infielders: 39 Matt Cleveland (1st season, Nova Southeastern, '01)

SUPPORT STAFF

Director of Baseball Operations: Robert "GM" McDaniel (20th season, FIU '03) Director of Player Development: Jonathan Anderson (1st season, Duke, '07)

Athletic Trainer: H.R. Powell (5th season, Montclair State '13) Athletic Trainer: Brandon Platt (1st season, Franklin College '10) Physical Therapist: Julian Rivera (3rd season, Ithaca College '13) Athletics Communications: David Villavicencio (2nd season, Miami '09)

PRONUNCIATION GUIDE

PLAYERS

0 Mykanthony Valdez - MIKE-ANTHONY

9 Josh Lauck - Pronounced like "Loud" with a K at the end

18 Alex McFarlane - Mick-Far-Lin 21 Slade Cecconi - SIH-co-nee 22 Albert Maury, Jr. - MAOW-ree

27 Anthony Vilar - VIH-lar 28 Jordan Lala - Lah-Lah

PLAYERS

31 Isaac Quiñones - KEEN-voh-nez

32 Alex Ruiz - Roo-eez

38 Luis Tuero - TWEAR-oh

44 Adrian Del Castillo - Del Cas-TEE-yoh

47 Tyler Keysor - KY-zurr

61 Yordani Carmona - Yor-DAH-nee

COACHES

6 Gino DiMare - dih-MARR-ee 33 J.D. Arteaga - are-tee-AH-guh







GINO DIMARE

HEAD COACH

THE HURRICANES' SKIPPER

UM Associate Head Coach 2011-2018 UM Assistant Head Coach 2008 UM Assistant Coach 1998-2007 UM Outfielder 1989-92



Gino DiMare became the ninth head baseball coach in University of Miami history prior to the 2019 season.

DiMare previously served as associate head coach in charge of hitting, as well as the baseball program's recruiting coordinator. Overall, 2018 marked DiMare's 19th year as a member of the Hurricanes baseball staff. DiMare rejoined the University of Miami baseball program after three years away from the program in 2011. Prior to his exit in 2008, DiMare served as the Canes recruiting coordinator and hitting coach over his final nine seasons. He held the title of assistant head coach during the 2008 season - a year the Canes won the Atlantic Coast Conference championship before advancing to the College World Series.

Miami had an impressive first season under his tutelage, winning 41 games and returning to the NCAA postseason for the first time since 2016. The Canes earned the 46th postseason berth in program history and reached the Starkville Regional final before falling to No. 6 Mississippi State. The Hurricanes went 18-12 in ACC play in 2019, winning seven conference series and turning in their best conference record since 2016.

Four Canes were named All-ACC, as redshirt sophomore Michael Amditis, freshman Adrian Del Castillo and redshirt junior Brian Van Belle were selected to the All-ACC Second Team, while sophomore Raymond Gil was named to the All-ACC Third Team. Del Castillo was also one of 12 players picked for the 2019 ACC All-Freshman Team and earned Freshman All-America honors from Baseball America, D1 Baseball, Collegiate Baseball Newspaper and Perfect Game.

The 2019 Canes hit an ACC-best 85 home runs on the season, the most since Miami hit 106 in 2010. First baseman Alex Toral smashed a conference-leading 24 home runs on the season that ranked third in Division I and moved him into a tie with Yonder Alonso for the second-most home runs by a Hurricane in a single season.

Twelve different Hurricanes hit at least one home run in 2019, sparking an explosion of power from the Miami bats that matched the 2018 season home run total of 23 after just 15 games in 2019. The Canes' 85 homers were more than the combined team home run total of 58 from the previous two seasons (35 in 2017 and 23 in 2018).

The Hurricanes qualified for their second straight College World Series berth and 25th in program history in 2016. Under DiMare's guidance as hitting coach, five field players (Zack Collins - first round, Willie Abreu - sixth round, Brandon Lopez - 10th round, Jacob Heyward - 18th round, Johnny Ruiz - 28th round) were selected in the 2016 MLB First-Year Player Draft. Collins was named a first-team All-American by several publications, and became Miami's first first-round draft pick since Yasmani Grandal in 2010 when he was selected by the Chicago White Sox with the No. 10 overall pick.

In 2015, DiMare guided the Hurricanes to the No. 1 national ranking in offense. Miami scored 547 runs over the season, which ranked first nationally at an average of 8.16 runs per game. Miami's offense, which ranked No. 7 nationally in batting average (.307) and No. 2 in on-base percentage (.417), led the way to the team's 24th College World Series appearance in program history and second straight ACC Coastal Division title.

DiMare's impact on the program was felt immediately upon his return in 2012, as the first recruiting class under his watch was ranked among the top 10 by two national publications. Miami's incoming 2012 freshman class was ranked No. 10 by Baseball America, its first top-10 ranking from BA since 2006, and No. 9 by Collegiate Baseball. One of those newcomers, third baseman David Thompson, earned Freshman All-America honors from Perfect Game following the conclusion of the 2013 season.

Previously, DiMare helped recruit and coach players such as Yonder Alonso, Ryan Braun, Jon Jay, Gaby Sanchez, Danny Valencia and Jemile Weeks - all of whom have reached the big leagues in recent years. DiMare's accomplishments on the recruiting scene during his nine years in the capacity of recruiting coordinator are as impressive as the Hurricanes' annual postseason results. His 2001 class was rated among the top five nationally and his 2003 class was ranked among the top 15 nationally.



UM's 2008 recruiting class, which was targeted primarily by DiMare, was ranked second by Collegiate Baseball and fifth by Baseball America prior to the 2007 season. That includes Braun, the 2005 ACC Player of the Year and Cesar Carrillo, the ACC's Pitcher of the Year that same season. Braun and Carrillo were also Miami's two first-round draft picks in 2005. DiMare has also kept Florida's top talent home, including 2006 first-round pick Chris Perez (Holmes Beach) and second-round pick Jay (Miami).


DiMare's offensive teams also proved to be some of the best in the history of the Hurricanes program. UMiami's offense ranked among the top 10 in school history in eight of DiMare's nine seasons as the club's hitting instructor. The 2005 team hit .321, the seventh-best team batting average in school history and the 2004 squad finished the season with a .330 batting average, which ranks fourth in school history. UM's .310 average in 2006 was only bested by five teams that were not under the guidance of DiMare, dating back 62 years.

The 1999 Hurricanes posted the third-best batting average in school history with a .333 mark, while the 2000 team finished with a .323 batting average that ranks sixth all time. Miami batted .315 in 2003 and .314 in 2002 (10th). The 2008 team that advanced to the College World Series and spent much of the season atop the national collegiate baseball polls finished the year hitting at a school eighth-best .320 average, while also ranking tied for second in home runs (106), fourth in slugging percentage (.541), eighth in total bases (1,202) and RBI (517), tied for ninth in doubles (135) and 10th in hits (711).

DiMare has long been associated with the Miami baseball program. First, he was a fan as a kid growing up in South Florida. Then, DiMare was a player for the Hurricanes following a stellar career at Miami Westminster Christian. He was a standout outfielder for the Canes from 1989-92, with a career batting average of .290. He currently ranks among UM's leaders in career games played (243), career stolen bases (93) and total sacrifices (36). In 1991, DiMare led the Hurricanes with a .353 batting average.

Following his career in Coral Gables, he was signed as a free agent by the Boston Red Sox. He played the 1992-93 seasons in the Red Sox minor league system in Winter Haven and Ft. Lauderdale. Upon returning to Miami, DiMare spent the 1996 season as an assistant coach at Westminster - the 1996 High School National Champions. DiMare then returned to UM in 1997 and was a volunteer coach for three seasons, in charge of outfielders and base running.

DiMare currently resides in Miami with his wife Denise and four daughters: Nicolette. Gianna. Giselle and Gina.





L

MIDWEEK NEWS & NOTES

CANES KICK OFF MIDWEEK SLATE VS. KENT ST.

- After sweeping **Rutgers** on Opening Weekend, the Canes will host **Kent State** their first midweek game of the season.
- Wednesday's game marks the first regular season meeting between the Canes and Golden Flashes after two postseason tilts won by The U: 4-1 in 1994 and 8-7 in 2007.
- **Miami** was 10-3 in midweek games in 2019 after struggling in those games the prior two years (3-8 in '18, 8-6 in 17').
- Kent State opened the season with a 2-1 showing, dropping their season opener to lowa, 3-1, before beating Indiana State in 10 innings, 4-3, and St. Joseph's, 11-3.
- Freshman right-hander **Alex McFarlane** (0-0, 0.00 ERA, 2 IP) will make his first career start opposite Kent State senior right-hander **Zach Schultz** (0-0, 0.00 ERA, 3 IP).

CANES CLIMB TO #1 IN RANKINGS

- Miami rose in all the polls after an opening week sweep of Rutgers, reaching as high as No. 1 in the D1 Baseball Top 25.
- The Hurricanes jumped up two spots to No. 1 in the D1 Baseball Top 25 and moved up two places to No. 3 by Baseball America.
- Miami rose two spots to No. 2 in Collegiate Baseball's poll and climbed one spot to No. 6 in the Perfect Game Top 25.
- The Canes made their biggest move of the week in the NCBWA poll, vaulting three spots to No. 2.
- The Hurricanes began the 2020 season as a consensus top 10 team, ranked as high as No. 3 by D1 Baseball.
- The Canes entered the 2020 season with multiple top-5 preseason rankings for the first time since 2007.

DEL CASTILLO NAMED ACC POTW

- The University of Miami's **Adrian Del Castillo** received the first ACC Player of the Week award of the 2020 season.
- Del Castillo came through repeatedly during opening weekend with three game-winning hits in Miami's sweep of visiting Rutgers. He batted .556 for the series with a double, two homers, three runs scored and six RBI.

UM SWEEPS RUTGERS ON OPENING WEEKEND

- The Hurricanes opened the season with a sweep of Rutgers, taking all three games from the Scarlet Knights to open the season for the second consecutive year.
- Adrian Del Castillo delivered the game-winning hit in each of the three victories and finished the series with two homers and six RBI.
- Redshirt senior **Brian Van Belle** was excellent in his first Opening Day start, fanning a career-best 10 batters while allowing just four hits over six shutout innings.
- Del Castillo, **JP Gates**, **Raymond Gil**, **Tony Jenkins**, **Gabe Rivera** and **Anthony Vilar** all hit safely in all three games vs. Rutgers.

VAN BELLE & DEL CASTILLO LEADING THE WAY

• The University of Miami players and coaches combined to select redshirt senior RHP **Brian Van Belle** and sophomore C **Adrian Del Castillo** as team captains for the 2020 season.

2020 ACC PRESEASON POLL

Atlantic Division

1. Louisville (13) - 97

2. Florida State - 79

3. NC State - 68

T4. Clemson (1) - 52

T4. Wake Forest - 52

6. Boston College - 27

7. Notre Dame - 17

Coastal Division

1. MIAMI (12) - 93

2. North Carolina (1) - 68

3. Georgia Tech (1) - 66

4. Duke - 65

5. Virginia - 55

6. Virginia Tech – 27

7. Pitt - 18

Overall Champion:

Louisville

ACC YEAR-BY-YEAR RECORDS

2019	18-12	Second Place, Coastal
2018	16-13	Third Place, Coastal
2017	16-13	Third Place, Coastal
2016	21-7	First Place, Coastal
2015	22-8	First Place, Coastal
2014	24-6	First Place, Coastal
2013	14-16	Fifth Place, Coastal
2012	16-14	Third Place, Coastal
2011	19-10	Fourth Place, Coastal
2010	20-10	Third Place, Coastal
2009	18-12	Third Place, Coastal
2008	23-5	First Place, Coastal
2007	17-13	Third Place, Coastal
2006	17-13	Fourth Place, Coastal
2005	19-10-1	Third Place, ACC*

^{*} no Atlantic / Coastal division split

SERIES HISTORY (Miami, 2-0)

5/8/94	Miami 4, Kent State 1 (Coral Gables)
6/2/07	Miami 8, Kent State 7 (Columbia, Mo.)

HOME RUN TRACKER (4)

DATE	OPP.	PLAYER	RUNS	INNING
2/15	Rutgers	Del Castillo	solo	B-1
2/15	Rutgers	Del Castillo	2-R	B-3
2/15	Rutgers	Rivera	GS	B-7
2/15	Rutgers	Gates	solo	B-7

GAME-WINNING HIT/RBI

DATE	OPP.	PLAYER	HIT / RBI	INNING
2/15	Rutgers	Del Castillo	1B / 2 RBI	B-3
2/16	Rutgers	Del Castillo	HR/1RBI	B-1
2/17	Rutgers	Del Castillo	1B / 1 RBI	B-1

PRESEASON ALL-AMERICANS

Adrian Del Castillo, C

Collegiate Baseball, First Team NCBWA, First Team D1 Baseball, Third Team Perfect Game, Third Team

Alex Toral, 1B

Collegiate Baseball, Second Team Baseball America, Third Team D1 Baseball, Third Team Perfect Game, Third Team

Raymond Gil. 3B

Collegiate Baseball, Third Team

Brian Van Belle, SP

Collegiate Baseball, Second Team NCBWA. Second Team

Slade Cecconi, SP

Baseball America, Third Team

ACC AWARD WINNERS

DATE	PLAYER	AWARD
2/17	Adrian Del Castillo	Player of the Week





MIDWEEK NEWS & NOTES

DEL CASTILLO BEHIND THE DISH

- Sophomore catcher Adrian Del Castillo enters the 2020 season as Miami's primary catcher after starting double-digit games at catcher (12), right field (31) and designated hitter (16) and making two starts at third base in 2019.
- A second team All-ACC pick as a freshman in 2019, Del Castillo led the Canes in hits (78), doubles (22) and runs batted in (72).
- Del Castillo finished 2019 batting .331 and also scored 58 runs and clubbed 12 homers, while striking out just 24 times.
- The Miami native's 72 RBI were the second-most by a UM freshman in program history, finishing just four shy of Ryan Braun's record 76, set in 2003. The 72 runs batted in were also the most by a Miami freshman since Yonder Alonso drove in 69 runs as a freshman in 2006.
- Del Castillo finished tied for 13th in the nation and second in the ACC in RBI (72) and also ranked second in the ACC in doubles (22).
- A Freshman All-American, Del Castillo earned a host of awards after his collegiate debut season, including Second Team All-ACC, ACC All-Freshman Team, ABCA All-Region and All-Starkville Regional Team honors.

PITCHERS POISED FOR PRODUCTIVE 2020

- All-ACC right-hander **Brian Van Belle** leads a deep and talented pitching staff for the Hurricanes in 2020.
- A second team All-ACC pick as a redshirt junior in 2019, Van Belle led all starters with a 3.30 ERA and posted a team-high 10 wins, becoming the first Hurricane since Michael Mediavilla in 2016 to earn double-digit victories in a season.
- RHP **Chris McMahon** looks for a big junior year after leading the U.S. Collegiate National Team with 15 strikeouts in 12 innings with a 2.25 ERA and .154 batting average against over the summer.
- Sophomore RHP **Slade Cecconi** was named a Freshman All American in 2019 after he struck out 89 batters with 18 walks over 80 innings and posted a 5-4 record and 4.16 ERA in his debut season with the Hurricanes.
- Junior **Daniel Federman** led all Miami pitchers with 35 appearances in 2019 and tallied seven saves with a 3.51 ERA and 60 strikeouts over 48.2 innings pitched.

EXPERIENCE ON THE MOUND AT THE U

- The Hurricanes starting rotation returns three starters who all made at least 12 starts a year ago: **Brian Van Belle**, **Chris McMahon** and Slade Cecconi.
- The Canes bring back three starters who made at least 12 starts the previous season for the first time since the 2014 season when Chris Diaz, Bryan Radziewski and Andrew Suarez returned to the rotation.
- Miami is the lone team in the ACC to return three starters who all made at least 12 starts a year ago.
- Miami is one of three teams in the top-25 to return three starters who all made at least 12 starts a year ago, joined by Oklahoma and Ohio State.

2020 RETURNING TEAM LEADERS

OFFENSE

Average: Gates (.340) **Games Played**: Three Tied (61) Games Started: Three Tied (61)

At Bats: Vilar (237) **Runs**: Lala (68) Hits: Del Castillo (78) **Doubles**: Del Castillo (22) **Triples**: Gates/Rivera (2) Home Runs: Toral (24) Runs Batted In: Del Castillo (72) Total Bases: Toral (141) Slugging: Toral (.656)

> Walks: Lala (61) **On-Base**: Lala (.446) Steals: Lala (28)

PITCHING

ERA: Ruiz (1.04) Wins: Van Belle (10) **Losses**: Federman (5) **Appearances**: Federman (35) Starts: Van Belle (16) Complete Games: --- (0) Saves: Federman (7) Innings: Van Belle (95.1) Hits Allowed: Van Belle (91) Runs Allowed: Cecconi (44) Earned Runs Allowed: Cecconi (37) Walks: Van Belle (24) Strikeouts: Cecconi (89) Wild Pitches: Gates/Maury (6) **B/AVG**: Ruiz (.194)

THE LAST TIME A HURRICANE...

Led Off Game with HR...

Back-to-Back Games with Leadoff HR...

Had Six Hits in a Game...

Five Hits...

Two Hits in One Inning...

Hit Three HRs in a Game...

Hit Two HRs in a Game...

Hit Two HRs in One Inning...

Hit Pinch Hit HR...

Hit Walk-off HR...

Hit Inside the Park HR...

Hit Grand Slam...

Hit for the Cycle...

Recorded 10 RBI in One Game...

Nine RBI... Eight RBI... Seven RBI...

Six RBI...

Threw Complete Game Shutout... Recorded Back-to-Back CG's... Recorded CG 1-Hit S/O... Recorded a Perfect Game...

Recorded a No-Hitter (non-PG)...

Struck Out 10 Batters... Recorded Three-Pitch Inning... Recorded Three Pickoffs in a Game...

Jordan Lala (3/27/2019 at FAU) Charlton Jimerson (6/09/2001, 6/11/2001) Mark Sobolewski (3/18/2008 vs. Cornell) Raymond Gil (5/10/2019 at Wake Forest) Raymond Gil (4/19/2019 at Louisville) David Thompson (5/15/2015 vs. Georgia Tech) Adrian Del Castillo (2/15/2020 vs. Rutgers) Kevin Brown (3/16/1999 vs. Ohio State) Isaac Quiñones (5/8/2019 vs. UCF) Freddy Zamora (3/9/2019 vs. Georgia Tech) Paco Figueroa (5/8/2005 vs. Jacksonville) Gabe Rivera (2/15/2020 vs. Rutgers) Gaby Sanchez (5/2/2003 vs. Pace)

Kevin Brown (5/27/2001 vs. Stetson) David Thompson (5/15/2015 vs. Georgia Tech) Danny Valencia (4/9/2005 vs. Virginia) Michael Burns (3/12/2017 vs. Georgia Tech) Jacob Heyward (5/16/2015 vs. Georgia Tech)

Jeb Bargfeldt (5/17/2018 vs. Boston College) David Gil (5/12/2000, 5/27/2000) Thomas Woodrey (5/14/2015 vs. Georgia Tech) Javi Salas (3/4/2014 vs. Villanova) Alex Fernandez (3/18/1989 vs. Maine)

Brian Van Belle (2/14/2020 vs. Rutgers) Chris Hernandez (6/2/2010 vs. Florida) Brian Walker (3/16/2001 vs. East Carolina)





MIDWEEK NEWS & NOTES

CANES NAMED PRESEASON ALL-AMERICA

- The Hurricanes had five different players selected to a Preseason All-America team in advance of the 2020 season: RHP Slade Cecconi. C Adrian Del Castillo. 3B Raymond Gil. 1B Alex Toral and RHP Brian Van Belle.
- Del Castillo and Toral led the Canes with four selections each. The complete list of 2020 Preseason All-Americans is on page 5.

TORAL A TERROR AT THE PLATE

- Alex Toral flexed his muscle at the plate in 2019, hitting an ACC leading 24 home runs that ranked third in Division I and helped propel Miami to a conference-high 85 homers on the year.
- The herculean first baseman's 24 homers moved him into a tie with **Yonder Alonso** for the second-most home runs by a Hurricane in a single season.
- In addition to his prolific power numbers, Toral hit .293 with six doubles, 47 runs scored and 67 RBI. The Davie, Fla., native's 19 multi-RBI games led the Canes and he also posted 15 multi-hit performances in 2019.
- Toral was one of the most dangerous hitters in the ACC a year ago, finishing tied for fifth in the ACC in RBI (67) and sixth in the ACC in slugging percentage (.656)
- Toral batted .412 (21-for-51) with a team-best seven homers, 19 RBI and 1.357 OPS over the final 14 games of 2019.

CANES GROW UP IN 2020

- One year after having just seven upperclassmen and zero seniors, the Canes return 22 players from the 41-win club that reached the NCAA tournament in 2019.
- 12 position players on the 2020 roster appeared in 20+ games in 2019, with nine on the current roster starting at least 26 games a
- Adrian Del Castillo, Alex Toral and Anthony Vilar, while OF Jordan Lala (60), INF Raymond Gil (56), IF Freddy Zamora (50). UT JP Gates (38), OF Gabe Rivera (29) and OF Tony Jenkins (26) each made over 25 starts in 2019.

TWO CANES ON GOLDEN SPIKES WATCH LIST

- Sophomore catcher **Adrian Del Castillo** and junior right-hander **Chris McMahon** were among the 55 players named to the preseason Golden Spikes Award watch list, as announced by USA Baseball.
- Miami is one of 12 schools with multiple student-athletes represented.

CANES LOADED WITH ALL-ACC TALENT

- Miami is one of three teams in the ACC to return three All-ACC performers from a season ago:
 - -Louisville (Reid Detmers, Alex Binelas, Justin Lavey)
 - -Miami (Adrian Del Castillo, Brian Van Belle, Raymond Gil)
 - -Clemson (Davis Sharpe, Mat Clark, Carson Spiers)

USA TODAY COACHES - 2/17

- 1) Vanderbilt
- 2) Louisville*
- 3) Texas Tech
- 4) Georgia
- 5) Arkansas
- 6) Mississippi State
- 7) Miami
- 8) UCLA
- 9) Auburn
- 10) Florida*
- Michigan 11)
- Louisiana State 12)
- Arizona State 13)
- 14) Florida State*
- 15) Stanford
- 16) North Carolina*
- 17) Oklahoma State
- 18) NC State
- 19) East Carolina
- 20) Duke*
- Texas A&M 21)
- 22) Georgia Tech*
- 23) Ole Miss
- 24) Wake Forest
- 25) Oregon State

COLLEGIATE BASEBALL - 2/17

Texas Tech

- 1) 2) Miami
- 3) Michigan
- 4) Louisville*
- 5) Vanderbilt
- 6) Mississippi State
- 7) Georgia
- 8) Auburn
- 9) Arkansas
- 10) UCLA
- Arizona State 1)
- 12) Louisiana State
- North Carolina* 13)
- 14) Florida*
- 15) Florida State*
- 16) NC State
- Wake Forest 17)
- 18) Arizona
- 19) Ole Miss
- 20) Texas Christian
- 21) Texas A&M
- 22) Texas
- 23) East Carolina
- 24) Central Michigan
- 25) Cal State Fullerton

CANES IN THE POLLS - 2/17

- USA Today Preseason Coaches Poll: #7
- Baseball America Top 25: #3
- D1Baseball Top 25: #1
- Collegiate Baseball Top 25: #2
- Perfect Game Top 25: #6
- **NCBWA Top 25:** #2

BASEBALL AMERICA -2/17

- 1) Michigan
- 2) Florida*
- 3) Miami
- 4) Texas Tech
- 5) Vanderbilt
- 6) Louisville*
- 7) Georgia
- 8) Arizona State
- 9) Mississippi State
- 10) UCLA
- 11) Arkansas
- 12) Auburn
- 13) Louisiana State
- 14) Florida State*
- 15) Ole Miss
- 16) Oklahoma
- 17) Duke*
- 18) NC State
- 19) North Carolina*
- 20) Wake Forest
- 21) Georgia Tech*
- 22) Arizona
- 23) Dallas Baptist
- 24) Oklahoma State
- 25) East Carolina

D1 BASEBALL TOP 25 - 2/17

1) Miami

- 2) Florida*
- 3) Louisville*
- 4) Vanderbilt
- 5) Georgia
- 6) Texas Tech
- 7) Arkansas
- 8) Auburn
- 9) Michigan
- 10) Mississippi State
- 11) Louisiana State
- 12) Florida State*
- 13) Arizona State
- 14) UCLA
- 15) NC State
- 16) Duke*
- 17) Ole Miss
- 18) Wake Forest
- 19) Georgia Tech*
- 20) Texas A&M
- 21) East Carolina
- 22) North Carolina* 23) Oklahoma
- 24) Cal State Fullerton
- 25) Stanford

* indicates 2020 opponent







^{*} indicates 2020 opponent

^{*} indicates 2020 opponent

^{*} indicates 2020 opponent

MIDWEEK NEWS & NOTES

NEW FACES IN NEW PLACES

- Miami has 10 newcomers on the 2020 roster, with eight freshmen and two JUCO transfers joining the 22 letterwinners from a year ago.
- Freshmen Alex McFarlane, Jared Thomas and Carson **Palmquist** figure to play major roles early, while JUCO transfer IF Josh Lauck and LHP Spencer Bodanza are expected to contribute from the start of the season.

THE DESTINATION IS THE SAME: OMAHA

- Miami made its second straight trip to the College World Series in 2016, marking the program's 25th all-time trip to Omaha, Neb.
- Miami's 25 College World Series trips are the second-most of any program in the country. The Hurricanes have won 48 games in the College World Series, the **fourth-most** of any program: Miami's four national championships rank fifth-most.
- Since the NCAA began awarding national seeds prior to 1999, Miami has been among the top eight seven seasons: 1999 (#1), **2001** (#2), **2003** (#8), **2004** (#3), **2008** (#1), **2015** (#5) and **2016** (#3).

CANES PICKED TO WIN THE COASTAL

- The Miami Hurricanes were picked as the preseason favorite to win the ACC Coastal Division in a poll of the league's 14 head coaches.
- Miami, which was picked by 12 of 14 coaches as the likely division winner, is looking for its first Coastal title since 2016. The Hurricanes have won the division four times since joining the ACC in 2005. Miami won its first division crown in 2008 and won three consecutive Coastal titles from 2014-16.
- The Canes finished second in the Coastal a year ago with an 18 12 ACC record.

MIAMI IS #MLBU

• No school in the ACC has had more players drafted than **Miami**, which has seen **293** players picked into the professional ranks - including five in 2019. Since 1991, UM has produced 190 draft picks - 22 more than the next-highest ACC total (168, Clemson).

FROM THE CORNER OF PONCE & SAN AMARO

- For the fifth consecutive season, every single one of the Miami Hurricanes' home baseball games at Mark Light Field will be broadcast and carried live on ACC Network or ACC Network Extra.
- 790 The Ticket (WAXY-AM) will be carrying 15 regular season games as well as all postseason baseball, including the ACC Championship and NCAA tournament. Joe Zagacki, the Voice of the Hurricanes, will be carrying those games on 790 The Ticket.
- WVUM 90.5 FM, the student radio station at Miami, carries every Hurricanes Baseball game, home and away. They are live on local airwaves and also at WVUM.org.
- 990 AM Unanimo Deportes will carry 10 games in Spanish in 2020.

NCBWA TOP 25 - 2/17

- Texas Tech 1)
- 2) Miami
- 3) Georgia
- 4) Vanderbilt
- 5) Florida*
- 6) Arkansas
- Mississippi State 7)
- 8) Louisville*
- 9) Michigan
- 10) Auburn
- 11) UCLA
- 12) NC State
- 13) Louisiana State
- 14) Arizona State
- 15) Florida State*
- 16) East Carolina
- 17) North Carolina*
- 18) Duke*
- 19) Texas A&M
- 20) Ole Miss
- 21) Wake Forest*
- 22) Georgia Tech*
- 23) Arizona
- 24) Oklahoma
- 25) TCU
 - * indicates 2020 opponent

PERFECT GAME TOP 25 - 2/17

- 1) Louisville*
- 2) Vanderbilt
- 3) Texas Tech
- 4) Arkansas
- 5) Auburn
- Miami 6)
- 7) Mississippi State
- 8) Arizona State
- 9) UCLA
- 10) Georgia
- Duke* 11)
- 12) Michigan
- 13) Florida*
- 14) Florida State*
- 15) Oklahoma
- 16) Ole Miss
- 17) North Carolina*
- 18) Stanford
- 19) NC State
- 20) Louisiana State
- 21) Texas A&M
- 22) East Carolina
- 23) Texas
- 24) Oklahoma State
- 25) Virginia*
 - * indicates 2020 opponent

FINAL 2019 ACC STANDINGS

Atlantic Division	Overall	ACC
1. Louisville	43-13	21-9
2. NC State	41-15	18-12
3. Florida State	35-20	17-13
4. Clemson	33-23	15-15
5. Wake Forest	30-25	14-16
6. Notre Dame	24-28	13-17
7. Boston College	29-26	12-18

1. Georgia Tech	38-16	19-11
2. MIAMI	38-17	18-12
3. North Carolina	38-17	17-13
4. Duke	30-24	15-15
5. Virginia	32-22	14-16
6. Virginia Tech	26-27	9-21
7. Pitt	21-34	8-22

Coastal Division Overall ACC

BASEBALL AMERICA TOP 150

#22 - Adrian Del Castillo, C

#47 - Chris McMahon, RHP

#48 - Freddy Zamora, SS

#52 - Alex Toral, 1B

#60 - Slade Cecconi, SP

#142 - Brian Van Belle, SP

D1 BASEBALL ACC PROSPECTS

2020

#22 - Adrian Del Castillo. C

#4 - Chris McMahon, RHP

#11 - Slade Cecconi, SP

#13 - Freddy Zamora, SS

#24 - Alex Toral, 1B

#31 - Raymond Gil. 3B

#142 - Brian Van Belle, SP

2021

#1 - Adrian Del Castillo, C

#31 - JP Gates, LHP/UT

#37 - Jordan Lala, OF

#40 - Anthony Vilar, 2B

Impact Freshman

#5 - Alex McFarlane, RHP

#14 - Jared Thomas, C

#28 - Carson Palmquist, LHP

#45 - Jake Garland, RHP









2020 MIAMI HURRICANES BASEBALL

PITCHER PROFILES

17 • SPENCER BODANZA

I HP

- 6-1 192 JR Tampa, Fla. Hillsborough CC / Alonso One of four new left-handers added to Miami bullpen
- Had a 3.08 ERA and 27 K in 26.1 IP in 2019 at Hillsborough
- Helped Hillsborough reach state tournament for first time since '88
- Four-year varsity letterwinner at Tampa Alonso
- Career 2.51 ERA with 67 strikeouts over 47.1 IP at Alonso

BODANZA CAREER STATISTICS

YEAR	ERA	W-L	APP	IΡ	н	R	ER	BB	SO	SV	B/AVG
YEAR 2020	0.00	0-0	1	1.0	2	1	0	0	2	0	.500

BODANZA CAREER HIGHS

Innings: 1.0, vs. Rutgers, 2/16/2020 Hits: 2, vs. Rutgers, 2/16/2020 Runs: 1, vs. Rutgers, 2/16/2020 **Earned Runs:** 0, vs. Rutgers, 2/16/2020 Strikeouts: 2, vs. Rutgers, 2/16/2020

BODANZA GAME-BY-GAME

LILINIOR (2020)

DATE	OPPO.	W-L	GS	IP	Н	R	ER	BB	SO	SV	NP
2/16	Rutgers						0				15

61 • YORDANI CARMONA

6-0 • 207 • FR • Hialeah, Fla. • Monsignor Pace

- · One of four new left-handers added to Miami bullpen
- Four-year varsity letterwinner at Pace/Archbishop McCarthy
- Named All-American and pitcher of the year as junior and senior
- Went 16-1 with a 1.19 ERA and 195 strikeouts in 106.1 IP at Pace

99 • DANIEL FEDERMAN

6-0 • 209 • JR • Pembroke Pines, Fla. • Archbishop McCarthy

- Will open the season as Miami's closer after setting up in 2019
- Two-time All-ACC Academic honoree
- Named 2018 Freshman All-American by Collegiate Baseball Led 2018 Canes with a 2.25 ERA in 60.0 IP with 54 strikeouts
- Four-year varsity letterwinner at Archbishop McCarthy
- #348 by Perfect Game in its top-400 freshmen rankings
- · Helped lead team to three state championships & national title

FEDERMAN CAREER STATISTICS

YEAR	ERA	W-L	APP	IΡ	Н	R	ER	BB	SO	S۷	B/AVG
2018	2.25	2-4	23	60.0	45	27	15	22	54	0	.203
2019	3.51	3-5	35	48.2	45	24	19	19	60	7	.246
YEAR 2018 2019 2020											
CAREER	2.78	5-9	59	110.0	90	51	34	42	114	8	.221

FEDERMAN CAREER HIGHS

Innings: 8.0, at FGCU, 3/28/2018 Hits: 6. vs. FAU. 3/21/2018 Runs: 5. at Wake Forest, 5/13/2019 Earned Runs: 5, at Wake Forest, 5/13/2019 Strikeouts: 7. at FGCU, 3/28/2018 Walks: 3, vs Bethune-Cookman, 5/4/2019

FEDERMAN GAME-BY-GAME

ILINIOD (2020)

	(====,										
DATE	OPPO.	W-L	GS	IP	Н	R	ER	BB	SO	SV	NP
2/14	Rutaers						0				

SOPE	IOMORE (2	019)									
DATE	OPPO.	W-L	GS	IP	Н	R	ER	BB	SO.	SV	NP
2/16	Rutgers			1.0	0	0	0	0	1		8
2/17	Rutgers			2.0	4	3	2	1	2		34
2/22	@Florida			2.0	1	0	0	1	2	1	32
2/27	@FIU			1.0	4	2	2	0	1		18
3/2	UMBC			1.0	1	0	0	1	2	2	15
3/6	App State			0.1	0	0	0	0	0	3	3
3/8	Ga Tech	L		2.0	1	1	1	0	3		30
3/10	Ga Tech			1.0	3	1	1	0	2		18
	Jackson St			1.0	0	0	0	0	1	4	8
3/15	@UNC			1.0	1	0	0	0	0	5	7
3/17	@UNC			1.0	2	1	0	2	1		29
3/23	NC State			0.2	0	0	0	0	1		5
3/24	NC State	L		1.1	3	4	1	1	0		37
3/27	@FAU			1.0	0	0	0	0	1		7
3/29	@Pitt	W		1.2	1	0	0	0	2		17
3/29	@Pitt			2.0	3	0	0	1	2		44
4/6	FSU			1.0	1	0	0	0	2		18

4/7	FSU		2.0	- 1	0	0	1	4		27
4/9	FGCU		1.0	2	0	0	1	2		21
4/13	@UVA		2.2	1	0	0	0	2	6	33
4/14	@UVA		1.0	0	0	0	0	1		8
	@Louisville	L	2.1	4	3	3	1	2		39
4/26	VT	W	2.0	0	0	0	0	2		14
4/28	VT		3.0	1	0	0	1	4	7	46
5/3	Bethune		1.0	0	0	0	0	3		15
5/4`	Bethune		1.2	1	0	0	3	2		37
5/10	@Wake		0.2	2	1	1	1	1		17
5/11	@Wake		1.0	0	0	0	1	0		15
5/13	@Wake	L	0.1	3	5	5	1	0		18
5/16	Duke	W	2.0	0	0	0	0	5		27
5/18	Duke		1.1	0	0	0	0	2		19
5/23	Virginia		1.2	0	0	0	0	2		14
5/24	UNC		2.0	0	0	0	0	2		28
5/31 (C. Michigan	L	2.0	3	1	1	1	3		36
6/2	Miss. State		0.0	2	2	2	1	0		11

FKE2	HMAN (20)	8)									
DATE	OPPO.	W-L	GS	ΙP	Н	R	ER	BB	SO	SV	NP
2/16	Rutgers			2.0	0	0	0	2	2		34
2/18	Rutgers			2.2	2	0	0	0	1		48
2/21	MIzzou			1.0	1	0	0	1	1		25
2/23	Florida			2.0	2	2	1	1	1		40
2/28	@FAU			1.2	0	0	0	0	2		14
3/2	Maine			0.2	0	2	0	1	1		14
3/3	Maine			2.0	2	1	1	1	2		41
3/7	@FIU	L		2.2	1	1	1	0	2		30
3/10	ND (2)			2.0	2	0	0	1	3		34
3/14	@UCF	W	*	5.0	3	3	1	2	5		76
3/21	FAU		*	6.0	6	3	2	2	5		96
3/28	@FGCU	L	*	8.0	4	1	0	0	7		93
4/4	FAU	L	*	4.0	5	4	4	2	4		68
4/7	UNC			2.2	3	2	2	1	1		44
4/14	@Clemson	(2)		2.1	2	0	0	1	2		37
4/18	FGCU			1.0	1	0	0	1	2		23
4/20	Pitt	L		2.0	1	1	1	0	3		21
4/25	FIU			1.0	0	0	0	0	2		11
4/28	@FSU			1.0	2	3	0	0	3		24
5/5	Bethune			2.2	3	2	1	1	1		44
5/6	Bethune			2.1	1	0	0	2	1		41
5/11	@Va Tech	W		2.1	1	0	0	1	0		29
5/13	@Va Tech			3.0	3	2	1	2	3		52

52 • JAKE GARLAND

6-4 • 232 • FR • Jupiter, Fla. • Jupiter

- Struck out the side in UM debut vs. Rutgers on 2/16/20
- Two-time FHSAA all-state selection Twice named Class 9A Player of the year
- Set school record with 222 career strikeouts
- Had a 1.49 ERA and 1.13 WHIP in four-year varsity career
- Helped lead team ot first state championship in 2018

GARLAND CAREER STATISTICS

YEAR	ERA	W-L	APP	IP	Н	R	ER	ВВ	SO	SV	B/AVG
2020	0.00	0-0	1	1.0	0	0	0	0	3	0	.000

GARLAND CAREER HIGHS

Innings: 1.0, vs. Rutgers, 2/16/2020 Hits: 0, vs. Rutgers, 2/16/2020 Runs: 0, vs. Rutgers, 2/16/2020 Earned Runs: 0, vs. Rutgers, 2/16/2020 Strikeouts: 3, vs. Rutgers, 2/16/2020 Walks: N/A

GARLAND GAME-BY-GAME

FRESHMAN (2020)

DATE OPPO. W-L GS IP H R ER BB SO SV NP 0

10 · JP GATES

6-1 • 222 • SO • Brooksville, Fla. • Nature Coast

- Late-inning power lefty in Miami's bullpen
- Two-way player with a powerful lefty bat that can play 1B & DH
- Named No. 16 freshman nationally by Baseball America
- Ranked No. 10 Impact Freshman in ACC by D1 Baseball
- 2018 Perfect Game All-American
- Posted 1.05 ERA, nine wins, six CG, 135 K over 14 starts (80 IP)
- Threw a perfect game in HS in which all 15 outs were strikeouts

GATES (AREE	R STAT	TISTICS	;							
YEAR	ERA	W-L	APP	IP	Н	R	ER	BB	SO	SV	B/AVG
2019	5.82	1-1	20	17.0	19	13	11	18	18	0	.292
2020	0.00	0-0	1	0.1	0	0	0	0	1	0	.000
CAREER	5.71	1-1	21	17.1	19	13	11	18	19	0	.288

GATES CAREER HIGHS

Innings: 2.1, at UNC, 3/16/19 Hits: 4. vs FGCU. 4/9/19

Runs: 3, three times (last vs FGCU, 4/9/19) Earned Runs: 3, twice (last vs FGCU, 4/9/19)

Strikeouts: 3. vs Rutgers, 2/16/19 Walks: 5, at Pitt, 3/30/19

GATES GAME-BY-GAME

CODUONODE (2020)

SOPHU	JMUKE (2	020)									
DATE	OPPO.	W-L	GS	IP	Н	R	ER	BB	SO	SV	NI
2/14	Rutgers			0.1	0	0	0	0	1		4

EDECHMAN (2010)

FRE	omman (20	19)									
DATI	E OPPO.	W-L	GS	IP	Н	R	ER	BB	SO	SV	NP
2/16	Rutgers			1.0	1	0	0	0	3		18
2/23	@Florida	L		0.0	2	3	3	2	0		19
3/1	UMBC			1.0	0	0	0	0	2		10
3/6	App State			1.0	0	0	0	0	0		15
3/8	Ga Tech			1.0	0	0	0	2	1		24
3/9	Ga Tech			0.2	1	0	0	1	1		18
3/13	Jackson St			1.0	1	0	0	0	1		11
3/15	@UNC			0.1	0	0	0	1	0		9
3/17	@UNC			2.1	2	3	2	3	1		38
3/22				1.1	1	0	0	0	0		13
3/27				0.1	1	0	0	0	0		8
3/30				1.0	0	1	1	5	1		41
4/9	FGCU			0.2	4	3	3	1	1		38
4/16				1.0	0	0	0	0	2		12
4/19		W		1.0	0	0	0	0	2		15
4/24				1.0	3	1	0	0	2		22
4/26				0.1	0	0	0	0	1		10
4/28				0.2	0	0	0	0	0		5
5/5	Bethune			1.0	1	0	0	1	0		17
5/8	UCF			0.1	2	2	2	1	0		19

47 • TYLER KEYSOR

NP

6-5 • 224 • SR • Windermere, Fla. • Eastern Florida State College

- Hard-throwing RHP will be in the mix to throw late innings
- Valuable arm as a junior, pitching in relief and starting 5 games
- Played two seasons at EFSC, appearing in 29 games
- Went 5-5 with a 2.32 ERA and 80 Ks over 14 outings in 2018
- Was ranked a Top 50 JUCO Prospect for the 2018 class

KEYSOR CAREER STATISTICS

RHP

YEAR	ERA	W-L	APP	IΡ	Н	R	ER	BB	S0	SV	B/AVG
2019	3.78	6-1	22	47.2	52	27	20	16	38	0	.267
2020	6.75	0-0	1	1.1	1	1	1	1	3	0	.200
CAREER	3.86	6-1	23	49.0	53	28	21	17	41	0	.265

KEYSOR CAREER HIGHS

Innings: 6.0, vs Bethune-Cookman, 5/5/19 Hits: 6, at Wake Forest, 5/13/2019 Runs: 3. four times (last at Wake Forest, 5/13/2019)

Earned Runs: 3, three times (last at Pitt, 3/30/19) Strikeouts: 7, twice (vs Bethune-Cookman, 5/5/19) Walks: 2, three times (last at Wake Forest, 5/13/2019)

KEYSOR GAME-BY-GAME

SENIOR (2020)

DATE	OPPO.	W-L	GS	IP	Н	R	ER	BB	SO	SV	NP
2/14	Rutgers			1.1	1	1	1	1	3		23

JUNIOR (2019) DATE OPPO. W-L GS IP H

2/1/	Rutgers			1.0	2	U	0	0	- 1	15
2/20	FAU			1.0	1	0	0	0	0	10
2/23	@Florida			0.1	2	3	3	1	1	15
2/27	@FIU	W		2.2	3	3	3	1	3	51
3/1	UMBC			1.0	0	0	0	0	0	11
3/9	Ga Tech	W		2.0	3	1	1	1	1	32
3/12 J	lackson St		*	4.0	3	2	2	2	2	60
3/20	Columbia			1.0	1	0	0	0	1	9
3/22	NC State			0.1	0	0	0	1	0	8
3/23	NC State			1.0	1	1	1	0	1	12
3/29	@Pitt			0.1	2	2	0	1	1	19
3/30	@Pitt			1.1	3	3	3	1	2	28
4/3	FAU			2.0	4	1	1	1	1	33
4/9	FGCU	W		2.0	0	0	0	2	1	34
4/16	FGCU	W		3.0	4	1	0	0	3	46
	@Louisville			3.0	2	0	0	1	2	60
4/24	FIU			3.0	3	2	2	1	1	40
4/28	VT	W		4.2	3	0	0	0	7	74
5/5	Bethune	W		6.0	4	2	0	0	7	83
5/13	@Wake			3.1	6	3	2	2	2	79
5/18	Duke			2.2	3	1	0	0	1	53
5/24	UNC	L		2.0	2	2	2	1	0	38





PLAYER PROFILES

22 • ALBERT MAURY, JR.

RHP

6-2 • 192 • R-JR • Miami, Fla. • Belen Jesuit

- · Veteran arm expected to be a factor in the late innings
- Missed all of 2018 season due to Tommy John surgery
- Ranked third on team in appearances with 25 in 2017
- · Struck out 16 batters in 27.1 innings, played key role in first year
- Finished senior year with Wolverines with 7-3 record & 2.02 ERA

MAURY, JR. CAREER STATISTICS

YEAR	ERA	W-L	APP	IP	Н	R	ER	BB	SO.	SV	B/AVG
2017	3.62	3-1	25	27.1	26	12	11	15	16	0	.274
2017 2018 2019 2020		Di	id not pl	lay. Red	dshirte	ed to	preser	ve eli	gibilit	y	
2019	5.87	1-0	20	23.0	22	19	15	15	21	0	.253
2020	0.00	0-0	1	1.0	1	0	0	0	1	0	.333
CAREER	4.56	4-1	46	51.1	49	31	26	30	38	0	.265

MAURY JR. CAREER HIGHS

Innings: 3.0, vs. UCF, 5/8/2019 Hits: 6, at Louisville, 4/19/2019 Runs: 5, at Louisville, 4/19/2019 Earned Runs: 5, at Louisville, 4/19/2019 Strikeouts: 3, vs FiU, 4/24/2019

Walks: 2, six times (last at Wake Forest, 5/13/2019)

MAURY JR. GAME-BY-GAME

REDSHIRT JUNIOR (2020)

DATE	OPPO.	W-L	GS	IP	<u>H</u>	R	ER	BB	SO_	SV	NP.
2/15	OPPO. Rutgers			1.0	1	0	0	0	1		13

REDSHIRT SOPHOMORE (2019)

DATE	OPPO.	W-L	GS	IP	Н	R	ER	BB	SO	SV	NP
3/1	UMBC			1.0	0	0	0	0	2		10
3/3	UMBC			1.0	0	0	0	0	1		13
3/10	Ga Tech			0.1	1	3	3	2	0		15
3/12	Jackson St	W		2.0	1	1	0	0	0		24
3/16	@UNC			1.0	2	0	0	1	1		23
3/20	Columbia			1.0	1	1	1	0	1		14
3/24	NC State			1.0	0	0	0	0	1		12
3/27	@FAU			0.1	0	0	0	1	0		13
3/29	@Pitt			1.0	1	1	1	0	0		17
4/3	FAU			2.0	0	0	0	0	3		26
4/7	FSU			1.1	1	1	0	0	3		25
4/9	FGCU			1.0	1	2	0	1	2		19
4/16	FGCU			1.2	3	3	3	2	0		45
4/18	@Louisville			0.2	0	1	1	2	1		19
4/19	@Louisville			2.0	6	5	5	1	0		50
4/24	FIU			2.0	0	0	0	1	3		30
5.8	UCF		*	3.0	2	0	0	0	2		40
5/11	@Wake			0.1	1	1	1	1	0		13
5/13	@Wake			0.0	0	0	0	2	0		12
5/17	Duke			0.1	1	0	0	1	1		16

TRUE FRESHMAN (2017)

DAIL	UPPU.	W-L	65	<u> </u>	н_	<u> </u>	EK	RR	20	51	NP
2/19	Rutgers			2.1	3	0	0	0	0		25
2/24	@Florida			2.0	2	0	0	1	2		36
2/26	@Florida			1.0	1	1	1	0	0		15
3/1	@FAU			1.0	0	0	0	1	0		21
3/4 [artmouth			2.0	0	0	0	2	2		30
3/8	@FIU			1.0	0	1	0	1	0		18
3/10	Ga Tech	W		2.2	1	0	0	0	4		35
3/11	Ga Tech			0.2	4	4	4	1	0		24
3/14	Maine			0.0	2	0	0	0	0		11
3/17	@NC ST			1.1	0	0	0	1	2		20
3/17	@NC ST			0.2	2	1	1	0	0		10
3/25	@UNC			1.0	0	0	0	0	0		12
3/31	Wake			1.0	1	0	0	1	1		23
4/1	Wake			0.2	2	1	1	2	0		19
	t. Thomas			0.2	0	0	0	1	0		12
4/8	Duke	W		2.0	0	0	0	0	2		33
4/10	Duke			0.1	1	0	0	0	0		9
4/12	FGCU	L		0.2	1	1	1	1	0		14
4/20	FAU			1.0	0	0	0	0	0		22
4/21	FSU			1.2	1	0	0	1	2		24
4/25	@FIU			1.2	2	2	2	1	0		30
4/26	FIU			1.0	2	1	1	1	1		27
4/29	@BC			0.1	0	0	0	0	0		4
4/30	@BC			0.1	1	0	0	0	0		7
5/20	VT	W		0.1	0	0	0	0	0		5

18 • ALEX McFARLANE

6-4 • 186 • FR • St. Thomas, USVI • Habersham Central

- Struck out three over two shutout innings in Miami debut (2/15)
- Tall freshman with electric arm and a wipeout slider
- Was drafted in 25th round by St. Louis Cardinals in 2019
- Struck out 69 batters in lone season at Habersham Central
- Hit. 479 with 33 runs scored as a senior at Habersham
- Named team MVP and best hitter after senior season

McFARLANE CAREER STATISTICS

YEAR	ERA	W-L	APP	IP	Н	R	ER	BB	SO.	SV	B/AVG
2020	0.00	0-0	1	2.0	0	0	0	0	3	0	.000

McFARLANE CAREER HIGHS

Innings: 2.0, vs. Rutgers, 2/15/2020 Hits: 0, vs. Rutgers, 2/15/2020 Runs: 0, vs. Rutgers, 2/15/2020 Earned Runs: 0, vs. Rutgers, 2/15/2020 Strikeouts: 3, vs. Rutgers, 2/15/2020 Walks: N/A

MCFARLANE GAME-BY-GAME

FRESHMAN (2020)

DATE	OPPO.	W-L	GS	IP	Н	R	ER	BB	SO	SV	NP
2/15	Rutgers			2.0	0	0	0	0	3		39

19 • ALEX MUNROE

LHP

RHP

5-10 • 208 • FR • Clermont, Fla. • Ridge Community

- Struck out one in one shutout inning in Miami debut (2/16)
- · One of four new left-handers added to Miami bullpen
- Two-year varsity letterman at Ridge Community
- Helped team win district championship as a senior
- Recorded a 1.27 ERA and 108 strikeouts over 60.2 innings in '19

MUNROE CAREER STATISTICS

YEAR	ERA	W-L	APP	IΡ	Н	R	ER	BB	SO	SV	B/AVG
2020	0.00	0-0	1	1.0	1	0	0	0	1	0	.250

MUNROE CAREER HIGHS

Innings: 1.0, vs. Rutgers, 2/16/2020 Hits: 1, vs. Rutgers, 2/16/2020 Runs: 0, vs. Rutgers, 2/16/2020 Earned Runs: 0, vs. Rutgers, 2/16/2020 Strikoouts: 1, vs. Rutgers, 2/16/2020

MUNROE GAME-BY-GAME

FRESHMAN (2020)

DATE	OPPO.	W-L	GS	IP	Н	R	ER	BB	SO	SV	NP
2/16	Rutgers			1.0	1	0	0	0	1		13

14 • CARSON PALMQUIST

6-3 • 180 • FR • Fort Myers, Fla. • Riverdale

- · One of four new left-handers added to Miami bullpen
- Four-year varsity starter, team captain as senior
- Did not allow an earned run in junior and senior seasons
 Had 106 strikeouts as a senior at Riverdale
- Earned two varsity letters in basketball, averaging 10 ppg

32 • ALEX RUIZ

RHP

LHP

- 6-1 208 R-SO Miami, Fla. Westminster Christian
- Allowed just one run over eight appearances in 2019
- · Missed entire 2018 season due to Tommy John surgery
- Three-year varsity letterwinner at Westminster Christian
- Older brother Johnny was four-year player at Miami (2014-17)
- Helped lead team to 2015 state championship at Westminster

RUIZ CAREER STATISTICS

YEAR	ERA	W-L	APP	IP	Н	R	ER	ВВ	SO	SV	B/AV
2019	1.04	0-0	8	8.2	6	1	1	3	6	0	.194
2020	99.00	0-0	1	0.0	1	4	3	1	0	0	.500
CAREER	4.16	0-0	9	8.2	7	5	4	4	6	0	.212

RUIZ CAREER HIGHS

Innings: 2.0, vs Southern, 6/1/19 Hits: 2, at FGCU, 4/10/19 Runs: 4, vs. Rutgers, 2/16/20 Earned Runs: 3, vs. Rutgers, 2/16/20 Strikeouts: 2, three times (last vs Duke, 5/17/19) Walks: 1, three times (last vs. Rutgers, 2/16/20)

RUIZ GAME-BY-GAME

REDSHIRT SOPHOMORE (2020)

DATE	OPPO.	W-L	GS	IP	Н	R	ER	BB	SO	SV	NP			
2/16	Rutaers			0.0	1	4	3	1	0		19			

REDSHIRT FRESHMAN (2019)

DATE	OPPO.	W-L	GS	IP	Н	R	ER	BB	SO	SV	NP
3/3	UMBC			1.0	1	0	0	0	0		23
3/16	@UNC			0.2	1	0	0	0	0		12
4/10	@FGCU			1.0	2	1	1	1	2		34
4/16	FGCU			1.0	1	0	0	0	2		13
5/3	Bethune			1.0	1	0	0	1	0		16
5/17	Duke			1.0	0	0	0	1	2		15
6/1	Southern			2.0	0	0	0	0	0		24
6/2 C.	Michigan			1.0	0	0	0	0	0		11





2020 MIAMI HURRICANES BASEBALL

HITTER PROFILES

35 • CHAD CROSBIE

OF

5-10 • 183 • SR • Mission Viejo, Calif. • Saddleback JC

- Could see time both in corner outfield spots
- Hit. 277 with 7 2B, 3 HR, 37 BB and .423 OBP at Saddleback in '18
- Spent 2017 at UC San Diego, where he hit .322, 10 2B & 2 HR
- Two-year letterwinner in HS: two-time All-CIF baseball team
- Also standout football player in HS, first team all-CIF
- Played RB and led team with CIF Championship in 2014

CROSBIE	CAREER	STAT	ISTICS

YEAR	AVG	GP-GS	AB	R	н	2B	3B	HR	KBI	SB-A	
2019	.200	41-15	70	11	14	0	0	1	7	4-6	
		41-15 1-0									
CAREER	.208	42-15	72	12	15	1	0	1	7	4-6	

CROSBIE CAREER HIGHS

At Bats: 4, six times (last vs Duke, 5/18/2019)

Runs: 2, vs FIU, 4/24/2019

Hits: 2, twice (last at Wake Forest, 5/11/2019)

2B: 1. vs Rutgers, 2/16/2020 HR: 1, at Wake Forest, 5/11/2019 RBI: 3. at Wake Forest, 5/11/2019 BB: 2, vs Bethune-Cookman, 5/4/2019

44 • ADRIAN DEL CASTILLO

5-11 • 208 • SO • Miami, Fla. • Gulliver Prep

- Preseason All-American was consensus Freshman AA
- Named All-ACC Second Team and All-Freshman in 2019
- An impact middle of the order bat that can play all over the field
- 15-game hit streak to start career tied for longest since 2013
- Rated No. 31 freshman nationally by Baseball America
- Ranked No. 8 Impact Freshman in ACC by D1 Baseball
- 36th round pick of Chicago White Sox in 2018 MLB Draft
- First team All-Dade after he hit. 530 with 15 HR and 39 RBI in '18
- Hit .435 with six home runs in '17, Hit .449 with 8 HR in '16

DEL CASTILLO CAREER STATISTICS

YEAR	AVG	GP-GS	AB	R	Н	2B	3B	HR	RBI	SB-A
2019	.331	61-61	236	58	78	22	0	12	72	3-3
2020	.556	3-3	9	3	5	1	0	2	6	SB-A 3-3 0-0
CAREER	.339	64-64	245	61	83	23	0	14	78	3-3

DEL CASTILLO CAREER HIGHS

At Bats: 6, vs. Rutgers, 2/15/2019 Runs: 3, vs Rutgers, 2/15/2020 Hits: 4, vs Bethune-Cookman. 5/4/2019 2B: 2. four times (last vs Southern, 6/1/2019).

HR: 2, twice (last vs Rutgers, 2/15/2020)

RBI: 4, six times (last vs Central Michigan, 5/31/2019)

10 · JP GATES

LHP/UT

6-1 • 222 • SO • Brooksville, Fla. • Nature Coast

- · Two-way player with a powerful lefty bat that can play 1B & DH
- Led team with .340 batting average over 147 ABs in 2019
- Named to Starkville All-Regional Team in 2019
- · Named No. 16 freshman nationally by Baseball America
- Ranked No. 10 Impact Freshman in ACC by D1 Baseball
- 2018 Perfect Game All-American
- Had 22 extra-base hits, 10 2B, 10 HR and 48 RBI in high school
- Father, Jonathan, played baseball at Flagler College

GATES CAREER STATISTICS

YEAR	AVG	GP-GS	AB	R	Н	2B	3B	HR	RBI	SB-A	
2019	.340	42-38	147	21	50	9	2	4	31	0-1	
		GP-GS 42-38 3-3									
CADEED	3//	45_41	157	27	5/	a	2	5	77	0-1	

GATES CAREER HIGHS

At Bats: 5, five times (last vs North Carolina, 5/24/2019) uns: 2, twice (last vs Central Michigan, 6/2/2019) Hits: 3, three times, (last vs Bethune-Cookman, 5/5/2019)

2B: 1. nine times. (last vs Duke, 5/18/2019) HR: 1, five times (last vs Rutgers, 2/14/2020) RBI: 4, vs Bethune-Cookman, 5/5/2019

16 • RAYMOND GIL

- 6-0 209 JR Miami, Fla. Gulliver Prep Big bat who was named third team All-ACC as sophomore
 - Preseason All-American by Collegiate Baseball Newspaper
- Named to Starkville All-Regional Team in 2019
- Selected in 37th round of 2017 MLB Draft by Oakland
- 4-year letterwinner at Gulliver Prep; led team to 2 district titles
- Played w/Team USA 14U, 15U & 17U teams and won silver medal
- Finished high school career with .350 average, 13 HRs & 80 RBI

GIL CAREER STATISTICS

YEAR	AVG	GP-GS	AB	R	Н	2B	3B	HR	RBI	SB-A	
2018	.234	46-34	128	19	30	6	1	3	19	3-4	
2019	.318	58-56	214	39	68	14	0	13	44	1-1	
2020	.273	3-3	11	2	3	2	0	0	0	0-1	
CAREER	.286	107-93	353	60	101	22	1	16	63	4-6	

GIL CAREER HIGHS

At Bats: 5, 17 times (last vs North Carolina, 5/24/2019) Runs: 3, twice (last at Wake Forest, 5/10/2019) Hits: 5, at Wake Forest, 5/10/2019

HR: 2, twice, (last at FAU, 3/27/2019) RBI: 5, at FAU 3/27/2019 **Walks**: 3, vs Virginia Tech, 4/17/2019

51 • TONY JENKINS

INF

6-0 • 181 • JR • Rockledge, Fla. • Holy Trinity Episcopal

- Outstanding defender that can play all three OF positions
- Opening Day CF started 2019 on four-game hit streak
- Recorded first career three-hit game vs. FAU on Feb. 20
- Played in 35 games with 25 starts as freshman in 2018
- Had four multi-hit games and three multi-RBI games in 2018
- Stole 44 bases to break county record as a HS junior in 2016
- Full name is Matey Antonio Jenkins, Jr. but goes by 'Tony'

JENKINS CAREER STATISTICS

YEAR	AVG	GP-GS	AB	R	Н	2B	3B	HR	RBI	SB-A	
2018	.218	35-25	101	19	22	3	1	2	12	4-9	
2019	.268	47-26	97	28	26	4	1	0	12	9-11	
2020	.400	3-3	10	3	4	1	0	0	0	1-2	
CAREER	250	05.57	200	F0	F2	0	2	2	24	14 21	

IENKINS CARFER HIGHS

At Bats: 5, four times (last at FGCU, 4/10/2019)

Runs: 4, at Virginia Tech, 5/12/2018 Hits: 3, vs. FAU, 2/20/2019 HR: 2, at Virginia Tech, 5/12/2018 RBI: 4. at Virginia Tech. 5/12/2018

Walks: 3. three times (last at Louisville, 4/19/2019)

37 • DANIEL LABRADOR

6-0 • 219 • FR • Miami, Fla. • TERRA

- Reserve catcher with a powerful bat
- Four-year starter at TERRA, team captain as junior and senior
- Career .366 hitter with .478 OBP and .571 slugging at TERRA
- Hit seven homers, scored 40 runs and drove in 46 RBI in 4 years

28 • JORDAN LALA OF

5-10 • 174 • SO • Tampa, Fla. • Steinbrenner

- Speedy outfielder that can play all three spots
- Led Canes with 68 runs, 61 walks and .446 on-base percentage
- 28 SBs in '19 are most by a Cane since Zeke DeVoss (32) in 2011
- First career HR was a leadoff shot vs. App State on 3/6/19
- Played varsity baseball all four years, hitting over. 400 in final 3
- Was team captain in 2018 and team MVP in 2017 and 2018

LALA CAREER STATISTICS

YEAR	AVG	GP-GS	AB	R	Н	2B	3B	HR	RBI	SB-A	
2019	.276	60-60	210	68	58	9	1	4	18	28-33	
2020	.182	3-3	11	1	2	0	0	0	0	0-2	
CAREER	.271	63-63	221	69	60	9	1	4	18	28-35	

LALA CAREER HIGHS

At Bats: 6, twice (last at Pitt, 3/30/2019) Runs: 4, vs Bethune-Cookman, 5/5/2019

Hits: 3, vs App State, 3/6/2019 2R: 1 nine times (last vs North Carolina 5/24/2019) HR: 1, four times, (last vs Bethune-Cookman, 5/3/2019) Walks: 3, twice (last vs Bethune-Cookman, 5/5/2019)

SB: 3, twice (last at Virginia, 4/13/2019) @CanesBaseball

9 · JOSH LAUCK

6-1 • 215 • JR • Saratoga, Calif. • Mission College / Saint Francis

- Missed most of the fall with injury, but ready for Opening Day
- First team all-conference at Mission College
- Helped Mission College win conference championship
- Ranked third n conference with 6 HR and 49 RBI in 2019
- Career .318 hitter with .566 slugging % in two seasons
- Coached by former UM standout Bobby Hill at Mission College

LAUCK CAREER STATISTICS

YEAR	AVG	GP-GS	AB	R	Н	2B	3B	HR	RBI	SB-A	_		
2020	.000	1-0	1	0	0	0	0	0	1	0-0			
CAREER	.000	1-0	1	0	0	0	0	0	1	0-0			

I ALICK CARFER HIGHS

At Bats: 1, vs Rutgers, 2/16/2020 RBI: 1, vs Rutgers, 2/16/2020

41 • CHET MOORE

0F

INF

5-8 • 183 • SO • Hattiesburg, Miss. • Satellite Beach

- Versatile outfielder that can play all three spots
- Started all three games in RF on opening weekend in 2019
- Team captain and All-Conference in 2017-2018
- Hit. 405 with 10 doubles and five homers as a senior in 2018
- Also played soccer and football at Satellite Beach

MOORE CAREER STATISTICS

YEAR	AVG	GP-GS	AB	R	Н	2B	3B	HR	RBI	SB-A
2019	.185	20-5	27	2	5	0	0	0	3	0-0
2020	.500	1-0	2	0	1	0	0	0	0	0-0
CAREER	.207	21-5	29	2	6	0	0	0	3	0-0

MOORE CAREER HIGHS

At Bats: 3, four times (last vs Georgia Tech, 3/9/2019)

Runs: 1, twice, (last at FAU, 3/27/2019) Hits: 1, six times (last vs Rutgers, 2/16/2020)

RBI: 2, vs FIU, 4/24/2019 Walks: 1, vs Rutgers, 2/16/2019

13 • TYLER PAIGE

INF

5-8 • 179 • JR • Miami, Fla. • Westminster Christian

- Versatile infielder that can play all over the diamond
- Limited to just 10 games as a sophomore due to injury
- Saw action in 17 games, making four starts as a freshman Reached base at a .588 clip during ACC play in 2018
- Four-year varsity letterwinner at Westminster Christian
- Batted .330 with four home runs and 25 RBI junior year

PAIGE CAREER STATISTICS

	AIGE CAREER STATISTICS											
YEAR	AVG	GP-GS	AB	R	Н	2B	3B	HR	RBI	SB-A		
2018	.111	17-4	18	4	2	0	0	0	4	1-2		
2019	.111	10-0	9	3	1	1	0	0	1	0-0		
2020	.125	3-3	8	0	1	0	0	0	1	0-0		
CAREE	.114	30-7	35	7	4	1	0	0	6	1-2		

PAIGE CAREER HIGHS At Bats: 4, vs. UCF, 4/11/2018 Runs: 2. at Florida State, 4/29/2018 **RBI**: 2, at Virginia Tech, 5/13/2018 Walks: 2, twice (last vs. FGCU, 4/18/2018) Steals: 1, at Virginia Tech. 5/13/2018

40 • AUSTIN POLLAK

INF/OF

5-9 • 180 • SO • Miami, Fla. • Miami Country Day

- Versatile infielder that can play all over the diamond
- Got first career hit with pinch-hit single vs. Duke on 5/17/19
- Played six years of varsity baseball at MCD, four-time captain
- All-Dade honorable mention after hitting .415 with four HR in '18 Father, Jay, played football at Northwestern

POLLAK CAREER STATISTICS

YEAR	AVG	GP-GS	AB	R	Н	2B	3B	HR	RBI	SB-A	
2019	.167	6-0	6	0	1	0	0	0	0	0-0	
2020	.000	1-0	1	0	0	0	0	0	0	0-0	
CARFF	R .143	7-0	7	0	1	0	0	0	0	0-0	

MiamiHurricanes

POLLAK CAREER HIGHS

At Bats: 1, seven times (last vs Rutgers, 2/16/2020) Hits: 1, vs Duke, 5/17/2019

CanesBaseball





PLAYER PROFILES

31 • ISAAC QUIÑONES

5-9 • 198 • JR • Pembroke Pines, Fla. • West Broward

- · Valuable reserve catcher and key bat off the bench
- Hit pinch-hit 2-R HR in bottom of ninth vs UCF on May 8
- Freshman All-American by Collegiate Baseball in 2018
- · Named 2018 Hurricanes' Rookie of the Year
- Three-year varsity letterwinner at West Broward High School
- Honorable Mention all-county Sun Sentinel & Miami Herald in '17
- · Batted .293 with one home run and 19 RBI in final HS season

QUIÑONES CAREER STATISTICS

YEAR	AVG	GP-GS	AB	R	Н	2B	3B	HR	RBI	SB-A	
2018	.291	45-44	165	20	48	10	0	1	24	1-2	
2019	.200	20-1	20	4	4	0	0	1	4	0-0	
2020	.000	2-0	1	0	0	0	0	0	0	0-0	
CAREER	.280	67-45	186	24	52	11	0	2	28	1-2	

QUIÑONES CAREER HIGHS

At Bats: 6, three times (last vs. Bethune, 5/6/2018) Runs: 1, 23 times (last vs Central Michigan, 6/2/2019) Hits: 3, three times (last vs. Bethune, 5/6/2018)

HR: 1, twice (last vs. UCF, 5/8/2018) **RBI**: 5, at Florida State, 4/29/2018

Walks: 2, three times (last at Virginia Tech, 5/11/2018)

43 • GABE RIVERA

OF

C/OF

5-11 • 215 • JR • Miami, Fla. • Miami Killian

- Powerful corner outfielder, one of strongest players on team
- Homered in NCAA tournament debut vs. Central Michigan
- · Has 10 multi-hit games and 10 multi-RBI games in career
- · Three-year varsity letterwinner that led team to state title
- Named Class 9A player of the year and hitter of the year in 2017

RIVERA CAREER STATISTICS

YEAR	AVG	GP-GS	AB	R	Н	2B	3B	HR	RBI	SB-A	
2018	.224	22-14	58	6	13	2	1	2	9	0-1	
2019	.290	38-29	100	29	29	5	2	7	31	6-6	
2020	.444	3-3	9	2	4	0	0	1	5	0-1	
CAREER	.275	63-46	167	37	46	7	3	10	45	6-8	

RIVERA CAREER HIGHS

RUEAR CAREER HIGHS
At Bats: 5, twice ((last vs Bethune-Cookman, 5/4/2019)
Runs: 3, last vs Bethune-Cookman, 5/3/2019
Hits: 3, three times (last vs. Bethune, 5/6/2018)
HR: 1, 10 times (last vs. Rutgers, 2/15/2020)

GS: 1, twice (last vs Rutgers, 2/15/2020) **RBI**: 4, three times (last vs Rutgers, 2/15/2020)

Walks: 2, at Clemson, 4/13/2018

36 • JARED THOMAS

6-0 • 181 • FR • Lakewood, Calif. • Orange Lutheran

- Advanced young bat that can catch and play corner outfield
- Four-year varsity starter, played senior year at Orange Lutheran
- Two-time team captain and three-time first team all-league
- Helped team win league title in all four years of high school
 Led Orange Lutheran to a NHSI Championship in 2019
- Brother, Zach, played baseball at Dixie State University

THOMAS CADEED STATISTICS

YEAR	AVG	GP-GS	AB	R	Н	2B	3B	HR	RBI	SB-A
2020	.000	1-0	2	3	0	0	0	0	0	0-0
CAREER	.000	1-0	2	3	0	0	0	0	0	0-0

THOMAS CAREER HIGHS

At Bats: 2, vs Rutgers, 2/16/2020 Runs: 3, vs Rutgers, 2/16/2020 Walks: 2, vs Rutgers, 2/16/2020

30 • ALEX TORAL

6-1 • 229 • JR • Davie, Fla. • Archbishop McCarthy

- · Preseason All-American is one of top power hitters in country
- Powerful 1B led ACC and was third in D-1 with 24 HR in 2019
- His 24 HR are the second-most by a Hurricane in a season
- First Cane since Zack Collins to homer for first NCAA hit
- Four-year varsity letterwinner at Archbishop McCarthy
- Two-time Under Armour and Perfect Game All-American pick
 Two-time Under Armour Armo
- #2 overall prospect among college freshmen by Perfect Game
- Top 200 MLB Draft-eligible prospect out of HS
- · Honor roll student all four years of high school business major

TORAL CAREER STATISTICS

YEAR	AVG	GP-GS	AB	R	Н	2B	3B	HR	RBI	SB-A
2018	.161	33-28	93	9	15	4	0	1	11	3-4
2019	.293	61-61	215	47	63	6	0	24	67	1-1
2020	.125	3-3	8	2	1	0	0	0	1	0-0
CARFFE	250	97-92	316	58	79	10	0	25	79	4-5

TORAL CAREER HIGHS

At Bats: 7, vs. Maine, 3/3/2018 **Runs:** 4, vs Central Michigan, 6/2/2019 **Hits:** 4, vs Central Michigan, 6/2/2019

HR: 2, three times (last vs Central Michigan, 6/2/2019) RBI: 4, five times (last vs Central Michigan, 6/2/2019) Walks: 3. twice (last vs. Rutgers, 2/15/2020)

38 • LUIS TUERO

INF

1B

5-11 • 184 • R-FR • Hialeah, Fla. • Monsignor Pace

- · Versatile athlete that can play all over the infield
- Limited to 14 games due to season-ending injury
- Made first career start vs. FAU on Feb. 20, playing RF
- Helped Pace win Class 5A State Championship in 2018
- Batted .468 with one homer and 14 RBI as a senior
- Named to Miami Herald All-Dade Class 6A-2A First Team in 2018

TUERO CAREER STATISTICS

YEAR	AVG	GP-GS	AB	R	Н	2B	3B	HR	RBI	SB-A
2019	.333	14-11	36	6	12	3	0	0	2	1-2
2020	.000	1-0	1	1	0	0	0	0	0	0-0
CAREER	.324	15-11	37	7	12	3	0	0	2	1-2

TUERO CAREER HIGHS

At Bats: 4, twice (last vs. Georgia Tech, 3/8/2019) Runs: 1, seven times (last vs. Rutgers, 2/16/2020) Hits: 2, three times (last vs. App State, 3/6/2019) Walks: 1, four times (last vs. App State, 3/6/2019)

0 • MYKANTHONY VALDEZ INF/OF

6-1 • 226 • FR • Davie, Fla. • Calvary Christian

- · Powerful bat, learning to play corner OF after playing 3B in HS
- Four-year varsity letterman with career .350 avg and 13 HR
- Hit seven home runs as a senior at Calvary Christian
- Helped lead Calvary Christian to state championship in 2019
- · First team all-county by Miami Herald and Sun Sentinel

VALDEZ CAREER STATISTICS

YEAR	AVG	GP-GS	AB	R	Н	2B	3B	HR	RBI	SB-A
2020	.000	1-0	2	0	0	0	0	0	0	0-0
CAREER	.000	1-0	2	0	0	0	0	0	0	0-0

VALDEZ CAREER HIGHS

At Bats: 2 vs Rutgers 2/16/2020

27 • ANTHONY VILAR

5-10 • 190 • SO • Miami, Fla. • Westminster Christian

- · High baseball IQ, good approach at plate, All-ACC Academic
- · Started all 61 games, making 50 starts at 2B and 11 at SS
- 37th round pick of Chicago Cubs in 2018 MLB Draft
- Team MVP and team captain as junior and senior at WCS
- Hit .457 with 12 HR as a senior and .500 with 10 HR as a junior
- .434 with 10 home runs, 59 RBI and 21 stolen bases in 2016
- Member of WCS state championship team in 2015
- Father, Henry, played baseball at Miami from 1990-91

VILAR CAREER STATISTICS

YEAR	AVG	GP-GS	AB	R	Н	2B	3B	HR	RBI	SB-A
2019	.291	61-61	237	49	69	12	1	5	39	0-2
2020	.417	3-3	12	3	5	1	0	0	3	1-1
CAREER	.297	64-64	249	52	74	13	1	5	42	1-3

VILAR CAREER HIGHS

VILAR CARCE HIGHS
At Bats: 6, vs Central Michigan, 6/2/2019
Runs: 4, twice (last at FAU, 3/27/2019)
Hits: 4, twice (last at FAU, 3/27/2019)
2B: 2, vs Rutgers, 2/17/2019
HR: 2, at Wake Forest. 5/11/2019

RBI: 3, five times (last vs. Rutgers, 2/16/2020)
Walks: 3. three times (last vs FGCU, 4/16/2019)

2 • FREDDY ZAMORA

INF

6-1 • 189 • JR • Miami, Fla. • Miami Killian Senior

- Five-tool player with All-America potential
- Freshman All-American by Collegiate Baseball in 2018
- Named to 2018 ACC All-Freshman Team
- Started all 54 games as freshman, leading team in most categories
- Four-year varsity letterwinner at Miami Killian Senior
- · Helped lead team to district title and GMAC title senior year
- · Earned 2017 and 2016 first-team All-Dade from Miami Herald
- Batted .430 during junior season and batted .400 senior year
- · Father, Freddy, was a professional baseball player in Nicaragua

ZAMORA CAREER STATISTICS

YEAR	AVG	GP-GS	AB	R	Н	2B	3B	HR	RBI	SB-A
2018	.303	54-54	211	32	64	12	4	1	28	20-24
2019	.296	50-50	199	43	59	12	0	6	46	13-16
CAREER	.300	104-104	410	75	123	24	4	7	74	33-40

ZAMORA CAREER HIGHS


At Bats: 6, four times (last at Pitt, 3/29/2019)
Runs: 3, four times (last at Pitt, 3/29/2019)
Hits: 4, three times (last at Pitt, 3/29/2019)
2B: 2, five times (last vs. UNC, 5/24/19)
HR: 1, seven times (last vs FSU, 4/7/19)
RBI: 5, at Pitt. 3/29/2019

Walks: 2. 11 times (last vs Southern, 6/1/19)





53 BRIAN VAN BELLE R-SR RHP PEMBROKE PINES, FLA. 6-2, 187 LB.



The Van Belle Profile

B/T: R/R

High School: Archbishop McCarthy **Previous School:** Broward College

Career Record: 11-2

Career ERA: 3.11

Favorite Pitch: Circle Change-Up

Favorite Sport (non-baseball): Basketball

Favorite Movie: The Benchwarmers

Favorite Actor: Zach Galifianakis
Favorite Band / Aritst: Kodak Black

Favorite Athlete (non-baseball): Kobe Bryant

Favorite Baseball Player: Jacob DeGrom

Major: Sport Admnistration / Minor: Criminology

2019 ALL-ACC SECOND TEAM 2019 ALL-STARKVILLE REGIONAL

Redshirt Junior (2019): Made 16 starts, finishing the season as Miami's Friday night starter...Led all starters with a 3.30 ERA and posted a team-high 10 wins...Became the first Hurricane since Michael Mediavilla in 2016 to win 10 games in a season...Struck out 84 batters over a team-leading 95.1 innings pitched...Won Miami debut, tossing six scoreless innings and striking out five vs. Rutgers (Feb. 17)...Struck out a season-high nine batters in win over UMBC (Mar. 3)...Earned third win after holding Georgia Tech to two runs over 6.2 innings (Mar. 10)...Struck out seven over six innings vs. NC State (Mar. 24)...Tied season-high nine strikeouts in win at Pitt (Mar. 31)...Limited Virginia to one run over 6.2 innings in win over Cavaliers (Apr. 14)...Struck out eight over season-best 8.1 scoreless innings in win over Virginia Tech (Apr. 27)...Earned seventh win of the year after seven strong innings vs. Bethune-Cookman (May 3)...Won third consecutive start, tossing 6.2 innings at Wake Forest (May 10)...Earned a win in ACC tournament debut vs. Virginia (May 23)...Threw eight excellent innings in NCAA tournament win over Central Michigan (June 2), fanning eight Chippewas.

Prior to Miami: Spent three seasons at Broward College, missing first two due to injury...Named to 2018 FCSAA All-Academic Team...Helped Seahawks win Southern Conference Championship in 2018...Made 11 starts in 2018, going 5-1 with a 4.15 ERA and striking out 48 while walking 11 over 65 innings pitched.

High School: Played for four years at Archbishop McCarthy...Earned three varsity letters...2013 & 2015 FHSAA Class 6A state champions.

Personal: Parents are Mike and Jackie Van Belle...has two sisters, Kimberly and Lindsay...intends to major in sport administration.

VAN BELLE CAREER STATISTICS

YEAR	ERA	W-L	APP	IP	Н	R	ER	ВВ	SO	SV	B/AVG	
2019	3.30	10-2	16	95.1	91	41	35	24	84	0	.247	
2020	0.00	1-0	1	6.0	4	0	0	0	10	0	.182	
CAREER	3.11	11-2	17	101.1	95	41	35	24	94	0	.243	

VAN BELLE CAREER HIGHS

Innings: 8.1, vs Virginia Tech, 4/27/2019 **Hits**: 8, vs Central Michigan, 6/2/2019

Runs: 7, at UNC, 3/17/2019 Earned Runs: 6, at UNC, 3/17/2019 Strikeouts: 10, vs. Rutgers, 2/14/2020 Walks: 5, at Louisville, 4/20/2019

		.,							
		<u>Va</u>	n Be	lle I	<u>n 20</u>	<u>)19</u>			
DATE	OPPON.	W/L	IP	Н	R	ER	ВВ	K	NP
2/17	Rutgers*	W	6.0	5	0	0	1	5	79
2/24	@Florida*	L	6.0	7	3	2	2	2	92
3/3	UMBC*	W	5.0	2	1	0	1	9	78
3/10	Ga Tech*	W	6.2	6	2	2	2	4	108
3/17	@UNC*	L	3.0	7	7	6	0	5	56
2/24	NC State*	ND	6.0	7	2	2	1	7	91
3/31	@Pitt*	W	6.1	4	3	2	2	9	108
4/7	Florida St.*	ND	3.2	6	3	3	1	6	79
4/14	@UVA*	W	6.2	7	1	1	1	6	78
4/20	@Louisville*	ND	4.2	5	5	5	5	0	91
4/27	Virginia Tech*	W	8.1	4	0	0	2	8	104
5/3 Be	ethune-Cookman	* W	7.0	4	3	2	0	3	84
5/10	@Wake*	W	6.2	5	2	2	3	2	99
5/16	Duke*	ND	6.0	7	3	3	1	5	96
5/23	Virginia*	W	5.1	7	3	2	1	5	90
6/2 0	Central Michigan*	W	8.0	8	3	3	1	8	115
* indic	ates game starte	d; othe	rs are re	lief app	oearan	ces			

		<u>Van</u>	Bel	le In	20	20			
DATE	OPPON.	W/L	IP	н	R	ER	ВВ	К	NP
2/14	Rutgers*	W	6.0	4	0	0	0	10	86
* indicat	es game start	ed; others	are reli	ef appe	aranc	es			





CHRIS McMAHON JR RHP WEST CHESTER, PA. 6-2, 217 LE



The McMahon Profile Favorite Pitch: Fastball

B/T: R/R Favorite Sport (non-baseball): Basketball

 High School: West Chester Bayard Rustin
 Favorite Movie: The Sandlot

 Career Record: 5-3
 Favorite Actor: Will Ferrell

Career ERA: 3.89 Favorite Band / Artist: Meek Mill

Favorite Athlete (non-baseball): Kobe Bryant

Favorite Baseball Player: Chase Utley
Major: Business Management

2019 ALL-ACC ACADEMIC
2019 USA BASEBALL COLLEGIATE NATIONAL TEAM

Sophomore (2019): Made 12 starts, primarily as Miami's Saturday starter...Went 3-2 with a 3.72 ERA in his 12 appearances...Struck out 67 batters and walked just 23 over 60.1 innings...Opened season with win over Rutgers, tossing 5.1 innings of three-hit, one-run ball (Feb. 16)...Struck out seven over 6.2 innings at Florida (Feb. 23)...Fanned a season-high 10 batters while allowing just one unearned run on three hits over six innings against UMBC (Mar. 2)...Racked up nine strikeouts over six innings against NC State (Mar. 23)...Allowed just three hits over seven shutout innings while striking out nine in win against Florida State (Apr. 6)...Threw 4.2 shutout innings at Virginia (Apr. 13)...Impressed in first start back from injury, tossing 2.2 innings of one-run ball at Wake Forest (May 13)...Threw five scoreless innings against Duke (May 18) in regular season finale, striking out six and allowing just one hit...Made NCAA postseason debut against Central Michigan (May 31), striking out five over 4.1 innings in Starkville Regional opener.

True Freshman (2018): Made six appearances and four starts in first season...Posted 4.44 ERA and 18 strikeouts in 26.1 innings...Finished 1-1 in first year...Missed first month of season due to offseason meniscus surgery...Made career debut with 2.1 innings of relief at Georgia Tech (March 31)...Collected first two strikeouts of career against Yellow Jackets...Allowed three runs in 3.0 innings vs. FAU (April 4)...Made first start of career vs. UCF (April 11), scattering four hits in 4.2 scoreless innings...Delivered best start of career vs. FGCU (April 18), tossing 8.0 dominant frames and allowing just one run to pick up first win...Struck out eight batters vs. Eagles and issued zero walks in 89-pitch outing...Struck out four in 5.1 innings in loss vs. FIU (April 25)...Made final start of season at Virginia Tech (May 13), allowing three earned runs in 3.0 innings.

High School/Prep: Selected in 33rd round of 2017 Major League Baseball First-Year Player Draft by Atlanta...Three-year letterwinner at West Chester Rustin...Helped lead team to league championships all three seasons of high school...Earned first-team all-conference recognition each year of career...Named conference's "Player of the Year" in 2017...Went 8-0 on hill and finished with 0.77 ERA senior year...Batted .437 in final year and .417 in junior year...Ranked No. 76 overall in Baseball America's list of top 500 MLB Draft prospects...Also played basketball and soccer at West Chester...First-team all-conference selection in final season playing soccer.

Personal: Parents are Jim and Jo Anne...Intends to major in finance...Honor roll student all four years of high school.

McMAHON CAREER STATISTICS

YEAR	ERA	W-L	APP	IP	Н	R E	₽R	ВВ	SO	SV	B/AVG
2018	4.44	1-1	6	26.1	25	15 1	13	9	18	0	.248
2019	3.73	3-2	12	60.1	50	28 2	25	23	67	0	.229
2020	3.00	1-0	1	6.0	5	2	2	1	9	0	.227
CAREER	3.89	5-3	19	92.2	80	45 4	40	33	94	0	.235

McMAHON CAREER HIGHS

Innings: 8.0, vs. FGCU, 4/18/2018

Hits: 7, three times (last vs C. Michigan, 5/31/19)

Runs: 6, twice (last vs Pitt, 3/30/19) Earned Runs: 6, twice (last vs Pitt, 3/30/19) Strikeouts: 10, vs. UMBC, 3/2/2019

Walks: 5, at UNC, 3/16/2019


		Mc	MAH	ON	In 20	019			
DATE	OPPON.	W/L	IP	Н	R	ER	ВВ	K	NP
2/16	Rutgers*	W	5.0	3	1	1	2	4	81
2/23	@Florida*	ND	6.2	5	2	2	2	7	97
3/2	UMBC*	ND	6.0	3	1	0	2	10	99
3/9	Ga Tech*	ND	5.1	5	3	3	2	6	94
3/16	@UNC*	L	4.0	5	6	6	5	3	93
3/23	NC State*	L	6.0	6	5	4	1	9	91
3/30	@Pitt*	ND	3.2	7	6	6	3	1	97
4/6	Florida St.*	W	7.0	3	0	0	3	9	95
4/13	@UVA*	ND	4.2	2	0	0	1	4	67
5/13	@Wake*	ND	2.2	3	1	1	1	3	42
5/18	Duke*	`W	5.0	1	0	0	0	6	60
5/31 C	entral Michigan*	ND	4.1	7	3	2	1	5	97
* indica	ates game starte	d; othe	rs are re	lief ap	pearand	es			

		Mcl	MAH(ON I	n 20	020									
DATE	OPPON.	W/L	IP	н	R	ER	ВВ	K	NP						
2/15	Rutgers*	W	6.0	5	2	2	1	9	93						
* indicat	es game star	ted; othe	rs are re	lief app	oearan	ces									
	ndicates game started; others are relief appearances														





21 SLADE CECCONI SO RHP OVIEDO, FLA. 6-4, 219 LB.



The Cecconi Profile

B/T: R/R

High School: Trinity Prep

Career ERA: 3.98

Favorite Pitch: Located Fastball

Favorite Sport (non-baseball): Football

Favorite Movie: Forrest Gump
Favorite Actor: Johnny Depp

Favorite Band/Artist: J. Cole and Drake

Favorite Athlete (non-baseball): LeBron James

Favorite Baseball Player: Max Scherzer

Major: Undeclared

2019 FRESHMAN ALL-AMERCA (COLLEGIATE BASEBALL NEWSPAPER) 2019 ALL-ACC ACADEMIC

True Freshman (2019): Made 17 appearances in debut season, including 13 starts...Went 5-4 with a 4.16 ERA...struck out 89 batters over 80.0 innings pitched...Made Miami debut throwing two scoreless innings of relief vs. Rutgers (Feb. 16)...Won first start as a Hurricane, striking out five over five innings against FAU (Feb. 20)...Had four strike-outs over four innings in no-decision at FIU (Feb. 27)...Struck out eight and held Appalachian State (Mar. 6) to one run in six innings...Threw a season-high seven innings, allowing just one run in win over Jackson State (Mar. 13)...Picked up fourth win after throwing 5.1 innings at FAU (Mar. 27)...Tossed five no-hit innings and struck out seven in win at FGCU (Apr. 10)...Made first weekend start at Louisville (Apr. 18)...Threw 3.1 innings of relief vs. Duke (May 17)...Tossed a pair of scoreless innings of relief vs. Virginia at ACC tournament (May 23)...Made NCAA tournament debut vs. Central Michigan (May 31), throwing 2.2 innings of relief...Tied season-high of seven innings, starting Starkville Regional final vs. Mississippi State (June 2).

High School: Selected in the 38th round of the 2018 Major League Baseball First-Year Player Draft by the Baltimore Orioles...2018 Under Amour All-American, 2018 Perfect Game All-American and 2018 Rawlings First Team All-American...Rated the No. 39 overall 2018 draft prospect by Perfect Game, No. 62 by MLB Pipeline...Five-year varsity letterman at Trinity Prep, where he was named Offensive Player of the Year in 2018 and team MVP in 2017.... Member of Team USA development program and 2018 40-man roster.

Personal: Parents are TJ and Kelly Cecconi...Has one brother, Cole...Intends to major in health sciences

CECCONI CAREER STATISTICS

YEAR	ERA	W-L	APP	IP	Н	R	ER	BB	SO	SV	B/AVG
2019	4.16	5-4	17	80.0	79	44	37	18	89	0	.249
2020	1.50	1-0	1	6.0	2	1	1	1	8	0	.105
CAREER	3.98	6-4	18	86.0	81	45	38	19	97	0	.241

CECCONI CAREER HIGHS

Innings: 7.0, twice (last vs. Miss. State, 6/2/2019) **Hits**: 8, vs. Bethune-Cookman, 5/4/2019 **Runs**: 6, twice (last vs. Bethune, 5/4/2019)

Earned Runs: 6, at FAU, 3/27/2019

Strikeouts: 9, twice (last vs. Bethune, 5/4/2019)

Walks: 4, at FIU, 2/27/2019

		C	ecco	ni Ir	20 [.]	19			
DATE	OPPON.	W/L	IP	н	R	ER	ВВ	K	NP
2/16	Rutgers	ND	2.0	2	0	0	0	2	38
2/20	FAU*	W	5.0	4	3	2	0	5	74
2/27	@FIU*	ND	4.0	5	2	2	4	4	84
3/6	App State*	W	6.0	4	1	1	1	8	88
3/13	Jackson St.*	W	7.0	7	1	1	2	5	113
3/20	Columbia*	L	5.1	5	3	2	2	3	86
3/27	@FAU*	W	5.1	6	6	6	2	6	89
4/3	FAU*	L	5.0	7	5	5	0	4	98
4/10	@FGCU*	W	5.0	0	0	0	4	7	90
4/18	@Louisville*	L	4.0	7	5	5	0	4	84
4/26	Virginia Tech*	ND	5.0	4	2	2	1	9	101
5/4 Be	ethune-Cookman	*ND	5.2	8	6	1	0	9	90
5/11	@Wake*	ND	5.2	6	3	3	1	4	88
5/17	Duke	ND	3.1	4	2	2	1	5	64
5/23	Virginia	ND	2.0	1	0	0	0	4	33
5/31 (Central Michigan	ND	2.2	3	2	2	0	4	42
6/2	Miss. State*	L	7.0	6	3	3	0	6	85
* indic	ates game starte	d; othe	rs are re	lief ap	pearan	ces			

		Ce	eccol	11 IN	202	<u>20</u>				
ATE	OPPON.	W/L	IP	н	R	ER	ВВ	K	NP	
/16	Rutgers	W	6.0	2	1	1	1	8	88	
indica	tes game stai	rted; othe	rs are re	lief app	oearan(cces				

Cocconi In 2020







2020 Miami Hurricanes Baseball Overall Statistics for Miami (FL) (as of Feb 18, 2020) (All games Sorted by Batting avg)



Record: 3-0 Home: 3-0 Away: 0-0 ACC: 0-0

Player	avg	gp-gs	ab	r	h	2b	3b	hr	rbi	tb	slg%	bb	hp	so g	jdp	ob%	sf	sh	sb-att	ро	а	e fld%
44 Adrian Del Castillo	.556	3-3	9	3	5	1	0	2	6	12	1.333	1	0	0	0	.600	0	0	0-0	27	1	0 1.000
43 Gabe Rivera	.444	3-3	9	2	4	0	0	1	5	7	.778	2	1	1	0	.583	0	0	0-1	4	0	0 1.000
27 Anthony Vilar	.417	3-3	12	3	5	1	0	0	3	6	.500	1	0	3	0	.462	0	0	1-1	2	7	0 1.000
51 Tony Jenkins	.400	3-3	10	3	4	1	0	0	0	5	.500	3	0	3	0	.538	0	0	1-2	8	1	0 1.000
10 JP Gates	.400	3-3	10	2	4	0	0	1	2	7	.700	0	0	1	0	.400	0	0	0-0	0	0	0 .000
16 Raymond Gil	.273	3-3	11	2	3	2	0	0	0	5	.455	1	1	3	0	.385	0	0	0-1	2	1	0 1.000
28 Jordan Lala	.182	3-3	11	1	2	0	0	0	0	2	.182	1	1	4	1	.308	0	0	0-2	2	0	0 1.000
30 Alex Toral	.125	3-3	8	2	1	0	0	0	1	1	.125	5	1	2	0	.500	0	0	0-0	13	5	1 .947
13 Tyler Paige	.125	3-3	8	0	1	0	0	0	1	1	.125	1	0	3	0	.222	0	1	0-0	2	5	0 1.000
			ı																	ı		
35 Chad Crosbie	.500	1-0	2	1	1	1	0	0	0	2	1.000	0	0	1	0	.500	0	0	0-0	0	0	0 .000
41 Chet Moore	.500	1-0	2	0	1	0	0	0	0	1	.500	0	0	1	0	.500	0	0	0-0	0	0	0 .000
36 Jared Thomas	.000	1-0	2	3	0	0	0	0	0	0	.000	2	1	0	0	.600	0	0	0-0	12	0	0 1.000
0 Mykanthony Valdez	.000	1-0	2	0	0	0	0	0	0	0	.000	0	0	1	0	.000	0	0	0-0	0	0	0 .000
38 Luis Tuero	.000	1-0	1	1	0	0	0	0	0	0	.000	0	0	0	0	.000	0	0	0-0	0	0	0 .000
31 Isaac Quinones	.000	2-0	1	0	0	0	0	0	0	0	.000	1	0	0	0	.500	0	0	0-0	4	0	0 1.000
61 Yordani Carmona	.000	1-0	1	0	0	0	0	0	0	0	.000	0	0	0	0	.000	0	0	0-0	0	0	0 .000
40 Austin Pollak	.000	1-0	1	0	0	0	0	0	0	0	.000	0	0	1	0	.000	0	0	0-0	0	0	0 .000
9 Josh Lauck	.000	1-0	0	0	0	0	0	0	1	0	.000	2	0	0	0	1.000	0	0	0-0	0	1	1 .500
Totals	.310	3	100	23	31	6	0	4	19	49	.490	20	5	24	1	.448	0	1	2-7	81	22	2 .981
Opponents	.177	3	96	9	17	1	0	3	9	27	.281	5	4	41	2	.245	1	0	1-1	72	29	4 .962

LOB - Team (31), Opp (16). DPs turned - Team (2), Opp (1).

(All games Sorted by Earned run avg)

Player	era	w-l	app gs	cg	sho	sv	ip	h	r	er	bb	so	2b	3b	hr	b/avg	wp	hp	bk s	sfa s	sha
53 Brian Van Belle	0.00	1-0	1 1	C	0/0	0	6.0	4	0	0	0	10	0	0	0	.182	0	0	0	0	0
21 Slade Cecconi	1.50	1-0	1 1		0/0	0	6.0	2	1	1	1	8	0	0	0	.105	1	1	0	1	0
7 Chris McMahon	3.00	1-0	1 1	C	0/0	0	6.0	5	2	2	1	9	1	0	0	.227	0	1	0	0	0
18 Alex McFarlane	0.00	0-0	1 (C	0/0	0	2.0	0	0	0	0	3	0	0	0	.000	1	0	0	0	0
99 Daniel Federman	0.00	0-0	1 (C	0/0	1	1.1	0	0	0	1	0	0	0	0	.000	0	1	0	0	0
52 Jake Garland	0.00	0-0	1 (C	0/0	0	1.0	0	0	0	0	3	0	0	0	.000	0	0	0	0	0
19 Alex Munroe	0.00	0-0	1 (C	0/0	0	1.0	1	0	0	0	1	0	0	0	.250	0	0	0	0	0
17 Spencer Bodanza	0.00	0-0	1 (C	0/0	0	1.0	2	1	0	0	2	0	0	1	.500	0	0	0	0	0
22 Albert Maury, Jr.	0.00	0-0	1 (C	0/0	0	1.0	1	0	0	0	1	0	0	0	.333	0	0	0	0	0
10 JP Gates	0.00	0-0	1 (C	0/0	0	0.1	0	0	0	0	1	0	0	0	.000	0	0	0	0	0
47 Tyler Keysor	6.75	0-0	1 (C	0/0	0	1.1	1	1	1	1	3	0	0	1	.200	0	0	0	0	0
32 Alex Ruiz	99.00	0-0	1 (C	0/0	0	0.0	1	4	3	1	0	0	0	1	.500	0	1	1	0	0
Totals	2.33	3-0	3 3		0/0	1	27.0	17	9	7	5	41	1	0	3	.177	2	4	1	1	0
Opponents	7.88	0-3	3 3	(0/0	0	24.0	31	23	21	20	24	6	0	4	.310	3	5	0	0	1

PB - Team (1), Thomas, J. 1.



2019 Miami Hurricanes Baseball Conference statistics for Miami (FL) (as of May 18, 2019) (ACC games only Sorted by Batting avg)



Record: 18-12 Home: 9-6 Away: 9-6 ACC: 18-12

Player	avg	gp-gs	ab	r	h	2b	3b	hr	rbi	tb	slg%	bb	hp	so (gdp	ob%	sf	sh	sb-att	ро	а	<u>e</u>	fld%
16 Raymond Gil	.321	29-28	106	18	34	11	0	4	17	57	.538	13	0	38	1	.395	0	0	0-0	15	33	7	.873
10 JP Gates	.320	24-21	75	9	24	6	0	2	13	36	.480	7	1	23	0	.376	2	0	0-0	1	2	0	1.000
2 Freddy Zamora	.303	24-24	99	19	30	3	0	4	22	45	.455	12	2	15	3	.383	2	0	8-10	29	52	13	.862
24 Michael Amditis	.295	29-29	105	17	31	5	0	5	16	51	.486	12	1	13	4	.373	0	1	0-0	255	22	6	.979
51 Tony Jenkins	.269	23-8	26	9	7	1	1	0	2	10	.385	7	2	6	0	.457	0	0	1-2	28	0	0	1.000
44 Adrian Del Castillo	.254	30-30	114	23	29	6	0	6	28	53	.465	14	3	19	2	.343	3	0	1-1	46	3	0	1.000
28 Jordan Lala	.252	30-30	111	24	28	3	1	1	4	36	.324	28	4	23	1	.420	0	0	12-17	80	1	2	.976
27 Anthony Vilar	.248	30-30	113	15	28	5	0	2	15	39	.345	25	1	27	4	.388	0	1	0-0	37	83	2	.984
30 Alex Toral	.248	30-30	105	19	26	2	0 :	11	28	61	.581	16	1	37	0	.347	2	0	1-1	226	13	2	.992
			i														ı						
40 Austin Pollak	1.000	1-0	1	0	1	0	0	0	0	1	1.000	0	0	0	0	1.000	0	0	0-0	0	0	0	.000
43 Gabe Rivera	.227	18-13	44	9	10	2	1	1	7	17	.386	5	1	14	2	.320	0	0	1-1	23	0	0	1.000
4 Dylan Cloonan	.214	9-8	28	3	6	1	0	1	4	10	.357	2	0	9	0	.258	1	0	0-0	14	1	0	1.000
38 Luis Tuero	.200	2-1	5	1	1	1	0	0	0	2	.400	0	0	1	0	.200	0	0	0-0	0	0	0	.000
9 Willy Escala	.185	18-7	27	4	5	2	0	0	2	7	.259	2	0	8	1	.241	0	1	2-2	12	21	1	.971
35 Chad Crosbie	.167	17-8	30	4	5	0	0	1	4	8	.267	3	0	8	0	.235	1	1	1-2	10	0	0	1.000
31 Isaac Quinones	.167	7-0	6	0	1	0	0	0	1	1	.167	0	0	0	0	.167	0	0	0-0	4	0	0	1.000
41 Chet Moore	.111	7-2	9	1	1	0	0	0	0	1	.111	0	0	3	0	.111	0	0	0-0	1	0	0	1.000
13 Tyler Paige	.000	3-0	1	1	0	0	0	0	0	0	.000	0	0	1	0	.000	0	0	0-0	0	0	0	.000
7 Chris McMahon	.000	1-1	0	0	0	0	0	0	0	0	.000	0	0	0	0	.000	0	0	0-0	0	8	0	1.000
Totals	.266	30	1005	176	267	48	3	38	163	435	.433	146	16	245	18	.364	11	4	27-36	795	266	37	.966
Opponents	.263	30	1039	156	273	55	4	23	137	405	.390	122	27	279	14	.353	7	14	22-28	788	250	19	.982

LOB - Team (218), Opp (258). DPs turned - Team (19), Opp (23).

(ACC games only Sorted by Earned run avg)

Player	era	w-l	арр д	s	сg	sho	sv	ip	h	r	er	bb	so	2b	3b	hr	b/avg	wp	hp	bk s	sfa :	<u>sha</u>
99 Daniel Federman	3.60	3-4	20	0	0	0/2	3	30.0	27	16	12	10	36	5	0	3	.237	2	2	0	3	2
53 Brian Van Belle	4.03	5-1	10 1	0	0	0/1	0	58.0	58	28	26	18	52	14	1	7	.253	2	7	0	0	0
7 Chris McMahon	4.70	2-2	8	8	0	0/1	0	38.1	32	21	20	16	41	7	0	2	.230	0	2	0	0	3
14 Evan McKendry	5.85	3-2	8	8	0	0/1	0	40.0	53	29	26	14	42	11	0	5	.312	3	5	0	1	1
32 Alex Ruiz	0.00	0-0	2	0	0	0/0	0	1.2	1	0	0	1	2	0	0	0	.167	0	0	0	0	0
36 Jeremy Cook	1.42	0-1	8	0	0	0/0	0	6.1	3	1	1	7	2	0	0	0	.136	2	1	0	0	0
19 Mark Mixon	1.80	2-0	12	0	0	0/1	0	10.0	14	6	2	3	10	2	1	0	.341	1	0	1	0	2
0 Greg Veliz	2.57	0-1	18	0	0	0/2	8	21.0	14	8	6	14	34	3	0	1	.187	3	3	0	0	1
10 JP Gates	3.12	1-0	9	0	0	0/1	0	8.2	4	4	3	13	7	0	0	1	.160	0	0	0	0	2
47 Tyler Keysor	3.38	2-0	9	1	0	0/1	0	18.2	23	11	7	7	17	2	0	1	.280	2	3	0	0	0
21 Slade Cecconi	6.00	0-1	4	3	0	0/0	0	18.0	21	12	12	3	22	6	1	1	.280	1	2	1	2	0
55 Bailey Mantilla	11.37	0-0	8	0	0	0/1	0	6.1	10	8	8	6	7	1	0	0	.385	1	0	0	0	2
22 Albert Maury, Jr.	12.38	0-0	10	0	0	0/0	0	8.0	13	12	11	10	7	4	1	2	.371	3	2	0	1	1
Totals	4.55	18-12	30 3	30	0	4/4	11	265.0	273	156	134	122	279	55	4	23	.263	20	27	2	7	14
Opponents	5.62	12-18	30 3	30	0	0/0	8	262.2	267	176	164	146	245	48	3	38	.266	33	16	2	11	4

PB - Team (4), Amditis, M. 4, Opp (6). Pickoffs - Team (2), Van Belle, B 1, Veliz, G. 1, Opp (5).



2020 Miami Hurricanes Baseball Game Results for Miami (FL) (as of Feb 18, 2020) (All games)



Date	Opponent		Score	Inns	Overall	ACC	Pitcher of record	Attend	Time
Feb 14, 2020	RUTGERS	W	2-1	9	1-0-0	0-0-0	Van Belle, B (W 1-0)	2700	2:59
Feb 15, 2020	RUTGERS	W	8-2	9	2-0-0	0-0-0	McMahon, C. (W 1-0)	2385	3:29
Feb 16, 2020	RUTGERS	W	13-6	9	3-0-0	0-0-0	Cecconi, S. (W 1-0)	2443	3:26

^{* =} Conference game

⁽⁾ extra inning game



2020 Miami Hurricanes Baseball Games Summary for Miami (FL) (as of Feb 18, 2020) (All games)



Score I Miami (Oppone	(FL)	ngs	1 3 0		3 6 2	4 0 0	5 0 0	6 3 1	7 7 0	8 1 6	9 0 0	Total 23 9	
оррош					_		Ū	_					
	r	Non-Co Hon Awa Ne Da Nig vs Le	Over onferen	all ce ce es es es es	3-0 0-0 3-0 3-0 0-0 1-0 2-0 2-0					After	6 lea tra 7 lea tra tra tra	iling tied ding iling tied ding iling	3-0 0-0 0-0 3-0 0-0 0-0 3-0 0-0
		1-Ří 2-Rí 5+Rí	un gam un gam un gam a innin	es es es gs	1-0 0-0 2-0 0-0					1 . 2+ ł	nome home nome	run runs	2-0 0-0 1-0
	:	Scoring	Shutou 0-2 ru	ns	0-0 1-0			Opp	one 	1	nome i home 2+	run	1-0 1-0 1-0
			3-5 ru 6-9 ru 10+ ru	ns	0-0 1-0 1-0						le 0 er 1 e 2+ er	error	1-0 2-0 0-0
	Ор		0-2 ru 3-5 ru 6-9 ru 10+ ru	ns ns	2-0 0-0 1-0 0-0			1		. mad	e 0 er 1 e 2+ er	rors	1-0 1-0 1-0
	0	red in 1 pp. sco So Opp. so	red in 1 cores fii	st st	2-0 0-0 3-0 0-0			C		hit by	oppoi oppoi ts are	nent	3-0 0-0 0-0
Record Runs W-L	0 0-0	team : 0-0	scores 2 1-0	3 0-0	4 0-0)	5 0-0	6 0-0		7 0-0	8 1-0	9 0-0	10+ 1-0
Record Runs W-L	0 0-0	oppon 1 1-0	ent sc 2 1-0	ores: 3 0-0	4 0-0	١	5 0-0	6 1-0		7 0-0	8 0-0	9 0-0	10+ 0-0
Record Inn. W-L	1	2	g afte : 3 3-0	r : 4 3-0	5 3-0		6 3-0	7 3-(8 3-0			
Record Inn. W-L	1 0-0	trailin 2 0-0	g afte i 3 0-0	4 0-0	5 0-0		6 0-0	7 0-0		8 0-0			
Record Inn. W-L	1 1 1-0	tied at 2 1-0	fter: 3 0-0	4 0-0	5 0-0		6 0-0	7 0-0		8 0-0			
Current	winnin	a strea	k: 3										

Current winning streak: 3 Longest winning streak: 3 Longest losing streak: 0

Home attendance : 7528 (3 dates avg = 2509) Away attendance : 0 (0 dates avg = 0) Total attendance: 7528 (3 dates avg = 2509)



2020 Miami Hurricanes Baseball Miscellaneous Stats for Miami (FL) (as of Feb 18, 2020) (All games)



Multiple Hit Games	2	3	4	5+	Total
27 Anthony Vilar	2	-	-	-	2
10 JP Gates	1	-	-	-	1
43 Gabe Rivera	1	-	-	-	1
44 Adrian Del Castillo	-	1	-	-	1
51 Tony Jenkins	1	-	-	-	1
TEAM	5	1	0	0	6

Multiple RBI Games	2	3	4	5+	Total
44 Adrian Del Castillo	1	1	-	-	2
27 Anthony Vilar	-	1	-	-	1
43 Gabe Rivera	-	-	1	-	1
TEAM	1	2	1	0	4

Hitting Streaks	Longest	Current	Reached Base Streaks Long	gest Current
44 Adrian Del Castillo	3	3	16 Raymond Gil 3	3
10 JP Gates	3	3	43 Gabe Rivera 3	3
51 Tony Jenkins	3	3	51 Tony Jenkins 3	3
43 Gabe Rivera	3	3	10 JP Gates	3
16 Raymond Gil	3	3	27 Anthony Vilar 3	3
27 Anthony Vilar	3	3	30 Alex Toral	3
28 Jordan Lala	2	2	44 Adrian Del Castillo 3	3
30 Alex Toral	1	-	28 Jordan Lala 2	2
41 Chet Moore	1	1	13 Tyler Paige 2	_
13 Tyler Paige	1	-	41 Chet Moore 1	. 1
35 Chad Crosbie	1	1	35 Chad Crosbie 1	. 1
			31 Isaac Quinones 1	. 1
			36 Jared Thomas 1	. 1
			9 Josh Lauck 1	. 1



2020 Miami Hurricanes Baseball Miscellaneous Stats for Miami (FL) (as of Feb 18, 2020) (All games)



Starting Lineup By Position (Team W-L record when starter)

PITCHER:		
7 Chris McMahon	1	(1-0)
53 Brian Van Belle	1 1	(1-0) $(1-0)$
21 Slade Cecconi CATCHER:	Т	(1-0)
	2	(2.0)
44 Adrian Del Castillo	3	(3-0)
FIRST BASE:	_	(2.0)
30 Alex Toral	3	(3-0)
SECOND BASE:	_	(0.0)
13 Tyler Paige	3	(3-0)
THIRD BASE:	_	>
16 Raymond Gil	3	(3-0)
SHORTSTOP:	_	
27 Anthony Vilar	3	(3-0)
LEFT FIELD:		
28 Jordan Lala	3	(3-0)
CENTER FIELD:		
51 Tony Jenkins	3	(3-0)
RIGHT FİELD:		
43 Gabe Rivera	3	(3-0)
DESIGNATED HITTER:		. ,
10 JP Gates	3	(3-0)

Starting Lineup By Lineup Spot (Team W-L record when starter)

LEADOFF: 28 Jordan Lala 2ND SPOT:	3	(3-0)
51 Tony Jenkins 3RD SPOT:	3	(3-0)
44 Adrian Del Castillo	3	(3-0)
CLEANUP: 16 Raymond Gil	3	(3-0)
5TH SPOT: 30 Alex Toral	3	(3-0)
6TH SPOT: 43 Gabe Rivera	3	
7TH SPOT: 27 Anthony Vilar	3	
8TH SPOT: '		` ,
10 JP Gates 9TH SPOT:	3	` ,
13 Tyler Paige	3	(3-0)



2020 Miami Hurricanes Baseball Miscellaneous Stats for Miami (FL) (as of Feb 18, 2020) (All games)



STARTERS SUMMARY

						Po	sition	1	Batting Order												
Player	GS	р	С	1b	2b	3b	SS	lf	cf	rf	of	dh	1st	2nd	3rd	4th	5th	6th	7th	8th	<u>9th</u>
13 Tyler Paige	3				3								.								3
27 Anthony Vilar	3						3						.						3		
43 Gabe Rivera	3									3			.					3			
30 Alex Toral	3			3									.				3				
16 Raymond Gil	3					3										3					
44 Adrian Del Cas	3		3										١.		3						
51 Tony Jenkins	3								3					3							
28 Jordan Lala	3							3					3								
10 JP Gates	3											3	.							3	
53 Brian Van Belle	1	1											١.								
7 Chris McMahon	1	1											.								
21 Slade Cecconi	1	1																			

2020 Miami Hurricanes Baseball Team Game-by-Game for Miami (FL) (as of Feb 18, 2020) Batting (All games)

Date	Opponent	ab	r	h	rbi	2b	3b	hr	tb	bb	ibb	sb	cs	hbp	sac	sf	gdp	k	ро	а	е	lob	avg
Feb 14	RUTGERS	30	2	8	2	1	0	0	9	3	1	0	3	1	0	0	0	9	27	7	0	8	.267
Feb 15	RUTGERS	34	8	11	8	1	0	4	24	7	0	0	0	0	0	0	1	7	27	10	1	9	.297
Feb 16	RUTGERS	36	13	12	9	4	0	0	16	10	0	2	2	4	1	0	0	8	27	5	1	14	.310
Totals		100	23	31	19	6	0	4	49	20	1	2	5	5	1	0	1	24	81	22	2	31	.310

2020 Miami Hurricanes Baseball Team Game-by-Game for Miami (FL) (as of Feb 18, 2020) Pitching (All games)

Date	Opponent	ip	h	r	er	bb	so	2b	3b	hr	wp	bk	hbp	dp	ibb	score	w-l	sv	era
Feb 14	RUTGERS	9.0	5	1	1	2	14	0	0	1	0	0	1	1	0	2-1	1-0	1	1.00
Feb 15	RUTGERS	9.0	6	2	2	1	13	1	0	0	1	0	1	1	0	8-2	2-0	1	1.50
Feb 16	RUTGERS	9.0	6	6	4	2	14	0	0	2	1	1	2	0	0	13-6	3-0	1	2.33
Totals		27.0	17	9	7	5	41	1	0	3	2	1	4	2	0	23-9	3-0	1	2.33