

2016 MIAMI BASEBALL GAME NOTES

Miami Athletic Communications • 5821 San Amaro Drive • Coral Gables, FL 33146

HurricaneSports.com • Twitter & Instagram: @CanesBaseball • Facebook: Facebook.com/TheUBaseball
Home to Four National Championships (1982, 1985, 1999, 2001) and 43 Consecutive NCAA Postseason Appearances

GAME INFORMATION

Date: Wednesday, May 4, 2016 Game Time: 7:00 p.m.

Site: Coral Gables, Fla. | Mark Light Field (4,999)

TV: ESPN3 / WatchESPN

Flagship Radio: 560 WQAM | WQAM.com
• Talent: Kevin Rogers (pxp)

Student Radio: WVUM 90.5 FM | WVUM.org (all games)

Live Stats: HurricaneSports.com

In-Game Updates: @CanesBaseball / @MiamiHurricanes

Postgame Recap: HurricaneSports.com

Series History: Miami leads, 57-14 Coral Gables: Miami leads, 48-11 Boca Raton: Miami leads, 8-3 Neutral: Miami leads, 1-0

First Meeting: March 5, 1982 - Miami won, 18-4 Last Meeting: April 20, 2016 - FAU won, 4-3

Streak: FAU, one win

#4 MIAMI 33-8, 14-5 ACC

2015: 50-17, 22-8 ACC (College World Series) **Last Game:** May 1, 2016 (Coral Gables, Fla.)

12-7 win, Florida A&M

Head Coach: Jim Morris (Elon, 1973)
DI Career: 1,518-657-4 (35th season)
at UM: 1,014-413-3 (23rd season)

vs. FAU: 39-10-0

Starting Pitcher: SO RHP Jesse Lepore (5-0, 2.31 ERA)

#19 FAU

30-12, 14-7 C-USA

2015: 42-19, 19-10 C-USA **Last Game:** May 1, 2016 (Boca Raton, Fla.)

3-4 loss, Southern Miss

3-4 1055, SUULITETTI IVIISS

Head Coach: John McCormack (Lynn, 1990)
DI Career: 273-175 (eighth season)
at FAU: 273-175 (eighth season)

Twitter: @FAU_Baseball

Starting Pitcher: R-SO RHP David McKay (2-3, 3.20 ERA)

MIAMI ATHLETICS COMMUNICATIONS

Camron Ghorbi (Miami, 2011) c.ghorbi@miami.edu | @CamronGhorbi (305) 284-3230 (office) (786-877-7329 (cell)



GAME 42

CORAL GABLES, FLA. (Alex Rodriguez Park at Mark Light Field)



#4 MIAMI HURRICANES (33-8, 14-5 ACC)

Head Coach: Jim Morris (Elon, 1973)

Career Division I Record: 1,518-657-4 (35th season) | Record at UM: 1,014-413-3 (23rd season)



#19 **FLORIDA ATLANTIC OWLS** (30-12, 14-7 C-USA)


Head Coach: John McCormack (Lynn, 1990)

Career Division I Record: 273-175 (eighth season) | Record at FAU: 273-175 (eighth season)

MIDWEEK STORYLINES & NEWS

- No. 4 Miami hosts No. 19 FAU in the final regular season game between the two teams; FAU won Game 1 4-3 on April 20.
- The Hurricanes lead the all-time series against the Owls 57-14, including a 48-11 mark in games played at Mark Light Field.
- UM is coming off a three-game sweep of Florida A&M (April 29 May 1); Miami is 19-3 in nonconference games this year.
- Miami's 26-4 start to the season was the Hurricanes' best through 30 games since starting 27-3 to open the 2008 season.
- The team's 14-5 ACC record is the best in the Coastal Division Miami is looking for its third straight ACC Coastal title.
- In the most recent NCAA RPI release on May 2, UM was ranked No. 4 with 10 wins against the current RPI top 25 (10-5).
 Head coach Jim Morris won his 1,000th game at the University of Miami in a 5-4 walk-off win over Clemson on March 26. With a 4-0 victory over FGCU on April 5, Morris moved past Larry Hays (1,508) into fifth in all-time Division I wins.
- Miami's .984 fielding percentage through May 1 was the third-best mark in the country & the ACC's best percentage.
- Junior Zack Collins opened the week ranked third among active Division I players in career home runs (35) and RBI (166).
- Junior Bryan Garcia sits in third place in all-time saves (35) at Miami; he is the nation's active leader in career saves.
- . Both Collins and Garcia were named to the Midseason Watch List for the 2016 Golden Spikes Award by USA Baseball.
- In a preseason poll of ACC head coaches, the Hurricanes were picked to win the ACC Coastal Division in 2016.
- The Hurricanes made their 24th trip to the College World Series in 2015, finishing 50-17 overall and 22-8 in ACC play.

PROJECTED STARTERS



Miami: **Jesse Lepore** 5-0, 2.31 ERA



FAU: David McKay 2-3, 3.20 ERA

	POTENTIAL STARTING LINEUP										
Pos.	#	Player	AVG	AB	R	Н	2B	3B	HR	RBI	SB-SBA
С	0	Zack Collins	.417	115	33	48	7	0	9	42	0-2
1B	17	Christopher Barr	.274	146	25	40	2	2	0	16	8-9
2B	4	Johnny Ruiz	.347	150	30	52	10	1	1	41	2-5
3B	16	Edgar Michelangeli	.271	144	23	39	4	1	2	22	1-3
SS	51	Brandon Lopez	.308	130	31	53	11	0	1	24	1-2
LF	24	Jacob Heyward	.226	137	30	31	6	0	4	25	5-8
CF	9	Carl Chester	.359	156	40	56	8	0	1	21	12-17
RF	13	Willie Abreu	.262	149	31	39	10	1	7	39	4-6
DH	2	Randy Batista	.236	72	15	17	0	0	1	8	3-4



		(33-8, 14-5 ACC)	
FEBRUARY	(5-2)		
DATE	DAY	OPPONENT	TIME / RESULT
Feb. 13	Saturday	FanFest & Alumni Game**	W, 17-4
Feb. 19	Friday	RUTGERS	W, 4-
Feb. 20	Saturday	RUTGERS	W, 2-0
Feb. 21	Sunday	RUTGERS	W, 8-
Feb. 24	Wednesday	ST. THOMAS (FL)	W, 7-6 (10
Feb. 26	Friday	#1 FLORIDA	L, 0-!
Feb. 27	Saturday	#1 FLORIDA	W, 5-3
Feb. 28	Sunday	#1 FLORIDA	L, 3-7
MARCH (15	i-2)		
DATE	DAY	OPPONENT	TIME / RESULT
March 1	Tuesday	at Miami Marlins (exhibition	ı) L, 1-!
March 2	Wednesday	FGCU	W, 6-2
March 4	Friday	MANHATTAN	W, 10-0
March 5	Saturday	MANHATTAN	W, 14-4
March 6	Sunday	MANHATTAN	W. 7-4
March 8	Tuesday	MAINE	W. 6-2
March 9	Wednesday	STETSON	W, 4-2
March 11	Friday	at Virginia Tech*	L, 3-14
March 12	Saturday	at Virginia Tech*	L, 3-1- W, 8-0
March 13	,	at Virginia Tech*	
	Sunday		W, 7-2
March 16	Wednesday	at UCF	W, 5-2
March 18	Friday	LOUISVILLE*	W, 8-4
March 19	outur uu j	LOUISVILLE*	W, 6-3
March 20		LOUISVILLE*	L, 3-4
March 23	Wednesday	BETHUNE-COOKMAN	W, 5-4
March 25	Friday	CLEMSON*	W, 9-8
March 26	Saturday	CLEMSON*	W, 5-4
March 27	Sunday	CLEMSON*	W, 10-!
March 30	Wednesday	at FAU	postpone
APRIL (12-4	1)		
DATE	DAY	OPPONENT	TIME / RESULT
April 1	Friday	NORTH CAROLINA*	W, 10-4
•	Saturday	NORTH CAROLINA*	W, 7-
∆nril 2			
•	Sunday .	NORTH CAROLINA*	W 7./
April 3	Sunday	NORTH CAROLINA*	, -
April 2 April 3 April 5	Tuesday	at FGCU	W, 4-0
April 3 April 5 April 8	Tuesday Saturday	at FGCU at Notre Dame* (1)	W, 4-0 cancelle
A pril 3 April 5 April 8 April 9	Tuesday Saturday Saturday	at FGCU at Notre Dame* (1) at Notre Dame* (2)	W, 4-l cancelle cancelle
April 3 April 5 April 8 April 9 April 10	Tuesday Saturday Saturday Sunday	at FGCU at Notre Dame* (1) at Notre Dame* (2) at Notre Dame*	W, 4-1 cancelled cancelled W, 10-2
April 3 April 5 April 8 April 9 April 10 April 12	Tuesday Saturday Saturday Sunday Tuesday	at FGCU at Notre Dame* (1) at Notre Dame* (2) at Notre Dame* NOVA SOUTHEASTERN	W, 4-1 cancelle cancelle W, 10-2 W, 8-3
April 3 April 5 April 8 April 9 April 10 April 12 April 13	Tuesday Saturday Saturday Sunday Tuesday Wednesday	at FGCU at Notre Dame* (1) at Notre Dame* (2) at Notre Dame* NOVA SOUTHEASTERN UCF	W, 4-0 cancelled cancelled W, 10-1 W, 8-1 W, 8-2
April 3 April 5 April 8 April 9 April 10 April 12 April 13 April 15	Tuesday Saturday Saturday Sunday Tuesday Wednesday Friday	at FGCU at Notre Dame* (1) at Notre Dame* (2) at Notre Dame* NOVA SOUTHEASTERN UCF at Duke*	W, 4-0 cancelle cancelle W, 10-1 W, 8-1 W, 8-4 W, 14-1
April 3	Tuesday Saturday Saturday Sunday Tuesday Wednesday	at FGCU at Notre Dame* (1) at Notre Dame* (2) at Notre Dame* NOVA SOUTHEASTERN UCF	W, 4-0 cancelle cancelle W, 10-1 W, 8-1 W, 8-4 W, 14-1
April 3 April 5 April 8 April 9 April 10 April 12 April 13 April 15	Tuesday Saturday Saturday Sunday Tuesday Wednesday Friday	at FGCU at Notre Dame* (1) at Notre Dame* (2) at Notre Dame* NOVA SOUTHEASTERN UCF at Duke*	W, 4-1 cancelle cancelle W, 10- W, 8- W, 8- W, 14- L, 5-12
April 3 April 5 April 8 April 9 April 10 April 12 April 13 April 15 April 16	Tuesday Saturday Saturday Sunday Tuesday Wednesday Friday Saturday	at FGCU at Notre Dame* (1) at Notre Dame* (2) at Notre Dame* NOVA SOUTHEASTERN UCF at Duke* at Duke*	W, 4-1 cancelle cancelle W, 10- W, 8- W, 8- W, 14- L, 5-1: W, 9-0
April 3 April 5 April 8 April 9 April 10 April 12 April 13 April 15 April 16 April 17	Tuesday Saturday Saturday Sunday Tuesday Wednesday Friday Saturday Sunday	at FGCU at Notre Dame* (1) at Notre Dame* (2) at Notre Dame* NOVA SOUTHEASTERN UCF at Duke* at Duke* at Duke*	W, 4-1 cancelle cancelle W, 10- W, 8- W, 8- W, 14- L, 5-1: W, 9-1 L, 3-4
April 3 April 5 April 8 April 9 April 10 April 12 April 13 April 15 April 16 April 17 April 20 April 20	Tuesday Saturday Saturday Sunday Tuesday Wednesday Friday Saturday Sunday Wednesday Friday	at FGCU at Notre Dame* (1) at Notre Dame* (2) at Notre Dame* NOVA SOUTHEASTERN UCF at Duke* at Duke* at Duke*	W, 4-1 cancelle w, 10- w, 8-3 w, 8-4 W, 14-1 L, 5-1 W, 9-1 L, 3-4 L, 5-1
April 3 April 5 April 8 April 9 April 10 April 12 April 13 April 15 April 16 April 17 April 20 April 22 April 22	Tuesday Saturday Saturday Sunday Tuesday Wednesday Friday Saturday Sunday Wednesday Friday Saturday Sunday Friday Saturday Saturday	at FGCU at Notre Dame* (1) at Notre Dame* (2) at Notre Dame* NOVA SOUTHEASTERN UCF at Duke* at Duke* at Duke* FAU VIRGINIA*	W, 4-1 cancelle w, 10- w, 8-3 w, 8-4 W, 14-1 L, 5-1 W, 9-1 L, 3-4 W, 9-5
April 3 April 5 April 8 April 9 April 10 April 12 April 15 April 15 April 16 April 17 April 20 April 22 April 23 April 23 April 23 April 24	Tuesday Saturday Saturday Sunday Tuesday Wednesday Friday Saturday Sunday Wednesday Friday Sunday Wednesday Friday Saturday Sunday	at FGCU at Notre Dame* (1) at Notre Dame* (2) at Notre Dame* NOVA SOUTHEASTERN UCF at Duke* at Duke* at Duke* to Uke*	W, 4-1 cancelle w, 10-2 W, 8-3 W, 8-4 W, 14-1 L, 5-12 W, 9-1 L, 3-4 L, 5-1 W, 9-2 L, 3-4
April 3 April 5 April 8 April 9 April 10 April 12 April 13 April 15 April 16 April 17 April 20 April 20	Tuesday Saturday Saturday Sunday Tuesday Wednesday Friday Saturday Sunday Wednesday Friday Saturday Sunday Friday Saturday Saturday	at FGCU at Notre Dame* (1) at Notre Dame* (2) at Notre Dame* NOVA SOUTHEASTERN UCF at Duke* at Duke* at Duke* fau VIRGINIA* VIRGINIA*	W, 7-4 W, 4-1 cancelle w, 10-1 W, 8-3 W, 8-4 W, 14-1 L, 5-1 W, 9-1 L, 3-4 W, 13-3 W, 13-3 W, 11-2
April 3 April 5 April 8 April 9 April 10 April 12 April 15 April 16 April 17 April 20 April 22 April 23 April 24 April 29 April 30	Tuesday Saturday Saturday Sunday Tuesday Wednesday Friday Saturday Sunday Wednesday Friday Sunday Friday Saturday Sunday Friday Saturday Sunday	at FGCU at Notre Dame* (1) at Notre Dame* (2) at Notre Dame* NOVA SOUTHEASTERN UCF at Duke* at Duke* at Duke* t Duke* VIRGINIA* VIRGINIA* VIRGINIA* FLORIDA A&M	W, 4-1 cancelle w, 10- w, 8- w, 8- w, 14- L, 5-1; w, 9- L, 3- k, 5- w, 9- L, 3- w, 13-3
April 3 April 5 April 8 April 9 April 10 April 12 April 15 April 15 April 16 April 17 April 20 April 22 April 23 April 23 April 24 April 29	Tuesday Saturday Saturday Sunday Tuesday Wednesday Friday Saturday Sunday Wednesday Friday Sunday Friday Saturday Sunday Friday Saturday Sunday	at FGCU at Notre Dame* (1) at Notre Dame* (2) at Notre Dame* NOVA SOUTHEASTERN UCF at Duke* at Duke* at Duke* t Duke* VIRGINIA* VIRGINIA* VIRGINIA* FLORIDA A&M	W, 4-1 cancellecancellecancelle W, 10-2 W, 8-4 W, 14-2 L, 5-12 W, 9-1 L, 3-4 L, 5-1 W, 9-3 L, 3-5 W, 9-3 L, 3-7 W, 11-2
April 3 April 5 April 5 April 9 April 10 April 12 April 15 April 16 April 17 April 20 April 22 April 22 April 24 April 29 April 30 MAY (1-0) DATE	Tuesday Saturday Saturday Sunday Tuesday Wednesday Friday Saturday Sunday Wednesday Friday Sunday Wednesday Friday Saturday Saturday Saturday Saturday Saturday Saturday Saturday Saturday	at FGCU at Notre Dame* (1) at Notre Dame* (2) at Notre Dame* NOVA SOUTHEASTERN UCF at Duke* at Duke* at Duke* FAU VIRGINIA* VIRGINIA* VIRGINIA* FLORIDA A&M FLORIDA A&M	W, 4-1 cancellec cancelle W, 10-1 W, 8-3 W, 8-4 W, 14-1 L, 5-1 W, 9-1 L, 3-4 L, 5-1 W, 9-2 L, 3-3 W, 11-2 TIME / RESULT
April 3 April 5 April 5 April 8 April 9 April 10 April 12 April 15 April 16 April 20 April 22 April 22 April 24 April 29 April 30 MAY (1-0) DATE May 1	Tuesday Saturday Saturday Sunday Tuesday Wednesday Friday Saturday Sunday Wednesday Friday Sunday Friday Saturday Saturday Saturday Sunday Friday Sunday Friday Saturday Sunday	at FGCU at Notre Dame* (1) at Notre Dame* (2) at Notre Dame* NOVA SOUTHEASTERN UCF at Duke* at Duke* at Duke* FAU VIRGINIA* VIRGINIA* VIRGINIA* FLORIDA A&M FLORIDA A&M	W, 4-1 cancellecancelle W, 10-2 W, 8-3 W, 8-4 W, 14-2 L, 5-12 W, 9-1 L, 3-4 L, 5-1 W, 9-2 L, 3-3 W, 13-3 W, 11-2 TIME / RESULT
April 3 April 5 April 5 April 8 April 9 April 10 April 15 April 15 April 17 April 20 April 22 April 23 April 24 April 29 April 30 MAY (1-0) DATE May 1 May 4	Tuesday Saturday Saturday Sunday Tuesday Wednesday Friday Saturday Sunday Wednesday Friday Saturday Saturday Saturday Saturday Saturday Sunday Friday Saturday Sunday Friday Saturday	at FGCU at Notre Dame* (1) at Notre Dame* (2) at Notre Dame* NOVA SOUTHEASTERN UCF at Duke* at Duke* at Duke* fAU VIRGINIA* VIRGINIA* VIRGINIA* FLORIDA A&M FLORIDA A&M FAU OPPONENT FLORIDA A&M FAU	W, 4-1 cancellecancellecancelle W, 10-1 W, 8-3 W, 8-4 W, 14-1 L, 5-1 W, 9-1 L, 3-4 L, 5-1 W, 9-2 L, 3-3 W, 11-2 TIME / RESULT W, 12-7 7:00 p.m
April 3 April 3 April 5 April 8 April 9 April 10 April 15 April 15 April 17 April 20 April 22 April 23 April 24 April 29 April 30 MAY (1-0) DATE May 1 May 4 May 7	Tuesday Saturday Saturday Sunday Tuesday Wednesday Friday Saturday Sunday Wednesday Friday Saturday Saturday Saturday Sunday Friday Saturday Sunday Friday Saturday Saturday	at FGCU at Notre Dame* (1) at Notre Dame* (2) at Notre Dame* NOVA SOUTHEASTERN UCF at Duke* at Duke* at Duke* fAU VIRGINIA* VIRGINIA* VIRGINIA* FLORIDA A&M FLORIDA A&M FAU at Georgia Tech*	W, 4-1 cancellec cancelle W, 10-1 W, 8-3 W, 8-4 W, 14-1 L, 5-1 W, 9-1 L, 3-4 L, 5-1 W, 13-3 W, 13-3 W, 11-2 TIME / RESULT 7:00 p.m 7:00 p.m
April 3 April 3 April 5 April 8 April 9 April 10 April 12 April 15 April 16 April 20 April 22 April 23 April 24 April 29 April 30 MAY (1-0) DATE May 1 May 4 May 7 May 8	Tuesday Saturday Saturday Sunday Tuesday Wednesday Friday Saturday Sunday Wednesday Friday Saturday Saturday Saturday Sunday Friday Saturday Sunday Friday Saturday Saturday Saturday	at FGCU at Notre Dame* (1) at Notre Dame* (2) at Notre Dame* NOVA SOUTHEASTERN UCF at Duke* at Duke* at Duke* fAU VIRGINIA* VIRGINIA* VIRGINIA* FLORIDA A&M FLORIDA A&M FAU at Georgia Tech* at Notre Dame* (1)	W, 4-1 cancellec cancelle W, 10-1 W, 8-3 W, 8-4 W, 14-1 L, 5-1 W, 9-1 L, 3-4 L, 5-1 W, 13-3 W, 13-3 W, 11-2 TIME / RESULT 7:00 p.m 7:00 p.m 4:00 p.m
April 3 April 3 April 5 April 8 April 9 April 10 April 12 April 15 April 16 April 20 April 22 April 22 April 23 April 24 April 29 April 30 MAY (1-0) DATE May 1 May 4 May 7 May 8 May 9	Tuesday Saturday Saturday Sunday Tuesday Wednesday Friday Saturday Sunday Wednesday Friday Saturday Saturday Saturday Sunday Friday Sunday Friday Sunday Friday Saturday Sunday Saturday Sunday Wednesday Saturday Sunday Wednesday Saturday Sunday	at FGCU at Notre Dame* (1) at Notre Dame* (2) at Notre Dame* NOVA SOUTHEASTERN UCF at Duke* at Duke* at Duke* fAU VIRGINIA* VIRGINIA* VIRGINIA* FLORIDA A&M FLORIDA A&M FAU at Georgia Tech* at Georgia Tech* at Georgia Tech*	W, 4-1 cancellec cancelle W, 10-1 W, 8-3 W, 8-4 W, 14-1 L, 5-1 W, 9-1 L, 3-4 L, 5-1 W, 9-1 L, 3-1 V, 11-2 TIME / RESULT W, 12-7 7:00 p.m 7:00 p.m 7:00 p.m 7:00 p.m
April 3 April 3 April 5 April 8 April 9 April 10 April 12 April 15 April 16 April 20 April 22 April 22 April 23 April 24 April 29 April 30 MAY (1-0) DATE May 1 May 4 May 7 May 8 May 9 May 10	Tuesday Saturday Saturday Sunday Tuesday Wednesday Friday Saturday Sunday Wednesday Friday Saturday Saturday Saturday Sunday Friday Saturday Sunday Friday Saturday Sunday Friday Saturday Sunday Tuesday	at FGCU at Notre Dame* (1) at Notre Dame* (2) at Notre Dame* NOVA SOUTHEASTERN UCF at Duke* at Duke* at Duke* fau VIRGINIA* VIRGINIA* VIRGINIA* FLORIDA A&M FLORIDA A&M FAU at Georgia Tech* at Georgia Tech* at Georgia Tech* BETHUNE-COOKMAN	W, 4-1 cancellec cancelle W, 10-1 W, 8-3 W, 8-4 W, 14-1 L, 5-1 W, 9-1 L, 3-4 L, 5-1 W, 9-1 L, 3-1 V, 11-2 TIME / RESULT W, 12-1 7:00 p.m 7:00 p.m 7:00 p.m 7:00 p.m
April 3 April 3 April 5 April 8 April 9 April 10 April 12 April 15 April 15 April 16 April 20 April 22 April 23 April 24 April 29 April 30 MAY (1-0) DATE May 1 May 7 May 8 May 9 May 10 May 13	Tuesday Saturday Saturday Sunday Tuesday Wednesday Friday Saturday Sunday Wednesday Friday Saturday Saturday Saturday Sunday Friday Sunday Friday Saturday Sunday Friday Sunday Friday Sunday Tuesday Friday Sunday Tuesday Friday	at FGCU at Notre Dame* (1) at Notre Dame* (2) at Notre Dame* NOVA SOUTHEASTERN UCF at Duke* at Duke* at Duke* fAU VIRGINIA* VIRGINIA* VIRGINIA* FLORIDA A&M FLORIDA A&M FAU at Georgia Tech* at Georgia Tech* BETHUNE-COOKMAN PITTSBURGH*	W, 4-1 cancellec cancelle W, 10-1 W, 8-3 W, 8-4 W, 14-1 L, 5-1 W, 9-1 L, 3-4 L, 5-1 W, 9-1 L, 3-7 W, 13-3 W, 11-2 TIME / RESULT W, 12-1 7:00 p.m 7:00 p.m 7:00 p.m 7:00 p.m 7:00 p.m
April 3 April 3 April 5 April 8 April 9 April 10 April 12 April 15 April 15 April 16 April 17 April 20 April 22 April 23 April 24 April 29 April 30 MAY (1-0) DATE May 1 May 7 May 8 May 9 May 10 May 13 May 14	Tuesday Saturday Saturday Sunday Tuesday Wednesday Friday Saturday Sunday Wednesday Friday Saturday Saturday Saturday Sunday Friday Saturday Sunday Friday Saturday Sunday Friday Saturday Sunday Tuesday	at FGCU at Notre Dame* (1) at Notre Dame* (2) at Notre Dame* NOVA SOUTHEASTERN UCF at Duke* at Duke* at Duke* fAU VIRGINIA* VIRGINIA* VIRGINIA* FLORIDA A&M FLORIDA A&M FAU at Georgia Tech* at Georgia Tech* at Georgia Tech* BETHUNE-COOKMAN PITTSBURGH* PITTSBURGH*	W, 4-1 cancellec cancelle W, 10-1 W, 8-3 W, 8-4 W, 14-1 L, 5-1 W, 9-1 L, 3-4 L, 5-1 W, 9-1 L, 3-7 W, 13-3 W, 11-2 7:00 p.m
April 3 April 3 April 5 April 8 April 9 April 10 April 12 April 13 April 15 April 16 April 17 April 20 April 22 April 23 April 24 April 29 April 29 April 30 MAY (1-0) DATE May 1 May 4 May 4 May 9 May 10 May 13 May 14	Tuesday Saturday Saturday Sunday Tuesday Wednesday Friday Saturday Sunday Wednesday Friday Saturday Saturday Saturday Sunday Friday Sunday Friday Saturday Sunday Friday Sunday Friday Sunday Tuesday Friday Sunday Tuesday Friday	at FGCU at Notre Dame* (1) at Notre Dame* (2) at Notre Dame* NOVA SOUTHEASTERN UCF at Duke* at Duke* at Duke* fAU VIRGINIA* VIRGINIA* VIRGINIA* FLORIDA A&M FLORIDA A&M FAU at Georgia Tech* at Georgia Tech* BETHUNE-COOKMAN PITTSBURGH*	W, 4-1 cancellec cancelle W, 10-1 W, 8-3 W, 8-4 W, 14-1 L, 5-1 W, 9-1 L, 3-4 L, 5-1 W, 9-1 L, 3-7 W, 13-3 W, 11-2 7:00 p.m
April 3 April 3 April 5 April 8 April 9 April 10 April 12 April 13 April 15 April 16 April 17 April 20 April 22 April 23 April 24 April 29 April 29 April 30 MAY (1-0) DATE May 1 May 4 May 4 May 4 May 19 May 10 May 13 May 14 May 15	Tuesday Saturday Saturday Sunday Tuesday Wednesday Friday Saturday Sunday Wednesday Friday Saturday Saturday Saturday Sunday Friday Sunday Friday Saturday Sunday Tuesday Sunday Tuesday Friday Saturday	at FGCU at Notre Dame* (1) at Notre Dame* (2) at Notre Dame* NOVA SOUTHEASTERN UCF at Duke* at Duke* at Duke* fAU VIRGINIA* VIRGINIA* VIRGINIA* FLORIDA A&M FLORIDA A&M FAU at Georgia Tech* at Georgia Tech* at Georgia Tech* BETHUNE-COOKMAN PITTSBURGH* PITTSBURGH*	W, 4-1 cancellec cancelle W, 10-1 W, 8-3 W, 8-4 W, 14-1 L, 5-1 W, 9-1 L, 3-4 L, 5-1 W, 9-1 L, 3-7 W, 13-3 W, 11-2 7:00 p.m
April 3 April 3 April 5 April 8 April 9 April 10 April 12 April 15 April 16 April 17 April 20 April 22 April 23 April 24 April 29 April 30 MAY (1-0) DATE May 1 May 4 May 7 May 8 May 9 May 10 May 13 May 14 May 15 May 17	Tuesday Saturday Saturday Sunday Tuesday Wednesday Friday Saturday Sunday Wednesday Friday Saturday Saturday Saturday Sunday Wednesday Friday Saturday Sunday Tuesday Tuesday Saturday Sunday Sunday Wednesday Saturday Sunday Wednesday Saturday Sunday Monday Tuesday Sunday Tuesday	at FGCU at Notre Dame* (1) at Notre Dame* (2) at Notre Dame* NOVA SOUTHEASTERN UCF at Duke* at Duke* at Duke* fAU VIRGINIA* VIRGINIA* VIRGINIA* FLORIDA A&M FLORIDA A&M FAU at Georgia Tech* at Georgia Tech* at Georgia Tech* BETHUNE-COOKMAN PITTSBURGH* PITTSBURGH* PITTSBURGH*	W, 4-1 cancellec cancelle W, 10-2 W, 8-3 W, 8-4 W, 14-1 L, 5-1 W, 9-1 L, 3-3 W, 13-3 W, 11-2 TIME / RESULT T:00 p.m 7:00 p.m
April 3 April 3 April 5 April 8 April 9 April 10 April 12 April 15 April 16 April 17 April 20 April 22 April 23 April 24 April 29 April 30 MAY (1-0) DATE May 1 May 4 May 7 May 8 May 9 May 10 May 13 May 14 May 15 May 17 May 17 May 19	Tuesday Saturday Saturday Sunday Tuesday Wednesday Friday Saturday Sunday Wednesday Friday Saturday Saturday Saturday Sunday Friday Saturday Sunday Monday Tuesday Friday Saturday Sunday Tuesday Tuesday Thursday	at FGCU at Notre Dame* (1) at Notre Dame* (2) at Notre Dame* NOVA SOUTHEASTERN UCF at Duke* at Duke* at Duke* FAU VIRGINIA* VIRGINIA* VIRGINIA* VIRGINIA* FLORIDA A&M FLORIDA A&M FAU at Georgia Tech* at Georgia Tech* at Georgia Tech* BETHUNE-COOKMAN PITTSBURGH* PITTSBURGH* FICU at Florida State*	W, 4-1 cancellec cancelle W, 10-2 W, 8-3 W, 8-4 W, 14-2 L, 5-1 W, 9-1 L, 3-4 L, 5-1 W, 9-1 L, 3-2 V, 13-2 V, 13-2 V, 11-2 TIME / RESULT W, 12-2 7:00 p.m
April 3 April 5 April 8 April 9 April 10 April 12 April 13 April 15 April 16 April 17 April 20 April 20 April 22 April 23 April 24 April 29 April 30 MAY (1-0)	Tuesday Saturday Saturday Sunday Tuesday Wednesday Friday Saturday Sunday Wednesday Friday Saturday Saturday Saturday Sunday Wednesday Friday Saturday Sunday Tuesday Tuesday Saturday Sunday Sunday Wednesday Saturday Sunday Wednesday Saturday Sunday Monday Tuesday Sunday Tuesday	at FGCU at Notre Dame* (1) at Notre Dame* (2) at Notre Dame* (2) at Notre Dame* NOVA SOUTHEASTERN UCF at Duke* at Duke* at Duke* FAU VIRGINIA* VIRGINIA* VIRGINIA* VIRGINIA* FLORIDA A&M FLORIDA A&M FAU at Georgia Tech* at Georgia Tech* at Georgia Tech* BETHUNE-COOKMAN PITTSBURGH* PITTSBURGH* FGCU	W, 4-1 cancellec cancelle W, 10-2 W, 8-3 W, 8-4 W, 14-1 L, 5-1 W, 9-1 L, 3-3 W, 13-3 W, 11-2 TIME / RESULT T:00 p.m 7:00 p.m



Location	Coral Gables, Fla.
Enrollment	15,629
Founded	1925
Nickname	Hurricanes
Colors	Orange (PMS 1665), Green (PMS 3435) and White
President	Dr. Julio Frenk
Athletics Director	Blake James
Conference	Atlantic Coast Conference
Stadium / Capacity	Alex Rodriguez Park at Mark Light Field / 4,999
Ticket Office Phone	305-284-2263

BASEBALL COACHING / SUPPORT STAFF

Head Coach	Jim Morris
Record at Miami / Seasons	1,014-413-3 (.719) / 22+
Career Division I Record / Seasons	1,518-657-4 (.695) / 34+
Career Coaching Record / Seasons	1,648-696-4 (.700) / 38+
-	

Associate Head Coach / Hitting / Recru	iting Coor. Gino DiMare (Miami, 1998)
Assistant Coach / Pitching	J.D. Arteaga (Miami, 2002)
Assistant Coach / Catchers	Norberto Lopez (Nova Southeastern, 1999)

Strength & Conditioning Coach	Brian Gabriel (Incarnate Word, 1996)
Athletic Trainer	H.R. Powell (Montclair State, 2013)

Director of Baseball Operations / Camps Robert "G.M." McDaniel (FIU, 2003)

PROGRAM HISTORY

First Year of Baseball	1940
All-Time Program Record	2,485-997-18 (.708)
College World Series Appearances / Last	24 / 2015
College World Series Record	48-40 (.545)
NCAA Regional Appearances/ Last	44 / 2015
NCAA Regional Record	122-44 (.735)
NCAA Super Regional Appearances / Last	11 / 2015
NCAA Super Regional Record	16-10 (.615)
Last Postseason Opponent	Florida / 2015
	College World Series (Omaha, Neb.)
Result	Inst. 2-10

POSTSEASON HISTORY

National Championships: 4 (1982, 1985, 1999, 2001)

College World Series Appearances: 24 (1974, 1978, 1979, 1980, 1981, 1982, 1984, 1985, 1986, 1988, 1989, 1992, 1994, 1995, 1996, 1997, 1998, 1999, 2001, 2003, 2004, 2006, 2008, 2015)

Super Regional Appearances: 11 (1999, 2000, 2001, 2002, 2003, 2004, 2005, 2006, 2008, 2010, 2015)

Super Regional Titles: 7 (1999, 2001, 2003, 2004, 2006, 2008, 2015)

NCAA Regional Appearances: 44 (1971, 1973, 1974, 1975, 1976, 1977, 1978, 1979, 1980, 1981, 1982, 1983, 1984, 1985, 1986, 1987, 1988, 1989, 1990, 1991, 1992, 1993, 1994, 1995, 1996, 1997, 1998, 1999, 2000, 2001, 2002, 2003, 2004, 2005, 2006, 2007, 2008, 2009, 2010, 2011, 2012, 2013, 2014, 2015)

NCAA Regional Titles: 28 (1974, 1978, 1979, 1980, 1981, 1982, 1984, 1985, 1986, 1988, 1989, 1992, 1994, 1995, 1996, 1997, 1998, 1999, 2001, 2002, 2003, 2004, 2005, 2006, 2008, 2010, 2015)









	2016 UNIVERSITY OF MIAMI BASEBALL ROSTER						
No.	Name	Pos.	B/T	HT.	WT.	Year	Hometown / High School / Previous School
0	Zack Collins	С	L/R	6-3	220	Jr.	Pembroke Pines, Fla. / American Heritage
2	Randy Batista	INF	S/R	6-0	185	Jr.	Kissimmee, Fla. / Gateway / Indian River St.
4	Johnny Ruiz	INF	L/R	5-11	195	Jr.	Coral Gables, Fla. / Westminster Christian
9	Carl Chester	OF	R/R	6-0	200	Soph.	Longwood, Fla. / Lake Brantley
10	Romy Gonzalez	INF	R/R	6-2	200	Fr.	Miami, Fla. / American Senior
13	Willie Abreu	OF	L/L	6-4	225	Jr.	Hialeah, Fla. / Mater Academy
14	Danny Garcia	LHP	L/L	6-1	195	Jr.	Miami, Fla. / Westwood Christian
16	Edgar Michelangeli	INF	R/R	6-1	210	R-Jr.	Miami, Fla. / Florida Christian
17	Christopher Barr	1B	L/L	6-1	200	R-Jr.	Royal Palm Beach, Fla. / Royal Palm Beach
18	Michael Mediavilla	LHP	L/L	6-5	225	Soph.	Hialeah, Fla. / Mater Academy
19	Bryan Garcia	RHP	R/R	6-1	205	Jr.	Miami, Fla. / Christopher Columbus
21	Isaiah Musa	RHP	R/R	6-0	170	Fr.	Miami, Fla. / Westminster Christian
24	Jacob Heyward	OF	R/R	6-3	210	Jr.	McDonough, Ga. / Eagle's Landing Christian
27	Daniel Epstein	LHP	L/L	6-0	160	R-Fr.	Weston, Fla. / University School
31	Barry Buchowski	OF	R/R	6-3	215	Jr.	Moorestown, N.J. / St. Augustine / Indian River St.
35	Devin Meyer	RHP	L/R	6-3	190	R-Fr.	Coral Springs, Fla. / Coral Springs Christian
36	Ryan Alvarez	OF	L/R	6-1	185	Fr.	Miami, Fla. / Christopher Columbus
37	Keven Pimentel	RHP	R/R	6-3	225	R-Fr.	Huntington Station, N.Y. / Montverde Academy
39	Cooper Hammond	RHP	R/R	6-3	205	Jr.	Venice, Fla. / Venice Senior
40	Joe Gomez	C	S/R	6-0	190	Jr.	Wellington, Fla. / King / Indian River St.
41	Alex MacDonagh	C	R/R	6-0	177	Fr.	Milton, Mass. / Milton Academy
43	Thomas Woodrey	LHP	L/L	6-3	205	Sr.	Lighthouse Point, Fla. / Cardinal Gibbons
44	Peter Crocitto	C/1B	R/R	6-0	205	Soph.	Palm City, Fla. / South Fork
45	Ryan Guerra	RHP	R/R	6-1	220	R-Jr.	Miami, Fla. / Christopher Columbus
47	Enrique Sosa	RHP	R/R	5-10	180	Sr.	Panama City, Panama / Academia Interamericana
51	Brandon Lopez	SS	R/R	6-1	190	Sr.	Miramar, Fla. / American Heritage
52	Frankie Bartow	RHP	R/R	6-3	180	Fr.	Miami, Fla / TERRA
53	Andrew Cabezas	RHP	R/R	6-0	180	Fr.	Miami, Fla. / Coral Gables Senior
55	Jesse Lepore	RHP	R/R	6-4	210	Soph.	Beverly Hills, Fla. / Trinity Catholic

Head Coach: Jim Morris, Elon (1973), 23rd season

Assistant Coaches: Gino DiMare, Miami (1998), 17th season

J.D. Arteaga, Miami (2002), 14th season

Norberto Lopez, Nova Southeastern (1999), first season

Strength & Conditioning Coach: Brian Gabriel, Incarnate Word (1996), third season **Director of Baseball Operations & Camps:** Robert McDaniel, FIU (2003), 14th season

Athletic Trainer: H.R. Powell, Montclair State (2013), first season Communications: Camron Ghorbi, Miami (2011), fifth season

PRONUNCIATION GUIDE

Willie Abreu uh-BRAY-oo Barry Buchowski buh-KOW-skee Frankie Bartow bar-TOE Andrew Cabezas kuh-BAY-suss Peter Crocitto cruh-SHEE-toe Jesse Lepore leh-POR-ee Michael Mediavilla med-EE-uh-VEE-uh Edgar Michelangeli my-cuh-LANJ-uh-lee MOOSE-uh Isaiah Musa Keven Pimentel PIM-in-tell J.D. Arteaga are-tee-AH-gah







J

JIM MORRIS

HEAD COACH

THE HURRICANES SKIPPER

1999 & 2001 National Coach of the Year (*Collegiate Baseball Newspaper*)
1999 & 2001 National Coach of the Year (ABCA)
1994 Coach of the Year (*Baseball America*)
2008 ACC Coach of the Year

It doesn't matter if his roster is full of rookies or veterans, University of Miami head coach Jim Morris continues to produce some of college baseball's most consistent and dominant teams in his 23rd season in Coral Gables. With a talented staff around him, Morris' Hurricanes are continually the class of collegiate baseball, having won national titles in 1999 and 2001 and the ACC Baseball Regular Season Championship in both 2008 and 2014.

In his 22-plus season tenure at Miami, no program has qualified for the College World Series as much as Morris and his Hurricanes. Miami, which has qualified for the NCAA Tournament a college baseball-record 43 consecutive years, has made it to Omaha in 12 of Morris' 22 seasons in Coral Gables - including most recently in 2015, when Miami was awarded the No. 5 national seed heading into the NCAA postseason.

Morris set an NCAA record for guiding a program to the CWS in each of his first six years at UM. In addition, Morris has won 16 of 22 NCAA Regional appearances at UM, including a record 13-straight to start his tenure in Coral Gables. His teams have qualified for NCAA Regionals for the last 31 years - 22 at Miami and nine at Georgia Tech.

A three-time national coach of the year and 2008 Atlantic Coast Conference Coach of the Year, Morris has directed the Hurricanes to a 1,014-413-3 (.709) mark since arriving in 1994. Including his 12 seasons at Georgia Tech (1982-93), Morris has forged a 1,518-657-4 (.697) Division I record in 33 years as a head coach. Overall, Morris has been the head coach at the collegiate level for 37 seasons, spending the first four at DeKalb (Ga.) C.C. from 1976-79, and has recorded a 1,648-696-4 (.700) mark.


In addition to carrying on Miami's great baseball reputation in the last 22 years, Morris personally led the charge in the construction of Alex Rodriguez Park, and logged hundreds of hours raising funds for the stadium's renovation prior to its reopening in 2009.

Morris became just the sixth coach in the history of Division I baseball to reach the 1,500win plateau when Miami topped Louisville 8-4 in dramatic fashion on March 18, 2016. A walk-off grand slam from junior Willie Abreu gave Morris his 1,500th.

In 2015, Morris led the Hurricanes to their second straight ACC Coastal Division title, the 24th College World Series appearance in program history, and reached the 50-win mark for the 12th time in his 22 seasons.

Miami captured the 2014 ACC Regular Season Championship under his watch, recording 24 wins in conference play for the first time in program history. The conference win total set a new record for the program and tied the ACC's all-time single-season win total.

Morris reached two coaching milestones in the first half of the 2014 season. He became just the eighth Division I coach to reach 1,400 wins in a 5-2 win over Boston College on March 8, and won his 900th game at Miami in a 7-1 upset of No. 3 Virginia on March 22. The Hurricanes, who have never missed the Atlantic Coast Conference Championship since joining the ACC in 2004, qualified for their 10th straight conference tournament under Morris and earned a Regional host spot for their 42nd consecutive postseason trip.



Morris has reached a number of other coaching milestones in his time in Coral Gables. His 1,000th Division-I game on April 4, 2004, at his old stomping grounds at Georgia Tech. He also achieved another milestone during the 2004 season, winning his 500th game at the helm of the Miami program. Morris' 500th win came just a few weeks following his 1,000th overall win as a Division-I head coach by beating Florida State 7-3 on April 17.

Over 150 professional baseball players have played under Morris during their college careers at Miami, Georgia Tech and DeKalb.

Among the players Morris coached at Miami that went on to play in the Major Leagues were Ryan Braun (Milwaukee), Pat Burrell (Tampa Bay), Alex Cora (New York Mets), Bobby Hill (San Diego), Aubrey Huff (Detroit), Chris Perez (Cleveland), Cesar Carrillo (San Diego), Brian Barton (St. Louis), Gaby Sanchez (Florida), Charlton Jimerson (Houston), Jay Tessmer (New York Yankees), and Danny Graves (Cincinnati) and Jason Michaels (Houston). Several more Hurricanes during the Morris tenure are right on the cusp of making the show, including Mike Rodriguez (Houston), David Gil (Cincinnati) and Jon Jay (St. Louis). Standout players under Morris from his days at Georgia Tech were Nomar Garciaparra (Los Angeles Dodgers), Jay Payton (Oakland A's) and Jason Varitek (Boston Red Sox).

Morris has also enjoyed success on the International scene. From 1989-90, Morris served as head coach of the USA Baseball team that won a Silver Medal in the 1989 Presidential Cup (Taiwan), Bronze Medal at the Goodwill Games and the 1990 International Baseball Association (IBA) World All-Star Game in Atlanta.

FAMILY MAN

Coach Morris and his wife Nhan live in Miami with their four-year old son, James W. Morris IV (Will).







L U

MIDWEEK NEWS & NOTES

CANES CAPS HOMESTAND WITH OWLS

- Fourth-ranked Miami will wrap up an **eight-game homestand** Wednesday with its final regular season matchup vs. **FAU** at **7 p.m**.
- The Canes carry a commanding **57-14 all-time lead** in the head-to head series, but lost its first game vs. FAU **4-3** on April 20 at The Light.
- Miami and FAU were scheduled to square off **three times** across the season once in Boca Raton and twice in Coral Gables but the first game (**March 30**) in Boca was **cancelled due to rain**.
- Miami righthander **Jesse Lepore** (5-0, 2.31 ERA) will oppose Owls righthander **David McKay** (2-3, 3.20 ERA) on *Star Wars Night*.

MIAMI RANKED IN TOP FIVE OF EVERY POLL

- The Hurricanes were ranked as high as **No. 3** in polls released on May 2; Miami was ranked No. 3 by D1Baseball, *USA TODAY* Coaches Poll and *Collegiate Baseball Newspaper* and was **No. 4** by *Baseball America*, Perfect Game and NCBWA.
- Miami was ranked No. 1 in five of six polls released Monday, April 25 - marking the first time the Hurricanes were No. 1 in back-to-back weeks (April 18, April 25) since June 3, 2008 and June 10, 2008.

COLLINS, GARCIA SPIKES CANDIDATES

- Miami juniors **Zack Collins** and **Bryan Garcia** were among the 60 players named to the midseason watch list for the **2016 Golden Spikes Award**, USA Baseball announced Wednesday, April 20.
- Miami was one of just **eight schools** to have multiple players listed; former 3B **David Thompson** was a 2015 Spikes semifinalist.

USA TODAY TABS MIAMI #3 PROGRAM

- In a ranking of Division I baseball programs by "athletic competitiveness, academic quality, return on investment and leadership," Miami was ranked the No. 3 program in America by USA Today.
 - Miami trailed only Vanderbilt & LSU in the list released on March 4.

CLIMBING UP THE RECORD BOOKS

- Closer Bryan Garcia entered the year with the **fifth-most saves in Miami history (25)**, and has gotten off to a hot start in 2016. His **ACC-leading 10th save** of 2016 against **UCF** on April 13.
 - 35 career saves are the most by any active pitcher in the nation.
- Garcia is chasing the all-time record for saves in a career for a Miami reliever, which is 39 held by George Huguet (2001-2004).
- Garcia moved past **Robbie Morrison** (1996-98, 34) for third in the history of Miami Baseball with his 35th career save on April 13. He needs two more to tie **Rick Raether** (1984-86) for second (37) and is four behind **Huguet** to move into a tie for first (39).

MORRIS EARNS MILESTONE WINS IN STYLE

- With a walk-off grand slam by junior Willie Abreu vs. Louisville on March 18, Miami head coach Jim Morris became just the sixth coach in history of Division I baseball to reach the 1.500-win milestone.
- A little over a week later, Morris became the **second coach** in the history of Miami baseball to win **1,000 games** when the Hurricanes walked off against Clemson 5-4 on **March 26** (Ron Fraser 1,267).
- With a 4-0 win over FGCU on April 5, Morris moved Larry Hays (1,508) as the fifth-winningest coach in Division I history by wins.
 - Since his arrival in 1994, UM's 1,014 wins are sixth-most in D1.

SERIES RESULTS: LAST 10

Canes / Owls (UM leads 6-4)

2016	4/20	Coral Gables, Fla.	L 3-4
2015	4/8	Coral Gables, Fla.	W 4-3
2015	2/18	Boca Raton, Fla.	L 3-5
2014	4/23	Boca Raton, Fla.	W 10-9
2014	4/16	Coral Gables, Fla.	W 2-1
2014	2/19	Coral Gables, Fla.	L 2-5
2013	4/24	Coral Gables, Fla.	W 6-4
2013	3/27	Coral Gables, Fla.	L 1-6
2013	2/20	Boca Raton, Fla.	W 5-4
2012	2/24	Coral Gables, Fla.	W 3-1

TEAM COMPARISON

HURRICANE	S	OWLS
.301	AVG	.294
26	<u>HR</u>	24
286	RUNS	278
.403	<u>OBP</u>	.389
3.48	<u>ERA</u>	2.81
281	<u>so</u>	298
.246	B/AVG	.236

IN THE POLLS: MAY 2

- D1Baseball.com: #3
- USA TODAY Coaches Poll: #3
- Collegiate Baseball Newspaper: #3
- Baseball America: #4
- Perfect Game: #4
- NCBWA: #4

WINNINGEST ACTIVE COACHES

- 1) Augie Garrido (Texas) 1,969
- 2) Mike Martin (Florida State) 1,885
- 3) Mark Marguess (Stanford) 1,574
- a) war ranguess (otaliola) 1,57
- 4) JIM MORRIS (Miami) 1,518
- 5) Jim Gilligan (Lamar) 1,349
- 6) Mike Fox (North Carolina) 1,330
- 7) Paul Mainieri (LSU) 1,306
- 8) Pete Dunn (Stetson) 1,304
- 9) John Anderson (Minnesota) 1,196
- 10) Keith Guttin (Missouri State) 1,166

BASEBALL AMERICA TOP 25

- 1) Florida*
- 2) Texas A&M
- 3) Mississippi State
- 4) MIAMI
- 5) Florida State*
- 6) South Carolina
- 7) Mississippi
- 8) Texas Tech
- 9) Louisville*
- 10) Vanderbilt
- 11) North Carolina State
- 12) Texas Christian
- 113) Louisiana State
- 14) Rice
- 15) UC Santa Barbara
- 16) Virginia*
- 17) Oregon State
- 18) Oklahoma State
- 19) Florida Atlantic*
- 20) Tulane
- 21) Southern Mississippi
- 22) Minnesota
- 23) Washington
- 24) Michigan State
- 25) Creighton

ACC PRESEASON POLL

Atlantic Division

- 1) Louisville (14) 98
- 2) Florida State 74
- 3) NC State 72
- 4) Notre Dame 50
- 5) Clemson 46
- 6) Wake Forest 35
- 7) Boston College 17

Coastal Division

1) MIAMI (13) - 97

- 2) Virginia (1) 80
- 3) North Carolina 71
- 4) Georgia Tech 58
 - 5) Duke 38
- 6) Virginia Tech 30
- 7) Pittsburgh 18

Overall Champion:

Louisville (14)







^{*} indicates 2016 opponent



MIDWEEK NEWS & NOTES

COLLINS AMONG NATION'S BEST

• As of games through May 2, junior slugger Zack Collins ranked among the nation's active career leaders in a number of hitting categories: home runs (35, 3rd), RBI (166, 3rd), walks (147, 1st), and on-base percentage (.470, 1st).

GOLD GLOVE DEFENSE

- In the newest NCAA Division I statistics released May 1, Miami had the third-best fielding percentage in the country and the best fielding percentage in the ACC at .984.
- Miami has made just 25 errors in 2016, compared to 66 by opponents. The Hurricanes had made 54 errors at this point in 2015 (41 games) - a year where Miami made it to the College World Series.
- The Hurricanes' starting infield of third baseman Edgar Michelangeli (1), shortstop Brandon Lopez (5), second baseman Johnny Ruiz (4) and first baseman Christopher Barr (2) have combined for just 12 errors.

BUILDING A RESUME

- In early Preseason 'Field of 64 projections' by both Baseball America and D1Baseball.com in late April, Miami was projected to be the No. 2 national seed for the NCAA postseason.
- In the most recent NCAA RPI release of 2016 on May 2, Miami was No. 4. The Hurricanes have 10 wins against the NCAA RPI top 25 (10-5) and are 18-7 against the RPI top 100 by WarrenNolan.com

WOODREY SENIOR CLASS AWARD FINALIST

- Senior lefthander **Thomas Woodrey** was recognized as one of 10 finalists for the 2016 Senior CLASS Award - an acronym standing for "Celebrating Loyalty and Achievement for Staying in School"
- The award focuses on the total student-athlete and encourages students to make a positive impact as leaders in their communities.

RED-HOT

• Senior Brandon Lopez had three straight multi-hit performances vs FAMU to raise his average to .408 - the ACC's fourth-best average.

MIDWEEK WARRIORS

• Miami is 9-1 in midweek games this season, including a 7-1 home mark. UM suffered its first midweek loss to No. 21 FAU 4-3 on April 20.

LOOKING FOR A THREE-PEAT

- Miami won its second straight ACC Coastal Division title in 2015, posting a 22-8 record in ACC play to earn the division crown.
- The Hurricanes, won 46 ACC games over the 2014-2015 seasons - the second-best two-year stretch by any program since ACC expanded to a 30-game conference schedule prior to 2005.

WALK-OFF WILLIE

- Junior right fielder Willie Abreu has earned the nickname "Walk Off Willie" after connecting on walk-off home runs on back-to-back Friday nights vs. Louisville (March 18) and Clemson (March 25).
- Abreu's first walk-off was a grand slam against Cardinals All American closer Zack Burdi, the second a two-run HR vs. Clemson.

2015 TEAM LEADERS: RETURNERS

OFFENSE

Average: Jacob Heyward (.327) Games Played: Z. Collins / W. Abreu (66)

Games Started: Z. Collins / W. Abreu (66)

At Bats: Zack Collins (242) Runs: Zack Collins (61) Hits: Zack Collins (73) Doubles: Zack Collins (14) Triples: Z. Collins/C. Barr (5) Home Runs: Zack Collins (15) Runs Batted In: Zack Collins (70) Total Bases: Zack Collins (142) SLG Percent.: Zack Collins (.587) Walks: Zack Collins (57)

OB Percent.: Zack Collins (.445) Stolen Bases: Christopher Barr (14)

PITCHING

ERA: Thomas Woodrey (2.88)

Wins: T Woodrey / D Garcia / E Sosa (7)

Losses: Enrique Sosa (5)

APP: C. Hammond / M. Mediavilla (37) Starts: T. Woodrey / E. Sosa (17) Complete Games: Thomas Woodrey (1)

Saves: Bryan Garcia (10)

Innings: Thomas Woodrey (103.0) Hits Allowed: Thomas Woodrey (90) Runs Allowed: Thomas Woodrev (50) E. Runs Allowed: Enrique Sosa (39)

Walks: Enrique Sosa (31) Strikeouts: Danny Garcia (80) Wild Pitches: Enrique Sosa (8) B/AVG: Thomas Woodrey (.234)

Carl Chester (3/21/2015 vs. Wake Forest)

Charlton Jimerson (6/09/2001, 6/11/2001)

THE LAST TIME A HURRICANE...

Led Off Game with HR....

Back-to-Back Games with Leadoff HR ... Had Six Hits in a Game...

Five Hits...

Two Hits in One Inning...

Hit Three HR's in a Game...

Two HR's...

Hit Two HR's in One Inning...

Hit Pinch Hit HR...

Hit Inside the Park HR...

Hit Grand Slam...

Hit for the Cycle...

Mark Sobolewski (3/18/2008 vs. Cornell) George Iskenderian (6/12/2015 vs. FAU) Zack Collins (3/6/2016 vs. Manhattan) David Thompson (5/15/2015 vs. Georgia Tech) Zack Collins (3/2/2016 vs. FGCU) Kevin Brown (3/16/1999 vs. Ohio State) Sebastian Diaz (5/2/2014 vs. Alabama St.) Paco Figueroa (5/8/2005 vs. Jacksonville) David Thompson (5/15/2015 vs. Georgia Tech) Gaby Sanchez (5/2/2003 vs. Pace)

Recorded 10 RBI in One Game...

Nine RBI... Eight RBI...

Seven RBI... Six RBI...

Kevin Brown (5/27/2001 vs. Stetson) David Thompson (5/15/2015 vs. Georgia Tech) Danny Valencia (4/9/2005 vs. Virginia) David Thompson (3/20/2015 vs. Wake Forest) Jacob Heyward (5/16/2015 vs. Georgia Tech)

Threw Complete Game Shutout... Recorded Back-to-Back CG's...

Recorded CG 1-Hit S/O... Recorded a Perfect Game...

Recorded a No-Hitter (non-PG)...

Thomas Woodrey (5/14/2015 vs. Georgia Tech) David Gil (5/12/2000, 5/27/2000) Thomas Woodrey (5/14/2015 vs. Georgia Tech) Javi Salas (3/4/2014 vs. Villanova) Alex Fernandez (3/18/1989 vs. Maine)

Struck Out 10 Batters... Recorded Three-Pitch Inning...

Andrew Suarez (4/4/2015 vs. Duke) Chris Hernandez (6/2/2010 vs. Florida) Recorded Three Pickoffs in a Game... Brian Walker (3/16/2001 vs. East Carolina)

TheUBaseball MiamiHurricanes





MIDWEEK NEWS & NOTES

DESTINATION: OMAHA

- Miami made its return to the College World Series in 2015, marking the program's first trip to Omaha, Neb., since 2008. Miami's 24 College World Series trips are the second-most of any program.
- The Hurricanes have won **48 games** in the College World Series, the **fourth-most** of any program nationwide; Miami's **four national championships** (1982, 1985, 1999, 2001) rank **fifth-most**.

MIAMI SWEEPS TAR HEELS AT THE LIGHT

- The Hurricanes captured their fourth straight series over No. 9 North Carolina and fifth straight series of 2016 from April 1-3.
- The series win was Miami's third straight over North Carolina and sixth in the last seven years dating back to 2010.
- Miami won the head-to-head series in 2010, 2011, 2012, 2014,
 2015 and 2016, and lost the series in 2013 in Chapel Hill, N.C.

CANES HAND CARDS 1ST ACC SERIES LOSS

- By capturing the **first two games** of a weekend series against **#4 Louisville** (8-4 in Game 1, 6-3 in Game 2) from March 18-20, Miami handed UofL its **first ACC series loss** since joining the conference.
- UM is now 13-3 in ACC play through its first six weekends, having won 6 of 7 ACC series (VT, UofL, Clemson, UNC, ND and Duke).

MIAMI HANDS #1 FLORIDA FIRST LOSS

- Miami dropped **two of three** in its weekend series with No. 1 Florida at Mark Light Field from Feb. 26-28; the Hurricanes **won Game 2** by a final score of **5-3**, but dropped Games 1 and 3.
- The Hurricanes got five strong innings from lefthander Michael Mediavilla (2-0) in Game 2 and four RBI from sluger Zack Collins.
- The Game 2 5-3 win was played in front of a **sellout crowd of 4,999**; over **13,000 fans made their way through the gates** to see the annual rivalry between the Hurricanes and Gators.

CANES SWEEP JASPERS

- Miami cruised to a **weekend sweep of Manhattan** at Mark Light Field from March 4-6; the Hurricanes **outscored** the Jaspers **31-8** in the three-game series, while the staff recorded a collective **2.33 ERA**.
- Among Miami's top performers **at the plate** against the Jaspers were **Edgar Michelangeli** (.750, 9-for-12, 3 RBI), junior **Zack Collins** (.625, 5-for-8, 1 HR, 5 RBI) & sophomore **Carl Chester** (.400, 4-for 10, 5 runs, 3 RBI); UM hit .371 as a team and recorded 39 hits vs. MC.
- Senior lefthander Thomas Woodrey delivered a brilliant start against the Jaspers in the series opener, tossing eight shutout innings, allowing two hits, one walk and striking out a career-best 10 batters.

HIGH EXPECTATIONS

- Miami was ranked in the top 10 in preseason polls from nearly every major college baseball outlet, including a No. 4 ranking from Collegiate Baseball Newspaper and a No. 6 ranking from several outlets.
- Miami's preseason ranking of No. 4 from Collegiate Baseball Newspaper was its highest from the publication since 2005; its No. 6 ranking from Baseball America was its highest from BA since 2007.

MORRIS ERA: YEAR-BY-YEAR

2016		33-8
2015	College World Series	50-17
2014	NCAA Regional	44-19
2013	NCAA Regional	37-25
2012	NCAA Regional	36-23
2011	NCAA Regional	38-23
2010	NCAA Super Regional	43-20
2009	NCAA Regional	38-22
2008	College World Series	53-11
2007	NCAA Regional	37-24
2006	College World Series	42-24
2005	NCAA Super Regional	41-19-
2004	College World Series	50-13
2003	College World Series	45-17-
2002	NCAA Super Regional	34-29
2001	National Champions	53-12
2000	NCAA Super Regional	41-19-
1999	National Champions	50-13
1998	College World Series	51-12
1997	College World Series	51-18
1996	College World Series	40-14
1995	College World Series	48-17
1994	College World Series	49-14

ACC YEAR-BY-YEAR RECORDS

2016	14-5	First Place, Coastal
2015	22-8	First Place, Coastal
2014	24-6	First Place, Coastal
2013	14-16	Fifth Place, Coastal
2012	16-14	Third Place, Coastal
2011	19-10	Fourth Place, Coastal
2010	20-10	Third Place, Coastal
2009	18-12	Third Place, Coastal
2008	23-5	First Place, Coastal
2007	17-13	Third Place, Coastal
2006	17-13	Fourth Place, Coastal
2005	19-10-1	Third Place, ACC*
ı		

* no Atlantic / Coastal division split

GAMEWINNING HITS / RBI

2/19	Rutgers	Abreu HR (4th)
2/20	Rutgers	Chester 1B (5th)
2/21	Rutgers	Ruiz 1B (1st)
2/24	St. Thomas	Heyward E-1 (10th)
2/27	Florida	Collins 1B (3rd)
3/2	FGCU	Collins HR (5th)
3/4	Manhattan	Ruiz 1B (1st)
3/5	Manhattan	N/A (E-1, 3rd)
3/6	Manhattan	Ruiz 1B (3rd)
3/8	Maine	Batista 1B (6th)
3/9	Stetson	Abreu 1B (2nd)
3/12	at Virginia Tech	Chester 2B (7th)
3/13	at Virginia Tech	Heyward HR (1st)
3/16	at UCF	Ruiz 1B (5th)
3/18	Louisville	Abreu HR (9th)
3/19	Louisville	Heyward HR (4th)
3/23	Bethune-Cookman	Gonzalez 1B (6th)
3/25	Clemson	Abreu HR (9th)
3/26	Clemson	Michelangeli 1B (11th)
3/27	Clemson	Crocitto 1B (4th)
4/1	North Carolina	Collins 2B (5th)
4/2	North Carolina	Lopez 2B (3rd)
4/3	North Carolina	N/A (wild pitch, 5th)
4/5	at FGCU	Ruiz 1B (6th)
4/10	at Notre Dame	Collins 2B (3rd)
4/12	Nova Southeast.	Gomez sac fly (2nd)
4/13	UCF	Lopez walk (1st)
4/15	at Duke	Ruiz 2B (4th)
4/17	at Duke	Chester 1B (3rd)
4/23	Virginia	Lopez 1B (6th)
4/29	Florida A&M	Abreu 2B (4th)
4/30	Florida A&M	Lopez 1B (1st)
5/1	Florida A&M	Heyward FC (3rd)
1		

HOME RUN TRACKER (26)

Date	Game	Player	RBI	INN.
2/19	Rutgers	Abreu	solo	4th
3/2	FGCU	Collins	solo	1st
3/2	FGCU	Collins	2-R	5th
3/5	Manhattan	Collins	2-R	3rd
3/9	Stetson	Abreu	3-R	4th
3/11	Va. Tech	Collins	solo	5th
3/12	Va. Tech	Ruiz	solo	2nd
3/13	Va. Tech	Heyward	2-R	1st
3/13	Va. Tech	Collins	3-R	8th
3/18	Louisville	Abreu	3-R	2nd
3/18	Louisville	Abreu	slam	9th
3/19	Louisville	Heyward	2-R	4th
3/20	Louisville	Collins	solo	6th
3/25	Clemson	Abreu	2-R	11 th
4/10	Notre Dame	e Collins	3-R	6th
4/16	Duke	Abreu	3-R	6th
4/17	Duke	Collins	3-R	3rd
4/22	Virginia	Heyward	solo	6th
4/22	Virginia I	Michelangeli	solo	9th
4/23		Michelangeli	solo	7th
4/23	Virginia	Heyward	3-R	8th
4/23	Virginia	Abreu	solo	8th
4/24	Virginia	Collins	2-R	4th
4/29	Florida A&I	M Chester	2-R	6th
4/29	Florida A&I	VI Lopez	solo	8th
5/1	Florida A&I	M Batista	slam	7th



MIDWEEK NEWS & NOTES

MIAMI ADDS ANOTHER MAJOR LEAGUER

- Arizona Diamondbacks slugger Peter O'Brien became the 53rd former University of Miami player to play in Major League Baseball when he was called up late in 2015.
- O'Brien joined a group that now includes Oakland A's teammates Yonder Alonso and Danny Valencia, San Diego Padres outfielder Jon Jay & infielder Jemile Weeks, Dodgers All-Star Yasmani Grandal, new D-Back Chris Herrmann, and Milwaukee All-Star Ryan Braun.
- Miami had five players selected in the 2015 MLB Draft: lefthander Andrew Suarez, third baseman David Thompson, infielder George Iskenderian, catcher Garrett Kennedy and outfielder Ricky Eusebio.

ESPN NETWORK TO CARRY HOME SCHEDULE

- All 37 of UM's home games will be carried on the ESPN Networks in 2016 - Miami is the only ACC school to have its entire home schedule carried.
- In total, 46 of Miami's 55 games are tentatively slated for broadcast on ESPN Networks.
- 560 WQAM, the flagship radio station for Miami Athletics, is slated to carry 15 regular season games throughout the 2016 season. WVUM 90.5 FM carries every game, home and away.

HURRICANES TOP ALUMNI IN EXHIBITION

- In its annual exhibition against the program's alumni, the 2016 Hurricanes won 17-4 on Saturday, Feb 13.
- Roughly 2,000 fans made their way thorugh the gates for Fan Fest and the Alumni Game, which featured a number of Hurricane greats taking part in pregame ceremonies.
- MLB All-Star Yasmani Grandal, former Marlins first-round Draft pick and retired number honoree Charles "CJ" Johnson and 2015 Miami staff ace **Andy Suarez**, with about 50 others, were introduced.
- Alumni taking part in the game included "Downtown" Kevin Brown, former MLB outfielder Brian Barton, fan favorite Jose Trujillo and sidewinder Sam Abrams, who was a key member of Miami's 2015 CWS team.
- Sophomore Carl Chester finished the Alumni game 3-for-6 with four RBI, while junior Johnny Ruiz went 3-for-4 with four runs scored.

DEATH, TAXES & THE NCAA POSTSEASON

- The Miami Hurricanes extended their own college baseball record with their 43rd consecutive trip to the NCAA postseason in 2015. Miami has not missed the postseason since 1973.
- The Hurricanes' 43 straight trips to the NCAA postseason are the longest active postseason streak of any Division I program in any sport nationwide.
- Jim Morris has led teams to the NCAA postseason in 31 straight years - all 22 years at Miami and his final nine years at Georgia Tech.
- Miami is the only school in the state of Florida to have won a national championship; UM won titles in 1982, 1985, 1999 & 2001.

THE MILKSHAKE RACE

• The Wizard (13 wins), The Omaha Express (10) and the Jayro (one) race after the third inning every weekend at The Light.

D1BASEBALL POLL

- 11) Florida*
- 2) Texas A&M
- 3) MIAMI
- 4) Mississippi State
- 5) Florida State*
- 6) North Carolina State
- 7) South Carolina
- 8) Vanderbilt
- 9) Louisville*
- 10) Texas Tech
- 11) **Oregon State**
- 12) Mississippi
- 13) Virginia*
- 14) Rice
- 15) Texas Christian
- 16) Tulane
- 17) Louisiana State
- 18) **UC Santa Barbara**
- 19) Minnesota
- 20) Oklahoma State
- 21) Washington
- 22) Georgia Tech*
- 23) **Coastal Carolina**
- 24) East Carolina
- 25) Louisiana-Lafayette

PERFECT GAME TOP 25

- 1) Florida*
- 2) Texas A&M
- 3) Mississippi State
- 4) MIAMI
- 5) Florida State*
- 6) Vanderhilt
- 7) South Carolina
- 8) North Carolina State
- 9) Louisville*
- 10) Mississippi
- **|**11) Oregon State
- Texas Tech 12)
- 13) Texas Christian
- Oklahoma State
- 15) UNC Wilmington
- 16) Tulane
- 17) UC Santa Barbara
- 18) Michigan
- 19) Florida Atlantic*
- 20) **Brvant**
- 21) Southern Mississippi
- 22)
- 23) **Coastal Carolina**
- 24) Louisiana State
- 25) North Carolina*

COLLEGIATE BASEBALL POLL

- Florida*
- 2) South Carolina
- 3) MIAMI
- Florida State*
- 5) Texas A&M
- 6) Vanderbilt
- Louisville*
- Mississippi State
- 9) North Carolina State
- 10) Texas Tech
- 111) Virginia*
- 12) Texas Christian
- 13) **UC Santa Barbara**
- 14) Washington
- 15) Oregon State
- 16) Oklahoma State
- 17) Cal State Fullerton
- 18) Southern Mississippi
- 19) Arizona
- 20) Minnesota
- 21) Rice
- 22) South Alabama
- 23) Georgia Tech*
- 24) Long Beach State
- 25) Coastal Carolina

USA TODAY COACHES POLL

- Florida* (26)
- Texas A&M (4)
- 3) MIAMI
- 4) Mississippi State
- 5) Vanderbilt
- Louisville*
- **|**7) South Carolina
- Florida State*
- North Carolina State
- T-10) Mississippi
- T-10) Texas Tech
- 12) Texas Christian
- 13) Oregon State
- 14) UC Santa Barbara
- 115) Louisiana State
- 16) Virginia*
- 17) Florida Atlantic*
- 18) North Carolina*
- 119) Oklahoma State
- 20)
- Georgia Tech*
- 21) Louisiana-Lafayette
- 22) Michigan
- 23) Creighton
- 24) Coastal Carolina
- Minnesota







2016 MIAMI HURRICANES BASEBALL

PITCHER PROFILES

52 • FRANKIE BARTOW RHP

6-3 • 180 • FR • Miami, FL • TERRA

- · Has impressed as one of team's primary relievers in first season
- Team leader in appearances (25), been mostly used in 8th inning
- Entered week ranked third in ACC in total appearances
- Earned W vs Clemson (3/26); 2 shutout innings, Morris' 1,000th W
- Heavy sink on fastball leads to groundball outs just 7 K's on year
- Pitching coach JD Arteaga says freshman has "no fear on mound"
- · Sisters Ashley & Brittany are UM grads; sis Chelsey is UM student

CAREER STATISTICS

YEAR	ERA	W-L	APP	IP	Н	R	ER	BB	SO	SV
YEAR 2016	3.26	2-0	25	30.1	32	11	11	5	15	0

BARTOW CAREER HIGHS

Innings: 2.1, vs. Florida, 2/27/2016 Hits: 4, twice (last vs. UCF, 4/13/2016) Runs: 3, twice (last vs. UCF, 4/13/2016) Earned Runs: 3, twice (last vs. UCF, 4/13/2016) Strikeouts: 3, vs. Virginia, 4/23/2016

Walks: 1, five times (last at Duke, 4/17/2016)

DATE OPPO W-I GS IP H

RARTOW GAME-RY-GAME

DAIL	UFFU.	AA-F	us	IIF.	- 11	n	En	DD	30	34	INIT
2/19	Rutgers			2.0	1	0	0	1	0		16
2/20	Rutgers			1.0	1	0	0	0	1		14
2/24	STU	W		2.0	0	0	0	0	0		18
2/27	Florida			2.1	3	1	1	0	1		36
3/2	FGCU			1.1	0	0	0	0	0		11
3/6 N	/lanhattan			1.0	4	3	3	0	0		20
3/8	Maine			1.0	1	0	0	0	1		15
3/12	@Va Tech			0.0	3	1	1	0	0		10
3/13	@Va Tech			1.0	0	0	0	0	0		6
3/16	@UCF			1.0	1	0	0	0	0		10
3/19	Louisville			0.2	2	1	1	0	1		17
3/20	Louisville			1.0	0	0	0	1	0		11
3/23	Bethune			1.0	0	0	0	0	0		9
3/25	Clemson			1.0	0	0	0	1	0		21
3/26	Clemson	W		2.0	3	0	0	0	1		30
4/2	Carolina			0.2	0	0	0	0	1		6
4/3	Carolina			1.1	2	1	1	0	1		20
4/5	@FGCU			1.0	1	0	0	0	0		15
4/10	@ND			1.2	0	0	0	1	0		23
4/13	UCF			0.1	4	3	3	0	0		18
4/17	@Duke			1.0	0	0	0	1	0		12
4/20	FAU			1.2	2	0	0	0	2		22
4/22	Virginia			1.0	1	1	1	0	1		19
4/23	Virginia			2.0	2	0	0	0	3		22
5/1	FAMU			1.1	1	0	0	0	2		19

53 • ANDREW CABEZAS

6-0 • 180 • FR • Miami Gardens, FL • Coral Gables Sr.

- Been dominant in ACC play: 2.11 ERA, 2-0, 25 K & 5BB in 21.1 IP
- 34.1 innings tops, 38 strikeouts second-most among UM relievers
- Allowed one earned run in 2 APP vs. UVA: 4.2 IP, 1 BB, 4 Ks
- Charged with first loss of career vs. FAU (4/20): 1.0 + IP, 2 ER
- · Wipeout slider among best pitches on staff also good fastball
- · Earned first career win with 3.0 scoreless innings vs. VT (3/11)
- · Drafted in 34th round of 2015 MLB Draft by Cleveland Indians
- Earned All-Dade recognition from Miami Herald in final three years

CAREER STATISTICS

YEAR	ERA	W-L	APP	IP	Н	R	ER	BB	SO	SV
YEAR 2016	4.72	2-1	19	34.1	31	18	18	14	38	0

CABEZAS CAREER HIGHS

Innings: 3.2, vs. St. Thomas, 2/24/2016 Hits: 4, vs. St. Thomas, 2/24/2016 Runs: 4, vs. St. Thomas, 2/24/2016 Earned Runs: 4, vs. St. Thomas, 2/24/2016 Strikeouts: 5, vs. Virginia Tech, 3/11/2016 **Walks:** 2, vs. Manhattan, 3/5/2016

CABEZAS GAME-BY-GAME

DATE	OPPO.	W-L	GS	IP	Н	R	ER	ВВ	SO	SV	NP
2/21 2/24 2/28	Rutgers			1.0	0	0	0	1	0		16
2/24	STU			3.2	4	4	4	1	2		47
2/28	Florida			1.2	3	3	1	1	1		36

CABEZAS GAME-BY-GAME (continued)

DATE	OPPO.	W-L	GS	IP	Н	R	ER	BB	SO	SV	NP
3/5 [Manhattan			1.0	2	2	2	2	2		34
3/9	Stetson			1.1	3	2	2	1	3		35
3/12	@Va Tech	W		3.0	1	0	0	1	5		42
3/16	@UCF			2.0	0	0	0	1	2		36
3/18	Louisville			2.1	1	0	0	1	3		34
3/20	Louisville			3.0	1	0	0	0	2		31
3/25	Clemson			0.2	2	3	3	1	1		22
3/26	Clemson			3.0	2	0	0	0	3		42
4/3	Carolina	W		2.1	2	0	0	0	4		38
4/10	@ND			0.1	2	1	1	1	0		16
4/13	UCF			1.0	1	0	0	1	2		18
4/15	@Duke			2.0	0	0	0	0	3		23
4/20	FAU	L		1.0	0	2	2	1	1		25
4/22	Virginia			3.1	1	0	0	0	3		43
4/24	Virginia			1.1	3	1	1	1	1		25
5/1	FAMU			0.1	2	0	0	0	0		9

27 • DANIEL EPSTEIN

6-0 • 175 • R-FR • Weston, FL • University School

- Got last out of W vs. UVA (4/23); pitched ninth vs. FAMU (4/30)
- Tossed 0.2 innings of clean relief in loss to Duke (April 16)
- Made career debut vs. Manhattan (3/4) and allowed just one 1B
- Four-year letterwinner at University School in Weston
- Finished senior season with 1.40 ERA and .321 batting average

CAREER STATISTICS

YEAR	ERA	W-L	APP	IP	Н	R	ER	BB	SO	SV
2016	5.40	0-0	5	3.1	6	2	2	1	1	0

EPSTEIN CAREER HIGHS

Innings: 1.0, twice (last vs. Florida A&M, 4/30/2016) Hits: 2, twice (last vs. Florida A&M, 4/30/2016) Runs: 1, twice (last vs. Florida A&M, 4/30/2016) Earned Runs: 1, twice (last vs. Florida A&M, 4/30/2016) Walks: 1, at Virginia Tech, 3/11/2016

EPSTEIN GAME-BY-GAME

DATE	OPPO.	W-L	GS	IP	Н	R	ER	ВВ	SO	SV	NP
3/4 N	lanhattan			1.0	1	0	0	0	0		12
3/11	@Va Tech			0.1	2	1	1	1	0		17
4/16	@Duke			0.2	1	0	0	0	0		10
4/23	Virginia			0.1	0	0	0	0	0		4
4/30	FAMU			1.0	2	1	1	0	1		21

19 • BRYAN GARCIA

RHP

- 6-1 205 JR Miami, FL Christopher Columbus
- Picked up ACC-leading 10th save of season vs. UCF (April 13)
- 3rd in UM history 35 saves for career, nation's active leader
- Tied for ACC lead with 10 saves (40 Ks, 10 BBs); just 10 SV in '15
- Midseason Watch List addition for 2016 Golden Spikes Award
- Preseason Watch List for Stopper of the Year Award (top closer)
- Refined his changeup in offseason, coaches call it "out" pitch
- 3rd-team All-ACC relief nitcher in back-to-back years (2014/2015)
- Two-year team captain, two-time ACC All-Academic Team pick

CAREER STATISTICS

YEAR	ERA	W-L	APP	IP	Н	R	ER	BB	SO	SV
2016	1.82	2-0	21	24.2	12	7	5	10	40	10
2015	2.50	6-2	35	39.2	29	12	11	20	38	10
2014	1.75	7-4	31	51.1	40	12	10	19	56	15
CAREER	2.02	15-6	87	115.2	81	31	26	49	134	35

GARCIA CARFER HIGHS

Innings: 3.0. three times (last vs. Texas Tech. 6/1/2014) Hits: 3, 11 times (last vs. Clemson, 3/25/2016) Runs: 4, vs. Virginia, 4/18/2015 Earned Runs: 4, vs. Virginia, 4/18/2015 Strikeouts: 4. six times (last vs. UCF, 4/13/2016) Walks: 3, four times (last vs. NC State, 5/22/2015)

GARCIA GAME-BY-GAME

DATE	OPPO.	W-L	GS	IP	Н	R	ER	BB	SO	SV	NP
2/19	Rutgers			1.0	0	0	0	1	1	1	22
2/20	Rurgers			1.0	0	0	0	0	2	2	11
2/27	Florida			0.1	1	0	0	0	1	3	10
3/2	FGCU			1.0	0	0	0	0	3		17
3/6 M	anhattan			1.0	1	1	1	0	0		16
3/9	Stetson			2.0	1	0	0	2	4	4	40
3/12	@Va Tech			2.0	0	0	0	1	4	5	30
3/13	@Va Tech			1.0	0	0	0	0	3		13

GARCIA GAME-BY-GAME (continued)

DATE	OPPO.	W-L	GS	IP	Н	R	ER	BB	SO	SV	NP
3/16	@UCF			1.0	1	0	0	0	1	6	23
3/18	Louisville	W		1.0	0	0	0	0	2		11
3/19	Louisville			1.1	2	1	1	0	3	7	28
3/23	Bethune			1.0	0	0	0	1	0	8	13
3/25	Clemson	W		2.0	3	3	3	1	3		42
4/2	Carolina			1.0	0	0	0	0	2		11
4/3	Carolina			1.1	1	0	0	0	1	9	10
4/5	@FGCU			1.0	0	0	0	0	1		13
4/13	UCF			1.2	0	0	0	1	4	10	26
4/17	@Duke			1.0	0	0	0	0	1		22
4/20	FAU			0.1	0	0	0	1	0		5
4/24	Virginia			1.1	2	2	0	2	1		37
5/1	FAMU			1.1	0	0	0	0	3		19

45 • RYAN GUERRA

- 6-1 220 JR Miami, FL Christopher Columbus
- Pitched eighth innning of win over Florida A&M last time (4/30)
- Made career debut vs. VT (3/1): 3.2 IP, 1 H, 1 ER, 2 BB, 3 Ks
- Made Miami debut in exhibition vs. Marlins, allowed 1R in 9th
- Played at Broward College in 2014-15, led team to state tourney
- Older brother Rene played at Miami in 2008-2009
- Described by coaches as having "great makeup" locker room guy

CARFER STATISTICS

YEAR	ERA	W-L	APP	IP	Н	R	ER	BB	SO	SV
2016	4.76	0-0	3	5.2	5	3	3	2	3	0

GUERRA CAREER HIGHS Innings: 3.2, at Virginia Tech, 3/11/2016

Hits: 3, vs. Florida A&M, 4/30/2016 Runs: 1, three times (last vs. Florida A&M, 4/30/2016)

Earned Runs: 1, three times (last vs. Florida A&M, 4/30/2016) Strikeouts: 3, at Virginia Tech, 3/11/2016 Walks: 2, at Virginia Tech, 3/11/2016

GUERRA GAME-BY-GAME

DATE	OPPO.	W-L	GS	IP	Н	R	ER	ВВ	SO	SV	NP
3/11	@Va Tech			3.2	1	1	1	2	3		58
4/16	@Duke			1.0	1	1	1	0	0		14
5/1	FAMU			1.0	3	1	1	0	0		21

39 • COOPER HAMMOND

RHP

- 6-3 205 JR Venice, FL Venice
- Was pulled from game last time out vs. Maine with arm injury (3/8)
- · Has served as Miami's top righthanded reliever in first two years
- Tied for team lead with 37 total appearances in 2015
- Named 2013 Sarasota-Herald Tribune 7A Player of the Year

CAREER STATISTICS

YEAR	ERA	W-L	APP	IP	Н	R	ER	BB	SO	SV
2016	3.18	0-0	7	5.2	2	2	2	0	6	0
2015	2.25	5-1	37	40.0	40	12	10	9	30	2
2014	2.29	5-2	35	35.1	32	14	9	11	37	2

CAREER 2.33 10-3 79 81.0 74 28 21 20 73

CAREER HIGHS

Innings: 2.1, vs. Texas Tech, 6/2/2014 Hits: 4, twice (last at Wake Forest, 3/21/2015) Runs: 3, vs. Florida, 6/13/2015

Earned Runs: 2, four times (last vs. Florida, 6/13/2015)

Strikeouts: 4, at Pittsburgh, 5/3/2015 Walks: 2. vs. Florida State, 4/24/2015

HAMMOND GAME-BY-GAME

DATE	OPPO.	W-L	GS	IP	Н	R	ER	BB	SO	SV	NP
2/19	Rutgers			1.0	0	0	0	0	0		14
2/20	Rurgers			1.0	0	0	0	0	2		17
2/24	STU			0.1	0	0	0	0	0		2
2/26	Florida			1.1	1	1	1	0	3		19
3/2	FGCU			1.0	0	0	0	0	1		13
3/6 M	lanhattan			1.0	0	0	0	0	0		7
3/8	Maine			0.0	1	1	1	0	0		2

35 • DEVIN MEYER

RHP

- 6-3 190 R-FR Coral Springs, FL Cor. Sp. Christian
- Career-long 3.0 innings vs. Duke (4/16) 2.0 IP vs. FAMU (4/3)
- One scoreless inning vs. Manhattan (3/5), allowed one hit, one BB
- · Was progressing well in spring 2015 before suffering nerve injury









PLAYER PROFILES

MEYER CAREER STATISTICS

ERA W-L APP ER BB SV 1.29 0.0

MEYER CAREER HIGHS

Innings: 3.0 at Duke, 4/16/2016 Hits: 3 at Duke, 4/16/2016 Runs: 1 at Duke, 4/16/2016 Earned Runs: 1 at Duke, 4/16/2016 Strikeouts: 3, at Duke, 4/16/2016 Walks: 1 (twice), last at Duke, 4/16/2016

MEYER GAME-BY-GAME

DATE	OPPO.	W-L	GS	IP	Н	R	ER	ВВ	SO	SV	NP
2/26	Florida			1.0	0	0	0	0	0		13
3/5 Ma	anhattan			1.0	1	0	0	1	0		21
4/16	@Duke			3.0	3	1	1	1	3		55
4/30	FAMU			2.0	1	0	0	0	2		22

21 • ISAIAH MUSA

- 6-0 170 FR Miami, FL Westminster Christian
- Tagged for career-high 4 ER last time out vs. Florida A&M (5/1)
- Retired CU's Seth Beer for final out of sweep vs. Tigers (3/27)
- Ranked No. 255 nationally in Perfect Game's senior rankings

CAREER STATISTICS

YEAR	ERA	W-L	APP	IP	Н	R	ER	BB	SO	SV
YEAR 2016	4.50	0-0	10	10.0	6	5	5	10	8	0

MUSA CAREER HIGHS

Innings: 2.0, vs. Maine, 3/8/2016 Hits: 2, twice (last vs. Virginia, 4/23/2016) Runs: 4, vs. Florida A&M, 5/1/2016 Earned Runs: 4, vs. Florida A&M, 5/1/2016 Strikeouts: 2, twice (last at Duke, 4/15/2016) Walks: 4, at Virginia Tech, 3/11/2016

MUSA GAME-BY-GAME

DATE ODDO WI CO ID

UAIL	: UPPU.	VV-L	եծ	IP.	п	ĸ	EK	BB	อบ	3 V	WP
2/28	Florida			1.0	1	0	0	1	0		13
3/5	Manhattan			1.0	0	0	0	1	1		16
3/8	Maine			2.0	1	0	0	1	2		35
3/11	@Va Tech			1.1	2	3	3	4	1		35
3/27	Clemson			0.1	0	0	0	0	0		4
4/10	@ND			1.0	0	0	0	2	1		23
4/12	Nova			1.1	0	0	0	0	1		22
4/15	@Duke			1.0	0	0	0	0	2		14
4/16	@Duke			0.1	0	0	0	0	0		6
4/23	Virginia			0.2	2	2	2	1	0		25
5/1	FAMU			0.1	2	4	4	1	0		20

37 • KEVEN PIMENTEL

- 6-3 225 R-FR Huntington Station, N.Y. Montverde
- Earned first career save with 3.0 scoreless IP G1 vs. FAMU (4/29)
- Delivered impressive first career start vs. Stetson: 5.2 IP, 2 H, 0 R Started vs. Marlins in exhibition, held his own: 4 IP, 6 H, 3 ER
- Broke arm junior year of high school; ranked #105 by Perfect Game

CAREER STATISTICS

YEAR	ERA	W-L	APP	IΡ	Н	R	ER	BB	SO	SV
2016	4.09	2-0	11	22.0	27	13	10	8	15	1

PIMENTEL CAREER HIGHS

nnings: 5.2, vs. Stetson, 3/9/2016 Hits: 5. twice (last vs. Florida A&M. 4/29/2016) Runs: 3, vs. Nova Southeastern, 4/12/2016 Earned Runs: 2, four times (last at Duke, 4/16/2016) Strikeouts: 3, vs. North Carolina, 4/1/2016 Walks: 2, three times (last at Duke, 4/16/2016)

PIMENTEL GAME-BY-GAME

DATE	OPPO.	W-L	GS	IP	Н	R	ER	BB	SO	SV	NP
2/21	Rutgers			1.0	1	1	1	2	3		28
2/28	Florida			1.0	1	0	0	0	0		18
3/9	Stetson	W	Х	5.2	4	0	0	0	2		81
3/23	Bethune	W		3.0	4	2	2	0	2		42
3/26	Clemson			2.0	3	2	2	0	2		33
3/27	Clemson			1.2	5	2	2	1	0		32
4/1	Carolina			2.0	3	1	1	2	3		38
4/3	Carolina			0.1	0	0	0	0	0		2
4/12	Nova			3.2	3	3	0	1	1		59
4/16	@Duke			1.1	3	2	2	2	2		35
4/24	Virginia			0.1	0	0	0	0	0		3
4/29	FAMU			3.0	5	0	0	1	1		52
E /4	FARALL			0.1	2	0	0	0	0		10

HITTER PROFILES

13 • WILLIE ABREU

0F

- 6-4 225 JR Hialeah, FL Mater Academy
- Posted .525 average in series vs. FAMU 6 hits, 2 2Bs, 4 RBI
- Hit solo home run vs. UVA in G2 seven HRs is 2nd-most on UM
- "Walk-Off Willie" 2nd walk-off Friday night homer vs. Clem (3/25)
- Walk-off grand slam vs. Louisville (3/18) capped 2 HR, 7 RBI game Two-year team captain, described as "heart & soul" of Hurricanes
- Toolset stacks up among nation's best; rocket arm & big LH power
- Drafted in 14th round of 2013 MLB Draft by Cincinnati Reds

ABBEIL CAREER STATISTICS

YEAR	AVG	GP-GS	AB	R	Н	2B	3B	HR	RBI	SB-A
2016	.262	41-41	149	31	39	10	1	7	39	4-6
2015	.288	66-66	229	44	66	10	1	6	47	4-4
2014	.277	61-59	220	29	61	8	1	1	28	4-5

CAREER .278 168-166 598 104 166 28 3 14 114 12-15

ABREU CAREER HIGHS

Hitting Streak: 13 games (2015)

At Bats: 7, vs. North Carolina, 5/16/2014 Runs: 3, three times (last vs. Columbia, 6/1/2015) Hits: 4, twice (last at Virginia, 4/19/2015) RBI: 7, vs. Louisville, 3/19/2016 Walks: 2, 10 times (last vs. FGCU, 3/2/2016) Steals: 1, 12 times (last at Notre Dame, 4/10/2016)

36 • RYAN ALVAREZ

1B

6-1 • 185 • FR • Miami, FL • Christopher Columbus

- . Has served as one of team's top bats off bench in 2016
- Connected on first career double in last at bat vs. FAMU (5/1)
- Had first RBI of career in 14-2 win over Duke on April 15 (single) Recorded first hit of career vs. Nova Southeastern · 8th inning 1B
- Four-year letterman and two-time Miami Herald All-Dade honoree

CARFER STATISTICS

YEAR	AVG	GP-GS	AB	R	Н	2B	3B	HR	RBI	SB-A
2016	.273	12-0	11	1	3	1	0	0	1	0-0

ALVAREZ CAREER HIGHS

At Bats: 2, vs. Manhattan, 3/5/2016 Runs: 1. at Duke. 4/15/2016 Hits: 1, three times (last vs. Florida A&M, 5/1/2016)

RBI: 1, at Duke, 4/15/2016 Walks: 1, vs. UCF, 4/13/2016

17 • CHRISTOPHER BARR

6-1 • 200 • R-JR • Royal Palm Beach, FL • R. Palm Beach

- Batted .455 with five hits (5-for-11) in sweep of Florida A&M
- Missed three games w/hamstring pull, returned vs. UVA · 4 hits
- Stepped up with five hits in team's sweep of Carolina (4/1-4/3)
- Team-best 22-for-23 dating to beginning of 2015 in steal attempts Was rated No. 37 first baseman in country by D1Baseball.com
- One of best defensive first baseman in recent Miami history
- Single in ninth inning in finale broke up no-hitter by Florida (2/28)
- Father Jim won college championship w/Florida Southern in 1985
- Returned in 2015 after one-year hiatus due to shoulder injury

CAREER STATISTICS

YEAR	AVG	GP-GS	AB	R	Н	2B	3B	HR	RBI	SB-A
2016	.274	38-38	146	25	40	2	2	0	16	8-9
2015	.306	61-58	206	44	63	7	5	1	32	14-14
2013	.217	55-29	115	27	25	1	1	0	6	7-10

CARFER 268 154-125 477 96 128 10 8 1 54 29-33

BARR CAREER HIGHS

At Bats: 6, vs. Florida State, 4/24/2015 Runs: 3, three times (last vs. Florida A&M, 4/30/2016) Hits: 3, four times (last vs. Florida A&M, 4/30/2016) RBI: 3. three times (last vs. Columbia, 6/1/2015) Walks: 2, three times (last vs. UCF, 4/1/2015) Steals: 2, twice (last vs. Maine, 3/8/2016) Hitting Streak: 11 (2015-2016)

2 • RANDY BATISTA

5-11 • 170 • JR • Kissimmee, FL • Indian River State

- . Grand slam vs. FAMU capped career-best four-hit game (4-for-5)
- First Cane since Frank Fleizach ('98) w/1st HR to be a grand slam
- Went 2-for-3 with two runs scored in finale vs. Duke (4/17)
- Reached base in all 4 plate appearances vs. UCF (4/13)
- · Has started 21 games, mostly at designated hitter in 9-hole
- Had two walks, one hit and two runs in finale vs. UNC (4/3)
- Spray hitter who has shown good discipline 13 BBs in 81 PAs

BATISTA CAREER STATISTICS

YEAR AVG GP-GS AB R H 2016 .236 33-21 72 15 17 3B HR RBI SB-A H 2B

BATISTA CAREER HIGHS

At Bats: 5, twice (last vs. Florida A&M, 5/1/2016) Runs: 2 six times (last vs. Florida A&M 5/1/2016) Hits: 4, vs. Florida A&M, 5/1/2016 RBI: 4, vs. Florida A&M, 5/1/2016 Walks: 2, three times (last vs. UCF, 4/13/2016)

Steals: 1, three times (last vs. UCF, 4/13/2016)

31 • BARRY BUCHOWSKI

OF

INF

6-3 • 215 • JR • Moorestown, NJ • Indian River State

- Went 2-for-2 with double, 2 RBI in two pinch hit at hats vs. Duke
- Had first career RBI sacrifice fly in team's series vs. Manhattan
- Four-year high school letterman started college career at Tulane

BUCHOWSKI CAREER STATISTICS

/EAR	AVG	GP-GS	AB	R	Н	2B	3B	HR	RBI	SB-A	
2016	250	10-0	8	1	2	1	n	n	3	n.n	

BUCHOWSKI CAREER HIGHS

At Bats: 2, vs. Manhattan, 3/5/2016 Runs: 1, at Duke, 4/15/2016

Hits: 1, three times (last vs. Florida A&M. 5/1/2016) RBI: 1, at Duke, 4/15/2016

Walks: 1, vs. UCF, 4/13/2016

9 • CARL CHESTER

CF

6-0 • 200 • SO • Longwood, FL • Lake Brantley

- Recorded 1st HR of season G1 vs. FAMU batted .417 vs. Rattlers Has been catalyst for offense in leadoff role - .460 OBP (13 HBP)
- Ranks 3rd on UM with .359 average; 40 runs, 12 SBs leads team
- Hit .538 in team's sweep of UNC (7-for-13) with .571 on-base %
- Reaching base at a .457 clip in ACC play with a .355 batting avg
- Reached base 13x in team's series with Clemson 5x in G2 & G3
- Showed power with five HRs in '15; also is fastest player on team
- Ranked No. 59 college prospect for 2017 Draft by D1Baseball.com Scored game-winning run as pinch runner vs. Arkansas at CWS
- Selected in 38th round of 2014 MLB Draft by Milwaukee Brewers

CAREER STATISTICS

YEAR	AVG	GP-GS	AB	R	Н	2B	3B	HR	RBI	SB-A
2016	.359	41-41	156	40	56	8	0	1	21	12-17
2015	.267	64-47	191	37	51	10	1	5	25	11-14
CAREE	R .304	105-88	347	77	107	18	1	6	46	23-31

CHESTER CAREER HIGHS

Hitting Streak: 7 (2015)

At Bats: 6, vs. Wake Forest, 3/21/2015 Runs: 3, at Notre Dame, 4/10/2016 Hits: 3, six times (last at Notre Dame, 4/10/2016) RBI: 2, six times (last vs. Florida A&M, 4/29/2016) Walks: 3, vs. Clemson, 3/26/2016 Steals: 2. twice (last vs. Florida A&M, 4/30/2016)

0 • ZACK COLLINS

6-3 • 220 • JR • Pembroke Pines, Fla. • Amer Heritage

- .417 average is 4th-best in ACC: 48 BB. .580 OBP is ACC-best
- Missed final two games of series vs. Florida A&M due to illness
- Projected as first-round MLB Draft pick in upcoming 2016 Draft 147 career walks is most among active D1 players; 35 HRs is 3rd
- 166 career RBI third-most among active D1 players; .470 OBP 1st
- Returning leader in H, 2B, 3B, HR, RBI, OBP, SLG, BB, TB, runs 1 of just 50 on Golden Spikes Award Watch List by USA Baseball
- Rawlings 3T All-America in 2015; tied for sixth in nation w/70 RBI
- Rated No. 2 catcher in country entering 2016 by D1Baseball.com Drafted by Cincinnati Reds in 27th round of 2013 MLB Draft







PLAYER PROFILES

COLLINS CAREER STATISTICS AVG GP-GS AB Н 3B HR RBI SB-A R 39-39 115 33 48 2016 .417 0 9 0.2 42 66-66 242 73 2014 298 61-58 205 32 61 N-N CAREER .324 167-164 562 126 182 35 8 35 166 7-10

COLLINS CAREER HIGHS

At Bats: 8, vs. Florida State, 4/24/2015 Runs: 4. vs. NYIT. 5/8/2015 Hits: 4, twice (last vs. NYIT, 5/8/2015) RBI: 6, at NC State, 3/30/2014 Walks: 4, vs. Clemson, 3/26/2016 litting Streak: 15 games (2015)

44 • PETER CROCITTO

1B/3B

6-0 • 205 • SO • Palm City, FL • South Fork

- · Has started 13 games this season seen most time at DH
- Swung bat well in fall and spring, impressed in practices
- . Four-year letterman at South Fork; named team MVP in final year

CAREER STATISTICS

YEAR	AVG	GP-GS	AB	R	Н	2B	3B	HR	RBI	SB-A
2016	.212	22-13	52	8	11	2	0	0	2	0-0
2015	.389	14-0	18	4	7	4	0	0	4	0-0
CARFER	257	36.13	70	12	18	6	n	n	6	n.n

CROCITTO CAREER HIGHS

At Rats: 4 ttwice (last vs. FAII 4/20/2016) Runs: 1, three times (last vs. Florida State, 4/25/2015) lits: 2, vs. Rutgers, 2/19/2016

RBI: 1, four times (last at Pittsburgh, 5/2/2015)

litting Streak: 3 games

40 • JOE GOMEZ

3B

- 6-0 190 JR Wellington, FL Indian River State
- Started final two games of FAMU series while Collins sat w/illness
- Made first start of career vs. Nova: 2B & had game winning RBI
- Played two seasons at Indian River State before moving to Miami

CAREER STATISTICS

YEAR	AVG	GP-GS	AB	R	Н	2B	3B	HR	RBI	SB-A
2016	.389	12-3	18	11	7	4	0	0	4	0-0

GOMEZ CAREER HIGHS

At Bats: 8, vs. Florida State, 4/24/2015 Runs: 4 vs NYIT 5/8/2015 Hits: 4, twice (last vs. NYIT, 5/8/2015) RBI: 6, at NC State, 3/30/2014 Walks: 4, vs. Clemson, 3/26/2016 litting Streak: 15 games (2015)

10 • ROMY GONZALEZ

6-2 • 200 • FR • Miami, FL • American Senior

- Only freshman in Opening Day lineup starter at third base
- Heralded recruit w/RH power Miami Herald All-Dade (2013-15)
- Checked in at No. 44 in D1Baseball's college freshman rankings
- Batted .420 with four HRs and 36 RBI senior season at American

CAREER STATISTICS

YEAR	AVG	GP-GS	AB	R	Н	2B	3B	HR	RBI	SB-A 0-0
2016	.127	22-16	63	7	8	4	0	0	5	0-0

GONZALEZ CAREER HIGHS

At Bats: 4, 10 times (last vs. Florida A&M, 4/29/2016) Runs: 3, vs. Manhattan, 3/5/2016 lits: 1, eight times (last vs. Virginia, 4/24/2016) RBI: 2, twice (last vs. Bethune-Cookman, 3/23/2016)

Walks: 2. vs. St. Thomas, 2/24/2016 litting Streak: 4 games (2016)

24 • JACOB HEYWARD 0F

6-3 • 210 • JR • McDonough, GA • Eagle's Landing Christian

- Batted .400 (4-for-10) w/ three runs, three RBI in sweep of FAMU
- · Hit two home runs in series vs. Virginia; 4 HRs is 3rd-most on UM
- · Ranks second on team with 33 walks; .402 OBP despite .226 BA
- Highlight reel catch was #2 on SportsCenter Top 10 on March 5
- Coaches think his toolset stacks up against nation's best
- 2015 CWS All-Tourney pick; hero w/walkoff hit & HR vs. Arkansas
- Older brother is new Chicago Cubs outfielder Jason Heyward

HEYWARD CAREER STATISTICS

ILA	AVU	ui ·uo	AD.			20	JD		IIDI	OD-V	
2016	.226	41-41	137	30	31	6	0	4	25	5-8	
2015	.327	56-22	110	37	36	4	0	4	24	7-9	
2014	.205	24-11	44	8	9	2	0	0	4	0-1	
CARE	ER .261	121-74	291	75	76	12	0	8	53	12-18	

H 2R 3R HR RRI

CAREER HIGHS

At Bats: 5, three times (last vs. Columbia, 6/1/2015) Runs: 3, four times (last vs. Maine, 3/8/2016) Hits: 3, four times (last vs. Maine, 3/8/2016) RBI: 6, vs. Georgia Tech, 5/16/2015 Walks: 3, at UCF, 3/16/2016 Steals: 2. twice (last vs. Maine, 3/8/2016)

Hitting Streak: 8 games (2015)

51 • BRANDON LOPEZ

6-1 • 190 • SR • Miramar, FL • American Heritage

- Batted .727 vs. FAMU (8-for-11); .408 AVG is 5th-best in ACC
- · Crushed first home run since freshman year in Game 1 vs. Rattlers
- Ranks second on UM in hits (53), leads team in 2Bs (11) .515 SLG
- Has reached base in 25 straight games; 17 multi-hit games in '16
- Has been among team's most reliable defensive players in four yrs
- Batted .538 (7-for-13) in sweep of Clemson off, production is up
- One of just 3 seniors on team (Woodrey, Sosa) four-year starter
- · Has started 196 games at SS since freshman season in 2013

CAREER STATISTICS

YEAR	AVG	GP-GS	AB	R	Н	2B	3B	HR	RBI	SB-A	
2016	.408	35-35	130	31	53	11	0	1	24	1-2	
2015	.303	49-47	165	29	50	9	2	0	23	1-2	
2014	.233	56-56	189	23	44	6	1	0	29	6-11	
2013	.243	59-58	181	17	44	1	0	1	15	5-7	

CAREER .273 199-196 675 100 191 27 3 2 91 13-21

LOPEZ CAREER HIGHS

At Bats: 7, vs. North Carolina, 5/16/2014

Runs: 4, vs. Florida A&M, 4/29/2016

Hits: 3, nine times (last vs. Florida A&M, 4/30/2016) RBI: 4, twice (last vs. Boston College, 3/7/2014)

Walks: 3, twice (last at Clemson, 4/27/2014)

Steals: 2, at Clemson, 4/27/2014

Hitting Streak: 8 games (2016)

16 • EDGAR MICHELANGELI INF

6-1 • 210 • R-JR • Miami, FL • Florida Christian

- Hit solo home runs in hack-to-hack names vs. Virginia (4/22, 4/23).
- . Homers were first two of his career; has seven XBHs, 22 RBI · Impressively has made just one error defensively at third base
- . Walk-off 1B vs. Clemson (3/26) in 11th was 4th hit; Morris 1K win
- Has already surpassed 2015 hitting totals in nearly every category
- Hit .231 with four doubles and six RBI in 65 at bats in 2015

CAREER STATISTICS

YEAR	AVG	GP-GS	AB	R	Н	2B	3B	HR	RBI	SB-A
2016	.271	40-40	144	23	39	4	1	2	22	1-3
2015	.231	36-10	65	10	15	4	0	0	6	1-1
2014	.196	18-10	46	4	9	3	0	0	9	0-1
CAREE	R 2/17	04.60	255	37	63	11	1	2	36	2.5

CAREER HIGHS

At Bats: 6, vs. Clemson, 3/26/2016 Runs: 3 vs Manhattan 3/5/2016 Hits: 4, vs. Clemson, 3/26/2016 RBI: 3, at Notre Dame, 4/10/2016 Walks: 2, vs. Wright State, 2/26/2015 Hitting Streak: 4 games, twice (last 2016)

4 • JOHNNY RUIZ

5-11 • 195 • JR • Coral Gables, FL • Westminster Chr.

- Batted .700 (7-for-10) with 5 RS, 1 2B, 1 3B, 8 RBI vs. FAMU
- One of team's top producers offensively .347 average, 41 RBI
- · Flourishing in first season as regular starter at second base
- Big game in Duke opener: reached in all 6 PA (4 BB), had GWH 2B
- Batted .400 (4-for-10) with .538 OBP in series W over Louisville
- Posted team-high .400 average vs. Gators (4-for-10) with four RBI
- Started at SS on Opening Day, has seen most time at second
- · Hit .315 sophomore year in 21 starts had 19 RBI and 16 runs
- Named 2013 4A-2A Player of the Year by Miami Herald • Hit .564 with five home runs and 40 RBI during senior season

		•								
YEAR	AVG	GP-GS	AB	R	Н	2B	3B	HR	RBI	SB-A
2016	.347	41-41	150	30	52	10	1	1	41	2-5
2015	.315	47-21	108	16	34	3	1	0	19	0-0
2014	.229	45-38	131	22	30	7	0	0	11	2-4

CAREER .288 133-100 389 68 116 20 2 1 71

CAREER HIGHS

At Bats: 5, seven times (last at Duke, 4/17/2016)

Runs: 3. at Duke, 4/15/2016 Hits: 4, vs. Rutgers, 2/21/2016 RBI: 4, at Virginia Tech, 3/12/2016 Walks: 4, at Duke, 4/15/2016

RUIZ CAREER STATISTICS

Steals: 1 four times Hitting Streak: 6 games (2014)

START-BY-START (2016)

#43 THOMAS WOODREY

OPP	W-L	IP	Н	R	ER	BB	SO	NP
Rutgers	W	5.0	4	1	1	1	4	91
Florida	L	5.0	7	5	5	2	0	81
Manhattan	W	8.0	2	0	0	1	10	95
@Va Tech	L	2.2	10	9	8	2	1	84
Louisville	ND	5.2	8	4	4	1	3	96
Clemson	ND	5.1	5	2	1	4	4	103
N. Carolina	W	7.0	4	3	2	3	2	102
@Duke	W	6.0	6	2	1	3	1	95
Virginia	L	4.2	8	5	5	1	1	84
Florida A&M	W	6.0	7	3	3	3	6	109
	Rutgers Florida Manhattan @Va Tech Louisville Clemson N. Carolina @Duke Virginia	Rutgers W Florida L Manhattan W @Va Tech L Louisville ND Clemson ND N. Carolina W @Duke W Virginia L	Rutgers W 5.0 Florida L 5.0 Manhattan W 8.0 @Va Tech L 2.2 Louisville ND 5.2 Clemson ND 5.1 N. Carolina W 7.0 @Duke W 6.0 Virginia L 4.2	Rutgers W 5.0 4 Florida L 5.0 7 Manhattan W 8.0 2 @Va Tech L 2.2 10 Lousville ND 5.2 8 Clemson ND 5.1 5 N. Carolina W 7.0 4 @Duke W 6.0 6 Virginia L 4.2 8	Rutgers W 5.0 4 1 Florida L 5.0 7 5 Manhattan W 8.0 2 0 @Va Tech L 2.2 10 9 Louisville ND 5.2 8 4 Clemson ND 5.1 5 2 N. Carolina W 7.0 4 3 @Duke W 6.0 6 2 Virginia L 4.2 8 5	Rutgers W 5.0 4 1 1 Florida L 5.0 7 5 5 Manhattan W 8.0 2 0 0 @Va Tech L 2.2 10 9 8 Louisville ND 5.1 5 2 1 Clemson ND 5.1 5 2 1 N. Carolina W 7.0 4 3 2 @Duke W 6.0 6 2 1 Virginia L 4.2 8 5 5	Rutgers W 5.0 4 1 1 1 Florida L 5.0 7 5 5 2 Manhattan W 8.0 2 0 0 1 @Va Tech L 2.2 10 9 8 2 Louisville ND 5.2 8 4 4 1 Clemson ND 5.1 5 2 1 4 N. Carolina W 7.0 4 3 2 3 @Duke W 6.0 6 2 1 3 Virginia L 4.2 8 5 5 1	Rutgers W 5.0 4 1 1 1 4 Florida L 5.0 7 5 5 2 0 Manhattan W 8.0 2 0 0 1 10 @Va Tech L 2.2 10 9 8 2 1 Louisville ND 5.2 8 4 4 1 3 Clemson ND 5.1 5 2 1 4 4 N. Carolina W 7.0 4 3 2 3 2 @Duke W 6.0 6 2 1 3 1 Virginia L 4.2 8 5 5 1 1

#18 MICHAEL MEDIAVILLA

DATE	OPP	W-L	IP	Н	R	ER	BB	SO	NP
2/20	Rutgers	W	6.0	3	0	0	0	7	88
2/27	Florida	W	5.0	2	1	1	4	4	98
3/5	Manhattan	W	6.0	4	2	1	4	5	106
3/12	@Va Tech	ND	4.0	7	5	4	2	9	109
3/19	Louisville	W	7.0	5	1	1	1	4	87
3/26	Clemson	ND	4.0	3	2	2	4	6	100
4/2	N. Carolina	W	7.1	4	3	3	1	6	112
4/10	@Not. Dame	W	6.0	4	1	1	3	3	97
4/16	@Duke	L	1.2	8	8	8	1	0	47
4/23	Virginia	W	6.0	1	0	0	5	4	91
4/30	Florida A&M	W	5.0	3	Ω	Ω	2	4	73

#14 DANNY GARCIA

DATE	OPP	W-L	IP	Н	R	ER	BB	SO	NP
2/21	Rutgers	W	7.0	2	0	0	1	4	92
2/28	Florida	L	5.1	7	4	3	2	1	91
3/6	Manhattan	W	6.0	5	0	0	0	3	75
3/13	@Va Tech	W	7.0	5	2	0	3	7	106
3/20	Louisville	L	5.0	4	4	3	4	1	76
3/27	Clemson	W	7.0	8	3	3	1	3	98
4/3	N. Carolina	ND	3.2	6	3	3	4	3	77
4/12	Nova*	W	4.0	4	0	0	1	1	49
4/17	@Duke	W	7.0	8	0	0	1	3	92
4/24	Virginia	L	6.0	6	4	4	3	2	94
5/1	Florida A & M	W	5.1	ß	3	3	2	3	QΩ

#55 JESSE LEPORE

DATE	OPP	W-L	IP	Н	R	ER	BB	SO	NP
2/24	STU	ND	4.0	6	2	2	1	1	48
3/2	FGCU	W	5.2	6	2	2	0	7	90
3/8	Maine	W	6.0	6	1	1	1	6	84
3/16	@UCF	W	5.0	6	2	2	4	3	84
3/23	Bethune	ND	4.0	3	2	2	3	3	83
4/5	@FGCU	W	7.0	2	0	0	1	7	101
4/13	UCF	W	6.0	2	1	1	4	6	90
4/20	FAU	ND	6.0	4	2	2	4	1	96








IJ

STARTING PITCHER PROFILES



Senior (2016)...

Made first career start on Opening Day and struck out four batters over five innings to earn a victory over Rutgers (Feb. 19)..Struck out career high 10 batters over eight shutout innings vs. Manhattan (March 4)...One of 10 finalists for Senior CLASS Award, recognizing excellence on & off diamond...Picked up win with 7.0 innings, allowing four hits and two earned vs. UNC (4/1)...Earned win last at Duke (4/15), tossing 6.0 IP with 6 H, 2 R (1 ER), 3 BB, 95 pitches... Allowed five runs in first but settled down before weather delay ended night vs. Virginia...Picked up fifth win of 2016 with 6 IP, six strikeouts vs. Florida A&M.

Junior (2015)...

Stepped up in first season as starting pitcher, tossed at least 6.0 innings in every regular season start but one and earned second-team All-ACC recognition... Second among all pitchers with seven wins and first with 103.0 innings...2.88 ERA was lowest among weekend starters...Tossed first completegame, one-hit shutout by Miami pitcher since J.D. Cockroft in 2003...

Sophomore (2014)...

Served as one of team's most reliable relievers, finishing with 31 appearances totaling 49.2 innings...Recorded 2.54 ERA – third-lowest among bullpen regulars...Made six postseason appearances.

Freshman (2013)...

Saw action in 19 games including three starts...Totaled 40.1 innings, fifth-most of any pitcher on staff...Ended season with 4-0 record and 3.12 ERA...

CAREER HIGHS

Innings: 9.0, vs. Georgia Tech, 5/14/2015 Hits Allowed: 11, vs. Louisville, 3/7/2015 Runs Allowed: 9, at Virginia Tech, 3/11/2016 Earned Runs Allowed: 8, at Virginia Tech, 3/11/2016 Strikeouts: 10, vs. Manhattan (3/4/2016) Walks: 5, vs. FAU, 2/20/2013

CAREER STATISTICS

ERA	W-L	APP	IP	Н	R	ER	BB	SO	B/AVG
4.88	5-3	10	55.1	61	34	30	21	32	.284
2.88	7-2	17	103.0	90	50	33	24	62	.234
2.54	4-0	31	49.2	38	14	14	11	36	.221
3.12	4-0	19	40.1	35	18	14	14	30	.230
3.30	20-5	77	248.1	224	116	91	70	160	
	4.88 2.88 2.54 3.12	4.88 5-3 2.88 7-2 2.54 4-0 3.12 4-0	4.88 5-3 10 2.88 7-2 17 2.54 4-0 31 3.12 4-0 19	4.88 5-3 10 55.1 2.88 7-2 17 103.0 2.54 4-0 31 49.2 3.12 4-0 19 40.1	4.88 5-3 10 55.1 61 2.88 7-2 17 103.0 90 2.54 4-0 31 49.2 38 3.12 4-0 19 40.1 35	4.88 5-3 10 55.1 61 34 2.88 7-2 17 103.0 90 50 2.54 4-0 31 49.2 38 14 3.12 4-0 19 40.1 35 18	4.88 5-3 10 55.1 61 34 30 2.88 7-2 17 103.0 90 50 33 2.54 4-0 31 49.2 38 14 14 3.12 4-0 19 40.1 35 18 14	4.88 5-3 10 55.1 61 34 30 21 2.88 7-2 17 103.0 90 50 33 24 2.54 4-0 31 49.2 38 14 14 11 3.12 4-0 19 40.1 35 18 14 14	ERA W-L APP IP H R ER BB SO 4.88 5-3 10 55.1 61 34 30 21 32 2.88 7-2 17 103.0 90 50 33 24 62 2.54 4-0 31 49.2 38 14 14 11 36 3.12 4-0 19 40.1 35 18 14 14 30 3.30 20-5 77 248.1 224 116 91 70 160



Sophomore (2016)...

Dazzled in first career start, striking out seven batters over six shutout innings to earn a win over Rutgers (Feb. 20)...Earned second straight victory with five solid innings vs. No. 1 Florida (Feb. 27), allowing just one earned run...Struck out five batters in 106-pitch outing, allowing four hits, one earned run and four walks to earn third win of season over Manhattan (March 5)...Tossed seven innings, earned win vs. No. 4 Louisville (3/19)..Allowed three runs in career-long 7.1 innings with five strikeouts in win over UNC (4/2)...Improved to 6-0 with 6.0 innings of one-run ball at Notre Dame (4/10)...Allowed career-high totals of eight hits & eight earned at Duke (4/16)...Six shutout innings for win vs. UVA (4/23)...Five shutout innings vs. FAMU to improve to 7-0 at home (8-1 overall)... Has home ERA of 1.55 this season...51 strikeouts are most among all starters.

True Freshman (2015)...

Served as team's top lefthanded reliever in first season and turned in dominant campaign...Recognized with Louisville Slugger Freshman All-America honors from *Collegiate Baseball Newspaper*...Recorded 1.94 ERA in team-leading 37 appearances (lowest among qualifying relievers), totaling 53 strikeouts in 41.2 innings...Held opponents to paltry .182 batting average and finished with 3-2 record...Saw action in all three games of team's run at College World Series...

High School/Prep...

Selected by Cincinnati Reds in 40th Round of 2014 MLB First-Year Player Draft...Ranked No. 240 national high school prospect by Perfect Game...Helped lead Mater to 2014 state championship...Finished pitching career with 25-4 record and 237 strikeouts...Hit seven home runs with 143 RBI over four seasons, including three home runs and 41 RBI in final year...

CAREER HIGHS

Innings: 7.1, vs. North Carolina, 4/1/2016 Hits Allowed: 8, at Duke, 4/16/2016 Runs Allowed: 8, at Duke, 4/16/2016 Earned Runs Allowed: 8, at Duke, 4/16/2016 Strikeouts: 9, at Virginia Tech, 3/12/2016 Walks: 5, vs. Virginia, 4/23/2016

CAREER STATISTICS

YEAR	ERA	W-L	APP	IP	Н	R	ER	BB	SO	B/AVG	l
2016	3.26	8-1	11	58.0	44	23	21	27	51	.215	ı
2016 2015 Career	1.94	3-2	37	41.2	26	13	9	19	53	.182	l
											l
CAREER	2.71	11-3	48	99.2	70	36	30	46	104		l
											Ĺ







STARTING PITCHER PROFILES



Junior (2016)...

Made first start as member of rotation against Rutgers (Feb. 21) and tossed seven shutout innings...Had strong start in win over Manhattan - 6.0 IP, 5 H, 0 R, 0 BB, 3 Ks (March 6)...Allowed two unearned runs and five hits in start at Virginia Tech (3/13) - 7 SO in 7.0 IP...Tied season-long seven innings vs. Clemson (3/27) - earned win, threw 98 pitches...Struggled with command against UNC (4/3), departed after 3.1 innings - no-decision...Earned win on 50 pitch count vs. Nova Southeastern (4/12), tossing four shutout innings...Picked up second win in five days with 7.0 shutout innings at Duke (4/17).

Sophomore (2015)...

Served as one of team's top pitchers in second season, ending year as No. 4 starter and primary left-handed long reliever...Recorded 3.69 ERA and led all pitchers with 80 strikeouts...83.0 innings were third-most among all pitchers... Tossed 7.2 innings with one earned run and nine strikeouts vs. Barry to pick up first win of his season (Feb. 25)...Helped clinch NCAA Coral Gables Regional with 6.0 innings in finale vs. Columbia (June 1)... Made three relief appearances in CWS (June 13-17), including 2.0 innings in CWS finale vs. Florida (June 17).

Freshman (2014)...

Saw action in 11 games, including three starts...Recorded career-first start against Villanova (March 5), allowing two runs with eight strikeouts.

High School/Prep...

Earned first-team All-Dade recognition from *Miami Herald* for final two seasons at Westwood Christian...Recorded 5-2 record with 1.85 ERA as senior, guiding WC to first state championship history...Program's all-time record in strikeouts.

CAREER HIGHS

Innings: 7.2, vs. Barry, 2/25/2015
Hits Allowed: 11, vs. FGCU, 3/25/2015
Runs Allowed: 7, vs. FGCU, 3/25/2015
Earned Runs Allowed: 5, vs. FGCU, 3/25/2015
Strikeouts: 11, vs. Stetson, 3/11/2015
Walks: 4, twice (last vs. North Carolina, 4/3/2016)

CAREER STATISTICS

YEAR	ERA	W-L	APP	IP	Н	R	ER	BB	SO	B/AVG
2016	2.70	7-3	11	63.1	61	23	19	22	31	.263
2015	3.69	7-1	23	83.0	88	37	34	17	80	.275
2014										
CAREER	3.63	14-5	45	166.1	171	76	67	49	129	



Sophomore (2016)...

Made first career start vs. St. Thomas (Feb. 24) and allowed six hits over four innings, exited with no-decision...Tossed 5.2 innings and had career-high seven strikeouts in second start vs. FGCU (March 2), picking up first win of career... Earnd win with line of 6.0 innings, 6 H, 1 R, 1 BB, 6 Ks vs. Maine (March 8)... Won for third straight decision with 5.0 + at UCF (March 16)...Delivered one of best starts of career in win over FGCU (April 5): 7.0 IP, 0 R, 7 Ks...Earned second straight win over UCF (April 13) with 6.0 IP, 2 H, 1 R, 6 Ks...Went at least 6.0 IP for third straight start, exited with no decision vs. FAU (4/20).

Freshman (2015)...

Saw action in 10 games in first season and recorded 1.93 ERA...Struck out 10 batters in 14.0 innings...Made final appearance of season vs. NYIT (May 8), striking out career-high four batters and surrendering just one hit.

High School/Prep

Ranked No. 210 national high school prospect by Perfect Game...Four-year letterwinner at Trinity Catholic...Led team to state championship in final season... Named 2014 FACA 4A Player of the Year and 2014 Florida Dairy Farmers 4A Player of the Year..Earned Pitcher of the Year recognition from Ocala Star-Banner in 2014...Finished final season with 8-1 record...Struck out 97 batters in 55.1 innings, allowing just five earned runs with 0.63 ERA...Struck out 111 batters junior season, finishing with 1.2 ERA.

High School/Prep...

Son of John and Linda...Has two brothers, Jon (25) and Joe (23)...Won English Award and Student-Athlete Award in final year at Trinity Catholic...Boasted 4.4 cumulative GPA...Member of Spanish Honor Society...

CAREER HIGHS

Innings: 7.0, at FGCU, 4/5/2016

Hits Allowed: 6, four times (last at UCF, 3/16/2016)

Runs Allowed: 3, vs. Rutgers, 2/14/2015 (G2)

Earned Runs Allowed: 2, four times (last at UCF, 3/16/2016)

Strikeouts: 7, twice (last at FGCU, 4/5/2016)

Walks: 4, three times (last vs. FAU, 4/20/2016)

CA	RFFR	CTA:	TICT	C
H - A	KFFK	> I A	1121	

OMILEELI										
YEAR	ERA	W-L	APP	IP	Н	R	ER	BB	SO	B/AVG
2016	2.31	5-0	9	46.2	36	12	12	21	35	.221
YEAR 2016 2015	1.93	0-0	10	14.0	13	5	3	7	10	.236
CAREER	2.22	5-0	19	60.2	47	17	15	28	45	







2016 Miami Hurricanes Baseball Overall Statistics for Miami (FL) (as of May 03, 2016) (All games Sorted by Batting avg)



Record: 33-8 Home: 26-6 Away: 7-2 ACC: 14-5

Player	avg	gp-gs	ab	r	h	2b	3b	hr	rbi	tb	slg%	bb	hр	so	gdp	ob%	sf	sh	sb-att	ро	а	е	fld%
Zack Collins	.417	39-39	115	33	48	7	0	9	42	82	.713	48	2	25	2	.580	4	0	0-2	242	13	4	.985
Brandon Lopez	.408	35-35	130	31	53	11	0	1	24	67	.515	13	4	19	5	.473	1	7	1-2	53	89	5	.966
Carl Chester	.359	41-41	156	40	56	8	0	1	21	67	.429	18	13	23	2	.460	2	8	12-17	113	0	0	1.000
Johnny Ruiz	.347	41-41	150	30	52	10	1	1	41	67	.447	24	2	33	3	.431	5	2	2-6	91	103	4	.980
Christopher Barr	.274	38-38	146	25	40	2	2	0	16	46	.315	14	6	26	3	.357	2	9	8-9	312	26	2	.994
Edgar Michelangeli	.271	40-40	144	23	39	4	1	2	22	51	.354	11	1	34	4	.321	3	4	1-3	27	64	1	.989
Willie Abreu	.262	41-41	149	31	39	10	1	7	39	72	.483	11	5	43	2	.333	0	6	4-6	95	4	0	1.000
Randy Batista	.236	33-21	72	15	17	0	0	1	8	20	.278	14	3	19	2	.378	1	6	3-4	8	19	2	.931
Jacob Heyward	.226	41-41	137	30	31	6	0	4	25	49	.358	33	8	33	1	.402	1	2	5-8	70	2	1	.986
	Ī		ı								1									ı			
Joe Gomez	.389	12-3	18	11	7	4	0	0	4	11	.611	2	3	3	0	.500	1	0	0-0	36	2	0	1.000
Ryan Alvarez	.273	12-0	11	1	3	1	0	0	1	4	.364	1	1	4	0	.385	0	0	0-0	3	0	0	1.000
Barry Buchowski	.250	10-0	8	1	2	1	0	0	3	3	.375	0	1	4	0	.300	1	0	0-0	4	0	0	1.000
Peter Crocitto	.212	22-13	52	8	11	2	0	0	2	13	.250	2	2	10	2	.268	0	1	0-0	33	2	0	1.000
Romy Gonzalez	.127	22-16	63	7	8	4	0	0	5	12	.190	2	1	20	2	.167	0	4	0-0	6	20	3	.897
Totals	.301	41	1351	286	406	70	5	26	253	564	.417	193	52	296	28	.403	21	49	36-57	1110	424	25	.984
Opponents	.246	41	1369	158	337	52	5	36	153	507	.370	145	24	281	29	.326	16	21	22-37	1043	422	66	.957

LOB - Team (339), Opp (307). DPs turned - Team (32), Opp (35). CI - Team (0), Opp (2).

(All games Sorted by Earned run avg)

DI					-1		•		_			[21-	21-		. ,		L		. . .	
Player	era	w-I	app gs	cg	sho	sv	ip	h	r	er	bb	so	2b	3b	nr	b/avg	wp	np	DK S	ia s	<u>sna</u>
Jesse Lepore	2.31	5-0	9 8	0	0/1	0	46.2	36	12	12	21	35	5	0	4	.221	2	2	0	2	2
Danny Garcia	2.70	7-3	11 11	0	0/1	0	63.1	61	23	19	22	31	7	0	8	.263	1	2	0	2	7
Michael Mediavilla	3.26	8-1	11 11	0	0/1	0	58.0	44	23	21	27	51	11	0	5	.215	2	5	0	4	2
Thomas Woodrey	4.88	5-3	10 10	0	0/1	0	55.1	61	34	30	21	32	6	0	9	.284	2	4	0	1	6
Devin Meyer	1.29	0-0	4 0	0	0/0	0	7.0	5	1	1	2	5	1	0	1	.217	0	1	0	0	0
Bryan Garcia	1.82	2-0	21 0	0	0/3	10	24.2	12	7	5	10	40	3	0	2	.138	2	0	0	0	1
Cooper Hammond	3.18	0-0	7 0	0	0/1	0	5.2	2	2	2	0	6	1	0	0	.100	0	0	0	0	0
Frankie Bartow	3.26	2-0	25 0	0	0/3	0	30.1	32	11	11	5	15	9	1	1	.281	0	2	1	3	1
Keven Pimentel	3.55	2-0	13 1	0	0/0	1	25.1	34	13	10	9	16	5	3	4	.318	1	1	0	2	2
Andrew Cabezas	4.72	2-1	19 0	0	0/0	0	34.1	31	18	18	14	38	1	1	1	.242	2	4	1	1	0
Ryan Guerra	4.76	0-0	3 0	0	0/0	0	5.2	5	3	3	2	3	1	0	1	.227	0	1	0	0	0
Daniel Epstein	5.40	0-0	5 0	0	0/1	0	3.1	6	2	2	1	1	1	0	0	.400	1	0	0	1	0
Isaiah Musa	7.84	0-0	11 0	0	0/0	0	10.1	8	9	9	11	8	1	0	0	.211	0	2	0	0	0
Totals	3.48	33-8	41 41	0	4/4	11	370.0	337	158	143	145	281	52	5	36	.246	13	24	2	16	21
Opponents	5.77	8-33	41 41	1	1/0	4	347.2	406	286	223	193	296	70	5	26	.301	44	52	3	21	49

PB - Team (2), Collins, Z. 2, Opp (5). Pickoffs - Team (14), Garcia, D. 5, Mediavilla 4, Lepore, J. 3, Woodrey, T. 1, Cabezas, A. 1, Opp (10).











2016 Miami Hurricanes Baseball Miscellaneous Stats for Miami (FL) (as of May 03, 2016) (All games)



Multiple Hit Games	2	3	4	5+	Total
Carl Chester	12	6	-	-	18
Zack Collins	15	3	-	-	18
Brandon Lopez	10	7	-	-	17
Johnny Ruiz	10	5	1	-	16
Willie Abreu	13	1	-	-	14
Christopher Barr	10	1	-	-	11
Edgar Michelangeli	5	4	1	-	10
Jacob Heyward	4	1	-	-	5
Randy Batista	2	-	1	-	3
Joe Gomez	1	-	-	-	1
Peter Crocitto	1	-	-	-	1
TEAM	83	28	3	0	114

Multiple RBI Games	2	3	4	5+	Total
Willie Abreu	6	1	1	2	10
Zack Collins	3	4	2	1	10
Johnny Ruiz	3	4	2	-	9
Brandon Lopez	5	1	-	-	6
Jacob Heyward	5	1	-	-	6
Edgar Michelangeli	4	1	-	-	5
Carl Chester	4	-	-	-	4
Christopher Barr	3	-	-	-	3
Randy Batista	1	-	1	-	2
Romy Gonzalez	2	-	-	-	2
Barry Buchowski	1	-	-	-	1
TEAM	37	12	6	3	58

Hitting Streaks	Longest	Current
Christopher Barr	8	8
Brandon Lopez	8	5
Carl Chester	7	4
Jacob Heyward	6	3
Joe Gomez	5	1
Edgar Michelangeli	5	-
Zack Collins	4	-
Johnny Ruiz	4	3
Romy Gonzalez	4	-
Willie Abreu	3	3
Randy Batista	2	2
Barry Buchowski	2	-
Peter Crocitto	2	2
Ryan Alvarez	1	1

Longest	Current	Reached Base Streaks	Longest	Current
8	8	Zack Collins	33	-
8	5	Brandon Lopez	25	25
7	4	Carl Chester	16	4
6	3	Jacob Heyward	13	6
5	1	Willie Abreu	11	3
5	-	Johnny Ruiz	10	8
4	-	Christopher Barr	9	8
4	3	Joe Gomez	8	8
4	-	Edgar Michelangeli	7	-
3	3	Romy Gonzalez	4	-
2	2	Ryan Alvarez	3	1
2	-	Peter Crocitto	3	2
2	2	Randy Batista	3	2
1	1	Barry Buchowski	2	1








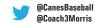


2016 Miami Hurricanes Baseball Games Summary for Miami (FL) (as of May 03, 2016) (All games)



Score k Miami (Oppone	FL)	ings	1 24 27	2 19 25	3 34 15	4 40 10	5 38 8	6 42 13	7 26 15	8 31 31	9 30 14	EX 2 0		otal 286 158
Record when Overall Conference Non-Conference Home games Away games Neutral site Day games Night games vs Left starter vs Right starter 1-Run games 2-Run games 5+Run games Extra innings Shutouts Scoring 0-2 runs 3-5 runs 6-9 runs 10+ runs					33-8 14-5 19-3 26-6 7-2 0-0 10-5 23-3 15-3 18-5 4-3 3-0 15-3 2-0 4-1		After 6 leading trailing tied After 7 leading trailing tied After 8 leading trailing trailing trailing						30-0 2-6 1-2 31-0 1-7 1-1 30-0 1-8 2-0	
								On	1 home run 9- 2+ home runs 5-					19-3 9-4 5-1 18-1
								Opl		1	1 home run 2+ HRs			8-4 7-3
					15-0 10-0)				Made 0 errors 1 error 2+ errors			or	21-2 7-5 5-1
Opponent 0-2 runs 3-5 runs 6-9 runs 10+ runs					15-0 14-3 4-3 0-2	3 3		Opp. made 0 errors 1 error 2+ errors				or	1-5 13-0 19-3	
Scored in 1st inning Opp. scored in 1st Scores first Opp. scores first					12-3 6-3 22-3 11-3	7 1	Out-hit oppor Out-hit by oppor Hits are			one	nt	27-0 4-8 2-0		
Record Runs W-L	wher 0 0-1	1 team : 1 0-0	scores 2 1-0	: 3 0-5	3-		5 4-2		5 -0	7 5-0		8 -0	9 3-0	10+ 10-0
Record Runs W-L	wher 0 4-0	1	ent sc 2 9-0	3	4 8-		5 1-1		5 -1	7 1-2		8 -0	9 0-0	10+ 0-2
Record Inn. W-L	1	leadin 2 14-1	3	4	5 28		6 30-0		7 -0	8 30-0				
Record Inn. W-L	when 1 6-5	2	3	4		5 ·7	6 2-6		7 -7	8 1-8				
Record when tied after: Inn. 1 2 3 4 5 6 7 8 W-L 16-2 11-1 9-0 7-2 4-1 1-2 1-1 2-0														












2016 Miami Hurricanes Baseball Game Results for Miami (FL) (as of May 03, 2016) (All games)



Date	Opponent		Score	Inns	Overall	ACC	Pitcher of record	Attend	Time
Feb 19, 2016	RUTGERS	W	4-1	9	1-0-0	0-0-0	Woodrey, T. (W 1-0)	3299	2:28
Feb 20, 2016	RUTGERS	W	2-0	9	2-0-0	0-0-0	Mediavilla (W 1-0)	3047	2:23
Feb 21, 2016	RUTGERS	W	8-1	9	3-0-0	0-0-0	Garcia, D. (W 1-0)	2888	2:52
Feb 24, 2016	ST. THOMAS	W	7-6	(10)	4-0-0	0-0-0	Bartow, F. (W 1-0)	2470	10:1
Feb 26, 2016	#1 FLORIDA	L	0-5	9	4-1-0	0-0-0	Woodrey, T. (L 1-1)	4147	2:25
Feb 27, 2016	#1 FLORIDA	W	5-3	9	5-1-0	0-0-0	Mediavilla (W 2-0)	4999	3:24
Feb 28, 2016	#1 FLORIDA	L	3-7	9	5-2-0	0-0-0	Garcia, D. (L 1-1)	4784	3:03
Mar 02, 2016	FLORIDA GULF COAST	W	6-2	9	6-2-0	0-0-0	Lepore, J. (W 1-0)	2289	2:50
Mar 04, 2016	MANHATTAN	W	10-0	9	7-2-0	0-0-0	Woodrey, T. (W 2-1)	2608	2:32
Mar 05, 2016	MANHATTAN	W	14-4	9	8-2-0	0-0-0	Mediavilla (W 3-0)	2734	3:03
Mar 06, 2016	MANHATTAN	W	7-4	9	9-2-0	0-0-0	Garcia, D. (W 2-1)	2659	2:29
Mar 08, 2016	MAINE	W	6-2	9	10-2-0	0-0-0	Lepore, J. (W 2-0)	2411	2:38
Mar 09, 2016	STETSON	W	4-2	9	11-2-0	0-0-0	Pimentel, K. (W 1-0)	2393	2:37
* Mar 11, 2016	at Virginia Tech	L	3-14	9	11-3-0	0-1-0	Woodrey, T. (L 2-2)	1053	3:03
* Mar 12, 2016	at Virginia Tech	W	11-6	9	12-3-0	1-1-0	Cabezas, A. (W 1-0)	1457	3:21
* Mar 13, 2016	at Virginia Tech	W	7-2	9	13-3-0	2-1-0	Garcia, D. (W 3-1)	357	2:36
Mar 16, 2016	at UCF	W	5-2	9	14-3-0	2-1-0	Lepore, J. (W 3-0)	2434	3:35
* Mar 18, 2016	#4 LOUISVILLE	W	8-4	9	15-3-0	3-1-0	Garcia, B. (W 1-0)	2905	3:19
* Mar 19, 2016	#4 LOUISVILLE	W	6-3	9	16-3-0	4-1-0	Mediavilla (W 4-0)	3316	3:07
* Mar 20, 2016	#4 LOUISVILLE	L	3-4	9	16-4-0	4-2-0	Garcia, D. (L 3-2)	2503	2:47
Mar 23, 2016	BETHUNE-COOKMAN	W	5-4	9	17-4-0	4-2-0	Pimentel, K. (W 2-0)	2430	2:33
* Mar 25, 2016	#17 CLEMSON	W	9-8	9	18-4-0	5-2-0	Garcia, B. (W 2-0)	2811	3:58
* Mar 26, 2016	#17 CLEMSON	W	5-4	(11)	19-4-0	6-2-0	Bartow, F. (W 2-0)	3246	4:28
* Mar 27, 2016	#17 CLEMSON	W	10-5	9	20-4-0	7-2-0	Garcia, D. (W 4-2)	2480	3:05
* Apr 01, 2016	#9 NORTH CAROLINA	W	10-4	9	21-4-0	8-2-0	Woodrey, T. (W 3-2)	3243	3:28
* Apr 02, 2016	#9 NORTH CAROLINA	W	7-3	9	22-4-0	9-2-0	Mediavilla (W 5-0)	3441	2:47
* Apr 03, 2016	#9 NORTH CAROLINA	W	7-4	9	23-4-0	10-2-0	Cabezas, A. (W 2-0)	3125	3:30
Apr 05, 2016	at Florida Gulf Coast	W	4-0	9	24-4-0	10-2-0	Lepore, J. (W 4-0)	2254	2:46
* Apr 10, 2016	at Notre Dame	W	10-2	9	25-4-0	11-2-0	Mediavilla (W 6-0)	400	3:10
Apr 12, 2016	NOVA SOUTHEASTERN	W	8-3	9	26-4-0	11-2-0	Garcia, D. (W 5-2)	2395	2:47
Apr 13, 2016	UCF	W	8-4	9	27-4-0	11-2-0	Lepore, J. (W 5-0)	2661	3:36
* Apr 15, 2016	at Duke	W	14-2	9	28-4-0	12-2-0	Woodrey, T. (W 4-2)	673	3:46
* Apr 16, 2016	at Duke	L	5-12	9	28-5-0	12-3-0	Mediavilla (L 6-1)	817	2:56
* Apr 17, 2016	at Duke	W	9-0	9	29-5-0	13-3-0	Garcia, D. (W 6-2)	667	2:34
Apr 20, 2016	#21 FAU	L	3-4	9	29-6-0	13-3-0	Cabezas, A. (L 2-1)	2333	3:00
* Apr 22, 2016	VIRGINIA	L	5-6	9	29-7-0	13-4-0	Woodrey, T. (L 4-3)	3015	4:37
* Apr 23, 2016	VIRGINIA	W	9-2	9	30-7-0	14-4-0	Mediavilla (W 7-1)	4099	3:02
* Apr 24, 2016	VIRGINIA	L	3-7	9	30-8-0	14-5-0	Garcia, D. (L 6-3)	2837	3:33
Apr 29, 2016	FLORIDA A&M	W	13-3	9	31-8-0	14-5-0	Woodrey, T. (W 5-3)	2754	2:58
Apr 30, 2016	FLORIDA A&M	W	11-2	9	32-8-0	14-5-0	Mediavilla (W 8-1)	3420	3:05
May 01, 2016	FLORIDA A&M	W	12-7	9	33-8-0	14-5-0	Garcia, D. (W 7-3)	2931	3:14

^{* =} Conference game







⁽⁾ extra inning game