

2014 MIAMI BASEBALL GAME NOTES

Miami Athletic Communications • 5821 San Amaro Drive • Coral Gables, FL 33146

HurricaneSports.com • Facebook: Facebook.com/TheUBaseball • Twitter: @CanesBaseball • Instagram: @TheUBaseball Home to Four National Championships (1982, 1985, 1999, 2001) and 41 Consecutive NCAA Postseason Appearances

SERIES INFORMATION

Dates: Fri., March 28 | Sat., March 29 | Sun., March 30 Game Times: 6:00 p.m. | 1:00 p.m. | 1:00 p.m. Site: Raleigh, N.C. / Doak Field at Dail Park (3,051)

TV - Friday: ESPN3 | Saturday: RSN | Sunday: ESPN3

Student Radio: WVUM 90.5 FM | WVUM.org (all three)

Talent: Chip Brierre, Oliver Redsten

Live Stats: HurricaneSports.com

Twitter Updates: @CanesBaseball / @HurricaneSports

Postgame Recap: HurricaneSports.com

Series: Miami leads, 27-13 Coral Gables: Miami leads, 17-5 Raleigh: Miami leads, 7-4 Neutral Site: NC State leads, 4-3 First Meeting: 1989 - Miami won, 7-4

Streak: NC State, two wins

Last Meeting: 2013 - Miami lost, 1-7

MIAMI 14-12, 5-4 ACC

2013: 37-25, 14-16 ACC (fifth, Coastal) Last Game: March 26, 2014 (Coral Gables, Fla.) 4-0 win, Florida Gulf Coast

Head Coach: Jim Morris (Elon, 1973) 1 405-624-4 (33rd season) DI Career: at UM: 901-357-3 (21st season)

vs NCSU: 23-11-0

Friday: JR LHP Chris Diaz (5-0, 2.58 ERA) R-SO LHP Andrew Suarez (2-1, 3.40 ERA) Saturday: R-JR LHP Bryan Radziewski (1-2, 3.71 ERA) Sunday :

#25 NC STATE 15-8, 3-6 ACC

2013: 50-16, 19-10 ACC (second, Atlantic) Last Game: March 26, 2014 (Wilmington, N.C.) 11-2 win, UNC-Wilmington

Elliott Avent (Tusculum, 1988) Head Coach: 889-619-0 (25th season) Career: at NCSU: 664-406-0 (17th season)

@NCStateBaseball Twitter:

Friday: JR LHP Carlos Rodon (2-4, 2.18 ERA) Saturday: SR RHP Andrew Woeck (3-0, 1.25 ERA)

Sunday : TRN

ATHLETICS COMMUNICATIONS

Camron Ghorbi Assistant Communications Director

0: 305-284-3230 **C**: 786-877-7329

GAMES 27-29

RALEIGH, N.C. (Doak Field at Dail Park)



MIAMI HURRICANES (14-12, 5-4 ACC)

Head Coach: Jim Morris (Elon. 1973)

Career Record: 1.405-624-4 (33rd season) | Record at Miami: 901-357-3 (21st season)



#25 NC STATE WOLFPACK (15-8, 3-6 ACC)


Head Coach: Elliott Avent (Virginia Commonwealth, 1983)

Career Record: 889-619-0 (25th season) | Record at NCSU: 664-406-0 (17th season)

MIDWEEK STORY LINES

- After a brief four-game homestand, Miami travels north for a weekend series against host #25 NC State at Doak Field. Miami has not played NC State in a series since 2011, when the Hurricanes swept the Wolfpack in Coral Gables.
- Miami leads the all-time series over NC State by a commanding 27-13 margin, including seven of the last 10 contests.
- The Canes have dropped matchups with the Wolfpack in Pool play at the last two ACC Championships (2012 & 2013).
- Miami enters the weekend riding momentum from a 4-0 midweek shutout of Florida Gulf Coast on Wed., March 26. Head coach Jim Morris won his 900th game as Hurricanes skipper in the team's series opening victory over No. 3 Virginia
- (March 22). He also won his 1,400th game as Division I coach during Miami's sweep of Boston College (March 8). After struggling to hit for power in 2013, Miami is tied for the ACC lead with 14 home runs. Dale Carey and Zack Collins are tied for fourth in the ACC with four homers, and Tyler Palmer & Garrett Kennedy each have two.
- Miami's series at No. 25 NC State continues a challenging start to the spring slate. Miami has played weekend series with then-No. 23 Florida, No. 1 Florida State, and No. 3 Virginia through the first two months of the regular season.
- After undergoing successful surgery to address swelling in his right arm, sophomore David Thompson did not participate in this past weekend's series against Virginia. A timetable for Thompson's return to the lineup is uncertain.

PROJECTED STARTERS



Game 1: Chris Diaz 5-0, 2.58 ERA

Player

#

13

O

Pos.


RF

DH

POTENTIAL STARTING LINEUP

Willie Abreu

Zack Collins



Game 2: Andrew Suarez 2-1, 3.40 ERA

R

17

10

Н

27

16

2B

3


5

3B

1

0

HR



Game 3: Bryan Radziewski 1-2, 3.71 ERA

RBI

13

12

SB-SBA

1-2

0-0

40 **Garrett Kennedy** .221 68 9 15 2 0 2 0-0 10 1B 27 **Brad Fieger** .228 92 11 21 7 0 1 17 0-1 2B 7 Alex Hernandez .242 91 11 22 6 0 O 10 2-4 3B 4 .242 33 8 8 2 0 0 3 1-2 **Johnny Ruiz** SS 51 9 2 0 12 **Brandon Lopez** .226 62 14 1 0-1 LF 9 **Tyler Palmer** .258 93 14 24 3 1 2 14 7-10 CF 36 7 **Dale Carey** .287 101 23 29 4 10 9 - 13E: c.ghorbi@miami.edu

AVG

AB

90

72





.300

.222



1



2014 SCHEDULE (14-12, 5-4 ACC) DATE DAY **OPPONENT** TIME (ET) MAINE (W, 6-1) Feb. 14 Friday 7:00 p.m. Feb. 15 MAINE (L, 1-3) 7:00 p.m. Saturday Feb. 16 MAINE (W, 11-2) 12:00 p.m. Sunday Feb. 19 Wednesday FLORIDA ATLANTIC (L, 2-5) 6:00 p.m. Feb. 21 Friday FLORIDA (W, 6-4) 7:00 p.m. Feb. 22 Saturday FLORIDA (W, 5-2) 7:00 p.m. Feb. 23 Sunday FLORIDA (L, 4-6) 1:00 p.m. Feh. 26 Wednesday at Miami Marlins (exhibition) (L, 2-5) 1:05 p.m. Feh. 28 at Florida State (W. 3-1) 4:00 p.m. Friday 2:00 p.m. March 1 Saturday at Florida State (L, 2-10) March 2 Sunday at Florida State (L. 6-13) 1:00 p.m. March 4 Tuesday VILLANOVA (W. 17-0) 6:00 p.m. VILLANOVA (W, 7-2) March 5 Wednesday 6:00 p.m. March 7 **BOSTON COLLEGE* (W, 6-2)** 7:00 p.m. Friday March 8 Saturday **BOSTON COLLEGE* (W, 5-2)** 7:00 p.m. 1:00 p.m. March 9 Sunday **BOSTON COLLEGE* (W. 4-3)** March 11 Tuesday BETHUNE-COOKMAN (L, 3-7) 6:00 p.m. March 12 Wednesday at Stetson (L, 3-7) 6:00 p.m. at Georgia Tech* (W, 10-8) March 14 7:00 p.m. Friday at Georgia Tech* (L, 7-13) 3:00 p.m. March 15* Saturday 7:30 p.m. March 15* Saturday at Georgia Tech* (L, 2-3) (10 inn.) March 18 6:00 p.m. Tuesday UCF (L. 2-9) March 19 Wednesday at Florida Gulf Coast (W, 5-2) (10 inn.) 6:30 p.m. VIRGINIA* (W, 7-1) March 22 Saturday 7:00 p.m. March 23 Sunday VIRGINIA* (L, 3-8) (11 inn.) 7:00 p.m. March 24 Monday VIRGINIA* (L, 5-3) 7:00 p.m. March 26 Wednesday FLORIDA GULF COAST (W, 4-0) 6:00 p.m. March 28 at North Carolina State* 6:30 p.m. Friday March 29 Saturday at North Carolina State* 1:00 p.m. March 30 1:00 p.m. Sunday at North Carolina State* April 2 Wednesday BETHUNE-COOKMAN 6:00 p.m. April 4 at Virginia Tech* 5:30 p.m. Friday April 5 Saturday at Virginia Tech* 2:00 p.m. April 6 Sunday at Virginia Tech* 1:00 p.m. April 9 Wednesday at UCF 6:30 p.m. April 11 Friday PITTSBURGH* 7:00 p.m. PITTSBURGH* 7:00 p.m. April 12 Saturday April 13 Sunday PITTSBURGH* 1:00 p.m. April 16 Wednesday FLORIDA ATLANTIC 6:00 p.m. April 19 Saturday **NOTRE DAME*** 7:00 p.m. April 20 **NOTRE DAME*** 7:00 p.m. Sunday April 21 Monday **NOTRE DAME*** 7:00 p.m. April 23 at Florida Atlantic 6:00 p.m. Wednesday April 25 at Clemson* 6:30 p.m. Friday April 26 at Clemson* Saturday 7:00 p.m. April 27 Sunday at Clemson* 1:00 p.m. May 2 **ALABAMA STATE** 7:00 p.m. Friday May 3 Saturday **ALABAMA STATE** 7:00 p.m. May 4 Sunday **ALABAMA STATE** 1:00 p.m. FLORIDA GULF COAST May 7 Wednesday 7:00 p.m. 6:00 p.m. May 9 Friday at Duke* May 10 Saturday at Duke* 1:00 p.m.

May 20-25 2014 ACC Championship (Greensboro, N.C)
May 30 - June 25 2014 NCAA Baseball Championship

at Duke*

NORTH CAROLINA*

NORTH CAROLINA*

NORTH CAROLINA*

Home games in BOLD CAPS, played at Mark Light Field in Coral Gables, Fla.



Sunday

Friday

Thursday

Saturday

May 11

May 15

May 16

May 17



12:00 p.m.

7:30 p.m.

7:30 p.m.

12:00 p.m.

UNIVERSITY INFORMATION

Location	Coral Gables, Fla.
Enrollment	15,629
Founded	1925
Nickname	Hurricanes
Colors	Orange (PMS 1665), Green (PMS 3435) and White
President	Donna E. Shalala
Athletics Director	Blake James
Conference	Atlantic Coast Conference
Stadium / Capacity	Alex Rodriguez Park at Mark Light Field / 4,999
Ticket Office Phone	305-284-2263

BASEBALL COACHING / SUPPORT STAFF

Head Coach	Jim Morris			
Record at Miami / Seasons	901-357-3 (.717) / 20			
Career Division I Record / Seasons	1,405-624-4 (.693) / 32			
Career Coaching Record / Seasons	1,536-664-4 (.698) / 36			

Assistant Coach / Recruiting Coordinator / Hitting Gino DiMare (Miami, 1998)
Assistant Coach / Pitching J.D. Arteaga (Miami, 2002)
Assistant Coach / Catchers Rich Witten (Coastal Carolina, 2011)

Strength & Conditioning Coach
Athletic Trainer
Brian Gabriel (Incarnate Word, 1996)
Kenny Johnson (FIU, 2009)

Director of Baseball Operations / Camps Robert "G.M." McDaniel (FIU, 2003)

PROGRAM HISTORY

First Year of Baseball	1940
All-Time Program Record	2,375-965-18 (.708)
College World Series Appearances / Last	23 / 2008
College World Series Record	47-38 (.553)
NCAA Regional Appearances/ Last	42 / 2013
NCAA Regional Record	116-41 (.739)
NCAA Super Regional Appearances / Last	10 / 2010
NCAA Super Regional Record	14-10 (.583)
Last Postseason Opponent	Oklahoma State / 2013
	Louisville (Ky.) Regional
Result	Lost, 1-7

POSTSEASON HISTORY

National Championships: 4 (1982, 1985, 1999, 2001)

College World Series Appearances: 23 (1974, 1978, 1979, 1980, 1981, 1982, 1984, 1985, 1986, 1988, 1989, 1992, 1994, 1995, 1996, 1997, 1998, 1999, 2001, 2003, 2004, 2006, 2008)

Super Regional Appearances: 10 (1999, 2000, 2001, 2002, 2003, 2004, 2005, 2006, 2008, 2010)

Super Regional Titles: 6 (1999, 2001, 2003, 2004, 2006, 2008)

NCAA Regional Appearances: 42 (1971, 1973, 1974, 1975, 1976, 1977, 1978, 1979, 1980, 1981, 1982, 1983, 1984, 1985, 1986, 1987, 1988, 1989, 1990, 1991, 1992, 1993, 1994, 1995, 1996, 1997, 1998, 1999, 2000, 2001, 2002, 2003, 2004, 2005, 2006, 2007, 2008, 2009, 2010, 2011, 2012, 2013)

NCAA Regional Titles: 27 (1974, 1978, 1979, 1980, 1981, 1982, 1984, 1985, 1986, 1988, 1989, 1992, 1994, 1995, 1996, 1997, 1998, 1999, 2001, 2002, 2003, 2004, 2005, 2006, 2008, 2010)





^{*} indicates Atlantic Coast Conference game



2014 UNIVERSITY OF MIAMI BASEBALL ROSTER

No.	Name	Pos.	B/T	HT.	WT.	Year	Hometown / High School / Previous School
0	Zack Collins	C	L/R	6-3	220	Fr.	Pembroke Pines, Fla. / American Heritage
2	Laz Rivera	INF	R/R	6-0	180	Fr.	Miami, Fla. / Christopher Columbus
4	Johnny Ruiz	INF	L/R	5-11	195	Fr.	Coral Gables, Fla. / Westminster Christian
7	Alexander Hernandez	2B	R/R	5-8	170	Sr.	West Palm Beach, Fla. / Palm Beach Central / PBSC
8	David Thompson	3B	R/R	6-2	207	Soph.	Miami, Fla. / Westminster Christian
9	Tyler Palmer	OF	R/R	5-11	189	Sr.	Pembroke Pines, Fla. / University /Florida
10	John Lawroski	OF	R/R	5-10	180	Sr.	Ocala, Fla. / Trinity Catholic / Birmingham Southern
13	Willie Abreu	OF	L/L	6-3	225	Fr.	Hialeah, Fla. / Mater Academy
14	Danny Garcia	LHP	L/L	6-1	195	Fr.	Miami, Fla. / Westwood Christian
16	AJ Salcines	LHP	L/L	6-0	202	Sr.	Miami, Fla. / Florida Christian School
18	Chris Diaz	LHP	L/L	6-0	195	Jr.	Florida City, Fla. / Gulliver Prep
19	Bryan Garcia	RHP	R/R	6-1	195	Fr.	Miami, Fla. / Christopher Columbus
22	Javi Salas	RHP	R/R	6-4	227	Sr.	Coral Gables, Fla. / Christopher Columbus
24	Brad Zunica	1B/RHP	L/R	6-6	254	Fr.	Bradenton, Fla. / Lakewood Ranch
27	Brad Fieger	1B	R/R	6-1	193	Sr.	Naples, Fla. / Naples
28	Jacob Heyward	OF	R/R	6-1	201	Fr.	McDonough, Ga. / Eagle's Landing Christian
30	Andrew Suarez	LHP	L/L	6-0	205	R-Soph.	Miami, Fla. / Christopher Columbus
31	Sam Abrams	RHP	R/R	5-9	175	R-Jr.	Miami, Fla. / Killian
32	Adam Sargent	RHP	R/R	5-11	195	Sr.	Miami, Fla. / Miami Palmetto Senior
34	Derik Beauprez	RHP	L/R	6-5	233	Fr.	Cherry Hills Village, Colo. / Cherry Creek
36	Dale Carey	OF	R/R	6-2	207	Sr.	Marietta, Ga. / Wheeler
38	Ryan Otero	RHP	R/R	6-3	195	R-Soph.	Coral Gables, Fla. / Ransom Everglades School
39	Cooper Hammond	RHP	R/R	6-2	195	Fr.	Venice, Fla. / Venice Senior
40	Garrett Kennedy	C	L/R	6-1	205	Jr.	Davie, Fla. / Archbishop McCarthy
41	Ricky Eusebio	OF	R/R	5-10	175	Soph.	Homestead, Fla. / Gulliver Prep
42	Edgar Michelangeli	INF	R/R	6-0	205	R-Fr.	Miami, Fla. / Florida Christian
43	Thomas Woodrey	LHP	L/L	6-3	205	Soph.	Lighthouse Point, Fla. / Cardinal Gibbons
44	Sebastian Diaz	INF	R/R	6-1	170	Fr.	Southwest Ranches, Fla. / University
45	Chase Hodson	RHP	R/R	6-1	200	Jr.	Richmond, Texas / Travis / Alvin Community College
47	Enrique Sosa	RHP	R/R	5-8	180	Soph.	Panama City, Panama / Acad. Interamericana de Panama
48	Dylan White	LHP	L/L	6-5	230	Fr.	Sarasota, Fla. / Sarasota
49	Carlos Diaz	C	R/R	5-10	185	Fr.	Bayamon, Puerto Rico / Grandview Preparatory
51	Brandon Lopez	SS	R/R	6-1	170	Soph.	Miramar, Fla. / American Heritage
52	Daniel Sayles	LHP	L/L	6-4	212	Jr.	Wauwatosa, Wisc / Wauwatosa E / Sac. City College
77	Bryan Radziewski	LHP	L/L	5-9	195	R-Jr.	Miami, Fla. / Florida Christian School

Head Coach: Jim Morris, Elon (1973), 21st season

Assistant Coaches: Gino DiMare, Miami (1998), 15th season

J.D. Arteaga, Miami (2002), 12th season

Rich Witten, Coastal Carolina (2011), first season

Strength & Conditioning Coach: Brian Gabriel, Incarnate Word (1996), first season **Director of Baseball Operations & Camps:** Robert McDaniel, FIU (2003), 14th season

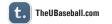
Athletic Trainer: Kenny Johnson, FIU (2009), second season Communications: Camron Ghorbi, Miami (2011), third season

PRONUNCIATION GUIDE

John Lawroski Luh-RAW-skee uh-BRAY-oo Willie Abreu **AJ Salcines** sal-SEE-ness Brad Zunica Z00-nick-uh FEE-ger Brad Fieger boh-PRAY Derik **Beauprez** you-SAY-bee-oh Ricky Eusebio Edgar Michelangeli my-cuh-LANG-uh-lee Bryan Radziewski rad-Z00-skee J.D. Arteaga are-tee-AH-gah











JIM MORRIS HEAD COACH

THE HURRICANES SKIPPER

1999 & 2001 National Coach of the Year (*Collegiate Baseball*)
1999 & 2001 National Coach of the year (*ABCA*)
1994 Coach of the Year (*Baseball America*)
2008 ACC Coach of the Year

In his 21st season at Miami, few programs have qualified for the College World Series as much as Jim Morris and his Hurricanes. Miami, which has qualified for the NCAA Tournament an NCAA-record 41 consecutive years, has made it to Omaha in 11 of Morris' 20 seasons in Coral Gables. Morris set an NCAA record for guiding a program to the CWS in each of his first six years at UM. In addition, Morris won a record 13 consecutive NCAA Regionals from 1994-2006.

Morris has directed the Hurricanes to a 901-357-3 (.717) mark since arriving in 1994. Including his 12 seasons at Georgia Tech (1982-93), Morris has forged a 1,405-624-4 (.693) Division I record in 32 years as a head coach. Overall, Morris has been the head coach at the collegiate level for 36 seasons, spending the first four at DeKalb (Ga.) C.C. (now Georgia Perimeter College) from 1976-79, and has recorded a 1,536-664-4 (.698) mark.

In addition to carrying on Miami's great baseball reputation in the last 20 years, Morris personally led the charge in the construction of Alex Rodriguez Park, and logged hundreds of hours raising funds for the stadium project.

MORRIS IS A REGIONAL REGULAR

Jim Morris earned his 29th consecutive NCAA regional bid in 2013 when he guided the Canes to a No. 2 seed in the Louisville [Ky.] Regional. He has led Miami to a regional in each of his 20 seasons (1994-2013), winning 15 of those appearances. The 13 consecutive regional championships (94-06) was an NCAA record. He also went to nine straight regionals from 1985-93 with Georgia Tech. Additionally, Miami has advanced to nine Super Regionals under Morris.

Affectionately known as "3" by those surrounding the UM program, Morris led the 2013 Hurricanes to their 41st-straight NCAA Tournament. Despite six signees being drafted in the 2013 MLB Draft, the Hurricanes reeled in a top 5 recruiting class by national publications.

MORRIS IN 36th SEASON AS HEAD COACH

Morris entered 2014 as the fifth-winningest active coach in Division I baseball with 1,391 wins. His impressive win total ranks him No. 12 all-time for any coach, regardless of division. Including his time at DeKalb C.C., Morris won his 1,500th game as a head coach in Miami's 4-1 upset of No. 1 North Carolina on March 15, 2013 in Chapel Hill, N.C.

Morris reached two coaching milestones in the first half of the 2014 season. He became just the eighth Division I coach to reach 1,400 wins in a 5-2 win over Boston College on March 8, and won his 900th game at Miami in a 7-1 upset of No. 3 Virginia on March 22.

Morris notched his milestone 1,000th win against his former school, Georgia Tech, with a 16-13 win on April 4, 2004. Thirteen days later, he notched win No. 500 at Miami with a 7-3 win against Florida State on April 17. Morris' 1,000th win as a head coach, including four years at DeKalb Junior College, came in a 5-3 win over Northeastern in March 2001



MAJOR LEAGUE GUIDANCE

Over 150 professional baseball players have played under Morris during their college careers at Miami, Georgia Tech and DeKalb.

Among the players Morris coached at Miami that went on to play in the Major Leagues were Yonder Alonso (San Diego), Ryan Braun (Milwaukee), Pat Burrell (Tampa Bay), Alex Cora (New York Mets), Yasmani Grandal (San Diego), Bobby Hill (San Diego), Aubrey Huff (Detroit), Ryan Jackson (St. Louis), Chris Perez (Cleveland), Cesar Carrillo (San Diego), Brian Barton (St. Louis), Eddy Rodriguez (San Diego), Gaby Sanchez (Florida), Blake Tekotte (Chicago White Sox), Charlton Jimerson (Houston), Jay Tessmer (New York Yankees), Danny Valencia (Minnesota Twins), Jon Jay (St. Louis), Danny Graves (Cincinnati) and Jason Michaels (Houston).

Standout players under Morris from his days at Georgia Tech were Nomar Garciaparra (Los Angeles Dodgers), Jay Payton (Oakland A's) and Jason Varitek (Boston Red Sox).

Morris has also enjoyed success on the International scene. From 1989-90, Morris served as head coach of the USA Baseball team that won a Silver Medal in the 1989 Presidential Cup (Taiwan), Bronze Medal at the Goodwill Games and the 1990 International Baseball Association (IBA) World All-Star Game in Atlanta. At the Goodwill Games, his USA squad won two of three games against Cuba, marking the first time in history a senior-level team won a series with Cuba. In 1987, Morris served as pitching coach under Ron Fraser at the Pan American Games (Silver Medal).

FAMILY MAN

Coach Morris and his wife Nhan live in Miami with their two-year old son, Will.











WEEKEND NEWS & NOTES

GONE TO CAROLINA...

- After capturing a 4-0 win over Florida Gulf Coast to wrap up a brief four-game homestand, the Hurricanes will travel to Raleigh, N.C. for a weekend ACC series with No. 25 NC State beginning Friday.
- The Hurricanes have not traveled to Doak Field since 2010, when Miami took two of three in a weekend set with the Wolfpack. Miami holds the all-time series advantage 27-13 over NC State.
- Miami has played the Wolfpack at the **ACC Championship** in Pool play for the **past two years**, and has **dropped both matchups**. The Hurricanes fell **3-2** in Greensboro in **2012** and **7-1** in Durham in **2013**.

MILESTONES FOR MORRIS...

- Head coach Jim Morris became just the eighth coach in the history of Division I baseball to accumulate 1,400 wins when Miami beat Boston College 5-2 on March 8.
- Two weeks later, **Morris won his 900th game** with the Hurricanes in a 7-1 upset of No. 3 Virginia on March 22. Morris ranks second in wins in Miami history **behind the late Ron Fraser (1,267)**.
- Morris ranks fourth among active Division I coaches in career victories (1,405) and eighth all-time in the category.

POWER SURGE...

- UM is tied for the ACC lead with 14 homers through the first 26 games of the regular season. Dale Carey and Zack Collins are tied for fourth in the ACC with four homers, while Garrett Kennedy and Tyler Palmer have two each.
- The offense already has **three multi-homerun games** this season after recording **just two in all of 2013**: games one and two against **Florida** (Feb. 21 & 22) and game one against **Georgia Tech** (March 14). **Miami is 3-0** in 2014 when hitting **more than one home run**.
- Miami did not record its 14th home run in 2013 until a 7-0 win over Oklahoma State in the NCAA postseason on May 31 - the team's 60th game of the season. Miami only hit 14 home runs as a team last year.
- The Hurricane offense exploded for six home runs in its series with Florida (Feb. 21-23), the most for a Miami team in a single series since an April 2010 weekend set at Virginia Tech.

DIAZ DOMINATING...

- Junior LHP Chris Diaz picked up his third win over a ranked opponent this season in a 7-1 victory over No. 3 Virginia (March 22). Diaz has earned a win in five of his six starts and is tied for first in the ACC with five wins. He ranks 17th in the ACC with a 2.58 ERA.
- Diaz, who ranked second in the ACC in ERA in 2013 (1.64), did not pick up his fifth win of the 2013 season until May 10 against Wake Forest. He finished 2013 with a 7-5 record.
- The Hurricanes have won every single one of Diaz' starts in 2014, including victories over then-No. 23 Florida (2/14), No. 1 FSU (2/28) and No. 3 Virginia (3/22). Miami has not lost a game started by Diaz since the 2013 ACC Tournament in a 7-1 loss to NC State (May 24).
- Diaz, carries a career ERA of 2.30 and a career record of 14-6 heading into Friday's series opener against the Wolfpack.

ACTIVE WINS LEADERS - Division I

1) Augie Garrido (Texas) - 1,894 2) Mike Martin (Florida State) - 1,789 3) Mark Marquess (Stanford) - 1,503 4) **Jim Morris (Miami) - 1,405** 5) Jim Gilligan (Lamar) - 1,280

NCAA PERFECT GAMES

Division I (since 1957)

Loui Colos (Mismi)

201/

1963

1959

2014	Javi Salas (Miami)
2011	Will Roberts (Virginia)
2003	Greg Prenger (Ohio State)
2002	Eric Brandon (Auburn)
2000	Chad Blackwell (lowa)
1997	John Stewart (West. Mich.)
1996	Chris McConnell (St. Francis)
1991	Jason Johnson (Auburn)
1987	Mark Bowlan (Memphis)
1987	Kevin Sheary (Miami)
1980	Cliff Faust (Nebraska)
1980	Joe Housey (New Orleans)
1973	Joe McIntosh (Wash. State)
1972	Jim Jacobsen (Okla. State)
1971	Bill Balfoort (Buffalo)
1971	Larry Angell (Wash. State)
1968	Rick Austin (Wash. State)
1967	Bruce Baudier (LSU)
1967	Larry Gonsalves (Fresno St)
1965	Bob Schauenberg (Iowa)
1965	George Dugan (Murray St.)
	2011 2003 2002 2000 1997 1996 1991 1987 1987 1980 1973 1972 1971 1971 1968 1967 1967

	HOME RUN TRACKER
Game 1	Tyler Palmer (solo, Maine)
Game 5	Dale Carey (solo, Florida)
Game 5	Willie Abreu (solo, Florida)
Game 5	Garrett Kennedy (solo, Florida)
Game 6	Garrett Kennedy (solo, Florida)
Game 6	Zack Collins (3-R, Florida)
Game 7	Dale Carey (solo, Florida)
Game 10	Zack Collins (2-R, FSU)
Game 11	Brad Fieger (2-R, Villanova)

Don Woeltien (Georgia)

Dick Reitz (Maryland)

		Brad Fieger (2-R, Villanova)
		Dale Carey (solo, Villanova)
Game	18	Dale Carev (solo, GTech)

Game 18	Tyler Palmer (2-R, GTech
Game 21	7ack Colline (solo IICE)

Game 23 Zack Collins (2-R, Virginia)

GAMEWINNING HITS / RBI

2/14	David Thompson (BB)
2/16	N/A (error by pitcher)
2/21	Willie Abreu (HR)
2/22	Zack Collins (HR)
2/28	N/A (error by shortstop)
3/4	David Thompson (1B)
3/5	Brad Fieger (1B)
3/7	Brandon Lopez (3B)
3/8	Brandon Lopez (f-choice
3/9	Alex Hernandez (<i>E-4</i>)
3/14	Tyler Palmer (1B)
3/19	Willie Abreu (1B)
3/22	Zack Collins (HR)
3/26	Zack Collins (2B)

ON THE AIRWAVES

WQAM 560							
4/11	Pittsburgh*	7 p.m.					
4/13	Pittsburgh*	1 p.m.					
4/19	Notre Dame*	7 p.m.					
4/20	Notre Dame*	7 p.m.					
4/21	Notre Dame*	7 p.m.					
5/15	UNC*	7:30 p.m.					
5/16	UNC*	7:30 p.m.					
5/17	UNC*	Noon					

WVUM 90.5 FM | WVUM.org Carries every Miami baseball game (H&A)

WHERE TO WATCH

5/17	North Carolina*	ESPNU
5/16	North Carolina*	ESPN3
5/15	North Carolina*	ESPN3
5/11	@Duke*	RSN
4/27	@Clemson*	CSS/ESPN3
4/26	@Clemson*	CSS/ESPN3
4/25	@Clemson*	CSS/ESPN3
4/21	Notre Dame*	ESPNU
4/20	Notre Dame*	ESPN3
4/19	Notre Dame*	ESPN3
4/6	@Va Tech*	ESPN3
4/4	@Va Tech*	ESPN3
3/30	@NC State*	ESPN3
3/29	@NC State*	RSN
3/28	@NC State*	ESPN3











WEEKEND NEWS & NOTES

HEATING UP...

- After struggling through the first month of the season, freshman slugger Zack Collins has turned it up a notch. Collins is hitting at a .500 clip over his past five games with three doubles, one homer and three RBI. He has recorded a .833 slugging percentage and .550 on-base percentage over that span.
- Also picking up the pace are junior catcher Garrett Kennedy who is hitting .357 over the last five games - and freshman Johnny Ruiz, batting .353 over the last five. Ruiz recorded his career-first three-hit game in the team's 4-0 shutout of FGCU (March 26).
- Over his last three starts, redshirt sophomore Andrew Suarez has allowed three earned runs in 22.2 innings (1.69 ERA). He went 9.0 innings against Georgia Tech (March 15) but earned a nodecision.
- Freshman Willie Abreu is hitting over .300 in ACC play (.313), and drove in a career-high three runs in the series finale with No. 3 Virginia (March 24). He is hitting .296 over his last 15 games with 16 hits and 10 RBI.

FRESHMEN PHENOMS...

- Four freshmen were in head coach Jim Morris' lineup against FGCU on March 26: Zack Collins (designated hitter), Willie Abreu (right field), Johnny Ruiz (third base) and Derik Beauprez (starting pitcher).
- The four field players combined for seven of Miami's 12 hits in the 4-0 win over FGCU, while Beauprez allowed no runs in earning his career-first win. A Collins RBI double was the gamewinner.
- Freshman closer Bryan Garcia is tied for second in the ACC with six saves this season.
- Ruiz has started the past six games at third base, while Collins has made six consecutive starts at designated hitter. Abreu leads all freshmen with 24 starts this season.

SIMPLY PERFECT...

- Senior RHP Javi Salas hurled just the second perfect game in program history and the 23rd in modern NCAA Division I history (since 1957) in a 17-0 shutout of Villanova on March 4.
- · Salas needed just 113 pitches to get through his outing, scattering six strikeouts across his night of perfection. His perfect game was the first for a Miami pitcher since Kevin Sheary accomplished the feat on March 4, 1987.
- Miami's two perfect games are tied with Auburn and lowa for the second- most of any program all-time behind Washington State's three. Salas' perfect game was the first for any Division I pitcher since Will Roberts (Virginia) in 2011.

SALCINES SENIOR AWARD CANDIDATE...

- Senior relief pitcher AJ Salcines was among the thirty NCAA baseball student-athletes selected as candidates for the 2014 Senior **CLASS Award** in collegiate baseball
- To be eligible for the award, a student-athlete must be classified as an NCAA Division I senior and have notable achievements in four areas - community, classroom, character and competition.

2013 TEAM LEADERS: RETURNERS

OFFENSE

Average: David Thompson (.286) Games Played: Alex Hernandez (62) Games Started: Alex Hernandez (62) At Bats: Alex Hernandez (225) Runs: Alex Hernandez (42)

Hits: Alex Hernandez (60) **Doubles:** Alex Hernandez (16)

Triples: Dale Carey (2)

Home Runs: David Thompson (6) Runs Batted In: David Thompson (46) Total Bases: David Thompson (84)

SLG Percent.: David Thompson (.462) Walks: Garrett Kennedy (27) **OB Percent.:** Garrett Kennedy (.417)

Stolen Bases: Dale Carey (12)

PITCHING

ERA: Chris Diaz (1.64) Wins: Bryan Radziewski (9) Losses: Andrew Suarez (6) **Appearances**: AJ Salcines (28) Games Started: Chris Diaz (16) Complete Games: Bryan Radziewski (2)

Saves: AJ Salcines (2)

Innings Pitched: Chris Diaz (109.2) Hits Allowed: Chris Diaz (101) Runs Allowed: Andrew Suarez (47) Earned Runs Allowed: Andrew Suarez (38)

Walks: Bryan Radziewski (30) Strikeouts: Bryan Radziewski (109) Wild Pitches: C. Diaz/T. Woodrev (4) B/AVG Against: Bryan Radziewski (.175)

THE LAST TIME A HURRICANE...

Led Off Game with HR.... Had Six Hits in a Game... Five Hits... Two Hits in One Inning... Hit Three HR's in a Game... Two HR's... Hit Two HR's in One Inning... Hit Pinch Hit HR... Hit Inside the Park HR... Hit Grand Slam... Hit for the Cycle... Record 10 RBI in One Game... Nine RBI... Eight RBI... Seven RBI...

Zeke DeVoss (4/3/2011 vs. Boston College) Back-to-Back Games with Leadoff HR ... Charlton Jimerson (6/09/2001, 6/11/2001) Mark Sobolewski (3/18/2008 vs. Cornell) Nathan Melendres (4/23/2011 vs. North Carolina) Jason Hagerty (3/7/2008 vs. Boston College) Scott Lawson (6/5/2010 vs. Texas A&M) Peter O'Brien (3/13/12 vs. Illinois State) Kevin Brown (3/16/1999 vs. Ohio State) Cade Kreuter (4/3/2011 vs. Boston College) Paco Figueroa (5/8/2005 vs. Jacksonville) Michael Broad (4/22/2012 vs. Florida) Gaby Sanchez (5/2/2003 vs. Pace) Kevin Brown (5/27/2001 vs. Stetson) Chad Rupp (4/25/1998 vs. FSU) Danny Valencia (4/9/2005 vs. Virginia) Blake Tekotte (4/12/2008 vs. Georgia Tech)

Recorded Back-to-Back CG's... Recorded CG 1-Hit S/O... Recorded a Perfect Game... Recorded a No-Hitter... Struck Out 10 Batters... Recorded Three-Pitch Inning... Recorded Three Pickoffs in a Game... Threw Four Wild Pitches... Hit Four Batters... Balked Twice...

Threw Complete Game Shutout... Bryan Radziewski (4/27/2013 vs. Virginia Tech) David Gil (5/12/2000, 5/27/2000) J.D. Cockroft (5/31/2003 vs. FAU) Javi Salas (3/4/2014 vs. Villanova) Alex Fernandez (3/18/1989 vs. Maine) Chris Diaz (5/31/2013 vs. Oklahoma State) Chris Hernandez (6/2/2010 vs. Florida) Brian Walker (3/16/2001 vs. East Carolina) Chris Sheffield (5/5/2011 vs. Jacksonville) Iden Nazario (3/15/2009 vs. Duke) Enrique Garcia (6/8/2008 vs. Arizona)









SEBALL .

RHP

2014 MIAMI HURRICANES BASEBALL

PITCHER PROFILES

31 • SAM ABRAMS

RHP

5-9 • 185 • JR • Miami, FL • Killian

- Made season debut against UCF (March 18)
- · Provides different look out of bullpen with sidearm delivery
- Saw action in three games in 2013, totaling 1.2 innings
- Local product, who carried a perfect 4.0 GPA in high school

CAREER STATISTICS

YEAR	ERA	W-L	APP	ΙP	Н	R	ER	BB	SO	B/AVG
2014	6.75	0-0	2	1.1	1	1	1	0	1	.200
2013	10.80	0.0	3	1.2	1	2	2	2	2	.200
YEAR 2014 2013 2011	3.72	0-0	7	9.2	9	5	4	4	5	.243
CARFEE	1 07	0.0	12	122	11	Ω	7	6	Q	

CAREER HIGHS

Innings: 3.2, vs. Florida, 3/26/2011

Hits: 2, four times

Runs: 4, vs. Georgia Tech, 3/26/2011

Earned Runs: 4, vs. Georgia Tech, 3/26/2011

Strikeouts: 2, twice Walks: 2, twice

34 • DERIK BEAUPREZ

RHP

6-5 • 233 • FR • Cherry Hills Vill., CO • Cherry Creek

- Made career-first start against FGCU (March 19), throwing 3.0 IP
- Made career debut against Bethune-Cookman (March 11)
- Drafted in 25th round of 2013 MLB Draft by Boston Red Sox
- Ranked No. 128 high school senior nationwide by Perfect Game
- Hit .468 with five home runs and 26 RBI senior season
- Hit .468 with five home runs and 26 RBI senior season
- Back-to-back first-team All-Colorado from Denver Post (2012-13)

CAREER STATISTICS

YEAR	ERA	W-L	APP	IP	Н	R	ER	BB	SO	B/AVG
2014	0.87	1-0	3	10.1	6	1	1	1	6	.171

CAREER HIGHS

Innings: 5.0, vs. FGCU, 3/26/2014 Hits: 4, vs. FGCU, 3/19/2014 Runs: 1, vs. FGCU, 3/19/2014 Earned Runs: 1, vs. FGCU, 3/19/2014 Strikeouts: 4, vs. FGCU, 3/26/2014 Walks: 1, vs. FGCU, 3/26/2014

19 • BRYAN GARCIA

RHP

- 6-1 195 FR Miami, FL Christopher Columbus
- Tied for 2nd in ACC with six saves, including five of 1 + IP
- Threw 3.0 clean innings of relief in win over FGCU (March 19)
 Recorded back-to-back saves against Florida and Boston College
- Notched two-inning save in upset of No. 2 FSU (Feb. 28)
- Named 2013 Class 6A-8A Pitcher of the Year by Miami Herald
- Finished senior season with 8-1 record, 82 strikeouts, 1.23 ERA

CAREER STATISTICS

YEAR	ERA	W-L	APP	IP	Н	R	ER	BB	SO	B/AVG
2014	2.14	2-2	12	21.0	17	6	5	10	21	.230

CAREER HIGHS

Innings: 3.0, vs. FGCU, 3/19/2014 Hits: 3, three times Runs: 2, vs. Virginia, 3/24/2014

Earned Runs: 3, vs. Virginia, 3/24/2014

Strikeouts: 3, four times Walks: 2, three times

14 • DANNY GARCIA

LHP

6-1 • 195 • FR • Miami, FL • Westwood Christian

- Made career-first start versus Villanova (3/5), striking out eight
- · Shifted from team's midweek starter into bullpen lefthander
- Earned first-team All-Dade from *Miami Herald* last two seasons

CARFER STATISTICS

YEAR	ERA	W-L	APP	IP	Н	R	ER	BB	SO	B/AVG			
2014	4.96	0-1	7	16.1	17	10	9	8	15	.266			

CAREER HIGHS

Innings: 4.2, vs. Stetson, 3/12/2014 Hits: 9, vs. UCF, 3/18/2014 Runs: 3, twice Earned Runs: 3, vs. UCF, 3/18/2014 Strikeouts: 8, vs. Villanova, 3/5/2014

Walks: 2, twice

39 • COOPER HAMMOND

6-2 • 196 • FR • Venice, FL • Venice

- · Has allowed just one earned run in last eight appearances
- Tied for second on team with 12 appearances out of bullpen
- Named 2013 Sarasota-Herald Tribune 7A Player of the Year
- Registered 9-0 record with 0.13 ERA in 56 innings as HS senior

CAREER STATISTICS

YEAR	ERA	W-L	APP	IP	Н	R	ER	BB	SO	B/AVG
2014	3.00	2-0	12	12.0	12	7	4	4	16	.255

CAREER HIGHS

Innings: 2.0, vs. Bethune-Cookman, 3/11/2014

Hits: 3, vs. Stetson, 3/12/2014

Runs: 2, twice

Earned Runs: 1, four times

Strikeouts: 3, vs. Georgia Tech, 3/14/2014

Walks: 1, four times

38 • RYAN OTERO

RHP

RHP

6-3 • 195 • SO • Coral Gables, FL • Ransom Everglades

- Made season debut against UCF (March 18)
- Redshirt freshman season (2012) and made career debut in 2013

CAREER STATISTICS

YEAR	ERA	W-L	APP	IΡ	Н	R	ER	BB	SO	B/AVG
2014	0.00	0-0	1	0.1	1	0	0	0	1	.333
2013	13.50	0-0	4	3.1	4	7	5	5	2	.267
CAREER	12.27	0.0	5	3 2	5	7	5	5	2	

CAREER HIGHS

Innings: 1.0, three times
Hits: 3, vs. Virginia, 3/29/2013
Runs: 4, vs. Virginia, 3/29/2013
Earned Runs: 3, twice
Strikeouts: 1, three times
Walks: 2, vs. Illinois State, 3/12/2013

16 • AJ SALCINES

LHP

6-0 • 202 • SR • Miami, FL • Christopher Columbus

- Named one of 30 Senior CLASS Award Candidates in March
 Finished 2013 first in appearances (28), second in wins (three),
- first in strikeouts (30) and first in innings (29.2) among relievers
- Named 2012 Team MVP after dominant sophomore season

CAREER STATISTICS

YEAR	ERA	W-L	APP	IP	Н	R	ER	BB	SO	B/AVG
2014	13.50	0-1	8	5.1	10	9	8	6	8	.417
2013	7.28	3-3	28	29.2	35	27	24	14	30	.292
2012	1.40	3-0	39	38.2	26	10	6	11	44	.193
2011	5.27	1-0	18	27.1	33	18	16	13	27	.306
CAREER	4.81	7-4	92	101.0	104	64	54	44	109	

CAREER HIGHS

Innings: 4.0, vs. FGCU, 3/23/2011 Hits: 5, vs. Virginia, 3/30/2013 Runs: 7, vs. Florida State, 3/2/2014 Earned Runs: 6, vs. Florida State, 3/2/2014 Strikeouts: 4, twice Walks: 2, four times

32 • ADAM SARGENT

5-11 • 195 • SR • Miami, Fla. • Palmetto Senior

- Tied for fourth on team with nine appearances out of bullpen
- Missed first half of 2013 with arm tightness
- Served as one of team's most reliable relievers in 2012
- Allowed just eight runs in 25.2 innings as sophomore, striking out 24 batters and allowing just 13 walks

CAREER STATISTICS

YEAR	ERA	W-L	APP	IP	Н	R	ER	BB	SO	B/AVG
2014	5.68	0-0	9	6.1	11	4	4	5	7	.379
2013	4.50	0-0	4	2.0	2	4	1	4	2	.250
2012	2.81	0-2	27	25.2	28	11	8	13	24	.267
2011	4.40	2-2	29	30.2	25	16	15	15	25	.227

CAREER 3.90 2-4 68 64.2 66 35 28 37 58

CARFER HIGHS

Innings: 3.0, vs. Appalachian State, 2/24/2011 Hits: 5, vs. Virginia, 4/30/2012

Runs: 4, twice
Earned Runs: 4, twice
Strikeouts: 3, four times
Walks: 2, twice

52 • DANIEL SAYLES

LHP

6-4 • 212 • Jr. • Wauwatosa, Wisc. • Sacra. City Coll.

- Made career debut with scoreless inning in win over Villanova (3/5)
- Spent two seasons at Sacramento City College
- Named 2012-13 Male Scholar-Athlete of the Year in final season
- Threw 76.1 innings with 49 strikeouts and 3.77 ERA in 2013

CAREER STATISTICS

YEAR	ERA	W-L	APP	IP	Н	R	ER	BB	SO	B/AVG
2014	7.36	0-1	5	3.2	5	4	3	2	3	.385

47 • ENRIQUE SOSA

RHP

5-10 • 180 • SO • Panama City, Panama

- Made five appearances freshman year in 2013, all out of bullpen
- Allowed five earned runs in 7.0 innings (6.40 ERA)
- Went career-high 2.2 innings against Illinois State (March 12)

CAREER STATISTICS

OMILE			••							
YEAR	ERA	W-L	APP	IP	Н	R	ER	BB	SO	B/AVG
2014	8.53	0-1	4	6.1	6	8	6	6	7	.240
2013	6.43	0-0	5	7.0	8	5	5	6	3	.296

CAREER 7.42 0.1 9 13.1 14 13 11 12 10

CAREER HIGHS

Innings: 2.2, twice Hits: 3, vs. Duke, 3/9/2013 Runs: 4, vs. Virginia, 3/23/2014 Earned Runs: 23, vs. Virginia, 3/23/2014 Strikeouts: 4, vs. Bethune-Cookman, 3/11/2014

43 • THOMAS WOODREY

LHP

6-3 • 205 • SO. • Lighthouse Point, FL • Card. Gibbons

- Leads team with 13 appearances out of bullpen
- Saw action in 19 games with three starts in 2013
- Saw action in 19 games with three starts in 2013
 Totaled 40.1 innings, fifth-most of any pitcher on staff
- Ended season with 4-0 record and 3.12 ERA
- Finished with 30 strikeouts compared to just 14 walks


CAREER STATISTICS

CAREE	CAREER STATISTICS													
YEAR	ERA	W-L	APP	IP	Н	R	ER	BB	SO	B/AVG				
2014	4.00	0-0	13	18.0	14	8	8	5	16	.215				
2013	3 12	4.0	19	ΔN 1	35	18	14	14	30	230				

CAREER 3.49 4-0 32 58.1 49 26 22 19 46

CAREER HIGHS

Innings: 8.0, vs. Maine, 3/5/2013 Hits: 7, vs. FAU, 2/20/2013 Runs: 4, vs. Florida State, 3/1/2014 Earned Runs: 4, vs. Florida State, 3/1/2014 Strikeouts: 5, vs. FAU, 2/20/2013 Walks: 5, vs. FAU, 2/20/2013









PLAYER PROFILES

HITTER PROFILES

13 • WILLIE ABREU

0F

6-4 • 225 • FR • Hialeah, FL • Mater Academy

- Ranks second on team with 17 runs scored in 25 games
- Drove in career high three runs in series finale vs. Virginia (3/24)
- Registered career-first homer solo shot against Florida (2/21)
- · Drafted in 14th round of 2013 MLB Draft by Cincinnati Reds
- Earned Miami Herald first-team All-Dade recognition in 2013
- Ranked No. 175 Draft-eligible prosect in 2013 by Perfect Game

CAREER STATISTICS

YEAR	AVG	GP-GS	AB	R	Н	2B	3B	HR	RBI	SB-A
2014	.300	26-24	90	17	27	3	1	1	13	1-2

CAREER HIGHS

At Bats: 5, vs. Maine, 2/16/2014

Runs: 3, twice

Hits: 3. vs. Florida State, 3/2/2014 **RBI:** 3, vs. Virginia, 3/24/2014 **Walks**: 2, vs. Florida, 2/22/2014 Steals: 1, vs. Villanova, 3/4/2014

litting Streak: 5 games

0 • ZACK COLLINS

1B/C

0F

6-3 • 220 • FR • Pembroke Pines, Fla. • Amer Heritage

- . Hitting team-best .500 over the last five games
- Ranks fourth in the ACC with four home runs this season
- Became first Hurricane since Yonder Alonso (2006) to record home run as career-first hit - three-run blast against UF (2/22)
- Drafted by Cincinnati Reds in 27th round of 2013 MLB Draft
- · Selected to All-Broward first team by Sun-Sentinel final two years
- Named to All-Broward first team by Miami Herald in 2012 & 2013

CAREER STATISTICS

YEAR	AVG	GP-GS	AB	R	н	2B	3B	HR	RBI	SB-A
2014	.222	24-21	72	10	16	5	0	4	12	0-0

CAREER HIGHS

At Bats: 4, nine times

Runs: 2, vs. Virginia, 3/22/2014

Hits: 3, vs. Virginia, 3/24/2014 RBI: 3, twice

Walks: 2, twice Steals: N/A

litting Streak: 3 games

36 • DALE CAREY

6-2 • 207 • SR • Marietta, Ga. • Wheeler

- · Tied for team lead and ranks fourth in ACC with four home runs
- Career-best 10-game hitting streak snapped vs. FGCU (March 19)
- Hit two home runs in team's series with Florida (Feb. 21 Feb. 23)
- Rated No. 8 senior in nation by Baseball America prior to 2014
- · Serves as one of team's most veteran players, having made 173 appearances and 151 starts in three seasons (2011-13)

CAREER STATISTICS

YEAR	AVG	GP-GS	AB	R	Н	2B	3B	HR	RBI	SB-A
2014	.278	26-26	101	23	29	7	1	4	10	7-11
2013	.192	26-26 57-49	146	22	28	5	2	1	12	12-17
2012	.271	58-58	214	42	58	11	2	2	20	9-14
2011	.271	58-58 58-44	155	30	42	8	0	1	24	5-7
CAREER	.255	199-177	616	117	157	31	5	8	67	33-49

CAREER HIGHS

At Bats: 6, twice

Runs: 3, four times Hits: 3, five times RBI: 3, three times

Walks: 3, vs. Maryland, 3/23/2012 Steals: 2 three times

Hitting Streak: 10 games

@CanesBaseball @Coach3Morris

49 • CARLOS DIAZ

5-10 • 185 • FR • Bayamon, Puerto Rico

- Played at Grandview Preparatory School
- Selected to Rawlings Preseason All-America (Canada/Puerto Rico) Region Team in 2013
- Earned 2012 Perfect Game Underclass All-America honorable mention honors after junior season

CAREER STATISTICS

YEAR	AVG	GP-GS	AB	R	Н	2B	3B	HR	RBI	SB-A
2014	.000	5-0	2	1	0	0	0	0	0	0-0

44 • SEBASTIAN DIAZ

6-1 • 170 • FR • Southwest Ranches, FL • University

- Made diving catch in 8th to preserve Javi Salas' perfect game
- Earned 2012 second-team All-Broward honors from Miami Herald
- Named All-Broward honorable mention by Miami Herald in 2011
- All-Broward honorable mention from Sun-Sentinel in 2011-12

CAREER STATISTICS

YEAR	AVG	GP-GS	AB	R	Н	2B	3B	HR	RBI	SB-A
2014	.000	4-0	4	1	0	0	0	0	0	0-0

41 • RICKY EUSEBIO

0F

C

0F

5-10 • 175 • SO • Homestead, FL • Gulliver Prep

- Considered among team's best defensive outfielders
- Saw action in 47 games in his first season, including 23 starts
- Finished 2013 with 21 hits in 95 AB's (.221 average) and 14 runs
- Drove in career-high three runs in win over Va Tech on March 22
- Named to first team All-Dade senior season by Miami Herald

CAREER STATISTICS

YEAR	AVG	GP-GS	AB	R	Н	2B	3B	HR	RBI	SB-A
2014	.150	20-5	20	3	3	0	0	0	2	2-2
2013	.221	47-23	95	14	21	3	0	0	8	8-9
CAREE	R .208	67-28	115	17	24	3	0	0	10	10-11

CAREER HIGHS

At Bats: 5, twice Runs: 2, twice Hits: 2, twice

RBI: 3, vs. Virginia Tech, 3/22/2013 Walks: 2, vs. Virginia Tech, 3/22/2013 Steals: 2, vs. North Carolina, 3/17/2013

Hitting Streak: 5 games

27 • BRAD FIEGER

6-1 • 193 • SR • Naples, FL • Naples

- Ranks third among ACC's active all-time leaders in hits with 201
- · Also ranks among ACC all-time active leaders in games started (201, third), doubles (48, fourth) and RBI (119, fourth)
- Led team with five hits and five RBI in sweep of Nova (3/4-3/5) Ranked among team's offensive leaders in 2013, including hits
- (50, fifth), batting average (.279, fourth), doubles (13, third) and RBI (34, second).

CAREER STATISTICS

YEAR	AVG	GP-GS	AB	R	Н	2B	3B	HR	RBI	SB-A
2014	.238	25-24	92	11	21	7	0	1	17	0-1
2013	.279	56-55	179	14	50	13	0	0	34	2-4
2012	.295	59-59	224	29	66	14	0	4	39	3-4
2011	.280	61-60	225	28	63	14	0	2	29	1-1
CAREER	.279	201-198	720	82	201	48	0	7	119	6-10

CAREER HIGHS

At Bats: 7, twice Runs: 4, vs. FGCU, 4/29/2011 Hits: 4. twice RBI: 5, vs. Illinois State, 3/13/2013 Steals: 1, six times

Hitting Streak: 14 games

7 • ALEX HERNANDEZ

5-8 • 170 • SR • West Palm Beach, FL • PB Central

- Ranks third among all Hurricanes with six doubles this season
- · Has started all 88 games during his two-year career
- Moved from shortstop back to second base ahead of FSU series
- Led team with .455 average in series against UF (5-for-11) Ranked as the leader in multiple offensive categories in 2013,
- including at bats (225), hits (60) & runs (42)

CAREER STATISTICS

SB-A	
2-4	
4-11	
	2-4

CAREER .261 88-88 314 53 82 22 0 1 41 6-15

CAREER HIGHS

At Bats: 5, seven times Runs: 3, twice

Hits: 3. three times

RBI: 3, vs. St. John's, 5/3/2013 Walks: 3, twice

Steals: 1. six times Hitting Streak: 9 games

28 • JACOB HEYWARD

OF

INF

6-3 • 201 • FR • McDonough, GA • Eagle's Landing

- Recorded career-first hit in team's win over Villanova (3/4)
- Drafted in the 38th round of the 2013 MLB Draft by Atlanta Ranked No. 196 senior overall (No. 11 in Georgia) by Perfect Game
- . Batted .331 with nine homers and 42 RBI senior year, guiding Eagle's Landing Christian Academy to Class A championship

CAREER STATISTICS

OAIIE	MEEN CIATIONICO											
YEAR	AVG	GP-GS	AB	R	Н	2B	3B	HR	RBI	SB-A		
2014	111	7 2	0	1	- 1	- 1	n	n	n	0.0		

40 • GARRETT KENNEDY

C

- 6-1 205 JR Davie, Fla. Archbishop McCarthy
- Connected for two home runs in series against Florida (2/21-2/23)
- Will serve as primary catcher, where he impresses defensively
- · Finished with .282 average in 2013 third-best among starters 417 on-base percentage and 27 walks ranked second on team.
- Named to 2013 Louisville Regional All-Tournament Team
- · Led team with seven hits in 20 postseason at bats (.350 AVG)

CAREER STATISTICS

YE	AR	AVG	GP-GS	AB	R	Н	2B	3B	HR	RBI	SB-A
20	14	.221	24-22	68	9	15	2	0	2	10	0-0
20	13	.282	45-39	124	17	35	4	0	3	16	0-2
20	12	.165	40-31	85	6	14	0	0	0	4	0-1

0 5 30

CAREER HIGHS

1B

At Bats: 5, vs. St. Thomas, 3/28/2012 Runs: 3, twice Hits: 3, vs. Oklahoma State, 5/31/2013 RBI: 3, vs. Oklahoma State, 5/31/2013 Walks: 3, vs. St. John's, 3/5/2013

CAREER .231 109-92 277 32 64 6

Hitting Streak: 4 games

10 • JOHN LAWROSKI

INF/OF

0.3

5-10 • 180 • SR • Ocala, FL • Trinity Catholic

- · Saw action in 16 games, including two starts, in 2013
- . Serves as one of team's primary pinch-runners
- Made career-first start at Virginia (March 30, 2013)

Dual-sport athlete (baseball/football) at Birmingham Southern

CAREER STATISTICS

YEAR	AVG	GP-GS	AB	R	Н	2B	3B	HR	RBI	SB-A
2014	.000	8-0	2	0	0	0	0	0	0	0-0
2013	.000	16-2	12	2	0	0	0	0	0	4-4
CARFFE	s nnn	24.2	14	2	n	n	n	Π	Π	4-4











@CANESBASEBALL

PLAYER PROFILES

51 • BRANDON LOPEZ

SS

6-1 • 170 • SO • Miramar, FL • American Heritage

- Made spring debut in exhibition against Miami Marlins (2/26)
- Has started past 19 games at shortstop since injury to knee
- Tied career high with four RBI in team's series opener with BC
- Registered 10 multi-hit games in 2013 fifth-most on team
- Hit career-first home run at Wake Forest (May 10, 2013)
- Drafted in 34th round of 2012 MLB Draft by Toronto
- Selected to All-Broward first team by Miami Herald in 2012

CAREER STATISTICS

YEAR	AVG	GP-GS	AB	R	Н	2B	3B	HR	RBI	SB-A
2014	.226	19-19	62	9	14	2	1	0	12	0-1
YEAR 2014 2013	.243	59-58	181	17	44	1	0	1	15	5-7
CAREER	.239	78-77	243	26	58	3	1	1	27	5-8

CAREER HIGHS

At Bats: 5, vs. St. John's, 5/5/2013

Runs: 2. twice Hits: 3. four times RBI: 4, twice

Walks: 2, vs. Duke, 3/10/2013 Steals: 1, five times litting Streak: 7 games

42 • EDGAR MICHELANGELI

6-2 • 205 • SO • Miami, FL • Florida Christian

- Earned career-first start against Stetson (3/12)
- · Recorded career-first hit in 11-1 win over Maine (2/16)
- Sat out 2013 season due to NCAA transfer regulations
- Named second-team All-Dade by Miami Herald after junior season (2011) and senior season (2012)
- . Hit .413 with six homeruns and 32 RBI as junior

CAREER STATISTICS

YEAR	AVG	GP-GS	AB	R	Н	2B	3B	HR	RBI	SB-A	
2014	.250	7-4	20	2	5	3	0	0	4	SB-A 0-0	

9 • TYLER PALMER

OF

INF

- 5-11 189 SR Pembroke Pines, FL University
- Knocked in two-RBI single in ninth to clinch win over GT (3/14)
- Connected on career-first triple in win over Villanova (3/5)
- Named team captain prior to 2014 season
- Six-game hitting streak snapped in series finale vs. FSU (3/2)
- Saw action in 48 games in 2013, including starts in 36 games
- Named to 2013 Louisville Regional All-Tournament Team

CAREER STATISTICS

YEAK	AVG	GP-GS	AB	K	н	2B	3B	HK	KBI	SB-A
2014	.258	25-25	93	14	24	3	1	2	14	7-10
2013	.268	48-36	142	24	38	4	0	0	6	11-15
										7-10 11-15 10-13
CAREER	.258	119-105	387	68	100	15	1	6	40	28-38

CAREER HIGHS

At Bats: 6, vs North Carolina, 4/17/2012

Hits: 3, four times

RBI: 4, vs. Georgia Tech, 3/14/2014

Walks: 3, vs. Boston College, 3/10/2012

Steals: 2, three times litting Streak: 7 games

2 • LAZ RIVERA

6-0 • 180 • FR • Miami, FL • Christopher Columbus

- Named to 2013 All-Dade second team by Miami Herald
- . Hit .373 with one home run, 13 RBI and 10 steals senior year
- Selected to compete for 6A-8A at 2013 All-Dade All-Star Game
- Earned 2012 All-Dade honorable mention from Miami Herald

ARFER STATISTICS

UMILL	.11 3 1 7	1113116	J							
YEAR	AVG	GP-GS	AB	R	Н	2B	3B	HR	RBI	SB-A
2014	.200	4-2	5	1	1	0	0	0	1	1-1

4 • JOHNNY RUIZ

INF

5-11 • 195 • FR • Coral Gables, FL • Westminster Chr.

- Has started past six games at third base
- · Registered career-first three-hit game last game vs. FGCU (3/26)
- Named 2013 4A-2A Player of the Year by Miami Herald
- . Hit .564 with five home runs and 40 RBI during senior season
- Selected first-team All-Dade as junior by Miami Herald, hitting .505 with five home runs and 21 RBI

CAREER STATISTICS

YEAR	AVG	GP-GS	AB	R	Н	2B	3B	HR	RBI	SB-A
2014	.242	17-11	33	8	8	2	0	0	3	1-2

CARFER HIGHS

At Bats: 4. three times

Runs: 2, twice

Hits: 3, vs. FGCU, 3/26/2014 RBI: 2, vs. Virginia, 3/23/2014 Walks: 2, four times Steals: 1, vs. Florida, 2/21/2014

Hitting Streak: 2 games

8 • DAVID THOMPSON

3B

6-2 • 207 • SO • Miami, FL • Westminster Christian

- · Underwent surgery for arm swelling on March 24 timetable for return is uncertain, missed past six games due to swelling
- Hitting an impressive .579 in conference play this season
- Earned Freshman All-America honors from Perfect Game in 2013 · Led team in several offensive categories, including home runs (six),
- RBI (46), total bases (84) and multi-RBI games (14)
- Was the first three-time Miami Herald Athlete of the Year winner
- State home run leader for single season (19) and career (55)

CAREER STATISTICS

YEAR	AVG	GP-GS	AB	R	Н	2B	3B	HR	RBI	SB-A
2014	.328	19-19	64	10	21	5	1	0	10	0-1
2013	.286	52-51	182	22	52	14	0	6	46	3-5
CADEE	200	71 70	246	າາ	70	10	1	c	EC	2.0

CARFER HIGHS

At Bats: 5, five times

Runs: 3, vs. Georgia Tech, 5/17/2013 Hits: 3, vs. Georgia Tech, 3/14/2014 RBI: 5, vs. Georgia Tech, 5/17/2013

Walks: 2 three times Steals: 1, three times Hitting Streak: 9 games

24 • BRAD ZUNICA

6-6 • 254 • FR • Brandeneton, FL • Lakewood Ranch

- Career-first start against FSU (3/2): went 2-for-4, 2B and 2 RBI
- Skipped senior year of high school to enroll full year early
- Named 2013 Bradenton Herald All-Area Player of the Year Batted .468 with eight home runs, 29 RBI and 27 runs in 2013
- Finished year 4-4 as pitcher with 2.60 ERA and 44 strikeouts

CAREER STATISTICS

YEAR	AVG	GP-GS	AB	R	Н	2B	3B	HR	RBI	SB-A
2014	.211	9-4	19	3	4	1	0	0	2	0.0

CAREER HIGHS

At Bats: 4, three times Runs: 1 three times

Hits: 2, vs. Florida State, 3/2/2014 RBI: 2, vs. Florida State, 3/2/2014 Walks: 1, vs. Villanova, 3/4/2014

Steals: N/A Hitting Streak: N/A

PITCHER PROFILES START-BY-START

I	18 •	CHR	IS E	DIAZ	4					Lŀ	łF
	DATE	OPP.	W-L	ΙP	Н	R	ER	BB	SO	NP	
	2/14	Maine	W	5.0	6	1	1	3	7	94	
	2/21	Florida	W	7.0	8	3	3	0	3	99	
	2/28	FSU	W	7.0	4	1	0	2	6	99	
	3/7	BC	W	7.1	5	2	2	1	7	100	
	3/14	GT	ND	4.2	9	5	4	4	4	99	
	3/22	UVa	W	7.1	5	1	1	3	3	103	

// •	BKY	AIN	KAL	14	EV	19 1	1		Li	I۲
DATE	OPP.	W-L	IP	Н	R	ER	ВВ	SO	NP	
2/15	Maine	L	5.0	4	2	1	2	10	86	
2/22	Florida	ND	5.2	6	2	2	2	6	92	
3/1	FSU	L	4.1	3	5	5	5	5	103	
3/8	BC	W	7.0	3	2	0	3	8	114	
3/15	GT	ND	5.0	7	6	4	4	3	95	
3/24	UVa	ND	7.0	4	3	3	6	7	123	

JU -		ШЪ	W J	U.	Ш	-			LII	
DATE	OPP.	W-L	IP	Н	R	ER	ВВ	SO	NP	
2/16	Maine	W	5.0	4	2	1	0	10	87	
2/23	Florida	L	7.0	11	6	4	1	5	100	
3/2	FSU	ND	5.0	7	6	6	3	5	103	
3/9	BC	W	7.0	4	1	0	2	3	107	
3/15	GT	ND	9.0	4	2	2	2	7	109	
3/23	UVa	ND	6.2	9	2	2	0	3	95	

30 • ANDREW SHAREZ

22 •	JAV	I SA	\LAS	S					RHP
DATE	OPP.	W-L	IP	Н	R	ER	BB	SO	NP
2/19	FAU	L	6.0	6	3	3	0	7	81
3/4	NOVA	W	9.0	0	0	0	0	6	113
3/11	B-CU	L	1.0	6	6	5	1	0	35

14 •	DAN	INY	GAI	RC	IA				LHF	0
DATE	OPP.	W-L	IP	Н	R	ER	ВВ	SO	NP	
3/5	NOVA	ND	4.0	2	2	2	2	8	66	
3/12	STET	ND	4.2	4	3	2	2	1	67	
3/18	UCF	L	4.0	9	3	3	1	2	90	

34 ●	DEK	IK E	JE/AL	U۲	KE	Z			KHI		
DATE	OPP.	W-L	IP	Н	R	ER	ВВ	SO	NP		
3/19	FGCU	ND	3.0	4	1	1	0	1	51		

5.0 1 0

Ω

65

3/26

FGCU W









STARTING PITCHER PROFILES



Sophomore (2013)...

Ranked among ACC leaders in several statistical categories after dominant campaign...Selected semifinalist for inaugural Gregg Olson Award honoring college baseball's breakout player... Earned 2013 All-ABCA second team recognition...Named Opening Day starter prior to team's series with Rutgers... Ended regular season ranked second in conference in ERA and innings pitched... Finished year with lowest ERA (1.64) and most innings (109.2) of any pitcher on staff... Delivered 14 quality starts (at least six innings, three earned runs or less) in 16 chances, including nine straight to end season...Held hitters to .250 average with 78 strikeouts, allowing just 20 earned runs... Allowed just two earned runs over six starts (44.1 innings) from April 5 through May 10, combining for 0.41 ERA...Recorded career-first double-digit strikeout game (10) in 7-0 win over Oklahoma State (May 31) at Louisville Regional.

Freshman (2012)...

Served as one of team's key arms out of bullpen in first year as a Hurricane, registering 23 appearances...Made two starts on year, finishing with 4.18 ERA and 2-1 record...Struck out 20 batters in 32.1 innings of work while walking 13 batters...Allowed only four extra-base hits (all doubles) all season... Registered then-career best six-inning scoreless streak stretching across six appearances from March 30 to April 18...Went three innings in first career start against Florida Atlantic, striking out two bat- ters in three scoreless frames...


CAREER HIGHS

Innings: 8.0, four times
Hits Allowed: 11, vs. Duke, 3/8/2013
Runs Allowed: 6, vs. Virginia, 3/29/2013
Earned Runs Allowed: 5, vs. Virginia, 3/29/2013
Strikeouts: 10, vs. Oklahoma State, 5/31/2013

Walks: 5, vs. Oklahoma State, 5/31/2013

CAREER STATISTICS

YEAR	ERA	W-L	APP	IP	Н	R	ER	BB	SO	B/AVG
2014										
2013	1.64	7-5	16	109.2	101	29	20	27	78	.250
2012										
CAREER	2.30	14-6	44	180.1	173	59	46	53	128	



Redshirt Sophomore (2013)...

Recovered from 2012 season-ending shoulder surgery to deliver one of most dominant campaigns nationwide...Became program's first All-American since 2010, earning second-team Louisville Slugger honors (Collegiate Baseball)... Recognized as All-ACC first-team selection...Named to 2013 Golden Spikes Award Midseason Watch List by USA Baseball...Captured one of four nods on ABCA All-Atlantic Region first team...Earned third-team Rawlings All-America honors...Finished with a 9-3 record and 1.78 ERA in 14 starts...Struck out career-high 109 batters in 91.0 innings... Marked return to weekend rotation with complete game shutout of Virginia Tech (March 23), striking out career-best 16 batters - three shy of conference single-game record...

Sophomore (2012)...

Recorded five starts before missing rest of year to season-ending surgery... Finished with 2-0 record and 3.08 ERA in limited action...Struck out 21 batters in 26.1 innings of work...

Freshman (2011)...

Named to the 2011 Baseball America Freshman All-America Second Team... Finished the 2011 campaign with a team-leading nine wins, amassing a 9-2 record with a team third-lowest 3.35 earned run average... The Florida Christian School product started a team-high matching 16 games for the Hurricanes, and was the first freshman in over 20 years to start a season-opener on the hill.

CAREER HIGHS

Innings: 9.0, twice
Hits Allowed: 9, twice
Runs Allowed: 8, vs. Florida, 3/4/2011
Earned Runs Allowed: 5, twice
Strikeouts: 16, vs. Virginia Tech, 3/23/2013

Walks: 6, twice

CAREER STATISTICS

YEAR	ERA	W-L	APP	IP	Н	R	ER	BB	SO	B/AVG
2014	3.71	1-2	6	34.0	27	20	14	22	39	.221
2013	1.78	9-3	15	91.0	53	24	18	30	109	.175
2012	3.08	2-0	5	26.1	24	10	9	14	21	.250
2014 2013 2012 2011	3.35	9-2	16	91.1	87	48	34	37	92	.252
CAREER	2.78	21-7	47	242.2	191	102	75	103	261	
1										









RHP

SR

STARTING PITCHER PROFILES



Sophomore (2013)...

Recovered from shoulder surgery and made 15 starts as member of weekend rotation...Finished with 3-5 record and 3.95 ERA...Threw 86.2 innings, third-most of any pitcher on staff...Struck out 57 batters and issued 19 walks... Went 5.0 shutout innings in first career start against Rutgers (Feb. 17)... Allowed one earned run in 7.0 innings in 5-3 win over Duke (March 10)... Struck out career-high seven in 6.2 innings at North Carolina (March 17)... Named ACC Pitcher of the Week for complete-game shutout of Clemson (April 22)...Matched career high with seven strikeouts in 8.0 innings against Boston College (April 28)...Yielded one earned in 6.2 innings in 6-4 win over St. John's (May 5)...Totaled 12.0 innings in two postseason starts against North Carolina (May 23) and Oklahoma State (June 2) with eight strikeouts and one walk.

Freshman (2012)...

Missed nearly entire season rehabbing from surgery...Started and pitched thre impressive innings against the Miami Marlins in the team's stadium-opening exhibition at Marlins Park...

High School/Prep...

Played at Christopher Columbus High School under head coach Joe Weber...
Played club league for the Florida Legends and coaches Angel Herrera and
Carlos Marts... As a senior, helped Columbus to an 18-7 record... Tossed 34
complete innings, striking out 58 and collecting an ERA of 1.65 and a record of
5-3 on the campaign...

CAREER HIGHS

Innings: 9.0, twice
Hits Allowed: 11, twice

Runs Allowed: 7, vs. North Carolina, 5/23/2013

Earned Runs Allowed: 7, vs. North Carolina, 5/23/2013

Strikeouts: 10, vs. Maine, 2/16/2014 **Walks:** 5, vs. Wake Forest, 5/12/2013

•	A 4	п	FF	n	S.	ГΛ	TI	CT	ГΙ	CC

YEAR	ERA	W-L	APP	IP	Н	R	ER	BB	SO	B/AVG
2014	3.40	2-1	6	39.2	39	19	15	8	33	.248
2013	3.95	3-6	15	86.2	94	47	38	19	57	.282
2012	19.29	0-0	3	2.1	6	5	5	1	1	.462
CAREER	4.06	4-7	24	128.2	139	72	58	28	91	



JAVI SALAS

Drafted by Minnesota Twins in 38th round of 2013 Major League Baseball First-Year Player Draft (No. 1130 overall)...Named team captain...Opened season in weekend rotation before shifting to bullpen late in year...Made 11 starts in 17 total appearances, finishing season with 5-5 record and 3.18 ERA... Delivered three straight quality starts (six innings or more, three earned runs or less) to open season...Threw six shutout innings in season debut against Rutgers (Feb. 16)...Yielded just one earned run in six innings at Florida (March 2)...Twirled career-first complete game against Stetson (April 10), scattering seven hits...

Sophomore (2012)...

Served as the team's fourth starter for the final four midweek match-ups of the regular season...Made 19 appearances on the year, including five starts...Tied for second on the team with six wins, finishing with a 6-3 record...Recorded a 3.21 ERA in 47.2 innings pitched, allowing 17 earned runs...Ranked fourth on the team with 48 strikeouts...Registered the only double-digit strikeout performance of the year for Miami

Freshman (2011)...

Saw action in 21 games out of the bullpen as a freshman for the Hurricanes... Picked up a 0-2 record on the year with an ERA of 5.59... Combined for one shutout... Tossed 29 complete innings, allowing 22 runs (18 earned)...

CAREER HIGHS

Innings: 9.0, vs. Stetson, 4/10/2013 Hits Allowed: 8, twice

Runs Allowed: 7, vs. North Carolina, 3/16/2013

Earned Runs Allowed: 7, vs. North Carolina, 3/16/2013


Strikeouts: 10, vs. FAU, 4/24/2012 **Walks:** 3, twice

CAREER	STAT	ISTICS
--------	------	--------

YEAR	ERA	W-L	APP	IP	Н	R	ER	BB	SO	B/AVG
2014	4.43	1-3	5	20.1	17	11	10	4	17	.227
2013	3.18	5-5	17	70.2	68	36	25	19	44	.256
2012	3.21	6-3	19	47.2	48	26	17	16	48	.261
2014 2013 2012 2011	5.59	0-2	21	29.0	31	22	18	8	13	.279
CAREER	3.78	12-13	63	167.2	164	95	70	47	122	











2014 Miami Hurricanes Baseball

Overall Statistics for Miami Hurricanes (as of Mar 26, 2014)

(All games Sorted by Batting avg)



Record: 14-12 Home: 11-7 Away: 2-5 Neutral: 1-0 ACC: 6-4

Player	avg	gp-gs	ab	r	h	2b	3b	hr	rbi	tb	slg%	bb	hp	so 9	gdp	ob%	sf	sh	sb-att	ро	а	е	fld%
David Thompson	.328	19-19	64	10	21	5	1	0	10	28	.438	8	1	9	1	.405	1	3	0-1	125	21	5	.967
Willie Abreu	.300	26-24	90	17	27	3	1	1	13	35	.389	12	0	22	0	.379	1	0	1-2	28	1	1	.967
Dale Carey	.287	26-26	101	23	29	7	1	4	10	50	.495	10	4	16	0	.374	0	4	9-13	52	0	0	1.000
Tyler Palmer	.258	25-25	93	14	24	3	1	2	14	35	.376	8	2	10	0	.330	0	7	7-10	40	2	1	.977
Johnny Ruiz	.242	17-11	33	8	8	2	0	0	3	10	.303	10	0	8	1	.419	0	4	1-2	2	28	4	.882
Alex Hernandez	.242	26-26	91	11	22	6	0	0	10	28	.308	9	2	16	1	.320	1	2	2-4	49	85	1	.993
Brad Fieger	.228	25-24	92	11	21	7	0	1	17	31	.337	5	1	4	2	.276	0	1	0-1	101	26	3	.977
Brandon Lopez	.226	19-19	62	9	14	2	1	0	12	18	.290	4	0	9	3	.269	1	2	0-1	23	59	6	.932
Zack Collins	.222	24-21	72	10	16	5	0	4	12	33	.458	12	2	24	1	.349	0	0	0-0	64	7	1	.986
Garrett Kennedy	.221	24-22	68	9	15	2	0	2	10	23	.338	7	3	11	0	.316	1	0	0-0	177	16	3	.985
Ricky Eusebio	.150	20-5	20	3	3	0	0	0	2	3	.150	1	0	6	0	.190	0	1	2-2	8	0	0	1.000
Edgar Michelangeli	.250	7-4	20	2	5	3	0	0	4	8	.400	1	0	3	1	.286	0	0	0-0	1	10	3	.786
Brad Zunica	.211	9-4	19	3	4	1	0	0	2	5	.263	1	0	6	2	.250	0	0	0-0	0	0	0	.000
Laz Rivera	.200	5-2	5	1	1	0	0	0	1	1	.200	1	1	2	0	.429	0	0	1-1	2	5	2	.778
Jacob Heyward	.111	7-2	9	1	1	1	0	0	0	2	.222	2	0	4	0	.273	0	0	0-0	1	0	0	1.000
Sebastian Diaz	.000	4-0	4	1	0	0	0	0	0	0	.000	1	0	3	0	.200	0	0	0-0	1	0	0	1.000
Carlos Diaz	.000	5-0	2	1	0	0	0	0	0	0	.000	0	1	0	0	.333	0	0	0-0	12	1	0	1.000
John Lawroski	.000	8-0	2	0	0	0	0	0	0	0	.000	0	0	2	0	.000	0	0	0-0	0	0	1	.000
Totals	.249	26	847	134	211	47	5	14	120	310	.366	92	17	155	12	.333	5	24	23-37	700	310	38	.964
Opponents	.250	26	880	121	220	43	4	4	112	283	.322	94	21	220	15	.334	8	24	17-26	681	271	32	.967

LOB - Team (170), Opp (206). DPs turned - Team (18), Opp (13). IBB - Team (4), Abreu, W. 2, Thompson, D. 1, Collins, Z. 1, Opp (6). Picked off - Fieger, B. 2, Carey, D. 2, Palmer, T. 2, Thompson, D. 1, Hernandez, A 1.

(All games Sorted by Earned run avg)

Player	era	w-I	app gs	cq	sho	sv	ip	h	r	er	bb	so	2b	3b	hr	b/avg	wp	hp	bk s	ifa :	sha
Chris Diaz	2.58	5-0	6 6	0	0/0	0	38.1	37	13	11	13	30	5	0	1	.261	1	3	0	1	5
Andrew Suarez	3.40	2-1	6 6	0	0/0	o	39.2	39	19	15	8	33	4	3	1	.248	7	1	0	2	4
Bryan Radziewski	3.71	1-2	6 6	0	0/0	0	34.0	27	20	14	22	39	6	0	0	.221	1	1	0	3	4
Ryan Otero	0.00	0-0	1 0	0	0/0	ol	0.1	1	0	0	0	1	0	0	0	.333	0	0	0	0	0
Derik Beauprez	0.87	1-0	3 2	0	0/1	o	10.1	6	1	1	1	6	2	0	0	.171	0	0	0	0	0
Bryan Garcia	2.14	2-2	12 0	0	0/0	6	21.0	17	6	5	10	21	3	0	0	.230	2	1	0	1	2
Cooper Hammond	3.00	2-0	12 0	0	0/1	o	12.0	12	7	4	4	16	2	1	0	.255	0	4	0	0	1
Thomas Woodrey	4.00	0-0	13 0	0	0/1	o	18.0	14	8	8	5	16	3	0	0	.215	1	2	0	0	2
Javi Salas	4.43	1-3	5 3	1	1/0	0	20.1	17	11	10	4	17	4	0	1	.227	1	2	0	0	2
Danny Garcia	4.96	0-1	7 3	0	0/0	o	16.1	17	10	9	8	15	2	0	1	.266	1	3	0	1	1
Adam Sargent	5.68	0-0	9 0	0	0/0	0	6.1	11	4	4	5	7	5	0	0	.379	0	1	0	0	0
Sam Abrams	6.75	0-0	2 0	0	0/0	0	1.1	1	1	1	0	1	1	0	0	.200	0	1	0	0	0
Daniel Sayles	7.36	0-1	5 0	0	0/0	0	3.2	5	4	3	2	3	2	0	0	.385	2	0	0	0	0
Enrique Sosa	8.53	0-1	4 0	0	0/0	0	6.1	6	8	6	6	7	2	0	0	.240	1	1	0	0	1
AJ Salcines	13.50	0-1	8 0	0	0/0	1	5.1	10	9	8	6	8	2	0	0	.417	0	1	0	0	2
Totals	3.82	14-12	26 26	1	2/1	7	233.1	220	121	99	94	220	43	4	4	.250	17	21	0	8	24
Opponents	4.52	12-14	26 26	0	0/0	6	227.0	211	134	114	92	155	47	5	14	.249	16	17	4	5	24

PB - Team (3), Kennedy, G. 3, Opp (10). Pickoffs - Team (8), Radziewski 4, Hammond, C. 1, Diaz, C. 1, Woodrey, T. 1, Beauprez, D. 1, Opp (8). SBA/ATT - Kennedy, G. (10-14), Collins, Z. (4-5), Hammond, C. (4-4), Garcia, B. (3-4), Salas, J. (0-3), Suarez, A. (3-3), Diaz, C. (1-3), Radziewski (2-3), Woodrey, T. (1-2), Sosa, E. (1-2), Diaz, Ca. (2-2), Otero, R. (1-1), Sargent, A. (1-1).









2014 Miami Hurricanes Baseball

Conference statistics for Miami Hurricanes (as of Mar 24, 2014)



(ACC games only Sorted by Batting avg)

Record: 5-4 Home: 4-2 Away: 1-2 ACC: 5-4

Player	avg	gp-gs	ab	r	h	2b	3b	hr	rbi	tb	slg%	bb	hp	so	gdp	ob%	sf	sh	sb-att	ро	а	е	fld%
David Thompson	.579	6-6	19	5	11	0	1	0	3	13	.684	4	1	2	1	.667	0	2	0-1	68	4	0	1.000
Willie Abreu	.313	9-9	32	4	10	2	1	0	7	14	.438	6	0	11	0	.410	1	0	0-0	14	0	1	.933
Dale Carey	.286	9-9	35	9	10	3	1	1	4	18	.514	2	2	7	0	.359	0	2	3-4	19	0	0	1.000
Zack Collins	.227	7-7	22	5	5	1	0	1	2	9	.409	5	0	12	0	.370	0	0	0-0	4	1	0	1.000
Brandon Lopez	.219	9-9	32	4	7	1	1	0	9	10	.313	2	0	5	1	.265	0	1	0-0	11	37	2	.960
Tyler Palmer	.176	9-9	34	3	6	0	0	1	4	9	.265	3	1	5	0	.263	0	2	2-3	9	1	0	1.000
Garrett Kennedy	.160	9-8	25	4	4	1	0	0	3	5	.200	4	1	2	0	.290	1	0	0-0	62	8	0	1.000
Brad Fieger	.152	9-9	33	5	5	1	0	0	4	6	.182	4	1	0	1	.263	0	0	0-1	39	9	0	1.000
Alex Hernandez	.147	9-9	34	5	5	1	0	0	1	6	.176	5	0	7	1	.256	0	0	0-1	14	34	0	1.000
Ricky Eusebio	.000	8-0	2	1	0	0	0	0	0	0	.000	0	0	2	0	.000	0	0	0-0	1	0	0	1.000
Edgar Michelangeli	.250	3-3	12	1	3	1	0	0	3	4	.333	1	0	1	1	.308	0	0	0-0	1	4	3	.625
Johnny Ruiz	.091	3-3	11	1	1	1	0	0	3	2	.182	1	0	3	1	.167	0	0	0-0	0	9	1	.900
Jacob Heyward	.000	1-0	0	0	0	0	0	0	0	0	.000	1	0	0	0	1.000	0	0	0-0	0	0	0	.000
John Lawroski	.000	2-0	0	0	0	0	0	0	0	0	.000	0	0	0	0	.000	0	0	0-0	0	0	0	.000
Totals	.230	9	291	47	67	12	4	3	43	96	.330	38	6	57	6	.329	2	7	5-10	247	122	10	.974
Opponents	.260	9	308	45	80	17	1	2	43	105	.341	40	9	70	6	.355	6	11	5-6	240	113	12	.967

LOB - Team (57), Opp (82). DPs turned - Team (7), Opp (6). IBB - Team (3), Abreu, W. 2, Collins, Z. 1, Opp (3). Picked off - Thompson, D. 1, Palmer, T. 1, Carey, D. 1.

(ACC games only Sorted by Earned run avg)

Player	era	w-l	app gs	cg	sho	sv	ip	h	r	er	bb	so	2b	3b	hr	b/avg	wp	hp	bk s	sfa	sha_
Andrew Suarez	1.59	1-0	3 3	0	0/0	0	22.2	17	5	4	4	13	2	1	1	.205	1	0	0	2	2
Bryan Garcia	2.79	1-2	6 0	0	0/0	3	9.2	9	4	3	6	11	1	0	0	.257	0	1	0	1	1
Chris Diaz	3.26	2-0	3 3	0	0/0	0	19.1	19	8	7	8	14	2	0	1	.271	1	2	0	1	3
Bryan Radziewski	3.32	1-0	3 3	0	0/0	0	19.0	14	11	7	13	18	4	0	0	.209	0	0	0	2	2
Cooper Hammond	0.00	0-0	2 0	0	0/0	0	2.0	1	0	0	1	4	0	0	0	.143	0	2	0	0	0
Daniel Sayles	0.00	0-0	1 0	0	0/0	0	0.2	1	0	0	1	0	0	0	0	.500	0	0	0	0	0
Sam Abrams	0.00	0-0	1 0	0	0/0	0	0.1	1	0	0	0	0	1	0	0	.500	0	0	0	0	0
AJ Salcines	7.71	0-0	3 0	0	0/0	0	2.1	3	2	2	1	4	1	0	0	.375	0	1	0	0	2
Javi Salas	7.71	0-1	1 0	0	0/0	0	2.1	2	2	2	2	1	1	0	0	.222	1	1	0	0	0
Adam Sargent	21.60	0-0	4 0	0	0/0	0	1.2	6	4	4	1	3	4	0	0	.545	0	1	0	0	0
Thomas Woodrey	27.00	0-0	3 0	0	0/0	0	1.0	4	3	3	2	0	1	0	0	.571	0	0	0	0	0
Danny Garcia	27.00	0-0	1 0	0	0/0	0	0.2	1	2	2	1	1	0	0	0	.333	0	0	0	0	0
Enrique Sosa	40.50	0-1	1 0	0	0/0	0	0.2	2	4	3	0	1	0	0	0	.500	0	1	0	0	1
Totals	4.04	5-4	9 9	0	0/0	3	82.1	80	45	37	40	70	17	1	2	.260	3	9	0	6	11
Opponents	4.72	4-5	9 9	0	0/0	2	80.0	67	47	42	38	57	12	4	3	.230	7	6	1	2	7

PB - Team (2), Kennedy, G. 2, Opp (2). Pickoffs - Team (2), Radziewski 2, Opp (3). SBA/ATT - Kennedy, G. (3-4), Collins, Z. (2-2), Suarez, A. (2-2), Diaz, C. (0-1), Garcia, B. (1-1), Woodrey, T. (1-1), Hammond, C. (1-1).













2014 Miami Hurricanes Baseball

Games Summary for Miami Hurricanes (as of Mar 27, 2014)
(All games)





Score b Miami H Oppone	lurricar		1 12 23	2 13 6	3 27 14	4 10 9	5 16 11	6 29 11	7 12 22	8 9 12	9 2 6	EX 4 7		otal 134 121
	F	Co Non-Co Hom Awa Ne Da Nigl vs Le	when . Overa onference one game outral sit outral game outral game outral sit	ill ce ce ce ce ce ce ce ce ce ce ce ce ce	14-12 6-4 8-8 11-7 2-5 1-0 3-4 11-8	1 3 7 5 1 1 3				After	t t t t	railin tie eadin railin tie	9d 99d 99	14-2 0-8 0-2 12-2 0-8 2-2 12-0 0-9 2-3
		1-Ru 2-Ru 5+Ru Extr	nt starte in game in game in game a inning Shutout	es es es Js	9-6 1-1 3-3 4-5 1-2 2-0	<u> </u>		On		Hit 0 h 1 2+ h ent 0 h	hon nom	ne ru e run	n IS	7-9 4-3 3-0 12-10
	:	Scoring	0-2 run 3-5 run	IS IS	0-5 6-5	5		Оρ		1	hon 2	ne ru + HR	n .s	2-2 0-0
	On		6-9 rur 10+ rur 0-2 rur	IS	5-2 3-0)					1	error error	r	6-1 5-4 3-7
	o p		3-5 rur 6-9 rur 10+ rur	IS IS	3-4 1-5 0-3	1 5				o. mad	1	erro	r	4-4 6-6 4-2
	0	pp. scor Sc	st inninged in 1stores firstores firstores	st st	3-4 2-6 9-6 5-6	5				ut-hit hit by Hi	opp		nţ	9-1 3-10 2-1
Record Runs W-L	when 0 0-0	team s 1 0-1	2 0-4	3 1-4	4 2-		5 3-0	6 3-		7 2-1		3 -0	9 0-0	10+ 3-0
Record Runs W-L	0	1	2	3	4 1-		5 0-2	6 0-		7 0-2	{ 1·	3 -1	9 0-1	10+ 0-3
Record Inn. W-L	when 1 3-1	2	3	4 10-3	5 10-	-2	6 14-2		7 2	8 12-0				
Record Inn. W-L	1		3	4 1-8	5 0-		6 0-8		7 -8	8 0-9				
Record Inn. W-L	1	tied af 2 4-4	iter: 3 3-1	4 3-1	5 4-		6 0-2		7 -2	8 2-3				













2014 Miami Hurricanes Baseball

Miscellaneous Stats for Miami Hurricanes (as of Mar 27, 2014)





Multiple Hit Games	2	3	4	5+	Total
Dale Carey	8	-	-	-	8
Willie Abreu	7	1	-	-	8
Alex Hernandez	6	1	-	-	7
Tyler Palmer	6	1	-	-	7
David Thompson	4	2	-	-	6
Brandon Lopez	4	-	-	-	4
Zack Collins	2	2	-	-	4
Brad Fieger	3	1	-	-	4
Johnny Ruiz	1	1	-	-	2
Garrett Kennedy	1	-	-	-	1
Brad Zunica	1	-	-	-	1
TEAM	43	9	0	0	52

Multiple RBI Games	2	3	4	5+	Total
Brad Fieger	4	1	-	-	5
Zack Collins	2	2	-	-	4
Tyler Palmer	3	-	1	-	4
Brandon Lopez	3	-	1	-	4
Dale Carey	3	-	-	-	3
Alex Hernandez	3	-	-	-	3
Willie Abreu	1	1	-	-	2
Johnny Ruiz	1	-	-	-	1
Brad Zunica	1	-	-	-	1
Edgar Michelangeli	1	-	-	-	1
David Thompson	-	1	-	-	1
Garrett Kennedy	1	-	-	-	1
TEAM	23	5	2	0	30

Hitting Streaks	Longest	Current
Dale Carey	10	1
Tyler Palmer	6	-
Brad Fieger	5	-
David Thompson	5	3
Willie Abreu	5	2
Alex Hernandez	4	1
Zack Collins	3	2
Brandon Lopez	3	-
Garrett Kennedy	3	2
Edgar Michelangeli	3	3
Johnny Ruiz	2	1
Ricky Eusebio	1	-
Brad Zunica	1	1
Laz Rivera	1	-
Jacob Heyward	1	1

Reached Base Streaks	Longest	Current
Willie Abreu	10	5
Dale Carey	10	1
Brad Fieger	8	-
Zack Collins	7	6
David Thompson	7	3
Tyler Palmer	7	-
Brandon Lopez	5	-
Garrett Kennedy	5	2
Johnny Ruiz	4	1
Alex Hernandez	4	1
Edgar Michelangeli	3	3
Jacob Heyward	3	3
Laz Rivera	2	1
Brad Zunica	2	1
Sebastian Diaz	1	1
Ricky Eusebio	1	-
Carlos Diaz	1	1











2013 Atlantic Coast Conference Baseball #9 NC State vs Miami



May 24, 2013 at Durham, N.C. (Durham Bulls Ath Pk.)

NC State 7 (44-13)

Miami 1 (35-23)

Player	ab	r	h	rbi	bb	so	po	а	lob	avg	Player		r	h	rbi	bb	so	ро	a I	ob	avg
Trea Turner ss	5	0	3	2	0	2	1	2	0	.385	Tyler Palmer If	<u>ab</u> 5	0	2	0	0	0	0	0	1	.248
Jake Fincher rf	4	0	0	0	0	1	1	0	3	.323	Alex Hernandez 2b	2	1	0	0	2	0	3	3	0	.278
Brett Austin c	4	0	0	1	0	0	3	4	1	.277	Chantz Mack rf	2	0	1	0	2	1	1	0	0	.295
Tarran Senay 1b	3	0	1	0	2	2	7	0	1	.286	David Thompson 3b	4	0	1	0	0	0	1	3	0	.280
Grant Clyde 3b	4	2	1	0	1	1	3	1	0	.299	Brad Fieger 1b	3	0	0	1	1	1	10	0	3	.291
Brett Williams cf	3	1	1	0	1	2	2	0	1	.249	Garrett Kennedy c	4	0	0	0	0	1	11	1	0	.261
Bryan Adametz If	5	1	3	2	0	0	5	0	0	.323	Roger Gonzalez dh	3	0	1	0	1	1	0	0	3	.306
Jake Armstrong dh	4	1	1	1	0	2	0	0	3	.278	Brandon Lopez ss	3	0	0	0	1	0	1	4	0	.253
Sam Morgan ph	1	0	0	0	0	0	0	0	1	.265	Dale Carey cf	2	0	0	0	0	1	0	0	1	.206
Logan Ratledge 2b	2	2	1	0	2	0	5	1	0	.236	Chris Barr ph	1	0	0	0	0	0	0	0	1	.221
Logan Jernigan p	0	0	0	0	0	0	0	0	0	-	Ricky Eusebio cf	1	0	0	0	0	1	0	0	0	.223
Andrew Woeck p	0	0	0	0	0	0	0	0	0	-	Chris Diaz p	0	0	0	0	0	0	0	3	0	-
Ryan Wilkins p	0	0	0	0	0	0	0	1	0	-	Javi Salas p	0	0	0	0	0	0	0	1	0	-
Chris Overman p	0	0	0	0	0	0	0	0	0		Thomas Woodrey p	0	0	0	0	0	0	0	0	0	-
Totals	35	7	11	6	6	10	27	9	10		AJ Salcines p	0	0	0	0	0	0	0	0	0	
											Totals	30	1	5	1	7	6	27	15	9	

Score by Innings	1	2	3	4	5	6	7	8	9	R	Н	<u>E</u>
NC State	0	4	0	0	1	1	0	0	1	7	11	1
Miami	0	0	1	0	Ω	0	0	0	Ο	1	5	1

E - Adametz(2); A Hernandez(11). DP - ST 1; UM 1. LOB - ST 10; UM 9. 2B - Adametz(13). SH - Fincher(6); Williams, B.(1). SF - Austin(6). SB - Ratledge(10); T Palmer(11). CS - Senay(3); T Palmer(4).

NC State	ip	h	r	er	bb	so	<u>ab</u>	bf	np	era	<u>Miami</u>	ip	h	r	er	bb	so	ab	bf	np	era
Logan Jernigan	4.0	4	1	1	6	2	15	21	72	1.07	Chris Diaz	6.0	8	6	3	4	5	24	31	115	1.75
Andrew Woeck	3.0	0	0	0	1	2	8	9	41	2.86	Javi Salas	1.0	1	0	0	0	2	4	4	16	3.10
Ryan Wilkins	1.0	0	0	0	0	1	3	3	14	4.00	Thomas Woodrey	1.0	0	0	0	1	2	3	4	19	2.82
Chris Overman	1.0	1	0	0	0	1	4	4	15	0.00	AJ Salcines	1.0	2	1	1	1	1	4	5	21	7.36

Win - Woeck (6-1). Loss - C Diaz (6-5). Save - None.

Pitches/strikes: Jernigan 72/35; Woeck 41/24; Wilkins 14/9; Overman 15/11; C Diaz 115/62; J Salas 16/10; T Woodrey 19/9; A Salcines 21/12.

Umpires - HP: Danny Everett 1B: Frank Sylvester 2B: A.J. Lostaglio 3B: Scott Cline

Start: 11:08 am Time: 3:03 Attendance: 3372





