

MIAMI BASEBALL GAME NOTES

Miami Athletic Communications • 5821 San Amaro Drive • Coral Gables, FL 33146 Web: TheUBaseball.com • Facebook: Facebook.com/TheUBaseball • Twitter: @CanesBaseball Home to four National Championships in the last 30 years (1982, 1985, 1991, 2001)

GAME INFORMATION

Date: Feb. 22-24, 2013

Time: Fri: 7 p.m., Sat: 7 p.m., Sun: 1 p.m.

Site: Coral Gables, Fla. / Alex Rodriguez Park (4,999)

TV: •Canes All-Access (all three games)

 WQAM 560 AM (Saturday only) Radio:

•WVUM 90.5 FM (all three games)

Live Stats: HurricaneSports.com Twitter Undates: @CanesBasehall Postgame Video: TheUBaseball.com

Series: Miami leads, 1-0

Last Meeting: 3/20/2002- W, 10-3

Last Ten: N/A Streak: Miami, 1 win

MIAMI

4-0, 0-0 ACC

2013: 4-0 (0-0 ACC)

#20 (Collegiate Baseball) | #23 (NCBWA) Ranking:

Last Game: Feb. 20, 2013 (Boca Raton, Fla.)

5-4 win, Florida Atlantic

Head Coach: Jim Morris (Elon, 1973)

1,357-588-4 (32nd season) Career: at UM: 853-321-3 (20th season)

Twitter: @CanesBaseball / @Coach3Morris

MILWAUKEE

2-2, 0-0 Horizon

2013: 2-2 (0-0 Horizon)

Ranking: NR

Last Game: Feb. 16, 2013 (Las Cruces, N.M.)

16-8 loss, New Mexico State

Head Coach: Scott Doffek

168-178-1 (6th season) Career: at UWM: 168-178-1 (6th season)

@UWM Baseball / @MKEPanthers Twitter:

MIAMI COMMUNICATIONS

Camron Ghorbi **Assistant Director** 0: 305-284-323N

C: 786-877-7329 e: c.ghorbi@miami.edu

Associate Athletics Director Chris Freet

0: 305-284-3231 e: c.freet@miami.edu

Chris Yandle **Director of Communications**

0: 305-284-3238 e: c.yandle@miami.edu

Digital Media Strategist Brian Bowsher

O: 305-284-3245 e. h howsher@miami edu



GAMES 5-7

CORAL GABLES, FLA.



#20 MIAMI HURRICANES (4-0, 0-0 ACC)

Head Coach: Jim Morris (Elon, 1973)

Career Division I Record: 1,358-588-4 (32nd season) | at UM: 854-321-3 (20th season)



NR UW-MILWAUKEE PANTHERS (2-2, 0-0 Horizon)

Career Division I Record: 168-178-1 (6th season) | at UWM: 168-178-1 (6th season)

STORY LINES

- The Miami Hurricanes will take on the visiting Milwaukee Panthers in a three-game series beginning Friday, Feb. 22.
- Missing two of their top arms, the Hurricanes' starters impressed in an opening sweep of Rutgers. LHP Chris Diaz, RHP Javi Salas and LHP Andrew Suarez allowed zero earned runs over 17 innings of work, finishing a combined 2-0.
- Saturday's game against the Panthers has been designated the "Remembering Ron Fraser" game. All proceeds from the game will be donated to The Wizard Fund, established to build a bronze statue in Fraser's honor outside the ballpark.
- Miami enters the weekend with some momentum, capturing their first midweek victory of the season Wednesday over FAU in extra innings. An 11th-inning single from junior third baseman Brad Fieger proved to be the game-winner in Boca Raton.
- A nationally-ranked recruiting class continues to make a difference for the Hurricanes, Freshman David Thompson hit the first homerun of the Canes' season to tie the game in the eighth inning against FAU, and Alex Hernandez has registered a four-game hitting streak to open his career.
- Milwaukee enters the weekend with a 2-2 record, having split a four-game set with New Mexico State on the road.

STARTING PITCHERS

POTENTIAL STARTERS



Fri: Chris Diaz. 0-0. 0.00 ERA



Sat: Javi Salas 1-0. 0.00 ERA



Sun: Andrew Suarez 1-0, 0.00 ERA

UWM Panthers:

Friday: SR RHP Cale Tassi (0-0)

Saturday: JR LHP Mike Schneider (1-0)

HR

RBI

SB

0-0

Sunday: SO RHP Eric King (0-1)

3B

Player AVG R AB 2B Н 10 Alex San Juan .385 5

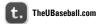
1B	19	David Thompson	.250	12	3	3	1	0	1	7	0-1
2B	7	Alex Hernandez	.308	13	3	4	1	0	0	1	1-3
SS	51	Brandon Lopez	.250	12	1	3	0	0	0	0	1-1
3B	27	Brad Fieger	.357	14	0	5	1	0	0	4	0-0
LF	9	Tyler Palmer	.231	13	3	3	1	0	0	0	0-1
CF	36	Dale Carey	.200	15	2	3	1	1	0	2	0-0
RF	2	Chantz Mack	.250	16	3	4	2	0	0	2	0-0
DH	8	Michael Broad	.500	8	1	4	0	0	0	0	0-0

KEY RESERVES

Pos.	#	Player	AVG.	AB	R	Н	2B	3B	HR	RBI	SB
C	40	Garrett Kennedy	1.000	2	0	2	0	0	0	2	0
C	0	Roger Gonzalez	N/A	N/A	N/A	N/A	N/A	N/A	N/A	N/A	N/A
1B	17	Chris Barr	.000	1	2	0	0	-0	0	0	0
2B	46	John Lawroski	.000	1	0	0	0	0	0	0	0
3B	14	Esteban Tresgallo	N/A	N/A	N/A	N/A	N/A	N/A	N/A	N/A	N/A
0F	41	Ricky Eusebio	1.000	1	0	1	0	0	0	0	0
0F	24	Grant Heyman	.250	4	0	1	0	0	0	1	N/A
		•									









2013 SCHEDULE OPPONENT TIME/RESULT 2/15 W, 5-4 Rutgers 2/16 W, 4-1 (7 inn.) Rutgers 2/17 **Rutgers** W, 7-0 at Florida Atlantic W, 5-4 (11 inn.) 2/20 2/22 Milwaukee 7 p.m. 2/23 Milwaukee 7 p.m. 2/24 Milwaukee 1 p.m. 2/26 **Saint Thomas** 6 p.m. 2/27 **Barry** 6 p.m. 3/1 at Florida 7 p.m. at Florida 3/2 4 p.m. at Florida 3/3 1 p.m. 3/5 Maine 6 p.m. 3/6 **Central Florida** 6 p.m. 3/8 Duke* 7 p.m. Duke* 3/9 7 p.m. 3/10 Duke* 1 p.m. **Illinois State** 3/12 6 p.m. 3/13 **Illinois State** 6 p.m. 3/15 at North Carolina* 7 p.m. 3/16 at North Carolina* 6 p.m. 3/17 at North Carolina* 1 p.m. 3/19 Columbia 6 p.m. 3/20 Columbia 6 p.m. 3/22 Virginia Tech* 7 p.m. Virginia Tech* 3/23 7 p.m. 3/24 Virginia Tech* 1 p.m. 3/27 Florida Atlantic 6 p.m. 3/29 at Virginia* 6 p.m. 3/30 at Virginia* 1 p.m. 3/31 at Virginia* 1 p.m. 4/3 Bethune-Cookman 6 p.m. 4/5 Florida State* 7 p.m. Florida State* 4/6 7 p.m. 4/7 Florida State* 12 p.m. 4/10 Stetson 6 p.m. 4/12 at Maryland* 6:30 p.m. 4/13 at Maryland* TBA 4/14 at Maryland* 1 p.m. 4/17 **Bethune-Cookman** 6 p.m. 4/19 Clemson* 7 p.m. 7 p.m. 4/20 Clemson* 4/21 Clemson* 1 p.m. 4/24 Florida Atlantic 6 p.m. 2:30 p.m. 4/26 at Boston College* 4/27 at Boston College* 1:30 p.m. 4/28 at Boston College* 1 p.m. 5/3 St. John's 7 p.m. 5/4 St. John's 7 p.m. 5/5 St. John's 1 p.m. 5/10 at Wake Forest* 6 p.m. 5/11 at Wake Forest* 4 p.m. 5/12 at Wake Forest* 1 p.m. 5/16 Georgia Tech* 7 p.m. 5/17 Georgia Tech* 7 p.m. 5/18 Georgia Tech* 1 p.m.

All home games (**in bold**) played at Alex Rodriguez Park at Mark Light Field

2013 ROSTER Name Yr. Pos. B/T. 0 Roger Gonzalez Fr. C S/R Miami, Fla. | Florida Christian **Chantz Mack** Sr. L/L Homestead, Fla. | Archbishop Carroll **Alexander Fernandez** ςς R/R lr. Southwest Ranches, Fla. | Archbishop McCarthy Alexander Hernandez SS R/R Jr. West Palm Beach, Fla. | Palm Beach Central Michael Broad Sr. 0F R/R Fort Lauderdale, Fla. Nova 9 INF R/R Tyler Palmer lr. Pembroke Pines, Fla. | University 10 Sr. C R/R Alex San Juan Miami, Fla. | Christopher Columbus 14 Esteban Tresgallo INF R/R Soph. Guaynabo, Puerto Rico | Colegio Marista LHP AJ Salcines L/LMiami, Fla. | Florida Christian **Christopher Barr** Fr 1R/0F L/L Royal Palm Beach, Fla. | Royal Palm Beach **Chris Diaz** IHP L/L Florida City, Fla. | Gulliver Prep **David Thompson** 1B/0F R/R Fr. Miami, Fla. | Westminster Christian 22 Javi Salas Jr. RHP R/R Coral Gables, Fla. | Christopher Columbus ٥F I/R **Grant Heyman** Fr. Pittsford, N.Y. | Pittsford-Sutherland **Brad Fieger** INF R/R Naples, Fla. | Naples RHP Jace Herrera R-Fr. R/R Apopka, Fla. | Wekiva R-Fr. LHP **Andrew Suarez** L/L Miami, Fla. | Christopher Columbus 31 Sam Abrams R-Soph. RHP R/R Miami, Fla. | Killian 32 Adam Sargent Jr. RHP R/R Miami, Fla. | Palmetto Senior Ryan Otero R-Fr RHP R/R Coral Gables, Fla. | Ransom Everglades 0F 36 Dale Carey R/R Jr. Marietta, Ga. | Wheeler 37 Eric Nedeljkovic Sr. RHP R/R Folsom, Calif. | Sierra College **Garrett Kennedy** Soph. C L/R Davie, Fla. | Archbishop McCarthy **Ricky Eusebio** Fr. ٥F R/R Homestead, Fla. | Gulliver Prep **Edgard Michelangeli** Fr. INF R/R Miami, Fla. | Florida Christian 43 Thomas Woodrey Fr IHP L/LLighthouse Point, Fla. | Cardinal Gibbons Vince Kossak Sr. RHP R/R Lake Worth, Fla. | Trinity Christian John Lawroski R-Sonh. INF R/R Ocala, Fla. | Birmingham Southern 47 Fr. RHP R/R **Enrique Sosa** Panama City, Panama | Academia Interamericana de Panama 51 Brandon Lopez SS R/R Miramar, Fla. | American Heritage **Eric Whaley** Sr RHP R/R Pompano Beach, Fla. | Cardinal Gibbons 55 Frank Grandinette Fr RHP R/R Orlando, Fla. | Boone 77 Bryan Radziewski IHP I/I

QUICK FACTS

THE UNIVERSITY

Name of School

City, State, Zip	Coral Gables, FL, 33146
Founded	1925
Enrollment	15,629
Nickname	Hurricanes
School Colors	Orange (1665), Green (3435) & White
Mascot	Sebastian the Ibis
Ballpark	Alex Rodriguez Park at Mark Light Field
Capacity	4,999
Affiliation	NCAA Division
Conference	Atlantic Coast
President	Dr. Donna E. Shalala
Director of Ath	letics Blake James
Ticket Office	(305) 284-2263
Athletics Webs	ite HurricaneSports.com

PROGRAM HISTORY

First Year of Baseball	1940
All-Time Record	2,365-954-18 (.708)
Years in College World Series/Last	23/2008
College World Series Record	47-38 (.553)
National Championships	4
*1982, 1985, 1999, 2001	
Years in NCAA Regional/Last	41/2012
NCAA Regional Record	116-41 (.739)

Years in NCAA Regional/Last 41/2012
NCAA Regional Record 116-41 (.739)
Years in NCAA Super Regional/Last 10/2010
NCAA Super Regional Record 14-10
Last Postseason Opponent Missouri State/2012
Coral Gables Regional

Coral Gables Regional Lost, 12-2

Broward College, '03

University of Miami

TEAM INFORMATION

Result

I EAM INFUKMATION	
2012 Overall Record	36-23
2012 Home Record	25-10
ACC Home Record	10-5
2012 Away Record	9-9
ACC Away Record	6-9
2012 Neutral Site Record	2-4
ACC Record/Finish	16-14/3rd (Coastal)
2012 Postseason Record	2-4
ACC Tournament	2-2
NCAA Coral Gables Regional	0-2

COACHING STAFF

Alma Mater

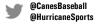
Head Coach	Jim Morris
Alma Mater	Elon, '73
Overall Record (Yrs.)	1,358-588-4 (31)
Record at UM (Yrs.)	854-321-3 (19)
Assistant Coach/Hitting	Gino DiMare
Alma Mater	Miami, '98
Assistant Coach/Pitching	J.D. Arteaga
Alma Mater	Miami, '02
Volunteer Coach	Lou Palmisano

Director of Operations Associate Athletic TrainerRobert "G.M." McDaniel
Kenny Johnson

ATHLETICS COMMUNICATIONS

Assistant Director of Communications / Baseball
Camron Ghorbi c.ghorbi@miami.edu
Office (305) 284-3230
Cell 786) 877-7329





Miami, Fla. | Florida Christian





^{*} indicates Atlantic Coast Conference game

3 JIM MORRIS 2001, 1999 & 1994 COACH OF THE YEAR • 2008 ACC COACH OF THE YEAR



In his 20th season at Miami, no other program nor head coach, has qualified for the College World Series as much as Morris and his Hurricanes. Miami, which has qualified for the Tournament an NCAA-record NCAA 40 consecutive years, has made it to Omaha in 11 of Morris' 19 seasons in Coral Gables. Morris set an NCAA record for guiding a program to the CWS in each of his first six years at UM. In addition, Morris won a record 13 consecutive NCAA Regionals from 1994-2006.

- Morris has directed the Hurricanes to a 854-321-3 (.710) mark since arriving in 1994. Including his 12 seasons at Georgia Tech (1982-93), Morris has forged a 1,358-588-4 (.697) Division I record in 31 years as a head coach. Overall, Morris has been the head coach at the collegiate level for 34 seasons, spending the first four at DeKalb (Ga.) C.C. (now Georgia Perimeter College) from 1976-79, and has recorded a 1,489-629-4 (,706) mark
- In addition to carrying on Miami's great baseball reputation in the last 19 years, Morris personally led the charge in the construction of Alex Rodriguez Park, and logged hundreds of hours raising funds for the stadium project.

MORRIS IS A REGIONAL REGULAR

- Jim Morris earned his 28th consecutive NCAA regional bid in 2012 when he guided the Canes to one of 16 host sites for the first round of the postseason. He has led Miami to a regional in each of his 19 seasons (1994-2012), winning 15 of his last 19 appearances. The 13 consecutive regional championships (94-06) was an NCAA record. He also went to nine straight regionals from 1985-93 with Georgia Tech. Additionally, Miami has advanced to nine Super Regionals under Morris.
- Affectionately known as "3" by those surrounding the UM program, Morris led the 2012 Hurricanes to their 40th-straight NCAA Tournament. Five players from the 2012 team were selected in last year's Major League Baseball Draft: E.J. Encinosa, Eric Erickson, Steven Ewing, Peter O'Brien and Stephen Perez.

MORRIS IN 35th SEASON AS A COLLEGE COACH

- Morris currently has a 1,358-588-4 (.697) record at the Division I level. As a head coach overall, he has compiled a 1,489-629-4 (.706) record over 30-plus years.
- Jim Morris notched his milestone 1,000th win against his former school, Georgia Tech, with a 16-13 win on April 4, 2004. Thirteen days later, he notched win No. 500 at Miami with a 7-3 win against Florida State on April 17. Morris' 1,000th win as a head coach, including four years at DeKalb Junior College, came in a 5-3 win over Northeastern on March 23, 2001.
- Morris entered 2013 as the fifth-winningest active coach in Division I baseball history with 1,354 wins. His impressive win total ranks him No. 12 all-time for any coach, regardless of division.



JIM MORRIS MAKING HISTORY

- The only coach in NCAA history to take a school to the College World Series in each of his first six years at a program. Morris has gone to Omaha with Miami in 11 of 18 seasons and led the Canes to straight NCAA Regional Championships, an NCAA record
- Named National Coach of the Year five times while at Miami by Baseball America in 1994 and by the ABCA and Collegiate Baseball in 1999 and 2001.

HONORS AND AWARDS

2008 Atlantic Coast Conference Coach of the Year

2006 Federal Bureau of Investigation (FBI) Citizens Academy

2005 Recipient of the Iron Arrow - The highest honor bestowed upon a

person by the University of Miami

2005 Elected to Orange Bowl Committee Board

2004 Golden Key Honor Society
 2003 Inducted into the University of Miami Athletics Hall of Fame

2001 College World Series Champion

2001 Collegiate Baseball National Coach of the Year 2001 ABCA National and Regional Coach of the Year

1999 College World Series Champion 1999 Collegiate Baseball National Coach of the Year

1999 ABCA National and Regional Coach of the Year

1999 Inducted into Georgia Tech Athletics Hall of Fame 1998 ABCA Atlantic Region Coach of the Year

1997 ABCA Atlantic Region Coach of the Year

1996-2001 NCAA Rules Committee Member

1994 Baseball America National Coach of the



HURRICANES REMAIN UNDEFEATED

- The Hurricanes overcame the odds with a 5-4 win in Boca Raton Wednesday night. Down 4-2 to FAU in the eighth, a two-run homer from freshman David Thompson helped force extras, where Brad Fieger's RBI single won it in the top of the11th.
- With their dramatic win over FAU, the Hurricanes opened the season a perfect 4-0 for the second consecutive year.
- Wednesday's game marked the first extra-inning game for Miami in 2013, whose last extended game came against Florida State in April 2012 · lost on a single in the bottom of the 10th.

HOME SWEET HOME

- Miami opens up a five-game homestand Friday when visiting Milwaukee arrives for a weekend series. The Hurricanes play midweek games with Saint Thomas (Feb. 26) and Barry (Feb. 27) before departing for Florida Thursday, Feb. 28.
- 31 of Miami's remaining 49 games will be played inside the friendly confines of Alex Rodriguez Park at Mark Light Field.
- The Hurricanes finished 2012 with a home record of 25-10 (.714), including a 10-5 mark in conference play.

STARTING OFF STRONG

- Despite missing two top arms due to injury (Eric Whaley and Bryan Radziewski), the Hurricanes starters put on an impressive showing in their opening series with Rutgers.
- LHP Chris Diaz, RHP Javi Salas and LHP Andrew Suarez combined for 17 innings in three starts, and did not allow any earned runs. Miami will use the same rotation against UWM.
- Diaz and Salas each allowed one unearned run in the Opening Day doubleheader, while Suarez, making his first career start as a Hurricane in Sunday's series finale, allowed zero runs in a 7-0 shutout win.

'13 RECRUITING CLASS IMPRESSES

- The Canes' incoming class was rated among the top groups nationwide by multiple publications, earning the first top 10 distinction from Baseball America since 2006 (No. 10) and coming in at No. 9 overall according to Collegiate Baseball.
- Thomas Woodrey made his first career start against FAU, going 4.2 innings. He allowed three runs and struck out five.
- David Thompson hit the first homerun of the Hurricanes' season to help force extras against FAU, while Alex Hernandez extended his hitting streak to four straight games.
- Eight Hurricanes made their debuts in the sweep of Rutgers, while four new Canes recorded their first career hits: Ricky Eusebio, Hernandez, Grant Heyman, Brandon Lopez and Thompson.

SCOUTING THE PANTHERS

- Milwaukee was picked to finish second in the 2013 Horizon League preseason baseball poll behind Valparaiso - who was selected as the favorite in a ballot of conference coaches.
- The Panthers (2-2) split a four-game opening set on the road at New Mexico State, a team receiving votes in many collegiate baseball preseason polls.
- Milwaukee returns seven of their nine starters from the 2012 season, including reigning Horizon League Player of the Week Will Fadness (.333 AVG, two homeruns, 10 RBI's)

OPENING DAY RESULTS Jim Morris Era

2013	Rutgers	W, 5-4
2012	Rutgers	W, 6-2
2011	Rutgers	W, 2-1
2010	Rutgers	W, 12-1
2009	Rutgers	W, 6-1
2008	Cincinnati	W, 3-1
2007	Mercer	L, 5-6
2006	FIU	W, 17-3
2005	FIU	W, 7-0
2004	Florida	L, 0-3
2003	FIU	W, 12-7
2002	Tennessee	W, 5-4
2001	Florida Atlantic	W, 9-3
2000	Lynn	W, 5-4
1999	Barry	W, 8-3
1998	Barry	W, 9-0
1997	Hawai'i	L, 2-3
1996	Barry	W, 25-0
1995	Florida Atlantic	W, 5-2
1994	Barry	W, 8-0

OPENING DAY STARTERS

Past Five Seasons

2013	Chris Diaz vs. Rutgers (W)
2012	Eric Erickson vs. Rutgers (W)
2011	Bryan Radziewski vs. Rutgers (ND)
2010	Eric Erickson vs. Rutgers (W)
2009	Chris Hernandez vs. Rutgers (W)

The Hurricanes in 2013

Overall	4-0
ACC Record	0-0
Home	3-0
Away	1-0
Neutral	0-0
Day	2-0
Night	2-0
vs. Left-hander	2-0
vs. Right-hander	2-0
In February	4-0
In March	0-0
In April	0-0
In May	_ 0-0
In June	0-0
On Monday	0-0
On Tuesday	1-0
On Wednesday	0-0
On Thursday	0-0
On Friday	0-0
On Saturday	2-0
On Sunday	1-0
1-Run games	2-0
2-Run games	0-0
3-Run games	1-0
4-Run games	0-0
5+ Run games	1-0
In Extra Innings	1-0
Shutouts	1-0
Game 1 of a series	1-0
Game 2 of a series	1-0
Game 3 of a series	1-0

STARTING NINE... 1B SS 3B LF C.F RF 10 19 51 27 8 36 22 40 19 7 51 27 9 36 2 30 10 9 36 2 19 7 51 27 43 10 19 51 27 36 2

В	ATT	ING	ORDE	R				
1	2	3	4	5	6	7	8	9
9	7	2	19	36	10	27	8	51
9	7	2	19	36	10	27	51	40
9	7	2	19	36	10	27	51	24
9	7	2	19	36	10	27	8	51
1								

GA	GAMEWINNING HITS/RBI						
Date	Opponent	Player	Hit	lnn.	Final		
2/16	Rutgers	Kennedy	1B	B-9	5-4		
2/16	Rutgers	Carey	3B	B-1	4-1		
2/17	Rutgers	Mack	G/0	B-3	7-0		
2/20	FAU	Fieger	1B	T-11	5-4		

ACTIVE HITTING STREAKS...

Player	Date Started
Hernandez	2/16 (G1)
San Juan	2/16 (G1)
Palmer	2/16 (G2)
Mack	2/16 (G2)
Fieger	2/16 (G2)
	Hernandez San Juan Palmer Mack

ACC NOTABLES...

Team Fielding:	.987	ACC Rank: 1st
Team ERA:	1.50	ACC Rank: 2nd
Team Batting:	.304 AVG	ACC Rank: 4th
David Thompso	n: 7 RBI's	ACC Rank: T-4th

MIAMI BASEBALL MEDIA POLICIES

Releases Available via Email

Media members interested in receiving Miami baseball releases via email should send requests to **Camron Ghorbi** (c.ghorbi@ miami.edu)

Regular Season Media Availability

Players and coaches will be made available to the media each week of the regular season. Details on the availability, including players and coaches available, will be sent out in advance.

Game Day Media Policies

Working media will be welcomed to the Alex Rodriguez Park at Mark Light Field press box.

- State newspapers by circulation, wire services, national publications, newspapers from opponent's area and student newspapers from UM and opposing schools.
- 2. Other daily newspapers.
- Radio and TV personnel not broadcasting, but considering reporting.
- 4. Non-daily newspapers







2013 University of Miami Baseball Rutgers University at Miami Hurricanes (Game 1) Feb 16, 2013 at Coral Gables, Fla. (Alex Rodriguez Park)

Rutgers University 4 (0-1)

Miami Hurricanes 5 (1-0)

Player	ab	r	h	rbi	bb	so	ро	а	lob	Player	ab	r	h	rbi	bb	so	ро	а	lob
SWEENEY, Pat ss	4	0	0	0	0	0	2	2	1	Palmer, Tyler rf	1	0	0	0	0	1	3	0	0
FAVATELLA, Nick 2b	4	0	1	0	0	2	1	3	1	Hernandez, Alex 2b	3	1	1	1	0	0	0	4	0
O'GRADY, Brian cf	3	1	1	0	1	0	1	0	0	Mack, Chantz dh	4	0	0	0	0	3	0	0	1
MELILLO, Jeff c	4	1	1	1	0	0	8	3	1	Thompson, David 1b	3	0	1	2	0	1	11	1	1
COSTELLO, Ross 3b	4	0	0	0	0	1	1	1	0	Barr, Chris 1b	0	1	0	0	1	0	2	0	0
JENNINGS, John 3b	0	0	0	0	0	0	0	0	0	Carey, Dale cf	3	1	1	0	1	0	0	0	0
ZAVALA, Steve rf	3	2	0	0	1	1	1	0	0	San Juan, Alex c	3	0	1	0	0	0	6	2	0
LAW, Charlie dh	4	0	2	1	0	2	0	0	0	Fleger, Brad 3b	3	0	0	0	0	2	1	3	0
TIETZ, Matt pr	0	0	0	0	0	0	0	0	0	Broad, Michael If	2	1	0	0	0	0	1	0	1
HOERMANN, BIII 1b	3	0	1	0	1	1	10	0	1	Eusebio, Ricky If	0	0	0	0	0	0	0	0	0
ZARRILLO, Vinny If	4	0	3	1	0	0	1	0	1	Kennedy, Garrett ph	1	0	1	1	0	0	0	0	0
SMOROL, Rob p	0	0	0	0	0	0	0	0	0	Lopez, Brandon ss	2	1	2	0	1	0	3	3	0
ROE, Nathaniel p	0	0	0	0	0	0	0	2	0	Diaz, Chris p	0	0	0	0	0	0	0	1	0
CORSI, Rob p	0	0	0	0	0	0	0	0	0	Nedeljkovic,Eric p	0	0	0	0	0	0	0	0	0
LASKY, Charlie p	0	0	0	0	0	0	0	1	0	Salcines, Aj p	0	0	0	0	0	0	0	0	0
Totals	33	4	9	3	3	7	25	12	5	Totals	25	5	7	4	3	7	27	14	5

Score by Innings Rutgers University 0 0 0 0 1 0 0 0 3 **4 9 1** 0 0 0 0 0 3 0 0 2 **5 7 2** Miami Hurricanes

E - ZARRILLO(1); Hernandez,A(1); Salcines,A(1). DP - Miami 2. LOB - Rutgers 5; Miami 5. 2B - O'GRADY(1); MELILLO(1); Carey,D(1). HBP - Palmer,T; Fleger,B; Broad,M. SH - Palmer,T 2(2); Hernandez,A(1); San Juan,A(1). SB - Hernandez,A(1). CS - FAVATELLA(1); TIETZ(1); Thompson,D(1).

Pitches/strikes: SMOROL 91/53: ROE 25/19: CORSI 11/2: LASKY 7/4: Diaz.C 84/50: Nedellkovic 27/17: Salcines.A 36/19.

Rutgers University	ip	h	r	er	bb	so	ab	bf	np
SMOROL, Rob	6.0	3	3	3	1	6	17	22	91
OE, Nathaniel	1.2	3	0	0	0	1	6	7	25
CORSI, Rob	0.1	0	2	1	2	0	1	3	11
ASKV Charlin	0.1	1	Λ	0	0	0	- 1	2	7

Win - Salcines, A (1-0). Loss - CORSI (0-1). Save - None.

WP - SMOROL(1). HBP - by SMOROL (Palmer, T); by SMOROL (Broad, M); by LASKY (Fieger, B). BK - CORSI(1).

Umpires - HP: Randolph Harvey 1B: Rick Darby 3B: Rob Healey Start: 2:07 p.m. Time: 2:52 Attendance: 2787 Weather: 73, mostly cloudy

CORSI faced 2 batters in the 9th

2013 University of Miami Baseball Rutgers University at Miami Hurricanes (Game 2) Feb 16, 2013 at Coral Gables, Fla. (Alex Rodriguez Park)

Rutgers University 1 (0-2)

Miami Hurricanes 4 (2-0)

Player	ab	r	h	rbi	bb	so	po	а	lob	Player	ab	r	h	rbi	bb	so	po	а	lol
SWEENEY, Pat ss	3	0	1	0	0	1	1	1	0	Palmer,Tyler If	4	0	1	0	0	1	2	0	2
FAVATELLA, Nick 2b	3	0	0	0	0	1	3	2	1	Eusebio, Ricky If	0	0	0	0	0	0	0	0	C
O'GRADY, Brian cf	3	0	0	0	0	1	2	0	3	Hernandez, Alex 2b	3	1	1	0	1	0	0	0	4
MELILLO, Jeff c	2	0	0	0	1	1	4	2	0	Mack, Chantz rf	3	1	1	0	0	1	2	0	С
ZAVALA, Steve rf	3	0	1	0	0	0	2	0	0	Thompson, David 1b	3	1	1	2	0	0	9	0	С
LAW, Charlie dh	2	0	0	0	0	1	0	0	0	Barr, Chris 1b	0	0	0	0	0	0	2	1	С
HOERMANN, Bill 1b	3	0	0	0	0	0	5	1	1	Carey, Dale cf	3	0	1	1	0	0	1	0	С
JENNINGS, John 3b	2	0	0	0	0	0	0	2	2	San Juan, Alex dh	3	1	2	0	0	1	0	0	1
CLEMENTE, Lou ph	1	0	0	0	0	0	0	0	0	Fieger, Brad 3b	2	0	1	1	0	0	0	3	C
ZARRILLO, Vinny If	3	1	2	0	0	0	0	0	0	Lopez, Brandon ss	3	0	1	0	0	1	0	3	С
GEBLER, Tyler p	0	0	0	0	0	0	1	1	0	Kennedy,Garrett c	1	0	1	0	2	0	4	0	С
YOUNG, Jon p	0	0	0	0	0	0	0	0	0	Salas, Javi p	0	0	0	0	0	0	0	4	С
LASKY, Charlie p	0	0	0	0	0	0	0	0	0	Woodrey, Thomas p	0	0	0	0	0	0	1	0	С
Totals	25	1	4	0	1	5	18	9	7	Totals	25	4	10	4	3	4	21	11	7

Score by Innings 0 0 0 0 1 0 0 1 4 1 2 0 0 0 1 1 X 4 10 0 Rutgers University Miami Hurricanes

E - SWEENEY. LOB - Rutgers 7; Miami 7, 2B - ZARRILLO; Hernandez,A; Mack,C; Thompson,D; San Juan,A, 3B - Carey,D. HBP - FAVATELLA; LAW. SH - SWEENEY, SF - Fleger,B, SB - Lopez,B, CS - Palmer,T; Hernandez,A.

Rutgers University	ip	h	r	er	bb	so	ab	bf	np	Miami Hurricanes	ip	h	r	er	bb	so	ab	bf	r
GEBLER, Tyler	5.0	8	3	3	2	3	21	23	83	Salas, Javi	6.0	4	1	0	1	4	21	25	- 8
YOUNG, Jon	0.1	2	1	1	0	0	2	3	15	Woodrey, Thomas	1.0	0	0	0	0	1	4	4	:
LASKY, Charlie	0.2	0	0	0	1	1	2	3	16										

Win - Salas, J (1-0). Loss - GEBLER (0-1). Save - Woodrey, T (1).

WP - YOUNG; Woodrey, T. HBP - by Salas, J (FAVATELLA); by Salas, J (LAW). PB - Kennedy, G. Pitches/strikes: GEBLER 83/53; YOUNG 15/9; LASKY 16/9; Salas, J 87/56; Woodrey, T 23/14.

Umpires - HP: Rick Darby 1B: Rob Healey 3B: Randolph Harvey Start: 7:05 p.m Time: 2:07 Attendance: 2981

2013 University of Miami Baseball Rutgers University at Miami Hurricanes Feb 17, 2013 at Coral Gables, Fla. (Alex Rodriguez Park)

Rutgers University 0 (0-3)

Miami Hurricanes 7 (3-0)

Player	ab	r	h	rbi	bb	so	ро	а	lob	Player	ab	r	h	rbi	bb	so	ро	а	lob
SWEENEY, Pat ss	4	0	1	0	0	1	0	1	0	Palmer,T If	3	1	1	0	0	0	1	0	0
TIETZ, Matt ss	0	0	0	0	0	0	0	0	0	Eusebio,R If/cf	1	0	1	0	0	0	0	0	0
DEVISH, R.J. c	0	0	0	0	0	0	0	0	0	Hernandez, A 2b	2	1	1	0	1	0	1	1	2
FAVATELLA, Nick 2b	4	0	2	0	0	0	1	3	1	Lawroski, J 2b	1	0	0	0	0	1	1	2	0
O'GRADY, Brian cf	3	0	0	0	1	1	2	0	0	Mack,C rf	4	1	2	1	0	1	1	0	0
MELILLO, Jeff c	3	0	0	0	1	1	4	2	1	Broad,M rf/lf	1	0	1	0	0	0	0	0	0
ZARRILLO, Vinny If	4	0	1	0	0	0	3	0	2	Thompson,D 1b	3	1	0	1	1	0	6	0	0
ZAVALA, Steve rf	4	0	2	0	0	0	1	0	1	Barr,C 1b	1	0	0	0	0	1	3	0	0
HOERMANN, BIII 1b	3	0	0	0	0	2	11	0	2	Carey,D cf/rf	4	1	1	1	0	0	5	0	2
STEIDL, Evan 1b	1	0	0	0	0	0	0	0	0	San Juan, A c	2	2	1	1	0	0	6	0	3
CLEMENTE, Lou dh	3	0	0	0	0	0	0	0	0	Kennedy,G c	0	0	0	0	0	0	0	0	0
JENNINGS, John 3b	3	0	1	0	0	1	0	4	0	Fieger,B 3b	4	0	2	1	0	0	1	2	0
LAW, Charlie p	0	0	0	0	0	0	0	3	0	Lopez,B ss	4	0	0	0	0	2	2	4	2
McCUE, Slater p	0	0	0	0	0	0	0	0	0	Heyman,G dh	4	0	1	1	0	0	0	0	1
BREY, Howie p	0	0	0	0	0	0	0	0	0	Suarez, A p	0	0	0	0	0	0	0	3	0
SHUTTLE, Reed p	0	0	0	0	0	0	0	0	0	Kossak,V p	0	0	0	0	0	0	0	0	0
Totals	32	0	7	0	2	6	22	13	7	Frank Grandinette p	0	0	0	0	0	0	0	1	0
										Totals	34	7	11	6	2	5	27	13	10

Rutgers University 0 0 0 0 0 0 0 0 0 0 **0 7 3**Miami Hurricanes 0 0 2 1 1 0 3 0 X **7 11 0**

E - SWEENEY(1); JENNINGS 2(2), DP - Miami 2, LOB - Rutgers 7; Miami 10, 2B - FAVATELLA; Fieger,B(1), HBP - Hernandez,A; San Juan,A, SH - Palmer,T(1); Carey,D(1), SF - San Juan,A(1), CS - Hernandez,A(1),

Rutgers University	ip	h	r	er	bb	so	ab	bf	np
LAW, Charlie	6.0	6	4	4	2	2	22	29	96
McCUE, Slater	0.1	3	3	2	0	1	5	5	23
BREY, Howie	0.2	0	0	0	0	0	2	2	5
SHUTTLE, Reed	1.0	2	0	0	0	2	5	5	20

Frank Grandinette

Win - Suarez,A (1-0). Loss - LAW (0-1). Save - None.

WP - LAW 2(2); McCUE(1). HBP - by LAW (San Juan,A); by LAW (Hernandez,A). Pitches/strikes: LAW 96/60; McCUE 23/15; BREY 5/3: SHUTTLE 20/14: Suarez.A 79/50: Kossak.V 48/30: Gradinette 5/5.

Umpires - HP: Rob Healey 1B: Randolph Harvey 3B: Rick Darby Start: 1:00 p.m. Time: 2:28 Attendance: 2795

2013 University of Miami Baseball Miami Hurricanes at Florida Atlantic Feb 20, 2013 at Boca Raton, FL (FAU Stadium)

Miami Hurricanes 5 (4-0)

Florida Atlantic 4 (3-1)

Plaver	ab	r	h	rbi	bb	so	no	а	lob	Player	ab	r	h	rbi	bb	so	ро	а	lob
Tyler Palmer If	5	2	1	0	0	1	5	0	1	Pittman cf	4	0	1	1	0	2	4	0	1
Alex Hernandez 2b	5	0	1	0	0	0	2	2	0	Jimenez ph/cf	2	0	1	0	0	0	2	0	2
Chantz Mack rf	5	1	1	1	0	2	3	0	0	Meyer dh	6	0	2	0	0	0	0	0	3
David Thompson 1b	3	1	1	2	2	1	10	0	0	Nelson 1b	5	1	1	0	1	2	9	0	0
Chris Barr pr/1b	0	1	0	0	0	0	1	0	0	Buckley pr	0	0	0	0	0	0	0	0	0
Dale Carey cf	5	0	0	0	0	0	2	0	0	Rocklein If	6	1	3	2	0	2	1	0	0
Alex San Juan c	5	0	1	0	0	2	10	2	1	Keller rf	6	0	1	0	0	1	3	2	3
Brad Fieger 3b	5	0	2	1	0	2	0	1	0	Spano c	4	0	0	0	1	2	11	0	0
Michael Broad dh	5	0	3	0	0	1	0	0	1	Santiago 3b	5	2	2	0	0	0	0	1	3
Brandon Lopez ss	3	0	0	0	1	1	0	5	3	Morales ss	4	0	3	0	0	1	1	4	0
Thomas Woodrey p	0	0	0	0	0	0	0	0	0	Murrell 2b	3	0	1	1	1	0	2	5	1
Vince Kossak p	0	0	0	0	0	0	0	0	0	Rhodes p	0	0	0	0	0	0	0	0	0
Frank Grandinette p	0	0	0	0	0	0	0	1	0	Sylvestri p	0	0	0	0	0	0	0	0	0
Aj Salcines p	0	0	0	0	0	0	0	0	0	Logan p	0	0	0	0	0	0	0	0	0
Eric Nedeljkovic p	0	0	0	0	0	0	0	0	0	Adams p	0	0	0	0	0	0	0	0	0
Totals	41	5	10	4	3	10	33	11	6	Tornabene p	0	0	0	0	0	0	0	0	0
										Totals	45	4	15	4	3	10	33	12	13

Score by Innings 0 0 0 0 0 0 2 0 2 0 0 1 **5 10 0** 0 1 0 0 2 1 0 0 0 0 0 **4 15 1**

E - Morales(2). DP - UM 2; FAU 2. LOB - UM 6; FAU 13. 2B - T Palmer; C Mack; Jimenez(1). HR - D Thompson; Rocklein(1) HBP - Murrell SH - Morales(1)

 Miami Hurricanes
 ip
 h
 r
 r
 te b
 so
 ab
 b
 p
 n

 Thomas Woodrey
 4.2
 7
 3
 3
 1
 5
 20
 22
 84

 Vince Kossak
 1.1
 3
 1
 0
 0
 1
 6
 18

 Frank Grandinette
 1.0
 0
 0
 0
 0
 4
 4
 13

 Aj Salcines
 1.2
 3
 0
 0
 1
 2
 8
 10

 Eric Nedeljkovic
 2.1
 1
 0
 0
 1
 2
 7
 8
 3

 ip
 h
 r
 er
 bs
 so
 ab
 bf
 np

 5.1
 6
 2
 2
 1
 4
 20
 21
 83

 2.0
 1
 1
 2
 7
 8
 46

 0.1
 0
 0
 0
 1
 1
 1
 1
 6

 2.1
 2
 1
 1
 0
 2
 9
 9
 43

 1.0
 2
 1
 1
 1
 1
 4
 5
 27
 Florida Atlantic Sylvestri Tornabene

Win - Nedeljkovic (1-0). Loss - Tornabene (0-1). Save - None.

WP - Sylvestri(1). HBP - by A Salcines (Murrell). Pitches/strikes: T Woodrey 84/51; V Kossak 18/11; Gradinette
13/9; A Salcines 44/25; Nedeljkovic 38/23; Rhodes 83/54; Sylvestri 46/28; Logan 6/4; Adams 43/25; Tornabene 27/14.

Umpires - HP: Lostaglio 1B: Salizar 3B: Mode Start: 6:30 pm Time: 3:53 Attendance: 1074 Weather: 75 ENE@8 Mostly Sunny

PITCHER PROFILES

31 • SAM ABRAMS

RHP

• R/R • 5-9 • 160 • So. • Miami, Fla.

- · Returns to the team after a one-year hiatus
- Saw action in seven games as a freshman in 2011, tossing 9.2 innings over the season
- Gives the team a different look out of the bullpen with a sidearm delivery
- Local product, who carried a perfect 4.0 Grade Point Average (GPA) at nearby Killian High School

CAREER STATISTICS

										B/AVG
2011	3.72	0-0	7	9.2	9	5	4	4	5	.243

CAREER HIGHS

Innings: 3.2 (March 4, 2011 vs. Florida)

Hits: 2, four times

Earned Runs: 4 (March 26, 2011 vs. Georgia Tech)

Strikeouts: 2 (March 4, 2011 vs. Florida)

18 • CHRIS DIAZ

LHP

- L/L 6-0 195 So. Florida City, Fla.
- Served as one of the team's key arms out of the bullpen in his first year as a Hurricane, registering 23 appearances
- Started 2013 Opening Day, going a career-best six innings
- . Went three innings in his first career start against Florida Atlantic, striking out two batters in three scoreless frames

YEAR-BY-YEAR STATISTICS

YEAR	ERA	W-L	APP	IP	Н	R	ER	BB	SO	B/AVG
2013	0.00	1-0	1	6.0	5	1	0	1	5	.238
2012	4.18	2-1	23	32.1	35	17	15	13	20	B/AVG .238 .287
CAREER	3.52	3-1	24	38.1	40	18	15	14	25	

CAREER HIGHS

Innings: 6.0 (Feb. 16, 2013 vs. Rutgers) Hits: 8 (March 13, 2012 vs. Illinois State) Earned Runs: 4 (March 13, 2012 vs. Illinois State) Strikeouts: 5 (Feb. 16, 2013 vs. Rutgers)

4 • ALEX FERNANDEZ

RHP

- R/R 5-9 180 So. Southwest Ranches, Fla.
- Makes the permanent move to the mound after serving as both a pitcher and infielder as a freshman in 2012
- Registered nine appearances on the hill in 2012, finishing with a 2-0 record and a 2.84 ERA
- · Struck out four batters across 6.1 combined innings of relief, allowing two earned runs on the year
- · Registered at-bats in eight different games, finishing the year with two RBI's

CAREER STATISTICS

YEAR	ERA	W-L	APP	ΙP	Н	R	ER	BB	SO	B/AVG
2012	2.84	2-0	9	6.1	7	2	2	5	4	.318

CAREER HIGHS

Innings: 1.1 (April 20, 2012 vs. Florida State)

Hits: 2, two times Earned Runs: 1, two times Strikeouts: 1, four times

55 FRANK GRANDINETTE RHP

- R/R 6-0 190 Fr. Orlando, Fla.
- Three year letter winner at Boone High School (2010-12)
- · His senior season he was 10-1 with 53 strikeouts, to go along with a 0.74 ERA

CARFER STATISTICS

YEAR	ERA									B/AVG
2013	0.00	0.0	2	2.0	2	0	0	0	0	.286

28 • JACE HERRERA

• R/R • 6-4 • 210 • R-Fr. • Apopka, Fla.

- Five-year letterman at Wekiva High (2007-2011)
- Selected by the Red Sox in the 36th round of the 2011 Draft
- Missed 2012 while recovering from Tommy John surgery
- Chosen as the FACA District 10 Class 6A Player of the Year as a senior at Wekiya

45 • VINCE KOSSAK

- R/R 6-0 186 Sr. Lake Worth, Fla.
- Transferred to Miami in 2012 from Palm Beach State College
- Served as one of the team's primary long relievers in 2012, finishing with 11.1 innings pitched across eight appearances
- Pitched in the team's series opener against Georgia Tech after a lightning delay, setting a career-high with three innings pitched

VEAR-RY-VEAR STATISTICS

TEAN-DI-TEAN STATISTICS												
YEAR	ERA	W-L	APP	IP	Н	R	ER	BB	SO	B/AVG		
2013	0.00	0-0	2	4.1	4	1	1	1	4	.250		
2012	7.71	0-0	8	11.2	12	10	10	5	7	.255		
CAREER	6.19	0-0	10	16.0	16	11	11	6	11			

CAREER HIGHS

Innings: 3.0, twice Hits: 3, twice Earned Runs: 3, three times Strikeouts: 3, twice



• R/R • 6-0 • 175 • Sr. • Folsom, Calif.

- Transferred to Miami in 2012 after spending two seasons at Sierra College in his native California
- Served as one of the team's key relievers out of the bullpen in 2012, splitting late-season closer duties
- Allowed only five runs all of 2012, the fewest among bullner
- Registered the second-lowest ERA among relievers at 1.78

YEAR-BY-YEAR STATISTICS

YEAR	ERA	W-L	APP	IP	Н	R	ER	BB	SO	B/AVG
2013	0.00	1-0	2	4.1	2	0	0	1	4	.143
2012	1.78	0-1	29	25.1	27	10	5	6	18	.284
CAREER	1.52	1-1	31	29.2	29	10	5	7	22	

CARFER HIGHS

Innings: 2.1 (Feb. 20, 2013 vs. FAU) Hits: 3 (May 23, 2012 vs. NC State) Earned Runs: 1, five times

Strikenuts: 3 (Feb. 22, 2012 vs. Florida Gulf Coast)

34 • RYAN OTERO

- R/R 6-3 185 R-Fr. Coral Gables, Fla.
- · Redshirted in 2012
- Attended Ransom Everglades School in nearby Coconut Grove and played under coach Pete Perez
- During his senior season, batted .426 with four home runs, 31 RBI and six stolen bases

77 • BRYAN RADZIEWSKI

- L/L 5-10 195 Jr. Miami, Fla.
- · Recorded five starts before missing the rest of 2012 to seasonending shoulder surgery
- Expected to miss the opening of the 2013 season as he finishes rehab process
- In 2011, named to the Baseball America Freshman All-America Second Team

CAREER STATISTICS

RHP

RHP

YEAR	ERA	W-L	GS	IP	Н	R	ER	BB	SO	B/AVG
2012	3.08	2-0	5	26.1	24	10	9	14	21	.250
2011	3.35	9-2	16	91.1	87	48	34	37	92	.252

CAREER 3.30 11-2 21 117.2 111 58 43 51 113

CAREER HIGHS

Innings: 7.0. five times Hits: 9, two times Earned Runs: 5, two times

Strikeouts: 10 (March 18, 2011 vs. Wake Forest)

22 • JAVI SALAS

RHP

LHP

- R/R 6-4 227 Jr. Coral Gables, Fla.
- Served as a starter for the final four midweek match-ups of the regular season in 2012
- Earned his first win of 2013 with a six-inning showing against Rutaers
- Made 19 appearances as a sophomore, including five starts
- · Registered the only double-digit strikeout performance of the year in 2012, a 10-punchout gem against FAU

CAREER STATISTICS

YEAR	ERA	W-L	APP	IP	Н	R	ER	BB	SO	B/AVG
2013	0.00	1-0	1	6.0	4	- 1	0	1	5	.190
2012	3.21	6-3	19	47.2	48	26	17	16	48	.261
2011	5.59	0-2	21	29.0	31	22	18	8	13	.279
CARFFE	3.81	7-5	41	82 2	83	49	35	25	66	

CAREER HIGHS

Innings: 6.2 (April 18, 2012 vs Stetson) Hits: 7 (April 18, 2012 vs. Stetson) Earned Runs: 4 (May 27, 2012 vs. Georgia Tech)

Strikeouts: 10 (April 24, 2012 vs. Florida Atlantic)



• L/L • 6-0 • 202 • Jr. • Miami, Fla

2013 Preseason All-America Third Team (NCBWA) 2013 NCBWA Stopper of the Year Watch List

- Named 2012 Team MVP after a dominant sophomore season
- Ranked second on the team with seven saves in 2012
- Tied for the Atlantic Coast Conference lead in appearances (39)
- Registered the lowest ERA on the entire pitching staff (1.40)

CAREER STATISTICS

RHP

YEAR	ERA	W-L	APP	IP	Н	R	ER	BB	SO	B/AVG
2013	6.75	1-0	2	2.2	6	3	2	3	2	.462
2012	1.40	3-0	39	38.2	26	10	6	11	44	.193
2011	5.27	1-0	18	27.1	33	18	16	13	27	.306

CAREER 3.15 5-0 59 68.2 65 31 24 27

CAREER HIGHS

Innings: 4.0 (March 23, 2011 vs. Florida Gulf Coast) Hits: 4 (May 6 2011 vs. Hofstra)

Earned Runs: 3, three times

PITCHER PROFILES

32 • ADAM SARGENT

RHP

5-11 • 180 • Jr. • Miami, Fla.

- Served as one of the team's most reliable relievers in 2012. finishing with a 2.81 ERA in 27 appearances
- · Allowed only eight earned runs in 25.2 innings on the hill
- After allowing runs in his first two appearances, went 9.1 innings spanning 10 appearances where he did not allow an earned run
- Pitched in both of the team's NCAA Tournament games, throwing 1.2 combined scoreless innings with two strikeouts

AREER STATISTICS

OVIILLI			,,,							
YEAR	ERA	W-L	APP	IP	Н	R	ER	BB	SO	B/AVG
2012	2.81	0-2	27	25.2	28	11	8	13	24	.267
YEAR 2012 2011										.227
CAREER	3.69	2-4	56	56.1	53	27	23	28	49	

CAREER HIGHS


nnings: 3.0 (Feb 24, 2011 vs. Appalachian State) Hits: 5 (April 30, 2012 vs. Virginia) Earned Runs: 4 (April 13, 2011 vs. Barry) Strikeouts: 3, four times

47 • ENRIQUE SOSA

RHP

5-9 • 180 • Fr. • Panama City, Panama

- Enrolled as a freshman before the start of the spring semester
- Attended Academia Interamericana de Panama in his native Panama City



30 • ANDREW SUAREZ

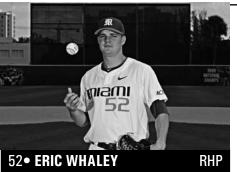
6-0 • 205 • So. • Miami, Fla.

- · Returns for 2013 after missing nearly his entire freshman campaign to season-ending shoulder surgery
- · Made his first career start against Rutgers, throwing five scoreless and earning his first win
- Started the team's game at Marlins Park in 2012, where he delivered three impressive innings in the stadium-opening exhibition
- Made only two appearances in the regular season
- Rates as the team's highest-drafted player after being selected by the Toronto Blue Jays in the ninth round of the 2011 MLB Draft out of nearby Christopher Columbus High School

CAREER STATISTICS													
YEAR	ERA	W-L	APP	IP	Н	R	ER	BB	SO	B/AVG			
2013	0.00	1-0	1	5.0	5	0	0	1	3	.263			
2012	19.29	0-0	2	2.1	6	5	5	1	1	.462			
CAREER	6.13	1-0	3	7.1	11	5	5	2	4				

CAREER HIGHS

Innings: 5.0 (Feb. 17, 2013 vs. Rutgers) Hits: 5 (Feb. 17, 2013 vs. Rutgers) Earned Runs: 3 (Feb. 29, 2012 vs. Florida Atlantic) Strikeouts: 3 (Feb. 17, 2013 vs. Rutgers)



6-3 • 190 • Sr. • Pompano Beach, Fla. 2012 All-ACC Championship Team

2012 Preseason All-America Third Team (Louisville Slugger)

- Served as a starter in the weekend rotation for the second consecutive season in 2012
- Led all starters with a 2.68 ERA, the third-lowest figure of any member of the pitching staff
- One of two pitchers named to the ACC All-Championship Team in 2012 after a stellar start against Wake Forest on May 25
- Delivered 12 quality starts on the year in 14 chances

CAREER STATISTICS

YEAR	ERA	W-L	GS	IP	Н	R	ER	BB	SO	B/AVG	
2012	2.68	4.4	14	90.2	95	37	27	20	63	.270	
2011	2.70	7-5	16	93.1	81	36	28	22	82	.233	
2010	4.28	5-1	4	48.1	46	27	23	17	51	.258	

CAREER HIGHS

Innings: 3.0 (Feb 24, 2011 vs. Appalachian State) Hits: 5 (April 30, 2012 vs. Virginia) Earned Runs: 4 (April 13, 2011 vs. Barry) Strikeouts: 3 four times

43 • THOMAS WOODREY

CAREER 3.02 16-10 34 232.1 222 100 78 59

6-3 • 190 • Fr. • Lighthouse Point, Fla.

- · Made his first career start against FAU (Feb. 20), allowing three earned runs over 4.2 innings of work
- Struck out five Owls batters and walked only one
- Four-year letterman at nearby Cardinal Gibbons
- Earned First-Team All-Broward recognition as a senior in 2012

CAREER STATISTICS

YEAR	ERA	W-L	APP	IP	Н	R	ER	BB	SO	B/AVG
2013	4.76	0.0	2	5.2	7	3	3	1	6	.292

CAREER HIGHS

Innings: 4.2 (Feb. 20, 2013 vs. FAU) Hits: 7 (Feb. 20, 2013 vs. FAU) Earned Runs: 3 (Feb. 20, 2013 vs. FAU) Strikeouts: 5 (Feb. 20, 2013 vs. FAU)



2012 Hurricanes Pitching Statistics

Category		ACC Rank
Team ERA	3.16	2
Opposing Average	.257	T-7
Batters Struck Out	448	7
Struck Out Looking	139	6
Saves	19	T-2
Runners Picked Off	14	T-4
Hits Allowed	515	7
Sac Bunts Allowed	50	11
Runs Allowed	243	3
Earned Runs Allowed	186	3
Walks Allowed	168	1
Homers Allowed	24	T-3
Triples Allowed	6	1
Wild Pitches	35	4
Balks	10	12

Key Losses - Pitching

Eric Erickson

- Drafted by the New York Yankees in 2012
- 2012 All-ACC Second Team selection
- Served as the team's Friday starter in 2012
- . Tied for team lead in starts with 16
- 8-6 record, 2.88 ERA, 97.0 innings pitched

Steven Ewing

LHP

- Drafted by the Seattle Mariners in 2012
- Finished with a 3.84 ERA in 16 starts
- · Served as the team's Sunday starter in
- 8-6 record, 2.88 ERA, 97.0 innings pitched

E.J. Encinosa

- . Drafted by the San Francisco Giants in
- . Ranked fourth on the team with 2.79 ERA
- · Served as the team's closer for most of the season, finishing with eight saves
- Recorded a .126 batting average against in 2012

Returning Statistics

Category		% from 2012
Wins	19	52.7%
Strikeouts	255	56.9%
Innings Pitched	311.2	58.8%
Saves	11	57.8%









HITTER PROFILES

17 • CHRIS BARR

1B/0F

- L/L 6-1 180 Fr. Royal Palm Beach, Fla.
- . Hit .405 with 30 stolen bases his senior year
- · Well-known for his glove and defensive prowess, he earned First Team All-Area distinction from the Palm Beach Post in 2012

CAREER STATISTICS

YEA	R AV	G GP	-GS	AB	Н	R	2B	3B	HR	RBI
201	R AV 3 .00	00	3-0	1	0		0	0	0	0

8 • MICHAEL BROAD

0F

- R/R 5-10 196 Sr. Fort Lauderdale, Fla.
- · Moved from the infield to the outfield for his senior season, where he figures to start in left field
- Belted four homeruns, including two grand slams, while adding 30 RBI's, good for fourth-most on the team in 2012


CARFER STATISTICS

OVIILLI	017	101100								
YEAR	AVG	GP-GS	AB	Н	R	2B	3B	HR	RBI	
2013	.500	3-2	8	4	1	0	0	0	0	
2012	.243	54-48	173	42	28	10	1	4	30	
2011	.248	39-32	125	31	20	8	2	3	21	
2012 2011 2010	.343	51-39	143	49	33	7	3	7	28	
CAREER	.281	147-121	449	126	82	25	6	14	80	

INDIVIDUAL GAME HIGHS

At-bats: 7 (April 3, 2011 vs. Boston College)

Runs: 3, two times Hits: 3. six times RBI: 5, two times



- R/R 6-2 184 Jr. Marietta, Ga.
- Saw action in every game but one in 2012, recording 58 starts during his sophomore season
- Recorded 214 at-bats and 58 hits, good for second-most on the team in both categories

CAREER STATISTICS

YEAR	AVG	GP-GS	AB	Н	R	2B	3B	HR	RBI	
2013	.200	4-4	15	3	2	1	1	0	2	
2012	.271	58-58	214	58	42	11	2	2	20	
2011	.271	GP-GS 4-4 58-58 58-44	155	42	30	8	0	1	24	
CAREER	.268	120-106	384	103	74	20	3	3	46	

INDIVIDUAL GAME HIGHS

At-bats: 6, twice Runs: 3, four times Hits: 3, five times

RBI: 3 (May 7, 2011 vs. Hofstra)

41 • RICKY EUSEBIO

- R/R 5-10 175 Fr. Homestead, Fla.
- Recorded his first career hit in the series finale against Rutgers
- Earned Rawlings All-American Honorable Mention recognition as a senior in 2012
- · Hit .430 with 4 homeruns, 20 RBI, and 20 stolen bases his senior

CARFER STATISTICS

YEAR	AVG	GP-GS	AB	Н	R	2B	3B	HR	RBI	
2013	1.000	3-0	1	1	0	0	0	0	0	



27 • BRAD FIEGER

• R/R • 6-1 • 193 • Jr. • Naples, Fla.

- · Finished as the only player to start every game of the season in 2012, ranking first on the team with 59 starts
- Provided the team's game-winning RBI in the top of the 11th against FAU (Feb. 20)
- Batted .295 in 2012, recording the second-highest average on the team
- · Led or tied for the team-lead with 66 hits, 224 at-bats, 14 doubles and 92 total bases

CADEED STATISTICS

YEAR	AVG	GP-GS	AB	Н	R	2B	3B	HR	RBI	
2013	.357	4.4	14	5	0	1	0	0	4	
2012	.295	59-59	224	66	29	14	0	4	39	
2011	.280	61-60	225	63	28	14	0	2	29	
CAREER	.289	124-123	463	134	57	29	0	6	72	

INDIVIDUAL GAME HIGHS

At-bats: 7, twice

Runs: 3 (April 29, 2011 vs. Florida Gulf Coast)

Hits: 4. twice RBI: 4. twice

0 • ROGER GONZALEZ

- S/R 5-9 195 Fr. Miami, Fla.
- Three year letterman at Florida Christian, where he helped lead the team to three district titles
- First Team All-Dade selection as a senior, batting .457 with 5 homers and 31 RBI
- Batted .456 with 5 homeruns and 35 RBI as a junior

7 • ALEXANDER HERNANDEZ INF

- R/R 5-8 170 Jr. West Palm Beach, Fla.
- · Started all three games for the Hurricanes in his debut weekend, recording hits in all three games
- Stretched his hitting streak to four games with a 1-for-5 showing against FAU (Feb. 20)
- Transferred to Miami after two seasons at Palm Beach State
- Will factor as a potential starter at both shortstop and second base, having impressed both defensively and offensively this fal
- Four year letterman at Palm Beach Central, where the team was district champions in three of his four years there

CAREER STATISTICS

		GP-GS						HR	RBI	
2013	.308	4-4	13	4	3	1	0	0	1	

24 • GRANT HEYMAN

• L/R • 6-4 • 200 • Fr. • Pittsford, N.Y.

- · Recorded his first career hit and RBI in the team's 7-0 shutout over Rutgers in the series finale
- Selected in the 11th round of the 2012 Draft by Toronto
- · Four-year letterman in baseball, basketball and football
- · Rawlings National High School Gold Glove Award recipient

CAREER STATISTICS

YEAR	AVG	GP-GS	AB	Н	R	2B	3B	HR	RBI	
2013	.250	1-1	4	1	0	0	0	0	1	

40 • GARRETT KENNEDY

L/R • 6-1 • 185 • So. • Davie, Fla.

- Recorded a two-run walk-off single on Opening Day in the bottom of the ninth inning, his first career walk-off hit
- Started 31 games behind the plate in his first season
- Saw increased action late in 2012 due to a midseason hand injury suffered by fellow backstop Peter O'Brien
- Recorded an impressive 23:18 strikeout-to-walk ratio at the plate

CAREER STATISTICS

YEAR	AVG	GP-GS	AB	Н	R	2B	3B	HR	RBI
2013	1.000	3-1	2	2	0	0	0	0	2
2012	.165	40-31	85	14	6	0	0	0	4
CAREER	.184	43-32	87	16	6	0	0	0	6

INDIVIDUAL GAME HIGHS

At-hats: 5 (March 28, 2012 vs. St. Thomas)

Hits: 2, three times RBI: 2. two times

46 • JOHN LAWROSKI

INF

C

- R/R 5-10 180 Jr. Ocala, Fla.
- Will make his Hurricane debut in 2013, having transferred from Birmingham-Southern as a two-sport athlete
- Speedy and athletic infielder that will see a key role
- Earned Orange & Green World Series MVP honors this past fall

CARFER STATISTICS

YEAR	AVG	GP-GS	AB	Н	R	2B	3B	HR	RBI	
2013	.000	1-0	1	0	0	0	0	0	0	

51 • BRANDON LOPEZ

INF

- R/R 6-1 170 Fr. Miramar, Fla.
- · Drafted in the 34th round by Toronto in the 2012 MLB Draft after a standout career at nearby American Heritage
- Went 2-for-2 in his first game as a Hurricane, also recording a run and a walk
- Was rated the nation's 12th-best freshman by Baseball America in the magazine's 2013 college preview edition

CAREER STATISTICS

YEAR	AVG	GP-GS	AB	Н	R	2B	3B	HR	RBI	
2013	.250	4-4	12	3	1	0	0	0	0	

2 • CHANTZ MACK

0F

• L/L • 6-0 • 205 • Sr. • Homestead, Fla.

2012 All-ACC Championship Team

- Saw his role dramatically increase as a junior in 2012, and will be relied upon on offense as a senior in 2013
- · Finished the year third on the team with a .289 average and second with a .399 on-base percentage
- · Named ACC All-Championship after hitting 6-for-15 (.400), including two 2B's, one 3B, one HR, five RBI's and five runs scored over four games

CAREER STATISTICS

0F

YEAR	AVG	GP-GS	AB	н	R	2B	3B	HR	RBI
2013	.250	4-4	16	4	3	2	0	0	2
2012	.289	55-45	166	48	24	5	2	1	33
2011	.232	58-36	138	32	21	6	0	3	16
2010	.192	19-3	26	5	5	1	0	0	0
CARFER	258	136-88	346	89	53	14	2	4	51

INDIVIDUAL GAME HIGHS

At-bats: 5, 11 times Runs: 3, two times Hits: 3, three times RBI: 3, four times



/MiamiHurricanes



0F





PLAYER PROFILES

9 • TYLER PALMER

INF/OF

- R/R 5-11 189 Jr. Pembroke Pines, Fla.
- Started at four different positions in his first season at Miami, including first base, third base, right field and designated hitter
- . Made a game-saving catch against FAU (Feb. 20) in the bottom of the tenth, diving full extension forward to end a scoring threat
- Transferred to Miami after spending his freshmen season at the University of Florida

CAREER STATISTICS

YEAR	AVG	GP-GS	AB	Н	R	2B	3B	HR	RBI
2013	.231	4-4	13	3	3	1	0	0	0
YEAR 2013 2012 CAREER	.250	46-44	152	38	30	8	0	4	20
CAREER	.248	50-48	165	41	33	9	0	4	20

INDIVIDUAL GAME HIGHS

At-bats: 6 (April 7, 2012 vs. North Carolina) Runs: 3 (Feb. 26, 2012 vs. Albany) Hits: 3 (April 7, 2012 vs. North Carolina) RBI: 3 (Feb. 26, 2012 vs. Albany)

10 • ALEX SAN JUAN

C

- R/R 5-11• 200 Sr. Miami, Fla.
- Will factor heavily into the team's plans at catcher, after an impressive fall and spring swinging the bat
- Recorded his first career RBI and multihit game Feb. 17 against
- · Earned six starts on offense in 2012, mostly behind the plate at catcher
- Transferred to Miami after two seasons at Miami-Dade College

CAREER STATISTICS

YEAR	AVG	GP-GS	AB	Н	R	2B	3B	HR	RBI
2013	.385	4-4	13	5	3	1	0	0	1
2013 2012	.167	9-6	24	4	1	1	0	0	0
CAREER	.243	13-10	37	9	4	2	0	0	1

INDIVIDUAL GAME HIGHS

At-bats: 5 (Feb. 20, 2013 vs. FAU) Runs: 2 (Feb. 17, 2013 vs. Rutgers) its: 2 (Feb. 16, 2013 vs. Rutgers) RBI: 1 (Feb. 17, 2013 vs. Rutgers)

19 • DAVID THOMPSON

- R/R 6-2 207 Fr. Miami, Fla.
- · Four year letterman in baseball and football at nearby Westminster Christian - also a quarterback on the Hurricanes' football team
- Hit the team's first homerun of the season against FAU (Feb. 20)
- · Led the team with five RBI's during opening weekend against Rutgers, starting all three games in the clean-up spot
- Became the first three time Miami Herald Athlete of the Year
- · Broke Alex Rodriguez' records as the state homerun leader for a single season (19) and for a career (55)

2013

14 • ESTEBAN TRESGALLO INF

- R/R 6-1 200 So. Guavnabo, Puerto Rico
- Opened his career with a 15-game hitting streak, a season-best stretch lasting from Feb. 17 - March 13
- · Hit a walkoff homerun in the bottom of the 14th inning against North Carolina, a solo shot that just cleared the leftfield fence
- Drafted by the Seattle Mariners in the 50th round out of HS

CAREER STATISTICS

RBI: 2, three times


AVG GP-GS 2B 3B 2012 .243 49-42 140 34 22

INDIVIDUAL GAME HIGHS

At-hats: 5 three time Runs: 4 (Feb. 24, 2012 vs. Albany) its: 2, seven times

/TheUBaseball /MiamiHurricanes





ALEX RODRIGUEZ PARK at MARK LIGHT FIELD

Renovations to Alex Rodriguez Park were thanks in large part to a \$3.9 million contribution by the New York Yankees' third baseman.The official announcement of his gift was made on Oct.

Alex Rodriguez Park took form in a three-phase process:

- Phase I called for seating modifications, new dugouts, new stadium lighting and utility infrastructure and new rest rooms.
- Phase II entailed renovating below the grand stand area in addition to adding new concession areas.
- The final phase included adding a new clubhouse, weight room, training room, meeting room, video room and academic area. In addition, a new press box – along with four VIP suites – have been built atop the grandstand. This past offseason, addition seating was added down both lines while a new scoreboard was constructed in left field.

MAJOR DONOR LIST

Alex Rodriguez

1B

Paul & Swanee DiMare and Family

Huizenga Family Foundation

Nelson and Tillie Lancione

Judi and Robert Newman

Thomas Adams

James Klotz

Frank Russo

Lois Kerr

Henry Burnett

Mr. & Mrs. Gino DiMare

The Herald Family

Jeronimo Esteve

ROOM NAMING RIGHTS

The Huizenga Family Ticket Tower and Box Office Tillie and Nelson Lancione Press Box

Judi and Robert Newman Computer/Academic Room

Tommy Adams Baseball Coaches Locker Room FMS Bonds, Inc. UM Players Locker Room

Frank M. Russo Weight Room Lois Kerr Home Team Dugout

ARCHITECT

Rizo, Carreno & Partners

CONSTRUCTION COMPANY

Overholt Construction Corporation

ESTIMATED TOTAL COST

\$14 million

MARK LIGHT FIELD

In 1971, former Miami Coach Ron Fraser had a dream of building a stateof-the-art college baseball field and Hurricane supporter George Light came forward with the funding. The field, dedicated in 1977, is named for Light's son, Mark, who died of muscular dystrophy.



