

2014 MIAMI BASEBALL GAME NOTES

Miami Athletic Communications • 5821 San Amaro Drive • Coral Gables, FL 33146

HurricaneSports.com • Facebook: Facebook.com/TheUBaseball • Twitter: @CanesBaseball • Instagram: @TheUBaseball Home to Four National Championships (1982, 1985, 1999, 2001) and 41 Consecutive NCAA Postseason Appearances

GAME INFORMATION

Dates: Wednesday, April 2, 2014

Game Time: 6:00 p.m.

Site: Coral Gables, Fla. / Alex Rodriguez Park (4,999)

TV - Canes All-Access (HurricaneSports.com) (\$)

Student Radio: WVUM 90.5 FM | WVUM.org

Live Stats: HurricaneSports.com

Twitter Updates: @CanesBaseball / @HurricaneSports

Postgame Recap: HurricaneSports.com

Series: Miami leads, 25-5

Coral Gables: Miami leads, 25-5

Daytona Beach: N/A Neutral Site: N/A

First Meeting: 1983 - Miami won, 12-3 Last Meeting: 2014 - Miami lost, 3-7

Streak: Bethune-Cookman, one win

MIAMI

17-12, 8-4 ACC

2013: 37-25, 14-16 ACC (fifth, Coastal) **Last Game:** March 30, 2014 (Raleigh, N.C.)

12-5 win, #25 NC State

Head Coach: Jim Morris (Elon, 1973)

DI Career: 1,408-624-4 (33rd season)

at UM: 904-357-3 (21st season)

vs B-CU: 22-5-0

Starting Pitcher: FR RHP Derik Beauprez (1-0, 0.87 ERA)

BETHUNE-COOKMAN 15-14, 7-5 MEAC

2013: 34-25, 17-7 MEAC

Last Game: March 30, 2014 (Daytona Beach, Fla.)

5-1 win, Savannah State

Head Coach: Jason Beverlin, Western Carolina (1994)

Career: 83-66 (third season)
at B-CU: 83-66 (third season)

Twitter: @CookmanBaseball

Starting Pitcher: JR LHP John Sever (3-1, 3.82 ERA)

ATHLETICS COMMUNICATIONS

Camron Ghorbi Assistant Communications Director

0: 305-284-3230 **C**: 786-877-7329 **E**: c.ghorbi@miami.edu



GAME 30

CORAL GABLES, Fla. (Alex Rodriguez Park at Mark Light Field)



#24 MIAMI HURRICANES (17-12, 8-4 ACC)

Head Coach: Jim Morris (Elon, 1973)

Career Record: 1.408-624-4 (33rd season) | Record at Miami: 904-357-3 (21st season)



BETHUNE-COOKMAN WILDCATS (15-14, 7-5 MEAC)


Head Coach: Jason Beverlin (Western Carolina, 1994)

Career Record: 83-66 (third season) | Record at B-CU: 83-66 (third season)

MIDWEEK STORY LINES

- After a weekend road sweep at No. 25 NC State, Miami returns home for a midweek matchup against Bethune-Cookman
 before traveling to Blacksburg, Va., for another conference series against the Virginia Tech Hokies.
- Miami leads the all-time series over B-CU by a 25-5 margin, but dropped the most recent matchup 7-3 on March 11, 2014.
- Miami enters the matchup riding momentum from a perfect 4-0 week, including a shutout of Florida Gulf Coast last Wednesday. Miami returned to the Collegiate Baseball poll at No. 24 in the newest rankings released Monday.
- Head coach Jim Morris won his 900th game as Hurricanes skipper in the team's series-opening victory over No. 3 Virginia (March 22). He also won his 1,400th game as Division I coach during Miami's sweep of Boston College (March 8).
- The Hurricanes have not lost a game started by junior lefthander Chris Diaz dating back to May 24, 2013 a stretch of
 eight consecutive starts, including his first seven of the 2014 season. Diaz is 5-0 with a 2.27 ERA this spring.
- After struggling to hit for power in 2013, Miami leads the ACC with 17 home runs. Zack Collins ranks second in the ACC with six home runs, Dale Carey has five (third in ACC), and Tyler Palmer & Garrett Kennedy each have two.
- After undergoing successful surgery to address swelling in his right arm, sophomore David Thompson did not participate
 in this past weekend's series against Virginia. A timetable for Thompson's return to the lineup is uncertain.

PROJECTED STARTERS



Miami: **Derik Beauprez** 1-0, 0.87 ERA



B-CU: **John Sever** 3-1, 3.82 ERA

POTENTIAL STARTING LINEUP # **Player** AVG AB R Н **2B** 3B HR **RBI** SB-SBA Pos. 40 79 **Garrett Kennedy** .215 11 17 3 0 2 11 0-0 1B 27 **Brad Fieger** .221 104 11 23 7 0 1 19 0-1 2B 7 **Alex Hernandez** .221 104 12 23 6 0 O 10 2-4 3B 4 .250 44 9 2 0 0 4 1-3 **Johnny Ruiz** 11 SS 51 9 2 0 1-2 **Brandon Lopez** .233 73 17 14 LF 9 **Tyler Palmer** .260 104 18 27 4 1 2 15 8-11 CF 36 9 **Dale Carey** .281 114 26 32 5 11 9 - 13RF 13 Willie Abreu 98 20 32 3 2-3 .327 1 14 DH O **Zack Collins** .224 85 19 5 0 6 19 0-0 12









2014 SCHEDULE (14-12, 5-4 ACC) DATE DAY **OPPONENT** TIME (ET) MAINE (W, 6-1) Feb. 14 Friday 7:00 p.m. Feb. 15 MAINE (L, 1-3) 7:00 p.m. Saturday Feb. 16 MAINE (W, 11-2) 12:00 p.m. Sunday Feb. 19 Wednesday FLORIDA ATLANTIC (L, 2-5) 6:00 p.m. Feb. 21 Friday FLORIDA (W, 6-4) 7:00 p.m. Feb. 22 Saturday FLORIDA (W, 5-2) 7:00 p.m. Feb. 23 Sunday FLORIDA (L, 4-6) 1:00 p.m. Feh. 26 Wednesday at Miami Marlins (exhibition) (L, 2-5) 1:05 p.m. Feh. 28 at Florida State (W. 3-1) 4:00 p.m. Friday 2:00 p.m. March 1 Saturday at Florida State (L, 2-10) March 2 Sunday at Florida State (L. 6-13) 1:00 p.m. March 4 Tuesday VILLANOVA (W. 17-0) 6:00 p.m. VILLANOVA (W, 7-2) March 5 Wednesday 6:00 p.m. March 7 **BOSTON COLLEGE* (W, 6-2)** 7:00 p.m. Friday March 8 Saturday **BOSTON COLLEGE* (W, 5-2)** 7:00 p.m. 1:00 p.m. March 9 Sunday **BOSTON COLLEGE* (W. 4-3)** March 11 Tuesday BETHUNE-COOKMAN (L, 3-7) 6:00 p.m. March 12 Wednesday at Stetson (L, 3-7) 6:00 p.m. at Georgia Tech* (W, 10-8) March 14 7:00 p.m. Friday at Georgia Tech* (L, 7-13) 3:00 p.m. March 15* Saturday 7:30 p.m. March 15* Saturday at Georgia Tech* (L, 2-3) (10 inn.) March 18 6:00 p.m. Tuesday UCF (L. 2-9) March 19 Wednesday at Florida Gulf Coast (W, 5-2) (10 inn.) 6:30 p.m. VIRGINIA* (W, 7-1) March 22 Saturday 7:00 p.m. March 23 Sunday VIRGINIA* (L, 3-8) (11 inn.) 7:00 p.m. March 24 Monday VIRGINIA* (L, 5-3) 7:00 p.m. March 26 Wednesday FLORIDA GULF COAST (W. 4-0) 6:00 p.m. March 28 at North Carolina State* (W. 2-1) 6:00 p.m. Friday March 29 Saturday at North Carolina State* (W, 2-1) 1:00 p.m. March 30 at North Carolina State* (W, 12-5) 1:00 p.m. Sunday April 2 Wednesday BETHUNE-COOKMAN 6:00 p.m. April 4 at Virginia Tech* 5:30 p.m. Friday April 5 Saturday at Virginia Tech* 2:00 p.m. April 6 Sunday at Virginia Tech* 1:00 p.m. April 9 Wednesday at UCF 6:30 p.m. April 11 Friday PITTSBURGH* 7:00 p.m. PITTSBURGH* 7:00 p.m. April 12 Saturday April 13 Sunday PITTSBURGH* 1:00 p.m. April 16 Wednesday FLORIDA ATLANTIC 6:00 p.m. April 19 Saturday **NOTRE DAME*** 7:00 p.m. April 20 **NOTRE DAME*** 7:00 p.m. Sunday April 21 Monday **NOTRE DAME*** 7:00 p.m. April 23 at Florida Atlantic 6:00 p.m. Wednesday April 25 at Clemson* 6:30 p.m. Friday April 26 at Clemson* Saturday 7:00 p.m. April 27 Sunday at Clemson* 1:00 p.m. May 2 **ALABAMA STATE** 7:00 p.m. Friday May 3 Saturday **ALABAMA STATE** 7:00 p.m. May 4 Sunday **ALABAMA STATE** 1:00 p.m. FLORIDA GULF COAST May 7 Wednesday 7:00 p.m. 6:00 p.m. May 9 Friday at Duke*

May 20-25 2014 ACC Championship (Greensboro, N.C)
May 30 - June 25 2014 NCAA Baseball Championship

at Duke*

at Duke*

NORTH CAROLINA*

NORTH CAROLINA*

NORTH CAROLINA*

Home games in BOLD CAPS, played at Mark Light Field in Coral Gables, Fla.



Saturday

Thursday

Saturday

Sunday

Friday

May 10

May 11

May 15

May 16

May 17



1:00 p.m.

12:00 p.m.

7:30 p.m.

7:30 p.m.

12:00 p.m.

UNIVERSITY INFORMATION

Location	Coral Gables, Fla.
Enrollment	15,629
Founded	1925
Nickname	Hurricanes
Colors	Orange (PMS 1665), Green (PMS 3435) and White
President	Donna E. Shalala
Athletics Director	Blake James
Conference	Atlantic Coast Conference
Stadium / Capacity	Alex Rodriguez Park at Mark Light Field / 4,999
Ticket Office Phone	305-284-2263

BASEBALL COACHING / SUPPORT STAFF

Head Coach	Jim Morris
Record at Miami / Seasons	904-357-3 (.717) / 20
Career Division I Record / Seasons	1,408-624-4 (.693) / 32
Career Coaching Record / Seasons	1,539-664-4 (.698) / 36

Assistant Coach / Recruiting Coordinator / Hitting Gino DiMare (Miami, 1998)
Assistant Coach / Pitching J.D. Arteaga (Miami, 2002)
Assistant Coach / Catchers Rich Witten (Coastal Carolina, 2011)

Strength & Conditioning Coach
Athletic Trainer
Brian Gabriel (Incarnate Word, 1996)
Kenny Johnson (FIU, 2009)

Director of Baseball Operations / Camps Robert "G.M." McDaniel (FIU, 2003)

PROGRAM HISTORY

First Year of Baseball	1940
All-Time Program Record	2,378-965-18 (.708)
College World Series Appearances / Last	23 / 2008
College World Series Record	47-38 (.553)
NCAA Regional Appearances/ Last	42 / 2013
NCAA Regional Record	116-41 (.739)
NCAA Super Regional Appearances / Last	10 / 2010
NCAA Super Regional Record	14-10 (.583)
Last Postseason Opponent	Oklahoma State / 2013
	Louisville (Ky.) Regional
Result	Lost, 1-7

POSTSEASON HISTORY

National Championships: 4 (1982, 1985, 1999, 2001)

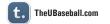
College World Series Appearances: 23 (1974, 1978, 1979, 1980, 1981, 1982, 1984, 1985, 1986, 1988, 1989, 1992, 1994, 1995, 1996, 1997, 1998, 1999, 2001, 2003, 2004, 2006, 2008)


Super Regional Appearances: 10 (1999, 2000, 2001, 2002, 2003, 2004, 2005, 2006, 2008, 2010)

Super Regional Titles: 6 (1999, 2001, 2003, 2004, 2006, 2008)

NCAA Regional Appearances: 42 (1971, 1973, 1974, 1975, 1976, 1977, 1978, 1979, 1980, 1981, 1982, 1983, 1984, 1985, 1986, 1987, 1988, 1989, 1990, 1991, 1992, 1993, 1994, 1995, 1996, 1997, 1998, 1999, 2000, 2001, 2002, 2003, 2004, 2005, 2006, 2007, 2008, 2009, 2010, 2011, 2012, 2013)

NCAA Regional Titles: 27 (1974, 1978, 1979, 1980, 1981, 1982, 1984, 1985, 1986, 1988, 1989, 1992, 1994, 1995, 1996, 1997, 1998, 1999, 2001, 2002, 2003, 2004, 2005, 2006, 2008, 2010)





^{*} indicates Atlantic Coast Conference game



2014 UNIVERSITY OF MIAMI BASEBALL ROSTER

No.	Name	Pos.	B/T	HT.	WT.	Year	Hometown / High School / Previous School
0	Zack Collins	C	L/R	6-3	220	Fr.	Pembroke Pines, Fla. / American Heritage
2	Laz Rivera	INF	R/R	6-0	180	Fr.	Miami, Fla. / Christopher Columbus
4	Johnny Ruiz	INF	L/R	5-11	195	Fr.	Coral Gables, Fla. / Westminster Christian
7	Alexander Hernandez	2B	R/R	5-8	170	Sr.	West Palm Beach, Fla. / Palm Beach Central / PBSC
8	David Thompson	3B	R/R	6-2	207	Soph.	Miami, Fla. / Westminster Christian
9	Tyler Palmer	OF	R/R	5-11	189	Sr.	Pembroke Pines, Fla. / University /Florida
10	John Lawroski	OF	R/R	5-10	180	Sr.	Ocala, Fla. / Trinity Catholic / Birmingham Southern
13	Willie Abreu	OF	L/L	6-3	225	Fr.	Hialeah, Fla. / Mater Academy
14	Danny Garcia	LHP	L/L	6-1	195	Fr.	Miami, Fla. / Westwood Christian
16	AJ Salcines	LHP	L/L	6-0	202	Sr.	Miami, Fla. / Florida Christian School
18	Chris Diaz	LHP	L/L	6-0	195	Jr.	Florida City, Fla. / Gulliver Prep
19	Bryan Garcia	RHP	R/R	6-1	195	Fr.	Miami, Fla. / Christopher Columbus
22	Javi Salas	RHP	R/R	6-4	227	Sr.	Coral Gables, Fla. / Christopher Columbus
24	Brad Zunica	1B/RHP	L/R	6-6	254	Fr.	Bradenton, Fla. / Lakewood Ranch
27	Brad Fieger	1B	R/R	6-1	193	Sr.	Naples, Fla. / Naples
28	Jacob Heyward	OF	R/R	6-1	201	Fr.	McDonough, Ga. / Eagle's Landing Christian
30	Andrew Suarez	LHP	L/L	6-0	205	R-Soph.	Miami, Fla. / Christopher Columbus
31	Sam Abrams	RHP	R/R	5-9	175	R-Jr.	Miami, Fla. / Killian
32	Adam Sargent	RHP	R/R	5-11	195	Sr.	Miami, Fla. / Miami Palmetto Senior
34	Derik Beauprez	RHP	L/R	6-5	233	Fr.	Cherry Hills Village, Colo. / Cherry Creek
36	Dale Carey	OF	R/R	6-2	207	Sr.	Marietta, Ga. / Wheeler
38	Ryan Otero	RHP	R/R	6-3	195	R-Soph.	Coral Gables, Fla. / Ransom Everglades School
39	Cooper Hammond	RHP	R/R	6-2	195	Fr.	Venice, Fla. / Venice Senior
40	Garrett Kennedy	C	L/R	6-1	205	Jr.	Davie, Fla. / Archbishop McCarthy
41	Ricky Eusebio	OF	R/R	5-10	175	Soph.	Homestead, Fla. / Gulliver Prep
42	Edgar Michelangeli	INF	R/R	6-0	205	R-Fr.	Miami, Fla. / Florida Christian
43	Thomas Woodrey	LHP	L/L	6-3	205	Soph.	Lighthouse Point, Fla. / Cardinal Gibbons
44	Sebastian Diaz	INF	R/R	6-1	170	Fr.	Southwest Ranches, Fla. / University
45	Chase Hodson	RHP	R/R	6-1	200	Jr.	Richmond, Texas / Travis / Alvin Community College
47	Enrique Sosa	RHP	R/R	5-8	180	Soph.	Panama City, Panama / Acad. Interamericana de Panama
48	Dylan White	LHP	L/L	6-5	230	Fr.	Sarasota, Fla. / Sarasota
49	Carlos Diaz	C	R/R	5-10	185	Fr.	Bayamon, Puerto Rico / Grandview Preparatory
51	Brandon Lopez	SS	R/R	6-1	170	Soph.	Miramar, Fla. / American Heritage
52	Daniel Sayles	LHP	L/L	6-4	212	Jr.	Wauwatosa, Wisc / Wauwatosa E / Sac. City College
77	Bryan Radziewski	LHP	L/L	5-9	195	R-Jr.	Miami, Fla. / Florida Christian School

Head Coach: Jim Morris, Elon (1973), 21st season

Assistant Coaches: Gino DiMare, Miami (1998), 15th season

J.D. Arteaga, Miami (2002), 12th season

Rich Witten, Coastal Carolina (2011), first season

Strength & Conditioning Coach: Brian Gabriel, Incarnate Word (1996), first season **Director of Baseball Operations & Camps:** Robert McDaniel, FIU (2003), 14th season

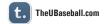
Athletic Trainer: Kenny Johnson, FIU (2009), second season Communications: Camron Ghorbi, Miami (2011), third season

PRONUNCIATION GUIDE

John Lawroski Luh-RAW-skee uh-BRAY-oo Willie Abreu **AJ Salcines** sal-SEE-ness Brad Zunica Z00-nick-uh FEE-ger Brad Fieger boh-PRAY Derik **Beauprez** you-SAY-bee-oh Ricky Eusebio Edgar Michelangeli my-cuh-LANG-uh-lee Bryan Radziewski rad-Z00-skee J.D. Arteaga are-tee-AH-gah











JIM MORRIS

HEAD COACH

THE HURRICANES SKIPPER

1999 & 2001 National Coach of the Year (*Collegiate Baseball*)
1999 & 2001 National Coach of the year (*ABCA*)
1994 Coach of the Year (*Baseball America*)
2008 ACC Coach of the Year

In his 21st season at Miami, few programs have qualified for the College World Series as much as Jim Morris and his Hurricanes. Miami, which has qualified for the NCAA Tournament an NCAA-record 41 consecutive years, has made it to Omaha in 11 of Morris' 20 seasons in Coral Gables. Morris set an NCAA record for guiding a program to the CWS in each of his first six years at UM. In addition, Morris won a record 13 consecutive NCAA Regionals from 1994-2006.

Morris has directed the Hurricanes to a 904-357-3 (.717) mark since arriving in 1994. Including his 12 seasons at Georgia Tech (1982-93), Morris has forged a 1,408-624-4 (.693) Division I record in 32 years as a head coach. Overall, Morris has been the head coach at the collegiate level for 36 seasons, spending the first four at DeKalb (Ga.) C.C. (now Georgia Perimeter College) from 1976-79, and has recorded a 1,539-664-4 (.698) mark.

In addition to carrying on Miami's great baseball reputation in the last 20 years, Morris personally led the charge in the construction of Alex Rodriguez Park, and logged hundreds of hours raising funds for the stadium project.

MORRIS IS A REGIONAL REGULAR

Jim Morris earned his 29th consecutive NCAA regional bid in 2013 when he guided the Canes to a No. 2 seed in the Louisville [Ky.] Regional. He has led Miami to a regional in each of his 20 seasons (1994-2013), winning 15 of those appearances. The 13 consecutive regional championships (94-06) was an NCAA record. He also went to nine straight regionals from 1985-93 with Georgia Tech. Additionally, Miami has advanced to nine Super Regionals under Morris.

Affectionately known as "3" by those surrounding the UM program, Morris led the 2013 Hurricanes to their 41st-straight NCAA Tournament. Despite six signees being drafted in the 2013 MLB Draft, the Hurricanes reeled in a top 5 recruiting class by national publications.

MORRIS IN 36th SEASON AS HEAD COACH

Morris entered 2014 as the fifth-winningest active coach in Division I baseball with 1,391 wins. His impressive win total ranks him No. 12 all-time for any coach, regardless of division. Including his time at DeKalb C.C., Morris won his 1,500th game as a head coach in Miami's 4-1 upset of No. 1 North Carolina on March 15, 2013 in Chapel Hill, N.C.

Morris reached two coaching milestones in the first half of the 2014 season. He became just the eighth Division I coach to reach 1,400 wins in a 5-2 win over Boston College on March 8, and won his 900th game at Miami in a 7-1 upset of No. 3 Virginia on March 22.

Morris notched his milestone 1,000th win against his former school, Georgia Tech, with a 16-13 win on April 4, 2004. Thirteen days later, he notched win No. 500 at Miami with a 7-3 win against Florida State on April 17. Morris' 1,000th win as a head coach, including four years at DeKalb Junior College, came in a 5-3 win over Northeastern in March 2001



MAJOR LEAGUE GUIDANCE

Over 150 professional baseball players have played under Morris during their college careers at Miami, Georgia Tech and DeKalb.

Among the players Morris coached at Miami that went on to play in the Major Leagues were Yonder Alonso (San Diego), Ryan Braun (Milwaukee), Pat Burrell (Tampa Bay), Alex Cora (New York Mets), Yasmani Grandal (San Diego), Bobby Hill (San Diego), Aubrey Huff (Detroit), Ryan Jackson (St. Louis), Chris Perez (Cleveland), Cesar Carrillo (San Diego), Brian Barton (St. Louis), Eddy Rodriguez (San Diego), Gaby Sanchez (Florida), Blake Tekotte (Chicago White Sox), Charlton Jimerson (Houston), Jay Tessmer (New York Yankees), Danny Valencia (Minnesota Twins), Jon Jay (St. Louis), Danny Graves (Cincinnati) and Jason Michaels (Houston).

Standout players under Morris from his days at Georgia Tech were Nomar Garciaparra (Los Angeles Dodgers), Jay Payton (Oakland A's) and Jason Varitek (Boston Red Sox).

Morris has also enjoyed success on the International scene. From 1989-90, Morris served as head coach of the USA Baseball team that won a Silver Medal in the 1989 Presidential Cup (Taiwan), Bronze Medal at the Goodwill Games and the 1990 International Baseball Association (IBA) World All-Star Game in Atlanta. At the Goodwill Games, his USA squad won two of three games against Cuba, marking the first time in history a senior-level team won a series with Cuba. In 1987, Morris served as pitching coach under Ron Fraser at the Pan American Games (Silver Medal).

FAMILY MAN

Coach Morris and his wife Nhan live in Miami with their two-year old son, Will.











MIDWEEK NEWS & NOTES

PIT STOP HOME...

- After capturing a three-game sweep of NC State in Raleigh, N.C., #24 Miami returns home for a midweek matchup against Bethune-Cookman before hitting the road for another ACC series against Virginia Tech.
- Miami dropped its first matchup of the season against Bethune-Cookman by a final score of 7-3. The Wildcats jumped out to a 6-0 lead in the first inning and held on to win at Mark Light Field.
- Despite a loss earlier in the season, the Hurricanes hold a commanding 25-5 all-time advantage over the Wildcats. All 30 games of the series have been played in Coral Gables.

MILESTONES FOR MORRIS...

- Head coach Jim Morris became just the eighth coach in the history of Division I baseball to accumulate 1,400 wins when Miami beat Boston College 5-2 on March 8.
- Two weeks later, Morris won his 900th game with the Hurricanes in a 7-1 upset of No. 3 Virginia on March 22. Morris ranks second in wins in Miami history behind the late Ron Fraser (1,267).
- Morris ranks fourth among active Division I coaches in career victories (1,408) and eighth all-time in the category. He is also the second-winningest coach in ACC history.

POWER SURGE...

- Miami leads the ACC with 17 homers through its first 29 games of the regular season. Zack Collins ranks second in the ACC with six home runs, while Dale Carey is tied for third in the conference with five.
- The offense already has four multi-homerun games this season (after recording just two in all of 2013); games one and two against Florida (Feb. 21 & 22), game one against Georgia Tech (March 14) and game three against NC State (March 30). Miami is 4-0 when hitting more than one home run.
- Zack Collins recorded the first multi-home run game for the Hurricanes since Peter O'Brien accomplished the feat in 2012 in Miami's 12-5 win over NC State (March 30). He drove in six runs in the win.
- The Hurricane offense exploded for six home runs in its series with Florida (Feb. 21-23), the most for a Miami team in a single series since an April 2010 weekend set at Virginia Tech.

DIAZ DOMINATING...

- Junior LHP Chris Diaz picked up his third win over a ranked opponent this season in a 7-1 victory over No. 3 Virginia (March 22). Diaz has earned a win in five of his seven starts and is tied for first in the ACC with five wins. He ranks 14th in the ACC with a 2.27 ERA.
- Diaz, who ranked second in the ACC in ERA in 2013 (1.64), did not pick up his fifth win of the 2013 season until May 10 against Wake Forest. He finished 2013 with a 7-5 record.
- The Hurricanes have won every single one of Diaz' starts in 2014, including victories over then-No. 23 Florida (2/14), No. 1 FSU (2/28), No. 3 Virginia (3/22) and No. 25 NC State (3/28). Miami has not lost a game started by Diaz since the 2013 ACC Tournament in a 7-1 loss to NC State.

ACTIVE WINS LEADERS - Division I

1) Augie Garrido (Texas) - 1,896 2) Mike Martin (Florida State) - 1,792 3) Mark Marguess (Stanford) - 1,505 4) Jim Morris (Miami) - 1,408 5) Jim Gilligan (Lamar) - 1,281

NCAA PERFECT GAMES

Division I (since 1957)

Javi Salas (Miami)

2014

1959

2011	Will Roberts (Virginia)
2003	Greg Prenger (Ohio State)
2002	Eric Brandon (Auburn)
2000	Chad Blackwell (lowa)
1997	John Stewart (West. Mich.)
1996	Chris McConnell (St. Francis)
1991	Jason Johnson (Auburn)
1987	Mark Bowlan (Memphis)
1987	Kevin Sheary (Miami)
1980	Cliff Faust (Nebraska)
1980	Joe Housey (New Orleans)
1973	Joe McIntosh (Wash. State)
1972	Jim Jacobsen (Okla. State)
1971	Bill Balfoort (Buffalo)
1971	Larry Angell (Wash. State)
1968	Rick Austin (Wash. State)
1967	Bruce Baudier (LSU)
1967	Larry Gonsalves (Fresno St)
1965	Bob Schauenberg (Iowa)
1965	George Dugan (Murray St.)
1963	Don Woeltjen (Georgia)

HOME RUN TRACKER

Dick Reitz (Maryland)

Game 1	Tyler Palmer (solo, Maine)
Game 5	Dale Carey (solo, Florida)
Game 5	Willie Abreu (solo, Florida)
Game 5	Garrett Kennedy (solo, Florida)
Game 6	Garrett Kennedy (solo, Florida)
Game 6	Zack Collins (3-R, Florida)
Game 7	Dale Carey (solo, Florida)
Game 10	Zack Collins (2-R, FSU)
Game 11	Brad Fieger (2-R, Villanova)
Game 12	Dale Carey (solo, Villanova)
Game 18	Dale Carey (solo, GTech)
Game 18	Tyler Palmer (2-R, GTech)
0	7L 0-H: /L HOE

Game 21	Zack Collins (solo, UCF)
Game 23	Zack Collins (2-R, Virginia)
Game 28	Dale Carey (solo, NC State)
	Zack Collins (solo, NC State)
Game 29	Zack Collins (3-R, NC State)

GAMEWINNING HITS / RBI

2/14	David Thompson (BB)
2/14 2/16	N/A (error by pitcher)
2/21	Willie Abreu (HR)
2/21	Zack Collins (HR)
0.00	N// /

N/A (error by shortstop) 3/4 **David Thompson** (1B)

3/5 **Brad Fieger** (1B)

3/7 **Brandon Lopez** (3B)

3/8 **Brandon Lopez** (*f-choice*) 3/9 Alex Hernandez (E-4)

3/14 Tyler Palmer (1B)

3/19 Willie Abreu (1B)

3/22 Zack Collins (HR)

3/26 Zack Collins (2B) 3/28 **Zack Collins** (sacrifice fly)

3/29 Dale Carey (HR)

3/30 Tyler Palmer (2B)

ON THE AIRWAVES

WQAM 560								
4/11	Pittsburgh*	7 p.m.						
4/13	Pittsburgh*	1 p.m.						
4/19	Notre Dame*	7 p.m.						
4/20	Notre Dame*	7 p.m.						
4/21	Notre Dame*	7 p.m.						
5/15	UNC*	7:30 p.m						
5/16	UNC*	7:30 p.m						
5/17	UNC*	Noon						

WVUM 90.5 FM | WVUM.org Carries every Miami baseball game (H&A)

WHERE TO WATCH

	LIIL IO WATON	
4/4	@Va Tech*	ESPN3
4/6	@Va Tech*	ESPN3
4/19	Notre Dame*	ESPN3
4/20	Notre Dame*	ESPN3
4/21	Notre Dame*	ESPNU
4/25	@Clemson*	CSS/ESPN3
1 ' -	•	
4/26	@Clemson*	CSS/ESPN3
4/27	@Clemson*	CSS/ESPN3
5/11	@Duke*	RSN
5/15	North Carolina*	ESPN3
5/16	North Carolina*	ESPN3
5/17	North Carolina*	ESPNU









WEEKEND NEWS & NOTES

HEATING UP...

- After struggling through the first month of the season, freshman slugger Zack Collins has turned it up a notch. Collins is hitting at a .452 clip over his past five games with two doubles, two homers and eight RBI. He has four home runs and 11 RBI over the last 10 games.
- Also picking up the pace are junior catcher Garrett Kennedy who is hitting .294 over the last five games - and freshman Johnny Ruiz, batting .323 over the last ten games. Ruiz recorded his career-first three-hit game in the team's 4-0 shutout of FGCU (March 26).
- Over his last four starts, redshirt sophomore Andrew Suarez has allowed four earned runs in 30.2 innings (1.17 ERA). He went 9.0 innings against Georgia Tech (March 15) - earning a nodecision - and went 8.0 innings in a win over NC State (March 29).
- Freshman Willie Abreu is hitting an impressive .375 in ACC play, and drove in a career-high three runs in the series finale with No. 3 Virginia (March 24). His triple-slash line over the last five games is .467/.600/.619.

FRESHMEN PHENOMS...

- Four freshmen were in head coach Jim Morris' lineup against FGCU on March 26: Zack Collins (designated hitter), Willie Abreu (right field), Johnny Ruiz (third base) and Derik Beauprez (starting pitcher).
- The four field players combined for seven of Miami's 12 hits in the 4-0 win over FGCU, while Beauprez allowed no runs in earning his career-first win. A Collins RBI double was the gamewinner.
- Freshman closer Bryan Garcia is tied for second in the ACC with six saves this season.
- Ruiz has started the past six games at third base, while Collins has made six consecutive starts at designated hitter. Abreu leads all freshmen with 24 starts this season.

SALCINES SENIOR AWARD CANDIDATE...

- Senior relief pitcher AJ Salcines was among the thirty NCAA baseball student-athletes selected as candidates for the 2014 Senior **CLASS Award** in collegiate baseball
- To be eligible for the award, a student-athlete must be classified as an NCAA Division I senior and have notable achievements in four areas - community, classroom, character and competition.

SIMPLY PERFECT...

- Senior RHP Javi Salas hurled just the second perfect game in program history and the 23rd in modern NCAA Division I history (since 1957) in a 17-0 shutout of Villanova on March 4.
- Salas needed just 113 pitches to get through his outing, scattering six strikeouts across his night of perfection. His perfect game was the first for a Miami pitcher since Kevin Sheary accomplished the feat on March 4, 1987.
- Miami's two perfect games are tied with Auburn and lowa for the second- most of any program all-time behind Washington State's three. Salas' perfect game was the first for any Division I pitcher since Will Roberts (Virginia) in 2011.

2013 TEAM LEADERS: RETURNERS

OFFENSE

PITCHING

Average: David Thompson (.286) Games Played: Alex Hernandez (62) Games Started: Alex Hernandez (62) At Bats: Alex Hernandez (225) Runs: Alex Hernandez (42) Hits: Alex Hernandez (60) **Doubles:** Alex Hernandez (16) Triples: Dale Carey (2)

Home Runs: David Thompson (6) Runs Batted In: David Thompson (46) Total Bases: David Thompson (84) **SLG Percent.**: David Thompson (.462)

Walks: Garrett Kennedy (27) **OB Percent.:** Garrett Kennedy (.417) Stolen Bases: Dale Carey (12)

ERA: Chris Diaz (1.64) Wins: Bryan Radziewski (9) Losses: Andrew Suarez (6) Appearances: AJ Salcines (28) Games Started: Chris Diaz (16) Complete Games: Bryan Radziewski (2) Saves: AJ Salcines (2)

Innings Pitched: Chris Diaz (109.2) Hits Allowed: Chris Diaz (101) Runs Allowed: Andrew Suarez (47)

Earned Runs Allowed: Andrew Suarez (38) Walks: Bryan Radziewski (30) Strikeouts: Bryan Radziewski (109) Wild Pitches: C. Diaz/T. Woodrev (4) B/AVG Against: Bryan Radziewski (.175)

THE LAST TIME A HURRICANE...

Led Off Game with HR.... Had Six Hits in a Game... Five Hits... Two Hits in One Inning... Hit Three HR's in a Game... Two HR's... Hit Two HR's in One Inning... Hit Pinch Hit HR... Hit Inside the Park HR... Hit Grand Slam... Hit for the Cycle... Record 10 RBI in One Game... Nine RBI... Eight RBI... Seven RBI...

Zeke DeVoss (4/3/2011 vs. Boston College) Back-to-Back Games with Leadoff HR ... Charlton Jimerson (6/09/2001, 6/11/2001) Mark Sobolewski (3/18/2008 vs. Cornell) Nathan Melendres (4/23/2011 vs. North Carolina) Jason Hagerty (3/7/2008 vs. Boston College) Scott Lawson (6/5/2010 vs. Texas A&M) Zack Collins (3/30/2014 vs. NC State) Kevin Brown (3/16/1999 vs. Ohio State) Cade Kreuter (4/3/2011 vs. Boston College) Paco Figueroa (5/8/2005 vs. Jacksonville) Michael Broad (4/22/2012 vs. Florida) Gaby Sanchez (5/2/2003 vs. Pace) Kevin Brown (5/27/2001 vs. Stetson) Chad Rupp (4/25/1998 vs. FSU) Danny Valencia (4/9/2005 vs. Virginia) Blake Tekotte (4/12/2008 vs. Georgia Tech)

Recorded Back-to-Back CG's... Recorded CG 1-Hit S/O... Recorded a Perfect Game... Recorded a No-Hitter (non-PG)... Struck Out 10 Batters... Recorded Three-Pitch Inning... Recorded Three Pickoffs in a Game... Threw Four Wild Pitches... Hit Four Batters... Balked Twice...

Threw Complete Game Shutout... Bryan Radziewski (4/27/2013 vs. Virginia Tech) David Gil (5/12/2000, 5/27/2000) J.D. Cockroft (5/31/2003 vs. FAU) Javi Salas (3/4/2014 vs. Villanova) Alex Fernandez (3/18/1989 vs. Maine) Andrew Suarez (2/16/2014 vs. Maine) Chris Hernandez (6/2/2010 vs. Florida) Brian Walker (3/16/2001 vs. East Carolina) Chris Sheffield (5/5/2011 vs. Jacksonville) Iden Nazario (3/15/2009 vs. Duke) Enrique Garcia (6/8/2008 vs. Arizona)







2014 MIAMI HURRICANES BASEBALL

PITCHER PROFILES

31 • SAM ABRAMS

RHP

5-9 • 185 • JR • Miami, FL • Killian

- Made season debut against UCF (March 18)
- · Provides different look out of bullpen with sidearm delivery
- Saw action in three games in 2013, totaling 1.2 innings
- Local product, who carried a perfect 4.0 GPA in high school

CAREER STATISTICS

YEAR	ERA	W-L	APP	ΙP	Н	R	ER	BB	SO	B/AVG
2014	6.75	0-0	2	1.1	1	1	1	0	1	.200
2013	10.80	0.0	3	1.2	1	2	2	2	2	.200
YEAR 2014 2013 2011	3.72	0-0	7	9.2	9	5	4	4	5	.243
CARFEE	1 07	0.0	12	122	11	Ω	7	6	Q	

CARFER HIGHS

Innings: 3.2, vs. Florida, 3/26/2011

Hits: 2. four times

Runs: 4, vs. Georgia Tech, 3/26/2011

Earned Runs: 4, vs. Georgia Tech, 3/26/2011

Strikeouts: 2, twice Walks: 2, twice

34 • DERIK BEAUPREZ

RHP

6-5 • 233 • FR • Cherry Hills Vill., CO • Cherry Creek

- Made career-first start against FGCU (March 19), throwing 3.0 IP
- Made career debut against Bethune-Cookman (March 11)
- Drafted in 25th round of 2013 MLB Draft by Boston Red Sox
- Ranked No. 128 high school senior nationwide by Perfect Game
- Hit .468 with five home runs and 26 RBI senior season
- Back-to-back first-team All-Colorado from Denver Post (2012-13)

CAREER STATISTICS

YEAR	ERA	W-L	APP	IP	Н	R	ER	BB	SO	B/AVG
2014	0.87	1-0	3	10.1	6	1	1	1	6	.171

CAREER HIGHS

Innings: 5.0, vs. FGCU, 3/26/2014 Hits: 4, vs. FGCU, 3/19/2014 Runs: 1, vs. FGCU, 3/19/2014 Earned Runs: 1, vs. FGCU, 3/19/2014 Strikeouts: 4, vs. FGCU, 3/26/2014 Walks: 1, vs. FGCU, 3/26/2014

19 • BRYAN GARCIA

RHP

- 6-1 195 FR Miami, FL Christopher Columbus
- Tied for 2nd in ACC with seven saves, including five of 1 + IP
- Threw 3.0 clean innings of relief in win over FGCU (March 19) Recorded back-to-back saves against Florida and Boston College
- Notched two-inning save in upset of No. 2 FSU (Feb. 28)
- Named 2013 Class 6A-8A Pitcher of the Year by Miami Herald
- Finished senior season with 8-1 record, 82 strikeouts, 1.23 ERA

CAREER STATISTICS

YEAR	ERA	W-L	APP	IP	Н	R	ER	BB	SO	B/AVG
2014			14	24.0	21	6	5	10	24	.244
CAREE	RHIGH	21								

Innings: 3.0. vs. FGCU, 3/19/2014

Hits: 3, three times

Runs: 2, vs. Virginia, 3/24/2014

Earned Runs: 3, vs. Virginia, 3/24/2014

Strikeouts: 3, four times Walks: 2, three times

14 • DANNY GARCIA

LHP

6-1 • 195 • FR • Miami, FL • Westwood Christian

- Made career-first start versus Villanova (3/5), striking out eight
- Shifted from team's midweek starter into bullpen lefthander
- Earned first-team All-Dade from *Miami Herald* last two seasons

CARFER STATISTICS

YEAR	ERA	W-L	APP	IP	Н	R	ER	BB	SO	B/AVG
2014	4.96	0-1	7	16.1	17	10	9	8	15	.266

CAREER HIGHS

Innings: 4.2. vs. Stetson, 3/12/2014 Hits: 9, vs. UCF, 3/18/2014 Farned Runs: 3 vs. IICE 3/18/2014 Strikeouts: 8, vs. Villanova, 3/5/2014

Walks: 2, twice

39 • COOPER HAMMOND

6-2 • 196 • FR • Venice, FL • Venice

- · Has allowed just one earned run in last 10 appearances
- Tied for team lead with 14 appearances out of bullpen
- Named 2013 Sarasota-Herald Tribune 7A Player of the Year
- Registered 9-0 record with 0.13 ERA in 56 innings as HS senior

CAREER STATISTICS

YEAR	ERA	W-L	APP	IP	Н	R	ER	BB	SO	B/AVG
2014	2.57	3-0	14	14.0	12	7	4	4	18	.226

CAREER HIGHS

Innings: 2.0, vs. Bethune-Cookman, 3/11/2014

Hits: 3, vs. Stetson, 3/12/2014

Runs: 2, twice

Earned Runs: 1, four times

Strikeouts: 3, vs. Georgia Tech, 3/14/2014

Walks: 1, four times

38 • RYAN OTERO

RHP

RHP

6-3 • 195 • SO • Coral Gables, FL • Ransom Everglades

- Made season debut against UCF (March 18)
- Redshirt freshman season (2012) and made career debut in 2013

CAREER STATISTICS

YEAR	ERA	W-L	APP	IΡ	Н	R	ER	BB	SO	B/AVG	
2014	0.00	0-0	1	0.1	1	0	0	0	1	.333	
2013	13.50	0-0	4	3.1	4	7	5	5	2	.267	
CAREER	12.27	0-0	5	3.2	5	7	5	5	2		

CAREER HIGHS

Innings: 1.0, three times Hits: 3. vs. Virginia, 3/29/2013 Runs: 4, vs. Virginia, 3/29/2013 Earned Runs: 3, twice Strikeouts: 1, three times Walks: 2, vs. Illinois State, 3/12/2013

16 • AJ SALCINES

LHP

6-0 • 202 • SR • Miami, FL • Christopher Columbus

- Named one of 30 Senior CLASS Award Candidates in March
- Finished 2013 first in appearances (28), second in wins (three), first in strikeouts (30) and first in innings (29.2) among relievers
- Named 2012 Team MVP after dominant sophomore season

CAREER STATISTICS

YEAR	ERA	W-L	APP	IP	Н	R	ER	BB	SO	B/AVG
2014	13.50	0-1	8	5.1	10	9	8	6	8	.417
2013	7.28	3-3	28	29.2	35	27	24	14	30	.292
2012	1.40	3-0	39	38.2	26	10	6	11	44	.193
2011	5.27	1-0	18	27.1	33	18	16	13	27	.306

CAREER 4.81 7-4 92 101.0 104 64 54 44 109

CAREER HIGHS

Innings: 4.0. vs. FGCU, 3/23/2011 Hits: 5, vs. Virginia, 3/30/2013 Runs: 7, vs. Florida State, 3/2/2014 Earned Runs: 6, vs. Florida State, 3/2/2014 Strikeouts: 4, twice Walks: 2, four times

The UB as eball.com

32 • ADAM SARGENT

RHP

- 5-11 195 SR Miami, Fla. Palmetto Senior
- · Ranks fourth on team with nine appearances out of bullpen
- Missed first half of 2013 with arm tightness
- Served as one of team's most reliable relievers in 2012
- Allowed just eight runs in 25.2 innings as sophomore, striking out 24 batters and allowing just 13 walks

CAREER STATISTICS

YEAR	ERA	W-L	APP	IP	Н	R	ER	BB	SO	B/AVG
2014	5.68	0-0	9	6.1	11	4	4	5	7	.379
2013	4.50	0-0	4	2.0	2	4	1	4	2	.250
2012	2.81	0-2	27	25.2	28	11	8	13	24	.267
2011	4.40	2-2	29	30.2	25	16	15	15	25	.227

CAREER 3.90 2-4 68 64.2 66 35 28 37

CARFER HIGHS

Innings: 3.0, vs. Appalachian State, 2/24/2011 Hits: 5, vs. Virginia, 4/30/2012

Runs: 4, twice Earned Runs: 4, twice Strikeouts: 3, four times

Walks: 2. twice

52 • DANIEL SAYLES

LHP

RHP

LHP

6-4 • 212 • Jr. • Wauwatosa, Wisc. • Sacra. City Coll.

- Made career debut with scoreless inning in win over Villanova (3/5)
- Spent two seasons at Sacramento City College
- Named 2012-13 Male Scholar-Athlete of the Year in final season
- Threw 76.1 innings with 49 strikeouts and 3.77 ERA in 2013

CAREER STATISTICS

YEAR	ERA	W-L	APP	IP	Н	R	ER	BB	SO	B/AVG
2014	7.36	0-1	5	3.2	5	4	3	2	3	.385

47 • ENRIQUE SOSA

5-10 • 180 • SO • Panama City, Panama

- Made five appearances freshman year in 2013, all out of bullpen
- Allowed five earned runs in 7.0 innings (6.40 ERA)
- Went career-high 2.2 innings against Illinois State (March 12)

CAREER STATISTICS

YEAR	ERA	W-L	APP	IP	Н	R	ER	BB	SO	B/AVG
2014	8.53	0-1	4	6.1	6	8	6	6	7	.240
2013	6.43	0-0	5	7.0	8	5	5	6	3	.296

CAREER 7.42 0-1 9 13.1 14 13 11 12 10

CAREER HIGHS

Innings: 2.2. twice Hits: 3, vs. Duke, 3/9/2013 Runs: 4, vs. Virginia, 3/23/2014 Earned Runs: 23, vs. Virginia, 3/23/2014 Strikeouts: 4, vs. Bethune-Cookman, 3/11/2014

43 • THOMAS WOODREY

6-3 • 205 • SO. • Lighthouse Point, FL • Card. Gibbons

- Tied for team lead with 14 appearances out of bullpen
- Has allowed one earned run in last 9.2 innings combined
- Totaled 40.1 innings, fifth-most of any pitcher on staff
- Ended season with 4-0 record and 3.12 ERA Finished with 30 strikeouts compared to just 14 walks

CAREE	RSTA	HSH	เร							
YEAR	ERA	W-L	APP	IP	Н	R	ER	BB	SO	B/AVG
2014	3.48	1-0	14	20.2	16	8	8	6	16	.213
2013	3 12	4-N	19	4N 1	35	18	14	14	30	230

CAREER 3.25 5-0 33 61.0 51 26 22 20 46

CAREER HIGHS

Innings: 8.0. vs. Maine, 3/5/2013 Hits: 7, vs. FAU, 2/20/2013 Runs: 4, vs. Florida State, 3/1/2014 Earned Runs: 4, vs. Florida State, 3/1/2014 Strikeouts: 5, vs. FAU, 2/20/2013 Walks: 5, vs. FAU, 2/20/2013







PLAYER PROFILES

HITTER PROFILES

13 • WILLIE ABREU

0F

6-4 • 225 • FR • Hialeah, FL • Mater Academy

- Hitting .467 over his last five games with .600 on-base percentage
- Drove in career-high three runs in series finale vs. Virginia (3/24)
- . Registered career-first homer solo shot against Florida (2/21)
- · Drafted in 14th round of 2013 MLB Draft by Cincinnati Reds
- Earned Miami Herald first-team All-Dade recognition in 2013
- Ranked No. 175 Draft-eligible prosect in 2013 by Perfect Game

CAREER STATISTICS

YEAR	AVG	GP-GS	AB	R	Н	2B	3B	HR	RBI	SB-A
2014	.327	29-27	98	20	32	3	1	1	14	2-3

CAREER HIGHS

At Bats: 5, vs. Maine, 2/16/2014

Runs: 3, twice

Hits: 3. vs. Florida State, 3/2/2014 **RBI:** 3, vs. Virginia, 3/24/2014

Walks: 2, three times Steals: 1. twice

Hitting Streak: 5 games (current)

0 • ZACK COLLINS

DH/C

6-3 • 220 • FR • Pembroke Pines, Fla. • Amer Heritage

- Hitting .452 over last five games with .850 slugging percentage
- Hit two home runs against NC State (3/30), ranks 2nd in ACC w/6
- . Became first Hurricane since Yonder Alonso (2006) to record home run as career-first hit - three-run blast against UF (2/22)
- Drafted by Cincinnati Reds in 27th round of 2013 MLB Draft
- · Selected to All-Broward first team by Sun-Sentinel final two years
- Named to All-Broward first team by Miami Herald in 2012 & 2013

CAREER STATISTICS

YEAK	AVG	GP-GS	AB	К	н	2B	3B	HK	KBI	SB-A
2014	.224	27-24	85	12	19	5	0	6	19	0-0

CARFER HIGHS

At Bats: 6, vs. NC State, 3/30/2014

Runs: 2, vs. Virginia, 3/22/2014

Hits: 3, three times RBI: 6, vs. NC State, 3/30/2014

Walks: 2, twice Steals: N/A

litting Streak: 3 games

36 • DALE CAREY

0F

6-2 • 207 • SR • Marietta, Ga. • Wheeler

- · Ranks third in ACC with five home runs this season
- Career-best 10-game hitting streak snapped vs. FGCU (March 19)
- Hit two home runs in team's series with Florida (Feb. 21 Feb. 23)
- Rated No. 8 senior in nation by Baseball America prior to 2014
- · Serves as one of team's most veteran players, having made 173 appearances and 151 starts in three seasons (2011-13)

CAREER STATISTICS

YEAR	AVG	GP-GS	AB	R	Н	2B	3B	HR	RBI	SB-A
2014	.281	29-29	114	26	32	9	1	5	11	9-13
2013	.192	57-49	146	22	28	5	2	1	12	12-17
2012	.271	58-58	214	42	58	11	2	2	20	9-14
2011	.271	29-29 57-49 58-58 58-44	155	30	42	8	0	1	24	5-7
CAREER	.254	202-180	629	120	160	33	5	9	67	35-51

CAREER HIGHS

At Bats: 6, twice

Runs: 3, four times Hits: 3, five times RBI: 3, three times

Walks: 3, vs. Maryland, 3/23/2012

Steals: 2 three times Hitting Streak: 10 games

49 • CARLOS DIAZ

5-10 • 185 • FR • Bayamon, Puerto Rico

- Played at Grandview Preparatory School
- Selected to Rawlings Preseason All-America (Canada/Puerto Rico) Region Team in 2013
- Earned 2012 Perfect Game Underclass All-America honorable mention honors after junior season

CAREER STATISTICS

YEAR	AVG	GP-GS	AB	R	Н	2B	3B	HR	RBI	SB-A
2014	.000	5-0	2	1	0	0	0	0	0	0-0

44 • SEBASTIAN DIAZ

0F

C

6-1 • 170 • FR • Southwest Ranches, FL • University

- · Made diving catch in 8th to preserve Javi Salas' perfect game
- Earned 2012 second-team All-Broward honors from Miami Herald
- Named All-Broward honorable mention by Miami Herald in 2011
- All-Broward honorable mention from Sun-Sentinel in 2011-12

CAREER STATISTICS

YEAR	AVG	GP-GS	AB	R	Н	2B	3B	HR	RBI	SB-A
2014	.000	4-0	4	1	0	0	0	0	0	0-0

41 • RICKY EUSEBIO

0F

1B

5-10 • 175 • SO • Homestead, FL • Gulliver Prep

- Considered among team's best defensive outfielders
- Saw action in 47 games in his first season, including 23 starts
- Finished 2013 with 21 hits in 95 AB's (.221 average) and 14 runs
- Drove in career-high three runs in win over Va Tech on March 22
- Named to first team All-Dade senior season by Miami Herald

CAREER STATISTICS

YEAR	AVG	GP-GS	AB	R	Н	2B	3B	HR	RBI	SB-A
2014	.190	23-5	21	3	4	0	0	0	2	2-2
2013	.221	47-23	95	14	21	3	0	0	8	8-9
CADEEL	216	70 20	116	17	25	2	n	n	10	10 11

CAREER HIGHS

At Bats: 5, twice Runs: 2, twice Hits: 2, twice

RBI: 3, vs. Virginia Tech, 3/22/2013 Walks: 2, vs. Virginia Tech, 3/22/2013 Steals: 2, vs. North Carolina, 3/17/2013

Hitting Streak: 5 games

27 • BRAD FIEGER

- 6-1 193 SR Naples, FL Naples . Ranks fourth among ACC's active all-time leaders in hits with 203
- · Also ranks among ACC all-time active leaders in games started (201, second), doubles (48, fourth) and RBI (120, fourth)
- Led team with five hits and five RBI in sweep of Nova (3/4-3/5)
- Ranked among team's offensive leaders in 2013, including hits (50, fifth), batting average (.279, fourth), doubles (13, third) and RBI (34, second).

CAREER STATISTICS

YEAR	AVG	GP-GS	AB	R	Н	2B	3B	HR	RBI	SB-A
2014	.221	28-27	104	11	23	7	0	1	19	0-1
2013	.279	56-55	179	14	50	13	0	0	34	2-4
2012	.295	59-59	224	29	66	14	0	4	39	3-4
2011	.280	61-60	225	28	63	14	0	2	29	1-1
CAREER	.277	204-201	732	82	203	48	0	7	121	6-10

CAREER HIGHS

At Bats: 7, twice Runs: 4, vs. FGCU, 4/29/2011 Hits: 4. twice RBI: 5, vs. Illinois State, 3/13/2013 Steals: 1, six times

Hitting Streak: 14 games

7 • ALEX HERNANDEZ

5-8 • 170 • SR • West Palm Beach, FL • PB Central

- Ranks third among all Hurricanes with six doubles this season
- · Has started all 91 games during his two-year career
- Moved from shortstop back to second base ahead of FSU series
- Led team with .455 average in series against UF (5-for-11)
- Ranked as the leader in multiple offensive categories in 2013. including at bats (225), hits (60) & runs (42)

CAREER STATISTICS

AVG	GP-GS	AB	R	Н	2B	3B	HR	RBI	SB-A
.221	29-29	104	12	23	6	0	0	10	2-4
.267	62-62	225	42	60	16	0	1	31	4-11
	AVG .221	AVG GP-GS .221 29-29	AVG GP-GS AB .221 29-29 104	AVG GP-GS AB R .221 29-29 104 12	.221 29-29 104 12 23	AVG GP-GS AB R H 2B .221 29-29 104 12 23 6	AVG GP-GS AB R H 2B 3B .221 29-29 104 12 23 6 0	AVG GP-GS AB R H 2B 3B HR .221 29-29 104 12 23 6 0 0	AVG CP-GS AB R H 2B 3B HR RBI .221 29-29 104 12 23 6 0 0 10 .267 62-62 225 42 60 16 0 1 31

CAREER .261 91-91 329 54 83 22 0 1 41 6-15

CAREER HIGHS

At Bats: 5, seven times Runs: 3, twice Hits: 3. three times

RBI: 3, vs. St. John's, 5/3/2013

Steals: 1. six times Hitting Streak: 9 games

28 • JACOB HEYWARD

OF

INF

6-3 • 201 • FR • McDonough, GA • Eagle's Landing

- Recorded career-first hit in team's win over Villanova (3/4)
- Drafted in the 38th round of the 2013 MLB Draft by Atlanta Ranked No. 196 senior overall (No. 11 in Georgia) by Perfect Game
- . Batted .331 with nine homers and 42 RBI senior year, guiding Eagle's Landing Christian Academy to Class A championship

CAREER STATISTICS

OAIIE			•							
YEAR	AVG	GP-GS	AB	R	Н	2B	3B	HR	RBI	SB-A
2014	111	7 2	0	1	- 1	- 1	n	n	n	0.0

40 • GARRETT KENNEDY

C

- 6-1 205 JR Davie, Fla. Archbishop McCarthy
- Connected for two home runs in series against Florida (2/21-2/23) Serves as team's primary catcher, where he impresses defensively
- Finished with .282 average in 2013 third-best among starters
- 417 on-base percentage and 27 walks ranked second on team.
- Named to 2013 Louisville Regional All-Tournament Team
- Led team with seven hits in 20 postseason at bats (.350 AVG)

II 2D 2D IID DDI

CAREER STATISTICS

TEAR	AVG	66-69	AB	ĸ	п	ZB	JB	пĸ	KBI	2R-W
2014	.215	27-25	79	11	17	3	0	2	11	0-0
2013	.282	45-39	124	17	35	4	0	3	16	0-2
2012	.165	40-31	85	6	14	0	0	0	4	0-1
CAREE	R .229	112-95	288	34	66	7	0	5	31	0-3

CAREER HIGHS

At Bats: 5, vs. St. Thomas, 3/28/2012 Runs: 3, twice Hits: 3, vs. Oklahoma State, 5/31/2013 RBI: 3, vs. Oklahoma State, 5/31/2013

Walks: 3, vs. St. John's, 3/5/2013

Hitting Streak: 4 games

10 • JOHN LAWROSKI

INF/OF

5-10 • 180 • SR • Ocala, FL • Trinity Catholic

- · Saw action in 16 games, including two starts, in 2013 . Serves as one of team's primary pinch-runners
- Made career-first start at Virginia (March 30, 2013)
- Dual-sport athlete (baseball/football) at Birmingham Southern

CAREER STATISTICS

YEAR	AVG	GP-GS	AB	R	Н	2B	3B	HR	RBI	SB-A
2014	.000	8-0	2	0	0	0	0	0	0	0-0
2013	.000	16-2	12	2	0	0	0	0	0	4-4
CAREEI	R .000	24-2	14	2	0	0	0	0	0	4-4









ı 🚺

PLAYER PROFILES

51 • BRANDON LOPEZ

SS

6-1 • 170 • SO • Miramar, FL • American Heritage

- Made spring debut in exhibition against Miami Marlins (2/26)
- Has started past 22 games at shortstop since injury to knee
- Tied career high with four RBI in team's series opener with BC
- Registered 10 multi-hit games in 2013 fifth-most on team
- Hit career-first home run at Wake Forest (May 10, 2013)
- Drafted in 34th round of 2012 MLB Draft by Toronto
- Selected to All-Broward first team by Miami Herald in 2012

CAREER STATISTICS

YEAR	AVG	GP-GS	AB	R	Н	2B	3B	HR	RBI	SB-A	
2014	.233	22-22	73	9	17	2	1	0	14	1-2	
2013	.243	59-58	181	17	44	1	0	1	15	SB-A 1-2 5-7	
CAREER	.240	81-80	254	26	61	3	1	1	29	6-9	

CAREER HIGHS

At Bats: 5, vs. St. John's, 5/5/2013

Runs: 2, twice Hits: 3, four times RBI: 4, twice

Walks: 2, vs. Duke, 3/10/2013 Steals: 1, five times Hitting Streak: 7 games

42 • EDGAR MICHELANGELI

6-2 • 205 • SO • Miami, FL • Florida Christian

- Earned career-first start against Stetson (3/12)
- Recorded career-first hit in 11-1 win over Maine (2/16)
- Sat out 2013 season due to NCAA transfer regulations
- Named second-team All-Dade by Miami Herald after junior season (2011) and senior season (2012)
- . Hit .413 with six homeruns and 32 RBI as junior

CAREER STATISTICS

YEAR	AVG	GP-GS	AB	R	Н	2B	3B	HR	RBI	SB-A	
2014	.250	7-4	20	2	5	3	0	0	4	0-0	

9 • TYLER PALMER

OF

INF

- 5-11 189 SR Pembroke Pines, FL University
- RBI double in seventh inning was gamewinner vs. NCSU (3/30)
 NCSU (3/30)
- Knocked in two-RBI single in ninth to clinch win over GT (3/14)
- Named team captain prior to 2014 season
- Six-game hitting streak snapped in series finale vs. FSU (3/2)
- Saw action in 48 games in 2013, including starts in 36 games
- Named to 2013 Louisville Regional All-Tournament Team

CAREER STATISTICS

YEAK	AVG	GP-GS	AB	К	н	2B	3B	HK	KBI	SR-A
2014	.260	28-28	104	18	27	4	1	2	15	8-11
2013	.268	48-36	142	24	38	4	0	0	6	11-15
		28-28 48-36 46-44								
CAREER	.259	122-108	398	72	103	16	1	6	41	29-39

CAREER HIGHS

At Bats: 6, vs North Carolina, 4/17/2012

Runs: 3, twice Hits: 3, four times

RBI: 4, vs. Georgia Tech, 3/14/2014

Walks: 3, vs. Boston College, 3/10/2012

Steals: 2, three times Hitting Streak: 7 games

2 • LAZ RIVERA

6-0 • 180 • FR • Miami, FL • Christopher Columbus

- Named to 2013 All-Dade second team by *Miami Herald*
- · Hit .373 with one home run, 13 RBI and 10 steals senior year
- Selected to compete for 6A-8A at 2013 All-Dade All-Star Game
- Earned 2012 All-Dade honorable mention from Miami Herald

CARFER STATISTICS

OVIILE	-11 0 17	1110110	u							
YEAR	AVG	GP-GS	AB	R	Н	2B	3B	HR	RBI	SB-A
2014	.200	4-2	5	1	1	0	0	0	1	1-1

4 • JOHNNY RUIZ

INF

5-11 • 195 • FR • Coral Gables, FL • Westminster Chr.

- Has started past nine games at third base
- Registered career-first three-hit game last game vs. FGCU (3/26)
- Named 2013 4A-2A Player of the Year by Miami Herald
- Hit .564 with five home runs and 40 RBI during senior season
 - Selected first-team All-Dade as junior by *Miami Herald,* hitting .505 with five home runs and 21 RBI

CAREER STATISTICS

YEAR	AVG	GP-GS	AB	R	Н	2B	3B	HR	RBI	SB-A
2014	.250	20-14	44	9	11	2	0	0	4	1-3

CARFER HIGHS

At Bats: 4, five times

Runs: 2, twice

Hits: 3, vs. FGCU, 3/26/2014 RBI: 2, vs. Virginia, 3/23/2014 Walks: 2, four times

Steals: 1, vs. Florida, 2/21/2014 Hitting Streak: 2 games

8 • DAVID THOMPSON

3B

6-2 • 207 • SO • Miami, FL • Westminster Christian

- Underwent surgery for arm swelling on March 24 timetable for return is uncertain, missed past six games due to swelling
- Hitting an impressive .579 in conference play this season
- Earned Freshman All-America honors from *Perfect Game* in 2013
- Led team in several offensive categories, including home runs (six), RBI (46), total bases (84) and multi-RBI games (14)
- Was the first three-time *Miami Herald* Athlete of the Year winner
- State home run leader for single season (19) and career (55)

CAREER STATISTICS

YEAR	AVG	GP-GS	AB	R	Н	2B	3B	HR	RBI	SB-A
2014	.328	19-19	64	10	21	5	1	0	10	0-1
2013	.286	52-51	182	22	52	14	0	6	46	3-5
								_		
CAREE	R .298	71-70	246	32	73	19	- 1	6	56	3-6

CARFER HIGHS

At Bats: 5, five times

Runs: 3, vs. Georgia Tech, 5/17/2013 Hits: 3, vs. Georgia Tech, 3/14/2014 RBI: 5, vs. Georgia Tech, 5/17/2013

Walks: 2, three times Steals: 1, three times Hitting Streak: 9 games

24 • BRAD ZUNICA

6-6 • 254 • FR • Brandeneton, FL • Lakewood Ranch

- Career-first start against FSU (3/2): went 2-for-4, 2B and 2 RBI
 Skipped senior year of high school to enroll full year early
- Named 2013 *Bradenton Herald* All-Area Player of the Year
- Named 2013 Bradenton Heraid All-Area Player of the Year
 Batted .468 with eight home runs, 29 RBI and 27 runs in 2013
- Finished year 4-4 as pitcher with 2.60 ERA and 44 strikeouts

CAREER STATISTICS

YEAR	AVG	GP-GS	AB	R	Н	2B	3B	HR	RBI	SB-A
2014	.211	9-4	19	3	4	1	0	0	2	0-0

CAREER HIGHS

At Bats: 4, three times
Runs: 1, three times

Runs: 1, three times Hits: 2, vs. Florida State, 3/2/2014 RBI: 2, vs. Florida State, 3/2/2014 Walks: 1, vs. Villanova, 3/4/2014

Steals: N/A
Hitting Streak: N/A

PITCHER PROFILES START-BY-START

18 •	CHR	IS E	DIAZ	4					Lŀ	ΗP
DATE	OPP.	W-L	IP	Н	R	ER	ВВ	SO	NP	
2/14	Maine	W	5.0	6	1	1	3	7	94	
2/21	Florida	W	7.0	8	3	3	0	3	99	
2/28	FSU	W	7.0	4	1	0	2	6	99	
3/7	BC	W	7.1	5	2	2	1	7	100	
3/14	GT	ND	4.2	9	5	4	4	4	99	
3/22	UVa	W	7.1	5	1	1	3	3	103	
3/28	NCSU	ND	5.1	1	1	0	2	4	71	

ı	77 •	BRY	ΑN	RAD	Z	EV	VSK	(LH	
	DATE	OPP.	W-L	IP	Н	R	ER	ВВ	SO	NP	
	2/15	Maine	L	5.0	4	2	1	2	10	86	
	2/22	Florida	ND	5.2	6	2	2	2	6	92	
	3/1	FSU	L	4.1	3	5	5	5	5	103	
	3/8	BC	W	7.0	3	2	0	3	8	114	
	3/15	GT	ND	5.0	7	6	4	4	3	95	
	3/24	UVa	ND	7.0	4	3	3	6	7	123	

5 7 108

LHP

NCSU ND 6.0 7 5 5

30 •	AND	RE	N S	UA	RE	Z			LH	P
DATE	OPP.	W-L	ΙP	Н	R	ER	BB	SO	NP	
2/16	Maine	W	5.0	4	2	1	0	10	87	
2/23	Florida	L	7.0	11	6	4	1	5	100	
3/2	FSU	ND	5.0	7	6	6	3	5	103	
3/9	BC	W	7.0	4	1	0	2	3	107	
3/15	GT	ND	9.0	4	2	2	2	7	109	
3/23	UVa	ND	6.2	9	2	2	0	3	95	
3/29	NCSU	W	8.0	5	1	1	0	3	105	

22 • JAVI SALAS RHP

DAIE	UPP.	VV-L	IP	п	n	EK	ВB	อบ	MP	
2/19	FAU	L	6.0	6	3	3	0	7	81	
3/4	NOVA	W	9.0	0	0	0	0	6	113	
3/11	B-CU	L	1.0	6	6	5	1	0	35	

14 • DANNY GARCIA

DATE OPP. W-L ΙP H R FR BB SO NP 3/5 NOVA ND 4.0 2 2 2 2 8 66 STET ND 4.2 4 67 3/12 3 2 2 1 UCF 4.0 9 3 3 2 90

34 • DERIK BEAUPREZ RHP

DATE OPP W.I RR SO NP IP H R ER 3/19 FGCU ND 3.0 4 1 1 0 1 51 3/26 FGCU W 5.0 1 0 0 1 4







U

STARTING PITCHER PROFILES



Sophomore (2013)...

Ranked among ACC leaders in several statistical categories after dominant campaign...Selected semifinalist for inaugural Gregg Olson Award honoring college baseball's breakout player... Earned 2013 All-ABCA second team recognition...Named Opening Day starter prior to team's series with Rutgers... Ended regular season ranked second in conference in ERA and innings pitched... Finished year with lowest ERA (1.64) and most innings (109.2) of any pitcher on staff... Delivered 14 quality starts (at least six innings, three earned runs or less) in 16 chances, including nine straight to end season...Held hitters to .250 average with 78 strikeouts, allowing just 20 earned runs... Allowed just two earned runs over six starts (44.1 innings) from April 5 through May 10, combining for 0.41 ERA...Recorded career-first double-digit strikeout game (10) in 7-0 win over Oklahoma State (May 31) at Louisville Regional.

Freshman (2012)...

Served as one of team's key arms out of bullpen in first year as a Hurricane, registering 23 appearances...Made two starts on year, finishing with 4.18 ERA and 2-1 record...Struck out 20 batters in 32.1 innings of work while walking 13 batters...Allowed only four extra-base hits (all doubles) all season...


Registered then-career best six-inning scoreless streak stretching across six appearances from March 30 to April 18...Went three innings in first career start against Florida Atlantic, striking out two bat- ters in three scoreless frames...

CAREER HIGHS

Innings: 8.0, four times
Hits Allowed: 11, vs. Duke, 3/8/2013
Runs Allowed: 6, vs. Virginia, 3/29/2013
Earned Runs Allowed: 5, vs. Virginia, 3/29/2013
Strikeouts: 10, vs. Oklahoma State, 5/31/2013
Walks: 5, vs. Oklahoma State, 5/31/2013

CAREER STATISTICS

YEAR	ERA	W-L	APP	IP	Н	R	ER	BB	SO	B/AVG
2014	2.27	5-0	6	43.2	38	14	11	15	34	.242
2013	1.64	7-5	16	109.2	101	29	20	27	78	.250
2012										
CAREER	2.23	14-6	45	185.2	174	60	46	55	132	



Redshirt Sophomore (2013)...

Recovered from 2012 season-ending shoulder surgery to deliver one of most dominant campaigns nationwide...Became program's first All-American since 2010, earning second-team Louisville Slugger honors (Collegiate Baseball)... Recognized as All-ACC first-team selection...Named to 2013 Golden Spikes Award Midseason Watch List by USA Baseball...Captured one of four nods on ABCA All-Atlantic Region first team...Earned third-team Rawlings All-America honors...Finished with a 9-3 record and 1.78 ERA in 14 starts...Struck out career-high 109 batters in 91.0 innings... Marked return to weekend rotation with complete game shutout of Virginia Tech (March 23), striking out career-best 16 batters - three shy of conference single-game record...

Sophomore (2012)...

Recorded five starts before missing rest of year to season-ending surgery... Finished with 2-0 record and 3.08 ERA in limited action...Struck out 21 batters in 26.1 innings of work...

Freshman (2011)...

Named to the 2011 Baseball America Freshman All-America Second Team... Finished the 2011 campaign with a team-leading nine wins, amassing a 9-2 record with a team third-lowest 3.35 earned run average... The Florida Christian School product started a team-high matching 16 games for the Hurricanes, and was the first freshman in over 20 years to start a season-opener on the hill.

CAREER HIGHS

Innings: 9.0, twice
Hits Allowed: 9, twice
Runs Allowed: 8, vs. Florida, 3/4/2011
Earned Runs Allowed: 5, twice
Strikeouts: 16, vs. Virginia Tech, 3/23/2013

Walks: 6, twice

CAREER STATISTICS

YEAR										B/AVG
2014	4.28	1-2	7	40.0	34	25	19	27	46	.236
2013	1.78	9-3	15	91.0	53	24	18	30	109	.175
2013 2012 2011	3.08	2-0	5	26.1	24	10	9	14	21	.250
2011	3.35	9-2	16	91.1	87	48	34	37	92	.252
CAREER	2.90	21-7	48	248.2	198	107	80	108	268	









STARTING PITCHER PROFILES



Sophomore (2013)...

Recovered from shoulder surgery and made 15 starts as member of weekend rotation...Finished with 3-5 record and 3.95 ERA...Threw 86.2 innings, thirdmost of any pitcher on staff...Struck out 57 batters and issued 19 walks... Went 5.0 shutout innings in first career start against Rutgers (Feb. 17)... Allowed one earned run in 7.0 innings in 5-3 win over Duke (March 10)... Struck out career-high seven in 6.2 innings at North Carolina (March 17)... Named ACC Pitcher of the Week for complete-game shutout of Clemson (April 22)...Matched career high with seven strikeouts in 8.0 innings against Boston College (April 28)...Yielded one earned in 6.2 innings in 6-4 win over St. John's (May 5)...Totaled 12.0 innings in two postseason starts against North Carolina (May 23) and Oklahoma State (June 2) with eight strikeouts and one walk.

Freshman (2012)...

Missed nearly entire season rehabbing from surgery...Started and pitched thre impressive innings against the Miami Marlins in the team's stadium-opening exhibition at Marlins Park...

High School/Prep...

Played at Christopher Columbus High School under head coach Joe Weber... Played club league for the Florida Legends and coaches Angel Herrera and Carlos Marts... As a senior, helped Columbus to an 18-7 record... Tossed 34 complete innings, striking out 58 and collecting an ERA of 1.65 and a record of 5-3 on the campaign...

CAREER HIGHS

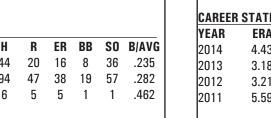
Innings: 9.0, twice Hits Allowed: 11, twice

Runs Allowed: 7, vs. North Carolina, 5/23/2013 Earned Runs Allowed: 7, vs. North Carolina, 5/23/2013

Strikeouts: 10, vs. Maine, 2/16/2014 Walks: 5, vs. Wake Forest, 5/12/2013

CAREER STATISTICS

YEAR	ERA	W-L	APP	IP	Н	R	ER	BB	SO	B/AVG
2014	3.02	3-1	7	47.2	44	20	16	8	36	.235
2013										
2012	19.29	0-0	3	2.1	6	5	5	1	1	.462
CAREER	3.88	6-7	25	136.2	144	72	59	28	94	





Junior (2013)...

Drafted by Minnesota Twins in 38th round of 2013 Major League Baseball First-Year Player Draft (No. 1130 overall)...Named team captain...Opened season in weekend rotation before shifting to bullpen late in year...Made 11 starts in 17 total appearances, finishing season with 5-5 record and 3.18 ERA... Delivered three straight quality starts (six innings or more, three earned runs or less) to open season...Threw six shutout innings in season debut against Rutgers (Feb. 16)...Yielded just one earned run in six innings at Florida (March 2)...Twirled career-first complete game against Stetson (April 10), scattering seven hits...

Sophomore (2012)...

Served as the team's fourth starter for the final four midweek match-ups of the regular season...Made 19 appearances on the year, including five starts...Tied for second on the team with six wins, finishing with a 6-3 record...Recorded a 3.21 ERA in 47.2 innings pitched, allowing 17 earned runs...Ranked fourth on the team with 48 strikeouts..Registered the only double-digit strikeout performance of the year for Miami

Freshman (2011)...

Saw action in 21 games out of the bullpen as a freshman for the Hurricanes... Picked up a 0-2 record on the year with an ERA of 5.59... Combined for one shutout... Tossed 29 complete innings, allowing 22 runs (18 earned)...

CAREER HIGHS

Innings: 9.0, vs. Stetson, 4/10/2013 Hits Allowed: 8, twice

Runs Allowed: 7, vs. North Carolina, 3/16/2013 Earned Runs Allowed: 7, vs. North Carolina, 3/16/2013

> Strikeouts: 10, vs. FAU, 4/24/2012 Walks: 3, twice

CAREER STATISTICS

OMILLEI	, , , , , , ,	, , , , , ,								
YEAR	ERA	W-L	APP	IP	Н	R	ER	BB	SO	B/AVG
	4.43	1-3	5	20.1	17	11	10	4	17	.227
	3.18	5-5	17	70.2	68	36	25	19	44	.256
2012	3.21	6-3	19	47.2	48	26	17	16	48	.261
2011	5.59	0-2	21	29.0	31	22	18	8	13	.279
CAREER	3.78	12-13	63	167.2	164	95	70	47	122	









Overall Statistics for Miami Hurricanes (as of Mar 30, 2014)

(All games Sorted by Batting avg)



Record: 17-12 Home: 11-7 Away: 5-5 Neutral: 1-0 ACC: 8-4

Player	avg	gp-gs	ab	r	h	2b	3b	hr	rbi	tb	slg%	bb	hp	so	gdp	ob%	sf	sh	sb-att	ро	а	е	fld%
David Thompson	.328	19-19	64	10	21	5	1	0	10	28	.438	8	1	9	1	.405	1	3	0-1	125	21	5	.967
Willie Abreu	.327	29-27	98	20	32	3	1	1	14	40	.408	17	0	24	0	.422	1	0	2-3	30	1	1	.969
Dale Carey	.281	29-29	114	26	32	9	1	5	11	58	.509	12	4	20	0	.369	0	4	9-13	56	0	0	1.000
Tyler Palmer	.260	28-28	104	18	27	4	1	2	15	39	.375	10	3	13	0	.342	0	7	8-11	44	3	1	.979
Johnny Ruiz	.250	20-14	44	9	11	2	0	0	4	13	.295	11	1	9	1	.411	0	4	1-3	4	38	7	.857
Brandon Lopez	.233	22-22	73	9	17	2	1	0	14	21	.288	4	0	11	3	.269	1	3	1-2	29	71	6	.943
Zack Collins	.224	27-24	85	12	19	5	0	6	19	42	.494	12	2	24	1	.330	1	0	0-0	64	7	1	.986
Alex Hernandez	.221	29-29	104	12	23	6	0	0	10	29	.279	9	2	19	1	.293	1	2	2-4	54	95	1	.993
Brad Fieger	.221	28-27	104	11	23	7	0	1	19	33	.317	5	1	6	2	.261	1	1	0-1	135	33	3	.982
Garrett Kennedy	.215	27-25	79	11	17	3	0	2	11	26	.329	8	3	15	0	.308	1	0	0-0	194	19	3	.986
Ricky Eusebio	.190	23-5	21	3	4	0	0	0	2	4	.190	1	0	6	0	.227	0	1	2-2	8	0	0	1.000
				_	_	_	_	_		_	امما		_	_		اءمما	_	_		ı			
Edgar Michelangeli	.250	7-4	20	2	5	3	0	0	4	8	.400	1	0	3	1	.286	0	_	0-0	1	10	3	.,
Brad Zunica	.211	9-4	19	3	4	1	0	0	2	5	.263	1	0	6	2	.250	0		0-0	0	0	0	.000
Laz Rivera	.200	5-2	5	1	1	0	0	0	1	1	.200	1	1	2	0	.429	0	0	1-1	2	5	2	.778
Jacob Heyward	.111	7-2	9	1	1	1	0	0	0	2	.222	2	0	4	0	.273	0	-	0-0	1	0	0	1.000
Sebastian Diaz	.000	4-0	4	1	0	0	0	0	0	0	.000	1	0	3	0	.200	0	0	0-0	1	0	0	1.000
Carlos Diaz	.000	5-0	2	1	0	0	0	0	0	0	.000	0	1	0	0	.333	0	0	0-0	12	1	0	1.000
John Lawroski	.000	8-0	2	0	0	0	0	0	0	0	.000	0	0	2	0	.000	0	0	0-0	0	0	1	.000
Totals	.249	29	951	150	237	51	5	17	136	349	.367	103	19	176	12	.332	7	25	26-41	781	356	43	.964
Opponents	.245	29	975	128	239	47	4	7	117	315	.323	102	22	239	19	.328	8	25	19-28	762	303	35	.968

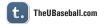
LOB - Team (193), Opp (223). DPs turned - Team (24), Opp (14). IBB - Team (4), Abreu, W. 2, Thompson, D. 1, Collins, Z. 1, Opp (6). Picked off - Fieger, B. 2, Carey, D. 2, Palmer, T. 2, Hernandez, A 1, Ruiz, J. 1, Thompson, D. 1.

(All games Sorted by Earned run avg)

Player	era	w-I	app gs	cq	sho	sv	ip	h	r	er	bb	so	2b	3b	hr	b/avg	wp	hp	bk s	ifa :	sha
Chris Diaz	2.27	5-0	7 7	0	0/0	0	43.2	38	14	11	15	34	5	0	1	.242	1	4	0	1	5
Andrew Suarez	3.02	3-1	7 7	0	0/0	o	47.2	44	20	16	8	36	4	3	2	.235	7	1	0	2	4
Bryan Radziewski	4.28	1-2	7 7	0	0/0	0	40.0	34	25	19	27	46	7	0	2	.236	2	1	0	3	4
Ryan Otero	0.00	0-0	1 0	0	0/0	ol	0.1	1	0	0	0	1	0	0	0	.333	0	0	0	0	0
Derik Beauprez	0.87	1-0	3 2	0	0/1	o	10.1	6	1	1	1	6	2	0	0	.171	0	0	0	0	0
Bryan Garcia	1.88	2-2	14 0	0	0/0	7	24.0	21	6	5	10	24	6	0	0	.244	2	1	0	1	3
Cooper Hammond	2.57	3-0	14 0	0	0/1	1	14.0	12	7	4	4	18	2	1	0	.226	0	4	0	0	1
Thomas Woodrey	3.48	1-0	14 0	0	0/1	o	20.2	16	8	8	6	16	3	0	0	.213	1	2	0	0	2
Javi Salas	4.43	1-3	5 3	1	1/0	0	20.1	17	11	10	4	17	4	0	1	.227	1	2	0	0	2
Danny Garcia	4.96	0-1	7 3	0	0/0	o	16.1	17	10	9	8	15	2	0	1	.266	1	3	0	1	1
Adam Sargent	5.68	0-0	9 0	0	0/0	0	6.1	11	4	4	5	7	5	0	0	.379	0	1	0	0	0
Sam Abrams	6.75	0-0	2 0	0	0/0	0	1.1	1	1	1	0	1	1	0	0	.200	0	1	0	0	0
Daniel Sayles	7.36	0-1	5 0	0	0/0	0	3.2	5	4	3	2	3	2	0	0	.385	2	0	0	0	0
Enrique Sosa	8.53	0-1	4 0	0	0/0	0	6.1	6	8	6	6	7	2	0	0	.240	1	1	0	0	1
AJ Salcines	13.50	0-1	8 0	0	0/0	1	5.1	10	9	8	6	8	2	0	0	.417	0	1	0	0	2
Totals	3.63	17-12	29 29	1	2/1	9	260.1	239	128	105	102	239	47	4	7	.245	18	22	0	8	25
Opponents	4.57	12-17	29 29	0	0/0	6	254.0	237	150	129	103	176	51	5	17	.249	18	19	4	7	25

PB - Team (3), Kennedy, G. 3, Opp (11). Pickoffs - Team (8), Radziewski 4, Hammond, C. 1, Diaz, C. 1, Woodrey, T. 1, Beauprez, D. 1, Opp (9). SBA/ATT - Kennedy, G. (12-16), Collins, Z. (4-5), Suarez, A. (4-4), Garcia, B. (3-4), Hammond, C. (4-4), Radziewski (3-4), Salas, J. (0-3), Diaz, C. (1-3), Diaz, Ca. (2-2), Sosa, E. (1-2), Woodrey, T. (1-2), Sargent, A. (1-1), Otero, R. (1-1).









Conference statistics for Miami Hurricanes (as of Mar 30, 2014)



(ACC games only Sorted by Batting avg)

Record: 8-4 Home: 4-2 Away: 4-2 ACC: 8-4

Player	avg	gp-gs	ab	r	h	2b	3b	hr	rbi	tb	slg%	bb	hp	so (gdp	ob%	sf	sh	sb-att	ро	а	e i	fld%
Willie Abreu	.375	12-12	40	7	15	2	1	0	8	19	.475	11	0	13	0	.500	1	0	1-1	16	0	1	.941
Ricky Eusebio	.333	11-0	3	1	1	0	0	0	0	1	.333	0	0	2	0	.333	0	0	0-0	1	0	0	1.000
Dale Carey	.271	12-12	48	12	13	5	1	2	5	26	.542	4	2	11	0	.352	0	2	3-4	23	0	0	1.000
Brandon Lopez	.233	12-12	43	4	10	1	1	0	11	13	.302	2	0	7	1	.267	0	2	1-1	17	49	2	.971
Zack Collins	.229	10-10	35	7	8	1	0	3	9	18	.514	5	0	12	0	.317	1	0	0-0	4	1	0	1.000
Tyler Palmer	.200	12-12	45	7	9	1	0	1	5	13	.289	5	2	8	0	.308	0	2	3-4	13	2	0	1.000
Garrett Kennedy	.167	12-11	36	6	6	2	0	0	4	8	.222	5	1	6	0	.279	1	0	0-0	79	11	0	1.000
Brad Fieger	.156	12-12	45	5	7	1	0	0	6	8	.178	4	1	2	1	.235	1	0	0-1	73	16	0	1.000
Alex Hernandez	.128	12-12	47	6	6	1	0	0	1	7	.149	5	0	10	1	.212	0	0	0-1	19	44	0	1.000
			i																				
David Thompson	.579	6-6	19	5	11	0	1	0	3	13	.684	4	1	2	1	.667	0	2	0-1	68	4	0	1.000
Edgar Michelangeli	.250	3-3	12	1	3	1	0	0	3	4	.333	1	0	1	1	.308	0	0	0-0	1	4	3	.625
Johnny Ruiz	.182	6-6	22	2	4	1	0	0	4	5	.227	2	1	4	1	.280	0	0	0-1	2	19	4	.840
Jacob Heyward	.000	1-0	0	0	0	0	0	0	0	0	.000	1	0	0	0	1.000	0	0	0-0	0	0	0	.000
John Lawroski	.000	2-0	0	0	0	0	0	0	0	0	.000	0	0	0	0	.000	0	0	0-0	0	0	0	.000
Totals	.235	12	395	63	93	16	4	6	59	135	.342	49	8	78	6	.329	4	8	8-14	328	168	15	.971
Opponents	.246	12	403	52	99	21	1	5	48	137	.340	48	10	89	10	.336	6	12	7-8	321	145	15	.969

LOB - Team (80), Opp (99). DPs turned - Team (13), Opp (7). IBB - Team (3), Abreu, W. 2, Collins, Z. 1, Opp (3). Picked off - Carey, D. 1, Ruiz, J. 1, Palmer, T. 1, Thompson, D. 1.


(ACC games only Sorted by Earned run avg)

Player	era	w-I	app gs	cg	sho	sv	ip	h	r	er	bb	so	2b	3b	hr	b/avg	wp	hp	bk s	sfa	sha
Andrew Suarez	1.47	2-0	4 4	0	0/0	0	30.2	22	6	5	4	16	2	1	2	.195	1	0	0	2	2
Bryan Garcia	2.13	1-2	8 0	0	0/0	4	12.2	13	4	3	6	14	4	0	0	.277	0	1	0	1	2
Chris Diaz	2.55	2-0	4 4	0	0/0	0	24.2	20	9	7	10	18	2	0	1	.235	1	3	0	1	3
Bryan Radziewski	4.32	1-0	4 4	0	0/0	0	25.0	21	16	12	18	25	5	0	2	.236	1	0	0	2	2
Cooper Hammond	0.00	1-0	4 0	0	0/0	1	4.0	1	0	0	1	6	0	0	0	.077	0	2	0	0	0
Daniel Sayles	0.00	0-0	1 0	0	0/0	0	0.2	1	0	0	1	0	0	0	0	.500	0	0	0	0	0
Sam Abrams	0.00	0-0	1 0	0	0/0	0	0.1	1	0	0	0	0	1	0	0	.500	0	0	0	0	0
Thomas Woodrey	7.36	1-0	4 0	0	0/0	0	3.2	6	3	3	3	0	1	0	0	.353	0	0	0	0	0
AJ Salcines	7.71	0-0	3 0	0	0/0	0	2.1	3	2	2	1	4	1	0	0	.375	0	1	0	0	2
Javi Salas	7.71	0-1	1 0	0	0/0	0	2.1	2	2	2	2	1	1	0	0	.222	1	1	0	0	0
Adam Sargent	21.60	0-0	4 0	0	0/0	0	1.2	6	4	4	1	3	4	0	0	.545	0	1	0	0	0
Danny Garcia	27.00	0-0	1 0	0	0/0	0	0.2	1	2	2	1	1	0	0	0	.333	0	0	0	0	0
Enrique Sosa	40.50	0-1	1 0	0	0/0	0	0.2	2	4	3	0	1	0	0	0	.500	0	1	0	0	1
Totals	3.54	8-4	12 12	0	0/0	5	109.1	99	52	43	48	89	21	1	5	.246	4	10	0	6	12
Opponents	4.79	4-8	12 12	0	0/0	2	107.0	93	63	57	49	78	16	4	6	.235	9	8	1	4	8

PB - Team (2), Kennedy, G. 2, Opp (3). Pickoffs - Team (2), Radziewski 2, Opp (4). SBA/ATT - Kennedy, G. (5-6), Suarez, A. (3-3), Collins, Z. (2-2), Hammond, C. (1-1), Garcia, B. (1-1), Diaz, C. (0-1), Woodrey, T. (1-1), Radziewski (1-1).













Games Summary for Miami Hurricanes (as of Apr 01, 2014) (All games)





Score I Miami I Oppone	Hurricar		1 14 23	2 13 6	3 30 14	4 10 9	5 17 15	6 30 13	7 13 22	8 14 13	9 5 6	EX 4 7		otal 150 128			
	F	Non-Co Hom Awa Ne Da Nigl vs Le	Overa onference onference one game outral sing ay game ont game oft starte	all ce ce es te es es es	17-12 8-4 9-8 11-2 5-3 1-0 5-4 12-8	4 8 7 5 0 4 8 6				After 	tr tr tr tr	railin tie adin railin tie	90 990 99	15-2 1-8 1-2 13-2 0-8 4-2 15-0 0-9 2-3			
		1-Ri 2-Ri 5+Ri Extr	nt starte in game in game in game a inning Shutou	es es es Js	11-0 3-3 3-3 5-5 1-2	1 3 5 2		On		Hit 0 h 1 2+ h ent 0 h	hom nome	ne ru e run	n IS	8-9 5-3 4-0 13-10			
		Scoring		าร าร	2-! 2-! 6-! 5-2	5 5		Оρ		1	hom 2-		n .s	3-2 1-0 6-1			
	On		10+ rur	าร	4-(0					1	error	r	6-4 5-7			
	ΟĻ		3-5 rur 6-9 rur 10+ rur	าร าร	12-0 4-4 1-! 0-3	4 5				o. mad 	1	erro	r	4-4 9-6 4-2			
	0	red in 1 pp. scor Sc Opp. sc	red in 1 cores fir	st st	5-4 2-6 12-6 5-6	5 5			C Out-	ut-hit hit by Hit	opp	oner oner e tie	nt	11-1 4-10 2-1			
Record Runs W-L	0 0-0	team s 1 0-1	2 2 2-4	3 1-4	4 2-		5 3-0	6 3-		7 2-1	8 0-		9 0-0	10+ 4-0			
Record Runs W-L	0	oppon 1 4-0	2	3	4 1-	ļ ·0	5 1-2	6 0-		7 0-2	1-	3 ·1	9 0-1	10+ 0-3			
Record Inn. W-L	1 5-1	2	3	4	5 12		6 15-2		7 -2	8 15-0							
Record Inn. W-L	1 2-5	2	g after 3 2-8	4	5 0-	8	6 1-8		7 -8	8 0-9							
Record Inn. W-L	1	_	3	4 3-1	5 5-	2	6 1-2		7 ·2	8 2-3							













Miscellaneous Stats for Miami Hurricanes (as of Apr 01, 2014) (All games)





Multiple Hit Games	2	3	4	5+	Total
Willie Abreu	9	1	-	-	10
Dale Carey	9	-	-	-	9
Tyler Palmer	7	1	-	-	8
Alex Hernandez	6	1	-	-	7
David Thompson	4	2	-	-	6
Zack Collins	2	3	-	-	5
Brandon Lopez	5	-	-	-	5
Brad Fieger	3	1	-	-	4
Johnny Ruiz	2	1	-	-	3
Garrett Kennedy	2	-	-	-	2
Brad Zunica	1	-	-	-	1
TEAM	50	10	0	0	60

Multiple RBI Games	2	3	4	5+	Total
Zack Collins	2	2	-	1	5
Brad Fieger	4	1	-	-	5
Brandon Lopez	4	-	1	-	5
Tyler Palmer	3	-	1	-	4
Dale Carey	3	-	-	-	3
Alex Hernandez	3	-	-	-	3
Willie Abreu	1	1	-	-	2
Brad Zunica	1	-	-	-	1
Johnny Ruiz	1	-	-	-	1
Garrett Kennedy	1	-	-	-	1
David Thompson	-	1	-	-	1
Edgar Michelangeli	1	-	-	-	1
TEAM	24	5	2	1	32

Hitting Streaks	Longest	Current
Dale Carey	10	-
Tyler Palmer	6	1
David Thompson	5	3
Willie Abreu	5	5
Brad Fieger	5	-
Alex Hernandez	4	1
Zack Collins	3	1
Garrett Kennedy	3	1
Edgar Michelangeli	3	3
Brandon Lopez	3	1
Johnny Ruiz	2	1
Ricky Eusebio	1	1
Brad Zunica	1	1
Laz Rivera	1	-
Jacob Heyward	1	1

Reached Base Streaks	Longest	Current
Willie Abreu	10	8
Dale Carey	10	4
Brad Fieger	8	-
David Thompson	7	3
Zack Collins	7	1
Tyler Palmer	7	1
Garrett Kennedy	5	1
Brandon Lopez	5	1
Johnny Ruiz	4	1
Alex Hernandez	4	1
Edgar Michelangeli	3	3
Jacob Heyward	3	3
Laz Rivera	2	1
Brad Zunica	2	1
Sebastian Diaz	1	1
Ricky Eusebio	1	1
Carlos Diaz	1	1









2014 Miami Hurricanes Baseball Bethune-Cookman at #13 Miami Hurricanes



Mar 11, 2014 at Coral Gables, Fla. (Alex Rodriguez Park)

Bethune-Cookman 7 (9-7)

Player	ab	r	h	rbi	bb	so	ро	а	lob
JOHNSON, Josh dh	5	2	3	0	0	0	0	0	1
WELCH,Jake If	4	1	1	1	1	1	4	0	0
SAMS,Eric 1b	3	1	0	0	1	0	5	0	3
NOBLE,Matt 2b	5	1	2	2	0	1	1	0	0
SANTOS, Julian cf	4	1	2	0	1	0	2	0	0
MODENA, Eros rf	4	1	1	1	0	1	3	0	2
ROBINSON,Jordan 3b	4	0	0	1	0	2	3	3	0
OLSZEWSKI,Zach c	4	0	0	1	0	3	7	0	0
McCARTY,Shaun ss	3	0	1	0	0	0	2	1	0
DURAPAU, Montana p	0	0	0	0	0	0	0	0	0
AUSTIN,Michael p	0	0	0	0	0	0	0	0	0
Totals	36	7	10	6	3	8	27	4	7

Miami Hurricanes 3 (10-6)

Player	ab	r	h	rbi	bb	so	ро	а	lob
Dale Carey cf	3	2	2	0	1	1	2	0	0
Ricky Eusebio If	3	0	1	0	0	1	0	0	0
Willie Abreu rf	3	0	1	0	1	1	2	1	0
Brad Fieger 3b	4	0	1	2	0	1	1	2	2
David Thompson 1b	4	0	1	0	0	0	10	1	2
Alex Hernandez 2b/ss	4	0	2	0	0	0	2	4	0
Brad Zunica dh	4	0	0	0	0	2	0	0	0
Brandon Lopez ss	2	0	0	0	0	0	1	3	2
Johnny Ruiz ph/2b	2	0	0	0	0	1	0	1	0
Zack Collins c	4	1	1	0	0	0	8	2	1
Javi Salas p	0	0	0	0	0	0	0	0	0
Enrique Sosa p	0	0	0	0	0	0	0	0	0
Derik Beauprez p	0	0	0	0	0	0	0	0	0
Cooper Hammond p	0	0	0	0	0	0	1	1	0
Daniel Sayles p	0	0	0	0	0	0	0	1	0
Totals	33	3	9	2	2	7	27	16	7

Score by Innings	1	2	3	4	5	6	7	8	9	R	Н	<u>E</u>
Bethune-Cookman	6	0	0	0	0	0	0	0	1	7	10	0
Miami Hurricanes	0	0	2	0	1	0	0	0	0	3	9	2

E - Fieger, B.(3); Salas, J.(1). DP - BCU 1. LOB - BCU 7; Miami 7. 2B - NOBLE,M(4); SANTOS,J(2); MODENA,E(2); McCARTY,S(2); Fieger, B.(6); Thompson, D.(5). 3B - JOHNSON,J(1). HBP - McCARTY,S. SH - SAMS,E(1); Carey, D.(3); Eusebio, R.(1). CS - SAMS,E(4).

Bethune-Cookman	ip	h	r	er	bb	SO	ab	bf	np
DURAPAU, Montana	8.0	9	3	2	2	7	30	34	108
AUSTIN, Michael	1.0	0	0	0	0	0	3	3	12

Miami Hurricanes	ip	h	r	er	bb	so	ab	bf	np
Javi Salas	1.0	6	6	5	1	0	9	12	35
Enrique Sosa	2.2	2	0	0	2	4	9	11	48
Derik Beauprez	2.1	0	0	0	0	1	7	7	27
Cooper Hammond	2.0	1	1	0	0	2	8	8	42
Daniel Sayles	1.0	1	0	0	0	1	3	3	7

Win - DURAPAU, M (3-0). Loss - Salas, J. (1-2). Save - None.

HBP - by Salas, J. (McCARTY,S). PB - OLSZEWSKI,Z(1). Pitches/strikes: DURAPAU,M 108/71; AUSTIN,M 12/6; Salas, J. 35/23; Sosa, E. 48/27; Beauprez, D. 27/16; Hammond, C. 42/30; Sayles, D. 7/6.

Umpires - HP: Marcial Santos 1B: Jessi Pereira 3B: AJ Lostaglio

Start: 6:04 p.m Time: 2:45 Attendance: 2316

Weather: Partly cloudy, 79 degrees Hammond, C. faced 2 batters in the 9th.

