

## 2014-15 NOTRE DAME MEN'S BASKETBALL



#### $\nabla V$ Ι L, L

@NDmbb

@FightingIrish

@NDMikeBrey

facebook.com/NDBasketball

facebook.com/FightingIrish

| NO         | VEMBE        | <u>:R</u>                             |                     |
|------------|--------------|---------------------------------------|---------------------|
| 1          | Sat.         | MINNESOTA DULUTH (Ex.) (Watch!        | ND) <b>W, 88-71</b> |
| 7          | Fri.         | LEWIS (Ex.) (WatchND)                 | W, 82-59            |
| 14         | Fri.         | BINGHAMTON! (ESPN3)                   | W, 82-39            |
| 16         | Sun.         | NAVY! (ESPN3)                         | W, 92-53            |
| 19         | Wed.         | COPPIN STATE (ESPN3)                  | W, 104-67           |
| 22         | Sat.         | vs. Massachusetts@ (ESPN3)            | W, 81-68            |
| 23         | Sun.         | vs. Providence@ (ESPN2)               | L, 74-75            |
| 26         | Wed.         | GRAMBLING STATE (ESPN3)               | W, 81-54            |
| 29         | Sat.         | CHICAGO STATE (ESPN3)                 | W, 90-42            |
| DEC        | CEMBE        | <u>R</u>                              |                     |
| 3          | Wed.         | MICHIGAN STATE# (19/18) (ESPN2)       | W, 79-78 (ot)       |
| 6          | Sat.         | FAIRLEIGH DICKINSON (ESPN3)           | W, 75-57            |
| 9          | Tue.         | (25/RV) MOUNT ST. MARY'S (ESPN3)      | W, 93-67            |
| 13         | Sat.         | (25/RV) FLORIDA STATE* (ESPN2)        | W, 83-63            |
| 20         | Sat.         | (21/21) vs. Purdue% (Big Ten Network) | W, 94-63            |
| 22         | Mon.         | (16/16) NORTHERN ILLINOIS (ESPN3      | ) <b>W, 91-66</b>   |
| 30         | Tue.         | (14/13) HARTFORD (ESPN3)              | W, 87-60            |
| <u>JAN</u> | <u>IUARY</u> |                                       |                     |
| 3          | Sat.         | (14/13) GEORGIA TECH* (ACCN)          | W, 83-76 (2ot)      |

| 3   | Sat.   | (14/13) <b>GEORGIA TECH*</b> (ACCN) W,   | 83-76 (2ot)   |
|-----|--------|--|---------------|
| 5   | Mon.   | (13/12) at North Carolina* (18/17) (ESPN | ) W, 71-70    |
| 10  | Sat.   | (13/12) VIRGINIA* (3/3) (ESPN2)          | L, 56-62      |
| 14  | Wed.   | (12/12) at Georgia Tech* (RSN)           | W, 62-59      |
| 17  | Sat.   | (12/12) MIAMI* (ESPN2)                   | W, 75-70      |
| 22  | Thur.  | (8/9) at Virginia Tech* (RSN)            | W, 85-60      |
| 25  | Sun.   | (8/9) at NC State* (ESPNU) V             | V, 81-78 (ot) |
| 28  | Wed.   | (8/8) DUKE* (4/4) (ESPN2)                | W, 77-73      |
| 31  | Sat.   | (8/8) at Pittsburgh* (ACCN)              | L, 72-76      |
| FFR | RIIARV | •  |               |

|--|

| 4  | Wed. | (10/10) BOSTON COLLEGE* (RSN)          | W, 71-63 |
|----|------|--|----------|
| 7  | Sat. | (10/10) at Duke* (4/5) (CBS)           | L, 60-90 |
| 10 | Tue. | (10/11) at Clemson* (ESPN2)            | W, 60-58 |
| 17 | Tue. | (10/10) WAKE FOREST* (ESPNU)           | W, 88-75 |
| 21 | Sat. | (10/10) at Boston College* (RSN)       | W, 87-70 |
| 24 | Tue. | (9/8) SYRACUSE* (ACCN)                 | L, 60-65 |
| MA | RCH  |  |          |
| 4  | Wed. | (12/11) at Louisville* (16/14) (ESPN2) | W, 71-59 |

Atlantic Coast Conference Tournament Greensboro Coliseum • Greensboro, N.C.

(12/11) **CLEMSON\*** (ACCN)

|         |      |                   | 2 6     |
|---------|------|-------------------|---------|
| 13      | Fri. | Semifinals        | 9 pm    |
| 14 Sat. |      | Final             | 8:30 pm |
|         |      | NCAA Championship |         |
| 3/17-18 |      | First Round       | TBA     |

| 3/17-18 | First Round                        | TBA |
|---------|------------------------------------|-----|
| 3/19-20 | Second Round                       | TBA |
| 3/21-22 | Third Round                        | TBA |
| 3/26-27 | Regional Semifinals                | TBA |
| 3/28-29 | Regional Final                     | TBA |
| 4/4     | National Semifinals (Indianapolis) | TBA |
| 4/6     | Championship Game (Indianapolis)   | TBA |
|         |                                    |     |

#### All times Eastern

**BOLD CAPS** indicates home game

Thur. Quarterfinals

\* - Atlantic Coast Conference game # - ACC/Big Ten Challenge

Hall of Fame Tipoff Tournament - Preliminary Rounds
 Hall of Fame Tipoff Tournament (Uncasville, Conn.)
 - Crossroads Classic (Indianapolis, Ind.)

ACCN - Atlantic Coast Conference Network

RSN - Regional Sports Network

2015 ACC Tournament March 10-14 Greensboro Coliseum (23,500) Greensboro, N.C.



#3 seed

**NOTRE DAME** Fighting Irish

26-5 (14-4 ACC) H: 17-2 A: 7-2 N: 2-1

ESPN/ESPN2/ACC Network INTERNET: WatchESPN

RADIO WatchND (free) Sirius/XM (check listings) Jack Nolan (play-by-play)

Torrian Jone's (analyst)

UND.com



#### #11/9 NOTRE DAME TO OPEN ACC TOURNAMENT PLAY THURSDAY IN GREENSBORO

- No. 11/9 Notre Dame (26-5, 14-4 ACC) will open Atlantic Coast Conference Tournament play at 9 p.m. (ET) Thursday with a quarterfinal showdown inside the Greensboro Coliseum in Greensboro, N.C.
- The Fighting Irish earned the No. 3 seed and a double-bye for the 2015 New York Life ACC Tournament. Notre Dame will face Miami (No. 6 seed), Wake Forest (No. 11 seed) or Virginia Tech (No. 14 seed) on Thursday.
- Thursday's contest can be seen on ESPN2/WatchESPN and the ACC Network.
- A free audio broadcast for every Notre Dame game at the ACC Tournament will be available on WatchND. Jack Nolan (play-by-play) and Torrian Jones (analyst) will be on the call. The broadcasts can also be heard on The Notre Basketball Radio Network headed by WSBT 96.1 FM and 960 AM in South Bend. A complete affiliate list is available on page 3 of this notes packet. The broadcasts also are available on Sirius/XM (check listings).
- This is Notre Dame's second appearance in the ACC Tournament. The Irish were the No. 13 seed last season and fell to No. 12 seed Wake Forest, 81-69, in the first round.

#### IRISH PRODUCING ANOTHER SUPER SEASON

- This season's 26 wins are tied for the third-most in Notre Dame history.
- Notre Dame's 26 regular-season victories are the most for the program since the 1908-09 squad won 33 (33-7).
- Notre Dame has won at least 25 games four times in the last eight seasons, including twice in the last three campaigns.

### CONFERENCE CALL

W, 81-67

- This season's 14-4 ACC mark matches Notre Dame's top conference record. The Fighting Irish went 14-4 in BIG EAST play twice (2007-08 & 2010-11).
- Notre Dame has won at least 10 conference games five times in the last six seasons.
- Head coach Mike Brey has guided the Irish to at least 10 league wins in 10 of his 15 seasons in South Bend (nine times in the BIG EAST and once in the ACC).

| A SUPER SEASO | N |
|---------------|---|
|---------------|---|

The Fighting Irish are compiling one of the top campaigns in program history.

| Overall  |        |            |  |  |  |  |  |
|----------|--------|------------|--|--|--|--|--|
| Season   | Record | Percentage |  |  |  |  |  |
| 1908-09  | 33-7   | .825       |  |  |  |  |  |
| 2010-11^ | 27-7   | .794       |  |  |  |  |  |
| 1973-74  | 26-3   | .897       |  |  |  |  |  |
| 2014-15^ | 26-5   | .839       |  |  |  |  |  |

#### Conference Record Percentage Season 2014-15^ 14-4 .778

2010-11^ .778 14-4\* 2007-08^ 14-4\* .778

^ - Mike Brey coached team

\* - BIG EAST

| Notre Dame Probable Starting Lineup |                   |      |     |      |     |      |     |     |
|-------------------------------------|-------------------|------|-----|------|-----|------|-----|-----|
| No.                                 | Player            | Pos. | Yr  | Ht.  | Wt. | PPG  | RPG | APG |
| 11                                  | Demetrius Jackson | G    | So. | 6-1  | 198 | 12.5 | 3.8 | 2.8 |
| 22                                  | Jerian Grant      | G    | Sr. | 6-5  | 204 | 16.8 | 2.9 | 6.7 |
| 32                                  | Steve Vasturia    | G    | So. | 6-5  | 211 | 9.4  | 3.0 | 1.7 |
| 24                                  | Pat Connaughton   | G/F  | Sr. | 6-5  | 218 | 12.6 | 7.8 | 1.5 |
| 30                                  | Zach Auguste      | F    | Jr. | 6-10 | 242 | 12.5 | 5.9 | 0.8 |

Notre Dame, IN 46556 ATHLETICS MEDIA RELATIONS: Joyce Center Room 112 Fax: (574) 631-7941 MEDIA RELATIONS CONTACTS: Bernadette Cafarelli (primary) 0: (574) 631-8458 c: (574) 532-0249 cafarelli.1@nd.edu Sean Carroll (secondary) 0: (574) 631-2664 carroll.64@nd.edu c: (574) 340-2177





| NOTRE DAME 2014-15 ROSTER |                        |      |     |      |     |  |  |
|---------------------------|------------------------|------|-----|------|-----|--|--|
| No.                       | Player                 | Pos. | Yr. | Ht.  | Wt. | Hometown/High School/Last School               |  |
| 1                         | Austin Torres*         | F    | So. | 6-7  | 228 | Granger, Ind./Penn                             |  |
| 3                         | V.J. Beachem*          | F    | So. | 6-8  | 200 | Fort Wayne, Ind./New Haven                     |  |
| 5                         | Matt Farrell           | G    | Fr. | 6-0  | 173 | Bridgewater, N.J./Point Pleasant Beach         |  |
| 11                        | Demetrius Jackson*     | G    | So. | 6-1  | 198 | Mishawaka, Ind./Marian                         |  |
| 15                        | Eric Katenda*          | F    | Jr. | 6-9  | 236 | Paris, France/Sunrise Christian Academy (Kan.) |  |
| 20                        | Austin Burgett**       | F    | Jr. | 6-9  | 228 | Avon, Ind./Avon                                |  |
| 21                        | Matt Gregory           | F    | Fr. | 6-6  | 190 | Avon, Ind./Cathedral                           |  |
| 22                        | Jerian Grant***        | G    | Sr. | 6-5  | 204 | Bowie, Md./DeMatha                             |  |
| 23                        | Martinas Geben         | F    | Fr. | 6-9  | 255 | Vilnius, Lithuania/St. Maria Goretti (Md.)     |  |
| 24                        | Pat Connaughton*** (C) | G/F  | Sr. | 6-5  | 218 | Arlington, Mass./St. John's Prep               |  |
| 30                        | Zach Auguste**         | F    | Jr. | 6-10 | 240 | Marlborough, Mass./New Hampton School          |  |
| 32                        | Steve Vasturia*        | G    | So. | 6-5  | 211 | Medford, N.J./St. Joseph's Prep                |  |
| 35                        | Bonzie Colson          | F    | Fr. | 6-5  | 226 | New Bedford, Mass./St. Andrew's School (R.I.)  |  |
| (C) -                     |                        |      |     |      |     |  |  |

Head Coach: Mike Brey (George Washington '82) Assistant Coach: Anthony Solomon (Virginia '87) Assistant Coach: Rod Balanis (Georgia Tech '93) Assistant Coach: Martin Ingelsby (Notre Dame '01)

Coordinator of Basketball Operations: Harold Swanagan (Notre Dame '02)

Athletic Trainer: Skip Meyer (Central Connecticut State '74)

• Under Brey, Notre Dame has had only three losing seasons in league play. Prior to Brey's arrival at Notre Dame, the best league record for the Irish was 8-8 in 1999-2000 in year five as a member of the BIG EAST.

#### **ACC IMPROVEMENT**

• With a 14-4 record in league play, Notre Dame has a +8.0 game improvement from a year ago. That is the second-best single-season improvement in the history of the Atlantic Coast Conference.

| <u>Team</u>    | 1st Year    | 2nd Year    | Imp. |
|----------------|-------------|-------------|------|
| North Carolina | 5-11 (2010) | 14-2 (2011) | +9.0 |
| Notre Dame     | 6-12 (2014) | 14-4 (2015) | +8.0 |
| Clemson        | 3-11 (1986) | 10-4 (1987) | +7.0 |
| NC State       | 2-12 (1967) | 9-5 (1968)  | +7.0 |
| Wake Forest    | 5-9 (1959)  | 12-2 (1960) | +7.0 |

#### **ROAD WARRIORS**

- Notre Dame finished its ACC road schedule with a 7-2 record. The Fighting Irish had never won six conference road games in a single campaign prior to this season.
- The Irish are 9-3 this season in games played away from Purcell Pavilion.
- In the 12 neutral/road games, Notre Dame has been outscored 429-418 in the first half, but the Irish own a 480-397 scoring advantage in the second half and overtime.

#### A DYNAMIC DUO

- Seniors Pat Connaughton and Jerian Grant made their final appearance inside Purcell Pavilion on Saturday versus Clemson.
- The senior duo has combined for 244 games played (226 of them starts), 3,014 points, 1,100 rebounds, 890 assists and 254 steals.
- Connaughton and Grant also have accounted for 8,271 minutes played on the court (33.9 mpg.).
- Grant is 13th on Notre Dame's career scoring list, while Connaughton is 22nd.
- · Grant boasts a 14.6 points-pergame average during his career and Connaughton has a 10.5 mark.
- Grant is second among current ACC players in career points (1,632), while Connaughton is fourth (1,382).
- Connaughton leads all current ACC players in career rebounds (782) and Grant is first in career assists (644). Grant also is third in Notre Dame history in career assists.

#### **GOING BACK TO GREENSBORO**

• Notre Dame will be making its third appearance inside the Greensboro Coliseum in the last four seasons. The Fighting Irish fell to Wake Forest, 81-69, in the first round of last year's ACC tournament and Notre Dame dropped a 67-63 decision to Xavier in the second round of the 2012 NCAA Championship.

#### NOTRE DAME IN POSTSEASON CONFERENCE PLAY

- Notre Dame was 11-18 in its 18 appearances in the BIG EAST Championship. Under head coach Mike Brey, the Irish were 10-
- semifinal appearances in 2002, 2007, 2010, 2011, 2012 and 2013 (all under Brey).

#### **HIGH MARKS**

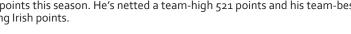
• Notre Dame ranks in the top five nationally in five categories: field goal% (2nd, 51.0%), assist-to-turnover ratio (3rd, 1.65), fewest turnovers per game (3rd, 9.2), fewest personal fouls per game (4th, 14.0) and fewest turnovers (5th, 284).

#### **GRANT KEEPS IRISH OFFENSE GOING**

• Jerian Grant has had a hand in 42.9 percent of Notre Dame's

2,446 points this season. He's netted a team-high 521 points and his team-best 207 assists have led to 528 Fighting Irish points.

- As a member of the BIG EAST Conference from 1995-2013, 13 in BIG EAST tournament play.
- Notre Dame's top BIG EAST Championship finishes were
- Notre Dame was the only team to advance to the semifinals of the BIG EAST Championship in every season from 2010-13.







**Alphabetical Roster** 

Zach Auguste

V.J. Beachem

Bonzie Colson

Matt Farrell

Jerian Grant

Eric Katenda

**Austin Torres** 

Steve Vasturia

**Pronunciation Guide** Zach Auguste...... AW-gust Rod Balanis......buh-LAH-nuss

Austin Burgett ...... Burr-GET

Jerian Grant ..... JARE-in Steve Vasturia...... vas-TORE-ee-uh

Pat Connaughton... CONN-uh-tin

Bonzie Colson ...... BON-zee COAL-sin

Martinas Geben ..... mart-TIN-ES GEB-in

Irish In The National Rankings

(top-25 rankings) As of games played March 7

Field Goal % (.510) ......2

Assist-to-Turnover Ratio (1.65) ......3

Turnovers Per Game (9.2).....3 Personal Fouls Per Game (14.0) ......4 Fewest Turnovers (284) .....5 Fewest Fouls (435) ...... 6 Points Per Game (78.9).....12 Won-Lost % (.839) ......13 Scoring Margin (+13.6) .....14 3-Pointers Made (260).....22 3-Pointers Per Game (8.4).....24

3-Point % (.390).....25

Zach Auguste (.615).....7

Jerian Grant (6.6) ......7

Jerian Grant (207).....8

Jerian Grant (3.22).....8

Pat Connaughton (.430).....20

Pat Connaughton (6.68).....22

A GREAT SEASON FOR GRANT

Assists Per Game (6.6)......1

Assists (207) ...... 8...... 1

Assist-to-Turnover Ratio (3.22) ... 8 ...... 1

Minutes Played (1131) ......27 ...... 2

Minutes Per Game (36:29)......31...... 3

Steals (56)......54...... 2

Steals Per Game (1.81) ...... 69...... 5

Points (521)......5

Free Throws Made (126)...... 89...... 2

Points Per Game (16.8)............ 92...... 5

Rankings of games played March 7

<u>Defensive Rebounds Per Game</u>

21 Matt Gregory

Pat Connaughton

Martinas Geben

Demetrius Jackson

20 Austin Burgett

30

3

35

24

23 22

11

15

1

**TEAM** Stat

**PLAYER** 

Field Goal%

Total Assists

3-Point%

<u>Assists Per Game</u>

<u> Assist-to-Turnover Ratio</u>

Stat

Jr./F

So./F

Jr./F

Fr./F

Fr./G

Fr./F

Sr./G

Fr./F

Jr./F

So./G

So./F

So./G

Rank

Sr./G-F

## **Team-High Totals This Season** (Career figure in parenthesis)

| Zach Auguste<br>Points8 (9)                                     | Martinas Geben<br>Blocks 3 (3)                                       |
|---|--|
| Rebounds9 (15)<br>Blocks8 (18)<br>Steals4 (11)                  | Jerian Grant Points 15 (46) Rebounds 1 (5)                           |
| <b>V.J. Beachem</b> Blocks 2 (3) Steals 3 (6)                   | Rebounds 1 (5)<br>Assists 29 (82)<br>Steals 17 (54)<br>Blocks 6 (10) |
| Austin Burgett  | Matt Gregory   |
| Blocks 1 (6)<br>Rebounds (1)<br>Steals (4)                      | Demetrius Jackson<br>Points5 (6)<br>Rebounds5 (5)<br>Assists4 (6)    |
| Bonzie Colson Points 2 (2)                                      | Steals16 (20)<br>Blocks4 (4)   |
| Rebounds 2 (2)<br>Blocks 8 (8)<br>Steals 1 (1)                  | Eric Katenda<br>Steals1 (1)  |
| Pat Connaughton<br>Points3 (19)                                 | Austin Torres<br>Rebounds1 (1)                                       |
| Rebounds18 (40)<br>Assists (7)<br>Blocks12 (29)<br>Steals4 (18) | Steve Vasturia Points3 (3) Rebounds (1) Assists1 (1) Steals3 (8)     |
| Matt Farrell<br>Steals 1 (1)                                    | Steals3 (8)<br>Blocks3 (6)   |

#### Number of Games This Season With ...

(Career figure in parenthesis)

| Double-Figure Point Jerian Grant Demetrius Jackson Pat Connaughton Zach Auguste Steve Vasturia V.J. Beachem Bonzie Colson Martinas Geben Austin Torres Austin Burgett | _                              | (93)<br>(32)<br>(71)<br>(34)<br>(20)<br>(11)<br>(4)<br>(1) |
|---|--------------------------------|--|
| 30-Plus Points  |                                | (1)  |
| Demetrius Jackson<br>Pat Connaughton<br>Zach Auguste<br>Steve Vasturia<br>V.J. Beachem<br>Bonzie Colson<br>Martinas Geben<br>Austin Torres<br>Austin Burgett          | 25<br>23<br>23<br>16<br>9<br>4 | (32)<br>(71)<br>(34)<br>(20)<br>(11)<br>(4)                |

## 20-Plus Points

| Jerian Grant      | 10 | (24) |
|-------------------|----|------|
| Zach Auguste      | 3  | (3)  |
| Demetrius Jackson | 3  | (3)  |
| Pat Connaughton   | 2  | (10) |

# 10-Plus ReboundsPat Connaughton9(19)Zach Auguste3(4)Demetrius Jackson1(1)Austin Burgett--(1)Jerian Grant--(1)

| 10-Plus Assists |   |     |
|-----------------|---|-----|
| Jerian Grant    | 4 | (8) |

Daubla Daublas

| Dooble-Doobles  |   |      |
|-----------------|---|------|
| Pat Connaughton | 8 | (15) |
| Jerian Grant    | 4 | (8)  |
| Zach Auguste    | 3 | (4)  |
|                 |   |      |

| Notre Dame Basketball Radio Network Affiliates |                                |  |  |
|--|--------------------------------|--|--|
| WSBT-AM 960                                    | South Bend, Ind.               |  |  |
| WSBT-FM 96.1                                   | South Bend, Ind.               |  |  |
| WXNT-AM 1430                                   | Indianapolis, Ind.             |  |  |
| WEFM-FM 95.9                                   | Michigan City, Ind.            |  |  |
| WFGA-FM 106.7                                  | Fort Wayne, Ind.               |  |  |
| WLS-AM 890                                     |                                |  |  |
| WLUV-AM 1520                                   |                                |  |  |
| WKKX-AM 1600                                   |                                |  |  |
| WatchND.tv                                     |                                |  |  |
|  | e on Sirius/XM Satellite Radio |  |  |
| (check listings prior to each                  | aame)                          |  |  |

- Grant has been involved in 142 of Notre Dame's 260 made three-pointers this season (54.6%). He has deposited 45 treys and he's assisted on 97.
- Grant has had a hand in 23 of Notre Dame's 33 made three-pointers (70.0%) in the last five games. He has made four of those treys while assisting on 19.

#### **GRANT HAS AN ALL-AROUND GAME**

- Jerian Grant is the only player in the country who is averaging at least 16.0 points per game, 6.0 assists per game and is shooting at least 48.0 percent from the field this season.
- Grant leads the ACC in assist-to-turnover ratio (3.22), assists per game (6.6) and total assists (207). He is second in the league in steals (56), free throws made (126) and minutes played (1131).
- He ranks seventh nationally in assists per game (6.6) and eighth in assist-to-turnover ratio (3.22).
- Grant has scored 20-plus points a team-best 10 times this season (six ACC games). He netted a career-high 27 points versus Michigan State (Dec. 3).
- Grant posted 23 points and a career-high 12 assists in the 77-73 triumph of Duke on Jan. 28. His 12 assists were the most ever for an Irish player in an ACC game.
- He has four double-doubles this season and eight during his career. Grant has posted a double-double twice in the last five games. He tallied 24 points and 10 assists in the win over Wake Forest (Feb. 17) and followed that up with a 10-point, 11-assist effort at Boston College (Feb. 21).
- He became the first Notre Dame player with 10-plus assists in back-to-back games since Chris Thomas did so on Dec. 14 & 22, 2002.
- Grant's 2.59 career assist-to-turnover ratio ranks fourth among active Division I players.

#### **GRANT AMONG ALL-TIME NOTRE DAME GREATS**

- Jerian Grant is the only player in Notre Dame history with 1,600 points, 600 assists, 150 steals and 30 blocked shots.
- In Fighting Irish history, Grant ranks third in assists (644), fifth in steals (168), eighth in games started (110) and 13th in points (1,632).
- Grant and Chris Thomas are the only two players in program history to record 1,600 points and 600 assists. Thomas (2001-05) tallied 2,195 points and 833 assists for the Irish.

#### **GRANT & BREY UP FOR NATIONAL AWARDS**

- Jerian Grant is a semifinalist for the Naismith Player of the Year Trophy and he is on the midseason watch list for the John R. Wooden Award. He also is a finalist for the Oscar Robertson Trophy and the Jerry West Shooting Guard of the Year Award.
- Mike Brey is a semifinalist for the Naismith Coach of the Year Award.

#### **IRONMAN**

- Senior **Pat Connaughton** has played in all 132 games during his career and has started all but 16 of those contests.
- Connaughton has started 113 consecutive games. He is the third player in Notre Dame history to start at least 100 straight games. Chris Thomas (2002-05) started all 128 games during his Fighting Irish career and Pat Garrity (1995-98) was in the starting lineup during all 111 contests of his career.

#### PAT'S A PLAYER

- Pat Connaughton leads the Irish in rebounding (7.8 rpg.) and is second in scoring (12.6 ppg.).
- Connaughton has a team-best eight double-doubles this season (four in ACC play) and his 15 career double-doubles are the most for any current Irish player.

## Notre Dame's record in 2014-15 when...

| Played at the Purcell Pavilion   | 17-2 |
|--|------|
| Played on the road   | 7-2  |
| Played at a neutral site   | 2-1  |
| /s. ACC opponents  | 14-4 |
| Non-conference record  | 12-1 |
| eading at halftime   |      |
| Frailing at halftime   |      |
| Fied at halftime   |      |
| n overtime   | _    |
| Shoots .500 or better  |      |
| Shoots less than .500  |      |
| Opponents shoots less than .500  |      |
| Shoots better than opponent  |      |
| Shoots worse than opponent   |      |
| Shoots same as opponent  |      |
| Makes more free throws than opponent                                   | _    |
| Makes fewer free throws than opponent                                  |      |
| Same number of free throws   |      |
| Outrebounds opponents  |      |
| Outrebounded by opponent   |      |
| Has fewer turnovers than opponent                                      |      |
| Has more turnovers than opponent                                       |      |
| Has same number of turnovers   |      |
| Bench outscores opponent's bench                                       | _    |
| Outscored by opponent's bench  |      |
| Bench points are the same  |      |
| Plays a ranked opponent  |      |
| Makes 10 or more three-pointers  |      |
| No ND player fouls out   |      |
| One ND player fouls out  |      |
| Two or more ND players foul out  | -    |
| Wears White Uniforms   |      |
| Nears Blue Uniforms  | _    |
| Nears Gold Uniforms  | 5-1  |
| Plays in November  | 6-1  |
| Plays in December  | 7-0  |
| Plays in January   | 7-2  |
| Plays in February  |      |
| Plays in March   |      |
| Plays in Day Games   |      |
| Plays in Night Games   |      |
| Plays on Sundays   |      |
| Plays on Mondays   |      |
| Plays on Tuesdays  |      |
| Plays on Wednesdays  |      |
| Plays on Thursdays   |      |
| Plays on Fridays   |      |
| Plays on Saturdays   |      |
| Final Margin is 5 points or less                                       |      |
| Final Margin is 6-10 points  |      |
| Final Margin is 11-19 points   |      |
| Final Margin is 20-plus points   |      |
| Has a player score 20-plus points<br>Has a player score 30-plus points |      |
| Scores 59 points or less   |      |
| Scores 60-69 points  |      |
| Scores 70-79 points  |      |
| Scores 80-89 points  |      |
| Scores 90-plus points  |      |
| - J - F F  | 5    |







| (final reg     | nal regular-season standings) |         |  |  |
|----------------|-------------------------------|---------|--|--|
|                | ACC                           | Overall |  |  |
|                | Record                        | Record  |  |  |
| Virginia       | 16-2                          | 28-2    |  |  |
| Duke           | 15-3                          | 28-3    |  |  |
| NOTRE DAME     | 14-4                          | 26-5    |  |  |
| Louisville     | 12-6                          | 24-7    |  |  |
| North Carolina | 11-7                          | 21-10   |  |  |
| Miami          | 10-8                          | 20-11   |  |  |
| NC State       | 10-8                          | 19-12   |  |  |
| Syracuse       | 9-9                           | 18-13   |  |  |
| Pittsburgh     | 8-10                          | 19-13   |  |  |
| Clemson        | 8-10                          | 16-14   |  |  |
| Florida State  | 8-10                          | 16-15   |  |  |
| Wake Forest    | 5-13                          | 13-18   |  |  |
| Boston College | 4-14                          | 12-18   |  |  |
| Georgia Tech   | 3-15                          | 12-18   |  |  |
| Virginia Tech  | 2-16                          | 10-21   |  |  |

| Plave | of the Week  |
|-------|--|
| 11/17 | Montrezl Harrell, Louisville                           |
| 11/24 |  |
| 12/1  | Shelden McClellan, Miami                               |
| 12/8  | Jerian Grant, Notre Dame                               |
| ,-    | Justin Anderson, Virginia                              |
| 12/15 | Montrezl Harrell, Louisville                           |
| 12/22 | Terry Rozier, Louisville                               |
| 12/29 | Rakéem Christmas, Syracuse                             |
| 1/5   | Jahlil Okafor, Duke                                    |
| 1/12  | Trevor Lacey, NC State                                 |
| 1/19  | Rakeem Christmas, Syracuse                             |
| 1/26  | Jerian Grant, Notre Dame                               |
| 2/2   | Jordan Roper Jr., Clemson                              |
|       | Terry Rozier, Louisville                               |
| 2/9   | Jamel Artis, Pittsburgh                                |
| 2/16  | Quinn Cook, Duke                                       |
| 2/23  | Quinn Cook, Duke                                       |
| 3/2   | Olivier Hanlan, Boston College                         |
| 3/9   | Montrezl Harrell, Louisville                           |
|       | e of the Week  |
| 11/17 | Jahlil Okafor, Duke                                    |
| 11/24 | Jahlil Okafor, Duke                                    |
| 12/1  | Jahlil Okafor, Duke                                    |
| 12/8  | Tyus Jones, Duke                                       |
| 12/15 | Caleb Martin   |
| 12/22 | Jahlil Okafor, Duke                                    |
| 12/29 | Justin Bibbs, Virginia Tech                            |
| 1/5   | Jahlil Okafor, Duke                                    |
| 1/12  | Jahlil Okafor, Duke                                    |
| 1/19  | Jahlil Okafor, Duke                                    |
| 1/26  | Tyus Jones, Duke<br>Xavier Rathan-Mayes, Florida State |
| 2/2   | Jahlil Okafor, Duke                                    |
| 2/9   | Justise Winslow, Duke                                  |
| 2/16  | Dinos Mitoglou, Wake Forest                            |
| 2/23  | Tyus Jones, Duke                                       |
| 2/23  | Tyus Jones, Duke                                       |

| 3/9 Tyus Jones, Duke   |  |
|--|--|
| <b>AP Top 25</b><br>(March 9)  | USA Today Coaches Poll<br>(March 9)  |
| 1. Kentucky 2. Duke 3. Virginia 4. Villanova 5. Arizona 6. Wisconsin 7. Gonzaga 8. Maryland 9. Kansas 10. Northern lowa 11. NOTRE DAME 12. Wichita State 13. lowa State 14. Louisville 15. Oklahoma 16. Baylor 17. Utah 18. West Virginia 19. North Carolina 20. SMU 21. Arkansas 22. Butler 23. Georgetown 24. Davidson 25. Boise State | 1. Kentucky 2. Duke 3. Villanova 4. Virginia 5. Wisconsin 6. Arizona 7. Gonzaga 8. Maryland 9. NOTRE DAME 10. Kansas 11. Northern lowa 12. Wichita State 13. Louisville 14. Oklahoma 15. lowa State 16. Baylor 17. Utah 18. West Virginia 19. North Carolina 20. Arkansas 21. SMU 22. Butler 23. Georgetown 24. Davidson 25. San Diego State Bold = Irish opponent |
|  |  |

| • Connaughton is second in the ACC (20th nationally) in three- |
|--|
| point percentage (.430). He is third in the league in made     |
| three-pointers (8o) and three-pointers per game (2.6).         |

| <ul> <li>Connaughton ra</li> </ul> | nks sixth | n in Notre | e Dame | history in | made |
|------------------------------------|-----------|------------|--------|------------|------|
| three-pointers (25                 | 5).       |            |        |            |      |

- He has made at least one three-pointer in 21 consecutive games, which is the longest active streak for the Fighting Irish.
- He is 22nd nationally (second in the ACC) in defensive rebounds per game (6.68) and he is eighth in the ACC in total rebounds per game (7.8).
- Connaughton has 1,382 points and 782 rebounds during his Irish career. He is the 10th player in program history with 1,300 points and 700 rebounds.

#### STARTING FIVE CONSISTENCY

- Demetrius Jackson, Jerian Grant, Steve Vasturia, Pat Connaughton and Zach Auguste have been Notre Dame's starting five in 29 of 31 games this season.
- Jackson, Grant, Vasturia and Connaughton have started every game this season, while Auguste has 29

MIKE BREY AGAINST THE ACC

Boston College .....7-1 ............0-0 ...........7-1 Clemson ......3-0 .....0-1.....3-1 Duke ......2-2 .....0-1.....2-3 Florida State ......1-2 ......0-0 ......1-2

Georgia Tech ......3-2 .....0-0 .....3-2 Louisville ......6-8 .....0-0 .....6-8

Miami ......3-1.....0-0 ......3-1

North Carolina .....1-3......0-0 ......1-3

NC State ......1-2 .....0-0 .....1-2

Pittsburgh ....... 11-10 ......0-0 ......11-10

Syracuse ......6-15.....0-0 ......6-15

Virginia......o-3.....o-3.....o-3......o-6 Virginia Tech ...... 5-0 ........... 5-0

Wake Forest ......1-2 ......0-0 ......1-2 Totals ......52-53 ......0-5...... 52-58

at ND at Delaware Overall

• Last season, the Irish used 12 different starting lineups.

#### NO LOSING STREAKS

• The Fighting Irish are 5-0 after losses this season. The last Notre Dame team to not lose back-to-back games in the same campaign was the 1988-89 squad.

#### **CASHING IN FROM THE CHARITY STRIPE**

- The Fighting Irish are 94-of-113 (.832) from the free throw line in the last five games. The hot stretch began with a 27-of-28 (.964) effort versus Wake Forest (Feb. 17).
- Notre Dame has made more free throws (440) than its opponents have attempted (417) this season.

#### **HOT SHOTS**

- Notre Dame boasts the nation's second-best field goal percentage (.510).
- Seven Notre Dame players are shooting better than 45.0 percent from the field (min. 80 attempts) Bonzie Colson (64.0%), Zach Auguste (61.5%), Demetrius Jackson (50.2%), Jerian Grant (49.4%), Steve Vasturia (48.1%), Pat Connaughton (46.3%) and V.J. Beachem (45.3%).
- The Irish shot a season-best 66.0 percent from the field against Boston College (Feb. 21). It was the third time this season (first in ACC play) that Notre Dame shot 60 percent from the floor.

#### TAKING CARE OF THE BASKETBALL

- Notre Dame ranks third nationally in assist-to-turnover ratio (1.65) and fewest turnovers per game (9.2).
- In the regular-season finale versus Clemson, the Fighting Irish had an assist on 20 of their 30 made field goals and they only turned the ball over four times. The 20 assists were the most ever for Notre Dame in an ACC contest. The four turnovers matched a season low (Michigan State) and were the fewest the Irish have ever had in an ACC game.
- The Irish committed less than 10 turnovers in 11 ACC games this season.

| 2014-15 GAME-BY-GAME STARTING LINEUP      |                     |                |  |               |
|---|---------------------|----------------|--|---------------|
| Date                                      | Opponent            | Result         | Starting Lineup                              | Lineup Record |
| 11/14                                     | Binghamton          | W, 82-39       | Jackson-Grant-Connaughton-Vasturia-Auguste ^ | 1-0           |
| 11/16                                     | Navy                | W, 92-53       | Jackson-Grant-Connaughton-Vasturia-Auguste   | 2-0           |
| 11/19                                     | Coppin State        | W, 104-67      | Jackson-Grant-Connaughton-Vasturia-Auguste   | 3-0           |
| 11/22                                     | UMass               | W, 81-68       | Jackson-Grant-Connaughton-Vasturia-Auguste   | 4-0           |
| 11/23                                     | Providence          | L, 74-75       | Jackson-Grant-Connaughton-Vasturia-Auguste   | 4-1           |
| 11/26                                     | Grambling State     | W, 81-54       | Jackson-Grant-Connaughton-Vasturia-Auguste   | 5-1           |
| 11/29                                     | Chicago State       | W, 90-42       | Jackson-Grant-Connaughton-Vasturia-Auguste   | 6-1           |
| 12/3                                      | Michigan State      | W, 79-78 (ot)  | Jackson-Grant-Connaughton-Vasturia-Auguste   | 7-1           |
| 12/6                                      | Fairleigh Dickinson | W, 75-57       | Jackson-Grant-Connaughton-Vasturia-Auguste   | 8-1           |
| 12/9                                      | Mount St. Mary's    | W, 93-67       | Jackson-Grant-Connaughton-Vasturia-Auguste   | 9-1           |
| 12/13                                     | Florida State       | W, 83-63       | Jackson-Grant-Connaughton-Vasturia-Auguste   | 10-1          |
| 12/20                                     | Purdue              | W, 94-63       | Jackson-Grant-Connaughton-Vasturia-Auguste   | 11-1          |
| 12/22                                     | Northern Illinois   | W, 91-66       | Jackson-Grant-Connaughton-Vasturia-Auguste   | 12-1          |
| 12/30                                     | Hartford            | W, 87-60       | Jackson-Grant-Connaughton-Vasturia-Auguste   | 13-1          |
| 1/3                                       | Georgia Tech        | W, 83-76 (20t) | Jackson-Grant-Connaughton-Vasturia-Auguste   | 14-1          |
| 1/5                                       | North Carolina      | W, 71-70       | Jackson-Grant-Connaughton-Vasturia-Auguste   | 15-1          |
| 1/10                                      | Virginia            | L, 56-62       | Jackson-Grant-Connaughton-Vasturia-Auguste   | 15-2          |
| 1/14                                      | Georgia Tech        | W, 62-59       | Jackson-Grant-Connaughton-Vasturia-Geben ^   | 1-0           |
| 1/17                                      | Miami               | W, 75-70       | Jackson-Grant-Connaughton-Vasturia-Colson ^  | 1-0           |
| 1/22                                      | Virginia Tech       | W, 85-60       | Jackson-Grant-Connaughton-Vasturia-Auguste   | 16-2          |
| 1/25                                      | NC State            | W, 81-78 (ot)  | Jackson-Grant-Connaughton-Vasturia-Auguste   | 17-2          |
| 1/28                                      | Duke                | W, 77-73       | Jackson-Grant-Connaughton-Vasturia-Auguste   | 18-2          |
| 1/31                                      | Pittsburgh          | L, 72-76       | Jackson-Grant-Connaughton-Vasturia-Auguste   | 18-3          |
| 2/4                                       | Boston Čollege      | W, 71-63       | Jackson-Grant-Connaughton-Vasturia-Auguste   | 19-3          |
| 2/7                                       | Duke                | L, 60-90       | Jackson-Grant-Connaughton-Vasturia-Auguste   | 19-4          |
| 2/10                                      | Clemson             | W, 60-58       | Jackson-Grant-Connaughton-Vasturia-Auguste   | 20-4          |
| 2/17                                      | Wake Forest         | W, 88-75       | Jackson-Grant-Connaughton-Vasturia-Auguste   | 21-4          |
| 2/21                                      | Boston College      | W, 87-70       | Jackson-Grant-Connaughton-Vasturia-Auguste   | 22-4          |
| 2/24                                      | Syracuse            | L, 60-65       | Jackson-Grant-Connaughton-Vasturia-Auguste   | 22-5          |
| 3/4                                       | Louisville          | W, 71-59       | Jackson-Grant-Connaughton-Vasturia-Auguste   | 23-5          |
| 3/7                                       | Clemson             | W, 81-67       | Jackson-Grant-Connaughton-Vasturia-Auguste   | 24-5          |
| ^- First time lineup was used this season |                     |                |  |               |

#### IRISH IMPROVEMENT

- Notre Dame's 15-17 record a year ago marked the first losing campaign during head coach Mike Brey's 14-plus seasons on the bench.
- The Fighting Irish already have won 11 more games than they did a vear ago.
- Here's a list of the biggest turnarounds in the 110-year history of the program following a losing season.

1971-72: 6-20 1972-73: 18-12 ... +12

2013-14: 15-17 2014-15: 26-5 ... +11

7-16 1961-62: 1962-63: 17-9 ... +10

#### **SPREADING THE WEALTH**

- Five Fighting Irish players are averaging at least 9.0 points per game this season - Jerian Grant (16.8), Pat Connaughton (12.6), Demetrius Jackson (12.5), Zach Auguste (12.5) and Steve Vasturia (9.4).
- Notre Dame matched a season-best mark with six doublefigure scorers in the win at Boston College (Feb. 21). The Irish also had six double-digit scorers versus Purdue (Dec.
- Notre Dame has had at least four players reach doublefigures in 26 of 31 games this season.
- The Fighting Irish have had five or more double-digit scorers on 10 occasions.
- · Six different Notre Dame players (Auguste, Colson, Connaughton, Grant, Jackson, Vasturia) led the team in scoring during an ACC game this season.

#### FIGHTING IRISH GET OFFENSIVE

- Notre Dame is 12th nationally (second in the ACC) in scoring (78.9 ppg.).
- The Fighting Irish scored 80-plus points seven times in ACC play, which was tied with Duke for the most in the league.
- Notre Dame's 78.9 points-per-game average is the highest since the Irish averaged 79.0 ppg. during the 2007-08 campaign.

#### **20-POINT PERFORMERS**

• Four different Irish players have scored 20 or more points in a game this season. Jerian Grant has done it a team-best 10 times, while Zach Auguste (3), Demetrius Jackson (3) and Pat Connaughton (2) and also have netted 20-plus points on multiple occasions this season.

#### **DRAINING FROM DEEP**

- Notre Dame is 22nd nationally (first in ACC) in made three-point field goals (260) and 25th nationally (third in ACC) in three-point field goal percentage (.390).
- The Fighting Irish are 24th nationally (first in the ACC) in three-pointers per game (8.4).
- Notre Dame has made 10 or more treys in a game nine times this season (five times in ACC play).
- Notre Dame made a season-best 14 three-pointers (14-of-25) against Chicago State (Nov. 29).
- Three Irish players are shooting 40.0 percent or higher from three-point range (min. 90 att.) -Pat Connaughton (43.0%), Demetrius Jackson (42.5%) and V.J. Beachem (41.7%).
- Five Notre Dame players have made at least 40 treys this season Connaughton (80), Steve Vasturia (47), Jerian Grant (45), Jackson (45) and Beachem (40).

#### AUGUSTE STAYS HOT FROM THE FIELD

- Junior forward Zach Auguste ranks seventh nationally (second in the ACC) in field goal percentage (.615).
- Auguste concluded the regular season with a 19-point effort in Saturday's win over Clemson. He was 9-of-13 from the floor against the Tigers en route to his 23rd double-digit effort of the season (12th in ACC play).
- Auguste has been perfect from the field three times this season 9-9 vs. Coppin State, 7-7 vs. Northern Illinois, 5-5 vs. Grambling State. His performance against Coppin State tied a Notre Dame record for most field goals without a miss in a single game.
- Auguste netted a career-high 26 points against Florida State in the ACC opener. Those are the most points ever scored by an Irish player in an ACC game. He made a career-best 11 field goals (on 15 attempts) versus the Seminoles. That was his third 20-plus point effort of the season (20 vs. Navy, 21 vs. Coppin State).
- Auguste is averaging 12.5 points per game after posting a 6.7 ppg. mark last season (+5.8).

#### **ACTION JACKSON**

- Sophomore point guard Demetrius Jackson has netted double-figures in each of the last two games, including a 21-point effort in the win at Louisville on March 4. Those were the most points he's ever scored in an ACC game.
- Jackson scored in double-figures in 14 of 18 ACC games this season.
- Jackson pulled down a career-high 10 rebounds in the win over Boston College on Feb. 4. He is the third different Irish player with 10 or more rebounds in a game this season (Zach Auguste and Pat Connaughton are the others).
- Jackson ranks seventh in the ACC in steals (50). He had four steals in last Wednesday's win at Louisville.
- He has netted a career-high 22 points twice this season (Michigan State & Purdue).
- Jackson is averaging 12.5 points per game after notching a 6.0 mark last season (+6.5).

#### COMEBACK KIDS

Noteworthy Notre Dame comebacks this season

#### vs. Massachusetts (11-22-14) • Uncasville, Conn.

Won 81-68

ND trailed 23-13 with 8:35 left in first half Took lead 29-26 with 3:18 to play and never trailed after that

#### vs. Michigan State (12-3-14)

Won 79-78 in OT

ND trailed 54-47 with 10:59 left to play in second half Never trailed in overtime

#### vs. Georgia Tech (1-3-15)

Won 83-76 in 2OT

Trailed 27-17 with 8:21 left in first half

Trailed 31-27 at halftime

Trailed 43-35 with 13:58 left in second half Never trailed in either overtime session

#### at Georgia Tech (1-14-15)

Won 62-59

Trailed 35-23 with 4:16 left in first half Trailed 38-30 at halftime

Took lead for good with 21 seconds remaining

#### vs. Miami (1-17-15)

Won 75-70

Trailed 30-29 at halftime

Trailed 43-31 with 15:06 left to play

Took first lead of the game (52-50) with 9:30 to play, and then after fifth tie of the second half, took lead for good (61-58) with 6:19 left

#### at North Carolina State (1-25-15)

Won 81-78 in OT

Trailed 40-22 (18 points is the largest deficit of the season) with 3:36 to play in the first half

Trailed 42-30 at halftime

Took first lead of game (56-55) with 9:17 left to play Trailed 65-59 with 6:15 left and 71-66 with 1:16 left in regula-

Tied the game (71-71) with a tip-in with two seconds left Took lead for good (78-76) with two minutes left in overtime

#### vs. Duke (1-28-15)

Won 77-73
Trailed 65-55 (largest deficit of the game) with 10:58 left in the game and went on a 12-0 run to take 67-65 lead with 6:23

Took lead for good, 71-70, with 2:15 left

#### at Clemson (2-10-15)

Won 60-58

Trailed by eight (25-17) with 8:01 to play in the first half and then by four (56-52) with 4:09 remaining

Used an 8-o run to take a 60-56 advantage with 44 seconds left to play

#### **IRISH HISTORY**

| First Season:1898                        |
|--|
| Full Seasons:                            |
| All-Time Record:1789-971 (.648)          |
| NCAA Appearances/Record:                 |
|  |
| First/Last NCAA Appearance: 1953/2013    |
| <b>Final Fours:</b> 1 (1978)             |
| BIG EAST Member:1995-96 to 2012-13       |
| BIG EAST Regular Season: 171-137 (.555)  |
| BIG EAST Tournament:11-18 (.379)         |
| BIG EAST Titles:1 (2001 - West Division) |
| ACC Member:2013-14 to present            |
| ACC Regular Season:20-16 (.556)          |
| ACC Tournament:0-1 (.000)                |
| Mike Brey at Notre Dame 326-164 (.665)   |
| (15th Season)                            |





#### 540 and Counting

Notre Dame has made at least one three-pointer in 540 straight contests dating back to the 1998-99 campaign. The Fighting Irish have made at least one three pointer during every game of the Mike Brey era. The last time an Irish team failed to hit a three-pointer in a game was in a 101-70 loss to Connecticut at the Hartford Civic Center on Jan. 12, 1999. Notre Dame finished 0-7 from beyond the arc in that contest.

## Free Throw Shooting in Final Five Minutes & Overtime This Season:

| Minutes & Overtime This Season: |  |  |  |
|---------------------------------|--|--|--|
| Zach Auguste 4-6                |  |  |  |
| V.J. Beachem 3-5                |  |  |  |
| Bonzie Colson 12-19             |  |  |  |
| Pat Connaughton 8-14            |  |  |  |
| Matt Farrell 7-8                |  |  |  |
| Jerian Grant 25-31              |  |  |  |
| Matt Gregory 2-4                |  |  |  |
| Demetrius Jackson 12-20         |  |  |  |
| Eric Katenda 5-9                |  |  |  |
| Steve Vasturia 9-12             |  |  |  |
| Total87-128 (.680)              |  |  |  |
| Opponent73-102 (.716)           |  |  |  |

#### STEVE ON A HOT STREAK

• Sophomore guard **Steve Vasturia** has registered a double-digit point total seven times in the last nine games. He has reached double-figures 16 times this season (10 ACC games).

#### **CAREER-HIGH OUTPUTS FOR COLSON**

- In the last four games, freshman forward **Bonzie Colson** is averaging 13.3 points and 6.3 rebounds. He is 21-of-26 (.808) from the field in those four contests. Colson is averaging those figures while playing just 18.8 minutes per game in those games.
- Colson recently posted a career-high point total in three straight games. He tallied 16 points against Boston College (Feb. 21) and Syracuse (Feb. 24) before posting 17 points at Louisville (March 4).
- Colson was 7-of-7 from the field against Louisville and he also pulled down a career-best nine rebounds while playing a career-high 26 minutes.

#### Notre Dame 500-Point, 200-Assist Club (single season)

#### Jerian Grant

521 pts, 207 assts (2014-15)

#### Chris Thomas

516 pts, 252 assts (2001-02) 637 pts, 236 assts (2002-03)

#### Elmer Bennett

546 pts, 204 assts (1991-92)

Active NCAA Head Coaches With 300

Division I Wins At Current School (as of games played March 8)

966

938

535

495

489

466

434

402

401

391

375

365

349

349

336

326

326

321

311

307

1. Jim Boeheim (Syracuse)

2. Mike Krzyzewski (Duke)

3.

4.

Greg Kampe (Oakland)

Billy Donovan (Florida)

Mark Few (Gonzaga)

8. Stew Morrill (Utah State)

Rick Barnes (Texas)

12. Rick Pitino (Louisville)

13. Bo Ryan (Wisconsin)

Bill Self (Kansas)

18. Rick Byrd (Belmont)

10. Dave Loos (Austin Peay)

11. Phil Martelli (St. Joseph's)

16. Mike Brey (Notre Dame)

19. Kevin Stallings (Vanderbilt)

20. Jamie Dixon (Pittsburgh)

15. Steve Fisher (San Diego State)

Roy Williams (North Carolina)

Bob McKillop (Davidson)

Tom Izzo (Michigan State)

#### **COMEBACK KIDS**

- Notre Dame has overcome a deficit of 10 points or larger en route to a victory six times this season (see breakdown on Pg. 5).
- The Irish are 6-3 this season when trailing at halftime. All six wins have come in ACC play.

#### **CLOSE ENCOUNTERS**

- The Irish are 7-3 this season in games decided by five points or less (6-2 in ACC play).
- Eleven of Notre Dame's 18 ACC contests were decided by eight points or less and the Irish were 8-3 in those games.
- Last season, Notre Dame was 6-7 in games decided by five points or less.

#### **OVERTIME EXCELLENCE**

- The Irish are 3-0 in overtime games this season (vs. Michigan State, vs. Georgia Tech [20t], at NC State).
- The Fighting Irish are 9-1 in their last 10 overtime contests.
- Notre Dame has won its last five overtime games that have taken place at a true road site.
- Notre Dame is 19-10 in overtime under head coach **Mike Brey**.

#### FIGHTING IRISH POST ANOTHER 20-WIN CAMPAIGN

- Notre Dame has notched at least 20 wins in eight of the last nine seasons. Last season (15-17 record) was the only time the Irish failed to hit that mark during this latest stretch.
- The Fighting Irish have reached the 20-win plateau 11 times in 15 seasons under head coach **Mike Brey**. The most wins for the Irish under Brey are 27 (27-7) in 2010-11.

### IRISH PRODUCE 600TH WIN AT PURCELL PAVILION

- The 77-73 victory over Duke on Jan. 28 was the 600th win for Notre Dame at Purcell Pavilion at the Joyce Center. Irish teams are 603-158 (.792) since the building opened during the 1968-69 campaign.
- The Fighting Irish went 17-2 this season at Purcell Pavilion.
- Notre Dame squads have produced five undefeated campaigns at Purcell Pavilion (three under **Mike Brey**) 1973-74 (15-0), 1985-86 (15-0), 2006-07 (18-0), 2007-08 (17-0) and 2010-11 (17-0).

#### **BREY NOTCHES 400TH CAREER WIN**

- Notre Dame's season-opening victory over Binghamton was **Mike Brey**'s 400th career win as a college head coach. He has registered a 425-216 (.663) record in 19-plus seasons at Delaware and Notre Dame.
- Brey earned his 300th win at Notre Dame last season. He has compiled a 326-164 (.665) record in his 14-plus seasons in South Bend. He is one of 20 active head coaches to have 300 or more Division I victories at their current institution.
- Brey is one win away from tying George Keogan for second on Notre Dame's all-time wins list. Keogan notched a 327-97 mark from 1923-43. Digger Phelps sits atop the list with a 393-197 record from 1971-91.

#### IRISH ATHLETICS TO HONOR FATHER HESBURGH

- The University of Notre Dame athletics department will commemorate the legacy of long-time University president Rev. Theodore M. Hesburgh, C.S.C., in a number of ways. Father Hesburgh died February 26 at age 97. He served as University president from 1952-87.
- Notre Dame athletic teams will wear "Fr. Ted" patches or stickers on some combination of their uniforms, warm-ups or helmets.
- Moments of silence will be observed prior to home events in each of Notre Dame's 26 varsity sports.
- In the near future, there will be commemorative signage created for each Notre Dame home athletic venue—to be featured either on the field or court itself or displayed elsewhere at the facility.

#### **CAPTAIN CONNAUGHTON**

- Senior Pat Connaughton is Notre Dame's lone captain for the 2014-15 season. Connaughton served as one of four captains for the Irish a year ago and becomes the 22nd different Notre Dame men's basketball player to serve as a captain in multiple seasons.
- Since the 1985-86 campaign, only four other players have served as lone captains for their Irish teams-- Ken Barlow (1985-86), Tim Singleton (1990-91), Ryan Hoover (1995-96) and Rob Kurz (2007-08).





#### IN THE IRISH RECORD BOOK

| IN THE IRISH RECORD BOOK   |   |  |   |
|--|---|--|---|
| GA   | MES STARTED   |  |   |
| 1.   | Chris Thomas  | 2001-05  | 128   |
| 2.   | Matt Carroll  | 1999-03  | 125   |
| 3.   | Tory Jackson  | 2006-10  | 122   |
| 4.   | Tory Jackson<br>David Rivers<br>Pat Connaughton<br>Torin Francis  | 1984-88  | 116   |
| 6  | Pat Connaughton   | 2011-present<br>2002-06  |   |
| 7  | Torin Francis<br>Pat Garrity  | 1994-98  | 113<br>111  |
| 6.<br>7.<br><b>8.</b>  | Jerian Grant  | 2011-present   |   |
| 9.   | Luke Harangody  | 2006-10  | 108   |
|  | David Graves '  | 1998-02  | 107   |
| GA   | MES PLAYED  |  |   |
| 1.   | Tory Jackson  | 2006-10  | 136   |
| 2.   | Matt Carroll  | 1999-03  | 133   |
|  | Eric Atkins Pat Connaughton Jonathan Peoples David Graves Luke Harangody  | 2010-14  | 133   |
| 4.   | Pat Connaughton   | 2011-present   | 132   |
| 5.   | David Graves  | 2006-10<br>1998-02   | 130   |
| 7  | Luke Harangody  | 2006-10  | 130<br>129  |
| 7.<br>8.   | Luko Zollor ,   | 2006-09  | 128   |
|  | Chris Thomas  | 1998-02<br>2006-10<br>2006-09<br>2001-05   | 128   |
| 10.  | Harold Swanagan   | 1998-02  | 127   |
| ТН   | REE-POINT FIELD (   | GOALS MADE   |   |
| 1  | REE-POINT FIELD OF Colin Falls Chris Thomas Matt Carroll Kyle McAlarney David Graves Pat Connaughton Ryan Hoover Chris Quinn Eric Atkins  | 2003-07  | 331   |
| 2.   | Chris Thomas  | 2001-05  | 302   |
| 3.   | Matt Carroll  | 1999-03  | 301   |
| 4.   | Nyle MCAlarney  | 2005-09  | 298   |
| 5.   | Pat Connaughton   | 1990-02  | 259<br>255  |
| 7.   | Ryan Hoover   | 1992-96  | 248   |
| 8.   | Chris Quinn   | 2002-05  | 239   |
| 9.   | Eric Atkins   | 2010-14  | 178   |
| 10.  | Ryan Ayers  | 2005-09  | 170   |
| <u>TH</u>  | REE-POINT FIELD   | GOALS ATTEM  | PTED  |
| 1.   | Chris Thomas<br>Colin Falls   | 2001-05  | 833   |
| 2.   | Colin Falls   | 2003-07  |   |
| 3.   | Matt Carroll  | 1999-03  | 762   |
| 4.   | Matt Carroll Kyle McAlarney Ryan Hoover Pat Connaughton David Graves Chris Quinn  | 1003-06  | 680   |
| 9.   | Pat Connaughton   | 2011-present   | 661   |
| 7.   | David Graves  | 1998-02  | 630   |
| 8.   | Chris Quinn   | 2002-06  | 573   |
| 9.   | Eric Atkins   | 2010-14  | 469   |
|  |   |  |   |
| 10.  | Ryan Ayers  | 2005-09  | 401   |
|  |   | 2005-09  | 401   |
|  |   | 2001-05  | 833   |
|  |   | 2001-05<br>2006-10   | 8 <sub>33</sub><br>6 <sub>94</sub>  |
|  |   | 2001-05<br>2006-10<br><b>2011-present</b>  | 833<br>694<br><b>644</b>  |
|  |   | 2001-05<br>2006-10<br><b>2011-present</b><br>2010-14   | 833<br>694<br><b>644</b><br>589   |
|  |   | 2001-05<br>2006-10<br><b>2011-present</b><br>2010-14   | 833<br>694<br><b>644</b><br>589<br>586  |
|  |   | 2001-05<br>2006-10<br><b>2011-present</b><br>2010-14   | 833<br>694<br><b>644</b><br>589<br>586  |
|  |   | 2001-05<br>2006-10<br><b>2011-present</b><br>2010-14   | 833<br>694<br><b>644</b><br>589<br>586<br>549<br>526  |
| 1.<br>2.<br>3.<br>4.<br>5.<br>6.<br>7.<br>8.   | SISTS Chris Thomas Tory Jackson Jerian Grant Eric Atkins David Rivers Tim Singleton Martin Inglesby Elmer Bennett   | 2001-05<br>2006-10<br><b>2011-present</b><br>2010-14<br>1984-88<br>1987-91<br>1997-01<br>1988-92   | 833<br>694<br><b>644</b><br>589<br>586<br>549<br>526<br>516   |
| <b>AS</b> 1. 2. <b>3.</b> 4. 5. 6. 7. 8. 9.  |   | 2001-05<br>2006-10<br><b>2011-present</b><br>2010-14   | 833<br>694<br><b>644</b><br>589<br>586<br>549<br>526  |
| AS<br>1.<br>2.<br>3.<br>4.<br>5.<br>6.<br>7.<br>8.<br>9.<br>10.  | SISTS Chris Thomas Tory Jackson Jerian Grant Eric Atkins David Rivers Tim Singleton Martin Inglesby Elmer Bennett Rich Branning Chris Quinn   | 2001-05<br>2006-10<br><b>2011-present</b><br>2010-14<br>1984-88<br>1987-91<br>1997-01<br>1988-92<br>1976-80  | 833<br>694<br><b>644</b><br>589<br>586<br>549<br>526<br>516<br>466<br>428   |
| AS<br>1.<br>2.<br>3.<br>4.<br>5.<br>6.<br>7.<br>8.<br>9.<br>10.  | SISTS Chris Thomas Tory Jackson Jerian Grant Eric Atkins David Rivers Tim Singleton Martin Inglesby Elmer Bennett Rich Branning Chris Quinn SIST AVERAGE Chris Thomas   | 2001-05<br>2006-10<br><b>2011-present</b><br>2010-14<br>1984-88<br>1987-91<br>1997-01<br>1988-92<br>1976-80  | 833<br>694<br><b>644</b><br>589<br>586<br>549<br>526<br>516<br>466<br>428   |
| AS<br>1.<br>2.<br>3.<br>4.<br>5.<br>6.<br>7.<br>8.<br>9.<br>10.<br>AS<br>1.<br>2.  | SISTS Chris Thomas Tory Jackson Jerian Grant Eric Atkins David Rivers Tim Singleton Martin Inglesby Elmer Bennett Rich Branning Chris Quinn SIST AVERAGE Chris Thomas Jerian Grant  | 2001-05<br>2006-10<br>2011-present<br>2010-14<br>1984-88<br>1987-91<br>1997-01<br>1988-92<br>1976-80<br>2002-06  | 833<br>694<br><b>644</b><br>589<br>586<br>549<br>526<br>516<br>466<br>428   |
| AS<br>1.<br>2.<br>3.<br>4.<br>5.<br>6.<br>7.<br>8.<br>9.<br>10.<br>AS<br>1.<br>2.<br>3.  | SISTS Chris Thomas Tory Jackson Jerian Grant Eric Atkins David Rivers Tim Singleton Martin Inglesby Elmer Bennett Rich Branning Chris Quinn SIST AVERAGE Chris Thomas Jerian Grant Doug Gottlieb  | 2001-05<br>2006-10<br>2011-present<br>2010-14<br>1984-88<br>1987-91<br>1997-01<br>1998-92<br>1976-80<br>2002-06  | 833<br>694<br><b>644</b><br>589<br>586<br>549<br>526<br>4428<br>6.5<br><b>5.7</b>   |
| AS<br>1.<br>2.<br>3.<br>4.<br>5.<br>6.<br>7.<br>8.<br>9.<br>10.<br>AS<br>1.<br>2.<br>3.<br>4.<br>5.<br>6.<br>7.<br>8.<br>9.<br>10.<br>10.<br>10.<br>10.<br>10.<br>10.<br>10.<br>10.<br>10.<br>10   | SISTS Chris Thomas Tory Jackson Jerian Grant Eric Atkins David Rivers Tim Singleton Martin Inglesby Elmer Bennett Rich Branning Chris Quinn SIST AVERAGE Chris Thomas Jerian Grant Doug Gottlieb Jackie Meehan Tang Lakson  | 2001-05<br>2006-10<br>2011-present<br>2010-14<br>1984-88<br>1987-91<br>1997-01<br>1998-92<br>1976-80<br>2002-06<br>2001-05<br>2011-present<br>1995-96<br>1968-71   | 833<br>694<br>644<br>589<br>586<br>549<br>526<br>466<br>428<br>6.5<br>5.7<br>5.3  |
| AS<br>1.<br>2.<br>3.<br>4.<br>5.<br>6.<br>7.<br>8.<br>9.<br>10.<br>AS<br>1.<br>2.<br>3.<br>4.<br>5.<br>6.<br>7.<br>8.<br>9.<br>10.<br>10.<br>10.<br>10.<br>10.<br>10.<br>10.<br>10.<br>10.<br>10   | SISTS Chris Thomas Tory Jackson Jerian Grant Eric Atkins David Rivers Tim Singleton Martin Inglesby Elmer Bennett Rich Branning Chris Quinn SIST AVERAGE Chris Thomas Jerian Grant Doug Gottlieb Jackie Meehan Tang Lakson  | 2001-05<br>2006-10<br>2011-present<br>2010-14<br>1984-88<br>1987-91<br>1997-01<br>1988-92<br>1976-80<br>2002-06<br>2001-05<br>2011-present<br>1995-96<br>1968-71<br>2006-10  | 833<br>694<br><b>644</b><br>589<br>586<br>526<br>516<br>466<br>428<br>6.5<br><b>5.7</b><br>5.3<br>5.1   |
| AS<br>1. 2. 3. 4. 5. 6. 7. 8. 9. 10. AS<br>1. 2. 3. 4. 5. 6. 2. 3. 4. 5. 6.  | SISTS Chris Thomas Tory Jackson Jerian Grant Eric Atkins David Rivers Tim Singleton Martin Inglesby Elmer Bennett Rich Branning Chris Quinn SIST AVERAGE Chris Thomas Jerian Grant Doug Gottlieb Jackie Meehan Tory Jackson David Rivers  | 2001-05<br>2006-10<br>2011-present<br>2010-14<br>1984-88<br>1987-91<br>1997-01<br>1998-92<br>1976-80<br>2002-06<br>2001-05<br>2011-present<br>1995-96<br>1968-71<br>2006-10<br>1984-88   | 833<br>6944<br>6849<br>586<br>549<br>526<br>546<br>428<br>6.58<br>5.7<br>5.3<br>5.0   |
| AS<br>1. 2. 3. 4. 5. 6. 7. 8. 9. 10. AS<br>1. 2. 3. 4. 5. 6. 2. 3. 4. 5. 6.  | SISTS Chris Thomas Tory Jackson Jerian Grant Eric Atkins David Rivers Tim Singleton Martin Inglesby Elmer Bennett Rich Branning Chris Quinn SIST AVERAGE Chris Thomas Jerian Grant Doug Gottlieb Jackie Meehan Tory Jackson David Rivers Tim Singleton  | 2001-05<br>2006-10<br>2011-present<br>2010-14<br>1984-88<br>1987-91<br>1997-01<br>1998-92<br>1976-80<br>2002-06<br>2001-05<br>2011-present<br>1995-96<br>1968-71<br>2006-10<br>1984-88<br>1987-91  | 833<br>6944<br>589<br>586<br>549<br>526<br>546<br>428<br>6.58<br>5.7<br>5.7<br>5.1<br>5.0<br>4.9  |
| <b>AS</b> 1. 2. <b>3.</b> 4. 5. 6. 7. 8. 9. 10. <b>AS</b> 1. <b>2.</b> 3. 4. 5. 6. 7. 8. 9. 10. <b>AS</b> 1. <b>2.</b> 3. 4. 5. 6. 7. 8. 9.  | SISTS Chris Thomas Tory Jackson Jerian Grant Eric Atkins David Rivers Tim Singleton Martin Inglesby Elmer Bennett Rich Branning Chris Quinn SIST AVERAGE Chris Thomas Jerian Grant Doug Gottlieb Jackie Meehan Tory Jackson David Rivers Tim Singleton Eric Atkins Martin Inglesby  | 2001-05<br>2006-10<br>2011-present<br>2010-14<br>1984-88<br>1987-91<br>1997-01<br>1988-92<br>1976-80<br>2002-06<br>2001-05<br>2011-present<br>1995-96<br>1968-71<br>2006-10<br>1984-88<br>1987-91<br>2010-14   | 833<br>6944<br>589<br>586<br>5516<br>658<br>5516<br>658<br>5516<br>658<br>5516<br>642<br>658<br>5516<br>642<br>658<br>659<br>644<br>644<br>644<br>644<br>644<br>644<br>644<br>644<br>644<br>64  |
| <b>AS</b> 1. 2. <b>3.</b> 4. 5. 6. 7. 8. 9. 10. <b>AS</b> 1. <b>2.</b> 3. 4. 5. 6. 7. 8. 9. 10. <b>AS</b> 1. <b>2.</b> 3. 4. 5. 6. 7. 8. 9.  | Chris Thomas Tory Jackson Jerian Grant Eric Atkins David Rivers Tim Singleton Martin Inglesby Elmer Bennett Rich Branning Chris Quinn  SIST AVERAGE Chris Thomas Jerian Grant Doug Gottlieb Jackie Meehan Tory Jackson David Rivers Tim Singleton Eric Atkins   | 2001-05<br>2006-10<br>2011-present<br>2010-14<br>1984-88<br>1987-91<br>1997-01<br>1998-92<br>1976-80<br>2002-06<br>2001-05<br>2011-present<br>1995-96<br>1968-71<br>2006-10<br>1984-88<br>1987-91  | 833<br>6944<br>6449<br>586<br>586<br>549<br>526<br>546<br>428<br>6.58<br>5.7<br>5.7<br>5.1<br>5.0<br>4.9  |
| <b>AS</b> 1. 2. <b>3.</b> 4. 5.6. 7.8. 9.10. <b>AS</b> 1. <b>2.</b> 3. 4. 5.6. 7.8. 9.10. <b>AS</b>  | Chris Thomas Tory Jackson Jerian Grant Eric Atkins David Rivers Tim Singleton Martin Inglesby Elmer Bennett Rich Branning Chris Quinn SIST AVERAGE Chris Thomas Jerian Grant Doug Gottlieb Jackie Meehan Tory Jackson David Rivers Tim Singleton Eric Atkins Martin Inglesby Elmer Bennett  | 2001-05<br>2006-10<br>2011-present<br>2010-14<br>1984-88<br>1987-91<br>1997-01<br>1988-92<br>1976-80<br>2002-06<br>2001-05<br>2011-present<br>1995-96<br>1968-71<br>2006-10<br>1984-88<br>1987-91<br>2010-14   | 83344<br>644589<br>58495516<br>4668<br>5.735.10<br>4.43   |
| AS<br>1.<br>2.<br>3.<br>4.<br>5.6.<br>7.<br>8.<br>9.10.<br>AS<br>1.<br>2.<br>3.<br>4.<br>5.6.<br>7.<br>8.<br>9.10.<br>10.<br>10.<br>10.<br>10.<br>10.<br>10.<br>10.<br>10.<br>10.  | SISTS Chris Thomas Tory Jackson Jerian Grant Eric Atkins David Rivers Tim Singleton Martin Inglesby Elmer Bennett Rich Branning Chris Quinn SIST AVERAGE Chris Thomas Jerian Grant Doug Gottlieb Jackie Meehan Tory Jackson David Rivers Tim Singleton Eric Atkins Martin Inglesby Elmer Bennett  | 2001-05<br>2006-10<br>2011-present<br>2010-14<br>1984-88<br>1987-91<br>1997-01<br>1988-92<br>1976-80<br>2002-06<br>2001-05<br>2011-present<br>1995-96<br>1968-71<br>2006-10<br>1984-88<br>1987-91<br>2010-14<br>1998-92  | 833<br>6944<br>589<br>586<br>5516<br>658<br>5516<br>658<br>5516<br>658<br>5516<br>642<br>658<br>5516<br>642<br>658<br>659<br>644<br>644<br>644<br>644<br>644<br>644<br>644<br>644<br>644<br>64  |
| <b>AS</b> 1. 2. <b>3.</b> 4. 5. 6. 7. 8. 9. 10. <b>AS</b> 1. <b>2.</b> 3. 4. 5. 6. 7. 8. 9. 10. <b>ST</b> 1. 2. 3. 4. 5. 6. 7. 8. 9. 10. <b>ST</b>   | SISTS Chris Thomas Tory Jackson Jerian Grant Eric Atkins David Rivers Tim Singleton Martin Inglesby Elmer Bennett Rich Branning Chris Quinn SIST AVERAGE Chris Thomas Jerian Grant Doug Gottlieb Jackie Meehan Tory Jackson David Rivers Tim Singleton Eric Atkins Martin Inglesby Elmer Bennett  EALS Chris Thomas Tory Jackson  | 2001-05<br>2006-10<br>2011-present<br>2010-14<br>1984-88<br>1987-91<br>1997-01<br>1988-92<br>1976-80<br>2002-06<br>2001-05<br>2011-present<br>1995-96<br>1968-71<br>2006-10<br>1984-88<br>1987-91<br>2010-14<br>1997-01<br>1988-92   | 833<br>694<br>5896<br>5266<br>5466<br>5466<br>428<br>6.58<br>5.57<br>5.53<br>5.69<br>4.43<br>4.22<br>244<br>211   |
| <b>AS</b> 1. 2. <b>3.</b> 4. 5. 6. 7. 8. 9. 10. <b>AS</b> 1. <b>2.</b> 3. 4. 5. 6. 7. 8. 9. 10. <b>ST</b> 1. 2. 3. 4. 5. 6. 7. 8. 9. 10. <b>ST</b>   | SISTS Chris Thomas Tory Jackson Jerian Grant Eric Atkins David Rivers Tim Singleton Martin Inglesby Elmer Bennett Rich Branning Chris Quinn SIST AVERAGE Chris Thomas Jerian Grant Doug Gottlieb Jackie Meehan Tory Jackson David Rivers Tim Singleton Eric Atkins Martin Inglesby Elmer Bennett  EALS Chris Thomas Tory Jackson  | 2001-05<br>2006-10<br>2011-present<br>2010-14<br>1984-88<br>1987-91<br>1997-01<br>1998-92<br>1976-80<br>2002-06<br>2001-05<br>2011-present<br>1995-96<br>1968-71<br>2006-10<br>1984-88<br>1987-91<br>2010-14<br>1997-01<br>1988-92   | 833<br>694<br>644<br>5896<br>5496<br>5546<br>6428<br>6.58<br>5.7<br>5.7<br>5.7<br>5.9<br>4.4<br>4.3<br>4.2<br>244<br>2211<br>202  |
| <b>AS</b> 1. 2. <b>3.</b> 4.5.6. 7.8. 9.0. <b>AS</b> 1. <b>2.</b> 3. 4.5.6. 7.8. 9.10. <b>ST</b> 1. 2. 3. 4. 5.6. 7.8. 9.10.   | SISTS Chris Thomas Tory Jackson Jerian Grant Eric Atkins David Rivers Tim Singleton Martin Inglesby Elmer Bennett Rich Branning Chris Quinn SIST AVERAGE Chris Thomas Jerian Grant Doug Gottlieb Jackie Meehan Tory Jackson David Rivers Tim Singleton Eric Atkins Martin Inglesby Elmer Bennett  | 2001-05<br>2006-10<br>2011-present<br>2010-14<br>1984-88<br>1987-91<br>1997-01<br>1998-92<br>1976-80<br>2002-06<br>2001-05<br>2011-present<br>1995-96<br>1968-71<br>2006-10<br>1984-88<br>1987-91<br>2010-14<br>1997-01<br>1988-92<br>2001-05<br>1984-88   | 833<br>694<br>644<br>586<br>549<br>552<br>646<br>428<br>6.58<br>5.7<br>5.3<br>5.1<br>5.0<br>4.9<br>4.4<br>4.2<br>244<br>211<br>202<br>2201  |
| <b>AS</b> 1. 2. 3. 4. 5. 6. 7. 8. 9. 10. <b>AS</b> 1. 2. 3. 4. 5. 6. 7. 8. 9. 10. <b>ST</b> 1. 2. 3. 4. 5. 6. 7. 8. 9. 10. <b>ST</b> 1. 2. 3. 4. 5.  | SISTS Chris Thomas Tory Jackson Jerian Grant Eric Atkins David Rivers Tim Singleton Martin Inglesby Elmer Bennett Rich Branning Chris Quinn SIST AVERAGE Chris Thomas Jerian Grant Doug Gottlieb Jackie Meehan Tory Jackson David Rivers Tim Singleton Eric Atkins Martin Inglesby Elmer Bennett  EALS Chris Thomas Tory Jackson David Rivers Tim Singleton Eric Atkins Martin Inglesby Elmer Bennett  EALS Chris Thomas Tory Jackson David Graves David Graves David Graves Jerian Grant   | 2001-05<br>2006-10<br>2011-present<br>2010-14<br>1984-88<br>1987-91<br>1997-01<br>1988-92<br>1976-80<br>2002-06<br>2001-05<br>2011-present<br>1995-96<br>1968-71<br>2006-10<br>1984-88<br>1987-91<br>2010-14<br>1997-01<br>1988-92<br>2001-05<br>1984-88<br>1998-02<br>1984-88<br>1998-02<br>1984-88   | 833<br>694<br>589<br>586<br>5526<br>5526<br>4668<br>6.5<br>5.7<br>5.5<br>5.0<br>4.9<br>4.3<br>4.2<br>2211<br>2002<br>168  |
| <b>AS</b> 1. 2. 3. 4. 5. 6. 7. 8. 9. 10. <b>AS</b> 1. 2. 3. 4. 5. 6. 7. 8. 9. 10. <b>ST</b> 1. 2. 3. 4. 5. 6.  | SISTS Chris Thomas Tory Jackson Jerian Grant Eric Atkins David Rivers Tim Singleton Martin Inglesby Elmer Bennett Rich Branning Chris Quinn SIST AVERAGE Chris Thomas Jerian Grant Doug Gottlieb Jackie Meehan Tory Jackson David Rivers Tim Singleton Eric Atkins Martin Inglesby Elmer Bennett EALS Chris Thomas Tory Jackson David Rivers Tim Singleton Eric Atkins Martin Inglesby Elmer Bennett EALS Chris Thomas Tory Jackson David Graves David Graves David Rivers Jerian Grant Chris Quinn   | 2001-05<br>2006-10<br>2011-present<br>2010-14<br>1984-88<br>1987-91<br>1997-01<br>1998-92<br>1976-80<br>2002-06<br>2001-05<br>2011-present<br>1995-96<br>1968-71<br>2006-10<br>1984-88<br>1987-91<br>2010-14<br>1997-01<br>1988-92<br>2001-05<br>1984-88<br>1987-91<br>2010-1988-92  | 833<br>694<br>589<br>586<br>5526<br>5526<br>4668<br>6.5<br>5.7<br>5.5<br>5.0<br>4.9<br>4.3<br>4.2<br>2211<br>2002<br>168  |
| <b>AS</b> 1. 2. 3. 4. 5. 6. 7. 8. 9. 10. <b>AS</b> 1. 2. 3. 4. 5. 6. 7. 8. 9. 10. <b>ST</b> 1. 2. 3. 4. 5. 6. 7. 8. 9. 10. <b>ST</b> 1. 2. 3. 4. 5.  | SISTS Chris Thomas Tory Jackson Jerian Grant Eric Atkins David Rivers Tim Singleton Martin Inglesby Elmer Bennett Rich Branning Chris Quinn SIST AVERAGE Chris Thomas Jerian Grant Doug Gottlieb Jackie Meehan Tory Jackson David Rivers Tim Singleton Eric Atkins Martin Inglesby Elmer Bennett  EALS Chris Thomas Tory Jackson David Rivers Tim Singleton Eric Atkins Martin Inglesby Elmer Bennett  EALS Chris Thomas Tory Jackson David Graves David Graves David Graves Jerian Grant   | 2001-05<br>2006-10<br>2011-present<br>2010-14<br>1984-88<br>1987-91<br>1997-01<br>1988-92<br>1976-80<br>2002-06<br>2001-05<br>2011-present<br>1995-96<br>1968-71<br>2006-10<br>1984-88<br>1987-91<br>2010-14<br>1997-01<br>1988-92<br>2001-05<br>1984-88<br>1998-02<br>1984-88<br>1998-02<br>1984-88   | 833<br>694<br>644<br>586<br>549<br>552<br>646<br>428<br>6.58<br>5.7<br>5.3<br>5.1<br>5.0<br>4.9<br>4.4<br>4.2<br>244<br>211<br>202<br>2201  |
| <b>AS</b> 1. 2. 3. 4. 5. 6. 7. 8. 9. 10. <b>AS</b> 1. 2. 3. 4. 5. 6. 7. 8. 9. 10. <b>ST</b> 1. 2. 3. 4. 5. 6.  | SISTS Chris Thomas Tory Jackson Jerian Grant Eric Atkins David Rivers Tim Singleton Martin Inglesby Elmer Bennett Rich Branning Chris Quinn SIST AVERAGE Chris Thomas Jerian Grant Doug Gottlieb Jackie Meehan Tory Jackson David Rivers Tim Singleton Eric Atkins Martin Inglesby Elmer Bennett EALS Chris Thomas Tory Jackson David Graves David Rivers Jerian Grant Chris Quinn Elmer Bennett Eric Atkins Ryan Hoover  | 2001-05<br>2006-10<br>2011-present<br>2010-14<br>1984-88<br>1987-91<br>1997-01<br>1998-92<br>1976-80<br>2002-06<br>2001-05<br>2011-present<br>1995-96<br>1968-71<br>2006-10<br>1984-88<br>1987-91<br>2010-14<br>1997-01<br>1988-92<br>2001-05<br>1984-88<br>1998-02<br>1984-88<br>1998-02<br>1984-88<br>2011-present<br>2002-06  | 833<br>694<br>589<br>586<br>5526<br>5526<br>5526<br>4628<br>6.58<br>5.73<br>5.5.0<br>4.43<br>4.2<br>2201<br>168<br>1552<br>1552<br>1552   |
| <b>AS</b> 1. 2. 3. 4. 5.6. 7.8. 9.10. <b>AS</b> 1. 2. 3. 4. 5.6. 7.8. 9.10. <b>ST</b> 1. 2. 3. 4. 5.6. 7.8.  | SISTS Chris Thomas Tory Jackson Jerian Grant Eric Atkins David Rivers Tim Singleton Martin Inglesby Elmer Bennett Rich Branning Chris Quinn SIST AVERAGE Chris Thomas Jerian Grant Doug Gottlieb Jackie Meehan Tory Jackson David Rivers Tim Singleton Eric Atkins Martin Inglesby Elmer Bennett EALS Chris Thomas Tory Jackson David Graves David Graves David Graves David Rivers Jerian Grant Chris Quinn Elmer Bennett Eric Atkins Ryan Hoover  | 2001-05<br>2006-10<br>2011-present<br>2010-14<br>1984-88<br>1987-91<br>1997-01<br>1988-92<br>1976-80<br>2002-06<br>2001-05<br>2011-present<br>1995-96<br>1968-71<br>2006-10<br>1984-88<br>1987-91<br>2010-14<br>1997-01<br>1988-92<br>2001-05<br>1984-88<br>1998-02<br>1984-88<br>1998-02<br>1984-88   | 833<br>694<br>644<br>586<br>5466<br>428<br>6.58<br>5.7<br>5.3<br>5.0<br>4.9<br>4.4<br>221<br>168<br>152   |
| <b>AS</b> 1. 2. <b>3.</b> 4. 5.6. 7.8. 9.10. <b>AS</b> 1. 2. 3. 4. 5.6. 7.8. 9.10. <b>ST</b> 1. 2. 3. 4. 5.6. 7.8. 9.10.   | SISTS Chris Thomas Tory Jackson Jerian Grant Eric Atkins David Rivers Tim Singleton Martin Inglesby Elmer Bennett Rich Branning Chris Quinn SIST AVERAGE Chris Thomas Jerian Grant Doug Gottlieb Jackie Meehan Tory Jackson David Rivers Tim Singleton Eric Atkins Martin Inglesby Elmer Bennett EALS Chris Thomas Tory Jackson David Rivers Tim Singleton Eric Atkins Martin Inglesby Elmer Bennett EALS Chris Thomas Tory Jackson David Graves David Graves Jerian Grant Chris Quinn Elmer Bennett Eric Atkins Ryan Hoover Tim Singleton  | 2001-05<br>2006-10<br>2011-present<br>2010-14<br>1984-88<br>1987-91<br>1997-01<br>1998-92<br>1976-80<br>2002-06<br>2001-05<br>2011-present<br>1995-96<br>1968-71<br>2006-10<br>1984-88<br>1987-91<br>2010-14<br>1997-01<br>1988-92<br>2001-05<br>1984-88<br>1998-02<br>1984-88<br>1998-02<br>1984-88<br>2011-present<br>2002-06  | 833<br>694<br>644<br>558<br>558<br>552<br>65.8<br>65.8<br>65.8<br>65.8<br>65.8<br>65.8<br>65.8<br>65.8  |
| <b>AS</b> 1. 2. 3. 4. 5.6. 7.8. 9.10. <b>AS</b> 1. 2. 3. 4. 5.6. 7.8. 9.10. <b>ST</b> 1. 2. 3. 4. 5.6. 7.8. 9.10. <b>ST</b> 1. 2. 3. 4. 5.6. 7.8. 9.10. <b>ST</b> 1. 3. 4. 5.6. 7.8. 9.10. <b>ST</b> 1. 4. 5. 6. 7. 8. 9.10. <b>ST</b> 1. 5. 6. 7. 8. 9.10. <b>ST</b> 1. 6. 7. 8. 9.10. <b>ST</b> 1. 7. 8. 9.10. <b>ST</b> 1. 9. 9. 9. 9. 9. 9. 9. 9. 9. 9. 9. 9. 9. | SISTS Chris Thomas Tory Jackson Jerian Grant Eric Atkins David Rivers Tim Singleton Martin Inglesby Elmer Bennett Rich Branning Chris Quinn SIST AVERAGE Chris Thomas Jerian Grant Doug Gottlieb Jackie Meehan Tory Jackson David Rivers Tim Singleton Eric Atkins Martin Inglesby Elmer Bennett EALS Chris Thomas Tory Jackson David Rivers Tim Singleton Eric Atkins Martin Inglesby Elmer Bennett EALS Chris Thomas Tory Jackson David Graves David Graves David Rivers Jerian Grant Chris Quinn Elmer Bennett Eric Atkins Ryan Hoover Tim Singleton EAL AVERAGE Chris Thomas  | 2001-05<br>2006-10<br>2011-present<br>2010-14<br>1984-88<br>1987-91<br>1997-01<br>1988-92<br>1976-80<br>2002-06<br>2001-05<br>2011-present<br>1995-96<br>1968-71<br>2006-10<br>1984-88<br>1987-91<br>2010-14<br>1997-01<br>1988-92<br>2001-05<br>1984-88<br>1998-02<br>1984-88<br>1998-02<br>1984-88<br>2011-present<br>2002-06<br>1988-92<br>2010-14<br>1992-96<br>1987-91  | 833<br>694<br>644<br>586<br>549<br>526<br>526<br>526<br>526<br>526<br>526<br>538<br>6.5.8<br>6.5.8<br>6.5.8<br>6.5.8<br>6.5.9<br>6.5.9<br>6.5.9<br>6.5.9<br>6.5.9<br>6.5.9<br>6.5.9<br>6.5.9<br>6.5.9<br>6.5.9<br>6.5.9<br>6.5.9<br>6.5.9<br>6.5.9<br>6.5.9<br>6.5.9<br>6.5.9<br>6.5.9<br>6.5.9<br>6.5.9<br>6.5.9<br>6.5.9<br>6.5.9<br>6.5.9<br>6.5.9<br>6.5.9<br>6.5.9<br>6.5.9<br>6.5.9<br>6.5.9<br>6.5.9<br>6.5.9<br>6.5.9<br>6.5.9<br>6.5.9<br>6.5.9<br>6.5.9<br>6.5.9<br>6.5.9<br>6.5.9<br>6.5.9<br>6.5.9<br>6.5.9<br>6.5.9<br>6.5.9<br>6.5.9<br>6.5.9<br>6.5.9<br>6.5.9<br>6.5.9<br>6.5.9<br>6.5.9<br>6.5.9<br>6.5.9<br>6.5.9<br>6.5.9<br>6.5.9<br>6.5.9<br>6.5.9<br>6.5.9<br>6.5.9<br>6.5.9<br>6.5.9<br>6.5.9<br>6.5.9<br>6.5.9<br>6.5.9<br>6.5.9<br>6.5.9<br>6.5.9<br>6.5.9<br>6.5.9<br>6.5.9<br>6.5.9<br>6.5.9<br>6.5.9<br>6.5.9<br>6.5.9<br>6.5.9<br>6.5.9<br>6.5.9<br>6.5.9<br>6.5.9<br>6.5.9<br>6.5.9<br>6.5.9<br>6.5.9<br>6.5.9<br>6.5.9<br>6.5.9<br>6.5.9<br>6.5.9<br>6.5.9<br>6.5.9<br>6.5.9<br>6.5.9<br>6.5.9<br>6.5.9<br>6.5.9<br>6.5.9<br>6.5.9<br>6.5.9<br>6.5.9<br>6.5.9<br>6.5.9<br>6.5.9<br>6.5.9<br>6.5.9<br>6.5.9<br>6.5.9<br>6.5.9<br>6.5.9<br>6.5.9<br>6.5.9<br>6.5.9<br>6.5.9<br>6.5.9<br>6.5.9<br>6.5.9<br>6.5.9<br>6.5.9<br>6.5.9<br>6.5.9<br>6.5.9<br>6.5.9<br>6.5.9<br>6.5.9<br>6.5.9<br>6.5.9<br>6.5.9<br>6.5.9<br>6.5.9<br>6.5.9<br>6.5.9<br>6.5.9<br>6.5.9<br>6.5.9<br>6.5.9<br>6.5.9<br>6.5.9<br>6.5.9<br>6.5.9<br>6.5.9<br>6.5.9<br>6.5.9<br>6.5.9<br>6.5.9<br>6.5.9<br>6.5.9<br>6.5.9<br>6.5.9<br>6.5.9<br>6.5.9<br>6.5.9<br>6.5.9<br>6.5.9<br>6.5.9<br>6.5.9<br>6.5.9<br>6.5.9<br>6.5.9<br>6.5.9<br>6.5.9<br>6.5.9<br>6.5.9<br>6.5.9<br>6.5.9<br>6.5.9<br>6.5.9<br>6.5.9<br>6.5.9<br>6.5.9<br>6.5.9<br>6.5.9<br>6.5.9<br>6.5.9<br>6.5.9<br>6.5.9<br>6.5.9<br>6.5.9<br>6.5.9<br>6.5.9<br>6.5.9<br>6.5.9<br>6.5.9<br>6.5.9<br>6.5.9<br>6.5.9<br>6.5.9<br>6.5.9<br>6.5.9<br>6.5.9<br>6.5.9<br>6.5.9<br>6.5.9<br>6.5.9<br>6.5.9<br>6.5.9<br>6.5.9<br>6.5.9<br>6.5.9<br>6.5.9<br>6.5.9<br>6.5.9<br>6.5.9<br>6.5.9<br>6.5.9<br>6.5.9<br>6.5.9<br>6.5.9<br>6.5.9<br>6.5.9<br>6.5.9<br>6.5.9<br>6.5.9<br>6.5.9<br>6.5.9<br>6.5.9<br>6.5.9<br>6.5.9<br>6.5.9<br>6.5.9<br>6.5.9<br>6.5.9<br>6.5.9<br>6.5.9<br>6.5.9<br>6.5.9<br>6.5.9<br>6.5.9<br>6.5.9<br>6.5.9<br>6.5.9<br>6.5.9<br>6.5.9<br>6.5.9<br>6.5.9<br>6.5.9<br>6.5.9<br>6.5.9<br>6.5.9<br>6.5.9<br>6.5.9<br>6.5.9<br>6.5.9<br>6.5.9<br>6.5.9<br>6.5.9<br>6.5.9<br>6.5.9<br>6.5.9<br>6.5.9<br>6.5.9<br>6.5.9<br>6.5.9<br>6.5.9<br>6.5.9<br>6.5.9<br>6.5.9<br>6.5.9<br>6.5.9<br>6.5.9<br>6.5.9<br>6.5.9<br>6.5.9<br>6.5.9<br>6.5.9<br>6.5.9<br>6.5.9<br>6.5.9<br>6.5.9<br>6.5.9<br>6.5.9<br>6.5.9<br>6.5.9<br>6.5.9<br>6.5.9<br>6.5.9<br>6.5.9<br>6.5.9<br>6.5.9<br>6.5.9<br>6.5.9<br>6.5.9<br>6.5.9<br>6.5.9<br>6.5.9<br>6.5.9<br>6.5.9<br>6.5.9<br>6.5.9<br>6.5.9<br>6.5.9<br>6.5.9<br>6.5.9<br>6.5.9<br>6.5.9<br>6.5.9<br>6.5.9<br>6.5.9<br>6.5.9<br>6.5.9<br>6.5.9<br>6.5.9<br>6.5.9<br>6.5.9<br>6.5.9<br>6.5.9<br>6.5.9<br>6.5.9<br>6.5.9<br>6.5.9<br>6.5.9<br>6.5.9<br>6.5.9<br>6.5.9<br>6.5.9<br>6.5.9<br>6.5.9<br>6.5.9<br>6.5.9<br>6.5.9<br>6.5.9<br>6.5.9<br>6.5.9<br>6.5.9<br>6.5.9<br>6.5.9<br>6.5.9 |
| <b>AS</b><br>1.2. <b>3.</b> 4.5.6.7.8.9.10. <b>AS</b><br>1.2.3.4.5.6.7.8.9.10. <b>ST</b><br>1.2.3.4.5.6.7.8.9.10. <b>ST</b>  | SISTS Chris Thomas Tory Jackson Jerian Grant Eric Atkins David Rivers Tim Singleton Martin Inglesby Elmer Bennett Rich Branning Chris Quinn SIST AVERAGE Chris Thomas Jerian Grant Doug Gottlieb Jackie Meehan Tory Jackson David Rivers Tim Singleton Eric Atkins Martin Inglesby Elmer Bennett EALS Chris Thomas Tory Jackson David Rivers Jerian Grant Chris Thomas Tory Jackson David Rivers Jerian Grant Chris Thomas Tory Jackson David Graves David Graves Jerian Grant Chris Quinn Elmer Bennett Eric Atkins Ryan Hoover Tim Singleton EAL AVERAGE Chris Thomas David Rivers  | 2001-05<br>2006-10<br>2011-present<br>2010-14<br>1984-88<br>1987-91<br>1997-01<br>1988-92<br>1976-80<br>2002-06<br>2001-05<br>2011-present<br>1995-96<br>1968-71<br>2006-10<br>1984-88<br>1997-91<br>2010-14<br>1997-01<br>1988-92<br>2001-05<br>1984-88<br>1998-02<br>1984-88<br>2011-present<br>2002-06<br>1988-92<br>2010-14<br>1992-96<br>1987-91  | 833<br>694<br>589<br>586<br>5526<br>6468<br>6.5<br>5.7<br>5.5<br>5.0<br>4.4<br>4.3<br>4.2<br>2201<br>168<br>1552<br>145<br>145<br>145<br>1.9  |
| <b>AS</b><br>1.2. <b>3.</b> 4.5.6.7.8.9.10. <b>AS</b><br>1.2.3.4.5.6.7.8.9.10. <b>ST</b><br>1.2.3.4.5.6.7.8.9.10. <b>ST</b>  | SISTS Chris Thomas Tory Jackson Jerian Grant Eric Atkins David Rivers Tim Singleton Martin Inglesby Elmer Bennett Rich Branning Chris Quinn SIST AVERAGE Chris Thomas Jerian Grant Doug Gottlieb Jackie Meehan Tory Jackson David Rivers Tim Singleton Eric Atkins Martin Inglesby Elmer Bennett EALS Chris Thomas Tory Jackson David Rivers Jerian Grant Chris Thomas Tory Jackson David Rivers Jerian Grant Chris Thomas Tory Jackson David Graves David Graves Jerian Grant Chris Quinn Elmer Bennett Eric Atkins Ryan Hoover Tim Singleton EAL AVERAGE Chris Thomas David Rivers  | 2001-05<br>2006-10<br>2011-present<br>2010-14<br>1984-88<br>1987-91<br>1997-01<br>1988-92<br>1976-80<br>2002-06<br>2001-05<br>2011-present<br>1968-71<br>2006-10<br>1984-88<br>1987-91<br>2010-14<br>1997-01<br>1988-92<br>2001-05<br>1984-88<br>1998-02<br>1984-88<br>2011-present<br>2002-06<br>1988-92<br>2010-14<br>1992-96<br>1987-91   | 833<br>694<br>589<br>586<br>5526<br>6468<br>6.5<br>5.7<br>5.5<br>5.0<br>4.4<br>4.3<br>4.2<br>2201<br>168<br>1552<br>145<br>145<br>145<br>1.9  |
| <b>AS</b> 1. 2. 3. 4. 5.6. 7.8. 9.10. <b>AS</b> 1. 2. 3. 4. 5.6. 7.8. 9.10. <b>ST</b> 1. 2. 3. 4. 5.6. 7.8. 9.10. <b>ST</b>  | SISTS Chris Thomas Tory Jackson Jerian Grant Eric Atkins David Rivers Tim Singleton Martin Inglesby Elmer Bennett Rich Branning Chris Quinn SIST AVERAGE Chris Thomas Jerian Grant Doug Gottlieb Jackie Meehan Tory Jackson David Rivers Tim Singleton Eric Atkins Martin Inglesby Elmer Bennett EALS Chris Thomas Tory Jackson David Rivers Jerian Grant Chris Chomas Tory Jackson David Rivers Jerian Grant Chris Thomas Tory Jackson David Graves David Rivers Jerian Grant Chris Quinn Elmer Bennett Eric Atkins Ryan Hoover Tim Singleton EAL AVERAGE Chris Thomas David Rivers Tory Jackson David Graves David Rivers Tim Singleton   | 2001-05<br>2006-10<br>2011-present<br>2010-14<br>1984-88<br>1987-91<br>1997-01<br>1998-92<br>1976-80<br>2002-06<br>2001-05<br>2011-present<br>1995-96<br>1968-71<br>2006-10<br>1984-88<br>1987-91<br>2010-14<br>1997-01<br>1988-92<br>2001-05<br>1984-88<br>1998-02<br>1984-88<br>2011-present<br>2002-06<br>1988-92<br>2010-14<br>1992-96<br>1987-91  | 833<br>694<br>644<br>586<br>5466<br>428<br>6.58<br>5.7<br>5.3<br>5.0<br>9<br>4.4<br>4.2<br>201<br>165<br>155<br>1145<br>1.7<br>1.55<br>1.53   |
| <b>AS</b> 1.2.3.4.5.6.7.8.9.10. <b>AS</b> 1.2.3.4.5.6.7.8.9.10. <b>ST</b> 1.2.3.4.5.6.7.8.9.10. <b>ST</b> 1.2.3.4.5.6.7.8.9.10. <b>ST</b>  | SISTS Chris Thomas Tory Jackson Jerian Grant Eric Atkins David Rivers Tim Singleton Martin Inglesby Elmer Bennett Rich Branning Chris Quinn  SIST AVERAGE Chris Thomas Jerian Grant Doug Gottlieb Jackie Meehan Tory Jackson David Rivers Tim Singleton Eric Atkins Martin Inglesby Elmer Bennett  EALS Chris Thomas Tory Jackson David Graves Jerian Grant Chris Quinn Elmer Bennett Eric Atkins Ryan Hoover Tim Singleton Eric Atkins Ryan Hoover Tim Singleton Emer Bennett Eric Atkins Ryan Hoover Tim Singleton David Rivers Tory Jackson David Rivers Tory Jackson David Rivers Tory Jackson David Rivers Tory Jackson David Graves Jerian Grant Figure Grant David Graves Jerian Grant | 2001-05<br>2006-10<br>2011-present<br>2010-14<br>1984-88<br>1987-91<br>1997-01<br>1988-92<br>1976-80<br>2002-06<br>2001-05<br>2011-present<br>1995-96<br>1968-71<br>2006-10<br>1984-88<br>1997-91<br>2010-14<br>1997-01<br>1988-92<br>2011-present<br>202-06<br>1984-88<br>1998-92<br>2011-98<br>2011-98<br>2011-98<br>2011-98<br>2011-98<br>2011-98<br>2011-98<br>2011-98<br>2011-98<br>2011-98<br>2011-98<br>2011-98<br>2011-98<br>2011-98 | 833<br>694<br>589<br>586<br>5526<br>516<br>4628<br>6.5<br>5.7<br>5.3<br>5.1<br>5.0<br>9<br>4.4<br>4.3<br>4.2<br>201<br>168<br>1552<br>1551<br>1454<br>1.5<br>1.5<br>1.5<br>1.5<br>1.5<br>1.5<br>1.5<br>1.5<br>1.5<br>1.5  |
| AS<br>1. 2. 3. 4. 5. 6. 7. 8. 9. 10. AS<br>1. 2. 3. 4. 5. 6. 7. 8. 9. 10. ST<br>1. 2. 3. 4. 5. 6. 7. 8. 9. 10. ST<br>1. 2. 3. 4. 5. 6. 7. 8. 9. 10. ST   | SISTS Chris Thomas Tory Jackson Jerian Grant Eric Atkins David Rivers Tim Singleton Martin Inglesby Elmer Bennett Rich Branning Chris Quinn  SIST AVERAGE Chris Thomas Jerian Grant Doug Gottlieb Jackie Meehan Tory Jackson David Rivers Tim Singleton Eric Atkins Martin Inglesby Elmer Bennett  EALS Chris Thomas Tory Jackson David Graves David Graves David Graves Jerian Grant Chris Quinn Elmer Bennett Eric Atkins Ryan Hoover Tim Singleton Examples Service Chris Thomas Tory Jackson David Graves David Graves Jerian Grant Chris Quinn Elmer Bennett Eric Atkins Ryan Hoover Tim Singleton  EAL AVERAGE Chris Thomas David Rivers Tory Jackson David Graves Jerian Grant Doug Gottlieb Ryan Hoover   | 2001-05<br>2006-10<br>2011-present<br>2010-14<br>1984-88<br>1987-91<br>1997-01<br>1988-92<br>1976-80<br>2002-06<br>2001-05<br>2011-present<br>1995-96<br>1968-71<br>2006-10<br>1984-88<br>1997-91<br>2010-14<br>1997-01<br>1988-92<br>2011-present<br>202-06<br>1984-88<br>1998-92<br>2011-98<br>2011-98<br>2011-98<br>2011-98<br>2011-98<br>2011-98<br>2011-98<br>2011-98<br>2011-98<br>2011-98<br>2011-98<br>2011-98<br>2011-98<br>2011-98 | 833<br>694<br>644<br>586<br>5466<br>428<br>6.58<br>5.7<br>5.3<br>5.0<br>9<br>4.4<br>4.2<br>201<br>165<br>155<br>1145<br>1.7<br>1.55<br>1.53   |
| <b>AS</b> 1.2.3.4.5.6.7.8.9.10. <b>AS</b> 1.2.3.4.5.6.7.8.9.10. <b>ST</b> 1.2.3.4.5.6.7.8.9.10. <b>ST</b> 1.2.3.4.5.6.7.8.9.10. <b>ST</b>  | SISTS Chris Thomas Tory Jackson Jerian Grant Eric Atkins David Rivers Tim Singleton Martin Inglesby Elmer Bennett Rich Branning Chris Quinn  SIST AVERAGE Chris Thomas Jerian Grant Doug Gottlieb Jackie Meehan Tory Jackson David Rivers Tim Singleton Eric Atkins Martin Inglesby Elmer Bennett  EALS Chris Thomas Tory Jackson David Graves Jerian Grant Chris Quinn Elmer Bennett Eric Atkins Ryan Hoover Tim Singleton Eric Atkins Ryan Hoover Tim Singleton David Graves David Rivers Jerian Grant Chris Thomas David Graves Jerian Grant Doug Gottlieb Ryan Hoover Bill Hanzlik  | 2001-05<br>2006-10<br>2011-present<br>2010-14<br>1984-88<br>1987-91<br>1997-01<br>1988-92<br>1976-80<br>2002-06<br>2001-05<br>2011-present<br>1995-96<br>1968-71<br>2006-10<br>1984-88<br>1997-91<br>2010-14<br>1997-01<br>1988-92<br>2011-present<br>1984-88<br>1998-02<br>1984-88<br>1998-02<br>1984-88<br>2011-present<br>2002-06<br>1984-91<br>2010-14<br>1992-96<br>1987-91   | 833<br>694<br>589<br>586<br>5586<br>5526<br>6468<br>6.5<br>5.7<br>5.3<br>5.1<br>6.2<br>6.5<br>6.5<br>6.5<br>6.5<br>6.5<br>6.5<br>6.5<br>6.5<br>6.5<br>6.5   |
| AS<br>1. 2. 3. 4.5.6. 7.8. 9.10. AS<br>1. 2. 3. 4.5.6. 7.8. 9.10. ST<br>1. 2. 3. 4.5.6. 7.8. 9.10. ST<br>1. 2. 3. 4.5.6. 7.8. 9.10. ST   | SISTS Chris Thomas Tory Jackson Jerian Grant Eric Atkins David Rivers Tim Singleton Martin Inglesby Elmer Bennett Rich Branning Chris Quinn  SIST AVERAGE Chris Thomas Jerian Grant Doug Gottlieb Jackie Meehan Tory Jackson David Rivers Tim Singleton Eric Atkins Martin Inglesby Elmer Bennett  EALS Chris Thomas Tory Jackson David Graves David Graves David Graves Jerian Grant Chris Quinn Elmer Bennett Eric Atkins Ryan Hoover Tim Singleton Examples Service Chris Thomas Tory Jackson David Graves David Graves Jerian Grant Chris Quinn Elmer Bennett Eric Atkins Ryan Hoover Tim Singleton  EAL AVERAGE Chris Thomas David Rivers Tory Jackson David Graves Jerian Grant Doug Gottlieb Ryan Hoover   | 2001-05<br>2006-10<br>2011-present<br>2010-14<br>1984-88<br>1987-91<br>1997-01<br>1988-92<br>1976-80<br>2002-06<br>2001-05<br>2011-present<br>1995-96<br>1968-71<br>2006-10<br>1984-88<br>1987-91<br>2010-14<br>1997-01<br>1988-92<br>2011-present<br>2021-96<br>1984-88<br>2011-present<br>2022-06<br>1984-88<br>2011-present<br>2022-06<br>1984-88<br>2011-present<br>2022-06<br>1985-96<br>1987-91  | 833<br>694<br>648<br>5586<br>5526<br>5516<br>4668<br>428<br>6.5.8<br>5.7<br>5.3<br>1.55<br>1.55<br>1.55<br>1.55<br>1.55<br>1.55<br>1.55   |

#### FIGHTING IRISH IN ITALY

- In early August, the Fighting Irish squad traveled to Italy for a 10-day, four-game foreign tour. Notre Dame posted a 4-0 record. The Irish visited Rome, Perugia, Pesaro, Venice and Como during the trip.
- It was the program's first foreign tour since 2008 when the Irish ventured to Ireland for 13 days.

#### **CONNAUGHTON DRAFTED BY ORIOLES**

- The Baltimore Orioles selected Irish swingman **Pat Connaughton** in the fourth round of June's Major League Baseball Draft. He was the 121st pick overall.
- Connaughton spent part of June and July pitching for the Aberdeen IronBirds, the Class A Orioles' affiliate.
- Connaughton finished his Fighting Irish baseball career last spring. He posted a 3.03 ERA and had an 11-11 record on the mound during his three seasons. He fanned 105 batters in 154.2 innings pitched.

#### IRISH FIRST AGAIN IN GRADUATION RATE SUCCESS

- The University of Notre Dame once again claims the 2014 national championship for graduating student-athletes in all sports--in the process posting the top NCAA Graduation Success Rate (GSR) figure (99) for its student-athletes for the eighth straight year.
- The GSR number for all Notre Dame student-athletes rates the Irish first among the football-playing institutions in the NCAA Football Bowl Subdivision (formerly Division I-A). The 2014 NCAA figures are based on entering classes from 2004 through 2007.
- Twenty-one of Notre Dame's men's and women's athletic programs posted GSR numbers that rank them best in the nation within their sports (including 20 perfect 100 scores)-- and 11 produced federal graduation rates that led all NCAA FBS institutions (including eight perfect 100 scores). Men's basketball at 100 tied for first with 14 other schools.
- Five Irish women's programs had perfect 100 federal rates ranking them first within their sports among the NCAA FBS subset. Six Irish men's programs had federal rates ranking them first within their sports (three with perfect 100 scores) among the NCAA FBS subset. Men's basketball at 85 ranked tied for first with Penn State.
- Five Irish women's programs had perfect 100 federal rates ranking them first within their sports among the NCAA FBS subset. Six Irish men's programs had federal rates ranking them first within their sports (three with perfect 100 scores) among the NCAA FBS subset. Men's basketball at 85 ranked tied for first with Penn State.





## Notre Dame Versus ACC Opponents

#### **BOSTON COLLEGE**

Notre Dame leads 15-10

Home: 10-4, Away: 4-6, Neutral: 1-0

| Home: 10-4, Away: 4-6, Neutral: 1-0 |                   |                  |  |
|-------------------------------------|-------------------|------------------|--|
| Date                                | Site              | Result           |  |
| 2-7-63                              | Notre Dame, IN    | W <b>,</b> 74-66 |  |
| 12-18-65                            | Notre Dame, IN    | L, 89-93         |  |
| 3-19-84                             | Springfield, MA   | W, 66-52         |  |
| 2-14-89                             | Notre Dame, IN    | L, 72-83         |  |
| 1-9-90                              | Chestnut Hill, MA | W, 8o-67         |  |
| 1-31-91                             | Notre Dame, IN    | L, 77-79         |  |
| 12-11-91                            | Chestnut Hill, MA | L, 54-78         |  |
| 12-20-92                            | Notre Dame, IN    | W, 73-70 (ot)    |  |
| 12-2-93                             | Chestnut Hill, MA | L, 79-87         |  |
| 1-29-95                             | Notre Dame, IN    | W <b>,</b> 74-68 |  |
| 1-9-96                              | Chestnut Hill, MA | L, 57-72         |  |
| 1-11-97                             | Notre Dame, IN    | L, 61-73         |  |
| 3-1-97                              | Chestnut Hill, MA | L, 74-76         |  |
| 2-11-98                             | Notre Dame, IN    | W, 75-72         |  |
| 1-27-99                             | Chestnut Hill, MA | L, 67-78         |  |
| 2-28-99                             | Notre Dame, IN    | W, 78-59         |  |
| 1-12-00                             | Notre Dame, IN    | W <b>,</b> 86-77 |  |
| 2-21-01                             | Notre Dame, IN    | W <b>,</b> 76-75 |  |
| 1-25-02                             | Chestnut Hill, MA | W, 101-96 (ot)   |  |
| 2-4-04                              | Chestnut Hill, MA | L, 69-76         |  |
| 2-8-05                              | Notre Dame, IN    | W, 68-65         |  |
| 2-1-14                              | Notre Dame, IN    | W, 76-73 (ot)    |  |
| 2-16-14                             | Chestnut Hill, MA | W <b>,</b> 73-69 |  |
| 2-4-15                              | Notre Dame, IN    | W, 71-63         |  |
| 2-21-15                             | Chestnut Hill, MA | W <b>,</b> 87-70 |  |
|                                     |                   |                  |  |

#### **CLEMSON**

Notre Dame leads 3-0

Home: 2-0, Away: 1-0, Neutral: 0-0

| Date    | Site           | Result         |
|---------|----------------|----------------|
| 2-11-14 | Notre Dame, IN | W, 68-64 (20t) |
| 2-10-15 | Clemson, SC    | W, 60-58       |
| 3-7-15  | Notre Dame, IN | W, 81-67       |

#### DUKE

Duke leads 20-4

| Home: 4-4, Away: 0-7, Neutral: 0-9 |                     |                  |  |
|------------------------------------|---------------------|------------------|--|
| Date                               | Site                | Result           |  |
| 2-20-65                            | Chicago, IL*        | L, 88-101        |  |
| 12-31-65                           | Greensboro, NC      | L, 73-95         |  |
| 2-25-67                            | Charlotte, NC       | L, 65-77         |  |
| 2-10-68                            | Chicago, IL*        | L, 67-73         |  |
| 2-17-73                            | Durham, NC          | L, 74-86         |  |
| 2-9-74                             | Notre Dame, IN      | W <b>,</b> 87-68 |  |
| 3-25-78                            | St. Louis, MO#      | L <b>,</b> 86-90 |  |
| 2-16-85                            | East Rutherford, NJ | L, 69-81         |  |
| 2-16-86                            | Durham, NC          | L, 74-75         |  |
| 2-15-87                            | Notre Dame, IN      | W, 70-66 (ot)    |  |
| 2-7-88                             | Durham, NC          | L, 61-70         |  |
| 2-5-89                             | Notre Dame, IN      | L, 80-102        |  |
| 2-4-90                             | Durham, NC          | L, 76-88         |  |
| 11-23-90                           | New York, NY&       | L, 77-85         |  |
| 2-2-91                             | Notre Dame, IN      | L, 77-92         |  |
| 2-1-92                             | Durham, NC          | L, 71-108        |  |
| 2-6-93                             | Notre Dame, IN      | L, 50-67         |  |
| 1-26-94                            | Durham, NC          | L, 72-74         |  |
| 1-24-95                            | Notre Dame, IN      | L, 74-87         |  |
| 11-26-98                           | Anchorage, AK@      | L, 82-111        |  |
| 3-16-02                            | Greenville, SC^     | L, 77-84         |  |

| Notre Dame, IN         | W, 79-77   |
|------------------------|--|
| Notre Dame, IN         | W, 77-73   |
| Durham, NC             | L, 60-90   |
| tadium                 |  |
| urnament (Final Four)  |  |
| n NIT                  |  |
| aska Shootout          |  |
| rnament (second round) |  |
|                        | Notre Dame, IN Durham, NC tadium urnament (Final Four) 1 NIT aska Shootout |

#### **FLORIDA STATE**

Florida State leads 2-1

Home: 1-0, Away: 0-1, Neutral: 0-1

| Date          | Site                   | Result   |
|---------------|------------------------|----------|
| 3-20-11       | Chicago, IL*           | L, 57-71 |
| 1-21-14       | Tallahassee, FL        | L, 74-76 |
| 12-13-14      | Notre Dame, IN         | W, 83-63 |
| * – NCAA Tour | rnament (second round) |          |

#### **GEORGIA TECH**

| eorai |  |  |
|-------|--|--|
|       |  |  |
|       |  |  |

Home: 4-2, Away: 1-4, Neutral: 0-1 Date Site Result 2-22-41 Notre Dame, IN W, 53-42 2-5-66 Notre Dame, IN L, 61-75 2-4-67 Atlanta, GA L, 87-102 Notre Dame, IN 1-30-69 W, 71-52 1-17-72 Atlanta, GA L, 62-82 2-25-89 Atlanta, GA L, 80-90 Notre Dame, IN L, 80-88 (ot) 2-24-90 11-19-07 U.S. Virgin Islands^ L, 69-70 1-11-14 Atlanta, GA L, 69-74 Notre Dame, IN W, 65-62 2-26-14 Notre Dame, IN W, 83-76 (20t) 1-3-15 1-14-15 Atlanta, GA W, 62-59

#### ^ – Paradise Jam (third-place game)

#### **LOUISVILLE**

Louisville leads 20-13 Home: 7-6, Away: 3-10, Neutral: 3-4

| Hollie. 7-0, Away. 3-10, Neotial. 3-4 |                   |                      |  |
|---------------------------------------|-------------------|----------------------|--|
| Date                                  | Site              | Result               |  |
| 1-5-52                                | Louisville, KY    | L, 59-65             |  |
| 2-11-53                               | Notre Dame, IN    | W, 73-62             |  |
| 1-6-54                                | Notre Dame, IN    | W, 72-53             |  |
| 1-3-55                                | Notre Dame, IN    | L, 69-73             |  |
| 1-11-56                               | Notre Dame, IN    | L, 75-80 (ot)        |  |
| 12-22-56                              | Notre Dame, IN    | L, 75-85             |  |
| 1-18-58                               | Louisville, KY    | L, 83-94             |  |
| 1-29-58                               | Notre Dame, IN    | W, 73-53             |  |
| 12-20-58                              | Louisville, KY    | W, 61-53             |  |
| 2-27-60                               | Chicago, IL*      | W, 65-54             |  |
| 3-20-73                               | New York, NY#     | W, 79-71             |  |
| 12-5-87                               | Indianapolis, IN& | W, 69-54             |  |
| 3-4-89                                | Notre Dame, IN    | L, 77-87             |  |
| 12-2-89                               | Indianapolis, IN& | L, 73-84             |  |
| 3-2-91                                | Louisville, KY    | L, 59-65             |  |
| 12-5-91                               | Notre Dame, IN    | L, 81-84             |  |
| 3-7-93                                | Louisville, KY    | L, 68-8 <sub>3</sub> |  |
| 2-26-94                               | Notre Dame, IN    | L, 82-85 (ot)        |  |
| 1-7-95                                | Louisville, KY    | L, 72-80             |  |
| 2-4-06                                | Louisville, KY    | L, 86-89 (ot)        |  |
| 1-3-07                                | Notre Dame, IN    | W, 78-62             |  |
| 2-28-08                               | Louisville, KY    | L, 85-90             |  |
| 1-12-09                               | Louisville, KY    | L, 73-87 (ot)        |  |
| 2-12-09                               | Notre Dame, IN    | W, 90-57             |  |
| 2-17-10                               | Louisville, KY    | L, 89-91 (20t)       |  |
| 2-9-11                                | Notre Dame, IN    | W, 89-79 (ot)        |  |

| 3-11-11                       | New York, NY%  | L, 77-83 (ot)    |
|-------------------------------|----------------|------------------|
| 1-7-12                        | Louisville, KY | W, 67-65 (20t)   |
| 3-9-12                        | New York, NY%  | L, 50-64         |
| 2-9-13                        | Notre Dame, IN | W, 104-101 (50t) |
| 3-9-13                        | Louisville, KY | L, 57-73         |
| 3-15-13                       | New York, NY%  | L, 57-69         |
| 3-4-15<br>* – Chicago S       |                | W, 71-59         |
| # – Postseaso<br>&–Big Four C | ******         |                  |
| α−big i oui c                 | 103310         |                  |

#### MIAMI

Notre Dame leads 9-8

% - BIG EAST Tournament

Home: 5-3, Away: 4-4, Neutral: 0-1

| Site           | Result  |
|----------------|---|
| Miami, FL      | W, 126-73   |
| Notre Dame, IN | W, 65-49  |
| Notre Dame, IN | W, 107-60   |
| Miami, FL      | W, 60-52  |
| Miami, FL      | L, 64-72  |
| Notre Dame, IN | L, 59-71  |
| Notre Dame, IN | W, 69-60  |
| Miami, FL      | L, 57-66  |
| Notre Dame, IN | L, 59-65  |
| Miami, FL      | W, 71-68  |
| Notre Dame, IN | L, 49-63  |
| Miami, FL      | L, 52-55  |
| New York, NY * | L, 58-61  |
| Miami, FL      | W, 90-77  |
| Notre Dame, IN | W, 72-62  |
| Miami, FL      | L, 64-71  |
| Notre Dame, IN | W, 75-70  |
| urnament       |   |
|                | Miami, FL Notre Dame, IN Notre Dame, IN Miami, FL Miami, FL Notre Dame, IN Notre Dame, IN Miami, FL New York, NY * Miami, FL Notre Dame, IN Miami, FL Notre Dame, IN Miami, FL Notre Dame, IN Miami, FL |

### **NORTH CAROLINA**

North Carolina leads 18-5

Home: 1-4, Away: 1-3, Neutral: 3-11

| a,. = 3,oc.a 3 ==    | -  |
|----------------------|--|
| Site                 | Result   |
| Chicago, IL*         | W, 89-70   |
| Louisville, KY       | L, 77-81   |
| Charlotte, NC        | L, 54-69   |
| Charlotte, NC        | L, 65-75   |
| Charlotte, NC        | L, 71-73   |
| Charlotte, NC        | L, 80-99   |
| Notre Dame, IN       | L, 68-76 (ot)  |
| Greensboro, NC       | L, 68-78   |
| New York, NY#@       | L, 74-99   |
| New York, NY&        | W, 78-71   |
| College Park, MD%    | L, 77-79   |
| Notre Dame, IN%      | L, 58-60   |
| Chapel Hill, NC      | L <b>,</b> 61-73   |
| Notre Dame, IN       | W, 60-58   |
| East Rutherford, NJ% | L, 68-74   |
| East Rutherford, NJ  | L, 47-82   |
| New York, NY#        | W, 88-76   |
| Chapel Hill, NC      | L, 56-85   |
| Notre Dame, IN       | L, 71-80   |
| Maui, HI!            | L, 87-102  |
| Notre Dame, IN       | L, 62-73   |
| Chapel Hill, NC      | L, 61-63   |
| ium<br>are Garden    | W, 71-70   |
| ament                |  |
|                      | Site Chicago, IL* Louisville, KY Charlotte, NC Charlotte, NC Charlotte, NC Charlotte, NC Charlotte, NC Notre Dame, IN Greensboro, NC New York, NY# @ New York, NY8 College Park, MD% Notre Dame, IN% Chapel Hill, NC Notre Dame, IN East Rutherford, NJ New York, NY# Chapel Hill, NC Notre Dame, IN Maui, H!! Notre Dame, IN Chapel Hill, NC Cium aire Garden NIT |

! - Maui Invitational





## Notre Dame Versus ACC Opponents

| NORTH CAROLINA STATE |                        |               |  |  |  |
|----------------------|------------------------|---------------|--|--|--|
| Notre Dame           | Notre Dame leads 5-4   |               |  |  |  |
| Home: 1-3,           | Away: 4-o, Neutral: o- | 1             |  |  |  |
| Date                 | Site                   | Result        |  |  |  |
| 2-21-78              | Notre Dame, IN         | W, 70-59      |  |  |  |
| 2-7-79               | Raleigh, NC            | W, 53-52      |  |  |  |
| 2-9-80               | Notre Dame, IN         | L, 55-63      |  |  |  |
| 2-14-81              | Raleigh, NC            | W, 71-55      |  |  |  |
| 2-13-82              | Notre Dame, IN         | L, 42-62      |  |  |  |
| 2-12-83              | Raleigh, NC            | W, 43-42      |  |  |  |
| 11-26-05             | Indianapolis, IN%      | L, 48-61      |  |  |  |
| 1-7-14               | Notre Dame, IN         | L, 70-77      |  |  |  |
| 1-25-15              | Raleigh, NC            | W, 81-78 (ot) |  |  |  |

#### PITTSBURGH

% – Wooden Tradition

| PITTSBURGH  |                        |                  |  |  |  |
|-------------|------------------------|------------------|--|--|--|
| Notre Dame  |                        |                  |  |  |  |
| Home: 17-10 | , Away: 12-18, Neutral | : 2-1            |  |  |  |
| Date        | Site                   | Result           |  |  |  |
| 2-19-27     | Notre Dame, IN         | W, 33-17         |  |  |  |
| 2-18-28     | Pittsburgh, PA         | L, 22-24         |  |  |  |
| 2-9-29      | Pittsburgh, PA         | W, 33-23         |  |  |  |
| 1-18-30     | Pittsburgh, PA         | L, 13-33         |  |  |  |
| 2-8-30      | Notre Dame, IN         | L, 16-25         |  |  |  |
| 1-24-31     | Notre Dame, IN         | L, 20-28 (ot)    |  |  |  |
| 2-7-31      | Pittsburgh, PA         | L, 32-35 (ot)    |  |  |  |
| 1-23-32     | Notre Dame, IN         | W, 25-12         |  |  |  |
| 2-6-32      | Pittsburgh, PA         | W <b>,</b> 26-19 |  |  |  |
| 1-21-33     | Pittsburgh, PA         | L, 35-39         |  |  |  |
| 2-11-33     | Notre Dame, IN         | W, 38-31         |  |  |  |
| 1-20-34     | Pittsburgh, PA         | L, 34-39         |  |  |  |
| 2-17-34     | Notre Dame, IN         | L, 17-21         |  |  |  |
| 1-19-35     | Pittsburgh, PA         | L, 22-26         |  |  |  |
| 2-16-35     | Notre Dame, IN         | L, 25-27         |  |  |  |
| 1-10-36     | Pittsburgh, PA         | W, 43-35         |  |  |  |
| 2-22-36     | Notre Dame, IN         | W, 43-27         |  |  |  |
| 1-13-37     | Pittsburgh, PA         | L, 31-34         |  |  |  |
| 2-20-37     | Notre Dame, IN         | W <b>,</b> 29-18 |  |  |  |
| 1-19-38     | Pittsburgh, PA         | W, 51-41         |  |  |  |
| 2-5-38      | Notre Dame, IN         | W, 51-17         |  |  |  |
| 1-28-52     | Pittsburgh, PA         | L, 55-62         |  |  |  |
| 2-18-52     | Notre Dame, IN         | L, 60-62         |  |  |  |
| 3-16-57     | Lexington, KY*         | W <b>,</b> 86-85 |  |  |  |
| 1-17-73     | Notre Dame, IN         | W, 85-76 (ot)    |  |  |  |
| 1-13-75     | Pittsburgh, PA         | L, 77-84 (ot)    |  |  |  |
| 1-12-76     | Pittsburgh, PA         | W <b>,</b> 77-76 |  |  |  |
| 1-26-77     | Notre Dame, IN         | W <b>,</b> 86-68 |  |  |  |
| 2-16-83     | Pittsburgh, PA         | W <b>,</b> 60-54 |  |  |  |
| 2-15-84     | Notre Dame, IN         | L, 59-67         |  |  |  |
| 3-23-84     | Pittsburgh, PA#        | W <b>,</b> 72-64 |  |  |  |
| 1-13-96     | Pittsburgh, PA         | L, 65-75         |  |  |  |
| 2-13-96     | Notre Dame, IN         | W <b>,</b> 77-69 |  |  |  |
| 1-29-97     | Pittsburgh, PA         | L, 64-88         |  |  |  |
| 12-6-97     | Pittsburgh, PA         | W <b>,</b> 73-69 |  |  |  |
| 1-6-98      | Notre Dame, IN         | L, 61-72         |  |  |  |
|             |                        |                  |  |  |  |

Notre Dame, IN

Notre Dame, IN

Pittsburgh, PA

Notre Dame, IN

Pittsburgh, PA

New York, NY&

Pittsburgh, PA

Notre Dame, IN

Pittsburgh, PA

W, 87-64

W, 81-66

L, 66-72

W, 74-58

W, 75-67

L, 54-66

W, 56-53

W, 89-76

L, 55-72

| 2-9-03           | Notre Dame, IN     | W, 66-64        |
|------------------|--------------------|-----------------|
| 1-12-04          | Pittsburgh, PA     | L, 71-74        |
| 2-7-04           | Notre Dame, IN     | L, 58-66        |
| 2-12-05          | Pittsburgh, PA     | L, 66-68        |
| 3-5-05           | Notre Dame, IN     | L, 77-85        |
| 1-4-06           | Pittsburgh, PA     | L, 97-100 (20t) |
| 2-21-08          | Notre Dame, IN     | W, 82-70        |
| 1-31-09          | Pittsburgh, PA     | L, 80-93        |
| 2-24-10          | Notre Dame, IN     | W, 68-53        |
| 3-11-10          | New York, NY&      | W, 50-45        |
| 1-24-11          | Pittsburgh, PA     | W, 56-51        |
| 12-27-11         | Notre Dame, IN     | W, 72-59        |
| 2-18-13          | Pittsburgh, PA     | W, 51-42        |
| 3-1-14           | Notre Dame, IN     | L, 81-85 (ot)   |
| 1-31-15          | Pittsburgh, PA     | L, 72-76        |
|                  | ment (third round) |                 |
| # - Postseason N |                    |                 |

#### **SYRACUSE**

| Syracuse leads 27-19                 |                |                   |  |  |  |
|--------------------------------------|----------------|-------------------|--|--|--|
| Home: 9-12, Away: 9-13, Neutral: 1-2 |                |                   |  |  |  |
| Date                                 | Site           | Result            |  |  |  |
| 2-12-14                              | Syracuse, NY   | L, 14-50          |  |  |  |
| 3-2-31                               | Syracuse, NY   | L, 23-28 (ot)     |  |  |  |
| 2-10-32                              | Notre Dame, IN | W, 26-18          |  |  |  |
| 1-20-36                              | Syracuse, NY   | W, 46-43          |  |  |  |
| 1-18-37                              | Notre Dame, IN | W, 52-31          |  |  |  |
| 2-13-39                              | Syracuse, NY   | W, 35-34 (ot)     |  |  |  |
| 1-6-40                               | Notre Dame, IN | W, 33-29          |  |  |  |
| 1-20-41                              | Syracuse, NY   | W, 54-49 (ot)     |  |  |  |
| 1-12-42                              | Notre Dame, IN | W, 51-35          |  |  |  |
| 2-9-85                               | Notre Dame, IN | L <b>,</b> 62-65  |  |  |  |
| 2-8-86                               | Syracuse, NY   | W, 85-81          |  |  |  |
| 1-21-89                              | Notre Dame, IN | L, 87-99          |  |  |  |
| 2-17-90                              | Syracuse, NY   | W <b>,</b> 66-65  |  |  |  |
| 2-9-91                               | Notre Dame, IN | L <b>,</b> 69-70  |  |  |  |
| 2-15-92                              | Syracuse, NY   | W <b>,</b> 101-98 |  |  |  |
| 3-2-96                               | Syracuse, NY   | L, 67-71          |  |  |  |
| 3-6-96                               | New York, NY*  | L, 55-76          |  |  |  |
| 1-2-97                               | Notre Dame, IN | W <b>,</b> 69-52  |  |  |  |
| 1-18-97                              | Syracuse, NY   | W, 73-58          |  |  |  |
| 3-5-97                               | New York, NY*  | L, 66-84          |  |  |  |
| 1-21-98                              | Notre Dame, IN | W, 83-63          |  |  |  |
| 12-29-98                             | Notre Dame, IN | L, 63-75          |  |  |  |
| 2-17-99                              | Syracuse, NY   | L, 65-71          |  |  |  |
| 1-16-00                              | Syracuse, NY   | L, 57-80          |  |  |  |
| 3-1-00                               | Notre Dame, IN | L, 71-73          |  |  |  |
| 1-2-01                               | Syracuse, NY   | L, 70-79          |  |  |  |
| 1-23-01                              | Notre Dame, IN | W <b>,</b> 74-60  |  |  |  |
| 1-14-02                              | Syracuse, NY   | L, 51-56          |  |  |  |
| 2-17-02                              | Notre Dame, IN | L <b>,</b> 65-68  |  |  |  |
| 2-15-03                              | Syracuse, NY   | L, 80-82          |  |  |  |
| 3-4-03                               | Notre Dame, IN | L, 88-92          |  |  |  |
| 1-17-04                              | Notre Dame, IN | L, 70-81          |  |  |  |
| 2-16-04                              | Syracuse, NY   | W, 84-72          |  |  |  |
| 1-10-05                              | Notre Dame, IN | L, 61-70          |  |  |  |
| 2-5-05                               | Syracuse, NY   | L, 57-60          |  |  |  |
| 1-11-06                              | Notre Dame, IN | L, 82-88          |  |  |  |
| 1-30-07                              | Syracuse, NY   | W <b>,</b> 103-91 |  |  |  |
| 3-8-07                               | New York, NY*  | W, 89-83          |  |  |  |
| 2-24-08                              | Notre Dame, IN | W, 94-87          |  |  |  |
| 1-17-09                              | Syracuse, NY   | L, 74-93          |  |  |  |
| 1-18-10                              | Notre Dame, IN | L, 71-84          |  |  |  |
| 1-1-11                               | Syracuse, NY   | L, 58-70          |  |  |  |

| 1-21-12                 | Notre Dame, IN | W, 67-58 |  |  |
|-------------------------|----------------|----------|--|--|
| 2-4-13                  | Syracuse, NY   | L, 47-63 |  |  |
| 2-3-14                  | Syracuse, NY   | L, 55-61 |  |  |
| 2-24-15                 | Notre Dame, IN | L, 60-65 |  |  |
| * – BIG EAST Tournament |                |          |  |  |

#### **VIRGINIA**

| 9                                  |                     |                  |  |  |  |
|------------------------------------|---------------------|------------------|--|--|--|
| Home: 0-3, Away: 0-2, Neutral: 1-3 |                     |                  |  |  |  |
| Date                               | Site                | Result           |  |  |  |
| 2-22-81                            | Chicago, IL         | W, 57-56         |  |  |  |
| 1-6-82                             | Landover, MD        | L, 54-87         |  |  |  |
| 3-16-90                            | Richmond, VA*       | L, 67-75         |  |  |  |
| 1-26-91                            | Notre Dame, IN      | L <b>,</b> 67-68 |  |  |  |
| 1-18-92                            | Charlottesville, VA | L, 56-83         |  |  |  |
| 4-1-92                             | New York, NY#       | L, 76-81 (ot)    |  |  |  |

Notre Dame, IN

Charlottesville, VA

Virginia leads 8-1

4-1-92 1-28-14

2-22-14

#### **VIRGINIA TECH**

L, 53-68

L, 49-70

L, 56-62

W, 88-75

#### Notre Dame leads 5-1 Home: 2-0. Away: 3-0. Neutral: 0-1

| nome. 2-0, A |                |               |
|--------------|----------------|---------------|
| Date         | Site           | Result        |
| 3-25-73      | New York, NY*  | L, 91-92 (ot) |
| 2-24-01      | Blacksburg, VA | W, 85-61      |
| 2-22-03      | Notre Dame, IN | W, 98-76      |
| 1-20-04      | Blacksburg, VA | W, 74-63      |
| 1-19-14      | Notre Dame, IN | W, 70-63      |
| 1-22-15      | Blacksburg, VA | W, 85-60      |
|              |                |               |

<sup>\* -</sup> Postseason NIT

2-17-15

#### **WAKE FOREST**

#### Wake Forest leads 2-1

| Home: 1-0, Away: 0-1, Neutral: 0-1 |                   |          |  |  |
|------------------------------------|-------------------|----------|--|--|
| Date                               | Site              | Result   |  |  |
| 3-30-00                            | New York, N.Y.*   | L, 61-71 |  |  |
| 1-25-14                            | Winston-Salem, NC | L, 58-65 |  |  |

Notre Dame, IN



1-5-99

1-22-00

2-6-00 1-16-01

2-3-01

3-8-01 1-12-02

1-30-02

1-6-03



<sup>&</sup>amp; - BIG EAST Tournament

<sup>1-10-15</sup> Notre Dame, IN \* – NCAA Tournament (first round) Notre Dame, IN # - Postseason NIT Championship Game

<sup>\* -</sup> Postseason NIT Championship Game

### Last Notre Dame Win/Loss Versus Ranked Opponent in Associated Press Poll

| Win vs. #1<br>Loss vs. #1          | Date<br>1-21-12<br>2-3-14 | Opponent (Location) Syracuse (H) Syracuse (A)    | <b>Score</b><br>67-58<br>55-61 | Win vs. #18<br>Loss vs. #18  | <b>1-5-15</b><br>12-17-11 | (13) North Carolina (A)<br>Indiana (CC) | <b>71-70</b><br>58-69 |
|------------------------------------|---------------------------|--|--------------------------------|--|---------------------------|---|-----------------------|
| Win vs. #2                         | 1-24-11                   | (15) Pittsburgh (A)                              | 56-51                          | <b>Win vs. #19</b>   | <b>12-3-14</b>            | Michigan State (Η)                      | <b>79-78 (ot)</b>     |
| Loss vs. #2                        | 2-28-09                   | Connecticut (A)                                  | 65-72                          | Loss vs. #19   | 11-30-11                  | Gonzaga (Α)                             | 53-73                 |
| Win vs. #3                         | 3-3-90                    | Missouri (H)                                     | 98-67                          | Win vs. #20  | 2-18-13                   | (25) Pittsburgh (A)                     | 51-42                 |
| <i>Loss vs.</i> #3                 | <b>1-10-15</b>            | (13) Virginia (H)                                | <b>56-62</b>                   | Loss vs. #20   | 1-12-09                   | (12) Louisville (A)                     | 73-87                 |
| Win vs. #4                         | 1-28-15                   | (8) Duke (H)                                     | 77-73                          | Win vs. #21  | 1-7-13                    | (17) Cincinnati (A)                     | 66-60                 |
| Loss vs. #4                        | 2-7-15                    | (10) Duke (A)                                    | 60-90                          | Loss vs. #21   | 11-21-11                  | Missouri (KC)                           | 58-87                 |
| Win vs. #5                         | 2-12-09                   | Louisville (H)                                   | 90-57                          | Win vs. #22  | 12-27-11                  | Pittsburgh (H)                          | 72-59                 |
| Loss vs. #5                        | 1-1-11                    | (15) Syracuse (A)                                | 58-70                          | Loss vs. #22   | 3-2-13                    | (21) Marquette (A)                      | 64-72                 |
| Win vs. #6                         | 11-25-08                  | (8) Texas (LC)!                                  | 81-80                          | Win vs. #23  | 12-3-06                   | Maryland (VC)@                          | 81-74                 |
| Loss vs. #6                        | 1-6-03                    | (5) Pittsburgh (A)                               | 55-72                          | Loss vs. #23   | 12-3-13                   | Iowa (A)                                | 93-98                 |
| Win vs. #7                         | 1-4-14                    | Duke (H)   | 79-77                          | Win vs. #24  | 1-29-12                   | Connecticut (A)                         | 50-48                 |
| Loss vs. #7                        | 3-12-10                   | West Virginia (MSG)*                             | 51-53                          | Loss vs. #24   | 3-5-05                    | Pittsburgh (H)                          | 77-85                 |
| Win vs. #8                         | 11-29-12                  | Kentucky (H)                                     | 64-50                          | Win vs. #25  | 3-10-11                   | (4) Cincinnati (MSG)*                   | 89-51                 |
| Loss vs. #8                        | 3-9-13                    | (24) Louisville (A)                              | 57-73                          | Loss vs. #25   | 3-13-08                   | Marquette (MSG)*                        | 79-89                 |
| Win vs. #9<br>Loss vs. #9          | 12-29-10<br>2-4-13        | (15) Georgetown (H)<br>(25) Syracuse (A)         | 69-55<br>47-63                 | Event/Location<br>\$ - NCAA Tourn<br>* - BIG EAST To   | ament                     |   |                       |
| Win vs. #10<br>Loss vs. #10        | 2-21-01<br>1-2-10         | (18) Boston College (H)<br>Connecticut (A)       | 76-75<br>70-82                 | ! - Maui Invitational ^ - SEC/BIG EAST Invitational @ - BB&T Classic   |                           |   |                       |
| Win vs. #11<br>Loss vs. #11        | 2-9-13<br>2-27-12         | (25) Louisville (H) (50t)<br>(20) Georgetown (A) | 104-101<br>41-59               |  |                           |   |                       |
| Win vs. #12<br>Loss vs. #12        | 3-14-13<br>3-4-03         | (24) Marquette (MSG)*<br>Syracuse (A)            | 73-65<br>88-92                 | (MCI) - MCI Center (Washington, D.C.) (MSG) - Madison Square Garden (New York, N.Y.) (KC) - Kansas City, Mo.       |                           |   |                       |
| Win vs. #13                        | 12-2-02                   | Marquette (H)                                    | 92-71                          | (D) - Dayton, Ohio (BFC) - Big Four Classic (Indianapolis, Ind.) (FH) - Freedom Hall (Louisville, Ky.)             |                           |   |                       |
| Loss vs. #13                       | 2-28-08                   | (17) Louisville (A)                              | 85-90                          |  |                           |   |                       |
| Win vs. #14                        | 12-5-87                   | Louisville (BFC)                                 | 69-54                          | (PC) - Pepsi Center (Denver, Colo.) (SA) - Spokane Arena (Spokane, Wash.) (VC) - Verizon Center (Washington, D.C.) |                           |   |                       |
| Loss vs. #14                       | 3-3-14                    | North Carolina (A)                               | 61-63                          |  |                           |   |                       |
| Win vs. #15<br>Loss vs. #15        | 2-4-12<br>2-7-09          | Marquette (H)<br>UCLA (A)                        | 76-59<br>63-89                 | (CC) - Crossroad   | ds Classic (Ind           |   | nkina at the          |
| <b>Win vs. #16</b><br>Loss vs. #16 | <b>3-4-15</b><br>1-18-03  | (12) Louisville (A)<br>(10) Kentucky (A)         | <b>71-59</b><br>73-88          | time of the gam  | e                         | rom this season                         | ig at the             |
| Win vs. #17<br>Loss vs. #17        | 3-7-70<br>1-14-12         | (15) Ohio U. (D)\$<br>Connecticut (H)            | 112-82<br>53-67                | Dota realies illui   | icates result li          | 10111 tillə əcasoti                     |                       |

## Taking Care Of The Basketball

Under head coach Mike Brey, Notre Dame always has been a team that has had a high number of assists and

| very few turnovers. |     |       |     |           |         |
|---------------------|-----|-------|-----|-----------|---------|
| ,                   | FGs | Assts | TOs | Asst/Bskt | Asst/TO |
| 2000-01             | 814 | 527   | 434 | .647      | 1.21    |
| 2001-02             | 934 | 629   | 435 | .673      | 1.45    |
| 2002-03             | 917 | 558   | 446 | .609      | 1.25    |
| 2003-04             | 766 | 434   | 329 | .567      | 1.32    |
| 2004-05             | 671 | 415   | 341 | .618      | 1.22    |
| 2005-06             | 772 | 468   | 364 | .606      | 1.29    |
| 2006-07             | 869 | 552   | 414 | .635      | 1.33    |
| 2007-08             | 914 | 608   | 429 | .665      | 1.42    |
| 2008-09             | 988 | 601   | 343 | .608      | 1.75    |
| 2009-10             | 918 | 585   | 362 | .637      | 1.62    |
| 2010-11             | 843 | 563   | 364 | .668      | 1.55    |
| 2011-12             | 781 | 497   | 342 | .636      | 1.45    |
| 2012-13             | 892 | 587   | 393 | .658      | 1.49    |
| 2013-14             | 839 | 484   | 331 | -577      | 1.46    |
| 2014-15             | 873 | 470   | 284 | .538      | 1.65    |

#### Irish Assist-to-Turnover Ratio **Rankings Under Mike Brey**

| Year    | National<br>Rank | BIG EAST/ACC<br>Rank |
|---------|------------------|----------------------|
| 2000-01 | 11               | 1                    |
| 2001-02 | 3                | 1                    |
| 2002-03 | 4                | 1                    |
| 2003-04 | 4                | 1                    |
| 2004-05 | 18               | 2                    |
| 2005-06 | 6                | 2                    |
| 2006-07 | 8                | 3                    |
| 2007-08 | 2                | 1                    |
| 2008-09 | 1                | 1                    |
| 2009-10 | 2                | 1                    |
| 2010-11 | 4                | 1                    |
| 2011-12 | 6                | 2                    |
| 2012-13 | 2                | 1                    |
| 2013-14 | 14               | 3                    |
| 2014-15 | 3                | 2                    |

#### Home Winning Percentage Leaders Since the Beginning of 2006-07 Season

(as of games played March 8)

|     | Team            | Record | Percentage Percentage |
|-----|-----------------|--------|-----------------------|
| 1.  | Kansas          | 151-6  | 96.18                 |
| 2.  | Duke            | 141-10 | 93.38                 |
| 3.  | Ohio State      | 156-16 | 90.70                 |
| 4.  | BYU             | 131-14 | 90.34                 |
|     | San Diego State | 131-14 | 90.34                 |
| 6.  | NOTRE DAME      | 146-17 | 89 <i>.57</i>         |
| 7.  | Belmont         | 106-13 | 89.08                 |
| 8.  | Memphis         | 154-19 | 89.02                 |
| 9.  | Wisconsin       | 137-17 | 88.96                 |
| 10. | Xavier          | 125-17 | 88.03                 |

• Notre Dame is 87-3 in its last 90 non-conference home games.





# The Mike Brey File



| Notre Dame Season-By-Season Under Mike Brey |                |                            |                     |                          |
|---|----------------|----------------------------|---------------------|--------------------------|
|   | Overall        | BE/ACC (regular season)    | BE/ACC Tournament   | Postseason               |
| 2000-01 (BE)                                | 20-10          | 11-5 (1st-West Division)   | 0-1 (Quarterfinals) | NCAA: 1-1 (Second Round) |
| 2001-02 (BE)                                | 22-11          | 10-6 (2nd-West Division)   | 1-1 (Semifinals)    | NCAA: 1-1 (Second Round) |
| 2002-03 (BE)                                | 24-10          | 10-6 (t-3rd-West Division) | 0-1 (Quarterfinals) | NCAA: 2-1 (Sweet 16)     |
| 2003-04 (BE)                                | 19-13          | 9-7 (7th)                  | 1-1 (Quarterfinals) | NIT: 2-1 (Quarterfinals) |
| 2004-05 (BE)                                | 17-12          | 9-7 (6th)                  | 0-1 (First Round)   | NIT: 0-1 (First Round)   |
| 2005-06 (BE)                                | 16-14          | 6-10 (t-11th)              | 0-1 (First Round)   | NIT: 1-1 (Second Round)  |
| 2006-07 (BE)                                | 24-8           | 11-5 (4th)                 | 1-1 (Semifinals)    | NCAA: 0-1 (First Round)  |
| 2007-08 (BE)                                | 25-8           | 14-4 (t-2nd)               | 0-1 (Quarterfinals) | NCAA: 1-1 (Second Round) |
| 2008-09 (BE)                                | 21-15          | 8-10 (t-9th)               | 1-1 (Second Round)  | NIT: 3-1 (Semifinals)    |
| 2009-10 (BE)                                | 23-12          | 10-8 (t-7th)               | 2-1 (Semifinals)    | NCAA: 0-1 (First Round)  |
| 2010-11 (BE)                                | 27-7           | 14-4 (2nd)                 | 1-1 (Semifinals)    | NCAA: 1-1 (Third Round)  |
| 2011-12 (BE)                                | 22-12          | 13-5 (3rd)                 | 1-1 (Semifinals)    | NCAA: 0-1 (Second Round) |
| 2012-13 (BE)                                | 25-10          | 11-7 (t-5th)               | 2-1 (Semifinals)    | NCAA: 0-1 (Second Round) |
| 2013-14 (ACC)                               | 15-17          | 6-12 (t-11th)              | 0-1 (First Round)   |                          |
| 2014-15 (ACC)                               | 26-5           | 14-4 (3rd)                 |                     |                          |
| Totals                                      | 326-164 (.665) | BE: 136-84 (.618)          | BE: 10-13 (.435)    | NCAA: 6-9 (.400)         |
|   |                | ACC: 20-16 (.543)          | ACC: 0-1 (.000)     | NIT: 6-4 (.600)          |

### Record at Notre Dame (15th season): 326-164 (.665) Overall Record (20th season): 425-216 (.663)

- 2012 Jim Phelan National Coach of the Year
- 2011 AP, Basketball Times & Henry Iba Coach of the Year
- 2007, 2008 & 2011 BIG EAST Coach of the Year
- Fifth-most wins in BIG EAST History (146)
- 2014 George Washington University Athletics Hall of Fame Inductee

#### What His Teams Have Done

- 11 NCAA Tournament Appearances (9 at ND)
- 16 Total Postseason Appearances

Notre Dame: 9 NCAA, 4 NIT; Delaware: 2 NCAA, 1 NIT

• 3 BIG EAST Players of the Year

(Troy Murphy '01 / Luke Harangody '08 / Ben Hansbrough '11)

• 12 First Team All-Conference Honorees

### Mike Brey Among BIG EAST Bests

BIG EAST Coaching Wins (Regular Season and BIG EAST Tournament) (as of games played March 8)

|    |                                    | Overall | Pct. | Yrs. | Tourn. | Pct. |
|----|------------------------------------|---------|------|------|--------|------|
| 1. | Jim Boeheim, Syracuse              | 416-221 | .653 | 34   | 50-29  | .633 |
| 2. | Jim Calhoun, Connecticut           | 309-181 | .631 | 26   | 35-19  | .648 |
| 3. | John Thompson, Georgetown          | 231-123 | .653 | 20   | 33-13  | .717 |
|    | Jay Wright, Villanova*             | 156-106 | .595 | 14   | 10-13  | .435 |
| 5. | MIKE BREY, NOTRE DAME              | 146-97  | .601 | 13   | 10-13  | -435 |
| 6. | Lou Carnesecca, St. John's         | 139-80  | .635 | 13   | 12-11  | .522 |
| 7. | John Thompson III, Georgetown*     | 132-79  | .626 | 11   | 13-9   | .591 |
| 8. | Jamie Dixon, Pittsburgh            | 127-66  | .658 | 10   | 12-9   | .571 |
| 9. | Rick Pitino, Providence/Louisville | 126-67  | .653 | 10   | 15-7   | .682 |
| 10 | . Rollie Massimino, Villanova      | 123-92  | .572 | 12   | 13-12  | .520 |
|    |                                    |         |      |      |        |      |

<sup>\*-</sup> active BIG EAST head coach

### Fighting Irish Facts & Figures Under Mike Brey

| IN OVERTIME                   |                  |  |
|-------------------------------|------------------|--|
| at Georgetown (2/9/02)        | W, 116-111 (40t) |  |
| at Boston College (1/25/03)   |                  |  |
| vs. Georgetown (2/1/03)       | W, 93-92 (20t)   |  |
| at Pittsburgh (1/4/06)        | L, 97-100 (20t)  |  |
| vs. Georgetown (1/24/06)      | L, 82-85 (20t)   |  |
| at Louisville (2/4/06)        | L, 86-89         |  |
| at Connecticut (2/21/06)      |                  |  |
| at Michigan (3/20/06)         | L, 84-87 (20t)   |  |
| vs. Providence (1/31/08)      | W <b>,</b> 81-74 |  |
| at Louisville (1/12/09)       | L, 73-87         |  |
| at Louisville (2/17/10)       |                  |  |
| at Marquette (3/6/10)         |                  |  |
| vs. Georgia (11/25/10)        |                  |  |
| vs. Louisville (2/9/11)       |                  |  |
| vs. Louisville (3/11/11)      |                  |  |
| at Louisville (1/7/12)        |                  |  |
| at Villanova (2/18/12)        | W, 74-70         |  |
| vs. USF (3/8/12)              | W, 57-53         |  |
| vs. Saint Joseph's (11/16/12) | L, 70-79         |  |
| at DePaul (2/2/13)            | W, 79-71         |  |
| vs. Louisville (2/9/13)       | W, 104-101 (50t) |  |
| vs. DePaul (2/13/13)          |                  |  |
| vs. Canisius (12/29/13)       |                  |  |
| vs. Boston College (2/1/14)   |                  |  |
| vs. Clemson (2/11/14)         |                  |  |
| vs. Pittsburgh (3/1/14)       | L, 81-85         |  |
| vs. Michigan State (12/3/14)  | vv, /9-/0        |  |
| vs. Georgia Tech (1/3/15)     | VV, 03-/0 (201)  |  |
| at NC State (1/25/15)         |                  |  |
| Total                         | 19-10 (.055)     |  |

| 1 point         14-12         2000-01         4-3         Away Neutral Overall           2 points         10-13         2001-02         3-6         2000-01         6-4         2-2         8-6           3 points         22-18         2002-03         5-6         2001-02         8-4         5-3         13-7           4 points         11-12         2003-04         2-8         2002-03         4-5         6-3         10-8           5 points         10-10         2004-05         2-5         2003-04         6-5         2-1         8-6           6 points         15-8         2005-06         1-7         2004-05         4-6         6-5         2-1         8-6           6 points         15-8         2005-06         1-7         2004-05         4-6         6-5         2-1         8-6           6 points         15-8         2005-06         1-7         2004-05         4-6         6-5         2-1         8-6           6 points         15-8         2005-06         1-7         2004-05         4-7         0-2         4-9           8 points         12-12         2007-08         2-6         2006-07         3-5         3-3         6-8 |
|---|
|   |





## Notre Dame Highs & Lows Under Mike Brey

| 103          | 62 vs. Loyola-Chicago (11/22/00)                                       | Points  |   |
|--------------|--|---|---|
|              | 62 vs. Georgia Southern (11/12/10)*                                    | 5: 116 1 M 1  | 17 vs. USF (3/8/1                                     |
| d Goals Made | 24 vs. IPFW (11/10/06)*  | Field Goals Made  | 4 vs. St. John's (1/16/1                              |
|              | 24 vs. Syracuse (1/30/07)  | Field Cools Attached  | 4 vs. Indiana (12/17/1                                |
| s Attempted  | 24 vs. Syracuse (1/30/07)<br>43 vs. New Hampshire (11/16/01)*          | Field Goals Attempted   | 14 vs. St. John's (1/16/1                             |
|              |  | Field Goal Percentage   | 18.8% (6-32) vs. Connecticut (2/21/0                  |
| ı A          | 43 vs. Syracuse (1/30/07)<br>75.0% (18-24) vs. West Virginia (1/9/10)* | 3 PT Field Goals Made   | o seven occasion                                      |
|              | /5.070 (10-24) V3. West Virginia (1/9/10)                              | 3 PT Field Goals Attempted                                      | 3 at DePaul (2/2/1                                    |
| ٠            | 14 vs. South Dakota (12/2/08)*   | 3 PT Field Goals Percentage                                     | o.o% on seven occasion                                |
| d            | 23 vs. South Dakota (12/2/08)*   | Free Throws Made  | o on 17 occasion                                      |
| age          | 85.7% (6-7) vs. West Virginia (1/9/10)*                                | Free Throws Attempted   | o on nine occasion                                    |
| 3            | 18 vs. Liberty (11/22/09)*   | Free Throw Percentage   |   |
|              |  | Total Rebounds  | 8 vs. Pittsburgh (3/1/14                              |
|              |  |   | o on four occasion                                    |
|              | 24 vs. Liberty (11/22/09)*   | Defensive Rebounds  | 3 vs. Duke (2/7/1                                     |
|              | 100.0% on 36 occasions   | Assists   | 1 vs. Villanova (1/27/07                              |
|              | 32 vs. Chicago State (11/17/10)*                                       | ASSISIS   | 1 VS. VIIIdIIOVA (1/2//0/                             |
| ••••         | 15 vs. Savannah State (12/22/08)*                                      | Steals  | o on 21 occasion                                      |
|              |  |   | o on 61 occasion                                      |
|              | 24 vs. Northern Illinois (12/8/07)*                                    | Turnovers   | o vs. DePaul (1/23/10                                 |
|              | 19 vs. Canisius (12/19/00)*  | Fouls   | o vs. Samford (12/30/04                               |
|              | 12 vs. New Hampshire (11/16/01)*                                       |   |   |
|              | 13 vs. Belmont (11/17/02)*   | Notre Dame – Team Game Lo                                       | ws (2nd Half)   |
|              | 13 v3. Bernfort (11/1/702)   | Points  | 18 vs. Pittsburgh (3/11/1                             |
|              |  | Field Goals Made  | 5 vs. West Virginia (1/9/10                           |
|              | 13 vs. St. John's (1/16/11)  | l lead doub ividue  | 5 vs. Pittsburgh (3/11/1                              |
|              |  | Field Goals Attampted   | 5 vs. Fictsburgh (3/11/1                              |
| ame Hi       | ghs (2nd Half)   | Field Coal Paragraph  |   |
|              |  | rielu Godi Percentage   | 21.4% (6-28) vs. Harvard (11/19/04                    |
|              |  | 3 FT Field Goals Made   | o on nine occasions                                   |
|              |  | 3 FT Field Goals Attempted                                      | 2 vs. Rutgers (2/6/11                                 |
|              | 24 vs. Army (11/24/13)*  | 3 PT Field Goals Percentage                                     | o.o% on nine occasion                                 |
|              | 63 vs. Georgetown (4OT) (2/9/02)                                       | Free Throws Made  | o vs. Pittsburgh (1/12/0                              |
|              | 75.0% on three occasions   |   | o vs. Indiana (11/24/0                                |
|              | 11 vs. St. John's (3/6/04)   |   | o vs. Old Dominion (3/18/1                            |
|              | 11 vs. 35. 36. 36. 370/04)   | Free Throws Attempted   |   |
|              |  |   | o vs. Old Dominion (3/18/1                            |
| J            | 24 vs. Pittsburgh (1/4/06)   | Free Throw Percentage   |   |
|              | 83.3% (5-6) vs. BYŪ (11/17/12)   | Total Pahounds  | 7.15 Dutage (alala                                    |
|              | 83.3% (5-6) vs. St. John's (3/5/13)*                                   | Offensive Debarrada   | 7 vs. Rutgers (3/1/0                                  |
|              |  | Onensive Repounds   | o vs. Niagara (12/21/12                               |
|              | 32 vs. California (11/26/10)   | Defended D. I.  | o vs. Ohio State (12/21/1                             |
|              | 32 vs. California (11/20/10)   | Detensive Rebounds  | 4 vs. Rutgers (3/1/0                                  |
|              | 100.0% on nine occasions   |   | 4 vs. Virginia (2/22/1                                |
|              | 34 vs. Seton Hall (1/8/01)   |   | o vs. Harvard (11/19/0                                |
|              | 15 vs. Army (12/19/04)*  | Steals  | o on 19 occasion                                      |
|              | 25 vs. Sacred Heart (11/18/00)*  | Blocked Shots   | o on 6o occasion                                      |
|              |  | Turnovers   | o on three occasion                                   |
|              | 19 vs. Army (11/24/13)*  | Fouls   | 3 on six occasion                                     |
|              | 14 vs. New Hampshire (11/16/01)*                                       |   | 3 011 31% Occasion                                    |
|              | 6 on five occasions  | Notre Dame – Team Game Lo                                       | ws (Total)  |
|              | 13 vs. Niagara (12/21/05)*   |   |   |
|              | 13 vs. Marquette (1/12/08)   | FUITIS  | 41 vs. Washington State (3/22/0                       |
|              |  | Field Cools May !   | 41 vs. Georgetown (2/27/1                             |
|              | 20 vs. Fittsburgii (1/4/06)  | rield Goals Made  | 13 on three occasion                                  |
|              |  | Field Goals Attempted   | 34 vs. Pittsburgh (3/11/1                             |
| e Hi         | ghs (Total)  | Field Goal Percentage 24  | <sub>1</sub> .5% (13-53) vs. Washington State (3/22/0 |
|              | 116 vs. Georgetown (4OT) (2/9/02)                                      | 3 PT Field Goals Made   | 1 on four occasion                                    |
|              | 42 vs. Canisius (12/19/00)*  |   | 8 at Pittsburgh (2/3/0                                |
|              |  | 3 PT Field Goals Percentage                                     | 5.0% (1-20) vs. California (11/26/1                   |
|              | 94 vs. Georgetown (4OT) (2/9/02)                                       | Free Throws Made  | 1 vs. Connecticut (2/28/0                             |
|              | 66.7% (34-51) vs. Pittsburgh (1/30/02)*                                | Free Throws Attempted   | 3 vs. Old Dominion (3/18/1                            |
|              | 20 vs. Villanova (2/28/11)*#   | Free Throw Percentage   | 20.0% (1-5) vs. Connecticut (2/28/0                   |
|              | 44 vs. Canisius (12/22/00)   | Total Pobounds  | 20.070 (1-5) VS. COIIIIECTICUL (2/28/0                |
| ne 7         | 12.7% (16-22) vs.Loyola Chicago (11/22/00)*#                           | וטנמו הפטטטווטג   | 21 vs. Rutgers (3/1/0                                 |
|              |  | Officer in Dala   | 21 vs. Xavier (3/16/1                                 |
|              | 34 vs. Cincinnati (1/15/08)*   | Oπensive Repounds   | 3 on four ocassion                                    |
| 1            | 49 vs. Louisville (5OT) (2/9/13)*                                      | Detensive Rebounds  | 12 vs. Virginia (2/22/1                               |
|              | 100% (19-19) vs. Villanova (1/8/05)#*                                  | Assists   | 6 vs. Mississippi (3/18/0                             |
|              | 64 vs. Georgetown (4OT) (2/9/02)                                       |   | 6 vs. Gonzaga (11/30/1                                |
|              | 24 vs. Seton Hall (1/8/01)   | Steals  | 1 on six occasion                                     |
|              |  | Blocked Shots   | o on 14 occasion                                      |
|              |  | Turnovers   | 2 vs. DePaul (1/23/10                                 |
|              | 32 vs. Canisius (12/19/00)*#   | Fouls   | 6 on three occasion                                   |
|              | 26 vs. New Hampshire (11/16/01)*#                                      |   | 5 5 timee occusion                                    |
|              |  |   |   |
|              |  | * - Indicates game played at the                                | Purcell Pavilian Natre Dame Ind                       |
|              | 19 vs. Belmont (12/17/02)*#  |   | Purcell Pavilion, Notre Dame, Ind.                    |
|              |  | * - Indicates game played at the<br># - Indicates school record | Purcell Pavilion, Notre Dame, Ind.                    |

| - OWS Officer Winke Dre   |                                 |
|---|---------------------------------|
| Notre Dame – Team Game Lows (1st Hall<br>Points                               | 17 vs. Connecticut (3/3/10)*    |
| Field Goals Made  | 4 vs. St. John's (1/16/11)      |
| Field Cools Attached  | 4 vs. Indiana (12/17/11)        |
| Field Goals Attempted18.8% (6-  | 14 VS. St. John's (1/16/11)     |
| 3 PT Field Goals Made18.8% (6-  | -32) vs. Connecticut (2/21/04)  |
| 3 PT Field Godis Widde  | a at DoPaul (a/a/a)             |
| 3 PT Field Goals Attempted<br>3 PT Field Goals Percentage                     |                                 |
| Free Throws Made  | 0.070 011 sever 0ccasions       |
| Free Throws Attempted   | o on nine occasions             |
| Free Throw Percentage   | 0 0% on 17 occasions            |
| Total Rebounds<br>Offensive Rebounds  | 8 vs. Pittsburgh (3/1/14)*      |
| Offensive Rebounds  | o on four occasions             |
| Defensive Rebounds  | 3 vs. Duke (2/7/15)             |
| Assists   | 1 vs. Villanova (1/27/07)*      |
| Steals  | o on 21 occasions               |
| Blocked Shots   | o on 61 occasions               |
| Turnovers   | o vs. DePaul (1/23/10)*         |
| Fouls   | o vs. Samford (12/30/04)*       |
| Notre Dame – Team Game Lows (2nd Ha   | If)                             |
| PointsField Goals Made  | 18 VS. Pittsburgh (3/11/10)     |
| Field Goals Made  | 5 vs. west virginia (1/9/10)*   |
| Field Goals Attempted   | 5 VS. FILLSDUIGH (3/11/10)      |
| Field Goal Percentage21.4% (  | 6 28) vs. Harvard (11/10/0)     |
| 3 PT Field Goals Made   | o on nine occasions             |
| 2 PT Field Goals Attempted  | 2 vs Rutgers (2/6/11)*          |
| 2 PT Field Goals Percentage   | 0.0% on nine occasions          |
| 3 PT Field Goals Attempted<br>3 PT Field Goals Percentage<br>Free Throws Made | o vs. Pittsburgh (1/12/04)      |
|   | o vs. Indiana (11/24/08)        |
|   | .o vs. Old Dominion (3/18/10)   |
| Free Throws Attempted   | o vs. Indiana (11/24/08)        |
|   | .o vs. Old Dominion (3/18/10)   |
| Free Throw Percentage   | o.o% on four occasions          |
| Total Rebounds  | 7 vs. Rutgers (3/1/03)          |
| Offensive Rebounds  | o vs. Niagara (12/21/12)*       |
|   | o vs. Ohio State (12/21/13)     |
| Defensive Rebounds  |                                 |
| Accide  |                                 |
| Assists   | 0 VS. Harvard (11/19/04)        |
| StealsBlocked Shots   | 0 011 19 0ccasions              |
| Turnovers   | o on three occasions            |
| Fouls   | on six occasions                |
| Notre Dame – Team Game Lows (Total)   | J                               |
| Points41 vs   |                                 |
|   | . 41 vs. Georgetown (2/27/12)   |
| Field Goals Made  | 12 on three occasions           |
| Field Goals Attempted 24.5% (13-53)   | 34 vs. Pittsburgh (3/11/10)     |
| Field Goal Percentage 24.5% (13-53)   | vs. Washington State (3/22/08)  |
| 2 PT Field (10als Made  | 1 on four occasions             |
| 3 PT Field Goals Attempted5.0% (  | 8 at Pittsburgh (2/3/01)        |
| 3 PT Field Goals Percentage 5.0% (  | 1-20) vs. California (11/26/10) |
| Free Throws Made  | 1 vs. Connecticut (2/28/09)     |
| Free Throws Attempted   | . 3 vs. Old Dominion (3/18/10)  |
| Free Throw Percentage 20.0% (1  | 1-5) vs. Connecticut (2/28/09)  |
| Total Rebounds  | 21 vs. Rutgers (3/1/03)         |
| Offensive Rehaunds  | 21 vs. xavier (3/16/12)         |
| Offensive Rebounds Defensive Rebounds   | 3 OII FOUR OCASSIONS            |
| Assists   | 6 ve Mississippi (2/22/14)      |
| ASSISTS   | 6 vs. Gonzaga (11/20/11)        |
| Steals  | 1 on six occasions              |





## **Opponent Highs & Lows Under Mike Brey**

| Ор                                       | ponent Highs & Lo                   |
|--|-------------------------------------|
| Opponent – Team Game Highs (1st Points   |                                     |
| Field Goals Made                         |                                     |
| Field Goals Attempted                    |                                     |
| Field Goal Percentage                    |                                     |
| 3 PT Field Goals Made                    |                                     |
| J  | 9, Lehigh (11/27/06)*               |
| 3 PT Field Goals Attempted               |                                     |
| 3 PT Field Goal Percentage (min. 5 att.) |                                     |
| Free Throws Made                         | 14, Sacred Heart (11/18/00)*        |
| Free Throws Attempted                    |                                     |
| Free Throw Percentage                    |                                     |
| Total Rebounds                           | 33, Connecticut (2/21/04)           |
| Offensive Rebounds                       | 16, Northern Illinois (11/24/03)*   |
| Defensive Rebounds                       |                                     |
| Assists                                  |                                     |
| Steals                                   |                                     |
|  | 9, Marquette (1/12/08)              |
| Blocked Shots                            |                                     |
| Turnovers                                |                                     |
| Fouls                                    | 16, on four occasions               |
| Opponent – Team Game Highs (2nd          |                                     |
| Points                                   |                                     |
| Field Goals Made                         |                                     |
| Field Goals Attempted                    |                                     |
| Field Goal Percentage                    |                                     |
| 3 PT Field Goals Made                    |                                     |
| 3 PT Field Goals Attempted               | 22, Tennessee Tech (12/17/00)*      |
| 3 PT Field Goal Percentage               | 100.0% on three occasions           |
| Free Throws Made                         | 24, Pittsburgh (2 OT) (1/4/06)      |
| Free Throws Attempted                    |                                     |
| Free Throw Percentage Total Rebounds     |                                     |
| Offensive Rebounds                       |                                     |
| Defensive Rebounds                       |                                     |
| Assists                                  | 10 Pittsburgh (2 OT) (1/4/06)       |
| Steals                                   |                                     |
| Blocked Shots                            |                                     |
| Turnovers                                |                                     |
| Fouls                                    |                                     |
|  |                                     |
| Opponent – Team Game Highs (Tot          |                                     |
| Points                                   |                                     |
| Field Goals Made                         | 41. Syracuse (3/4/03)*              |
| Field Goals Attempted                    |                                     |
| Field Goal Percentage                    |                                     |
| 3 PT Field Goals Made                    | 14, Texas (12/7/02)                 |
|  |                                     |
| 3 PT Field Goals Attempted               | 37, West Virginia (1/9/10)*         |
| 3 PT Field Goal Percentage               | . 73.7% (14-19), Lehigh (11/27/06)* |
| Free Throws Made                         | 35, Louisville (2OT) (2/17/10)      |
| Free Throws Attempted                    |                                     |
| Free Throw Percentage (min. 8 att.).     | 100%, on six occasions              |
| Total Rebounds                           |                                     |
| Offensive Rebounds                       | 27, Loyola (Chicago) (11/22/00)*    |
| Defensive Rebounds                       | 42, Connecticut (1/24/09)*          |
| Assists                                  | 30, Pittsburgh (2 OT) (1/4/06)      |
| Steals                                   | 13, Niagara (12/21/05)*             |
|  |                                     |
| Blocked Shots                            |                                     |
| Turnovers                                | 20 New Hampshire (11/16/01)*        |

| Opponent – Team Game Lows (15 |                                       |
|-------------------------------|---------------------------------------|
|                               | 5, California (11/26/10)              |
| Field Goals Made              | 2, California (11/26/10)              |
| Field Goals Attempted         | 18, Georgetown (2/27/10)              |
| Field Goal Percentage         | 8.0% (2-25), California (11/26/10)    |
| 3 PT Field Goals Made         | o, on 20 occasions                    |
| 3 PT Field Goals Attempted    |                                       |
| 3 PT Field Goal Percentage    | 0.0%, on 20 occasions                 |
| Free Throws Made              | o, on 38 occasions                    |
| Free Throws Attempted         | o, on 20 occasions                    |
|                               |                                       |
|                               |                                       |
| Total Nebbollas               | 7, Maine (11/22/10)*                  |
|                               | o, Lafayette (11/14/06)               |
| Defensive Pehounds            | 5, on four occasions                  |
| Assists                       | 4. California (44/26/40)              |
|                               |                                       |
|                               | o, on 22 occasions                    |
| Blocked Shots                 | o, on 68 occasions                    |
|                               | 1, on nine occasions                  |
| Fouls                         | 1, on three occasions                 |
|                               | 116                                   |
| Opponent – Team Game Lows (2r | id Half)                              |
|                               | 8 <b>,</b> Monmouth (11/16/07)        |
|                               | 3, Monmouth (11/16/07)                |
| Field Goals Attempted         | 16, Wake Forest (3/12/14)             |
| Field Goal Percentage         | 13.0% (3-23), Monmouth (11/16/07)     |
| 3 PT Field Goals Made         | o, on 19 occasions                    |
| 3 PT Field Goals Attempted    | 2 on three occasions                  |
| 3 PT Field Goal Percentage    | 0.0% on 19 occasions                  |
| Free Throws Made              | o, on six occasions                   |
|                               | o, on two occasions                   |
| Free Throw Percentage         | o.o%, on six occasions                |
| Total Rehounds                |                                       |
| Offensive Rehounds            | o, on three occasions                 |
|                               |                                       |
|                               | 1 on five occasions                   |
|                               | o, on 18 occasions                    |
|                               |                                       |
| Time and are                  | o, on 61 occasions                    |
| Turnovers                     |                                       |
|                               | o, Pittsburgh (1/31/09)               |
| Fouls                         |                                       |
|                               |                                       |
| Opponent – Team Game Lows (To | otal)                                 |
| Points                        | 33, Monmouth (11/16/07)               |
| Field Goals Made              | 12, Bucknell (11/22/02)*              |
| Field Goals Attempted         | 35, Rutgers (3/1/03)                  |
| Field Goal Percentage         | . 21.1% (12-57), Bucknell (11/22/02)* |
| 3 PT Field Goals Made         | o, Pittsburgh (2/18/13)               |
| 3 PT Field Goals Attempted    | 7, Seton Hall (2/5/03)                |
|                               | 7, Indiana (12/17/11)                 |
| 3 PT Field Goal Percentage    | 0.0% (0-8), Pittsburgh (2/18/13)      |
| Free Throws Made              | o, Charleston Southern (11/26/04)*    |
| Free Throws Attempted         | o, Charleston Southern (11/26/04)*    |
| Free Throw Percentage 0.0% (o | o-o), Charleston Southern (11/26/04)* |
|                               | 17, Kennesaw State (12/19/12)*        |
|                               |                                       |
| Defensive Rehounds            | 11 on four occasions                  |
|                               | 4 on four occasions                   |
| Ctable                        | o vs. Binghamton (11/14/14)*          |
| Blocked Shots                 | 0 vs. billyllallitoll (11/14/14)*     |
|                               | o, on 23 occasions                    |
|                               | 3 on three occasions                  |
| Fouls                         | 7. CONDECTION (1/2//00)*              |

\* - Indicates games played at Purcell Pavilion (Notre Dame, Ind.)





## Notre Dame Highs & Lows In An ACC Game

| Notre Dame – Team Game Highs (1:          | st Halt)                                    |
|---|---|
| Points                                    | 43 VS. Wake Forest (2/17/15)^               |
| Field Goals Made<br>Field Goals Attempted | 1/ VS. BOSTON College (2/21/15)             |
| Field Goal Percentage73.                  | 706 (4 , 40) vs. Dittsburgh (2/4/4 /)*      |
| 3 PT Field Goals Made                     | /% (14-19) VS. PittSburgh (3/1/14)*         |
| 3 P I Field Goals Made                    |   |
| 3 PT Field Goals Attempted                | / VS. Boston College (2/4/15)*              |
| 3 PT Field Goals Percentage               |   |
| Free Throws Made                          | 12 vs Wake Forest (2/17/14)*                |
| Free Throws Attempted                     | 12 Vs. Wake Forest (2/17/15)*               |
| Free Throw Percentage                     | 100 0% on eight occasions                   |
| Total Rebounds                            | 24 VS Duke (1/4/14)*                        |
| Offensive Rebounds 12                     | 1 vs. North Carolina State (1/7/14)*        |
| Defensive Rebounds                        |   |
|   | 17 VS Syracuse (2/24/15)*                   |
| Assists                                   | 12 VS Clemson (2/7/15)*                     |
| Steals                                    |   |
| Blocked Shots                             |   |
| Turnovers                                 | 12 vs Virginia (1/28/14)*                   |
| Fouls                                     | o on four occasions                         |
| 1 0013                                    | g on root occasions                         |
| Notre Dame – Team Game Highs (2           | nd Half)                                    |
| Points                                    | 50 vs. Boston College (2/21/15)             |
| Field Goals Made                          | 18 vs. Boston College (2/21/15)             |
| Field Goals Attempted36                   | 6 vs. North Carolina State (1/7/14)*        |
|   | 36 vs. Duke (2/7/15)                        |
| Field Goal Percentage75.0% (              | 18-24) vs. Boston College (2/21/15)         |
| 3 PT Field Goals Made                     | 7 on three occasions                        |
| 3 PT Field Goals Attempted                | 17 Vs. Virginia Tech (1/10/11)*             |
| 3 PT Field Goals Percentage 66.7%         | 6 (1-6) vs. Roston College (2/21/15)        |
| Free Throws Made                          | 1 (4-0) vs. Doston Conege (2/21/15)         |
| Free Throws Attempted                     | 18 on three occasions                       |
| Free Throw Percentage 100.0%              | (1 = 1 = ) vs. Wake Forest (2   1 = 1 = ) * |
| 100.0%                                    | 1 (15-15) VS. Wake Folest (2/1//15)"        |
| Total Rebounds 22                         | 10-10) VS. BOSTON College (2/21/15)         |
| Offensive Rebounds                        | 1 vs. North Carolina State (1//14)*         |
| Offensive Rebounds10                      | 7 VS. NOTHI Carollila State (1//14)*        |
| Defensive Rebounds                        | 10 vs. Boston College (2/1/14)*             |
| Assists                                   |   |
|   |   |
| Steals                                    | / VS. Midifii (2/19/14)                     |
| Blocked Shots                             |   |
| Turnovara                                 | 4 VS. Wake Forest (2/17/15)^                |
| Turnovers                                 | 8 on four occasions                         |
| FOUIS                                     | 16 vs. Maryland (1/15/14)                   |
| Notre Dame – Team Game Highs (T           | otal)                                       |
| Points                                    | 98 vs Wako Forest (2/17/15)*                |
| Field Goals Mado                          | 25 Vs. Roston College (2/1//15)             |
| Field Goals Made<br>Field Goals Attempted | 35 vs. Boston Conege (2/21/15)              |
| Field Goal Percentage66.0% (              | 25. 52) vs. Poston College (2/21/15)        |
| 3 PT Field Goals Made                     | 35-53) vs. Boston College (2/21/15)         |
| 3 PT Field Goals Made                     | 13 VS. Milaitii (2/19/14)                   |
| 3 PT Field Goals Attempted                | 28 ON TOUR OCCASIONS                        |
| 3 PT Field Goals Percentage 53.8%         | (7-13) vs. Boston College (2/21/15)         |
| Free Throws Made                          | 27 VS. Wake Forest (2/17/15)*               |
| Free Throws Attempted                     |   |
| Free Throw Percentage96.4%                | (27-28) VS. Wake Forest (2/17/15)^          |
| Total Rebounds                            | 43 on three occasions                       |
| Offensive Rebounds                        | 18 vs. NC State (1/25/15)                   |
| Defensive Rebounds                        | 33 vs. Virginia lech (1/22/15)              |
| Assists                                   | 20 vs. Clemson (3/7/15)*                    |
| Steals                                    | 12 vs. Wake Forest (2/17/15)*               |
| Blocked Shots                             | 7 vs. North Carolina (1/5/15)               |
|   | 7 vs. Miami (1/17/15)*                      |
| Turnovers                                 | 20 vs. Virginia (1/28/14)*                  |
| Fouls                                     | 24 vs. Wake Forest (3/12/14)                |
|   |   |
|   |   |

| Notre Dame – Team Game Lows (1st Half)   |
|--|
| Points   |
| Field Goals Made 5 vs. Syracuse (2/24/15)*   |
| Field Goals Attempted19 vs. Virginia (1/28/14)*  |
| 19 vs. Pittsburgh (3/1/14)*  |
| Field Goal Percentage 20.8% (5-24) vs. Syracuse (2/24/15)*   |
| 3 PT Field Goals Made  |
| 3 PT Field Goals Attempted   |
| 4 vs. Boston College (2/16/14)   |
| 3 PT Field Goals Percentage9.1% (1-11) vs. NC State (1/25/15)  |
| Free Throws Made   |
| Free Throw Percentage  |
| Total Rebounds 8 vs. Pittsburgh (3/1/14)*  |
| Offensive Rebounds o vs. Pittsburgh (3/1/14)*  |
| Offensive Rebounds   |
| Defensive Rebounds   |
| Assists 3 vs. Wake Forest (1/25/14)  |
| 3 vs. Syracuse (3/4/14)  |
| Steals o on six occasions  |
| Blocked Shots o on nine occasions  |
| Turnovers  |
|  |
| 3 vs. Midiff (1/1/15)**3 vs. Boston College (2/4/15)*  |
| 3 vs. boston conege (2/4/15)   |
| Notre Dame – Team Game Lows (2nd Half)   |
| Points   |
| Field Goals Made   |
| Field Goals Attempted15 vs. Virginia (2/22/14)   |
| Field Goal Percentage31.0% (9-29) vs. Virginia (2/22/14)   |
| 3 PT Field Goals Made o on three occasions   |
| 3 PT Field Goals Attempted 5 vs. Georgia Tech (201) (1/3/15)*  |
| 3 PT Field Goals Attempted 5 vs. Georgia Tech (20T) (1/3/15)* 3 PT Field Goals Percentage 0.0% on three occasions Free Throws Made 1.1 vs. Miami (2/19/14) |
| 1 vs. Widini (2/19/14)   |
| Free Throws Attempted  |
| Free Throw Percentage20.0% (1-5) vs. Virginia (2/22/14)  |
| Total Rebounds   |
| Offensive Rebounds   |
| Defensive Rebounds   |
| Assists  |
| Steals o on three occasions  |
| Blocked Shots o on 14 occasions  |
| Turnovers  |
| 1 vs. Clemson (3/7/15)*  |
| Fouls4 vs. Boston College (2/4/15)*  |
| Notre Dame – Team Game Lows (Total)  |
| Points   |
| Field Goals Made 17 vs Syracuse (2/24/15)*   |
| Field Goals Attempted  |
| Field Goal Percentage  |
| 3 PT Field Goals Made 2 vs. Wake Forest (1/25/14)  |
| 2 vs. Clemson (2/11/14)*   |
| 3 PT Field Goals Attempted   |
| 3 PT Field Goals Percentage12.5% (2-16) vs. Wake Forest (1/25/14) Free Throws Made 2 vs. Virginia (2/22/14)  |
| Free Throws Made   |
| Free Throws Attempted  |
| Total Rehounds 22 vs. Pittshurgh (2/1/1/4)*  |
| Total Rebounds   |
| Defensive Rebounds   |
| Assists  |
| 8 vs. North Carolina (3/3/14)  |
| Steals   |
| Blocked Shotso on four occasions   |
| Turnovers  |
| Fouls  |
|  |

 $<sup>\</sup>mbox{*}$  - Indicates game played at the Purcell Pavilion, Notre Dame, Ind.





## Opponent Highs & Lows In An ACC Game

| •                                    | opponent riigns & i                 |
|--------------------------------------|-------------------------------------|
| Opponent – Team Game Highs<br>Points | 50, Duke (2/7/15)                   |
| Field Goals Made                     |                                     |
| Field Goals Attempted                | 38, Florida State (12/13/14)*       |
| Field Goal Percentage                | 81.0% (17-21), Duke (2/7/15)        |
| 3 PT Field Goals Made                |                                     |
| 3 PT Field Goals Attempted           | 16, Duke (1/4/14)*                  |
|                                      |                                     |
| 3 PT Field Goal Percentage (min. 5   | att.) 87.5% (7-8), Duke (2/7/15)    |
| Free Throws Made                     | 9 on three occasions                |
| Free Throws Attempted                | 12, North Carolina State (1/7/14)*  |
|                                      | 12, Duke (2/7/15)                   |
|                                      | 100.0% on four occasions            |
|                                      | 23 on three occasions               |
| Offensive Rebounds                   | 13, Maryland (1/15/14)              |
| Defensive Rebounds                   | 18, Syracuse (2/24/15)*             |
| Assists                              | 13, NC State (1/25/15)              |
| Steals                               |                                     |
| Blocked Shots                        | 4 on five occasions                 |
| Turnovers                            | 10, Virginia Tech (1/19/14)*        |
|                                      | 10, Virginia Tech (1/19/14)*        |
|                                      | 10, Syracuse (2/24/15)*             |
| Opponent – Team Game Highs           | (2nd Half)                          |
| Points                               | 49, Maryland (1/15/14)              |
| Field Goals Made                     | 16, Virginia (2/22/14)              |
| Tield doub widde                     | 16, Boston College (2/4/15)*        |
| Field Goals Attempted                | 44, Clemson(2/11/14)*               |
| Field Goal Percentage                | 76.2% (16-21), Virginia (2/22/14)   |
| 2 PT Field Goals Made                | 5 on three occasions                |
| 3 PT Field Goals Attempted           |                                     |
| 2 PT Field Goal Percentage           | 80.0% (4-5), Wake Forest (3/12/14)  |
| Free Throws Made                     | 18, Wake Forest (3/12/14)           |
| Free Throws Attempted                | 25, Wake Forest (3/12/14)           |
| Free Throw Percentage                | 100.0% (10-10), Miami (2/19/14)     |
| Total Rebounds                       | 28, Duke (2/7/15)                   |
| Offensive Rebounds                   |                                     |
|                                      | 15, Clemson (3/7/15)*               |
| Defensive Rebounds                   | 19, Duke (2/7/15)                   |
| Assists                              | 12, Pittsburgh (1/31/15)            |
| Steals                               |                                     |
| Blocked Shots                        | 4, North Carolina State (1/7/14)*   |
| Turnovers                            | 10, Wake Forest (3/12/14)           |
| Fouls                                | 12 on three occasions               |
|                                      |                                     |
| Opponent – Team Game Highs Points    | (Total)<br>90, Duke (2/7/15)        |
| Field Goals Made                     | 31 on three occasions               |
| Field Goals Attempted                | 73, Georgia Tech (2OT) (1/3/15)*    |
| Field Goal Percentage                | 63.6% (28-44), Virginia (2/22/14)   |
| 3 PT Field Goals Made                |                                     |
| 3 PT Field Goals Attempted           | 29, Clemson (2/11/14)*              |
| 3 PT Field Goal Percentage           | 70.0% (7-10), Wake Forest (3/12/14) |
| Free Throws Made                     | 25. North Carolina State (1/7/14)*  |
| Free Throws Attempted                | 32, North Carolina State (1/7/14)*  |
|                                      | 32, Wake Forest (3/12/14)           |
| Free Throw Percentage                | 100.0% (5-5), Clemson (2/10/15)     |
| Total Rebounds                       | 46, Georgia Tech (2OT) (1/3/15)*    |
| Offensive Rehounds                   |                                     |
|                                      | 21, North Carolina (1/5/15)         |
| Defensive Rehounds                   |                                     |
| _ c.c.isive resouring                |                                     |
| Assists                              | 24, Pittsburgh (1/31/15)            |
| Steals                               | 13, North Carolina (2/8/14)         |
|                                      | 6 on four occasions                 |
|                                      |                                     |

| * - | Indicates | games p | layed at | Purcell | Pavilion | (Notre I | Dame, Iı | 1d.) |
|-----|-----------|---------|----------|---------|----------|----------|----------|------|
|-----|-----------|---------|----------|---------|----------|----------|----------|------|

 Blocked Shots
 .6 on four occasions

 Turnovers
 .17, Virginia Tech (1/19/14)\*

 Fouls
 20, NC State (OT) (1/25/15)

| Opponent – Team Game Lows (1 | st Half)  |
|------------------------------|---|
| Points                       | 24, Virginia Tech (1/19/14)*<br>24, Virginia (1/10/15)*                         |
| Field Goals Made             | 9, Boston College (2/4/15)*   |
| Field Goals Attempted        | 21, Miami (2/19/14)   |
| Field Cool Down out on       | 21, Duke (2/7/15)   |
| a PT Field Goals Made        | 32.4% (11-34), Maryland (1/15/14)*<br>1 on five occasions                       |
| 3 PT Field Goals Attempted   | 3, Virginia (1/10/15)*  |
| 3 PT Field Goal Percentage   | 16.7% (1-6), North Carolina (1/5/15)  |
|                              | 16.7% (1-6), Clemson (3/7/15)*  |
| Free Throws Attempted        | o on five occasions o, Florida State (12/13/14)*                                |
|                              | o, Clemson (2/10/15)  |
| Free Throw Percentage        | o.o% on five occasions  |
| Offensive Pehounds           | 9, Virginia (1/28/14)*<br>1, Wake Forest (1/25/14)                              |
| Offerisive Repoultus         |   |
| Defensive Rebounds           | 6, Virginia (1/28/14)*  |
| Assists                      |   |
| Steals                       | o on four occasions o on six occasions  |
| Turnovers                    |   |
| Fouls                        | 2, Boston College (2/4/15)*   |
| Onners Team Come Laws (      | المالية المالية   |
| Opponent – Team Game Lows (2 | 1111)<br>   |
| Field Goals Made             | 6, Georgia Tech (1/14/15)   |
| Field Goals Attempted        | 16, Wake Forest (3/12/14)   |
| Field Goal Percentage        | . 26.1% (6-23), Georgia Tech (1/14/15)<br>o, North Carolina (3/3/14)            |
| 3 PT Field Goals Made        |   |
| 31 Tricia Godis/teempeed     | 2, Notes Carolina (3/3/14)  |
| 3 PT Field Goal Percentage   | o.o% (o-2), North Carolina (3/3/14)   |
| Free Throws Made             |   |
| Free Throw Percentage        | 30.8% (4-13), North Carolina (3/3/14)   |
| Total Rebounds               |   |
| Offensive Rebounds           |   |
| Defensive Rebounds           | 2, Boston College (2/21/15)<br>   |
| Steals                       | o on five occasions   |
| Blocked Shots                | o on seven occasions  |
| Turnovers                    | 2 on three occasions  |
| FOUIS                        | 5, Miami (2/19/14)  |
| Opponent – Team Game Lows (T | otal)   |
| Points                       | 58. Clemson (2/10/15)   |
| Field Goals Made             | 21, Syracuse (2/3/14)   |
| Field Goals Attempted        | 21, Georgia Tech (1/14/15)  |
| Field Goal Percentage        | 41, Wake Forest (3/12/14)<br>34.3% (24-70), Clemson (2/11/14)*                  |
| 3 PT Field Goals Made        |   |
| a PT Field Goals Attampted   | 3, North Carolina (3/3/14)  |
| 3 PT Field Goal Percentage   |   |
| Free Throws Made             | 3, Boston College (2/4/15)*<br>5, Clemson (2/10/15)                             |
| Free Throws Attempted        | 5, Clemson (2/10/15)  |
| Free Throw Percentage        | 45.5% (10-22), North Carolina (3/3/14)<br>45.5% (5-11), Virginia Tech (1/22/15) |
| Total Rebounds               |   |
| Offensive Rebounds           | 3, Wake Forest (1/25/14)  |
| Defensive Rebounds           | 11, Boston College (2/21/15)  |
| Assists                      | 8, Duke (1/4/14)*   |
| Steals                       |   |
| Blocked Shots                | 1 on seven occasions  |
| Turnovers                    | 6, Duke (1/4/14)*   |
| Fouls                        | 6, Georgia Tech (2/26/14)*  |





## The Last Time ...

| September   Sept   | Notre Dame recorded a                           |   |
|--|---|---|
| ## 20 - Point win  | 30-Point win                                    |   |
| 50 - Point win   | 40-Point win                                    | was on 11/29/14 - ND 90 . Chicago State 42 (48 points)*   |
| 30-Point loss.  Was on 2/21/5 - 66.0 x   | 50-Point win                                    | was on 12/28/06 - ND 101, Rider 51 (50 points)  |
| Note Dame. Med. 66% on FG. was on 3/21/25 - 66 of 6(35-53) vs. Boston College (ND 87 - 8C y on FGs on FGs. was on 3/21/25 - 66 of 6(35-53) vs. Boston College (ND 87 - 8C y on FGs on FGs. was on 3/21/25 - 66 of 6(35-53) vs. Boston College (ND 87 - 8C y on FGs on FGs. was on 3/21/25 - 66 of 6(35-53) vs. Boston College (ND 87 - 8C y on FGs. was on 3/21/25 - 66 of 6(35-53) vs. Boston College (ND 87 - 8C y on FGs. was on 3/21/25 - 66 of 6(35-53) vs. Boston College (ND 87 - 8C y on FGs. was on 3/21/25 - 66 of 6(35-53) vs. Boston College (ND 87 - 8C y on FGs. was on 3/21/25 - 66 of 6(35-53) vs. Boston College (ND 87 - 8C y on FGs. was on 3/21/25 - 66 of 6(35-53) vs. Boston College (ND 87 - 8C y on FGs. was on 3/21/25 - 66 of 6(35-53) vs. Boston College (ND 87 - 8C y on FGs. was on 3/21/25 - 66 of 6(35-53) vs. Boston College (ND 87 - 8C y on FGs. was on 3/21/25 - 66 of 6(35-53) vs. Boston College (ND 87 - 6C y on FGs. was on 3/21/25 - 66 of 6(35-53) vs. Boston College (ND 87 - 6C y on FGs. was on 3/21/25 - 66 of 6(35-53) vs. Boston College (ND 87 - 6C y on FGs. was on 3/21/25 - 66 of 6(35-53) vs. Boston College (ND 87 - 6C y on FGs. was on 3/21/25 - 66 of 6(35-53) vs. Boston College (ND 87 - 6C y on FGs. was on 3/21/25 - 66 of 6(35-53) vs. Boston College (ND 87 - 6C y on FGs. was on 3/21/25 - 66 of 6(35-53) vs. Boston College (ND 87 - 6C y on FGs. was on 3/21/25 - 66 of 6(35-53) vs. Boston College (ND 87 - 6C y on FGs. was on 3/21/25 - 66 of 6(35-53) vs. Boston College (ND 87 - 6C y on FGs. was on 3/21/25 - 66 of 6(35-53) vs. Boston College (ND 87 - 6C y on FGs. was on 3/21/25 - 66 of 6(35-53) vs. Boston College (ND 87 - 6C y on FGs. was on 3/21/25 - 66 of 6(35-53) vs. Boston College (ND 87 - 6C y on FGs. was on 3/21/25 - 66 of 6(35-53) vs. Boston College (ND 87 - 6C y on FGs. was on 3/21/25 - 66 of 6(35-53) vs. Boston College (ND 87 - 6C y on FGs. was on 3/21/25 - 66 of 6(35-53) vs. Boston College (ND 87 - 6C y on FGs. was on 3/21/25 - 66 of 6(35-53) vs. Boston College (ND 87 - 6C y on FGs. was on 3/21/25 - 66 of 6(35 | 30-Point loss                                   | was on 2/7/15 - ND 6o, Duke 9o (3o points)  |
| Gerês on Fics   was on x1xx15 - 66. oNe (§5-52) x. Boston College (ND 87 - 87 or y gerês on Fics   was on x1xx15 - 66. oNe (§5-52) x. Boston College (ND 87 - 88 or y gerês on Fics   was on x1xx15 - 66. oNe (\$5-52) x. Was the Forest (ND 88 - WT 75 or y gerês on Fics   was on x1xx15 - 66. oNe (\$7-28) x. Was the Forest (ND 88 - WT 75 or y gerês on Fics   was on x1xx15 - 66. oNe (\$7-28) x. Was from x1xx15 (ND 88 - WT 75 or y gerês on Fics   x was on x1xx15 - 46. on x1x 10 x  | ·   |   |
| September   Sept   |   |   |
| ### Some 1/17/15 - 96.4% (27-28) vs. Wake Forest (NI 88 - WF 75)*  Notes Dame  | 60% on FGs                                      | was on 2/21/15 - 66.0% (35-53) vs. Boston College (ND 87 - BC 70)   |
| Note Dame.  Was from 12/3/65, 1/6/15, 1/6/15, 61s stroight) Won 15 games in a row  Was from 12/3/65 thin 3/6/64, 1/6/15, 61s stroight) Won 15 games in a row  Was from 12/3/65 thin 3/6/64, 1/6/15, 61s stroight) Won 15 games in a row  Was from 12/3/65 thin 3/6/64, 1/6/15, 61s stroight) Won 15 games in a row  Was from 12/3/65 thin 3/6/64, 1/6/15, 61s stroight) Won 25 games in a row  Was on 12/3/64, WD 164, Coppin Strate 67) if you can stroig stroight of the str | 65% on FGs                                      | was on 2/21/15 - 66.0% (35-53) vs. Boston College (ND 87 - BC 70)   |
| Won 15 games in a row  | 90% on FTs                                      | was on 2/17/15 - 96.4% (27-28) vs. Wake Forest (ND 88 - WF 75)*   |
| Won 15 games in a row  | Notre Dame                                      |   |
| Won 20 games in a row.  Was 1001 12330g Hm L 1//10g (y Eraight) Scored 100 points an entral site  Was 001 3/11/8 (ND 100 - Houston) 12/10g (ND 100 - |   | was from as 126/a . a Islas (as straight)   |
| Won 20 games in a row.  Was 1001 12330g Hm L 1//10g (y Eraight) Scored 100 points an entral site  Was 001 3/11/8 (ND 100 - Houston) 12/10g (ND 100 - | Won 15 games in a row                           | was from 11/20/14 - 1/5/15 (11 straight)  |
| Lost 5 gimes in a row so on 12/03/14 (1/10 24) Coppin State 67)? Scored 100 points on the road.  Was on 12/03/14 (1/10 24) Coppin State 67)? Scored 200 points on the road.  Was on 3/20/18 (1/10 24) Coppin State 67)? Scored 200 points on the road.  Was on 3/20/18 (1/10 20) and 12/20 (1/10 20) a Providence 8.0). Scored 200 points and lost.  Was on 3/20/18 (1/10 20) and 12/20 (1/10 20) a Providence 8.0). Allowed 100 points  Was on 3/20/18 (1/10 20) and 12/20 (1/10  | Won 20 games in a row                           |   |
| Scored to points on the road   Scored to points on the road   Scored to points on the road   Scored to points at a neutral site   Scored to point site   Scored to points   Scored to point   Scored t   | Lost Frames in a row                            | was from 1/12/00 thru 2/2/00 (7 straight)   |
| Scored sop points at a neutral site was on 3/2/3/8 (ND 100 - Houston 77) (NCAA First Round, Tulsa, DVS) Scored lost points and lost.  **Nas on 3/2/3/1 (ND 106 - Houston 77) (NCAA First Round, Tulsa, DVS) Scored less than 50 points.  **Nas on 3/2/3/1 (ND 106 - Houston 77) (NCAA First Round, Tulsa, DVS) Scored less than 50 points.  **Nas on 3/2/3/1 (ND 106 - Houston 77) (ND 36 - STOR) **Allowed less than 40 points was on 14/2/3/14 (ND 106 - Houston 77) (ND 36 - STOR) **Allowed less than 40 points was on 14/2/3/14 (ND 106 - Houston 77) (ND 36 - STOR) **Played in Overtime Game was on 14/2/3/2 (ND 106 - Houston 77) (ND 36 - STOR) **Played in a Molit-Overtime Game was on 14/2/3/2 (ND 106 - Houston 77) (ND 36 - STOR) **Played in a Molit-Overtime Game was on 14/2/3 (ND 106 - Houston 77) (ND 36 - STOR) **Played in a Molit-Overtime Game was on 14/2/3 (ND 106 - Houston 77) (ND 36 - STOR) **Played in a Molit-Overtime Game was on 14/2/3 (ND 106 - Houston 77) (ND 36 - STOR) **Played in a Molit-Overtime Game was on 14/2/3 (ND 106 - Houston 77) (ND 36 - STOR) **Played in a Molit-Overtime Game was on 14/2/3 (ND 106 - Houston 77) (ND 36 - STOR) **Played in a Molit-Overtime Game was on 14/2/3 (ND 106 - Houston 77) (ND 36 - STOR) **Played in a Molit-Overtime Game was on 14/2/3 (ND 106 - Houston 77) (ND 36 - STOR) **Played in a Molit-Overtime Game was on 14/2/3 (ND 106 - Houston 77) (ND 36 - STOR) **Played in a Molit-Overtime Game was on 14/2/3 (ND 106 - Houston 77) (ND 36 - STOR) **Played in a Molit-Overtime Game was on 14/2/3 (ND 106 - Houston 77) (ND 36 - STOR) **Played in a Molit-Overtime Game was on 14/2/3 (ND 106 - Houston 77) (ND 36 - STOR) **Played in a Molit-Overtime Game was on 14/2/3 (ND 106 - Houston 77) (ND 36 - STOR) **Played in a Molit-Overtime Game was on 14/2/3 (ND 37) (ND 36 - STOR) **Played in a Molit-Overtime Game was on 14/2/3 (ND 37) (ND 36 - STOR) **Played in a Molit-Overtime Game was on 14/2/3 (ND 37) (ND 36 - STOR) **Played Game Game Game Game Game Game Game Game  | Scored 100 points                               | was on 11/10/14 (ND 104 - Connin State 67)  |
| Scored sop points at a neutral site was on 3/2/3/8 (ND 100 - Houston 77) (NCAA First Round, Tulsa, DVS) Scored lost points and lost.  **Nas on 3/2/3/1 (ND 106 - Houston 77) (NCAA First Round, Tulsa, DVS) Scored less than 50 points.  **Nas on 3/2/3/1 (ND 106 - Houston 77) (NCAA First Round, Tulsa, DVS) Scored less than 50 points.  **Nas on 3/2/3/1 (ND 106 - Houston 77) (ND 36 - STOR) **Allowed less than 40 points was on 14/2/3/14 (ND 106 - Houston 77) (ND 36 - STOR) **Allowed less than 40 points was on 14/2/3/14 (ND 106 - Houston 77) (ND 36 - STOR) **Played in Overtime Game was on 14/2/3/2 (ND 106 - Houston 77) (ND 36 - STOR) **Played in a Molit-Overtime Game was on 14/2/3/2 (ND 106 - Houston 77) (ND 36 - STOR) **Played in a Molit-Overtime Game was on 14/2/3 (ND 106 - Houston 77) (ND 36 - STOR) **Played in a Molit-Overtime Game was on 14/2/3 (ND 106 - Houston 77) (ND 36 - STOR) **Played in a Molit-Overtime Game was on 14/2/3 (ND 106 - Houston 77) (ND 36 - STOR) **Played in a Molit-Overtime Game was on 14/2/3 (ND 106 - Houston 77) (ND 36 - STOR) **Played in a Molit-Overtime Game was on 14/2/3 (ND 106 - Houston 77) (ND 36 - STOR) **Played in a Molit-Overtime Game was on 14/2/3 (ND 106 - Houston 77) (ND 36 - STOR) **Played in a Molit-Overtime Game was on 14/2/3 (ND 106 - Houston 77) (ND 36 - STOR) **Played in a Molit-Overtime Game was on 14/2/3 (ND 106 - Houston 77) (ND 36 - STOR) **Played in a Molit-Overtime Game was on 14/2/3 (ND 106 - Houston 77) (ND 36 - STOR) **Played in a Molit-Overtime Game was on 14/2/3 (ND 106 - Houston 77) (ND 36 - STOR) **Played in a Molit-Overtime Game was on 14/2/3 (ND 106 - Houston 77) (ND 36 - STOR) **Played in a Molit-Overtime Game was on 14/2/3 (ND 106 - Houston 77) (ND 36 - STOR) **Played in a Molit-Overtime Game was on 14/2/3 (ND 37) (ND 36 - STOR) **Played in a Molit-Overtime Game was on 14/2/3 (ND 37) (ND 36 - STOR) **Played in a Molit-Overtime Game was on 14/2/3 (ND 37) (ND 36 - STOR) **Played Game Game Game Game Game Game Game Game  | - Scored 100 points on the road                 | was on 2/21/09 (ND 103 - Providence 84)   |
| Scored too points and lost   | - Scored 100 points at a neutral site           | was on 3/12/78 (ND 100 - Houston 77) (NCAA First Round, Tulsa, OK)  |
| Allowed isos points.  was on 1/2/13, vs. Doisville (ND 104, - Louisville 101, 5C)T)* Scored less than 4 points.  was on 1/2/14, vs. Binghamton (NO 82 - Binghamton 33)* Allowed less than 4 points.  was on 1/2/14, vs. Binghamton (NO 82 - Binghamton 33)* Palyed in a Multi-Overtime Game  was on 1/2/14, vs. Ceorgia Tech (2017) (ND 83 - GT 76)* Won on a "last second" shot .  was on 1/2/14, vs. Boston College (ND 76 - BT). vs. KC State (NO 81 - NC State 100 B vol. Back State 140 B vol. Back B vol. Ba | - Scored 100 points and lost                    | was on 3/20/71 (ND 106 - Houston 119) (NCAA Regional Semifinals at Wichita, KS)   |
| Scored less than 50 points.  Was on 12/12/14 at Virginia (ND 4.9. Virginia) 70) Allowed less than 40 points.  Was on 13/12/14 vs. Chicago State (ND 9 or Chicago State 42)* Play of the Modine.  Was on 13/12/14 vs. Boston College (ND 9 or Chicago State 42)* Play of the Modine.  Was on 13/12/14 vs. Boston College (ND 9 or Chicago State 42)* Play of the Modine.  Was on 13/12/14 vs. Boston College (ND 9 or Chicago State 42)* Play of the Modine.  Was on 13/12/14 vs. Boston College (ND 9 or Chicago State 42)* Play of the Modine.  Was on 13/12/14 vs. Boston College (ND 9 or Chicago State 42)* Play of the Modine.  Was on 13/12/14 vs. Boston College (ND 9 or BC 7) OT - Eric Atkins three-pointer oo.ou!* Had 5 double-figure scorers  Bonzie Colson 16, Demetrius Jackson 15, Zach Auguste 14, Jerian Grant 10, Steve Vasturia 20, V.J. Beachem 20 Had 5 double-figure scorers  Bonzie Colson 16, Demetrius Jackson 15, Zach Auguste 14, Jerian Grant 10, Steve Vasturia 20, V.J. Beachem 30 Had 10 double-figure exporters  Bonzie Colson 16, Demetrius Jackson 15, Zach Auguste 14, Jerian Grant 10, Steve Vasturia 20, V.J. Beachem 30 Had 10 double-figure exporters  Bonzie Colson 16, Demetrius Jackson 15, Zach Auguste 14, Jerian Grant 10, Steve Vasturia 20, V.J. Beachem 30 Had 10 double-figure exporters  Bonzie Colson 16, Demetrius Jackson 15, Zach Auguste 14, Jerian Grant 10, Steve Vasturia 20, V.J. Beachem 30 Had 10 double-figure exporters with double-doubles  Was on 11/2/61 vs. Chicago State (ND 9) Had 10 double-figure exporters with double-doubles  Was on 11/2/61 vs. Chicago State (ND 9) Had 10 double-figure exporters with double-doubles  Was on 11/2/61 vs. Villanova (ND 9 or Duk 21) Jerian Grant 12, Demetrius Jackson 12/61 vs. Had 10 vs. Chicago State (ND 9 or Chicago State (ND 9 or Chicago State State (ND 9 or Chicago State State (ND 9 or Chicago State Sta | Allowed 100 points                              | was on 2/9/13 vs. Louisville (ND 104 — Louisville 101 - 5OT)*   |
| Allowed less than 40 points.  Was on 11/16/14, vs. Binghamton (ND 82 - Binghamton 39)* Played an Overtime Game.  Was on 11/26/14, vs. Charles (ND 82 - Binghamton 39)* Played an Overtime Game.  Was on 11/26/14, vs. Charles (ND 82 - Binghamton 39)* Played an Overtime Game.  Was on 12/16/14, vs. Boston College (ND 76 - BC) - Chira Chiris There-pointer on only 14/14 of double-figure scorers.  Bonzie Colson 16, Demetrius Jackson 15, Zach Auguste 14, Jerian Grant 10, 5 New Vasturia 20, VJ. Beachems on 14/14 of double-figure scorers.  Bonzie Colson 16, Demetrius Jackson 15, Zach Auguste 14, Jerian Grant 10, 5 New Vasturia 20, VJ. Beachems on 14/14 of double-figure scorers.  Bonzie Colson 16, Demetrius Jackson 15, Zach Auguste 14, Jerian Grant 10, VJ. Beachems 14 of double-figure scorers.  Bonzie Colson 16, Demetrius Jackson 15, Zach Auguste 14, Jerian Grant 10, VJ. Beachems 14 of double-figure scorers with 10 or more assists.  Was on 12/16/14 vs. Chicago State (ND 9 - Chira Chira Chira Ind. 14) and 14 on 1 | Scored less than 50 points                      | was on 2/22/14 at Virginia (ND 49 - Virginia 70)  |
| Allowed less than go points.  ## Was on 11/25/14 vs. Chicago State (ND go - Chicago State 2)*    Played in a Multi-Overtime Game   was on 12/35/15 vs. NC State (ND ga - Chicago State 2)*   Played in a Multi-Overtime Game   was on 12/35 vs. Secorgia Tech (207) (ND ga - Gr 76)*   Played in a Multi-Overtime Game   was on 12/35 vs. Secorgia Tech (207) (ND ga - Gr 76)*   Had § double-figure scorers   Bonzie Colson 16, Demetrius Jackson 15, Zach Auguste 14, Jerin Grant 10, Steve Vasturia 10, VJ. Beachem 10, Had § double-figure rebounders   was on 12/14 vs. Asbaton Goldege (ND ga - AC ry)     Had § double-figure scorers   Bonzie Colson 16, Demetrius Jackson 15, Zach Auguste 14, Jerin Grant 10, Steve Vasturia 10, VJ. Beachem 10, Had § double-figure rebounders   was on 12/14 vs. Asbaton Goldege (ND ga - Chicago State (ND ga  | Allowed less than 40 points                     | was on 11/14/14 vs. Binghamton (ÑD 82 - Binghamton 39)*   |
| Played an Overtime Game  | Allowed less than 50 points                     | was on 11/29/14 vs. Chicago State (ND 90 - Chicago State 42)*   |
| Had 5 double-figure scorers  Bonzie Colson 16, Demetrius Jackson 15, Zach Auguste 11, Jerost Iran 12, Steve Staturia 19, V.J. Beachem 10 Had 6 double-figure scorers  Bonzie Colson 16, Demetrius Jackson 15, Zach Auguste 11, Jerost Iran 11, Steve Yasturia 19, V.J. Beachem 10 Had 7 double-figure rebounders  Had 7 double-figure rebounders  Was on 1/21/14, a Fi Florida State (ND 74, FSU 76) Garrick Sherman 10, Pat Connaughton 10 Had two players with 10 or more assists  Was on 1/21/14, a Fi Florida State (ND 74, FSU 76) Garrick Sherman 10, Pat Connaughton 10 Had two players with double-doubles  Was on 1/26/12 to Chicago State (ND 174, FSU 76) Garrick Sherman 10, Pat Connaughton 13 Had two players with double-doubles  Was on 1/26/12 to Cols Splein Andrea (12 pt.) 10 Had 12 to  | Played an Overtime Game                         | was on 1/25/15 vs. NC State (ND 81 - NC State 78)   |
| Had 5 double-figure scorers  Bonzie Colson 16, Demetrius Jackson 15, Zach Auguste 11, Jerost Iran 12, Steve Staturia 19, V.J. Beachem 10 Had 6 double-figure scorers  Bonzie Colson 16, Demetrius Jackson 15, Zach Auguste 11, Jerost Iran 11, Steve Yasturia 19, V.J. Beachem 10 Had 7 double-figure rebounders  Had 7 double-figure rebounders  Was on 1/21/14, a Fi Florida State (ND 74, FSU 76) Garrick Sherman 10, Pat Connaughton 10 Had two players with 10 or more assists  Was on 1/21/14, a Fi Florida State (ND 74, FSU 76) Garrick Sherman 10, Pat Connaughton 10 Had two players with double-doubles  Was on 1/26/12 to Chicago State (ND 174, FSU 76) Garrick Sherman 10, Pat Connaughton 13 Had two players with double-doubles  Was on 1/26/12 to Cols Splein Andrea (12 pt.) 10 Had 12 to  | - Played in a Multi-Overtime Game               | was on 1/3/15 vs. Georgia Tech (2OT) (ND 83 - GT 76)*   |
| Had 5 double-figure scorers  Bonzie Colson 16, Demetrius Jackson 15, Zach Auguste 11, Jerost Iran 12, Steve Staturia 19, V.J. Beachem 10 Had 6 double-figure scorers  Bonzie Colson 16, Demetrius Jackson 15, Zach Auguste 11, Jerost Iran 11, Steve Yasturia 19, V.J. Beachem 10 Had 7 double-figure rebounders  Had 7 double-figure rebounders  Was on 1/21/14, a Fi Florida State (ND 74, FSU 76) Garrick Sherman 10, Pat Connaughton 10 Had two players with 10 or more assists  Was on 1/21/14, a Fi Florida State (ND 74, FSU 76) Garrick Sherman 10, Pat Connaughton 10 Had two players with double-doubles  Was on 1/26/12 to Chicago State (ND 174, FSU 76) Garrick Sherman 10, Pat Connaughton 13 Had two players with double-doubles  Was on 1/26/12 to Cols Splein Andrea (12 pt.) 10 Had 12 to  | Won on a "last second" shot                     | was on 2/1/14 vs. Boston College (ND 76 - BC 73 OT - Eric Atkins three-pointer 00:01)*  |
| Had of double-figure scorers  Bonzie Colson 16, Demetrius Jackson 15, Zach Auguste 11, Jenard 11, Osteva Vesturia 19, V.J. Beachem 30 Had 7 double-figure scorers  Mas on 1/21/14, at Florida State (ND 74, FSU 76) Garrick Sherman 10, Pat Connaughtion 10 Had two players with 10 or more assists  Was on 1/21/14, at Florida State (ND 74, FSU 76) Garrick Sherman 10, Pat Connaughtion 10 Had two players with 10 or more assists  Was on 1/26/12 v.S. Chicago State (ND 72, FSU 76) Garrick Sherman 10, Pat Connaughtion 10 Had two players with 16 or more 11, Jenan Garric (10) Had two players with 16 or more 11, Jenan Garric (10) Had two players with 16 or more 11, Jenan Garric (10) Had two players with 16 or more 11, Jenan Garric (10) Had 11, Jenan Gar | наа 5 double-figure scorers                     | was on 2/21/15 vs. Boston College (ND 87 – BC 70)   |
| Had 7 double- figure scorers  ### Had 7 double- figure scorers  ### Had 7 double- figure rebounders  ### Was on 1/21/14, at Florida State (ND 74 - FSU 76) Garrick Sherman 10, Pat Connaughton 10 eled von players with a four nore assists  ### was on 1/26/12 vs. Chicago State (ND 74 - FSU 76) Garrick Sherman 10, Pat Connaughton 10 eled von players with double-doubles  #### was on 1/26/12 vs. Chicago State (ND 75 - CSU 65) Finc Atkins (11), Patrick Had Interpolated | Had 6 double farms seems                        | Bonzie Coison 16, Demetrius Jackson 15, Zach Auguste 14, Jerian Grant 10, Steve Vasturia 10, V.J. Beachem 10                                  |
| Had 7 double-figure scorers  | паа о аоиоге-jigure scorers                     | Bonzio Colson 46 Demotrius Jackson 47 Tach Augusto 44 Jorian Crant 45 Stave Venturia 46 V. Parahaman  |
| Had two double-figure rebounders  was on 11/21/14, at Florida State (ND 74 - FSU 76) Garrick Sherman 10, Pat Connaughton 10 had two players with double-doubles  was on 11/28/15 vs. Chicago State (ND 75 - Duke 73) Jerian Grant (12) ps. 2-CSU 65). Price Atkins (11), Petro Had three players with double-doubles  was on 11/28/15 vs. Duke (ND 77 - Duke 73) Jerian Grant (12) ps. 12 assts), Pat Connaughton (13 pts, 12 rebs)* Had two 30-point scorers.  was on 11/28/15 vs. Villanova (ND 93 - Villanova 72) Ber Hansbrough - 30, Tim Abromatits - 30* Had two 30-point scorers.  was on 12/38/11 vs. Villanova (ND 93 - Villanova 72) Ber Hansbrough - 30, Tim Abromatits - 30* Had two 20-point scorers.  was on 12/38/15 vs. Wilchigan State (ND 79 - MSD 27 da) Jerian Grant - 27, Demetruis Jackson - 22* Had three 20-point scorers.  was on 12/38/15 vs. Wilchigan State (ND 79 - MSD 27 da) Jerian Grant - 27, Demetruis Jackson - 22* Had three 20-point scorers.  was on 3/38/10 vs. Syracuse (ND 89 - Syracuse 83) Russell Carter - 24, Luke Harangody 20, Colin Falls 23 Made 20 or more three-point field goals.  was on 3/26/10 ris state (ND 89 - Syracuse 83) Russell Carter - 24, Luke Harangody 20, Colin Falls 23 Made 20 or more three-point field goals in a half  was on 12/26/12 ris state flav (State 20 ps. 20 LGC). Which was on 12/26/12 ris state (ND 89 - Colon (State 20 ps. 20 LGC). Which was on 12/26/12 ris state (ND 89 - Colon (State 20 ps. 20 LGC). Which was on 12/26/12 ris state (ND 89 - Clause (ND 89 - Clemson 67)? Committed 20 turnovers or less  was on 12/26/12 ris state (ND 89 - Clause (ND 89 - Cla | Had z double-figure scorers                     | Donale Colson 10, Demethos Juckson 15, Zuch Auguste 14, Jenun Grunt 10, Steve Vasturia 10, V.J. Beachem 10                                    |
| Had two players with 10 or more assists  | Had two double-figure rebounders                | was on 1/21/14, at Florida State (ND 77 - FSU 1-6) Garriek Sherman 10. Pat Consultation to  |
| Had two players with double-doubles was on 12/861s ys. Duke (ND 7 - Duke 73) Jerian Grant (23 pts, 12 assts), Pat Connaughton (13 pts, 12 rebs)* Had two 30-point scorers was on 12/861s ys. Chicago State (ND 93 - Villanova  | Had two players with 10 or more assists         | was on 1/21/14 at 161100 state (ND /4-130 /0) dantk sherinan 12/1 at Collinaughton 10   |
| Had three players with double-doubles was on 12/6/12 vs. Chicago State (ND 2 - CSU 6s) Jenian Grant (22 pts, 10 assist), Enck Cooley (11 pts, 11 rebs)* Had two 20-point scorers was on 12/3/14, vs. Michigan State (ND 29 - MSU 98 ot) Jerian Grant - 27, Demetrius Jackson - 22* Had three 20-point scorers was on 12/3/14, vs. Michigan State (ND 29 - MSU 98 ot) Jerian Grant - 27, Demetrius Jackson - 12* Had three 20-point scorers was on 13/3/14, vs. Michigan State (ND 29 - MSU 98 ot) Jerian Grant - 27, Demetrius Jackson - 12* Made 20 three-point field goals was on 13/3/15, vs. Walke Forest - 11-26 (42, 39%) (ND 98 - WF.75)* Made 20 three-point field goals was on 12/3/15 vs. Villanova 2-02; 162, 25%) (ND 99 - VIllanova 2-02; 162, 25%) (ND 99 - VIllanova 100). Was on 11/26/12 first half vs. Chicago State - 10-16 (62, 3%) (ND 92 - CSU 65) * Committed 10 turnovers or less was on 11/26/12 first half vs. Chicago State - 10-16 (62, 3%) (ND 92 - CSU 65) * Committed 10 turnovers or less was on 12/3/15 - 4 turnovers vs. Clemson (ND 81 - Clemson 67) * Committed 20 turnovers vs. Villanova (ND 69 - Villanova 100) for 50 - Villanova (ND 69 - Villanova 100) for 50 - Villanova (ND 69 - Villanova 100) for 50 - Villanova (ND 69 - Villanova 100) for 50 - Villanova (ND 69 - Villanova 100) for 50 - Villanova (ND 69 - Cannisties 30 - Villanova (ND 69 - Villanova                         | Had two players with double-doubles             | was on 1/28/15 vs. Duke (ND 77 - Duke 72) Jerian Grant (22 pts. 12 assts) Pat Connaughton (12 pts. 12 tehs)*                                  |
| Had two 30-point scorers    Was on 12/8/11 vs. Villianova (ND 93 - Villanova (ND 93 - Diam Abromalitis - 30+ Add two 20-point scorers   Was on 13/8/14 vs. Michigan State (ND 79 - MSU 78 ot) Jerian Grant - 27, Demetrius Jackson - 22+ Had three 20-point scorers   Was on 13/8/14 vs. Michigan State (ND 79 - MSU 78 ot) Jerian Grant - 27, Demetrius Jackson - 22+ Had three 20-point scorers   Was on 3/8/07 vs. Syracuse (ND 89 - Syracuse 83) Russell Carter - 24, Luke Harangody (20, Colin Falls 23 Made 20 three-point field goals   Was on 13/2/151 vs. Villanova - 20-32 (62,5%) (ND 93 - Villanova 2)-34- Made 20 three-point field goals in a half   Was on 11/2/612 rist five. Chicago State - 10-16 (62,5%) (ND 93 - Villanova 2)- Was on 3/7/15 - 4 turnovers or less   Was on 3/7/15 - 4 turnovers vs. Clemson (ND 81 - Clemson 67)+ Committed a turnovers or less   Was on 11/2/612 - 3 turnovers vs. Clemson (ND 81 - Clemson 67)+ Committed 25 turnovers vs. Clemson (ND 81 - Clemson 67)+ Committed 25 turnovers vs. Clemson (ND 81 - Clemson 67)+ Committed 25 turnovers vs. Clemson (ND 81 - Clemson 67)+ Committed 25 turnovers vs. Clemson (ND 81 - Clemson 67)+ Committed 25 turnovers vs. Clemson (ND 81 - Clemson 67)+ Committed 25 turnovers vs. Clemson (ND 81 - Clemson 67)+ Committed 25 turnovers vs. Clemson (ND 81 - Clemson 67)+ Committed 25 turnovers vs. Clemson (ND 81 - Clemson 67)+ Committed 25 turnovers vs. Clemson (ND 81 - Clemson 67)+ Committed 25 turnovers vs. Clemson (ND 81 - Clemson 67)+ Committed 25 turnovers vs. Clemson (ND 81 - Clemson 67)+ Committed 25 turnovers vs. Clemson (ND 81 - Clemson 67)+ Committed 25 turnovers vs. Clemson (ND 81 - Clemson 67)+ Committed 25 turnovers vs. Clemson (ND 81 - Clemson 67)+ Committed 25 turnovers vs. Clemson (ND 81 - Clemson 67)+ Committed 25 turnovers vs. Clemson (ND 81 - Clemson 67)+ Committed 25 turnovers vs. Clemson (ND 81 - Clemson 67)+ Committed 25 turnovers vs. Clemson (ND 81 - Clemson 67)+ Committed vs. Clemson (ND 81 - Clemson 81 - Clems | Had three players with double-doubles was o     | n 11/36/12 vs. Chicago State (ND 02 - CSU 65) Jerian Grant (22 ots. 10 assts). Fric Atkins (12 ots. 11 assts). Jack Cooley (11 ots. 11 rebs)* |
| ## Had three 20-point scorers.  ## Was on 12/3/14, vs. Michigan State (ND 39 - Syracuse 83) Russell Carter 24, Luke Harangody 20, Colin Falls 23 ## Mad three 20-point feld goals.  ## Was on 12/3/15, vs. Wake Forest - 11-26 (42-3%) (ND 88 - WF 75)* ## Made 20 three-point field goals.  ## Was on 12/3/15, vs. Wake Forest - 11-26 (62-3%) (ND 88 - WF 75)* ## Made 20 three-point field goals in a half.  ## Was on 11/26/12 first half vs. Chicago State - 10-16 (62-5%) (ND 92 - CSU 65) * ## Committed to turnovers or less.  ## Was on 11/26/12 first half vs. Chicago State - 10-16 (62-5%) (ND 92 - CSU 65) * ## Committed to turnovers or less.  ## Was on 11/26/15 - 4 turnovers vs. Clemson (ND 81 - Clemson 67)* ## Committed 25 turnovers.  ## Was on 11/26/15 - 4 turnovers vs. Clemson (ND 81 - Clemson 67)* ## Committed 25 turnovers.  ## Was on 11/26/15 - 4 turnovers vs. Clemson (ND 81 - Clemson 67)* ## Committed 25 turnovers.  ## Was on 11/26/15 - 4 turnovers vs. Clemson (ND 81 - Clemson 67)* ## Committed 25 turnovers.  ## Was on 11/26/15 - 4 turnovers vs. Clemson (ND 81 - Clemson 67)* ## Committed 25 turnovers.  ## Was on 11/26/15 - 4 turnovers vs. Clemson (ND 81 - Clemson 67)* ## Was on 11/26/15 - 4 turnovers vs. Clemson (ND 81 - Clemson 67)* ## Was on 11/26/15 - 4 turnovers vs. Clemson (ND 81 - Clemson 67)* ## Was on 11/26/15 - 4 turnovers vs. Clemson (ND 81 - Clemson 67)* ## Was on 11/26/15 - 4 turnovers vs. Clemson (ND 81 - Clemson 67)* ## Was on 11/26/15 - 4 turnovers vs. Clemson (ND 81 - Clemson 67)* ## Was on 11/26/15 - 4 turnovers vs. Clemson (ND 81 - Clemson 67)* ## Was on 11/26/15 - 4 turnovers vs. Clemson (ND 81 - Clemson 67)* ## Was on 11/26/15 - Ferian Grant (25) vs. NC State (ND 81 - NC State 78 OT) ## Was on 11/26/15 - Luke Harangody (20) vs. Consistius (ND 81 - Canistius 81 OT)* ## Was on 11/26/15 - Luke Harangody (20) vs. Consistius (ND 81 - Canistius 81 OT)* ## Was on 11/26/15 - Luke Harangody (20) vs. Consistius (ND 81 - Clemson 67)* ## Was on 11/26/15 - Luke Harangody (20) vs. Consistius (ND 81 - Clemson 67) | Had two 30-point scorers                        | was on 2/28/11 vs. Villanova (ND 93 - Villanova 72) Ben Hansbrough - 30. Tim Abromaitis - 30*   |
| Had three 20-point scorers         was on 3/8/oy vs. Syracuse (ND 8g - Syracuse 83) RUSSES (Carter 24, Luke Haranggody 20, Colin Falls 23 was on 2/12/15 vs. Wake Forest - 11.26 (4,23%) (ND 88 - WF75)*           Made 2 o three-point field goals         was on 11/26/12 fish Vs. Chicago State - 0-16 (62,5%) (ND 93, Villanova 2)*           Made 2 o three-point field goals in a half         was on 11/26/12 fish Vs. Chicago State - 0-16 (62,5%) (ND 93, Villanova 12)*           Made 1 o three-point field goals in a half         was on 3/7/15 - 4 turnovers vs. Clemson (ND 84 - Clemson 67)*           Committed to turnovers or less         was on 3/7/15 - 4 turnovers vs. Clemson (MD 84 - Clemson 67)*           Committed a turnovers or less         was on 1/26/16 - 1 turnovers vs. Clemson (MD 84 - Clemson 67)*           Committed a turnovers or less         was on 1/26/16 - 1 turnovers vs. Clemson (MD 84 - Clemson 67)*           Committed a 5 turnovers         was on 1/26/16 - 1 turnovers vs. Clemson (MD 84 - Clemson 67)*           Committed a 5 turnovers         was on 1/26/16 - 1 turnovers vs. Clemson (MD 84 - Clemson 67)*           An Irish player had         was on 1/26/16 - 1 turnovers vs. Clemson (MD 84 - Clemson 67)*           An Irish player had         was on 1/26/16 - 1 turnovers vs. Clemson (MD 84 - Clemson 67)*           Apoints         was on 1/26/16 - 1 turnovers vs. Clemson (MD 84 - Clemson 84)*           Original Committed vs. MC 5 turnovers vs. No Control of the clemson 670 turnovers vs. No Control of turnovers vs. Clemson (MD 84 - Clemson 84)*   | Had two 20-point scorers                        | was on 12/3/14 vs. Michiaan State (ND 79 - MSU 78 ot) Jerian Grant - 27, Demetrius Jackson - 22*  |
| Made 10 or more three-point field goals       was on 1/2/145 ys. Wake Forest - 11-26 (22 394) (ND 88 - WF 75)*         Made 20 three-point field goals in a half       was on 11/2/11 rst half vs. Chicago State - 10-16 (62 5%) (ND 92 - CSU 65) *         Committed 10 turnovers or less       was on 3/7/15 - 4 turnovers vs. Clemson (7) B - Clemson 67)*         Committed 10 turnovers or less       was on 3/7/15 - 4 turnovers vs. Clemson (7) B - Clemson 67)*         Committed 25 turnovers       was on 1/2/8/00 - 25 turnovers vs. Villanova (ND 69 - Villanova 86)         Forced 25 turnovers       was on 1/2/8/00 - 25 turnovers vs. Villanova (ND 69 - Villanova 86)         Forced 25 turnovers       was on 1/2/15 - Jerian Grant (25) vs. NC State (ND 81 - NC State 78 07)         30+ points       was on 1/2/2/13 - Eric Atkins (30) vs. Canisius (ND 87 - Canisius 81 07)*         35+ points       was on 1/2/3/16 - Luke Harangody (27) vs. Cincinnati (ND 83 - Cincinnati 65)*         40+ points       was on 1/2/4/16 - Pat Connaughton (25) vs. Syracuse (5) 60 - 50 points         30+ points       was on 1/2/4/15 - Pat Connaughton (12) vs. Syracuse (ND 60 - 50 pracuse 65)*         40+ points       was on 1/2/4/15 - Pat Connaughton (12) vs. Syracuse (ND 60 - 50 pracuse 65)*         50+ points       was on 1/2/4/15 - Pat Connaughton (12) vs. Syracuse (ND 60 - 50 pracuse 65)*         40+ points       was on 1/2/4/15 - Pat Connaughton (12) vs. Syracuse (ND 60 - 50 pracuse 65)*         50+ points       was on 1/2/4/15  | Had three 20-point scorers                      | was on ٦/8/٥٦ vs. Syracuse (ND 89 - Syracuse 8٦) Russell Carter 24, Luke Harangody 20, Colin Falls 2٦   |
| Made 20 three-point field goals  | Made 10 or more three-point field goals         | was on 2/17/15 vs. Wake Forest - 11-26 (42.3%) (ND 88 - WF 75)*   |
| Committed a turnovers or less         was on 3/1/15 – 4 turnovers vs. Clemson (ND 81 - Clemson 67)*           Committed a turnovers or less         was on 3/1/15 – 4 turnovers vs. Clemson (ND 81 - Clemson 67)*           Committed a turnovers         was on 1/2/60 – 26 turnovers vs. New Hampshire (ND 95 - New Hampshire 53)           An Irish player had         was on 11/16/01 - 30 turnovers vs. New Hampshire (ND 95 - New Hampshire 53)           An Irish player had         was on 12/25/15 - Jerian Grant (25) vs. NC State (ND 81 - NC State 78 07)           30+ points         was on 12/29/13 - Eric Atkins (30) vs. Canisius (ND 87 - Canisius 81 071)*           40+ points         was on 1/2/16/10 - Luke Harangody (30) vs. Cincinnati (ND 83 - Cincinnati 65)*           40+ points         was on 1/2/16/10 - Luke Harangody (40) vs. Louisville (ND 87 - Canisius 81 071)*           50+ points         was on 1/2/16/10 - Luke Harangody (40) vs. Louisville (ND 87 - Canisiville (ND 67 - Syracuse (ND 60 - Syracuse 61)*           50 rebounds         was on 1/2/16/10 - Pat Connaughton (13) vs. Syracuse (ND 60 - Syracuse 61)*           40 rebounds         was on 1/2/16/15 - Pat Connaughton (13) pts. 15 pts (10) 12 - Vs. Syracuse (ND 60 - Syracuse 61)*           40 riple-double         was on 1/2/16/15 - Text Connaughton (13) pts. 15 pts (10) 12 - Vs. Syracuse (ND 60 - Syracuse 61)*           40 points and 10 rebounds         was on 1/2/16/15 - Text Connaughton (13) pts. 15 pts (10) pts. 15 pts.   | Made 20 three-point field goals                 |   |
| Committed 10 turnovers or less         was on 3/f/15 – 4 turnovers vs. Villanova (ND 69 - Villanova 86)           Forced 25 turnovers         was on 1/26/10 - 30 turnovers vs. New Hampshire (ND 95 - New Hampshire 53)           An Irish player had         was on 1/25/15 - Jerian Grant (25) vs. NC State (ND 81 - NC State 78 OT)           30+ Points         was on 1/26/13 - Eric Atkins (30) vs. Canisius (ND 87 - Canisius 81 OT)*           30+ Points         was on 1/2/10 - Luke Harangody (30) vs. Cincinnati (ND 87 - Canisius 81 OT)*           30+ Points         was on 1/2/10 - Luke Harangody (30) vs. Cusiville 10 NB 87 - Louisville 90           50+ Points         was on 1/2/86* Luke Harangody (30) vs. Louisville 10 NB 87 - Louisville 90           50+ Points         was on 1/2/4/15 - Pat Connaughton (15) vs. Syracuse (MD 86 - Syracuse 65)*           20 rebounds         was on 1/2/2/15 - Pat Connaughton (15) vs. Syracuse (MD 60 - Syracuse 65)*           20 rebounds         was on 1/2/2/16 - Luke Harangody (22) vs. Washington State (ND 41 - Washington State 61)           20 rebounds         was on 1/2/2/15 - Pat Connaughton (15) vs. Syracuse (ND 60 - Syracuse 65)*           20 points and 10 rebounds         was on 1/2/2/14 - Pat Connaughton (12 pts, 10 rebs) vs. Syracuse (ND 60 - Syracuse 65)*           20 points and 20 rebounds         was on 1/2/2/14 - Pat Connaughton (12 pts, 10 rebs) vs. Seton Hall (ND 76 - Sten Hal  | Made 10 three-point field goals in a half       | was on 11/26/12 first half vs. Chicago State - 10-16 (62.5%) (ND 92 - CSU 65) *   |
| Committed 25 turnovers   was on 12/8/00 - 26 turnovers vs. Villanova (ND 69 - Villanova 86) forced 25 turnovers vs. New Hampshire (ND 95 - New Hampshire 53)   | Committed 10 turnovers or less                  | was on 3/7/15 – 4 turnovers vs. Clemson (ND 81 - Clemson 67)*   |
| An Irish player had \$2+ points  | Committed 10 turnovers or less                  | was on 3/7/15 – 4 turnovers vs. Clemson (ND 81 - Clemson 67)*   |
| An Irish player had 25+ points   | Committed 25 turnovers                          | was on 2/8/00 - 26 turnovers vs. Villanova (ND 69 - Villanova 86)   |
| 25+ points   was on 1/25/25 - Jerian Grant (25) vs. NC State (ND 81 - NC State 78 07)  | Forced 25 turnovers                             | was on 11/16/01 - 30 turnovers vs. New Hampshire (ND 95 - New Hampshire 53)   |
| 25+ points   was on 1/25/15 - Jerian Grant (25) vs. NC State (ND 81 - NC State 78 07)  | An Irish player had                             |   |
| 30+ points   | 25+ noints                                      | was on 1/25/15 - Jerian Grant (25) vs. NC State (ND 81 - NC State 78 OT)  |
| 35 + points   was on 2/4/10 - Luke Harangody (20) vs. Cincinnati (RD 83 - Cincinnati (65)*   | 20+ points                                      | was on 12/20/20 - Eric Atking (20) vs. Canticing (ND 87 - Canticing 81 OT)*   |
| φο points         was on 2/28/08 - Luke Harangody (φο) vs. Louisville (ND 85 - Louisville 90)           50+ points         was on 3/3/71 - Austin Carr 52 vs. TCU (ND 102 - TCU 94,           15 or more rebounds         was on 3/22/08 - Luke Harangody (22) vs. Washington State (ND 60 - Syracuse 65)*           20 rebounds         was on 3/24/15 - Pat Connaughton (23 pts, 15 rebs) vs. Syracuse (ND 60 - Syracuse 65)*           20 rebounds         was on 1/24/15 - Pat Connaughton (23 pts, 15 rebs) vs. Syracuse (ND 60 - Syracuse 65)*           20 points and 10 rebounds         was on 1/22/14 - Pat Connaughton (22 pts, 15 rebs) vs. New Hampshire (ND 99 - New Hampshire 53)*           20 points and 20 rebounds         was on 1/2/2/14 - Pat Connaughton (22 pts, 20 rebs) vs. Northern Illinois (ND 91 - NIU 66)*           20 points and 20 rebounds         was on 1/8/01 - Troy Murphy (25 pts, 20 rebs) vs. Seton Hall (ND 76 - Seton Hall 78)           20 points and 20 rebounds         was on 1/8/15 - Jerian Grant (12 y pts, 10 assts) vs. Wake Forest (ND 88 - WF75)*           20 points and 20 rebounds         was on 1/2/15 - Jerian Grant (12 y pts, 10 assts) vs. Wake Forest (ND 88 - WF75)*           20 points and 20 rebounds         was on 1/2/15 - Jerian Grant (12 y pts, 10 assts) vs. Wake Forest (ND 88 - WF75)*           20 points and 20 rebounds         was on 1/2/14 - LaDontan Cornette (11) vs. Bestmont (ND 76 - Belmont 48)*#           20 points and 20 rebounds         was on 1/12/14 - LaDontan Henton (38), Providence (ND 74 - Providence 93)           25   | 2F+ noints                                      | was on 21/10 - 1 like Harangody (27) vs. Calinionati (ND 82 - Cincinnati 6c)*   |
| So + points  | 40+ points                                      | was on $2/28/08$ - Luke Harangody (27) S. Chichitati (ND 8c - Louisville 00)  |
| 15 or more rebounds  | 50+ points                                      |   |
| 20 rebounds was on 3/22/08 - Luke Harangody (22) vs. Washington State (ND 41 - Washington State (51) a double-double was on 12/4/15 - Patt Connaughton (32 pts, 15 rebs) vs. Syracuse (ND 60 - Syracuse 65)* a triple-double was on 11/16/o1 - Chris Thomas (24 pts, 11 ast, 11 steals) vs. New Hampshire (ND 99 - New Hampshire 33)* 20 points and 10 rebounds was on 12/22/14 - Patt Connaughton (22 pts, 10 rebs) vs. Seton Hall (ND 76 - Seton Hall (ND 77 | 15 or more rebounds                             | was on 2/24/15 - Pat Connaughton (15) vs. Syracuse (ND 60 - Syracuse 65)  |
| a double-double was on 11/15/01 - Chris Thomas (24 pts, 13 rebs) vs. Syracuse (ND 60 - Syracuse 65)* a triple-double was on 11/16/01 - Chris Thomas (24 pts, 11 steals) vs. New Hampshire (ND 99 - New Hampshire 53)* 20 points and 10 rebounds was on 12/21/14 - Pat Connaughton (21 pts, 10 rebs) vs. Northern Illinois (ND 91 - NIU 66)* 20 points and 20 rebounds was on 1/8/01 - Troy Murphy (25 pts, 20 rebs) vs. Seton Hall (ND 76 - Seton Hall 78) 20 points and 10 assists was on 1/8/01 - Troy Murphy (25 pts, 20 rebs) vs. Seton Hall (ND 76 - Seton Hall 78) 20 points and 10 assists was on 1/21/15 - Jerian Grant (12 pts, 10 assts) vs. Wake Forest (ND 88 - WF 75)* 20 assists was on 1/17/02 - Jordan Cornette (11) vs. Boston College (ND 87 - BC 70) 21 blocks was on 11/16/01 - Chris Thomas (11) vs. New Hampshire (ND 99, New Hampshire 53)* 25 points was on 11/16/01 - Chris Thomas (11) vs. New Hampshire (ND 99, New Hampshire 53)* 26 points was on 11/23/14 - LaDontae Henton (38), Providence (ND 74 - Providence 75) 27 points was on 11/23/14 - LaDontae Henton (38), Providence (ND 74 - Providence 75) 28 points was on 11/23/14 - LaDontae Henton (38), Providence (ND 74 - Providence 75) 29 points was on 12/23/11 - Marshon Brooks (52), Providence (ND 94 - Providence 93) 20 rebounds was on 1/23/11 - Marshon Brooks (52), Providence (ND 94 - Providence 93) 21 rebounds was on 1/23/11 - Marshon Brooks (52), Providence (ND 94 - Providence 93) 21 rebounds was on 1/23/10 - DeJuan Blair (22), Pittsburgh (ND 80 - Pittsburgh 93) 22 rebounds was on 1/31/09 - DeJuan Blair (22), Pittsburgh (ND 80 - Pittsburgh 93) 23 triple-double was on 1/31/05 - Janen Blossomgame (22 pts, 10 rebs), Clemson (ND 81 - Clemson 67)* 24 triple-double was on 1/31/15 - James Robinson (10), James Robinson, Pittsburgh (ND 80 - Pittsburgh 96) 24 os os teals was on 1/31/15 - James Robinson (10), James Robinson (11), Temple (ND 67) - Connecticut (ND 73 - Connecticut (ND 74 - Connecticut (ND 74 - Conn   | 20 rebounds                                     | was on 3/22/08 - Luke Harangody (22) vs. Washington State (ND 41 - Washington State 61)   |
| a triple-double  | a double-double                                 |   |
| 20 points and 10 rebounds         .was on 12/22/14 - Pat Connaughton (21 pts, 10 rebs) vs. Northern Illinois (ND 91 - NIU 66)*           20 points and 20 rebounds         .was on 1/8/o1 - Troy Murphy (25 pts, 20 rebs) vs. Seton Hall (ND 76 - Seton Hall 78)           20 points and 10 assists         .was on 2/17/15 - Jerian Grant (24 pts, 10 assts) vs. Wake Forest (ND 88 - WF 75)*           10 assists         .was on 1/17/02 - Jordan Cornette (11) vs. Belmont (ND 76 - Belmont 48)**           10 steals         .was on 11/16/o1 - Chris Thomas (11) vs. New Hampshire (ND 99, New Hampshire 53)**           An opposing player had         .was on 1/1/23/14 - LaDontae Henton (38), Providence (ND 74 - Providence 75)           30+ points         .was on 11/23/14 - LaDontae Henton (38), Providence (ND 74 - Providence 75)           30+ points         .was on 11/23/14 - LaDontae Henton (38), Providence (ND 74 - Providence 75)           30+ points         .was on 11/23/14 - LaDontae Henton (38), Providence (ND 74 - Providence 75)           30+ points         .was on 12/23/11 - Marshon Brooks (52), Providence (ND 94 - Providence 93)           50+ points         .was on 1/23/11 - Marshon Brooks (52), Providence (ND 94 - Providence 93)           15 rebounds         .was on 1/28/15 - Jahlil Okafor (17), Duke (ND 77 - Duke 73)*           20 rebounds         .was on 1/31/09 - DeJuan Blair (22), Pittsburgh (ND 80 - Pittsburgh 93)           20 points and 10 rebounds         .was on 1/31/15 - Jaron Blossomgame (22 pts, 10 rebs), Clemson (ND 81 - Clemson   | a triple-double                                 | was on 11/16/01 - Chris Thomas (24 pts, 11 ast, 11 steals) vs. New Hampshire (ND 99 - New Hampshire 53)*                                      |
| 20 points and 20 rebounds.  20 points and 10 assists.  20 points and 10 assists.  20 points and 10 assists.  21 perian Grant (24 pts, 10 assts) vs. Wake Forest (ND 88 - WF75)*  10 assists.  22 was on 2/21/15 - Jerian Grant (21) vs. Boston College (ND 87 - BC 79)*  10 blocks.  25 points.  26 was on 11/16/01 - Chris Thomas (11) vs. New Hampshire (ND 99, New Hampshire 53)*#  An opposing player had  25 points.  26 was on 11/23/14 - LaDontae Henton (38), Providence (ND 74 - Providence 75)*  37 points.  38 was on 11/23/14 - LaDontae Henton (38), Providence (ND 74 - Providence 75)*  40 points.  40 points.  40 was on 11/23/11 - Marshon Brooks (52), Providence (ND 94 - Providence 93)*  50 points.  50 rebounds.  20 rebounds.  21 rebounds.  22 was on 1/23/19 - Delyuan Blair (22), Pittsburgh (ND 80 - Pittsburgh 93)*  23 a double-double.  24 was on 1/21/15 - Jaron Blossomgame (22 pts, 10 rebs), Clemson (ND 81 - Clemson 67)*  25 a triple-double.  26 was on 1/31/15 - Jaron Blossomgame (20 pts, 10 rebs), Clemson (ND 80 - Pittsburgh 93)*  26 points and 10 rebounds.  27 was on 1/31/15 - Jaron Blossomgame (22 pts, 10 rebs), Pittsburgh (ND 80 - Pittsburgh 93)*  28 a was on 1/31/15 - Jaron Blossomgame (22 pts, 10 rebs), Pittsburgh (ND 80 - Pittsburgh 93)*  28 was on 1/31/15 - Jaron Blossomgame (20 pts, 10 rebs), Pittsburgh (ND 80 - Pittsburgh 93)*  28 was on 1/31/15 - Jaron Blossomgame (20 pts, 10 rebs), Pittsburgh (ND 80 - Pittsburgh 93)*  29 points and 10 rebounds.  20 points and 20 rebounds.  20 points and 20 rebounds.  20 was on 1/31/15 - Jarone Robinson, Pittsburgh (ND 72 - Pittsburgh 76)*  20 steals.  20 steals.  20 was on 1/39/89 - Mark Macon (11), Temple (ND 64 - Temple 60)*   | 20 points and 10 rebounds                       | was on 12/22/14 - Pat Connaughton (21 pts, 10 rebs) vs. Northern Illinois (ND 91 - NIU 66)*   |
| 10 assists   | 20 points and 20 rebounds                       | was on 1/8/01 - Troy Mūrphy (25 pts, 20 rebs) vs. Seton Hall (ND 76 - Seton Hall 78)  |
| no blocks was on 1/17/02 - Jordan Cornette (11) vs. Belmont (ND 76 - Belmont 48)*#  10 steals was on 11/16/o1 - Chris Thomas (11) vs. New Hampshire (ND 99, New Hampshire 53)*#  An opposing player had was on 2/17/15 - Devin Thomas (26), Wake Forest (ND 88 - WF 75)*  30 + points was on 11/23/14 - LaDontae Henton (38), Providence (ND 74 - Providence 75)  35 + points was on 11/23/14 - LaDontae Henton (38), Providence (ND 74 - Providence 75)  40 + points was on 1/23/14 - LaDontae Henton (38), Providence (ND 74 - Providence 75)  40 + points was on 2/23/11 - Marshon Brooks (52), Providence (ND 94 - Providence 93)  15 rebounds was on 1/28/15 - Jahlil Okafor (17), Duke (ND 77 - Duke 73)*  20 rebounds was on 1/28/15 - Jaron Blossomgame (22 pts, 10 rebs), Clemson (ND 81 - Clemson 67)*  21 triple-double was on 3/7/15 - Jaron Blossomgame (22 pts, 10 rebs), Clemson (ND 81 - Clemson 67)*  22 points and 10 rebounds was on 1/31/09 - DeJuan Blair (23), Pittsburgh (ND 80 - Pittsburgh 93)  23 triple-double was on 3/7/15 - Jaron Blossomgame (22 pts, 10 rebs), Clemson (ND 81 - Clemson 67)*  24 triple-double was on 1/31/09 - DeJuan Blair (23) pts., 22 rebs.), Pittsburgh (ND 80 - Pittsburgh 93)  25 points and 10 rebounds was on 1/31/09 - DeJuan Blair (23) pts., 22 rebs.), Pittsburgh (ND 80 - Pittsburgh 93)  26 points and 20 rebounds was on 1/31/09 - DeJuan Blair (23) pts., 22 rebs.), Pittsburgh (ND 73 - Connecticut 75 - OT)  27 points and 29 rebounds was on 1/31/09 - DeJuan Blair (23) pts., 22 rebs.), Pittsburgh (ND 73 - Connecticut 75 - OT)  28 was on 1/31/09 - DeJuan Blair (23) pts., 22 rebs.), Pittsburgh (ND 73 - Connecticut 75 - OT)  29 points and 20 rebounds was on 1/31/15 - James Robinson, Pittsburgh (ND 73 - Connecticut 67)*  29 to steals was on 1/29/89 - Mark Macon (11), Temple (ND 74 - Temple 60)*  | 20 points and 10 assists                        | was on 2/17/15 - Jerian Grant (24 pts, 10 assts) vs. Wake Forest (ND 88 - WF 75)*   |
| An opposing player had  25+ points   | 10 assists                                      | was on 2/21/15 - Jerian Grant (11) vs. Boston College (ND 87 - BC 70)   |
| An opposing player had  25+ points   | 10 DIOCKS                                       |   |
| 25+ points   | 10 S(EalS                                       | was on 11/10/01 - Chris I nomas (11) vs. New Hampshire (ND 99, New Hampshire 53)*#  |
| 25+ points   | An appacing player had                          |   |
| 30+ points   | An opposing player ridu                         | was on 3/17/17 - Devin Thomas (36) Wake Forest (ND 90 WE selt   |
| 35+ points   | 20+ noints                                      | was on 11/33/1. L. In Onorae Henton (3R) Providence 1. Providence 2. (ND 2: _ Providence 2.   |
| 40+ points   |   |   |
| 50+ points   | 40+ points                                      | was on 2/23/11 - Marshon Brooks (52). Providence (ND 94 - Providence 93)  |
| 15 rebounds  | 50+ points                                      | was on 2/23/11 - Marshon Brooks (52). Providence (ND 94 - Providence 93)  |
| 20 rebounds  | 15 rebounds                                     | was on 1/28/15 - Jahlil Okafor (17), Duke (ND 77 - Duke 73)*  |
| a double-double  | 20 rebounds                                     | was on 1/31/09 - DeJuan Blair (22), Pittsburgh (ND 80 - Pittsburgh 93)  |
| a triple-double  | a double-double                                 | was on 3/7/15 - Jaron Blossomgame (22 pts, 10 rebs), Clemson (ND 81 - Clemson 67)*  |
| 20 points and 10 rebounds was on 3/7/15 - Jaron Blossomgame (22 pts, 10 rebs), Clemson (ND 81 - Clemson 67)* 20 points and 20 rebounds was on 1/31/09 - DeJuan Blair (23 pts., 22 rebs.), Pittsburgh (ND 80 - Pittsburgh 93) 10 assists was on 1/31/15 - James Robinson (10), James Robinson, Pittsburgh (ND 72, Pittsburgh 76) 10 blocks was on 1/5/08 - Hasheem Thabeet (10), Connecticut (ND 73 - Connecticut 67)* 10 steals was on 1/29/89 - Mark Macon (11), Temple (ND 64 - Temple 60)*  | a triple-double                                 | was on 2/21/06 - Marcus Williams (18 pts, 10 rebs, 13 asts) Connecticut (ND 74 - Connecticut 75 - OT)   |
| 20 points and 20 rebounds  | 20 points and 10 rebounds                       | was on 3/7/15 - Jaron Blossomgame (22 pts, 10 rebs), Clemson (ND 81 - Clemson 67)*  |
| 10 assists   | 20 points and 20 rebounds                       |   |
| 10 blocks  | 10 assists                                      | was on 1/31/15 - James Robinson (10), James Robinson, Pittsburgh (ND 72, Pittsburgh 76)   |
| 10 steals  |   |   |
| *Indicates Notre Dame home game; #school record; @Purcell Pavilion record; <b>bold italics</b> indicates result from this season   | 10 steals                                       | was on 1/29/89 - Mark Macon (11), Temple (ND 64 - Temple 60)*   |
|  | tindicates Natus Dansa banca ganca Hashaal rass | ord. @Purcell Pavilion record: <b>hold italics</b> indicates result from this season  |






## The Last Time In An ACC Game ...

| Notre Dame recorded a                     |   |
|---|---|
| 20-Point win                              | was on 1/22/15 - Notre Dame 85, Virginia Tech 60 (25 points)  |
| 30-Point win                              | Never   |
| 40-Point win                              | Never   |
|   | Never   |
|   | was on 2/7/15 - ND 6o, Duke 9o (3o points)  |
| 30 1 Onic (033                            |   |
| Notre Dame shot                           |   |
|   | was an alasta. GG all (as sa) vs. Baston Callaga (ND 9s. BC sa)   |
|   |   |
| 65% on FGs                                |   |
| 90% on F1s                                | was on 2/17/15 - 96.4% (27-28) vs. Wake Forest (ND 88 - WF 75)*   |
|   |   |
| Notre Dame                                |   |
| Won 10 games in a row                     | Nevei   |
| Won 15 games in a row                     | Nevei   |
| Won 20 games in a row                     | Neve  |
| Lost rames in a row                       | Nevel Nevel   |
| Scored 100 points                         | Nevel   |
|   |   |
|   | Neve  |
| - Scored 100 points at a neutral site     | Neve  |
| - Scored 100 points and lost              | Neve  |
|   | Neve  |
| Scored less than 50 points                | was on 2/22/14 at Virginia (ND 49, Virginia 70)   |
| Allowed less than 50 points               | Neve  |
| Played an Overtime Game                   | was on 1/25/15 vs. NC State (ND 81 - NC State 78,   |
| - Played in a Multi-Overtime Game         |   |
| Won on a "last second" shot               | was on 2/1/14 vs. Boston College (ND 76 - BC 73 OT - Eric Atkins three-pointer 00:01)*                            |
| Had E double-figure scorers               |   |
| Thun 5 aboute-jigore scorers              | Bonzie Colson 16, Demetrius Jackson 15, Zach Auguste 14, Jerian Grant 10, Steve Vasturia 10, V.J. Beachem 10      |
| Had C double from conver                  | was on 2/21/15 vs. Boston College (ND 87 – BC 70)   |
| наа в аоиоге-jigure scorers               | was on 2/21/15 vs. Boston College (ND 87 – BC 70)   |
|   | Bonzie Colson 16, Demetrius Jackson 15, Zach Auguste 14, Jerian Grant 10, Steve Vasturia 10, V.J. Beachem 10      |
| Had 7 double-figure scorers               | Never<br>   |
| Had two double-figure rebounders          |   |
| Had two players with 10 or more assists   | Nevei   |
| Had two players with double-doubles       | was on 1/28/15 vs. Duke (ND 77 - Duke 73) Jerian Grant (23 pts, 12 assts), Pat Connaughton (13 pts, 12 rebs)*Neve |
| Had three players with double-doubles     | Neve  |
| Had two 30-point scorers                  | Nevei   |
| Had two 20-point scorers                  | was on 1/21/14 at Florida State (ND 74 - FSU 76) Eric Atkins - 24, Garrick Sherman - 21                           |
| Had three 20-point scorers                | Never   |
| Made 10 or more three-point field goals   | was on 2/17/15 vs. Wake Forest - 11-26 (42.3%) (ND 88 - WF 75)*   |
| Made so three point feld soals            | was on 2/1//15 vs. wake roiest - 11-20 (42.370) (ND 00 - Wr/5).   |
| Made 20 tillee-poliit field goals         | Nevei   |
| Made 10 three-point field goals in a hair | Nevel   |
| Committed 10 turnovers or less            | was on 3/7/15 – 4 turnovers vs. Clemson (ND 81 - Clemson 67)*   |
|   | was on 3/7/15 – 4 turnovers vs. Clemson (ND 81 - Clemson 67)  |
| Committed 25 turnovers                    | Nevei   |
| Forced 25 turnovers                       | Nevei   |
|   |   |
| An Irish player had                       |   |
| 25+ points                                | was on 1/25/15 - Jerian Grant (25) vs. NC State (ND 81 - NC State 78 OT,  |
| 30+ points                                | Nevei   |
| 2E+ noints                                | Nevei   |
|   | Nevel   |
|   | Nevel Nevel   |
| 35 or more rehounds                       | was on 2/24/15 - Pat Connaughton (15) vs. Syracuse (ND 60 - Syracuse 65)*   |
| 15 or more repoulius                      | was oil 2/24/15 - Fut Collitaryllion (15) vs. Syracuse (ND 60 - Syracuse 65)                                      |
| 20 180001105                              | Nevel   |
|   | was on 2/24/15 - Pat Connaughton (13 pts, 15 rebs) vs. Syracuse (ND 60 - Syracuse 65)                             |
| a tripie-double                           | Neve  |
| 20 points and 10 rebounds                 | was on 1/21/14 - Garrick Sherman (21 pts, 10 rebs) at Florida State (ND 74 - FSU 76;                              |
| 20 points and 20 rebounds                 | Neve  |
| 20 points and 10 assists                  |   |
|   | was on 2/21/15 - Jerian Grant (11) vs. Boston College (ND 87 - BĆ 70,   |
|   | Neve  |
|   | Neve  |
| 20 3000.3                                 |   |
| An opposing player had                    |   |
|   | was on 2/17/15 - DevinThomas (26), Wake Forest (ND 88 - WF 75)  |
| 25+ points                                | was on 2/11/14 - K.J. McDaniels (30), Clemson (ND 68 - Clemson 64 - 201)  |
| 30+ hours                                 |   |
|   | Nevel   |
|   | Neve  |
|   | Nevel Nevel   |
|   | was on 1/28/15 - Jahlil Okafor (17), Duke (ND 77 - Duke 73)   |
| 20 rebounds                               | Neve  |
| a double-double                           | was on 3/7/15 - Jaron Blossomgame (22 pts, 10 rebs), Clemson (ND 81 - Clemson 67)،                                |
| a triple-double                           | Neve  |
| 20 points and 10 rehounds                 | was on 3/7/15 - Jaron Blossomgame (22 pts, 10 rebs), Clemson (ND 81 - Clemson 67)                                 |
|   | Never   |
|   | was on 1/31/15 - James Robinson (10), James Robinson, Pittsburgh (ND 72, Pittsburgh 76)                           |
|   |   |
|   |   |
| TO 21'Ca12                                | Never   |

<sup>\* -</sup> indicates Notre Dame home game







## 1 Austin Torres

Sophomore Forward 6-7 • 228 Granger, Ind. Penn

### Season & Career Bests

Points

Season 11 vs. Purdue (12/20/14) Career 11 vs. Purdue (12/20/14)

Rebounds

Season 6 vs. Wake Forest (2/17/15) Career 6 vs. Wake Forest (2/17/15)

Assists

Season 1 on four occasions Career 1 on four occasions

Steals

Season 2 vs. Wake Forest (2/17/15) Career 2 vs. Wake Forest (2/17/15)

Blocks Season --Career -- Field Goals Made

Season 4 vs. Purdue (12/20/14) Career 4 vs. Purdue (12/20/14)

3-Point Field Goals Made Season --

Career -

Free Throws Made

Season 3 vs. Purdue (12/20/14) Career 3 vs. Purude (12/20/14)

Minutes

Season 19 vs. Michigan State (12/3/14) Career 19 vs. Michigan State (12/3/14)

#### Games With

|                      | Season | Career |
|----------------------|--------|--------|
| Double Figure Points | 1      | 1      |
| 20-Plus Points       |        |        |
| 30-Plus Points       | 0      | 0      |
| 10-Plus Rebounds     | 0      | 0      |
| 10-Plus Assists      | 0      | 0      |
| Double-Double        | 0      | 0      |

#### **Notables**

2014-15: Played a career-high 19 minutes versus Michigan State (Dec. 3) ... scored a career-high 11 points versus Purdue (Dec. 20) ... grabbed a career high six rebounds versus Wake Forest (Feb. 17).

PERSONAL: Full name is Austin Michael Torres ... born in South Bend, Indiana ... son of Rick and Brenda Torres ... mother Brenda is a Notre Dame graduate and played soccer for the Fighting Irish women's soccer team (1990-93) ... grandfather Bernie Gorski attended Notre Dame ... oldest of three children ... has a younger brother Anthony and younger sister Alyssa ... enrolled in the Mendoza College of Business.

## 2014-15 Game-By-Game

|                     | MIN | FG-A | 3P-A | FT-A       | O-D-T | AST | PF | BLK | ST | PTS |
|---------------------|-----|------|------|------------|-------|-----|----|-----|----|-----|
| BINGHAMTON          | 5   | 1-1  | 0-0  | 0-0        | 0-1-1 | 0   | 0  | 0   | 0  | 2   |
| NAVY                | 4   | 0-0  | 0-0  | 0-0        | 0-0-0 | 0   | 0  | 0   | 0  | 0   |
| COPPIN STATE        | 6   | 1-2  | 0-0  | 2-2        | 2-2-4 | 1   | 1  | 0   | 0  | 4   |
| vs. UMass           |     |      | D    | id Not Pl  | ay    |     |    |     |    |     |
| vs. Providence      |     |      | D    | id Not Pl  | ay    |     |    |     |    |     |
| GRAMBLING STATE     | 4   | 0-0  | 0-0  | 0-0        | 0-0-0 | 0   | 1  | 0   | 0  | 0   |
| CHICAGO STATE       | 11  | 1-2  | 0-0  | 0-0        | 0-0-0 | 0   | 1  | 0   | 1  | 2   |
| MICHIGAN STATE      | 19  | 1-1  | 0-0  | 0-0        | 1-3-4 | 0   | 0  | 0   | 0  | 2   |
| FAIRLEIGH DICKINSON | 1 7 | 1-1  | 0-0  | 0-0        | 1-4-5 | 0   | 0  | 0   | 0  | 2   |
| MOUNT ST. MARY'S    | 18  | 1-2  | 0-0  | 0-0        | 2-1-3 | 1   | 0  | 0   | 0  | 2   |
| FLORIDA STATE       | 7   | 2-3  | 0-0  | 0-0        | 0-2-2 | 0   | 0  | 0   | 0  | 4   |
| vs. Purdue          | 13  | 4-6  | 0-0  | 3-4        | 3-1-4 | 0   | 2  | 0   | 0  | 11  |
| NORTHERN ILLINOIS   | 13  | 2-2  | 0-0  | 0-0        | 1-3-4 | 0   | 2  | 0   | 0  | 4   |
| HARTFORD            | 11  | 1-2  | 0-0  | 1-1        | 2-2-4 | 0   | 0  | 0   | 0  | 3   |
| GEORGIATECH         | 12  | 2-2  | 0-0  | 0-0        | 0-0-0 | 1   | 2  | 0   | 0  | 4   |
| at North Carolina   | 3   | 0-0  | 0-0  | 0-0        | 0-0-0 | 0   | 0  | 0   | 0  | 0   |
| VIRGINIA            | 4   | 0-1  | 0-0  | 0-0        | 0-1-1 | 0   | 1  | 0   | 0  | 0   |
| at Georgia Tech     | 11  | 0-1  | 0-0  | 0-0        | 0-1-1 | 0   | 4  | 0   | 0  | 0   |
| MIAMI               | 2   | 0-0  | 0-0  | 0-0        | 0-0-0 | 0   | 0  | 0   | 0  | 0   |
| at Virginia Tech    | 3   | 2-2  | 0-0  | 0-0        | 0-0-0 | 1   | 0  | 0   | 0  | 4   |
| at NC State         |     |      | D    | id Not Pl  | ay    |     |    |     |    |     |
| DUKE                | 1   | 0-0  | 0-0  | 0-0        | 0-0-0 | 0   | 0  | 0   | 0  | 0   |
| at Pittsburgh       |     |      | D    | id Not Pl  | ay    |     |    |     |    |     |
| BOSTON COLLEGE      |     |      |      | oid Not Pl | ay    |     |    |     |    |     |
| at Duke             | 10  | 1-1  | 0-0  | 0-2        | 1-0-1 | 0   | 0  | 0   | 0  | 0   |
| at Clemson          | 3   | 0-0  | 0-0  | 0-0        | 1-0-1 | 0   | 1  | 0   | 0  | 0   |
| WAKE FOREST         | 13  | 2-4  | 0-0  | 1-1        | 3-3-6 | 0   | 2  | 0   | 2  | 5   |
| at Boston College   | 1   | 0-0  | 0-0  | 0-0        | 0-0-0 | 0   | 0  | 0   | 0  | 0   |
| SYRACUSE            |     |      | D    | id Not Pl  | ay    |     |    |     |    |     |
| at Louisville       | 3   | 1-1  | 0-0  | 0-0        | 0-0-0 | 0   | 0  | 0   | 0  | 2   |
| CLEMSON             | 2   | 0-0  | 0-0  | 0-0        | 0-1-1 | 0   | 0  | 0   | 0  | 0   |
| 1                   |     |      |      |            |       |     |    |     |    |     |

\* - indicates game started

|         |       |     |     |       |      |       | Ca   | reer St     | tatist | tics     |     |       |     |    |     |     |     |     |
|---------|-------|-----|-----|-------|------|-------|------|-------------|--------|----------|-----|-------|-----|----|-----|-----|-----|-----|
| Season  | GP-GS | Min | Avg | FG-A  | Pct  | 3FG-A | Pct  | FT-A        | Pct    | O-D-TOT  | Avg | PF-FO | Ast | TO | Blk | Stl | Pts | Avg |
| 2013-14 |       |     |     |       |      |       |      | Did Not Pla | ıy     |          |     |       |     |    |     |     |     |     |
| 2014-15 | 25-0  | 186 | 7.4 | 23-34 | .676 | 0-0   | .000 | 7-10        | .700   | 17-27-44 | 1.8 | 20-0  | 3   | 6  | 0   | 3   | 53  | 2.1 |
| TOTAL   | 25-0  | 186 | 7.4 | 23-34 | .676 | 0-0   | .000 | 7-10        | .700   | 17-27-44 | 1.8 | 20-0  | 3   | 6  | 0   | 3   | 53  | 2.1 |
|         |       |     |     |       |      |       |      |             |        |          |     |       |     |    |     |     |     |     |

## Career Conference Statistics

| Season  | GP-GS | Min | Avg | FG-A  | Pct  | 3FG-A | Pct  | FT-A        | Pct  | O-D-TOT | Avg | PF-FO | Ast | TO | Blk | Stl | Pts | Avg |
|---------|-------|-----|-----|-------|------|-------|------|-------------|------|---------|-----|-------|-----|----|-----|-----|-----|-----|
| 2013-14 |       |     |     |       |      |       |      | Did Not Pla | ıy   |         |     |       |     |    |     |     |     |     |
| 2014-15 | 14-0  | 75  | 5.4 | 10-15 | .667 | 0-0   | .000 | 1-3         | -333 | 5-8-13  | 0.9 | 13-0  | 2   | 0  | 0   | 2   | 21  | 1.5 |
| TOTAL   | 14-0  | 75  | 5-4 | 10-15 | .667 | 0-0   | .000 | 1-3         | -333 | 5-8-13  | 0.9 | 13-0  | 2   | 0  | 0   | 2   | 21  | 1.5 |







# 3 V.J. Beachem

Sophomore
Forward
6-8 • 200
Fort Wayne, Ind.
New Haven

## **Season & Career Bests**

Points

Season 19 vs. Coppin State (11/19/14) Career 19 vs. Coppin State (11/19/14)

Rebounds

Season 4 vs. Virginia (1/10/15) 4 vs. Miami (1/17/15) 4 vs. NC State (1/25/15) Career 4 on four occasions

Assists

Season 2 on three occasions Career 2 on five occasions

Steals

Season 2 vs. Navy (11/16/14) 2 vs. Wake Forest (2/17/15)

Career 2 on three occasions

Blocks

Season 1 on four occasions Career 1 on six occasions

Field Goals Made

Season 7 vs. Coppin State (11/19/14) Career 7 vs. Coppin State (11/19/14)

3-Point Field Goals Made

Season 5 vs. Coppin State (11/19/14) Career 5 vs. Coppin State (11/19/14)

Free Throws Made

Season 3 vs. Pittsburgh (1/31/15) Career 3 vs. Pittsburgh (1/31/15)

Minutes

Season 31 vs. Miami (1/17/15) Career 31 vs. Miami (1/17/15)

#### **Games With**

|                      | Season | Career |
|----------------------|--------|--------|
| Double Figure Points | 9      | 11     |
| 20-Plus Points       | 0      | 0      |
| 30-Plus Points       |        |        |
| 10-Plus Rebounds     |        |        |
| 10-Plus Assists      |        |        |
| Double-Double        |        |        |

#### **Notables**

2014-15: Scored a career-high 19 points versus Coppin State (Nov. 19).

**PERSONAL:** Full name is Victor Eric Beachem ... born in Fort Wayne, Indiana ... the only child of Victor and Berdonna Beachem ... member of Notre Dame Student-Athlete Advisory Council ... enrolled in the Mendoza College of Business.

## 2014-15 Game-By-Game

|   | MIN | FG-A | зР-А | FT-A | O-D-T      | AST      | PF | BLK | ST | PTS |  |  |  |
|---|-----|------|------|------|------------|----------|----|-----|----|-----|--|--|--|
| BINGHAMTON                                | 18  | 2-4  | 2-3  | 0-0  | 0-1-1      | 0        | 2  | 0   | 0  | 6   |  |  |  |
| NAVY                                      | 20  | 3-6  | 2-5  | 2-2  | 0-2-2      | 2        | 1  | 1   | 2  | 10  |  |  |  |
| COPPIN STATE                              | 18  | 7-9  | 5-6  | 0-0  | 0-2-2      | 0        | 1  | 1   | 0  | 19  |  |  |  |
| vs. UMass                                 | 12  | 1-3  | 1-2  | 0-0  | 0-0-0      | 0        | 3  | 0   | 0  | 3   |  |  |  |
| vs. Providence                            | 8   | 1-3  | 0-2  | 0-0  | 0-0-0      | 0        | 1  | 0   | 0  | 2   |  |  |  |
| GRAMBLING STATE                           | 18  | 2-5  | 2-5  | 2-2  | 1-2-3      | 1        | 0  | 0   | 0  | 8   |  |  |  |
| CHICAGO STATE                             | 18  | 4-5  | 3-4  | 0-0  | 1-1-2      | 1        | 1  | 0   | 1  | 11  |  |  |  |
| MICHIGAN STATE                            |     |      |      | Did  | Not Play – | - Injury |    |     |    |     |  |  |  |
| FAIRLEIGH DICKINSON Did Not Play — Injury |     |      |      |      |            |          |    |     |    |     |  |  |  |
| MOUNT ST. MARY'S Did Not Play — Injury    |     |      |      |      |            |          |    |     |    |     |  |  |  |
| FLORIDA STATE                             |     |      |      | Did  | Not Play – | - Injury |    |     |    |     |  |  |  |
| vs. Purdue                                |     |      |      |      |            |          |    |     |    |     |  |  |  |
| NORTHERN ILLINOIS                         | 11  | 2-4  | 2-3  | 2-2  | 0-1-1      | 0        | 0  | 0   | 0  | 8   |  |  |  |
| HARTFORD                                  | 16  | 3-7  | 0-4  | 0-0  | 0-1-1      | 0        | 1  | 0   | 0  | 6   |  |  |  |
| GEORGIA TECH                              | 10  | 1-2  | 0-0  | 0-0  | 0-1-1      | 0        | 1  | 0   | 0  | 2   |  |  |  |
| at North Carolina                         | 17  | 3-4  | 3-4  | 0-0  | 0-1-1      | 0        | 3  | 0   | 0  | 9   |  |  |  |
| VIRGINIA                                  | 21  | 4-9  | 3-6  | 1-2  | 3-1-4      | 0        | 1  | 0   | 1  | 12  |  |  |  |
| at Georgia Tech                           | 20  | 3-5  | 3-5  | 1-2  | 0-1-1      | 1        | 1  | 0   | 1  | 10  |  |  |  |
| MIAMI                                     | 31  | 5-11 | 3-7  | 0-0  | 0-2-2      | 1        | 0  | 1   | 0  | 13  |  |  |  |
| at Virginia Tech                          | 25  | 0-10 | 0-7  | 0-0  | 1-2-3      | 0        | 0  | 1   | 0  | 0   |  |  |  |
| at NC State                               | 20  | 4-8  | 2-6  | 1-2  | 1-3-4      | 0        | 1  | 1   | 0  | 11  |  |  |  |
| DUKE                                      | 14  | 1-2  | 0-1  | 0-2  | 0-0-0      | 0        | 0  | 1   | 0  | 2   |  |  |  |
| at Pittsburgh                             | 16  | 2-4  | 2-3  | 3-4  | 0-1-1      | 0        | 1  | 0   | 0  | 9   |  |  |  |
| BOSTON COLLEGE                            | 19  | 1-2  | 1-2  | 2-2  | 1-2-3      | 0        | 0  | 0   | 0  | 5   |  |  |  |
| at Duke                                   | 17  | 3-7  | 1-5  | 1-1  | 0-1-1      | 2        | 3  | 0   | 0  | 8   |  |  |  |
| at Clemson                                | 11  | 0-3  | 0-3  | 0-0  | 0-1-1      | 1        | 2  | 1   | 0  | 0   |  |  |  |
| WAKE FOREST                               | 19  | 4-10 | 2-6  | 0-0  | 1-2-3      | 1        | 0  | 0   | 2  | 10  |  |  |  |
| at Boston College                         | 16  | 4-7  | 2-2  | 0-0  | 0-1-1      | 1        | 0  | 0   | 1  | 10  |  |  |  |
| SYRACUSE                                  | 9   | 0-1  | 0-1  | 0-0  | 0-1-1      | 0        | 0  | 0   | 0  | 0   |  |  |  |
| at Louisville                             | 12  | 0-1  | 0-1  | 2-2  | 0-1-1      | 0        | 1  | 0   | 0  | 2   |  |  |  |
| CLEMSON                                   | 18  | 2-5  | 1-3  | 1-2  | 0-1-1      | 2        | 1  | 0   | 0  | 6   |  |  |  |

|         | Career Statistics            |     |      |        |      |        |      |       |      |          |     |       |     |    |     |     |     |     |
|---------|------------------------------|-----|------|--------|------|--------|------|-------|------|----------|-----|-------|-----|----|-----|-----|-----|-----|
| Season  | GP-GS                        | Min | Avg  | FG-A   | Pct  | 3FG-A  | Pct  | FT-A  | Pct  | O-D-TOT  | Avg | PF-FO | Ast | TO | Blk | Stl | Pts | Avg |
| 2013-14 | 27-1                         | 229 | 8.5  | 23-72  | .319 | 11-42  | .262 | 7-10  | .700 | 7-12-19  | 0.7 | 14-0  | 7   | 7  | 2   | 5   | 64  | 2.4 |
| 2014-15 | 26-0                         | 434 | 16.7 | 62-137 | -453 | 40-96  | .417 | 18-25 | .720 | 9-32-41  | 1.6 | 26-0  | 13  | 13 | 7   | 8   | 182 | 7.0 |
| TOTAL   | 53-1                         | 663 | 12.5 | 85-209 | .407 | 51-138 | .370 | 25-35 | .714 | 16-44-60 | 1.1 | 40-0  | 20  | 20 | 9   | 13  | 246 | 4.6 |
|         | Career Conference Statistics |     |      |        |      |        |      |       |      |          |     |       |     |    |     |     |     |     |
| Season  | GP-GS                        | Min | Avg  | FG-A   | Pct  | 3FG-A  | Pct  | FT-A  | Pct  | O-D-TOT  | Avg | PF-FO | Ast | TO | Blk | Stl | Pts | Avg |
| 2013-14 | 18-1                         | 170 | 9.4  | 19-55  | -345 | 9-32   | .281 | 6-9   | .667 | 5-9-14   | 0.8 | 12-0  | 4   | 6  | 2   | 3   | 53  | 2.9 |
| 2014-15 | 17-0                         | 295 | 17.4 | 37-91  | .407 | 23-62  | .371 | 12-19 | .632 | 7-22-29  | 1.7 | 16-0  | 9   | 9  | 5   | 5   | 109 | 6.4 |
| TOTAL   | 35-1                         | 465 | 13.3 | 56-146 | .384 | 32-94  | .340 | 18-28 | .643 | 12-31-43 | 1.2 | 28-0  | 13  | 15 | 7   | 8   | 162 | 4.6 |







# **5 Matt Farrell**

Freshman Guard 6-0 • 173 Bridgewater, N.J. Point Pleasant Beach

## **Season & Career Bests**

| Points | Po | i | n | ts |  |
|--------|----|---|---|----|--|
|--------|----|---|---|----|--|

Season 3 on two occasions

#### Rebounds

2 vs. Virginia Tech (1/22/15) Season Career 2 vs. Virginia Tech (1/22/15)

#### **Assists**

Season 1 on seven occasions Career 1 on seven occasions

#### Steals

1 on two occasions Season Career 1 on two occasions

#### Blocks

Season Career

#### Field Goals Made

1 on three occasions 1 on three occasions

**3-Point Field Goals Made**Season 1 vs. Northern Illinois (12/22/14)
Career 1 vs. Northern Illinois (12/22/14)

#### Free Throws Made

Season 2 on three occasions Career 2 on three occasions

#### Minutes

8 vs. Fairleigh Dickinson (12/6/14) 8 vs. Mount St. Mary's (12/9/14) Season 8 vs. Fairleigh Dickinson (12/6/14) Career 8 vs. Mount St. Mary's (12/9/14)

#### **Games With**

|                      | Season | Career |
|----------------------|--------|--------|
| Double Figure Points | 0      | O      |
| 20-Plus Points       | 0      | 0      |
| 30-Plus Points       | 0      | O      |
| 10-Plus Rebounds     | 0      | O      |
| 10-Plus Assists      | 0      | 0      |
| Double-Double        | 0      | o      |

#### **Notables**

PERSONAL: Full name is Matthew Thomas Farrell ... born in New Brunswick, New Jersey ... son of Robert and Michelle Farrell ... has an older brother, Robert III ... grandfather Robert Farrell Sr. is a 1954 Notre Dame graduate ... member of National Honor Society ... enrolled in the First Year of Studies.

## 2014-15 Game-By-Game

|                     | MIN | FG-A | _   | FT-A       | O-D-T        | AST | PF | BLK | ST | PTS |
|---------------------|-----|------|-----|------------|--------------|-----|----|-----|----|-----|
| BINGHAMTON          | 5   | 0-1  | 0-1 | 0-0        | 0-1-1        | 1   | 0  | 0   | 0  | 0   |
| NAVY                | 4   | 1-1  | 0-0 | 0-0        | 0-0-0        | 1   | 0  | 0   | 0  | 2   |
| COPPIN STATE        | 7   | 0-1  | 0-1 | 0-0        | 0-0-0        | 1   | 0  | 0   | 0  | 0   |
| vs. UMass           |     |      | D   | id Not Pl  | ay           |     |    |     |    |     |
| vs. Providence      |     |      | D   | id Not Pl  | ay           |     |    |     |    |     |
| GRAMBLING STATE     | 5   | 0-1  | 0-0 | 2-2        | 0-0-0        | 0   | 0  | 0   | 0  | 2   |
| CHICAGO STATE       | 3   | 0-0  | 0-0 | 2-2        | 0-1-1        | 0   | 0  | 0   | 1  | 2   |
| MICHIGAN STATE      |     |      | D   | id Not Pl  | ay           |     |    |     |    |     |
| FAIRLEIGH DICKINSON | N 8 | 1-1  | 0-0 | 1-2        | 0-0-0        | 0   | 0  | 0   | 0  | 3   |
| MOUNT ST. MARY'S    | 5 8 | 0-2  | 0-0 | 0-0        | 0-1-1        | 1   | 1  | 0   | 0  | 0   |
| FLORIDA STATE       | 1   | 0-0  | 0-0 | 0-0        | 0-0-0        | 0   | 0  | 0   | 0  | 0   |
| vs. Purdue          | 2   | 0-0  | 0-0 | 0-0        | 0-0-0        | 1   | 0  | 0   | 0  | 0   |
| NORTHERN ILLINOIS   | 5 5 | 1-2  | 1-1 | 0-0        | 0-0-0        | 1   | 0  | 0   | 0  | 3   |
| HARTFORD            | 2   | 0-1  | 0-1 | 0-0        | 0-1-1        | 0   | 1  | 0   | 0  | 0   |
| GEORGIATECH         |     |      | Did | Not Play   | - Illness    |     |    |     |    |     |
| at North Carolina   |     |      | Did | Not Trave  | el - Illness |     |    |     |    |     |
| VIRGINIA            |     |      | D   | id Not Pl  | ay           |     |    |     |    |     |
| at Georgia Tech     |     |      | D   | id Not Pl  | ay           |     |    |     |    |     |
| MIAMI               |     |      | D   | id Not Pl  | ay           |     |    |     |    |     |
| at Virginia Tech    | 3   | 0-1  | 0-1 | 0-0        | 0-2-2        | 1   | 0  | 0   | 0  | 0   |
| at NC State         |     |      | D   | id Not Pl  | ay           |     |    |     |    |     |
| DUKE                |     |      | D   | id Not Pl  | ay           |     |    |     |    |     |
| at Pittsburgh       |     |      | D   | id Not Pl  | ay           |     |    |     |    |     |
| BOSTON COLLEGE      |     |      |     | oid Not Pl | ay           |     |    |     |    |     |
| at Duke             | 5   | 0-1  | 0-1 | 0-0        | 0-0-0        | 0   | 0  | 0   | 0  | 0   |
| at Clemson          |     |      | D   | id Not Pl  | ay           |     |    |     |    |     |
| WAKE FOREST         |     |      | D   | id Not Pl  | ay           |     |    |     |    |     |
| at Boston College   | 2   | 0-0  | 0-0 | 2-2        | 0-0-0        | 0   | 0  | 0   | 1  | 2   |
| SYRACUSE            |     |      | D   | id Not Pl  | ay           |     |    |     |    |     |
| at Louisville       |     |      | D   | id Not Pl  | ay           |     |    |     |    |     |
| CLEMSON             | 2   | 0-1  | 0-0 | 0-0        | 0-0-0        | 0   | 0  | 0   | 0  | 0   |
|                     |     |      |     |            |              |     |    |     |    |     |

|         |       |     |     |      |      |       | Ca   | reer St | tatist | ics       |     |       |     |    |     |     |     |     |
|---------|-------|-----|-----|------|------|-------|------|---------|--------|-----------|-----|-------|-----|----|-----|-----|-----|-----|
| Season  | GP-GS | Min | Avg | FG-A | Pct  | 3FG-A | Pct  | FT-A    | Pct    | O-D-TOT   | Avg | PF-FO | Ast | TO | Blk | Stl | Pts | Avg |
| 2014-15 | 15-0  | 62  | 4.1 | 3-13 | .231 | 1-6   | .167 | 7-8     | .875   | 0-6-6     | 0.4 | 3-0   | 7   | 3  | 0   | 2   | 14  | 0.9 |
| TOTAL   | 15-0  | 62  | 4.1 | 3-13 | .231 | 1-6   | .167 | 7-8     | .875   | 0-6-6     | 0.4 | 3-0   | 7   | 3  | 0   | 2   | 14  | 0.9 |
|         |       |     |     |      |      |       |      |         |        |           |     |       |     |    |     |     |     |     |
|         |       |     |     |      |      |       |      |         |        |           |     |       |     |    |     |     |     |     |
|         |       |     |     |      |      | Cara  | ~~ C | - nfor  |        | Statistic |     |       |     |    |     |     |     |     |
|         |       |     |     |      |      | Care  | erc  | omere   | ince s | Statistic | .5  |       |     |    |     |     |     |     |
| Season  | GP-GS | Min | Avg | FG-A | Pct  | 3FG-A | Pct  | FT-A    | Pct    | O-D-TOT   | Avg | PF-FO | Ast | TO | Blk | Stl | Pts | Avg |
| 2014-15 | 5-0   | 13  | 2.6 | 0-3  | .000 | 0-2   | .000 | 2-2     | 1.000  | 0-2-2     | 0.4 | 0-0   | 1   | 1  | 0   | 1   | 0   | 0.4 |
| TOTAL   | 5-0   | 13  | 2.6 | 0-3  | .000 | 0-2   | .000 | 2-2     | 1.000  | 0-2-2     | 0.4 | 0-0   | 1   | 1  | 0   | 1   | 0   | 0.4 |
|         |       |     |     |      |      |       |      |         |        |           |     |       |     |    |     |     |     |     |







# 11 Demetrius Jackson

Sophomore Guard 6-1 • 198 Mishawaka, Ind. Marian

## **Season & Career Bests**

#### Points

Season 22 vs. Michigan State (12/3/14) 22 vs. Purdue (12/20/14)

22 vs. Michigan State (12/3/14) 22 vs. Purdue (12/20/14)

#### Rebounds

Season 10 vs. Boston College (2/4/15) Career 10 vs. Boston College (2/4/15)

#### Assists

Season 6 vs. Binghamton (11/14/14) Career 6 vs. Binghamton (11/14/14)

#### Steals

Season 5 vs. UMass (11/22/14) Career 5 vs. UMass (11/22/14)

#### Blocks

Season 2 on two occasions Career 2 on two occasions

Field Goals Made Season 7 vs. Michigan State (12/3/14)

7 vs. Purdue (12/20/14)

Career 7 vs. Michigan State (12/3/14)

7 vs. Purdue (12/20/14)

#### 3-Point Field Goals Made

Season 4 vs. Grambling State (11/26/14) Career 4 vs. Grambling State (11/26/14)

#### Free Throws Made

Season 7 vs. Louisville (3/4/15) Career 7 vs. Louisville (3/4/15)

#### Minutes

Season 45 vs. Georgia Tech (1/3/15) Career 45 vs. Georgia Tech (1/3/15)

### **Games With**

|                      | Season | Career |
|----------------------|--------|--------|
| Double Figure Points | 25     | 32     |
| 20-Plus Points       | 3      | 3      |
| 30-Plus Points       |        |        |
| 10-Plus Rebounds     |        |        |
| 10-Plus Assists      | 0      | 0      |
| Double-Double        | 0      | o      |

#### **Notables**

2014-15: Scored a career-high 22 points against Michigan State (Dec. 3) and Purdue (Dec. 20) ... posted a career-high 10 rebounds against Boston College (Feb. 4).

**PERSONAL:** Full name is Demetrius Montell Jackson ... born in South Bend, Indiana ... his guardians and foster parents are David and Beth Whitfield ... son of Juanita Jones ... participates in Notre Dame's Rosenthal Leadership Academy ... enrolled in the College of Arts and Letters ... a McDonald's All-American.

## 2014-15 Game-By-Game

|                             | MIN             | FG-A | зР-А | FT-A | O-D-T  | AST | PF | BLK | ST | PTS |
|-----------------------------|-----------------|------|------|------|--------|-----|----|-----|----|-----|
| BINGHAMTON*                 | 31              | 4-9  | 0-4  | 2-2  | 0-1-1  | 6   | 2  | 0   | 1  | 10  |
| NAVY*                       | 27              | 3-7  | 0-3  | 2-2  | 1-2-3  | 3   | 3  | 0   | 2  | 8   |
| COPPIN STATE*               | 25              | 5-8  | 0-0  | 0-0  | 2-2-4  | 4   | 2  | 0   | 1  | 10  |
| vs. UMass*                  | 35              | 5-6  | 2-2  | 4-6  | 2-1-3  | 2   | 1  | 0   | 5  | 16  |
| vs. Providence*             | 36              | 5-9  | 0-3  | 1-1  | 0-1-1  | 1   | 0  | 0   | 1  | 11  |
| GRAMBLING STATE             | <sup>k</sup> 32 | 6-8  | 4-6  | 1-1  | 0-2-2  | 4   | 3  | 1   | 0  | 17  |
| CHICAGO STATE*              | 29              | 3-7  | 2-3  | 3-6  | 1-4-5  | 3   | 1  | 0   | 3  | 11  |
| MICHIGAN STATE*             | 44              | 7-11 | 2-5  | 6-8  | 1-0-1  | 0   | 1  | 0   | 2  | 22  |
| FAIRLEIGH DICKINSON         | l* 32           | 3-8  | 0-2  | 2-2  | 0-2-2  | 4   | 3  | 0   | 1  | 8   |
| MOUNT ST. MARY'S*           | 25              | 6-10 | 2-3  | 1-1  | 2-0-2  | 3   | 0  | 0   | 2  | 15  |
| FLORIDA STATE*              | 36              | 6-12 | 2-4  | 4-4  | 2-5-7  | 4   | 1  | 0   | 3  | 18  |
| vs. Purdue*                 | 36              | 7-10 | 3-3  | 5-7  | 1-2-3  | 2   | 1  | 0   | 3  | 22  |
| NORTHERN ILLINOIS           | * 31            | 6-9  | 1-3  | 3-6  | 0-1-1  | 5   | 3  | 1   | 4  | 16  |
| HARTFORD*                   | 33              | 6-10 | 4-6  | 2-2  | 0-5-5  | 4   | 1  | 2   | 1  | 18  |
| GEORGIATECH*                | 45              | 5-13 | 1-5  | 0-0  | 1-4-5  | 3   | 2  | 0   | 3  | 11  |
| at North Carolina*          | 32              | 6-11 | 2-5  | 1-1  | 0-1-1  | 4   | 2  | 0   | 2  | 15  |
| VIRGINIA*                   | 36              | 4-10 | 3-6  | 1-2  | 2-4-6  | 1   | 2  | 1   | 1  | 12  |
| at Georgia Tech*            | 38              | 3-9  | 1-3  | 2-2  | 3-5-8  | 5   | 0  | 1   | 1  | 9   |
| MIAMI*                      | 38              | 4-10 | 1-6  | 1-2  | 2-3-5  | 4   | 2  | 0   | 2  | 10  |
| at Virginia Tech*           | 31              | 4-8  | 3-5  | 1-2  | 2-2-4  | 2   | 1  | 0   | 0  | 12  |
| at NC State*                | 43              | 3-8  | 2-3  | 3-4  | 2-1-3  | 4   | 3  | 2   | 1  | 11  |
| DUKE*                       | 35              | 4-10 | 2-4  | 0-0  | 0-1-1  | 1   | 3  | 0   | 0  | 10  |
| at Pittsburgh*              | 34              | 6-11 | 1-4  | 2-4  | 2-1-3  | 2   | 3  | 0   | 0  | 15  |
| BOSTON COLLEGE <sup>5</sup> | <sup>k</sup> 31 | 1-4  | 0-1  | 1-2  | 3-7-10 | 4   | 2  | 0   | 0  | 3   |
| at Duke*                    | 33              | 4-10 | 1-1  | 2-3  | 3-1-4  | 2   | 1  | 0   | 1  | 11  |
| at Clemson*                 | 35              | 4-7  | 1-1  | 2-3  | 2-4-6  | 1   | 2  | 0   | 0  | 11  |
| WAKE FOREST*                | 34              | 0-6  | 0-1  | 4-4  | 1-5-6  | 1   | 3  | 0   | 2  | 4   |
| at Boston College*          | 35              | 5-6  | 1-2  | 4-4  | 0-1-1  | 3   | 2  | 0   | 1  | 15  |
| SYRACUSE*                   | 26              | 1-5  | 0-2  | 0-2  | 1-3-4  | 1   | 3  | 0   | 0  | 2   |
| at Louisville*              | 37              | 6-11 | 2-5  | 7-7  | 0-5-5  | 3   | 1  | 0   | 4  | 21  |
| CLEMSON*                    | 31              | 4-8  | 2-5  | 4-5  | 2-3-5  | 1   | 3  | 0   | 2  | 14  |
|                             |                 |      |      |      |        |     |    |     |    |     |

\* - indicates game started

|         |       |      |      |         |      |        | Ca   | reer St | atist | tics       |     |       |      |    |     |     |     |      |
|---------|-------|------|------|---------|------|--------|------|---------|-------|------------|-----|-------|------|----|-----|-----|-----|------|
| Season  | GP-GS | Min  | Avg  | FG-A    | Pct  | 3FG-A  | Pct  | FT-A    | Pct   | O-D-TOT    | Avg | PF-FO | Ast  | TO | Blk | Stl | Pts | Avg  |
| 2013-14 | 30-15 | 666  | 22.2 | 55-131  | .420 | 25-60  | .417 | 46-59   | .780  | 15-49-64   | 2.1 | 58-0  | 55   | 37 | 1   | 12  | 181 | 6.0  |
| 2014-15 | 31-31 | 1046 | 337  | 136-271 | .502 | 45-106 | .425 | 71-95   | .747  | 38-79-117  | 3.8 | 57-0  | 87   | 46 | 8   | 50  | 388 | 12.5 |
| TOTAL   | 61-46 | 1712 | 28 1 | 101-702 | /.7E | 70-166 | 7.22 | 117-15/ | 760   | E2-128-181 | 2.0 | 115-0 | 1/.2 | 82 | ۵   | 62  | £60 | 0.2  |

### **Career Conference Statistics**

| Season  | GP-GS | Min | Avg  | FG-A   | Pct  | 3FG-A | Pct  | FT-A  | Pct  | O-D-TOT   | Avg | PF-FO | Ast | TO | Blk | Stl | Pts | Avg  |
|---------|-------|-----|------|--------|------|-------|------|-------|------|-----------|-----|-------|-----|----|-----|-----|-----|------|
| 2013-14 | 16-7  | 329 | 20.6 | 27-62  | -435 | 10-21 | .476 | 16-20 | .800 | 8-19-27   | 1.7 | 33-0  | 28  | 23 | 0   | 6   | 80  | 5.0  |
| 2014-15 | 18-18 | 630 | 35.0 | 70-159 | .440 | 25-63 | -397 | 39-51 | .765 | 28-56-84  | 4.7 | 36-0  | 46  | 26 | 4   | 23  | 204 | 11.3 |
| TOTAL   | 34-25 | 959 | 28.2 | 97-221 | -439 | 35-84 | .417 | 55-71 | ·775 | 36-75-111 | 3.3 | 69-0  | 74  | 49 | 4   | 29  | 284 | 8.4  |







# 15 Eric Katenda

Junior **Forward** 6-9 • 236 Paris, France Sunrise Christian Academy (Kan.)

## **Season & Career Bests**

Points 4 vs. Grambling State (11/26/14) 4 vs. Grambling State (11/26/14) Season Career

3 vs. Grambling State (11/26/14) 3 vs. Grambling State (11/26/14) Season Career

Assists Season 1 vs. Northern Illinois (12/22/14) Career 1 vs. Northern Illinois (12/22/14)

Season 1 vs. Grambling State (11/26/14) Career 1 vs. Grambling State (11/26/14)

**Blocks** 1 vs. Grambling State (11/26/14) 1 vs. Grambling State (11/26/14)

Season 1 on three occasions Career 1 on three occasions

3-Point Field Goals Made Season --

Career

Free Throws Made

Season 2 vs. Grambling State (11/26/14) 2 vs. Grambling State (11/26/14)

Season 6 vs. Mount St. Mary's (12/9/14) Career 6 vs. Mount St. Mary's (12/9/14)

#### **Games With**

|                      | Season | Career |
|----------------------|--------|--------|
| Double Figure Points | 0      | 0      |
| 20-Plus Points       |        |        |
| 30-Plus Points       | 0      | 0      |
| 10-Plus Rebounds     | 0      | 0      |
| 10-Plus Assists      | 0      | 0      |
| Double-Double        |        |        |

#### Notables

PERSONAL: Full name is Eric Katenda ... born in Paris, France ... son of Jeanne Kalma ... came to the United States after freshman year of high school in fall of 2008 ... has a younger brother, Abel ... a sociology major in the College of Arts and Letters.

## 2014-15 Game-By-Game

|                     | MIN | FG-A | зP-A | FT-A       | O-D-T | AST | PF | BLK | ST | PTS |
|---------------------|-----|------|------|------------|-------|-----|----|-----|----|-----|
| BINGHAMTON          | 2   | 0-3  | 0-0  | 0-0        | 0-1-1 | 0   | 0  | 0   | 0  | 0   |
| NAVY                | 1   | 1-1  | 0-0  | 0-0        | 0-1-1 | 0   | 0  | 0   | 0  | 2   |
| COPPIN STATE        | 3   | 0-1  | 0-0  | 0-0        | 0-0-0 | 0   | 0  | 0   | 0  | 0   |
| vs. UMass           |     |      | D    | id Not Pl  | ay    |     |    |     |    |     |
| vs. Providence      |     |      | D    | id Not Pl  | ay    |     |    |     |    |     |
| GRAMBLING STATE     | 3   | 1-2  | 0-0  | 2-3        | 1-2-3 | 0   | 1  | 1   | 1  | 4   |
| CHICAGO STATE       | 2   | 0-0  | 0-0  | 0-0        | 0-0-0 | 0   | 0  | 0   | 0  | 0   |
| MICHIGAN STATE      |     |      | D    | id Not Pl  | ay    |     |    |     |    |     |
| FAIRLEIGH DICKINSON | 1 2 | 0-2  | 0-0  | 0-0        | 0-0-0 | 0   | 0  | 0   | 0  | 0   |
| MOUNT ST. MARY'S    | 6   | 1-3  | 0-0  | 0-0        | 0-0-0 | 0   | 1  | 0   | 0  | 2   |
| FLORIDA STATE       | 1   | 0-0  | 0-0  | 1-2        | 0-0-0 | 0   | 0  | 0   | 0  | 1   |
| vs. Purdue          | 2   | 0-0  | 0-0  | 1-2        | 0-0-0 | 0   | 0  | 0   | 0  | 1   |
| NORTHERN ILLINOIS   | 4   | 0-1  | 0-0  | 0-0        | 0-0-0 | 1   | 1  | 0   | 0  | 0   |
| HARTFORD            | 2   | 0-1  | 0-0  | 0-0        | 0-1-1 | 0   | 0  | 0   | 0  | 0   |
| GEORGIA TECH        |     |      | D    | id Not Pl  | ay    |     |    |     |    |     |
| at North Carolina   |     |      | D    | id Not Pl  | ay    |     |    |     |    |     |
| VIRGINIA            |     |      | D    | id Not Pl  | ay    |     |    |     |    |     |
| at Georgia Tech     |     |      | D    | id Not Pl  | ay    |     |    |     |    |     |
| MIAMI               |     |      | D    | id Not Pl  | ay    |     |    |     |    |     |
| at Virginia Tech    | 1   | 0-0  | 0-0  | 1-2        | 0-0-0 | 0   | 0  | 0   | 0  | 0   |
| at NC State         |     |      | D    | id Not Pl  | ay    |     |    |     |    |     |
| DUKE                |     |      | D    | id Not Pl  | ay    |     |    |     |    |     |
| at Pittsburgh       |     |      | D    | id Not Pl  | ay    |     |    |     |    |     |
| BOSTON COLLEGE      |     |      |      | oid Not Pl | ay    |     |    |     |    |     |
| at Duke             | 1   | 0-0  | 0-0  | 0-0        | 0-1-1 | 0   | 0  | 0   | 0  | 0   |
| at Clemson          |     |      | D    | id Not Pl  | ay    |     |    |     |    |     |
| WAKE FOREST         |     |      | D    | id Not Pl  | ay    |     |    |     |    |     |
| at Boston College   | 1   | 1-1  | 0-0  | 0-0        | 0-0-0 | 0   | 0  | 0   | 0  | 2   |
| SYRACUSE            |     |      | D    | id Not Pl  | ay    |     |    |     |    |     |
| at Louisville       |     |      | D    | id Not Pl  | ay    |     |    |     |    |     |
| CLEMSON             | 1   | 0-1  | 0-0  | 0-0        | 0-0-0 | 0   | 0  | 0   | 0  | 0   |
| 1                   |     |      |      |            |       |     |    |     |    |     |

\* - indicates game started

|         |       |     |     |      |      |       | Ca   | reer St     | tatist | tics      |     |       |     |    |     |     |     |     |
|---------|-------|-----|-----|------|------|-------|------|-------------|--------|-----------|-----|-------|-----|----|-----|-----|-----|-----|
| Season  | GP-GS | Min | Avg | FG-A | Pct  | 3FG-A | Pct  | FT-A        | Pct    | O-D-TOT   | Avg | PF-FO | Ast | TO | Blk | Stl | Pts | Avg |
| 2012-13 |       |     |     |      |      |       |      | Did Not Pla | ау     |           |     |       |     |    |     |     |     |     |
| 2013-14 | 2-0   | 3   | 1.5 | 0-0  | .000 | 0-0   | .000 | 0-0         | .000   | 0-0-0     | 0.0 | 1-0   | 0   | 0  | 0   | 0   | 0   | 0.0 |
| 2014-15 | 15-0  | 32  | 2.1 | 4-17 | .235 | 0-0   | .000 | 5-9         | .556   | 1-6-7     | 0.5 | 3-0   | 1   | 1  | 1   | 1   | 13  | 0.9 |
| TOTAL   | 17-0  | 35  | 2.1 | 4-17 | .235 | 0-0   | .000 | 5-9         | .556   | 1-6-7     | 0.4 | 4-0   | 1   | 1  | 1   | 1   | 13  | 0.8 |
|         |       |     |     |      |      | Care  | er C | onfere      | nce s  | Statistic | S   |       |     |    |     |     |     |     |
| Season  | GP-GS | Min | Avg | FG-A | Pct  | 3FG-A | Pct  | FT-A        | Pct    | O-D-TOT   | Avg | PF-FO | Ast | TO | Blk | Stl | Pts | Avg |
| 2012-13 |       |     |     |      |      |       |      | Did Not Pla | ау     |           |     |       |     |    |     |     |     |     |
| 2013-14 | 2-0   | 3   | 1.5 | 0-0  | .000 | 0-0   | .000 | 0-0         | .000   | 0-0-0     | 0.0 | 1-0   | 0   | 0  | 0   | 0   | 0   | 0.0 |
| 2014-15 | 5-0   | 5   | 1.0 | 1-3  | -333 | 0-0   | .000 | 2-4         | .500   | 0-1-1     | 0.2 | 0-0   | 0   | 0  | 0   | 0   | 4   | 0.8 |



8

1.1

1-3

-333

0-0

.000

7-0

TOTAL



2-4

0-1-1

1-0

0.6



# 20 Austin Burgett

Junior Forward 6-9 • 228 Avon, Ind. Avon

## **Season & Career Bests**

#### Points

Season 5 vs. Navy (11/16/14) Career 11 vs. Georgia Tech (1/11/14)

Season 6 vs. Mount St. Mary's (12/9/14) Career 10 vs. Santa Clara (11/22/13)

Season 2 vs. Northern Illinois (12/22/14)

Career 2 on five occasions

Season 2 vs. Binghamton (11/14/14) Career 2 on three ocassions

#### Blocks

Season 1 vs. Navy (11/16/14) Career 5 vs. Duke (1/4/14)

Season 2 on three occasions Career 5 vs. Georgia Tech (1/11/14)

**3-Point Field Goals Made** Season 1 vs. Virginia Tech (1/22/15) Career 1 on five occasions

#### Free Throws Made

Season 2 vs. Purdue (12/20/14) Career 5 vs. Pittsburgh (3/1/14)

Season 14 vs. Navy (11/16/14) Career 27 vs. Virginia (2/22/14)

### **Games With**

|                      | Season |   |
|----------------------|--------|---|
| Double Figure Points | 0      | 1 |
| 20-Plus Points       |        |   |
| 30-Plus Points       | 0      | 0 |
| 10-Plus Rebounds     | 0      | 1 |
| 10-Plus Assists      | 0      | 0 |
| Double-Double        | 0      | 0 |

#### **Notables**

PERSONAL: Full name is Austin James Burgett ... born in Anderson, Indiana ... son of Terry and Jennifer Burgett ... has one older sister, Morgan ... represents the Notre Dame men's basketball program on the Student-Athlete Advisory Council ... a film, television and theater major in the College of Arts and Letters.

## 2014-15 Game-By-Game

|                     | MIN  | FG-A | 3P-A | FT-A       | O-D-T    | AST | PF | BLK | ST | PTS |
|---------------------|------|------|------|------------|----------|-----|----|-----|----|-----|
| BINGHAMTON          | 10   | 1-2  | 0-1  | 0-0        | 0-1-1    | 0   | 3  | 0   | 2  | 2   |
| NAVY                | 14   | 2-3  | 0-1  | 1-2        | 0-1-1    | 0   | 1  | 1   | 1  | 5   |
| COPPIN STATE        |      |      | Did  | Not Play   | — Injury |     |    |     |    |     |
| vs. UMass           | 12   | 1-2  | 0-0  | 0-0        | 1-0-1    | 0   | 2  | 0   | 1  | 2   |
| vs. Providence      | 9    | 1-2  | 0-1  | 0-0        | 1-1-2    | 1   | 5  | 0   | 0  | 2   |
| GRAMBLING STATE     | 11   | 2-3  | 0-1  | 0-0        | 1-3-4    | 1   | 1  | 0   | 0  | 4   |
| CHICAGO STATE       | 2    | 0-0  | 0-0  | 0-0        | 0-2-2    | 0   | 0  | 0   | 0  | 0   |
| MICHIGAN STATE      | 1    | 0-0  | 0-0  | 0-0        | 0-0-0    | 0   | 0  | 0   | 0  | 0   |
| FAIRLEIGH DICKINSON | V 11 | 2-3  | 0-1  | 0-0        | 1-2-3    | 0   | 0  | 0   | 0  | 4   |
| MOUNT ST. MARY'S    | 5 10 | 2-2  | 0-0  | 0-0        | 0-6-6    | 1   | 0  | 0   | 1  | 4   |
| FLORIDA STATE       | 8    | 0-1  | 0-1  | 0-0        | 0-0-0    | 0   | 2  | 0   | 0  | 0   |
| vs. Purdue          | 11   | 1-2  | 0-0  | 2-2        | 1-2-3    | 1   | 1  | 0   | 0  | 4   |
| NORTHERN ILLINOIS   | 8    | 0-0  | 0-0  | 0-0        | 1-1-2    | 2   | 0  | 0   | 0  | 0   |
| HARTFORD            | 9    | 1-2  | 0-1  | 0-0        | 0-1-1    | 1   | 1  | 0   | 0  | 2   |
| GEORGIA TECH        | 5    | 1-1  | 0-0  | 0-0        | 0-1-1    | 0   | 0  | 0   | 0  | 2   |
| at North Carolina   | 4    | 0-0  | 0-0  | 0-0        | 0-0-0    | 0   | 0  | 0   | 1  | 0   |
| VIRGINIA            | 3    | 0-1  | 0-0  | 0-0        | 0-0-0    | 0   | 0  | 0   | 0  | 0   |
| at Georgia Tech     |      |      | D    | id Not Pl  | ay       |     |    |     |    |     |
| MIAMI               |      |      | D    | id Not Pl  | ay       |     |    |     |    |     |
| at Virginia Tech    | 4    | 1-1  | 1-1  | 0-0        | 1-0-1    | 0   | 0  | 0   | 0  | 3   |
| at NC State         |      |      | D    | id Not Pl  | ay       |     |    |     |    |     |
| DUKE                |      |      | D    | id Not Pl  | ay       |     |    |     |    |     |
| at Pittsburgh       |      |      | D    | id Not Pl  | ay       |     |    |     |    |     |
| BOSTON COLLEGE      |      |      |      | oid Not Pl | ay       |     |    |     |    |     |
| at Duke             | 4    | 0-2  | 0-2  | 0-0        | 0-0-0    | 0   | 0  | 0   | 0  | 0   |
| at Clemson          |      |      | D    | id Not Pl  | ay       |     |    |     |    |     |
| WAKE FOREST         |      |      | D    | id Not Pl  | ay       |     |    |     |    |     |
| at Boston College   | 2    | 0-0  | 0-0  | 0-0        | 0-0-0    | 0   | 0  | 0   | 0  | 0   |
| SYRACUSE            |      |      | D    | id Not Pl  | ay       |     |    |     |    |     |
| at Louisville       |      |      | D    | id Not Pl  | ay       |     |    |     |    |     |
| CLEMSON             | 1    | 0-0  | 0-0  | 0-0        | 0-0-0    | 0   | 0  | 0   | 0  | 0   |
|                     |      |      |      |            |          |     |    |     |    |     |

|                   | Career Statistics            |           |                   |             |             |               |             |             |              |                         |                 |              |          |           |          |          |       |                |
|-------------------|------------------------------|-----------|-------------------|-------------|-------------|---------------|-------------|-------------|--------------|-------------------------|-----------------|--------------|----------|-----------|----------|----------|-------|----------------|
| Season            | GP-GS                        | Min       | Avg               | FG-A        | Pct         | 3FG-A         | Pct         | FT-A        | Pct          | O-D-TOT                 | Avg             | PF-FO        | Ast      | TO        | Blk      | Stl      | Pts   | Avg            |
| 2012-13           | 18-0                         | 60        | 3.3               | 3-9         | -333        | 1-6           | .167        | 4-4         | 1.000        | 1-9-10                  | 0.6             | 4-0          | 1        | 1         | 0        | 0        | 11    | 0.6            |
| 2013-14           | 28-5                         | 413       | 14.8              | 29-68       | .426        | 8-37          | .216        | 17-22       | .773         | 12-39-51                | 1.8             | 60-3         | 18       | 19        | 16       | 12       | 83    | 3.0            |
| 2014-15           | 20-0                         | 139       | 7.0               | 15-27       | .556        | 1-11          | .091        | 3-6         | .500         | 7-21-28                 | 1.4             | 21-1         | 7        | 7         | 1        | 6        | 34    | 1.7            |
| TOTAL             | 66-5                         | 612       | 9.3               | 47-104      | .452        | 10-54         | .185        | 24-32       | .750         | 20-69-89                | 1.3             | 85-4         | 26       | 27        | 17       | 18       | 128   | 1.9            |
|                   | Career Conference Statistics |           |                   |             |             |               |             |             |              |                         |                 |              |          |           |          |          |       |                |
|                   |                              |           |                   |             |             | Care          | er C        | onfere      | ence S       | Statistic               | S               |              |          |           |          |          |       |                |
| Season            | GP-GS                        | Min       | Avg               | FG-A        | Pct         | Care<br>3FG-A | er C        | onfere      | nce S        | Statistic<br>O-D-TOT    | <b>S</b><br>Avg | PF-FO        | Ast      | то        | Blk      | Stl      | Pts   | Avg            |
| Season<br>2012-13 | <b>GP-GS</b><br>8-0          | Min<br>27 | <b>Avg</b><br>3.4 | <b>FG-A</b> | Pct<br>.000 |               |             |             |              |                         |                 | <b>PF-FO</b> | Ast<br>1 | <b>TO</b> | Blk<br>0 | Stl<br>0 | Pts 2 | <b>Avg</b> 0.3 |
|                   |                              |           |                   |             |             | 3FG-A         | Pct         | FT-A        | Pct          | O-D-TOT                 | Avg             |              |          |           |          |          |       |                |
| 2012-13           | 8-0                          | 27        | 3.4               | 0-3         | .000        | 3FG-A         | Pct<br>.000 | FT-A<br>2-2 | Pct<br>1.000 | <b>O-D-TOT</b><br>0-3-3 | <b>Avg</b> 0.4  | 1-0          | 1        | 0         | 0        | 0        | 2     | 0.3            |







# 21 Matt Gregory

Freshman **Forward** 6-6 • 190 Avon, Ind. Cathedral

## **Season & Career Bests**

#### **Points**

2 vs. Chicago State (11/29/14) Season 2 vs. Chicago State (11/29/14) Career

#### Rebounds

1 on two occasions Season Career 1 on two occasions

#### Assists

Season

### Career

Steals Season Career

#### **Blocks**

Season Career

#### Field Goals Made

Season 1 vs. Chicago State (11/29/14) Career 1 vs. Chicago State (11/29/14)

# **3-Point Field Goals Made**Season -Career --

#### Free Throws Made

1 vs. Coppin State (11/19/14) 1 vs. Fairleigh Dickinson (12/6/14) 1 vs. Coppin State (11/19/14) 2 vs. Fairleigh Dickinson (12/6/14)

5 vs. Mount St. Mary's (12/9/14) Career 5 vs. Mount St. Mary's (12/9/14)

### **Games With**

|                      | Season | Career |
|----------------------|--------|--------|
| Double Figure Points | 0      | 0      |
| 20-Plus Points       |        |        |
| 30-Plus Points       | 0      | 0      |
| 10-Plus Rebounds     | 0      | 0      |
| 10-Plus Assists      | 0      | 0      |
| Double-Double        |        |        |

#### **Notables**

PERSONAL: Full name is Matthew Robert Gregory ... born in Indianapolis, Indiana ... son of Kevin and Susan Gregory ... has a younger sister, Annie ... his father is chief meteorologist at WRTV 6 in Indianapolis and played tennis at Purdue where he earned all-Big Ten honors and received the Big Ten Medal of Honor ... valedictorian of Cathedral High School class of 2014 ... recipient of Joe Dezelan Award, given annually to male and female varsity top senior athlete at Cathedral ... named an Indiana City/County Boys\_Basketball Academic All-Star by the Kiwanis Club and was one of five Indianapolis area students to receive a \$1,000 scholarship ... participated in Cathedral High School peer mentor program ... member of National Honor Society ... named an AP Scholar and biology student of the year ... enrolled in the First Year of Studies.

## 2014-15 Game-By-Game

|                     | MIN | FG-A | 3P-A | FT-A       | O-D-T | AST | PF | BLK | ST | PTS |
|---------------------|-----|------|------|------------|-------|-----|----|-----|----|-----|
| BINGHAMTON          | 0+  | 0-0  | 0-0  | 0-0        | 0-0-0 | 0   | 0  | 0   | 0  | 0   |
| NAVY                | 1   | 0-0  | 0-0  | 0-0        | 0-0-0 | 0   | 0  | 0   | 0  | 0   |
| COPPIN STATE        | 1   | 0-0  | 0-0  | 1-2        | 0-0-0 | 0   | 0  | 0   | 0  | 1   |
| vs. UMass           |     |      | D    | id Not Pl  | ay    |     |    |     |    |     |
| vs. Providence      |     |      | D    | id Not Pl  | ay    |     |    |     |    |     |
| GRAMBLING STATE     | 2   | 0-0  | 0-0  | 0-0        | 0-0-0 | 0   | 0  | 0   | 0  | 0   |
| CHICAGO STATE       | 2   | 1-1  | 0-0  | 0-0        | 1-0-1 | 0   | 0  | 0   | 0  | 2   |
| MICHIGAN STATE      |     |      | D    | id Not Pl  | ay    |     |    |     |    |     |
| FAIRLEIGH DICKINSON | 1   | 0-1  | 0-0  | 1-2        | 0-1-1 | 0   | 0  | 0   | 0  | 1   |
| MOUNT ST. MARY'S    | 5 5 | 0-0  | 0-0  | 0-0        | 0-1-1 | 0   | 0  | 0   | 0  | 0   |
| FLORIDA STATE       | 1   | 0-0  | 0-0  | 0-0        | 0-0-0 | 0   | 0  | 0   | 0  | 0   |
| vs. Purdue          | 2   | 0-0  | 0-0  | 0-0        | 0-0-0 | 0   | 0  | 0   | 0  | 0   |
| NORTHERN ILLINOIS   | 4   | 0-0  | 0-0  | 0-0        | 0-0-0 | 0   | 0  | 0   | 0  | 0   |
| HARTFORD            | 2   | 0-1  | 0-0  | 0-0        | 0-0-0 | 0   | 0  | 0   | 0  | 0   |
| GEORGIATECH         |     |      | D    | id Not Pl  | ay    |     |    |     |    |     |
| at North Carolina   |     |      | D    | id Not Pl  | ay    |     |    |     |    |     |
| VIRGINIA            |     |      | D    | id Not Pl  | ay    |     |    |     |    |     |
| at Georgia Tech     |     |      | D    | id Not Pl  | ay    |     |    |     |    |     |
| MIAMI               |     |      | D    | id Not Pl  | ay    |     |    |     |    |     |
| at Virginia Tech    |     |      | D    | id Not Pl  | ay    |     |    |     |    |     |
| at NC State         |     |      | D    | id Not Pl  | ay    |     |    |     |    |     |
| DUKE                |     |      | D    | id Not Pl  | ay    |     |    |     |    |     |
| at Pittsburgh       |     |      | D    | id Not Pl  | ay    |     |    |     |    |     |
| BOSTON COLLEGE      |     |      |      | oid Not Pl | ay    |     |    |     |    |     |
| at Duke             |     |      | D    | id Not Pl  | ay    |     |    |     |    |     |
| at Clemson          |     |      | D    | id Not Pl  | ay    |     |    |     |    |     |
| WAKE FOREST         |     |      | D    | id Not Pl  | ay    |     |    |     |    |     |
| at Boston College   |     |      | D    | id Not Pl  | ay    |     |    |     |    |     |
| SYRACUSE            |     |      | D    | id Not Pl  | ay    |     |    |     |    |     |
| at Louisville       |     |      | D    | id Not Pl  | ay    |     |    |     |    |     |
| CLEMSON             |     |      | D    | id Not Pl  | ay    |     |    |     |    |     |

| Career Statistics |       |     |     |      |      |       |      |        |       |           |     |       |     |    |     |     |     |     |
|-------------------|-------|-----|-----|------|------|-------|------|--------|-------|-----------|-----|-------|-----|----|-----|-----|-----|-----|
| Season            | GP-GS | Min | Avg | FG-A | Pct  | 3FG-A | Pct  | FT-A   | Pct   | O-D-TOT   | Avg | PF-FO | Ast | TO | Blk | Stl | Pts | Avg |
| 2014-15           | 11-0  | 21  | 1.9 | 1-3  | -333 | 0-0   | .000 | 2-4    | .500  | 1-2-3     | 0.3 | 0-0   | 0.0 | 1  | 0   | 0   | 4   | 0.4 |
| TOTAL             | 11-0  | 21  | 1.9 | 1-3  | -333 | 0-0   | .000 | 2-4    | .500  | 1-2-3     | 0.3 | 0-0   | 0.0 | 1  | 0   | 0   | 4   | 0.4 |
|                   |       |     |     |      |      | Care  | er C | onfere | nce S | Statistic | S   |       |     |    |     |     |     |     |

|         |       |     |     |      |      |       |      | • · · · · · · · |      | <i></i> |     |       |     |    |     |     |     |     |
|---------|-------|-----|-----|------|------|-------|------|-----------------|------|---------|-----|-------|-----|----|-----|-----|-----|-----|
| Season  | GP-GS | Min | Avg | FG-A | Pct  | 3FG-A | Pct  | FT-A            | Pct  | O-D-TOT | Avg | PF-FO | Ast | TO | Blk | Stl | Pts | Avg |
| 2014-15 | 1-0   | 1   | 1.0 | 0-0  | .000 | 0-0   | .000 | 0-0             | .000 | 0-0-0   | 0.0 | 0-0   | 0   | 0  | 0   | 0   | 0   | 0.0 |
| TOTAL   | 1-0   | 1   | 1.0 | 0-0  | .000 | 0-0   | .000 | 0-0             | .000 | 0-0-0   | 0.0 | 0-0   | 0   | 0  | 0   | 0   | 0   | 0.0 |







# 22 Jerian Grant

Senior Guard 6-5 • 203 Bowie, Md. DeMatha

## **Season & Career Bests**

Points

Season 27 vs. Michigan State (12/3/14) Career 27 vs. Michigan State (12/3/14)

Season 7 on two occasions Career 11 vs. Bryant (11/27/11)

Season 12 vs. Duke (1/28/15) 12 vs. Duke (1/28/15)

Steals

5 vs. Binghamton (11/14/14) Season 5 vs. Wake Forest (2/17/15) 6 vs. Army (11/24/13) Career

Season 2 on three occasions 2 on six occasions Career

Field Goals Made

Season 10 vs. UMass (11/22/14) 10 vs. Georgia Tech (1/3/15) 10 on three occasions

3-Point Field Goals Made

Season 6 vs. Chicago State (11/29/14) Career 6 vs. Chicago State (11/29/14)

Free Throws Made

Season 9 vs. NC State (1/25/15) 9 vs. Syracuse (2/24/15) Career 11 on two occasions

Minutes

Season 50 vs. Georgia Tech (1/3/15) Career 50 vs. Georgia Tech (1/3/15)

#### **Games With**

| Double Figure Points | <b>Season</b><br>28 |    |
|----------------------|---------------------|----|
| Double Figure Points | 10                  | 24 |
| 30-Plus Points       | 0                   | 1  |
| 10-Plus Assists      | 4                   | 8  |

Notables

2014-15: Unanimous First Team All-ACC ... ACC All-Defensive Team (coaches)
... became second Notre Dame player with 1,600 points & 600 assists ... ACC CoPlayer of the Week (Dec. 8) ... ACC Player of the Week (Jan. 26) ... Wooden Award
Late Season Top 25 ... Oscar Robertson Trophy Midseason Watch List ... Naismith
Semifinalist ... Jerry West Shooting Guard of the Year finalist ... Hall of Fame Tipoff

All-Tournament Team.

AWARDS & HONORS: Second Team All-BIG EAST (2012-13) ... NABC District V Second Team (2012-13) ... Notre Dame Outstanding Playmaker Award (2012-13) ... BIG EAST All-Rookie Team (2011-12) ... BIG EAST Rookie of the Week (Nov. 21, 2011) ... BIG EAST Weekly Honor Roll (Jan. 30, 2012) ... Notre Dame Newcomer of the Year Award (2011-12) ... Progressive CBE Classic All-Tournament Team (2011).

PERSONAL: Full name is Holdyn Jerian Grant ... son of Beverly and Harvey Grant ... older brother Jerai played basketball at Clemson ... younger brother Jerami played two seasons at Syracuse and currently is in his first season with the Philadelphia Teers after being selected as the 20th overall pick in the 2014 NBA Draft ... youngest

rofers after being selected as the 39th overall pick in the 2014 NBA Draft ... youngest brother is Jaelin, a senior on the DeMatha basketball team ... father Harvey played college basketball at Oklahoma and was the 12th pick overall in the 1988 NBA Draft ... he played in the NBA from 1988-99 ... nephew of four-time NBA champion Horace Grant ... enrolled in the College of Arts and Letters as a sociology major.

| 2014-15 | Game-By | /-Game |
|---------|---------|--------|
|         |         |        |

|                     | MIN   | FG-A  | 3P-A | FT-A | O-D-T | AST | PF | BLK | ST | PTS |
|---------------------|-------|-------|------|------|-------|-----|----|-----|----|-----|
| BINGHAMTON*         | 30    | 6-13  | 1-7  | 3-3  | 0-6-6 | 5   | 2  | 1   | 5  | 14  |
| NAVY*               | 31    | 4-9   | 2-6  | 7-8  | 1-4-5 | 10  | 1  | 0   | 1  | 17  |
| COPPIN STATE*       | 29    | 7-11  | 1-5  | 0-0  | 0-2-2 | 8   | 1  | 0   | 2  | 15  |
| vs. UMass*          | 38    | 10-13 | 1-3  | 3-5  | 0-4-4 | 8   | 3  | 0   | 2  | 24  |
| vs. Providence*     | 38    | 6-13  | 1-3  | 7-8  | 0-1-1 | 6   | 2  | 0   | 0  | 20  |
| GRAMBLING STATE     | * 28  | 4-5   | 2-3  | 3-5  | 0-1-1 | 8   | 1  | 0   | 0  | 13  |
| CHICAGO STATE*      | 31    | 8-12  | 6-8  | 4-4  | 0-2-2 | 5   | 0  | 0   | 0  | 26  |
| MICHIGAN STATE:     | * 45  | 9-17  | 2-8  | 7-8  | 1-3-4 | 6   | 3  | 1   | 3  | 27  |
| FAIRLEIGH DICKINSON | N* 35 | 6-11  | 1-4  | 2-2  | 2-5-7 | 2   | 1  | 1   | 2  | 15  |
| MOUNT ST. MARY'S    | * 26  | 8-13  | 3-7  | 0-0  | 0-3-3 | 3   | 1  | 0   | 2  | 19  |
| FLORIDA STATE*      | 39    | 6-11  | 2-4  | 4-5  | 0-5-5 | 5   | 1  | 0   | 3  | 18  |
| vs. Purdue*         | 37    | 3-13  | 1-3  | 3-4  | 0-4-4 | 9   | 2  | 1   | 2  | 10  |
| NORTHERN ILLINOIS   | S* 30 | 2-9   | 1-7  | 6-7  | 0-0-0 | 6   | 1  | 1   | 0  | 11  |
| HARTFORD*           | 32    | 6-11  | 3-5  | 0-0  | 0-2-2 | 6   | 2  | 0   | 0  | 15  |
| GEORGIATECH*        | 50    | 10-18 | 0-4  | 4-6  | 0-1-1 | 6   | 2  | 1   | 1  | 24  |
| at North Carolina*  | 37    | 1-8   | 0-4  | 6-6  | 0-4-4 | 8   | 5  | 2   | 1  | 8   |
| VIRGINIA*           | 38    | 2-8   | 0-1  | 2-3  | 1-1-2 | 6   | 1  | 0   | 1  | 6   |
| at Georgia Tech*    | 37    | 5-12  | 0-1  | 2-5  | 0-1-1 | 6   | 2  | 0   | 1  | 12  |
| MIAMI*              | 38    | 8-10  | 2-3  | 5-6  | 0-0-0 | 8   | 2  | 1   | 1  | 23  |
| at Virginia Tech*   | 36    | 6-9   | 2-4  | 2-4  | 0-7-7 | 6   | 1  | 2   | 2  | 18  |
| at NC State*`       | 45    | 7-17  | 2-7  | 9-11 | 0-3-3 | 4   | 3  | 1   | 2  | 25  |
| DUKE*               | 40    | 9-15  | 2-4  | 3-4  | 0-6-6 | 12  | 2  | 2   | 3  | 23  |
| at Pittsburgh*      | 39    | 4-9   | 1-4  | 5-7  | 0-0-0 | 3   | 2  | 0   | 4  | 14  |
| BOSTON COLLEGE      | * 39  | 4-11  | 4-6  | 5-8  | 0-2-2 | 7   | 2  | 1   | 4  | 17  |
| at Duke*            | 30    | 3-10  | 0-2  | 1-7  | 0-1-1 | 4   | 3  | 0   | 1  | 7   |
| at Clemson*         | 40    | 7-14  | 1-3  | 7-7  | 0-2-2 | 5   | 1  | 1   | 3  | 22  |
| WAKE FOREST*        | 40    | 7-15  | 2-5  | 8-8  | 0-3-3 | 10  | 1  | 0   | 5  | 24  |
| at Boston College*  | 37    | 5-7   | 0-1  | 0-0  | 2-3-5 | 11  | 1  | 1   | 1  | 10  |
| SYRACUSE*           | 40    | 2-9   | 0-6  | 9-12 | 1-0-1 | 9   | 3  | 0   | 0  | 13  |
| at Louisville*      | 39    | 4-10  | 1-3  | 3-6  | 0-1-1 | 7   | 3  | 0   | 2  | 12  |
| CLEMSON*            | 37    | 6-11  | 1-5  | 6-8  | 1-4-5 | 8   | 3  | 0   | 2  | 19  |
| 1                   |       |       |      |      |       |     | _  |     | _  |     |

| Career Statistics |         |      |      |          |      |         |      |         |         |            |     |       |     |      |     |     |      |       |
|-------------------|---------|------|------|----------|------|---------|------|---------|---------|------------|-----|-------|-----|------|-----|-----|------|-------|
| Season            | GP-GS   | Min  | Avg  | FG-A     | Pct  | 3FG-A   | Pct  | FT-A    | Pct     | O-D-TOT    | Avg | PF-FO | Ast | TO   | Blk | Stl | Pts  | Avg   |
| 2010-11           |         |      |      |          |      |         |      | Die     | d Not P | ay         |     |       |     |      |     |     |      |       |
| 2011-12           | 34-33   | 1232 | 36.2 | 124-326  | .380 | 57-161  | -354 | 113-138 | .819    | 18-79-97   | 2.9 | 58-0  | 169 | 63   | 6   | 44  | 418  | 12.3  |
| 2012-13           | 35-34   | 1270 | 36.3 | 156-384  | .406 | 52-151  | .344 | 101-137 | -737    | 12-89-101  | 2.9 | 62-1  | 194 | 100  | 8   | 44  | 465  | 13.3  |
| 2013-14           | 12-12   | 427  | 35.6 | 72-139   | .518 | 20-49   | .408 | 64-74   | .865    | 4-26-30    | 2.5 | 24-0  | 74  | 22   | 4   | 24  | 228  | 19.0  |
| 2014-15           | 31-31   | 1131 | 36.5 | 175-354  | .494 | 45-136  | .331 | 126-167 | .754    | 9-81-90    | 2.9 | 58-1  | 207 | 64   | 17  | 56  | 521  | 16.8  |
| TOTAL             | 112-110 | 4060 | 36.2 | 527-1203 | .438 | 174-497 | .350 | 404-516 | .783    | 43-275-318 | 2.8 | 202-2 | 644 | 249  | 35  | 168 | 1632 | 14.6  |
|                   |         |      |      |          |      | C- "-   |      |         |         | C+-+:-+:-  | _   |       |     |      |     |     |      |       |
|                   |         |      |      |          |      |         | erC  |         | nce:    | Statistic  | 5   |       |     |      |     |     |      |       |
| Season            | GP-GS   | Min  | Avg  | FG-A     | Pct  | 3FG-A   | Pct  | FT-A    | Pct     | O-D-TOT    | Avg | PF-FO | Ast | TO   | Blk | Stl | Pts  | Avg   |
| 2010-11           |         |      |      |          |      |         |      | Di      | d Not P | lay        |     |       |     |      |     |     |      |       |
| 2011-12           | 18-18   | 680  | 37.8 | 65-191   | .340 | 33-100  | .330 | 59-71   | .831    | 11-29-40   | 2.2 | 34-0  | 96  | 37   | 3   | 22  | 222  | 12.3  |
| 2012-13           | 18-18   | 687  | 38.2 | 81-207   | .391 | 30-88   | .341 | 64-87   | .736    | 7-47-54    | 3.0 | 33-1  | 107 | 57   | 1   | 19  | 256  | 14.2  |
| 2013-14           |         |      |      |          |      |         |      | Di      | d Not P | lay        |     |       |     |      |     |     |      |       |
| 2014-15           | 18-18   | 701  | 38.9 | 96-204   | .471 | 20-67   | .299 | 83-113  | .735    | 5-44-49    | 2.7 | 38-1  | 125 | 47   | 12  | 37  | 295  | 16.4  |
| TOTAL             | E/E/.   | 2068 | 28.2 | 242-602  | 4.02 | 82-255  | 225  | 206-271 | 760     | 22-120-1/2 | 2.6 | 105-2 | 228 | 1/.1 | 16  | 78  | 772  | 1/, 2 |







# 23 Martinas Geben

Freshman **Forward** 6-9 • 255 Vilnius, Lithuania St. Maria Goretti (Md.)

## **Season & Career Bests**

Points 12 vs. Coppin State (11/19/14) 12 vs. Coppin State (11/19/14) Season Career

Rebounds

6 vs. Coppin State (11/19/14) Season Career 6 vs. Coppin State (11/19/14)

Assists

Season 2 on two occasions Career 2 on two occasions

Steals

Season 1 vs. Binghamton (11/14/14) Career 1 vs. Binghamton (11/14/14)

Blocks

Season 2 on two occasions Career 2 on two occasions

Season 3 on two occasions 3 on two occasions Career

3-Point Field Goals Made Season --

Career

Free Throws Made

6 vs. Coppin State (11/19/14) Season Career 6 vs. Coppin State (11/19/14)

Minutes

Season 20 vs. Coppin State (11/19/14) Career 20 vs. Coppin State (11/19/14)

#### **Games With**

|                      | Season | Career |
|----------------------|--------|--------|
| Double Figure Points | 1      | 1      |
| 20-Plus Points       |        |        |
| 30-Plus Points       | 0      | 0      |
| 10-Plus Rebounds     |        |        |
| 10-Plus Assists      | 0      | 0      |
| Double-Double        | 0      | o      |

#### **Notables**

2014-15: Scored a career-high 12 points against Coppin State (Nov. 19) ... made first career start vs. Geogia Tech (Jan. 14).

PERSONAL: Full name is Martinas Geben ... born in Vilnius, Lithuania ... son of Artur and Elena Geben ... has a younger sister, Karolina ... enrolled in the First Year of Studies.

## 2014-15 Game-By-Game

|                     | MIN | FG-A | 3P-A | FT-A      | O-D-T | AST | PF | BLK | ST | PTS |
|---------------------|-----|------|------|-----------|-------|-----|----|-----|----|-----|
| BINGHAMTON          | 13  | 0-0  | 0-0  | 0-0       | 0-1-1 | 0   | 1  | 1   | 1  | 0   |
| NAVY                | 13  | 3-3  | 0-0  | 0-0       | 2-2-4 | 0   | 2  | 1   | 0  | 6   |
| COPPIN STATE        | 20  | 3-4  | 0-0  | 6-9       | 3-3-6 | 2   | 0  | 2   | 0  | 12  |
| vs. UMass           | 4   | 0-0  | 0-0  | 0-0       | 0-0-0 | 0   | 0  | 0   | 0  | 0   |
| vs. Providence      | 4   | 0-0  | 0-0  | 0-0       | 1-1-2 | 0   | 1  | 0   | 0  | 0   |
| GRAMBLING STATE     | 15  | 2-2  | 0-0  | 1-1       | 0-2-2 | 1   | 1  | 0   | 0  | 5   |
| CHICAGO STATE       | 14  | 0-0  | 0-0  | 1-2       | 1-3-4 | 1   | 4  | 2   | 0  | 1   |
| MICHIGAN STATE      | 11  | 0-2  | 0-0  | 0-0       | 0-0-0 | 0   | 0  | 0   | 0  | 0   |
| FAIRLEIGH DICKINSON | 10  | 0-0  | 0-0  | 0-0       | 0-1-1 | 1   | 0  | 1   | 0  | 0   |
| MOUNT ST. MARY'S    | 3   | 0-1  | 0-0  | 4-4       | 0-1-1 | 0   | 0  | 0   | 0  | 4   |
| FLORIDA STATE       | 6   | 1-2  | 0-0  | 0-0       | 1-0-1 | 0   | 2  | 0   | 0  | 2   |
| vs. Purdue          | 8   | 1-1  | 0-0  | 0-0       | 0-1-1 | 0   | 5  | 0   | 0  | 2   |
| NORTHERN ILLINOIS   | 8   | 0-1  | 0-0  | 0-0       | 1-0-1 | 0   | 0  | 0   | 0  | 0   |
| HARTFORD            | 6   | 0-0  | 0-0  | 1-2       | 0-3-3 | 1   | 1  | 0   | 0  | 1   |
| GEORGIA TECH        | 11  | 0-0  | 0-0  | 0-0       | 0-3-3 | 0   | 1  | 0   | 0  | 0   |
| at North Carolina   | 4   | 0-0  | 0-0  | 0-0       | 0-0-0 | 0   | 2  | 0   | 0  | 0   |
| VIRGINIA            | 13  | 0-3  | 0-0  | 1-2       | 0-1-1 | 0   | 1  | 0   | 0  | 1   |
| at Georgia Tech*    | 6   | 0-0  | 0-0  | 0-0       | 0-0-0 | 0   | 1  | 0   | 0  | 0   |
| MIAMI               |     |      | D    | id Not Pl | ay    |     |    |     |    |     |
| at Virginia Tech    | 5   | 1-1  | 0-0  | 0-0       | 0-1-1 | 2   | 0  | 0   | 0  | 2   |
| at NC State         |     |      | D    | id Not Pl | ay    |     |    |     |    |     |
| DUKE                |     |      | D    | id Not Pl | ay    |     |    |     |    |     |
| at Pittsburgh       |     |      | D    | id Not Pl | ay    |     |    |     |    |     |
| BOSTON COLLEGE      |     |      | D    | id Not Pl | ay    |     |    |     |    |     |
| at Duke             | 7   | 0-0  | 0-0  | 0-0       | 0-2-2 | 1   | 0  | 1   | 0  | 0   |
| at Clemson          |     |      | D    | id Not Pl | ay    |     |    |     |    |     |
| WAKE FOREST         |     |      | D    | id Not Pl | ay    |     |    |     |    |     |
| at Boston College   | 2   | 0-0  | 0-0  | 0-0       | 0-1-1 | 0   | 0  | 0   | 0  | 0   |
| SYRACUSE            |     |      | D    | id Not Pl | ay    |     |    |     |    |     |
| at Louisville       |     |      | D    | id Not Pl | ay    |     |    |     |    |     |
| CLEMSON             | 1   | 0-0  | 0-0  | 0-0       | 0-0-0 | 0   | 0  | 0   | 0  | 0   |

\* - indicates game started

## **Career Statistics**

| Season  | GP-GS | Min | Avg | FG-A  | Pct  | 3FG-A | Pct  | FT-A  | Pct  | O-D-TOT | Avg | PF-FO | Ast | TO | Blk | Stl | Pts | Avg |
|---------|-------|-----|-----|-------|------|-------|------|-------|------|---------|-----|-------|-----|----|-----|-----|-----|-----|
| 2014-15 | 22-1  | 194 | 8.8 | 11-20 | .550 | 0-0   | .000 | 14-20 | .700 | 9-26-35 | 1.6 | 23-1  | 9   | 13 | 8   | 1   | 36  | 1.6 |
|         |       |     |     |       |      |       |      |       |      | 9-26-35 |     |       |     |    |     |     |     |     |

### **Career Conference Statistics**

| Season  | GP-GS | Min | Avg | FG-A | Pct  | 3FG-A | Pct  | FT-A | Pct  | O-D-TOT | Avg | PF-FO | Ast | TO | Blk | Stl | Pts | Avg |
|---------|-------|-----|-----|------|------|-------|------|------|------|---------|-----|-------|-----|----|-----|-----|-----|-----|
| 2014-15 | 9-1   | 55  | 6.1 | 2-6  | -333 | 0-0   | .000 | 1-2  | .500 | 1-8-9   | 1.0 | 8-0   | 3   | 1  | 1   | 0   | 5   | 0.6 |
| TOTAL   | 9-1   | 55  | 6.1 | 2-6  | -333 | 0-0   | .000 | 1-2  | .500 | 1-8-9   | 1.0 | 8-0   | 3   | 1  | 1   | 0   | 5   | 0.6 |







## 24 Pat Connaughton

Senior Guard/Forward 6-5 • 218 Arlington, Mass. St. John's Prep

## **Season & Career Bests**

**Points** 

Season 21 vs. Northern Illinois (12/22/14) 21 vs. Virginia (1/10/15) 24 vs. Sam Houston State (11/16/11)

Season 15 vs. Syracuse (2/24/15) Career 15 vs. Syracuse (2/24/15)

Season 4 on two occasions Career 7 on three occasions

Steals

Season 3 vs. Hartford (12/30/14) 3 on seven occasions Career

**Blocks** 

Season 3 vs. North Carolina (1/5/15) 3 vs. BYU (11/17/12) 3 vs. North Carolina (1/5/15) Career

Field Goals Made

Season 8 on three occasions Career 9 on two occasions

**3-Point Field Goals Made**Season 5 vs. Northern Illinois (12/22/14) 5 vs. Virginia Tech (1/22/15) 7 vs. Villanova (2/18/12)

Free Throws Made

Season 5 vs. Michigan State (12/3/14) 5 vs. Georgia Tech (1/14/15) Career 7 vs. Louisville (2/9/13)

Minutes

Season 50 vs. Georgia Tech (1/3/15) Career 56 vs. Louisville (2/9/13)

#### **Games With**

|                      | Season | Career |
|----------------------|--------|--------|
| Double Figure Points | 23     | 71     |
| 20-Plus Points       | 2      | 10     |
| 30-Plus Points       | 0      | O      |
| 10-Plus Rebounds     |        |        |
| 10-Plus Assists      |        |        |
| Double-Double        |        |        |

Notables

2014-15: Third Team All-ACC ... third player in program history with 100-plus consecutive starts ... became Notre Dame's 56th member of the 1,000-point club with his 10th point in the season opener versus Binghamton ... 10th player at ND with 1,300 points and 700 rebounds ... Julius Erving Small Forward of the Year Award candidate ... Hall of Fame Tipoff All-Tournament Team (2014-15). AWARDS & HONORS: Two-time team captain (2013-14, & 2014-15) ... Honorable Mention All-ACC (2013-14) ... ACC Academic Honor Roll (2013-14) ... Notre Dame Defensive Player of the Year (2013-14) ... BIG EAST Championship All-Tournament Team (2012-13) ... Notre Dame Defensive Player of the Year (2012-13) ... BIG EAST Rookie of the Week (Feb. 6, 2012) ... BIG EAST All-Academic Team (2011-12).

PERSONAL: Full pame is Patrick Possio Captain Member of the Year (2012-14) and the Person Captain (2013-14)...

13)... BIG EAST ROOKIE OF the Week (Feb. 9, 2012) ... BIG EAST RIFACED THE TEAM (2011-12).

PERSONAL: Full name is Patrick Bergin Connaughton ... born in Arlington, Massachusetts ... son of Leonard and Susan Connaughton ... father played football at Framingham State College ... member of the National Honor Society in high school ... participated in Notre Dame's Rosenthal Leadership Academy ... graduated from same high school as Notre Dame football coach Brian Kelly ... enrolled in the Mendoza College of Business as management consulting major.

BASEBALL: Drafted in the 2014 Major League Baseball Draft in the fourth round (121st nick overall ) by the Baltimore Orioles.

(121st pick overall) by the Baltimore Orioles.


## 2014-15 Game-By-Game

|                                | MIN   | FG-A | зР-А | FT-A | O-D-T   | AST | PF | BLK | ST | PTS |
|--------------------------------|-------|------|------|------|---------|-----|----|-----|----|-----|
| BINGHAMTON*                    | 28    | 6-9  | 4-5  | 1-2  | 1-9-10  | 1   | 0  | 0   | 0  | 17  |
| NAVY*                          | 28    | 4-9  | 4-6  | 1-2  | 0-8-8   | 3   | 2  | 0   | 0  | 13  |
| COPPIN STATE*                  | 27    | 3-5  | 0-2  | 2-2  | 2-10-12 | 3   | 0  | 1   | 1  | 8   |
| vs. UMass*                     | 34    | 7-12 | 4-7  | 0-0  | 0-5-5   | 0   | 4  | 0   | 1  | 18  |
| vs. Providence*                | 36    | 4-9  | 3-6  | 2-3  | 2-9-11  | 1   | 2  | 0   | 1  | 13  |
| GRAMBLING STATE                | * 28  | 4-8  | 2-6  | 0-0  | 0-3-3   | 4   | 0  | 2   | 1  | 10  |
| CHICAGO STATE*                 | 29    | 6-10 | 3-7  | 2-2  | 1-4-5   | 4   | 1  | 0   | 1  | 17  |
| MICHIGAN STATE                 | * 44  | 3-11 | 1-6  | 5-5  | 2-6-8   | 0   | 2  | 2   | 2  | 12  |
| FAIRLEIGH DICKINSOI            | N* 35 | 8-13 | 3-6  | 0-0  | 3-4-7   | 1   | 3  | 2   | 0  | 19  |
| MOUNT ST. MARY'                | S* 22 | 2-4  | 0-1  | 0-0  | 2-4-6   | 2   | 2  | 0   | 1  | 4   |
| FLORIDA STATE*                 | 39    | 3-13 | 2-7  | 1-2  | 2-7-9   | 0   | 3  | 2   | 0  | 9   |
| vs. Purdue*                    | 36    | 6-15 | 3-8  | 4-6  | 1-13-14 | 2   | 0  | 2   | 0  | 19  |
| NORTHERN ILLINOI:              | S* 31 | 8-12 | 5-9  | 0-0  | 1-9-10  | 0   | 3  | 0   | 0  | 21  |
| HARTFORD*                      | 30    | 6-11 | 4-8  | 0-0  | 0-7-7   | 2   | 0  | 1   | 3  | 16  |
| GEORGIATECH*                   | 50    | 4-8  | 2-5  | 0-2  | 0-8-8   | 1   | 1  | 2   | 1  | 10  |
| at North Carolina*             | 39    | 5-11 | 4-7  | 2-4  | 1-8-9   | 1   | 2  | 3   | 0  | 16  |
| VIRGINIA*                      | 38    | 8-15 | 4-9  | 1-1  | 2-6-8   | 2   | 1  | 0   | 1  | 21  |
| at Georgia Tech*               | 38    | 2-8  | 1-4  | 5-5  | 0-7-7   | 2   | 3  | 0   | 1  | 10  |
| MIAMI*                         | 36    | 3-10 | 2-8  | 2-2  | 1-10-11 | 1   | 2  | 2   | 0  | 10  |
| at Virginia Tech*              | 36    | 6-8  | 5-6  | 0-0  | 0-10-10 | 2   | 2  | 0   | 1  | 17  |
| at NC State *                  | 36    | 4-9  | 2-5  | 1-2  | 3-4-7   | 2   | 5  | 0   | 0  | 11  |
| DUKE*                          | 39    | 5-8  | 3-6  | 0-0  | 3-9-12  | 1   | 3  | 0   | 2  | 13  |
| at Pittsburgh*                 | 40    | 2-4  | 1-3  | 3-3  | 1-5-6   | 1   | 3  | 0   | 1  | 8   |
| BOSTON COLLEGE                 | * 39  | 4-11 | 2-7  | 1-2  | 0-4-4   | 3   | 1  | 1   | 1  | 11  |
| at Duke*                       | 31    | 3-7  | 3-5  | 0-0  | 2-3-5   | 0   | 2  | 2   | 0  | 9   |
| Clemson*                       | 40    | 5-11 | 3-6  | 1-1  | 2-4-6   | 1   | 1  | 0   | 0  | 14  |
| WAKE FOREST*                   | 30    | 4-12 | 3-8  | 2-2  | 0-4-4   | 2   | 1  | 0   | 0  | 13  |
| at Boston College <sup>3</sup> | 31    | 3-7  | 2-5  | 0-0  | 1-3-4   | 1   | 3  | 0   | 0  | 8   |
| SYRACUSE*                      | 40    | 3-9  | 3-7  | 4-4  | 1-14-15 | 0   | 3  | 1   | 1  | 13  |
| at Louisville*                 | 34    | 2-7  | 1-5  | 0-0  | 0-6-6   | 1   | 3  | 0   | 0  | 5   |
| CLEMSON*                       | 34    | 3-8  | 1-6  | 0-0  | 0-4-4   | 2   | 2  | 1   | 0  | 7   |

|                    |                |            |              |                       |              |                         | Ca           | reer St              | atis            | tics                            |                   |                   |               |          |          |           |            |                                    |
|--------------------|----------------|------------|--------------|-----------------------|--------------|-------------------------|--------------|----------------------|-----------------|---------------------------------|-------------------|-------------------|---------------|----------|----------|-----------|------------|------------------------------------|
| Season             | GP-GS          | Min        | Avg          | FG-A                  | Pct          | 3FG-A                   | Pct          | FT-A                 | Pct             | O-D-TOT                         | Avg               | PF-FO             | Ast           | TO       | Blk      | Stl       | Pts        | Avg                                |
| 2011-12            | 34-18          | 820        | 24.1         | 85-201                | .423         | 41-120                  | .342         | 28-37                | .757            | 33-117-150                      | 4.4               | 46-1              | 30            | 24       | 5        | 17        | 239        | 7.0                                |
| 2012-13            | 35-35          | 1123       | 32.1         | 109-245               | .445         | 58-154                  | -377         | 34-48                | .708            | 25-139-164                      | 4.7               | 54-0              | 75            | 31       | 12       | 16        | 310        | 8.9                                |
| 2013-14            | 32-32          | 1190       | 37.2         | 155-343               | .452         | 76-201                  | .378         | 55-66                | .833            | 38-189-227                      | 7.1               | 57-0              | 95            | 35       | 18       | 33        | 441        | 13.8                               |
| 2014-15            | 31-31          | 1078       | 34.8         | 136-294               | .463         | 80-186                  | .430         | 40-52                | .769            | 34-207-241                      | 7.8               | 59-1              | 46            | 33       | 26       | 20        | 392        | 12.6                               |
| TOTAL              | 132-116        | 4211       | 31.9         | 485-1083              | .448         | 255-661                 | .386         | 157-203              | ·773            | 130-652-782                     | 5.9               | 216-2             | 246           | 123      | 61       | 86        | 1382       | 10.5                               |
|                    |                |            |              |                       |              |                         |              |                      |                 |                                 |                   |                   |               |          |          |           |            |                                    |
|                    |                |            |              |                       |              | Caro                    | or C         | onfore               | nca             | Statistic                       | _                 |                   |               |          |          |           |            |                                    |
|                    |                |            |              |                       |              |                         |              |                      |                 | Statistic                       | S                 |                   |               |          |          |           |            |                                    |
| Season             | GP-GS          | Min        | Avg          | FG-A                  | Pct          | Care<br>3FG-A           | er C         | onfere               | nce<br>Pct      | Statistics<br>O-D-TOT           | <b>S</b><br>Avg   | PF-FO             | Ast           | то       | Blk      | Stl       | Pts        | Avg                                |
| Season<br>2011-12  | GP-GS<br>18-12 | Min<br>404 | Avg          | <b>FG-A</b><br>43-105 | Pct<br>.410  |                         |              |                      |                 |                                 |                   | <b>PF-FO</b> 28-1 | <b>Ast</b> 18 | TO 14    | Blk<br>4 | Stl<br>10 | Pts        | <b>Avg</b> 6.3                     |
|                    |                |            |              |                       |              | 3FG-A                   | Pct          | FT-A                 | Pct             | O-D-TOT                         | Avg               |                   |               |          |          |           |            |                                    |
| 2011-12            | 18-12          | 404        | 22.4         | 43-105                | .410         | 3FG-A                   | .338         | <b>FT-A</b><br>4-6   | <b>Pct</b> .667 | <b>O-D-TOT</b><br>16-67-83      | <b>Avg</b><br>4.6 | 28-1              | 18            | 14       | 4        | 10        | 114        | 6.3                                |
| 2011-12<br>2012-13 | 18-12<br>18-18 | 404<br>586 | 22.4<br>32.6 | 43-105<br>49-123      | .410<br>.398 | 3FG-A<br>24-71<br>22-70 | .338<br>.314 | FT-A<br>4-6<br>22-30 | .667<br>.733    | O-D-TOT<br>16-67-83<br>16-71-87 | 4.6<br>4.8        | 28-1<br>31-0      | 18<br>35      | 14<br>17 | 4<br>5   | 10<br>6   | 114<br>142 | 6. <sub>3</sub><br>7. <sub>9</sub> |







# 30 Zach Auguste

Junior Forward 6-10 • 242 Marlborough, Mass. New Hampton Prep

## **Season & Career Bests**

#### Points

Season 26 vs. Florida State (12/13/14) Career 26 vs. Florida State (12/13/14)

#### Rebounds

Season 11 vs. Fairleigh Dickinson (12/6/14) Career 12 vs. Clemson (2/11/14)

#### Assists

Season 3 vs. Northern Illinois (12/22/14) 3 vs. Clemson (3/7/15) Career 3 vs. Northern Illinois (12/22/14) 3 vs. Clemson (3/7/15)

#### Steals

Season 3 on two occasions Career 4 vs. Virginia (1/28/14)

#### Blocks

Season 2 on four occasions Career 3 vs. Providence (2/16/13)

#### Field Goals Made

Season 11 vs. Florida State (12/13/14) Career 11 vs. Florida State (12/13/14)

#### 3-Point Field Goals Made Season --

Career --

### Free Throws Made

Season 8 vs. Wake Forest (2/17/15) Career 8 vs. Wake Forest (2/17/15)

#### Minutes

Season 37 vs. Providence (11/23/14) Career 38 vs. Clemson (2/11/14)

### **Games With**

|                      | Season | Career |
|----------------------|--------|--------|
| Double Figure Points | 23     | 34     |
| 20-Plus Points       | 3      | 3      |
| 30-Plus Points       |        | 0      |
| 10-Plus Rebounds     | 3      | 4      |
| 10-Plus Assists      | 0      | 0      |
| Double-Double        | 3      | 4      |

#### **Notables**

2014-15: Andy Katz Player of the Week (Dec. 15) ... Lute Olson/CollegeInsider. com Co-National Player of the Week (Dec. 15) ... earned those accolades after scoring a career-high 26 points against Florida State in the ACC opener.

**PERSONAL:** Full name is Zachary Elias Auguste ... born in Cambridge, Massachusetts ... son of Jean Bazile Auguste and Lea Tzimoulis ... awarded the community service award (bronze level) and earned the faculty award as an honor roll student at New Hampton High School ... active as a member of the St. Anargyroi Greek Orthodox Church, Boys and Girls Club of MetroWest and at the Togo Palazzi Basketball School ... enrolled in the College of Arts and Letters as a film, television and theatre major.

## 2014-15 Game-By-Game

|                             | MIN             | FG-A  | 3P-A | FT-A      | O-D-T  | AST | PF | BLK | ST | PTS |
|-----------------------------|-----------------|-------|------|-----------|--------|-----|----|-----|----|-----|
| BINGHAMTON*                 | 26              | 7-11  | 0-0  | 5-7       | 3-4-7  | 0   | 4  | 1   | 0  | 19  |
| NAVY*                       | 19              | 7-11  | 0-0  | 6-7       | 1-3-4  | 0   | 2  | 0   | 1  | 20  |
| COPPIN STATE*               | 22              | 9-9   | 0-0  | 3-3       | 1-6-7  | 1   | 2  | 0   | 1  | 21  |
| vs. UMass*                  | 29              | 5-9   | 0-0  | 1-4       | 2-8-10 | 0   | 4  | 2   | 0  | 11  |
| vs. Providence*             | 37              | 5-8   | 0-0  | 5-7       | 1-2-3  | 0   | 4  | 1   | 3  | 15  |
| GRAMBLING STATE             | * 22            | 5-5   | 0-0  | 2-3       | 0-6-6  | 0   | 1  | 2   | 0  | 12  |
| CHICAGO STATE*              | 24              | 4-7   | 0-0  | 1-4       | 0-8-8  | 2   | 0  | 1   | 1  | 9   |
| MICHIGAN STATE*             | 19              | 2-7   | 0-0  | 0-1       | 0-4-4  | 0   | 2  | 0   | 0  | 4   |
| FAIRLEIGH DICKINSON         | l* 24           | 4-7   | 0-0  | 3-6       | 4-7-11 | 0   | 3  | 2   | 3  | 11  |
| MOUNT ST. MARY'S            | °* 22           | 7-12  | 0-0  | 5-7       | 4-4-8  | 2   | 1  | 1   | 1  | 19  |
| FLORIDA STATE*              | 26              | 11-15 | 0-0  | 4-5       | 2-5-7  | 0   | 3  | 1   | 0  | 26  |
| vs. Purdue*                 | 16              | 5-8   | 0-0  | 0-1       | 0-3-3  | 1   | 5  | 1   | 0  | 10  |
| NORTHERN ILLINOIS           | * 20            | 7-7   | 0-0  | 2-4       | 5-3-8  | 3   | 1  | 0   | 0  | 16  |
| HARTFORD*                   | 28              | 6-8   | 0-0  | 3-4       | 4-3-7  | 1   | 1  | 0   | 1  | 15  |
| GEORGIATECH*                | 25              | 4-6   | 0-0  | 5-6       | 2-2-4  | 1   | 4  | 1   | 0  | 13  |
| at North Carolina*          | 33              | 6-10  | 0-0  | 6-6       | 4-2-6  | 0   | 3  | 2   | 0  | 18  |
| VIRGINIA*                   | 22              | 2-7   | 0-0  | 0-2       | 4-1-5  | 0   | 4  | 0   | 0  | 4   |
| at Georgia Tech             |                 |       | Di   | d Not Tra | vel    |     |    |     |    |     |
| MIAMI                       | 9               | 1-3   | 0-0  | 2-2       | 2-2-4  | 0   | 0  | 0   | 1  | 4   |
| at Virginia Tech*           | 20              | 5-10  | 0-0  | 6-10      | 4-4-8  | 0   | 4  | 0   | 0  | 16  |
| at NC State*                | 36              | 5-9   | 0-0  | 0-2       | 5-6-11 | 1   | 1  | 1   | 0  | 10  |
| DUKE*                       | 22              | 6-11  | 0-0  | 2-3       | 2-4-6  | 2   | 3  | 1   | 0  | 14  |
| at Pittsburgh*              | 23              | 6-10  | 0-0  | 0-0       | 0-7-7  | 2   | 1  | 0   | 0  | 12  |
| BOSTON COLLEGE <sup>5</sup> | <sup>k</sup> 29 | 7-11  | 0-0  | 2-4       | 1-4-5  | 1   | 1  | 0   | 0  | 16  |
| at Duke*                    | 13              | 0-2   | 0-0  | 0-2       | 0-2-2  | 0   | 1  | 0   | 1  | 0   |
| at Clemson*                 | 19              | 1-6   | 0-0  | 0-1       | 2-1-3  | 2   | 2  | 0   | 1  | 2   |
| WAKE FOREST*                | 14              | 2-3   | 0-0  | 8-9       | 2-2-4  | 0   | 4  | 0   | 1  | 12  |
| at Boston College*          | 24              | 6-10  | 0-0  | 2-2       | 2-5-7  | 1   | 2  | 1   | 0  | 14  |
| SYRACUSE*                   | 27              | 5-7   | 0-0  | 0-1       | 2-4-6  | 0   | 2  | 0   | 1  | 10  |
| at Louisville*              | 18              | 1-2   | 0-0  | 0-0       | 1-2-3  | 1   | 4  | 0   | 1  | 2   |
| CLEMSON*                    | 29              | 9-13  | 0-0  | 1-1       | 2-2-4  | 3   | 2  | 1   | 2  | 19  |

\* - indicates game started

|         | Career Statistics |      |      |         |      |       |      |         |      |             |     |       |     |    |     |     |     |      |
|---------|-------------------|------|------|---------|------|-------|------|---------|------|-------------|-----|-------|-----|----|-----|-----|-----|------|
| Season  | GP-GS             | Min  | Avg  | FG-A    | Pct  | 3FG-A | Pct  | FT-A    | Pct  | O-D-TOT     | Avg | PF-FO | Ast | TO | Blk | Stl | Pts | Avg  |
| 2012-13 | 25-0              | 268  | 10.7 | 39-75   | .520 | 0-0   | .000 | 15-22   | .682 | 26-42-68    | 2.7 | 41-1  | 5   | 22 | 12  | 10  | 93  | 3.7  |
| 2013-14 | 30-13             | 489  | 16.3 | 86-169  | .509 | 0-1   | .000 | 29-60   | .483 | 55-74-129   | 4.3 | 58-1  | 8   | 23 | 11  | 11  | 201 | 6.7  |
| 2014-15 | 30-29             | 697  | 23.2 | 150-244 | .615 | 0-0   | .000 | 74-114  | .649 | 62-116-178  | 5.9 | 71-1  | 24  | 50 | 19  | 19  | 374 | 12.5 |
| TOTAL   | 85-42             | 1454 | 17.1 | 275-488 | .564 | 0-1   | .000 | 118-196 | .602 | 143-232-375 | 4.4 | 170-3 | 37  | 95 | 42  | 42  | 668 | 7.9  |
|         |                   |      |      |         |      | Care  | er C | onfere  | nce  | Statistic   | S   |       |     |    |     |     |     |      |
| Season  | GP-GS             | Min  | Avg  | FG-A    | Pct  | 3FG-A | Pct  | FT-A    | Pct  | O-D-TOT     | Avg | PF-FO | Ast | TO | Blk | Stl | Pts | Avg  |
| 2012-13 | 13-0              | 167  | 12.8 | 22-44   | .500 | 0-0   | .000 | 7-9     | .778 | 19-22-41    | 3.2 | 26-1  | 5   | 14 | 5   | 6   | 51  | 3.9  |
| 2013-14 | 18-12             | 333  | 18.5 | 51-104  | .490 | 0-1   | .000 | 17-36   | .472 | 35-42-77    | 4.3 | 40-1  | 3   | 13 | 6   | 8   | 119 | 6.6  |
| 2014-15 | 17-16             | 389  | 22.9 | 77-135  | .570 | 0-0   | .000 | 38-56   | .679 | 37-55-92    | 5.4 | 41-0  | 14  | 28 | 8   | 8   | 192 | 11.3 |



48-28

889

18.5 150-283

0-1

.000

TOTAL



62-101

91-119-210

107-2

362 7.5



# 32 Steve Vasturia

Sophomore Guard 6-6 • 207 Medford, N.J. St. Joseph's Prep

## Season & Career Bests

Points

19 vs. Mount St. Mary's (12/9/14) 19 vs. Mount St. Mary's (12/9/14)

7 vs. UMass (11/22/14) Season 7 vs. UMass (11/22/14)

Assists

4 on two occasions Season 4 on two occasions Career

Steals

4 vs. UMass (11/22/14) Season 4 vs. Syracuse (2/24/15) 4 vs. UMass (11/22/14) Career

4 vs. Syracuse (2/24/15)

**Blocks** 

Season 1 on four occasions Career 1 on six occasions

#### Field Goals Made

7 vs. Mount St. Mary's (12/9/14) 7 vs. Boston College (2/4/15) 7 vs. Mount St. Mary's (12/9/14) 7 vs. Boston College (2/4/15)

**3-Point Field Goals Made**Season 4 vs. Wake Forest (2/17/15) Career 4 vs. Wake Forest (2/17/15)

Free Throws Made

Season 6 on two occasions Career 6 on three occasions

Minutes

Season 42 vs. Michigan State (12/3/14) 42 vs. Georgia Tech (1/3/15) 42 vs. Michigan State (12/3/14) 42 vs. Georgia Tech (1/3/15)

#### **Games With**

| Double Figure Points | Season |    |
|----------------------|--------|----|
| Double Figure Points | 16     | 20 |
| 30-Plus Points       | 0      | o  |
| 10-Plus Rebounds     | 0      | 0  |
| 10-Plus Assists      |        |    |
| Double-Double        | 0      | 0  |

#### **Notables**

2014-15: Posted career highs for rebounds (7) and steals (4) against UMass (Nov. 22) ... scored a career-best 19 points versus Mount St. Mary's (Dec. 9).

PERSONAL: Full name is Stephen Paul Vasturia ... born in Philadelphia, Pennsylvania ... son of John and Kathleen Vasturia ... father John played baseball and football at Pennsylvania and mother Kathleen played basketball at Dickinson College ... has an older brother Patrick and younger brother Michael ... enrolled in the Mendoza College of Business.

## 2014-15 Game-By-Game

|                     | MIN   | FG-A | 3P-A | FT-A | O-D-T | AST | PF | BLK | ST | PTS |
|---------------------|-------|------|------|------|-------|-----|----|-----|----|-----|
| BINGHAMTON*         | 23    | 2-2  | 1-1  | 0-0  | 0-1-1 | 2   | 1  | 0   | 2  | 5   |
| NAVY*               | 32    | 2-4  | 1-3  | 0-0  | 0-3-3 | 0   | 2  | 1   | 2  | 5   |
| COPPIN STATE*       | 22    | 3-6  | 3-4  | 0-0  | 0-2-2 | 2   | 3  | 0   | 1  | 9   |
| vs. UMass*          | 36    | 2-8  | 1-4  | 2-2  | 1-6-7 | 2   | 2  | 0   | 4  | 7   |
| vs. Providence*     | 32    | 4-8  | 3-6  | 0-0  | 3-2-5 | 2   | 2  | 0   | 0  | 11  |
| GRAMBLING STATE     | * 25  | 2-5  | 2-5  | 0-0  | 0-2-2 | 2   | 0  | 1   | 0  | 6   |
| CHICAGO STATE*      | 22    | 3-6  | 0-2  | 1-1  | 0-1-1 | 4   | 0  | 0   | 0  | 7   |
| MICHIGAN STATE      | * 42  | 4-7  | 2-4  | 2-3  | 0-1-1 | 1   | 4  | 0   | 0  | 12  |
| FAIRLEIGH DICKINSOI | N* 31 | 2-6  | 0-4  | 6-7  | 0-2-2 | 3   | 2  | 0   | 2  | 10  |
| MOUNT ST. MARY      | S*29  | 7-7  | 3-3  | 2-2  | 0-4-4 | 3   | 2  | 1   | 0  | 19  |
| FLORIDA STATE*      | 35    | 2-3  | 1-2  | 0-0  | 0-4-4 | 2   | 0  | 0   | 0  | 5   |
| vs. Purdue*         | 34    | 5-8  | 1-3  | 0-0  | 0-2-2 | 2   | 2  | 0   | 0  | 11  |
| NORTHERN ILLINOIS   | S* 29 | 4-8  | 2-5  | 0-0  | 0-6-6 | 1   | 3  | 0   | 2  | 10  |
| HARTFORD*           | 26    | 2-6  | 1-4  | 0-0  | 3-1-4 | 0   | 1  | 0   | 0  | 5   |
| GEORGIA TECH*       | 42    | 5-10 | 1-5  | 6-7  | 1-5-6 | 3   | 1  | 0   | 1  | 17  |
| at North Carolina*  | 31    | 2-6  | 1-3  | 0-2  | 1-4-5 | 1   | 2  | 0   | 0  | 5   |
| VIRGINIA*           | 25    | 0-5  | 0-2  | 0-0  | 1-2-3 | 1   | 3  | 0   | 0  | 0   |
| at Georgia Tech*    | 28    | 4-7  | 2-3  | 1-1  | 0-2-2 | 1   | 1  | 0   | 1  | 11  |
| MIAMI*              | 34    | 5-8  | 1-4  | 0-0  | 0-5-5 | 3   | 3  | 1   | 1  | 11  |
| at Virginia Tech*   | 22    | 3-6  | 1-2  | 0-0  | 2-3-5 | 4   | 5  | 0   | 1  | 7   |
| at NC State*        | 36    | 3-10 | 2-6  | 1-2  | 1-3-4 | 0   | 0  | 1   | 2  | 9   |
| DUKE*               | 34    | 1-5  | 1-3  | 4-4  | 0-3-3 | 1   | 4  | 0   | 1  | 7   |
| at Pittsburgh*      | 38    | 5-8  | 2-4  | 0-0  | 0-1-1 | 2   | 3  | 0   | 2  | 12  |
| BOSTON COLLEGE      | * 33  | 7-9  | 3-5  | 0-1  | 0-1-1 | 1   | 1  | 0   | 0  | 17  |
| at Duke*            | 33    | 5-12 | 3-8  | 2-2  | 2-1-3 | 3   | 2  | 0   | 0  | 15  |
| at Clemson*         | 34    | 3-8  | 1-4  | 0-1  | 0-2-2 | 1   | 2  | 0   | 1  | 7   |
| WAKE FOREST*        | 37    | 4-8  | 4-6  | 0-0  | 1-2-3 | 1   | 3  | 0   | 0  | 12  |
| at Boston College*  | 35    | 3-6  | 2-3  | 2-2  | 0-3-3 | 2   | 1  | 0   | 0  | 10  |
| SYRACUSE*           | 39    | 2-10 | 0-6  | 2-2  | 0-1-1 | 1   | 4  | 0   | 4  | 6   |
| at Louisville*      | 31    | 2-4  | 1-2  | 5-5  | 0-1-1 | 0   | 3  | 0   | 0  | 10  |
| CLEMSON*            | 28    | 4-6  | 2-2  | 2-2  | 0-1-1 | 1   | 3  | 0   | 1  | 12  |

\* - indicates game started

| Career Statistics |       |      |      |         |      |        |      |        |       |            |     |       |     |    |     |     |     |     |
|-------------------|-------|------|------|---------|------|--------|------|--------|-------|------------|-----|-------|-----|----|-----|-----|-----|-----|
| Season            | GP-GS | Min  | Avg  | FG-A    | Pct  | 3FG-A  | Pct  | FT-A   | Pct   | O-D-TOT    | Avg | PF-FO | Ast | TO | Blk | Stl | Pts | Avg |
| 2013-14           | 27-12 | 623  | 23.1 | 41-117  | .350 | 27-82  | .329 | 26-38  | .684  | 15-54-69   | 2.6 | 35-0  | 32  | 20 | 3   | 17  | 135 | 5.0 |
| 2014-15           | 31-31 | 978  | 31.5 | 102-212 | .481 | 47-118 | .398 | 39-46  | .848  | 16-77-93   | 3.0 | 65-1  | 54  | 35 | 5   | 29  | 290 | 9.4 |
| TOTAL             | 58-43 | 1601 | 27.6 | 143-329 | -435 | 74-200 | .370 | 65-84  | .774  | 31-131-162 | 2.8 | 100-1 | 86  | 55 | 8   | 46  | 425 | 7-3 |
|                   |       |      |      |         |      | Care   | er C | onfere | nce : | Statistic  | S   |       |     |    |     |     |     |     |
| Season            | GP-GS | Min  | Avg  | FG-A    | Pct  | 3FG-A  | Pct  | FT-A   | Pct   | O-D-TOT    | Avg | PF-FO | Ast | TO | Blk | Stl | Pts | Avg |
| 2013-14           | 18-11 | 511  | 28.4 | 35-97   | .361 | 22-63  | .338 | 22-33  | .667  | 13-44-57   | 3.2 | 29-0  | 24  | 17 | 3   | 15  | 115 | 6.4 |
| 2014-15           | 18-18 | 595  | 33.1 | 60-131  | .458 | 27-70  | .386 | 26-31  | .839  | 9-44-53    | 2.9 | 41-1  | 30  | 22 | 2   | 15  | 173 | 9.6 |
| TOTAL             | 36-29 | 1106 | 30.7 | 95-228  | .417 | 50-138 | .362 | 48-64  | .750  | 22-88-110  | 3.1 | 70-1  | 54  | 39 | 5   | 30  | 288 | 8.0 |







## 35 Bonzie Colson

Freshman
Forward
6-5 • 226
New Bedford, Mass.
St. Andrew's School (R.I.)

## **Season & Career Bests**

Points
Season 17 vs. Louisville (3/4/15)
Career 17 vs. Louisville (3/4/15)

Rebounds

Season 9 vs. Louisville (3/4/15) Career 9 vs. Louisville (3/4/15)

Assists

Season 3 vs. Clemson (3/7/15) Career 3 vs. Clemson (3/7/15)

Steals

Season 3 vs. Binghamton (11/14/14) 3 vs. Syracuse (2/24/15) Career 3 vs. Binghamton (11/14/14)

3 vs. Syracuse (2/24/15)

Blocks

Season 3 vs. Wake Forest (2/17/15) Career 3 vs. Wake Forest (2/17/15)

ield Goals Made

Season 8 vs. Boston College (2/21/15) Career 8 vs. Boston College (2/21/15)

3-Point Field Goals Made Season 1 vs. Hartford (12/30/

Season 1 vs. Hartford (12/30/14) Career 1 vs. Hartford (12/30/14)

Free Throws Made

Season 8 vs. Syracuse (2/24/15) Career 8 vs. Syracuse (2/24/15)

Minutes

Season 26 vs. Louisville (3/4/15) Career 26 vs. Louisville (3/4/15)

#### **Games With**

|                      | Season | Career |
|----------------------|--------|--------|
| Double Figure Points |        |        |
| 20-Plus Points       | 0      | O      |
| 30-Plus Points       | 0      | O      |
| 10-Plus Rebounds     | 0      | O      |
| 10-Plus Assists      | 0      | O      |
| Double-Double        |        |        |

#### **Notables**

2014-15: Set career high in points (17), rebounds (9) and minutes played (26) against Louisville (Mar. 4) ... set career high in field goals made (8) against Boston College (Feb. 21) ... earned first career start vs. Miami (Jan. 17).

PERSONAL: Full name is Bonzie Alexander Colson II ... born in Washington, D.C. ... son of Bonzie and Cynthia Colson ... has a younger sister Sydni ... hails from a basketball family ... his father was a four-year starting center at the University of Rhode Island and the Rams' career shot blocks leader ... during the 1987-88 campaign, the elder Colson helped Rhode Island to a school-best 28-7 record and an appearance in the NCAA Championship Sweet 16 ... he also spent time as an assistant coach on the George Washington and Boston College coaching staffs ... participated in St. Andrew's choir and theatre programs ... performed over 100 hours of community service and earned the Headmaster's Award ... enrolled in the First Year of Studies.

41-61

14.3

.672

## 2014-15 Game-By-Game

| BINGHAMTON          | MIN  | FG-A |     | FT-A      | O-D-T | AST | PF | BLK | ST | PTS |
|---------------------|------|------|-----|-----------|-------|-----|----|-----|----|-----|
|                     | 9    | 3-3  | 0-0 | 1-3       | 2-0-2 | 1   | 2  | 0   | 3  | 7   |
| NAVY                |      | 2-3  | 0-1 | 0-0       | 0-1-1 | 0   | 0  | 0   | 1  | 4   |
| COPPIN STATE        | 20   | 2-5  | 0-1 | 1-2       | 1-2-3 | 2   | 1  | 1   | 1  | 5   |
| vs. UMass           |      |      |     | id Not Pl |       |     |    |     |    |     |
| vs. Providence      |      |      |     | id Not Pl |       |     |    |     |    |     |
| GRAMBLING STATE     |      | 0-1  | 0-1 | 0-0       | 0-1-1 | 0   | 0  | 0   | 0  | 0   |
| CHICAGO STATE       | 13   | 1-3  | 0-1 | 0-1       | 1-1-2 | 2   | 0  | 0   | 1  | 2   |
| MICHIGAN STATE      |      |      | D   | id Not Pl | ay    |     |    |     |    |     |
| FAIRLEIGH DICKINSON | _ '  | 0-1  | 0-0 | 2-4       | 1-0-1 | 0   | 0  | 0   | 0  | 2   |
| MOUNT ST. MARY'S    | 5 16 | 2-5  | 0-0 | 1-2       | 2-3-5 | 1   | 0  | 0   | 0  | 5   |
| FLORIDA STATE       | 1    | 0-0  | 0-0 | 0-0       | 0-0-0 | 0   | 0  | 0   | 0  | 0   |
| vs. Purdue          | 3    | 1-1  | 0-0 | 2-2       | 0-2-2 | 0   | 0  | 0   | 0  | 4   |
| NORTHERN ILLINOIS   | 6    | 1-1  | 0-0 | 0-0       | 0-1-1 | 0   | 1  | 2   | 0  | 2   |
| HARTFORD            | 3    | 2-2  | 1-1 | 1-1       | 0-0-0 | 0   | 0  | 0   | 1  | 6   |
| GEORGIATECH         |      |      | D   | id Not Pl | ay    |     |    |     |    |     |
| at North Carolina   |      |      | D   | id Not Pl | ay    |     |    |     |    |     |
| VIRGINIA            |      |      | D   | id Not Pl | ay    |     |    |     |    |     |
| at Georgia Tech     | 22   | 3-4  | 0-1 | 4-4       | 1-3-4 | 1   | 4  | 0   | 0  | 10  |
| MIAMI*              | 12   | 1-3  | 0-0 | 2-2       | 0-3-3 | 0   | 0  | 2   | 1  | 4   |
| at Virginia Tech    | 14   | 1-3  | 0-0 | 3-3       | 0-2-2 | 1   | 0  | 2   | 0  | 5   |
| at NC State         | 9    | 2-4  | 0-1 | 0-1       | 1-0-1 | 0   | 1  | 0   | 1  | 4   |
| DUKE                | 15   | 3-5  | 0-0 | 2-3       | 1-2-3 | 0   | 3  | 1   | 0  | 8   |
| at Pittsburgh       | 10   | 1-3  | 0-0 | 0-0       | 1-3-4 | 1   | 2  | 1   | 0  | 2   |
| BOSTON COLLEGE      | 10   | 1-2  | 0-0 | 0-0       | 1-3-4 | 0   | 0  | 0   | 1  | 2   |
| at Duke             | 16   | 4-5  | 0-0 | 0-0       | 3-1-4 | 0   | 4  | 1   | 0  | 8   |
| at Clemson          | 18   | 2-2  | 0-0 | 0-0       | 0-2-2 | 0   | 2  | 1   | 1  | 4   |
| WAKE FOREST         | 13   | 2-4  | 0-0 | 4-4       | 1-1-2 | 0   | 3  | 3   | 0  | 8   |
| at Boston College   | 14   | 8-9  | 0-0 | 0-2       | 3-3-6 | 0   | 2  | 0   | 1  | 16  |
| SYRACUSE            | 19   | 4-8  | 0-0 | 8-9       | 1-4-5 | 0   | 2  | 1   | 3  | 16  |
| at Louisville       | 26   | 7-7  | 0-0 | 3-5       | 2-7-9 | 0   | 1  | 1   | 1  | 17  |
| CLEMSON             | 16   | 2-2  | 0-0 | 0-0       | 1-4-5 | 3   | 1  | 0   | 0  | 4   |
|                     |      |      |     |           |       |     |    |     |    |     |

\* - indicates game started

|         |       |     |      |       |      |       | Ca   | reer St | atist | ics       |     |       |     |    |     |     |     |     |
|---------|-------|-----|------|-------|------|-------|------|---------|-------|-----------|-----|-------|-----|----|-----|-----|-----|-----|
| Season  | GP-GS | Min | Avg  | FG-A  | Pct  | 3FG-A | Pct  | FT-A    | Pct   | O-D-TOT   | Avg | PF-FO | Ast | TO | Blk | Stl | Pts | Avg |
| 2014-15 | 25-1  | 302 | 12.1 | 55-86 | .640 | 1-7   | .143 | 34-48   | .708  | 23-49-72  | 2.9 | 29-0  | 12  | 9  | 16  | 16  | 145 | 5.8 |
| TOTAL   | 25-1  | 302 | 12.1 | 55-86 | .640 | 1-7   | .143 | 34-48   | .708  | 23-49-72  | 2.9 | 29-0  | 12  | 9  | 16  | 16  | 145 | 5.8 |
|         |       |     |      |       |      | Care  | er C | onfere  | nce S | Statistic | S   |       |     |    |     |     |     |     |
| Season  | GP-GS | Min | Avg  | FG-A  | Pct  | 3FG-A | Pct  | FT-A    | Pct   | O-D-TOT   | Avg | PF-FO | Ast | TO | Blk | Stl | Pts | Avg |
| 2014-15 | 15-1  | 215 | 14.3 | 41-61 | .672 | 0-2   | .000 | 26-33   | .788  | 16-38-54  | 3.6 | 25-0  | 6   | 7  | 13  | 9   | 108 | 7.2 |

.788

16-38-54



15-1

215

TOTAL



108

26-33

#### Notre Dame 82, Binghamton 39 Game November 14, 2014 • Notre Dame, Ind. (Purcell Pavilion) #1

#### Binghamton 39 • (0-1)

|    |                    | Total  | 3-Ptr  |        | Rel | oour | ıds |    |    |   |    |     |     |     |
|----|--------------------|--------|--------|--------|-----|------|-----|----|----|---|----|-----|-----|-----|
| ## | Player             | FG-FGA | FG-FGA | FT-FTA | Off | Def  | Tot | PF | TP | Α | TO | Blk | Stl | Min |
| 21 | Nick Madray f      | 4-8    | 1-4    | 0-0    | 0   | 1    | 1   | 2  | 9  | 0 | 1  | 0   | 0   | 16  |
| 01 | Marlon Beck II g   | 1-5    | 0-3    | 0-0    | 0   | 2    | 2   | 1  | 2  | 1 | 1  | 0   | 0   | 19  |
| 03 | Jordan Reed g      | 2-9    | 0-1    | 2-2    | 3   | 3    | 6   | 2  | 6  | 0 | 2  | 0   | 0   | 19  |
| 05 | Magnus Richards g  | 1-2    | 0-0    | 0-0    | 1   | 1    | 2   | 2  | 2  | 0 | 3  | 0   | 0   | 12  |
| 42 | Willie Rodriguez g | 0-2    | 0-1    | 2-2    | 1   | 1    | 2   | 3  | 2  | 1 | 4  | 1   | 0   | 14  |
| 00 | Karon Waller       | 0-1    | 0-0    | 0-0    | 0   | 4    | 4   | 0  | 0  | 0 | 0  | 0   | 0   | 11  |
| 10 | Yosef Yacob        | 2-6    | 1-4    | 2-4    | 0   | 0    | 0   | 0  | 7  | 0 | 4  | 0   | 0   | 30  |
| 11 | Romello Walker     | 0-6    | 0-2    | 1-2    | 0   | 3    | 3   | 1  | 1  | 2 | 0  | 1   | 0   | 23  |
| 15 | Bobby Ahearn       | 0-1    | 0-0    | 0-0    | 0   | 3    | 3   | 1  | 0  | 0 | 1  | 0   | 0   | 12  |
| 25 | Justin McFadden    | 2-6    | 1-2    | 3-3    | 3   | 1    | 4   | 2  | 8  | 0 | 0  | 0   | 0   | 23  |
| 32 | Jabrille Williams  | 0-0    | 0-0    | 0-0    | 0   | 1    | 1   | 1  | 0  | 0 | 0  | 0   | 0   | 4   |
| 41 | Dusan Perovic      | 1-3    | 0-0    | 0-0    | 0   | 4    | 4   | 3  | 2  | 0 | 2  | 0   | 0   | 17  |
|    | Team               |        |        |        | 2   | 1    | 3   |    |    |   | 1  |     |     |     |
|    | Totals             | 13-49  | 3-17   | 10-13  | 10  | 25   | 35  | 18 | 39 | 4 | 19 | 2   | 0   | 200 |
|    |                    |        |        |        |     |      |     |    |    |   |    |     |     |     |

FG % 1st Half: 9-28 32.1% 2nd half: 4-21 19.0% Game: 13-49 26.5% 3FG % 1st Half: 2-12 16.7% 2nd half: 1-5 20.0% Game: 3-17 17.6% FT % 1st Half: 3-3 10.00 2nd half: 7-10 70.0% Game: 10-13 76.5%

#### Notre Dame 82 • (1-0)

|    |                     | lotai  | . 3-Ptr |        | Ket | oun | as . |     |    |    |    |     |     |     |
|----|---------------------|--------|---------|--------|-----|-----|------|-----|----|----|----|-----|-----|-----|
| ## | Player              | FG-FGA | FG-FGA  | FT-FTA | Off | Def | Tot  | PF  | TP | Α  | TO | Blk | StI | Min |
| 30 | Zach Auguste f      | 7-11   | 0-0     | 5-7    | 3   | 4   | 7    | 4   | 19 | 0  | 2  | 1   | 0   | 26  |
| 11 | Demetrius Jackson g | 4-9    | 0-4     | 2-2    | 0   | 1   | 1    | 2   | 10 | 6  | 1  | 0   | 1   | 31  |
| 22 | Jerian Grant g      | 6-13   | 1-7     | 1-3    | 0   | 6   | 6    | 2   | 14 | 5  | 1  | 1   | 5   | 30  |
| 24 | Pat Connaughton g   | 6-9    | 4-5     | 1-2    | 1   | 9   | 10   | 0   | 17 | 1  | 0  | 0   | 0   | 28  |
| 32 | Steve Vasturia g    | 2-2    | 1-1     | 0-0    | 0   | 1   | 1    | 1   | 5  | 2  | 1  | 0   | 2   | 23  |
| 01 | Austin Torres       | 1-1    | 0-0     | 0-0    | 0   | 1   | 1    | 0   | 2  | 0  | 0  | 0   | 0   | 5   |
| 03 | V.J. Beachem        | 2-4    | 2-3     | 0-0    | 0   | 1   | 1    | 2   | 6  | 0  | 1  | 0   | 0   | 18  |
| 05 | Matt Farrell        | 0-1    | 0-1     | 0-0    | 0   | 1   | 1    | 1   | 0  | 1  | 0  | 0   | 0   | 5   |
| 15 | Eric Katenda        | 0-3    | 0-0     | 0-0    | 0   | 1   | 1    | 0   | 0  | 0  | 0  | 0   | 0   | 2   |
| 20 | Austin Burgett      | 1-2    | 0-1     | 0-1    | 0   | 1   | 1    | 3   | 2  | 0  | 0  | 0   | 2   | 10  |
| 21 | Matt Gregory        | 0-0    | 0-0     | 0-0    | 0   | 0   | 0    | 0   | 0  | 0  | 0  | 0   | 0   | 0+  |
| 23 | Martinas Geben      | 0-0    | 0-0     | 0-0    | 0   | 1   | 1    | 1   | 0  | 0  | 0  | 1   | 1   | 13  |
| 35 | Bonzie Colson       | 3-3    | 0-0     | 1-3    | 2   | 0   | 2    | 2   | 7  | 1  | 1  | 0   | 3   | 9   |
|    | Team                |        |         |        | 2   | 2   | 4    |     |    |    |    |     |     |     |
|    | Totals              | 32-58  | 8-22    | 10-18  | Q.  | 20  | 37   | 1.8 | 82 | 16 | 7  | 3   | 14  | 200 |

FG % 1st Half: 16-30 53.3% 2nd half: 16-28 57.1% Game: 32-58 55.2% 3FG % 1st Half: 2-10 20.0% 2nd half: 6-12 50.0% Game: 8-22 36.4% FT % 1st Half: 7-13 53.8% 2nd half: 3-5 60.0% Game: 10-18 55.6%

Officials: Tim Cloughtery, Bob Testa, Bill McCarthy Technical fouls: Binghamton-None. Notre Dame-None. Attendance: 7360

| Score by periods | 1st | 2nd | Total |            | In    | Off | 2nd    | Fast  |       |
|------------------|-----|-----|-------|------------|-------|-----|--------|-------|-------|
| Binghamton       | 23  | 16  | 39    | Points     | Paint | T/O | Chance | Break | Bench |
| Notre Dame       | 41  | 41  | 82    | BING<br>ND | 8     | 5   | 7      | 12    | 18    |
|                  |     | _   |       | , ND       | 72    | 20  |        | 12    | 1,    |

Notes: Pat Connaughton became the 56th player in Notre Dame history to score 1,000 career points. ... Mike Brey won his 4,00th career game ... Notre Dame held an opponent to under 40 points for the third time under Brey and first time since 2007 ... The 43-point margin of victory was the most lopsided win since a 46-point decision (108-62) over Northern Illinois on Dec. 8, 2007 ... It also marked the 12th time under Brey that the Irish have registered a 40-point plus victory ... The matchup between the Irish and Binghamton was the first between the two schools ... The Irish improved to 92-18 (836) in their 110 season openers and are 13-0 under Brey in those games ... Binghamton did not have a steal in the game and that marked the first time in the Brey era (460 contests) that an Irish opponent did not have a steal.

#### Notre Dame 104, Coppin State 67 Game November 19, 2014 • Notre Dame, Ind. (Purcell Pavilion) #3

#### Coppin State 67 • 0-3

|    |                     | Total  | 3-Ptr  |        | Reb | ooun | ds  |    |    |    |    |     |     |     |
|----|---------------------|--------|--------|--------|-----|------|-----|----|----|----|----|-----|-----|-----|
| ## | Player              | FG-FGA | FG-FGA | FT-FTA | Off | Def  | Tot | PF | TP | Α  | TO | Blk | Stl | Min |
| 03 | Arnold Fripp f      | 6-13   | 0-5    | 2-2    | 2   | 2    | 4   | 2  | 14 | 0  | 0  | 0   | 0   | 29  |
| 02 | Lawrence Fejokwu c  | 4-7    | 0-0    | 0-1    | 3   | 0    | 3   | 4  | 8  | 2  | 1  | 1   | 2   | 20  |
| 05 | Daquan Brickhouse g | 0-9    | 0-5    | 0-0    | 2   | 1    | 3   | 2  | 0  | 2  | 1  | 0   | 0   | 22  |
| 11 | Taariq Cephas g     | 4-9    | 3-8    | 0-0    | 2   | 1    | 3   | 0  | 11 | 3  | 2  | 0   | 0   | 27  |
| 24 | Sterling Smith g    | 4-8    | 4-7    | 0-0    | 0   | 3    | 3   | 0  | 12 | 4  | 1  | 0   | 2   | 26  |
| 10 | Christian Kessee    | 2-6    | 1-4    | 0-0    | 1   | 1    | 2   | 1  | 5  | 0  | 0  | 0   | 0   | 19  |
| 15 | Blake Simpson       | 0-2    | 0-0    | 0-0    | 2   | 0    | 2   | 0  | 0  | 0  | 1  | 0   | 0   | 14  |
| 20 | Shomari Triggs      | 2-7    | 1-4    | 2-2    | 0   | 0    | 0   | 1  | 7  | 0  | 0  | 0   | 0   | 10  |
| 21 | Jahvari Josiah      | 3-6    | 0-2    | 0-0    | 1   | 2    | 3   | 1  | 6  | 2  | 1  | 0   | 0   | 21  |
| 54 | Jerimyjah Batts     | 2-5    | 0-0    | 0-0    | 0   | 1    | 1   | 4  | 4  | 0  | 0  | 1   | 0   | 12  |
|    | Team                |        |        |        | 1   | 0    | 1   |    |    |    |    |     |     |     |
|    | Totals              | 27-72  | 9-35   | 4-5    | 14  | 11   | 25  | 15 | 67 | 13 | 7  | 2   | 4   | 200 |

FG % 1st Half: 10-39 25.6% 2nd half: 17-33 51.5% Game: 27-72 37.5% 3FG % 1st Half: 1-18 5.6% 2nd half: 8-17 47.1% Game: 9-35 25.7% FT% 1st Half: 2-3 66.7% 2nd half: 2-2 10.0.0 Game: 4-5 80.7%

#### Notre Dame 104 • 3-0

|    |                     | Total  | 3-Ptr  |        | Rel | bour | ıds |    |     |    |    |     |     |     |
|----|---------------------|--------|--------|--------|-----|------|-----|----|-----|----|----|-----|-----|-----|
| ## | Player              | FG-FGA | FG-FGA | FT-FTA | Off | Def  | Tot | PF | TP  | Α  | TO | Blk | Stl | Min |
| 30 | Zach Auguste f      | 9-9    | 0-0    | 3-3    | 1   | 6    | 7   | 2  | 21  | 1  | 1  | 0   | 1   | 22  |
| 11 | Demetrius Jackson g | 5-8    | 0-0    | 0-0    | 2   | 2    | 4   | 2  | 10  | 4  | 2  | 0   | 1   | 25  |
| 22 | Jerian Grant g      | 7-11   | 1-5    | 0-0    | 0   | 2    | 2   | 1  | 15  | 8  | 2  | 0   | 2   | 29  |
| 24 | Pat Connaughton g   | 3-5    | 0-2    | 2-2    | 2   | 10   | 12  | 0  | 8   | 3  | 2  | 1   | 1   | 27  |
| 32 | Steve Vasturia g    | 3-6    | 3-4    | 0-0    | 0   | 2    | 2   | 3  | 9   | 2  | 0  | 0   | 1   | 22  |
| 01 | Austin Torres       | 1-2    | 0-0    | 2-2    | 2   | 2    | 4   | 1  | 4   | 1  | 2  | 0   | 0   | 6   |
| 03 | V.J. Beachem        | 7-9    | 5-6    | 0-0    | 0   | 2    | 2   | 1  | 19  | 0  | 0  | 1   | 0   | 18  |
| 05 | Matt Farrell        | 0-1    | 0-1    | 0-0    | 0   | 0    | 0   | 0  | 0   | 1  | 0  | 0   | 0   | 7   |
| 15 | Eric Katenda        | 0-1    | 0-0    | 0-0    | 0   | 0    | 0   | 0  | 0   | 0  | 0  | 0   | 0   | 3   |
| 21 | Matt Gregory        | 0-0    | 0-0    | 1-2    | 0   | 0    | 0   | 0  | 1   | 0  | 0  | 0   | 0   | 1   |
| 23 | Martinas Geben      | 3-4    | 0-0    | 6-9    | 3   | 3    | 6   | 0  | 12  | 2  | 0  | 2   | 0   | 20  |
| 35 | Bonzie Colson       | 2-5    | 0-1    | 1-2    | 1   | 2    | 3   | 1  | 5   | 2  | 0  | 1   | 1   | 20  |
|    | Team                |        |        |        | 1   | 1    | 2   |    |     |    |    |     |     |     |
|    | Totals              | 40-61  | 9-19   | 15-20  | 12  | 32   | 44  | 11 | 104 | 24 | 9  | 5   | 7   | 200 |

FG % 1st Half: 20-28 71.4% 2nd half: 20-33 60.6% Game: 40-61 65.6% 3FG % 1st Half: 5-8 62.5% 2nd half: 4-11 36.4% Game: 9-19 47.4% FT% 1st Half: 8-10 80.0% 2nd half: 7-10 70.0% Game: 15-20 75.0%

Officials: Raymond Styons, Tim Ebersole, Earl Walton Technical fouls: Coppin State-None. Notre Dame-None. Attendance: 6343

| Score by periods | 1st | 2nd | Total |            | In       | Off | 2nd     | Fas     |
|------------------|-----|-----|-------|------------|----------|-----|---------|---------|
| Coppin State     | 23  | 44  | 67    | Points     | Paint    | T/O | Chance  | Brea    |
| Notre Dame       | 53  | 51  | 104   | CSUM<br>ND | 26<br>56 | 12  | 10<br>9 | 0<br>14 |
|                  |     |     |       | ND         | 50       | 14  | 9       |         |

Notes: The 104 points marked the most in a regulation contest since the Irish had 106 versus Sacred Heart on Dec. 29, 2011 (106-65) ... The Irish eclipsed the 100-point mark for the first time since a 101-67 win over Cornell on Dec. 1, 2013... It also marked the 17th time Notre Dame has scored 100 or more points in the Mike Brey era (2000-01) ... The Irish had five players in double figures for the first time since Not 24, 2013 (a 93-60 victory over Army)... The 53 first-laff points were the most opening-half points for lish since they went for 62 against Georgia Southern on Nov. 12, 2010 ... Zach Auguste connected on all nine of his field goal attempts which tied a Notre Dame record for most made field goals without a miss in a game. ... Auguste's 21 points were a career high and marked the third straight game that he has had a career-high total ... V.J. Beachem's 19 points were a career high ... Pat Connaughton led the Irish in rebounding for the third straight game.

#### Notre Dame 92, Navy 53 Game November 16, 2014 • Notre Dame, Ind. (Purcell Pavilion) #2

|    |                     | Total  | 3-Ptr  |        | Rel | ooun | ds  |    |    |   |    |     |     |     |
|----|---------------------|--------|--------|--------|-----|------|-----|----|----|---|----|-----|-----|-----|
| ## | Player              | FG-FGA | FG-FGA | FT-FTA | Off | Def  | Tot | PF | TP | Α | TO | Blk | Stl | Min |
| 32 | James Hemphill f    | 0-1    | 0-0    | 0-0    | 0   | 2    | 2   | 1  | 0  | 1 | 1  | 0   | 0   | 12  |
| 33 | Edward Alade f      | 3-7    | 0-0    | 4-4    | 1   | 3    | 4   | 2  | 10 | 1 | 2  | 0   | 1   | 26  |
| 02 | Brandon Venturini g | 4-7    | 3-6    | 0-0    | 0   | 3    | 3   | 3  | 11 | 2 | 4  | 0   | 0   | 28  |
| 10 | Tilman Dunbar g     | 2-6    | 1-1    | 4-4    | 0   | 3    | 3   | 1  | 9  | 1 | 2  | 0   | 0   | 25  |
| 22 | Grant Vermeer g     | 2-3    | 0-0    | 0-0    | 0   | 1    | 1   | 1  | 4  | 0 | 2  | 0   | 2   | 13  |
| 00 | Will Kelly          | 2-4    | 0-0    | 2-2    | 1   | 1    | 2   | 5  | 6  | 1 | 0  | 0   | 0   | 11  |
| 01 | Nourse Fox          | 0-3    | 0-2    | 0-0    | 0   | 0    | 0   | 0  | 0  | 0 | 1  | 0   | 0   | 6   |
| 05 | Kevin Alter         | 0-1    | 0-1    | 0-0    | 0   | 0    | 0   | 1  | 0  | 0 | 0  | 0   | 0   | 5   |
| 12 | Zach Fong           | 0-2    | 0-2    | 0-0    | 0   | 1    | 1   | 0  | 0  | 1 | 1  | 0   | 0   | 7   |
| 14 | Earl McLaurin       | 0-0    | 0-0    | 2-2    | 0   | 0    | 0   | 0  | 2  | 0 | 0  | 0   | 2   | 9   |
| 20 | Shawn Anderson      | 0-2    | 0-1    | 0-0    | 1   | 0    | 1   | 1  | 0  | 0 | 1  | 0   | 0   | 10  |
| 24 | Bryce Dulin         | 2-5    | 2-4    | 0-0    | 2   | 0    | 2   | 1  | 6  | 1 | 2  | 0   | 0   | 17  |
| 31 | Tom Lacey           | 0-1    | 0-0    | 0-0    | 1   | 3    | 4   | 1  | 0  | 0 | 3  | 0   | 0   | 11  |
| 35 | Daniel Noe          | 1-4    | 0-2    | 1-1    | 0   | 1    | 1   | 0  | 3  | 0 | 0  | 0   | 0   | 5   |
| 44 | Jace Hogan          | 0-4    | 0-1    | 2-2    | 0   | 0    | 0   | 1  | 2  | 1 | 1  | 0   | 0   | 15  |
|    | Team                |        |        |        | 0   | 1    | 1   |    |    |   |    |     |     |     |
|    | Totals              | 16-50  | 6-20   | 15-15  | 6   | 19   | 25  | 18 | 53 | 9 | 20 | 0   | 5   | 200 |

FG % 1st Half: 9-20 45.0% 2nd half: 7-30 23.3% Game: 16-50 32.0% 3FG % 1st Half: 4-6 65.7% 2nd half: 2-14 14.3% Game: 6-20 30.0% FT % 1st Half: 6-6 100.0 2nd half: 9-9 100.0 Game: 15-15 100.0

#### Notre Dame 92 • 2-0

|    |                     | . I Otal | . 3-PU |        | . Rei | Journ | us . |     |     |    |    |     |     |     |
|----|---------------------|----------|--------|--------|-------|-------|------|-----|-----|----|----|-----|-----|-----|
| ## | Player              | FG-FGA   | FG-FGA | FT-FTA | Off   | Def   | Tot  | PF  | TP  | Α  | TO | Blk | Stl | Min |
| 30 | Zach Auguste f      | 7-11     | 0-0    | 6-7    | 1     | 3     | 4    | 2   | 20  | 0  | 0  | 0   | 1   | 19  |
| 11 | Demetrius Jackson g | 3-7      | 0-3    | 2-2    | 1     | 2     | 3    | 3   | 8   | 3  | 3  | 0   | 3   | 27  |
| 22 | Jerian Grant g      | 4-9      | 2-6    | 7-8    | 1     | 4     | 5    | 1   | 17  | 10 | 2  | 0   | 1   | 31  |
| 24 | Pat Connaughton g   | 4-9      | 4-6    | 1-2    | 0     | 8     | 8    | 2   | 13  | 3  | 0  | 0   | 0   | 28  |
| 32 | Steve Vasturia g    | 2-4      | 1-3    | 0-0    | 0     | 3     | 3    | 2   | 5   | 0  | 2  | 1   | 2   | 32  |
| 01 | Austin Torres       | 0-0      | 0-0    | 0-0    | 0     | 0     | 0    | 0   | 0   | 0  | 0  | 0   | 0   | 4   |
| 03 | V.J. Beachem        | 3-6      | 2-5    | 2-2    | 0     | 2     | 2    | 1   | 10  | 2  | 0  | 1   | 2   | 20  |
| 05 | Matt Farrell        | 1-1      | 0-0    | 0-0    | 0     | 0     | 0    | 0   | 2   | 1  | 0  | 0   | 0   | 4   |
| 15 | Eric Katenda        | 1-1      | 0-0    | 0-0    | 0     | 1     | 1    | 0   | 2   | 0  | 0  | 0   | 0   | 1   |
| 20 | Austin Burgett      | 2-3      | 0-1    | 1-2    | 0     | 1     | 1    | 1   | 5   | 0  | 0  | 1   | 1   | 14  |
| 21 | Matt Gregory        | 0-0      | 0-0    | 0-0    | 0     | 0     | 0    | 0   | 0   | 0  | 0  | 0   | 0   | 1   |
| 23 | Martinas Geben      | 3-3      | 0-0    | 0-0    | 2     | 2     | 4    | 2   | 6   | 0  | 2  | 1   | 0   | 13  |
| 35 | Bonzie Colson       | 2-3      | 0-1    | 0-0    | 0     | 1     | 1    | 0   | 4   | 0  | 0  | 0   | 1   | 6   |
|    | Team                |          |        |        | 2     | 1     | 3    |     |     |    |    |     |     |     |
|    | Totals              | 22 57    | 0.25   | 10 22  | 7     | 20    | 25   | 1.4 | 0.2 | 10 | 0  | 1   | 11  | 200 |

FG % 1st Half: 12-25 48.0% 2nd half: 20-32 62.5% Game: 32-57 56.1% FG % 1st Half: 3-10 30.0% 2nd half: 6-15 40.0% Game: 9-25 36.0% FT % 1st Half: 9-12 75.0% 2nd half: 10-11 90.9% Game: 19-23 82.6%

Officials: Brian Dorsey, Lamar Simpson, Ron Tyburski Technical fouls: Navy-None. Notre Dame-None. Attendance: 7049

| Score by periods | 1st | 2nd | Total |            | In       | Off      | 2nd     | Fast  |          |
|------------------|-----|-----|-------|------------|----------|----------|---------|-------|----------|
| Navv             | 28  | 25  | 53    | Points     | Paint    | T/O      | Chance  | Break | Bench    |
| Notre Dame       | 36  | 56  | 92    | NAVY<br>ND | 18<br>38 | 10<br>25 | 2<br>10 | 6     | 19<br>29 |

Last FG - NAVY 2nd-02:40, ND 2nd-00:49. Largest lead - NAVY by 4 1st-15:46, ND by 39 2nd-00:49.

Notes: The game marked the ninth meeting between the Irish and Navy and first since 1980 ... Notre Dame won its sixth straight in the series and lead the series 8-1 ... Zach Auguste had a career high point total (20 points) for the second straight game ... Pat Connaughton scored in double figures in his fifth straight game dating back to last season ... Connaughton registered his 50th career double-figure scoring effort ... Jerian Grant's 17 points and 10 assists marked the fifth double-double of his career ... Grant's 10 assists matched a career and was the fifth time in his career that he achieved that figure.

#### Notre Dame 81, UMass 68 Game November 22, 2014 • Uncasville, Conn. (Mohegan Sun) #4

Rehounds

#### Notre Dame 81 • 4-0

|    | tic built of 4 4    |        |        |        |     |      |     |    |    |    |    |     |     |     |
|----|---------------------|--------|--------|--------|-----|------|-----|----|----|----|----|-----|-----|-----|
|    |                     | Total  | 3-Ptr  |        | Rel | bour | ds  |    |    |    |    |     |     |     |
| ## | Player              | FG-FGA | FG-FGA | FT-FTA | Off | Def  | Tot | PF | TP | Α  | TO | Blk | Stl | Min |
| 24 | Pat Connaughton f   | 7-12   | 4-7    | 0-0    | 0   | 5    | 5   | 4  | 18 | 0  | 7  | 0   | 1   | 34  |
| 30 | Zach Auguste f      | 5-9    | 0-0    | 1-4    | 2   | 8    | 10  | 4  | 11 | 0  | 1  | 2   | 0   | 29  |
| 11 | Demetrius Jackson g | 5-6    | 2-2    | 4-6    | 2   | 1    | 3   | 1  | 16 | 2  | 2  | 0   | 5   | 35  |
| 22 | Jerian Grant g      | 10-13  | 1-3    | 3-5    | 0   | 4    | 4   | 3  | 24 | 8  | 1  | 0   | 2   | 38  |
| 32 | Steve Vasturia g    | 2-8    | 1-4    | 2-2    | 1   | 6    | 7   | 2  | 7  | 2  | 2  | 0   | 4   | 36  |
| 03 | V.J. Beachem        | 1-3    | 1-2    | 0-0    | 0   | 0    | 0   | 3  | 3  | 0  | 1  | 0   | 0   | 12  |
| 20 | Austin Burgett      | 1-2    | 0-1    | 0-0    | 1   | 0    | 1   | 4  | 2  | 0  | 2  | 0   | 1   | 12  |
| 23 | Martinas Geben      | 0-0    | 0-0    | 0-0    | 0   | 0    | 0   | 0  | 0  | 0  | 1  | 0   | 0   | 4   |
|    | Team                |        |        |        | 0   | 1    | 1   |    |    |    |    |     |     |     |
|    | Totals              | 31-53  | 9-19   | 10-17  | 6   | 25   | 31  | 21 | 81 | 12 | 17 | 2   | 13  | 200 |
|    |                     |        |        |        |     |      |     |    |    |    |    |     |     |     |

FG % 1st Half: 14-26 53.8% 2nd half: 17-27 63.0% Game: 31-53 58.5% 3FG % 1st Half: 3-10 30.0% 2nd half: 6-9 66.7% Game: 91-9 47.4% FT % 1st Half: 0-1 0.0% 2nd half: 10-16 62.5% Game: 10-17 58.8%

Total 3-Ptr

#### UMass 68 • 3-1

|    |                  | TOLAI  | 3=PU   |        | . Rei | Journ | us . |    |    |   |    |     |     |     |
|----|------------------|--------|--------|--------|-------|-------|------|----|----|---|----|-----|-----|-----|
| ## | Player           | FG-FGA | FG-FGA | FT-FTA | Off   | Def   | Tot  | PF | TP | Α | TO | Blk | Stl | Min |
| 01 | Maxie Esho f     | 3-7    | 0-1    | 3-5    | 2     | 7     | 9    | 1  | 9  | 0 | 1  | 2   | 0   | 39  |
| 24 | Seth Berger f    | 1-2    | 1-2    | 0-0    | 0     | 0     | 0    | 0  | 3  | 0 | 0  | 0   | 1   | 14  |
| 25 | Cady Lalanne d   | 6-11   | 1-2    | 3-6    | 3     | 3     | 6    | 4  | 16 | 0 | 4  | 0   | 0   | 28  |
| 02 | Derrick Gordon   | 4-9    | 1-2    | 9-12   | 0     | 4     | 4    | 1  | 18 | 2 | 4  | 0   | 2   | 37  |
| 12 | Trey Davis       | 4-11   | 1-5    | 0-0    | 0     | 0     | 0    | 4  | 9  | 1 | 3  | 0   | 0   | 32  |
| 00 | Donte Clark      | 2-3    | 2-3    | 4-4    | 0     | 2     | 2    | 3  | 10 | 0 | 1  | 0   | 1   | 25  |
| 04 | Jabarie Hinds    | 1-4    | 0-1    | 1-2    | 0     | 0     | 0    | 1  | 3  | 1 | 3  | 0   | 2   | 13  |
| 11 | Tyler Bergantino | 0-0    | 0-0    | 0-0    | 0     | 1     | 1    | 2  | 0  | 0 | 1  | 0   | 0   | 8   |
| 13 | Zach Coleman     | 0-0    | 0-0    | 0-0    | 0     | 1     | 1    | 0  | 0  | 0 | 0  | 0   | 0   | 0   |
| 22 | Demetrius Dyson  | 0-2    | 0-1    | 0-0    | 0     | 0     | 0    | 0  | 0  | 0 | 0  | 0   | 0   | 2   |
| 23 | C.J. Anderson    | 0-0    | 0-0    | 0-0    | 0     | 0     | 0    | 0  | 0  | 0 | 0  | 0   | 0   | 2   |
|    | Team             |        |        |        | 3     | 2     | 5    |    |    |   | 1  |     |     |     |
|    | Totals           | 21-49  | 6-17   | 20-29  | 8     | 20    | 28   | 16 | 68 | 4 | 18 | 2   | 6   | 200 |

FG % 1st Half: 10-22 45.5% 2nd half: 11-27 40.7% Game: 21-49 42.9% 3FG % 1st Half: 3-8 37.5% 2nd half: 3-9 33.3% Game: 61-7 35.3% FT % 1st Half: 5-9 55.6% 2nd half: 15-20 75.0% Game: 20-29 69.9%

Officials: Ron Tyburski, Gary Prager, Larry Scirrotto Technical fouls: Notre Dame-None. UMass-None. Attendance: 7815

| Score by periods | 1st | 2nd | lotai |              | ın          |
|------------------|-----|-----|-------|--------------|-------------|
| Notre Dame       | 31  | 50  | 81    | Points<br>ND | Paint<br>36 |
| UMass            | 28  | 40  | 68    | UMASS        | 28          |
|                  |     |     |       |              |             |

Last FG - ND 2nd-00:41, UMASS 2nd-00:36. Largest lead - ND by 17 2nd-12:15, UMASS by 10 1st-10:38.

Notes: The matchup between the Irish and the Minutemen was the first meeting between the two schools ... Notre Dame registered 80 or more points for the fourth straight game to open the season ... It marked the first time since the 2009-10 campaign that the Irish registered 80-plus points in their first four game ... Notre Dame started 4-o for the eighth time in 15 seasons under Mike Brey ... The Irish had 11-plus steals for the third time in four games ... Notre Dame got better than 5 percent for the fourth time in as many contests ... Zach Auguste's registered his first double-double of the season and second of his career ... Pat Connaughton's 18 points were a season high ... Jerian Grant Fetted a season-high 24 points and scored 20-plus points for the Light time in his career. ... Grant dished off eight assists for the third straight game ... His 10 field goals in the game were a career best ... Demetrius Jackson's 16 points were a season-high and the 10th time in his career that he registered double figures ... Steve Vasturia's seven rebounds were a career high.

#### Providence 75, Notre Dame 74 Game November 23, 2014 • Uncasville, Conn. (Mohegan Sun) #5

Providence 75 • 5-0

|     |  |     | Total  | 3-Ptr                         |        | Reb                     | oun  | ids |                   |    |    |    |     |     |                          |
|-----|--|-----|--------|-------------------------------|--------|-------------------------|------|-----|-------------------|----|----|----|-----|-----|--------------------------|
| ##  | Player   |     | FG-FGA | FG-FGA                        | FT-FTA | Off                     | Def  | Tot | PF                | TP | Α  | TO | Blk | Stl | Min                      |
| 23  | HENTON, LaDontae   | f   | 14-19  | 4-8                           | 6-7    | 0                       | 2    | 2   | 1                 | 38 | 0  | 2  | 0   | 0   | 40                       |
| 25  | HARRIS, Tyler  | f   | 7-13   | 0-3                           | 3-3    | 1                       | 2    | 3   | 4                 | 17 | 0  | 1  | 0   | 1   | 38                       |
| 33  | DESROSIERS, Carson   | С   | 0-0    | 0-0                           | 4-4    | 0                       | 6    | 6   | 3                 | 4  | 4  | 1  | 0   | 0   | 19                       |
| 03  | DUNN, Kris   | g   | 3-9    | 0-2                           | 0-0    | 1                       | 3    | 4   | 4                 | 6  | 5  | 3  | 0   | 1   | 21                       |
| 24  | CARTWRIGHT, Kyron  | g   | 0-2    | 0-1                           | 0-0    | 1                       | 1    | 2   | 1                 | 0  | 3  | 3  | 0   | 2   | 32                       |
| 00  | BENTIL, Ben  |     | 2-4    | 1-2                           | 0-0    | 0                       | 2    | 2   | 2                 | 5  | 1  | 0  | 1   | 0   | 25                       |
| 13  | CHUKWU, Paschal  |     | 0-0    | 0-0                           | 0-0    | 0                       | 0    | 0   | 1                 | 0  | 0  | 0  | 0   | 0   | 4                        |
| 21  | LINDSEY, Jalen   |     | 1-1    | 1-1                           | 0-0    | 0                       | 0    | 0   | 0                 | 3  | 0  | 0  | 0   | 0   | 1                        |
| 22  | BANCROFT, Ted  |     | 0-0    | 0-0                           | 0-0    | 0                       | 0    | 0   | 0                 | 0  | 0  | 0  | 0   | 0   | 0+                       |
| 32  | LOMOMBA, Junior  |     | 1-2    | 0-1                           | 0-0    | 0                       | 2    | 2   | 2                 | 2  | 0  | 0  | 0   | 0   | 20                       |
|     | Team   |     |        |                               |        | 0                       | 2    | 2   |                   |    |    |    |     |     |                          |
|     | Totals   |     | 28-50  | 6-18                          | 13-14  | 3                       | 20   | 23  | 18                | 75 | 13 | 10 | 1   | 4   | 200                      |
| 3FG | 6 % 1st Half: 14-26 53.8%<br>6 % 1st Half: 5-12 41.7%<br>7 % 1st Half: 6-7 85.7% | 2nc |        | -24 58.3<br>-6 16.7<br>-7 100 | % Gan  | ne: 2<br>ne: 6<br>ne: 1 | 5-18 | 33  | .0%<br>.3%<br>.9% |    |    |    |     |     | Deadball<br>ebounds<br>0 |

#### Notre Dame 74 • 4-1

|    |                   |   | Total  | 3-Ptr  |        | Reb | ooun | nds |    |    |    |    |     |     |     |
|----|-------------------|---|--------|--------|--------|-----|------|-----|----|----|----|----|-----|-----|-----|
| ## | Player            |   | FG-FGA | FG-FGA | FT-FTA | Off | Def  | Tot | PF | TP | Α  | TO | Blk | Stl | Min |
| 30 | Zach Auguste      | f | 5-8    | 0-0    | 5-7    | 1   | 2    | З   | 4  | 15 | 0  | 2  | 1   | 3   | 37  |
| 32 | Steve Vasturia    | f | 4-8    | 3-6    | 0-0    | 3   | 2    | 5   | 2  | 11 | 2  | 1  | 0   | 0   | 32  |
| 11 | Demetrius Jackson | g | 5-9    | 0-3    | 1-1    | 0   | 1    | 1   | 0  | 11 | 1  | 2  | 0   | 1   | 36  |
| 22 | Jerian Grant      | g | 6-13   | 1-3    | 7-8    | 0   | 1    | 1   | 2  | 20 | 6  | 2  | 0   | 0   | 38  |
| 24 | Pat Connaughton   | g | 4-9    | 3-6    | 2-3    | 2   | 9    | 11  | 2  | 13 | 1  | 2  | 0   | 1   | 36  |
| 03 | V.J. Beachem      |   | 1-3    | 0-2    | 0-0    | 0   | 0    | 0   | 1  | 2  | 0  | 0  | 0   | 0   | 8   |
| 20 | Austin Burgett    |   | 1-2    | 0-1    | 0-0    | 1   | 1    | 2   | 5  | 2  | 1  | 1  | 0   | 0   | 9   |
| 23 | Martinas Geben    |   | 0-0    | 0-0    | 0-0    | 1   | 1    | 2   | 1  | 0  | 0  | 1  | 0   | 0   | 4   |
|    | Team              |   |        |        |        | 2   | 2    | 4   |    |    |    |    |     |     |     |
|    | Totals            |   | 26-52  | 7-21   | 15-19  | 10  | 19   | 29  | 17 | 74 | 11 | 11 | 1   | 5   | 200 |

FG % 1st Half: 14-30 46.7% 2nd half: 12-22 54.5% Game: 26-52 50.0% 3FG % 1st Half: 2-11 18.2% 2nd half: 5-10 50.0% Game: 7-21 33.3% FT% 1st Half: 5-8 6.25% 2nd half: 10-11 90.9% Game: 15-19 78.25%

Officials: Gary Prager, Ronnie Tyburski, Will Bush

Technical fouls: Providence-None. Notre Dame-None. Attendance: 6513 Providence Wins Dave Gavitt Cup

| Score by periods | 1st | 2nd | Total |
|------------------|-----|-----|-------|
| Providence       | 39  | 36  | 75    |
| Notre Dame       | 35  | 39  | 74    |

Last FG - PC 2nd-00:43, ND 2nd-00:28. Largest lead - PC by 6 2nd-19:51, ND by 8 2nd-05:22.

Points Paint PC 28 ND 32 Off 2nd Fast T/O Chance Break Bench 16 4 2 10 15 10 0 4

Notes: This was 27th meeting between Notre Dame and Providence ... The Irish now lead the all-time series 16-11. Notre Dame hon on ine of the last 11 matchups, but have dropped two straight to the Friars ... This was the first meeting since Notre Dame joined the ACC... Notre Dame is 20-2-6 all-time versus teams that chups, but have dropped two straight to the Friars ... This was the first meeting since Notre Dame joined the ACC... Notre Dame is 20-2-6 all-time versus teams that one comprise the BIG EAST... Notre Dame owned a 29-23 advantage on the boards and has outrebounded all five of its opponents. In this shot as assoundow 50.0 percent from the field... All five of Notre Dame's starters were in double figures for the first time this season... The Irish had five double-figures corers for the second time... LaDonate Henton's 38 points was the first 5-3-9 bus performance against the Irish sin ence Marshon Brooks of Providence of 50 or Floridage or 50 or Floridage core 50 or Florid

#### Notre Dame 90, Chicago State 42 Game November 29, 2014 • Notre Dame, Ind. (Purcell Pavilion) #7

#### Chicago State 42 • 2-6

|    |                  |   | Total  | 3-Ptr  |        | Rel | ooun | nds |    |    |   |    |     |     |     |
|----|------------------|---|--------|--------|--------|-----|------|-----|----|----|---|----|-----|-----|-----|
| ## | Player           | F | FG-FGA | FG-FGA | FT-FTA | Off | Def  | Tot | PF | TP | Α | TO | Blk | Stl | Min |
| 44 | Quron Davis      | c | 2-4    | 0-0    | 0-0    | 2   | 1    | 3   | 1  | 4  | 0 | 1  | 0   | 0   | 12  |
| 02 |                  | g | 3-10   | 0-6    | 0-0    | 1   | 0    | 1   | 0  | 6  | 2 | 1  | 0   | 2   | 19  |
| 03 | Johnny Griffin   | g | 1-2    | 0-1    | 0-0    | 0   | 2    | 2   | 1  | 2  | 1 | 0  | 0   | 1   | 21  |
| 11 | Jared Dimakos    | g | 1-3    | 0-1    | 0-0    | 0   | 1    | 1   | 3  | 2  | 0 | 1  | 0   | 0   | 17  |
| 35 | Clarke Rosenberg | g | 1-6    | 1-3    | 0-0    | 0   | 5    | 5   | 2  | 3  | 0 | 2  | 1   | 1   | 21  |
| 01 | Joshua Meier     |   | 1-5    | 0-0    | 0-0    | 2   | 0    | 2   | 2  | 2  | 1 | 0  | 0   | 0   | 11  |
| 05 | Trayvon Palmer   |   | 3-6    | 2-3    | 1-2    | 0   | 7    | 7   | 3  | 9  | 2 | 2  | 1   | 1   | 29  |
| 14 | Rahjan Muhammad  |   | 0-1    | 0-0    | 0-0    | 0   | 0    | 0   | 0  | 0  | 0 | 0  | 0   | 0   | 2   |
| 15 | Elijah Robertson |   | 1-2    | 0-0    | 0-0    | 1   | 0    | 1   | 1  | 2  | 0 | 0  | 0   | 0   | 10  |
| 21 | Joshua Batson    |   | 2-7    | 1-3    | 0-0    | 0   | 2    | 2   | 0  | 5  | 1 | 3  | 0   | 1   | 19  |
| 23 | Aaron Williams   |   | 0-2    | 0-1    | 0-0    | 0   | 0    | 0   | 4  | 0  | 0 | 3  | 0   | 0   | 9   |
| 32 | Montana Byrd     |   | 1-2    | 1-2    | 0-0    | 0   | 0    | 0   | 0  | 3  | 0 | 0  | 0   | 0   | 9   |
| 33 | Jawad Adekoya    |   | 0-3    | 0-3    | 0-0    | 0   | 0    | 0   | 1  | 0  | 0 | 0  | 0   | 0   | 4   |
| 42 | Michael Johnson  |   | 1-1    | 0-0    | 0-0    | 1   | 0    | 1   | 0  | 2  | 0 | 0  | 0   | 0   | 2   |
| 45 | Jesse Tessmer    |   | 0-1    | 0-0    | 2-2    | 0   | 0    | 0   | 2  | 2  | 0 | 2  | 0   | 1   | 15  |
|    | Team             |   |        |        |        | 1   | 0    | 1   |    |    |   | 1  |     |     |     |
|    | Totals           | Т | 17-55  | 5-23   | 3-4    | 8   | 18   | 26  | 20 | 42 | 7 | 16 | 2   | 7   | 200 |

FG % 1st Half: 9-25 36.0% 2nd half: 8-30 26.7% 3FG % 1st Half: 2-10 20.0% 2nd half: 3-13 23.1% FT % 1st Half: 2-2 100.0 2nd half: 1-2 50.0%

|    |                   | . I Utai | . J-FU |        | . rei | Journ | ius . |     |    |    |    |     |     |     |
|----|-------------------|----------|--------|--------|-------|-------|-------|-----|----|----|----|-----|-----|-----|
| ## | Player            | FG-FGA   | FG-FGA | FT-FTA | Off   | Def   | Tot   | PF  | TP | Α  | TO | Blk | Stl | Min |
| 30 | Zach Auguste f    | 4-7      | 0-0    | 1-4    | 0     | 8     | 8     | 0   | 9  | 2  | 1  | 1   | 1   | 24  |
| 11 | Demetrius Jackson | 3-7      | 2-3    | 3-6    | 1     | 4     | 5     | 1   | 11 | 3  | 0  | 0   | 3   | 29  |
| 22 | Jerian Grant g    | 8-12     | 6-8    | 4-4    | 0     | 2     | 2     | 0   | 26 | 5  | 1  | 0   | 0   | 31  |
| 24 | Pat Connaughton g | 6-10     | 3-7    | 2-2    | 1     | 4     | 5     | 1   | 17 | 4  | 2  | 0   | 1   | 29  |
| 32 | Steve Vasturia    | 3-6      | 0-2    | 1-1    | 0     | 1     | 1     | 0   | 7  | 4  | 1  | 0   | 0   | 22  |
| 01 | Austin Torres     | 1-2      | 0-0    | 0-0    | 0     | 2     | 2     | 1   | 2  | 0  | 0  | 0   | 1   | 11  |
| 03 | V.J. Beachem      | 4-5      | 3-4    | 0-0    | 1     | 1     | 2     | 1   | 11 | 1  | 2  | 0   | 1   | 18  |
| 05 | Matt Farrell      | 0-0      | 0-0    | 2-2    | 0     | 1     | 1     | 0   | 2  | 0  | 0  | 0   | 1   | 3   |
| 15 | Eric Katenda      | 0-0      | 0-0    | 0-0    | 0     | 0     | 0     | 0   | 0  | 0  | 0  | 0   | 0   | 2   |
| 20 | Austin Burgett    | 0-0      | 0-0    | 0-0    | 0     | 2     | 2     | 0   | 0  | 0  | 1  | 0   | 0   | 2   |
| 21 | Matt Gregory      | 1-1      | 0-0    | 0-0    | 1     | 0     | 1     | 0   | 2  | 0  | 0  | 0   | 0   | 2   |
| 23 | Martinas Geben    | 0-0      | 0-0    | 1-2    | 1     | 3     | 4     | 4   | 1  | 1  | 1  | 2   | 0   | 14  |
| 35 | Bonzie Colson     | 1-3      | 0-1    | 0-1    | 1     | 1     | 2     | 0   | 2  | 2  | 1  | 0   | 1   | 13  |
|    | Team              |          |        |        | 3     | 1     | 4     |     |    |    |    |     |     |     |
|    | Totals            | 31-53    | 14-25  | 14-22  | 9     | 30    | 39    | - 8 | 90 | 22 | 10 | 3   | 9   | 200 |

FG % 1st Half: 15-25 60.0% 2nd half: 16-28 57.1% Game: 31-53 58.5% 376 % 1st Half: 7-14 50.0% 2nd half: 7-11 63.6% Game: 14-25 56.0% FT % 1st Half: 7-9 77.8% 2nd half: 7-13 53.8% Game: 14-22 63.6%

Attendance: 5381 Score by periods

 
 1st
 2nd
 Total

 22
 20
 42

 44
 46
 90
 Notre Dame

Last F.G - CSU-M 2nd-01:07, ND 2nd-00:34.

Largest lead - CSU-M 2nd-01:07, ND 2nd-00:34.

Largest lead - CSU-M by 2 1st-19:11, ND by 48 2nd-01:20.

Last lead changed - 1 time.

Notes: Note Dame improved to 2 or 3 limine versus Chicago State .... The Irish scored 90-plus points for the third time this season ... Notre Dame's 14 three-pointers were the most in a game since it connected on 20 versus Villanova on Feb. 28, 2011. The 28-point margin of victory was the largest for Notre Dame since a 50-point in (10.15-1) over Rife or 10 pc. 28, 2005. ... Chicago State's 22 inst-half points were the fewests surendered by the Irish in an openinal since quiving up 2 points to Stetson on Nov. 10, 2013. ... Jeriand Grant's 36 points matched his career high ... Grant's six three-pointer were a personal best ... Grant netted 20-plus points for the 17th time in this career ... Grant extended his double-figure scoring streak to nine games ... Demetrius Jackson extended his double-figure scoring streak to a personal-best give straight games.

#### Notre Dame 81, Grambling State 54 Game November 26, 2014 • Notre Dame, Ind. (Purcell Pavilion) #6

#### Grambling State 54 • 1-4

|    |                      |   | Total  | 3-Ptr  |        | Ret | ooun | ds  |    |    |   |    |     |     |     |
|----|----------------------|---|--------|--------|--------|-----|------|-----|----|----|---|----|-----|-----|-----|
| ** | Player               |   | FG-FGA | FG-FGA | FT-FTA | Off | Def  | Tot | PF | TP | Α | то | Blk | Stl | Min |
| 04 | McElwain, Lonnie     | f | 0-0    | 0-0    | 0-0    | 0   | 0    | 0   | 4  | 0  | 0 | 1  | 0   | 0   | 13  |
| 12 | Williams, Kyle       | f | 1-3    | 0-0    | 0-0    | 2   | 1    | 3   | 3  | 2  | 0 | 1  | 0   | 0   | 21  |
| 01 | Shine, A'Torri       | g | 9-15   | 2-4    | 1-1    | 1   | 4    | 5   | 1  | 21 | 1 | 0  | 0   | 2   | 35  |
| 03 | Marshall, Telvin     | g | 3-14   | 0-2    | 0-1    | 1   | 6    | 7   | 1  | 6  | 0 | 0  | 0   | 2   | 26  |
| 10 | Cormier, Chase       | g | 2-5    | 1-3    | 5-7    | 0   | 1    | 1   | 1  | 10 | 3 | 0  | 0   | 1   | 38  |
| 00 | Brown, Remond        |   | 0-4    | 0-1    | 0-0    | 0   | 0    | 0   | 1  | 0  | 0 | 1  | 0   | 1   | 25  |
| 05 | Agyeman-Budu, Jefkin |   | 0-0    | 0-0    | 0-0    | 0   | 1    | 1   | 0  | 0  | 0 | 0  | 0   | 0   | 1   |
| 11 | Altheimer, Velario   |   | 0-1    | 0-0    | 0-0    | 0   | 0    | 0   | 1  | 0  | 0 | 0  | 0   | 0   | 3   |
| 21 | Wiley, Robert        |   | 0-0    | 0-0    | 0-0    | 0   | 0    | 0   | 0  | 0  | 0 | 0  | 0   | 0   | 2   |
| 22 | Lowe, Carlton        |   | 0-1    | 0-0    | 0-0    | 0   | 0    | 0   | 1  | 0  | 0 | 1  | 0   | 0   | 1   |
| 23 | Patterson, Isiah     |   | 0-0    | 0-0    | 0-0    | 0   | 0    | 0   | 0  | 0  | 0 | 0  | 0   | 0   | 1   |
| 24 | Gary, Mark           |   | 5-11   | 0-0    | 5-6    | 5   | 5    | 10  | 2  | 15 | 1 | 1  | 0   | 0   | 34  |
|    | Team                 |   |        |        |        | 2   | 0    | 2   |    |    |   | 1  |     |     |     |
|    | Totals               |   | 20-54  | 3-10   | 11-15  | 11  | 18   | 29  | 15 | 54 | 5 | 6  | 0   | 6   | 200 |
|    |                      |   |        |        |        |     |      |     |    |    |   |    |     |     |     |

FG % 1st Half: 12-30 40.0% 2nd half: 8-24 33.3% Game: 20-54 37.0% 3FG % 1st Half: 1-5 20.0% 2nd half: 2-5 40.0% Game: 3.10 30.0% FT% 1st Half: 5-6 83.3% 2nd half: 6-9 66.7% Game: 11-15 73.3%

#### Notre Dame 81 • 5-1

Deadball Rebounds

|    |                     | Total  | 3-Ptr  |        | Ket | ooun | ias |    |    |    |    |     |     |     |
|----|---------------------|--------|--------|--------|-----|------|-----|----|----|----|----|-----|-----|-----|
| ** | Player              | FG-FGA | FG-FGA | FT-FTA | Off | Def  | Tot | PF | TP | Α  | TO | Blk | Stl | Min |
| 30 | Zach Auguste f      | 5-5    | 0-0    | 2-3    | 0   | 6    | 6   | 1  | 12 | 0  | 1  | 2   | 0   | 22  |
| 11 | Demetrius Jackson g | 6-8    | 4-6    | 1-1    | 0   | 2    | 2   | 3  | 17 | 4  | 2  | 1   | 0   | 32  |
| 22 | Jerian Grant g      | 4-5    | 2-3    | 3-5    | 0   | 1    | 1   | 1  | 13 | 8  | 0  | 0   | 0   | 28  |
| 24 | Pat Connaughton g   | 4-8    | 2-6    | 0-0    | 0   | 3    | 3   | 0  | 10 | 4  | 2  | 2   | 1   | 28  |
| 32 | Steve Vasturia q    | 2-5    | 2-5    | 0-0    | 0   | 2    | 2   | 0  | 6  | 2  | 0  | 1   | 0   | 25  |
| 01 | Austin Torres       | 0-0    | 0-0    | 0-0    | 0   | 0    | 0   | 1  | 0  | 0  | 0  | 0   | 0   | 4   |
| 03 | V.J. Beachem        | 2-5    | 2-5    | 2-2    | 1   | 2    | 3   | 0  | 8  | 1  | 0  | 0   | 0   | 18  |
| 05 | Matt Farrell        | 0-1    | 0-0    | 2-2    | 0   | 0    | 0   | 0  | 2  | 0  | 0  | 0   | 0   | 5   |
| 15 | Eric Katenda        | 1-2    | 0-0    | 2-3    | 1   | 2    | 3   | 1  | 4  | 0  | 0  | 1   | 1   | 3   |
| 20 | Austin Burgett      | 2-3    | 0-1    | 0-1    | 1   | 3    | 4   | 1  | 4  | 1  | 0  | 0   | 0   | 11  |
| 21 | Matt Gregory        | 0-0    | 0-0    | 0-0    | 0   | 0    | 0   | 0  | 0  | 0  | 0  | 0   | 0   | 2   |
| 23 | Martinas Geben      | 2-2    | 0-0    | 1-1    | 0   | 2    | 2   | 1  | 5  | 1  | 2  | 0   | 0   | 15  |
| 35 | Bonzie Colson       | 0-1    | 0-1    | 0-0    | 0   | 1    | 1   | 0  | 0  | 0  | 0  | 0   | 0   | 7   |
|    | Team                |        |        |        | 1   | 2    | 3   |    |    |    | 1  |     |     |     |
|    | Totals              | 28-45  | 12-27  | 13-18  | 4   | 26   | 30  | 9  | 81 | 21 | 8  | 7   | 2   | 200 |

FG % 1st Half: 16-23 69.6% 2nd half: 12-22 54.5% Game: 28-45 62.2% 3FG % 1st Half: 7-14 50.0% 2nd half: 5-13 38.5% Game: 12-27 44.4% FT % 1st Half: 5-7 71.4% 2nd half: 8-11 72.7% Game: 13-18 72.2%

Officials: Karl Hess, Jerry Heater, William Humes Technical fouls: Grambling State-None. Notre Dame-None Attendance: 5485

1st 2nd Total Score by periods 30 24 **54** 44 37 **81** 

Last FG - GSUMBB 2nd-06:45, ND 2nd-01:28. Largest lead - GSUMBB by 2 1st-18:49, ND by 27 2nd-00:02. GSUMBB led for 00:45. ND led for 37:51. Game was tied for 01:16.

Notes: This was the first meeting between the two schools ... The 44 points scored by the Irish in the first half were second-most in the first 20-minute stanza this season ... Grambling State's 30 points were the most scored by an opponent in the first half this season ... The Irish dished off 20-plus assists for the second time and had fewer than a to unrowers for the fourth time ... Noter Dame shot better than 60 op perent for the second time this season. Ascions registered double figures for the 12th time in his career ... Zach Auguste extended his caree-best double-figure scoring streak to seven games ... Auguste was perfect from the field for the second time this season... Pat Connaughlom netted double figures for the 52th time in his career and fifth time in six affect and with the second some six and the second second some six and the second some second some six and the second some six and some six an rebounds were both career bests.

#### Notre Dame 79, #19/18 Michigan State 78 (OT) December 3, 2014 • Notre Dame, Ind. (Purcell Pavilion) #8

#### Michigan State 78 ● 5-3

|    |                    |   | rotai  | 3-Ptr  |        | Kei | oour | ıas |    |    |    |    |     |     |     |
|----|--------------------|---|--------|--------|--------|-----|------|-----|----|----|----|----|-----|-----|-----|
| ## | Player             |   | FG-FGA | FG-FGA | FT-FTA | Off | Def  | Tot | PF | TP | Α  | TO | Blk | Stl | Min |
| 22 | Branden Dawson     | f | 8-19   | 0-0    | 0-0    | 9   | 9    | 18  | 2  | 16 | 2  | 4  | 1   | 0   | 39  |
| 34 | Gavin Schilling    | f | 4-7    | 0-0    | 1-4    | 4   | 2    | 6   | 3  | 9  | 2  | 1  | 1   | 0   | 32  |
| 05 | Bryn Forbes        | g | 7-7    | 4-4    | 0-0    | 0   | 1    | 1   | 3  | 18 | 2  | 1  | 0   | 1   | 37  |
| 20 | Travis Trice       | g | 3-13   | 1-5    | 0-0    | 0   | 2    | 2   | 5  | 7  | 5  | 2  | 0   | 1   | 37  |
| 45 | Denzel Valentine   | g | 7-13   | 4-7    | 4-5    | 1   | 4    | 5   | 4  | 22 | 2  | 2  | 1   | 0   | 42  |
| 00 | Marvin Clark Jr.   |   | 0-0    | 0-0    | 0-0    | 0   | 1    | 1   | 1  | 0  | 0  | 1  | 0   | 0   | 4   |
| 03 | Alvin Ellis III    |   | 0-2    | 0-1    | 0-0    | 0   | 0    | 0   | 1  | 0  | 0  | 0  | 0   | 0   | 5   |
| 10 | Matt Costello      |   | 2-3    | 0-0    | 0-0    | 1   | 2    | 3   | 2  | 4  | 0  | 0  | 1   | 0   | 13  |
| 11 | Lourawls Nairn Jr. |   | 0-0    | 0-0    | 0-0    | 0   | 2    | 2   | 1  | 0  | 3  | 1  | 0   | 0   | 14  |
| 41 | Colby Wollenman    |   | 1-1    | 0-0    | 0-0    | 0   | 0    | 0   | 0  | 2  | 0  | 0  | 1   | 0   | 2   |
|    | Team               |   |        |        |        | 3   | 2    | 5   |    |    |    |    |     |     |     |
|    | Totals             |   | 32-65  | 9-17   | 5-9    | 18  | 25   | 43  | 22 | 78 | 16 | 12 | 5   | 2   | 225 |

FG % 1st Half: 14-31 45.2% 2nd half: 14-26 53.8% OT: 4-8 50.0% 3F6 % 1st Half: 5-10 50.0% 2nd half: 3-5 60.0% OT: 1-2 50.0% FT% 1st Half: 2-2 100.0 2nd half: 1-3 33.3% OT: 2-4 50.0% Game: 32-65 49.2% Deadball Rebounds Game: 5-9 55.6%

Total 3-Ptr

#### Notre Dame 79 • 7-1

|    |                   | lotai  | J-Ft1  |        | I/CI | Jour | ius |    |    |   |    |     |     |     |
|----|-------------------|--------|--------|--------|------|------|-----|----|----|---|----|-----|-----|-----|
| ## | Player            | FG-FGA | FG-FGA | FT-FTA | Off  | Def  | Tot | PF | TP | Α | TO | Blk | Stl | Min |
| 30 | Zach Auguste      | 2-7    | 0-0    | 0-1    | 0    | 4    | 4   | 2  | 4  | 0 | 0  | 0   | 0   | 19  |
| 11 | Demetrius Jackson | 7-11   | 2-5    | 6-8    | 1    | 0    | 1   | 1  | 22 | 0 | 1  | 0   | 2   | 44  |
| 22 | Jerian Grant      | 9-17   | 2-8    | 7-8    | 1    | 3    | 4   | 3  | 27 | 6 | 2  | 1   | 3   | 45  |
| 24 | Pat Connaughton   | 3-11   | 1-6    | 5-5    | 2    | 6    | 8   | 2  | 12 | 0 | 0  | 2   | 2   | 44  |
| 32 | Steve Vasturia    | 4-7    | 2-4    | 2-3    | 0    | 1    | 1   | 4  | 12 | 1 | 1  | 0   | 0   | 42  |
| 01 | Austin Torres     | 1-1    | 0-0    | 0-0    | 1    | 3    | 4   | 0  | 2  | 0 | 0  | 0   | 0   | 19  |
| 20 | Austin Burgett    | 0-0    | 0-0    | 0-0    | 0    | 0    | 0   | 2  | 0  | 0 | 0  | 0   | 0   | 1   |
| 23 | Martinas Geben    | 0-2    | 0-0    | 0-0    | 0    | 0    | 0   | 0  | 0  | 0 | 0  | 0   | 0   | 11  |
|    | Team              |        |        |        | 3    | 1    | 4   |    |    |   |    |     |     |     |
|    | Totals            | 26-56  | 7-23   | 20-25  | 8    | 18   | 26  | 14 | 79 | 7 | 4  | 3   | 7   | 225 |

FG % 1st Half: 14-28 50.0% 2nd half: 10-23 43.5% OT: 2-5 40.0% Game: 26-56 46.4% Deadball 3FG % 1st Half: 6-12 50.0% 2nd half: 1-8 12.5% OT: 0-3 0.0% Game: 7-23 30.4% Rebounds FT % 1st Half: 3-5 60.0% 2nd half: 9-11 81.8% OT: 8-9 88.9% Game: 20-25 Game: 0-25 0.0% 2

Officials: Brian Kersey, Brian O'Connell, James Breeding Technical fouls: Michigan State-None. Notre Dame-None. ACC/Big Ten Challenge

 
 1st
 2nd
 OT
 Total

 35
 32
 11
 78

 37
 30
 12
 79
 Score by periods Notre Dame

Off 2nd Fast T/O Chance Break Bench 4 15 2 6 16 11 10 2

Notes: This was the 95th meeting between the two schools and first since March 18, 1979... Notre Dame leads the all-time series 60-35 ... This was the first win for the Irish since Feb. 4, 1974, and first meeting at Notre Dame since Feb. 5, 1975... The Irish improved to 1265-292-1 all-time versus teams currently in the Big Tem Conference. Notre Dame played most to a Big Ten for the first time since suffering a 7-26 setabet to Michigan on Dec. 3, 2005... Notre Dame improved to 3-1 in the ACC/Big Ten Challenge. .. The Irish had two players score 2-polus points in a game for the first time since Jan. 21, 2014... The Irish hare 7-1 in their last eight overtime games and improved to 1-27 ounder Mike Bery... Notre Dame was outrebounded in agame for the first time this season. The Dame is 7-9 when leading at halftime ... Pat Connaughton nabbed his 60oth career rebounds in the contest and is the first player since Luke Harangody (2006-10) to score 1,000 points and grab 60or Debounds... Jueland Grant recorded a career-high for the second straight games. Lemonitor to the fourth time in five games ... Demetrius Jackson's 22 points were personal best ... Jackson extended his double-figure scoring streak to a career-best six straight games.





#### Notre Dame 75, Fairleigh Dickinson 57 Game December 6, 2014 • Notre Dame, Ind. (Purcell Pavilion) #9

|    |                 |   | Total  | 3-Ptr  |        | Reb | ooun | ds  |    |    |    |    |     |     |     |
|----|-----------------|---|--------|--------|--------|-----|------|-----|----|----|----|----|-----|-----|-----|
| ## | Player          |   | FG-FGA | FG-FGA | FT-FTA | Off | Def  | Tot | PF | TP | Α  | TO | Blk | Stl | Min |
| 20 | Xavier Harris   | f | 3-7    | 0-0    | 0-1    | 5   | 6    | 11  | 4  | 6  | 3  | 0  | 0   | 2   | 26  |
| 35 | Darius Stokes   | f | 1-1    | 0-0    | 1-3    | 0   | 2    | 2   | 4  | 3  | 1  | 1  | 0   | 0   | 17  |
| 03 | Matt Macdonald  | g | 3-9    | 3-6    | 0-0    | 2   | 4    | 6   | 3  | 9  | 1  | 2  | 0   | 0   | 29  |
| 22 | Darian Anderson | g | 2-11   | 0-4    | 0-0    | 3   | 1    | 4   | 4  | 4  | 3  | 3  | 0   | 1   | 33  |
| 24 | Mustafaa Jones  | g | 6-12   | 4-6    | 0-0    | 0   | 1    | 1   | 1  | 16 | 1  | 2  | 0   | 1   | 35  |
| 02 | Malachi Nix     |   | 1-2    | 0-0    | 0-0    | 0   | 1    | 1   | 1  | 2  | 0  | 1  | 0   | 0   | 8   |
| 05 | Earl Potts Jr   |   | 1-4    | 0-1    | 2-2    | 0   | 1    | 1   | 4  | 4  | 0  | 0  | 0   | 0   | 21  |
| 13 | Scott Kingsley  |   | 1-3    | 0-1    | 0-1    | 0   | 1    | 1   | 2  | 2  | 0  | 0  | 0   | 0   | 8   |
| 15 | Marques Townes  |   | 5-11   | 1-2    | 0-0    | 1   | 0    | 1   | 0  | 11 | 1  | 2  | 0   | 1   | 20  |
| 21 | Myles Mann      |   | 0-0    | 0-0    | 0-0    | 0   | 0    | 0   | 0  | 0  | 0  | 0  | 0   | 0   | 1   |
| 33 | Mike Schroback  |   | 0-1    | 0-0    | 0-0    | 0   | 0    | 0   | 0  | 0  | 0  | 0  | 0   | 1   | 2   |
|    | Team            |   |        |        |        | 2   | 0    | 2   |    |    |    | 1  |     |     |     |
|    | Totals          |   | 23-61  | 8-20   | 3-7    | 13  | 17   | 30  | 23 | 57 | 10 | 12 | 0   | 6   | 200 |
|    |                 |   |        |        |        |     |      |     |    |    |    |    |     |     |     |

FG % 1st Half: 9-24 37.5% 2nd half: 14-37 37.8% Game: 23-61 37.7% 3FG % 1st Half: 2-8 25.0% 2nd half: 6-12 50.0% Game: 8-20 40.0% FT % 1st Half: 2-4 50.0% 2nd half: 1-3 33.3% Game: 3-7 42.9%

#### Notre Dame 75 ● 8-1

| 140 | 11 6 Daille 12 4 0-1 |   |        |        |        |     |      |     |    |    |    |    |     |     |     |
|-----|----------------------|---|--------|--------|--------|-----|------|-----|----|----|----|----|-----|-----|-----|
|     |                      |   | Total  | 3-Ptr  |        | Rel | ooun | ds  |    |    |    |    |     |     |     |
| ##  | Player               |   | FG-FGA | FG-FGA | FT-FTA | Off | Def  | Tot | PF | TP | Α  | TO | Blk | Stl | Min |
| 30  | Zach Auguste         | f | 4-7    | 0-0    | 3-6    | 4   | 7    | 11  | 3  | 11 | 0  | 4  | 2   | 3   | 24  |
| 11  | Demetrius Jackson    | g | 3-8    | 0-2    | 2-2    | 0   | 2    | 2   | 3  | 8  | 4  | 0  | 0   | 1   | 32  |
| 22  | Jerian Grant         | g | 6-11   | 1-4    | 2-2    | 2   | 5    | 7   | 1  | 15 | 2  | 2  | 1   | 2   | 35  |
| 24  | Pat Connaughton      | g | 8-13   | 3-6    | 0-0    | 3   | 4    | 7   | 3  | 19 | 1  | 1  | 2   | 0   | 35  |
| 32  | Steve Vasturia       | g | 2-6    | 0-4    | 6-7    | 0   | 2    | 2   | 2  | 10 | 3  | 3  | 0   | 2   | 31  |
| 01  | Austin Torres        |   | 1-1    | 0-0    | 0-0    | 1   | 4    | 5   | 0  | 2  | 0  | 1  | 0   | 0   | 7   |
| 05  | Matt Farrell         |   | 1-1    | 0-0    | 1-2    | 0   | 0    | 0   | 0  | 3  | 0  | 0  | 0   | 0   | 8   |
| 15  | Eric Katenda         |   | 0-2    | 0-0    | 0-0    | 0   | 0    | 0   | 0  | 0  | 0  | 0  | 0   | 0   | 2   |
| 20  | Austin Burgett       |   | 2-3    | 0-1    | 0-0    | 1   | 2    | 3   | 0  | 4  | 0  | 0  | 0   | 0   | 11  |
| 21  | Matt Gregory         |   | 0-1    | 0-0    | 1-2    | 0   | 1    | 1   | 0  | 1  | 0  | 0  | 0   | 0   | 1   |
| 23  | Martinas Geben       |   | 0-0    | 0-0    | 0-0    | 0   | 1    | 1   | 0  | 0  | 1  | 0  | 1   | 0   | 10  |
| 35  | Bonzie Colson        |   | 0-1    | 0-0    | 2-4    | 1   | 0    | 1   | 0  | 2  | 0  | 0  | 0   | 0   | 4   |
|     | Team                 |   |        |        |        | 1   | 0    | 1   |    |    |    |    |     |     |     |
|     | Totals               |   | 27-54  | 4-17   | 17-25  | 13  | 28   | 41  | 12 | 75 | 11 | 11 | 6   | 8   | 200 |

FG % 1st Half: 12-25 48.0% 2nd half: 15-29 51.7% Game: 27-54 50.0% FG % 1st Half: 2-11 18.2% 2nd half: 2-6 33.3% Game: 4-17 23.5% FT % 1st Half: 6-7 87.7% 2nd half: 11-18 61.1% Game: 17-25 68.0%

Officials: Lou Andrakakos, Gary Prager, Dwayne Gladden Technical fouls: Fairleigh Dickinson-None. Notre Dame-None. Attendance: 6991

| Score by periods    | 1st | 2nd | Total |
|---------------------|-----|-----|-------|
| Fairleigh Dickinson | 22  | 35  | 57    |
| Notre Dame          | 32  | 43  | 75    |

| In Off 2nd Fast | Points | Paint | T/O | Chance Break | Bench | FDU | 24 | 10 | 8 | 5 | 19 | ND | 40 | 19 | 11 | 14 | 12 |

Last FG - FDU 2nd-00:30, ND 2nd-00:37. Largest lead - FDU None, ND by 20 2nd-03:15.

Score tied - 0 times. Lead changed - 0 times.

Largest lead - FDU None, ND by 20 2nd-03:15. Notes This was the first-ever meeting between the two schools ... Notre Dame is now 21-0 all-time versus the Notheast Conference ... The Irish shot better than 50 percent from the field for the eighth time in nine games ... Notre Dame topped the x<sub>2</sub>-point mark for the ninth straight game. ... This marks the first time in program history that an Irish team opened a campaign by scoring x<sub>2</sub>-plus points in inne straight games. ... Notre Dame placed at least for point in double figures for the ninth straight context ... Fairlieigh Dickinson's 22 first-half points matched the lowest surrendered by the Irish in an opening half of play this season (Clicago State also had 22 points on Nox 29). ... Fairlieigh Dickinson's 23 ry shooting percentage marked the softs that line in nine contents that Notre Dame held an opponent to under 40 opercent from the field ... Zach' Auguste registered his second double-double of the season and third of his career ... Pat Connaughton's 19 points were a season high and the sack that singly agme that he has scored in double figures ... Internal craft netted double figures for the staffstraight game ... Steve Vasturia netted double figures for the staffstraight game ... Steve Vasturia netted double figures for the second straight game (the second time in his career that he has reached double figures in consecutive contests).

#### #25/RV Notre Dame 83, Florida State 63 #11 December 13, 2014 • Notre Dame, Ind. (Purcell Pavilion)

#### Florida State 63 • 4-5, 0-1 ACC

|    |                     |   | Total  | 3-Ptr  | Rebounds |     |     |     |    |    |    |    |     |     |     |
|----|---------------------|---|--------|--------|----------|-----|-----|-----|----|----|----|----|-----|-----|-----|
| ## | Player              |   | FG-FGA | FG-FGA | FT-FTA   | Off | Def | Tot | PF | TP | Α  | TO | Blk | Stl | Min |
| 05 | Jarquez Smith       | f | 3-8    | 0-1    | 2-2      | 3   | 0   | 3   | 4  | 8  | 1  | 2  | 1   | 0   | 20  |
| 11 | Kiel Turpin         | С | 1-3    | 0-0    | 0-0      | 1   | 0   | 1   | 0  | 2  | 0  | 0  | 0   | 0   | 11  |
| 01 | Devon Bookert       | g | 4-11   | 3-7    | 0-0      | 0   | 8   | 8   | 2  | 11 | 2  | 1  | 0   | 2   | 37  |
| 22 | Xavier Rathan-Mayes | g | 3-8    | 1-4    | 2-2      | 1   | 2   | 3   | 2  | 9  | 3  | 3  | 0   | 0   | 32  |
| 32 | Montay Brandon      | g | 6-16   | 0-2    | 2-3      | 1   | 3   | 4   | 2  | 14 | 2  | 3  | 0   | 1   | 37  |
| 00 | Phil Cofer          |   | 2-4    | 0-0    | 0-1      | 0   | 3   | 3   | 0  | 4  | 0  | 0  | 0   | 0   | 22  |
| 04 | Dayshawn Watkins    |   | 1-2    | 1-1    | 0-0      | 1   | 0   | 1   | 2  | 3  | 3  | 0  | 0   | 0   | 12  |
| 15 | Boris Bojanovsky    |   | 3-5    | 0-0    | 0-0      | 3   | 7   | 10  | 0  | 6  | 0  | 0  | 0   | 0   | 18  |
| 24 | Robbie Berwick      |   | 2-5    | 2-4    | 0-0      | 0   | 1   | 1   | 2  | 6  | 1  | 1  | 0   | 0   | 10  |
| 50 | Michael Ojo         |   | 0-1    | 0-0    | 0-0      | 0   | 0   | 0   | 0  | 0  | 0  | 0  | 0   | 0   | 1   |
|    | Team                |   |        |        |          | 2   | 1   | 3   |    |    |    |    |     |     |     |
|    | Totals              |   | 25-63  | 7-19   | 6-8      | 12  | 25  | 37  | 14 | 63 | 12 | 10 | 1   | 3   | 200 |

FG % 1st Half: 14-38 36.8% 2nd half: 11-25 44.0% Game: 25-63 39.7% 3FG % 1st Half: 2-10 20.0% 2nd half: 59 55.6% Game: 7-19 36.8% FT % 1st Half: 0-0 0.0% 2nd half: 6-8 75.0% Game: 6-8 75.0%

#### Notre Dame 83 • 10-1,1-0 ACC

|    |                     | Total  | . 3-Ptr | Rebounds |     |     |     |    |    |    |    |     |     |     |
|----|---------------------|--------|---------|----------|-----|-----|-----|----|----|----|----|-----|-----|-----|
| ## | Player              | FG-FGA | FG-FGA  | FT-FTA   | Off | Def | Tot | PF | TP | Α  | TO | Blk | Stl | Min |
| 30 | Zach Auguste f      | 11-15  | 0-0     | 4-5      | 2   | 5   | 7   | 3  | 26 | 0  | 0  | 1   | 0   | 26  |
| 11 | Demetrius Jackson g | 6-12   | 2-4     | 4-4      | 2   | 5   | 7   | 1  | 18 | 4  | 1  | 0   | 3   | 36  |
| 22 | Jerian Grant g      | 6-11   | 2-4     | 4-5      | 0   | 5   | 5   | 1  | 18 | 5  | 2  | 0   | 3   | 39  |
| 24 | Pat Connaughton g   | 3-13   | 2-7     | 1-2      | 2   | 7   | 9   | 3  | 9  | 0  | 0  | 2   | 0   | 39  |
| 32 | Steve Vasturia g    | 2-3    | 1-2     | 0-0      | 0   | 4   | 4   | 0  | 5  | 2  | 1  | 0   | 0   | 35  |
| 01 | Austin Torres       | 2-3    | 0-0     | 0-0      | 0   | 2   | 2   | 2  | 4  | 0  | 0  | 0   | 0   | 7   |
| 05 | Matt Farrell        | 0-0    | 0-0     | 0-0      | 0   | 0   | 0   | 0  | 0  | 0  | 1  | 0   | 0   | 1   |
| 15 | Eric Katenda        | 0-0    | 0-0     | 1-2      | 0   | 0   | 0   | 0  | 1  | 0  | 0  | 0   | 0   | 1   |
| 20 | Austin Burgett      | 0-1    | 0-1     | 0-0      | 0   | 0   | 0   | 2  | 0  | 0  | 0  | 0   | 0   | 8   |
| 21 | Matt Gregory        | 0-0    | 0-0     | 0-0      | 0   | 0   | 0   | 0  | 0  | 0  | 0  | 0   | 0   | 1   |
| 23 | Martinas Geben      | 1-2    | 0-0     | 0-0      | 1   | 0   | 1   | 2  | 2  | 0  | 0  | 0   | 0   | 6   |
| 35 | Bonzie Colson       | 0-0    | 0-0     | 0-0      | 0   | 0   | 0   | 0  | 0  | 0  | 0  | 0   | 0   | 1   |
|    | Team                |        |         |          | 1   | 0   | 1   |    |    |    |    |     |     |     |
|    | Totals              | 31-60  | 7-18    | 14-18    | 8   | 28  | 36  | 14 | 83 | 11 | 5  | 3   | 6   | 200 |

FG % 1st Half: 16-30 53.3% 2nd half: 15-30 50.0% Game: 31-60 51.7% FG % 1st Half: 2-6 33.3% 2nd half: 5-12 41.7% Game: 7-18 38.9% FT % 1st Half: 4-5 80.0% 2nd half: 10-13 76.9% Game: 14-18 77.8%

Officials: Karl Hess, Roger Ayers, Sean Hull Technical fouls: Florida State-None. Notre Dame-None. Attendance: 7691

| Score by periods | 1st | 2nd | Total |
|------------------|-----|-----|-------|
| Florida State    | 30  | 33  | 63    |
| Notre Dame       | 38  | 45  | 83    |
| Notre Dame       | 30  | 45  | _ 0   |

| In Off 2nd Fast | Points | Paint | T/O | Chance Break | Bench | FS | 34 | 4 | 11 | 2 | 19 | ND | 46 | 12 | 10 | 8 | 7

Largest lead - FS by 4 1st-12:09, ND by 28 2nd-03:15.

Lead changed - 6 times.

Notes: This was the third meeting between the two schools and the first victory for the Irish over the Seminoles: — Broids State made its first trip to Notre Dame.

...The Irish improved to 2-o in ACC openers...The 83 points were the most ever scored by Notre Dame in an ACC contest....The 2o-point margin of victory was the largest for the Irish in an ACC game... Notre Dame's six ACC victories last year were by a combined 23 points... Notre Dame's five turnovers (one in the second half) marked the seventh time the Irish half dewer than a turnovers in a game. Zach Auguste's 55 points marked a career high and was the fide and the result of the scare and became the 2o-plus points... Auguste's 11 field goals made were a career best... Pat Connaughton's first three pointer of the game was the sooth of his career and became the eighth Notre Dame player with 20-opls three-pointers........ Patria Connaughton's first three pointer of the game was the sooth of his career ... Grant became the sixth Irish player in program history to score 1,000 points and dish off 500 assists... Demetrius Jackson's 16 points were the most he had scored in an ACC contest.

#### Notre Dame 93, Mount St. Mary's 67 Game December 9, 2014 • Notre Dame, Ind. (Purcell Pavilion) #10

|    |                     | lotai  | . 3-Ptr |        |     |     |     |    |    |    |    |     |     |     |
|----|---------------------|--------|---------|--------|-----|-----|-----|----|----|----|----|-----|-----|-----|
| ## | Player              | FG-FGA | FG-FGA  | FT-FTA | Off | Def | Tot | PF | TP | Α  | TO | Blk | Stl | Min |
| 11 | Will Miller f       | 4-10   | 3-8     | 1-2    | 2   | 2   | 4   | 0  | 12 | 3  | 0  | 0   | 0   | 32  |
| 15 | Gregory Graves f    | 0-2    | 0-0     | 1-2    | 1   | 2   | 3   | 3  | 1  | 0  | 1  | 0   | 0   | 13  |
| 00 | Chris Martin g      | 7-14   | 5-9     | 0-0    | 0   | 1   | 1   | 3  | 19 | 1  | 0  | 0   | 1   | 30  |
| 03 | Junior Robinson g   | 3-8    | 2-4     | 0-0    | 0   | 0   | 0   | 1  | 8  | 5  | 2  | 0   | 0   | 24  |
| 13 | Kristijan Krajina g | 3-8    | 0-1     | 0-0    | 1   | 0   | 1   | 1  | 6  | 0  | 0  | 0   | 0   | 17  |
| 01 | Mawdo Sallah        | 2-3    | 0-0     | 0-2    | 2   | 3   | 5   | 2  | 4  | 1  | 0  | 4   | 0   | 20  |
| 02 | Byron Ashe          | 2-12   | 2-8     | 1-2    | 2   | 1   | 3   | 0  | 7  | 1  | 2  | 0   | 0   | 17  |
| 04 | Khalid Nwandu       | 2-5    | 0-0     | 1-1    | 1   | 1   | 2   | 2  | 5  | 3  | 2  | 0   | 0   | 16  |
| 05 | Liam Mcmanimon      | 0-2    | 0-2     | 0-0    | 0   | 0   | 0   | 0  | 0  | 1  | 0  | 0   | 0   | 3   |
| 12 | Charles Glover      | 0-2    | 0-2     | 0-0    | 0   | 1   | 1   | 1  | 0  | 1  | 1  | 0   | 0   | 6   |
| 21 | Maalik Howard       | 1-1    | 1-1     | 0-0    | 1   | 0   | 1   | 0  | 3  | 0  | 0  | 0   | 0   | 3   |
| 34 | Aaron Brown         | 0-0    | 0-0     | 0-0    | 0   | 1   | 1   | 0  | 0  | 0  | 0  | 0   | 0   | 3   |
| 50 | Taylor Danaher      | 1-1    | 0-0     | 0-0    | 2   | 2   | 4   | 3  | 2  | 0  | 1  | 0   | 1   | 16  |
|    | Team                |        |         |        | 4   | 1   | 5   |    |    |    |    |     |     |     |
|    | Totals              | 25-68  | 13-35   | 4-9    | 16  | 15  | 31  | 16 | 67 | 16 | 9  | 4   | 2   | 200 |

#### Notre Dame 93 ● 9-1

|    |                     | lotai  | 3-Ptr  |        | Rei | ooun | as . |    |    |    |    |     |     |     |
|----|---------------------|--------|--------|--------|-----|------|------|----|----|----|----|-----|-----|-----|
| ## | Player              | FG-FGA | FG-FGA | FT-FTA | Off | Def  | Tot  | PF | TP | Α  | TO | Blk | Stl | Min |
| 30 | Zach Auguste f      | 7-12   | 0-0    | 5-7    | 4   | 4    | 8    | 1  | 19 | 2  | 3  | 1   | 1   | 22  |
| 11 | Demetrius Jackson g | 6-10   | 2-3    | 1-1    | 2   | 0    | 2    | 0  | 15 | 3  | 0  | 0   | 2   | 25  |
| 22 | Jerian Grant g      | 8-13   | 3-7    | 0-0    | 0   | 3    | 3    | 1  | 19 | 3  | 1  | 0   | 2   | 26  |
| 24 | Pat Connaughton q   | 2-4    | 0-1    | 0-0    | 2   | 4    | 6    | 2  | 4  | 2  | 0  | 0   | 1   | 22  |
| 32 | Steve Vasturia g    | 7-7    | 3-3    | 2-2    | 0   | 4    | 4    | 2  | 19 | 3  | 0  | 1   | 0   | 29  |
| 01 | Austin Torres       | 1-2    | 0-0    | 0-0    | 2   | 1    | 3    | 0  | 2  | 0  | 0  | 0   | 0   | 18  |
| 05 | Matt Farrell        | 0-2    | 0-0    | 0-0    | 0   | 1    | 1    | 1  | 0  | 1  | 1  | 0   | 0   | 8   |
| 15 | Eric Katenda        | 1-3    | 0-0    | 0-0    | 0   | 0    | 0    | 1  | 2  | 0  | 0  | 0   | 0   | 6   |
| 20 | Austin Burgett      | 2-2    | 0-0    | 0-0    | 0   | 6    | 6    | 0  | 4  | 1  | 1  | 0   | 1   | 10  |
| 21 | Matt Gregory        | 0-0    | 0-0    | 0-0    | 0   | 1    | 1    | 0  | 0  | 0  | 0  | 0   | 0   | 5   |
| 23 | Martinas Geben      | 0-1    | 0-0    | 4-4    | 0   | 1    | 1    | 0  | 4  | 0  | 2  | 0   | 0   | 13  |
| 35 | Bonzie Colson       | 2-5    | 0-0    | 1-2    | 2   | 3    | 5    | 0  | 5  | 1  | 0  | 0   | 0   | 16  |
|    | Team                |        |        |        | 0   | 1    | 1    |    |    |    |    |     |     |     |
|    | Totals              | 36-61  | 8-14   | 13-16  | 12  | 29   | 41   | 8  | 93 | 16 | 8  | 2   | 7   | 200 |

FG % 1st Half: 22-36 61.1% 2nd half: 14-25 56.0% Game: 36-61 59.0% 3FG % 1st Half: 5-9 55.6% 2nd half: 3-5 60.0% Game: 8-14 57.1% FT % 1st Half: 3-5 60.0% 2nd half: 10-11 99.9% Game: 13-16 81.2%

Officials: James Luckie, Michael Roberts, Clarence Armstrong Technical fouls: Mount St. Mary's-None. Notre Dame-None. Attendance: 6647

| Score by periods | 1st | 2nd | Total |
|------------------|-----|-----|-------|
| Mount St. Mary's | 27  | 40  | 67    |
| Notre Dame       | 52  | 41  | 93    |

In Off 2nd Fast tts Paint T/O Chance Break Bench JNT 12 14 8 0 21 42 15 11 12 17

Last FG - MOUNT 2nd-00:41, ND 2nd-03:52. Largest lead - MOUNT None, ND by 36 2nd-12:40.

Largest lead - MOUNT None, ND by 36 2nd-12:40.

Notes: This was the second meeting between the two schools and first since 2003 ... Notre Dame improved to 22-0 all-time versus teams from the Northeast Conference ... The 52 first-half points scored by the Irish marked the second time this season that they topped 50-plus points in an opening half ... Notre Dame shot better than 50 percent from the field for the inith time in a ogames. ... The litrish shot a season-best 57 percent from three point rank in the litrish indirector of the shot in the second of the initial time. In this his proved to 9-0 when leading at halftime ... Notre Dame has held seven of 10 opponents to under 40 percent shooting from the floor ... The eight tumovers by the Irish marked the sixth time that they had fewer than to utmovers in a game ... Notre Dame is 85; a in Ist sals 86 non-conference home contests ... Statutia's 3 points was the careare in the statutia's 10 points with the statutia's 10 points and 10 points 10

#### #21/21 Notre Dame 94, Purdue 63 #12 December 20, 2014 • Indianapolis, Ind. (Bankers Life Fieldhouse)

|    |                     | Total  | 3-Ptr  |        | Rel | oour | ıds |    |    |    |    |     |     |     |
|----|---------------------|--------|--------|--------|-----|------|-----|----|----|----|----|-----|-----|-----|
| ## | Player              | FG-FGA | FG-FGA | FT-FTA | Off | Def  | Tot | PF | TP | Α  | TO | Blk | Stl | Min |
| 00 | Octeus, Jon *       | 4-6    | 2-2    | 1-2    | 0   | 5    | 5   | 2  | 11 | 1  | 2  | 0   | 0   | 28  |
| 12 | Edwards, Vince *    | 4-8    | 1-2    | 0-0    | 1   | 6    | 7   | 1  | 9  | 1  | 1  | 0   | 0   | 27  |
| 21 | Stephens, Kendall * | 1-6    | 1-5    | 0-0    | 0   | 3    | 3   | 3  | 3  | 2  | 0  | 0   | 0   | 17  |
| 35 | Davis, Rapheal *    | 2-4    | 0-0    | 0-0    | 0   | 2    | 2   | 3  | 4  | 4  | 2  | 0   | 1   | 31  |
| 44 | Haas, Isaac *       | 4-10   | 0-0    | 2-4    | 0   | 3    | 3   | 4  | 10 | 1  | 3  | 1   | 0   | 18  |
| 01 | Scott, Bryson       | 4-10   | 0-2    | 3-3    | 0   | 3    | 3   | 1  | 11 | 1  | 2  | 0   | 1   | 11  |
| 03 | Thompson, P.J.      | 0-2    | 0-2    | 0-0    | 0   | 0    | 0   | 2  | 0  | 1  | 0  | 1   | 0   | 21  |
| 05 | Smotherman, Basil   | 2-3    | 0-0    | 0-0    | 1   | 1    | 2   | 2  | 4  | 1  | 0  | 0   | 1   | 17  |
| 20 | Hammons, A.J.       | 3-8    | 0-1    | 5-6    | 0   | 2    | 2   | 4  | 11 | 2  | 1  | 2   | 0   | 19  |
| 31 | Mathias, Dakota     | 0-4    | 0-0    | 0-0    | 0   | 1    | 1   | 2  | 0  | 0  | 1  | 0   | 0   | 11  |
|    | Team                |        |        |        | 3   | 0    | 3   |    |    |    |    |     |     |     |
|    | Totals              | 24-61  | 4-14   | 11-15  | 5   | 26   | 31  | 24 | 63 | 14 | 12 | 4   | J   | 200 |

FG % 1st Half: 14-30 46.7% 2nd half: 10-31 32.3% Game: 24-61 39.3% 3FG % 1st Half: 3-10 30.0% 2nd half: 1-4 25.0% Game: 4-14 28.6% FT% 1st Half: 8-10 80.0% 2nd half: 3-5 60.0% Game: 11-15 73.3% Deadball Rebounds 2

#### Notre Dame 94 ● 11-1

|    |                   |   | Total  | 3-Ptr  |        | Rebounds |     |     |    |    |    |    |     |     |     |
|----|-------------------|---|--------|--------|--------|----------|-----|-----|----|----|----|----|-----|-----|-----|
| ## | Player            |   | FG-FGA | FG-FGA | FT-FTA | Off      | Def | Tot | PF | TP | Α  | TO | Blk | Stl | Min |
| 11 | Demetrius Jackson | * | 7-10   | 3-3    | 5-7    | 1        | 2   | 3   | 1  | 22 | 2  | 2  | 0   | З   | 36  |
| 22 | Jerian Grant      | * | 3-13   | 1-3    | 3-4    | 0        | 4   | 4   | 2  | 10 | 9  | 0  | 1   | 2   | 37  |
| 24 | Pat Connaughton   | * | 6-15   | 3-8    | 4-6    | 1        | 13  | 14  | 0  | 19 | 2  | 1  | 2   | 0   | 36  |
| 30 | Zach Auguste      | * | 5-8    | 0-0    | 0-1    | 0        | 3   | 3   | 5  | 10 | 1  | 0  | 1   | 0   | 16  |
| 32 | Steve Vasturia    | * | 5-8    | 1-3    | 0-0    | 0        | 2   | 2   | 2  | 11 | 2  | 0  | 0   | 0   | 34  |
| 01 | Austin Torres     |   | 4-6    | 0-0    | 3-4    | 3        | 1   | 4   | 2  | 11 | 0  | 1  | 0   | 0   | 13  |
| 05 | Matt Farrell      |   | 0-0    | 0-0    | 0-0    | 0        | 0   | 0   | 0  | 0  | 1  | 1  | 0   | 0   | 2   |
| 15 | Eric Katenda      |   | 0-0    | 0-0    | 1-2    | 0        | 0   | 0   | 0  | 1  | 0  | 1  | 0   | 0   | 2   |
| 20 | Austin Burgett    |   | 1-2    | 0-0    | 2-2    | 1        | 2   | 3   | 1  | 4  | 1  | 0  | 0   | 0   | 11  |
| 21 | Matt Gregory      |   | 0-0    | 0-0    | 0-0    | 0        | 0   | 0   | 0  | 0  | 0  | 0  | 0   | 0   | 2   |
| 23 | Martinas Geben    |   | 1-1    | 0-0    | 0-0    | 0        | 1   | 1   | 5  | 2  | 0  | 1  | 0   | 0   | 8   |
| 35 | Bonzie Colson     |   | 1-1    | 0-0    | 2-2    | 0        | 2   | 2   | 0  | 4  | 0  | 0  | 0   | 0   | 3   |
|    | Team              |   |        |        |        | 2        | 1   | 3   |    |    |    |    |     |     |     |
|    | Totals            |   | 33-64  | 8-17   | 20-28  | 8        | 31  | 39  | 18 | 94 | 18 | 7  | 4   | 5   | 200 |

FG % 1st Half: 14-29 48.3% 2nd half: 19-35 54.3% Game: 33-64 51.6% 3FG % 1st Half: 3-9 33.3% 2nd half: 5-8 62.5% Game: 8-17 47.1% FT% 1st Half: 15-21 71.4% Znd half: 5-7 14.4% Game: 20-28 71.4%

Officials: Brian Dorsey, Mike Eades & Ray Perone Technical fouls: Purdue-None. Notre Dame-None. Attendance: 14753

| Score by periods | 1st | 2nd | Total |
|------------------|-----|-----|-------|
| Purdue           | 39  | 24  | 63    |
| Notre Dame       | 46  | 48  | 94    |

Last FG - PURDUE 2nd-00:50, ND 2nd-01:16. Largest lead - PURDUE by 8 1st-14:06, ND by 32 2nd-01:50.

Score tied - 6 times. Lead changed - 7 times.

Notes: This was the 4 and meeting between the two schools ... Notre Dame is now 10-2 versus Purdue in Indianapolis (2-o in Crossroad Classic). ... The Irish are 3-o against the Bollenmakers under Mike Brey ... Notre Dame has won three straight in the Crossroads Classic and is 3-1 all-time ... The Irish are 7-4 in Indianapolis under Brey and 5-3 at Bankers Life Fieldhouse ... Under Brey Notre Dame is 4-2 versus the Big In and 4-2 against the league teams when lying in Indianapolis ... The Irish are 2-0 versus the Big In this season ... Notre Dame had six double-figures cores for the first time since Dec. 1, 2013 versus Cornell ... The Irish have had at least four players in double figures in 10-1 2 agames ... This marked the third game that Notre Dame had five or more double-figures ... The Irish shot better than 50 percent from the field for the 11th time ... Notre Dame had sheld nine of its 12 opponents to under 40 percent shooting ... The Irish share 11-0 when leading at halfitime ... Notre Dame topped the 90-polis point mark for the fifth time and had fewer than 10 turnoves in a game for the eighth time ... The 20 free throws made on 28 attempts tied a season high ... Austin Torres' 11 points were a career high and his first career double-figures scoring effort.

#### #16/16 Notre Dame 91, Northern Illinois 66 December 22, 2014 • Notre Dame, Ind. (Purcell Pavilion)

#### Northern Illinois 66 • 4-5

|    |                   | Total  | 3-Ptr  |        |     |     |     |    |    |    |    |     |     |     |
|----|-------------------|--------|--------|--------|-----|-----|-----|----|----|----|----|-----|-----|-----|
| ## | Player            | FG-FGA | FG-FGA | FT-FTA | Off | Def | Tot | PF | TP | Α  | TO | Blk | Stl | Min |
| 10 | Darrell Bowie f   | 5-11   | 0-2    | 5-6    | 2   | 3   | 5   | 2  | 15 | 3  | 1  | 0   | 2   | 29  |
| 52 | Jordan Threloff o | 0-4    | 0-0    | 3-6    | 3   | 2   | 5   | 2  | 3  | 0  | 1  | 1   | 0   | 11  |
| 23 | Aaric Armstead    |        | 1-2    | 0-2    | 0   | 2   | 2   | 2  | 7  | 0  | 2  | 0   | 0   | 24  |
| 33 | Anthony Johnson g | 2-7    | 1-3    | 0-0    | 2   | 0   | 2   | 1  | 5  | 1  | 0  | 0   | 0   | 19  |
| 55 | Michael Orris g   | 1-4    | 1-3    | 0-0    | 1   | 0   | 1   | 4  | 3  | 2  | 0  | 0   | 1   | 23  |
| 00 | Pete Rakocevic    | 5-8    | 0-1    | 0-0    | 1   | 1   | 2   | 2  | 10 | 1  | 1  | 0   | 1   | 21  |
| 02 | Aaron Armstead    | 4-6    | 4-6    | 1-2    | 2   | 0   | 2   | 1  | 13 | 0  | 2  | 0   | 0   | 27  |
| 05 | Travon Baker      | 1-6    | 1-4    | 0-0    | 0   | 1   | 1   | 1  | 3  | 4  | 2  | 0   | 2   | 20  |
| 11 | Chuks Iroegbu     | 1-1    | 0-0    | 1-3    | 0   | 2   | 2   | 1  | 3  | 1  | 1  | 0   | 1   | 13  |
| 21 | Keith Gray        | 0-0    | 0-0    | 0-0    | 0   | 0   | 0   | 0  | 0  | 0  | 0  | 0   | 0   | 1   |
| 34 | Marin Maric       | 0-1    | 0-0    | 4-4    | 0   | 4   | 4   | 0  | 4  | 0  | 0  | 0   | 0   | 12  |
|    | Team              |        |        |        | 1   | 3   | 4   |    |    |    |    |     |     |     |
|    | Totals            | 22-55  | 8-21   | 14-23  | 12  | 18  | 30  | 16 | 66 | 12 | 10 | 1   | 7   | 200 |

#### Notre Dame 91 • 12-1

|    |                     | Total  | 3-Ptr  |        | Rebounds |     |     |    |    |    |    |     |     |     |
|----|---------------------|--------|--------|--------|----------|-----|-----|----|----|----|----|-----|-----|-----|
| ## | Player              | FG-FGA | FG-FGA | FT-FTA | Off      | Def | Tot | PF | TP | Α  | TO | Blk | Stl | Min |
| 30 | Zach Auguste f      | 7-7    | 0-0    | 2-4    | 5        | 3   | 8   | 1  | 16 | 3  | 3  | 0   | 0   | 20  |
| 11 | Demetrius Jackson g | 6-9    | 1-3    | 3-6    | 0        | 1   | 1   | 3  | 16 | 5  | 4  | 1   | 4   | 31  |
| 22 | Jerian Grant g      | 2-9    | 1-7    | 6-7    | 0        | 0   | 0   | 1  | 11 | 6  | 1  | 1   | 0   | 30  |
| 24 | Pat Connaughton g   | 8-12   | 5-9    | 0-0    | 1        | 9   | 10  | 3  | 21 | 0  | 0  | 0   | 0   | 31  |
| 32 | Steve Vasturia g    | 4-8    | 2-5    | 0-0    | 0        | 6   | 6   | 3  | 10 | 1  | 0  | 0   | 2   | 29  |
| 01 | Austin Torres       | 2-2    | 0-0    | 0-0    | 1        | 3   | 4   | 2  | 4  | 0  | 1  | 0   | 0   | 13  |
| 03 | V.J. Beachem        | 2-4    | 2-3    | 2-2    | 0        | 1   | 1   | 0  | 8  | 0  | 0  | 0   | 0   | 11  |
| 05 | Matt Farrell        | 1-2    | 1-1    | 0-0    | 0        | 0   | 0   | 0  | 3  | 1  | 0  | 0   | 0   | 5   |
| 15 | Eric Katenda        | 0-1    | 0-0    | 0-0    | 0        | 0   | 0   | 1  | 0  | 1  | 0  | 0   | 0   | 4   |
| 20 | Austin Burgett      | 0-0    | 0-0    | 0-0    | 1        | 1   | 2   | 0  | 0  | 2  | 1  | 0   | 0   | 8   |
| 21 | Matt Gregory        | 0-0    | 0-0    | 0-0    | 0        | 0   | 0   | 0  | 0  | 0  | 1  | 0   | 0   | 4   |
| 23 | Martinas Geben      | 0-1    | 0-0    | 0-0    | 1        | 0   | 1   | 0  | 0  | 0  | 0  | 0   | 0   | 8   |
| 35 | Bonzie Colson       | 1-1    | 0-0    | 0-0    | 0        | 1   | 1   | 1  | 2  | 0  | 0  | 2   | 0   | 6   |
|    | Team                |        |        |        | 0        | 2   | 2   |    |    |    |    |     |     |     |
|    | Totals              | 33-56  | 12-28  | 13-19  | 9        | 27  | 36  | 15 | 91 | 19 | 11 | 4   | 6   | 200 |

FG % 1st Half: 17-27 63.0% 2nd half: 16-29 55.2% Game: 33-56 58.9% 3FG % 1st Half: 6-14 42.9% 2nd half: 6-14 42.9% Game: 12-28 42.9% FT % 1st Half: 8-9 88.9% 2nd half: 5-10 50.0% Game: 13-19 68.4%

Officials: Tim Comer, Ron Tyburski, Gary Prager Technical fouls: Northern Illinois-TEAM. Notre Dame-None. Attendance: 7471

| Score by periods  | 1st | 2nd | Total |
|-------------------|-----|-----|-------|
| Northern Illinois | 35  | 31  | 66    |
| Notre Dame        | 48  | 43  | 91    |

Last FG - NIU 2nd-02:47, ND 2nd-01:43. Largest lead - NIU None, ND by 32 2nd-05:42.

Score tied - 2 times. Lead changed - 0 times.

Notes: This was the fifth meeting between the two schools and the first since 2007 .... The Irish lead the series 4.7... Motre Dame improved to 56-37 all-time against teams from the Mid-American Conference. ... The Irish did not trail in the contest for the fourth time this season ... Notre Dame connected on 3-p-jus three-pointers in a game for the third time. ... The Irish had five double fogue scorers for the Fourth time. How To Pare shot so, operent or better fine floor for the 2-th time in 3.3 games ... The Irish topped the 9-p-jus point mark for the second straight game and six this this season ... Zach Auguste was perfect from the field for the third in ... Pat Connaughton posted bits second straight obuble double, fourth of the season and 1st of his career ... It marked the second straight of the second straight of the season and 1st of his career ... It marked the second straight considered that the posted a double-double inconsecutive games ... Connaughton topsed the 2-p-jus point mark for the first time this season and ininit time in his career ... He grabbed 1-p-jus rebounds for the 1st time in his career ... He grabbed so-plus point off or the 1st time in his career ... He grabbed so-plus point mark for the first time this season and init time in his career ... He grabbed so-plus point mark for the 1st time this pame ... Demetrius Lackson mergetared double-figures for the fifth time in the last six games and 1oth time of his career ... Steve Vasturia scored in double figures for the fifth time in the last six games and 1oth time of his career ...

#### #14/13 Notre Dame 83, Georgia Tech 76 (2OT) Game January 3, 2015 • Notre Dame, Ind. (Purcell Pavilion) #15

#### Georgia Tech 76 • 9-4, 0-1 ACC Total 3-Ptr

|    |                     |   | local  | J-FU   |        | . IVE | Jour | ius , |    |    |    |    |     |     |     |
|----|---------------------|---|--------|--------|--------|-------|------|-------|----|----|----|----|-----|-----|-----|
| ## | Player              |   | FG-FGA | FG-FGA | FT-FTA | Off   | Def  | Tot   | PF | TP | Α  | TO | Blk | Stl | Min |
| 00 | Charles Mitchell    | f | 6-9    | 0-0    | 2-2    | 6     | 6    | 12    | 2  | 14 | 1  | 1  | 0   | 1   | 33  |
| 03 | Marcus Georges-Hunt | f | 7-19   | 2-5    | 4-4    | 3     | 5    | 8     | 3  | 20 | 1  | 1  | 0   | 2   | 45  |
| 04 | Demarco Cox         | С | 4-7    | 0-0    | 0-0    | 3     | 1    | 4     | 4  | 8  | 1  | 2  | 0   | 2   | 22  |
| 02 | Chris Bolden        | g | 5-9    | 2-4    | 2-2    | 1     | 3    | 4     | 5  | 14 | 2  | 2  | 0   | 1   | 34  |
| 10 | Travis Jorgenson    | g | 0-5    | 0-1    | 0-0    | 1     | 0    | 1     | 0  | 0  | 4  | 2  | 0   | 3   | 26  |
| 01 | Tadric Jackson      |   | 0-4    | 0-2    | 0-0    | 0     | 0    | 0     | 1  | 0  | 2  | 0  | 0   | 0   | 8   |
| 11 | Josh Heath          |   | 2-5    | 0-0    | 2-2    | 1     | 1    | 2     | 1  | 6  | 1  | 2  | 0   | 0   | 24  |
| 12 | Quinton Stephens    |   | 2-5    | 1-2    | 0-0    | 1     | 1    | 2     | 0  | 5  | 0  | 1  | 0   | 2   | 17  |
| 13 | Robert Sampson      |   | 4-9    | 0-2    | 1-3    | 2     | 5    | 7     | 1  | 9  | 0  | 4  | 0   | 0   | 37  |
| 44 | Ben Lammers         |   | 0-1    | 0-0    | 0-0    | 0     | 0    | 0     | 0  | 0  | 0  | 0  | 0   | 0   | 4   |
|    | Team                |   |        |        |        | 1     | 5    | 6     |    |    |    |    |     |     |     |
|    | Totals              |   | 30-73  | 5-16   | 11-13  | 19    | 27   | 46    | 17 | 76 | 12 | 15 | 0   | 11  | 250 |

FG % 1st Half: 12-31 38.7% 2nd half: 11-23 47.8% OT: 7-19 36.8% Game: 30-73 41.1% Deadball 3FG % 1st Half: 3-7 42.9% 2nd half: 1-4 25.0% OT: 1-5 20.0% Game: 5-16 31.3% Rebounds FT % 1st Half: 4-4 10.00 2nd half: 5-7 71.4% OT: 2-2 100.0 Game: 11-13 84.6% 0

#### Notre Dame 83 • 14-1, 2-0 ACC

|    |                     | Total  | 3-PLF  |        | . Kei | oun | us . |    |    |    |    |     |     |     |
|----|---------------------|--------|--------|--------|-------|-----|------|----|----|----|----|-----|-----|-----|
| ## | Player              | FG-FGA | FG-FGA | FT-FTA | Off   | Def | Tot  | PF | TP | Α  | TO | Blk | Stl | Min |
| 30 | Zach Auguste f      | 4-6    | 0-0    | 5-6    | 2     | 2   | 4    | 4  | 13 | 1  | 1  | 1   | 0   | 25  |
| 11 | Demetrius Jackson g | 5-13   | 1-5    | 0-0    | 1     | 4   | 5    | 2  | 11 | 3  | 2  | 0   | 3   | 45  |
| 22 | Jerian Grant g      | 10-18  | 0-4    | 4-6    | 0     | 1   | 1    | 2  | 24 | 6  | 5  | 1   | 1   | 50  |
| 24 | Pat Connaughton g   | 4-8    | 2-5    | 0-2    | 0     | 8   | 8    | 1  | 10 | 1  | 2  | 2   | 1   | 50  |
| 32 | Steve Vasturia g    | 5-10   | 1-5    | 6-7    | 1     | 5   | 6    | 1  | 17 | 3  | 1  | 0   | 1   | 42  |
| 01 | Austin Torres       | 2-2    | 0-0    | 0-0    | 0     | 0   | 0    | 2  | 4  | 1  | 0  | 0   | 0   | 12  |
| 03 | V.J. Beachem        | 1-2    | 0-0    | 0-0    | 0     | 1   | 1    | 1  | 2  | 0  | 1  | 0   | 0   | 10  |
| 20 | Austin Burgett      | 1-1    | 0-0    | 0-0    | 0     | 1   | 1    | 0  | 2  | 0  | 0  | 0   | 0   | 5   |
| 23 | Martinas Geben      | 0-0    | 0-0    | 0-0    | 0     | 3   | 3    | 1  | 0  | 0  | 1  | 0   | 0   | 11  |
|    | Team                |        |        |        | 1     | 1   | 2    |    |    |    |    |     |     |     |
|    | Totals              | 32-60  | 4-19   | 15-21  | 5     | 26  | 31   | 14 | 83 | 15 | 13 | 4   | 6   | 250 |

FG % 1st Half: 12-24 50.0% 2nd half: 12-22 54.5% OT: 8-14 57.1% Game: 32-60 53.3% Deadball 3FG % 1st Half: 1-7 14.3% 2nd half: 0-5 0.0% OT: 3-7 42.9% Game: 4-19 21.1% Rebounds FT % 1st Half: 2-2 10.00 2nd half: 8-9 88.9% OT: 5-10 50.0% Game: 15-21 1.4% 2

Officials: Roger Ayers, Brian Dorsey, Tim Comer Technical fouls: Georgia Tech-None. Notre Dame-None. Attendance: 7582

| 21 20 10 7 76 |          |          |         | 2nd    | Fast  |         |
|---------------|----------|----------|---------|--------|-------|---------|
|               | Points   | Paint    | T/O     | Chance | Break | Benc    |
|               | GT<br>ND | 40<br>54 | ь<br>14 | 9      | 8     | 20<br>8 |

Last FG - GT OT2-00:36, ND OT2-00:32. Largest lead - GT by 11 1st-17:01, ND by 8 OT2-00:42.

Notes: Note Dame's 14\_1 start matches the best 3\_egame start in 15 campaigns under head coach Mike Brey... It s 10\_game winstreak is the longest since the 2012-13 season when the lirish won 12 straight... This was the 11th meeting between the two schools... Georgia Tech leads the all-time series 7\_4, but the lirish have won two straight... Notre Dame improved to 18-10 all-time in overtime games under Brey and are 8-1 in their last nine overtime contests... The Insh had five players in double figures for the fifth time this season and have had at least four players reach double-digit scoring in 14\_6 of the last 15\_games... Notre Dame trailed at halltime for just the second time this season and are 1-1 in those contests... The 27 first-hall points were the fewest by the lirish all season... Notre Dame's four three-pointers ted a season-low... Zach Auguste's seven-game double-figures coring streak is a career between... Fact Connaughton made his 100th career start and 97th straight of his career... Connaughton became the 10th different player in Notre Dame history to notch 100 career starts.

#### #14/13 Notre Dame 87, Hartford 60 Game December 30, 2014 • Notre Dame, Ind. (Purcell Pavilion) #14

#### Hartford 60 • 7-6

|    |                  | Total  | 3-Ptr  |        | Re  | bour | ıds |    |    |    |    |     |     |     |
|----|------------------|--------|--------|--------|-----|------|-----|----|----|----|----|-----|-----|-----|
| ## | Player           | FG-FGA | FG-FGA | FT-FTA | Off | Def  | Tot | PF | TP | Α  | TO | Blk | Stl | Min |
| 01 | Mark Nwakamma f  | 7-15   | 2-2    | 0-0    | 0   | 6    | 6   | 1  | 16 | 5  | 3  | 0   | 2   | 31  |
| 43 | Nate Sikma f     | 3-7    | 1-3    | 0-0    | 1   | 2    | 3   | 2  | 7  | 2  | 2  | 1   | 0   | 16  |
| 04 | Corban Wroe      | 2-4    | 2-4    | 0-0    | 0   | 2    | 2   | 3  | 6  | 3  | 3  | 0   | 1   | 29  |
| 11 | Taylor Dyson     | 2-7    | 1-5    | 0-0    | 0   | 2    | 2   | 1  | 5  | 2  | 2  | 0   | 0   | 22  |
| 15 | Yolonzo Moore Ii | 5-8    | 2-5    | 0-0    | 0   | 5    | 5   | 2  | 12 | 2  | 2  | 0   | 1   | 31  |
| 00 | Wes Cole         | 1-4    | 0-3    | 0-0    | 1   | 1    | 2   | 1  | 2  | 0  | 0  | 0   | 2   | 22  |
| 02 | Justin Graham    | 2-4    | 1-3    | 0-0    | 0   | 0    | 0   | 1  | 5  | 1  | 2  | 0   | 0   | 19  |
| 10 | John Carroll     | 3-6    | 0-1    | 1-2    | 0   | 2    | 2   | 0  | 7  | 2  | 0  | 1   | 0   | 19  |
| 14 | Dougal Weir      | 0-0    | 0-0    | 0-0    | 0   | 2    | 2   | 0  | 0  | 0  | 0  | 0   | 0   | 3   |
| 20 | Noah Arciero     | 0-0    | 0-0    | 0-0    | 0   | 0    | 0   | 0  | 0  | 0  | 1  | 0   | 0   | 1   |
| 22 | Andrew Crowley   | 0-0    | 0-0    | 0-0    | 0   | 0    | 0   | 0  | 0  | 0  | 0  | 0   | 0   | 0+  |
| 33 | Mark Plousis     | 0-0    | 0-0    | 0-0    | 0   | 0    | 0   | 0  | 0  | 0  | 1  | 0   | 0   | 1   |
| 50 | Jamie Schneck    | 0-0    | 0-0    | 0-0    | 0   | 0    | 0   | 1  | 0  | 0  | 0  | 0   | 0   | 6   |
|    | Team             |        |        |        | 1   | 0    | 1   |    |    |    |    |     |     |     |
|    | Totals           | 25-55  | 9-26   | 1-2    | 3   | 22   | 25  | 12 | 60 | 17 | 16 | 2   | 6   | 200 |
|    |                  |        |        |        |     |      |     |    |    |    |    |     |     |     |

FG % 1st Half: 12-24 50.0% 2nd half: 13-31 41.9% Game: 25-55 45.5% 3FG % 1st Half: 3-8 37.5% 2nd half: 6-18 33.3% Game: 9-26 34.6% FT % 1st Half: 1-2 50.0% 2nd half: 0-0 0.0% Game: 1-2 50.0%

#### Notre Dame 87 • 13-1

| Player              | FG-FGA  | FG-FGA   | FT-FTA   | Off   | Def   | Tot  | PF   | TP   | Α  | TO   | Blk   | Stl   | Min   |
|---------------------|---|--|--|---|---|--|--|--|--|--|---|---|---|
| Zach Auguste f      | 6-8   | 0-0  | 3-4  | 4   | 3   | 7  | 1  | 15   | 1  | 4  | 0   | 1   | 28  |
| Demetrius Jackson g | 6-10  | 4-6  | 2-2  | 0   | 5   | 5  | 1  | 18   | 4  | 1  | 2   | 1   | 33  |
| Jerian Grant g      | 6-11  | 3-5  | 0-0  | 0   | 2   | 2  | 2  | 15   | 6  | 2  | 0   | 0   | 32  |
| Pat Connaughton g   | 6-11  | 4-8  | 0-0  | 0   | 7   | 7  | 0  | 16   | 2  | 1  | 1   | 3   | 30  |
| Steve Vasturia g    | 2-6   | 1-4  | 0-0  |   | 1   | 4  | 1  | 5  | 0  | 2  |   | 1   | 26  |
| Austin Torres       | 1-2   | 0-0  | 1-1  | 2   | 2   | 4  | 0  | 3  | 0  | 1  | 0   | 0   | 11  |
|                     | 3-7   | 0-4  | 0-0  | 0   | 1   | 1  | 1  | 6  | 0  | 0  | 0   | 0   | 16  |
| Matt Farrell        | 0-1   | 0-1  | 0-0  | 0   | 1   | 1  | 1  | 0  | 0  | 0  | 0   | 0   | 2   |
| Eric Katenda        | 0-1   | 0-0  |  | 0   | 1   | 1  | 0  | 0  | 0  | 0  | 0   | 0   | 2   |
| Austin Burgett      | 1-2   | 0-1  | 0-0  | 0   | 1   | 1  | 1  | 2  | 1  | 0  | 0   | 0   | 9   |
| Matt Gregory        | 0-1   | 0-0  | 0-0  | 0   | 0   | 0  | 0  | 0  | 0  | 0  | 0   | 0   | 2   |
| Martinas Geben      | 0-0   | 0-0  | 1-2  | 0   | 3   | 3  | 1  | 1  | 1  | 2  | 0   | 0   | 6   |
| Bonzie Colson       | 2-2   | 1-1  | 1-1  | 0   | 0   | 0  | 0  | 6  | 0  | 0  | 0   | 1   | 3   |
| Team                |   |  |  | 0   | 1   | 1  |  |  |  |  |   |   |   |
| Totals              | 33-62   | 13-30  | 8-10   | 9   | 28  | 37   | 9  | 87   | 15   | 13   | 3   | 7   | 200   |
|                     | Zach Auguste f Demetrius Jackson g Jerian Grant g Pat Connaughton g Steve Vasturia g Austin Torres V.J. Beachem Matt Farrell Eric Katenda Austin Burgett Matt Gregory Martinas Geben Bonzie Colson Team | Zach Auguste         f         6-8           Demetrius Jackson         g         6-10           Jerian Grant         g         6-11           Pat Connaughton         g         6-11           Steve Vasturia         g         2-6           Austin Torres         1-2         1-2           V.J. Beachem         3-7         Matt Farrell         0-1           Eric Katenda         0-1         1-2           Matt Gregory         0-1         4-2           Martinas Geben         0-0         9-0           Bonzie Colson         2-2         2-2 | Zach Auguste         f         6-8         0-0           Demetrius Jackson         g         6-10         4-6           Jerian Grant         g         6-11         3-5           Pat Connaughton         g         6-11         4-8           Steve Vasturia         g         2-6         1-8           Austin Torres         1-2         0-0         0-4           V.J. Beachem         3-7         0-4           Matt Farrell         0-1         0-1         0-1           Eric Katenda         0-1         0-0         Austin Burgett         1-2         0-1           Matt Gregory         0-1         0-0         0         0         0         0           Martinas Geben         0-0         0         0         0         0         0         0           Team         1-2         1-1 | Zach Auguste         f         6-8         0-0         3-4           Demetrius Jackson         g         6-10         4-6         2-2           Jerian Grant         g         6-11         3-5         0-0           Pat Connaughton         g         6-11         4-8         0-0           Steve Vasturia         g         2-6         1-4         0-0           Austin Torres         1-2         0-0         1-1         1-1           V.J. Beachem         3-7         0-4         0-0         0-0           Matt Farrell         0-1         0-1         0-1         0-0           Eric Katenda         0-1         0-1         0-0         0-0           Austin Burgett         1-2         0-1         0-0         0-0           Matt Gregory         0-1         0-0         0-0         0-0           Martinas Geben         0-0         0-1         2-2         1-1         1-1           Bonzie Colson         2-2         1-1         1-1         1-1 | Zach Auguste         f         6-8         0-0         3-4         4           Demetrius Jackson         g         6-10         4-6         2-2         0           Jerian Grant         g         6-11         3-5         0-0         0           Pat Connaughton         g         6-11         4-8         0-0         0           Steve Vasturia         g         2-6         1-4         0-0         3           Austin Torres         1-2         0-0         1-1         2           V.J. Beachem         3-7         0-4         0-0         0           Matt Farrell         0-1         0-1         0-0         0-0         0           Eric Katenda         0-1         0-0         0-0         0         0           Austin Burgett         1-2         0-1         0-0         0-0         0           Matt Gregory         0-1         0-0         0-0         0         0           Matt Gregory         0-1         0-0         0-0         0           Bonzie Colson         2-2         1-1         1-1         1 | Zach Auguste         f         6-8         0-0         3-4         4         3           Demetrius Jackson         g         6-10         4-6         2-2         0         5           Jerian Grant         g         6-11         3-5         0-0         0         2           Pat Connaughton         g         6-11         4-8         0-0         0         7           Steve Vasturia         g         2-6         1-4         0-0         0         3         1           Austin Torres         1-2         0-0         1-1         2         0         0         1-1         2           V.J. Beachem         3-7         0-4         0-0         0         0         1         1-2         0         1         Austin Burgett         1-2         0-1         0-0         0         0         1         Austin Burgett         1-2         0-1         0-0         0         0         0         0         0         0 <td>Zach Auguste         f         6-8         0-0         3-4         4         3         7           Demetrius Jackson         g         6-10         4-6         2-2         0         5         5           Jerian Grant         g         6-11         3-5         0-0         0         2         5           Pat Connaughton         g         6-11         4-8         0-0         0         7         7           Steve Vasturia         g         2-6         1-4         0-0         3         1         4           Austin Torres         1-2         0-0         1-1         2         2         4           V.J. Beachem         3-7         0-4         0-0         0         1         1           Matt Farrell         0-1         0-1         0-1         0-0         0         1         1           Eric Katenda         0-1         0-1         0-0         0         0         1         1           Matt Gregory         0-1         0-0         0-0         0         0         0         0         0           Martinas Geben         0-0         0-0         0-0         0         0         0</td> <td>Zach Auguste         f         6-8         0-0         3-4         4         3         7         1           Demetrius Jackson         g         6-10         4-6         2-2         0         5         5         5         1           Jerian Grant         g         6-11         3-5         0-0         0         2         2         2           Pat Connaughton         g         6-11         4-8         0-0         0         7         7         0           Steve Vasturia         g         2-6         1-4         0-0         3         1         4           Austin Torres         1-2         0-0         1-1         2         2         4         0           V.J. Beachem         3-7         0-4         0-0         0         1</td> <td>Zach Auguste         f         6-8         0-0         3-4         4         3         7         1         15           Demetrius Jackson         g         6-10         4-6         2-2         0         5         5         1         15           Jerian Grant         g         6-11         3-5         0-0         0         2         2         2         15           Pat Connaughton         g         6-11         4-8         0-0         0         7         7         0         16           Austin Torres         1-2         0-0         1-1         2         2         4         0         3         1         1         5           VJ. J. Beachem         3-7         0-4         0-0         0         1         1         1         6           Matt Farrell         0-1         0-1         0-1         0-0         0         0         1         1         1         0           Eric Katenda         0-1         0-0         0         0         1         1         1         0           Austin Burgett         1-2         0-1         0-0         0         0         1         1         1</td> <td>Zach Auguste         f         6-8         0-0         3-4         4         3         7         1         15         1           Demetrius Jackson         g         6-10         4-6         2-2         0         5         5         1         18         4           Jerian Grant         g         6-11         3-5         0-0         0         2         2         2         15         6           Pat Connaughton         g         6-11         4-8         0-0         0         7         7         0         16         2           Steve Vasturia         g         2-6         1-4         0-0         0         3         1         1         5         0         0         3         0         1         1         1         5         0         0         1         1         1         5         0         0         0         1         1         1         5         0         0         1         1         1         5         0         0         1         1         1         0         0         0         1         1         1         0         0         0         1         1         1&lt;</td> <td>Zach Auguste         f         6-8         0-0         3-4         4         3         7         1         15         1         4           Demetrius Jackson         g         6-10         4-6         2-2         0         5         5         1         11         1         4           Jerian Grant         g         6-11         3-5         0-0         0         2         2         2         15         6         2           Pat Connaughton         g         6-11         4-8         0-0         0         7         7         0         16         2         1         4         0         3         1         1         5         0         2         2         1         1         5         0         2         2         1         1         5         0         2         2         4         0         3         1         4         1         5         0         2         4         0         3         0         1         1         1         0         0         0         1         1         1         0         0         0         0         1         1         1         0         0&lt;</td> <td>Zach Auguste         f         6-8         0-0         3-4         4         3         7         1         15         1         4         0           Demetrius Jackson         g         6-10         4-6         2-2         0         5         5         1         18         4         1         2           Jerian Grant         g         6-11         3-5         0-0         0         2         2         2         15         6         2         0           Pat Connaughton         g         6-11         4-8         0-0         0         7         7         0         16         2         1         3         1         1         5         0         2         0         3         1         4         1         5         0         0         0         2         2         1         1         0         2         0         0         1         1         1         5         0         0         0         1         1         1         0         0         0         0         1         1         1         0         0         0         0         0         1         1         1         0&lt;</td> <td>Zach Auguste         f         6-8         0-0         3-4         4         3         7         1         15         1         4         0         1           Demetrius Jackson         g         6-10         4-6         2-2         0         5         5         5         1         18         4         1         2         1           Jerian Grant         g         6-11         3-5         0-0         0         2         2         2         15         6         2         0         0         7         7         0         16         2         1         3         2         1         1         5         0         2         0         3         1         4         1         5         0         2         0         2         1         1         3         0         0         0         2         0         1         1         1         0         0         0         0         1         1         1         0         0         0         0         1         1         1         0         0         0         0         0         1         1         1         0         0         0</td> | Zach Auguste         f         6-8         0-0         3-4         4         3         7           Demetrius Jackson         g         6-10         4-6         2-2         0         5         5           Jerian Grant         g         6-11         3-5         0-0         0         2         5           Pat Connaughton         g         6-11         4-8         0-0         0         7         7           Steve Vasturia         g         2-6         1-4         0-0         3         1         4           Austin Torres         1-2         0-0         1-1         2         2         4           V.J. Beachem         3-7         0-4         0-0         0         1         1           Matt Farrell         0-1         0-1         0-1         0-0         0         1         1           Eric Katenda         0-1         0-1         0-0         0         0         1         1           Matt Gregory         0-1         0-0         0-0         0         0         0         0         0           Martinas Geben         0-0         0-0         0-0         0         0         0 | Zach Auguste         f         6-8         0-0         3-4         4         3         7         1           Demetrius Jackson         g         6-10         4-6         2-2         0         5         5         5         1           Jerian Grant         g         6-11         3-5         0-0         0         2         2         2           Pat Connaughton         g         6-11         4-8         0-0         0         7         7         0           Steve Vasturia         g         2-6         1-4         0-0         3         1         4           Austin Torres         1-2         0-0         1-1         2         2         4         0           V.J. Beachem         3-7         0-4         0-0         0         1 | Zach Auguste         f         6-8         0-0         3-4         4         3         7         1         15           Demetrius Jackson         g         6-10         4-6         2-2         0         5         5         1         15           Jerian Grant         g         6-11         3-5         0-0         0         2         2         2         15           Pat Connaughton         g         6-11         4-8         0-0         0         7         7         0         16           Austin Torres         1-2         0-0         1-1         2         2         4         0         3         1         1         5           VJ. J. Beachem         3-7         0-4         0-0         0         1         1         1         6           Matt Farrell         0-1         0-1         0-1         0-0         0         0         1         1         1         0           Eric Katenda         0-1         0-0         0         0         1         1         1         0           Austin Burgett         1-2         0-1         0-0         0         0         1         1         1 | Zach Auguste         f         6-8         0-0         3-4         4         3         7         1         15         1           Demetrius Jackson         g         6-10         4-6         2-2         0         5         5         1         18         4           Jerian Grant         g         6-11         3-5         0-0         0         2         2         2         15         6           Pat Connaughton         g         6-11         4-8         0-0         0         7         7         0         16         2           Steve Vasturia         g         2-6         1-4         0-0         0         3         1         1         5         0         0         3         0         1         1         1         5         0         0         1         1         1         5         0         0         0         1         1         1         5         0         0         1         1         1         5         0         0         1         1         1         0         0         0         1         1         1         0         0         0         1         1         1< | Zach Auguste         f         6-8         0-0         3-4         4         3         7         1         15         1         4           Demetrius Jackson         g         6-10         4-6         2-2         0         5         5         1         11         1         4           Jerian Grant         g         6-11         3-5         0-0         0         2         2         2         15         6         2           Pat Connaughton         g         6-11         4-8         0-0         0         7         7         0         16         2         1         4         0         3         1         1         5         0         2         2         1         1         5         0         2         2         1         1         5         0         2         2         4         0         3         1         4         1         5         0         2         4         0         3         0         1         1         1         0         0         0         1         1         1         0         0         0         0         1         1         1         0         0< | Zach Auguste         f         6-8         0-0         3-4         4         3         7         1         15         1         4         0           Demetrius Jackson         g         6-10         4-6         2-2         0         5         5         1         18         4         1         2           Jerian Grant         g         6-11         3-5         0-0         0         2         2         2         15         6         2         0           Pat Connaughton         g         6-11         4-8         0-0         0         7         7         0         16         2         1         3         1         1         5         0         2         0         3         1         4         1         5         0         0         0         2         2         1         1         0         2         0         0         1         1         1         5         0         0         0         1         1         1         0         0         0         0         1         1         1         0         0         0         0         0         1         1         1         0< | Zach Auguste         f         6-8         0-0         3-4         4         3         7         1         15         1         4         0         1           Demetrius Jackson         g         6-10         4-6         2-2         0         5         5         5         1         18         4         1         2         1           Jerian Grant         g         6-11         3-5         0-0         0         2         2         2         15         6         2         0         0         7         7         0         16         2         1         3         2         1         1         5         0         2         0         3         1         4         1         5         0         2         0         2         1         1         3         0         0         0         2         0         1         1         1         0         0         0         0         1         1         1         0         0         0         0         1         1         1         0         0         0         0         0         1         1         1         0         0         0 |

Rebounds

FG % 1st Half: 16-31 51.6% 2nd half: 17-31 54.8% Game: 33-62 53.2% 3FG % 1st Half: 8-17 47.1% 2nd half: 5-13 38.5% Game: 13-30 43.3% FT % 1st Half: 3-4 75.0% 2nd half: 5-6 83.3% Game: 8-10 80.0%

Officials: Jerry Heater, Tim Kelly, Bob Testa Technical fouls: Hartford-None. Notre Dame-None. Attendance: 6803

| Score by periods | 1st | 2nd | Total |
|------------------|-----|-----|-------|
| Hartford         | 28  | 32  | 60    |
| Notre Dame       | 43  | 44  | 87    |

| In Off 2nd Fast | Points | Paint | T/O | Chance | Break | Bench | HARTFO | 16 | 12 | 2 | 0 | 14 | ND | 38 | 18 | 12 | 2 | 18 |

Last FG - HARTFORD 2nd-02:08, ND 2nd-01:20. Largest lead - HARTFORD by 7 1st-15:53, ND by 30 2nd-08:21.

Notes: Notre Dame's 33-1 record matches the best 14, game start in 15 seasons under Mike Brey ... The lish also have been 33-1 on two other occasions under Brey (2006-07 and 2022-13)... Notre Dame's nine-game win streak is the longest since the 2022-33 campaign (12 straight)... This marked the first-ever meeting between the lish and Hardrod ... Notre Dame improved to 14-0 all-lime versus teams from the America East Conference... The lish shot 50 operator of better this second for the 34 this men in 14 games ... Notre Dame's 31 three-pointers marked the second straight game and fourth time this season with 10 or more three pointers ... The lish had four players in double fingures for the 13th time in 14 games ... Notre Dame recorded its 15 unth win by 20 or more points... Sunguster epistered Oble fingures for the sixth straight game and 12th time this season ... Auguster's six-game double fingures for or the sixth straight game and 12th time this season ... Pat Connaighton reached double fingures for the 11th time ... Liefan Grant netted double fingures for the 16th straight game ... Demetrius Jackson scored in double figures for the fifth straight game and 22th time in 14 games ... Jackson's four three-pointers tied a career high.

#### #13/12 Notre Dame 71, #18/17 North Carolina 70 January 5, 2015 • Chapel Hill, N.C. (Dean E. Smith Center) #16

## Notre Dame 71 • 15-1, 3-0 ACC

|    |                     | lotai  | 3-Ptr  |        | Kei | ooun | ıas |    |    |    |    |     |     |     |
|----|---------------------|--------|--------|--------|-----|------|-----|----|----|----|----|-----|-----|-----|
| ## | Player              | FG-FGA | FG-FGA | FT-FTA | Off | Def  | Tot | PF | TP | Α  | TO | Blk | StI | Min |
| 30 | Zach Auguste f      | 6-10   | 0-0    | 6-6    | 4   | 2    | 6   | 3  | 18 | 0  | 2  | 2   | 0   | 33  |
| 11 | Demetrius Jackson g | 6-11   | 2-5    | 1-1    | 0   | 1    | 1   | 2  | 15 | 4  | 0  | 0   | 2   | 32  |
| 22 | Jerian Grant g      | 1-8    | 0-4    | 6-6    | 0   | 4    | 4   | 5  | 8  | 8  | 2  | 2   | 1   | 37  |
| 24 | Pat Connaughton g   | 5-11   | 4-7    | 2-4    | 1   | 8    | 9   | 2  | 16 | 1  | 2  | 3   | 0   | 39  |
| 32 | Steve Vasturia g    | 2-6    | 1-3    | 0-2    | 1   | 4    | 5   | 2  | 5  | 1  | 2  | 0   | 0   | 31  |
| 01 | Austin Torres       | 0-0    | 0-0    | 0-0    | 0   | 0    | 0   | 0  | 0  | 0  | 0  | 0   | 0   | 3   |
| 03 | V.J. Beachem        | 3-4    | 3-4    | 0-0    | 0   | 1    | 1   | 3  | 9  | 0  | 0  | 0   | 0   | 17  |
| 20 | Austin Burgett      | 0-0    | 0-0    | 0-0    | 0   | 0    | 0   | 0  | 0  | 0  | 0  | 0   | 1   | 4   |
| 23 | Martinas Geben      | 0-0    | 0-0    | 0-0    | 0   | 0    | 0   | 2  | 0  | 0  | 0  | 0   | 0   | 4   |
|    | Team                |        |        |        | 0   | 0    | 0   |    |    |    |    |     |     |     |
|    | Totals              | 23-50  | 10-23  | 15-19  | 6   | 20   | 26  | 19 | 71 | 14 | 8  | 7   | 4   | 200 |

FG % 1st Half: 13-27 48.1% 2nd half: 10-23 43.5% Game: 23-50 46.0% 3FG % 1st Half: 5-12 41.7% 2nd half: 5-11 45.5% Game: 10-23 43.5% FT % 1st Half: 7-7 10.00 2nd half: 8-12 66.7% Game: 15-19 78.9%

## North Carolina 70 • 11-4, 1-1 ACC

|    |                 |   | lotai  | 3-Ptr  |        | Rei | oour | ıas |    |    |    |    |     |     |     |
|----|-----------------|---|--------|--------|--------|-----|------|-----|----|----|----|----|-----|-----|-----|
| ## | Player          |   | FG-FGA | FG-FGA | FT-FTA | Off | Def  | Tot | PF | TP | Α  | то | Blk | Stl | Min |
| 03 | Meeks, Kennedy  | f | 3-8    | 0-0    | 6-6    | 4   | 0    | 4   | 5  | 12 | 1  | 1  | 1   | 1   | 17  |
| 11 | Johnson, Brice  | f | 3-11   | 0-0    | 3-4    | 3   | 2    | 5   | 2  | 9  | 1  | 1  | 0   | 0   | 27  |
| 13 | Tokoto, J.P.    | f | 4-9    | 1-2    | 3-4    | 5   | 0    | 5   | 3  | 12 | 2  | 3  | 0   | 2   | 31  |
| 44 | Jackson, Justin | f | 2-4    | 0-2    | 2-2    | 0   | 3    | 3   | 0  | 6  | 1  | 0  | 0   | 0   | 23  |
| 05 | Paige, Marcus   | g | 6-17   | 2-8    | 1-2    | 0   | 4    | 4   | 0  | 15 | 2  | 1  | 0   | 0   | 38  |
| 00 | Britt, Nate     |   | 0-4    | 0-2    | 2-2    | 0   | 1    | 1   | 1  | 2  | 1  | 0  | 0   | 1   | 14  |
| 01 | Pinson, Theo    |   | 3-5    | 1-2    | 0-0    | 3   | 5    | 8   | 0  | 7  | 0  | 0  | 0   | 0   | 16  |
| 02 | Berry, Joel     |   | 1-2    | 0-0    | 0-0    | 1   | 1    | 2   | 3  | 2  | 1  | 0  | 0   | 0   | 13  |
| 14 | Hubert, Desmond |   | 0-0    | 0-0    | 0-0    | 0   | 0    | 0   | 0  | 0  | 0  | 0  | 0   | 0   | 1   |
| 22 | Hicks, Isaiah   |   | 2-2    | 0-0    | 1-5    | 1   | 1    | 2   | 1  | 5  | 0  | 0  | 0   | 0   | 8   |
| 42 | James, Joel     |   | 0-3    | 0-0    | 0-0    | 1   | 2    | 3   | 2  | 0  | 1  | 0  | 0   | 0   | 12  |
|    | Team            |   |        |        |        | 3   | 3    | 6   |    |    |    | 1  |     |     |     |
|    | Totals          |   | 24-65  | 1-16   | 18-25  | 21  | 22   | 13  | 17 | 70 | 10 | 7  | - 1 | 1   | 200 |

FG % 1st Half: 14-32 43.8% 2nd half: 10-33 30.3% Game: 24-65 36.9% 3FG % 1st Half: 1-6 16.7% 2nd half: 3-10 30.0% Game: 4-16 25.0% FT % 1st Half: 5-6 83.3% 2nd half: 13-19 68.4% Game: 18-25 72.0%

Attendance: 20604

| Score by periods | 1st | 2nd | Total |
|------------------|-----|-----|-------|
| Notre Dame       | 38  | 33  | 71    |
| North Carolina   | 34  | 36  | 70    |

Last FG - ND 2nd-01:07, NC 2nd-04:47.

Largest lead - ND by 11 2nd-14:00, NC by 2 1st-19:56.

Score tied - 2 times.
Lead changed - 3 times.
Notes: Note Dame is off to its best start since the 1973-74 campaign when that squad began the season 24.1... The lists are 3 nic nordierance play (BIG EAST &
ACC) for the first time in program history... Notre Dame 31-game win streak is longest since the 2012-13 campaign... This was the 27d meeting between the Irish and Far Hees and marked by start felf this win the 70 votes are 2012-13 campaign... This was the 27d meeting between the Irish and Far Hees and marked by start felf win the 70 votes are 2012-13 campaign... This was considered in 10 votes and 10 votes are 2012-13 campaign... This was considered in 2012-13 campaign... This was considered in 2012-13 campaign... This was considered and 2012-13 campaign... The 18th content of 2012-13 campaign... This was considered and 2012-13 campaign... The 18th content of 2012-13 campaign... The 2012-13 campaign... The 18th content of 2012-13 campaign... The 18th content of 2012-13 campaign... The 18th content of 2012-13 campaign... The 2012-13 campaign... The 2012-13 campaign... The 2012-13 campaign... The 2012-1



#### #3/3 Virginia 62, #13/12 Notre Dame 56 January 10, 2015 • Notre Dame, Ind. (Purcell Pavilion)

#### Virginia 62 • 15-0, 3-0 ACC

|    |                  |     | Total  | 3-Ptr  |        | ıds |     |     |    |    |   |    |     |     |     |
|----|------------------|-----|--------|--------|--------|-----|-----|-----|----|----|---|----|-----|-----|-----|
| ## | Player           |     | FG-FGA | FG-FGA | FT-FTA | Off | Def | Tot | PF | TP | Α | TO | Blk | StI | Min |
| 05 | Darion Atkins    | f   | 7-11   | 0-0    | 0-0    | 4   | 4   | 8   | 2  | 14 | 0 | 1  | 2   | 0   | 25  |
| 13 | Anthony Gill     | f   | 2-5    | 0-0    | 0-0    | 1   | 1   | 2   | 1  | 4  | 0 | 0  | 0   | 0   | 15  |
| 01 | Justin Anderson  | g   | 3-6    | 2-4    | 3-4    | 1   | 3   | 4   | 1  | 11 | 1 | 4  | 0   | 1   | 32  |
| 15 | Malcolm Brogdon  | g l | 4-8    | 1-2    | 4-4    | 0   | 3   | 3   | 2  | 13 | 4 | 1  | 0   | 0   | 37  |
| 32 | London Perrantes | g   | 2-8    | 1-3    | 0-0    | 0   | 4   | 4   | 1  | 5  | 3 | 0  | 0   | 1   | 34  |
| 04 | Marial Shayok    |     | 3-5    | 1-2    | 0-0    | 0   | 0   | 0   | 3  | 7  | 0 | 0  | 0   | 0   | 18  |
| 10 | Mike Tobey       |     | 4-7    | 0-0    | 0-0    | 2   | 5   | 7   | 0  | 8  | 0 | 0  | 1   | 0   | 16  |
| 11 | Evan Nolte       |     | 0-0    | 0-0    | 0-0    | 0   | 1   | 1   | 0  | 0  | 1 | 1  | 0   | 0   | 9   |
| 21 | Isaiah Wilkins   |     | 0-1    | 0-0    | 0-0    | 0   | 4   | 4   | 2  | 0  | 0 | 1  | 0   | 0   | 14  |
|    | Team             |     |        |        |        | 0   | 1   | 1   |    |    |   |    |     |     |     |
|    | Totals           | П   | 25-51  | 5-11   | 7-8    | 8   | 26  | 34  | 12 | 62 | 9 | 8  | 3   | 2   | 200 |

Deadball Rebounds 0

#### Notre Dame 56 • 15-2, 3-1 ACC Total 3-Dtr

|    |                     | TOLAI  | 3=PU   |        | . Rei | Jour | ius |    |    |    |    |     |     |     |
|----|---------------------|--------|--------|--------|-------|------|-----|----|----|----|----|-----|-----|-----|
| ## | Player              | FG-FGA | FG-FGA | FT-FTA | Off   | Def  | Tot | PF | TP | Α  | TO | Blk | Stl | Min |
| 30 | Zach Auguste f      | 2-7    | 0-0    | 0-2    | 4     | 1    | 5   | 4  | 4  | 0  | 4  | 0   | 0   | 22  |
| 11 | Demetrius Jackson g | 4-10   | 3-6    | 1-2    | 2     | 4    | 6   | 2  | 12 | 1  | 0  | 1   | 1   | 36  |
| 22 | Jerian Grant g      | 2-8    | 0-1    | 2-3    | 1     | 1    | 2   | 1  | 6  | 6  | 1  | 0   | 1   | 38  |
| 24 | Pat Connaughton g   | 8-15   | 4-9    | 1-1    | 2     | 6    | 8   | 1  | 21 | 2  | 1  | 0   | 1   | 38  |
| 32 | Steve Vasturia g    | 0-5    | 0-2    | 0-0    | 1     | 2    | 3   | 3  | 0  | 1  | 0  | 0   | 0   | 25  |
| 01 | Austin Torres       | 0-1    | 0-0    | 0-0    | 0     | 1    | 1   | 1  | 0  | 0  | 0  | 0   | 0   | 4   |
| 03 | V.J. Beachem        | 4-9    | 3-6    | 1-2    | 3     | 1    | 4   | 1  | 12 | 0  | 0  | 0   | 1   | 21  |
| 20 | Austin Burgett      | 0-1    | 0-0    | 0-0    | 0     | 0    | 0   | 0  | 0  | 0  | 0  | 0   | 0   | 3   |
| 23 | Martinas Geben      | 0-3    | 0-0    | 1-2    | 0     | 1    | 1   | 1  | 1  | 0  | 0  | 0   | 0   | 13  |
|    | Team                |        |        |        | 3     | 2    | 5   |    |    |    |    |     |     |     |
|    | Totals              | 20-59  | 10-24  | 6-12   | 16    | 19   | 35  | 14 | 56 | 10 | 6  | 1   | 4   | 200 |
|    |                     |        |        |        |       |      |     |    |    |    |    |     |     |     |

FG % 1st Half: 10-30 33.3% 2nd half: 10-29 34.5% Game: 20-59 33.9% FG % 1st Half: 5-9 55.6% 2nd half: 5-15 33.3% Game: 10-24 41.7% FT % 1st Half: 2-6 33.3% 2nd half: 4-6 66.7% Game: 6-12 50.0%

Officials: James Luckie, Raymond Styons, Jr., Tim Clougherty Technical fouls: Virginia-None. Notre Dame-None. Attendance: 9149

| Score by periods | 1st | 2nd | Total |
|------------------|-----|-----|-------|
| Virginia         | 24  | 38  | 62    |
| Notre Dame       | 27  | 29  | 56    |

Last FG - VA 2nd-01:12, ND 2nd-00:02. Largest lead - VA by 10 1st-11:37, ND by 8 2nd-17:11.

Score tied - 9 times. Lead changed - 10 times.

Notes: Notre Dame had its 11-game win streak snapped (the third-longest under Mike Brey) ... Prior to the loss, the Irish had won five straight at home against opponents ranked in the top-10 of the Associated Press poll ... Notre Dame fell to 13-7 all-time at home against AP top-10 teams ... Wright away in their last 11 games versus AP top-10 teams ... Wright away in seighth straightt game over the irish and lead the series 2-1. Notre Dame connected on 10 or more three-pointers for the sixth inten this season and stort this me in the last five contexts ... The six tumovers by the Irish marked the 2-1 thin the this season Notre Dame had lever than 10 in a game ... Notre Dame's 5-5 points and 33-percent shooting from the field were both season lows ... The Irish are 5-14 or lander Brey versus ranked opponents ... V.J. Beachem scored all 12 of his points in the first half and marked this fourth double-fingure scoring effort of the season and six of his career ... Beachem tied his personal best with four rebounds ... Pat Connaughton ask of the score and 2-10 this point of the season and 3-10 this facer ... Connaughton marked this season high with a six dyageme double-figure scoring streak to a personal-best eight games ... Jackson did not commit a turnover for the second straight game.

#### #12/12 Notre Dame 75, Miami 70 January 17, 2015 • Notre Dame, Ind. (Purcell Pavilion) Game #19

#### Miami 70 • 12-5, 2-2 ACC

|    |                     | lotal  | 3-Ptr  |        | Ret | oun | ıds |    |    |    |    |     |     |     |
|----|---------------------|--------|--------|--------|-----|-----|-----|----|----|----|----|-----|-----|-----|
| ## | Player              | FG-FGA | FG-FGA | FT-FTA | Off | Def | Tot | PF | TP | Α  | TO | Blk | Stl | Min |
| 23 | Tonye Jekiri c      | 4-9    | 0-0    | 0-0    | 4   | 9   | 13  | 2  | 8  | 0  | 0  | 0   | 0   | 24  |
| 01 | Deandre Burnett g   | 0-0    | 0-0    | 0-0    | 0   | 1   | 1   | 1  | 0  | 0  | 2  | 0   | 0   | 6   |
| 05 | Davon Reed g        | 3-6    | 3-4    | 0-0    | 0   | 4   | 4   | 5  | 9  | 4  | 1  | 1   | 0   | 30  |
| 10 | Sheldon McClellan g | 6-13   | 2-6    | 3-3    | 0   | 2   | 2   | 0  | 17 | 1  | 1  | 1   | 1   | 36  |
| 13 | Angel Rodriguez g   | 1-10   | 1-7    | 1-2    | 0   | 1   | 1   | 3  | 4  | 4  | 1  | 0   | 0   | 31  |
| 00 | Ja'Quan Newton      | 6-9    | 0-0    | 4-6    | 2   | 0   | 2   | 1  | 16 | 5  | 2  | 1   | 1   | 28  |
| 02 | Joe Thomas          | 0-0    | 0-0    | 0-0    | 0   | 0   | 0   | 1  | 0  | 0  | 0  | 0   | 0   | 1   |
| 12 | James Palmer        | 3-3    | 2-2    | 3-4    | 0   | 1   | 1   | 0  | 11 | 0  | 0  | 0   | 0   | 19  |
| 20 | Manu Lecomte        | 1-4    | 1-2    | 0-0    | 1   | 0   | 1   | 0  | 3  | 1  | 1  | 0   | 1   | 15  |
| 22 | Omar Sherman        | 0-1    | 0-1    | 0-0    | 0   | 1   | 1   | 0  | 0  | 0  | 0  | 0   | 0   | 7   |
| 33 | Ivan Cruz Uceda     | 1-2    | 0-0    | 0-0    | 0   | 0   | 0   | 0  | 2  | 0  | 0  | 0   | 0   | 3   |
|    | Team                |        |        |        | 2   | 4   | 6   |    |    |    |    |     |     |     |
|    | Totals              | 25-57  | 9-22   | 11-15  | 9   | 23  | 32  | 13 | 70 | 15 | 8  | 3   | 3   | 200 |

FG % 1st Half: 11-31 35.5% 2nd half: 14-26 53.8% Game: 25-57 43.9% 3FG % 1st Half: 5-12 41.7% 2nd half: 4-10 40.0% Game: 9-22 40.9% FT % 1st Half: 3-4 75.0% 2nd half: 8-11 72.7% Game: 11-15 73.3%

#### Notre Dame 75 • 17-2, 5-1 ACC

|    |                   |   | TOTAL  | J-Ft1  |        | I/CI | Jour | ius |    |    |    |    |     |     |     |
|----|-------------------|---|--------|--------|--------|------|------|-----|----|----|----|----|-----|-----|-----|
| ## | Player            |   | FG-FGA | FG-FGA | FT-FTA | Off  | Def  | Tot | PF | TP | Α  | TO | Blk | Stl | Min |
| 35 | Bonzie Colson     | f | 1-3    | 0-0    | 2-2    | 0    | 3    | 3   | 0  | 4  | 0  | 0  | 2   | 1   | 12  |
| 11 | Demetrius Jackson | 9 | 4-10   | 1-6    | 1-2    | 2    | 3    | 5   | 2  | 10 | 4  | 1  | 0   | 2   | 38  |
| 22 | Jerian Grant      | 9 | 8-10   | 2-3    | 5-6    | 0    | 0    | 0   | 2  | 23 | 8  | 3  | 1   | 1   | 38  |
| 24 | Pat Connaughton   | 9 | 3-10   | 2-8    | 2-2    | 1    | 10   | 11  | 2  | 10 | 1  | 2  | 2   | 0   | 36  |
| 32 | Steve Vasturia    | 9 | 5-8    | 1-4    | 0-0    | 0    | 5    | 5   | 3  | 11 | 3  | 0  | 1   | 1   | 34  |
| 01 | Austin Torres     |   | 0-0    | 0-0    | 0-0    | 0    | 0    | 0   | 0  | 0  | 0  | 0  | 0   | 0   | 2   |
| 03 | V.J. Beachem      |   | 5-11   | 3-7    | 0-0    | 0    | 2    | 2   | 1  | 13 | 1  | 0  | 1   | 0   | 31  |
| 30 | Zach Auguste      |   | 1-3    | 0-0    | 2-2    | 2    | 2    | 4   | 0  | 4  | 0  | 2  | 0   | 1   | 9   |
|    | Team              |   |        |        |        | 2    | 1    | 3   |    |    |    |    |     |     |     |
|    | Totals            |   | 27-55  | 9-28   | 12-14  | 7    | 26   | 33  | 10 | 75 | 17 | 8  | 7   | 6   | 200 |

Deadball

Officials: Mike Eades, Tim Comer, Lamar Simpson Technical fouls: Miami-None. Notre Dame-None. Attendance: 9149

| Score by periods | 1st | 2nd | Total |
|------------------|-----|-----|-------|
| Miami            | 30  | 40  | 70    |
| Notre Dame       | 29  | 46  | 75    |

Score tied - 5 times. Lead changed - 1 time.

Last FG - UM 2nd-00:01, ND 2nd-00:40. Largest lead - UM by 12 2nd-15:06, ND by 7 2nd-03:52.

Largest lead - UM by 12 2nd-15:06, ND by 7 2nd-03:52. Lead changed - 1 time.

Notes This marked the 27th meeting between the two schools ... Notro Dame leads the series 9-8 ... This was Miami's first visit to Purcell Pavilion since Jan. 28, 2004, ... The Huricanes are 3-5 all-time at Notro Dame. Im be 37-2 record by the firsh matches the best 3-9 game start since 19/8-79. The 18 insh are 5-1 in conference play for the first time since 2002-03 when the link began 6-1 in the BIG EAST ... Notro Dame improved to 64, 65 under Mike Birey in games decided by five points or less. The linkh and for players in double figures for the second straight game and seventh time this season. Notro Dame seight tumore anxied the 12th time this season and fourth straight game that the link had fewer than 10 tumovers in a game ... Notro Dame shot a season-best 65,7 percent (12-14) from the free throw line. ... The linkh and field at intermission for the third straight game and are 3-2 when trailing in A halfilme ... The 12-point defict againma (3-33) with 15-50 to play matched Notro Dame's largest deficit of the season ... The Irish used a 21-7 run, including a 9-0 spurt to take the lead (52-50) with 3-30 left ... After that point, Notro Dame never trailed in the constents. ... Boraice Colono earned his first career start ... The Satring lineup was the third different one used by the Irish this season and third in the last three games ... Jerian Grant played in his 100th career game at Notro Dame.

#### #12/12 Notre Dame 62, Georgia Tech 59 Game January 14, 2015 • Atlanta, Ga. (McCamish Pavilion) #18

## Notre Dame 62 • 16-2, 4-1 ACC

|    |                     | lotai  | 3-Ptr  |        | Rei | ooun | ıas |    |    |    |    |     |     |     |
|----|---------------------|--------|--------|--------|-----|------|-----|----|----|----|----|-----|-----|-----|
| ## | Player              | FG-FGA | FG-FGA | FT-FTA | Off | Def  | Tot | PF | TP | Α  | TO | Blk | Stl | Min |
| 23 | Martinas Geben f    | 0-0    | 0-0    | 0-0    | 0   | 0    | 0   | 1  | 0  | 0  | 0  | 0   | 0   | 6   |
| 24 | Pat Connaughton f   | 2-8    | 1-4    | 5-5    | 0   | 7    | 7   | 3  | 10 | 2  | 1  | 0   | 1   | 38  |
| 11 | Demetrius Jackson g | 3-9    | 1-3    | 2-2    | 3   | 5    | 8   | 0  | 9  | 5  | 1  | 1   | 1   | 38  |
| 22 | Jerian Grant g      | 5-12   | 0-1    | 2-5    | 0   | 1    | 1   | 2  | 12 | 6  | 5  | 0   | 1   | 37  |
| 32 | Steve Vasturia g    | 4-7    | 2-3    | 1-1    | 0   | 2    | 2   | 1  | 11 | 1  | 1  | 0   | 1   | 28  |
| 01 | Austin Torres       | 0-1    | 0-0    | 0-0    | 0   | 1    | 1   | 4  | 0  | 0  | 0  | 0   | 0   | 11  |
| 03 | V.J. Beachem        | 3-5    | 3-5    | 1-2    | 0   | 1    | 1   | 1  | 10 | 1  | 0  | 0   | 1   | 20  |
| 35 | Bonzie Colson       | 3-4    | 0-1    | 4-4    | 1   | 3    | 4   | 4  | 10 | 1  | 1  | 0   | 0   | 22  |
|    | Team                |        |        |        | 2   | 0    | 2   |    |    |    |    |     |     |     |
|    | Totals              | 20-46  | 7-17   | 15-19  | 6   | 20   | 26  | 16 | 62 | 16 | 9  | 1   | 5   | 200 |

FG % 1st Half: 10-26 38.5% 2nd half: 10-20 50.0% Game: 20-46 43.5% 3FG % 1st Half: 4-9 44.4% 2nd half: 3-8 37.5% Game: 7-17 41.2% FT% 1st Half: 6-8 75.0% 2nd half: 9-11 81.8% Game: 15-19 78.2%

#### Georgia Tech 59 • 9-7, 0-4 ACC

|    |                     |   | Total  | 3-Ptr  |        | Rel | ooun | ds  |    |    |    |    |     |     |     |
|----|---------------------|---|--------|--------|--------|-----|------|-----|----|----|----|----|-----|-----|-----|
| ## | Player              |   | FG-FGA | FG-FGA | FT-FTA | Off | Def  | Tot | PF | TP | Α  | то | Blk | Stl | Min |
| 00 | Charles Mitchell    | f | 1-5    | 0-0    | 0-0    | 4   | 5    | 9   | 2  | 2  | 0  | 3  | 1   | 0   | 18  |
| 03 | Marcus Georges-Hunt | f | 0-6    | 0-1    | 6-7    | 4   | 1    | 5   | 2  | 6  | 3  | 0  | 0   | 1   | 28  |
| 04 | Demarco Cox         | С | 6-10   | 0-0    | 5-6    | 3   | 4    | 7   | 2  | 17 | 2  | 2  | 3   | 0   | 29  |
| 05 | Corey Heyward       | g | 1-2    | 1-2    | 1-2    | 0   | 0    | 0   | 2  | 4  | 1  | 0  | 0   | 1   | 22  |
| 11 | Josh Heath          | g | 3-8    | 0-1    | 0-0    | 0   | 1    | 1   | 1  | 6  | 3  | 3  | 0   | 3   | 30  |
| 01 | Tadric Jackson      |   | 0-2    | 0-1    | 0-0    | 0   | 0    | 0   | 1  | 0  | 1  | 0  | 0   | 0   | 6   |
| 02 | Chris Bolden        |   | 5-6    | 3-3    | 0-0    | 0   | 0    | 0   | 3  | 13 | 2  | 1  | 0   | 1   | 24  |
| 10 | Travis Jorgenson    |   | 0-2    | 0-0    | 0-0    | 0   | 2    | 2   | 0  | 0  | 2  | 0  | 0   | 0   | 10  |
| 12 | Quinton Stephens    |   | 1-4    | 1-2    | 0-0    | 0   | 1    | 1   | 0  | 3  | 0  | 0  | 0   | 0   | 11  |
| 13 | Robert Sampson      |   | 4-6    | 0-0    | 0-0    | 0   | 6    | 6   | 3  | 8  | 0  | 0  | 0   | 0   | 22  |
|    | Team                |   |        |        |        | 1   | 1    | 2   |    |    |    |    |     |     |     |
|    | Totals              |   | 21-51  | 5-10   | 12-15  | 12  | 21   | 33  | 16 | 59 | 14 | 9  | 4   | 6   | 200 |
|    |                     |   |        |        |        |     |      |     |    |    |    |    |     |     |     |

FG % 1st Half: 15-28 53.6% 2nd half: 6-23 26.1% Game: 21-51 41.2% FG % 1st Half: 3-4 75.0% 2nd half: 2-6 33.3% Game: 5-10 50.0% FT % 1st Half: 5-7 71.4% 2nd half: 7-8 87.5% Game: 12-15 80.0%

Officials: Bryan Kersey, Sean Hull, Tony Greene Technical fouls: Notre Dame-None. Georgia Tech-None. Attendance: 7282 Flagrant 1 Foul: Bolden (GT) 12:21 2nd Half

| Score by periods | 1st | 2nd | Total |
|------------------|-----|-----|-------|
| Notre Dame       | 30  | 32  | 62    |
| Georgia Tech     | 38  | 21  | 59    |

Last FG - ND 2nd-00:08, GT 2nd-00:04. Largest lead - ND by 6 2nd-00:08, GT by 12 1st-04:16.

Notes: Notre Dame swept the two-game series this season and improved to 5 7 all-time against Georgia Tech .... The Irish won their third straight over the Yellow Jackets ... This was Notre Dame's first win at Georgia Tech (1.2.4) ... The Irish won their first two conference road games for the first time since the 2004-05 season ... It marks the third time under Mike Brey that the lirish have started 2-0 in conference road play (2003-02 & 2004-05) ... Notre Dame's 16-2 record matches the best 36-game start for the Irish since they also began 5-1 in 1987-93 ... The Irish are 4-1 in conference play for the first time since 2004-05 Abrice Dame improved to 44-53 under Mike Brey in games decided by three points or fewer ... Pat Connaughton became the third lapper in Notre Dame history to make 100 consecutive starts ... Bonzie Colson became the intirth different Notre Dame player to score in double fligues this season ... The elight-point halffring data wis the largest overcome by the Irish en route to a victory since coming back from a 16-point margin in overtime win at Villanova on Feb. 18, 2012 ... The Yellow Jackets 59 points were the fewest ever allowed by Notre Dame in an ACC game ... Colson scored a career high 10 points and played a personal-best 22 minutes ... Pat Connaughton extended his double-figure scoring streak to seven games.

#### #8/9 Notre Dame 85, Virginia Tech 60 Game January 22, 2015 • Blacksburg, Va. (Cassell Coliseum) #20

## Notre Dame 85 • 18-2, 6-1 ACC

|    |                     | lotai  | 3-Ptr  |        | Kei | ooun | ıas |    |    |    |    |     |     |     |
|----|---------------------|--------|--------|--------|-----|------|-----|----|----|----|----|-----|-----|-----|
| ## | Player              | FG-FGA | FG-FGA | FT-FTA | Off | Def  | Tot | PF | TP | Α  | TO | Blk | Stl | Min |
| 30 | Zach Auguste f      | 5-10   | 0-0    | 6-10   | 4   | 4    | 8   | 4  | 16 | 0  | 2  | 0   | 0   | 20  |
| 11 | Demetrius Jackson g | 4-8    | 3-5    | 1-2    | 2   | 2    | 4   | 1  | 12 | 2  | 1  | 0   | 0   | 31  |
| 22 | Jerian Grant g      | 6-9    | 2-4    | 4-4    | 0   | 7    | 7   | 1  | 18 | 6  | 3  | 2   | 2   | 36  |
| 24 | Pat Connaughton g   | 6-8    | 5-6    | 0-0    | 0   | 10   | 10  | 2  | 17 | 2  | 0  | 0   | 1   | 36  |
| 32 | Steve Vasturia g    | 3-6    | 1-2    | 0-0    | 2   | 3    | 5   | 5  | 7  | 4  | 0  | 0   | 1   | 22  |
| 01 | Austin Torres       | 2-2    | 0-0    | 0-0    | 0   | 0    | 0   | 0  | 4  | 1  | 0  | 0   | 0   | 3   |
| 03 | V.J. Beachem        | 0-10   | 0-7    | 0-0    | 1   | 2    | 3   | 0  | 0  | 0  | 0  | 1   | 0   | 25  |
| 05 | Matt Farrell        | 0-1    | 0-1    | 0-0    | 0   | 2    | 2   | 0  | 0  | 1  | 0  | 0   | 0   | 3   |
| 15 | Eric Katenda        | 0-0    | 0-0    | 1-2    | 0   | 0    | 0   | 0  | 1  | 0  | 0  | 0   | 0   | 1   |
| 20 | Austin Burgett      | 1-1    | 1-1    | 0-0    | 1   | 0    | 1   | 0  | 3  | 0  | 0  | 0   | 0   | 4   |
| 23 | Martinas Geben      | 1-1    | 0-0    | 0-0    | 0   | 1    | 1   | 0  | 2  | 2  | 0  | 0   | 0   | 5   |
| 35 | Bonzie Colson       | 1-3    | 0-0    | 3-3    | 0   | 2    | 2   | 0  | 5  | 1  | 0  | 2   | 0   | 14  |
|    | Team                |        |        |        | 0   | 0    | 0   |    |    |    |    |     |     |     |
|    | Totals              | 29-59  | 12-26  | 15-21  | 10  | 33   | 43  | 13 | 85 | 19 | 6  | 5   | 4   | 200 |

FG % 1st Half: 13-28 46.4% 2nd half: 16-31 51.6% Game: 29-59 49.2% 3FG % 1st Half: 6-13 46.2% 2nd half: 6-13 46.2% Game: 12-26 46.2% FT % 1st Half: 6-6 100.0 2nd half: 9-15 60.0% Game: 15-21 71.4%

Rebounds

#### Virginia Tech 60 • 8-10, 0-5 ACC

|    |                 |   | i o cai |        |        |     | ,,,,,,,,,,,,,,,,,,,,,,,,,,,,,,,,,,,,,,, | ٠.  |    |    |    |    |     |     |     |
|----|-----------------|---|---------|--------|--------|-----|---|-----|----|----|----|----|-----|-----|-----|
| ## | Player          |   | FG-FGA  | FG-FGA | FT-FTA | Off | Def                                     | Tot | PF | TP | Α  | TO | Blk | Stl | Min |
| 00 | Shane Henry     | f | 0-1     | 0-0    | 0-2    | 0   | 4                                       | 4   | 3  | 0  | 1  | 1  | 0   | 0   | 18  |
| 11 | Devin Wilson    | g | 5-8     | 1-2    | 0-0    | 0   | 2                                       | 2   | 2  | 11 | 1  | 1  | 0   | 0   | 27  |
| 13 | Ahmed Hill      | g | 5-14    | 1-5    | 2-3    | 2   | 3                                       | 5   | 3  | 13 | 4  | 2  | 0   | 0   | 35  |
| 23 | Jalen Hudson    | g | 5-12    | 1-5    | 1-2    | 0   | 2                                       | 2   | 1  | 12 | 2  | 4  | 0   | 0   | 27  |
| 25 | Will Johnston   | g | 1-3     | 1-3    | 0-0    | 1   | 2                                       | 3   | 1  | 3  | 1  | 0  | 0   | 0   | 26  |
| 01 | Malik Muller    |   | 2-5     | 2-3    | 0-0    | 0   | 1                                       | 1   | 1  | 6  | 0  | 1  | 0   | 0   | 16  |
| 03 | Adam Smith      |   | 2-11    | 0-5    | 0-0    | 1   | 2                                       | 3   | 0  | 4  | 1  | 0  | 0   | 0   | 23  |
| 21 | Satchel Pierce  |   | 1-4     | 0-0    | 2-3    | 4   | 2                                       | 6   | 2  | 4  | 0  | 0  | 1   | 0   | 21  |
| 22 | Christian Beyer |   | 3-4     | 1-1    | 0-1    | 1   | 2                                       | 3   | 0  | 7  | 0  | 0  | 0   | 1   | 7   |
|    | Team            |   |         |        |        | 0   | 0                                       | 0   |    |    |    |    |     |     |     |
|    | Totals          |   | 24-62   | 7-24   | 5-11   | 9   | 20                                      | 29  | 13 | 60 | 10 | 9  | 1   | 1   | 200 |

FG % 1st Half: 12-30 40.0% 2nd half: 12-32 37.5% Game: 24-62 38.7% 3FG % 1st Half: 3-9 33.3% 2nd half: 4-15 26.7% Game: 7-24 29.2% FT % 1st Half: 1-4 25.0% 2nd half: 4-7 57.1% Game: 5-11 45.5%

Officials: Roger Ayers, James Luckie, Michael Roberts Technical fouls: Notre Dame-None. Virginia Tech-None. Attendance: 7451

| 30  | ore by perious | 151 | 2110 | Iotai |
|-----|----------------|-----|------|-------|
| No  | tre Dame       | 38  | 47   | 85    |
| Vir | ginia Tech     | 28  | 32   | 60    |
|     |                |     |      |       |

Last FG - ND 2nd-01:40, VT 2nd-00:24.

Largest lead - ND by 29 2nd-01:40, VT None.

Notes: Notro Dame's 3-2-start is the best zo-game start for the Irish since the 1973-74 team posted a 19-1 mark. ... The Irish are 3-oi n conference road play (BIG EAST & ACC) of the first time ever. ... Notro Dame's 5-2-start is the best zo-game start for the Irish since the 1973-74 team posted a 19-1 mark. ... The Irish are 3-oi n conference road play (BIG EAST & ACC) of the first time ever. ... Notro Dame's 6-1-ACC record matches the program's best start in conference play (BIG EAST & ACC) of since 2002-03. ... The Irish mated the first visit to Blackburg since Lan 2, 200, and are 2 - pol-1 litme al Tryingin Erch. ... The 25-point margin of victory was the largest ever in an ACC game. ... Notro Dame's 8 points were the most ever in an ACC game ... The six turnovers by the Irish marked the first hard 19 assists or more in a game for the sixth limit entire the second than 10 to 10





#### #8/9 Notre Dame 81, NC State 78 (OT) January 25, 2015 • Raleigh, N.C. (PNC Arena)

#### Notre Dame 81 • 19-2, 7-1

|    |                   |   | Total  | 3-Ptr  |        | Rel | oour | ıds |    |    |    |    |     |     |     |
|----|-------------------|---|--------|--------|--------|-----|------|-----|----|----|----|----|-----|-----|-----|
| ## | Player            |   | FG-FGA | FG-FGA | FT-FTA | Off | Def  | Tot | PF | TP | Α  | TO | Blk | Stl | Min |
| 11 | Demetrius Jackson | * | 3-8    | 2-3    | 3-4    | 2   | 1    | Ω   | 3  | 11 | 4  | 3  | 2   | 1   | 43  |
| 22 | Jerian Grant      | * | 7-17   | 2-7    | 9-11   | 0   | 3    | 3   | 3  | 25 | 4  | 1  | 1   | 2   | 45  |
| 24 | Pat Connaughton   | * | 4-9    | 2-5    | 1-2    | 3   | 4    | 7   | 5  | 11 | 2  | 1  | 0   | 0   | 36  |
| 30 | Zach Auguste      | * | 5-9    | 0-0    | 0-2    | 5   | 6    | 11  | 1  | 10 | 1  | 3  | 1   | 0   | 36  |
| 32 | Steve Vasturia    | * | 3-10   | 1-6    | 2-2    | 1   | 3    | 4   | 0  | 9  | 2  | 2  | 1   | 2   | 36  |
| 03 | V.J. Beachem      |   | 4-8    | 2-6    | 1-2    | 1   | 3    | 4   | 1  | 11 | 0  | 0  | 1   | 0   | 20  |
| 35 | Bonzie Colson     |   | 2-4    | 0-1    | 0-1    | 1   | 0    | 1   | 1  | 4  | 0  | 0  | 0   | 1   | 9   |
|    | Team              |   |        |        |        | 5   | 5    | 10  |    |    |    |    |     |     |     |
|    | Totals            | Ī | 28-65  | 9-28   | 16-24  | 18  | 25   | 43  | 14 | 81 | 13 | 10 | 6   | 6   | 225 |

#### NC State 78 • 13-8, 4-4

|    |                    | TOLAI  | 3=PU   |        | Kei | Journ | us  |    |    |    |    |     |     |     |
|----|--------------------|--------|--------|--------|-----|-------|-----|----|----|----|----|-----|-----|-----|
| ## | Player             | FG-FGA | FG-FGA | FT-FTA | Off | Def   | Tot | PF | TP | Α  | TO | Blk | Stl | Min |
| 00 | Abu, Abdul-Malik * | 3-5    | 0-0    | 2-4    | 1   | 0     | 1   | 5  | 8  | 1  | 1  | 0   | 0   | 11  |
| 01 | Lacey, Trevor *    | 4-13   | 2-8    | 3-4    | 2   | 4     | 6   | 1  | 13 | 7  | 5  | 1   | 1   | 44  |
| 15 | Martin, Cody *     | 4-8    | 0-3    | 2-2    | 1   | 5     | 6   | 3  | 10 | 4  | 2  | 0   | 3   | 27  |
| 22 | Turner, Ralston *  | 4-10   | 3-7    | 0-0    | 0   | 2     | 2   | 2  | 11 | 1  | 0  | 0   | 0   | 37  |
| 32 | Washington, Kyle * | 6-8    | 0-0    | 0-0    | 2   | 4     | 6   | 2  | 12 | 1  | 1  | 0   | 0   | 23  |
| 05 | Lee, Desmond       | 0-0    | 0-0    | 0-0    | 0   | 0     | 0   | 0  | 0  | 0  | 0  | 0   | 0   | 2   |
| 10 | Freeman, Lennard   | 0-2    | 0-0    | 0-0    | 0   | 2     | 2   | 0  | 0  | 0  | 0  | 0   | 0   | 9   |
| 12 | Barber, Anthony    | 2-8    | 0-0    | 0-0    | 1   | 1     | 2   | 2  | 4  | 2  | 0  | 0   | 1   | 20  |
| 14 | Martin, Caleb      | 4-8    | 2-6    | 2-2    | 2   | 2     | 4   | 3  | 12 | 2  | 0  | 0   | 1   | 32  |
| 21 | Anya, BeeJay       | 4-4    | 0-0    | 0-0    | 0   | 2     | 2   | 2  | 8  | 0  | 0  | 2   | 0   | 20  |
|    | Team               |        |        |        | 3   | 0     | 3   |    |    |    |    |     |     |     |
|    | Totals             | 31-66  | 7-24   | 9-12   | 12  | 22    | 34  | 20 | 78 | 18 | 9  | 3   | 6   | 225 |

FG % 1st Half: 18-29 62.1% 2nd half: 11-28 39.3% OT: 2-9 22.2% Game: 31-66 47.0% Deadball 3FG % 1st Half: 4-8 50.0% 2nd half: 2-11 18.2% OT: 1-5 20.0% Game: 7-24 29.2% Rebound FT % 1st Half: 2-4 50.0% 2nd half: 5-6 83.3% OT: 2-2 10.0 Game: 9-12 75.0% 1

Officials: Tony Greene, Jerry Heater, Brian O'Connell Technical fouls: Notre Dame-None. NC State-None. Attendance: 19500

Fouled Out: NCSU: #0 Abu, A. @ 0:01.5 in 2nd half ND: #24 Connaughton, P. @ 0:47.1 in OT

| Score by periods | 1st | 2nd | ОТ | Total |
|------------------|-----|-----|----|-------|
| Notre Dame       | 30  | 41  | 10 | 81    |
| NC State         | 42  | 29  | 7  | 78    |

Last FG - ND OT-01:03, ST OT-03:10. Largest lead - ND by 4 OT-01:03, ST by 18 1st-03:36. Points Paint T/O Chance Break Bench ND 34 10 10 14 15 ST 34 8 8 16 24

Notes: Note Dame's 19-2 record is the best 21-3 mest start for the Irish since the 1973-74 team posted a 20-1 mark. Noter Dame's 19-2 record is the program's best eight-game mark in conference play (BIG EAST & ACC). The Irish are 4-0 in conference road play (BIG EAST & ACC) and 9-1 in their last 10-2 no evertime games than 9-1 in their last 10-2 no evertime games than 9-1 in their last 10-2 no evertime games than 9-1 in their last 10-2 no evertime games under Mike Brey ... Notre Dame is 5-1 this season in games decided by five points or fewer ... This marked the third me in the last four games that the Hissh overcame a defect of 12 points or more enroute to victory ... Notre Dame had at least five players in double figures for the eighth time this season ... The 12-point halftime deficit was the largest of the season ... It also was the largest halftime deficit by the Irish that resulted in a win since a 16-point margin (19-2-1) in 17-2 overtime win at Villanova on Feb. 18, 2012 ... The lifs har er 4- when trailing in a intermission ... Notre Same shade the start of the 18-10 point starting the latter shade the start of the 18-10 point starting the latter shade the start of the 18-10 point starting the latter shade the start of the 18-10 point starting the start of the 18-10 point starting the start of the 18-10 point starting the 18-10 point starti

## Game Pitt 76, #8/8 Notre Dame 72 #23 January 31, 2015 • Pittsburgh, Pa. (Petersen Events Center)

## Notre Dame 72 • 20-3, 8-2 ACC

|    |                     | Total  | 3-Ptr  |        | Rel | oour | ds  |    |    |    |    |     |     |     |
|----|---------------------|--------|--------|--------|-----|------|-----|----|----|----|----|-----|-----|-----|
| ## | Player              | FG-FGA | FG-FGA | FT-FTA | Off | Def  | Tot | PF | TP | Α  | TO | Blk | Stl | Min |
| 24 | Pat Connaughton f   | 2-4    | 1-3    | 3-3    | 1   | 5    | 6   | 3  | 8  | 1  | 2  | 0   | 1   | 40  |
| 30 | Zach Auguste f      | 6-10   | 0-0    | 0-0    | 0   | 7    | 7   | 1  | 12 | 2  | 1  | 0   | 0   | 23  |
| 11 | Demetrius Jackson g | 6-11   | 1-4    | 2-4    | 2   | 1    | 3   | 3  | 15 | 2  | 2  | 0   | 0   | 34  |
| 22 | Jerian Grant g      | 4-9    | 1-4    | 5-7    | 0   | 0    | 0   | 2  | 14 | 3  | 3  | 0   | 4   | 39  |
| 32 | Steve Vasturia g    | 5-8    | 2-4    | 0-0    | 0   | 1    | 1   | 3  | 12 | 2  | 2  | 0   | 2   | 38  |
| 03 | V.J. Beachem        | 2-4    | 2-3    | 3-4    | 0   | 1    | 1   | 1  | 9  | 0  | 0  | 0   | 0   | 16  |
| 35 | Bonzie Colson       | 1-3    | 0-0    | 0-0    | 1   | 3    | 4   | 2  | 2  | 1  | 0  | 1   | 0   | 10  |
|    | Team                |        |        |        | 1   | 0    | 1   |    |    |    |    |     |     |     |
|    | Totals              | 26-49  | 7-18   | 13-18  | 5   | 18   | 23  | 15 | 72 | 11 | 10 | 1   | 7   | 200 |

# FG % 1st Half: 14-25 56.0% 2nd half: 12-24 50.0% Game: 26-49 53.1% 3FG % 1st Half: 3-8 37.5% 2nd half: 4-10 40.0% Game: 7-18 38.9% FT % 1st Half: 7-9 77.8% 2nd half: 6-9 66.7% Game: 13-18 72.2% PITT 76 • 14-8, 4-5 ACC

|    | 1170 - 17 0, 7 5 700 |   |        |        |        |     |      |     |    |    |    |    |     |     |     |
|----|----------------------|---|--------|--------|--------|-----|------|-----|----|----|----|----|-----|-----|-----|
|    |                      |   | Total  | 3-Ptr  |        | Re  | ooun | ds  |    |    |    |    |     |     |     |
| ## | Player               |   | FG-FGA | FG-FGA | FT-FTA | Off | Def  | Tot | PF | TP | Α  | TO | Blk | Stl | Min |
| 01 | Jamel Artis          | f | 8-14   | 0-1    | 4-4    | 2   | 6    | 8   | 3  | 20 | 3  | 3  | 0   | 2   | 37  |
| 02 | Michael Young        | f | 7-10   | 0-0    | 2-2    | 2   | 3    | 5   | 2  | 16 | 2  | 0  | 0   | 1   | 33  |
| 00 | James Robinson       | g | 5-8    | 2-2    | 3-5    | 0   | 3    | 3   | 2  | 15 | 10 | 1  | 0   | 2   | 39  |
| 03 | Cameron Wright       | g | 7-9    | 0-0    | 0-0    | 1   | 3    | 4   | 1  | 14 | 3  | 3  | 2   | 1   | 38  |
| 13 | Josh Newkirk         | g | 2-6    | 2-3    | 0-0    | 0   | 0    | 0   | 2  | 6  | 4  | 1  | 0   | 0   | 23  |
| 04 | Ryan Luther          |   | 0-0    | 0-0    | 0-0    | 0   | 0    | 0   | 0  | 0  | 0  | 0  | 0   | 0   | 1   |
| 11 | Derrick Randall      |   | 0-0    | 0-0    | 0-0    | 0   | 1    | 1   | 0  | 0  | 0  | 1  | 1   | 0   | 6   |
| 12 | Chris Jones          |   | 2-6    | 0-2    | 1-3    | 1   | 3    | 4   | 2  | 5  | 2  | 0  | 0   | 0   | 20  |
| 21 | Sheldon Jeter        |   | 0-0    | 0-0    | 0-0    | 0   | 1    | 1   | 3  | 0  | 0  | 0  | 0   | 0   | 3   |
|    | Team                 |   |        |        |        | 1   | 0    | 1   |    |    |    |    |     |     |     |
|    | Totals               |   | 31-53  | 4-8    | 10-14  | 7   | 20   | 27  | 15 | 76 | 24 | 9  | 3   | 6   | 200 |

Totals | 31-53 | 4-8 | 10-14 | 7 20 27 | 15 76 | 24 9 3 6 | 200 |
FG % 1st Half: 15-13 | 51.6% 2nd half: 15-22 68.2% Game: 31-53 58.5% | Deadball SFG % 1st Half: 3-6 50.0% 2nd half: 1-2 50.0% Game: 4-8 50.0% | Deadball SFT % 1st Half: 2-2 | 100.0 2nd half: 8-12 66.7% Game: 10-14 71.4% | Deadball SFT % 1st Half: 2-2 | 100.0 2nd half: 8-12 66.7% Game: 10-14 71.4% | Deadball SFT % 1st Half: 2-2 | 100.0 2nd half: 8-12 66.7% Game: 10-14 71.4% | Deadball SFT % 1st Half: 2-2 | 100.0 2nd half: 8-12 66.7% Game: 10-14 71.4% | Deadball SFT % 1st Half: 2-2 | 100.0 2nd half: 8-12 66.7% Game: 10-14 71.4% | Deadball SFT % 1st Half: 2-2 | 100.0 2nd half: 8-12 66.7% Game: 10-14 71.4% | Deadball SFT % 1st Half: 2-2 | 100.0 2nd half: 8-12 60.7% Game: 10-14 71.4% | Deadball SFT % 1st Half: 2-2 | 100.0 2nd half: 8-12 60.7% Game: 10-14 71.4% | Deadball SFT % 1st Half: 2-2 | 100.0 2nd half: 8-12 60.7% Game: 10-14 71.4% | Deadball SFT % 1st Half: 2-2 | 100.0 2nd half: 8-12 60.7% Game: 10-14 71.4% | Deadball SFT % 1st Half: 2-2 | 100.0 2nd half: 8-12 60.7% Game: 10-14 71.4% | Deadball SFT % 1st Half: 2-2 | 100.0 2nd half: 8-12 60.7% Game: 10-14 71.4% | Deadball SFT % 1st Half: 2-2 | 100.0 2nd half: 8-12 60.7% Game: 10-14 71.4% | Deadball SFT % 1st Half: 2-2 | 100.0 2nd half: 8-12 60.7% Game: 10-14 71.4% | Deadball SFT % 1st Half: 2-2 | 100.0 2nd half: 8-12 60.7% Game: 10-14 71.4% | Deadball SFT % 1st Half: 2-2 | 100.0 2nd half: 8-12 60.7% Game: 10-14 71.4% | Deadball SFT % 1st Half: 2-2 | 100.0 2nd half: 8-12 60.7% Game: 10-14 71.4% | Deadball SFT % 1st Half: 2-2 | 100.0 2nd half: 8-12 60.7% Game: 10-14 71.4% | Deadball SFT % 1st Half: 2-2 | 100.0 2nd half: 8-12 60.7% Game: 10-14 71.4% | Deadball SFT % 1st Half: 2-2 | 100.0 2nd half: 8-12 60.7% Game: 10-14 71.4% | Deadball SFT % 1st Half: 2-2 | 100.0 2nd half: 8-12 60.7% Game: 10-14 71.4% | Deadball SFT % 1st Half: 2-2 | 100.0 2nd half: 8-12 60.7% Game: 10-14 71.4% | Deadball SFT % 1st Half: 2-2 60.0 2nd half: 8-12 60.7% Game: 10-14 71.4% | Deadball SFT % 1st Half: 10-14 71.4% | Deadba

Officials: Mike Eades (R), Sean Hull, Raymond E. Styons Technical fouls: Notre Dame-None. PITT-None. Attendance: 12508

| Score by periods | 1st | 2nd | Total |          | In       |  |
|------------------|-----|-----|-------|----------|----------|--|
| Notre Dame       | 38  | 34  | 72    | Points   | Paint    |  |
| PITT             | 37  | 39  | 76    | ND<br>UP | 36<br>28 |  |

Last FG - ND 2nd-01:19, UP 2nd-00:12. Largest lead - ND by 7 1st-10:06, UP by 8 2nd-03:05. Score tied - 9 times. Lead changed - 10 times.

Notes: This was Notre Dame's first loss in a true road game (4-1)... Notre Dame's three losses have been by a combined 11 points ... Eight of Notre Dame's 10 ACC games this season have been decided by seven points or less... The list have 6-2 in games decided by five points or less... This starked the form season when the season when leading at halfitime. This marked the form season. Notre Dame led 10-15 2 on the season when leading at halfitime. This marked the form season when level to the season and season an

## Game #8/8 Notre Dame 77, #4/4 Duke 73 #22 January 28, 2015 • Notre Dame, Ind. (Purcell Pavilion)

#### Duke 73 • 17-3, 4-3 ACC

|    |                  |   | Total  | 3-Ptr  |        | Rel | oour | ıds |    |    |    |    |     |     |     |
|----|------------------|---|--------|--------|--------|-----|------|-----|----|----|----|----|-----|-----|-----|
| ## | Player           |   | FG-FGA | FG-FGA | FT-FTA | Off | Def  | Tot | PF | TP | Α  | TO | Blk | Stl | Min |
| 12 | Justise Winslow  | f | 4-7    | 3-4    | 2-2    | 0   | 2    | 2   | 4  | 13 | 0  | 2  | 0   | 1   | 30  |
| 21 | Amile Jefferson  | f | 2-4    | 0-0    | 0-3    | 3   | 2    | 5   | 0  | 4  | 0  | 1  | 1   | 0   | 17  |
| 15 | Jahlil Okafor    | С | 10-18  | 0-0    | 2-7    | 5   | 12   | 17  | 2  | 22 | 3  | 3  | 1   | 1   | 36  |
| 02 | Quinn Cook       | g | 5-11   | 3-6    | 2-2    | 0   | 3    | 3   | 3  | 15 | 2  | 1  | 0   | 0   | 40- |
| 05 | Tyus Jones       | g | 5-11   | 1-3    | 3-3    | 1   | 2    | 3   | 2  | 14 | 2  | 0  | 0   | 2   | 38  |
| 13 | Matt Jones       |   | 1-4    | 0-1    | 0-0    | 2   | 3    | 5   | 3  | 2  | 4  | 2  | 0   | 1   | 21  |
| 14 | Rasheed Sulaimon |   | 1-6    | 0-2    | 1-2    | 0   | 1    | 1   | 2  | 3  | 0  | 0  | 0   | 2   | 12  |
| 40 | Marshall Plumlee |   | 0-0    | 0-0    | 0-1    | 1   | 0    | 1   | 0  | 0  | 1  | 1  | 0   | 0   | 6   |
|    | Team             |   |        |        |        | 1   | 0    | 1   |    |    |    |    |     |     |     |
|    | Totals           |   | 28-61  | 7-16   | 10-20  | 13  | 25   | 38  | 16 | 73 | 12 | 10 | 2   | 7   | 200 |

FG % 1st Half: 16-33 48.5% 2nd half: 12-28 42.9% Game: 28-61 45.9% Deadball 3FG % 1st Half: 4-7 57.1% 2nd half: 3-9 33.3% Game: 7-16 43.8% Rebounds FT% 1st Half: 3-5 60.0% 2nd half: 3-715 46.7% Game: 10-20 50.0% 3

#### Notre Dame 77 • 20-2, 8-1 ACC

|    |                     |        |        |        |     | J U U I |     |    |    |    |    |     |     |     |
|----|---------------------|--------|--------|--------|-----|---------|-----|----|----|----|----|-----|-----|-----|
| ## | Player              | FG-FGA | FG-FGA | FT-FTA | Off | Def     | Tot | PF | TP | Α  | TO | Blk | Stl | Min |
| 30 | Zach Auguste f      | 6-11   | 0-0    | 2-3    | 2   | 4       | 6   | 3  | 14 | 2  | 2  | 1   | 0   | 22  |
| 11 | Demetrius Jackson g | 4-10   | 2-4    | 0-0    | 0   | 1       | 1   | 3  | 10 | 1  | 2  | 0   | 0   | 35  |
| 22 | Jerian Grant g      | 9-15   | 2-4    | 3-4    | 0   | 6       | 6   | 2  | 23 | 12 | 3  | 2   | 3   | 40  |
| 24 | Pat Connaughton g   | 5-8    | 3-6    | 0-0    | 3   | 9       | 12  | 3  | 13 | 1  | 0  | 0   | 2   | 39  |
| 32 | Steve Vasturia g    | 1-5    | 1-3    | 4-4    | 0   | 3       | 3   | 4  | 7  | 1  | 2  | 0   | 1   | 34  |
| 01 | Austin Torres       | 0-0    | 0-0    | 0-0    | 0   | 0       | 0   | 0  | 0  | 0  | 0  | 0   | 0   | 1   |
| 03 | V.J. Beachem        | 1-2    | 0-1    | 0-2    | 0   | 0       | 0   | 0  | 2  | 0  | 1  | 1   | 0   | 14  |
| 35 | Bonzie Colson       | 3-5    | 0-0    | 2-3    | 1   | 2       | 3   | 3  | 8  | 0  | 1  | 1   | 0   | 15  |
|    | Team                |        |        |        | 0   | 2       | 2   |    |    |    |    |     |     |     |
|    | Totals              | 29-56  | 8-18   | 11-16  | 6   | 27      | 33  | 18 | 77 | 17 | 11 | 5   | 6   | 200 |

FG % 1st Half: 13-26 50.0% 2nd half: 16-30 53.3% Game: 29-56 51.8% Deadball 3FG % 1st Half: 4-11 36.4% 2nd half: 4-7 57.1% Game: 8-18 44.4% Rebounds FT% 1st Half: 6-7 85.7% 2nd half: 5-9 55.6% Game: 11-16 68.8% 1

Officials: Brian Dorsey, Pat Driscoll, Jeffrey Anderson Technical fouls: Duke-None. Notre Dame-None. Attendance: 9149

| Score by periods | 1st | 2nd | Total |
|------------------|-----|-----|-------|
| Duke             | 39  | 34  | 73    |
| Notre Dame       | 36  | 41  | 77    |

Last FG - DU 2nd-04:32, ND 2nd-00:22. Largest lead - DU by 10 2nd-12:45, ND by 7 1st-09:01. In Off 2nd Fast Points Paint T/O Chance Break Bench DU 38 15 9 6 5 ND 32 15 13 4 10

> Score tied - 12 times. Lead changed - 9 times

Notes: This was the first matchup between two top-10 teams at Purcell Pavilion since No. 10 Notre Dame defeated No. 4 Pittsburgh 66-64 on Feb. 9, 2003 .... The Insh are 3-1 this season versus ranked opponents ... Notre Dame is 6-1 in their last seven home against AP top-10 teams ... Notre Dame notched its eighth 20-win season in the last nine campaigns and 21th under Mike Brey ... The insh trailed by a smany as 10 points with 10-38 left to play in the game, but responded with a 2-0 to not to take the lead with 6-35 to play. It in marked the fourth time in that we games that the Insh overcame a de-first of 10-points game. Notre Dame trails at halfitime for the sixth time this season and are 5-1 in those contests, including for wirs in the last five games ... This marked the 23rd meeting in the series ... Notre Dame trails 4-1,9 but has wone each of the last two matchings ... Brey is 2-2 all-time versus Duke and 2-1 a Notre Dame improved to 6-1 versus games decided by five points or fewer ... The Irish had two players record a double-double in the same game for the first time since Jan. 11, 2014... PAT Connaughton registered a team-best seventh double-double and the 41th off his career ... Jerian Grant nortched his second double-double of the season and sixth of his career ... His 12 assists were a career high and the most in an ACC game for any Irish player.

#### Game #10/10 Notre Dame 71, Boston College 63 #24 February 4, 2015 • Notre Dame, Ind. (Purcell Pavilion)

#### Boston College 63 • 9-12, 1-8 ACC

|    |                    | Total  | 3-Ptr  |        | Rel | bour | ıds |    |    |    |    |     |     |     |
|----|--------------------|--------|--------|--------|-----|------|-----|----|----|----|----|-----|-----|-----|
| ## | Player             | FG-FGA | FG-FGA | FT-FTA | Off | Def  | Tot | PF | TP | Α  | TO | Blk | Stl | Min |
| 24 | Dennis Clifford    | 3-5    | 0-0    | 0-0    | 1   | 6    | 7   | 1  | 6  | 0  | 3  | 2   | 1   | 25  |
| 01 | Dimitri Batten     | 2-6    | 1-3    | 0-0    | 1   | 4    | 5   | 2  | 5  | 2  | 1  | 1   | 3   | 33  |
| 21 | Olivier Hanlan     | 11-16  | 6-9    | 0-0    | 0   | 4    | 4   | 1  | 28 | 4  | 2  | 0   | 2   | 40  |
| 22 | Aaron Brown        | 4-14   | 2-6    | 3-6    | 3   | 3    | 6   | 3  | 13 | 2  | 1  | 0   | 0   | 36  |
| 33 | Patrick Heckmann g | 1-7    | 1-5    | 0-0    | 2   | 3    | 5   | 3  | 3  | 4  | 5  | 0   | 0   | 28  |
| 00 | Garland Owens      | 3-6    | 0-1    | 0-0    | 0   | 0    | 0   | 1  | 6  | 0  | 0  | 0   | 0   | 10  |
| 04 | Eddie Odio         | 1-3    | 0-2    | 0-0    | 0   | 3    | 3   | 3  | 2  | 1  | 1  | 0   | 1   | 19  |
| 13 | John Cain Carney   | 0-0    | 0-0    | 0-0    | 0   | 1    | 1   | 0  | 0  | 0  | 0  | 0   | 0   | 8   |
| 23 | Alex Dragicevich   | 0-0    | 0-0    | 0-0    | 0   | 0    | 0   | 0  | 0  | 0  | 0  | 0   | 0   | 1   |
|    | Team               |        |        |        | 2   | 1    | 3   |    |    |    |    |     |     |     |
|    | Totals             | 25-57  | 10-26  | 3-6    | 9   | 25   | 34  | 14 | 63 | 13 | 13 | 3   | 7   | 200 |

FG % 1st Half: 9-23 39.1% 2nd half: 16-34 47.1% Game: 25-57 43.9% 3FG % 1st Half: 5-11 45.5% 2nd half: 5-15 33.3% Game: 10-26 38.5% FT% 1st Half: 2-4 50.0% 2nd half: 1-2 50.0% Game: 3-6 50.0% Game: 3-6 50.0%

Rebounds

#### Notre Dame 71 • 21-3, 9-2 ACC

|    |                   |   | Total  | 3-Ptr  |        | Rel | ooun | ids _ |    |    |    |    |     |     |     |  |
|----|-------------------|---|--------|--------|--------|-----|------|-------|----|----|----|----|-----|-----|-----|--|
| ## | Player            |   | FG-FGA | FG-FGA | FT-FTA | Off | Def  | Tot   | PF | TP | Α  | TO | Blk | Stl | Min |  |
| 30 | Zach Auguste      | f | 7-11   | 0-0    | 2-4    | 1   | 4    | 5     | 1  | 16 | 1  | 2  | 0   | 0   | 29  |  |
| 11 | Demetrius Jackson | g | 1-4    | 0-1    | 1-2    | 3   | 7    | 10    | 2  | 3  | 4  | 2  | 0   | 0   | 31  |  |
| 22 | Jerian Grant      | g | 4-11   | 4-6    | 5-8    | 0   | 2    | 2     | 2  | 17 | 7  | 2  | 1   | 4   | 39  |  |
| 24 | Pat Connaughton   | g | 4-11   | 2-7    | 1-2    | 0   | 4    | 4     | 1  | 11 | 3  | 2  | 1   | 1   | 39  |  |
| 32 | Steve Vasturia    | g | 7-9    | 3-5    | 0-1    | 0   | 1    | 1     | 1  | 17 | 1  | 1  | 0   | 0   | 33  |  |
| 03 | V.J. Beachem      |   | 1-2    | 1-2    | 2-2    | 1   | 2    | 3     | 0  | 5  | 0  | 0  | 0   | 0   | 19  |  |
| 35 | Bonzie Colson     |   | 1-2    | 0-0    | 0-0    | 1   | 3    | 4     | 0  | 2  | 0  | 0  | 0   | 1   | 10  |  |
|    | Team              |   |        |        |        | 0   | 2    | 2     |    |    |    |    |     |     |     |  |
|    | Totals            |   | 25-50  | 10-21  | 11-19  | 6   | 25   | 31    | 7  | 71 | 16 | 9  | 2   | 6   | 200 |  |

FG % 1st Half: 16-29 55.2% 2nd half: 9-21 42.9% Game: 25-50 50.0% 3FG % 1st Half: 7-12 58.3% 2nd half: 3-9 33.3% Game: 10-21 47.6% FT % 1st Half: 2-2 100.0 2nd half: 9-17 52.9% Game: 11-19 57.9%

Deadball Rebounds

Officials: James Luckie, Roger Ayers, Michael Stephens Technical fouls: Boston College-None. Notre Dame-None. Attendance: 8458

| Score by periods | 1st | 2nd | Total |  |
|------------------|-----|-----|-------|--|
| Boston College   | 25  | 38  | 63    |  |
| Notre Dame       | 41  | 30  | 71    |  |

 Notre Dame
 41
 30
 71
 BC 20 10 24 10
 20 24 10

 Last FG - BC 2nd-00:44, ND 2nd-00:57.
 Score tied Lead - BC None, ND by 25 1st-05:08.
 Lead chang

Score tied - 0 times. Lead changed - 0 times.

Notes: Notre Dame's 21-3 record is the best 24-game start for the program since the 1978-79 team posted that same record through its first 24 contests ... The 9-2 ACC record matches the best 11-game start in conference play since the 200-0-0. Notre Dame team was 9-2 in Mike Brey's first season ... Nine of the Notre Dame's 11-ACC games have been decided by eight points or less. The listia Par-9 in those contests. Notre Dame made on or more three-points for the eight himse this season and fourth time in an ACC contest. The listia had less than 10 turnovers this season for the 14th time and seventh in an ACC game. Notre Dames does precent or better from the field for the for the 17th time worst and if this time in ACC game. The listia improved to 1-62 when leading a halftime ... Notre Dames's 14 first-half points were the most ever for the listin in the opening half of an ACC game. ... Notre Dames's 12th for the most ever for the listin himse opening half of an ACC game. This manded the 12th for the most ever for the listin himse opening half of the 18th in the opening half of an ACC game. This manded the 18th game is 18th game in growed to 14th game in grow 20th 14th game in grow 20th 14th game. All time versus the Eagles as the listin shared the 18th game in grow 20th 14th game in grow 20th 14th game is 18th game. The shared the 18th game is 18th game in grow 20th 14th game is 18th game. The shared the 18th game is 18th game in grow 20th 14th game





## #4/5 Duke 90, #10/10 Notre Dame 60 February 7, 2015 • Durham, N.C. (Cameron Indoor Stadium)

### Notre Dame 60 ● 21-4, 9-3 ACC

|    |                   |   | Total  | 3-Ptr  |        | Ret | ooun | ds  |    |    |    |    |     |     |     |
|----|-------------------|---|--------|--------|--------|-----|------|-----|----|----|----|----|-----|-----|-----|
| ## | Player            |   | FG-FGA | FG-FGA | FT-FTA | Off | Def  | Tot | PF | TP | Α  | TO | Blk | Stl | Min |
| 24 | Pat Connaughton   | f | 3-7    | 3-5    | 0-0    | 2   | 3    | 5   | 2  | 9  | 0  | 0  | 2   | 0   | 31  |
| 30 | Zach Auguste      | f | 0-2    | 0-0    | 0-2    | 0   | 2    | 2   | 1  | 0  | 0  | 1  | 0   | 1   | 13  |
| 32 | Steve Vasturia    | f | 5-12   | 3-8    | 2-2    | 2   | 1    | 3   | 2  | 15 | 3  | 3  | 0   | 0   | 33  |
| 11 | Demetrius Jackson | g | 4-10   | 1-1    | 2-3    | 3   | 1    | 4   | 1  | 11 | 2  | 2  | 0   | 1   | 33  |
| 22 | Jerian Grant      | g | 3-10   | 0-2    | 1-7    | 0   | 1    | 1   | 3  | 7  | 4  | 2  | 0   | 1   | 30  |
| 01 | Austin Torres     |   | 1-1    | 0-0    | 0-2    | 1   | 0    | 1   | 1  | 2  | 0  | 0  | 0   | 0   | 10  |
| 03 | V.J. Beachem      |   | 3-7    | 1-5    | 1-1    | 0   | 1    | 1   | 3  | 8  | 2  | 1  | 0   | 0   | 17  |
| 05 | Matt Farrell      |   | 0-1    | 0-1    | 0-0    | 0   | 0    | 0   | 0  | 0  | 0  | 0  | 0   | 0   | 5   |
| 15 | Eric Katenda      |   | 0-1    | 0-0    | 0-0    | 0   | 1    | 1   | 0  | 0  | 0  | 0  | 0   | 0   | 1   |
| 20 | Austin Burgett    |   | 0-2    | 0-2    | 0-0    | 0   | 0    | 0   | 1  | 0  | 0  | 0  | 0   | 0   | 4   |
| 23 | Martinas Geben    |   | 0-0    | 0-0    | 0-0    | 0   | 2    | 2   | 1  | 0  | 1  | 0  | 1   | 0   | 7   |
| 35 | Bonzie Colson     |   | 4-5    | 0-0    | 0-0    | 3   | 1    | 4   | 4  | 8  | 0  | 0  | 1   | 0   | 16  |
|    | Team              |   |        |        |        | 2   | 0    | 2   |    |    |    | 1  |     |     |     |
|    | Totals            |   | 23-58  | 8-24   | 6-17   | 13  | 13   | 26  | 19 | 60 | 12 | 10 | 4   | 3   | 200 |

FG % 1st Half: 8-22 36.4% 2nd half: 15-36 41.7% Game: 23-58 39.7% 3FG % 1st Half: 5-10 50.0% 2nd half: 3-14 21.4% Game: 8-24 33.3% FT % 1st Half: 3-6 50.0% 2nd half: 3-11 27.3% Game: 6-17 35.2%

#### Duke 90 • 20-3, 7-3 ACC

|    |                   | Total  | 3-Ptr  |        | Re  | boun | ds . |    |    |    |    |     |     |     |
|----|-------------------|--------|--------|--------|-----|------|------|----|----|----|----|-----|-----|-----|
| ## | Player            | FG-FGA | FG-FGA | FT-FTA | Off | Def  | Tot  | PF | TP | Α  | TO | Blk | Stl | Min |
| 12 | Justise Winslow f | 6-11   | 1-2    | 6-8    | 4   | 7    | 11   | 2  | 19 | 4  | 3  | 2   | 0   | 31  |
| 21 | Amile Jefferson f | 2-3    | 0-0    | 3-6    | 1   | 4    | 5    | 3  | 7  | 0  | 2  | 0   | 0   | 20  |
| 15 | Jahlil Okafor c   | 9-11   | 0-0    | 2-2    | 4   | 6    | 10   | 3  | 20 | 0  | 3  | 1   | 2   | 23  |
| 02 | Quinn Cook g      | 3-8    | 2-3    | 0-0    | 0   | 1    | 1    | 3  | 8  | 5  | 0  | 0   | 1   | 36  |
| 05 | Tyus Jones g      | 3-4    | 2-3    | 4-6    | 0   | 5    | 5    | 1  | 12 | 7  | 0  | 0   | 1   | 34  |
| 03 | Grayson Allen     | 1-3    | 1-2    | 2-2    | 0   | 2    | 2    | 0  | 5  | 1  | 0  | 1   | 0   | 16  |
| 13 | Matt Jones        | 6-9    | 3-5    | 2-2    | 0   | 1    | 1    | 2  | 17 | 1  | 0  | 0   | 1   | 27  |
| 40 | Marshall Plumlee  | 1-2    | 0-0    | 0-0    | 1   | 2    | 3    | 4  | 2  | 0  | 1  | 1   | 0   | 11  |
| 42 | Sean Kelly        | 0-0    | 0-0    | 0-0    | 0   | 0    | 0    | 0  | 0  | 0  | 0  | 0   | 0   | 1   |
| 45 | Nick Pagliuca     | 0-0    | 0-0    | 0-0    | 0   | 0    | 0    | 0  | 0  | 0  | 0  | 0   | 0   | 1   |
|    | Team              |        |        |        | 2   | 0    | 2    |    |    |    |    |     |     |     |
|    | Totals            | 31-51  | 9-15   | 19-26  | 12  | 28   | 40   | 18 | 90 | 18 | 9  | 5   | 5   | 200 |

FG % 1st Half: 17-21 81.0% 2nd half: 14-30 46.7% Game: 31-51 60.8% 3FG % 1st Half: 7-8 87.5% 2nd half: 2-7 28.6% Game: 9-15 60.0% FT % 1st Half: 9-12 75.0% 2nd half: 10-14 71.4% Game: 19-26 73.1%

Officials: Tim Nestor, Mike Stuart, Sean Hull Technical fouls: Notre Dame-None. Duke-None. Attendance: 9314

Score by periods

 
 1st
 2nd
 Total

 24
 36
 60

 50
 40
 90
 Off 2nd Fast T/O Chance Break 12 21 2 12 14 11

Score tied - 1 time. Lead changed - 1 time

Largest lead - ND by 6 1st-18:155, DU by 35 2nd-05:37. Notes: The 3-point loss was Notre Dame's largest since a 3-point setback at Connecticut (10:1-y0 nd na. 11, 21, 299) and the most logsided during the Mike Brey era ... The 90 points allowed were the most since a 98-go loss at lows on Dec. 3, 2013 and the most ever in an ACC game ... Duke's 60.8 shooting operent from the field was the highest erb var have popenent this season. ... The Blue Devil's 81.0 perent in the first half was the highest ever by an Irish opponent during the Brey era ... Notre Dame fell to 5-2 when trailing at intermission. Duke's 90 first half points were the most allowed by the Irish since surrendering 2: in the first half against lows on Dec. 3, 2013. The lish fell for 92 all time under Mike Brey against teams ranked in the top-five of the Associate Pres youlf 12-st bits season). ... This marked the 24th meeting all-time between the two schools and Notre Dame's first trip to Duke since Ian. 26, 1994. ... The Irish fell to 9-7 all time at Duke ... Brey fell to 2-2 versus Duke at Notre Dame and 2-3 all time. ... Pat Connaighton made is 100 cronsectured and 100 hoverall. Dementrius Ackson creded double figures for the 28th time during his career ... Steve Vasturia netted double-figure scoring for a career-best third straight game and 36th time in his career.

#### #10/10 Notre Dame 88, Wake Forest 75 Game February 17, 2015 • Notre Dame, Ind. (Purcell Pavilion) #27

### Wake Forest 75 • 12-15, 4-10 ACC

|    |                             | Tota    | 3-Ptr      |        | Rel | oour | ıds |     |    |    |    |     |     |     |
|----|-----------------------------|---------|------------|--------|-----|------|-----|-----|----|----|----|-----|-----|-----|
| ## | Player                      | FG-FG   | A FG-FGA   | FT-FTA | Off | Def  | Tot | PF  | TP | Α  | TO | Blk | Stl | Min |
| 02 | Devin Thomas                | 10-1    | 7 0-0      | 6-6    | 4   | 7    | 11  | 2   | 26 | 1  | 3  | 0   | 0   | 27  |
| 11 | Greg McClinton              | 0-1     | 0-1        | 0-0    | 0   | 2    | 2   | 3   | 0  | 1  | 2  | 1   | 0   | 16  |
| 44 | Dinos Mitoglou              | 4-7     | 0-3        | 0-0    | 1   | 4    | 5   | 1   | 8  | 0  | 1  | 2   | 1   | 26  |
| 00 | Codi Miller-McIntyre        | 3-8     | 1-1        | 3-6    | 0   | 2    | 2   | 3   | 10 | 5  | 3  | 1   | 1   | 32  |
| 10 | Mitchell Wilbekin           | 1-5     | 1-3        | 0-0    | 1   | 5    | 6   | 1   | 3  | 2  | 1  | 0   | 0   | 30  |
| 01 | Madison Jones               | 2-4     | 0-1        | 2-3    | 1   | 1    | 2   | 3   | 6  | 4  | 2  | 0   | 3   | 20  |
| 13 | Darius Leonard              | 4-7     | 2-2        | 0-0    | 1   | 1    | 2   | 1   | 10 | 0  | 0  | 0   | 0   | 18  |
| 25 | Cornelius Hudson            | 3-12    | 2-7        | 0-0    | 0   | 2    | 2   | 2   | 8  | 3  | 1  | 0   | 1   | 25  |
| 33 | Aaron Rountree              | 2-2     | 0-0        | 0-0    | 3   | 0    | 3   | 2   | 4  | 1  | 1  | 0   | 0   | 6   |
|    | Team                        |         |            |        | 3   | 1    | 4   |     |    |    |    |     |     |     |
|    | Totals                      | 29-6    | 6-18       | 11-15  | 14  | 25   | 39  | 18  | 75 | 17 | 14 | 4   | 6   | 200 |
| FC | 0/ 1at Half: 14 31 4E 30/ 3 | المالة، | 15 22 46 ( |        |     | 00 6 |     | 00/ |    |    |    |     |     |     |

FG % 1st Half: 14-31 45.2% 2nd half: 15-32 46.9% Game: 29-63 46.0% 3FG % 1st Half: 4-10 40.0% 2nd half: 2-8 25.0% Game: 6-18 33.3% FT % 15 Half: 9-9 100.0 2nd half: 2-6 33.3% Game: 11-15 73.3%

Deadball Rebounds

## Notre Dame 88 • 23-4, 11-3 ACC

|    |                   | iotai  | J-F U  |        | . IVE | Jour | ius . |    |    |    |    |     |     |     |
|----|-------------------|--------|--------|--------|-------|------|-------|----|----|----|----|-----|-----|-----|
| ## | Player            | FG-FGA | FG-FGA | FT-FTA | Off   | Def  | Tot   | PF | TP | Α  | TO | Blk | Stl | Min |
| 30 | Zach Auguste      | 2-3    | 0-0    | 8-9    | 2     | 2    | 4     | 4  | 12 | 0  | 0  | 0   | 1   | 14  |
| 11 | Demetrius Jackson | 0-6    | 0-1    | 4-4    | 1     | 5    | 6     | 3  | 4  | 1  | 2  | 0   | 2   | 34  |
| 22 | Jerian Grant      | 7-15   | 2-5    | 8-8    | 0     | 3    | 3     | 1  | 24 | 10 | 3  | 0   | 5   | 40  |
| 24 | Pat Connaughton   | 4-12   | 3-8    | 2-2    | 0     | 4    | 4     | 0  | 13 | 2  | 1  | 2   | 0   | 30  |
| 32 | Steve Vasturia    | 4-8    | 4-6    | 0-0    | 1     | 2    | 3     | 3  | 12 | 1  | 0  | 0   | 0   | 37  |
| 01 | Austin Torres     | 2-4    | 0-0    | 1-1    | 3     | 3    | 6     | 2  | 5  | 0  | 0  | 0   | 2   | 13  |
| 03 | V.J. Beachem      | 4-10   | 2-6    | 0-0    | 1     | 2    | 3     | 0  | 10 | 1  | 1  | 0   | 2   | 19  |
| 35 | Bonzie Colson     | 2-4    | 0-0    | 4-4    | 1     | 1    | 2     | 3  | 8  | 0  | 0  | 3   | 0   | 13  |
|    | Team              |        |        |        | 3     | 1    | 4     |    |    |    | 1  |     |     |     |
|    | Totals            | 25-62  | 11-26  | 27-28  | 12    | 23   | 35    | 16 | 88 | 15 | 8  | 5   | 12  | 200 |

FG % 1st Half: 13-34 38.2% 2nd half: 12-28 42.9% Game: 25-62 40.3% 3FG % 1st Half: 5-13 38.5% 2nd half: 6-13 46.2% Game: 11-26 42.3% FT % 1st Half: 12-13 92.3% 2nd half: 15-15 100.0 Game: 27-28 96.2%

Officials: Brian Dorsey, James Breeding, Tony Greene Technical fouls: Wake Forest-None. Notre Dame-None. Attendance: 8421

| Score by periods | 1st | 2nd | Total |              | In          |
|------------------|-----|-----|-------|--------------|-------------|
| Wake Forest      | 41  | 34  | 75    | Points<br>WF | Paint<br>44 |
| Notre Dame       | 43  | 45  | 88    | ND ND        | 24          |
|                  |     |     |       |              |             |

Last FG - WF 2nd-00:34 ND 2nd-02:10 Largest lead - WF by 4 1st-03:38, ND by 19 2nd-11:43.

Off 2nd Fast T/O Chance Break Bench 7 16 2 28 21 11 4 23 Score tied - 9 times Lead changed - 15 times.

Notes: Notre Dame's 33-4 record is the best 3-2 pame start for an Irish team since the 1973-74 squad posted a 35-2 mark... The 11-3 mark in ACC play matches the program's best 14-2 pame start in conference action... The 8B points scored by the Irish were the most ever in an ACC contest and the fifth time this season. Notre Dame topic query best of the Irish start in conference play... The Irish had five players in double figures for the ininith meith is most and or more three-pointers for the ninth time owerall and fifth time in ACC play... Notre Dame made its final 24 fines throw attempts... The free throws made (27) and or more three-pointers for the ninth time overall and fifth time in ACC play... Notre Dame made its final 24 fines throw attempts... The free throws made (27) and percentage (6,6), where both season holds... Most Polames 6,6, fire throws preceding marked the first time the Irish shot pop percentage maked the first time the Irish shot pop percentage maked the first time the Irish shot pop percentage maked the first time the Irish shot pop percentage maked the first time the Irish shot pop percentage maked the first time the Irish shot pop percentage maked the Irish shot pop percentage maked the first time the Irish shot pop percentage maked the Irish shot pop the Irish shot pop the Irish shot pop the Irish shot pop with 15 maked are three point field goals and and to 17 grames and moved into at the Irish shot pop with 15 gare are three points and 600 assists.

#### #10/11 Notre Dame 60, Clemson 58 Game February 10, 2015 • Clemson, S.C. (Littlejohn Coliseum) #26

#### Notre Dame 60 • 22-4, 10-3 ACC

|    |                     | Total  | 3-Ptr  |        | Re  | boun | ıds |    |    |    |    |     |     |     |
|----|---------------------|--------|--------|--------|-----|------|-----|----|----|----|----|-----|-----|-----|
| ## | Player              | FG-FGA | FG-FGA | FT-FTA | Off | Def  | Tot | PF | TP | Α  | TO | Blk | Stl | Min |
| 24 | Pat Connaughton f   | 5-11   | 3-6    | 1-1    | 2   | 4    | 6   | 1  | 14 | 1  | 0  | 0   | 0   | 40  |
| 30 | Zach Auguste f      | 1-6    | 0-0    | 0-1    | 2   | 1    | 3   | 2  | 2  | 2  | 0  | 0   | 1   | 19  |
| 11 | Demetrius Jackson g | 4-7    | 1-1    | 2-3    | 2   | 4    | 6   | 2  | 11 | 1  | 2  | 0   | 0   | 35  |
| 22 | Jerian Grant g      | 7-14   | 1-3    | 7-7    | 0   | 2    | 2   | 1  | 22 | 5  | 1  | 1   | 3   | 40  |
| 32 | Steve Vasturia g    | 3-8    | 1-4    | 0-1    | 0   | 2    | 2   | 2  | 7  | 1  | 3  | 0   | 1   | 34  |
| 01 | Austin Torres       | 0-0    | 0-0    | 0-0    | 1   | 0    | 1   | 1  | 0  | 0  | 0  | 0   | 0   | 3   |
| 03 | V.J. Beachem        | 0-3    | 0-3    | 0-0    | 0   | 1    | 1   | 2  | 0  | 1  | 0  | 1   | 0   | 11  |
| 35 | Bonzie Colson       | 2-2    | 0-0    | 0-0    | 0   | 2    | 2   | 2  | 4  | 0  | 2  | 1   | 1   | 18  |
|    | Team                |        |        |        | 0   | 3    | 3   |    |    |    |    |     |     |     |
|    | Totals              | 22-51  | 6-17   | 10-13  | 7   | 19   | 26  | 13 | 60 | 11 | 8  | 3   | 6   | 200 |

FG % 1st Half: 11-25 44.0% 2nd half: 11-26 42.3% Game: 22-51 43.1% 3FG % 1st Half: 4-10 40.0% 2nd half: 2-7 28.6% Game: 6-17 35.3% FT % 1st Half: 3-4 75.0% 2nd half: 7-9 77.8% Game: 10-13 76.3%

### Clemson 58 • 14-10, 6-6 ACC

|    |                    |   | . Iotai | . J-FU |        |     | Jour | ius . |    |    |    |    |     |     |     |
|----|--------------------|---|---------|--------|--------|-----|------|-------|----|----|----|----|-----|-----|-----|
| ## | Player             |   | FG-FGA  | FG-FGA | FT-FTA | Off | Def  | Tot   | PF | TP | Α  | TO | Blk | Stl | Min |
| 05 | BLOSSOMGAME, Jaron | f | 7-13    | 1-3    | 2-2    | 4   | 10   | 14    | 1  | 17 | 2  | 2  | 1   | 3   | 36  |
| 15 | GRANTHAM, Donte    | f | 0-7     | 0-4    | 0-0    | 2   | 3    | 5     | 0  | 0  | 4  | 2  | 0   | 0   | 26  |
| 35 | NNOKO, Landry      | С | 3-4     | 0-0    | 0-0    | 0   | 3    | 3     | 4  | 6  | 0  | 1  | 1   | 0   | 20  |
| 12 | HALL, Rod          | g | 3-9     | 0-1    | 3-3    | 1   | 3    | 4     | 3  | 9  | 1  | 2  | 0   | 0   | 40  |
| 20 | ROPER, Jordan      | g | 1-8     | 0-2    | 0-0    | 1   | 0    | 1     | 2  | 2  | 2  | 1  | 0   | 0   | 17  |
| 01 | AJUKWA, Austin     |   | 2-4     | 1-2    | 0-0    | 2   | 1    | 3     | 2  | 5  | 0  | 0  | 1   | 0   | 15  |
| 21 | HARRISON, Damarcus |   | 6-8     | 3-5    | 0-0    | 0   | 2    | 2     | 2  | 15 | 2  | 2  | 0   | 2   | 25  |
| 33 | SMITH, Josh        |   | 0-0     | 0-0    | 0-0    | 0   | 1    | 1     | 1  | 0  | 0  | 0  | 0   | 0   | 12  |
| 50 | DJITTE, Sidy       |   | 2-3     | 0-0    | 0-0    | 1   | 2    | 3     | 1  | 4  | 0  | 1  | 1   | 0   | 9   |
|    | Team               |   |         |        |        | 2   | 0    | 2     |    |    |    |    |     |     |     |
|    | Totals             |   | 24-56   | 5-17   | 5-5    | 13  | 25   | 38    | 16 | 58 | 11 | 11 | 4   | 5   | 200 |
|    |                    |   |         |        |        |     |      |       |    |    |    |    |     |     |     |

Total 3-Dtr

FG % 1st Half: 14-30 46.7% 2nd half: 10-26 38.5% 3FG % 1st Half: 3-6 50.0% 2nd half: 2-11 18.2% FT % 1st Half: 0-0 0.0% 2nd half: 5-5 100.0

Officials: Mike Eades, Lamar Simpson, Tim Kelly Technical fouls: Notre Dame-None. Clemson-None. Attendance: 8965

| Score by periods | 1st | 2nd | Total |          | In       | Off      | 2nd      | Fast    |       |
|------------------|-----|-----|-------|----------|----------|----------|----------|---------|-------|
| Notre Dame       | 29  | 31  | 60    |          | aint 1   |          | Chance I | Break B | Bench |
| Clemson          | 31  | 27  | 58    | NE<br>CL | 24<br>24 | 18<br>11 | 10       | 2       | 24    |
|                  |     |     |       |          |          |          |          |         |       |

Last FG - ND 2nd-00:44, CU 2nd-00:36. Largest lead - ND by 4 1st-19:06, CU by 8 1st-10:02.

C

### #10/10 Notre Dame 87, Boston College 70 February 21, 2015 • Chestnut Hill, Mass. (Conte Forum) Game #28

# Notre Dame 87 • 24-4; 12-3 ACC

|    |                     | Total  | 3-Ptr  |        | Rei | ooun | as  |    |    |    |    |     |     |     |
|----|---------------------|--------|--------|--------|-----|------|-----|----|----|----|----|-----|-----|-----|
| ## | Player              | FG-FGA | FG-FGA | FT-FTA | Off | Def  | Tot | PF | TP | Α  | TO | Blk | Stl | Min |
| 24 | Pat Connaughton f   | 3-7    | 2-5    | 0-0    | 1   | 3    | 4   | 3  | 8  | 1  | 0  | 0   | 0   | 31  |
| 30 | Zach Auguste f      | 6-10   | 0-0    | 2-2    | 2   | 5    | 7   | 2  | 14 | 1  | 4  | 1   | 0   | 24  |
| 11 | Demetrius Jackson g | 5-6    | 1-2    | 4-4    | 0   | 1    | 1   | 2  | 15 | 3  | 0  | 0   | 1   | 35  |
| 22 | Jerian Grant g      | 5-7    | 0-1    | 0-0    | 2   | 3    | 5   | 1  | 10 | 11 | 2  | 1   | 1   | 37  |
| 32 | Steve Vasturia g    | 3-6    | 2-3    | 2-2    | 0   | 3    | 3   | 1  | 10 | 2  | 1  | 0   | 0   | 35  |
| 01 | Austin Torres       | 0-0    | 0-0    | 0-0    | 0   | 0    | 0   | 0  | 0  | 0  | 0  | 0   | 0   | 1   |
| 03 | V.J. Beachem        | 4-7    | 2-2    | 0-0    | 0   | 1    | 1   | 0  | 10 | 1  | 1  | 0   | 1   | 16  |
| 05 | Matt Farrell        | 0-0    | 0-0    | 2-2    | 0   | 0    | 0   | 0  | 2  | 0  | 0  | 0   | 1   | 2   |
| 15 | Eric Katenda        | 1-1    | 0-0    | 0-0    | 0   | 0    | 0   | 0  | 2  | 0  | 0  | 0   | 0   | 1   |
| 20 | Austin Burgett      | 0-0    | 0-0    | 0-0    | 0   | 0    | 0   | 0  | 0  | 0  | 1  | 0   | 0   | 2   |
| 23 | Martinas Geben      | 0-0    | 0-0    | 0-0    | 0   | 1    | 1   | 0  | 0  | 0  | 0  | 0   | 0   | 2   |
| 35 | Bonzie Colson       | 8-9    | 0-0    | 0-2    | 3   | 3    | 6   | 2  | 16 | 0  | 0  | 0   | 1   | 14  |
|    | Team                |        |        |        | 0   | 1    | 1   |    |    |    |    |     |     |     |
|    | Totals              | 35-53  | 7-13   | 10-12  | 8   | 21   | 29  | 11 | 87 | 19 | 9  | 2   | 5   | 200 |

FG % 1st Half: 17-29 58.6% 2nd half: 18-24 75.0% Game: 35-53 66.0% 3FG % 1st Half: 3-7 42.9% 2nd half: 4-6 66.7% Game: 7-13 53.8% FT % 1st Half: 0-2 0.0% 2nd half: 10-10 100.0 Game: 10-12 83.3%

### Boston College 70 • 9-17; 1-13 ACC

| ## | Player             | FG-FGA | FG-FGA | FT-FTA | Off | Def | Tot | PF | TP | Α  | TO | Blk | Stl | Min |
|----|--------------------|--------|--------|--------|-----|-----|-----|----|----|----|----|-----|-----|-----|
| 00 | Garland Owens f    | 1-2    | 0-0    | 0-0    | 0   | 1   | 1   | 2  | 2  | 1  | 3  | 0   | 0   | 20  |
| 22 | Aaron Brown f      | 9-21   | 1-6    | 3-4    | 2   | 0   | 2   | 2  | 22 | 3  | 2  | 0   | 1   | 38  |
| 21 | Olivier Hanlan g   | 7-13   | 4-5    | 1-2    | 1   | 1   | 2   | 1  | 19 | 4  | 0  | 0   | 0   | 38  |
| 24 | Dennis Clifford g  | 7-10   | 0-1    | 3-3    | 3   | 3   | 6   | 2  | 17 | 4  | 0  | 0   | 0   | 33  |
| 33 | Patrick Heckmann g | 2-4    | 1-3    | 0-0    | 0   | 1   | 1   | 2  | 5  | 1  | 1  | 0   | 1   | 29  |
| 01 | Dimitri Batten     | 2-5    | 1-4    | 0-0    | 0   | 1   | 1   | 2  | 5  | 1  | 1  | 1   | 1   | 21  |
| 04 | Eddie Odio         | 0-2    | 0-1    | 0-0    | 1   | 2   | 3   | 0  | 0  | 1  | 0  | 0   | 0   | 12  |
| 10 | Steve Perpiglia    | 0-0    | 0-0    | 0-0    | 0   | 0   | 0   | 0  | 0  | 0  | 1  | 0   | 1   | 2   |
| 13 | John Cain Carney   | 0-0    | 0-0    | 0-0    | 0   | 2   | 2   | 2  | 0  | 0  | 1  | 0   | 0   | 4   |
| 23 | Alex Dragicevich   | 0-0    | 0-0    | 0-0    | 0   | 0   | 0   | 0  | 0  | 0  | 0  | 1   | 1   | 3   |
|    | Team               |        |        |        | 2   | 0   | 2   |    |    |    |    |     |     |     |
|    | Totals             | 28-57  | 7-20   | 7-9    | 9   | 11  | 20  | 13 | 70 | 15 | 9  | 2   | - 5 | 200 |

FG % 1st Half: 14-31 45.2% 2nd half: 14-26 53.8% Game: 28-57 49.1% 3FG % 1st Half: 4-13 30.8% 2nd half: 3-7 42.9% Game: 7-20 35.0% FT% 1st Half: 0-1 0.0% 2nd half: 7-8 87.5% Game: 7-9 77.8%

Officials: Bill Covington Jr., Ron Tyburski, Ed Corbett Technical fouls: Notre Dame-None. Boston College-None Attendance: 8366

| Score by periods | 1st | 2nd | Total |          | In       | Off | 2nd    | Fast  |         |
|------------------|-----|-----|-------|----------|----------|-----|--------|-------|---------|
| Notre Dame       | 37  | 50  | 87    | Points   | Paint    | T/O | Chance | Break | Beno    |
| Boston College   | 32  | 38  | 70    | ND<br>BC | 48<br>28 | 11  | 12     | 2     | 30<br>5 |
|                  | •   |     |       |          |          |     |        |       |         |

Last FG - ND 2nd-00:39, BC 2nd-01:42. Largest lead - ND by 21 2nd-04:14, BC by 2 1st-18:29.





## Game #29

## Syracuse 65, #9/8 Notre Dame 60 February 24, 2015 • Notre Dame, Ind. (Purcell Pavilion)

Dehounde

### Syracuse 65 • 18-10, 9-6 ACC

|    |                  |   | Total  | 3-Ptr  |        | Rel | oour | ids |    |    |    |    |     |     |     |
|----|------------------|---|--------|--------|--------|-----|------|-----|----|----|----|----|-----|-----|-----|
| ## | Player           |   | FG-FGA | FG-FGA | FT-FTA | Off | Def  | Tot | PF | TP | Α  | TO | Blk | Stl | Min |
| 00 | Michael Gbinije  | f | 3-9    | 1-3    | 5-6    | 1   | 4    | 5   | 1  | 12 | 2  | 4  | 1   | 6   | 37  |
| 21 | Tyler Roberson   | f | 0-4    | 0-0    | 1-2    | 0   | 3    | 3   | 3  | 1  | 3  | 0  | 0   | 0   | 15  |
| 25 | Rakeem Christmas | f | 5-14   | 0-0    | 4-5    | 5   | 7    | 12  | 5  | 14 | 1  | 6  | 2   | 1   | 28  |
| 10 | Trevor Cooney    | g | 5-11   | 1-6    | 0-0    | 0   | 3    | 3   | 3  | 11 | 2  | 0  | 0   | 1   | 31  |
| 14 | Kaleb Joseph     | g | 0-2    | 0-1    | 2-4    | 1   | 3    | 4   | 1  | 2  | 2  | 0  | 0   | 1   | 21  |
| 02 | B.J. Johnson     |   | 7-13   | 2-6    | 3-3    | 2   | 4    | 6   | 0  | 19 | 0  | 2  | 0   | 1   | 29  |
| 04 | Ron Patterson    |   | 3-4    | 0-0    | 0-0    | 0   | 1    | 1   | 4  | 6  | 1  | 1  | 0   | 1   | 27  |
| 35 | Chinoso Obokoh   |   | 0-0    | 0-0    | 0-2    | 1   | 2    | 3   | 2  | 0  | 0  | 0  | 0   | 0   | 12  |
|    | Team             |   |        |        |        | 0   | 2    | 2   |    |    |    |    |     |     |     |
|    | Totals           |   | 23-57  | 4-16   | 15-22  | 10  | 29   | 39  | 19 | 65 | 11 | 13 | 3   | 11  | 200 |

#### Notre Dame 60 • 24-5, 12-4 ACC Total 3-Dtr

|    |                   | . 10  | Lai | , 3-rti , Reboullus , |        |     |     |     |    |    |    |    |     |     |     |
|----|-------------------|-------|-----|-----------------------|--------|-----|-----|-----|----|----|----|----|-----|-----|-----|
| ## | Player            | FG-F  | FGA | FG-FGA                | FT-FTA | Off | Def | Tot | PF | TP | Α  | TO | Blk | Stl | Min |
| 30 | Zach Auguste      | 5-    | -7  | 0-0                   | 0-1    | 2   | 4   | 6   | 2  | 10 | 0  | 2  | 0   | 1   | 27  |
| 11 | Demetrius Jackson | ] 1-  | -5  | 0-2                   | 0-2    | 1   | 3   | 4   | 3  | 2  | 1  | 2  | 0   | 0   | 26  |
| 22 | Jerian Grant      | ] 2-  | .9  | 0-6                   | 9-12   | 1   | 0   | 1   | 3  | 13 | 9  | 3  | 0   | 0   | 40  |
| 24 | Pat Connaughton   | j 3-  | .9  | 3-7                   | 4-4    | 1   | 14  | 15  | 3  | 13 | 0  | 0  | 1   | 1   | 40  |
| 32 | Steve Vasturia    | j 2-: | 10  | 0-6                   | 2-2    | 0   | 1   | 1   | 4  | 6  | 1  | 3  | 0   | 4   | 39  |
| 03 | V.J. Beachem      | 0-    | 1   | 0-1                   | 0-0    | 0   | 1   | 1   | 0  | 0  | 0  | 3  | 0   | 0   | 9   |
| 35 | Bonzie Colson     | 4-    | -8  | 0-0                   | 8-9    | 1   | 4   | 5   | 2  | 16 | 0  | 1  | 1   | 3   | 19  |
|    | Team              |       |     |                       |        | 0   | 2   | 2   |    |    |    |    |     |     |     |
|    | Totals            | 17-   | 49  | 3-22                  | 23-30  | 6   | 29  | 35  | 17 | 60 | 11 | 14 | 2   | q   | 200 |

FG % 1st Half: 5-24 20.8% 2nd half: 12-25 48.0% Game: 17-49 34.7% 3FG % 1st Half: 2-13 15.4% 2nd half: 1-9 11.1% Game: 3-22 13.6% FT % 1st Half: 10-12 83.3% 2nd half: 13-18 72.2% Game: 23-30 76.7%

Officials: Mike Eades, Michael Roberts, Tim Clougherty Technical fouls: Syracuse-None. Notre Dame-None. Attendance: 9149

| Score by periods | 1st | 2nd | Total |
|------------------|-----|-----|-------|
| Syracuse         | 27  | 38  | 65    |
| Notre Dame       | 22  | 38  | 60    |

Points SU ND

Last FG - SU 2nd-00:30, ND 2nd-00:44. Largest lead - SU by 10 1st-02:59, ND by 2 1st-15:46.

Notes: Note Dame fell to 7-3 in games decided by five points or less (6-2 in ACC play)... Notre Dame's 34,7 shooting percent was the see-second-lowest for the Irish this season... The three three pointers made by the Irish were the fewest since making two against Wake Forest on Jan. 25, 2014... Notre Dame's 17 field goals marked a season low and were the fewest server for the Irish in an ACC contest... The 22 first-half points were the lowest scoring output for a Notre Dame's 17 field goals marked a season... Syructe won its third straight in the series and leads the series 23-g... 2ach Auguste registered of boulhe figures for the 337 grid time in his career... Bonzie Colson scored a career high 16 points for the second consecutive game and he has netted double figures in three contests (all in ACC play)... Colsons eight free throws made (on nine attempts) were a career best... Pat Connaughtion registered at earn-best eighth double double this season and 15th of his career... His 15 rebounds were a personal best... The 15 boards were the most for an Irish player since Garrick Sherman hauled down 18 against North Carolina State on Jan 7, 2014... Connaughtion has made a three-point field goal in 13 crossecutive games ... Jerian Grant scored in double figures for a team-best 26th time and 91 times during his career ... Steve Vasturia tied a career high with four steals.

## Game #31

## #12/11 Notre Dame 81, Clemson 67 March 7, 2015 • Notre Dame, Ind. (Purcell Pavilion)

### Clemson 67 • 16-14, 8-10 ACC

|    |                    |   | Total  | 3-Ptr  | Rebounds |     |     |     |    |    |    |    |     |     |     |
|----|--------------------|---|--------|--------|----------|-----|-----|-----|----|----|----|----|-----|-----|-----|
| ## | Player             |   | FG-FGA | FG-FGA | FT-FTA   | Off | Def | Tot | PF | TP | Α  | TO | Blk | Stl | Min |
| 05 | BLOSSOMGAME, Jaron | f | 9-12   | 1-1    | 3-5      | 2   | 8   | 10  | 1  | 22 | 3  | 2  | 0   | 0   | 34  |
| 15 | GRANTHAM, Donte    | f | 1-6    | 1-4    | 1-2      | 1   | 1   | 2   | 0  | 4  | 4  | 1  | 1   | 0   | 25  |
| 35 | NNOKO, Landry      | С | 7-12   | 0-0    | 5-5      | 7   | 2   | 9   | 3  | 19 | 2  | 0  | 1   | 0   | 30  |
| 12 | HALL, Rod          | g | 2-3    | 0-1    | 0-0      | 0   | 3   | 3   | 2  | 4  | 2  | 0  | 0   | 0   | 17  |
| 21 | HARRISON, Damarcus | g | 0-2    | 0-1    | 0-0      | 0   | 2   | 2   | 1  | 0  | 2  | 1  | 0   | 0   | 12  |
| 00 | ROOKS, Patrick     |   | 0-0    | 0-0    | 0-0      | 0   | 2   | 2   | 0  | 0  | 1  | 0  | 0   | 1   | 2   |
| 01 | AJUKWA, Austin     |   | 2-7    | 0-1    | 2-2      | 3   | 0   | 3   | 2  | 6  | 0  | 2  | 0   | 1   | 22  |
| 10 | DeVOE, Gabe        |   | 1-6    | 1-3    | 0-0      | 1   | 0   | 1   | 3  | 3  | 4  | 1  | 0   | 0   | 18  |
| 20 | ROPER, Jordan      |   | 2-9    | 1-5    | 0-0      | 0   | 2   | 2   | 0  | 5  | 0  | 2  | 0   | 0   | 30  |
| 33 | SMITH, Josh        |   | 0-1    | 0-0    | 0-0      | 1   | 1   | 2   | 0  | 0  | 0  | 0  | 0   | 0   | 2   |
| 44 | McGILLAN, Riley    |   | 0-2    | 0-2    | 0-0      | 1   | 0   | 1   | 0  | 0  | 0  | 0  | 0   | 0   | 1   |
| 50 | DJITTE, Sidy       |   | 2-4    | 0-0    | 0-1      | 3   | 0   | 3   | 2  | 4  | 0  | 0  | 0   | 0   | 7   |
|    | Team               |   |        |        |          | 1   | 0   | 1   |    |    |    |    |     |     |     |
|    | Totals             |   | 26-64  | 4-18   | 11-15    | 20  | 21  | 41  | 14 | 67 | 18 | 9  | 2   | 2   | 200 |

FG % 1st Half: 15-30 50.0% 2nd half: 11-34 32.4% Game: 26-64 40.6% 3FG % 1st Half: 1-6 16.7% 2nd half: 3-12 25.0% Game: 4-18 22.2% FT % 1st Half: 0-1 0.0% 2nd half: 11-14 78.6% Game: 11-15 73.3%

## Notre Dame 81 • 26-5, 14-4 ACC

| ## | Player            | FG-FGA | FG-FGA | FT-FTA | Off | Def | Tot | PF | TP | Α  | TO | Blk | Stl | Min |
|----|-------------------|--------|--------|--------|-----|-----|-----|----|----|----|----|-----|-----|-----|
| 30 | Zach Auguste      | 9-13   | 0-0    | 1-1    | 2   | 2   | 4   | 2  | 19 | 3  | 1  | 1   | 2   | 29  |
| 11 | Demetrius Jackson | 4-8    | 2-5    | 4-5    | 2   | 3   | 5   | 3  | 14 | 1  | 1  | 0   | 2   | 31  |
| 22 | Jerian Grant      | 6-11   | 1-5    | 6-8    | 1   | 4   | 5   | 3  | 19 | 8  | 1  | 0   | 2   | 37  |
| 24 | Pat Connaughton   | 3-8    | 1-6    | 0-0    | 0   | 4   | 4   | 2  | 7  | 2  | 0  | 1   | 0   | 34  |
| 32 | Steve Vasturia    | 4-6    | 2-2    | 2-2    | 0   | 1   | 1   | 3  | 12 | 1  | 0  | 0   | 1   | 28  |
| 01 | Austin Torres     | 0-0    | 0-0    | 0-0    | 0   | 1   | 1   | 0  | 0  | 0  | 0  | 0   | 0   | 2   |
| 03 | V.J. Beachem      | 2-5    | 1-3    | 1-2    | 0   | 1   | 1   | 1  | 6  | 2  | 1  | 0   | 0   | 18  |
| 05 | Matt Farrell      | 0-1    | 0-0    | 0-0    | 0   | 0   | 0   | 0  | 0  | 0  | 0  | 0   | 0   | 2   |
| 15 | Eric Katenda      | 0-1    | 0-0    | 0-0    | 0   | 0   | 0   | 0  | 0  | 0  | 0  | 0   | 0   | 1   |
| 20 | Austin Burgett    | 0-0    | 0-0    | 0-0    | 0   | 0   | 0   | 0  | 0  | 0  | 0  | 0   | 0   | 1   |
| 23 | Martinas Geben    | 0-0    | 0-0    | 0-0    | 0   | 0   | 0   | 0  | 0  | 0  | 0  | 0   | 0   | 1   |
| 35 | Bonzie Colson     | 2-2    | 0-0    | 0-0    | 1   | 4   | 5   | 1  | 4  | 3  | 0  | 0   | 0   | 16  |
|    | Team              |        |        |        | 1   | 1   | 2   |    |    |    |    |     |     |     |
|    | Totals            | 30-55  | 7-21   | 14-18  | 7   | 21  | 28  | 15 | 81 | 20 | 4  | 2   | 7   | 200 |

FG % 1st Half: 14-29 48.3% 2nd half: 16-26 61.5% Game: 30-55 54.5% 3FG % 1st Half: 3-11 27.3% 2nd half: 4-10 40.0% Game: 7-21 33.3% FT % 1st Half: 7-9 77.8% Znd half: 7-9 77.8% Game: 14-18 77.8%

Officials: Bill Covington, Jr., Clarence Armstrong, Earl Walton Technical fouls: Clemson-None. Notre Dame-None. Attendance: 9149

Score by periods 
 1st
 2nd
 Total

 31
 36
 67

 38
 43
 81

Last EG - CJI 2nd-00:49, ND 2nd-02:12.

Last GG - CJI 2nd-00:49, ND 2nd-02:12.

Score tied - 4 times.

Lead changed - O times.

Notes. Note Dame fished the regular season 26-5 overall and 14-4 in ACC play ... The 26 wins are teld for the third-most in program history ... The 14-4 ACC mark matches Note Dame's top conference record (firsh were 14-4 in Big East 200-708 and 2010-11)... The 26 regular-season wins are the most for the program since the good-ops quad word and 15-4 in Big East 200-708 and 2010-11... The 26 regular-season wins are the most for the program since the 208-0s ops quad wong 3(3-27)... The 16 histon evertailed in the game ... It marked the third time this season Noter Dame's four tumovers matched a season low and were the fewest ever for the Irish in an ACC game and the fourth time this season with 2nd but the this season with 2nd time this season with 2nd but the this season that the season with 2nd but the this season that the season with 2nd but the this season that the season with 2nd but the this season that the season the 2nd but the this season that the season the 2nd but the 3nd but the 13nd but the 3nd but the 13nd but the 3nd but the 3nd

## Game #30

## #12/11 Notre Dame 71, #16/14 Louisville 59 March 4, 2015 • Louisville, Ky. (KFC Yum! Center)

#### Notre Dame 71 • 25-5, 13-4 ACC

|    |                     | Total  | 3-Ptr  | Rebounds |     |     |     |    |    |    |    |     |     |     |
|----|---------------------|--------|--------|----------|-----|-----|-----|----|----|----|----|-----|-----|-----|
| ## | Player              | FG-FGA | FG-FGA | FT-FTA   | Off | Def | Tot | PF | TP | Α  | TO | Blk | Stl | Min |
| 24 | Pat Connaughton f   | 2-7    | 1-5    | 0-0      | 0   | 6   | 6   | 3  | 5  | 1  | 1  | 0   | 0   | 34  |
| 30 | Zach Auguste f      | 1-2    | 0-0    | 0-0      | 1   | 2   | 3   | 4  | 2  | 1  | 1  | 0   | 1   | 18  |
| 11 | Demetrius Jackson g | 6-11   | 2-5    | 7-7      | 0   | 5   | 5   | 1  | 21 | 3  | 2  | 0   | 4   | 37  |
| 22 | Jerian Grant g      | 4-10   | 1-3    | 3-6      | 0   | 1   | 1   | 3  | 12 | 7  | 5  | 0   | 2   | 39  |
| 32 | Steve Vasturia g    | 2-4    | 1-2    | 5-5      | 0   | 1   | 1   | 3  | 10 | 0  | 0  | 0   | 0   | 31  |
| 01 | Austin Torres       | 1-1    | 0-0    | 0-0      | 0   | 0   | 0   | 0  | 2  | 0  | 0  | 0   | 0   | 3   |
| 03 | V.J. Beachem        | 0-1    | 0-1    | 2-2      | 0   | 1   | 1   | 1  | 2  | 0  | 0  | 0   | 0   | 12  |
| 35 | Bonzie Colson       | 7-7    | 0-0    | 3-5      | 2   | 7   | 9   | 1  | 17 | 0  | 2  | 1   | 1   | 26  |
|    | Team                |        |        |          | 0   | 0   | 0   |    |    |    |    |     |     |     |
|    | Totals              | 23-43  | 5-16   | 20-25    | 3   | 23  | 26  | 16 | 71 | 12 | 11 | 1   | 8   | 200 |

FG % 1st Half: 14-24 58.3% 2nd half: 9-19 47.4% Game: 23-43 53.5% 3FG % 1st Half: 4-9 44.4% 2nd half: 1-7 14.3% Game: 5-16 31.3% FT % 1st Half: 10-11 90.9% 2nd half: 10-14 71.4% Game: 20-25 80.2%

#### Louisville 59 • 23-7, 11-6 ACC Total 3-Ptr

|    |                   |   | 1 Ocui |        |        | 1100 | Journ | ius . |    |    |    |    |     |     |     |
|----|-------------------|---|--------|--------|--------|------|-------|-------|----|----|----|----|-----|-----|-----|
| ## | Player            |   | FG-FGA | FG-FGA | FT-FTA | Off  | Def   | Tot   | PF | TP | Α  | TO | Blk | Stl | Min |
| 24 | HARRELL, Montrezl | f | 8-12   | 0-0    | 7-12   | 5    | 7     | 12    | 2  | 23 | 2  | 0  | 1   | 0   | 40  |
| 25 | BLACKSHEAR, Wayne | f | 4-10   | 2-7    | 1-2    | 1    | 4     | 5     | 0  | 11 | 0  | 2  | 0   | 1   | 39  |
| 32 | ONUAKU, Chinanu   | С | 3-4    | 0-0    | 0-0    | 2    | 0     | 2     | 4  | 6  | 0  | 2  | 0   | 2   | 19  |
| 00 | ROZIER, Terry     | g | 4-15   | 0-4    | 3-4    | 2    | 2     | 4     | 2  | 11 | 5  | 3  | 0   | 2   | 38  |
| 02 | SNIDER, Quentin   | g | 2-6    | 2-5    | 0-0    | 0    | 5     | 5     | 0  | 6  | 2  | 4  | 0   | 1   | 30  |
| 01 | GILL, Anton       |   | 0-2    | 0-1    | 0-0    | 0    | 0     | 0     | 2  | 0  | 1  | 0  | 0   | 0   | 12  |
| 12 | MATHIANG, Mangok  |   | 0-0    | 0-0    | 0-0    | 0    | 0     | 0     | 5  | 0  | 0  | 1  | 0   | 0   | 4   |
| 14 | MAHMOUD, Anas     |   | 1-3    | 0-0    | 0-0    | 0    | 0     | 0     | 2  | 2  | 1  | 0  | 1   | 1   | 15  |
| 21 | AARON, Shaqquan   |   | 0-0    | 0-0    | 0-0    | 0    | 0     | 0     | 0  | 0  | 0  | 0  | 0   | 0   | 1   |
| 23 | LEVITCH, David    |   | 0-0    | 0-0    | 0-0    | 0    | 0     | 0     | 1  | 0  | 0  | 0  | 0   | 0   | 2   |
|    | Team              |   |        |        |        | 0    | 1     | 1     |    |    |    |    |     |     |     |
|    | Totals            |   | 22-52  | 4-17   | 11-18  | 10   | 19    | 29    | 18 | 59 | 11 | 12 | 2   | 7   | 200 |
|    |                   |   |        |        |        |      |       |       |    |    |    |    |     |     |     |

FG % 1st Half: 12-25 48.0% 2nd half: 10-27 37.0% Game: 22-52 42.3% 3FG % 1st Half: 2-6 33.3% 2nd half: 2-11 18.2% Game: 4-17 23.5% FT % 1st Half: 5-8 62.5% 2nd half: 6-10 60.0% Game: 11-18 61.1% Deadball Rebounds 4,1

Officials: Jamie Luckie, Brian Dorsey, Michael Stephens Technical fouls: Notre Dame-None. Louisville-None. Attendance: 21024

| Score by periods | 1st | 2nd | Total |
|------------------|-----|-----|-------|
| Notre Dame       | 42  | 29  | 71    |
| Louisville       | 31  | 28  | 59    |

Score tied - 2 times. Lead changed - 3 times.

Largest lead - ND by 12 2nd-00:20, LOU by 6 1st-18:12.

Lead Changed - 3 times.

Notes: The Irish improved to 50 this season following a loss ... It marked this sixth time in school history (four under Mike Brey) that Irish teams have 25-plus games ... Notre Dame \$3.34, conference record marks the third time an Irish team has won at least 33 conference games ... Notre Dame finished y-2 on the road this season in ACC play — the most wins ever for an Irish team on the road in conference play in program history ... Notre Dame improved to 24-yersus ranked opponents ... The win over the No. 3614 ranked Carfolials was the highest-ranked opponent Notre Dame has defeated on the road since a 6y-65 double-overtime victory at No.2611 Louisville on Jan. 7, 2012. ... The Irish shots better than 50.0 percent from the field for the 19th time this season and seventh in ACC play... Notre Dame improved to 25-ye when leidang at halffilme ... This marked the 337 meeting between the two schools and first sta ACC foes ... The Dame trails in the Series 33-20 ... The win marked the second for the Irish at the KFC yund Center in the three games they have played there ... Notre Dame is 3-20 all time when facing the cardinals in Louisville... Bonaice Colosion's 17 points and nine rebounds were both career bests and he also played a career-high 3 forminutes ... Colson scored in double figures for the third straight game and fourth time in ACC play... Pat Connaughton extended his streak to at least one three-pointer in a game to 20 consecutive contests ... Dementins Jackson's 21-points marked the third time this season and in his career that he scored 20-plus points in a game ... The 21 points marked the most ever for Jackson in an ACC game.



## 2014-15 Notre Dame Men's Basketball Notre Dame Combined Team Statistics (as of Mar 07, 2015) All games

| RECORD:        | OVERALL | HOME | AWAY | NEUTRAL |
|----------------|---------|------|------|---------|
| ALL GAMES      | 26-5    | 17-2 | 7-2  | 2-1     |
| CONFERENCE     | 14-4    | 7-2  | 7-2  | 0-0     |
| NON-CONFERENCE | 12-1    | 10-0 | 0-0  | 2-1     |

|    |                                     | Total 3-Point F-Throw Rebo |       | Rebou       | ınds      |      |         |      |                      |      |                     |        |            |      |     |   |         |     |               |     |         |             |
|----|-------------------------------------|----------------------------|-------|-------------|-----------|------|---------|------|----------------------|------|---------------------|--------|------------|------|-----|---|---------|-----|---------------|-----|---------|-------------|
| ## | Player                              | gp-gs                      | min   | avg         | fg-fga    | fg%  | 3fg-fga | 3fg% | ft-fta               | ft%  | off                 | def    | tot        | avg  | pf  |   | а       | to  | blk           | stl | pts     | avg         |
| 22 | Jerian Grant                        | 31-31                      | 1131  | 36.5        | 175-354   | .494 | 45-136  | .331 | 126-167              | .754 | 9                   | 81     | 90         | 2.9  | 58  | 1 | 207     | 64  | 17            | 56  | 521     | 16.8        |
| 24 | Pat Connaughton                     | 31-31                      | 1078  | 34.8        | 136-294   | .463 | 80-186  | .430 | 40-52                | .769 | 34                  | 207    | 241        | 7.8  | 59  | 1 | 46      | 33  | 26            | 20  | 392     | 12.6        |
| 11 | Demetrius Jackson                   | 31-31                      | 1046  | 33.7        | 136-271   | .502 | 45-106  | .425 | 71-95                | .747 | 38                  | 79     | 117        | 3.8  | 57  | 0 | 87      | 46  | 8             | 50  | 388     | 12.5        |
| 30 | Zach Auguste                        | 30-29                      | 697   | 23.2        | 150-244   | .615 | 0-0     | .000 | 74-114               | .649 | 62                  | 116    | 178        | 5.9  | 71  | 1 | 24      | 50  | 19            | 19  | 374     | 12.5        |
| 32 | Steve Vasturia                      | 31-31                      | 978   | 31.5        | 102-212   | .481 | 47-118  | .398 | 39-46                | .848 | 16                  | 77     | 93         | 3.0  | 65  | 1 | 54      | 35  | 5             | 29  | 290     | 9.4         |
| 03 | V.J. Beachem                        | 26-0                       |       |             | 62-137    | .453 | 40-96   | .417 | 18-25                | .720 | 9                   | 32     | 41         | 1.6  | 26  | 0 | 13      | 13  | 7             | 8   | 182     | 7.0         |
| 35 | Bonzie Colson                       | 25-1                       |       | 12.1        | 55-86     | .640 | 1-7     | .143 | 34-48                | .708 | 23                  | 49     | 72         | 2.9  | 29  | 0 | 12      | 9   | 16            | 16  | 145     | 5.8         |
| 01 | Austin Torres                       | 25-0                       | 186   | 7.4         |           | .676 | 0-0     | .000 | 7-10                 | .700 | 17                  | 27     | 44         | 1.8  | 20  | 0 | 3       | 6   | 0             | 3   | 53      | 2.1         |
| 20 | Austin Burgett                      | 20-0                       | 139   | 7.0         | 15-27     | .556 | 1-11    | .091 | 3-6                  | .500 | 7                   | 21     | 28         | 1.4  | 21  | 1 | 7       | 7   | 1             | 6   | 34      | 1.7         |
| 23 | Martinas Geben                      | 22-1                       | 194   | 8.8         | 11-20     | .550 | 0-0     | .000 | 14-20                | .700 | 9                   | 26     | 35         | 1.6  | 23  | 1 | 9       | 13  | 8             | 1   | 36      | 1.6         |
| 05 | Matt Farrell                        | 15-0                       | 62    | 4.1         | 3-13      | .231 | 1-6     | .167 | 7-8                  | .875 | 0                   | 6      | 6          | 0.4  | 3   | 0 | 7       | 3   | 0             | 2   | 14      | 0.9         |
|    | Eric Katenda                        | 15-0                       | 32    |             | 4-17      | .235 | 0-0     | .000 | 5-9                  | .556 | 1                   | 6      | 7          | 0.4  | 3   | 0 | 1       | 1   | 1             | 1   | 13      | 0.9         |
| 15 |                                     |                            |       |             |           | .333 |         |      |                      |      | 1                   |        |            | 0.3  |     |   | 0       | 1   | 0             | 0   | 4       | 0.9         |
| 21 | Matt Gregory                        | 11-0                       | 21    | 1.9         | 1-3       | .333 | 0-0     | .000 | 2-4                  | .500 |                     | 2      | 3          | 0.3  | 0   | 0 | U       | •   | U             | U   | 4       | 0.4         |
|    | Team                                | 0.1                        |       |             | 070 4740  | F10  | 0/0///  | 200  | 440.704              | 700  | 38                  | 37     | 75         | 22.0 | 405 |   | 470     | 3   |               |     | 0.4.4.4 | 70.0        |
|    | Total                               | 31                         | 6300  |             | 873-1712  |      | 260-666 |      | 440-604              | .728 | 264                 |        | 1030       |      |     | 6 | 470     | 284 |               |     |         | 78.9        |
|    | Opponents                           | 31                         | 6300  |             | 765-1803  | .424 | 198-586 | .338 | 295-417              | .707 | 346                 | 668    | 1014       | 32.7 | 516 | - | 390     | 351 | /1            | 155 | 2023    | 65.3        |
|    | *** 0.1 * 1.0 1.0 0                 |                            |       | NID         | 0.0       | Б.   |         |      | Б.,                  | •    |                     |        |            |      |     |   |         |     | _             |     |         |             |
|    | AM STATISTICS                       |                            |       | ND<br>446   | OP<br>201 |      |         |      | Date                 |      | ppone               |        |            |      |     |   |         |     | Scor          |     |         | Att.        |
|    | ORING                               |                            |       | 446<br>78.9 | 202<br>65 |      |         |      | 11-14-14             |      | INGH/               | AMTO   | N          |      |     |   | W       |     | 82-3          |     |         | 360         |
|    | oints per game<br>coring margin     |                            |       | 3.6         | 00        | .3   |         |      | 11-16-14             |      | avy<br>Oppin        | LCTA   | TE         |      |     |   | W       |     | 92-5          |     |         | 049         |
|    | ELD GOALS-ATT                       |                            | 873-1 |             | 765-180   | 13   |         | 1    | 11-19-14<br>11-22-14 | _    | OPPIII<br>S UMa:    |        | IE         |      |     |   | W       |     | 104-6<br>81-6 |     |         | 343<br>815  |
|    | ield goal pct                       |                            |       | 510         | .42       |      |         |      | 11-22-14             |      | s Oivia:<br>s Provi |        | 7          |      |     |   | VV<br>L |     | 74-7          |     |         | 513         |
|    | POINT FG-ATT                        |                            | 260-  |             | 198-58    |      |         |      | 11-25-14             |      | RAME                |        |            | F    |     |   | W       |     | 81-5          |     |         | 485         |
|    | point FG pct                        |                            |       | 390         | .33       |      |         |      | 11-29-14             |      | HICAC               |        |            | _    |     |   | W       |     | 90-4          |     |         | 381         |
|    | pt FG made per game                 |                            |       | 8.4         | 6         |      |         |      | 12-3-14              |      | ICHIG               |        |            |      |     |   | Wo      |     | 79-7          |     |         | 149         |
|    | EE THROWS-ATT                       |                            | 440-  | 604         | 295-41    | 7    |         |      | 12-6-14              |      | AIRLE               |        |            | ISON |     |   | W       |     | 75-5          |     |         | 991         |
| Fi | ree throw pct                       |                            |       | 728         | .70       | )7   |         |      | 12-9-14              |      | OUNT                |        |            |      |     |   | W       |     | 93-6          |     |         | 647         |
| F- | Throws made per game                |                            |       | 4.2         | 9         |      |         | *    | 12-13-14             |      | LORID               |        |            |      |     |   | W       |     | 83-6          |     |         | 691         |
|    | BOUNDS                              |                            |       | 030         | 101       |      |         | #    | 12-20-14             | VS   | s Purd              | ue     |            |      |     |   | W       |     | 94-6          | 3   | 14      | 753         |
|    | ebounds per game                    |                            |       | 33.2        | 32        | .7   |         |      | 12-22-14             |      | ORTH                |        | LLINC      | OIS  |     |   | W       |     | 91-6          |     |         | 471         |
|    | ebounding margin                    |                            |       | -0.5        | 0.0       | -    |         |      | 12-30-14             |      | ARTF                |        |            |      |     |   | W       |     | 87-6          |     |         | 803         |
|    | SISTS                               |                            |       | 470         | 39        |      |         |      | 1-3-15               |      | EORG                |        |            |      |     |   | Wo      |     | 83-7          |     |         | 582         |
|    | ssists per game                     |                            |       | 5.2         | 12        |      |         | *    | 1-5-15               |      | North               |        | lina       |      |     |   | W       |     | 71-7          |     |         | 604         |
|    | RNOVERS                             |                            |       | 284<br>9.2  | 35<br>11  |      |         | *    | 1-10-15              |      | IRGIN               |        |            |      |     |   | L       |     | 56-6          |     |         | 149         |
|    | urnovers per game<br>urnover margin |                            |       | 9.2<br>-2.2 | 11        | .ა   |         | *    | 1-14-15              |      | Georg               | gia Le | ch         |      |     |   | W       |     | 62-5          |     |         | 282         |
|    | ssist/turnover ratio                |                            |       | 1.7         | 1         | 1    |         |      | 1-17-15              |      | IIAMI<br>Virgin     | sia Ta | a <b>b</b> |      |     |   | W       |     | 75-7<br>85-6  |     |         | 149<br>451  |
|    | EALS                                |                            |       | 211         | 15        |      |         | *    | 1-22-15<br>1-25-15   |      | : Virgir<br>: NC S  |        | JN         |      |     |   | W       |     | 81-7          |     |         | 45 I<br>500 |
|    | teals per game                      |                            |       | 6.8         |           | .0   |         | *    | 1-23-15              |      | UKE                 | late   |            |      |     |   | Wo<br>W |     | 77-7          |     |         | 149         |
|    | OCKS                                |                            |       | 108         |           | '1   |         | *    | 1-20-15              |      | PITT                |        |            |      |     |   | VV<br>L |     | 72-7          |     |         | 508         |
|    | locks per game                      |                            |       | 3.5         | 2         |      |         | *    | 2-4-15               |      | OSTO                | N CO   | HEG        | F    |     |   | W       |     | 71-6          |     |         | 458         |
|    | TENDANČE                            |                            | 146   |             | 14409     |      |         | *    | 2-7-15               |      | Duke                |        |            | _    |     |   | L       |     | 60-9          |     |         | 314         |
| Н  | ome games-Avg/Game                  |                            | 19-7  | 715         | 9-1277    | '9   |         | *    | 2-10-15              |      | Clem                |        |            |      |     |   | W       |     | 60-5          |     |         | 965         |
| N  | eutral site-Avg/Game                |                            |       | -           | 3-969     | 94   |         | *    | 2-17-15              | W    | AKE I               | FORE   | ST         |      |     |   | W       |     | 88-7          |     |         | 421         |
|    |                                     |                            |       |             |           |      |         |      | 0.04.45              |      | ъ .                 | 0 1    |            |      |     |   |         |     | 077           | ^   | _       | 0//         |

\* 2-21-15

\* 2-24-15

\* 3-4-15

\* 3-7-15

Score by Periods

Notre Dame

Opponents

1st 2nd

1149 1251

980 1008

OT OT2 Totals

2446

2023

14

7

32

28

at Boston College

SYRACUSE

at Louisville

CLEMSON

87-70

60-65

71-59

81-67

W

8366

9149

21024

9149

<sup>\* =</sup> Conference game

<sup>! =</sup> Hall of Fame TipOff Tournament (Uncasville, Conn.)

<sup># =</sup> Crossroads Classic (Indianapolis, Ind.)

## 2014-15 Notre Dame Men's Basketball Notre Dame Combined Team Statistics (as of Mar 07, 2015) Conference games

| RECORD:        | OVERALL | HOME | AWAY | NEUTRAL |
|----------------|---------|------|------|---------|
| ALL GAMES      | 14-4    | 7-2  | 7-2  | 0-0     |
| CONFERENCE     | 14-4    | 7-2  | 7-2  | 0-0     |
| NON-CONFERENCE | 0-0     | 0-0  | 0-0  | 0-0     |

|    |                   |       |      |      | Total    |      | 3-Poir  | nt F-Throw |         | <i>i</i> Rebounds |     |     |     |      |     |    |     |     |     |     |      |      |
|----|-------------------|-------|------|------|----------|------|---------|------------|---------|-------------------|-----|-----|-----|------|-----|----|-----|-----|-----|-----|------|------|
| ## | Player            | gp-gs | min  | avg  | fg-fga   | fg%  | 3fg-fga | 3fg%       | ft-fta  | ft%               | off | def | tot | avg  | pf  | dq | а   | to  | blk | stl | pts  | avg  |
| 22 | Jerian Grant      | 18-18 | 701  | 38.9 | 96-204   | .471 | 20-67   | .299       | 83-113  | .735              | 5   | 44  | 49  | 2.7  | 38  | 1  | 125 | 47  | 12  | 37  | 295  | 16.4 |
| 24 | Pat Connaughton   | 18-18 | 670  | 37.2 | 69-166   | .416 | 44-109  | .404       | 23-30   | .767              | 19  | 116 | 135 | 7.5  | 40  | 1  | 23  | 15  | 16  | 9   | 205  | 11.4 |
| 11 | Demetrius Jackson | 18-18 | 630  | 35.0 | 70-159   | .440 | 25-63   | .397       | 39-51   | .765              | 28  | 56  | 84  | 4.7  | 36  | 0  | 46  | 26  | 4   | 23  | 204  | 11.3 |
| 30 | Zach Auguste      | 17-16 | 389  | 22.9 | 77-135   | .570 | 0-0     | .000       | 38-56   | .679              | 37  | 55  | 92  | 5.4  | 41  | 0  | 14  | 28  | 8   | 8   | 192  | 11.3 |
| 32 | Steve Vasturia    | 18-18 | 595  | 33.1 | 60-131   | .458 | 27-70   | .386       | 26-31   | .839              | 9   | 44  | 53  | 2.9  | 41  | 1  | 30  | 22  | 2   | 15  | 173  | 9.6  |
| 35 | Bonzie Colson     | 15-1  | 215  | 14.3 | 41-61    | .672 | 0-2     | .000       | 26-33   | .788              | 16  | 38  | 54  | 3.6  | 25  | 0  | 6   | 7   | 13  | 9   | 108  | 7.2  |
| 03 | V.J. Beachem      | 17-0  | 295  | 17.4 | 37-91    | .407 | 23-62   | .371       | 12-19   | .632              | 7   | 22  | 29  | 1.7  | 16  | 0  | 9   | 9   | 5   | 5   | 109  | 6.4  |
| 01 | Austin Torres     | 14-0  | 75   | 5.4  | 10-15    | .667 | 0-0     | .000       | 1-3     | .333              | 5   | 8   | 13  | 0.9  | 13  | 0  | 2   | 0   | 0   | 2   | 21   | 1.5  |
| 15 | Eric Katenda      | 5-0   | 5    | 1.0  | 1-3      | .333 | 0-0     | .000       | 2-4     | .500              | 0   | 1   | 1   | 0.2  | 0   | 0  | 0   | 0   | 0   | 0   | 4    | 8.0  |
| 20 | Austin Burgett    | 8-0   | 31   | 3.9  | 2-6      | .333 | 1-4     | .250       | 0-0     | .000              | 1   | 1   | 2   | 0.3  | 3   | 0  | 0   | 1   | 0   | 1   | 5    | 0.6  |
| 23 | Martinas Geben    | 9-1   | 55   | 6.1  | 2-6      | .333 | 0-0     | .000       | 1-2     | .500              | 1   | 8   | 9   | 1.0  | 8   | 0  | 3   | 1   | 1   | 0   | 5    | 0.6  |
| 05 | Matt Farrell      | 5-0   | 13   | 2.6  | 0-3      | .000 | 0-2     | .000       | 2-2     | 1.000             | 0   | 2   | 2   | 0.4  | 0   | 0  | 1   | 1   | 0   | 1   | 2    | 0.4  |
| 21 | Matt Gregory      | 1-0   | 1    | 1.0  | 0-0      | .000 | 0-0     | .000       | 0-0     | .000              | 0   | 0   | 0   | 0.0  | 0   | 0  | 0   | 0   | 0   | 0   | 0    | 0.0  |
|    | Team              |       |      |      |          |      |         |            |         |                   | 21  | 21  | 42  |      |     |    |     | 2   |     |     |      |      |
|    | Total             | 18    | 3675 |      | 465-980  | .474 | 140-379 | .369       | 253-344 | .735              | 149 | 416 | 565 | 31.4 | 261 | 3  | 259 | 159 | 61  | 110 | 1323 | 73.5 |
|    | Opponents         | 18    | 3675 |      | 472-1059 | .446 | 109-313 | .348       | 181-257 | .704              | 219 | 414 | 633 | 35.2 | 283 | -  | 250 | 184 | 46  | 97  | 1234 | 68.6 |

| TEAM STATISTICS        | ND      | OPP      |
|------------------------|---------|----------|
| SCORING                | 1323    | 1234     |
| Points per game        | 73.5    | 68.6     |
| Scoring margin         | +4.9    | -        |
| FIELD GOALS-ATT        | 465-980 | 472-1059 |
| Field goal pct         | .474    | .446     |
| 3 POINT FG-ATT         | 140-379 | 109-313  |
| 3-point FG pct         | .369    | .348     |
| 3-pt FG made per game  | 7.8     | 6.1      |
| FREE THROWS-ATT        | 253-344 | 181-257  |
| Free throw pct         | .735    | .704     |
| F-Throws made per game | 14.1    | 10.1     |
| REBOUNDS               | 565     | 633      |
| Rebounds per game      | 31.4    | 35.2     |
| Rebounding margin      | -3.8    | -        |
| ASSISTS                | 259     | 250      |
| Assists per game       | 14.4    | 13.9     |
| TURNOVERS              | 159     | 184      |
| Turnovers per game     | 8.8     | 10.2     |
| Turnover margin        | +1.4    | -        |
| Assist/turnover ratio  | 1.6     | 1.4      |
| STEALS                 | 110     | 97       |
| Steals per game        | 6.1     | 5.4      |
| BLOCKS                 | 61      | 46       |
| Blocks per game        | 3.4     | 2.6      |
| ATTENDANCE             | 77897   | 115014   |
| Home games-Avg/Game    | 9-8655  | 9-12779  |
| Neutral site-Avg/Game  | -       | 0-0      |

| Score by Periods | 1st | 2nd | OT | OT2 | Totals |
|------------------|-----|-----|----|-----|--------|
| Notre Dame       | 607 | 682 | 20 | 14  | 1323   |
| Opponents        | 601 | 609 | 17 | 7   | 1234   |

|   | Date     | Opponent          |     | Score | Att.  |
|---|----------|-------------------|-----|-------|-------|
| × | 12-13-14 | FLORIDA STATE     | W   | 83-63 | 7691  |
| * | 1-3-15   | GEORGIA TECH      | Wo2 | 83-76 | 7582  |
| * | 1-5-15   | at North Carolina | W   | 71-70 | 20604 |
| * | 1-10-15  | VIRGINIA          | L   | 56-62 | 9149  |
| * | 1-14-15  | at Georgia Tech   | W   | 62-59 | 7282  |
| * | 1-17-15  | MIAMI             | W   | 75-70 | 9149  |
| * | 1-22-15  | at Virginia Tech  | W   | 85-60 | 7451  |
| * | 1-25-15  | at NC State       | Wot | 81-78 | 19500 |
| * | 1-28-15  | DUKE              | W   | 77-73 | 9149  |
| * | 1-31-15  | at PITT           | L   | 72-76 | 12508 |
| * | 2-4-15   | BOSTON COLLEGE    | W   | 71-63 | 8458  |
| * | 2-7-15   | at Duke           | L   | 60-90 | 9314  |
| * | 2-10-15  | at Clemson        | W   | 60-58 | 8965  |
| * | 2-17-15  | WAKE FOREST       | W   | 88-75 | 8421  |
| * | 2-21-15  | at Boston College | W   | 87-70 | 8366  |
| * | 2-24-15  | SYRACUSE          | L   | 60-65 | 9149  |
| × | 3-4-15   | at Louisville     | W   | 71-59 | 21024 |
| * | 3-7-15   | CLEMSON           | W   | 81-67 | 9149  |

<sup>\* =</sup> Conference game ! = Hall of Fame TipOff Tournament (Uncasville, Conn.) # = Crossroads Classic (Indianapolis, Ind.)

## 2014-15 Notre Dame Men's Basketball Notre Dame Season Schedule/Results & Leaders (as of Mar 07, 2015) All games

| RECORD:   | OV                 | 'ERALL | НС     | ME  |      | AWAY                   | NEUTRAL               |
|-----------|--------------------|--------|--------|-----|------|------------------------|-----------------------|
| ALL GAMES | <u> </u>           | 26-5   | 1      | 7-2 |      | 7-2                    | 2-1                   |
| CONFEREN  |                    | 14-4   |        | -2  |      | 7-2                    | 0-0                   |
| NON-CONF  |                    | 12-1   |        | 0-0 |      | 0-0                    | 2-1                   |
| NON-COM   | LINCL              | 12-1   | 10     | )-0 |      | 0-0                    | 2-1                   |
| Date      | Opponent           |        | Score  |     | Att. | High Points            | High Rebounds         |
| 11-14-14  | BINGHAMTON         | W      | 82-39  |     | 7360 | (19)Zach Auguste       | (10)Pat Connaughton   |
| 11-16-14  | NAVY               | W      | 92-53  |     | 7049 | (20)Zach Auguste       | (8)Pat Connaughton    |
| 11-19-14  | COPPIN STATE       | W      | 104-67 |     | 6343 | (21)Zach Auguste       | (12)Pat Connaughton   |
| 11-22-14  | !vs UMass          | W      | 81-68  |     | 7815 | (24)Jerian Grant       | (10)Zach Auguste      |
| 11-23-14  | !vs Providence     |        | 74-75  | L   | 6513 | (20)Jerian Grant       | (11)Pat Connaughton   |
| 11-26-14  | GRAMBLING STATE    | W      | 81-54  |     | 5485 | (17)Demetrius Jackson  | (6)Zach Auguste       |
| 11-29-14  | CHICAGO STATE      | W      | 90-42  |     | 5381 | (26)Jerian Grant       | (8)Zach Auguste       |
| 12-3-14   | MICHIGAN STATE     | Wot    | 79-78  |     | 9149 | (27)Jerian Grant       | (8)Pat Connaughton    |
| 12-6-14   | FAIRLEIGH DICKINSO | ON W   | 75-57  |     |      | (19)Pat Connaughton    | (11)Zach Auguste      |
| 12-9-14   | MOUNT ST. MARY'S   | W      | 93-67  |     | 6647 | (19)Jerian Grant       | (8)Zach Auguste       |
|           |                    |        |        |     |      | (19)Steve Vasturia     |                       |
|           |                    |        |        |     |      | (19)Zach Auguste       |                       |
| 12-13-14  | *FLORIDA STATE     | W      | 83-63  |     |      | (26)Zach Auguste       | (9)Pat Connaughton    |
| 12-20-14  | #vs Purdue         | W      | 94-63  |     |      | (22) Demetrius Jackson | (14)Pat Connaughton   |
| 12-22-14  | NORTHERN ILLINOIS  | W      | 91-66  |     | 7471 | (21)Pat Connaughton    | (10)Pat Connaughton   |
| 12-30-14  | HARTFORD           | W      | 87-60  |     | 6803 | (18) Demetrius Jackson |                       |
|           |                    |        |        |     |      |                        | (7)Zach Auguste       |
| 1-3-15    | *GEORGIA TECH      | Wo2    | 83-76  |     |      | (24)Jerian Grant       | (8)Pat Connaughton    |
| 1-5-15    | *at North Carolina | W      | 71-70  |     |      | (18)Zach Auguste       | (9)Pat Connaughton    |
| 1-10-15   | *VIRGINIA          |        | 56-62  | L   |      | (21)Pat Connaughton    | (8)Pat Connaughton    |
| 1-14-15   | *at Georgia Tech   | W      | 62-59  |     |      | (12)Jerian Grant       | (8)Demetrius Jackson  |
| 1-17-15   | *MIAMI             | W      | 75-70  |     |      | (23)Jerian Grant       | (11)Pat Connaughton   |
| 1-22-15   | *at Virginia Tech  | W      | 85-60  |     |      | (18)Jerian Grant       | (10)Pat Connaughton   |
| 1-25-15   | *at NC State       | Wot    | 81-78  |     |      | (25)Jerian Grant       | (11)Zach Auguste      |
| 1-28-15   | *DUKE              | W      | 77-73  |     |      | (23)Jerian Grant       | (12)Pat Connaughton   |
| 1-31-15   | *at PITT           |        | 72-76  | L   |      | (15)Demetrius Jackson  | ` '                   |
| 2-4-15    | *BOSTON COLLEGE    | W      | 71-63  |     | 8458 | (17)Steve Vasturia     | (10)Demetrius Jackson |
|           |                    |        |        |     |      | (17)Jerian Grant       |                       |
| 2-7-15    | *at Duke           |        | 60-90  | L   |      | (15)Steve Vasturia     | (5)Pat Connaughton    |
| 2-10-15   | *at Clemson        | W      | 60-58  |     | 8965 | (22)Jerian Grant       | (6)Pat Connaughton    |
|           |                    |        |        |     |      |                        | (6)Demetrius Jackson  |
| 2-17-15   | *WAKE FOREST       | W      | 88-75  |     | 8421 | (24)Jerian Grant       | (6)Austin Torres      |
|           |                    |        |        |     |      |                        | (6)Demetrius Jackson  |
| 2-21-15   | *at Boston College | W      | 87-70  |     |      | (16)Bonzie Colson      | (7)Zach Auguste       |
| 2-24-15   | *SYRACUSE          |        | 60-65  | L   |      | (16)Bonzie Colson      | (15)Pat Connaughton   |
| 3-4-15    | *at Louisville     | W      | 71-59  |     |      | (21) Demetrius Jackson | 1 1                   |
| 3-7-15    | *CLEMSON           | W      | 81-67  |     | 9149 | (19)Zach Auguste       | (5)Jerian Grant       |
|           |                    |        |        |     |      | (19)Jerian Grant       | (5)Bonzie Colson      |
|           |                    |        |        |     |      |                        | (5)Demetrius Jackson  |

<sup># =</sup> Crossroads Classic (Indianapolis, Ind.)

| Attendance Summary | Games | Attend | Avg/Game |
|--------------------|-------|--------|----------|
| Home               | 19    | 146576 | 7715     |
| Away               | 9     | 115014 | 12779    |
| Neutral            | 3     | 29081  | 9694     |
| Total              | 31    | 290671 | 9376     |

<sup>\* =</sup> Conference game ! = Hall of Fame TipOff Tournament (Uncasville, Conn.)

# 2014-15 Notre Dame Men's Basketball Notre Dame Extended Season Box Score (as of Mar 07, 2015) All games

| RECORD:              |       | O٧   | /ER/ | <b>ALL</b> |      | HOME    | Ξ    |         | AWA  | ΔY  |      |      | NEU  | ITR/ | ۱L |     |       |     |       |      |     |       |            |      |      |
|----------------------|-------|------|------|------------|------|---------|------|---------|------|-----|------|------|------|------|----|-----|-------|-----|-------|------|-----|-------|------------|------|------|
| ALL GAMES            |       |      | 26-5 | 5          |      | 17-2    |      |         | 7-2  | 2   |      |      | 2    | 2-1  |    |     |       |     |       |      |     |       |            |      |      |
| CONFERENCE           |       |      | 14-4 | 1          |      | 7-2     |      |         | 7-2  | 2   |      |      | C    | )-O  |    |     |       |     |       |      |     |       |            |      |      |
| NON-CONFERENCE       |       |      | 12-1 |            |      | 10-0    |      |         | 0-0  | )   |      |      | 2    | 2-1  |    |     |       |     |       |      |     |       |            |      |      |
|                      |       |      |      |            |      |         |      |         |      |     |      |      |      |      |    |     |       |     |       |      |     |       |            |      |      |
|                      |       |      |      | Total      |      | 3-Poin  | ıt   | F-Thro  | W    |     | Rebo | unds |      |      |    |     |       |     |       |      |     |       |            |      |      |
| ## Player            | gp-gs | min  | avg  | fg-fga     | fg%  | 3fg-fga | 3fg% | ft-fta  | ft%  | off | def  | tot  | avg  | pf   | dq | а   | a/g   | to  | to/g  | a/to | blk | blk/g | stl stl/g  | pts  | avg  |
| 22 Jerian Grant      | 31-31 | 1131 | 36.5 | 175-354    | .494 | 45-136  | .331 | 126-167 | .754 | 9   | 81   | 90   | 2.9  | 58   | 1  | 207 | 6.68  | 64  | 2.06  | 3.23 | 17  | 0.55  | 56 1.81    | 521  | 16.8 |
| 24 Pat Connaughton   | 31-31 | 1078 | 34.8 | 136-294    | .463 | 80-186  | .430 | 40-52   | .769 | 34  | 207  | 241  | 7.8  | 59   | 1  | 46  | 1.48  | 33  | 1.06  | 1.39 | 26  | 0.84  | 20 0.65    | 392  | 12.6 |
| 11 Demetrius Jackson | 31-31 | 1046 | 33.7 | 136-271    | .502 | 45-106  | .425 | 71-95   | .747 | 38  | 79   | 117  | 3.8  | 57   | 0  | 87  | 2.81  | 46  | 1.48  | 1.89 | 8   | 0.26  | 50 1.61    | 388  | 12.5 |
| 30 Zach Auguste      | 30-29 | 697  | 23.2 | 150-244    | .615 | 0-0     | .000 | 74-114  | .649 | 62  | 116  | 178  | 5.9  | 71   | 1  | 24  | 0.80  | 50  | 1.67  | 0.48 | 19  | 0.63  | 19 0.63    | 374  | 12.5 |
| 32 Steve Vasturia    | 31-31 | 978  | 31.5 | 102-212    | .481 | 47-118  | .398 | 39-46   | .848 | 16  | 77   | 93   | 3.0  | 65   | 1  | 54  | 1.74  | 35  | 1.13  | 1.54 | 5   | 0.16  | 29 0.94    | 290  | 9.4  |
| 03 V.J. Beachem      | 26-0  | 434  | 16.7 | 62-137     | .453 | 40-96   | .417 | 18-25   | .720 | 9   | 32   | 41   | 1.6  | 26   | 0  | 13  | 0.50  | 13  | 0.50  | 1.00 | 7   | 0.27  | 8 0.31     | 182  | 7.0  |
| 35 Bonzie Colson     | 25-1  | 302  | 12.1 | 55-86      | .640 | 1-7     | .143 | 34-48   | .708 | 23  | 49   | 72   | 2.9  | 29   | 0  | 12  | 0.48  | 9   | 0.36  | 1.33 | 16  | 0.64  | 16 0.64    | 145  | 5.8  |
| 01 Austin Torres     | 25-0  | 186  | 7.4  | 23-34      | .676 | 0-0     | .000 | 7-10    | .700 | 17  | 27   | 44   | 1.8  | 20   | 0  | 3   | 0.12  | 6   | 0.24  | 0.50 | 0   | 0.00  | 3 0.12     | 53   | 2.1  |
| 20 Austin Burgett    | 20-0  | 139  | 7.0  | 15-27      | .556 | 1-11    | .091 | 3-6     | .500 | 7   | 21   | 28   | 1.4  | 21   | 1  | 7   | 0.35  | 7   | 0.35  | 1.00 | 1   | 0.05  | 6 0.30     | 34   | 1.7  |
| 23 Martinas Geben    | 22-1  | 194  | 8.8  | 11-20      | .550 | 0-0     | .000 | 14-20   | .700 | 9   | 26   | 35   | 1.6  | 23   | 1  | 9   | 0.41  | 13  | 0.59  | 0.69 | 8   | 0.36  | 1 0.05     | 36   | 1.6  |
| 05 Matt Farrell      | 15-0  | 62   | 4.1  | 3-13       | .231 | 1-6     | .167 | 7-8     | .875 | 0   | 6    | 6    | 0.4  | 3    | 0  | 7   | 0.47  | 3   | 0.20  | 2.33 | 0   | 0.00  | 2 0.13     | 14   | 0.9  |
| 15 Eric Katenda      | 15-0  | 32   | 2.1  | 4-17       | .235 | 0-0     | .000 | 5-9     | .556 | 1   | 6    | 7    | 0.5  | 3    | 0  | 1   | 0.07  | 1   | 0.07  | 1.00 | 1   | 0.07  | 1 0.07     | 13   | 0.9  |
| 21 Matt Gregory      | 11-0  | 21   | 1.9  | 1-3        | .333 | 0-0     | .000 | 2-4     | .500 | 1   | 2    | 3    | 0.3  | 0    | 0  | 0   | 0.00  | 1   | 0.09  | 0.00 | 0   | 0.00  | 0 0.00     | 4    | 0.4  |
| Total                | 31    | 6300 |      | 873-1712   | .510 | 260-666 | .390 |         | .728 | 264 | 766  | 1030 | 33.2 | 435  | 6  | 470 | 15.16 | 284 | 9.16  | 1.65 | 108 | 3.48  | 211 6.81 2 | 2446 | 78.9 |
| Opponents            | 31    | 6300 |      | 765-1803   | .424 | 198-586 | .338 | 295-417 | .707 | 346 | 668  | 1014 | 32.7 | 516  | -  | 390 | 12.58 | 351 | 11.32 | 1.11 | 71  | 2.29  | 155 5.00 2 | 2023 | 65.3 |

| Score by Periods | 1st 2nd   | OT | OT2 | Totals |
|------------------|-----------|----|-----|--------|
| Notre Dame       | 1149 1251 | 32 | 14  | 2446   |
| Opponents        | 980 1008  | 28 | 7   | 2023   |

# 2014-15 Notre Dame Men's Basketball Notre Dame Overall Team Statistics (as of Mar 07, 2015) All games

| TEAM STATISTICS       |      |      |       | ND   | OPP      |
|-----------------------|------|------|-------|------|----------|
| SCORING               |      |      | 2     | 2446 | 2023     |
| Points per game       |      |      |       | 78.9 | 65.3     |
| Scoring margin        |      |      | +     | 13.6 | -        |
| FIELD GOALS-ATT       |      |      | 873-1 | 712  | 765-1803 |
| Field goal pct        |      |      |       | .510 | .424     |
| 3 POINT FG-ATT        |      |      | 260-  | -666 | 198-586  |
| 3-point FG pct        |      |      |       | .390 | .338     |
| 3-pt FG made per game |      |      |       | 8.4  | 6.4      |
| FREE THROWS-ATT       |      |      | 440-  | -604 | 295-417  |
| Free throw pct        |      |      |       | .728 | .707     |
| F-Throws made per gam | ne   |      |       | 14.2 | 9.5      |
| REBOUNDS              |      |      | 1     | 030  | 1014     |
| Rebounds per game     |      |      |       | 33.2 | 32.7     |
| Rebounding margin     |      |      | -     | +0.5 | -        |
| ASSISTS               |      |      |       | 470  | 390      |
| Assists per game      |      |      |       | 15.2 | 12.6     |
| TURNOVERS             |      |      |       | 284  | 351      |
| Turnovers per game    |      |      |       | 9.2  | 11.3     |
| Turnover margin       |      |      | -     | +2.2 | -        |
| Assist/turnover ratio |      |      |       | 1.7  | 1.1      |
| STEALS                |      |      |       | 211  | 155      |
| Steals per game       |      |      |       | 6.8  | 5.0      |
| BLOCKS                |      |      |       | 108  | 71       |
| Blocks per game       |      |      |       | 3.5  | 2.3      |
| WINNING STREAK        |      |      |       | 2    | -        |
| Home win streak       |      |      |       | 1    | -        |
| ATTENDANCE            |      |      | 146   | 576  | 144095   |
| Home games-Avg/Game   | 9    |      | 19-7  | 7715 | 9-12779  |
| Neutral site-Avg/Game |      |      |       | -    | 3-9694   |
| Score by Periods      | 1st  | 2nd  | ОТ    | OT2  | Totals   |
| Notre Dame            | 1149 | 1251 | 32    | 14   | 2446     |
| Opponents             | 980  | 1008 | 28    | 7    | 2023     |

2014-15 Notre Dame Men's Basketball Notre Dame Team Game-by-Game Comparison (as of Mar 07, 2015) All games

| Opponent            | 1st 2nd     | Score  | Mar  | Total FG    | FG Pct    | 3-Pointers  | 3FG Pct   | Free Throws | FT Pct    | Rebo  | unds | Assist | T/Over | Block | Steal | Fouls |
|---------------------|-------------|--------|------|-------------|-----------|-------------|-----------|-------------|-----------|-------|------|--------|--------|-------|-------|-------|
| BINGHAMTON          | 41/23 41/16 | 82-39  | +43  | 32-58/13-49 | .552/.265 | 8-22/3-17   | .364/.176 | 10-18/10-13 | .556/.769 | 37/35 | +2   | 16/4   | 7/19   | 3/2   | 14/0  | 18/18 |
| NAVY                | 36/28 56/25 | 92-53  | +39  | 32-57/16-50 | .561/.320 | 9-25/6-20   | .360/.300 | 19-23/15-15 | .826/1000 | 35/25 | +10  | 19/9   | 9/20   | 4/0   | 11/5  | 14/18 |
| COPPIN STATE        | 53/23 51/44 | 104-67 | +37  | 40-61/27-72 | .656/.375 | 9-19/9-35   | .474/.257 | 15-20/4-5   | .750/.800 | 44/25 | +19  | 24/13  | 9/7    | 5/2   | 7/4   | 11/15 |
| UMass               | 31/28 50/40 | 81-68  | +13  | 31-53/21-49 | .585/.429 | 9-19/6-17   | .474/.353 | 10-17/20-29 | .588/.690 | 31/28 | +3   | 12/4   | 17/18  | 2/2   | 13/6  | 21/16 |
| Providence          | 35/39 39/36 | 74-75  | (1)  | 26-52/28-50 | .500/.560 | 7-21/6-18   | .333/.333 | 15-19/13-14 | .789/.929 | 29/23 | +6   | 11/13  | 11/10  | 1/1   | 5/4   | 17/18 |
| GRAMBLING STATE     | 44/30 37/24 | 81-54  | +27  | 28-45/20-54 | .622/.370 | 12-27/3-10  | .444/.300 | 13-18/11-15 | .722/.733 | 30/29 | +1   | 21/5   | 8/6    | 7/0   | 2/6   | 9/15  |
| CHICAGO STATE       | 44/22 46/20 | 90-42  | +48  | 31-53/17-55 | .585/.309 | 14-25/5-23  | .560/.217 | 14-22/3-4   | .636/.750 | 39/26 | +13  | 22/7   | 10/16  | 3/2   | 9/7   | 8/20  |
| MICHIGAN STATE      | 37/35 30/32 | 79-78  | +1   | 26-56/32-65 | .464/.492 | 7-23/9-17   | .304/.529 | 20-25/5-9   | .800/.556 | 26/43 | (17) | 7/16   | 4/12   | 3/5   | 7/2   | 14/22 |
| FAIRLEIGH DICKINSON | 32/22 43/35 | 75-57  | +18  | 27-54/23-61 | .500/.377 | 4-17/8-20   | .235/.400 | 17-25/3-7   | .680/.429 | 41/30 | +11  | 11/10  | 11/12  | 6/0   | 8/6   | 12/23 |
| MOUNT ST. MARY'S    | 52/27 41/40 | 93-67  | +26  | 36-61/25-68 | .590/.368 | 8-14/13-35  | .571/.371 | 13-16/4-9   | .813/.444 | 41/31 | +10  | 16/16  | 8/9    | 2/4   | 7/2   | 8/16  |
| FLORIDA STATE       | 38/30 45/33 | 83-63  | +20  | 31-60/25-63 | .517/.397 | 7-18/7-19   | .389/.368 | 14-18/6-8   | .778/.750 | 36/37 | (1)  | 11/12  | 5/10   | 3/1   | 6/3   | 14/14 |
| Purdue              | 46/39 48/24 | 94-63  | +31  | 33-64/24-61 | .516/.393 | 8-17/4-14   | .471/.286 | 20-28/11-15 | .714/.733 | 39/31 | +8   | 18/14  | 7/12   | 4/4   | 5/3   | 18/24 |
| NORTHERN ILLINOIS   | 48/35 43/31 | 91-66  | +25  | 33-56/22-55 | .589/.400 | 12-28/8-21  | .429/.381 | 13-19/14-23 | .684/.609 | 36/30 | +6   | 19/12  | 11/10  | 4/1   | 6/7   | 15/16 |
| HARTFORD            | 43/28 44/32 | 87-60  | +27  | 33-62/25-55 | .532/.455 | 13-30/9-26  | .433/.346 | 8-10/1-2    | .800/.500 | 37/25 | +12  | 15/17  | 13/16  | 3/2   | 7/6   | 9/12  |
| GEORGIA TECH        | 27/31 32/28 | 83-76  | +7   | 32-60/30-73 | .533/.411 | 4-19/5-16   | .211/.313 | 15-21/11-13 | .714/.846 | 31/46 | (15) | 15/12  | 13/15  | 4/0   | 6/11  | 14/17 |
| North Carolina      | 38/34 33/36 | 71-70  | +1   | 23-50/24-65 | .460/.369 | 10-23/4-16  | .435/.250 | 15-19/18-25 | .789/.720 | 26/43 | (17) | 14/10  | 8/7    | 7/1   | 4/4   | 19/17 |
| VIRGINIA            | 27/24 29/38 | 56-62  | (6)  | 20-59/25-51 | .339/.490 | 10-24/5-11  | .417/.455 | 6-12/7-8    | .500/.875 | 35/34 | +1   | 10/9   | 6/8    | 1/3   | 4/2   | 14/12 |
| Georgia Tech        | 30/38 32/21 | 62-59  | +3   | 20-46/21-51 | .435/.412 | 7-17/5-10   | .412/.500 | 15-19/12-15 | .789/.800 | 26/33 | (7)  | 16/14  | 9/9    | 1/4   | 5/6   | 16/16 |
| MIAMI               | 29/30 46/40 | 75-70  | +5   | 27-55/25-57 | .491/.439 | 9-28/9-22   | .321/.409 | 12-14/11-15 | .857/.733 | 33/32 | +1   | 17/15  | 8/8    | 7/3   | 6/3   | 10/13 |
| Virginia Tech       | 38/28 47/32 | 85-60  | +25  | 29-59/24-62 | .492/.387 | 12-26/7-24  | .462/.292 | 15-21/5-11  | .714/.455 | 43/29 | +14  | 19/10  | 6/9    | 5/1   | 4/1   | 13/13 |
| NC State            | 30/42 41/29 | 81-78  | +3   | 28-65/31-66 | .431/.470 | 9-28/7-24   | .321/.292 | 16-24/9-12  | .667/.750 | 43/34 | +9   | 13/18  | 10/9   | 6/3   | 6/6   | 14/20 |
| DUKE                | 36/39 41/34 | 77-73  | +4   | 29-56/28-61 | .518/.459 | 8-18/7-16   | .444/.438 | 11-16/10-20 | .688/.500 | 33/38 | (5)  | 17/12  | 11/10  | 5/2   | 6/7   | 18/16 |
| PITT                | 38/37 34/39 | 72-76  | (4)  | 26-49/31-53 | .531/.585 | 7-18/4-8    | .389/.500 | 13-18/10-14 | .722/.714 | 23/27 | (4)  | 11/24  | 10/9   | 1/3   | 7/6   | 15/15 |
| BOSTON COLLEGE      | 41/25 30/38 | 71-63  | +8   | 25-50/25-57 | .500/.439 | 10-21/10-26 | .476/.385 | 11-19/3-6   | .579/.500 | 31/34 | (3)  | 16/13  | 9/13   | 2/3   | 6/7   | 7/14  |
| Duke                | 24/50 36/40 | 60-90  | (30) | 23-58/31-51 | .397/.608 | 8-24/9-15   | .333/.600 | 6-17/19-26  | .353/.731 | 26/40 | (14) | 12/18  | 10/9   | 4/5   | 3/5   | 19/18 |
| Clemson             | 29/31 31/27 | 60-58  | +2   | 22-51/24-56 | .431/.429 | 6-17/5-17   | .353/.294 | 10-13/5-5   | .769/1000 | 26/38 | (12) | 11/11  | 8/11   | 3/4   | 6/5   | 13/16 |
| WAKE FOREST         | 43/41 45/34 | 88-75  | +13  | 25-62/29-63 | .403/.460 | 11-26/6-18  | .423/.333 | 27-28/11-15 | .964/.733 | 35/39 | (4)  | 15/17  | 8/14   | 5/4   | 12/6  | 16/18 |
| Boston College      | 37/32 50/38 | 87-70  | +17  | 35-53/28-57 | .660/.491 | 7-13/7-20   | .538/.350 | 10-12/7-9   | .833/.778 | 29/20 | +9   | 19/15  | 9/9    | 2/2   | 5/5   | 11/13 |
| SYRACUSE            | 22/27 38/38 | 60-65  | (5)  | 17-49/23-57 | .347/.404 | 3-22/4-16   | .136/.250 | 23-30/15-22 | .767/.682 | 35/39 | (4)  | 11/11  | 14/13  | 2/3   | 9/11  | 17/19 |
| Louisville          | 42/31 29/28 | 71-59  | +12  | 23-43/22-52 | .535/.423 | 5-16/4-17   | .313/.235 | 20-25/11-18 | .800/.611 | 26/29 | (3)  | 12/11  | 11/12  | 1/2   | 8/7   | 16/18 |
| CLEMSON             | 38/31 43/36 | 81-67  | +14  | 30-55/26-64 | .545/.406 | 7-21/4-18   | .333/.222 | 14-18/11-15 | .778/.733 | 28/41 | (13) | 20/18  | 4/9    | 2/2   | 7/2   | 15/14 |

Note: Game totals are displayed in the format TEAM/OPPONENT for each category

## 2014-15 Notre Dame Men's Basketball Notre Dame Points-Rebounds-Assists (as of Mar 07, 2015) All games

|   |   |   |   | 01   | 03   | 05  | 11   | 15  | 20   | 21             |
|---|---|---|---|--|--|---|--|---|--|----------------|
| Opponent  | Date  | Score   |   | TORRES,AUS   | BEACHEM,VJ   | FARRELL,MA  | JACKSON,DE   | KATENDA,ER  | BURGETT,AU   | GREGORY,MA     |
| BINGHAMTON  | 11-14-14  | 82-39   | W   | 2-1-0  | 6-1-0  | 0-1-1   | 10-1-6   | 0-1-0   | 2-1-0  | 0-0-0          |
| NAVY<br>COPPIN STATE  | 11-16-14<br>11-19-14  | 92-53<br>104-67   | W   | 0-0-0<br>4-4-1   | 10-2-2<br>19-2-0   | 2-0-1<br>0-0-1  | 8-3-3<br>10-4-4  | 2-1-0<br>0-0-0  | 5-1-0<br>DNP   | 0-0-0<br>1-0-0 |
| vs UMass  | 11-17-14  | 81-68   | W   | DNP  | 3-0-0  | DNP   | 16-3-2   | DNP   | 2-1-0  | DNP            |
| vs Providence   | 11-23-14  | 74-75   | L   | DNP  | 2-0-0  | DNP   | 11-1-1   | DNP   | 2-2-1  | DNP            |
| GRAMBLING STATE   | 11-26-14  | 81-54   | W   | 0-0-0  | 8-3-1  | 2-0-0   | 17-2-4   | 4-3-0   | 4-4-1  | 0-0-0          |
| CHICAGO STATE<br>MICHIGAN STATE   | 11-29-14<br>12-3-14   | 90-42<br>79-78  | W   | 2-2-0<br>2-4-0   | 11-2-1<br>DNP  | 2-1-0<br>DNP  | 11-5-3<br>22-1-0   | 0-0-0<br>DNP  | 0-2-0<br>0-0-0   | 2-1-0<br>DNP   |
| FAIRLEIGH DICKINSON   | 12-3-14   | 75-57   | W   | 2-4-0  | DNP  | 3-0-0   | 8-2-4  | 0-0-0   | 4-3-0  | 1-1-0          |
| MOUNT ST. MARY'S  | 12-9-14   | 93-67   | W   | 2-3-0  | DNP  | 0-1-1   | 15-2-3   | 2-0-0   | 4-6-1  | 0-1-0          |
| FLORIDA STATE   | 12-13-14  | 83-63   | W   | 4-2-0  | DNP  | 0-0-0   | 18-7-4   | 1-0-0   | 0-0-0  | 0-0-0          |
| vs Purdue<br>NORTHERN ILLINOIS  | 12-20-14<br>12-22-14  | 94-63<br>91-66  | W   | 11-4-0<br>4-4-0  | DNP<br>8-1-0   | 0-0-1<br>3-0-1  | 22-3-2<br>16-1-5   | 1-0-0<br>0-0-1  | 4-3-1<br>0-2-2   | 0-0-0<br>0-0-0 |
| HARTFORD  | 12-30-14  | 87-60   | W   | 3-4-0  | 6-1-0  | 0-1-0   | 18-5-4   | 0-1-0   | 2-1-1  | 0-0-0          |
| GEORGIA TECH  | 1-3-15  | 83-76   | W   | 4-0-1  | 2-1-0  | DNP   | 11-5-3   | DNP   | 2-1-0  | DNP            |
| at North Carolina   | 1-5-15<br>1-10-15   | 71-70<br>56-62  | W   | 0-0-0  | 9-1-0  | DNP<br>DNP  | 15-1-4   | DNP<br>DNP  | 0-0-0  | DNP<br>DNP     |
| VIRGINIA<br>at Georgia Tech   | 1-10-15   | 62-59   | L<br>W  | 0-1-0<br>0-1-0   | 12-4-0<br>10-1-1   | DNP   | 12-6-1<br>9-8-5  | DNP   | 0-0-0<br>DNP   | DNP            |
| MIAMI   | 1-17-15   | 75-70   | W   | 0-0-0  | 13-2-1   | DNP   | 10-5-4   | DNP   | DNP  | DNP            |
| at Virginia Tech  | 1-22-15   | 85-60   | W   | 4-0-1  | 0-3-0  | 0-2-1   | 12-4-2   | 1-0-0   | 3-1-0  | DNP            |
| at NC State<br>DUKE   | 1-25-15<br>1-28-15  | 81-78<br>77-73  | W   | DNP<br>0-0-0   | 11-4-0<br>2-0-0  | DNP<br>DNP  | 11-3-4<br>10-1-1   | DNP<br>DNP  | DNP<br>DNP   | DNP<br>DNP     |
| at PITT   | 1-20-15   | 72-76   | W   | DNP  | 9-1-0  | DNP   | 15-3-2   | DNP   | DNP  | DNP            |
| BOSTON COLLEGE  | 2-4-15  | 71-63   | W   | DNP  | 5-3-0  | DNP   | 3-10-4   | DNP   | DNP  | DNP            |
| at Duke   | 2-7-15  | 60-90   | L   | 2-1-0  | 8-1-2  | 0-0-0   | 11-4-2   | 0-1-0   | 0-0-0  | DNP            |
| at Clemson<br>WAKE FOREST   | 2-10-15<br>2-17-15  | 60-58<br>88-75  | W   | 0-1-0<br>5-6-0   | 0-1-1<br>10-3-1  | DNP<br>DNP  | 11-6-1<br>4-6-1  | DNP<br>DNP  | DNP<br>DNP   | DNP<br>DNP     |
| at Boston College   | 2-17-15   | 87-70   | W   | 0-0-0  | 10-3-1   | 2-0-0   | 15-1-3   | 2-0-0   | 0-0-0  | DNP            |
| SYRACUSE  | 2-24-15   | 60-65   | L   | DNP  | 0-1-0  | DNP   | 2-4-1  | DNP   | DNP  | DNP            |
| at Louisville   | 3-4-15  | 71-59   | W   | 2-0-0  | 2-1-0  | DNP   | 21-5-3   | DNP   | DNP  | DNP            |
| CLEMSON   | 3-7-15  | 81-67   | W   | 0-1-0  | 6-1-2  | 0-0-0   | 14-5-1   | 0-0-0   | 0-0-0  | DNP            |
|   |   |   |   |  |  |   |  |   |  |                |
|   |   |   |   | 22   | 23   | 24  | 30   | 32  | 35   |                |
| Opponent  | Date  | Score   |   | GRANT,JERI   | GEBEN,MART   | CONNAUGHTO  | AUGUSTE,ZA   | VASTURIA,S  | COLSON,BON   |                |
| BINGHAMTON  | 11-14-14  | 82-39   | W   | GRANT,JERI<br>14-6-5   | GEBEN,MART<br>0-1-0  | CONNAUGHTO<br>17-10-1   | AUGUSTE,ZA<br>19-7-0   | VASTURIA,S<br>5-1-2   | COLSON,BON<br>7-2-1  | -              |
| BINGHAMTON<br>NAVY  | 11-14-14<br>11-16-14  | 82-39<br>92-53  | W   | GRANT,JERI<br>14-6-5<br>17-5-10  | GEBEN,MART<br>0-1-0<br>6-4-0   | CONNAUGHTO<br>17-10-1<br>13-8-3   | AUGUSTE,ZA<br>19-7-0<br>20-4-0   | VASTURIA,S<br>5-1-2<br>5-3-0  | 7-2-1<br>4-1-0   |                |
| BINGHAMTON  | 11-14-14<br>11-16-14<br>11-19-14<br>11-22-14  | 82-39<br>92-53<br>104-67<br>81-68   |   | GRANT,JERI<br>14-6-5   | 0-1-0<br>6-4-0<br>12-6-2<br>0-0-0  | CONNAUGHTO<br>17-10-1   | AUGUSTE,ZA<br>19-7-0   | 5-1-2<br>5-3-0<br>9-2-2<br>7-7-2  | COLSON,BON<br>7-2-1  |                |
| BINGHAMTON<br>NAVY<br>COPPIN STATE<br>vs UMass<br>vs Providence   | 11-14-14<br>11-16-14<br>11-19-14<br>11-22-14<br>11-23-14  | 82-39<br>92-53<br>104-67<br>81-68<br>74-75  | W<br>W<br>W   | GRANT, JERI<br>14-6-5<br>17-5-10<br>15-2-8<br>24-4-8<br>20-1-6   | GEBEN,MART  0-1-0 6-4-0 12-6-2 0-0-0 0-2-0   | CONNAUGHTO 17-10-1 13-8-3 8-12-3 18-5-0 13-11-1   | 19-7-0<br>20-4-0<br>21-7-1<br>11-10-0<br>15-3-0  | VASTURIA,S<br>5-1-2<br>5-3-0<br>9-2-2<br>7-7-2<br>11-5-2  | 7-2-1<br>4-1-0<br>5-3-2<br>DNP<br>DNP  |                |
| BINGHAMTON NAVY COPPIN STATE vs UMass vs Providence GRAMBLING STATE   | 11-14-14<br>11-16-14<br>11-19-14<br>11-22-14<br>11-23-14<br>11-26-14  | 82-39<br>92-53<br>104-67<br>81-68<br>74-75<br>81-54   | W<br>W<br>W<br>L  | GRANT, JERI<br>14-6-5<br>17-5-10<br>15-2-8<br>24-4-8<br>20-1-6<br>13-1-8   | GEBEN,MART 0-1-0 6-4-0 12-6-2 0-0-0 0-2-0 5-2-1  | CONNAUGHTO 17-10-1 13-8-3 8-12-3 18-5-0 13-11-1 10-3-4  | 19-7-0<br>20-4-0<br>21-7-1<br>11-10-0<br>15-3-0<br>12-6-0  | 5-1-2<br>5-3-0<br>9-2-2<br>7-7-2<br>11-5-2<br>6-2-2   | COLSON,BON 7-2-1 4-1-0 5-3-2 DNP DNP 0-1-0   |                |
| BINGHAMTON NAVY COPPIN STATE vs UMass vs Providence GRAMBLING STATE CHICAGO STATE   | 11-14-14<br>11-16-14<br>11-19-14<br>11-22-14<br>11-23-14<br>11-26-14<br>11-29-14  | 82-39<br>92-53<br>104-67<br>81-68<br>74-75<br>81-54<br>90-42  | W<br>W<br>W<br>L<br>W   | GRANT,JERI<br>14-6-5<br>17-5-10<br>15-2-8<br>24-4-8<br>20-1-6<br>13-1-8<br>26-2-5  | GEBEN,MART  0-1-0 6-4-0 12-6-2 0-0-0 0-2-0 5-2-1 1-4-1   | CONNAUGHTO  17-10-1 13-8-3 8-12-3 18-5-0 13-11-1 10-3-4 17-5-4  | 19-7-0<br>20-4-0<br>21-7-1<br>11-10-0<br>15-3-0<br>12-6-0<br>9-8-2   | VASTURIA,S<br>5-1-2<br>5-3-0<br>9-2-2<br>7-7-2<br>11-5-2<br>6-2-2<br>7-1-4  | 7-2-1<br>4-1-0<br>5-3-2<br>DNP<br>DNP<br>0-1-0<br>2-2-2  |                |
| BINGHAMTON NAVY COPPIN STATE vs UMass vs Providence GRAMBLING STATE   | 11-14-14<br>11-16-14<br>11-19-14<br>11-22-14<br>11-23-14<br>11-26-14  | 82-39<br>92-53<br>104-67<br>81-68<br>74-75<br>81-54   | W<br>W<br>W<br>L  | GRANT, JERI<br>14-6-5<br>17-5-10<br>15-2-8<br>24-4-8<br>20-1-6<br>13-1-8   | GEBEN,MART 0-1-0 6-4-0 12-6-2 0-0-0 0-2-0 5-2-1  | CONNAUGHTO  17-10-1  13-8-3  8-12-3  18-5-0  13-11-1  10-3-4  17-5-4  12-8-0  19-7-1  | 19-7-0<br>20-4-0<br>21-7-1<br>11-10-0<br>15-3-0<br>12-6-0  | 5-1-2<br>5-3-0<br>9-2-2<br>7-7-2<br>11-5-2<br>6-2-2   | 7-2-1<br>4-1-0<br>5-3-2<br>DNP<br>DNP<br>0-1-0<br>2-2-2<br>DNP<br>2-1-0  |                |
| BINGHAMTON NAVY COPPIN STATE vs UMass vs Providence GRAMBLING STATE CHICAGO STATE MICHIGAN STATE FAIRLEIGH DICKINSON MOUNT ST. MARY'S   | 11-14-14<br>11-16-14<br>11-19-14<br>11-22-14<br>11-23-14<br>11-26-14<br>11-29-14<br>12-3-14<br>12-6-14<br>12-9-14   | 82-39<br>92-53<br>104-67<br>81-68<br>74-75<br>81-54<br>90-42<br>79-78<br>75-57<br>93-67   | W<br>W<br>W<br>L<br>W<br>W<br>W                               | GRANT,JERI  14-6-5 17-5-10 15-2-8 24-4-8 20-1-6 13-1-8 26-2-5 27-4-6 15-7-2 19-3-3   | 0-1-0<br>6-4-0<br>12-6-2<br>0-0-0<br>0-2-0<br>5-2-1<br>1-4-1<br>0-0-0<br>0-1-1<br>4-1-0  | CONNAUGHTO  17-10-1 13-8-3 8-12-3 18-5-0 13-11-1 10-3-4 17-5-4 12-8-0 19-7-1 4-6-2  | AUGUSTE,ZA<br>19-7-0<br>20-4-0<br>21-7-1<br>11-10-0<br>15-3-0<br>12-6-0<br>9-8-2<br>4-4-0<br>11-11-0<br>19-8-2   | VASTURIA,S 5-1-2 5-3-0 9-2-2 7-7-2 11-5-2 6-2-2 7-1-4 12-1-1 10-2-3 19-4-3  | 7-2-1<br>4-1-0<br>5-3-2<br>DNP<br>DNP<br>0-1-0<br>2-2-2<br>DNP<br>2-1-0<br>5-5-1   |                |
| BINGHAMTON NAVY COPPIN STATE vs UMass vs Providence GRAMBLING STATE CHICAGO STATE MICHIGAN STATE FAIRLEIGH DICKINSON MOUNT ST. MARY'S FLORIDA STATE   | 11-14-14<br>11-16-14<br>11-19-14<br>11-22-14<br>11-23-14<br>11-26-14<br>11-29-14<br>12-6-14<br>12-9-14<br>12-13-14  | 82-39<br>92-53<br>104-67<br>81-68<br>74-75<br>81-54<br>90-42<br>79-78<br>75-57<br>93-67<br>83-63  | W<br>W<br>W<br>L<br>W<br>W<br>W                               | GRANT,JERI  14-6-5 17-5-10 15-2-8 24-4-8 20-1-6 13-1-8 26-2-5 27-4-6 15-7-2 19-3-3 18-5-5  | GEBEN,MART  0-1-0 6-4-0 12-6-2 0-0-0 0-2-0 5-2-1 1-4-1 0-0-0 0-1-1 4-1-0 2-1-0   | CONNAUGHTO  17-10-1  13-8-3  8-12-3  18-5-0  13-11-1  10-3-4  17-5-4  12-8-0  19-7-1  4-6-2  9-9-0  | 19-7-0<br>20-4-0<br>21-7-1<br>11-10-0<br>15-3-0<br>12-6-0<br>9-8-2<br>4-4-0<br>11-11-0<br>19-8-2<br>26-7-0   | VASTURIA,S 5-1-2 5-3-0 9-2-2 7-7-2 11-5-2 6-2-2 7-1-4 12-1-1 10-2-3 19-4-3 5-4-2  | COLSON,BON 7-2-1 4-1-0 5-3-2 DNP DNP 0-1-0 2-2-2 DNP 2-1-0 5-5-1 0-0-0   |                |
| BINGHAMTON NAVY COPPIN STATE vs UMass vs Providence GRAMBLING STATE CHICAGO STATE MICHIGAN STATE FAIRLEIGH DICKINSON MOUNT ST. MARY'S FLORIDA STATE vs Purdue   | 11-14-14<br>11-16-14<br>11-19-14<br>11-22-14<br>11-23-14<br>11-26-14<br>11-29-14<br>12-3-14<br>12-6-14<br>12-9-14<br>12-13-14<br>12-20-14   | 82-39<br>92-53<br>104-67<br>81-68<br>74-75<br>81-54<br>90-42<br>79-78<br>75-57<br>93-67<br>83-63<br>94-63   | W<br>W<br>W<br>L<br>W<br>W<br>W<br>W                          | GRANT,JERI  14-6-5 17-5-10 15-2-8 24-4-8 20-1-6 13-1-8 26-2-5 27-4-6 15-7-2 19-3-3 18-5-5 10-4-9   | GEBEN,MART  0-1-0 6-4-0 12-6-2 0-0-0 0-2-0 5-2-1 1-4-1 0-0-0 0-1-1 4-1-0 2-1-0 2-1-0   | CONNAUGHTO  17-10-1  13-8-3  8-12-3  18-5-0  13-11-1  10-3-4  17-5-4  12-8-0  19-7-1  4-6-2  9-9-0  19-14-2   | 19-7-0<br>20-4-0<br>21-7-1<br>11-10-0<br>15-3-0<br>12-6-0<br>9-8-2<br>4-4-0<br>11-11-0<br>19-8-2<br>26-7-0<br>10-3-1   | VASTURIA,S  5-1-2 5-3-0 9-2-2 7-7-2 11-5-2 6-2-2 7-1-4 12-1-1 10-2-3 19-4-3 5-4-2 11-2-2  | COLSON,BON 7-2-1 4-1-0 5-3-2 DNP DNP 0-1-0 2-2-2 DNP 2-1-0 5-5-1 0-0-0 4-2-0   |                |
| BINGHAMTON NAVY COPPIN STATE vs UMass vs Providence GRAMBLING STATE CHICAGO STATE MICHIGAN STATE FAIRLEIGH DICKINSON MOUNT ST. MARY'S FLORIDA STATE vs Purdue NORTHERN ILLINOIS HARTFORD  | 11-14-14<br>11-16-14<br>11-19-14<br>11-22-14<br>11-23-14<br>11-26-14<br>11-29-14<br>12-3-14<br>12-6-14<br>12-9-14<br>12-13-14<br>12-20-14<br>12-22-14<br>12-30-14   | 82-39<br>92-53<br>104-67<br>81-68<br>74-75<br>81-54<br>90-42<br>79-78<br>75-57<br>93-63<br>94-63<br>91-66<br>87-60  | W<br>W<br>W<br>L<br>W<br>W<br>W                               | GRANT,JERI  14-6-5 17-5-10 15-2-8 24-4-8 20-1-6 13-1-8 26-2-5 27-4-6 15-7-2 19-3-3 18-5-5 10-4-9 11-0-6 15-2-6   | GEBEN,MART  0-1-0 6-4-0 12-6-2 0-0-0 0-2-0 5-2-1 1-4-1 0-0-0 0-1-1 4-1-0 2-1-0 0-1-0 1-3-1   | CONNAUGHTO  17-10-1 13-8-3 8-12-3 18-5-0 13-11-1 10-3-4 17-5-4 12-8-0 19-7-1 4-6-2 9-9-0 19-14-2 21-10-0 16-7-2   | 19-7-0<br>20-4-0<br>21-7-1<br>11-10-0<br>15-3-0<br>12-6-0<br>9-8-2<br>4-4-0<br>11-11-0<br>19-8-2<br>26-7-0<br>10-3-1<br>16-8-3<br>15-7-1   | VASTURIA,S  5-1-2 5-3-0 9-2-2 7-7-2 11-5-2 6-2-2 7-1-4 12-1-1 10-2-3 19-4-3 5-4-2 11-2-2 10-6-1 5-4-0   | COLSON,BON 7-2-1 4-1-0 5-3-2 DNP DNP 0-1-0 2-2-2 DNP 2-1-0 5-5-1 0-0-0 4-2-0 2-1-0 6-0-0   |                |
| BINGHAMTON NAVY COPPIN STATE vs UMass vs Providence GRAMBLING STATE CHICAGO STATE MICHIGAN STATE FAIRLEIGH DICKINSON MOUNT ST. MARY'S FLORIDA STATE vs Purdue NORTHERN ILLINOIS HARTFORD GEORGIA TECH   | 11-14-14<br>11-16-14<br>11-19-14<br>11-22-14<br>11-23-14<br>11-26-14<br>11-29-14<br>12-6-14<br>12-9-14<br>12-13-14<br>12-20-14<br>12-20-14<br>12-30-14<br>13-15   | 82-39<br>92-53<br>104-67<br>81-68<br>74-75<br>81-54<br>90-42<br>79-78<br>75-57<br>93-63<br>94-63<br>91-66<br>87-60<br>83-76   | W<br>W<br>W<br>L<br>W<br>W<br>W<br>W<br>W<br>W                | GRANT,JERI  14-6-5 17-5-10 15-2-8 24-4-8 20-1-6 13-1-8 26-2-5 27-4-6 15-7-2 19-3-3 18-5-5 10-4-9 11-0-6 15-2-6 24-1-6  | GEBEN,MART  0-1-0 6-4-0 12-6-2 0-0-0 0-2-0 5-2-1 1-4-1 0-0-0 0-1-1 4-1-0 2-1-0 2-1-0 0-1-0 1-3-1 0-3-0   | CONNAUGHTO  17-10-1 13-8-3 8-12-3 18-5-0 13-11-1 10-3-4 17-5-4 12-8-0 19-7-1 4-6-2 9-9-0 19-14-2 21-10-0 16-7-2 10-8-1  | 19-7-0<br>20-4-0<br>21-7-1<br>11-10-0<br>15-3-0<br>12-6-0<br>9-8-2<br>4-4-0<br>11-11-0<br>19-8-2<br>26-7-0<br>10-3-1<br>16-8-3<br>15-7-1<br>13-4-1   | VASTURIA,S  5-1-2 5-3-0 9-2-2 7-7-2 11-5-2 6-2-2 7-1-4 12-1-1 10-2-3 19-4-3 5-4-2 11-2-2 10-6-1 5-4-0 17-6-3  | 7-2-1<br>4-1-0<br>5-3-2<br>DNP<br>DNP<br>0-1-0<br>2-2-2<br>DNP<br>2-1-0<br>5-5-1<br>0-0-0<br>4-2-0<br>2-1-0<br>6-0-0<br>DNP  |                |
| BINGHAMTON NAVY COPPIN STATE vs UMass vs Providence GRAMBLING STATE CHICAGO STATE MICHIGAN STATE FAIRLEIGH DICKINSON MOUNT ST. MARY'S FLORIDA STATE vs Purdue NORTHERN ILLINOIS HARTFORD GEORGIA TECH at North Carolina   | 11-14-14<br>11-16-14<br>11-19-14<br>11-22-14<br>11-23-14<br>11-26-14<br>11-29-14<br>12-3-14<br>12-6-14<br>12-13-14<br>12-13-14<br>12-20-14<br>12-22-14<br>12-30-14<br>12-3-15<br>1-5-15   | 82-39<br>92-53<br>104-67<br>81-68<br>74-75<br>81-54<br>90-42<br>79-78<br>75-57<br>93-67<br>83-63<br>94-63<br>91-66<br>87-60<br>83-76<br>71-70   | W<br>W<br>W<br>L<br>W<br>W<br>W<br>W<br>W<br>W<br>W<br>W<br>W | GRANT,JERI  14-6-5 17-5-10 15-2-8 24-4-8 20-1-6 13-1-8 26-2-5 27-4-6 15-7-2 19-3-3 18-5-5 10-4-9 11-0-6 15-2-6 24-1-6 8-4-8  | GEBEN,MART  0-1-0 6-4-0 12-6-2 0-0-0 0-2-0 5-2-1 1-4-1 0-0-0 0-1-1 4-1-0 2-1-0 2-1-0 0-1-0 1-3-1 0-3-0 0-0-0   | CONNAUGHTO  17-10-1 13-8-3 8-12-3 18-5-0 13-11-1 10-3-4 17-5-4 12-8-0 19-7-1 4-6-2 9-9-0 19-14-2 21-10-0 16-7-2 10-8-1 16-9-1   | AUGUSTE,ZA  19-7-0 20-4-0 21-7-1 11-10-0 15-3-0 12-6-0 9-8-2 4-4-0 11-11-0 19-8-2 26-7-0 10-3-1 16-8-3 15-7-1 13-4-1 18-6-0  | VASTURIA,S  5-1-2 5-3-0 9-2-2 7-7-2 11-5-2 6-2-2 7-1-4 12-1-1 10-2-3 19-4-3 5-4-2 11-2-2 10-6-1 5-4-0 17-6-3 5-5-1  | 7-2-1 4-1-0 5-3-2 DNP DNP 0-1-0 2-2-2 DNP 2-1-0 5-5-1 0-0-0 4-2-0 2-1-0 6-0-0 DNP DNP  |                |
| BINGHAMTON NAVY COPPIN STATE vs UMass vs Providence GRAMBLING STATE CHICAGO STATE MICHIGAN STATE FAIRLEIGH DICKINSON MOUNT ST. MARY'S FLORIDA STATE vs Purdue NORTHERN ILLINOIS HARTFORD GEORGIA TECH at North Carolina VIRGINIA  | 11-14-14<br>11-16-14<br>11-19-14<br>11-22-14<br>11-23-14<br>11-26-14<br>11-29-14<br>12-3-14<br>12-9-14<br>12-13-14<br>12-20-14<br>12-30-14<br>12-30-14<br>12-30-15<br>1-5-15<br>1-10-15   | 82-39<br>92-53<br>104-67<br>81-68<br>74-75<br>81-54<br>90-42<br>79-78<br>75-57<br>93-67<br>83-63<br>94-63<br>91-66<br>83-76<br>71-70<br>56-62   | W W W U W W W W W W W W W W U W W W W W                       | GRANT,JERI  14-6-5 17-5-10 15-2-8 24-4-8 20-1-6 13-1-8 26-2-5 27-4-6 15-7-2 19-3-3 18-5-5 10-4-9 11-0-6 15-2-6 24-1-6 8-4-8 6-2-6  | GEBEN,MART  0-1-0 6-4-0 12-6-2 0-0-0 0-2-0 5-2-1 1-4-1 0-0-0 0-1-1 4-1-0 2-1-0 0-1-0 1-3-1 0-3-0 0-0-0 1-1-0   | CONNAUGHTO  17-10-1 13-8-3 8-12-3 18-5-0 13-11-1 10-3-4 17-5-4 12-8-0 19-7-1 4-6-2 9-9-0 19-14-2 21-10-0 16-7-2 10-8-1 16-9-1 21-8-2  | AUGUSTE,ZA  19-7-0 20-4-0 21-7-1 11-10-0 15-3-0 12-6-0 9-8-2 4-4-0 11-11-0 19-8-2 26-7-0 10-3-1 16-8-3 15-7-1 13-4-1 18-6-0 4-5-0  | VASTURIA,S  5-1-2 5-3-0 9-2-2 7-7-2 11-5-2 6-2-2 7-1-4 12-1-1 10-2-3 19-4-3 5-4-2 11-2-2 10-6-1 5-4-0 17-6-3 5-5-1 0-3-1  | 7-2-1 4-1-0 5-3-2 DNP DNP 0-1-0 2-2-2 DNP 2-1-0 5-5-1 0-0-0 4-2-0 2-1-0 6-0-0 DNP DNP DNP  |                |
| BINGHAMTON NAVY COPPIN STATE vs UMass vs Providence GRAMBLING STATE CHICAGO STATE MICHIGAN STATE FAIRLEIGH DICKINSON MOUNT ST. MARY'S FLORIDA STATE vs Purdue NORTHERN ILLINOIS HARTFORD GEORGIA TECH at North Carolina VIRGINIA at Georgia Tech MIAMI  | 11-14-14<br>11-16-14<br>11-19-14<br>11-22-14<br>11-23-14<br>11-26-14<br>11-29-14<br>12-6-14<br>12-9-14<br>12-13-14<br>12-20-14<br>12-20-14<br>12-30-14<br>13-15<br>1-5-15<br>1-10-15<br>1-14-15<br>1-17-15  | 82-39<br>92-53<br>104-67<br>81-68<br>74-75<br>81-54<br>90-42<br>79-78<br>75-57<br>93-67<br>83-63<br>94-63<br>91-66<br>87-60<br>83-76<br>71-70<br>56-62<br>62-59<br>75-70  | W<br>W<br>W<br>L<br>W<br>W<br>W<br>W<br>W<br>W<br>W<br>W<br>W | GRANT,JERI  14-6-5 17-5-10 15-2-8 24-4-8 20-1-6 13-1-8 26-2-5 27-4-6 15-7-2 19-3-3 18-5-5 10-4-9 11-0-6 15-2-6 24-1-6 8-4-8 6-2-6 12-1-6 23-0-8  | GEBEN,MART  0-1-0 6-4-0 12-6-2 0-0-0 0-2-0 5-2-1 1-4-1 0-0-0 0-1-1 4-1-0 2-1-0 2-1-0 0-1-0 1-3-1 0-3-0 0-0-0 DNP   | CONNAUGHTO  17-10-1  13-8-3  8-12-3  18-5-0  13-11-1  10-3-4  17-5-4  12-8-0  19-7-1  4-6-2  9-9-0  19-14-2  21-10-0  16-7-2  10-8-1  16-9-1  21-8-2  10-7-2  10-11-1   | 19-7-0<br>20-4-0<br>21-7-1<br>11-10-0<br>15-3-0<br>12-6-0<br>9-8-2<br>4-4-0<br>11-11-0<br>19-8-2<br>26-7-0<br>10-3-1<br>16-8-3<br>15-7-1<br>13-4-1<br>18-6-0<br>4-5-0<br>DNP<br>4-4-0                            | VASTURIA,S  5-1-2 5-3-0 9-2-2 7-7-2 11-5-2 6-2-2 7-1-4 12-1-1 10-2-3 19-4-3 5-4-2 11-2-2 10-6-1 5-4-0 17-6-3 5-5-1 0-3-1 11-2-1 11-5-3  | COLSON,BON 7-2-1 4-1-0 5-3-2 DNP DNP 0-1-0 2-2-2 DNP 2-1-0 5-5-1 0-0-0 4-2-0 2-1-0 6-0-0 DNP DNP DNP DNP DNP DNP 10-4-1 4-3-0  |                |
| BINGHAMTON NAVY COPPIN STATE vs UMass vs Providence GRAMBLING STATE CHICAGO STATE MICHIGAN STATE MICHIGAN STATE FAIRLEIGH DICKINSON MOUNT ST. MARY'S FLORIDA STATE vs Purdue NORTHERN ILLINOIS HARTFORD GEORGIA TECH at North Carolina VIRGINIA at Georgia Tech MIAMI at Virginia Tech  | 11-14-14<br>11-16-14<br>11-19-14<br>11-22-14<br>11-23-14<br>11-26-14<br>11-29-14<br>12-3-14<br>12-6-14<br>12-9-14<br>12-13-14<br>12-20-14<br>12-20-14<br>12-30-14<br>13-15<br>1-5-15<br>1-10-15<br>1-11-15<br>1-17-15<br>1-12-15  | 82-39<br>92-53<br>104-67<br>81-68<br>74-75<br>81-54<br>90-42<br>79-78<br>75-57<br>93-67<br>83-63<br>91-66<br>87-60<br>83-76<br>71-70<br>56-62<br>62-59<br>75-70<br>85-60  | W W W W W W W W W W W W W W W W W W W                         | GRANT,JERI  14-6-5 17-5-10 15-2-8 24-4-8 20-1-6 13-1-8 26-2-5 27-4-6 15-7-2 19-3-3 18-5-5 10-4-9 11-0-6 15-2-6 24-1-6 8-4-8 6-2-6 12-1-6 23-0-8 18-7-6   | GEBEN,MART  0-1-0 6-4-0 12-6-2 0-0-0 0-2-0 5-2-1 1-4-1 0-0-0 0-1-1 4-1-0 2-1-0 2-1-0 0-1-0 1-3-1 0-3-0 0-0-0 DNP 2-1-2   | CONNAUGHTO  17-10-1 13-8-3 8-12-3 18-5-0 13-11-1 10-3-4 17-5-4 12-8-0 19-7-1 4-6-2 9-9-0 19-14-2 21-10-0 16-7-2 10-8-1 16-9-1 21-8-2 10-7-2 10-11-1 17-10-2   | AUGUSTE,ZA  19-7-0 20-4-0 21-7-1 11-10-0 15-3-0 12-6-0 9-8-2 4-4-0 11-11-0 19-8-2 26-7-0 10-3-1 16-8-3 15-7-1 13-4-1 18-6-0 4-5-0 DNP 4-4-0 16-8-0   | VASTURIA,S  5-1-2 5-3-0 9-2-2 7-7-2 11-5-2 6-2-2 7-1-4 12-1-1 10-2-3 19-4-3 5-4-2 11-2-2 10-6-1 5-4-0 17-6-3 5-5-1 0-3-1 11-2-1 11-5-3 7-5-4  | 7-2-1 4-1-0 5-3-2 DNP DNP 0-1-0 2-2-2 DNP 2-1-0 5-5-1 0-0-0 4-2-0 2-1-0 6-0-0 DNP DNP DNP DNP DNP DNP 10-4-1 4-3-0 5-2-1   |                |
| BINGHAMTON NAVY COPPIN STATE vs UMass vs Providence GRAMBLING STATE CHICAGO STATE MICHIGAN STATE FAIRLEIGH DICKINSON MOUNT ST. MARY'S FLORIDA STATE vs Purdue NORTHERN ILLINOIS HARTFORD GEORGIA TECH at North Carolina VIRGINIA at Georgia Tech MIAMI at Virginia Tech at NC State   | 11-14-14<br>11-16-14<br>11-19-14<br>11-22-14<br>11-23-14<br>11-29-14<br>12-3-14<br>12-6-14<br>12-9-14<br>12-9-14<br>12-20-14<br>12-20-14<br>12-30-14<br>12-30-14<br>12-30-14<br>13-15<br>1-5-15<br>1-10-15<br>1-14-15<br>1-14-15<br>1-17-15<br>1-22-15<br>1-25-15   | 82-39<br>92-53<br>104-67<br>81-68<br>74-75<br>81-54<br>90-42<br>79-78<br>75-57<br>93-67<br>83-63<br>94-63<br>91-66<br>87-60<br>83-76<br>71-70<br>56-62<br>62-59<br>75-70<br>85-60<br>81-78  | W W W W W W W W W W W W W W W W W W W                         | GRANT,JERI  14-6-5 17-5-10 15-2-8 24-4-8 20-1-6 13-1-8 26-2-5 27-4-6 15-7-2 19-3-3 18-5-5 10-4-9 11-0-6 15-2-6 24-1-6 8-4-8 6-2-6 12-1-6 23-0-8 18-7-6 25-3-4  | GEBEN,MART  0-1-0 6-4-0 12-6-2 0-0-0 0-2-0 5-2-1 1-4-1 0-0-0 0-1-1 4-1-0 2-1-0 2-1-0 1-3-1 0-3-0 0-0-0 1-1-0 0-0-0 DNP 2-1-2 DNP                               | CONNAUGHTO  17-10-1 13-8-3 8-12-3 18-5-0 13-11-1 10-3-4 17-5-4 12-8-0 19-7-1 4-6-2 9-9-0 19-14-2 21-10-0 16-7-2 10-8-1 16-9-1 21-8-2 10-7-2 10-11-1 17-10-2 11-7-2  | 19-7-0 20-4-0 20-4-0 21-7-1 11-10-0 15-3-0 12-6-0 9-8-2 4-4-0 11-11-0 19-8-2 26-7-0 10-3-1 16-8-3 15-7-1 13-4-1 18-6-0 4-5-0 DNP 4-4-0 16-8-0 10-11-1  | VASTURIA,S  5-1-2 5-3-0 9-2-2 7-7-2 11-5-2 6-2-2 7-1-4 12-1-1 10-2-3 19-4-3 5-4-2 11-2-2 10-6-1 5-4-0 17-6-3 5-5-1 0-3-1 11-2-1 11-5-3 7-5-4 9-4-2  | COLSON,BON 7-2-1 4-1-0 5-3-2 DNP DNP 0-1-0 2-2-2 DNP 2-1-0 5-5-1 0-0-0 4-2-0 2-1-0 6-0-0 DNP DNP DNP DNP 10-4-1 4-3-0 5-2-1 4-1-0                                    |                |
| BINGHAMTON NAVY COPPIN STATE vs UMass vs Providence GRAMBLING STATE CHICAGO STATE MICHIGAN STATE FAIRLEIGH DICKINSON MOUNT ST. MARY'S FLORIDA STATE vs Purdue NORTHERN ILLINOIS HARTFORD GEORGIA TECH at North Carolina VIRGINIA at Georgia Tech MIAMI at Virginia Tech at NC State DUKE at PITT  | 11-14-14<br>11-16-14<br>11-19-14<br>11-22-14<br>11-23-14<br>11-26-14<br>11-29-14<br>12-3-14<br>12-9-14<br>12-9-14<br>12-13-14<br>12-20-14<br>12-30-14<br>12-30-14<br>13-15<br>1-10-15<br>1-14-15<br>1-17-15<br>1-22-15<br>1-28-15<br>1-28-15<br>1-28-15<br>1-31-15  | 82-39<br>92-53<br>104-67<br>81-68<br>74-75<br>81-54<br>90-42<br>79-78<br>75-57<br>93-67<br>83-63<br>94-63<br>91-66<br>83-76<br>71-70<br>56-62<br>62-59<br>75-70<br>85-60<br>81-78<br>77-73<br>72-76   | W W W W W W W W W W W W W W W W W W W                         | GRANT,JERI  14-6-5 17-5-10 15-2-8 24-4-8 20-1-6 13-1-8 26-2-5 27-4-6 15-7-2 19-3-3 18-5-5 10-4-9 11-0-6 15-2-6 24-1-6 8-4-8 6-2-6 12-1-6 23-0-8 18-7-6   | 0-1-0 6-4-0 12-6-2 0-0-0 0-2-0 5-2-1 1-4-1 0-0-0 0-1-1 4-1-0 2-1-0 0-1-0 1-3-1 0-3-0 0-0-0 DNP 2-1-2 DNP DNP DNP   | CONNAUGHTO  17-10-1 13-8-3 8-12-3 18-5-0 13-11-1 10-3-4 17-5-4 12-8-0 19-7-1 4-6-2 9-9-0 19-14-2 21-10-0 16-7-2 10-8-1 16-9-1 21-8-2 10-7-2 10-11-1 17-10-2 11-7-2 13-12-1 8-6-1  | AUGUSTE,ZA  19-7-0 20-4-0 21-7-1 11-10-0 15-3-0 12-6-0 9-8-2 4-4-0 11-11-0 19-8-2 26-7-0 10-3-1 16-8-3 15-7-1 13-4-1 18-6-0 4-5-0 DNP 4-4-0 16-8-0   | VASTURIA,S  5-1-2 5-3-0 9-2-2 7-7-2 11-5-2 6-2-2 7-1-4 12-1-1 10-2-3 19-4-3 5-4-2 11-2-2 10-6-1 5-4-0 17-6-3 5-5-1 0-3-1 11-2-1 11-5-3 7-5-4 9-4-2 7-3-1 12-1-2                                   | 7-2-1 4-1-0 5-3-2 DNP DNP 0-1-0 2-2-2 DNP 2-1-0 5-5-1 0-0-0 4-2-0 2-1-0 6-0-0 DNP DNP DNP DNP DNP DNP 10-4-1 4-3-0 5-2-1   |                |
| BINGHAMTON NAVY COPPIN STATE vs UMass vs Providence GRAMBLING STATE CHICAGO STATE MICHIGAN STATE FAIRLEIGH DICKINSON MOUNT ST. MARY'S FLORIDA STATE vs Purdue NORTHERN ILLINOIS HARTFORD GEORGIA TECH at North Carolina VIRGINIA at Georgia Tech MIAMI at Virginia Tech at NC State DUKE at PITT BOSTON COLLEGE   | 11-14-14<br>11-16-14<br>11-19-14<br>11-22-14<br>11-23-14<br>11-29-14<br>11-29-14<br>12-3-14<br>12-9-14<br>12-9-14<br>12-13-14<br>12-20-14<br>12-30-14<br>12-30-14<br>12-30-14<br>13-15<br>1-10-15<br>1-14-15<br>1-17-15<br>1-22-15<br>1-28-15<br>1-28-15<br>1-31-15<br>2-4-15   | 82-39<br>92-53<br>104-67<br>81-68<br>74-75<br>81-54<br>90-42<br>79-78<br>75-57<br>93-67<br>83-63<br>94-63<br>91-66<br>83-76<br>71-70<br>56-62<br>62-59<br>75-70<br>85-60<br>81-78<br>77-73<br>72-76<br>71-63  | W W W W W W W W W W W W W W W W W W W                         | GRANT,JERI  14-6-5 17-5-10 15-2-8 24-4-8 20-1-6 13-1-8 26-2-5 27-4-6 15-7-2 19-3-3 18-5-5 10-4-9 11-0-6 15-2-6 24-1-6 8-4-8 6-2-6 12-1-6 23-0-8 18-7-6 25-3-4 23-6-12 14-0-3 17-2-7                                      | 0-1-0 6-4-0 12-6-2 0-0-0 0-2-0 5-2-1 1-4-1 0-0-0 0-1-1 4-1-0 2-1-0 0-1-0 1-3-1 0-3-0 0-0-0 DNP 2-1-2 DNP DNP DNP DNP   | CONNAUGHTO  17-10-1 13-8-3 8-12-3 18-5-0 13-11-1 10-3-4 17-5-4 12-8-0 19-7-1 4-6-2 9-9-0 19-14-2 21-10-0 16-7-2 10-8-1 16-9-1 21-8-2 10-7-2 10-11-1 17-10-2 11-7-2 13-6-1 11-4-3  | AUGUSTE,ZA  19-7-0 20-4-0 21-7-1 11-10-0 15-3-0 12-6-0 9-8-2 4-4-0 11-11-0 19-8-2 26-7-0 10-3-1 16-8-3 15-7-1 13-4-1 18-6-0 4-5-0 DNP 4-4-0 16-8-0 10-11-1 14-6-2 12-7-2 16-5-1                                  | VASTURIA,S  5-1-2 5-3-0 9-2-2 7-7-2 11-5-2 6-2-2 7-1-4 12-1-1 10-2-3 19-4-3 5-4-2 11-2-2 10-6-1 5-4-0 17-6-3 5-5-1 0-3-1 11-2-1 11-5-3 7-5-4 9-4-2 7-3-1 12-1-2 17-1-1                            | 7-2-1 4-1-0 5-3-2 DNP DNP 0-1-0 2-2-2 DNP 2-1-0 5-5-1 0-0-0 4-2-0 2-1-0 6-0-0 DNP DNP DNP 10-4-1 4-3-0 5-2-1 4-1-0 8-3-0 2-4-1 2-4-0                                 |                |
| BINGHAMTON NAVY COPPIN STATE vs UMass vs Providence GRAMBLING STATE CHICAGO STATE MICHIGAN STATE FAIRLEIGH DICKINSON MOUNT ST. MARY'S FLORIDA STATE vs Purdue NORTHERN ILLINOIS HARTFORD GEORGIA TECH at North Carolina VIRGINIA at Georgia Tech MIAMI at Virginia Tech at NC State DUKE at PITT BOSTON COLLEGE at Duke   | 11-14-14<br>11-16-14<br>11-19-14<br>11-22-14<br>11-23-14<br>11-29-14<br>12-3-14<br>12-9-14<br>12-9-14<br>12-9-14<br>12-13-14<br>12-20-14<br>12-30-14<br>13-15<br>1-5-15<br>1-10-15<br>1-14-15<br>1-17-15<br>1-22-15<br>1-28-15<br>1-28-15<br>1-31-15<br>1-24-15<br>1-4-15<br>1-4-15<br>1-4-15<br>1-24-15<br>1-4-15  | 82-39<br>92-53<br>104-67<br>81-68<br>74-75<br>81-54<br>90-42<br>79-78<br>75-57<br>93-67<br>83-63<br>94-63<br>91-66<br>83-76<br>71-70<br>56-62<br>62-59<br>75-70<br>85-60<br>81-78<br>77-73<br>72-76<br>71-63<br>60-90                                     | W W W W W W W W W W W W W W W W W W W                         | GRANT, JERI  14-6-5 17-5-10 15-2-8 24-4-8 20-1-6 13-1-8 26-2-5 27-4-6 15-7-2 19-3-3 18-5-5 10-4-9 11-0-6 15-2-6 24-1-6 8-4-8 6-2-6 12-1-6 23-0-8 18-7-6 25-3-4 23-6-12 14-0-3 17-2-7 7-1-4                               | GEBEN,MART  0-1-0 6-4-0 12-6-2 0-0-0 0-2-0 5-2-1 1-4-1 0-0-0 0-1-1 4-1-0 2-1-0 2-1-0 0-1-0 1-3-1 0-3-0 0-0-0 DNP 2-1-2 DNP | CONNAUGHTO  17-10-1  13-8-3  8-12-3  18-5-0  13-11-1  10-3-4  17-5-4  12-8-0  19-7-1  4-6-2  9-9-0  19-14-2  21-10-0  16-7-2  10-8-1  16-9-1  21-8-2  10-7-2  10-11-1  17-10-2  11-7-2  13-12-1  8-6-1  11-4-3  9-5-0         | 19-7-0 20-4-0 21-7-1 11-10-0 15-3-0 12-6-0 9-8-2 4-4-0 11-11-0 19-8-2 26-7-0 10-3-1 16-8-3 15-7-1 13-4-1 18-6-0 4-5-0 DNP 4-4-0 16-8-0 10-11-1 14-6-2 12-7-2 16-5-1 0-2-0  | VASTURIA,S  5-1-2 5-3-0 9-2-2 7-7-2 11-5-2 6-2-2 7-1-4 12-1-1 10-2-3 19-4-3 5-4-2 11-2-2 10-6-1 5-4-0 17-6-3 5-5-1 0-3-1 11-2-1 11-5-3 7-5-4 9-4-2 7-3-1 12-1-2 17-1-1 15-3-3                     | 7-2-1 4-1-0 5-3-2 DNP DNP 0-1-0 2-2-2 DNP 2-1-0 5-5-1 0-0-0 4-2-0 2-1-0 6-0-0 DNP DNP DNP DNP DNP 10-4-1 4-3-0 5-2-1 4-1-0 8-3-0 2-4-1 2-4-0 8-4-0                   |                |
| BINGHAMTON NAVY COPPIN STATE vs UMass vs Providence GRAMBLING STATE CHICAGO STATE MICHIGAN STATE FAIRLEIGH DICKINSON MOUNT ST. MARY'S FLORIDA STATE vs Purdue NORTHERN ILLINOIS HARTFORD GEORGIA TECH at North Carolina VIRGINIA at Georgia Tech MIAMI at Virginia Tech at NC State DUKE at PITT BOSTON COLLEGE at Duke at Clemson  | 11-14-14<br>11-16-14<br>11-19-14<br>11-22-14<br>11-23-14<br>11-29-14<br>12-3-14<br>12-9-14<br>12-9-14<br>12-9-14<br>12-13-14<br>12-20-14<br>12-20-14<br>12-30-14<br>13-15<br>1-5-15<br>1-10-15<br>1-17-15<br>1-22-15<br>1-25-15<br>1-28-15<br>1-31-15<br>2-4-15<br>2-7-15<br>2-10-15  | 82-39<br>92-53<br>104-67<br>81-68<br>74-75<br>81-54<br>90-42<br>79-78<br>33-63<br>94-63<br>91-66<br>87-60<br>83-76<br>71-70<br>85-60<br>81-78<br>77-73<br>72-76<br>71-63<br>60-90<br>60-58  | W W W W W W W W W W W W W W W W W W W                         | GRANT,JERI  14-6-5 17-5-10 15-2-8 24-4-8 20-1-6 13-1-8 26-2-5 27-4-6 15-7-2 19-3-3 18-5-5 10-4-9 11-0-6 15-2-6 24-1-6 8-4-8 6-2-6 12-1-6 23-0-8 18-7-6 25-3-4 23-6-12 14-0-3 17-2-7 7-1-4 22-2-5                         | GEBEN,MART  0-1-0 6-4-0 12-6-2 0-0-0 0-2-0 5-2-1 1-4-1 0-0-0 0-1-1 4-1-0 2-1-0 2-1-0 0-1-0 1-3-1 0-3-0 0-0-0 DNP 2-1-2 DNP | CONNAUGHTO  17-10-1  13-8-3  8-12-3  18-5-0  13-11-1  10-3-4  17-5-4  12-8-0  19-7-1  4-6-2  9-9-0  19-14-2  21-10-0  16-7-2  10-8-1  16-9-1  21-8-2  10-7-2  10-11-1  17-10-2  11-7-2  13-12-1  8-6-1  11-4-3  9-5-0  14-6-1 | AUGUSTE,ZA  19-7-0 20-4-0 21-7-1 11-10-0 15-3-0 12-6-0 9-8-2 4-4-0 11-11-0 19-8-2 26-7-0 10-3-1 16-8-3 15-7-1 13-4-1 18-6-0 4-5-0 DNP 4-4-0 16-8-0 10-11-1 14-6-2 12-7-2 16-5-1 0-2-0 2-3-2                      | VASTURIA,S  5-1-2 5-3-0 9-2-2 7-7-2 11-5-2 6-2-2 7-1-4 12-1-1 10-2-3 19-4-3 5-4-2 11-2-2 10-6-1 5-4-0 17-6-3 5-5-1 0-3-1 11-2-1 11-5-3 7-5-4 9-4-2 7-3-1 12-1-2 17-1-1 15-3-3 7-2-1               | 7-2-1 4-1-0 5-3-2 DNP DNP 0-1-0 2-2-2 DNP 2-1-0 5-5-1 0-0-0 4-2-0 2-1-0 6-0-0 DNP DNP DNP DNP 10-4-1 4-3-0 5-2-1 4-1-0 8-3-0 2-4-1 2-4-0 8-4-0 4-2-0                 |                |
| BINGHAMTON NAVY COPPIN STATE vs UMass vs Providence GRAMBLING STATE CHICAGO STATE MICHIGAN STATE FAIRLEIGH DICKINSON MOUNT ST. MARY'S FLORIDA STATE vs Purdue NORTHERN ILLINOIS HARTFORD GEORGIA TECH at North Carolina VIRGINIA at Georgia Tech MIAMI at Virginia Tech at NC State DUKE at PITT BOSTON COLLEGE at Duke   | 11-14-14<br>11-16-14<br>11-19-14<br>11-22-14<br>11-23-14<br>11-26-14<br>11-29-14<br>12-3-14<br>12-6-14<br>12-9-14<br>12-13-14<br>12-20-14<br>12-20-14<br>12-20-14<br>12-22-15<br>1-5-15<br>1-10-15<br>1-10-15<br>1-17-15<br>1-22-15<br>1-23-15<br>1-24-15<br>2-4-15<br>2-10-15<br>2-17-15<br>2-21-15  | 82-39<br>92-53<br>104-67<br>81-68<br>74-75<br>81-54<br>90-42<br>79-78<br>75-57<br>93-67<br>83-63<br>94-63<br>91-66<br>87-60<br>83-76<br>71-70<br>56-62<br>62-59<br>75-70<br>85-60<br>81-78<br>77-73<br>72-76<br>71-63<br>60-90<br>60-58<br>88-75<br>87-70 | W W W W W W W W W W W W W W W W W W W                         | GRANT, JERI  14-6-5 17-5-10 15-2-8 24-4-8 20-1-6 13-1-8 26-2-5 27-4-6 15-7-2 19-3-3 18-5-5 10-4-9 11-0-6 15-2-6 24-1-6 8-4-8 6-2-6 12-1-6 23-0-8 18-7-6 25-3-4 23-6-12 14-0-3 17-2-7 7-1-4 22-2-5 24-3-10 10-5-11        | GEBEN,MART  0-1-0 6-4-0 12-6-2 0-0-0 0-2-0 5-2-1 1-4-1 0-0-0 0-1-1 4-1-0 2-1-0 2-1-0 0-1-0 1-3-1 0-3-0 0-0-0 DNP 2-1-2 DNP | CONNAUGHTO  17-10-1 13-8-3 8-12-3 18-5-0 13-11-1 10-3-4 17-5-4 12-8-0 19-7-1 4-6-2 9-9-0 19-14-2 21-10-0 16-7-2 10-8-1 16-9-1 21-8-2 10-7-2 10-11-1 17-10-2 11-7-2 13-12-1 8-6-1 11-4-3 9-5-0 14-6-1 13-4-2 8-4-1             | AUGUSTE,ZA  19-7-0 20-4-0 21-7-1 11-10-0 15-3-0 12-6-0 9-8-2 4-4-0 11-11-0 19-8-2 26-7-0 10-3-1 16-8-3 15-7-1 13-4-1 18-6-0 4-5-0 DNP 4-4-0 16-8-0 10-11-1 14-6-2 12-7-2 16-5-1 0-2-0 2-3-2 12-4-0 14-7-1        | VASTURIA,S  5-1-2 5-3-0 9-2-2 7-7-2 11-5-2 6-2-2 7-1-4 12-1-1 10-2-3 19-4-3 5-4-2 11-2-2 10-6-1 5-4-0 17-6-3 5-5-1 0-3-1 11-2-1 11-5-3 7-5-4 9-4-2 7-3-1 12-1-2 17-1-1 15-3-3 7-2-1 12-3-1 10-3-2 | 7-2-1 4-1-0 5-3-2 DNP DNP 0-1-0 2-2-2 DNP 2-1-0 5-5-1 0-0-0 4-2-0 2-1-0 6-0-0 DNP DNP DNP DNP 10-4-1 4-3-0 5-2-1 4-1-0 8-3-0 2-4-1 2-4-0 8-4-0 8-2-0 16-6-0          |                |
| BINGHAMTON NAVY COPPIN STATE vs UMass vs Providence GRAMBLING STATE CHICAGO STATE MICHIGAN STATE FAIRLEIGH DICKINSON MOUNT ST. MARY'S FLORIDA STATE vs Purdue NORTHERN ILLINOIS HARTFORD GEORGIA TECH at North Carolina VIRGINIA at Georgia Tech MIAMI at Virginia Tech at NC State DUKE at PITT BOSTON COLLEGE at Duke at Clemson WAKE FOREST at Boston College SYRACUSE | 11-14-14<br>11-16-14<br>11-19-14<br>11-22-14<br>11-23-14<br>11-29-14<br>12-3-14<br>12-3-14<br>12-9-14<br>12-9-14<br>12-9-14<br>12-9-14<br>12-13-14<br>12-20-14<br>12-20-14<br>12-30-14<br>12-30-14<br>12-30-14<br>12-22-15<br>1-14-15<br>1-17-15<br>1-14-15<br>1-14-15<br>1-14-15<br>1-15-15<br>1-16-15<br>1-17-15<br>1-22-15<br>1-23-15<br>1-24-15<br>2-7-15<br>2-10-15<br>2-10-15<br>2-11-15<br>2-21-15<br>2-21-15<br>2-21-15 | 82-39<br>92-53<br>104-67<br>81-68<br>74-75<br>81-54<br>90-42<br>79-78<br>75-57<br>93-67<br>83-63<br>91-66<br>87-60<br>83-76<br>71-70<br>56-62<br>62-59<br>75-70<br>85-60<br>81-78<br>77-73<br>72-76<br>71-63<br>60-90<br>60-65                            | W W W W W W W W W W W W W W W W W W W                         | GRANT, JERI  14-6-5 17-5-10 15-2-8 24-4-8 20-1-6 13-1-8 26-2-5 27-4-6 15-7-2 19-3-3 18-5-5 10-4-9 11-0-6 15-2-6 24-1-6 8-4-8 6-2-6 12-1-6 23-0-8 18-7-6 25-3-4 23-6-12 14-0-3 17-2-7 7-1-4 22-2-5 24-3-10 10-5-11 13-1-9 | 0-1-0 6-4-0 12-6-2 0-0-0 0-2-0 5-2-1 1-4-1 0-0-0 0-1-1 4-1-0 2-1-0 2-1-0 0-1-0 1-3-1 0-3-0 0-0-0 DNP                       | CONNAUGHTO  17-10-1 13-8-3 8-12-3 18-5-0 13-11-1 10-3-4 17-5-4 12-8-0 19-7-1 4-6-2 9-9-0 19-14-2 21-10-0 16-7-2 10-8-1 16-9-1 21-8-2 10-7-2 10-11-1 17-10-2 11-7-2 13-12-1 8-6-1 11-4-3 9-5-0 14-6-1 13-4-2 8-4-1 13-15-0     | AUGUSTE,ZA  19-7-0 20-4-0 21-7-1 11-10-0 15-3-0 12-6-0 9-8-2 4-4-0 11-11-0 19-8-2 26-7-0 10-3-1 16-8-3 15-7-1 13-4-1 18-6-0 4-5-0 DNP 4-4-0 16-8-0 10-11-1 14-6-2 12-7-2 16-5-1 0-2-0 2-3-2 12-4-0 14-7-1 10-6-0 | VASTURIA,S  5-1-2 5-3-0 9-2-2 7-7-2 11-5-2 6-2-2 7-1-4 12-1-1 10-2-3 19-4-3 5-4-2 11-2-2 10-6-1 5-4-0 17-6-3 5-5-1 0-3-1 11-5-3 7-5-4 9-4-2 7-3-1 12-1-2 17-1-1 15-3-3 7-2-1 12-3-1 10-3-2 6-1-1  | 7-2-1 4-1-0 5-3-2 DNP DNP 0-1-0 2-2-2 DNP 2-1-0 5-5-1 0-0-0 4-2-0 2-1-0 6-0-0 DNP DNP DNP 10-4-1 4-3-0 5-2-1 4-1-0 8-3-0 2-4-1 2-4-0 8-4-0 4-2-0 8-4-0 16-6-0 16-5-0 |                |
| BINGHAMTON NAVY COPPIN STATE vs UMass vs Providence GRAMBLING STATE CHICAGO STATE MICHIGAN STATE FAIRLEIGH DICKINSON MOUNT ST. MARY'S FLORIDA STATE vs Purdue NORTHERN ILLINOIS HARTFORD GEORGIA TECH at North Carolina VIRGINIA at Georgia Tech MIAMI at Virginia Tech at NC State DUKE at PITT BOSTON COLLEGE at Duke at Clemson WAKE FOREST at Boston College          | 11-14-14<br>11-16-14<br>11-19-14<br>11-22-14<br>11-23-14<br>11-26-14<br>11-29-14<br>12-3-14<br>12-6-14<br>12-9-14<br>12-13-14<br>12-20-14<br>12-20-14<br>12-20-14<br>12-22-15<br>1-5-15<br>1-10-15<br>1-10-15<br>1-17-15<br>1-22-15<br>1-23-15<br>1-24-15<br>2-4-15<br>2-10-15<br>2-17-15<br>2-21-15  | 82-39<br>92-53<br>104-67<br>81-68<br>74-75<br>81-54<br>90-42<br>79-78<br>75-57<br>93-67<br>83-63<br>94-63<br>91-66<br>87-60<br>83-76<br>71-70<br>56-62<br>62-59<br>75-70<br>85-60<br>81-78<br>77-73<br>72-76<br>71-63<br>60-90<br>60-58<br>88-75<br>87-70 | W W W W W W W W W W W W W W W W W W W                         | GRANT, JERI  14-6-5 17-5-10 15-2-8 24-4-8 20-1-6 13-1-8 26-2-5 27-4-6 15-7-2 19-3-3 18-5-5 10-4-9 11-0-6 15-2-6 24-1-6 8-4-8 6-2-6 12-1-6 23-0-8 18-7-6 25-3-4 23-6-12 14-0-3 17-2-7 7-1-4 22-2-5 24-3-10 10-5-11        | GEBEN,MART  0-1-0 6-4-0 12-6-2 0-0-0 0-2-0 5-2-1 1-4-1 0-0-0 0-1-1 4-1-0 2-1-0 2-1-0 0-1-0 1-3-1 0-3-0 0-0-0 DNP 2-1-2 DNP | CONNAUGHTO  17-10-1 13-8-3 8-12-3 18-5-0 13-11-1 10-3-4 17-5-4 12-8-0 19-7-1 4-6-2 9-9-0 19-14-2 21-10-0 16-7-2 10-8-1 16-9-1 21-8-2 10-7-2 10-11-1 17-10-2 11-7-2 13-12-1 8-6-1 11-4-3 9-5-0 14-6-1 13-4-2 8-4-1             | AUGUSTE,ZA  19-7-0 20-4-0 21-7-1 11-10-0 15-3-0 12-6-0 9-8-2 4-4-0 11-11-0 19-8-2 26-7-0 10-3-1 16-8-3 15-7-1 13-4-1 18-6-0 4-5-0 DNP 4-4-0 16-8-0 10-11-1 14-6-2 12-7-2 16-5-1 0-2-0 2-3-2 12-4-0 14-7-1        | VASTURIA,S  5-1-2 5-3-0 9-2-2 7-7-2 11-5-2 6-2-2 7-1-4 12-1-1 10-2-3 19-4-3 5-4-2 11-2-2 10-6-1 5-4-0 17-6-3 5-5-1 0-3-1 11-2-1 11-5-3 7-5-4 9-4-2 7-3-1 12-1-2 17-1-1 15-3-3 7-2-1 12-3-1 10-3-2 | 7-2-1 4-1-0 5-3-2 DNP DNP 0-1-0 2-2-2 DNP 2-1-0 5-5-1 0-0-0 4-2-0 2-1-0 6-0-0 DNP DNP DNP DNP 10-4-1 4-3-0 5-2-1 4-1-0 8-3-0 2-4-1 2-4-0 8-4-0 8-2-0 16-6-0          |                |

# 2014-15 Notre Dame Men's Basketball Notre Dame Team High/Low Analysis (as of Mar 07, 2015) All games

## Notre Dame - TEAM GAME HIGHS

| POINTS                | 104  |         | COPPIN STATE (11-19-14)      |
|-----------------------|------|---------|------------------------------|
|                       | 94   |         | vs Purdue (12-20-14)         |
|                       | 93   |         | MOUNT ST. MARY'S (12-9-14)   |
|                       | 92   |         | NAVY (11-16-14)              |
|                       | 91   |         | NORTHERN ILLINOIS (12-22-14) |
| FIELD GOALS MADE      | 40   |         | COPPIN STATE (11-19-14)      |
|                       | 36   |         | MOUNT ST. MARY'S (12-9-14)   |
| FIELD GOAL ATTEMPTS   | 65   |         | at NC State (1-25-15)        |
|                       | 64   |         | vs Purdue (12-20-14)         |
| FIELD GOAL PERCENTAGE | .660 | (35-53) | at Boston College (2-21-15)  |
|                       | .656 | (40-61) | COPPIN STATE (11-19-14)      |
| 3 PT FIELD GOALS MADE | 14   | ` '     | CHICAGO STATE (11-29-14)     |
|                       | 13   |         | HARTFORD (12-30-14)          |
| 3 PT FG ATTEMPTS      | 30   |         | HARTFORD (12-30-14)          |
|                       | 28   |         | at NC State (1-25-15)        |
|                       | 28   |         | MIAMI (1-17-15)              |
|                       | 28   |         | NORTHERN ILLINOIS (12-22-14) |
| 3 PT FG PERCENTAGE    | .571 | (8-14)  | MOUNT ST. MARY'S (12-9-14)   |
|                       | .560 | (14-25) | CHICAGO STATE (11-29-14)     |
| FREE THROWS MADE      | 27   |         | WAKE FOREST (2-17-15)        |
|                       | 23   |         | SYRACUSE (2-24-15)           |
| FREE THROW ATTEMPTS   | 30   |         | SYRACUSE (2-24-15)           |
|                       | 28   |         | WAKE FOREST (2-17-15)        |
|                       | 28   |         | vs Purdue (12-20-14)         |
| FREE THROW PERCENTAGE | .964 | (27-28) | WAKE FOREST (2-17-15)        |
|                       | .857 | (12-14) | MIAMI (1-17-15)              |
| REBOUNDS              | 44   |         | COPPIN STATE (11-19-14)      |
|                       | 43   |         | at NC State (1-25-15)        |
|                       | 43   |         | at Virginia Tech (1-22-15)   |
| ASSISTS               | 24   |         | COPPIN STATE (11-19-14)      |
|                       | 22   |         | CHICAGO STATE (11-29-14)     |
| STEALS                | 14   |         | BINGHAMTON (11-14-14)        |
|                       | 13   |         | vs UMass (11-22-14)          |
| BLOCKED SHOTS         | 7    |         | MIAMI (1-17-15)              |
|                       | 7    |         | at North Carolina (1-5-15)   |
|                       | 7    |         | GRAMBLING STATE (11-26-14)   |
| TURNOVERS             | 17   |         | vs UMass (11-22-14)          |
|                       | 14   |         | SYRACUSE (2-24-15)           |
| FOULS                 | 21   |         | vs UMass (11-22-14)          |
|                       | 19   |         | at Duke (2-7-15)             |
|                       | 19   |         | at North Carolina (1-5-15)   |

# 2014-15 Notre Dame Men's Basketball Notre Dame High/Low Analysis (as of Mar 07, 2015) All games

# Opponent - GAME HIGHS

| POINTS                | 90    |         | at Duke (2-7-15)              |
|-----------------------|-------|---------|-------------------------------|
|                       | 78    |         | at NC State (1-25-15)         |
|                       | 78    |         | MICHIGAN STATE (12-3-14)      |
|                       | 76    |         | at PITT (1-31-15)             |
|                       | 76    |         | GEORGIA TECH (1-3-15)         |
| FIELD GOALS MADE      | 32    |         | MICHIGAN STATE (12-3-14)      |
|                       | 31    |         | at Duke (2-7-15)              |
|                       | 31    |         | at PITT (1-31-15)             |
|                       | 31    |         | at NC State (1-25-15)         |
| FIELD GOAL ATTEMPTS   | 73    |         | GEORGIA TECH (1-3-15)         |
|                       | 72    |         | COPPIN STATE (11-19-14)       |
| FIELD GOAL PERCENTAGE | .608  | (31-51) | at Duke (2-7-15)              |
|                       | .585  | (31-53) | at PITT (1-31-15)             |
| 3 PT FIELD GOALS MADE | 13    |         | MOUNT ST. MARY'S (12-9-14)    |
|                       | 10    |         | BOSTON COLLEGE (2-4-15)       |
| 3 PT FG ATTEMPTS      | 35    |         | MOUNT ST. MARY'S (12-9-14)    |
|                       | 35    |         | COPPIN STATE (11-19-14)       |
| 3 PT FG PERCENTAGE    | .600  | (9-15)  | at Duke (2-7-15)              |
|                       | .529  | (9-17)  | MICHIGAN STATE (12-3-14)      |
| FREE THROWS MADE      | 20    | ,       | vs UMass (11-22-14)           |
|                       | 19    |         | at Duke (2-7-15)              |
| FREE THROW ATTEMPTS   | 29    |         | vs UMass (11-22-14)           |
|                       | 26    |         | at Duke (2-7-15)              |
| FREE THROW PERCENTAGE | 1.000 | (15-15) | NAVY (11-16-14)               |
|                       | 1.000 | (5-5)   | at Clemson (2-10-15)          |
| REBOUNDS              | 46    | ` ,     | GEORGIA TECH (1-3-15)         |
|                       | 43    |         | at North Carolina (1-5-15)    |
|                       | 43    |         | MICHIGAN STATE (12-3-14)      |
| ASSISTS               | 24    |         | at PITT (1-31-15)             |
|                       | 18    |         | CLEMSON (3-7-15)              |
|                       | 18    |         | at Duke (2-7-15)              |
|                       | 18    |         | at NC State (1-25-15)         |
| STEALS                | 11    |         | SYRACUSE (2-24-15)            |
| 0 : 2: :20            | 11    |         | GEORGIA TECH (1-3-15)         |
| BLOCKED SHOTS         | 5     |         | at Duke (2-7-15)              |
| 22001122 011010       | 5     |         | MICHIGAN STATE (12-3-14)      |
| TURNOVERS             | 20    |         | NAVY (11-16-14)               |
| · Cities verte        | 19    |         | BINGHAMTON (11-14-14)         |
| FOULS                 | 24    |         | vs Purdue (12-20-14)          |
| 1 0020                | 23    |         | FAIRLEIGH DICKINSON (12-6-14) |
|                       | 23    |         | TAIRLEIGH DIORHNOON (12 0-14) |

# 2014-15 Notre Dame Men's Basketball Notre Dame High/Low Analysis (as of Mar 07, 2015) All games

# Notre Dame - GAME LOWS

| POINTS  | 56      |         | VIRGINIA (1-10-15)                                     |
|---|---------|---------|--|
|   | 60      |         | at Duke (2-7-15)                                       |
|   | 60      |         | at Clemson (2-10-15)                                   |
|   | 60      |         | SYRACUSE (2-24-15)                                     |
|   | 62      |         | at Georgia Tech (1-14-15)                              |
| FIELD GOALS MADE                                  | 17      |         | SYRACUSE (2-24-15)                                     |
|   | 20      |         | VIRGINIA (1-10-15)                                     |
|   | 20      |         | at Georgia Tech (1-14-15)                              |
| FIELD GOAL ATTEMPTS                               | 43      |         | at Louisville (3-4-15)                                 |
|   | 45      |         | GRAMBLING STATE (11-26-14)                             |
| FIELD GOAL PERCENTAGE                             | .339    | (20-59) | VIRGINIA (1-10-15)                                     |
| 0.07.5151.0.0041.0.440.5                          | .347    | (17-49) | SYRACUSE (2-24-15)                                     |
| 3 PT FIELD GOALS MADE                             | 3       |         | SYRACUSE (2-24-15)                                     |
|   | 4       |         | FAIRLEIGH DICKINSON (12-6-14)                          |
| 3 PT FG ATTEMPTS                                  | 4<br>13 |         | GEORGIA TECH (1-3-15)                                  |
| 3 PT FG ATTEMPTS                                  | 14      |         | at Boston College (2-21-15) MOUNT ST. MARY'S (12-9-14) |
| 3 PT FG PERCENTAGE                                | .136    | (3-22)  | SYRACUSE (2-24-15)                                     |
| 3 FTT G FERGENTAGE                                | .211    | (4-19)  | GEORGIA TECH (1-3-15)                                  |
| FREE THROWS MADE                                  | 6       | (4-17)  | VIRGINIA (1-10-15)                                     |
| THEE THROWS WADE                                  | 6       |         | at Duke (2-7-15)                                       |
| FREE THROW ATTEMPTS                               | 10      |         | HARTFORD (12-30-14)                                    |
|   | 12      |         | VIRGINIA (1-10-15)                                     |
|   | 12      |         | at Boston College (2-21-15)                            |
| FREE THROW PERCENTAGE                             | .353    | (6-17)  | at Duke (2-7-15)                                       |
|   | .500    | (6-12)  | VIRGINIA (1-10-15)                                     |
| REBOUNDS  | 23      |         | at PITT (1-31-15)                                      |
|   | 26      |         | MICHIGAN STATE (12-3-14)                               |
|   | 26      |         | at North Carolina (1-5-15)                             |
|   | 26      |         | at Georgia Tech (1-14-15)                              |
|   | 26      |         | at Duke (2-7-15)                                       |
|   | 26      |         | at Clemson (2-10-15)                                   |
|   | 26      |         | at Louisville (3-4-15)                                 |
| ASSISTS   | 7       |         | MICHIGAN STATE (12-3-14)                               |
| CTEALC  | 10      |         | VIRGINIA (1-10-15)                                     |
| STEALS  | 2       |         | GRAMBLING STATE (11-26-14)                             |
| BLOCKED SHOTS                                     | 3       |         | at Duke (2-7-15)                                       |
| BLOCKED SHOTS                                     | 1<br>1  |         | vs Providence (11-23-14) VIRGINIA (1-10-15)            |
|   | 1       |         | at Georgia Tech (1-14-15)                              |
|   | 1       |         | at PITT (1-31-15)                                      |
|   | 1       |         | at Louisville (3-4-15)                                 |
| TURNOVERS   | 4       |         | MICHIGAN STATE (12-3-14)                               |
| . S. C. V. C. | 4       |         | CLEMSON (3-7-15)                                       |
| FOULS   | 7       |         | BOSTON COLLEGE (2-4-15)                                |
|   | 8       |         | CHICAGO STATE (11-29-14)                               |
|   | 8       |         | MOUNT ST. MARY'S (12-9-14)                             |
|   |         |         | ·  |

# 2014-15 Notre Dame Men's Basketball Notre Dame High/Low Analysis (as of Mar 07, 2015) All games

# Opponent - GAME LOWS

| POINTS                | 39   |         | BINGHAMTON (11-14-14)         |
|-----------------------|------|---------|-------------------------------|
|                       | 42   |         | CHICAGO STATE (11-29-14)      |
|                       | 53   |         | NAVY (11-16-14)               |
|                       | 54   |         | GRAMBLING STATE (11-26-14)    |
|                       | 57   |         | FAIRLEIGH DICKINSON (12-6-14) |
| FIELD GOALS MADE      | 13   |         | BINGHAMTON (11-14-14)         |
|                       | 16   |         | NAVY (11-16-14)               |
| FIELD GOAL ATTEMPTS   | 49   |         | BINGHAMTON (11-14-14)         |
|                       | 49   |         | vs UMass (11-22-14)           |
| FIELD GOAL PERCENTAGE | .265 | (13-49) | BINGHAMTON (11-14-14)         |
|                       | .309 | (17-55) | CHICAGO STATE (11-29-14)      |
| 3 PT FIELD GOALS MADE | 3    | ,       | BINGHAMTON (11-14-14)         |
|                       | 3    |         | GRAMBLING STATE (11-26-14)    |
| 3 PT FG ATTEMPTS      | 8    |         | at PITT (1-31-15)             |
|                       | 10   |         | GRAMBLING STATE (11-26-14)    |
|                       | 10   |         | at Georgia Tech (1-14-15)     |
| 3 PT FG PERCENTAGE    | .176 | (3-17)  | BINGHAMTON (11-14-14)         |
|                       | .217 | (5-23)  | CHICAGO STATE (11-29-14)      |
| FREE THROWS MADE      | 1    |         | HARTFORD (12-30-14)           |
|                       | 3    |         | CHICAGO STATE (11-29-14)      |
|                       | 3    |         | FAIRLEIGH DICKINSON (12-6-14) |
|                       | 3    |         | BOSTON COLLEGE (2-4-15)       |
| FREE THROW ATTEMPTS   | 2    |         | HARTFORD (12-30-14)           |
|                       | 4    |         | CHICAGO STATE (11-29-14)      |
| FREE THROW PERCENTAGE | .429 | (3-7)   | FAIRLEIGH DICKINSON (12-6-14) |
|                       | .444 | (4-9)   | MOUNT ST. MARY'S (12-9-14)    |
| REBOUNDS              | 20   |         | at Boston College (2-21-15)   |
|                       | 23   |         | vs Providence (11-23-14)      |
| ASSISTS               | 4    |         | BINGHAMTON (11-14-14)         |
|                       | 4    |         | vs UMass (11-22-14)           |
| STEALS                | 0    |         | BINGHAMTON (11-14-14)         |
|                       | 1    |         | at Virginia Tech (1-22-15)    |
| BLOCKED SHOTS         | 0    |         | NAVY (11-16-14)               |
|                       | 0    |         | GRAMBLING STATE (11-26-14)    |
|                       | 0    |         | FAIRLEIGH DICKINSON (12-6-14) |
|                       | 0    |         | GEORGIA TECH (1-3-15)         |
| TURNOVERS             | 6    |         | GRAMBLING STATE (11-26-14)    |
|                       | 7    |         | COPPIN STATE (11-19-14)       |
|                       | 7    |         | at North Carolina (1-5-15)    |
| FOULS                 | 12   |         | HARTFORD (12-30-14)           |
|                       | 12   |         | VIRGINIA (1-10-15)            |

# 2014-15 Notre Dame Men's Basketball Notre Dame Player High/Low Analysis (as of Mar 07, 2015) All games

## Notre Dame - INDIVIDUAL GAME HIGHS

| Dointo                   | 27    |       | Jorian Crant va Michigan State (12, 2, 14)      |
|--------------------------|-------|-------|---|
| Points                   | 27    |       | Jerian Grant vs Michigan State (12-3-14)        |
|                          | 26    |       | Zach Auguste vs Florida State (12-13-14)        |
|                          | 26    |       | Jerian Grant vs Chicago State (11-29-14)        |
|                          | 25    |       | Jerian Grant at NC State (1-25-15)              |
|                          | 24    |       | Jerian Grant vs Wake Forest (2-17-15)           |
|                          | 24    |       | Jerian Grant vs Georgia Tech (1-3-15)           |
| 5' 11 0 1 M 1            | 24    |       | Jerian Grant vs UMass (11-22-14)                |
| Field Goals Made         | 11    |       | Zach Auguste vs Florida State (12-13-14)        |
|                          | 10    |       | Jerian Grant vs Georgia Tech (1-3-15)           |
|                          | 10    |       | Jerian Grant vs UMass (11-22-14)                |
| Field Goal Att.          | 18    |       | Jerian Grant vs Georgia Tech (1-3-15)           |
|                          | 17    |       | Jerian Grant at NC State (1-25-15)              |
|                          | 17    | (0.0) | Jerian Grant vs Michigan State (12-3-14)        |
| FG Pct (min 5 made)      | 1.000 | (9-9) | Zach Auguste vs Coppin State (11-19-14)         |
|                          | 1.000 | (7-7) | Bonzie Colson at Louisville (3-4-15)            |
|                          | 1.000 | (7-7) | Zach Auguste vs Northern Illinois (12-22-14)    |
|                          | 1.000 | (7-7) | Steve Vasturia vs Mount St. Mary's (12-9-14)    |
|                          | 1.000 | (5-5) | Zach Auguste vs Grambling State (11-26-14)      |
| 3-Point FG Made          | 6     |       | Jerian Grant vs Chicago State (11-29-14)        |
|                          | 5     |       | Pat Connaughton at Virginia Tech (1-22-15)      |
|                          | 5     |       | Pat Connaughton vs Northern Illinois (12-22-14) |
|                          | 5     |       | V.J. Beachem vs Coppin State (11-19-14)         |
| 3-Point FG Att.          | 9     |       | Pat Connaughton vs Virginia (1-10-15)           |
|                          | 9     |       | Pat Connaughton vs Northern Illinois (12-22-14) |
| 3-Pt FG Pct (min 2 made) | 1.000 | (3-3) | Demetrius Jackson vs Purdue (12-20-14)          |
|                          | 1.000 | (3-3) | Steve Vasturia vs Mount St. Mary's (12-9-14)    |
|                          | 1.000 | (2-2) | Steve Vasturia vs Clemson (3-7-15)              |
|                          | 1.000 | (2-2) | V.J. Beachem at Boston College (2-21-15)        |
|                          | 1.000 | (2-2) | Demetrius Jackson vs UMass (11-22-14)           |
| Free Throws Made         | 9     |       | Jerian Grant vs Syracuse (2-24-15)              |
|                          | 9     |       | Jerian Grant at NC State (1-25-15)              |
| Free Throw Att.          | 12    |       | Jerian Grant vs Syracuse (2-24-15)              |
|                          | 11    |       | Jerian Grant at NC State (1-25-15)              |
| FT Pct (min 3 made)      | 1.000 | (8-8) | Jerian Grant vs Wake Forest (2-17-15)           |
|                          | 1.000 | (7-7) | Demetrius Jackson at Louisville (3-4-15)        |
|                          | 1.000 | (7-7) | Jerian Grant at Clemson (2-10-15)               |
|                          | 1.000 | (6-6) | Jerian Grant at North Carolina (1-5-15)         |
|                          | 1.000 | (6-6) | Zach Auguste at North Carolina (1-5-15)         |
|                          | 1.000 | (5-5) | Steve Vasturia at Louisville (3-4-15)           |
|                          | 1.000 | (5-5) | Pat Connaughton at Georgia Tech (1-14-15)       |
|                          | 1.000 | (5-5) | Pat Connaughton vs Michigan State (12-3-14)     |
|                          | 1.000 | (4-4) | Pat Connaughton vs Syracuse (2-24-15)           |
|                          | 1.000 | (4-4) | Demetrius Jackson at Boston College (2-21-15)   |
|                          | 1.000 | (4-4) | Demetrius Jackson vs Wake Forest (2-17-15)      |
|                          | 1.000 | (4-4) | Bonzie Colson vs Wake Forest (2-17-15)          |
|                          | 1.000 | (4-4) | Steve Vasturia vs Duke (1-28-15)                |
|                          | 1.000 | (4-4) | Jerian Grant at Virginia Tech (1-22-15)         |
|                          | 1.000 | (4-4) | Bonzie Colson at Georgia Tech (1-14-15)         |
|                          | 1.000 | (4-4) | Demetrius Jackson vs Florida State (12-13-14)   |
|                          | 1.000 | (4-4) | Martinas Geben vs Mount St. Mary's (12-9-14)    |
|                          | 1.000 | (4-4) | Jerian Grant vs Chicago State (11-29-14)        |
|                          | 1.000 | (3-3) | Pat Connaughton at PITT (1-31-15)               |
|                          | 1.000 | (3-3) | Bonzie Colson at Virginia Tech (1-22-15)        |
|                          |       | ` -/  | J   |

|               | 4.000 | (0, 0) | 7   1   1   0   0 |
|---------------|-------|--------|---|
|               | 1.000 | (3-3)  | Zach Auguste vs Coppin State (11-19-14)   |
| Rebounds      | 15    |        | Pat Connaughton vs Syracuse (2-24-15)   |
|               | 14    |        | Pat Connaughton vs Purdue (12-20-14)  |
| Assists       | 12    |        | Jerian Grant vs Duke (1-28-15)  |
|               | 11    |        | Jerian Grant at Boston College (2-21-15)  |
| Steals        | 5     |        | Jerian Grant vs Wake Forest (2-17-15)   |
|               | 5     |        | Demetrius Jackson vs UMass (11-22-14)   |
|               | 5     |        | Jerian Grant vs Binghamton (11-14-14)   |
| Blocked Shots | 3     |        | Bonzie Colson vs Wake Forest (2-17-15)  |
|               | 3     |        | Pat Connaughton at North Carolina (1-5-15)  |
| Turnovers     | 7     |        | Pat Connaughton vs UMass (11-22-14)   |
|               | 5     |        | Jerian Grant at Louisville (3-4-15)   |
|               | 5     |        | Jerian Grant at Georgia Tech (1-14-15)  |
|               | 5     |        | Jerian Grant vs Georgia Tech (1-3-15)   |
| Fouls         | 5     |        | Pat Connaughton at NC State (1-25-15)   |
|               | 5     |        | Steve Vasturia at Virginia Tech (1-22-15)   |
|               | 5     |        | Jerian Grant at North Carolina (1-5-15)   |
|               | 5     |        | Martinas Geben vs Purdue (12-20-14)   |
|               | 5     |        | Zach Auguste vs Purdue (12-20-14)   |
|               | 5     |        | Austin Burgett vs Providence (11-23-14)   |
|               |       |        |   |

# 2014-15 Notre Dame Men's Basketball Notre Dame Opponent High/Low Analysis (as of Mar 07, 2015) All games

# OPPONENT INDIVIDUAL GAME HIGHS

| Points                   | 38    |       | HENTON, LaDontae vs Providence (11-23-14)    |
|--------------------------|-------|-------|--|
|                          | 28    |       | Olivier Hanlan vs Boston College (2-4-15)    |
|                          | 26    |       | Devin Thomas vs Wake Forest (2-17-15)        |
|                          | 23    |       | HARRELL, Montrezl at Louisville (3-4-15)     |
|                          | 22    |       | BLOSSOMGAME, Jaron vs Clemson (3-7-15)       |
|                          | 22    |       | Aaron Brown at Boston College (2-21-15)      |
|                          | 22    |       | Jahlil Okafor vs Duke (1-28-15)              |
|                          | 22    |       | Denzel Valentine vs Michigan State (12-3-14) |
| Field Goals Made         | 14    |       | HENTON, LaDontae vs Providence (11-23-14)    |
|                          | 11    |       | Olivier Hanlan vs Boston College (2-4-15)    |
| Field Goal Att.          | 21    |       | Aaron Brown at Boston College (2-21-15)      |
|                          | 19    |       | Marcus Georges-Hunt vs Georgia Tech (1-3-15) |
|                          | 19    |       | Branden Dawson vs Michigan State (12-3-14)   |
|                          | 19    |       | HENTON, LaDontae vs Providence (11-23-14)    |
| FG Pct (min 5 made)      | 1.000 | (7-7) | Bryn Forbes vs Michigan State (12-3-14)      |
|                          | .833  | (5-6) | Chris Bolden at Georgia Tech (1-14-15)       |
| 3-Point FG Made          | 6     |       | Olivier Hanlan vs Boston College (2-4-15)    |
|                          | 5     |       | Chris Martin vs Mount St. Mary's (12-9-14)   |
| 3-Point FG Att.          | 9     |       | Olivier Hanlan vs Boston College (2-4-15)    |
|                          | 9     |       | Chris Martin vs Mount St. Mary's (12-9-14)   |
| 3-Pt FG Pct (min 2 made) | 1.000 | (4-4) | Bryn Forbes vs Michigan State (12-3-14)      |
|                          | 1.000 | (3-3) | Chris Bolden at Georgia Tech (1-14-15)       |
|                          | 1.000 | (2-2) | Darius Leonard vs Wake Forest (2-17-15)      |
|                          | 1.000 | (2-2) | James Robinson at PITT (1-31-15)             |
|                          | 1.000 | (2-2) | James Palmer vs Miami (1-17-15)              |
|                          | 1.000 | (2-2) | Mark Nwakamma vs Hartford (12-30-14)         |
|                          | 1.000 | (2-2) | Octeus, Jon vs Purdue (12-20-14)             |
| Free Throws Made         | 9     |       | Derrick Gordon vs UMass (11-22-14)           |
|                          | 7     |       | HARRELL, Montrezl at Louisville (3-4-15)     |
| Free Throw Att.          | 12    |       | HARRELL, Montrezl at Louisville (3-4-15)     |
|                          | 12    |       | Derrick Gordon vs UMass (11-22-14)           |
| FT Pct (min 3 made)      | 1.000 | (6-6) | Devin Thomas vs Wake Forest (2-17-15)        |
|                          | 1.000 | (6-6) | Meeks, Kennedy at North Carolina (1-5-15)    |
|                          | 1.000 | (5-5) | NNOKO, Landry vs Clemson (3-7-15)            |
|                          | 1.000 | (4-4) | Jamel Artis at PITT (1-31-15)                |
|                          | 1.000 | (4-4) | Malcolm Brogdon vs Virginia (1-10-15)        |
|                          | 1.000 | (4-4) | Marcus Georges-Hunt vs Georgia Tech (1-3-15) |
|                          | 1.000 | (4-4) | Marin Maric vs Northern Illinois (12-22-14)  |
|                          | 1.000 | (4-4) | DESROSIERS, Carson vs Providence (11-23-14)  |
|                          | 1.000 | (4-4) | Donte Clark vs UMass (11-22-14)              |
|                          | 1.000 | (4-4) | Edward Alade vs Navy (11-16-14)              |
|                          | 1.000 | (4-4) | Tilman Dunbar vs Navy (11-16-14)             |
|                          | 1.000 | (3-3) | B.J. Johnson vs Syracuse (2-24-15)           |
|                          | 1.000 | (3-3) | Dennis Clifford at Boston College (2-21-15)  |
|                          | 1.000 | (3-3) | HALL, Rod at Clemson (2-10-15)               |
|                          | 1.000 | (3-3) | Tyus Jones vs Duke (1-28-15)                 |
|                          | 1.000 | (3-3) | Sheldon McClellan vs Miami (1-17-15)         |
|                          | 1.000 | (3-3) | Scott, Bryson vs Purdue (12-20-14)           |
|                          | 1.000 | (3-3) | HARRIS, Tyler vs Providence (11-23-14)       |
|                          | 1.000 | (3-3) | Justin McFadden vs Binghamton (11-14-14)     |
| Rebounds                 | 18    |       | Branden Dawson vs Michigan State (12-3-14)   |
|                          | 17    |       | Jahlil Okafor vs Duke (1-28-15)              |
| Assists                  | 10    |       | James Robinson at PITT (1-31-15)             |

|               | 7 | Tyus Jones at Duke (2-7-15)                 |
|---------------|---|---|
|               | 7 | Lacey, Trevor at NC State (1-25-15)         |
| Steals        | 6 | Michael Gbinije vs Syracuse (2-24-15)       |
|               | 3 | Madison Jones vs Wake Forest (2-17-15)      |
|               | 3 | BLOSSOMGAME, Jaron at Clemson (2-10-15)     |
|               | 3 | Dimitri Batten vs Boston College (2-4-15)   |
|               | 3 | Martin, Cody at NC State (1-25-15)          |
|               | 3 | Josh Heath at Georgia Tech (1-14-15)        |
|               | 3 | Travis Jorgenson vs Georgia Tech (1-3-15)   |
| Blocked Shots | 4 | Mawdo Sallah vs Mount St. Mary's (12-9-14)  |
|               | 3 | Demarco Cox at Georgia Tech (1-14-15)       |
| Turnovers     | 6 | Rakeem Christmas vs Syracuse (2-24-15)      |
|               | 5 | Patrick Heckmann vs Boston College (2-4-15) |
|               | 5 | Lacey, Trevor at NC State (1-25-15)         |
| Fouls         | 5 | MATHIANG, Mangok at Louisville (3-4-15)     |
|               | 5 | Rakeem Christmas vs Syracuse (2-24-15)      |
|               | 5 | Abu, Abdul-Malik at NC State (1-25-15)      |
|               | 5 | Davon Reed vs Miami (1-17-15)               |
|               | 5 | Meeks, Kennedy at North Carolina (1-5-15)   |
|               | 5 | Chris Bolden vs Georgia Tech (1-3-15)       |
|               | 5 | Travis Trice vs Michigan State (12-3-14)    |
|               | 5 | Will Kelly vs Navy (11-16-14)               |