

# 2016 MIAMI BASEBALL GAME NOTES

Miami Athletic Communications • 5821 San Amaro Drive • Coral Gables, FL 33146

HurricaneSports.com • Twitter & Instagram: @CanesBaseball • Facebook: Facebook.com/TheUBaseball
Home to Four National Championships (1982, 1985, 1999, 2001) and 43 Consecutive NCAA Postseason Appearances

### **SERIES INFORMATION**

Dates: Friday, April 22, 2016 - Sunday, April 24, 2016 Game Times: 7:00 p.m. | 7:00 p.m. | 1:00 p.m. Site: Coral Gables, Fla. | Mark Light Field (4,999)

TV: ESPN3 / WatchESPN (all three games)

Flagship Radio: 560 WQAM | WQAM.com (Saturday, Sunday)

• Talent: Joe Zagacki (pxp)

Student Radio: WVUM 90.5 FM | WVUM.org (all games)

Spanish Radio: Radio Caracol 1020 / 1040 AM (Saturday)

• Talent: Joe Martinez, Chamby Campos, Lonnie Berry

Live Stats: HurricaneSports.com

In-Game Updates: @CanesBaseball / @MiamiHurricanes

Postgame Recap: HurricaneSports.com

Series History: Virginia leads, 24-23 Coral Gables: Series tied, 11-11 Charlottesville: Virginia leads, 11-10

Neutral: Series tied, 2-2

First Meeting: May 26, 1985 - Miami won, 11-6 Last Meeting: May 20, 2015 - Miami won, 9-5

Streak: Miami, two wins

### **#1 MIAMI** 29-6, 13-3 ACC

**2015:** 50-17, 22-8 ACC (College World Series) **Last Game:** April 20, 2016 (Coral Gables, Fla.)

3-4 loss, #21 FAU

 Head Coach:
 Jim Morris (Elon, 1973)

 DI Career:
 1,514-655-4 (35th season)

 at UM:
 1,010-411-3 (23rd season)

vs UVA: 22-24-0

Friday: SR LHP Thomas Woodrey (4-2, 4.43 ERA)
Saturday: SOPH LHP Michael Mediavilla (6-1, 4.02 ERA)
Sunday: JR LHP Danny Garcia (6-2, 2.08 ERA)

#### **VIRGINIA** 24-16, 9-9 ACC

2015: 44-24, 15-15 ACC (national champions)
Last Game: April 20, 2016 (Charlottesville, Va.)

5-11 loss, VCU

 Head Coach:
 Brian O'Connor (Creighton, 1993)

 DI Career:
 582-217-2 (13th season)

 at UVA:
 582-217-2 (13th season)

Twitter: @UVABaseball

Friday: JR RHP Connor Jones (7-1, 2.17 ERA)
Saturday: SOPH LHP Adam Haseley (6-1, 1.60 ERA)
Sunday: JR RHP Alec Bettinger (0-4, 5.47 ERA)

#### MIAMI ATHLETICS COMMUNICATIONS

Camron Ghorbi (Miami, 2011) c.ghorbi@miami.edu | @CamronGhorbi (305) 284-3230 (office) (786-877-7329 (cell)

#### **GAMES 36-38**

#### CORAL GABLES, FLA. (Alex Rodriguez Park at Mark Light Field)



#1 **MIAMI** HURRICANES (29-6, 13-3 ACC)

Head Coach: Jim Morris (Elon, 1973)

Career Division I Record: 1,514-655-4 (35th season) | Record at UM: 1,010-411-3 (23rd season)



VIRGINIA CAVALIERS (24-16, 9-9 ACC)


Head Coach: Brian O'Connor (Creighton, 1993)

Career Division I Record: 582-217-2 (13th season) | Record at UVA: 582-217-2 (13th season)

#### **WEEKEND STORYLINES & NEWS**

- Miami is the No. 1 team in five of six polls, ranking No. 1 for back-to-back weeks for the first time since June 3/10, 2008.
- Miami trails the all-time series with Virginia 23-24. The two teams met four times during the 2015 season and split (2-2).
- The Hurricanes fell 4-3 to No. 21 FAU on Wednesday at The Light, marking the team's first midweek loss of 2016 (9-1).
- By capturing two of three games in its last series at Duke, Miami won its seventh straight series dating to Feb. 26-28.
- Miami's 26-4 start to the season was the Hurricanes' best **through 30 games** since starting **27-3** to open the **2008** season.
- The team's 13-3 conference record is the best in the ACC Miami has won the ACC Coastal Division two straight years.
- In the most recent NCAA RPI release on April 21, UM was ranked No. 3 with nine wins against the current RPI top 25 (9-4).
- Head coach Jim Morris won his 1,000th game at the University of Miami in a 5-4 walk-off win over Clemson on March 26. With a 4-0 victory over FGCU on April 5, Morris moved past Larry Hays (1,508) into fifth in all-time Division I wins.
- . Miami's .983 fielding percentage through April 21 was the fourth-best mark in the country & the ACC's best percentage.
- Junior Zack Collins opened the week ranked third among active Division I players in career home runs (34) and RBI (163).
- Junior Bryan Garcia sits in third place in all-time saves (35) at Miami; he is the nation's active leader in career saves.
- In a preseason poll of ACC head coaches, the Hurricanes were picked to win the ACC Coastal Division in 2016.
   The Hurricanes made their 24th trip to the College World Series in 2015, finishing 50-17 overall and 22-8 in ACC play.

#### PROJECTED STARTERS



Game 1: Thomas Woodrey 4-2, 4.43 ERA



Game 2: Michael Mediavilla 6-1, 4.02 ERA



Game 3: Danny Garcia 6-2, 2.08 ERA

	POTENTIAL STARTING LINEUP										
Pos.	#	Player	AVG	AB	R	Н	2B	3B	HR	RBI	SB-SBA
C	0	<b>Zack Collins</b>	.413	104	30	43	6	0	8	40	0-1
1B	17	Christopher Barr	.248	125	20	31	1	2	0	13	7-7
2B	4	Johnny Ruiz	.323	130	24	42	7	0	1	30	2-5
3B	16	Edgar Michelangeli	.285	123	19	35	4	1	0	17	1-3
SS	51	<b>Brandon Lopez</b>	.370	108	20	40	8	0	0	20	0-1
LF	24	<b>Jacob Heyward</b>	.216	116	24	25	6	0	2	18	5-7
CF	9	Carl Chester	.371	132	34	49	8	0	0	17	10-15
RF	13	Willie Abreu	.254	126	27	32	8	1	6	33	4-6
DH	2	Randy Batista	.200	60	13	12	0	0	0	4	2-3



#### 2016 SCHEDULE (29-6, 13-3 ACC) DATE OPPONENT TIME / RESULT DAY eb. 13 Saturday FanFest & Alumni Game\*\* W. 17-4 Feb. 19 Friday **RUTGERS** W, 4-1 Feb. 20 Saturday RUTGERS W 2-N Feb. 21 Sunday RUTGERS W, 8-1 ST. THOMAS (FL) Feb. 24 Wednesday W. 7-6 (10) Feb. 26 Friday #1 FLORIDA L. 0-5 Feh. 27 Saturday #1 FLORIDA W. 5-3 Feb. 28 Sunday #1 FLORIDA L. 3-7 March 1 Tuesday at Miami Marlins (exhibition) L, 1-5 March 2 Wednesday **FGCU** W. 6-2 March 4 Friday MANHATTAN W. 10-0 March 5 Saturday MANHATTAN W, 14-4 March 6 MANHATTAN W 7-4 Sunday March 8 Tuesday MAINE W, 6-2 March 9 Wednesday STETSON W. 4-2 March 11 Friday at Virginia Tech\* 1.3-14 March 12 W, 8-6 Saturday at Virginia Tech\* March 13 Sunday at Virginia Tech\* W. 7-2 March 16 at UCF W. 5-2 Wednesday March 18 LOUISVILLE\* W, 8-4 Friday LOUISVILLE\* W. 6-3 March 19 Saturday March 20 LOUISVILLE\* L, 3-4 Sunday March 23 Wednesday BETHUNE-COOKMAN W, 5-4 March 25 W. 9-8 CLEMSON\* Friday March 26 Saturday **CLEMSON\*** W, 5-4 March 27 Sunday **CLEMSON\*** W, 10-5 March 30 Wednesday at FAU postponed April 1 **NORTH CAROLINA\*** W. 10-4 Friday April 2 **NORTH CAROLINA\*** W. 7-3 Saturday April 3 Sunday **NORTH CAROLINA\*** W. 7-4 April 5 at FGCU W, 4-N Tuesday April 8 at Notre Dame\* (1) cancelled Saturday April 9 Saturday at Notre Dame\* (2) cancelled April 10 W. 10-2 Sunday at Notre Dame\* April 12 Tuesday **NOVA SOUTHEASTERN** W, 8-3 April 13 Wednesday **IICF** W. 8-4 April 15 at Duke\* W. 14-2 Friday April 16 at Duke\* L. 5-12 Saturday April 17 W, 9-0 Sunday at Duke\* April 20 FAU Wednesday L. 3-4 April 22 Friday **VIRGINIA\*** 7:00 p.m. VIRGINIA\* April 23 Saturday 7:00 p.m. April 24 Sunday **VIRGINIA\*** 1:00 p.m. April 29 Friday FLORIDA A&M 7:00 p.m. April 30 FLORIDA A&M 7:00 p.m. Saturday May 1 Sunday FLORIDA A&M 1:00 p.m. May 4 FAU 7:00 p.m. Wednesday May 7 Saturday at Georgia Tech\* 7:00 p.m. May 8 Sunday at Georgia Tech\* 4:00 p.m. May 9 Monday at Georgia Tech\* 7:00 p.m. May 10 BETHUNE-COOKMAN 7:00 p.m. Tuesday May 13 Friday PITTSRIIRGH\* 7:00 p.m. May 14 PITTSBURGH\* 7:00 p.m. Saturday May 15 PITTSBURGH\* 1:00 p.m. Sunday May 17 Tuesday **FGCII** 7:00 p.m. May 19 Thursday at Florida State\* 6:00 p.m. May 20 Friday at Florida State\* 6:00 p.m. 1:00 p.m. May 21 Saturday at Florida State<sup>4</sup> 2016 ACC Championship (Durham, N.C) May 24-29 Tues.-Sun.

Home games in CAPS, played at Mark Light Field in Coral Gables, Fla.

indicates Atlantic Coast Conference game



Location	Coral Gables, Fla.
Enrollment	15,629
Founded	1925
Nickname	Hurricanes
Colors	Orange (PMS 1665), Green (PMS 3435) and White
President	Dr. Julio Frenk
Athletics Director	Blake James
Conference	Atlantic Coast Conference
Stadium / Capacity	Alex Rodriguez Park at Mark Light Field / 4,999
Ticket Office Phone	305-284-2263

# **BASEBALL COACHING / SUPPORT STAFF**

Head Coach	Jim Morris			
Record at Miami / Seasons	1,010-411-3 (.719) / 22+			
Career Division I Record / Seasons	1,514-655-4 (.695) / 34+			
Career Coaching Record / Seasons	1,644-694-4 (.700) / 38+			

Associate Head Coach / Hitting / Recruiting Coor. Gino DiMare (Miami, 1998)
Assistant Coach / Pitching J.D. Arteaga (Miami, 2002)
Assistant Coach / Catchers Norberto Lopez (Nova Southeastern, 1999)

Strength & Conditioning Coach
Athletic Trainer

Brian Gabriel (Incarnate Word, 1996)
H.R. Powell (Montclair State, 2013)

Director of Baseball Operations / Camps Robert "G.M." McDaniel (FIU, 2003)

#### PROGRAM HISTORY

First Year of Baseball	1940
All-Time Program Record	2,481-995-18 (.708)
College World Series Appearances / Last	24 / 2015
College World Series Record	48-40 (.545)
NCAA Regional Appearances/ Last	44 / 2015
NCAA Regional Record	122-44 (.735)
NCAA Super Regional Appearances / Last	11 / 2015
NCAA Super Regional Record	16-10 (.615)
Last Postseason Opponent	Florida / 2015
	College World Series (Omaha, Neb.)
Result	Lost, 2-10

### **POSTSEASON HISTORY**

National Championships: 4 (1982, 1985, 1999, 2001)

**College World Series Appearances: 24** (1974, 1978, 1979, 1980, 1981, 1982, 1984, 1985, 1986, 1988, 1989, 1992, 1994, 1995, 1996, 1997, 1998, 1999, 2001, 2003, 2004, 2006, 2008, 2015)

**Super Regional Appearances: 11** (1999, 2000, 2001, 2002, 2003, 2004, 2005, 2006, 2008, 2010, 2015)

Super Regional Titles: 7 (1999, 2001, 2003, 2004, 2006, 2008, 2015)

**NCAA Regional Appearances: 44** (1971, 1973, 1974, 1975, 1976, 1977, 1978, 1979, 1980, 1981, 1982, 1983, 1984, 1985, 1986, 1987, 1988, 1989, 1990, 1991, 1992, 1993, 1994, 1995, 1996, 1997, 1998, 1999, 2000, 2001, 2002, 2003, 2004, 2005, 2006, 2007, 2008, 2009, 2010, 2011, 2012, 2013, 2014, 2015)

**NCAA Regional Titles: 28** (1974, 1978, 1979, 1980, 1981, 1982, 1984, 1985, 1986, 1988, 1989, 1992, 1994, 1995, 1996, 1997, 1998, 1999, 2001, 2002, 2003, 2004, 2005, 2006, 2008, 2010, 2015)







<sup>\*</sup> indicates Atlantic Coast Conference game



# JBaseBall

No.	Name	Pos.	B/T	HT.	WT.	Year	Hometown / High School / Previous School
0	Zack Collins	C	L/R	6-3	220	Jr.	Pembroke Pines, Fla. / American Heritage
2	Randy Batista	INF	S/R	6-0	185	Jr.	Kissimmee, Fla. / Gateway / Indian River St.
4	Johnny Ruiz	INF	L/R	5-11	195	Jr.	Coral Gables, Fla. / Westminster Christian
9	Carl Chester	OF	R/R	6-0	200	Soph.	Longwood, Fla. / Lake Brantley
10	Romy Gonzalez	INF	R/R	6-2	200	Fr.	Miami, Fla. / American Senior
13	Willie Abreu	OF	L/L	6-4	225	Jr.	Hialeah, Fla. / Mater Academy
14	Danny Garcia	LHP	L/L	6-1	195	Jr.	Miami, Fla. / Westwood Christian
16	Edgar Michelangeli	INF	R/R	6-1	210	R-Jr.	Miami, Fla. / Florida Christian
17	Christopher Barr	1B	L/L	6-1	200	R-Jr.	Royal Palm Beach, Fla. / Royal Palm Beach
18	Michael Mediavilla	LHP	L/L	6-5	225	Soph.	Hialeah, Fla. / Mater Academy
19	Bryan Garcia	RHP	R/R	6-1	205	Jr.	Miami, Fla. / Christopher Columbus
21	Isaiah Musa	RHP	R/R	6-0	170	Fr.	Miami, Fla. / Westminster Christian
24	Jacob Heyward	OF	R/R	6-3	210	Jr.	McDonough, Ga. / Eagle's Landing Christian
27	Daniel Epstein	LHP	L/L	6-0	160	R-Fr.	Weston, Fla. / University School
31	Barry Buchowski	OF	R/R	6-3	215	Jr.	Moorestown, N.J. / St. Augustine / Indian River St.
35	Devin Meyer	RHP	L/R	6-3	190	R-Fr.	Coral Springs, Fla. / Coral Springs Christian
36	Ryan Alvarez	0F	L/R	6-1	185	Fr.	Miami, Fla. / Christopher Columbus
37	Keven Pimentel	RHP	R/R	6-3	225	R-Fr.	Huntington Station, N.Y. / Montverde Academy
39	Cooper Hammond	RHP	R/R	6-3	205	Jr.	Venice, Fla. / Venice Senior
40	Joe Gomez	C	S/R	6-0	190	Jr.	Wellington, Fla. / King / Indian River St.
41	Alex MacDonagh	C	R/R	6-0	177	Fr.	Milton, Mass. / Milton Academy
43	Thomas Woodrey	LHP	L/L	6-3	205	Sr.	Lighthouse Point, Fla. / Cardinal Gibbons
44	Peter Crocitto	C/1B	R/R	6-0	205	Soph.	Palm City, Fla. / South Fork
45	Ryan Guerra	RHP	R/R	6-1	220	R-Jr.	Miami, Fla. / Christopher Columbus
47	Enrique Sosa	RHP	R/R	5-10	180	Sr.	Panama City, Panama / Academia Interamericana
51	Brandon Lopez	SS	R/R	6-1	190	Sr.	Miramar, Fla. / American Heritage
52	Frankie Bartow	RHP	R/R	6-3	180	Fr.	Miami, Fla / TERRA
53	Andrew Cabezas	RHP	R/R	6-0	180	Fr.	Miami, Fla. / Coral Gables Senior
55	Jesse Lepore	RHP	R/R	6-4	210	Soph.	Beverly Hills, Fla. / Trinity Catholic

Head Coach: Jim Morris, Elon (1973), 23rd season

Assistant Coaches: Gino DiMare, Miami (1998), 17th season

J.D. Arteaga, Miami (2002), 14th season

Norberto Lopez, Nova Southeastern (1999), first season

**Strength & Conditioning Coach:** Brian Gabriel, Incarnate Word (1996), third season **Director of Baseball Operations & Camps:** Robert McDaniel, FIU (2003), 14th season

Athletic Trainer: H.R. Powell, Montclair State (2013), first season Communications: Camron Ghorbi, Miami (2011), fifth season

#### **PRONUNCIATION GUIDE**

uh-BRAY-oo Willie Abreu Barry **Buchowski** buh-KOW-skee Frankie Bartow bar-TOE Andrew Cabezas kuh-BAY-suss Peter Crocitto cruh-SHEE-toe leh-POR-ee Jesse Lepore Michael Mediavilla med-EE-uh-VEE-uh my-cuh-LANJ-uh-lee Edgar Michelangeli MOOSE-uh Isaiah Musa Keven Pimentel PIM-in-tell J.D. Arteaga are-tee-AH-gah









### **JIM MORRIS**

### **HEAD COACH**

#### THE HURRICANES SKIPPER

1999 & 2001 National Coach of the Year (*Collegiate Baseball Newspaper*)
1999 & 2001 National Coach of the Year (ABCA)
1994 Coach of the Year (*Baseball America*)
2008 ACC Coach of the Year

It doesn't matter if his roster is full of rookies or veterans, University of Miami head coach Jim Morris continues to produce some of college baseball's most consistent and dominant teams in his 23rd season in Coral Gables. With a talented staff around him, Morris' Hurricanes are continually the class of collegiate baseball, having won national titles in 1999 and 2001 and the ACC Baseball Regular Season Championship in both 2008 and 2014.

In his 22-plus season tenure at Miami, no program has qualified for the College World Series as much as Morris and his Hurricanes. Miami, which has qualified for the NCAA Tournament a college baseball-record 43 consecutive years, has made it to Omaha in 12 of Morris' 22 seasons in Coral Gables - including most recently in 2015, when Miami was awarded the No. 5 national seed heading into the NCAA postseason.

Morris set an NCAA record for guiding a program to the CWS in each of his first six years at UM. In addition, Morris has won 16 of 22 NCAA Regional appearances at UM, including a record 13-straight to start his tenure in Coral Gables. His teams have qualified for NCAA Regionals for the last 31 years - 22 at Miami and nine at Georgia Tech.

A three-time national coach of the year and 2008 Atlantic Coast Conference Coach of the Year, Morris has directed the Hurricanes to a 1,010-411-3 (.709) mark since arriving in 1994. Including his 12 seasons at Georgia Tech (1982-93), Morris has forged a 1,514-655-4 (.697) Division I record in 33 years as a head coach. Overall, Morris has been the head coach at the collegiate level for 37 seasons, spending the first four at DeKalb (Ga.) C.C. from 1976-79, and has recorded a 1,644-694-4 (.700) mark.


In addition to carrying on Miami's great baseball reputation in the last 22 years, Morris personally led the charge in the construction of Alex Rodriguez Park, and logged hundreds of hours raising funds for the stadium's renovation prior to its reopening in 2009.

Morris became just the sixth coach in the history of Division I baseball to reach the 1,500win plateau when Miami topped Louisville 8-4 in dramatic fashion on March 18, 2016. A walk-off grand slam from junior Willie Abreu gave Morris his 1,500th.

In 2015, Morris led the Hurricanes to their second straight ACC Coastal Division title, the 24th College World Series appearance in program history, and reached the 50-win mark for the 12th time in his 22 seasons.

Miami captured the 2014 ACC Regular Season Championship under his watch, recording 24 wins in conference play for the first time in program history. The conference win total set a new record for the program and tied the ACC's all-time single-season win total.

Morris reached two coaching milestones in the first half of the 2014 season. He became just the eighth Division I coach to reach 1,400 wins in a 5-2 win over Boston College on March 8, and won his 900th game at Miami in a 7-1 upset of No. 3 Virginia on March 22. The Hurricanes, who have never missed the Atlantic Coast Conference Championship since joining the ACC in 2004, qualified for their 10th straight conference tournament under Morris and earned a Regional host spot for their 42nd consecutive postseason trip.



Morris has reached a number of other coaching milestones in his time in Coral Gables. His 1,000th Division-I game on April 4, 2004, at his old stomping grounds at Georgia Tech. He also achieved another milestone during the 2004 season, winning his 500th game at the helm of the Miami program. Morris' 500th win came just a few weeks following his 1,000th overall win as a Division-I head coach by beating Florida State 7-3 on April 17.

Over 150 professional baseball players have played under Morris during their college careers at Miami, Georgia Tech and DeKalb.

Among the players Morris coached at Miami that went on to play in the Major Leagues were Ryan Braun (Milwaukee), Pat Burrell (Tampa Bay), Alex Cora (New York Mets), Bobby Hill (San Diego), Aubrey Huff (Detroit), Chris Perez (Cleveland), Cesar Carrillo (San Diego), Brian Barton (St. Louis), Gaby Sanchez (Florida), Charlton Jimerson (Houston), Jay Tessmer (New York Yankees), and Danny Graves (Cincinnati) and Jason Michaels (Houston). Several more Hurricanes during the Morris tenure are right on the cusp of making the show, including Mike Rodriguez (Houston), David Gil (Cincinnati) and Jon Jay (St. Louis). Standout players under Morris from his days at Georgia Tech were Nomar Garciaparra (Los Angeles Dodgers), Jay Payton (Oakland A's) and Jason Varitek (Boston Red Sox).

Morris has also enjoyed success on the International scene. From 1989-90, Morris served as head coach of the USA Baseball team that won a Silver Medal in the 1989 Presidential Cup (Taiwan), Bronze Medal at the Goodwill Games and the 1990 International Baseball Association (IBA) World All-Star Game in Atlanta.

### **FAMILY MAN**

Coach Morris and his wife Nhan live in Miami with their four-year old son, James W. Morris IV (Will).







#### **WEEKEND NEWS & NOTES**

# **CANES WELCOME CAVALIERS TO THE LIGHT**

- Top-ranked Miami continues an **eight-game homestand** Friday with the first of three games against **Virginia** at Mark Light Field.
- The Hurricanes took **two of three games** in last weekend's series at **Duke** (April 15-17), extending their stretch to **seven straight series wins**. Miami last fell in a series to then-No. 1 Florida from Feb. **26-28**.
- UVA leads the all-time head-to-head series by a close **24-23** margin; the two teams **split four games (2-2)** played in **2015**, including a **9-5 Miami win** at the 2015 ACC Championship in Durham, N.C. on May 20.
- Senior lefthander **Thomas Woodrey** (4-2, 4.43 ERA) will oppose Cavaliers righthander **Connor Jones** (7-1, 2.17 ERA) in the opener.

### NUMBER ONE FOR WEEK NUMBER TWO

- Miami was ranked No. 1 in five of six college baseball polls released Monday, April 18 - marking the first time the Hurricanes have been No. 1 in back-to-back weeks since June 3 & June 10, 2008.
- Miami was ranked **No. 1** by *Baseball America*, *Collegiate Baseball*, Perfect Game, D1Baseball and the *USA TODAY* Coaches Poll, and were **No. 2** by the National Collegiate Baseball Writers Association (NCBWA).

# **COLLINS, GARCIA SPIKES CANDIDATES**

- Miami juniors **Zack Collins** and **Bryan Garcia** were among the 60 players named to the midseason watch list for the **2016 Golden Spikes Award**, USA Baseball announced Wednesday, April 20.
- Miami was one of just **eight schools** to have multiple players listed; former 3B **David Thompson** was a 2015 Spikes semifinalist.

# **USA TODAY** TABS MIAMI #3 PROGRAM

- In a ranking of Division I baseball programs by "athletic competitiveness, academic quality, return on investment and leadership," Miami was ranked the No. 3 program in America by USA Today.
  - Miami trailed only Vanderbilt & LSU in the list released on March 4.

#### **CLIMBING UP THE RECORD BOOKS**

- Closer Bryan Garcia entered the year with the **fifth-most saves in Miami history (25)**, and has gotten off to a hot start in 2016. His **ACC-leading 10th save** of 2016 against **UCF** on April 13.
  - 35 career saves are the most by any active pitcher in the nation.
- Garcia is chasing the all-time record for saves in a career for a Miami reliever, which is 39 held by George Huguet (2001-2004).
- Garcia moved past **Robbie Morrison** (1996-98, 34) for third in the history of Miami Baseball with his 35th career save on April 13. He needs two more to tie **Rick Raether** (1984-86) for second (37) and is four behind **Huguet** to move into a tie for first (39).

#### MORRIS EARNS MILESTONE WINS IN STYLE

- With a walk-off grand slam by junior Willie Abreu vs. Louisville on March 18, Miami head coach Jim Morris became just the sixth coach in history of Division I baseball to reach the 1.500-win milestone.
- A little over a week later, Morris became the **second coach** in the history of Miami baseball to win **1,000 games** when the Hurricanes walked off against Clemson 5-4 on **March 26** (Ron Fraser 1,267).
- With a 4-0 win over FGCU on April 5, Morris moved Larry Hays (1,508) as the fifth-winningest coach in Division I history by wins.
  - Since his arrival in 1994, UM's 1,010 wins are sixth-most in D1.

#### **SERIES RESULTS: LAST 10**

### Canes / Cavaliers (UVA leads 6-4)

2015	5/20%	Durham, N.C.	W 9-5
2015	4/19	Charlottesville, Va.	W 8-6
2015	4/18	Charlottesville, Va.	L 2-5
2015	4/17	Charlottesville, Va.	L 4-5
2014	3/24	Coral Gables, Fla.	L 3-5
2014	3/23	Coral Gables, Fla.	L 3-8
2014	3/22	Coral Gables, Fla.	W 7-1
2013	3/31	Charlottesville, Va.	W 4-3
2013	3/30	Charlottesville, Va.	L 1-8
2013	3/29	Charlottesville, Va.	L 4-15

% ACC Championships Pool game

### **TEAM COMPARISON**

HURRICANES		CAVALIERS
.292	AVG	.299
17	<u>HR</u>	20
233	RUNS	274
.400	<u>OBP</u>	.373
3.36	<b>ERA</b>	4.36
243	<u>so</u>	295
.238	B/AVG	.254

### IN THE POLLS: APRIL 18

- Baseball America: #1
- D1Baseball.com: #1
- USA TODAY Coaches Poll: #1
- Collegiate Baseball Newspaper: #1
- Perfect Game: #1
- NCBWA: #2

### **WINNINGEST ACTIVE COACHES**

- 1) Augie Garrido (Texas) 1,966
- 2) Mike Martin (Florida State) 1,881
- 3) Mark Marguess (Stanford) 1.573
- 4) JIM MORRIS (Miami) 1,514
- 5) Jim Gilligan (Lamar) 1,344
- 6) Mike Fox (North Carolina) 1,328
- 7) Paul Mainieri (LSU) 1,304
- 8) Pete Dunn (Stetson) 1,300
- 9) John Anderson (Minnesota) 1,191
- 10) Keith Guttin (Missouri State) 1,165

### **BASEBALL AMERICA TOP 25**

- 1) MIAMI
- 2) Florida\*
- 3) Texas A&M
- 4) Texas Christian
- 5) Louisiana State
- 6) Louisville\*
- 7) Mississippi State
- 8) Vanderbilt
- 9) UC Santa Barbara
- 10) Texas Tech
- 11) Florida State\*
- 12) South Carolina
- 13) Rice
- 14) North Carolina State
- 15) Mississippi
- 16) North Carolina\*
- 17) Long Beach State
- 18) Michigan
- 19) Kentucky
- 20) California
- 21) Florida Atlantic\*
- 22) Oregon State
- 23) Michigan State
- 24) Louisiana-Lafayette
- 25) Coastal Carolina

#### ACC PRESEASON POLL

#### **Atlantic Division**

- 1) Louisville (14) 98
- 2) Florida State 74
- 3) NC State 72
- 4) Notre Dame 50
- 5) Clemson 46
- 6) Wake Forest 35
- 7) Boston College 17

#### **Coastal Division**

- 1) MIAMI (13) 97
- 2) Virginia (1) 80
- 3) North Carolina 71
- 4) Georgia Tech 58
  - 5) Duke 38
- 6) Virginia Tech 30
- 7) Pittsburgh 18

#### **Overall Champion:**

Louisville (14)







<sup>\*</sup> indicates 2016 opponent



#### **WEEKEND NEWS & NOTES**

### **COLLINS AMONG NATION'S BEST**

• As of games through April 18, junior slugger Zack Collins ranked among the nation's active career leaders in a number of hitting categories: home runs (34, 3rd), RBI (163, 3rd), walks (143, 1st), and on-base percentage (.467, 1st).

#### **GOLD GLOVE DEFENSE**

- In the newest NCAA Division I statistics released April 21, Miami had the fourth-best fielding percentage in the country and the best fielding percentage in the ACC at .983.
- Miami has made just 23 errors in 2016, compared to 56 by opponents. The Hurricanes had made 45 errors at this point in 2015 (35 games) - a year where Miami made it to the College World Series.
- The Hurricanes' starting infield of third baseman Edgar Michelangeli (1), shortstop Brandon Lopez (4), second baseman Johnny Ruiz (4) and first baseman Christopher Barr (2) have combined for just 11 errors.

#### **BUILDING A RESUME**

- In early Preseason 'Field of 64 projections' by both Baseball America and D1Baseball.com in mid-April, Miami was projected to be the No. 2 national seed for the NCAA postseason.
- In the most recent NCAA RPI release of 2016 on April 18, Miami was No. 2, trailing only Florida. The Hurricanes have nine wins against the RPI top 25 (9-4) and are 17-5 against the RPI top 100.

#### **HEATING UP**

- Miami has won 24 of its last 28 games dating to a 6-2 win over FGCU at Mark Light Field on March 2. Key contributors over the stretch have been Zack Collins (.435, 8 HR, 35 RBI, 34 BB, .581 OBP), Carl Chester (.389, 6 2Bs .489 OBP) and Brandon Lopez (.381, 8 2Bs).
- Top players on the mound have been **Danny Garcia** (5-1, 2.04 ERA) 39.2 IP with 21 Ks), Bryan Garcia (2.29 ERA, 2-0, seven saves, 32 Ks in 19.2 IP) and **Jesse Lepore** (5-0, 2.27 ERA, 33 Ks in 39.2 IP).

#### MIDWEEK WARRIORS

• Miami is 9-1 in midweek games this season, including a 7-1 home mark. UM suffered its first midweek loss to No. 21 FAU 4-3 on April 20.

#### **LOOKING FOR A THREE-PEAT**

- Miami won its second straight ACC Coastal Division title in 2015, posting a 22-8 record in ACC play to earn the division crown.
- The Hurricanes, who were picked to win the ACC Coastal Division once again in 2016, won 46 ACC games over the 2014-2015 seasons - the second-best two-year stretch by any program since ACC expanded to a 30-game conference schedule prior to 2005.

#### WALK-OFF WILLIE

- Junior right fielder Willie Abreu has earned the nickname "Walk Off Willie" after connecting on walk-off home runs on back-to-back Friday nights vs. Louisville (March 18) and Clemson (March 25).
- Abreu's first walk-off was a grand slam against Cardinals All American closer Zack Burdi, the second a two-run HR vs. Clemson.

### **2015 TEAM LEADERS: RETURNERS**

### **OFFENSE**

Average: Jacob Heyward (.327) Games Plaved: Z. Collins / W. Abreu (66)

Games Started: Z. Collins / W. Abreu (66)

At Bats: Zack Collins (242) Runs: Zack Collins (61) Hits: Zack Collins (73) Doubles: Zack Collins (14) Triples: Z. Collins/C. Barr (5) Home Runs: Zack Collins (15) Runs Batted In: Zack Collins (70) Total Bases: Zack Collins (142) SLG Percent.: Zack Collins (.587) Walks: Zack Collins (57)

OB Percent.: Zack Collins (.445) Stolen Bases: Christopher Barr (14)

### **PITCHING**

ERA: Thomas Woodrey (2.88)

Wins: T Woodrey / D Garcia / E Sosa (7)

Losses: Enrique Sosa (5)

APP: C. Hammond / M. Mediavilla (37) Starts: T. Woodrey / E. Sosa (17) Complete Games: Thomas Woodrey (1)

Saves: Bryan Garcia (10) Innings: Thomas Woodrey (103.0) Hits Allowed: Thomas Woodrey (90) Runs Allowed: Thomas Woodrev (50) E. Runs Allowed: Enrique Sosa (39)

Walks: Enrique Sosa (31) Strikeouts: Danny Garcia (80) Wild Pitches: Enrique Sosa (8) B/AVG: Thomas Woodrey (.234)

### THE LAST TIME A HURRICANE...

Led Off Game with HR....

Had Six Hits in a Game...

Five Hits...

Two Hits in One Inning...

Hit Three HR's in a Game...

Two HR's...

Hit Two HR's in One Inning...

Hit Pinch Hit HR...

Hit Inside the Park HR...

Hit Grand Slam...

Hit for the Cycle...

Recorded 10 RBI in One Game...

Nine RBI... Eight RBI...

Seven RBI...

Six RBI... Threw Complete Game Shutout...

Recorded Back-to-Back CG's... Recorded CG 1-Hit S/O... Recorded a Perfect Game...

Recorded a No-Hitter (non-PG)...

Struck Out 10 Batters... Recorded Three-Pitch Inning...

Carl Chester (3/21/2015 vs. Wake Forest) Back-to-Back Games with Leadoff HR ... Charlton Jimerson (6/09/2001, 6/11/2001) Mark Sobolewski (3/18/2008 vs. Cornell) George Iskenderian (6/12/2015 vs. FAU) Zack Collins (3/6/2016 vs. Manhattan) David Thompson (5/15/2015 vs. Georgia Tech) Zack Collins (3/2/2016 vs. FGCU) Kevin Brown (3/16/1999 vs. Ohio State) Sebastian Diaz (5/2/2014 vs. Alabama St.) Paco Figueroa (5/8/2005 vs. Jacksonville) David Thompson (5/15/2015 vs. Georgia Tech) Gaby Sanchez (5/2/2003 vs. Pace)

> Kevin Brown (5/27/2001 vs. Stetson) David Thompson (5/15/2015 vs. Georgia Tech) Danny Valencia (4/9/2005 vs. Virginia) David Thompson (3/20/2015 vs. Wake Forest) Jacob Heyward (5/16/2015 vs. Georgia Tech)

Thomas Woodrey (5/14/2015 vs. Georgia Tech) David Gil (5/12/2000, 5/27/2000) Thomas Woodrey (5/14/2015 vs. Georgia Tech) Javi Salas (3/4/2014 vs. Villanova) Alex Fernandez (3/18/1989 vs. Maine)

Andrew Suarez (4/4/2015 vs. Duke) Chris Hernandez (6/2/2010 vs. Florida) Recorded Three Pickoffs in a Game... Brian Walker (3/16/2001 vs. East Carolina)







# u 🕕

### **WEEKEND NEWS & NOTES**

#### MIAMI SWEEPS TAR HEELS AT THE LIGHT

- The Hurricanes captured their fourth straight series over No. 9 North Carolina and fifth straight series of 2016 from April 1-3.
- The series win was Miami's third straight over North Carolina and sixth in the last seven years dating back to 2010.
- Miami won the head-to-head series in 2010, 2011, 2012, 2014,
   2015 and 2016, and lost the series in 2013 in Chapel Hill, N.C.

#### **CANES HAND CARDS 1ST ACC SERIES LOSS**

- By capturing the **first two games** of a weekend series against **#4 Louisville** (8-4 in Game 1, 6-3 in Game 2) from March 18-20, Miami handed UofL its **first ACC series loss** since joining the conference.
- UM is now 13-3 in ACC play through its first six weekends, having won all six ACC series (VT, UofL, Clemson, UNC, ND and Duke).

#### **DESTINATION: OMAHA**

- Miami made its return to the College World Series in 2015, marking the program's first trip to Omaha, Neb., since 2008. Miami's 24 College World Series trips are the second-most of any program.
- The Hurricanes have won **48 games** in the College World Series, the **fourth-most** of any program nationwide; Miami's **four national championships** (1982, 1985, 1999, 2001) rank **fifth-most**.

### **MIAMI HANDS #1 FLORIDA FIRST LOSS**

- Miami dropped **two of three** in its weekend series with No. 1 Florida at Mark Light Field from Feb. 26-28; the Hurricanes **won Game 2** by a final score of **5-3**, but dropped Games 1 and 3.
- The Hurricanes got five strong innings from lefthander Michael Mediavilla (2-0) in Game 2 and four RBI from sluger Zack Collins.
- Saturday's 5-3 win was played in front of a **sellout crowd of 4,999**; over **13,000 fans made their way through the gates** to see the annual rivalry between the Hurricanes and Gators.

#### **CANES SWEEP JASPERS**

- Miami cruised to a **weekend sweep of Manhattan** at Mark Light Field from March 4-6; the Hurricanes **outscored** the Jaspers **31-8** in the three-game series, while the staff recorded a collective **2.33 ERA**.
- Among Miami's top performers **at the plate** against the Jaspers were **Edgar Michelangeli** (.750, 9-for-12, 3 RBI), junior **Zack Collins** (.625, 5-for-8, 1 HR, 5 RBI) & sophomore **Carl Chester** (.400, 4-for 10, 5 runs, 3 RBI); UM hit .371 as a team and recorded 39 hits vs. MC.
- Senior lefthander **Thomas Woodrey** delivered a brilliant start against the Jaspers in the series opener, tossing eight shutout innings, allowing two hits, one walk and striking out a career-best 10 batters.

#### HIGH EXPECTATIONS

- Miami was ranked in the top 10 in preseason polls from nearly every major college baseball outlet, including a No. 4 ranking from Collegiate Baseball Newspaper and a No. 6 ranking from several outlets.
- Miami's preseason ranking of No. 4 from Collegiate Baseball Newspaper was its highest from the publication since 2005; its No. 6 ranking from Baseball America was its highest from BA since 2007.

# **MORRIS ERA: YEAR-BY-YEAR**

2016		29-6
2015	College World Series	50-17
2014	NCAA Regional	44-19
2013	NCAA Regional	37-25
2012	NCAA Regional	36-23
2011	NCAA Regional	38-23
2010	NCAA Super Regional	43-20
2009	NCAA Regional	38-22
2008	College World Series	53-11
2007	NCAA Regional	37-24
2006	College World Series	42-24
2005	NCAA Super Regional	41-19-
2004	College World Series	50-13
2003	College World Series	45-17-
2002	NCAA Super Regional	34-29
2001	<b>National Champions</b>	53-12
2000	NCAA Super Regional	41-19-
1999	<b>National Champions</b>	50-13
1998	College World Series	51-12
1997	College World Series	51-18
1996	College World Series	40-14
1995	College World Series	48-17
1994	College World Series	49-14

#### **ACC YEAR-BY-YEAR RECORDS**

2016	13-3	First Place, Coastal
2015	22-8	First Place, Coastal
2014	24-6	First Place, Coastal
2013	14-16	Fifth Place, Coastal
2012	16-14	Third Place, Coastal
2011	19-10	Fourth Place, Coastal
2010	20-10	Third Place, Coastal
2009	18-12	Third Place, Coastal
2008	23-5	First Place, Coastal
2007	17-13	Third Place, Coastal
2006	17-13	Fourth Place, Coastal
2005	19-10-1	Third Place, ACC*
ı		

<sup>\*</sup> no Atlantic / Coastal division split

### **GAMEWINNING HITS / RBI**

u,	VIAIT AA HAHAHAHAC	ושוון פווווו נ
2/19	Rutgers	Abreu HR (4th)
2/20	Rutgers	Chester 1B (5th)
2/21	Rutgers	Ruiz 1B (1st)
2/24	St. Thomas	Heyward E-1 (10th)
2/27	Florida	Collins 1B (3rd)
3/2	FGCU	Collins HR (5th)
3/4	Manhattan	Ruiz 1B (1st)
3/5	Manhattan	N/A (E-1, 3rd)
3/6	Manhattan	Ruiz 1B (3rd)
3/8	Maine	Batista 1B (6th)
3/9	Stetson	Abreu 1B (2nd)
3/12	at Virginia Tech	Chester 2B (7th)
3/13	at Virginia Tech	Heyward HR (1st)
3/16	at UCF	Ruiz 1B (5th)
3/18	Louisville	Abreu HR (9th)
3/19	Louisville	Heyward HR (4th)
3/23	Bethune-Cookman	Gonzalez 1B (6th)
3/25	Clemson	Abreu HR (9th)
3/26	Clemson	Michelangeli 1B (11th
3/27	Clemson	Crocitto 1B (4th)
4/1	North Carolina	Collins 2B (5th)
4/2	North Carolina	Lopez 2B (3rd)
4/3	North Carolina	N/A (wild pitch, 5th
4/5	at FGCU	Ruiz 1B (6th)
4/10	at Notre Dame	Collins 2B (3rd)
4/12	Nova Southeast.	Gomez sac fly (2nd
4/13	UCF	Lopez walk (1st)
4/15	at Duke	Ruiz 2B (4th)
4/17	at Duke	Chester 1B (3rd)
I		

#### **HOME RUN TRACKER (17)**

Date	Game	Player	RBI	INN.
2/19	Rutgers	Abreu	solo	4th
3/2	FGCU	Collins	solo	1st
3/2	FGCU	Collins	2-R	5th
3/5	Manhattan	Collins	2-R	3rd
3/9	Stetson	Abreu	3-R	4th
3/11	Va. Tech	Collins	solo	5th
3/12	Va. Tech	Ruiz	solo	2nd
3/13	Va. Tech	Heyward	2-R	1st
3/13	Va. Tech	Collins	3-R	8th
3/18	Louisville	Abreu	3-R	2nd
3/18	Louisville	Abreu	slam	9th
3/19	Louisville	Heyward	2-R	4th
3/20	Louisville	Collins	solo	6th
3/25	Clemson	Abreu	2-R	11 th
4/10	Notre Dame	Collins	3-R	6th
4/16	Duke	Abreu	3-R	6th
4/17	Duke	Collins	3-R	3rd









#### **WEEKEND NEWS & NOTES**

### MIAMI ADDS ANOTHER MAJOR LEAGUER

- Arizona Diamondbacks slugger Peter O'Brien became the 53rd former University of Miami player to play in Major League Baseball when he was called up late in 2015.
- O'Brien joined a 2015 group that included now Oakland A's teammates Yonder Alonso and Danny Valencia, San Diego Padres outfielder Jon Jay, Dodgers All-Star catcher Yasmani Grandal, new D-Back Chris Herrmann, and Milwaukee All-Star Ryan Braun.
- Miami had five players selected in the 2015 MLB Draft: lefthander Andrew Suarez, third baseman David Thompson, infielder George Iskenderian, catcher Garrett Kennedy and outfielder Ricky Eusebio.

### **ESPN NETWORK TO CARRY HOME SCHEDULE**

- All 37 of UM's home games will be carried on the ESPN Networks in 2016 - Miami is the only ACC school to have its entire home schedule carried.
- In total, 46 of Miami's 55 games are tentatively slated for broadcast on ESPN Networks.
- 560 WQAM, the flagship radio station for Miami Athletics, is slated to carry 15 regular season games throughout the 2016 season. WVUM 90.5 FM carries every game, home and away.

#### **HURRICANES TOP ALUMNI IN EXHIBITION**

- In its annual exhibition against the program's alumni, the 2016 Hurricanes won 17-4 on Saturday, Feb 13.
- Roughly 2,000 fans made their way thorugh the gates for Fan Fest and the Alumni Game, which featured a number of Hurricane greats taking part in pregame ceremonies.
- MLB All-Star Yasmani Grandal, former Marlins first-round Draft pick and retired number honoree Charles "CJ" Johnson and 2015 Miami staff ace **Andy Suarez**, with about 50 others, were introduced.
- Alumni taking part in the game included "Downtown" Kevin Brown, former MLB outfielder Brian Barton, fan favorite Jose Trujillo and sidewinder Sam Abrams, who was a key member of Miami's 2015 CWS team.
- Sophomore Carl Chester finished the Alumni game 3-for-6 with four RBI, while junior Johnny Ruiz went 3-for-4 with four runs scored.

#### DEATH, TAXES & THE NCAA POSTSEASON

- The Miami Hurricanes extended their own college baseball record with their 43rd consecutive trip to the NCAA postseason in 2015. Miami has not missed the postseason since 1973.
- The Hurricanes' 43 straight trips to the NCAA postseason are the longest active postseason streak of any Division I program in any sport nationwide.
- Jim Morris has led teams to the NCAA postseason in 31 straight years - all 22 years at Miami and his final nine years at Georgia Tech.
- Miami is the only school in the state of Florida to have won a national championship; UM won titles in 1982, 1985, 1999 & 2001.

#### THE MILKSHAKE RACE

• The Wizard (nine wins), The Omaha Express (eight) and the Jayro (one) race after the third inning every weekend at The Light.

#### **D1BASEBALL POLL**

- 1) MIAMI
- 2) Florida\*
- 3) Texas A&M
- 4) Vanderbilt
- 5) Louisville\*
- 6) Mississippi State
- 7) Florida State\*
- 8) North Carolina State
- 9) Texas Christian
- 10) Louisiana State
- 11) Texas Tech
- 12) South Carolina
- 13) **UC Santa Barbara**
- 14) Oregon State
- 15) Rice
- 16) Mississippi
- 17) North Carolina\*
- 18) Long Beach State
- 19) Kentucky
- 20) East Carolina
- 21) Coastal Carolina
- 22) Clemson\*
- 23) California
- 24) Louisiana-Lafayette
- 25) Minnesota

#### **PERFECT GAME TOP 25**

- 1) MIAMI
- 2) Florida\*
- 3) Texas A&M
- 4) Texas Christian
- 5) Mississippi State
- 6) Vanderbilt
- 7) Louisville\*
- 8) Florida State\*
- 9) North Carolina State
- 10) Texas Tech
- 111) South Carolina
- 12) **Oregon State**
- 13) Louisiana State
- 14) Mississippi
- 115) North Carolina\*
- 16) Coastal Carolina
- 17) **UC Santa Barbara**
- 18) California
- l19) Florida Atlantic\*
- 20) **Brigham Young**
- 21) Michigan State
- 22) Michigan
- 23) Rice
- 24) **Dallas Baptist**
- 25) Kentucky

### **COLLEGIATE BASEBALL POLL**

- MIAMI
- 2) Florida\*
- 3) Louisville\*
- South Carolina
- 5) Texas A&M
- 6) Vanderbilt
- Texas Tech
- Texas Christian
- 9) Florida State\*
- 10) Mississippi State
- 111) **UC Santa Barbara**
- 12) Kentucky
- North Carolina State 13)
- 14) California
- Louisiana State 15)
- 16) Missouri State
- 17) **Oregon State**
- 18) Coastal Carolina
- 19) Southern Mississippi
- **20**) Virginia\*
- 21) North Carolina\*
- 22) Minnesota
- 23) South Alabama
- 24) Rice
- 25) Creighton

#### **USA TODAY COACHES POLL**

- **MIAMI (16)**
- 2) Florida\* (15)
- 3) Texas A&M
- 4) Louisville\*
- **|**5) Vanderbilt
- Texas Christian
- **|**7) Louisiana State
- 8) South Carolina
- 9) North Carolina State 10) Florida State\*
- 111) Mississippi State
- 12) Oregon State
- Texas Tech 13)
- 14) UC Santa Barbara
- 115) North Carolina\*
- 16) Mississippi
- 17) Florida Atlantic\*
- 18) California
- 19) Missouri State
- 20) Rice
- 21) **Brigham Young**
- 22) Virginia\*
- 23) Clemson\*
- 24) Louisiana-Lafayette
- 25) Michigan





# 2016 MIAMI HURRICANES BASEBALL

RR SO SV NP

# PITCHER PROFILES

#### **52 • FRANKIE BARTOW** RHP

#### 6-3 • 180 • FR • Miami, FL • TERRA

- · Has impressed as one of team's primary relievers in first season
- Team leader in appearances (22), been mostly used in 8th inning
- Entered weekend tied for second in ACC in total appearances (22)
- Earned W vs Clemson (3/26); 2 shutout innings, Morris' 1,000th W
- Heavy sink on fastball leads to groundball outs just 7 K's on year
- · Pitching coach JD Arteaga says freshman has "no fear on mound"
- · Sisters Ashley & Brittany are UM grads; sis Chelsey is UM student

#### CAREER STATISTICS

YEAR	ERA	W-L	APP	IΡ	Н	R	ER	BB	SO	SV
2016	3.46	2-0	22	26.0	28	10	10	5	9	0

#### BARTOW CAREER HIGHS

Innings: 2.1, vs. Florida, 2/27/2016 Hits: 4, twice (last vs. UCF, 4/13/2016) Runs: 3, twice (last vs. UCF, 4/13/2016) Earned Runs: 3, twice (last vs. UCF, 4/13/2016) Strikeouts: 2, v. FAU, 4/20/2016 Walks: 1, five times (last at Duke, 4/17/2016)

#### RARTOW GAME-RY-GAME

DATE OPPO WI GS IP

DAIL	UFFU.	AA-F	นง	IF	п	n	Ln	DD	30	οv	IVI
2/19	Rutgers			2.0	1	0	0	1	0		16
2/20	Rutgers			1.0	1	0	0	0	1		14
2/24	STU	W		2.0	0	0	0	0	0		18
2 27	Florida			2.1	3	1	1	0	1		36
3/2	FGCU			1.1	0	0	0	0	0		11
3/6 N	/lanhattan			1.0	4	3	3	0	0		20
3/8	Maine			1.0	1	0	0	0	1		15
3/12	@Va Tech			0.0	3	1	1	0	0		10
3/13	@Va Tech			1.0	0	0	0	0	0		6
3/16	@UCF			1.0	1	0	0	0	0		10
3/19	Louisville			0.2	2	1	1	0	1		17
3/20	Louisville			1.0	0	0	0	1	0		11
3/23	Bethune			1.0	0	0	0	0	0		9
3/25	Clemson			1.0	0	0	0	1	0		21
3/26	Clemson	W		2.0	3	0	0	0	1		30
4/2	Carolina			0.2	0	0	0	0	1		6
4/3	Carolina			1.1	2	1	1	0	1		20
4/5	@FGCU			1.0	1	0	0	0	0		15
4/10	@ND			1.2	0	0	0	1	0		23
4/13	UCF			0.1	4	3	3	0	0		18
4/17	@Duke			1.0	0	0	0	1	0		12
4/20	FAU			1.2	2	0	0	0	2		22

#### 53 • ANDREW CABEZAS

6-0 • 180 • FR • Miami Gardens, FL • Coral Gables Sr.

- Been dominant in ACC play: 2.16 ERA, 2-0, 21 K & 4BB in 16.2 IP
- 29.1 innings are tops amongst relievers; 34 strikeouts are second Charged with first loss of career last time vs. FAU: 1.0 + IP. 2 ER
- Pitched one scoreless inning in team's win over UCF w/2Ks (4/13)
- Wipeout slider among best pitches on staff also good fastball
- Earned first career win with 3.0 scoreless innings vs. VT (3/11)
- · Drafted in 34th round of 2015 MLB Draft by Cleveland Indians
- Earned All-Dade recognition from Miami Herald in final three years

#### CAREER STATISTICS

YEAR										
2016	5.22	2-1	16	29.1	25	17	17	13	34	0

#### CABEZAS CAREER HIGHS

Innings: 3.2, vs. St. Thomas, 2/24/2016 Hits: 4, vs. St. Thomas, 2/24/2016 Runs: 4, vs. St. Thomas, 2/24/2016 Earned Runs: 4, vs. St. Thomas, 2/24/2016 Strikeouts: 5, vs. Virginia Tech, 3/11/2016 Walks: 2, vs. Manhattan, 3/5/2016

#### CABEZAS GAME-BY-GAME

l											
DATE	OPPO.	W-L	GS	IP	Н	R	ER	BB	SO	SV	NP
2/21	Rutgers			1.0	0	0	0	1	0		16
2/24	STU			3.2	4	4	4	1	2		47
2/28 3/5 N	Florida			1.2	3	3	1	1	1		36
3/5 N	Manhattan			1.0	2	2	2	2	2		34
3/9	Stetson			1.1	3	2	2	1	3		35
3/12	@Va Tech	W		3.0	1	Π	n	1	5		42

#### CABEZAS GAME-BY-GAME (continued)

	0								 
3/16	@UCF		2.0	0	0	0	1	2	36
3/18	Louisville		2.1	1	0	0	1	3	34
3/20	Louisville		3.0	1	0	0	0	2	31
3/25	Clemson		0.2	2	3	3	1	1	22
3/26	Clemson		3.0	2	0	0	0	3	42
4/3	Carolina	W	2.1	2	0	0	0	4	38
4/10	@ND		0.1	2	1	1	1	0	16
4/13	UCF		1.0	1	0	0	1	2	18
4/15	@Duke		2.0	0	0	0	0	3	23
4/20	FAU	L	1.0	0	2	2	1	1	25

DATE OPPO. W-L GS IP H R ER BB SO SV NP

#### 27 • DANIEL EPSTEIN

6-0 • 175 • R-FR • Weston, FL • University School

- . Tossed 0.2 innings in relief last time out vs. Duke (April 16)
- Made career debut vs. Manhattan (3/4) and allowed just one 1B
- · Four-year letterwinner at University School in Weston
- · Finished senior season with 1.40 ERA and .321 batting average

#### CARFER STATISTICS

CAMELIN CTATIONIO											
YEAR	ERA	W-L	APP	IP	Н	R	ER	BB	SO	SV	
2016	4.50	0-0	3	2.0	4	1	1	1	0		

#### **EPSTEIN CAREER HIGHS**

Innings: 1.0, vs. Manhattan, 3/4/2016 Hits: 2. at Virginia Tech. 3/11/2016 Runs: 1, at Virginia Tech, 3/11/2016 Earned Runs: 1, at Virginia Tech, 3/11/2016 Walks: 1, at Virginia Tech, 3/11/2016

#### FPSTFIN GAMF-RY-GAME

DATE	OPPO.	W-L	GS	ΙP	Н	R	ER	BB	SO	SV	NP
3/4 N	lanhattan			1.0	1	0	0	0	0		12
3/11	@Va Tech			0.1	2	1	1	1	0		17
4/16	@Duke			0.2	1	0	0	0	0		10

#### 19 • BRYAN GARCIA RHP

6-1 • 205 • JR • Miami, FL • Christopher Columbus

- Picked up ACC-leading 10th save of season vs. UCF (April 13)
- · 3rd in UM history · 35 saves for career, nation's active leader
- Leads ACC with 10 saves (36 Ks, 7 BBs); had just 10 in 2015
- Preseason All-America pick by Perfect Game & Louisville Slugger
- Preseason Watch List for Stopper of the Year Award (top closer)
- Refined his changeup in offseason, coaches call it "out" pitch
- 3rd-team All-ACC relief nitcher in back-to-back years (2014/2015)
- Two-year team captain, two-time ACC All-Academic Team pick

#### CAREER STATISTICS

YEAR	ERA	W-L	APP	IP	Н	R	ER	BB	SO	SV
2016	2.05	2-0	19	22.0	10	5	5	8	36	10
2015	2.50	6-2	35	39.2	29	12	11	20	38	10
2014	1.75	7-4	31	51.1	40	12	10	19	56	15
CAREER	2.07	15-6	85	113.0	79	29	26	47	130	35

#### GARCIA CARFER HIGHS

Innings: 3.0, three times (last vs. Texas Tech. 6/1/2014) Hits: 3, 11 times (last vs. Clemson, 3/25/2016) Runs: 4, vs. Virginia, 4/18/2015 Earned Runs: 4, vs. Virginia, 4/18/2015 Strikeouts: 4. six times (last vs. UCF, 4/13/2016) Walks: 3, four times (last vs. NC State, 5/22/2015)

#### GARCIA GAME-BY-GAME

DATE	OPPO.	W-L	GS	IP	Н	R	ER	BB	SO	SV	NP
2/19	Rutgers			1.0	0	0	0	1	1	1	22
2/20	Rurgers			1.0	0	0	0	0	2	2	11
2/27	Florida			0.1	1	0	0	0	1	3	10
3/2	FGCU			1.0	0	0	0	0	3		17
3/6	Manhattan			1.0	1	1	1	0	0		16
3/9	Stetson			2.0	1	0	0	2	4	4	40
3/12	@Va Tech			2.0	0	0	0	1	4	5	30
3/13	@Va Tech			1.0	0	0	0	0	3		13
3/16	@UCF			1.0	1	0	0	0	1	6	23
3/18	Louisville	W		1.0	0	0	0	0	2		11
3/19	Louisville			1.1	2	1	1	0	3	7	28
3/23	Bethune			1.0	0	0	0	1	0	8	13
3/25	Clemson	W		2.0	3	3	3	1	3		42
4/2	Carolina			1.0	0	0	0	0	2		11
4/3	Carolina			1.1	1	0	0	0	1	9	10
4/5	@FGCU			1.0	0	0	0	0	1		13
4/13	LICE			12	n	Π	n	1	4	10	26

#### GARCIA GAME-BY-GAME (continued)

DATE	OPPO.	W-L	GS	IΡ	Н	R	ER	BB	SO	SV	NP
4/17	@Duke			1.0	0	0	0	0	1		22
4/20	FAU			0.1	0	0	0	1	0		5

#### 45 • RYAN GUERRA

6-1 • 220 • JR • Miami, FL • Christopher Columbus

- Pitched 1.0+ inning at Duke in last appearance (4/16), 14 pitches
- Made career debut vs. VT (3/1): 3.2 IP, 1 H, 1 ER, 2 BB, 3 Ks
- · Made Miami debut in exhibition vs. Marlins, allowed 1R in 9th
- Played at Broward College in 2014-15, led team to state tourney
- Older brother Rene played at Miami in 2008-2009
- Described by coaches as having "great makeup" locker room guy

#### CAREER STATISTICS

YEAR	ERA	W-L	APP	IP	Н	R	ER	BB	SO	SV
2016	3.86	0-0	2	4.2	2	2	2	2	3	0

#### GUERRA CAREER HIGHS

Innings: 3.2, at Virginia Tech, 3/11/2016 Hits: 1, twice (last at Duke, 4/16/2016) Runs: 1, twice (last at Duke, 4/16/2016) Earned Runs: 1, twice (last at Duke, 4/16/2016) Strikeouts: 3, at Virginia Tech, 3/11/2016 Walks: 2, at Virginia Tech, 3/11/2016

#### GUERRA GAME-BY-GAME

DATE	OPPO.	W-L	GS	IP	Н	R	ER	BB	SO	SV	NP
3/11	@Va Tech			3.2	1	1	1	2	3	0	58
4/16	@Duke			1.0	1	1	1	0	0		14

#### 39 • COOPER HAMMOND RHP

6-3 • 205 • JR • Venice, FL • Venice

- Was pulled from game last time out vs. Maine with arm injury (3/8)
- Has served as Miami's top righthanded reliever in first two years
- Tied for team lead with 37 total annearances in 2015
- Named 2013 Sarasota-Herald Tribune 7A Player of the Year

#### CAREER STATISTICS

YEAR	ERA	W-L	APP	IP	Н	R	ER	BB	SO	SV
2016	3.18	0-0	7	5.2	2	2	2	0	6	0
2015	2.25	5-1	37	40.0	40	12	10	9	30	2
2014	2.29	5-2	35	35.1	32	14	9	11	37	2
CARFER	2 33	10-3	79	81.0	74	28	21	20	73	4

#### **CAREER HIGHS**

Innings: 2.1, vs. Texas Tech, 6/2/2014 Hits: 4, twice (last at Wake Forest, 3/21/2015) Runs: 3, vs. Florida, 6/13/2015 Earned Runs: 2, four times (last vs. Florida, 6/13/2015) Strikeouts: 4, at Pittsburgh, 5/3/2015 Walks: 2, vs. Florida State, 4/24/2015

#### HAMMOND GAME-BY-GAME

DATE	OPPO.	W-L	GS	IP	Н	R	ER	BB	SO	SV	NP
2/19	Rutgers			1.0	0	0	0	0	0		14
2/20	Rurgers			1.0	0	0	0	0	2		17
2/24	STU			0.1	0	0	0	0	0		2
2/26	Florida			1.1	1	1	1	0	3		19
3/2	FGCU			1.0	0	0	0	0	1		13
3/6 M	lanhattan			1.0	0	0	0	0	0		7
3/8	Maine			0.0	1	1	1	0	0		2

#### 35 • DEVIN MEYER

RHP

6-3 • 190 • R-FR • Coral Springs, FL • Cor. Sp. Christian

- Went career-long 3.0 innings last time vs. Duke (4/16) 55 pitches
- . One scoreless inning vs. Manhattan (3/5), allowed one hit, one BB
- · Was progressing well in spring 2015 before suffering nerve injury

#### **CAREER STATISTICS**

YEAR	ERA	W-L	APP	IP	н	R	ER	BB	SO	SV
2016	1.80	0-0	3	5.0	4	1	1	2	3	0

#### **MEYER CAREER HIGHS**

Innings: 3.0 at Duke, 4/16/2016 Hits: 3 at Duke, 4/16/2016 Runs: 1 at Duke, 4/16/2016

Earned Runs: 1 at Duke, 4/16/2016 Strikeouts: 3, at Duke, 4/16/2016 Walks: 1 (twice) last at Duke 4/16/2016









# **PLAYER PROFILES**

#### MEYER GAME-BY-GAME

DATE	OPPO.	W-L	GS	IP	Н	R	ER	ВВ	SO	SV	NP
2/26	Florida				0		0	0	0		13
3/5 Ma	anhattan			1.0	1	0	0	1	0		21
4/16	Florida anhattan @Duke			3.0	3	1	1	1	3		55

#### 21 • ISAIAH MUSA

#### RHP

#### 6-0 • 170 • FR • Miami, FL • Westminster Christian

- Has seen increased action recently; 9 appear. is 5th-most in pen
- Threw final 1.1 scoreless innings vs. Nova (4/12), 1.1 IP vs. Duke
- Retired CU's Seth Beer for final out of sweep vs. Tigers (3/27)
- Ranked No. 255 nationally in Perfect Game's senior rankings

#### CARFER STATISTICS

YEAR	ERA	W-L	APP	IP	Н	R	ER	BB	SO	SV
YEAR 2016	2.89	0-0	9	9.1	4	3	3	9	8	0

#### MUSA CAREER HIGHS

Innings: 2.0, vs. Maine, 3/8/2016 Hits: 2, at Virginia Tech, 3/11/2016 Runs: 3, at Virginia Tech, 3/11/2016 Earned Runs: 3, at Virginia Tech, 3/11/2016 Strikeouts: 2, twice (last at Duke, 4/15/2016) Walks: 4 at Virginia Tech 3/11/2016

#### MUSA GAME-BY-GAME

DAT	E OPPO.	W-L	GS	IP	Н	R	ER	BB	SO	SV	NP
2/28	Florida			1.0	1	0	0	1	0		13
3/5	Manhattan			1.0	0	0	0	1	1		16
3/8	Maine			2.0	1	0	0	1	2		35
3/11	@Va Tech			1.1	2	3	3	4	1		35
3/27	Clemson			0.1	0	0	0	0	0		4
4/10	@ND			1.0	0	0	0	2	1		23
4/12	Nova			1.1	0	0	0	0	1		22
4/15	@Duke			1.0	0	0	0	0	2		14
4/16	@Duke			0.1	0	0	0	0	0		6

#### 37 • KEVEN PIMENTEL

#### RHP

- 6-3 225 R-FR Huntington Station, N.Y. Montverde
- Has been among team's top long relievers out of bullpen in 2016
- Delivered impressive first career start vs. Stetson: 5.2 IP, 2 H, 0 R Started vs. Marlins in exhibition, held his own: 4 IP, 6 H, 3 ER
- Broke arm junior year of high school; ranked #105 by Perfect Game

#### CAREER STATISTICS

<b>2016</b> 4.15 2.0 10 21.2 27 13 10 8 15 0	YEAR	ERA	W-L	APP	IP	Н	R	ER	BB	SO	SV
	2016	4.15	2-0	10	21.2	27	13	10	8	15	0

#### PIMENTEL CAREER HIGHS

nnings: 5.2, vs. Stetson, 3/9/2016 Hits: 5, v s. Clemson, 3/27/2016 Runs: 3, vs. Nova Southeastern, 4/12/2016

Earned Runs: 2, four times (last at Duke, 4/16/2016) Strikeouts: 3, vs. North Carolina, 4/1/2016 Walks: 2, three times (last at Duke, 4/16/2016)

#### PIMENTEL GAME-BY-GAME

DATE	OPPO.	W-L	GS	ΙP	Н	R	ER	BB	SO	SV	NP	
2/21	Rutgers			1.0	1	1	1	2	3		28	
2/28	Florida			1.0	1	0	0	0	0		18	
3/9	Stetson	W	Х	5.2	4	0	0	0	2		81	
3/23	Bethune	W		3.0	4	2	2	0	2		42	
3/26	Clemson			2.0	3	2	2	0	2		33	
3/27	Clemson			1.2	5	2	2	1	0		32	
4/1	Carolina			2.0	3	1	1	2	3		38	
4/3	Carolina			0.1	0	0	0	0	0		2	
4/12	Nova			3.2	3	3	0	1	1		59	
4/16	@Duke			1.1	3	2	2	2	2		35	

# HITTER PROFILES

### 13 • WILLIE ABREU

#### 6-4 • 225 • JR • Hialeah, FL • Mater Academy

- · Led team with .385 average, five hits, 8 RBI in series at Duke
- "Walk-Off Willie" 2nd walk-off Friday night homer vs. Clem (3/25)
- Walk-off grand slam vs. Louisville (3/18) capped 2 HR, 7 RBI game
- Two-year team captain, described as "heart & soul" of Hurricanes
- Toolset stacks up among nation's best; rocket arm & big LH power
- Drafted in 14th round of 2013 MLB Draft by Cincinnati Reds

#### ABREU CAREER STATISTICS

YEAR	AVG	GP-GS	AB	R	Н	2B	3B	HR	RBI	SB-A
2016	.254	35-35	126	27	32	8	1	6	33	4-6
2015	.288	66-66	229	44	66	10	1	6	47	4-4
2014	.277	61-59	220	29	61	8	1	1	28	4-5

#### CAREER .277 162-160 575 100 159 26 3 13 108 12-15

#### **ABREU CAREER HIGHS**

At Bats: 7, vs. North Carolina, 5/16/2014 Runs: 3, three times (last vs. Columbia, 6/1/2015)

Hits: 4, twice (last at Virginia, 4/19/2015) RBI: 7, vs. Louisville, 3/19/2016

Walks: 2, 10 times (last vs. FGCU, 3/2/2016) Steals: 1, 11 times (last at Notre Dame, 4/10/2016)

Hitting Streak: 13 games (2015)

#### 36 • RYAN ALVAREZ

#### 6-1 • 185 • FR • Miami, FL • Christopher Columbus

- Had first RBI of career in 14-2 win over Duke on April 15 (single)
- Recorded first hit of career vs. Nova Southeastern · 8th inning 1B
- Four-year letterman and two-time Miami Herald All-Dade honoree

#### CAREER STATISTICS

YEAR	AVG	GP-GS	AB	R	Н	2B	3B	HR	RBI	SB-A
2016	.222	9-0	9	1	2	0	0	0	1	0-0

#### 17 • CHRISTOPHER BARR 1B

6-1 • 200 • R-JR • Royal Palm Beach, FL • R. Palm Beach

- Missed last three games (2 vs. Duke) due to light hamstring pull
- Stepped up with five hits in team's sweep of Carolina (4/1-4/3)
- Perfect 21-for-21 dating to beginning of 2015 in steal attempts
- Was rated No. 37 first baseman in country by D1Baseball.com
- One of best defensive first baseman in recent Miami history
- Single in ninth inning in finale broke up no-hitter by Florida (2/28)
- Father Jim won college championship w/Florida Southern in 1985
- Returned in 2015 after one-year hiatus due to shoulder injury

#### CAREER STATISTICS

YEAR	AVG	GP-GS	AB	R	Н	2B	3B	HR	RBI	SB-A	
2016	.248	32-32	125	20	31	1	2	0	13	7-7	
2015	.306	61-58	206	44	63	7	5	1	32	14-14	
2013	.217	55-29	115	27	25	1	1	0	6	7-10	

CAREER .261 148-119 456 91 119 9 8 1 51 28-31

#### BARR CAREER HIGHS

At Bats: 6, vs. Florida State, 4/24/2015 Runs: 3, twice (last vs. NYIT, 5/10/2015) Hits: 3, three times (last vs. Maine, 3/8/2016) RBI: 3, three times (last vs. Columbia, 6/1/2015) Walks: 2, three times (last vs. UCF, 4/1/2015) Steals: 2, twice (last vs. Maine, 3/8/2016) Hitting Streak: 11 (2015-2016)

### 2 • RANDY BATISTA

#### INF

#### 5-11 • 170 • JR • Kissimmee, FL • Indian River State

- Went 2-for-3 with two runs scored in finale vs. Duke (4/17)
- Reached base in all 4 plate appearances vs. UCF (4/13)
- Has started 18 games, mostly at designated hitter in 9-hole
- Had two walks, one hit and two runs in finale vs. UNC (4/3)
- Spray hitter who has shown good discipline 11 BBs in 66 PAs

#### CAREER STATISTICS

YEAR	AVG	GP-GS	AB	R	Н	2B	3B	HR	RBI	SB-A
2016	.200	28-18	60	13	12	0	0	0	4	2-3

#### **BATISTA CAREER HIGHS**

At Bats: 5, vs. St. Thomas, 2/24/2016 Runs: 2 five times (last at Duke 4/17/2016) Hits: 2, twice (last at Duke, 4/17/2016)

RBI: 2, vs. Maine, 3/8/2016

0F

Walks: 2, three times (last vs. UCF, 4/13/2016) Steals: 1, twice (last vs. UCF, 4/13/2016)

#### 31 • BARRY BUCHOWSKI OF

- 6-3 215 JR Moorestown, NJ Indian River State
  - Went 2-for-2 with double, 2 RBI in two pinch hit at bats vs. Duke
- Had first career RBI sacrifice fly in team's series vs. Manhattan Four-year high school letterman started college career at Tulane

#### RUCHOWSKI CAREER STATISTICS

YEAR	AVG	GP-GS	AB	R	Н	2B	3B	HR	RBI	SB-A
2016	.667	3-0	3	1	2	1	0	0	2	0-0

#### 9 • CARL CHESTER

#### CF

#### 6-0 • 200 • SO • Longwood, FL • Lake Brantley

- Has been catalyst for offense in leadoff role .479 OBP (13 HBP)
- Ranks 2nd on UM with .371 average: 34 runs, 8 2Bs leads team
- Hit .538 in team's sweep of UNC (7-for-13) with .571 on-base %
- Reaching base at a .500 clip in ACC play with a .391 batting avg
- Reached base 13x in team's series with Clemson 5x in G2 & G3
- Showed power with five HRs in '15; also is fastest player on team
- Ranked No. 59 college prospect for 2017 Draft by D1Baseball.com
- Scored game-winning run as pinch runner vs. Arkansas at CWS Selected in 38th round of 2014 MLB Draft by Milwaukee Brewers

#### CADEED STATISTICS

UMILL	317	1113110								
YEAR	AVG	GP-GS	AB	R	Н	2B	3B	HR	RBI	SB-A
2016	.371	35-35	132	34	49	8	0	0	17	10-15
2015	.267	64-47	191	37	51	10	1	5	25	11-14

CAREER .310 99-82 323 71 100 18 1 5 42 21-29

#### CHESTER CAREER HIGHS

At Bats: 6, vs. Wake Forest, 3/21/2015

Runs: 3, at Notre Dame, 4/10/2016 Hits: 3, six times (last at Notre Dame, 4/10/2016) RBI: 2, five times (last vs. Nova Southeastern, 4/12/2016)

Walks: 3, vs. Clemson, 3/26/2016 Steals: 2 vs FAII 4/20/2016 Hitting Streak: 7 (2015)

#### 0 • ZACK COLLINS

C

#### 6-3 • 220 • JR • Pembroke Pines, Fla. • Amer Heritage

- Had 2nd 3-hit game of 2016 vs. Nova .413 AVG is 4th in ACC
- Reached in 30 straight G; .578 OBP is 2nd-best in the country
- · 143 career walks is most among active D1 players; 34 HRs is 3rd
- Had fourth career multi-HR game vs. FGCU (3/2) 8 HRs team-high Returning leader in H, 2B, 3B, HR, RBI, OBP, SLG, BB, TB, runs
- 1 of just 50 on Golden Spikes Award Watch List by USA Baseball
- Rawlings 3T All-America in 2015; tied for sixth in nation w/70 RBI
- Rated No. 2 catcher in country entering 2016 by D1Baseball.com Drafted by Cincinnati Reds in 27th round of 2013 MLB Draft

#### CAREER STATISTICS

R RB	
R AL	
J TU	0-1
5 70	7-8
1 54	0-0

CAREER .320 163-160 551 123 177 34 8 34 164

#### **COLLINS CAREER HIGHS**

At Bats: 8, vs. Florida State, 4/24/2015 Runs: 4, vs. NYIT, 5/8/2015 Hits: 4, twice (last vs. NYIT, 5/8/2015) RBI: 6. at NC State, 3/30/2014 Walks: 4, vs. Clemson, 3/26/2016 Hitting Streak: 15 games (2015)

#### **44 • PETER CROCITTO**

1B/3B

7.9

#### 6-0 • 205 • SO • Palm City, FL • South Fork

- Has started past three games at first base · O-for-4 vs. FAU Wed.
- Started two games vs. Duke had two hits, scored two runs
- RBI single in finale vs. Clemson (3/27) was game-winning hit
- Swung bat well in fall and spring, impressed in practices

#### Four-year letterman at South Fork; named team MVP in final year

#### CAREER STATISTICS

YEAR	AVG	GP-GS	AB	R	Н	2B	3B	HR	RBI	SB-A	
2016	.191	19-12	47	7	9	2	0	0	1	0-0	
2015	.389	14-0	18	4	7	4	0	0	4	0-0	
CAREE	R .262	33-12	65	11	16	6	0	0	5	0-0	

#### **CROCITTO CAREER HIGHS**

At Bats: 4, ttwice (last vs. FAU, 4/20/2016) Runs: 1, three times (last vs. Florida State, 4/25/2015) Hits: 2, vs. Rutgers, 2/19/2016

RBI: 1, four times (last at Pittsburgh, 5/2/2015)

Hitting Streak: 3 games







# PLAYER PROFILES

#### 40 • JOE GOMEZ

C

6-0 • 190 • JR • Wellington, FL • Indian River State

- · Made first start of career vs. Nova: 2B & game winning RBI
- Played two seasons at Indian River State before moving to Miami
- Helped lead team to back-to-back district titles at King's Academy

#### CAREER STATISTICS

YEAR AVG GP-GS AB R H 2B 3B HR RBI 8-1 9 6 5 2 0 0 3 .556

#### **10 • ROMY GONZALEZ**

3B

6-2 • 200 • FR • Miami, FL • American Senior

- . Only freshman in Opening Day lineup starter at third base
- Heralded recruit w/RH power Miami Herald All-Dade (2013-15)
- Checked in at No. 44 in D1Baseball's college freshman rankings
- Batted .420 with four HRs and 36 RBI senior season at American

#### CAREER STATISTICS

AVG GP-GS AB R H 2B 3B HR RBI **2016** .137 17·14 51 7 7 4 0 0 5

#### 24 • JACOB HEYWARD

6-3 • 210 • JR • McDonough, GA • Eagle's Landing Christian • Reached base at .429 clip, scored 4 runs in last series at Duke

- Reached base 3x and had 2-RBI single in win over UCF (4/13)
- Big hit in finale vs. UNC (4/3), two-run double to dead centerfield • Ranks second on team with 30 walks; .403 OBP despite .216 BA
- 2-run HR vs. LOU (3/19) proved to be GWH; hit .400 vs. Cardinals
- Highlight reel catch was #2 on SportsCenter Top 10 on March 5
- Cnaches think his toolset stacks up against nation's best
- 2015 CWS All-Tourney pick; hero w/walkoff hit & HR vs. Arkansas
- Older brother is new Chicago Cubs outfielder Jason Heyward

#### CAREER STATISTICS

YEAR	AVG	GP-GS	AB	R	Н	2B	3B	HR	RBI	SB-A
2016	.216	35-35	116	24	25	6	0	2	18	5-7
2015	.327	56-22	110	37	36	4	0	4	24	7-9
YEAR 2016 2015 2014	.205	24-11	44	8	9	2	0	0	4	0-1
L							_	_		12.17
ILVDEED	250	11 5 60	270	60	70	12	n	6	46	12 17

#### CAREER HIGHS

At Bats: 5, three times (last vs. Columbia, 6/1/2015) Runs: 3, four times (last vs. Maine, 3/8/2016) lits: 3, four times (last vs. Maine, 3/8/2016) RBI: 6, vs. Georgia Tech, 5/16/2015 Walks: 3, at UCF, 3/16/2016

Steals: 2, twice (last vs. Maine, 3/8/2016) litting Streak: 8 games (2015)

#### 51 • BRANDON LOPEZ

SS

6-1 • 190 • SR • Miramar, FL • American Heritage

- Riding career long-tying 8-game hit streak 2-for-4, RBI vs. FAU
- Has been among team's most reliable defensive players in four yrs
- Has reached base in 19 straight games: 12 multi-hit games in '16
- 5 hits during team's sweep of Carolina (4/1-4/3)- .370 AVG is 3rd • Batted .538 (7-for-13) in sweep of Clemson - off. production is up
- Tied for team lead with 8 doubles despite missing first 6 games
- . One of just 3 seniors on team (Woodrey, Sosa) four-year starter
- Has started 190 games at SS since freshman season in 2013
- Had big season for Miami in CWS run in 2015, bitting .303
- Known for highlight-reel plays in infield and powerful arm at SS

#### LOPEZ CAREER STATISTICS

YEAR	AVG	GP-GS	AB	R	Н	2B	3B	HR	RBI	SB-A
2016	.370	29-29	108	20	40	8	0	0	20	0-1
2015	.303	49-47	165	29	50	9	2	0	23	1-2
2014	.233	56-56	189	23	44	6	1	0	29	6-11
2013	.243	29-29 49-47 56-56 59-58	181	17	44	1	0	1	15	5-7
		193-190								12-20

#### LOPEZ CAREER HIGHS

At Bats: 7, vs. North Carolina, 5/16/2014 Runs: 3, vs. Louisville, 3/18/2016 Hits: 3, six times (last vs. Clemson, 3/27/2016) RBI: 4, twice (last vs. Boston College, 3/7/2014)

Walks: 3, twice (last at Clemson, 4/27/2014) Steals: 2, at Clemson, 4/27/2014 litting Streak: 7 games (2013, 2016 - current)

#### 16 • EDGAR MICHELANGELI INF

6-1 • 210 • R-JR • Miami, FL • Florida Christian

- Ranks fifth on team with .285 average in first year as starter
- Three-run double in only game at Notre Dame helped clinch win
- Went 2-for-4 with RBI 1B in team's win over FGCU on April 5
- Walk-off 1B vs. Clemson (3/26) in 11th was 4th hit: Morris 1K win
- · Impressively has made just one error defensively at third base Has already surpassed 2015 hitting totals in nearly every category
- Hit .231 with four doubles and six RBI in 65 at bats in 2015
- Saw action in two postseason games, including CWS debut vs. UF
- Sat out 2013 season due to NCAA transfer rules (Miami-Dade Coll)

#### CAREER STATISTICS

CANEI	:n ə i <i>i</i>	4110110	o							
YEAR	AVG	GP-GS	AB	R	Н	2B	3B	HR	RBI	SB-A
2016	.285	34-34	123	19	35	4	1	0	17	1-3
2015	.231	36-10	65	10	15	4	0	0	6	1-1
2014	.196	18-10	46	4	9	3	0	0	9	0-1
CAREE	R .252	88-54	234	33	59	11	1	0	32	2-5

#### **CAREER HIGHS**

At Bats: 6, vs. Clemson, 3/26/2016 Runs: 3, vs. Manhattan, 3/5/2016 Hits: 4. vs. Clemson, 3/26/2016 RBI: 3, at Notre Dame, 4/10/2016 Walks: 2, vs. Wright State, 2/26/2015 Hitting Streak: 4 games, twice (last 2016)

#### 4 • JOHNNY RUIZ

5-11 • 195 • JR • Coral Gables, FL • Westminster Chr.

- Big game in Duke opener: reached in all 6 PA (4 BB), had GWH 2B
- Batted .333 (4-for-12) with five runs, 5 RBI, 4 BB in Duke series
- Moved to No. 2 from No. 5 after Barr missed last three games.
- . One of team's top producers offensively .323 average, 30 RBI
- Batted .400 (4-for-10) with .538 OBP in series W over Louisville
- · Posted team-high .400 average vs. Gators (4-for-10) with four RBI
- Bases-clearing double in finale in ninth cut UF lead from 7-0 to 7-3
- Started at SS on Opening Day, has seen most time at second.
- Hit .315 sophomore year in 21 starts had 19 RBI and 16 runs
- Named 2013 4A-2A Player of the Year by Miami Herald
- · Hit .564 with five home runs and 40 RBI during senior season

#### CAREER STATISTICS

YEAR	AVG	GP-GS	AB	R	Н	2B	3B	HR	RBI	SB-A
2016	.323	35-35	130	24	42	7	0	1	30	2-5
2015	.315	47-21	108	16	34	3	1	0	19	0-0
2014	.229	45-38	131	22	30	7	0	0	11	2-4
CAREE	R .287	127-94	369	62	106	17	1	1	60	4-9

#### CARFER HIGHS

At Bats: 5, seven times (last at Duke, 4/17/2016)

Runs: 3, at Duke, 4/15/2016 Hits: 4, vs. Rutgers, 2/21/2016 RBI: 4. at Virginia Tech. 3/12/2016 Walks: 4, at Duke, 4/15/2016 Steals: 1 four times

#### Hitting Streak: 6 games (2014)

### STARTING PITCHERS: START-BY-START (2016)

# #43 THOMAS WOODREY

DATE	OPP	W-L	IP	Н	R	ER	ВВ	SO	NP
2/19	Rutgers	W	5.0	4	1	1	1	4	91
2/26	Florida	L	5.0	7	5	5	2	0	81
3/4	Manhattan	W	8.0	2	0	0	1	10	95
3/11	@Va Tech	L	2.2	10	9	8	2	1	84
3/18	Louisville	ND	5.2	8	4	4	1	3	96
3/25	Clemson	ND	5.1	5	2	1	4	4	103
4/1	N. Carolina	W	7.0	4	3	2	3	2	102
4/15	@Duke	W	6.0	6	2	1	3	1	95

# #18 MICHAEL MEDIAVILLA

DATE	OPP	W-L	IP	Н	R	ER	BB	SO	NP
2/20	Rutgers	W	6.0	3	0	0	0	7	88
2 27	Florida	W	5.0	2	1	1	4	4	98
3/5	Manhattan	W	6.0	4	2	1	4	5	106
3/12	@Va Tech	ND	4.0	7	5	4	2	9	109
3/19	Louisville	W	7.0	5	1	1	1	4	87
3/26	Clemson	ND	4.0	3	2	2	4	6	100
4/2	N. Carolina	W	7.1	4	3	3	1	6	112
4/10	@Not. Dame	W	6.0	4	1	1	3	3	97
4/16	@Duke	L	1.2	8	8	8	1	0	47

# **#14 DANNY GARCIA**

DATE	OPP	W-L	IP	Н	R	ER	BB	SO	NP
2/21	Rutgers	W	7.0	2	0	0	1	4	92
2/28	Florida	L	5.1	7	4	3	2	1	91
3/6	Manhattan	W	6.0	5	0	0	0	3	75
3/13	@Va Tech	W	7.0	5	2	0	3	7	106
3/20	Louisville	L	5.0	4	4	3	4	1	76
3/27	Clemson	W	7.0	8	3	3	1	3	98
4/3	N. Carolina	ND	3.2	6	3	3	4	3	77
4/12	Nova*	W	4.0	4	0	0	1	1	49
4/17	@Duke	W	7.0	8	0	0	1	3	92

<sup>\*</sup>on predetermined pitch count of 50 pitches

# **#55 JESSE LEPORE**

DATE	OPP	W-L	IP	Н	R	ER	BB	SO	NP
2/24	STU	ND	4.0	6	2	2	1	1	48
3/2	FGCU	W	5.2	6	2	2	0	7	90
3/8	Maine	W	6.0	6	1	1	1	6	84
3/16	@UCF	W	5.0	6	2	2	4	3	84
3/23	Bethune	ND	4.0	3	2	2	3	3	83
4/5	@FGCU	W	7.0	2	0	0	1	7	101
4/13	UCF	W	6.0	2	1	1	4	6	90
4/20	FAU	ND	6.0	4	2	2	4	1	96

<sup>\*</sup> relief appearance - did not start game

# **#37 KEVEN PIMENTEL**

DATE	OPP	W-L	ΙP	Н	R	ER	BB	SO	NP
3/9	Stetson	W	5.2	4	0	0	0	2	81



# **L**J

# STARTING PITCHER PROFILES



#### Senior (2016)...

Made first career start on Opening Day and struck out four batters over five innings to earn a victory over Rutgers (Feb. 19)..Struck out career high 10 batters over eight shutout innings last time out vs. Manhattan (March 4)...One of 30 candidates for Senior CLASS Award, recognizing excellence on & off diamond... Allowed four runs in 5.2 innings, exited with no-decision vs. Louisville (3/18)... Allowed five hits and one earned run vs. Clemson (3/25), no decision...Picked up win with 7.0 innings, allowing four hits and two earned vs. UNC (4/1)...Earned win last at Duke (4/15), tossing 6.0 IP with 6 H, 2 R (1 ER), 3 BB, 95 pitches.

#### Junior (2015)...

Stepped up in first season as starting pitcher, tossed at least 6.0 innings in every regular season start but one and earned second-team All-ACC recognition... Second among all pitchers with seven wins and first with 103.0 innings...2.88 ERA was lowest among weekend starters...Tossed first completegame, one-hit shutout by Miami pitcher since J.D. Cockroft in 2003...

#### Sophomore (2014)...

Served as one of team's most reliable relievers, finishing with 31 appearances totaling 49.2 innings...Recorded 2.54 ERA – third-lowest among bullpen regulars...Made six postseason appearances.

#### Freshman (2013)...

Saw action in 19 games including three starts...Totaled 40.1 innings, fifth-most of any pitcher on staff...Ended season with 4-0 record and 3.12 ERA...

#### **CAREER HIGHS**

Innings: 9.0, vs. Georgia Tech, 5/14/2015 Hits Allowed: 11, vs. Louisville, 3/7/2015 Runs Allowed: 9, at Virginia Tech, 3/11/2016 Earned Runs Allowed: 8, at Virginia Tech, 3/11/2016 Strikeouts: 10, vs. Manhattan (3/4/2016) Walks: 5, vs. FAU, 2/20/2013

#### CAREER STATISTICS

YEAR	ERA	W-L	APP	IP	Н	R	ER	BB	SO	B/AVG
2016	4.43	4-2	8	44.2	46	26	22	17	25	.271
2015	2.88	7-2	17	103.0	90	50	33	24	62	.234
2014	2.54	4-0	31	49.2	38	14	14	11	36	.221
2016 2015 2014 2013										
CAREER	3.14	19-4	75	237.2	209	108	83	66	153	



#### Sophomore (2016)...

Dazzled in first career start, striking out seven batters over six shutout innings to earn a win over Rutgers (Feb. 20)...Earned second straight victory with five solid innings vs. No. 1 Florida (Feb. 27), allowing just one earned run...Struck out five batters in 106-pitch outing, allowing four hits, one earned run and four walks to earn third win of season over Manhattan (March 5)...Struck out nine batters but got no-decision at Virginia Tech (3/12)...Tossed seven innings, earned win vs. No. 4 Louisville (3/19)...Struggled with command last vs. Clemson (3/26), walking four in no decision...Allowed three runs in career-long 7.1 innings with five strikeouts in win over UNC (4/2)...Improved to 6-0 with 6.0 innings of one-run ball at Notre Dame (4/10)...Allowed career-high totals of eight hits and eight earned last time at Duke (4/16).

#### True Freshman (2015)...

Served as team's top lefthanded reliever in first season and turned in dominant campaign...Recognized with Louisville Slugger Freshman All-America honors from *Collegiate Baseball Newspaper*...Recorded 1.94 ERA in team-leading 37 appearances (lowest among qualifying relievers), totaling 53 strikeouts in 41.2 innings...Held opponents to paltry .182 batting average and finished with 3-2 record...53 strikeouts were most among all relievers and fifth-most on staff....... Saw action in all three games of team's run at College World Series...

#### High School/Prep...

Selected by Cincinnati Reds in 40th Round of 2014 MLB First-Year Player Draft...Ranked No. 240 national high school prospect by Perfect Game...Helped lead Mater to 2014 state championship...Finished pitching career with 25-4 record and 237 strikeouts...Hit seven home runs with 143 RBI over four seasons, including three home runs and 41 RBI in final year...

#### **CAREER HIGHS**

Innings: 7.1, vs. North Carolina, 4/1/2016 Hits Allowed: 8, at Duke, 4/16/2016 Runs Allowed: 8, at Duke, 4/16/2016 Earned Runs Allowed: 8, at Duke, 4/16/2016 Strikeouts: 9, at Virginia Tech, 3/12/2016 Walks: 4, three times (last vs. Clemson, 3/26/2016)

#### **CAREER STATISTICS**

YEAR 2016 2015	ERA	W-L	APP	IP	Н	R	ER	BB	SO	B/AVG
2016	4.02	6-1	9	47.0	40	23	21	20	43	.235
2015	1.94	3-2	37	41.2	26	13	9	19	53	.182
CAREER	3.05	9-3	46	88.2	66	36	30	39	96	







# STARTING PITCHER PROFILES



#### Junior (2016)...

Made first start as member of rotation against Rutgers (Feb. 21) and tossed seven shutout innings...Had strong start in win over Manhattan - 6.0 IP, 5 H, 0 R, 0 BB, 3 Ks (March 6)...Allowed two unearned runs and five hits in start at Virginia Tech (3/13) - 7 SO in 7.0 IP...Tied season-long seven innings vs. Clemson (3/27) - earned win, threw 98 pitches...Struggled with command against UNC (4/3), departed after 3.1 innings - no-decision...Earned win on 50 pitch count vs. Nova Southeastern (4/12), tossing four shutout innings...Picked up second win in five days with 7.0 shutout innings at Duke (4/17).

#### Sophomore (2015)...

Served as one of team's top pitchers in second season, ending year as No. 4 starter and primary left-handed long reliever...Recorded 3.69 ERA and led all pitchers with 80 strikeouts...83.0 innings were third-most among all pitchers... Tossed 7.2 innings with one earned run and nine strikeouts vs. Barry to pick up first win of his season (Feb. 25)...Helped clinch NCAA Coral Gables Regional with 6.0 innings in finale vs. Columbia (June 1)... Made three relief appearances in CWS (June 13-17), including 2.0 innings in CWS finale vs. Florida (June 17).

#### Freshman (2014)...

Saw action in 11 games, including three starts...Recorded career-first start against Villanova (March 5), allowing two runs with eight strikeouts.

#### High School/Prep...

Earned first-team All-Dade recognition from *Miami Herald* for final two seasons at Westwood Christian...Recorded 5-2 record with 1.85 ERA as senior, guiding WC to first state championship history...Program's all-time record in strikeouts.

#### **CAREER HIGHS**

Innings: 7.2, vs. Barry, 2/25/2015
Hits Allowed: 11, vs. FGCU, 3/25/2015
Runs Allowed: 7, vs. FGCU, 3/25/2015
Earned Runs Allowed: 5, vs. FGCU, 3/25/2015
Strikeouts: 11, vs. Stetson, 3/11/2015
Walks: 4, twice (last vs. North Carolina, 4/3/2016)

#### CAREER STATISTICS

YEAR	ERA	W-L	APP	IP	Н	R	ER	BB	SO	B/AVG
2016	2.08	6-2	9	52.0	49	16	12	17	26	.257
2015	3.69	7-1	23	83.0	88	37	34	17	80	.275
2016 2015 2014	6.30	0-1	11	20.0	22	16	14	10	18	.282
CAREER	3.48	13-4	43	155.0	159	69	60	44	124	



#### Sophomore (2016)...

Made first career start vs. St. Thomas (Feb. 24) and allowed six hits over four innings, exited with no-decision...Tossed 5.2 innings and had career-high seven strikeouts in second start vs. FGCU (March 2), picking up first win of career... Earnd win with line of 6.0 innings, 6 H, 1 R, 1 BB, 6 Ks vs. Maine (March 8)... Won for third straight decision with 5.0 + at UCF (March 16)...Delivered one of best starts of career in win over FGCU (April 5): 7.0 IP, 0 R, 7 Ks...Earned second straight win over UCF (April 13) with 6.0 IP, 2 H, 1 R, 6 Ks...Went at least 6.0 IP for third straight start, exited with no decision vs. FAU (4/20).

#### Freshman (2015)...

Saw action in 10 games in first season and recorded 1.93 ERA...Struck out 10 batters in 14.0 innings...Made final appearance of season vs. NYIT (May 8), striking out career-high four batters and surrendering just one hit.

#### High School/Prep

Ranked No. 210 national high school prospect by Perfect Game...Four-year letterwinner at Trinity Catholic...Led team to state championship in final season... Named 2014 FACA 4A Player of the Year and 2014 Florida Dairy Farmers 4A Player of the Year..Earned Pitcher of the Year recognition from Ocala Star-Banner in 2014...Finished final season with 8-1 record...Struck out 97 batters in 55.1 innings, allowing just five earned runs with 0.63 ERA...Struck out 111 batters junior season, finishing with 1.2 ERA.

#### High School/Prep...

Son of John and Linda...Has two brothers, Jon (25) and Joe (23)...Won English Award and Student-Athlete Award in final year at Trinity Catholic...Boasted 4.4 cumulative GPA...Member of Spanish Honor Society...

#### **CAREER HIGHS**

Innings: 7.0, at FGCU, 4/5/2016

Hits Allowed: 6, four times (last at UCF, 3/16/2016)

Runs Allowed: 3, vs. Rutgers, 2/14/2015 (G2)

Earned Runs Allowed: 2, four times (last at UCF, 3/16/2016)

Strikeouts: 7, twice (last at FGCU, 4/5/2016)

**Walks:** 4, three times (last vs. FAU, 4/20/2016)

#### CARFER STATISTICS

OMILEELI										
YEAR	ERA	W-L	APP	IP	Н	R	ER	BB	SO	B/AVG
2016	2.31	5-0	9	46.2	36	12	12	21	35	.221
YEAR 2016 2015	1.93	0-0	10	14.0	13	5	3	7	10	.236
CAREER	2.22	5-0	19	60.2	47	17	15	28	45	









# 2016 Miami Hurricanes Baseball Overall Statistics for Miami (FL) (as of Apr 20, 2016) (All games Sorted by Batting avg)



Record: 29-6 Home: 22-4 Away: 7-2 ACC: 13-3

Player	avg	gp-gs	ab	r	h	2b	3b	hr	rbi	tb	slg%	bb	hp	so	gdp	ob%	sf	sh	sb-att	ро	а	е	fld%
Zack Collins	.413	35-35	104	30	43	6	0	8	40	73	.702	44	2	24	2	.578	4	0	0-1	224	10	4	.983
Carl Chester	.371	35-35	132	34	49	8	0	0	17	57	.432	16	13	20	1	.479	2	7	10-15	103	0	0	1.000
Brandon Lopez	.370	29-29	108	20	40	8	0	0	20	48	.444	11	4	18	3	.444	1	5	0-1	45	76	4	.968
Johnny Ruiz	.323	35-35	130	24	42	7	0	1	30	52	.400	20	2	30	3	.413	3	1	2-5	80	84	4	.976
Edgar Michelangeli	.285	34-34	123	19	35	4	1	0	17	41	.333	11	1	29	3	.343	2	4	1-3	25	53	1	.987
Willie Abreu	.254	35-35	126	27	32	8	1	6	33	60	.476	11	5	39	1	.338	0	6	4-6	81	3	0	1.000
Christopher Barr	.248	32-32	125	20	31	1	2	0	13	36	.288	11	6	22	3	.333	2	8	7-7	257	24	2	.993
Jacob Heyward	.216	35-35	116	24	25	6	0	2	18	37	.319	30	7	28	1	.403	1	2	5-7	57	1	1	.983
Randy Batista	.200	28-18	60	13	12	0	0	0	4	12	.200	11	3	18	2	.347	1	6	2-3	6	16	2	.917
Joe Gomez	.556	8-1	9	6	5	2	0	0	3	7	.778	1	1	2	0	.583	1	0	0-0	17	2	0	1.000
Barry Buchowski	.400	7-0	5	1	2	1	0	0	3	3	.600	0	0	2	0	.333	1	0	0-0	2	0	0	1.000
Ryan Alvarez	.222	9-0	9	1	2	0	0	0	1	2	.222	1	0	4	0	.300	0	0	0-0	1	0	0	1.000
Peter Crocitto	.191	19-12	47	7	9	2	0	0	1	11	.234	2	2	8	1	.255	0	1	0-0	29	2	0	1.000
Romy Gonzalez	.137	17-14	51	7	7	4	0	0	5	11	.216	2	1	17	1	.185	0	4	0-0	6	18	3	.889
Totals	.292	35	1145	233	334	57	4	17	205	450	.393	171	47	261	21	.400	18	44	31-48	948	354	23	.983
Opponents	.238	35	1163	131	277	45	5	29	126	419	.360	123	21	243	25	.319	14	17	19-31	893	352	56	.957

LOB - Team (300), Opp (259). DPs turned - Team (27), Opp (28). CI - Team (0), Opp (1).

# (All games Sorted by Earned run avg)

Player	era	w-l	app gs	cg	sho	sv	ip	h	r	er	bb	so	2b	3b	hr	b/avg	wp	hp	bk s	sfa :	sha
Danny Garcia	2.08	6-2	9 9	0	0/1	0	52.0	49	16	12	17	26	6	0	4	.257	1	2	0	2	4
Jesse Lepore	2.31	5-0	9 8	0	0/1	0	46.2	36	12	12	21	35	5	0	4	.221	2	2	0	2	2
Michael Mediavilla	4.02	6-1	9 9	0	0/1	0	47.0	40	23	21	20	43	11	0	5	.235	2	5	0	4	2
Thomas Woodrey	4.43	4-2	8 8	0	0/1	0	44.2	46	26	22	17	25	5	0	7	.271	1	4	0	1	5
Devin Meyer	1.80	0-0	3 0	0	0/0	0	5.0	4	1	1	2	3	1	0	1	.222	0	0	0	0	0
Bryan Garcia	2.05	2-0	19 0	0	0/3	10	22.0	10	5	5	8	36	3	0	2	.132	2	0	0	0	1
Isaiah Musa	2.89	0-0	9 0	0	0/0	0	9.1	4	3	3	9	8	0	0	0	.129	0	0	0	0	0
Cooper Hammond	3.18	0-0	7 0	0	0/1	0	5.2	2	2	2	0	6	1	0	0	.100	0	0	0	0	0
Frankie Bartow	3.46	2-0	22 0	0	0/3	0	26.0	28	10	10	5	9	8	1	0	.283	0	2	1	3	1
Ryan Guerra	3.86	0-0	2 0	0	0/0	0	4.2	2	2	2	2	3	0	0	1	.125	0	1	0	0	0
Keven Pimentel	4.15	2-0	10 1	0	0/0	0	21.2	27	13	10	8	15	4	3	4	.297	1	1	0	1	2
Daniel Epstein	4.50	0-0	3 0	0	0/1	0	2.0	4	1	1	1	0	0	0	0	.400	0	0	0	0	0
Andrew Cabezas	5.22	2-1	16 0	0	0/0	0	29.1	25	17	17	13	34	1	1	1	.231	2	4	1	1	0
Totals	3.36	29-6	35 35	0	4/4	10	316.0	277	131	118	123	243	45	5	29	.238	11	21	2	14	17
Opponents	5.65	6-29	35 35	1	1/0	2	297.2	334	233	187	171	261	57	4	17	.292	40	47	3	18	44

PB - Team (2), Collins, Z. 2, Opp (4). Pickoffs - Team (12), Mediavilla 4, Garcia, D. 3, Lepore, J. 3, Woodrey, T. 1, Cabezas, A. 1, Opp (7).









### 2016 Miami Hurricanes Baseball Conference statistics for Miami (FL) (as of Apr 17, 2016) (ACC games only Sorted by Batting avg)



Record: 13-3 Home: 8-1 Away: 5-2 ACC: 13-3

Player	avg	gp-gs	ab	r	h	2b	3b	hr	rbi	tb	slg%	bb	hp	so	gdp	ob%	sf	sh	sb-att	ро	а	e fld%
Zack Collins	.417	16-16	48	17	20	5	0	5	24	40	.833	22	0	10	0	.568	4	0	0-0	109	3	1 .991
Carl Chester	.391	16-16	64	16	25	3	0	0	9	28	.438	9	6	10	0	.500	1	3	4-5	52	0	0 1.000
Johnny Ruiz	.339	16-16	62	16	21	3	0	1	13	27	.435	13	0	19	3	.447	1	0	1-3	36	34	4 .946
Brandon Lopez	.328	16-16	64	11	21	4	0	0	12	25	.391	6	2	9	2	.403	0	4	0-0	20	39	2 .967
Willie Abreu	.286	16-16	63	15	18	7	0	4	21	37	.587	4	3	18	0	.357	0	2	2-2	38	2	0 1.000
Edgar Michelangeli	.242	16-16	62	9	15	2	1	0	9	19	.306	5	0	16	0	.294	1	2	0-1	13	33	1 .979
Christopher Barr	.228	14-14	57	9	13	0	1	0	5	15	.263	6	1	9	2	.313	0	6	3-3	104	11	2 .983
Jacob Heyward	.214	16-16	56	12	12	4	0	2	12	22	.393	14	4	13	0	.400	1	0	1-2	25	0	0 1.000
Randy Batista	.200	14-10	30	9	6	0	0	0	1	6	.200	5	1	10	0	.324	1	4	1-1	0	1	0 1.000
Barry Buchowski	.667	3-0	3	1	2	1	0	0	2	3	1.000	0	0	1	0	.667	0	0	0-0	1	0	0 1.000
Joe Gomez	.500	4-0	2	2	1	0	0	0	0	1	.500	1	0	0	0	.667	0	0	0-0	8	0	0 1.000
Ryan Alvarez	.250	4-0	4	1	1	0	0	0	1	1	.250	0	0	2	0	.250	0	0	0-0	0	0	0 .000
Peter Crocitto	.222	10-7	27	6	6	1	0	0	1	7	.259	1	1	4	1	.276	0	0	0-0	18	2	0 1.000
Romy Gonzalez	.000	3-1	5	0	0	0	0	0	1	0	.000	0	0	2	0	.000	0	1	0-0	0	1	0 1.000
Totals	.294	16	547	124	161	30	2	12	111	231	.422	86	18	123	8	.402	9	22	12-17	432	148	11 .981
Opponents	.266	16	552	77	147	28	4	19	75	240	.435	63	11	116	12	.348	9	7	9-14	417	172	30 .952

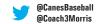
LOB - Team (142), Opp (133). DPs turned - Team (14), Opp (9). CI - Team (0), Opp (1).

### (ACC games only Sorted by Earned run avg)

Player	era	w-l	app gs	сg	sho	sv	ip	h	r	er	bb	so	2b	3b	hr	b/avg	wp	hp	bk s	sfa :	sha_
Andrew Cabezas	2.16	2-0	8 0	0	0/0	0	16.2	12	4	4	4	21	0	0	0	.203	1	1	1	1	0
Danny Garcia	2.73	3-1	5 5	0	0/1	0	29.2	31	12	9	13	17	5	0	4	.267	1	1	0	2	2
Thomas Woodrey	5.40	2-1	5 5	0	0/0	0	26.2	33	20	16	13	11	4	0	4	.308	1	3	0	1	3
Michael Mediavilla	5.70	3-1	6 6	0	0/0	0	30.0	31	20	19	12	27	10	0	5	.277	1	4	0	3	2
Frankie Bartow	2.61	1-0	10 0	0	0/1	0	10.1	10	3	3	4	4	3	1	0	.263	0	0	1	2	0
Devin Meyer	3.00	0-0	1 0	0	0/0	0	3.0	3	1	1	1	3	1	0	1	.250	0	0	0	0	0
Bryan Garcia	3.38	2-0	8 0	0	0/1	3	10.2	6	4	4	2	19	3	0	1	.158	1	0	0	0	0
Ryan Guerra	3.86	0-0	2 0	0	0/0	0	4.2	2	2	2	2	3	0	0	1	.125	0	1	0	0	0
Isaiah Musa	6.75	0-0	5 0	0	0/0	0	4.0	2	3	3	6	4	0	0	0	.154	0	0	0	0	0
Keven Pimentel	8.59	0-0	5 0	0	0/0	0	7.1	14	7	7	5	7	2	3	3	.400	0	1	0	0	0
Daniel Epstein	9.00	0-0	2 0	0	0/0	0	1.0	3	1	1	1	0	0	0	0	.500	0	0	0	0	0
Totals	4.31	13-3	16 16	0	1/1	3	144.0	147	77	69	63	116	28	4	19	.266	5	11	2	9	7
Opponents	6.67	3-13	16 16	0	0/0	1	139.0	161	124	103	86	123	30	2	12	.294	15	18	1	9	22

PB - Team (1), Collins, Z. 1, Opp (3). Pickoffs - Team (4), Mediavilla 3, Cabezas, A. 1, Opp (3).











# 2016 Miami Hurricanes Baseball Games Summary for Miami (FL) (as of Apr 20, 2016) (All games)



Score by innings	1	2	3	4	5	6	7	8	9	EX	Total
Miami (FL)	22	18	29	31	28	34	17	23	29	2	233
Opponents	22	21	13	8	8	12	13	26	8	0	131

3		~~	21	13	U	U	12	13	20	O	U	131	
	Record			20.6					A C:	<i>c</i> .		2.0	_
	Ca	Overa		29-6						6 lea		26-	
		nferen		13-3						tra		2-	
		nferend ne game		16-3 22-4					Λftar	7 lea		1- 27-	
		ay game		7-2						tra		1-	
		utral si		0-0								1-	
		ay game		9-4					After	8 lea		26-	
		nt game		20-2						tra		1-	
	vs Le	ft starte	er	12-3	;							2-	0
	vs Rigl	nt starte	er	17-3	;								
		ın game		4-2				ŀ	Hit 0 h			18-	_
		ın game		3-0						home		8-	_
		ın game		11-3					. 2+ ł	nome	runs	3-	-0
		a inning		2-0			0		0 1			1.0	
		Shutou	ιs	4-1			Op		nt 0 h			16-	
	Scoring	0-2 rur	ne	1-1				•••	1	2+		7- 6-	
	Scoring	3-5 rur	15	7-5						∠⊤	11113	0-	~
		6-9 rur		14-0					Mad	le 0 e	rrors	17-	-2
		10+ rur	-	7-0						1		7-	
										2+ e	rrors	5-	
0	pponent			13-0									
		3-5 rur		13-3				Opp	. mad	le 0 e	rrors	1-	
		6-9 rur		3-1						1		12-	
	•••••	10+ rur	าร	0-2				•		2+ e	rrors	16-	.2
Sco	ored in 1	st innir	na	11-3				0	ut-hit	oppo	nent	23-	-0
	pp. scor			6-6	)				hit by			4-	-6
	Sc	ores fir	st	20-1						ts are		2-	-0
	Opp. sc	ores fir	st	9-5									
/hei	ı team s	scores:											
0	1	2	3	4		5	$\epsilon$	-	7	8	9	_	0+
)-1	0-0	1-0	0-4	3-0	)	4-1	3-	0	5-0	4-0	) 2-	0 7	-0

#### Record whe Runs 0

W-L	0-1	0-0	1-0	0-4	3-0	4-1	3-0	5-0	4-0	2-0	7-0
W-L 0-1 0-0 1-0 0-4 3-0 4-1 3-0 5-0 4-0 2-0 7- <b>Record when opponent scores:</b> Runs 0 1 2 3 4 5 6 7 8 9 10  W-I 4-0 2-0 7-0 4-0 8-2 1-1 2-0 0-1 1-0 0-0 0-0											
Runs	0	1	2	3	4	5	6	7	8	9	10+
\/\/−I	4-0	2-0	7-0	4-0	8-2	1-1	2-0	0-1	1-0	0-0	0-2

#### Record when leading after:

Inn.	1	2	3	4	5	6	7	8
W-L	10-1	13-1	16-1	20-0	25-0	26-0	27-0	26-0

#### Record when trailing after:

Inn.	1	2	3	4	5	6	7	8
W-L	6-4	6-4	5-5	3-4	1-5	2-5	1-5	1-6

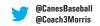
#### Record when tied after:

Inn.	1	2	3	4	5	6	7	8
W-I	13-1	10-1	8-0	6-2	3-1	1-1	1-1	2-0

Current losing streak: 1 Longest winning streak: 12 Longest losing streak: 1

Home attendance : 77617 ( 26 dates avg = 2985 ) Away attendance : 10112 ( 9 dates avg = 1123 ) Total attendance: 87729 ( 35 dates avg = 2506 )









### 2015 Miami Hurricanes Baseball Overall Statistics for Miami (FL) (as of Apr 21, 2016) (vs. Virginia in 2015 Sorted by Batting avg)



Record: 2-2 Home: 0-0 Away: 1-2 Neutral: 1-0 ACC: 1-2

Player	avg	gp-gs	ab	r	h	2b	3b	hr	rbi	tb	slg%	bb	hp	so	gdp	ob%	sf	sh	sb-att	ро	а	e fld%
Willie Abreu	.533	4-4	15	3	8	1	0	0	4	9	.600	2	0	2	0	.588	0	0	0-0	9	0	0 1.000
Christopher Barr	.333	4-4	12	3	4	1	1	0	3	7	.583	1	0	2	0	.385	0	3	0-0	35	2	0 1.000
George Iskenderian	.294	4-4	17	3	5	1	1	0	2	8	.471	1	0	4	1	.333	0	0	0-0	11	10	4 .840
Ricky Eusebio	.231	4-4	13	2	3	1	0	0	1	4	.308	3	0	1	0	.353	1	1	1-2	7	0	0 1.000
David Thompson	.200	4-4	15	3	3	0	0	0	4	3	.200	2	0	5	0	.294	0	0	0-0	5	5	1 .909
Garrett Kennedy	.176	4-4	17	5	3	0	0	1	4	6	.353	1	0	4	0	.222	0	0	1-1	14	2	0 1.000
Brandon Lopez	.154	4-4	13	1	2	0	0	0	0	2	.154	2	1	2	0	.313	0	1	0-1	3	11	2 .875
Zack Collins	.143	4-4	14	2	2	0	0	0	2	2	.143	3	0	4	0	.294	0	0	0-0	6	0	0 1.000
Jacob Heyward	.125	4-2	8	1	1	0	0	0	0	1	.125	0	0	3	0	.125	0	0	0-0	7	0	1 .875
Carl Chester	.000	4-2	6	0	0	0	0	0	2	0	.000	0	0	2	0	.000	0	0	0-0	4	0	0 1.000
Johnny Ruiz	1.000	2-0	1	0	1	0	0	0	1	1	1.000	0	0	0	0	1.000	0	0	0-0	1	1	0 1.000
Totals	.244	4	131	23	32	4	2	1	23	43	.328	15	1	29	1	.324	1	5	2-4	102	38	9 .940
Opponents	.279	4	136	21	38	7	0	1	19	48	.353	16	2	21	3	.361	1	5	2-4	105	45	8 .949

LOB - Team (25), Opp (37). DPs turned - Team (4), Opp (1).

### (vs. Virginia in 2015 Sorted by Earned run avg)

	ı																				
Player	era	w-l	app gs	cg	sho	sv	ip	h	r	er	bb	so	2b	3b	hr	b/avg	wp	hp	bk s	fa s	ha.
Andrew Suarez	0.00	0-0	1 1	0	0/0	0	5.2	5	1	0	3	5	0	0	0	.238	0	0	0	0	1
Cooper Hammond	0.00	0-0	4 0	0	0/0	0	4.1	1	0	0	0	0	0	0	0	.071	1	0	0	0	0
Thomas Woodrey	4.38	0-1	2 2	0	0/0	0	12.1	12	7	6	3	4	3	0	1	.240	0	0	0	0	2
Enrique Sosa	7.71	0-0	1 1	0	0/0	0	4.2	9	5	4	2	2	0	0	0	.429	1	0	0	1	1
Daniel Briggi	0.00	0-0	1 0	0	0/0	0	0.2	0	0	0	2	0	0	0	0	.000	0	0	0	0	1
Sam Abrams	0.00	1-0	2 0	0	0/0	0	0.2	0	0	0	1	1	0	0	0	.000	0	0	0	0	0
Michael Mediavilla	8.10	0-0	4 0	0	0/0	0	3.1	7	4	3	4	7	3	0	0	.412	0	1	0	0	0
Bryan Garcia	15.43	1-1	3 0	0	0/0	1	2.1	4	4	4	1	2	1	0	0	.400	0	1	0	0	0
Totals	4.50	2-2	4 4	0	0/0	1	34.0	38	21	17	16	21	7	0	1	.279	2	2	0	1	5
Opponents	4.37	2-2	4 4	0	0/0	2	35.0	32	23	17	15	29	4	2	1	.244	2	1	0	1	5

PB - Team (1), Collins 1. Pickoffs - Team (1), Suarez, A. 1, Opp (2).











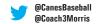
### 2016 Miami Hurricanes Baseball Game Results for Miami (FL) (as of Apr 20, 2016) (All games)



Date	Opponent		Score	Inns	Overall	ACC	Pitcher of record	Attend	Time
Feb 19, 2016	RUTGERS	W	4-1	9	1-0-0	0-0-0	Woodrey, T. (W 1-0)	3299	2:28
Feb 20, 2016	RUTGERS	W	2-0	9	2-0-0	0-0-0	Mediavilla (W 1-0)	3047	2:23
Feb 21, 2016	RUTGERS	W	8-1	9	3-0-0	0-0-0	Garcia, D. (W 1-0)	2888	2:52
Feb 24, 2016	ST. THOMAS	W	7-6	(10)	4-0-0	0-0-0	Bartow, F. (W 1-0)	2470	10:1
Feb 26, 2016	#1 FLORIDA	L	0-5	9	4-1-0	0-0-0	Woodrey, T. (L 1-1)	4147	2:25
Feb 27, 2016	#1 FLORIDA	W	5-3	9	5-1-0	0-0-0	Mediavilla (W 2-0)	4999	3:24
Feb 28, 2016	#1 FLORIDA	L	3-7	9	5-2-0	0-0-0	Garcia, D. (L 1-1)	4784	3:03
Mar 02, 2016	FLORIDA GULF COAST	W	6-2	9	6-2-0	0-0-0	Lepore, J. (W 1-0)	2289	2:50
Mar 04, 2016	MANHATTAN	W	10-0	9	7-2-0	0-0-0	Woodrey, T. (W 2-1)	2608	2:32
Mar 05, 2016	MANHATTAN	W	14-4	9	8-2-0	0-0-0	Mediavilla (W 3-0)	2734	3:03
Mar 06, 2016	MANHATTAN	W	7-4	9	9-2-0	0-0-0	Garcia, D. (W 2-1)	2659	2:29
Mar 08, 2016	MAINE	W	6-2	9	10-2-0	0-0-0	Lepore, J. (W 2-0)	2411	2:38
Mar 09, 2016	STETSON	W	4-2	9	11-2-0	0-0-0	Pimentel, K. (W 1-0)	2393	2:37
* Mar 11, 2016	at Virginia Tech	L	3-14	9	11-3-0	0-1-0	Woodrey, T. (L 2-2)	1053	3:03
* Mar 12, 2016	at Virginia Tech	W	11-6	9	12-3-0	1-1-0	Cabezas, A. (W 1-0)	1457	3:21
* Mar 13, 2016	at Virginia Tech	W	7-2	9	13-3-0	2-1-0	Garcia, D. (W 3-1)	357	2:36
Mar 16, 2016	at UCF	W	5-2	9	14-3-0	2-1-0	Lepore, J. (W 3-0)	2434	3:35
* Mar 18, 2016	#4 LOUISVILLE	W	8-4	9	15-3-0	3-1-0	Garcia, B. (W 1-0)	2905	3:19
* Mar 19, 2016	#4 LOUISVILLE	W	6-3	9	16-3-0	4-1-0	Mediavilla (W 4-0)	3316	3:07
* Mar 20, 2016	#4 LOUISVILLE	L	3-4	9	16-4-0	4-2-0	Garcia, D. (L 3-2)	2503	2:47
Mar 23, 2016	BETHUNE-COOKMAN	W	5-4	9	17-4-0	4-2-0	Pimentel, K. (W 2-0)	2430	2:33
* Mar 25, 2016	#17 CLEMSON	W	9-8	9	18-4-0	5-2-0	Garcia, B. (W 2-0)	2811	3:58
* Mar 26, 2016	#17 CLEMSON	W	5-4	(11)	19-4-0	6-2-0	Bartow, F. (W 2-0)	3246	4:28
* Mar 27, 2016	#17 CLEMSON	W	10-5	9	20-4-0	7-2-0	Garcia, D. (W 4-2)	2480	3:05
* Apr 01, 2016	#9 NORTH CAROLINA	W	10-4	9	21-4-0	8-2-0	Woodrey, T. (W 3-2)	3243	3:28
* Apr 02, 2016	#9 NORTH CAROLINA	W	7-3	9	22-4-0	9-2-0	Mediavilla (W 5-0)	3441	2:47
* Apr 03, 2016	#9 NORTH CAROLINA	W	7-4	9	23-4-0	10-2-0	Cabezas, A. (W 2-0)	3125	3:30
Apr 05, 2016	at Florida Gulf Coast	W	4-0	9	24-4-0	10-2-0	Lepore, J. (W 4-0)	2254	2:46
* Apr 10, 2016	at Notre Dame	W	10-2	9	25-4-0	11-2-0	Mediavilla (W 6-0)	400	3:10
Apr 12, 2016	NOVA SOUTHEASTERN	W	8-3	9	26-4-0	11-2-0	Garcia, D. (W 5-2)	2395	2:47
Apr 13, 2016	UCF	W	8-4	9	27-4-0	11-2-0	Lepore, J. (W 5-0)	2661	3:36
* Apr 15, 2016	at Duke	W	14-2	9	28-4-0	12-2-0	Woodrey, T. (W 4-2)	673	3:46
* Apr 16, 2016	at Duke	L	5-12	9	28-5-0	12-3-0	Mediavilla (L 6-1)	817	2:56
* Apr 17, 2016	at Duke	W	9-0	9	29-5-0	13-3-0	Garcia, D. (W 6-2)	667	2:34
Apr 20, 2016	#21 FAU	L	3-4	9	29-6-0	13-3-0	Cabezas, A. (L 2-1)	2333	3:00

<sup>\* =</sup> Conference game







<sup>()</sup> extra inning game





# 2016 Miami Hurricanes Baseball Miscellaneous Stats for Miami (FL) (as of Apr 20, 2016) (All games)



<b>Multiple Hit Games</b>	2	3	4	5+	<b>Total</b>
Carl Chester	10	6	-	-	16
Zack Collins	14	2	-	-	16
Johnny Ruiz	9	3	1	-	13
Brandon Lopez	8	4	-	-	12
Willie Abreu	10	1	-	-	11
Edgar Michelangeli	4	4	1	-	9
Christopher Barr	7	1	-	-	8
Jacob Heyward	3	1	-	-	4
Randy Batista	2	-	-	-	2
Joe Gomez	1	-	-	-	1
Peter Crocitto	1	-	-	-	1
TEAM	69	22	2	0	93

<b>Multiple RBI Games</b>	2	3	4	5+	Total
Zack Collins	2	4	2	1	9
Willie Abreu	5	1	1	2	9
Johnny Ruiz	1	2	2	-	5
Brandon Lopez	4	1	-	-	5
Jacob Heyward	4	-	-	-	4
Edgar Michelangeli	3	1	-	-	4
Carl Chester	3	-	-	-	3
Christopher Barr	2	-	-	-	2
Romy Gonzalez	2	-	-	-	2
Barry Buchowski	1	-	-	-	1
Randy Batista	1	-	-	-	1
TEAM	28	9	5	3	45

Hitting Streaks	Longest	Current
Brandon Lopez	8	8
Carl Chester	7	2
Jacob Heyward	6	-
Christopher Barr	5	2
Edgar Michelangeli	5	-
Romy Gonzalez	4	-
Joe Gomez	4	4
Zack Collins	4	2
Johnny Ruiz	4	-
Peter Crocitto	2	-
Randy Batista	2	-
Willie Abreu	2	-
Barry Buchowski	2	2
Ryan Alvarez	1	-

Reached Base Streaks	Longest	Current
Zack Collins	30	30
Brandon Lopez	19	19
Carl Chester	15	15
Jacob Heyward	13	-
Willie Abreu	11	7
Johnny Ruiz	10	2
Christopher Barr	9	2
Edgar Michelangeli	7	-
Joe Gomez	5	5
Romy Gonzalez	4	-
Peter Crocitto	3	-
Ryan Alvarez	3	-
Randy Batista	3	-
Barry Buchowski	2	2







Totals



# 2015 Miami Hurricanes Baseball #9 Miami (FL) at Virginia



Apr 17, 2015 at Charlottesville, Va. (Davenport Field)

#### Miami (FL) 4 (29-10,14-5 ACC)

#### Player r h rbi bb so po a lob Ricky Eusebio cf 0 1 0 1 0 0 0 0 5 0 Garrett Kennedy c 0 0 1 0 1 4 0 George Iskenderian 2b 5 0 2 0 0 0 0 5 3 Zack Collins dh 4 0 0 0 0 0 0 1 4 0 0 0 0 2 3 1 David Thompson 3b 3 1 1 0 1 0 Willie Abreu rf Brandon Lopez ss 3 1 2 0 1 0 0 1 1 3 2 2 0 12 0 Christopher Barr 1b 1 1 1 2 0 0 0 Carl Chester If 1 0 1 0 1 0 1 1 0 0 0 0 0 Johnny Ruiz ph Jacob Heyward pr/lf 1 0 0 0 0 Thomas Woodrey p 0 0 0 0 0 0 0 0 0 0 0 0 0 0 Cooper Hammond p 0 0 Michael Mediavilla p 0 0 0 0 0 0 0

#### Virginia 5 (23-14,8-11 ACC)

Player	ab	r	h	rbi	bb	so	ро	а	lob
Adam Haseley cf	4	1	1	1	1	0	4	0	2
Daniel Pinero ss	5	0	1	1	0	1	2	4	2
Pavin Smith 1b	4	1	1	0	0	0	9	1	0
Kenny Towns 3b	4	0	0	0	0	1	2	1	1
Joe McCarthy rf	4	2	3	0	0	0	1	0	0
Robbie Coman c	3	0	2	2	0	0	5	0	1
Matt Thaiss dh	4	0	2	0	0	0	0	0	1
Thomas Woodruff pr	0	1	0	0	0	0	0	0	0
Kevin Doherty If	4	0	1	1	0	2	1	0	2
Jack Gerstenmaier 2b	3	0	0	0	0	0	2	2	0
Justin Novak pr/2b	0	0	0	0	0	0	0	2	0
Ernie Clement ph/2b	1	0	0	0	0	0	1	2	0
Nathan Kirby p	0	0	0	0	0	0	0	1	0
David Rosenberger p	0	0	0	0	0	0	0	1	0
Alec Bettinger p	0	0	0	0	0	0	0	0	0
Josh Sborz p	0	0	0	0	0	0	0	0	0
Totals	36	5	11	5	1	4	27	14	9

Score by Innings	1	2	3	4	5	6	7	8	9	R	Н	E
Miami (FL)	0	0	0	0	1	0	2	0	1	4	9	2
Virginia	0	0	1	1	2	0	0	1	Χ	5	11	2

34 4 9 4

E - Iskenderian(14); Lopez, B.(6); Pinero, D. 2(15). LOB - Miami 8; Virginia 9. 2B - Iskenderian(8); Barr, C.(6); Haseley, A.(7); Pinero, D.(5); Coman, R.(2). 3B - Barr, C.(2). SH - Eusebio, R.(5); Barr, C.(6); Coman, R.(4). SB - Woodruff, T.(4). CS - Eusebio, R.(3).

3 4 24 9

Miami (FL)	ip	h	r	er	bb	SO	ab	bf	np
Thomas Woodrey	6.2	9	4	4	1	2	30	32	103
Cooper Hammond	0.1	0	0	0	0	0	1	1	6
Michael Mediavilla	1.0	2	1	1	0	2	5	5	17

Virginia	ip	h	r	er	bb	so	ab	bf	np
Nathan Kirby	3.0	2	0	0	1	2	10	11	38
David Rosenberger	2.2	4	1	1	0	1	10	11	35
Alec Bettinger	1.0	2	2	2	1	1	6	7	32
Josh Shorz	2.1	1	1	Λ	1	Λ	R	10	38

Win - Rosenberger (1-0). Loss - Woodrey, T. (4-2). Save - Sborz, J. (10). Pitches/strikes: Woodrey, T. 103/67; Hammond, C. 6/3; Mediavilla 17/12; Kirby, N. 38/24; Rosenberger 35/23; Bettinger, A 32/19; Sborz, J. 38/25.

Umpires - HP: David Brown 1B: Jack Cox 3B: John Bennett

Start: 6:00 pm Time: 3:05 Attendance: 3589

Weather: Mid 70s









# **2015 Miami Hurricanes Baseball** #9 Miami (FL) at Virginia



Apr 18, 2015 at Charlottesville, Va. (Davenport Field)

#### Miami (FL) 2 (29-11,14-6 ACC)

### Virginia 5 (24-14,9-11 ACC)

Player	ab	r	h	rbi	bb	so	ро	а	lob
Ricky Eusebio cf	4	0	0	0	0	1	1	0	1
Garrett Kennedy dh	3	1	0	0	1	1	0	0	1
George Iskenderian 2b	4	0	1	0	0	3	4	3	0
Zack Collins c	4	0	1	0	0	1	6	0	0
David Thompson 3b	4	0	1	0	0	2	1	0	0
Willie Abreu rf	4	1	4	1	0	0	1	0	0
Jacob Heyward rf	0	0	0	0	0	0	0	0	0
Brandon Lopez ss	3	0	0	0	0	1	3	3	3
Christopher Barr 1b	2	0	0	0	1	1	6	2	0
Carl Chester If	4	0	0	1	0	2	2	0	0
Andrew Suarez p	0	0	0	0	0	0	0	1	0
Cooper Hammond p	0	0	0	0	0	0	0	1	0
Michael Mediavilla p	0	0	0	0	0	0	0	0	0
Bryan Garcia p	0	0	0	0	0	0	0	0	0
Daniel Briggi p	0	0	0	0	0	0	0	1	0
Sam Abrams p	0	0	0	0	0	0	0	0	0
Totals	32	2	7	2	2	12	24	11	7

Diaman	_ 1.							_	1-1-
Player	ab	r	n	rbi	bb	so	ро	a	lob
Adam Haseley cf	5	0	1	2	0	2	2	0	0
Daniel Pinero ss	3	0	1	0	1	0	0	1	1
Pavin Smith 1b	5	0	1	1	0	2	7	1	2
Kenny Towns 3b	2	0	1	0	3	0	1	5	0
Joe McCarthy rf	3	0	0	0	2	0	0	0	3
Robbie Coman c	5	1	3	0	0	0	12	1	3
Matt Thaiss dh	3	1	0	0	1	1	0	0	2
Thomas Woodruff pr	0	1	0	0	0	0	0	0	0
Charlie Cody If	4	1	3	0	0	0	3	1	2
Jack Gerstenmaier 2b	2	0	0	1	0	1	1	1	0
Justin Novak pr/2b	0	1	0	0	0	0	0	0	0
Connor Jones p	0	0	0	0	0	0	0	0	0
Kevin Doherty p	0	0	0	0	0	0	0	0	0
Josh Sborz p	0	0	0	0	0	0	1	0	0
Totals	32	5	10	4	7	6	27	10	13

Score by Innings	1	2	3	4	5	6	7	8	9	R	Н	E
Miami (FL)	0	0	0	0	1	1	0	0	0	2	7	2
Virginia	0	0	1	0	0	0	0	4	Χ	5	10	2

E - Lopez, B.(7); Suarez, A.(2); Smith, P.(4); Towns, K.(13). DP - Miami 1. LOB - Miami 7; Virginia 13. 2B -Coman, R.(3). HBP - Gerstenmaier. SH - Lopez, B.(4); Barr, C.(7); Pinero, D.(5); Gerstenmaier(1). SB - Eusebio, R.(13). CS - Towns, K.(2).

Miami (FL)	ip	h	r	er	bb	so	ab	bf	np	Virginia	ip	h	r	er	bb	so	ab	bf	np
Andrew Suarez	5.2	5	1	0	3	5	21	25	91	Connor Jones	7.2	6	2	1	2	11	28	32	118
Cooper Hammond	0.2	0	0	0	0	0	2	2	6	Kevin Doherty	0.1	1	0	0	0	0	1	1	4
Michael Mediavilla	0.2	2	0	0	1	1	4	5	21	Josh Sborz	1.0	0	0	0	0	1	3	3	17
Bryan Garcia	0.0	3	4	4	1	0	3	5	17										
Daniel Briggi	0.2	0	0	0	2	0	1	4	14										
Sam Abrams	0.1	0	0	0	0	0	1	1	1										


Win - Doherty, K. (2-1). Loss - Garcia, B. (4-2). Save - Sborz, J. (11). WP - Hammond, C.(1). HBP - by Garcia, B. (Gerstenmaier). PB - Collins, Z.(4). Pitches/strikes: Suarez, A. 91/53; Hammond, C. 6/5; Mediavilla 21/11; Garcia, B. 17/8; Briggi, D. 14/4; Abrams, S. 1/1; Jones, C. 118/75; Doherty, K. 4/2; Sborz, J. 17/12.

Umpires - HP: Jack Cox 1B: John Bennett 3B: David Brown

Start: 1:00 pm Time: 3:04 Attendance: 4228

Weather: 78\*, sunny, light breeze Garcia, B. faced 5 batters in the 8th.











# 2015 Miami Hurricanes Baseball #9 Miami (FL) at Virginia



Apr 19, 2015 at Charlottesville, Va. (Davenport Field.)

#### Miami (FL) 8 (30-11,15-6 ACC)

#### Virginia 6 (24-15,9-12 ACC)

Player	ab	r	h	rbi	bb	so	ро	а	lob
Ricky Eusebio cf	4	1	2	0	1	0	2	0	1
Garrett Kennedy c	5	3	2	0	0	0	6	1	0
George Iskenderian 2b	4	1	1	1	1	0	5	0	1
Zack Collins dh	3	1	0	1	2	1	0	0	1
David Thompson 3b	3	2	1	2	2	1	1	2	0
Willie Abreu rf	5	0	2	3	0	2	1	0	0
Carl Chester pr/lf	0	0	0	0	0	0	1	0	0
Brandon Lopez ss	3	0	0	0	1	0	0	4	0
Christopher Barr 1b	3	0	1	1	0	0	7	0	4
Jacob Heyward lf/rf	4	0	0	0	0	2	4	0	1
Enrique Sosa p	0	0	0	0	0	0	0	0	0
Sam Abrams p	0	0	0	0	0	0	0	0	0
Michael Mediavilla p	0	0	0	0	0	0	0	0	0
Cooper Hammond p	0	0	0	0	0	0	0	0	0
Bryan Garcia p	0	0	0	0	0	0	0	0	0
Totals	34	8	9	8	7	6	27	7	8

Player	ab	r	h	rbi	bb	so	ро	а	lob
Adam Haseley cf	4	0	2	0	0	1	1	0	0
Daniel Pinero ss	4	1	2	2	1	0	0	3	0
Pavin Smith 1b	4	0	0	1	0	1	10	4	1
Kenny Towns 3b	5	0	0	0	0	3	0	1	3
Joe McCarthy rf	4	0	0	0	1	1	1	0	3
Robbie Coman c	4	2	2	0	1	0	7	1	0
Matt Thaiss dh	3	1	1	0	1	0	0	0	0
Charlie Cody If	3	1	1	0	1	0	1	0	0
Jack Gerstenmaier 2b	4	1	2	2	0	1	3	3	2
Brandon Waddell p	0	0	0	0	0	0	0	0	0
Tommy Doyle p	0	0	0	0	0	0	2	0	0
Kevin Doherty p	0	0	0	0	0	0	2	0	0
Alec Bettinger p	0	0	0	0	0	0	0	0	0
Totals	35	6	10	5	5	7	27	12	9

Score by Innings	1	2	3	4	5	6	7	8	9	R	Н	<u> </u>
Miami (FL)	3	1	1	3	0	0	0	0	0	8	9	3
Virginia	0	5	0	0	0	0	1	0	0	6	10	1

E - Iskenderian(15); Thompson, D.(8); Heyward, J.(1); Pinero, D.(16). DP - Miami 1; Virginia 1. LOB - Miami 8; Virginia 9. 2B - Eusebio, R.(9); Abreu, W.(6); Pinero, D.(6). 3B - Iskenderian(2). HBP - Lopez, B. SH - Barr, C.(8); Haseley, A.(4). SF - Smith, P.(2). SB - Kennedy, G.(1). CS - Cody, C.(1).

Miami (FL)	ip	h	r	er	bb	so	ab	bf	np	Virginia	ip	h	r	er	bb	so	ab	bf	np
Enrique Sosa	4.2	9	5	4	2	2	21	25	81	Brandon Waddell	3.2	7	8	7	5	4	19	24	114
Sam Abrams	0.1	0	0	0	1	1	1	2	9	Tommy Doyle	2.1	1	0	0	2	1	7	10	41
Michael Mediavilla	1.1	1	1	0	2	3	5	7	37	Kevin Doherty	2.1	1	0	0	0	1	7	8	33
Cooper Hammond	1.2	0	0	0	0	0	5	5	11	Alec Bettinger	0.2	0	0	0	0	0	1	1	4
Bryan Garcia	1.0	0	0	0	0	1	3	3	18										

Win - Abrams, S. (1-0). Loss - Waddell, B. (2-4). Save - Garcia, B. (9).

WP - Sosa, E.(6); Waddell, B. 2(7). HBP - by Doyle, T. (Lopez, B.). Pitches/strikes: Sosa, E. 81/45; Abrams, S.

9/4; Mediavilla 37/21; Hammond, C. 11/10; Garcia, B. 18/12; Waddell, B. 114/66; Doyle, T. 41/23; Doherty, K. 33/22; Bettinger, A 4/2.

Umpires - HP: John Bennett 1B: David Brown 3B: Jack Cox

Start: 10:00 am Time: 3:47 Attendance: 3747

Weather: Mid 60s, cloudy, NE 11 mph Doyle, T. faced 1 batter in the 7th.









# 2015 Miami Hurricanes Baseball #24 Virginia vs #6 Miami (FL)



May 20, 2015 at Durham, N.C. (Durham Bulls Ath Pk)

### Virginia 5 (34-20)

#### Miami (FL) 9 (43-13)

Player	ab	r	h	rbi	bb	so	ро	а	lob
Adam Haseley cf	4	1	0	0	1	1	1	0	0
Daniel Pinero ss	5	1	1	0	0	0	2	4	0
Matt Thaiss 1b	3	1	0	0	1	1	7	1	1
Kenny Towns 3b	4	1	2	3	0	1	0	2	0
Pavin Smith If	3	1	1	0	1	0	1	0	0
Robbie Coman c	2	0	1	0	0	0	8	1	0
Joe McCarthy rf	4	0	1	2	0	1	2	0	1
Jack Gerstenmaier dh	4	0	0	0	0	0	0	0	4
Ernie Clement 2b	4	0	1	0	0	0	2	1	0
Connor Jones p	0	0	0	0	0	0	1	0	0
Kevin Doherty p	0	0	0	0	0	0	0	0	0
Alec Bettinger p	0	0	0	0	0	0	0	0	0
Matt Doughty p	0	0	0	0	0	0	0	0	0
Totals	33	5	7	5	3	4	24	9	6

Player	ab	r	h	rbi	bb	so	ро	а	lob
Ricky Eusebio cf	2	1	0	1	1	0	4	0	0
Christopher Barr 1b	4	1	1	1	0	0	10	0	0
George Iskenderian 2b	4	2	1	1	0	1	2	2	0
Johnny Ruiz 2b	0	0	0	0	0	0	1	1	0
Zack Collins dh	3	1	1	1	1	2	0	0	0
David Thompson 3b	4	1	1	2	0	0	0	2	1
Garrett Kennedy c	4	1	1	3	0	2	4	1	0
Willie Abreu rf	3	1	1	0	1	0	5	0	0
Carl Chester If	0	0	0	0	0	0	0	0	0
Brandon Lopez ss	4	0	0	0	0	1	0	3	0
Jacob Heyward lf/rf	3	1	1	0	0	1	1	0	1
Thomas Woodrey p	0	0	0	0	0	0	0	0	0
Cooper Hammond p	0	0	0	0	0	0	0	1	0
Michael Mediavilla p	0	0	0	0	0	0	0	0	0
Bryan Garcia p	0	0	0	0	0	0	0	1	0
Totals	31	9	7	9	3	7	27	11	2

Score by Innings	1	2	3	4	5	6	7	8	9	R	Н	<u>E</u>
Virginia	0	0	0	0	0	3	0	2	0	5	7	3
Miami (FL)	1	0	0	0	1	0	0	7	Χ	9	7	2

E - Pinero, D.(18); Clement, E.(4); Jones, C.(2); Iskenderian 2(18). DP - UM 2. LOB - VA 6; UM 2. 2B - Towns, K.(17); McCarthy, J.(2). HR - Towns, K.(5); Kennedy, G.(7). HBP - Coman, R.. SH - Coman, R.(7). SF - Eusebio, R.(2). SB - Coman, R.(2). CS - Lopez, B.(1).

Virginia	ip	h	r	er	bb	so	ab	bf	np	Miami (FL)	ip	h	r	er	bb	so	ab	bf	np
Connor Jones	7.1	4	4	2	2	7	25	28	111	Thomas Woodrey	5.2	3	3	2	2	2	20	23	75
Kevin Doherty	0.0	1	1	1	0	0	1	1	3	Cooper Hammond	1.2	1	0	0	0	0	6	6	25
Alec Bettinger	0.1	2	4	3	1	0	4	5	15	Michael Mediavilla	0.1	2	2	2	1	1	3	5	22
Matt Doughty	0.1	0	0	0	0	0	1	1	4	Bryan Garcia	1.1	1	0	0	0	1	4	4	21

Win - Garcia, B. (5-2). Loss - Bettinger, A (4-4). Save - None.

HBP - by Mediavilla (Coman, R.). Pitches/strikes: Jones, C. 111/70; Doherty, K. 3/1; Bettinger, A 15/9; Doughty, M. 4/2; Woodrey, T. 75/45; Hammond, C. 25/16; Mediavilla 22/12; Garcia, B. 21/14.

Umpires - HP: Frank Sylvester 1B: Randy Watkins 2B: Barry Chambers 3B: Danny Everett

Start: 3:09 PM Time: 3:17 Attendance: 2774

Weather: Sunny, 84 degrees

Doherty, K. faced 1 batter in the 8th.



