

CONTACT: Amy Woodruff, Assistant Communications Director 0: (305) 284-3241 | C: (813) 410-1194 A.Woodruff@miami.edu | @CanesHoops

PRINTED GUIDES ARE IN THE PAST FOR UM

The University of Miami Athletics Web Services department has developed a first-of-a-kind Digital Guide on the Canes athletic programs. Built for web browsers, as well as iPad and Xoom tablets. the digital guide is a living preview of the UM basketball program. Filled with vivid photography, exclusive videos and a ton of historical perspective, it will quickly become a valuable resource for die-hard Hurricanes fans.

IIM MEN'S RASKETRALI DIGITAL GUIDE

http://mbbguide.theusports.com/mbb1.html

2011-12 SCHEDULE

DATE	OPPONENT	TV	TIME/SCORE
11/03	Florida Southern (exhibition)	W, 88-78
11/11	Tennessee Tech	TheACC.com	W, 69-58
11/15	Rutgers	ESPN3	W, 72-57
11/19	North Florida	TheACC.com	W, 75-62
11/22	Florida Gulf Coast	RSN	W, 60-50
11/25	at Ole Miss	FSN	L, 64-61 (0T)
11/29	at Purdue!	ESPN2	L, 76-65
12/03	Massachusetts	ESPNU	W, 83-75
12/06	No. 21/20 Memphis	ESPN2	L, 71-54
12/10	at West Virginia	ESPN2	L, 77-66
12/17	vs. Florida Atlantic +	FSN V	V, 93-90 (20T)
12/22	at Charlotte		W, 76-61
12/30	Appalachian State	TheACC.com	W, 84-54
01/02	UNC Greensboro	RSN	W, 99-89
01/07	at No. 21/23 Virginia *	ESPNU/ESPN3	L, 52-51
01/10	at No. 3/3 North Carolina*	Raycom/ESPN3	L, 73-56
01/18	Clemson *	RSN/ESPN3	W, 73-70
01/22	NC State *	ACCN/ESPN3	L, 78-73
01/24	at Georgia Tech *	ESPNU	W, 64-49
01/29	at Boston College *	Raycom/ESPN3	W, 76-54
02/01	Maryland *	Raycom/ESPN3	W, 90-86 (20T)
02/05	at No. 7/5 Duke *	ESPNU	W, 78-74 (OT)
02/09	Virginia Tech	ESPN2/ESPN3	W, 65-49
02/11	at No. 15/17 FSU*	Raycom/ESPN3	L, 64-59
02/15	No. 8/7 UNC	ESPN	L, 73-64
02/18	Wake Forest *	RSN	W, 74-56
02/21	at Maryland *	Raycom/ESPN3	L, 75-70
02/26	No. 15/16 FSU *	ESPNU	W, 78-62
02/29	at NC State *	RSN/ESPN3	L, 77-73
03/03	Boston College	Raycom/ESPN:	3 2:30 p.m.
NOTES:			

All home games are played at the BankUnited Center Game times are subject to change

ACC game

-MetroPCS Orange Bowl Basketball Classic, Sunrise, Fla.

All games can be heard on WQAM 560 and Canes All-Access on HurricaneSports.com

UM RADIO - WQAM 560

Joe Zagacki, play-by-play Josh Darrow, analyst

SOCIAL MEDIA

Website: HurricaneSports.com Twitter: @CanesHoops | @CanesCoachL Facebook: /MiamiHurricanes | /MiamiBasketball



MIAMI

HURRICANES (17-11, 8-9)

NATIONAL RANKING

--/--

LAST TIME OUT

L, 77-73 at NC State

LEADERS

Scoring per Game Durand Scott - 13.0 Kenny Kadii - 12.8 Rebounds per Game Reggie Johnson - 7.0 Assists per Game Durand Scott - 3.2 **HEAD COACH**

Jim Larranaga Overall: 487-345 (28th) **Division I:** 460-319 (26th) At UM: 17-11 (1st)

BOSTON COLLEGE EAGLES (9-20, 4-11)

NATIONAL RANKING --/--

LAST TIME OUT W, 56-52 vs. Ga. Tech

LEADERS Ryan Anderson - 10.3 Matt Humphrey - 9.9 Rebounds per Game Ryan Anderson - 6.8 Assists per Game Jordan Daniels - 2.4

HEAD COACH Steve Donahue Overall: 176-171 (12th) At BC: 30-33 (2nd)

SETTING THE SCENE

March 3, 2012 | BankUnited Center | Coral Gables | 2:30 p.m.

TV: Raycom | ESPN Full Court | ESPN3

Radio: 560 WQAM | 90.5 WVUM | CIMA FM 106.3

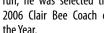
SIRIUS 117 | XM 191


Webcast: WQAM.com | WVUM.org

Series: BC leads the series 24-14 **Last Meeting:** Jan. 29, 2012 Miami won, 76-54 in Chestnut Hill

COACH LARRANAGA

Jim Larranaga came to Miami after serving as the head coach at George Mason for 14 seasons. He guided the program to five NCAA Tournament appearances (2011, 2008, 2006, 2001, 1999) - including an unprecedented run to the 2006 Final Four that captured the nation's attention. Following that run, he was selected the 2006 Clair Bee Coach of





THE GAME

Miami closes out the 2011-12 regular season on Saturday when the Canes face Boston College at 2:30 p.m. at the BankUnited Center. UM will honor seniors Malcolm Grant, DeQuan Jones and Ryan Quigtar before tipoff.

THF SERIES

Miami is 14-24 against Boston College in the all-time series. The Canes are 6-2 against the Eagles since March of 2008, including a trio of road victories in 2012, 2011 and 2009. UM defeated BC twice last season, both in Coral Gables (72-71) and in Massachusetts (73-64).

THE **BROADCASTS**

Catch the game on Raycom with Rich Waltz and Dave Odom making the call. The game will also be carried live by 560 WQAM Radio with Joe Zagacki (play-by-play) and Josh Darrow (analyst), 90.5 WVUM and 106.3 CIMA.

Head coach Jim Larranaga is in his 28th season as a head coach and first at Miami. He has a 486-345 overall record and holds a 459-319 record in D-I games. Coach L was also the head coach of D-II American International (27-26) for two years.

THE WEATHER

Projected temperatures on game day: Coral Gables - 83/69. Chestnut Hill - 53/33.

QUICK HITS

The Canes are 14-24 against the Eagles overall. Miami was picked to finish fifth in the ACC preseason poll and Boston College was predicted to finish 12th in the league.

UM is 2-3 and Boston College is 1-4 in their last five games.

UM is 12-3 at home and 5-8 away from the BankUnited Center this season. In ACC play, Miami is 5-2 in Coral Gables and 3-5 on the road.

Miami is 3-5 in conference games on the road this season, the first time the Canes have won three ACC road games in a season since the 2005-06 campaign, when the team was 3-5. UM was 3-5 in league games on the road in its inaugural season in the ACC, 2004-05, too.

After the victory at Duke, the Canes have defeated 10 of 11 ACC teams on the road since joining the league for the 2004-05 season. Miami has yet to beat NC State in its home arena. UNC is the only ACC team Miami has not defeated in Coral Gables since joining the ACC for the 2004-05 season.

2011-12 ROSTER

# Name	Yr.	Pos.	Ht.	Wt.	Hometown Previous School (s)
0 Shane Larkin	Fr.	G	5-11	160	Orlando, Fla. Dr. Phillips (Fla.)
Notched 13 points against Flor	rida State	, hitting 8	FT UM v	vas 5-0 in	Larkin's first five straight ACC starts Hit a trio of threes against VT.
1 Durand Scott	Jr.	G	6-5	202	The Bronx, N.Y. Rice
Double-double with 10 points	and 11 re	ebounds a	NC State .	Tallied 1	17 pts, seven reb, two assists and a steal vs. No. 15/16 Florida State.
3 Malcolm Grant	Sr.	G	6-1	188	Brooklyn, N.Y. Robeson Winchendon (Mass.) Villanova
Eleven treys in last four games aft	er only tw	o in the pre	vious four o	utings N	lotched 14 points at NC State after not scoring in double digits 7 games.
4 Trey McKinney Jones	R-Jr.	G	6-5	216	Milwaukee, Wis. South Milwaukee UMKC
Notched 11 points vs. FSU, his t	hird doub	le-digit ni	ght in the p	ast four o	utings Also had six rebounds Hit five threes in last two games.
5 DeQuan Jones	Sr.	G/F	6-8	221	Stone Mountain, Ga. Wheeler
Nine points and eight rebounds	at Duke .	Blocked	three VT sh	ots Has	tallied 21 points and 12 rebounds in past three games.
10 Raphael Akpejiori	So.	F	6-10	230	Lagos, Nigeria Sunrise Christian Academy (Kan.)
Started in place of Johnson vs.	FSU Has	only playe	ed 35 minu	tes since t	he Dec. 17 return of Johnson Averaged 11.9 min. in first 9 games.
11 Ryan Quigtar	Sr.	G	5-11	180	Skyway, Wash. Renton
Saw limited action in five gam	es last se	ason Ha	s played ir	18 game	s in his three-year career , scoring eight total points.
12 Justin Heller	So.	G	6-2	185	Boca Raton, Fla. West Boca Raton Community
Played 1 min. at BC and 2 min.	vs. ASU .	Walked	onto the te	am last se	eason Among top 30 three-point scorers in Palm Beach Co.
15 Rion Brown	So.	G	6-6	194	Hinesville, Ga. Liberty County
Tied season high 15 points at I	NC State	Notched	11 points	along wit	h a season-high six rebounds and three assists vs. Wake Forest.
21 Erik Swoope	So.	F	6-6	230	Lake Elsinore, Calif. Harvard-Westlake
Averaged 22.9 minutes per gan	ne throug	h Dec. 17 .	Now 28 n	ninutes sir	nce Dec. 22 Has scored 52 points - only scored 40 last season.
25 Garrius Adams	Jr.	G	6-6	200	Apex, N.C. Middle Creek
Knee surgery on Jan. 19, retur	ned Feb. 1	18 with 6 p	oints Kı	nocked do	own 4-of-6 threes at WVU on his way to 15 pts, 3 rebounds, 2 assists.
35 Kenny Kadji	Jr.	F/C	6-11	251	Douala, Cameroon Pendleton IMG Academy Florida
Four double-doubles this seas	on Ave	raging 14.	9 pts / 6.2	reb in ACC	play Had 14-straight double-digit scoring games until Feb. 29.
42 Reggie Johnson	Jr.	C	6-10	284	Winston-Salem, N.C. Winston-Salem Prep
Declared ineligible prior to gam	ie vs. FSU,	reinstated	for NC Sta	te Nam	ed ACC Player of the Week after 27 points, 12 rebounds at No. 7/5 Duke.
					<u> </u>
2 Bishop Daniels	Fr.	G	6-3	175	Raleigh, N.C. Word of God Christian Academy
Will redshirt this season Rate	d the No.	4 dunker i	n the 2011	class by R	ivals As a senior, averaged 18 ppg, 5 rpg, 4 apg.
45 Julian Gamble	Sr.	F/C	6-10	265	Durham, N.C. Southern Durham
NCAA grants Gamble a sixth sea	ason allov	ving Gamb	le to play i	n 2012-13	Will not play in the 2011-12 season due to a torn left ACL in August.

LARRANAGA BY THE NUMBERS

- 1 Coach Jim Larranaga is the only ACC coach not at UNC or Duke with a Final Four appearance to his credit.
- 4 In 2006, Coach Jim Larranaga became the first coach at a mid-major school to take his team to the NCAA Final Four in 27 years.
- 7 Larranaga is no stranger to the ACC. In his seven seasons as an assistant coach at Virginia, the Cavaliers participated in the NCAA Final Four in 1981 and 1984, won three ACC Championships and finished in the Top 5 of the AP rankings. 8 In all there are eight ACC coaches with three or fewer years' experience in the league, including Larranaga.
- 12 Larranaga has made 12 postseason appearances in the past 22 years, including five NCAA Tournaments.
- 28 Larranaga is in his 28th year as a head coach and has successfully transitioned two institutions into successful programs: Bowling Green and George Mason.

LARRANAGA - WHY MIAMI?

Along with returning to the best basketball conference in the country, Coach L had a few personal reasons for accepting the head coaching job at Miami. Coach's grandfather was from Cuba, where he produced the Larrañaga [lare-en-YAH-ga] cigar. Coach's father was raised in Key West before moving to The Bronx, N.Y., geting married and raising six children. Coach L was raised in The Bronx, but vacationed to Florida as a boy. He also has owned a house in Sarasota - which he bought from Dick Vitale's daughter - for eight years and three of his siblings have retired to Florida.

THINGS TO KNOW ABOUT CANES HOOPS

UM is in its eighth season in the ACC.

UM has played in the postseason 12 of the past 17 years, five of which were in the NCAA Tournament.

The Hurricanes have advanced to the postseason five times in seven seasons, with four NIT appearances and one NCAA appearance.

In 14 years at George Mason, Larranaga led the Patriots to five NCAA Tournament appearances (2011, 2008, 2006, 2001, 1999), including the 2006 Final Four.

Miami trails only Duke with 10 All-ACC Academic Men's Basketball Team selections over the last six years.

A Hurricane has led the ACC in three-point field goal percentage in four of the last five seasons — Malcolm Grant in 2011 (.428), Adrian Thomas in 2010 (.421) and Jack McClinton in 2009 (.453, with an ACC-high 3.2 threes per game) and 2007 (.440, with an ACC-high 2.9 threes per game).

The Hurricanes have made a three-point basket in 339-straight games and have made at least one trey in 796 of 799 games since the NCAA adopted the three-point shot in 1986.

Miami has held 653 of its last 654 opponents to less than 100 points. UNC was the last team to score 100+, defeating UM 105-64 on Jan. 31, 2007.

PRONUNCIATIONS

Players

- 1	Dulallu	uui-nanu
10	Akpejiori	AHK-peh-jour-ee
11	Quigtar	KWIG-tar
15	Rion	Ryan
25	Garrius	GARY-us
31	DeQuan	duh-KWAN
21	Swoope	Swope
35	Kadji	KAHD-gee

dur DAND

Coaches

Larranaga	LARE-uh-NAY-guh
Huger	HUE-gur

CLASS BREAKDOWN

Seniors

Julian Gamble, Malcolm Grant DeQuan Jones, Ryan Quigtar

Juniors

Garrius Adams, Reggie Johnson Kenny Kadji, Trey McKinney Jones, Durand Scott **Sophomores**

> Raphael Akpejiori, Rion Brown Justin Heller, Erik Swoope

Freshmen

Bishop Daniels, Shane Larkin

GEOGRAPHIC BREAKDOWN CAMEROON

Douala	Kenny Kadji
NIGERIA	
Lagos	Raphael Akpejiori
UNITED STATES	
California	Erik Swoope
Florida Justi	in Heller, Shane Larkin
Georgia Rion	Brown, DeQuan Jones
New York Malcoli	m Grant, Durand Scott
North Carolina	Garrius Adams,
Julian Gamble, Bishop	Daniels, Reggie Johnson
Washington	Ryan Quigtar
Wisconsin	Trey McKinney Jones

2011-12 ACC STANDINGS

after aames on Feb. 29, 201

arter games on reo. 2:	9, 2012			
Duke	13-2	.867	26-4 .8	67
North Carolina	13-2	.867	26-4 .8	67
Florida State	10-4	.714	19-9 .6	79
Virginia	8-6	.571	21-7 .7	50
NC State	8-7	.533	19-11.6	533
Miami	8-7	.533	17-11.6	507
Clemson	7-7	.500	15-13.5	<u>36</u>
Maryland	6-9	.400	16-13.5	<u>552</u>
Virginia Tech	4-10	.286	15-14.5	<u> 17</u>
Wake Forest	4-11	.267	13-16.4	148
Boston College	4-11	.267	9-20 .3	10
Georgia Tech	3-12	.200	10-19.3	345

GAME 29 | vs. Boston College - Page 3

UNIVERSITY OF MIAMI

MIAMI VS. BOSTON COLLEGE (14-24) 12/4/62 12/29/89 69-60 1/21/92 55-49 75-71 70-58 2/22/92 2/10/93 2/27/93 1/15/94 69-49 2/16/94 79-63 1/21/95 69-68 2/25/95 (OT) 77-71 2/10/96 1/2/97 62-58 65-62 59-57 2/19/97 1/28/98 67-57 <u> 12/8/98</u> 77-64 75-67 62-54 1/24/99 1/22/00 (A) (H) (H) (A) 1/7/01 73-72 1/13/01 1/29/02 2/10/02 82-73 70-65 76-63 (A) (A) (H) (H) (A) (H) (N) 2/15/03 <u>76-65</u> 3/1/03 <u>72-68</u> 2/11/04 (OT) 1/21/06 2/16/06 74-72 65-61 65-54 1/16/07 2/7/07 82-63 75-68 74-71 3/9/07 (OT) 1/15/08 (A) (H) <u> 76-66</u> 3/5/08 74-61 1/10/09 2/21/09 12/6/09 77-71 69-58 60-61 75-79 72-71 1/19/10 73-64 1/29/12 76-54

THE LAST TIME OUT VS. BOSTON COLLEGE - JAN. 29, 2012

			rotai	3-Ptr		Rei	boun	as .							
##	Player		FG-FGA	FG-FGA	FT-FTA	Off	Def	Tot	PF	TP	Α	TO	Blk	StI	Min
35	Kenny Kadji	f	5-9	1-4	3-4	3	4	7	2	14	2	1	4	1	36
2	Reggie Johnson	0	4-8	0-0	4-5	3	2	5	2	12	1	1	1	1	28
00	Shane Larkin	9	0-3	0-2	0-0	0	2	2	2	0	0	2	0	1	19
01	Durand Scott	9	8-15	1-1	2-2	3	3	6	1	19	4	0	0	3	32
13	Malcolm Grant	9	5-12	2-8	4-4	0	1	1	1	16	2	1	0	2	29
14	Trey McKinney Jones		3-7	3-5	0-0	0	3	3	2	9	1	0	0	0	26
)5	DeQuan Jones		1-5	0-0	2-2	1	1	2	2	4	0	0	0	0	13
10	Raphael Akpejiori		0-0	0-0	0-0	0	0	0	0	0	0	0	0	0	1
11	Ryan Quigtar		0-0	0-0	0-0	0	0	0	0	0	0	0	0	0	0+
12	Justin Heller		0-0	0-0	0-0	0	0	0	0	0	0	0	0	0	0+
15	Rion Brown		1-4	0-1	0-0	1	2	3	2	2	3	0	0	2	15
21	Erik Swoope		0-0	0-0	0-0	0	0	0	0	0	0	0	0	0	1
	Team					1	0	1							
	Totals	T	27-63	7-21	15-17	12	18	30	14	76	13	5	5	10	200

3FG % 1st Half: 4-16 25.0% 2nd FT % 1st Half: 2-3 66.7% 2nd Boston College 54 • 7-14; 2-5 ACC

			Total	3-Ptr		Re	boun	ds							
##	Player		FG-FGA	FG-FGA	FT-FTA	Off	Def	Tot	PF	TP	Α	то	Blk	StI	Min
12	Anderson, Ryan	f	1-5	0-1	7-8	4	2	6	1	9	3	0	0	0	35
24	Clifford, Dennis	С	3-6	0-0	0-1	1	5	6	3	6	1	4	0	0	24
10	Daniels, Jordan	g	4-8	1-4	0-0	0	5	5	1	9	1	3	0	1	30
14	Humphrey, Matt	g	3-8	3-5	4-6	0	7	7	1	13	1	1	2	0	32
20	Jackson, Lonnie	g	2-7	2-6	2-2	0	5	5	2	8	2	3	0	1	33
01	Moton, Gabe		2-3	1-2	0-0	0	0	0	3	5	0	0	0	1	17
02	Visockas, Deirunas		0-0	0-0	0-0	0	0	0	0	0	0	0	0	0	1
04	Odio, Eddie		1-1	0-0	0-0	0	0	0	2	2	0	1	0	0	4
05	Caudill, KC		1-3	0-0	0-0	2	0	2	1	2	1	3	0	0	13
13	Cain Carney, John		0-1	0-0	0-0	0	0	0	0	0	1	0	0	0	2
25	Rehnquist, Peter		0-0	0-0	0-0	0	0	0	1	0	0	0	0	0	1
31	Rubin, Danny		0-1	0-1	0-0	0	0	0	0	0	0	2	0	0	8
	Team					1	0	1							
	Totals		17-43	7-19	13-17	8	24	32	15	54	10	17	2	3	200
	FG % 1st Half: 11-26 42.3% FG % 1st Half: 5-9 55.6% FT % 1st Half: 4-4 100.0%	2r	nd half: 2	-17 35.3 -10 20.4 -13 69.3	0% Gar	ne:	17-43 7-19 13-17	3	9.5% 6.8% 6.5%						Deadball Rebounds 3,1

Officials: Bernard Clinton, Karl Hess, Les Jones Technical fouls: Miami-None. Boston College-Jackson, Lonnie Attendance: 5874

Score by periods	1st	2nd	Total]	In	Off	2nd
Miami	34	42	76	Points	Paint	T/O	Chance
Boston College	31	23	54	UM BC	34 16	23 4	7

Miami	2011-12 Stats	Boston College
71.6	Points Per Game	57.7
43.4	Field Goal Percentage	41.1
35.5	3-Point Percentage	34.2
7.5 72.6	3-Point made per game	7.0
72.6	FT Percentage	68.1
14.4	FT made per game	11.2

Miami	2011-12 Stats	Boston College
35.2	Rebounds per game	28.9
12.0	Assists per game	11.2
11.9	Turnovers per game	13.9
6.3	Steals per game	4.7
3.8	Blocks per game	2.9

NOTES FROM GAME AT BOSTON COLLEGE ON JAN. 29

For the second-straight game, Miami starts the game with Shane Larkin, Malcolm Grant, Durand Scott, Kenny Kadji and Reggie Johnson.

With the win, Miami goes to 3-3 in the ACC, the first time the team has been .500 in the league since 2008-09 when the squad was 3-3 to start conference play.

Junior Reggie Johnson slammed home a monster dunk at the end of the first half to notch 10 points at the break. Johnson ended the night with 12, his sixth double-digit scoring game of the season.

Junior Kenny Kadji recorded four blocks in the game, the second game in the past three outings with four swats. Kadji scored Miami's first seven second half points and finished the game with 14 points and seven rebounds, his seventh-straight and 12th overall game with double-digit scoring.

Junior Durand Scott was 8-of-15 from the field on his way to a season-high tying 19 points, his 16th double-digit scoring game and first in the past three games.

Malcolm Grant scored seven of his 16 points during a game-breaking 14-0 run and Durand Scott had four of his 19, carrying Miami to a 76-54 win over Boston College on Sunday. Kenny Kadji finished with 14 points and seven boards for the Hurricanes (12-7, 3-3 Atlantic Coast Conference) and Reggie Johnson added 12 points. Matt Humphrey had 13 points to lead Boston College (7-14, 2-5). The Eagles have lost four straight since beating Clemson and Virginia Tech in consecutive home games earlier this month. The game was tied at

49 before Miami took control by scoring the 14 unanswered points. The Hurricanes outscored Boston College 27-5 over the final 7 minutes. Grant's 3-pointer from the top of the key - the Hurricane's first of the second half - pushed Miami ahead 52-49 with 6:17 to play. Scott then had a steal and driving basket on the ensuing possession, and Grant hit another jumper to key the game-breaking spurt. Trey McKinney Jones nailed a 3 from the left wing, Grant hit two free throws after Boston College's Lonnie Jackson was whistled for a technical foul and Scott had another basket to cap the spree, making it 63-49 with 3:43 to play. Miami led by three at halftime and pushed it to five twice early after intermission, the second coming on Kadji's driving basket that made it 38-33 before the Eagles scored the next seven points. Jackson started the spree with a 3 from the left corner - his first basket of the game - Jordan Daniels drove for a layup and Dennis Clifford banked in short jumper in the lane. Kadji's put-back tied it at 40 with 14:16 to play. He scored Miami's first eight points of the second half. The game was then tied four times over the next 7 minutes. It was a matchup of two of the conference's top three 3-point shooting teams. The Hurricanes came in ranked second and Boston College next, but Miami missed 12 of its 16 attempts from beyond the arc in the first half. The Eagles fared much better in the opening 20 minutes, nailing 5 of 9. Neither team held more than a four-point lead in a fairly cleanly played opening half. Miami opened a 19-15 edge on Johnson's tip-in basket midway and grabbed a 34-31 edge at the half after Johnson scored the final two buckets: one coming on a fall-away flip in the lane and the second a breakaway jam with 49 seconds left. Boston College forward Patrick Heckmann missed the game due to an illness.

DOUBLE-DOUBLES in 2011-12

Kenny Kadji

12/22/11	at Charlotte	18 p	10 r
01/02/12	vs. UNCG	30 p	12 r
01/07/12	at Virginia	14 p	10 r
01/22/12	vs. NC State	20 p	11 r

Reggie Johnson

02/05/12 at Duke 27 p 12 r

30-POINT GAMES Kenny Kadji

30 01/02/12 vs. UNC Greensboro

20-POINT GAMES

Malcolm Grant

26	12/04/10	vs. West Virginia
25	12/22/10	vs. Rice
23	03/16/11	vs. FAU
23	01/23/11	at NC State
23	11/12/10	vs. Jacksonville
22	12/30/10	vs. Pepperdine
22	11/25/11	at Ole Miss
21	11/22/11	vs. FGCU
20	01/19/11	vs. Florida State
20	11/27/10	at FGCU

Reggie Johnson

27	02/05/12	at Duke
25	02/09/11	at Wake Forest
22	03/11/10	vs. Wake Forest
22	01/02/11	at Duke
21	12/23/10	vs. Akron
20	01/23/11	at NC State

Kenny Kadji

3 U	01/02/12	vs. UNC Greensbor
21	01/24/12	at Georgia Tech
21	12/17/11	vs. FAU
20	01/22/12	vs NC State

Durand Scott

29	03/02/10	at North Carolina
27	11/30/10	vs. Ole Miss
24	02/01/12	vs. Maryland
24	01/08/11	at Clemson
21	01/30/11	at Virginia Tech
21	03/13/10	vs. Duke
20	03/21/11	vs. Missouri State
20	11/15/10	at Memphis
20	11/12/10	vs. Jacksonville
20	12/02/09	vs. Minnesota

AT THE BANKUNITED CENTER

<u>Year</u>	Season	Cumulative
2002-03	4-5	
2003-04	10-8	14-13
2004-05	11-5	25-18
2005-06	11-5	36-23
2006-07	8-7	44-30
2007-08	14-2	58-32
2008-09	12-4	70-36
2009-10	12-4	82-40
2010-11	13-4	95-44
2011-12	12-3	107-47

UM Communications

Assoc. AD for Communications	Chris Freet
	c.freet@miami.edu
MBB Contact	Amy Woodruff

MBB Conta	ct Amy Woodruff
Assist	ant Director of Communications
Work/Cell	(305) 284-3241 / (813) 410-1194
Email	a.woodruff@miami.edu
Website	www.HurricaneSports.com

2011-12 UM Ouick Facts

	· · · · · · · · · · · · · · · · · · ·
Location	Coral Gables, Fla.
Stadium	BankUnited Center
Press Row	305-284-2111
Capacity	7,200
Enrollment	14,078
Founded	1925
Colors	Orange, Green, White
Nickname	Hurricanes
Mascot	Sebastian the Ibis
Conference	Atlantic Coast
President	Dr. Donna E. Shalala
Director of Athletic	cs Shawn Eichorst
Address	5821 San Amaro Drive
	Coral Gables, Fla. 33146

Head Coach	Jim Larranaga
Alma Mater	Providence, 1971
Record at UM	17-11 / First season
Overall Record	487-345 / 28th season

UM 2010-11 Overall Record	21-15
UM 2010-11 ACC Record	6-10
UM 2010-11 ACC Finish	9th

STAFF

Eric Konkol (Wisconsin-Eau Claire, '00)
Michael Huger (Bowling Green, '94)
Chris Caputo (Westfield (Mass.) State, '02)
Director of Operations: Mike Summey
Assoc. Director of Operations: Jaime Vathielil
Athletic Trainer: Wes Brown
Strength & Conditioning Coach: Jim Krumpos

HISTORY

First Season of Basketball	1926
Overall All-Time Record	889-681
Year UM Joined ACC	2004-05
NCAA Appearances	Six
1960, 1998, 1999, 2000,	2002, 2008
Last NCAA Appearance	L, 75-72
Second Round vs.	Texas, 2008
NIT Appearances	10
1961, 1963, 1964,	1995, 1997,
2001, 2005, 2006,	2009, 2011
Last NIT Appearance	L, 79-64
Quarterfinals vs. Ala	bama, 2011

COMMUNICATIONS POLICIES

All interview requests for assistant coaches or athletics department staff members must also be approved and cleared by the UM Communications office and/or basketball contact Amy Woodruff.

Credential requests are taken via e-mail to Amy Woodruff (A. Woodruff@miami.edu). Any misuse of credentials will result in removal from the BankUnited Center and the permanent voiding of the credential.

The UM locker room is closed at all times. For home games, Coach Larranaga and a handful of Hurricane players will report to the media room for interviews following the opposing team's postgame press conference.

CANES TIE MARK FOR MOST ACC WINS

The Hurricanes are 8-7 in the league and have tied their most Atlantic Coast Conference wins in a season. Miami ended the 2007-08 season 8-8 and played in the NCAA Tournament that season.

The last time Miami won more than eight league games was under Coach Perry Clark in 2001-02, when UM was 10-6 in the BIG EAST and 24-8 overall. That team also played in the NCAA Tournament.

Jan. 2 74 Jan. 9 60 Jan. 16 60 Jan. 23 67 Jan. 30 52 Feb. 6 38 Feb. 13 Feb. 20 47 Feb. 27 48

Miami's RPI

GRANT FINDS HIS RHYTHM

Senior Malcolm Grant knocked down four shots from distance on his way to 14 points at NC State. His last double-digit scoring night was on Feb. 1 against Maryland when he notched 14 points. Grant has now hit at least four treys in six games this season.

AT THE BANKUNITED CENTER

The Hurricanes are 12-3 in the BankUnited Center this season after going 13-4 at home in 2010-11. UM is 107-47 overall at the arena since it opened in the 2002-03 season. Miami has compiled an 93-34 record at home since joining the ACC for the 2004-05 season. The Hurricanes have notched double-digit home wins at the BankUnited in five-straight seasons.

CANES FANS PACK THE BUC

Miami recorded its second sellout of the BankUnited Center when 7,261 fans packed the BUC to watch the Canes defeat Florida State on Feb. 26, the second-largest crowd to attend a game at the BankUnited Center. The first-ever sellout was on Feb. 13, 2011, when 7,972 fans saw Miami face Duke.

Earlier this season, 7,071 people attended the game on Feb. 15 when Miami faced No. 8/7 North Carolina, which is now the fifth-highest attended home game since the BankUnited Center opened midway through the 2002-03 season.

AGAINST RANKED TEAMS

Miami downed No. 7/5 Duke on Feb. 5 in Cameron Indoor Stadium for the first win over a ranked team since the 2009-10 season, when UM beat No. 20/20 Georgia Tech.

On Feb. 26, Miami defeated No. 15/16 Florida State to win a pair of games over ranked teams in the same season for the first time since 2008-09. That year. the Canes downed No. 7/6 Wake Forest (2/4/09) and No. 24/17 Boston College (1/10/09).

Miami is 44-125 against ranked teams overall and 12-60 on the road. This season, UM is 2-5 against ranked teams, 1-12 at home and 1-3 on the road. Since joining the league for the 2004-05 campaign, the Canes are 15-29 vs. ranked ACC teams. 10-13 at home and 4-16 on the road.

MIAMI DEFEATS TWO RANKED TEAMS IN SEVEN GAMES

Miami defeated two of the four ranked teams it faced in the past seven games. The Canes downed No. 7/5 Duke on Feb. 5, matched up with No. 15/17 Florida State Feb. 5 and No. 8/7 UNC on Feb. 15, and beat No. 15/16 FSU on Feb. 26.

LARRANAGA REUNITED WITH PRESIDENT OBAMA

On February 23, President Barrack Obama was on the University of Miami campus speaking with students about gas prices and the energy policy. Coach Larranaga was invited by UM President Donna Shalala to attend the event. Coach L asked Obama about his hoops game, and the President asked Larranaga about living in Miami and the Canes' season.

Larranaga has met the President a handful of times, dating back to Coach L's tenure in Fairfax, Va., at George Mason. Larranaga's son, John, also plays basketball with the President.

LINSANITY ASSOCIATED WITH LARRANAGA FAMILY

Coach Jim Larranaga's son, Jay, is the head coach of the Erie Bayhawks, the Knicks' Developmental League team where Jeremy Lin played one game before being sent to New York City. In that one game, Lin delivered the single-best performance by an Erie player this season notching the team's only triple-double thus far, scoring 28 points, dishing out 12 assists and grabbing 11 rebounds in the Bay-Hawks' 122-113 win over Maine.

MIAMI'S LARGEST IN 2011-12

Leau 34, VS. A	ppaiaciliali state, 12/30
Deficit	23, at UNC, 1/10
Margin of Victory	30, App. State, 12/30
Margin of Defeat	17, vs. Memphis, 12/6
	17, at UNC, 1/10
Halftime Lead	18, vs. FGCU, 11/22
Halftime Deficit	15, at UNC, 1/10
Deficit in Win	9, vs. Tenn. Tech, 11/11
Halftime Deficit in Win	5, vs. TTU, 11/11
Lead in Loss	9, vs. UNC, 2/15
Halftime Lead in Loss	5, vs. UNC, 2/15

STATS BY HALF MOST POINTS

UM 1st	49 vs. UNCG, 1/2
Opp 1st	49 UNCG, 1/2
UM 2nd	54 vs. Florida State, 2/26
Onn 2nd	46 Maryland 2/1

LEAST POINTS

UM 1st	17 at Virginia, 1/7
Opp 1st	20 Florida State, 1/26
UM 2nd	18 vs. FGCU, 11/22
Opp 2nd	22 Wake Forest, 2/18

MOST REBOUNDS

UM 1st	26 vs. Memphis, 12/6
Opp 1st	27 Memphis, 12/6
UM 2nd	22 at Charlotte, 12/22
Onn 2nd	26 UNC 2/15

LEAST REBOUNDS

UM 1st	13 vs. FAU, 12/17
Opp 1st	11 Clemson, 1/18/
UM 2nd	6 vs. FAU, 12/17
Opp 2nd	10 Wake Forest, 2/18

FG SHOOTING (BEST)

1 4 511001	III (DESI)
UM 1st	57.1 (16-28) vs. Clemson, 1/18
Opp 1st	55.2 (16-29) UNCG, 1/2
UM 2nd	70.6 (12-17) vs. FAU, 12/17
Onn 2nd	69 6 (16-23) Memphis 12/6

FG SHOOTING (WORST)

ra onoutina (worot)		
UM 1st	24.0 (6-25) at Virginia, 1/7	
Opp 1st	26.9 (7-26) Charlotte, 12/22	
UM 2nd	16.7 (4-24) vs. FGCU, 11/22	
Onn 2nd	30 4 (7-23) Wake Forest 2/18	

FT SHOOTING (BEST)

UM 1st	100.0 (6-6) vs. Clemson, 1/18
Opp 1st	100.0 (4-4) Boston College, 1/29
UM 2nd	92.9 (13-14) at BC, 1/29
Onn 2nd	100 0 (2-2) FAIL 12/17

FT SHOOTING (WORST)

UM 1st	0.0 (0-2) vs. Rutgers, 11/15
Opp 1st	0.0 (0-4) Rutgers, 11/15
UM 2nd	45.5 (5-11) vs. Memphis, 12/6
Onn 2nd	0.0 (0-3) IINC 1/10

3-POINT SHOOTING (BEST)

	,,,,,,,,,,,,,,,,,,,,,,,,,,,,,,,,,,,,,,,
UM 1st	66.7 (6-9) vs. FAU, 12/17
Opp 1st	66.7 (9-12) UNCG, 1/2
UM 2nd	83.3 (5-6) vs. FAU, 12/17
Onn 2nd	61 5 (8-13) FAIL 12/17

3-POINT SHOOTING (WORST)

וכאטאון שאווטטווכ ואוט ו כ		
UM 1st	11.1 (1-9) vs. NC State, 1/22	
Opp 1st	0.0 (0-8) Maryland, 2/1	
UM 2nd	9.1 (1-11) vs. NC State, 1/22	
Onn 2nd	0.0 (0-8) Clamson 1/18	

2011-12 BREAKDOWN

Record	Overall	ACC
All Games	17-11	8-7
Home	12-3	5-2
Away	4-8	3-5
Neutral	1_0	

RECORD BY MONTH

	Overall	ACC
November	4-2	
December	4-2	
January	4-3	3-3
February	5-4	5-4
March		

MIAMI'S RECORD WHEN

MIAMI'S RECORD WHEN	
Leading at halftime:	14-4
Trailing at halftime:	1-7
Tied at halftime:	2-0
Single Overtime:	1-1
Double Overtime:	2-0
Leading with 2:00 left in regulation:	17-1
<u>Trailing with 2:00 left in regulation:</u>	0-9
Tied with 2:00 left in regulation:	
UM shoots 50% or better from field:	5-0
UM shoots 40-49% from field:	10-4
UM shoots under 40% from field:	2-7
Opp. shoots 50% or better from field:	0-3
Opp. shoots 40-49% from field:	9-5
Opp. shoots under 40% from field:	8-3
UM outrebounds opponent:	8-5
Opp. outrebounds UM:	9-6
<u>Tied in rebounds:</u>	
UM records 10 or more steals:	3-2
UM records 15 or more assists:	5-0
UM commits less than 15 turnovers:	14-7
UM commits 15 or more turnovers:	3-4
UM commits less turnovers than opp.:	12-2
UM commits more turnovers than opp.:	5-6
Tied in turnovers:	0-3
UM shoots 70% or better from the line:	11-7
UM shoots less than 70% from the line:	6-4
UM scores 59 points or less:	0-4
UM scores between 60-69 points:	4-4
UM scores between 70-79 points:	8-3
UM scores between 80-89 points:	2-0
UM scores between 90-99 points:	3-0
UM scores 100 or more points:	
Two or less Canes score in double figures:	2-2
Three Canes score in double figures:	5-6
Four or more Canes in double figures:	10-3
Playing on Saturday:	4-3
Playing on Sunday:	3-1
Playing on Monday:	1-0
Playing on Tuesday:	3-4
Playing on Wednesday:	2-2
Playing on Thursday:	2-0
Playing on Friday:	2-1
Playing during the afternoon:	5-3
Playing in the evening (5 p.m. or later):	12-8
Games decided by three points or less:	2-2
Games decided by four to 10 points:	5-5
Games decided by 11-20 points:	8-4
Games decided by more than 20 points:	2-0

KEY BENCH POINTS ADDING UP

Miami's bench continues to be productive, scoring 123 points in the past five games. The reserves notched 28 points at NC State, 27 against Florida State, 26 at Maryland, 20

vs. Wake Forest and 22 against North Carolina. In those five games, Rion Brown leads the bench scorers averaging 8.8 ppg, followed by Trey McKinney Jones at 7.6 and DeQuan Jones with 5.4 ppg. In 16 games this season, Miami's bench has scored 20+ points.

TEN PLAYERS WITH STARTS; NINE LINEUPS

Ten Miami players have earned at least one start this season, with Durand Scott as the only Cane to be on the court at tip off in all 28 games.

Coach Jim Larranaga has used nine starting lineups in 28 games so far this season. See all of the lineups at the bottom of page seven of the notes.

WRAPPING UP MIAMI AT NC STATE ON FEB. 29

Miami's starters for the game were freshmen Shane Larkin, Malcolm Grant, Durand Scott, Kenny Kadji and Reggie Johnson. Johnson returned to the court after missing the previous game ... Junior guard Durand Scott got his first double-double of the season with 10 points and 11 rebounds. Scott also made his 300th free throw going 4-of-4 from the line and three assists. Scott is now just eight points away the 1200-point plateau ... Four Canes scored in double digit figures including Rion Brown (15), Malcolm Grant (14), Durand Scott (10) and Reggie Johnson (10) ... Sophomore Rion Brown played 25 minutes off the bench and tied a season-high 15 points after going 3-of-6 from beyond the arc. Brown last recorded three treys back on December 22, 2011 against Charlotte where he went 3-of-5 from distance. Brown also was flawless tonight at the line hitting 4-of-4 ... Miami's bench notched 28 points tonight and marks the fifth game in a row the reserves have scored 22 points or more. Contributors included Rion Brown with 15, DeQuan Jones eight, and Garrius Adams added five. Against Florida State, Miami knocked down 27 points, 26 at Maryland, 20 vs. Wake Forest and 22 against North Carolina ... In ACC play, Miami is 3-5 on the road.

JOHNSON OUT VS. FSU, RETURNS AT NC STATE

Junior Reggie Johnson was declared ineligible prior to the game against Florida State, but prior to the game at NC State, was reinstated by the NCAA with the following conditions: he must repay the value of benefits that were unknowingly received from a member of the former coaching staff and serve a one-game withholding penalty (Florida State).

In the process of the ongoing joint NCAA-UM inquiry, it was discovered that members of Johnson's family received impermissible travel benefits from a member of the former basketball coaching staff. Johnson was unaware of the benefits and his family was told

they were permissible by that member of the former basketball coaching staff.

SHARING THE SCORING LOAD

Seven Canes have led the team in scoring in a game, and in 12 games, four or more players have scored in double digits. In eight other games, at least three players notched at least 10 points. Four Canes are currently averaging at least 10 points per game overall and three are in league play.

"Miami made a great decision by giving coach Jim Larranaga a three-year extension. Larranaga is an excellent leader who will make a difference in ACC country." - Dick Vitale

THE BIG REGG EFFECT

Center Reggie Johnson adds a 6-10, 284-lb presence in the paint, but also has given the Canes an offensive boost in 18 games. With defenses focusing on Big Regg inside, the perimeter has opened up for UM.

In the first nine games, UM shot 39.9 from the field, but since Johnson's return, the team has hit 45.0 percent.

In 19 games since the Dec. 17 return of the big man, junior Kenny Kadji has improved from 7.3 points and 4.7 rebounds to 15.6 points and 6.3 rebounds per game. Durand Scott has improved from 30.2 percent shooting to 49.8 percent and Rion Brown improved from 3.3 points at 20.0 percent to 7.3 ppg to 46.9 percent. For a complete comparison of the Reggie Johnson Effect, see page nine of the notes.

STREAKING CANES

Prior to the game at FSU on Feb. 11, the Canes were on their first five-game ACC winning streak in school history and won three consecutive ACC road games for the first time ever, after starting 1-3 in the league in 2011-12.

This season is the first time Miami has won three ACC road games in a season since the 2005-06 campaign when UM won at UNC. FSU and GT.

From Jan. 18- Feb. 9, Miami won six of eight league games for the first time since Feb. 9-23, 2008.

Since joining the ACC in 2004-05, Miami has won 15+ total games in seven of eight seasons, has 6+ league wins in six of those eight years and has 10+ wins at home in seven campaigns.

CANES IN THE ACC STATS - after games on Feb. 29 Malcolm Grant 3pt FG Made/Game 4th Points 21st 3pt FG Percent 5th

	Spen an electric	2011	31.0
Durand Scott	Points	14th	13.0
	Rebounds	17th	5.3
	Assists	7th	3.2
	Free Throw Percentage	9th	80.0
	Assist/Turnover Ratio	5th	1.8
	Minutes Played	5th	33.8
Shane Larkin		5th	1.6
Kenny Kadii	Rebounds	15th	5.8

Blocks

Points

2.2

11.3

31.8

1.8

12.8

5th

15th

LED (TIED) THE TEAM IN....

(,	Points	Rebounds	Assists	Steals	Blocks
Adams	1	1	(1)	(3)	-
Akpejiori	-	1	-	-	2 (1)
Brown	1	-	-	-	-
Grant	4 (2)	-	1 (6)	1 (5)	-
Johnson	2	7 (2)	(2)	-	2 (5)
Jones	-	(1)	(1)	2	(4)
Kadji	10 (1)	8 (2)	1(1)	1 (4)	12 (7)
Larkin	(1)	1	7 (4)	6 (5)	-
McKinney Jones	-	2 (1)	1 (1)	3 (3)	(1)
Scott	6 (2)	3 (1)	9 (6)	5 (2)	-
Swoope	-	1	(1)	1(2)	1 (1)

GRANT AND SCOTT TOP MILESTONES

Senior Malcolm Grant notched his 200th career three-pointer in the game at Florida State on Feb. 11. With a pair of threes at Maryland, Grant moved into fifth, passing Adrian Thomas, on Miami's all-time three-pointers made list with 206.

Junior Durand Scott notched his 400th rebound against UNC on Feb. 15, his 400th field goal against Wake Forest, and his 300th made freethrows at NC State

Grant and Scott have both topped the 1,100-point plateau after joining the 1,000-point club earlier this season. Entering the game against BC, Scott currently has 1192 career points.

GAMBLE GRANTED SIXTH YEAR

Forward Julian Gamble has been granted a clock extension by the NCAA, allowing the senior to play basketball next season. Gamble is sidelined this season after tearing the ACL in his left leg in August. A team leader, Gamble started 13 games in 2010-11 and averaged 3.8 points, 4.0 rebounds and 0.8 blocks per game. In his three-season career, Gamble has played in 93 games, averaging 3.4 points, 3.0 rebounds and 0.7 blocks per game.

HOLDING OFF COMEBACKS

Against No. 7/5 Duke and Maryland, Miami led by 16 points in the second half, but both games went into overtime after a comeback by the opponent.

Against Duke, UM held the 16-point margin with 19:04 remaining and with 7:09 remaining against Maryland, Miami held the 16-point lead.

CANES IN THE POLLS

Following the Feb. 5 overtime upset of No. 7/5 Duke, the Miami Hurricanes received a vote in the Feb. 6 AP Poll. The last time Miami was in the polls was Jan. 11, 2010 when the Canes were ranked No. 23 in the AP Poll and were receiving votes in the USA Today/ESPN Poll.

CANES & COACH L MAKE COMMITMENT

The University of Miami and Coach Jim Larranaga have agreed to terms on a three-year contract extension that will run through April 30, 2019. Larranaga's extension adds three years to his existing five-year contract which began in April 2011.

CANES LOCK DOWN ON DEFENSE

The Canes' goal is to hold each of their opponents to less than 40 percent shooting from the field and 30 percent from distance and Miami did just that in its 78-74 overtime win at Duke. The Blue Devils shot 38.2 percent from the field and 29.0 percent from long range, along with 59.1 percent at the stripe. Duke entered the game shooting 48.8 FG percentage, 40.0 3FG and 70.5 FT.

PLAYERS ON A ROLL

Malcom Grant has made multiple threes in 17 games, including seven-straight games to start the season. Until the game at UNC, he had hit a three in 35-straight games, which is 11th in the ACC and ties UM's school record for consecutive games making a trey.

Durand Scott has shot 49.8 percent from the field in the past 19 games after starting the year 26-of-86 (30.2%) in the first nine games. He has scored double-digit points in 23-of-28 games and has at least three assists in 18 games.

Trey McKinney Jones is shooting 46.8 percent from the field

AP POLL - 2/27 ESPN/USA TODAY - 2/27

Others receiving votes: Gonzaga 115, Iowa State 80, Saint Mary's 62, New Mexico 60, Drexel 41, Vanderbilt 23, Virginia Commonwealth 9, Long Beach State 8, Brigham Young 6, Harvard 5, Memphis 5, Purdue 3, California 3, Kansas State 2, Southern Miss 2, Alabama 1 Others receiving votes: Gonzaga 48, Drexel 30, Virginia 30, New Mexico 23, Vanderbilt 13, Middle Tennessee 8, Iowa State 8, Long Beach State 6, Massissippi State 5, Washington 2, Weber State 1, Virginia Commonwealth 1, Nevada 1, Memphis 1, California 1, Harvard 1

in the past 19 games. He has hit at least two threes in 13 games.

Kenny Kadji has scored more than 11 points 19 times. He has seven blocks in the past two games and has two or more blocks in 14 games this season. Since Johnson's return, Kadji has averaged 15.6 points, 6.3 rebounds, 1.9 blocks, 53.2 field goal percent and 45.8 three-point percent.

Reggie Johnson has scored in double digits in 11 of 18 games and pulled down at least seven rebounds in 12 of 18 games. He has nine assists in the past five games.

Shane Larkin has a steal in 19 of his 27 games, including three in his last outing. He is fifth in the ACC in steals as a freshman and has knocked down a three in 17-of-27 games. He has 24 assists in the past nine games.

Rion Brown has shot 46.9 percent from the field and 43.3 percent from three in his past 19 games. He shot 20 percent FG (5-25) and 21.4 percent 3FG (3-14) in his first seven games. He has hit 26 threes in the past 19 games after only knocking down three in the first seven games.

DeQuan Jones has scored more than four points in 13 outings and grabbed more than three rebounds 10 times, despite only averaging 17.4 minutes per game.

JOHNSON ACC PLAYER OF THE WEEK

Reggie Johnson was named the ACC Player of the Week (Feb. 6) after leading Miami to a pair of overtime victories that week, including the Canes' first-ever win over No. 7/5 Duke at Cameron Indoor, and a double-overtime victory against Maryland. Johnson averaged 20 points, shooting 56.7 percent from the field, and averaged 8.5 rebounds, 10 of which were offensive. He also had a pair of steals, a block and an assist in 30 minutes per game. Johnson notched 27 points, 12 rebounds and a steal in 35 minutes against No. 7/5 Duke on Sunday. He was 11-of-17 from the field (56.7%) and eight of his 12 boards were offensive. Against Maryland, Johnson scored 13 points and grabbed five boards. He drained his first-career three-point attempt, a shot from the top of the key, and had an assist, a block and a steal against the Terps.

2011-12 Record Chasers

CAREER 3-POINT LEADERS

1.	Jack McClinton	(2006-09)	286	
2.	Steven Edwards	(1992-96)	265	
3.	Darius Rice	(2000-04)	260	
4.	Robert Hite	(2002-06)	228	
5.	Malcolm Grant	(2009-pres.)	212	
6.	Adrian Thomas	(2005-11)	204	
Note: 3-point EGs were adopted in 1986-87				

CAREER ASSISTS

10.	Malcolm Grant, 2009-pres.	284
9.	Steven Edwards, 1992-96	312
8.	Durand Scott, 2009-pres.	315
7.	Michael Gardner, 1991-94	319
6.	Anthony Harris, 2002-07	330
5.	Thomas Hocker, 1987-90	384
4.	Kevin Presto, 1985-89	412
3.	John Salmons, 1998-02	429
2.	Kevin Norris, 1994-98	493
Ι.	vernion Jennings, 1990-00	320

MIAMI SINGLE-GAME RECORDS

POINTS SCORED

Rick Barry vs. Rollins, 1965	59
FIFI D GOALS MADE	

21

30

15

19

14

9

13

FIELD GOALS ATTEMPTS (Since 1985-86)

Rick Barry vs. Houston, 1965

Johnny Hem	nsley vs. Nort	h Carolina,	1999	

FIELD GOAL PERCENTAGE (Since 1985-86)

Raymond Hicks vs. NC A&T, 2008 (7-7)	1.000
May 1110110 111CKS VS. IVC AQ1, 2000 (7-7)	1.000

3-POINT FIELD GOALS MADE

Johnny Hemsley vs. Lafayette, 1999 9

3-POINT FG ATTEMPTED

Darius Rice vs. \	/irginia Tech	, 2001	

3-POINT FG PERCENTAGE (Min. 4 Att.)

rive players, last was	
Malcolm Grant vs. NC State, 2011 (5-5)	1.000

FREE THROWS MADE

Rick Barry vs. Florida Southern, 1965	22
Ron Godfrey vs. Oklahoma City, 1960	22

FREE THROWS ATTEMPTED (Since 1985-86) Eric Brown vs. Brigham Young, 1989

FREE THROW PERCENTAGE (Since 1985-86)

Jack McClinton vs. NC State, 2009 (16-16)	1.000

REBOUNDS

Rick Barry vs. Oklahoma City, 1965	29

ASSISTS Michael Gardner vs. Pittsburgh, 1993

michael	Guidilei	vs. i iccsburgii,	1,,,,

Jerome Scott vs. FIU, 1991

BLOCKED SHOTS

Anthony King vs. Florida Atlantic, 2004

WRAPPING UP MIAMI AT DUKE

Miami earned its first victory ever at Cameron Indoor Stadium and just its second win over Duke since joining the ACC for the 2004-05 season. The Canes are now 3-15 all-time against the Blue Devils ... The last time the Miami Hurricanes had defeated a team ranked No. 7 in the Associated Press Poll was on Feb. 4, 2009 by a score of 79-52 over Wake Forest at the BankUnited Center in Coral Gables. The Canes defeated No. 5 Duke (96-93) on Feb. 20, 2008 at the BankUnited Center. Duke was ranked No. 4 in the Coaches Poll at that time ... The win over No. 7/5 Duke was Miami's highest ranked ACC win in school history ... Miami was only the sixth unranked team since the 1997-98 season to win in Cameron Indoor Stadium ... Miami was the second school from the Sunshine State to defeat Duke in Cameron this season, and just the second to defeat the Blue Devils at home since Feb. 11, 2009. Florida State also won in Durham this season, ending Duke's 45-game home win streak, which was the second longest streak in the nation and the second longest in Duke history ... Miami is also the second unranked team to defeat Duke at home this season. The Duke loss to Florida State was the first to an unranked team in 64 games and the first to an unranked ACC team in 20 games. Prior to the game against FSU, the last time Duke lost to an unranked team at home was on Feb. 4, 2007 against Florida State ... With Miami's victory, the Blue Devils lost two of their last three games (at the time) at Cameron Indoor Stadium and had dropped multiple home games for the first time since going 15-4 there in 2006-07 ... Miami outrebounded the Blue Devils 48-43 and outscored them 38-26 in the paint. The Canes also forced Duke into 14 turnovers ... Miami shot 42 percent from the field and mauled Duke's high-octane offense to just .382 percent shooting. Duke set a season low for field goal percentage and the bench recorded more points (40) than the starters (34) ... The Hurricanes took a 16-point lead, lost all of it, and then went back and forth with the Blue Devils in the final three minutes, trading the lead four times. DeQuan Jones extended Miami's lead to 77-74 on two foul shots with 12.9 seconds left. Reggie Johnson scored the first basket of overtime, putting the Hurricanes ahead for good. Johnson scored five of his career-high 27 points in overtime.

CANES FIRE UP THE NETS

In Miami's past 19 games, the Canes have averaged a 45.0 percent clip from the field. In those 19 games, UM has averaged 73.6 ppg, up from the 67.2 average in their first nine outings.

Against FAU, the first game with Reggie Johnson back in the lineup, Miami hit 31-of-50 (62%) from the field and 14-of-20 (70%) from beyond the arc.

NEW LINEUP SPARKS REBOUNDING NUMBERS

With the addition of big men Reggie Johnson and DeQuan Jones, the Canes have outrebounded 11 of their past 18 opponents after coming up short in the rebounding battle in eight of the first 10 games. Miami outrebounded Charlotte 38-30, the first time the Canes outrebounded an opponent since the game at Purdue. The +15 against Wake Forest was the second-highest differential of the season, behind UM's +16 (42-26) against Tennessee Tech in the season opener.

GRANT TIES RECORD IN THREES: 11TH IN ACC

Malcolm Grant made a three-pointer in 35-straight games from the Dec. 30, 2009 outing against Pepperdine until the Jan. 7, 2012 game at Virginia. His 35 tied the Miami school record with former Cane Jack McClinton. The 35 makes are the 11th-best in ACC history, tying Grant with J.J. Redick (Duke) and McClinton.

CANES INCOMPLETE ROSTER

Prior to the game against UNC, Miami had a complete roster of uninjured players for only five practices to that point in the season. The Canes were without center Reggie Johnson for the first nine games this season, then DeQuan Jones joined the team for the 11th game of the year, but Malcolm Grant missed two games due to a death in the family. Since Dec. 17, Garrius Adams missed five games due to a lower extremity injury, had surgery on Jan. 19 and returned for the Feb. 18 game. Julian Gamble is out for the season with a knee injury and Bishop Daniels will redshirt this season.

Games M	issed	Reason
DeQuan Jones	10	Ineligible
Reggie Johnson	9	Knee surgery
	1	Ineligible
Garrius Adams	14	Surgery on Jan. 19, 2012
Malcolm Grant	2	Death in the family
Rion Brown	2	Illness
Shane Larkin	1	Ineligible
Kenny Kadji	1	Head injury
Durand Scott	0	Wrist injury 1/7
		Groin injury 1/18
Shane Larkin	0	Hip injury 1/7
Julian Gamble	all	Knee surgery
Bishop Daniels	all	Toe injury - redshirt

SCOTT JOINS GRANT IN 1,000 POINT CLUB

With 17 points against UNCG, junior Durand Scott joined teammate Malcolm Grant in the 1,000 Point Club, the 33rd player in Canes history to top the mark. Scott entered the game needing 15 points to reach the milestone. Malcolm Grant scored nine points against FAU to become the Canes' 32nd player to top the mark. Grant entered that game with 992 points in three seasons with the Hurricanes. In his first

season, Grant notched 318 points in 33 games (8 starts), then drained 532 points last season in 36 games.

LEARNING THE SYSTEM

Along with understanding the expectations of the new coaching staff, the Canes are learning an entirely new system under Coach Larranaga. Miami is playing manto-man a majority of this season's possessions after playing 2-3 zone primarily in the 2009-10 season. Larranaga has also added his Scramble defense to the Canes' playbook, which has been used multiple times this season. With injuries to the big men early in the season, the team also worked without a true back-tothe-basket center, and has played many possessions with a smaller, four-guard lineup.

MIAMI SHOOTS 70 PERCENT FROM LONG RANGE

The Canes hit 70 percent (14-20) from long range against FAU, topping their previous season high of 47.1 percent (8-17) against UMass on Dec. 3, 2011. Since the 2005-06 season, Miami's top three-point percentage was 63.2 (12-19) against Maryland on Jan. 7, 2006.

Miami drained 14 three pointers

in the game, the most since the 2009-10 season when the Canes hit 14 against Nova Southeastern (11/16/09), then 15 against South Carolina State (12/12/09).

CANE HOOPER NAMED TO PRO BOWL

Former Cane hooper Jimmy Graham (2005-09) was one of five New Orleans Saints to be named to the 2012 NFL Pro Bowl. Graham, a tight end, had 12 receptions for 158 yards and

Graham, a tight end, had 12 receptions for 158 yards and three touchdowns in the postseason for the Saints. In two years with New Orleans, Graham has 142 receptions for 1,824 yards and 19 touchdowns.

With 1,310 regular season receiving yards, Graham broke Kellen Winslow's 31-year-old NFL record of 1,290 receiving yards in a season by a tight end. But New England Patriots tight end Rob Gronkowski, notched 1,327 yards this season to put his name atop the record listing.

At Miami, Graham played basketball from 2005-2009, graduated with a double major in marketing and management, then joined the 2009 football team while taking graduate classes. That season he totaled 17 receptions for 213 yards and five touchdowns. Graham averaged 4.2 ppg, shooting 49.5 percent from the field, and 4.2 rpg in 120 games in his four years with the Miami men's basketball team.

CANES WEARING LEBRON COLORWAYS

The University of Miami was one of three university basketball teams to hit the court on October 14 in their own colorways of the new Nike LEBRON 9. The Hurricanes are playing in white/white/gorge green/total orange this season. Miami's colorway shoe became available on retail on Nov. 29. Light yet powerful, like its namesake, LeBron James -- and designed in conjunction with his insight -- the LEBRON 9 is the first shoe to integrate Flywire technology and Hyperfuse construction in the upper for superior support.

STARTE	ERS BY	GAME			
TTU	Grant	Scott	Adams	Swoope	Kadji
RU	Grant	Scott	Adams	Swoope	Kadji
UNF	Grant	Scott	Adams	Swoope	Kadji
FGCU	Grant	Scott	Adams	Swoope	Kadji
Ole Miss	Grant	Scott	Adams	Swoope	Kadji
Purdue	Grant	Scott	Adams	McKinney Jones	Swoope
UMass	Grant	Scott	Larkin	McKinney Jones	Akpejiori
Memphis	Grant	Scott	Larkin	McKinney Jones	Akpejiori
WVU	Grant	Scott	McKinney Jones	Swoope	Kadji
FAU	Grant	Scott	McKinney Jones	Swoope	Kadji
UNC-C	Larkin	Scott	McKinney Jones	Kadji	Johnson
ASU	Larkin	Scott	McKinney Jones	Kadji	Johnson
UNC-G	Grant	Scott	McKinney Jones	Kadji	Johnson
Virginia	Grant	Scott	McKinney Jones	Kadji	Johnson
UNČ	Grant	Scott	McKinney Jones	Kadji	Johnson
Clemson	Grant	Scott	McKinney Jones	Kadji	Johnson
NC State	Grant	Scott	McKinney Jones	Kadji	Johnson
Ga. Tech	Grant	Scott	Larkin	Kadji	Johnson
BC	Grant	Scott	Larkin	Kadji	Johnson
MD	Grant	Scott	Larkin	Jones	Johnson
Duke	Grant	Scott	Larkin	Kadji	Johnson
VT	Grant	Scott	Larkin	Kadji	Johnson
FSU	Grant	Scott	Larkin	Kadji	Johnson
UNC	Grant	Scott	Larkin	Kadji	Johnson
WF	Grant	Scott	Larkin	Kadji	Johnson
MD	Grant	Scott	Larkin	Kadji	Johnson
FSU	Grant	Scott	Larkin	Kadji	Akpejiori
NC State	Grant	Scott	Larkin	Kadji	Johnson

RECORD BY STARTING LINEUP Grant, Scott, Adams, Swoope, Kadji Grant, Scott, Adams, McKinney Jones, Swoope Larkin, Grant, Scott, McKinney Jones, Akpejiori Grant, Scott, McKinney Jones, Swoope, Kadji I-1 Larkin, Scott, McKinney Jones, Kadji, Johnson Grant, Scott, McKinney Jones, Kadji, Johnson Grant, Scott, McKinney Jones, Kadji, Johnson Jerstin, Grant, Scott, Kadji, Johnson Jerstin, Grant, Scott, Kadji, Johnson Jerstin, Grant, Scott, Kadji, Akpejiori Jerstin, Grant, Scott, Kadji, Akpejiori Jerstin, Grant, Scott, Kadji, Akpejiori

TWO HIGH SCHOOL SENIORS SIGN NLI WITH CANES

High school seniors Melvin Johnson and Tonye Jekiri have each signed a National Letter of Intent with the University of Miami men's basketball program, head coach Jim Larranaga announced. Jekiri, a 6-11, 220-pound center from Nigeria, is a local product from Hialeah's Champagnat Catholic School. Johnson is a 6-3, 188-pound guard from the Bronx, N.Y., who plays high school ball at St. Benedict's Prep (N.J.).

Jekiri is rated the 17th-best center in the country by ESPN.com and No. 13 by

Scout.com. The big man can play with his back to the basket or step out for a 10-12-foot shot, and he can run the floor like a guard. A native of Nigeria, Jekiri moved to South Florida in September 2010 to begin his basketball career. He averaged 14 points and 10 rebounds per game last season with Champagnat, his first year of organized hoops. On the AAU circuit, he played with Team Breakdown over the summer, where he dominated at the Source Hoops Elite Camp and led Team Breakdown to championships in the Breakdown Hoops Festival and the Big Shots Myrtle Beach I. Jekiri chose Miami over considerations from Virginia Tech, Clemson, Flórida State, Auburn, Vanderbilt and Alabama.

Also complementing Miami for the 2012-13 season will be Melvin Johnson, a senior guard at St. Benedict's Prep in Newark, N.J. Johnson is rated by ESPN.com as the 44th-best shooting guard in the country in 2012 and ESPNU ranks him No. 51 nationally, and ninth in New York, at the point guard position. He is a deadly spot-up shooter who can stretch opposing defenses and will contribute to Miami's uptempo offensive attack as a combo guard. Johnson traveled the AAU circuit with the Long Island Lightning, earning the MVP of the Hoop Group Elite Camp Session I. Johnson began his prep career with current Cane Durand Scott at Rice High in Harlem, but when the school closed last year, Johnson moved to St. Benedict's. Johnson chose Miami over Virginia Tech, Georgetown, South Florida, Dayton and College of Charleston.

LARRANAGA INDUCTED INTO NYC HALL OF FAME

Coach Jim Larranaga was inducted into the New York City Basketball Hall of Fame on Sept. 22, 2011, in a ceremony held at the New York Athletic Club on Central Park South at 59th Street. Born in the Bronx, N.Y., Larranaga built the George Mason Patriots' program into a perennial contender in the highly-regarded Colonial Athletic Association, winning more games than any other coach in program and conference history (273) en route to three conference titles (2008, 2001, 1999). Larranaga was joined at the 2011 induction ceremony by Donnie Walsh, former New York Knicks President; longtime Knicks trainer Mike Saunders; former Knick John Warren; a member of the Knicks 1969-70 NBA championship team, the late Lloyd "Sonny" Dove; Debbie Mason, the former All-America from Queens College known as "Lady Pearl"; Tom Henderson, an all-city performer from DeWitt Clinton H.S. in the Bronx; and former Fordham All-America Kenny Charles.

CANES VISIT LORRAINE MOTEL WHERE MLK WAS ASSASSINATED

On Nov. 26, the University of Miami men's basketball team visited the Lorraine Motel in Memphis, Tenn., where Martin Luther King, Jr. was assassinated on April 4, 1968. The building is now attached to the National Civil Rights Museum.

Miami stayed in Memphis after Friday's game at Ole Miss. The players and staff made an earlý pit stop to visit the motel ón their way to the airport, recéiving a quick history lesson on its way to West Lafayette, Ind., for a Tuesday matchup with Purdue.

GRAHAM RECIPIENT OF THE 2011 ED BLOCK COURAGE AWARD

The New Orleans Saints announced that second-year tight end Jimmy Graham has been voted by his teammates as the 2011 recipient of the Ed Block Courage Award. Graham, a 6-6, 260 pound native of Goldsboro, N.C., graduated from the University of Miami with degrees in both marketing and management in 2009. He was selected by the Saints in the third round of the 2010 NFL Draft after playing just one year of college football. Prior to that, Graham was a four-year letterman for the Hurricanes in basketball. Graham spent portions of his childhood living in a group home before being taken in by a legal guardian, Rebecca Vinson. Despite putting herself through nursing school and overcoming financial struggles of her own, Vinson helped mentor and stress the importance of education to Graham while providing him with a caring home. The Ed Block Courage Award Foundation is dedicated to improving the lives of neglected children and ending the cycle of abuse. The purpose is to raise Awareness and Prevention of child abuse.

UM ALUM WILL ALLEN RECEIVES NCAA'S HIGHEST HONOR
Former University of Miami basketball player Will Allen has been recognized as a Theodore Roosevelt Award winner by the NCAA. Allen graduated from the University of Miami with a B.A. in physical education and went on to be drafted No. 60 overall in the fourth round of the 1971 NBA Draft by the Baltimore Bullets. After a short career in the ABA and playing professionally in Belgium, Allen started a career in marketing with Proctor and Gamble. In 1993, he left Proctor and Gamble and purchased Growing Power, a plant nursery on the north side of Milwaukee, Wis. The Rockville, Md., native has since been recognized as a leader in the industry of urban farming and sustainable food production. The "Teddy" award is the highest honor the NCAA bestows upon individuals.

Named after President Theodore Roosevelt, whose concern for the conduct of intercollegiate athletics led to the formation of the NCAA in 1906, this annual award is given to an individual "for whom competitive athletics in college and attention to physical well-being thereafter have been important factors in a distinguished career of national significance and achievement."



BANKUNITED CENTER

Opened in 2003, the BankUnited Center, which seats 7,200 fans for basketball games, is located on the University of Miami's beautiful Coral Gables campus. The venue also hosts concerts, trade shows, lecture series and sporting events, in addition to serving as the home to the Hurricanes' men's and women's basketball teams.

Over the last three seasons, the Hurricanes have established home court dominance, winning 51 games at the "BUC" — including a school-record 14-2 mark in 2007-08 and memorable victories over No. 4/5 Duke, No. 6/7 Wake Forest and No. 20/20 Georgia Tech.

With its grand opening in January of 2003 — a 64-61 overtime win over North Carolina, the BankUnited Center became the University's first on-campus venue with seating to accommodate large events offering an ideal capacity for concerts, conferences, lecture series, banquets and more. It significantly increases the University of Miami's collegiate experience for its students by allowing on-campus events such as commencements, sports, convocations and pep rallies. The community also benefits from the venue's utilization as a showcase for a host of family shows and other special activities.

The BankUnited Center has 25 suites. Each suite is equipped with 12 box seats with three additional bar stools, a lounge area, television and phones, along with a kitchen area with a bar and refrigerator.

The BankUnited Center is managed by Global Spectrum. The Philadelphia-based company is part of one of the world's largest sports and entertainment companies, Comcast-Spectacor, which also owns the Philadelphia 76ers (NBA) and the Philadelphia Flyers (NHL).

THE FIELDHOUSE

The newest addition to Miami athletics opened in March of 2009, with the debut of the Hurricanes' on-campus practice facility. The 29,000-square foot facility is conveniently located immediately adjacent to the BankUnited Center, alongside the Hurricanes 100 Room north of the arena. The

new facility houses several full-size practice courts, as well as a multi-purpose room to host a variety of events — including the Miami Heat's 2010 Media Day.

Miami basketball players have access to the secure facility 24 hours a day, allowing the Hurricanes court time at any time all-year round. UM players use the facility for both conditioning and practice sessions, as well as for individual workouts and pick-up games.

The Fieldhouse was also honored for its sustainability components, earning the LEED® Gold designation established by the U.S. Green Building Council and verified by the Green Building Certification Institute (GBCI). The facility achieved the certification specifically for its energy use, lighting, water and material use as well as incorporating a variety of other sustainable strategies. By using less energy and water, LEED certified buildings save money for businesses and taxpayers; reduce greenhouse gas emissions; and contribute to a healthier environment for residents, workers and the larger community.



CONSECUTIVE WINS TO START CAREER AS ACC HEAD COACH (Current Coaches Only) **Wins Starting** In Row Head Coach **School Season Roy Williams** UNC 2004 4 Jim Larranaga Miami 2012 3 **Brad Brownell** Clem 2011 3 Leonard Hamilton FSU 2003 3 Mark Gottfried NCS 2012 2 Steve Donahue BC 2011 2 Mike Krzyzewski D 1981 2 **Brian Gregory** 2012 GT 2\$ Seth Greenberg ۷T 2004 1 Mark Turgeon Md 2012 Tony Bennett UVa 1 2010 Jeff Bzdelik WF 2011 \$ Year prior to school joining ACC.

MOST CONSECUTIVE WINS TO START ACC COACHING CAREER (School ACC Member At Time Of Debut) **Starting Starting** Wins Coach, School Season Bill Guthridge, NC 17 1998 10 Rick Barnes, C 1995 6 Roy Williams, NC 2004 6 Bucky Waters, D 1970 5 Sidney Lowe, NCS 2007 5 Herb Sendek, NCS 1997 4 Jim Larranaga, Miami 2011 4 Steve Robinson, FSU 1998 4 Dino Gaudio, WF 2008 Skip Prosser, WF 2002

	Name	Wins
1.	Mike Krzyzewski	900-284
2.	Jim Boeheim	856-301
3.	Jim Calhoun	855-367
4.	Roy Williams	643-163
5.	Bob Huggins	620-227
2. 3. 4. 5. 6.	Cliff Ellis	614-384
7	Mike Montgomery	611-281
8. 9. 10.	Rick Pitino	597-220
9.	Bobby Cremins	567-367
10.	Stew Morrill	542-241
11.	Rick Barnes	524-257
12.	Rick Majerus	491-208
13.	Lon Kruger	479-304
14.	John Calipari	467-150
15.	Tubby Smith	467-198
16.	Bill Self	444-151
17.	Jim Larranaga	443-308

		Th	e fir	st ni	ne gar	nes (Nov. 1	1-De	c. 10) v	withd	out F	Regg	jie J	ohn:	on -	- 5-	4					
					Tota		3-Poi	nt	F-Thro)W		Rebou	ınds									
##	Player	gp-gs	min	avg	fg-fga	fg%	3fg-fga	3fg%	ft-fta	ft%	off	def	tot	avg	pf	dq	а	to	blk	stl	pts	avg
03	Malcolm Grant	9-9	301	33.4	46-120	.383	26-71	.366	24-32	.750	1	24	25	2.8	14	0	12	13	0	7	142	15.8
01	Durand Scott	9-9	310	34.4	26-86	.302	6-19	.316	49-64	.766	11	34	45	5.0	18	0	33	13	4	5	107	11.9
00	Shane Larkin	8-2	183	22.9	22-54	.407	10-24	.417	12-13	.923	4	16	20	2.5	14	0	17	15	1	12	66	8.3
04	Trey McKinney Jones	9-4	228	25.3	27-63	.429	11-34	.324	7-8	.875	7	37	44	4.9	24	1	15	13	0	6	72	8.0
35	Kenny Kadji	9-6	187	20.8	26-54	.481	3-5	.600	11-24	.458	14	28	42	4.7	18	1	6	13	14	5	66	7.3
25	Garrius Adams	8-6	199	24.9	17-43	.395	11-29	.379	9-16	.563	8	23	31	3.9	13	1	9	10	1	8	54	6.8
21	Erik Swoope	9-7	219	24.3	21-36	.583	0-1	.000	5-12	.417	18	15	33	3.7	33	2	7	6	8	8	47	5.2
15	Rion Brown	7-0	91	13.0	5-25	.200	3-14	.214	10-12	.833	5	9	14	2.0	3	0	2	7	1	1	23	3.3
10	Raphael Akpejiori	9-2	107	11.9	9-18	.500	0-0	.000	10-16	.625	16	7	23	2.6	20	0	2	6	9	2	28	3.1
	Team										19	16	35					4				
	Total	9	1825		199-499	.399	70-197	.355	137-197	.695	103	209	312	34.7	157	5	103	100	38	54	605	67.2
	Opponents	9	1825		210-491	.428	55-169	.325	115-174	.661	105	220	325	36.1	178	5	104	118	39	41	590	65.6

	Games with Reggie Johnson - 11-7																					
					Total		3-Poir	nt	F-Thro	W		Rebou	inds									
##	Player	gp-gs	min	avg	fg-fga	fg%	3fg-fga	3fg%	ft-fta	ft%	off	def	tot	avg	pf	dq	а	to	blk	stl	pts	avg
35	Kenny Kadji	17-17	545	32.1	97-184	.527	20-46	.435	51-73	.699	39	72	111	6.5	40	2	12	28	29	6	265	15.6
01	Durand Scott	18-18	602	33.4	95-192	.495	11-37	.297	38-43	.884	33	64	97	5.4	43	4	55	36	1	23	239	13.3
42	Reggie Johnson	18-17	470	26.1	73-145	.503	3-7	.429	41-58	.707	43	83	126	7.0	58	1	26	29	18	11	190	10.6
03	Malcolm Grant	16-16	453	28.3	44-149	.295	29-103	.282	29-35	.829	2	33	35	2.2	17	0	37	31	0	13	146	9.1
15	Rion Brown	18-0	372	20.7	43-92	.467	24-56	.429	19-26	.731	16	30	46	2.6	31	0	12	11	0	8	129	7.2
04	Trey McKinney Jones	18-8	419	23.3	40-87	.460	22-55	.400	10-14	.714	10	44	54	3.0	34	0	25	24	2	12	112	6.2
05	DeQuan Jones	17-1	287	16.9	41-86	.477	2-7	.286	21-35	.600	23	40	63	3.7	27	0	3	14	8	9	105	6.2
00	Shane Larkin	18-12	469	26.1	30-97	.309	17-56	.304	31-35	.886	10	33	43	2.4	30	1	50	37	1	30	108	6.0
25	Garrius Adams	5-0	40	8.0	5-11	.455	4-9	.444	0-0	.000	1	4	5	1.0	3	0	3	2	0	0	14	2.8
10	Raphael Akpejiori	9-0	25	2.8	4-5	.800	0-0	.000	0-1	.000	2	2	4	0.4	5	0	0	0	1	1	8	0.9
21	Erik Swoope	10-1	38	3.8	1-7	.143	0-1	.000	3-4	.750	1	3	4	0.4	9	0	0	1	2	1	5	0.5
12	Justin Heller	5-0	2	0.4	0-1	.000	0-0	.000	0-0	.000	0	2	2	0.4	0	0	0	1	0	0	0	0.0
11	Ryan Quigtar	6-0	3	0.5	0-0	.000	0-0	.000	0-0	.000	0	0	0	0.0	0	0	0	0	0	0	0	0.0
	Team										26	26	52					7				
	Total	18	3725		473-1056	.448	132-377	.350	243-324	.750	206	436	642	35.7	297	8	223	221	62	114	1321	73.4
	Opponents	18	3725		438-1053	.416	117-348	.336	234-339	.690	221	406	627	34.8	287	9	241	224	61	131	1227	68.2

U	NIVERSITY OF	MIAN	ΛI							G	AM	E 2	9	vs.	Bost	tor	Co	lleg	e -	P	age	10
							Last	Five	Game	s 2-3												
					Total		3-Poir	nt	F-Thro	W		Rebou	ınds									
##	Player	gp-gs	min	avg	fg-fga	fg%	3fg-fga	3fg%	ft-fta	ft%	off	def	tot	avg	pf	dq	<u>a</u>	to	blk	stl	pts	avg
01	Durand Scott	5-5	157	31.4	28-55	.509	3-12	.250	15-19	.789	15	18	33	6.6	17	2	12	8	0	5	74	14.8
35	Kenny Kadji	5-5	168	33.6	25-58	.431	6-11	.545	13-22	.591	13	17	30	6.0	12	1	3	7	9	4	69	13.8
15	Rion Brown	5-0	113		15-35	.429	7-21	.333	7-9	.778	6	12	18	3.6	10	0	5 11	0	0	2	44	8.8
03	Malcolm Grant Trey McKinney Jones	5-5 5-0	109 109	21.8 21.8	12-40 14-26	.300	12-33 9-18	.364	4-4 1-5	1.000	3	10 11	11 14	2.2	10	0	3	10	0	3	40 38	8.0 7.6
04 42	Reggie Johnson	4-4		20.8	12-28	.429	1-2	.500	5-6	.833	12	17	29	7.3	11	0	4	5	3	1	30	7.5
05	DeQuan Jones	5-0	96	19.2	10-24	.417	0-2	.000	7-10	.700	5	11	16	3.2	8	0	4	4	3	2	27	5.4
00	Shane Larkin	5-5		22.4	5-24	.208	2-12	.167	11-13	.846	1	6	7	1.4	10	1	13	5	0	3	23	4.6
25	Garrius Adams	4-0	35	8.8	4-9	.444	3-7	.429	1-2	.500	1	2	3	0.8	1	0	1	1	0	1	12	3.0
10	Raphael Akpejiori	4-1	16	4.0	1-3	.333	0-0	.000	0-0	.000	4	2	6	1.5	2	0	0	0	2	1	2	0.5
11	Ryan Quigtar	1-0	1	1.0	0-0	.000	0-0	.000	0-0	.000	0	0	0	0.0	0	0	0	0	0	0	0	0.0
12	Justin Heller	1-0	0	0.0	0-1	.000	0-0	.000	0-0	.000	0	0	0	0.0	0	0	0	0	0	0	0	0.0
21	Erik Swoope	1-0	1	1.0	0-0	.000	0-0	.000	0-0	.000	0	0	0	0.0	1	0	0	1	0	0	0	0.0
	Team										11	9	20					2				
	Total	5	1000		126-303	.416	43-118	.364	64-90	.711	72	115	187	37.4	86	4	56	51	17	23	359	71.8
	Opponents	5	1000		124-288	.431	28-93	.301	67-98	.684	64	116	180	36.0	84	3	76	54	24	27	343	68.6
							Home	Gam	es Onl	v 12	_2											
										•	- J											
	D.				Total		3-Poir		F-Thro			Rebou										
##	Player	gp-gs	min	avg	fg-fga	fg%	3fg-fga	3fg%	ft-fta	ft%	off	def	tot	avg	pf	dq	a	to	blk	stl	pts	avg
01	Durand Scott	15-15	498	33.2		.460	12-32	.375	54-67	.806	23	60	83	5.5	30	2	55	26	5	18	204	13.6
35	Kenny Kadji	14-12		27.4		.504	6-18	.333	37-60	.617	32	51	83	5.9	33	2	8	18	30	12	173	12.4
03	Malcolm Grant	14-14 8-8		28.0 24.6	43-146 30-59	.295	31-103 3-4	.301	35-46 18-23	.761 .783	2 15	34 35	36 50	2.6 6.3	15 30	0	31 12	26 11	9	11	152 81	10.9 10.1
42	Reggie Johnson Shane Larkin	o-o 14-8		24.0	34-82	.415	3 -4 16-40	.750	38-39	.703	6	33	39	2.8	16	0	38	26	2	22	122	8.7
00 04	Trey McKinney Jones	15-6		25.3	46-96	.479	20-54	.400	15-19	.789	10	53	63	4.2	33	0	21	24	0	11	127	8.5
15	Rion Brown	13-0	269		30-73	.411	15-42	.357	19-25	.760	13	27	40	3.1	14	0	8	12	1	6	94	7.2
05	DeQuan Jones	9-1		17.2		.524	0-3	.000	9-19	.474	12	17	29	3.2	12	0	6	10	7	6	53	5.9
25	Garrius Adams	9-4	155	17.2	13-33	.394	10-25	.400	7-11	.636	6	18	24	2.7	11	1	8	11	1	5	43	4.8
21	Erik Swoope	12-4	171	14.3	16-32	.500	0-2	.000	8-16	.500	16	12	28	2.3	28	1	4	4	7	7	40	3.3
10	Raphael Akpejiori	12-3	96	8.0	10-17	.588	0-0	.000	7-13	.538	13	5	18	1.5	20	0	1	3	10	1	27	2.3
12	Justin Heller	3-0	2	0.7	0-1	.000	0-0	.000	0-0	.000	0	2	2	0.7	0	0	0	1	0	0	0	0.0
11	Ryan Quigtar	4-0	3		0-0	.000	0-0	.000	0-0	.000	0	0	0	0.0	0	0	0	0	0	0	0	0.0
	Team										26	23	49					10				
	Total	15	3050		378-860	.440	113-323	.350	247-338	.731	174	370	544	36.3	242	7	192	182	72	105	1116	74.4
	Opponents	15	3050		357-872	.409	93-290	.321	186-276	.674	189	340	529	35.3	294	13	189	213	57	101	993	66.2
					Road (iam	es Only	4-8	(Neu	traLı	10t i	nclu	ided)								
					Total		3-Poir		F-Thro			Rebou		,								
##	Player	gp-gs	min	avg	fg-fga	fg%	3fg-fga	3fg%	ft-fta	ft%	off	def	tot	avg	pf	dq	а	to	blk	stl	pts	avg
35	Kenny Kadji	12-11		29.1		.529	16-32	.500	26-40	.650	21	49	70	5.8	29	2	10	25	15	1	152	12.7
03	Malcolm Grant	11-11			47-124	.379		.324	15-15	1.000	1	21	22		14	0	16	14	0	7	133	12.1
01	Durand Scott	12-12			51-128	.398	3-21	.143	36-46	.783	24	41	65	5.4	32	2	33	21	0	11	141	11.8
42	Reggie Johnson	9-9			39-80	.488	0-3	.000	16-25	.640	26	41	67	7.4	25	0	9	16	4	4	94	10.4
05	DeQuan Jones	9-0		17.7		.447	2-4	.500	14-19	.737	12	26	38	4.2	16	0	0	5	2	3	58	6.4
25	Garrius Adams	5-2		18.6	9-21	.429	5-13	.385	3-7	.429	3	9	12		6	0	4	2	0	4	26	5.2
00	Shane Larkin	12-7		25.3	19-72	.264	11-40	.275	13-18	.722	8	16	24	2.0	25	1	28	24	0	19	62	5.2
04	Trey McKinney Jones	12-5		22.5		.375	13-37	.351	3-6	.500	7	31	38	3.2	27	1	15	13	1	7	58	4.8
15	Rion Brown	12-0		15.0	16-43	.372	10-27	.370	10-12	.833	8	14	22	1.8	18	0	6	5	0	4	52	4.3
21	Erik Swoope	6-3	76	12.7	5-9	.556	0-0	.000	0-0	.000	3	5	8	1.3	13	1	3	3	2	1	10	1.7
10	Raphael Akpejiori	7-0	43	6.1	3-8	.375	0-0	.000	3-4	.750	8	5	13	1.9	7	0	1	3	1	2	9	1.3
12	Justin Heller	2-0	0	0.0	0-0	.000	0-0	.000	0-0	.000	0	0	0	0.0	0	0	0	0	0	0	0	0.0
11	Ryan Quigtar	2-0	0	0.0	0-0	.000	0-0	.000	0-0	.000	0	0	0	0.0	0	0	0	0	0	0	0	0.0
	Team										18	20	38					3				
	Total	12	2450		286-692		84-251		139-192	.724	139	278		34.8	212	7	125	134	25		795	66.2
	Opponents	12	2450		283-660	.429	69-221	.312	161-239	.674	133	290	423	35.2	182	2	148	131	45	66	796	66.3



HEAD COACH JIM LARRANAGA

Hometown: Bronx, N.Y. | Head Coach: American International, 1977-79 | Bowling Green, 1986-97 | George Mason, 1997-2011 | Miami, 2011-present

LARRANAGA'S CAREER

Head Coach

2011-pres. University of Miami 1997-2011 George Mason University 1986-97 **Bowling Green State University** 1977-79 American International College

Assistant

1979-86 University of Virginia 1971-76 **Davidson College**

Player / Coach

Geronemo Basketball Club (Belgium) 1977

EDUCATION

Providence College, 1971 B.A. Economics Archbishop Malloy High School, 1967

NCAA APPEARANCES

2011 - George Mason

2008 - George Mason

2006 - George Mason (Final Four)

2001 - George Mason

1999 - George Mason

NIT APPEARANCES

2009 - George Mason

2004 - George Mason

2002 - George Mason

1997 - Bowling Green 1991 - Bowling Green

1990 - Bowling Green

PLAYING CAREER

Geronemo Basketball Club (Belgium) 1976-77 Providence College, 1967-71 Archbishop Molloy, 1963-67

MISCELLANEOUS

Clair Bee Coach of the Year, 2006 CAA Coach of the Year, 2011 CAA Coach of the Year, 1999

PERSONAL

Hometown: Bronx, N.Y. Born: Oct. 2, 1949 Wife: Liz Sons: Jay and Jon

Jim Larranaga was named the 12th head coach of the University of Miami men's basketball program on April 22, 2011.

Larranaga comes to Miami after serving as the head coach at George Mason for 14 seasons. He guided the program to five NCAA Tournament appearances (2011, 2008, 2006, 2001, 1999) – including an unprecedented run to the 2006 Final Four that captured the nation's attention, defeating Michigan State, North Carolina, Wichita State and Connecticut along the way. Following that run, he was selected the 2006 Clair Bee Coach of the Year.

Larranaga built the Patriots' program into a perennial contender in the highly-regarded Colonial Athletic Association, winning more games than any other coach in program and conference history (273) en route to three conference titles (2008, 2001, 1999).

A two-time CAA Coach of the Year honoree, Larranaga earned the accolade in 2011, leading the Patriots to a 27-7 overall record and 16-2 conference mark en route to the CAA regular-season title and their fifth NCAA Tournament appearance under his leadership. Seeded a program-best eighth in the NCAA Tournament, George Mason rallied from a double-digit deficit to defeat ninth-seeded Villanova, 61-57, before falling to overall No. 1 seed Ohio State in the third round.

Larranaga's teams are known for their offensive efficiency and a frenetic defense dubbed the "Scramble." Last season, his Patriots – who were ranked 24th in the final RPI – finished the season 11th in the nation in three-point field goal percentage (39.5), 18th in scoring margin (10.3), 22nd in turnovers (11.1), 26th in assist-to-turnover ratio (1.28) and 37th in scoring defense (62.5). During its 16-game win streak — which catapulted Mason to No. 25 in the ESPN/USA Today Coaches Poll on Feb. 28 — all but four victories came by a double-digit margin. That streak included the 71-51 win at VCU on Feb. 15, with Mason holding the Rams to a season-low offensive output.

He became Mason's all-time leader in men's basketball victories with his 131st win on January 22, 2005, with a 77-58 decision at James Madison. He became the CAA's all-time leader in wins on February 4, 2006, when the Patriots defeated UNC Wilmington. His Mason teams went 182-89 in CAA play.

In 2006, Larranaga became the first coach at a mid-major school to take his team to the Final Four in 27 years and earned an at-large berth for a CAA team for the first time in 20 years. Along the way, he led Mason to a school record in wins, the program's first-ever national ranking, George Mason's first-ever appearance in the Top 10 and the school's first wins over Top 10 teams.

The Patriots finished the year with a 27-8 record and a No. 8 ranking in the final USA Today/ESPN Coaches Poll. Earlier that season, Mason cracked the polls at No. 25, but NCAA tournament wins over Michigan State, No. 10 North Carolina, Wichita State and No. 2 Connecticut vaulted Mason up the poll, and into the national conscience, making Larranaga a household name.

The remarkable run at George Mason began just two years into Larranaga's tenure. After going 9-18 in his first year with the Patriots in 1997-98, Larranaga guided the 1999 Patriots' squad to a 19-11 overall record and a 13-3 CAA mark. That season, he earned his first Coach of the Year accolades in the CAA and NABC District 4 after making a 10-game improvement and leading the program to its first-ever conference regular season championship, its second CAA Tournament title and first NCAA Tournament appearance since 1989.

> 2000, tying for first place in the CAA at 12-4 and earning the top seed in the conference tournament. In 2000-01, the Patriots finished 18-12 overall and 11-5 in the CAA, good for a tie for second place, and they won the CAA Tournament title and advanced to the NCAA Tournament for the second time in three years. The Patriots produced another solid campaign with a 19-10 overall record (13-5 in the CAA) and a NIT berth in 2001-02. Mason's 2002-03 roster was hampered by injuries, but managed to pull together a 16-12

The Patriots followed that with

another 19-11 overall mark in 1999-

In 2003-04, Larranaga led the Patriots to a 7-2 non-conference record and to a school-record 23-win season. as Mason finished 23-10 on the year, its first 20-or-more win campaign in 14 years. Gaining an NIT berth (the

record (11-7 in the CAA), and a fourth-

place CAA finish.

LARRANAGA'S CAREER RECORDS													
School	Years	Overall	Conference										
American Internation	onal1977-1979	27-26	none										
Bowling Green	1986-1997	170-144	101-85										
George Mason	1997-2011	273-164	165-79										
Miami	2011-pres.	17-11	8-7										
Overall		487-345	273-171										

Patriots fourth postseason appearance in six years), Larranaga led Mason to two consecutive postseason victories for the first time in school history, and in the process, earned his first postseason.

Under Larranaga, the Patriots won three CAA titles, including the 2008 championship when Mason went 23-11. The Patriots have appeared in the postseason each of the past four seasons for the first time in Mason history, advancing to the NCAA Tournament in 2008, the NIT in 2009, the Collegelnsider.com Postseason Tournament in 2010 and back to the NCAA Tourna-

With 28 years of head coaching experience, the native of Bronx, N.Y., previously served as the head coach at Bowling Green for 11 seasons (1986-1997) and at Division II American International for two seasons (1977-79).

At Bowling Green, he made an immediate impact in his first season. In 1986-87, the Falcons were the nation's most improved team under a firstyear head coach that took over a program with a losing record, posting a 15-14 record for an eight-game improvement over the previous season. Larranaga went on to record a 170-144 mark in 11 years at Bowling Green, earning the 1997 Mid-American Conference Coach of the Year honors after leading Bowling Green to a 22-10 record, a conference regular season cochampionship and a berth in the National Invitation Tournament. The 22 victories were the most by a Bowling Green team in 47 years and the 13 conference wins were the second-highest total in Falcon history.

Larranaga's 170 victories at Bowling Green ranked second all-time on the Falcons' coaching list and he was only the second coach in the program to record consecutive postseason appearances. Larranaga led his squad to NIT berths in 1990 (18-11) and again in 1991 (17-13), the first time the Falcons enjoyed back-to-back postseason appearances since the early '60s. Bowling Green won better than 61 percent of its games in Larranaga's last four years, recording a 70-44 mark during that stretch. The Falcons finished fourth or better in the MAC in five of Larranaga's 11 seasons and he is among the winningest coaches in MAC history.

Larranaga received his first head coaching position in 1977 when he was named to the post at American International, a Division II program in Springfield, Mass. Taking over a team that had suffered through five consecutive losing seasons prior to his arrival, Larranaga turned AIC into a winning program in his first year and compiled a 28-25 mark in two seasons.

A 1971 graduate of Providence College with a degree in economics, Lar-

ranaga was a four-year letterman for the Friars. As the team captain in his senior season, he led Providence to a 20-8 record and an NIT appearance. He graduated as the school's fifth all-time leading scorer with 1,258 points and was selected in the sixth round of the draft by the Detroit Pistons of the National Basketball Association. He was the team's top scorer as a sophomore and junior and was named New England's Division I Sophomore of the Year in 1969. He was inducted into the Providence College Hall of Fame in 1991.

His first coaching opportunity came at Davidson College, where he served as an assistant coach to Terry Holland. Davidson captured three Southern Conference regular-season championships and an NIT berth in his five years there, and he compiled a 47-12 record doubling as the freshman team coach. In 1976, he left Davidson and spent one season as player-coach for the Geronemo Basketball Club in Belgium.

After his two-year stint at American International, Larranaga was reunited with Holland at the University of Virginia in April 1979. An assistant coach under Holland for seven seasons from 1979-86, he helped the Cavaliers reach the NCAA Final Four on two occasions (1981, 1984), finish in the top five of the AP and UPI polls and average more than 24 victories per season. The Cavaliers were 169-62, won three regular-season Atlantic Coast Conference championships and made four NCAA Tournament appearances. Virginia also made a pair of NIT appearances, winning the NIT Championship in 1980. Larranaga was on the staff during the careers of three-time National Player of the Year Ralph Sampson and NBA first-round draft choice

Larranaga, 62, and his wife, Liz, have two sons – Jay, who played for his father at Bowling Green and is the head coach of the NBDL's Erie Bayhawks, and Jon, who was a member of his father's George Mason teams from 1999-2003 - and four grandchildren.

COACH JIM LARRANAGA AT A GLANCE

2006 Clair Bee Coach of the Year 2001 CAA Coach of the Year 1999 CAA Coach of the Year 1997 MAC Coach of the Year Six 20-win seasons

Five NCAA Tournament appearances 2011, 2008, 2006, 2001, 1999 Six postseason NIT appearances 2009, 2004, 2002, 1997, 1991, 1990

28 All-Colonial Athletic Conference selections
Coached George Evans, who was a three-time CAA Player of the Year, the CAA
Rookie of the Year, a three-time CAA Defensive Player of the Year and on
the CAA All-Defensive Team three times.
Two AP All-America (honorable mention) players

Nine CAA All-Defensive Team selections Eight CAA All-Rookie Team selections

Three Dean Ehlers Award winners - given to the CAA player who best meets the criteria of academic achievement, leadership and community service.

12 All-MAC Conference selections Coached Antonio Daniels - MAC Player of the Year and MAC Freshman of the Year Two MAC Freshman of the Year selections

Four MAC All-Freshman Team selections



Assistant coaches Michael Huger, Eric Konkol and Chris Caputo have aided Coach Larranaga for a combined 26 seasons.

Michael Huger

Defensive Coordinator

Michael Huger enters his first season at the University of Miami and his fifth season as an assistant coach for head coach Jim Larranaga assisting in all aspects of the program. He brings six seasons of collegiate coaching experience and nearly a dozen years of professional basketball experience to Coral Gables.

In four seasons at George Mason, Huger helped lead the Patriots to the postseason every year, including NCAA berths in 2008 and 2011. In 2011, the team defeated Villanova to advance to the third round of the NCAA Tournament, earned a regular-season CAA title and posted a school-record tying 27 wins. In 2009, he helped Mason to an NIT bid and its second-straight 20-win season. In 2008, Huger helped the Patriots to their second-highest win total in school history as they beat nationally-ranked Kansas State and won the CAA title for the first time since 2001.

Huger began his coaching career at Longwood University (Va.) under Mike Gillian, a former Mason assistant coach under Larranaga, where he spent two seasons.

Before joining the coaching ranks, Huger played professional basketball in Europe, spending two years in Holland (1994-96) and nine in Belgium (1996-2005). He was selected Dutch League MVP in 1996 after averaging 25.3 points and 5.8 assists, and went on to earn First Team All-Belgium honors in 2000 and 2004 after leading his clubs to Belgium Cup championships in both seasons.

A native of New York City, Huger is a 1994 graduate of Bowling Green State University with a bachelor's degree in education. There he played for Larranaga from 1989-93, helping the Falcons to a pair of NIT appearances. He earned Mid-American Conference honors in his final two seasons, and was a Naismith Award nominee and the runner-up for conference player of the year as a senior. As a prep player, he helped lead Stevenson High School (Bronx) to back-to-back PSAL City Championships in 1988 and 1989.

Huger and his wife, Tonya, have a son, Michael Anthony II.

Eric Konkol

Offensive Coordinator

Eric Konkol enters his first season at the University of Miami and eighth as a member of head coach Jim Larranaga's staff. He assists in all aspects of the program including recruiting, practices, individual player workouts and game preparation.

Konkol previously worked with Larranaga at George Mason from 2002–03 through 2004–05 and 2007–08 through last season, helping to develop 12 All-CAA selections, five CAA All-Rookie honorees and 16 professional players. In the interim, he spent two years coaching at national power Hopkins High School in Minnesota under Ken Novak, Jr. - who was named 2011 ESPN RISE National Boy's Basketball Coach of the Year - and had a short stint on the coaching staff at North Dakota State.

He served as Mason's scouting director from 2002-05 and helped recruit the top non-BCS recruiting class in 2009 according to ESPN.com. Additionally, he monitored the academic progress of the men's basketball student-athletes, graduating 20-of-22 student-athletes who completed their eligibility - with two more students graduating in May 2011. In both 2009 and 2010, the program was recognized by the NCAA with an Academic Progress Rate in the nation's top 10 percent.

Konkol previously worked on Buzz Peterson's staff as a student assistant for NIT champion Tulsa in 2000-01 and as a graduate administrative assistant at Tennessee in 2001-02, earning a master's degree in sport management.

A native of Amherst, Wis., Konkol is a 2000 graduate of the University of Wisconsin at Eau Claire with a bachelor's degree in kinesiology, with an emphasis in exercise management. He played three seasons of basketball for the Division III program - advancing to the national championship game in 2000. He received the team's inspiration award after his junior and senior seasons with the Blugolds, and was an honorary captain as a senior.

He spent his first two years, including one redshirt season, at the University of Wisconsin at Platteville playing for current Wisconsin head coach Bo Ryan. A 1995 graduate of Amherst High School, he was a three-sport athlete (basketball, baseball and cross country) and closed his prep career as the school's all-time leading scorer with 1,871 points.

Konkol and his wife Meagan, have two sons, Ethan and Ryan.

Chris Caputo

Scout Team Coordinator

Chris Caputo enters his first season with the Hurricanes and his 10th season on head coach Jim Larranaga's staff. Entering his seventh season as an assistant coach, his primary responsibilities include recruiting and scouting the opposition.

Caputo played a major role in George Mason's run to the Final Four in 2006, putting together scouting reports to prepare the Patriots as they played nationally-ranked teams and future NBA players in nearly every round.

He has also helped lead the Patriots to the postseason for a Mason-record four-straight seasons, including NCAA berths in 2008 and 2011. In 2011, the team defeated Villanova to advance to the third round of the NCAA Tournament, earned a regular-season CAA title and posted a school-record tying 27 wins. In 2009, he helped Mason to an NIT bid and its second-straight 20-win season. In 2008, Caputo helped the Patriots to their second-highest win total in school history as they beat nationally-ranked Kansas State and won the CAA title for the first time since 2001.

As an assistant at Mason, Hoopscoop.com named him one of the Top 25 non-BCS assistant coaches in the nation. In 2010, Caputo attended the Villa 7 Consortium, an educational symposium and networking opportunity for some of the nation's top assistants. In 2011 alone, 19 alumni of Villa 7 have been hired as head coaches.

Prior to becoming an assistant coach, Caputo worked on Larranaga's staff as the video coordinator, coordinated the staff recruiting database and mailing system, as well as serving in other administrative capacities.

A native of Elmhurst, N.Y., Caputo is a 2002 graduate of Westfield (Mass.) State College with a degree in finance and economics. He was a four-year letterwinner as a point guard for the Division III Owls, and served as captain and earned the team's Outstanding Contributor Award as a senior. A 1998 graduate of Archbishop Molloy High School - Larranaga's alma mater, he too played for legendary head coach Jack Curran.

Caputo and his wife Julie married in May.

THE LAST TIME A	\
Player Scored 30 Po	oints
Miami	Kenny Kadji (30), UNC Greensboro, 1/2/12
Opponent	Terrell Stoglin (33), Maryland, 2/1/12
Player Scored 35 Po	
Miami	Jack McClinton (35) vs. North Carolina, 3/15/09
Opponent	Sean Singletary (41), Virginia, 3/1/08
Player Scored 40 Po	
Miami	Darius Rice (43) vs. Connecticut, 1/20/03
Opponent	Sean Singletary (41), Virginia, 3/1/08
Two Players Scored	
Miami	Malcolm Grant (23), Reggie Johnson (20) at NC State, 1/23/11
Opponent Three Players Score	Omari Grier (27), Raymond Taylor (20) FAU, 12/17/11
•	
Miami Opponent	Dwayne Colins (23), Brian Asbury (21), Jack McClinton (20) vs. Virginia Tech, 1/25/09 Travis Mays (40), Alvin Heggs (22), Lance Blanks (21), Texas, 2/22/89
	l in Double Figures
Miami	Durand Scott (24), Malcolm Grant (14), Trey McKinney Jones (13), Reggie Johnson (13), Shane Larkin (12) vs.Maryland, 2/1/12
Opponent	Jon Scheyer (27), DeMarcus Nelson (19), Kyle Singler (12), Greg Paulus (12), Lance Thomas (10) Duke, 2/20/08
Six Players Scored	
Miami	Durand Scott (17), Rion Brown (15), Reggie Johnson (11), Shane Larkin (11), Trey McKinney Jones (11), DeQuan Jones (11) vs. Appalachian State, 12/30/11
Player Grabbed 15	
Miami	Reggie Johnson (20) vs. Florida Atlantic, 3/16/11
Opponent	Gani Lawal (18), Georgia Tech, 2/10/10
Two Players Grabb	
Miami	Dwayne Collins (14) and Reggie Johnson (10) vs. Florida Atlantic, 12/19/09
Opponent	Marcus Ginyard (12), John Henson (12), North Carolina, 3/2/10
Three Players Grab	
Miami	Mark Richardson (11), Eric Brown (10), Joe Wylie (10) vs. FIU, 3/6/89
Opponent	Matt Harpring (12), Dion Glover (10), Michael Maddox (10), Georgia Tech, 12/2/7/97
Player Had 10 Assis	
Miami	Durand Scott (10) vs. North Carolina Central, 11/14/09
Opponent	Kendall Marshall (10), North Carolina, 3/11/11
Player Had 10 Bloc	ks
Miami	Anthony King (10) vs. Florida Atlantic, 11/29/04
Opponent	Jarvis Varnado (10), Mississippi State, 12/13/07
Player Had a Doub	
Miami	Durand Scott (10 pts, 11 reb), at NC State, 2/29/12
Opponent	CJ Leslie (21 pts, 11 rebs), at NC State, 2/29/12
Player Had a Triple	
	Anthony King (11 pts, 10 reb, 13 blks) vs. Florida Atlantic, 11/29/04
Opponent	Brendan Haywood (18 pts, 14 reb, 10 blks), North Carolina, 12/4/00
Two Players Had Do	
Miami	Brian Asbury (16 pts, 15 reb), Dwayne Collins (10 pts, 15 reb) at Georgia Tech, 3/4/09
Opponent 100 P	Hasheem Thabeet (19 pts, 14 reb), A.J. Price (13 pts, 11 reb), Connecticut, 11/23/08
Team Scored 100 P	
Miami	108 vs. Nova Southeastern, 11/16/09
Opponent Team Scored 50 Po	105, North Carolina, 1/31/07
Miami	
Opponent	54, (2nd half) Florida State, 2/26/12 51 (2nd half), UCF, 12/18/10
Team Shot 50 Perce	
Miami	.500 (16-32) / .556 (15-27) vs. UNC Greensboro, 1/2/12
Opponent	.500 (16-32)/.500 (13-27) vs. tive dieensboio, 1/2/12 .500 (16-32)/.500 (12-24), Duke, 2/13/11
Team Shot 60 Perce	
Miami	.609 (14-23), second half, vs. Appalachian State, 12/30/11 .706 (12-17), second half vs. FAU, 12/17/11
Opponent	.600 (15-25), second half, at NC State, 2/29/12
Team Shot 60 Perce	
Miami	

Miami .620 (31-50), vs. FAU, 12/17/11 Opponent .622 (23-37), Clemson, 12/21/08

Team Shot Less Than 30 Percent in a Game

Miami .292 (14-48) at Rutgers, 11/21/10 Opponent .274 (17-62), Georgia Tech, 2/3/11

GAME 29 vs. Boston College - Page 14

Florida Southern vs. Miami **Exhibition** 11-03-11 at BankUnited Center

Fla. Southern								rebounds									
## Player	fq	fga	fq	fga	ft	fta	of	de	tot	pf	tp	a	to	b	s	min	
23 PUTMAN, Garrett f	3	6	0	0	2	2	3	4	7	3	8	2	2	0	1	27	
40 BAILEY, Brett f	5	7	0	0	0	0	1	1	2	3	10	2	1	0	3	21	
00 CAPERS, Kevin o	2	7	0	1	9	12	0	2	2	5	13	3	3	1	0	24	
	3	9	2	7	5	5	2	7	9	3	13	1	1	1	0	31	
21 EVANS, Seth	2	13	2	9	0	0	1	0	1	4	6	4	4	0	1	32	
01 VINES, Cameron	7	11	2	4	3	7	0	4	4	1	19	1	3	0	1	20	
11 HUBBLE, Jay	0	0	0	0	0	0	0	0	0	1	0	0	0	0	0	1	
14 KELLY, Tyler	1	1	1	1	0	0	1	0	1	4	3	0	3	0	0	13	
32 HAWKIŃS, Andre	1	1	0	0	0	0	1	0	1	4	2	0	1	0	0	9	
33 TAZIOLI, Kyle	1	5	0	1	0	0	0	3	3	0	2	0	0	1	0	13	
34 BURTON, Michael	0	0	0	0	0	0	0	0	0	0	0	0	0	0	0	0+	
44 GARDNER, Jon	1	1	0	0	0	0	0	0	0	1	2	0	0	1	0	9	
TEAM							4		4								
Totals	26	61	7	23	19	26	13	21	34	29	78	13	18	4	6	200	

TOTAL FG% 1st Half: 13-35 37.1% 2nd Half: 13-26 50.0% 3-Pt. FG% 1st Half: 3-14 21.4% 2nd Half: 4-9 44.4% FThrow% 1st Half: 9-10 90.0% 2nd Half: 10-16 62.5% Game: 30.4%

M	iami	to	t	3-	pt			re	bou	ınds	,						
	# Player	fq	fga	fq	fga	ft	fta	of	de	tot	pf	tp	a	to	b	s	<u>min</u>
) Raphael Akpejiori			0	0	0	0	2	0	2	Ò	2	0	3	0	0	14
2	I Erik Swoope	f 2	3	0	0	0	0	1	1	2	5	4	0	2	0	3	26
0	Durand Scott	q 7	10	0	1	9	11	1	6	7	2	23	3	2	0	1	35
0	Malcolm Grant	g 8	12	2	4	8	10	0	1	1	2	26	3	3	0	1	31
2.	Garrius Adams	q 3	6	3	6	0	0	0	7	7	3	9	3	1	0	0	24
04	1 Trey McKinney Jon	es 4	10	0	4	3	4	1	5	6	3	11	1	2	0	1	35
1	l Ryán Quigtaŕ	0	0	0	0	0	0	0	0	0	0	0	0	0	0	0	0+
1.	2 Jústin Heller	0	0	0	0	0	0	0	0	0	0	0	0	0	0	0	0+
1.	Rion Brown	3	8	0	4	7	12	1	3	4	5	13	0	3	1	4	35
	TEAM							1	1	2				1			
	Totals	28	53	5	19	27	37	7	24	31	20	88	10	17	1	10	200

TOTAL FG% 1st Half: 11-28 39.3% 2nd Half: 17-25 68.0% 3-Pt. FG% 1st Half: 2-11 18.2% 2nd Half: 3-8 37.5% FThrow% 1st Half: 9-13 69.2% 2nd Half: 18-24 75.0% Game: 52.8% Game: 26.3% Game: 73.0%

Score by Periods	1st	2nd	Total
Florida Southern	38	40	78
Miami	33	55	88

Midmi Officials: J.B. Caldwell, Sean Corbin, Frank Raposo Points in the paint-FSM 22,UM 36. Points off turnovers-FSM 22,UM 28. 2nd chance points-FSM 12,UM 6. Fast break points-FSM 6,UM 4. Bench points-FSM 28,UM 24. Score tied-6 times. Lead changed-8 times. Last FG-FSM 2nd-00:57, UM 2nd-01:12. Largest lead-FSM by 10 2nd-11:13, UM by 12 2nd-01:12.

Tennessee Tech 58 vs. Miami 69 at BankUnited Center

tot 3-pt

Tennessee Tech 0-1

##	Player	fq	fga	fq	fga	ft	fta	of	de	tot	pf	tp	a	to	b	s	min
	INAMETI, Bassey f		3	0	0	4	6	1	2	3	5	4	0	4	3	0	20
00	MCMORROW, Liam c	0	2	0	0	1	2	1	3	4	5	1	0	1	2	0	18
02	SWANSEY, Zac g	7	11	5	8	0	1	0	1	1	2	19	3	3	0	1	39
25	DILLARD, Jud g	0	3	0	0	3	4	2	4	6	2	3	1	3	0	0	34
	BAILEY, Zach g	4	10	1	3	2	2	0	3	3	3	11	2	0	0	2	31
	MCKAY, Javon	1	1	0	0	0	0	0	2	2	1	2	0	0	0	2	6
	DUNN, Chase	2	2	1	1	0	0	1	1	2	2	5	0	1	0	0	15
	OGBE, Dennis	0	0	0	0	0	0	0	0	0	1	0	1	0	0	0	4
55	MURPHY, Kevin	5	15	1	5	2	4	0	3	3	1	13	0	3	0	0	33
	TEAM								2	2							
	Totals	19	47	8	17	12	19	5	21	26	22	58	7	15	5	5	200

TOTAL FG% 1st Half: 11-26 42.3% 2nd Half: 8-21 38.1% 3-Pt. FG% 1st Half: 6-10 60.0% 2nd Half: 2-7 28.6% FThrow% 1st Half: 4-6 66.7% 2nd Half: 8-13 61.5% Game: 40 4% Game: 47.1% Game: 63.2%

Miami 1-0		3-pt rebounds a fg fga ft fta of de tot pf t															
## Player		fq	fga	fg	fga	ft	fta	of	de	tot	pf	tp	a	to	b	S	min
21 Erik Swoope	f	5	8	0	1	1	2	3	3	6	3	11	1	1	1	3	30
35 Kenny Kadji	c	0	3	0	0	0	1	1	4	5	2	0	1	2	0	0	19
01 Durand Scott	q	3	12	2	5	7	8	1	5	6	0		5	1	0	1	36
03 Malcolm Grant	ğ	4	11	2	7	4	5	0	4	4	3	14	2	5	0	0	36
25 Garrius Adams	q	1	5	0	2	1	2	2	6	8	5	3	0	1	0	1	26
04 Trey McKinney Jor				2	3	2	2	0	4	4	2	12	0	2	0	1	24
10 Raphael Akpejior	ri	3	3	0	0	1	1	3	0	3	1	7	0	0	2	1	12
15 Rion Brown		1	6	1	4	4	4	1	2	3	2	7	1	2	0	0	17
TEAM								3		3							
Totals	2	1	54	7	22	20	25	14	28	42	18	69	10	14	3	7	200

TOTAL FG% 1st Half: 11-29 37.9% 2nd Half: 10-25 40.0% 3-Pt. FG% 1st Half: 3-10 30.0% 2nd Half: 4-12 33.3% FThrow% 1st Half: 2-5 40.0% 2nd Half: 18-20 90.0% Game: 31.8%

Score by Periods	1st	2nd	Total
Tennessee Tech	32	26	58
Miami	27	42	69

Officials: Karl Hess, Tony Dawkins, Tim Ebersole Technical fouls: Tennessee Tech-None. Miami-None. Attendance: 3,600 Attendance: 3,600
Points in the paint-TTU 17,UM 24. Points off turnovers-TTU 13,UM 21.
2nd chance points-TTU 3,UM 13. Fast break points-TTU 9,UM 0.
Bench points-TTU 20,UM 26. Score tied-1 time. Lead changed-2 times.
Last FG-TTU 2nd-02:07, UM 2nd-00:36.
Largest lead-TTU by 9 2nd-11:49, UM by 11 2nd-00:15.

Rutgers 57 vs. Miami 72 11-13-11 at BankUnited Center

Ru	tgers 1-1	to	t	3-	pt			re	bou	nds							
##	Player	fq	fga	fq	fga	ft	fta	of	de	tot	pf	tp	a	to	b	s	mir
21	JOHNSON, Austinf	1	4	0	0	0	0	2	2	4	3	2	0	1	0	1	17
55	BIRUTA, Gilvydas f	4	9	0	0	0	4	7	4	11	3	8	3	1	0	0	3
	MACK, Myles q	3	9	2	6	0	0	0	2	2	1	8	2	2	0	0	1
05	CARTÉR, Éli g	4	14	2	7	0	0	0	0	0	0	10	1	3	0	0	2
11	MILLER, Dane g	3	9	1	2	0	2	4	3	7	2	7	0	1	1	0	3
01	SEAGEARS, Jerome	1	7	0	4	0	0	2	0	2	3	2	1	3	0	0	2.
02	CARROLL, Austin	4	4	3	3	0	0	0	1	1	1	11	3	0	0	0	1
10	POOLE, Mike	2	5	1	1	0	0	0	1	1	3	5	1	3	1	1	1
15	RANDALL, Derrick	0	0	0	0	0	0	0	0	0	0	0	0	0	0	0	
24	KONE, Malick	2	4	0	0	0	0	2	2	4	1	4	1	0	0	1	1
	TEAM							5	2	7							
	Totals	24	65	9	23	0	6	22	17	39	17	57	12	14	2	3	20

TOTAL FG% 1st Half: 11-28 39.3% 2nd Half: 13-37 35.1% Game: 36.9% 1st Half: 3-11 27.3% 2nd Half: 6-12 50.0% 1st Half: 0-4 0.0% 2nd Half: 0-2 0.0% Game: 39.1%

Miami 2-0 tot			t	3-pt					bou	ınds							
## Player		fg	fga	fg	fga	ft	fta	of	de	tot	pf	tp	a	to	b	s	min
21 Erik Swoope	f	2	2	0	0	2	4	3	5	8	3	6	1	0	2	3	33
35 Kenny Kadji	C	6	11	0	1	1	4	2	3	5	2	13	1	1	2	3	30
01 Durand Scott	q	7	12	2	3	3	4	2	3	5	0	19	4	0	2	0	33
03 Malcolm Grant	q	5	14	4	11	5	6	1	1	2	1	19	2	0	0	0	27
25 Garrius Adams	g	3	5	3	5	0	1	1	2	3	1	9	2	3	1	0	24
00 Shane Larkin	-	1	1	1	1	0	0	0	1	1	0	3	1	3	0	1	22
04 Trey McKinney Jon				0	0	0	0	0	2	2	0	0	0	0	0	0	16
10 Raphael Akpejior	i	1	2	0	0	1	2	0	1	1	3	3	1	0	0	0	7
15 Rion Brown		0	4	0	2	0	0	2	2	4	1	0	1	1	0	0	8
TEAM								2	1	3				2			
Totals		25	51	10	23	12	221	13	21	34	11	72	13	10	7	7	200

TOTAL FG% 1st Half: 14-25 56.0% 2nd Half: 11-26 42.3% 3-Pt. FG% 1st Half: 7-13 53.8% 2nd Half: 3-10 30.0% Game: 43.5% F Throw % 1st Half: 0-2 0.0% 2nd Half: 12-19 63.2%

1st	2nd	Tota
25	32	57
35	37	72
	25	25 32

Officials: Bryan Kersey, Roger Ayers, Brian O'Connell Technical fouls: Rutgers-None. Miami-None. Attendance: 3,180

Points in the paint-RUTGERS 16.UM 26. Points off turnovers-RUTGERS 4.UM 22. And chance points-RUTGERS 13, UM 15. Fast break points-RUTGERS 3, UM 8. Bench points-RUTGERS 22,UM 6. Score tied-1 time. Lead changed-0 times. Last FG-RUTGERS 2nd-00:34, UM 2nd-00:42.

Largest lead-RUTGERS None, UM by 19 2nd-15:18

North Florida 62 vs. Miami 75 Game 3 at BankUnited Center

UN	r 1-3	το	τ	3-	pτ			rei	DOU	nas	,						
	Player			fg	fga	ft	fta	of	de	tot	pf	tp	a	to	b	s	min
04	WILSON, Will *	0	0	0	0	0	0	0	2	2	1	0	3	3	0	0	25
	McROY, Charles *	0	1	0	1	0	0	0	1	1	0	0	1	0	1	0	13
15	GRANBERRY, Jerron*	4	8	4	7	0	0	0	0	0	1	12	0	1	0	0	19
21	DIAZ, Andy *	5	11	0	1	3	4	5	4	9	4	13	1	5	0	1	26
24	JEUNE, David *	1	2	0	0	0	0	1	2	3	5	2	0	2	0	0	17
	WALLACE, Travis	7	14	0	1	2	2	6	1	7	0	16	0	1	1	0	21
03	SMITH, Parker	3	11	3	8	0	0	1	0	1	1	9	2	0	0	0	24
	WILLIAMS, Jimmy	0	3	0	1	0	2	0	0	0	5	0	4	1	0	2	23
22	SAUEY, Matt	1	1	0	0	1	3	0	5	5	1	3	1	0	0	0	17
25	LANDERS, Fred	2	6	1	2	2	3	1	2	3	2	7	2	0	0	0	15
	Team							4	2	6							
	Totals	23	57	8	21	8	14	18	19	37	20	62	14	13	2	3	200

TOTAL FG% 1st Half: 9-23 39.1% 2nd Half: 14-34 41.2% Game: 40 4% 3-Pt. FG% 1st Half: 5-12 41.7% FThrow % 1st Half: 2-4 50.0% Game: 38.1% 2nd Half: 6-10 60.0% Game: 57.1%

Miami 3-0	to	t	3-	pt			re	bou	ınds							
## Player	fg	fga	fg	fga	ft	fta	of	de	tot	pf	tp	a	to	b	s	min
01 Durand Scott *	1	10	0	1	9	10	0	3	3	4	11	1	0	1	0	33
03 Malcolm Grant *	4	11	3	6	2	3	0	3	3	0	13	2	0	0	1	30
21 Erik Swoope *	3	3	0	0	2	4	2	1	3	4	8	1	1	2	1	33
25 Garrius Adams *	4	8	2	5	4	4	3	2	5	0	14	2	1	0	1	29
35 Kenny Kadji *	4	7	0	0	1	2	4	6	10	2	9	3	3	1	1	22
00 Shané Larkin	3	5	1	3	1	1	0	2	2	1	8	2	2	0	1	16
04 Trey McKinney Jones	3	6	1	3	0	0	1	2	3	1	7	2	1	0	0	15
10 Raphael Akpejiori			0	0	1	2	3	1	4	3	5	0	0	4	0	22
TEÀM ' ´							2		2							
Totals	24	54	7	18	20	126	15	20	35	15	75	13	8	8	5	200

TOTAL FG% 1st Half: 13-34 38.2% 2nd Half: 11-20 55.0% Game: 44.4% 3-Pt. FG% 1st Half: 4-12 33.3% 2nd Half: 3-6 50.0% FThrow % 1st Half: 1-2 50.0% 2nd Half: 19-24 79.2% Game: 38.9% Game: 76.9%

Officials: Brian Dorsey, Tony Greene, Ray Natili Technical fouls: UNF-None. Miami-None. Attendance: 3,483

Score by Periods UNF 1st 2nd Total 25 37 62 31 44 75 Miami

Points in the paint-UNF 28,UM 24. Points off turnovers-UNF 11,UM 16. Forms in the paint-curr 20,00m 24. Forms on it universever 1,00m to. 2nd chance points-UNF 15,01M 20. Score tied-1 time. Lead changed-3 times. Last FG-UNF 2nd-01:24, UM 2nd-06:47. Largest lead-UNF by 4 1st-14:53, UM by 18 2nd-13:35.

FGCU 50 vs. Miami 60 Game 4 at BankUnited Center

rucu 2-3	ω	ι	Э-	pι			16	vvu	IIU3	•						
## Player					ft	fta	of	de	tot	pf	tp	a	to	b	s	<u>min</u>
20 FIELER, Chase f	0	0	0	0	0	1	2	4	6	Ò	0	1	1	2	0	28
34 CANTINOL, Kevin c				0	0	0	2	2	4	3	4	0	2	1	0	16
02 THOMPSON, Bernard g			0	1	1	2	1	5	6	3	5	1	4	0	1	27
03 COMER, Brett g	3	9	0	0	0	1	0	2	2	1	6	4	4	0	0	24
25 BROWN, Sherwood g	8	12	3	7	0	0	3	8	11	5	19	0	1	0	0	29
01 HOLMES, Dante		7	0	3	2	2	0	2	2	2	6	0	1	0	0	19
05 VARIDEL, Christophe		4	0	3	2	2	0	3	3	4	2	0	2	0	0	23
15 CVJETICANIN, Filip	0	1	0	1	0	0	0	0	0	0	0	1	1	1	0	16
23 MURRAY, Eddie	3	5	0	0	2	3	0	2	2	4	8	0	1	1	0	18
TEAM							1		1							
Totals 2	0	49	3	15	7	11	9	28	37	22	50	7	17	5	1	200

TOTAL FG% 1st Half: 11-29 37.9% 2nd Half: 9-20 45.0% 3-Pt. FG% 1st Half: 0-7 0.0% 2nd Half: 3-8 37.5% F Throw % 1st Half: 2-4 50.0% 2nd Half: 5-7 71.4% Game: 20.0%

Miami	υ	Dτ	3-	pτ			re	DOU	nas							
## Player	f	g fga	fq	İfqa	ft	fta	of	de	tot	pf	tp	a	to	b	S	min
21 Erik Swoope f	2	5	0	0	0	0	3	0	3	4	4	0	1	0	0	22
35 Kenny Kadji c	2	6	0	0	2	2	3	2	5	1	6	0	0	2	0	23
01 Durand Scott o	1 2	8	0	3	1	2	1	4	5	1	5	5	1	1	2	35
03 Malcolm Grant	j 5	14	4	11	7	10	0	4	4	1	21	0	0	0	2	32
25 Garrius Adams	1 2	8	2	7	1	2	0	4	4	1	7	1	2	0	2	32
		6			3		1	5	6	1	8	4	1	0	1	28
04 Trey McKinney Jones	s 3	9	0	3	3	4	2	3	5	2	9	2	1	0	0	22
10 Raphael Akpejiori	0	0	0	0	0	0	0	0	0	1	0	0	0	1	0	6
TEAM							2	2	4				1			
Totals	1	8 56	7	27	17	23	12	24	36	12	60	12	7	4	7	200

TOTAL FG% 1st Half: 14-32 43.8% 2nd Half: 4-24 16.7% 3-Pt. FG% 1st Half: 5-15 33.3% 2nd Half: 2-12 16.7% FThrow% 1st Half: 9-11 81.8% 2nd Half: 8-12 66.7% Game: 25.9% Game: 73.9%

Officials: Doug Sirmons, Ron Groover, J.B. Caldwell Technical fouls: Florida Gulf Coast-None. Miami-None.

Attendance: 3,316
Score by Periods Total Florida Gulf Coast 42 18 60

Points in the paint-FGCU 26,UM 12. Points off turnovers-FGCU 4,UM 17. 2nd chance points-FGCU 10,UM 6. Fast break points-FGCU 2,UM 7. Bench points-FGCU 16,UM 17. Score tied-6 times. Lead changed-2 times. Last FG-FGCU 2nd-00:55, UM 2nd-02:04. Largest lead-FGCU by 4 1st-13:53, UM by 18 1st-01:01.

Miami 61 at Ole Miss 64 (ot) Game 5 at Smith Coliseum

Miami 4-1		to	t	3-	pt			re	bou	ınds							
## Player		fq	fga	fq	fga	ft	fta	of	de	tot	pf	tp	a	to	b	s	<u>min</u>
21 Erik Swoope	f	3	4	0	0	0	0	2	1	3	4	6	0	2	1	0	36
35 Kenny Kadji	f	1	4	0	0	0	0	0	1	1	1	2	0	1	2	0	11
01 Durand Scott	q	3	9	1	3	6	9	0	6	6	3	13	4	6	0	1	43
03 Malcolm Grant	g	8	18	6	12	0	0	0	3	3	2	22	1	0	0	0	41
25 Garrius Adams	g	1	5	0	2	2	4	1	6	7	2	4	1	2	0	3	30
00 Shane Larkin	-	1	8	0	3	0	0	1	1	2	4	2	4	2	0	6	29
04 Trey McKinney Jon	es	5	10	2	5	0	0	2	7	9	5	12	3	2	0	0	31
10 Raphael Akpeji	ori	0	1	0	0	0	0	1	0	1	0	0	0	0	0	0	2
15 Rion Brown		0	1	0	1	0	0	0	0	0	0	0	0	1	0	1	2
TEAM								3	2	5							
Totals	2	2	60	9	26	8	13	10	27	37	21	61	13	16	3	11	225

TOTAL FG% 1st Half: 9-28 32.1% 2nd Half: 11-25 44.0% 3-Pt. FG% 1st Half: 4-9 44.4% 2nd Half: 4-14 28.6% FThrow % 1st Half: 3-5 60.0% 2nd Half: 3-4 75.0% Game: 34 6%

UI	: MISS 2- I		ιυ	ι	Э-	pι			re	DOU	mus	•						
##	Player		fq	fga	fg	fga	ft	fta	of	de	tot	pf	tp	a	to	b	s	<u>min</u>
01	Henry, Terrance	f	2	9	1	3	7	8	1	5	6	2	12	1	1	1	0	40-
31	Holloway, Murphy	f	5	10	0	1	3	6	5	12	17	1	13	1	3	1	0	41
04	Cox,Demarco	C	1	2	0	0	0	0	1	2	3	2	2	1	3	1	0	19
20	Williams, Nick	g	2	7	1	4	2	2	0	3	3	3	7	2	1	0	2	33
32	Summers, Jarvis	q	3	8	1	4	6	10	0	1	1	4	13	3	1	0	1	32
03	Jones, Jamal	-	0	0	0	0	0	0	0	0	0	0	0	1	0	0	0	2
05	Nelson, Dundrecou	IS	6	11	4	8	1	4	0	0	0	4	17	0	6	3	3	28
12	Aniefiok, Maurice		0	3	0	1	0	0	0	2	2	2	0	2	1	0	0	18
15	Short,Steadman		0	0	0	0	0	0	0	1	1	1	0	0	0	1	0	4
34	Jones,Aaron		0	0	0	0	0	0	0	2	2	0	0	0	0	0	0	8
	TEAM								2	2	4							
	Totals	1	9	50	7	21	19	30	9	30	39	19	64	11	16	7	6	225

TOTAL FG% 1st Half: 9-23 39.1% 2nd Half: 9-23 39.1% 3-Pt. FG% 1st Half: 5-10 50.0% 2nd Half: 2-9 22.2% FThrow % 1st Half: 6-9 66.7% 2nd Half: 5-11 45.5% Game: 38.0% Game: 33.3%

Officials: Tony Greene, Bert Smith, Chuck Jones Technical fouls: Miami-None. Ole Miss-None. Attendance: 4,721

Olo Micc E 1

1st	2nd	OT	Tota
25	29	7	61
29	25	10	64
	25	25 29	25 29 7

Points in the paint-UM 20,0LEMISS 20. Points off turnovers-UM 11,0LEMISS 18. 2nd chance points-UM 4,0LEMISS 9. Fast break points-UM 2,0LEMISS 2. Bench points-UM 14,0LEMISS 17. Score tied-6 times. Lead changed-4 times. Last FG-UM 07-00:23, OLEMISS 07-03:10. Largest lead-UM by 5 2nd-04:50, OLEMISS by 17 1st-12:42.

GAME 29 | vs. Boston College - Page 15

Miami 65 at l	Pu	rd	u	e 7	/6								Ja	ım	1e	6	
11-29-11								a	t I	۷á	ack	œy	į į	۱r	er	ıa	
Miami 4-2 ## Player	to fq	fga	fa	pt fg:	a ft	fta			nds tot		tp	a	to	b	s	min	
21 Erik Swoope f	2	2	0	0	0	0	0	1	1	5	4	1	1	1	1	19	
01 Durand Scott g	3	7	0	2	6	10	1	1	2	3	12	2	1	0	0	32	
03 Malcolm Grant q	6	15	2	6	2	2	0	3	3	2	16	1	3	0	2	35	
04 Trey McKinney Jones q	3	10	2	6	2	2			7		10	4	1	0	0	32	
25 Garrius Adams g	1	5	0	2	0	0			1	3	2	1	0	0	0	21	
00 Shane Larkin	5	9	4	4	2	2	0	0	0	4	16	2	1	0	0	21	
10 Raphael Akpejiori	0	2	0	0	2	2	5	2	7	3	2	1	3	0	1	14	
15 Rion Brown	1	4	0	3	1	2	1	3	4	0	3	0	0	0	0	24	
35 Kenny Kadji	0	0	0	0	0	0	0	0	0	0	0	0	1	0	0	2	
TEAM							1	3	4								
Totals	21	54	8	23	15	20	10	19	29	22	65	12	11	1	4	200	
TOTAL FG% 1st Half:						l Halt							ame				
3-Pt. FG% 1st Half:	3-12	2 25.	0%	ó	2nd	l Hali	f: 5-	-11	45.5	%		G	ame	e: 3	4.8	1%	

Pu	rdue 7-1	to	t	3-	pt			re	bou	ınds							
##	Player	fq	fga	fq	fga	ft	fta	of	de	tot	pf	tp	a	to	b	s	min
04	Hummel, Robbie *	5	8	1	4	6	7	0	5	5	3	17	0	1	1	0	32
12	Barlow, Kelsey *	1	7	0	1	5	6	1	3	4	3	7	2	0	1	2	29
	Jackson, Lewis *	4	7	0	1	7	11	1	3	4	3	15	2	3	0	0	23
24	Smith, Ryne *	2	5	2	5	0	0	0	1	1	1	6	2	2	0	0	25
55	Marcius, Sandi *	1	1	0	0	2	3	0	2	2	1	4	0	3	0	0	11
00	Johnson, Terone	6	9	1	3	0	1	1	2	3	1	13	1	0	1	0	22
01	Johnson, Anthony	4	7	0	2	0	0	0	3	3	1	8	2	0	0	1	23
21	Byrd, D.J.	0	0	0	0	0	0	0	0	0	2	0	0	0	0	0	9
34	Lawson, Jacob	2	2	0	0	0	1	1	0	1	2	4	0	0	2	1	18
50	Carroll, Travis	1	1	0	0	0	0	2	1	3	0	2	1	1	0	0	8
	TEAM								2	2							
	Totals	26	47	4	16	20	129	6	22	28	17	76	10	10	5	4	200

 TOTAL FG%
 1st Half: 14-26 53.8%
 2nd Half: 12-21 57.1%
 Game: 55.3%

 3-Pt: FG%
 1st Half: 3-10 30.0%
 2nd Half: 1-6 16.7%
 Game: 25.0%

 F Throw%
 1st Half: 6-8 75.0%
 2nd Half: 14-21 66.7%
 Game: 69.0%

Officials: Mike Sanzere, Lamont Simpson, Ed Corbett Technical fouls: Miami-None. Purdue-None. Attendance: 13,927

FThrow % 1st Half: 6-8 75.0% 2nd Half: 9-12 75.0%

 Score by Periods
 1st
 2nd
 Total

 Miami
 25
 40
 65

 Purdue
 37
 39
 76

Priorits in the paint-UM 0,PUR 0. Points off turnovers-UM 5,PUR 13. 2nd chance points-UM 10,PUR 4. Fast break points-UM 0,PUR 0. Bench points-UM 21,PUR 27. Score tied-3 times. Lead changed-3 times. Last FG-UM 2nd-01:00

Largest lead-UM by 2 1st-19:12, PUR by 14 2nd-15:09.

tot 3-pt

Miami 5-4

UMass 75 vs. Miami 83	Game 7
12-03-11	BankUnited Center

rebounds

tot-fa 3-pt

UMASS 6-3

Game: 75.0%

## Player		fq	fga	fq	fga	ft	fta	of	de	tot	pf	tp	a	to	b	s	min
33 VINSON, Terrell	f	1	4	0	3	3	4	0	6	6	3	5	1	4	0	0	26
54 CARTER, Sean	c	4	8	0	0	4	7	5	3	8	4	12	1	2	1	1	29
00 FARRELL, Javorn	q	1	6	1	2	2	2	1	2	3	3	5	2	1	0	1	22
03 WILLIAMS, Chaz	q	6	17	3	6	7	8	2	2	4	4	22	4	2	0	1	39
04 RILEY, Freddie	ģ		9	1	5	1	2	1	4	5	1	6	0	0	0	2	16
01 ESHO, Maxie	-	1	3	0	0	1	2	1	2	3	3	3	0	2	0	1	15
05 MORGAN, Jesse		4	9	2	6	0	0	1	1	2	1	10	2	0	0	0	24
10 LALANNE, Cady		2	4	0	0	0	0	2	4	6	4	4	0	2	0	0	10
34 PUTNEY, Raphiae	ŀ	3	6	0	2	2	2	0	4	4	4	8	2	1	2	0	19
TEAM								4		4							
Totals	2	4	66	7	24	20	127	17	28	45	27	75	12	14	3	6	200

 TOTAL FG%
 1st Half: 11-30 36.7%
 2nd Half: 13-36 36.1%
 Game: 36.4%

 3-Pt. FG%
 1st Half: 5-13 38.5%
 2nd Half: 2-11 18.2%
 Game: 29.2%

 F Throw %
 1st Half: 4-7 57.1%
 2nd Half: 16-20 80.0%
 Game: 74.1%

MI	amı 5-2		to	t-tg		3-p	t				reb	ou	nds					
	Player							fta	of	de	tot	pf	tp	a	to	b	s	min
04	Trey McKinney Jones	f	4	9	2	5	0	0	0	8	8	4	10	3	1	0	3	32
10	Raphael Akpejiori	f	2	2	0	0	2	3	2	1	3	4	6	0	0	1	0	15
00	Shane Larkin	q	4	9	2	3	4	4	1	3	4	3	14	2	3	1	1	22
01	Durand Scott	ğ	0	6	0	0	16	18	2	4	6	3	16			0	1	36
03	Malcolm Grant	ğ	5	14	3	7	2	4	0	2	2	3	15	2	2	0	1	34
15	Rion Brown	-	2	6	1	2	2	2	1	1	2	0	7	0	3	1	0	19
21	Erik Swoope		3	6	0	0	0	2	1	1	2	3	6	1	0	1	0	17
35	Kenny Kadji		4	7	0	0	1	3	2	5	7	3	9	0	1	3	0	25
	TEAM								1	5	6							
	Totals		24	59	8	17	27	36	10	30	40	23	83	14	11	7	6	200

 TOTAL FG%
 1st Half: 13-32 40.6%
 2nd Half: 11-27 40.7%
 Game: 40.7%

 3-Pt. FG%
 1st Half: 5-9 55.6%
 2nd Half: 3-8 37.5%
 Game: 47.1%

 F Throw%
 1st Half: 10-12 83.3%
 2nd Half: 17-24 70.8%
 Game: 75.0%

Officials: Brian O'Connell, Tim Kelly, Sean Hull Technical fouls: UMASS-None. Miami-None.

 Attendance: 3,653
 Score by Periods
 1st
 2nd
 Total

 UMass
 31
 44
 75

 Miami
 41
 42
 83

FΔII 4-7

Points in the paint-UMASS 18,UM 20. Points off turnovers-UMASS 11,UM 19. 2nd chance points-UMASS 14,UM 10. Fast break points-UMASS 7,UM 11. Bench points-UMASS 25,UM 22. Score tied-6 times. Lead changed-3 times. Last FG-UMASS 2nd-02:36, UM 2nd-00:23. Largest lead-UMASS by 3 1st-08:43, UM by 13 1st-01:46.

Memphis 71 vs. Miami 54 Game 8 r 12-06-11 BankUnited Center

Memphis 5-2	to	t-fg		3-р	t				reb	ou	nds					
## Player						fta	of	de	tot	pf	tp	a	to	b	s	min
11 WITHERSPOON, Wesley f	0	6	0	2	0	0	1	3	4	2	0	0	2	0	0	15
32 SIMPSON, Stan f	3	3	0	0	2	2	0	1	1	3	8	0	0	1	0	13
01 JACKSON, Joe q	1	7	1	3	5	6	0	1	1	1	8	3	0	1	0	25
03 CRAWFORD, Chris q	4	6	0	1	1	1	0	1	1	4	9	5	2	1	4	30
05 BARTON, Will g	12	20	0	2	3	7	5	9	14	1	27	3	1	2	4	39
02 BARTON, Antonio	2	3	0	0	0	0	0	1	1	3	4	1	1	0	1	24
10 BLACK, Ťarik	3	4	0	0	3	4	3	3	6	4	9	0	1	1	0	26
35 THOMAS, Adonis	3	11	0	4	0	0	2	8	10	1	6	0	0	1	1	28
TEAM							2	1	3				1			
Totals	28	60	1	12	14	120	13	28	41	19	71	12	8	7	10	200

 TOTAL FG%
 1st Half: 12-37 32.4%
 2nd Half: 16-23 69.6%
 Game: 46.7%

 3-Pt. FG%
 1st Half: 0-7 0.0%
 2nd Half: 1-5 20.0%
 Game: 8.3%

 FThrow%
 1st Half: 3-5 60.0%
 2nd Half: 11-15 73.3%
 Game: 70.0%

Мi	ami 5-3		to	t-tg		3-p	t				reb	ou	nds					
##	Player		fg	fga	fg	fga	ft	fta	of	de	tot	pf	tp	a	to	b	s	min
10	Raphael Akpejiori	f	0	1	0	0	2	4	1	1	2	2	2	0	3	1	0	13
00	Shane Larkin	q	3	8	0	2	1	1	0	3	3	0	7	0	1	0	1	26
)1	Durand Scott	ğ	4	12	1	2	1	3	1	5	6	1	10	5	2	0	0	32
)3	Malcolm Grant	ģ	2	9	1	5	0	0	0	2	2	1	5	0	2	0	0	29
)4	TreyMcKinneyJones	ģ	4	8	2	6	0	0	0	5	5	4	10	1	3	0	1	36
15	Rion Brown	•	1	4	1	2	3	4	0	1	1	0	6	0	0	0	0	19
21	Erik Swoope		1	4	0	0	0	0	3	1	4	5	2	0	0	0	0	15
25	Garrius Adams		0	0	0	0	0	0	0	0	0	0	0	0	1	0	0	5
35	Kenny Kadji		5	10	0	1	2	6	2	4	6	2	12	0	1	4	1	25
	TEAM								4		4				1			
	Totals		20	56	5	18	9	18	11	22	33	15	54	6	14	5	3	200
	# 0 0 1 3 4 5 1 5	O Shane Larkin Durand Scott Malcolm Grant TreyMcKinney Jones I Erik Swoope Garrius Adams Kenny Kadji TEAM	# Player 0 Raphael Akpejiorif 0 Shane Larkin g 1 Durand Scott g 3 Malcolm Grant g 4 TieyMcKinneyJones g 5 Rion Brown 11 Erik Swoope 5 Garrius Adams 5 Kenny Kadji TEAM	# Player fg 0 Raphael Akpejioriff 0 0 Shane Larkin g 3 1 Durand Scott g 4 3 Malcolm Grant g 2 4 TieyMcKinneyJones g 4 5 Rion Brown 1 11 Erik Swoope 1 5 Garrius Adams 0 5 Kenny Kadji 5 TEAM	# Player fg fga 0 Raphael Akpejiorif 0 1 0 Shane Larkin g 3 8 10 Durand Scott g 4 12 3 Malcolm Grant g 2 9 4 TieyhdKinneyJones g 4 8 5 Rion Brown 1 4 15 Garrius Adams 0 0 15 Kenny Kadji 5 10 1EAM	## Player fg fga fg 0 Raphael Akpejiorif 0 1 0 0 Shane Larkin g 3 8 0 11 Durand Scott g 4 12 1 3 Malcolm frant g 2 9 1 14 Ties/McKinneyJones g 4 8 2 5 Rion Brown 1 4 1 1 Erik Swoope 1 4 4 0 15 Garrius Adams 0 0 0 0 5 Kenny Kadji 5 10 0	## Player fg fga fg fga 0 Raphael Akpejiorif 0 1 0 0 0 Shane Larkin g 3 8 0 2 11 Durand Scott g 4 12 1 2 13 Malcolm Grant g 2 9 1 5 14 TieyMcKinneyJones g 4 8 2 6 5 Rion Brown 1 4 1 2 15 Eriik Swoope 1 4 0 0 15 Garrius Adams 0 0 0 0 15 Kenny Kadji 5 10 0 1 1 TEAM	## Player	## Player fg fga fg fga ft fta 0 Raphael Akpejiorif 0 1 0 0 2 4 0 Raphael Akpejiorif 0 1 0 0 2 4 10 Durand Scott g 4 12 1 2 1 3 13 Malcolm Grant g 2 9 1 5 0 0 14 Tieyhkdriney Jones g 4 8 2 6 0 0 15 Rion Brown 1 4 1 2 3 4 15 Erik Swoope 1 4 0 0 0 0 15 Garrius Adams 0 0 0 0 0 0 15 Kenny Kadji 5 10 0 1 2 6	## Player fg fga fg fga ft fta of 0 Raphael Akpejiorif 0 1 0 2 4 1 0 Shane Larkin g 3 8 0 2 1 1 0 11 Durand Scott g 4 12 1 2 1 3 1 13 Malcolm Grant g 2 9 1 5 0 0 0 04 TreyhKdrineyJones g 4 8 2 6 0 0 0 0 05 Rion Brown 1 4 1 2 3 4 0 15 Garrius Adams 0 0 0 0 0 0 0 0 15 Grins Scott g 5 10 0 1 2 6 2 1 FLAM 4	## Player	## Player	## Player fg fga fg fga ft fta of de tot pf 0 Raphael Akpejiorif 0 1 0 0 2 4 1 1 2 2 0 Shane Larkin g 3 8 0 2 1 1 0 3 3 0 10 Durand Scott g 4 12 1 2 1 3 1 5 6 1 13 Malcolm Grant g 2 9 1 5 0 0 0 2 2 1 14 TieyhkdrineyJones g 4 8 2 6 0 0 0 5 5 5 4 15 Rion Brown 1 4 1 2 3 4 0 1 1 0 15 Erik Swoope 1 4 0 0 0 0 3 1 1 4 5 15 Garrius Adams 0 0 0 0 0 0 0 0 0 0 0 0 15 Kenny Kadji 5 10 0 1 2 6 2 4 6 2 1 EAM	## Player				

 TOTAL FG%
 1st Half: 9-30 30.0%
 2nd Half: 11-26 42.3%
 Game: 35.7%

 3-Pt. FG%
 1st Half: 4-10 40.0%
 2nd Half: 1-8 12.5%
 Game: 27.8%

 FThrow %
 1st Half: 4-7 57.1%
 2nd Half: 5-11 45.5%
 Game: 50.0%

Officials: Randy Heimerman, Doug Sirmons, Zelton Steed Technical fouls: Memphis-None. Miami-None. Attendance: 4.500

 Score by Periods
 1st
 2nd
 Tota

 Memphis
 27
 44
 71

 Miami
 26
 28
 54

Points in the paint-MEM 42,UM 18. Points off turnovers-MEM 17,UM 6. 2nd chance points-MEM 17,UM 9. Fast break points-MEM 12,UM 10. Bench points-MEM 19,UM 20. Score tied-6 times. Lead changed-7 times. Last FG-MEM 2nd-00:56, UM 2nd-01:31. Largest lead-MEM by 17 2nd-01:46, UM by 7 1st-17:16.

West Virginia 77, Miami 66 Game 9 12-10-11 WVU Coliseum

rebounds

## Player	fg	fga	fg	fga	ft	fta	of	de	tot	pf	tp	a	to	b	s	min
21 Erik Swoope f	0	2	0	0	0	0	1	2	3	2	0	2	0	0	0	14
35 Kenny Kadji c	4	6	3	3	4	6	0	3	3	5	15	1	3	0	0	30
01 Durand Scott g	3	10	0	0	0	0	3	3	6	3	6	2	1	0	0	30
03 Malcolm Grant g	7	14	1	6	2	2	0	2	2	1	17	2	1	0	1	37
04 TreyMcKinneyJones g	1	5	0	3	0	0	0	1	1	4	2	0	2	0	1	20
00 Shane Larkin	3	8	1	5	1	2	1	1	2	1	8	1	2	0	1	19
10 Raphael Akpejiori	1	3	0	0	1	2	1	1	2	3	3	0	0	0	0	16
15 Rion Brown (0	0	0	0	0	0	0	0	0		0	0	0	0	0	2
25 Garrius Adams	5	7	4	6	1	3	1	2	3	1	15	2	0	0	1	32
TEAM							1	3	4							
Totals	24	55	9	23	9	15	8	18	26	20	66	10	9	0	4	200
												_				

 TOTAL FG%
 1st Half: 15-30 50.0%
 2nd Half: 9-25 36.0%
 Game: 43.6%

 3-Pt. FG%
 1st Half: 6-12 50.0%
 2nd Half: 3-11 27.3%
 Game: 39.1%

 F Throw%
 1st Half: 1-3 33.3%
 2nd Half: 8-12 66.7%
 Game: 60.0%

WEST VIRGINIA 6-2	! 1	ot		3-	pt			re	bou	nds	;						
## Player	_ 1	g f	ga	fg	fga	ft	fta	of	de	tot	pf	tp	а	to	b	s	min
05 JONES, Kevin	f۷	1 1	12	0	4	4	4	2	7	9	1	12	2	0	1	1	40
13 KILICLI, Deniz	f 7	7 1	1	0	0	4	6	1	7	8	3	18	5	2	1	0	33
55 MILES, Keaton	f () 1	ı	0	0	0	0	0	1	1	1	0	0	0	1	0	6
04 HINDS, Jabarie	g () 2	2	0	2	0	0	0	1	1	1	0	1	0	0	0	19
	g 9) 1	12	5	7	4	4	0	4	4	2	27	4	4	0	1	39
12 BROWN, Aaron	- 3	3 6	ó	1	3	0	0	1	1	2	1	7	1	1	0	0	28
14 BROWNE, Gary	3	3 5	5	2	4	1	2	0	2	2	3	9	6	3	0	0	28
34 NOREEN, Kevin	1	1 1		0	0	2	2	1	3	4	3	4	0	0	0	1	7
TEAM								1	1	2				1			
Totals	2	27 5	0	8	20	15	18	6	27	33	15	77	19	11	3	3	200

TOTAL FG% 1st Half: 13-26 50.0% 2nd Half: 14-24 58.3% 3-Pt. FG% 1st Half: 4-12 33.3% 2nd Half: 4-8 50.0% 3-Pt. Forw% 1st Half: 5-6 83.3% 2nd Half: 10-12 83.3% Game: 83.3%

Officials: Jim Burr, John Gaffney, Jamie Luckie Technical fouls: Miami-None. WEST VIRGINIA-None. Attendance: 12,257

 Miami
 37
 29
 66

 WEST VIRGINIA
 35
 42
 77

 Kadji (UM) fouled out with 2:19 left in the game.

Points in the paint-UM 14,WVU 24. Points off turnovers-UM 11,WVU 19. 2nd chance points-UM 5,WVU 7. Fast break points-UM 4,WVU 0. Bench points-UM 26,WVU 20. Score tied-2 times. Lead changed-1 time. Last FG-UM 2nd-00:29, WVU 2nd-02:18. Largest lead-UM by 8 1st-13:48, WVU by 20 2nd-11:27.

Miami 93, FAU 90 (20t) Game 10 12-17-11 BankAtlantic Center

rahounds

## Player	fg	fga	fg	fga	ft	fta	of	de	tot	pf	tp	a	to	b	s	min
52 White, Kore f	8	13	2	3	0	0	4	2	6	0	18	0	2	0	3	32
02 Taylor, Raymond o	7	17	4	9	2				3	2	20	9	4	0	0	46
10 Mavin, Dennis	0	2	0	0	0	0	1	1	2	1	0	1	2	0	0	12
25 Bertone, Pablo	12	12	1	4	1	2	1	5	6	4	6	2	2	2	0	42
31 Grier,Omari	9	17	7	12	2	2	0	3	3	2	27	2	1	0	1	47
01 Richardson, Shava	ir 0	0	0	0	1	1	0	0	0	1	1	0	1	0	0	4
04 Mattison, Andre	0	0	0	0	0	0	0	0	0	0	0	0	0	1	0	5
05 Tucker, Alex	4	6	1	1	4	5	1	1	2	3	13	7	3	0	6	41
21 McCoy, Jordan	2	4	0	0	1	2	3	3	6	5	5	0	1	0	0	21
TEAM							5	2	7							
Totals 3	32	71	15	29	11	14	16	19	35	18	90	21	16	3	10	250

TOTAL FG% 1st Half: 10-29 34.5% 2nd Half: 16-29 55.2% Game: 45.1% 3-Pt. FG% 1st Half: 5-11 45.5% 2nd Half: 8-13 61.5% Game: 51.7% FThrow% 1st Half: 5-8 62.5% 2nd Half: 2-2 100% Game: 78.6%

fg	fga	fg	fga	ft	fta	of	de	tot	pf	tp	a	to	b	s	min
1	2	0	0			0	1	1			0	0	1	1	10
7	11	3	3	4	5	0	3	3	1	21	0	2	3	2	37
7	11	2	5	2	2	0	1	1	3	18	2	4	0	0	45
2	5	2	2	3	6	0	3	3	2	9	5	5	0	2	42
4	5	2	3	0	0	0	3	3	2	10	4	2	1	0	26
1	3	1	2	0	0	0	2	2	3	3	4	2	0	1	27
5	7	4	5	1	2	0	0	0	2	15	0	1	0	0	27
4	6	0	0	7	10	2	7	9	3	15	5	2	5	1	36
						1	2	3							
1	50	14	20	17	25	3	22	25	17	93	20	18	10	7	250
	1 7 7 2 4	fg fga 1 2 7 11 7 11 2 5 4 5 1 3 5 7	fg fga fg 1 2 0 7 11 3 7 11 2 2 5 2 4 5 2 1 3 1 5 7 4	1 2 0 0 7 11 3 3 7 11 2 5 2 5 2 2 4 5 2 3	fg fga fg fga ft 1 2 0 0 0 0 7 11 3 3 4 7 11 2 5 2 2 5 2 2 3 4 5 2 3 0 1 3 1 2 0 5 7 4 5 1 4 6 0 0 0 7	fg fga fg fga ft fta 1 2 0 0 0 0 7 11 3 3 4 5 7 11 2 5 2 2 2 2 5 2 2 3 0 0 4 5 2 3 0 0 0 1 3 1 2 0	fg fga fg fga ft fta of of <td>$\begin{array}{cccccccccccccccccccccccccccccccccccc$</td> <td>fg fga fg fga ft fta of de tot 1 2 0 0 0 0 0 0 1 0 1 7 11 3 3 4 5 0 3 3 3 5 0 3 3 7 11 2 5 2 2 0 1 1 2 5 0 3 0 1 1 2 5 2 2 3 6 0 3 3 3 0 0 0 3 3 1 3 1 2 0 0 0 0 2 2 2 2 5 7 4 5 1 2 0 0 0 4 6 0 0 7 7 10 2 7 9 1 2 7 9 4 2 3 2 3 3 3 3 3 3 3 3 3 3 3 3 3 3 3 3</td> <td>fg fga fg fga ft fta of de tot pf 1 2 0 0 0 0 1 1 1 7 11 3 4 5 0 3 3 1 7 11 2 5 2 2 0 1 1 3 2 5 2 2 3 6 0 3 3 2 4 5 2 3 0 0 3 3 2 1 3 1 2 0 0 0 2 2 3 5 7 4 5 1 2 0 0 0 2 2 3 5 7 4 5 1 2 7 9 0 0 2 2 3 4 6 0 0 7 10 2 7 9 1 2 7</td> <td>fg fga fg fga ft fta of de tot pf tp 1 2 0 0 0 0 1 1 1 2 7 11 3 4 5 0 3 3 1 21 7 11 2 5 2 2 0 1 1 3 18 2 9 4 5 2 3 6 0 3 3 2 9 0 3 3 2 9 10 1 3 3 2 10 1 3 3 2 10 1 3 3 2 10 1 3 3 2 10 1 3 3 2 10 1 3 3 2 10 1 3 3 2 10 3 3 2 10 3 3 2 10 3 3 2 10 3 3 2 <td< td=""><td>fg fga fg fga ft fta of de tot pf tp a 1 2 0 0 0 1 1 1 2 0 7 11 3 0 5 0 3 3 1 21 0 7 11 2 5 2 2 0 1 1 3 18 2 2 5 2 3 3 3 2 9 5 4 5 2 3 0 0 3 3 2 9 5 4 1 3 1 2 0 0 0 3 3 2 9 5 4 1 3 1 2 0 0 2 2 3 4 4 1 3 1 2 0 0 0 2 2 3 4 4 5 2 4 4 4 4 4 2 7</td><td>$\begin{array}{cccccccccccccccccccccccccccccccccccc$</td><td>$\begin{array}{c ccccccccccccccccccccccccccccccccccc$</td><td>$\begin{array}{c ccccccccccccccccccccccccccccccccccc$</td></td<></td>	$ \begin{array}{cccccccccccccccccccccccccccccccccccc$	fg fga fg fga ft fta of de tot 1 2 0 0 0 0 0 0 1 0 1 7 11 3 3 4 5 0 3 3 3 5 0 3 3 7 11 2 5 2 2 0 1 1 2 5 0 3 0 1 1 2 5 2 2 3 6 0 3 3 3 0 0 0 3 3 1 3 1 2 0 0 0 0 2 2 2 2 5 7 4 5 1 2 0 0 0 4 6 0 0 7 7 10 2 7 9 1 2 7 9 4 2 3 2 3 3 3 3 3 3 3 3 3 3 3 3 3 3 3 3	fg fga fg fga ft fta of de tot pf 1 2 0 0 0 0 1 1 1 7 11 3 4 5 0 3 3 1 7 11 2 5 2 2 0 1 1 3 2 5 2 2 3 6 0 3 3 2 4 5 2 3 0 0 3 3 2 1 3 1 2 0 0 0 2 2 3 5 7 4 5 1 2 0 0 0 2 2 3 5 7 4 5 1 2 7 9 0 0 2 2 3 4 6 0 0 7 10 2 7 9 1 2 7	fg fga fg fga ft fta of de tot pf tp 1 2 0 0 0 0 1 1 1 2 7 11 3 4 5 0 3 3 1 21 7 11 2 5 2 2 0 1 1 3 18 2 9 4 5 2 3 6 0 3 3 2 9 0 3 3 2 9 10 1 3 3 2 10 1 3 3 2 10 1 3 3 2 10 1 3 3 2 10 1 3 3 2 10 1 3 3 2 10 1 3 3 2 10 3 3 2 10 3 3 2 10 3 3 2 10 3 3 2 <td< td=""><td>fg fga fg fga ft fta of de tot pf tp a 1 2 0 0 0 1 1 1 2 0 7 11 3 0 5 0 3 3 1 21 0 7 11 2 5 2 2 0 1 1 3 18 2 2 5 2 3 3 3 2 9 5 4 5 2 3 0 0 3 3 2 9 5 4 1 3 1 2 0 0 0 3 3 2 9 5 4 1 3 1 2 0 0 2 2 3 4 4 1 3 1 2 0 0 0 2 2 3 4 4 5 2 4 4 4 4 4 2 7</td><td>$\begin{array}{cccccccccccccccccccccccccccccccccccc$</td><td>$\begin{array}{c ccccccccccccccccccccccccccccccccccc$</td><td>$\begin{array}{c ccccccccccccccccccccccccccccccccccc$</td></td<>	fg fga fg fga ft fta of de tot pf tp a 1 2 0 0 0 1 1 1 2 0 7 11 3 0 5 0 3 3 1 21 0 7 11 2 5 2 2 0 1 1 3 18 2 2 5 2 3 3 3 2 9 5 4 5 2 3 0 0 3 3 2 9 5 4 1 3 1 2 0 0 0 3 3 2 9 5 4 1 3 1 2 0 0 2 2 3 4 4 1 3 1 2 0 0 0 2 2 3 4 4 5 2 4 4 4 4 4 2 7	$\begin{array}{cccccccccccccccccccccccccccccccccccc$	$ \begin{array}{c ccccccccccccccccccccccccccccccccccc$	$\begin{array}{c ccccccccccccccccccccccccccccccccccc$

 TOTAL FG%
 1st Half: 13-24 54.2%
 2nd Half: 12-17 70.6%
 Game: 62.0%

 3-Pt. FG%
 1st Half: 6-9 66.7%
 2nd Half: 5-6 83.3%
 Game: 70.0%

 FThrow%
 1st Half: 2-2 100%
 2nd Half: 9-15 60.0%
 Game: 68.0%

Officials: Ray Matili, Andrew Marotta, Dwayne Gladden Technical fouls: FAU-None. Miami-None. Attendance: 11,262

 Score by Periods
 1st
 2nd
 OT
 OT2
 Total

 FAU
 30
 42
 10
 8
 90

 Miami
 34
 38
 10
 11
 93

Points in the paint-FAU 32,UM 28. Points off turnovers-FAU 32,UM 17. 2nd chance points-FAU 4,UM 2. Fast break points-FAU 9,UM 7. Bench points-FAU 19,UM 33. Score tied-11 times. Lead changed-10 times. Last FG-FAU 072-00:09, UM 072-02:24. Largest lead-FAU by 5 2nd-12:31, UM by 10 1st-06:51.

Miami 76, Charlotte 61 Game 11 12-22-11 Halton Arena

Miami 7-4	to	t	3-	pt			re	bou	ınds							
## Player	fg	fga	fg	fga	ft	fta	of	de	tot	pf	tp	a	to	b	s	min
35 Kenny Kadji f	7	9	2	2	2	3	1	9	10	1	18	0	1	2	0	32
42 Reggie Johnson c	3	7	0	0	5	6	2	5	7	2	11	3	4	2	0	26
00 Shane Larkin q	2	7	1	5	3	4	0	2	2	1	8	2	2	0	1	34
01 Durand Scott g	7	12	0	3	0	0	2	2	4	1	14	4	1	0	0	35
04 Trey McKinney Jones q	2	4	2	4	1	2	2	4	6	4	7	2	1	0	1	33
05 DeQuan Jones	3	6	0	0	1	1	2	4	6	4	7	0	1	1	0	18
10 Raphael Akpejiori	0	0	0	0	0	0	0	0	0	0	0	0	0	0	0	1
11 Ryan Quigtar	0	0	0	0	0	0	0	0	0	0	0	0	0	0	0	0+
12 Jústin Heller	0	0	0	0	0	0	0	0	0	0	0	0	0	0	0	0+
15 Rion Brown	3	5	3	5	2	2	0	2	2	3	11	0	2	0	0	17
21 Erik Swoope	0	0	0	0	0	0	0	1	1	1	0	0	0	0	0	4
TEAM .													1			
Totals	27	50	8	19	14	18	9	29	38	17	76	11	13	5	2	200

 TOTAL FGW
 1st Half: 12-24 50.0%
 2nd Half: 15-26 57.7%
 Game: 54.0%

 3-Pt. FGW
 1st Half: 3-9 33.3%
 2nd Half: 5-10 50.0%
 Game: 42.1%

 FThrow %
 1st Half: 4-5 80.0%
 2nd Half: 10-13 76.9%
 Game: 77.8%

Plaver	£															
	19	tga	fg	fga	ft	fta	of	de	tot	pf	tp	a	to	b	s	min
BARNETT, Javarris f	3	8	1	3	2	2	3	1	4	1	9	1	1	0	0	29
					1	3	0	3	3	5	6	0	0	0	1	26
	3	15	2	6	4	4	3	4	7	1	12	0	1	0	2	32
GREEN, Derrio g	2	7	2	4	0	0	2	1	3	0	6	1	1	0	0	19
	3	7	0	1	2	3	2	1	3	5	8	4	1	0	3	34
		1	0	0	3	4	0	0	0	0	3	0	1	1	0	8
NICKERSON, Victor	2	5	0	0	2	3	2	1	3	2	6	1	0	0	1	25
		8	1	4			0	1	1	0	7	2	1	0	2	16
		1	0	1	1	2	0	2	2	3	1	1	2	0	0	11
LEWIS, Colby	1	1	1	1	0	0	0	0	0	0	3	0	0	0	0	0+
TEAM							1	3	4							
Totals 1	9	59	8	23	15	21	13	17	30	17	61	10	8	1	9	200
	BARÑETT, Javarris f MAYFIELD, DeMario f BRASWELL, Chris c GREEN, Derrio g HENRY, Pierria g SHERRILL, KJ NICKERSON, Victor BRISCOE, Jamar WILLIAMS, Terrence LEWIS, Colby TEAM	BARNETT, Javarris f 3 MAYRELD, DeMario f 2 MAYRELD, DeMario f 2 BRASWELL, Chrisc 3 GREEN, Derrio g 2 HENRY, Pierria g 3 SHERRILL, KJ MICKERSON, Victor 2 BRISCOE, Jamar 3 WILLIAMS, Terrence 0 LEWIS, Colby 1 TEAM	BARNETT, Javarris f 3 8 MAYFIELD, DeMario f 2 6 BRASWELL, Chrisc 3 15 GREEN, Derrio g 2 7 HENRY, Pierria g 3 7 SHERRILL, KJ 0 1 NICKERSON, VICTO 2 5 BRISCOE, Jamar 3 8 WILLIAMS, Terrence 0 1 LEWIS, Colby 1 1 TEAM	BARNETT, Javarris f 3 8 1 MAYFIELD, DeMario f 2 6 1 MAYFIELD, DeMario f 2 6 15 MAYFIELD, DeMario f 2 7 15 GREEN, Derrio g 2 7 0 SHERRILL, KI 0 1 1 0 NICKERSON, Victor 2 5 0 NICKERSON, Victor 2 5 0 MILLAMS, Terrence 0 1 0 LEWIS, Colby 1 1 1 1 TEAM	BARNETT, Javarris f 3 8 1 3 3 MAYFIELD, DeMariof 2 6 1 3 5 2 6 GREEN, Derrio g 2 7 2 4 MENRY, Perria g 3 7 0 1 SHERRILL, KI 0 1 0 0 NICKERSON, Victor 2 5 0 0 0 NICKERSON, Victor 2 5 0 0 0 MICKERSON, Victor 2 1 0 1 LEWIS, Colby 1 1 1 1 TEAM	BARNETT, Javarris f 3 8 1 3 2 MAYFIELD, DeMariof 2 6 1 3 1 3 1 MAYFIELD, DeMariof 2 6 1 3 1 3 1 MAYFIELD, DeMariof 2 7 2 4 0 0 1 4 0 1 1 0 1 1 0 1 1 0 1 1 0 1 1 0 1 1 0 1 1 0 1 1 0 1 1 0 1 1 1 0 1 1 0 1 1 0 1 1 0 1 1 0 1 1 1 0 1 1 0 1 1 1 0 1 1 0 1 1 1 0 1 1 0 1 1 1 0 1 1 1 0 1 1 1 0 1 1 1 0 1 1 1 0 1 1 1 0 1 1 1 0 1 1 1 0 1 1 1 0 1 1 1 0 1 1 1 0 1 1 1 0 1 1 1 0 1 1 1 1 0 1	BARNETT, Javarris f 3 8 1 3 2 2 MAYFIELD, DeMario f 2 6 1 3 1 3 BRASWELL, Chrisc 3 15 2 6 4 4 GREEN, Derrio g 2 7 2 4 0 0 HENRY, Pierria g 3 7 0 1 2 3 SHERRILL, KI 0 1 0 0 3 4 NICKERSON, VICTO 2 5 0 0 2 3 BRISCOE, Jamar 3 8 1 4 0 0 WILLIAMS, Terrence 0 1 1 0 1 1 2 LEWIS, Colby 1 1 1 1 0 0 TEAM	BARNETT, Javarris f 3 8 1 3 2 2 3 3 MAYFIELD, DeMario f 2 6 1 3 1 3 1 3 0 3 MAYFIELD, DeMario f 2 6 1 3 1 3 1 3 0 0 0 0 0 0 0 0 0 0 0 0 0 0	BARNETT, Javarris f 3 8 1 3 2 2 3 1 MAYFIELD, DeMariof 2 6 1 3 1 3 0 3 MAYFIELD, DeMariof 2 6 1 3 1 3 0 3 4 3 4 MAYFIELD, Derrio g 2 7 2 4 0 0 2 1 MENRY, Pierria g 3 7 0 1 2 3 2 1 SHERRILL, KI 0 1 0 0 3 4 0 0 NICKERSON, Victor 2 5 0 0 2 3 2 1 MICKERSON, Victor 2 5 0 0 2 3 2 1 MICKERSON, Victor 2 5 0 0 2 3 2 1 MICKERSON, Victor 2 1 0 0 0 0 0 1 MICKERSON, Victor 2 1 0 0 0 0 0 0 0 0 0 0 0 0 0 0 0 0 0 0	BARNETT, Javarris f 3 8 1 3 2 2 3 1 4 MAYFIELD, DeMariof 2 6 6 1 3 1 3 0 3 3 MAYFIELD, DeMariof 2 6 6 1 3 1 3 0 3 3 MAYFIELD, Demariof 2 6 6 1 3 1 4 3 4 3 GREEN, Derrio 9 2 7 2 4 0 0 2 1 3 SHERRILL, KI 0 1 0 0 3 4 0 0 0 NICKERSON, VICTO 2 5 0 0 2 3 2 1 3 SHERRILL, KI 0 1 1 0 0 3 4 0 0 0 NICKERSON, VICTO 2 5 0 0 2 3 2 1 3 SHERSICOE, Jamar 3 8 1 4 0 0 0 1 1 WILLIAMS, Terrence 0 1 0 1 1 2 0 2 2 LEWIS, Colby 1 1 1 1 1 0 0 0 0 0 2 LEWIS, Colby 1 1 1 1 1 0 3 4	BARNETT, Javarris f 3 8 1 3 2 2 3 1 4 1 MAYFIELD, DeMariof 2 6 1 3 1 2 0 3 3 5 SMASWELL, Chrisc 3 15 2 6 4 4 3 4 7 1 GREEN, Derrio g 2 7 2 4 0 0 2 1 3 0 GREEN, Derrio g 2 7 2 4 0 0 2 1 3 0 SMASWELL, KI 0 1 0 0 3 4 0 0 0 0 0 0 NICKERSON, Victor 2 5 0 0 2 3 2 1 3 2 SMSCOG, Jamara 3 8 1 4 0 0 0 1 1 0 0 NICKERSON, Victor 2 5 0 0 2 3 2 1 3 2 SMSCOG, Jamara 3 8 1 4 0 0 0 1 1 0 0 NICKERSON, Victor 2 5 0 0 2 3 2 2 3 2 MISCOG, Jamara 3 8 1 4 0 0 0 1 1 0 0 NICKERSON, Victor 2 5 0 0 0 0 0 0 0 0 0 0 NICKERSON, Victor 2 5 0 0 0 0 0 0 0 0 0 0 NICKERSON, Victor 2 5 0 0 0 0 0 0 0 0 0 0 0 0 0 NICKERSON, Victor 2 5 0 0 0 0 0 0 0 0 0 0 0 0 0 0 0 0 0 0	BARNETT, Javarris f 3 8 1 3 2 2 3 1 4 1 9 MAYFIELD, DeMairio f 2 6 1 13 1 3 0 3 3 5 6 MAYFIELD, DeMairio f 2 6 1 1 3 1 3 0 3 3 5 6 MAYFIELD, DeMairio f 2 6 1 4 4 3 4 7 1 12 GREEN, Derrio g 2 7 2 4 0 0 2 1 3 0 6 MENRY, Pierria g 3 7 0 1 2 3 2 1 3 5 8 SHERRILL, KI 0 1 0 0 3 4 0 0 0 0 3 3 MICKERSON, VICTO 2 5 0 0 2 3 2 1 3 2 6 MISKERSON, WICTO 2 5 0 0 2 3 2 1 3 2 6 MISKERSON, WICTO 2 5 0 0 2 3 2 1 3 2 6 MISKERSON, WICTO 2 5 0 0 2 3 2 1 3 2 6 MISKERSON, WICTO 2 5 0 0 2 3 2 2 3 1 LEWIS, Colby 1 1 1 1 1 0 0 0 0 0 0 3 3 TEAM 3 8 1 4 0 0 0 0 0 3 3 TEAM 3 8 1 4 0 0 0 0 0 0 3 3 TEAM 3 8 1 4 0 0 0 0 0 0 3 3 1 TEAM 3 1 3 4 4 1 4 0 0 0 0 0 0 0 3 3 1 TEAM 3 1 5 MISKERSON, WICTO 3 1 1 1 1 1 1 1 1 1 1 1 1 1 1 1 1 1 1	BARNETT, Javarris f 3 8 1 3 2 2 3 1 1 4 1 9 1 MAYFIELD, DeMarris f 2 6 1 3 1 3 0 3 3 5 6 MAYFIELD, DeMarris f 3 15 2 6 4 4 3 4 7 1 12 0 GREEN, Derris g 3 7 0 1 2 3 2 1 3 5 8 4 SHERRILL, KI 0 1 0 0 3 4 0 0 0 0 0 3 3 0 NICKERSON, VICTO 2 5 0 0 2 3 2 1 3 5 6 1 NICKERSON, VICTO 2 5 0 0 2 3 2 1 3 2 6 1 MISTORESON, VICTO 2 5 0 0 2 3 2 1 3 2 6 1 MISTORESON, VICTO 2 5 0 0 2 3 2 1 3 2 6 1 MISTORESON, VICTO 2 5 0 0 2 3 2 1 3 2 6 1 MISTORESON, VICTO 2 5 0 0 2 3 2 1 3 2 6 1 MISTORESON, VICTO 2 5 0 0 2 3 2 1 3 2 6 1 MISTORESON, VICTO 2 5 0 0 2 3 2 1 3 2 6 1 MISTORESON, VICTO 2 5 0 0 2 3 2 2 3 1 1 LEWIS, Colby 1 1 1 1 1 0 0 0 0 0 0 0 3 3 0 TEAM	BARNETT, Javarris f 3 8 1 3 2 2 3 1 4 1 9 1 1 MAYFIELD, DeMariof 2 6 1 3 1 3 0 3 3 5 6 0 0 1 MAYFIELD, DeMariof 2 6 1 1 3 1 3 0 3 3 5 6 0 0 1 1 2 0 1 GREEN, Derrio g 2 7 2 4 0 0 2 1 3 0 6 1 1 2 0 1 GREEN, Derrio g 3 7 0 1 2 3 2 1 3 5 8 4 1 SHERRILL, KI 0 1 0 0 3 4 0 0 0 0 0 3 0 1 NICKERSON, VICTO 2 5 0 0 2 3 2 1 3 5 8 4 1 SHERRILL, KI 0 1 0 0 0 3 4 0 0 0 0 0 3 0 1 NICKERSON, VICTO 2 5 0 0 2 3 2 1 3 5 6 4 1 SHERRICH, MARKER 1 4 0 0 0 1 1 0 7 2 1 WILLIAMS, Terrence 0 1 0 1 1 2 0 2 2 3 1 1 2 LEWIS, Colby 1 1 1 1 1 0 0 0 0 0 0 0 3 0 0 TEAM	BARNETT, Javarris f 3 8 1 3 2 2 3 1 4 1 9 1 1 0 MAYFIELD, DeMariof 2 6 1 13 1 3 0 3 3 5 6 0 0 0 0 MAYFIELD, DeMariof 2 6 1 13 1 13 0 3 3 5 6 0 0 0 0 0 BRASWELL, Chrisc 3 15 2 6 4 4 3 4 7 1 12 0 1 0 0 GREEN, Derrio g 2 7 2 4 0 0 2 1 3 0 6 1 1 0 HENRY, Pierria g 3 7 0 1 2 2 3 2 1 3 5 8 4 1 0 0 HENRY, Pierria g 3 7 0 1 2 2 3 2 1 3 5 8 4 1 0 0 HENRY, Pierria g 3 7 0 1 2 2 2 1 3 5 8 4 1 0 0 HENRY, Pierria g 3 7 0 1 2 2 2 1 3 5 6 1 0 0 HERRILL, KI 0 1 0 0 2 3 2 1 3 2 6 1 0 0 HERRILL, KI 0 1 0 0 0 2 3 2 1 3 2 6 1 0 0 HERRICH, MICKERSON, Victor 2 5 0 0 2 3 2 1 3 2 6 1 0 0 HERRICH, MICKERSON, Victor 2 5 0 0 2 3 2 2 3 1 1 2 0 URLIAMS, Ferrence 0 1 0 1 1 2 0 0 2 2 2 3 1 1 2 0 URLIAMS, Ferrence 0 1 0 1 1 2 0 0 2 2 3 1 1 2 0 0 URLIAMS, Ferrence 0 1 0 1 1 2 0 0 0 0 0 0 3 0 0 0 0 0 TEAM	BARNETI, Javarris f 3 8 1 3 2 2 3 1 4 1 9 1 1 0 0 MAYFIELD, DeMario f 2 6 1 3 1 3 0 3 3 5 6 0 0 0 0 1 MAYFIELD, DeMario f 2 6 1 3 1 3 0 3 3 5 6 0 0 0 0 1 MAYFIELD, DeMario f 2 6 1 3 1 3 0 3 3 5 6 0 0 0 0 1 MAYFIELD, DeMario f 2 7 2 4 0 0 2 1 3 0 6 1 1 0 0 HENRY, Pierria g 3 7 0 1 2 3 2 1 3 5 8 4 1 0 3 SHERRILL, KI 0 1 1 0 0 3 4 0 0 0 0 0 3 0 1 1 0 NICKERSON, Victor 2 5 0 0 2 3 2 1 3 5 8 4 1 0 0 3 SHERRILL, KI 0 1 1 0 0 3 4 0 0 0 1 3 0 0 1 1 0 NICKERSON, Victor 2 5 0 0 2 3 2 1 3 5 8 6 1 0 0 1 MICLAMS, Ferrence 0 1 0 1 1 2 0 2 2 3 1 1 2 0 0 LEWIS, Colby 1 1 1 1 1 0 0 0 0 0 0 3 0 0 0 TEAM

 TOTAL FG%
 1st Half: 7-26 26.9%
 2nd Half: 12-33 36.4%
 Game: 32.2%

 3-Pt. FG%
 1st Half: 2-12 16.7%
 2nd Half: 6-11 54.5%
 Game: 34.8%

 F Throw%
 1st Half: 8-9 88.9%
 2nd Half: 7-12 58.3%
 Game: 71.4%

Officials: Jeff Clark, Sean Hull, Bernard Clinton Technical fouls: Miami-None. Charlotte-None. Attendance: 7281

 Score by Periods
 1st
 2nd
 Total

 Miami
 31
 45
 76

 Charlotte
 24
 37
 61

Points in the paint-UM 32,CHA 20. Points off turnovers-UM 14,CHA 12. 2nd chance points-UM 15,CHA 16. Fast break points-UM 5,CHA 4. Bench points-UM 18,CHA 20. Score tied-3 times. Lead changed-3 times. Last FG-UM 2nd-02:50, CHA 2nd-00:17. Largest lead-UM by 18 2nd-00:24, CHA by 4 1st-18:02.

GAME 29 | vs. Boston College - Page 16

Miami 84, Appalachian State 54 **Game 12 BankUnited Center** 12-30-11

TOTAL FG% 1st Half: 9-31 29.0% 2nd Half: 11-26 42.3% 3-Pt. FG% 1st Half: 3-12 25.0% 2nd Half: 3-10 30.0% FThrow% 1st Half: 3-7 42.9% 2nd Half: 5-9 55.6% Game: 35 1% Game: 27.3% Game: 50.0%

20 57 6 22 8 16 11 19 30 21 54 15 12 2 6 200

Miami 8-4		to	t	3-	pt			re	bou	nds	;						
## Player		fq	fga	fq	['] fga	ft	fta	of	de	tot	pf	tp	a	to	b	s	min
35 Kenny Kadji	f	1	5	0	2	1	2	1	1	2	2	3	0	0	2	0	21
42 Reggie Johnson	c	4	8	0	0	3	3	1	7	8	4	11	1	0	0	2	25
00 Shane Larkin	q	3	6	2	4	3	3	0	2	2	1	11	3	3	0	3	32
01 Durand Scott	ğ	7	9	1	2	2	2	0	2	2	1	17	4	1	0	0	25
04 Trey McKinney Jones	ď	4	6	1	3	2	2	0	3	3	2	11	3	0	0	0	27
05 DéQuan Jónes	-	4	8	0	0	3	7	2	6	8	1	11	0	4	0	1	21
10 Raphael Akpejior	i	0	1	0	0	0	0	0	0	0	0	0	0	0	0	0	2
11 Ryan Quigtar´		0	0	0	0	0	0	0	0	0	0	0	0	0	0	0	2
12 Jústin Heller		0	0	0	0	0	0	0	2	2	0	0	0	1	0	0	2
15 Rion Brown		4	5	2	3	5	6	0	3	3	1	15	0	0	0	2	27
21 Erik Swoope		0	1	0	0	2	2	0	0	0	0	2	0	0	1	0	5
25 Garrius Adams		1	2	1	2	0	0	0	1	1	3	3	1	0	0	0	11
TEAM								1	2	3							
Totals	28	3	51	7	16	21	27	5	29	34	15	84	12	9	3	8	200

TOTAL FG% 1st Half: 14-28 50.0% 2nd Half: 14-23 60.9% 3-Pt. FG% 1st Half: 6-12 50.0% 2nd Half: 1-4 25.0% FThrow% 1st Half: 5-9 55.6% 2nd Half: 16-18 88.9% Game: 54.9% Game: 43 8%

Officials: James Luckie, Ray Natili, Jerry Heater Officials Jaines Stuke, nay watin, Jerry Hedra.
Technical fours: Appalachian State-None. Miami-None.
Attendance: 3363

Score by Periods

1st 2nd Total

Appalachian State 24 30 54

39 45

Points in the paint-ASU 16,UM 34. Points off turnovers-ASU 6,UM 15. 2nd chance points-ASU 5,UM 7. Fast break points-ASU 2,UM 9. Bench points-ASU 16,UM 31. Score tied-2 times. Lead changed-3 times. Last FG-ASU 40-40:35, UM 2nd-02:26. Largest lead-ASU by 3 1st-14:09, UM by 34 2nd-02:26.

Miami 99, UNCG 89 **Game 13** 01-02-12 **BankUnited Center**

UNCG 2-13

32 66 1121 1418 11 18 29 28 89 21 20 0 13 201

TOTAL FG% 1st Half: 16-29 55.2% 2nd Half: 16-37 43.2% 3-Pt. FG% 1st Half: 8-12 66.7% 2nd Half: 3-9 33.3% FThrow% 1st Half: 9-11 81.8% 2nd Half: 5-7 71.4% Game: 48 5% Game: 52.4% Game: 77.8%

	JPL					
fg fga	fg [*] fga	ft fta	of de	tot pf tp	a tob s	min
10 15	0 2	1013	5 7	12 3 30	0 3 2 (33
25	0 0	2 4	1 1	2 4 6	0 1 2	1 15
5 10	0 0	7 8	3 4	7 0 17	3 5 0 3	36
39	1 6	1 2	0 1	1 3 8	2 0 0	1 19
47	1 4	2 2	1 1	2 3 11	2 1 0	1 28
46	3 4	7 7	0 6	6 1 18	3 3 0 4	4 28
12	0 1	1 2	1 1	2 1 3	0 1 0 (8 (
25	2 3	0 0	1 1	2 1 6	1 2 0	1 27
0 0	0 0	0 0	0 0	0 1 0	0 0 0 0	3
0 0	0 0	0 0	0 1	1 0 0	1 2 0 (3
			1 2	3		
59	7 20	3038	13 25	38 17 99	12 18 4	11200
	fg fga 10 15 2 5 5 10 3 9 4 7 4 6 1 2 2 5 0 0	10 15 0 2 2 5 0 0 5 10 0 0 3 9 1 6 4 7 1 4 4 6 3 4 1 2 0 1 2 5 2 3 0 0 0 0	Fig fga fg fga ft fta 10 15 0 2 10 13 2 5 0 0 2 4 5 10 0 7 8 3 9 1 6 1 2 4 7 1 4 2 2 4 6 3 4 7 7 1 2 0 1 1 2 2 5 2 3 0 0 0 0 0 0 0 0 0 0 0 10 13 15 15 15 15 15 15 15 15 15 15 15 15 15	fig fau for fue that of de 1015 0 2 1013 5 7 2 5 0 0 2 1013 5 7 2 5 10 0 0 7 8 4 1 1 1 1 1 1 1 1 1 1 1 1 1 1 1 1 1 1	Fig fqa fq fga ft fta of de tot pf tp 101	fig fag for fig at the of de tot pf tp a to b. 10 15 0 2 10 13 5 7 12 3 30 0 3 2 0 2 5 0 0 2 4 1 1 2 4 6 0 1 2 2 5 10 0 0 7 1 1 2 3 30 0 1 3 2 0 1 2 1 2 1 1 1 2 1 1 2 1 1 1 2 1 1 1 2 1 1 1 2 1 1 1 2 1 1 1 2 1 1 1 1 2 1

TOTAL FG% 1st Half: 16-32 50.0% 2nd Half: 15-27 55.6% 3-Pt. FG% 1st Half: 1-7 14.3% 2nd Half: 6-13 46.2% FThrow % 1st Half: 16-22 72.7% 2nd Half: 14-16 87.5%

Officials: William Humes, Louie Andrakakos, Sean Casady Technical fouls: UNCG-None. Miami-Reggie Johnson. Attendance: 2900

1st 49 49 **2nd Total** 40 89 50 99 Miami

Points in the paint-UNCG 40,UM 38. Points off turnovers-UNCG 25,UM 33. 2nd chance points-UNCG 10,UM 13. Fast break points-UNCG 24,UM 13. Bench points-UNCG 33,UM 27. Score tied-7 times. Lead changed-4 times. Last FG-UNCG 2nd-00:09, UM 2nd-02:34. Largest lead-UNCG by 7 2nd-18:17, UM by 13 2nd-04:17.

No. 21/23 Virginia 52, Miami 51 **Game 14** 01-07-12 **John Paul Jones Arena**

ı	Miami 9-5, 0-1	to	t	3.	pt			re	bou	nds							
ı	## Player					ft	fta									s	min
ı			10	1	2					10	3	14	0	3	1	0	36
ı	42 Reggie Johnson o	3	9	0	0	1	2	6	3	9	3	7	1	2	0	0	33
ı	01 Durand Scott	4	12	0	2	4	4	1	2	3	1	12	3	0	0	1	34
ı	03 Malcolm Grant of	3	12			0	0	1	4	5	3	8	1	2	0	0	35
ı	04 Trey McKinney Jones of	0	2	0	1	0	0	0	3	3	2	0	0	2	0	3	28
ı	00 Shane Larkin	0	1	0	1	0	0	0	4	4	1	0	0	2	0	0	12
ı	05 DeQuan Jones	2	2	1	1	1	1	0	1	1	1	6	0	0	0	0	10
ı	15 Rion Brown	1	3	1	2	1	2	0	1	1	0	4	0	0	0	0	12
ı	TEAM							1		1				1			
ı	Total	18	51	5	17	10	13	13	24	37	14	51	5	12	1	4	200

TOTAL FG% 1st Half: 6-25 24.0% 2nd Half: 12-26 46.2% 3-Pt. FG% 1st Half: 2-8 25.0% 2nd Half: 3-9 33.3% FThrow% 1st Half: 3-5 60.0% 2nd Half: 7-8 87.5% Game: 35.3% Game: 29.4% Game: 76.9%

Virginia 14-1, 1-0	to		3-	pt					ınds							
## Player	fq	fga	fq	fga	١ft	fta	of	de	tot	pf	tp	a	to	b	s	min
23 Scott,Mike f	9	20	0	1	5	7	3	5	8	2	23	1	0	0	1	33
05 Sene, Assane o	1	3	0	0	1	2	1	1	2	3	3	0	0	0	0	24
01 Evans, Jontel o	13	7	0	1	0	0	1	1	2	3	6	4	2	0	2	30
	i 1	5	1	2	0	1	0	2	2	3	3	0	3	0	1	29
13 Zegliński, Sammy č	12	8	2	7	0	0	0	2	2	1	6	2	0	0	0	35
02 Jesperson, Paul	1	2	0	1	0	0	0	0	0	0	2	0	0	0	0	4
22 Brogdon, Malcolm	2	5	1	1	0	0	2	2	4	1	5	2	2	0	0	21
25 Mitchell, Akil	0	3	0	0	0	0	2	5	7	1	0	1	0	0	1	15
32 Atkins, Darion	2	2	0	0	0	0	1	2	3	1	4	0	0	1	0	9
TEAM							1	2	3							
Totals	21	55	4	13	6	10	11	22	33	15	52	10	7	1	5	200

TOTAL FG% 1st Half: 11-29 37.9% 2nd Half: 10-26 38.5% 3-Pt. FG% 1st Half: 1-8 12.5% 2nd Half: 3-5 60.0% FThrow% 1st Half: 3-5 60.0% 2nd Half: 3-5 60.0% Game: 30.8% Game: 60.0%

Officials: Karl Hess, Ray Natili, Sean Hull Technical fouls: Miami-None. Virginia-None. Attendance: 11 283 Score by Periods Miami 17 34 26 26 52 Virginia

Points in the paint-UM 18,VA 16. Points off turnovers-UM 2,VA 8. 2nd chance points-UM 7,VA 12. Fast break points-UM 2,VA 0. Bench points-UM 10,VA 11. Score tied-3 times. Lead changed-5 times. Last FG-UM 2nd-00:33, VA 2nd-00:49. Largest lead-UM by 6 1st-13:19, VA by 10 2nd-16:02.

No. 3 UNC 73, Miami 56 01-10-12 **Dean E. Smith Center**

Miami 9-6, 0-2	to	t	3-	pt			re	bou	ınds	;						
## Player	fq	fqa	ı fq	İfqa	a ft	fta	of	de	tot	pf	tp	a	to	b	S	min
35 Kenny Kadji f	7	11	1	3	1	3	1	1	2	2	16	0	4	1	0	33
42 Reggie Johnson f	6	10	0	0	0	0	1	8	9	4	12	0	2	0	1	30
01 Durand Scott g	4	12	0	2	4	4	1	4	5	3	12	3	2	0	0	38
03 Malcolm Grant of		8	0	5	1	1	0	1	1	0	5	1	1	0	0	27
04 Trey McKinney Jones of		2	0	1	0	0	0	2	2	2	0	2	1	0	1	19
00 Shane Larkin	1	5	1	4	0	0	1	0	1	1	3	4	5	0	6	24
05 DeOuan Jones	1	4	0	0	1	2	1	3	4	1	3	0	1	0	0	10
10 Raphael Akpejiori	1	1	0	0	0	0	0	1	1	1	2	0	0	0	0	2
15 Rion Brown	1	1	1	1	Ō	Ō	Ō	2	2	2	3	Ō	1	Ō	Õ	15
21 Erik Swoope	0	1	0	Ó	Ō	Ō	Ō	ō	ō	ī	Ō	Ō	Ó	Ō	Õ	2
TEAM	-		-	-	-	-	-	2	2	•	-	-	-	-	-	_
Totals	23	55	3	16	7	10	5	24	29	17	56	10	17	1	8	200
TOTAL FG% 1st Half:				%	2nd	Hal	f∙ 1	3-26	50			G	am	p• 4		
3-Pt. FG% 1st Half:						Hal							am			
F Throw % 1st Half:						Hal							am			
			, ,					0.5	0.0,	•		٠.		٠.,	•	,,,

UNC 15-2, 2-0	to		3-	рt	_	_			nds							
## Player		fga	fg	Ιfq	<u>a ft</u>	fta		de	tot	pf	tp			b	S	<u>min</u>
31 Henson, John f	5	13	0	0	1	2	3	11	14	2	11	1	0	0	2	31
40 Barnes, Harrison f	2	12	0	5	2	2	1	3	4	1	6	1	1	1	0	24
44 Zeller, Tyler f	6	11	0	0	4	4	6	4	10	2	16	1	3	1	1	25
01 Strickland, Dexter q	7	9	0	0	0	0	1	2	3	0	14	3	0	0	2	26
05 Marshall, Kendall g	5	7	0	2	2	2	0	2	2	2	12	8	4	0	2	32
11 White, Stilman	0	0	Ō	ō	ō	ō	Ō	ō	ō	ō	0	Õ	Ó	Ō	Ō	2
14 Hubert, Desmond	0	Ō	Ō	Ō	Ō	Ō	Ō	Ō	Ō	1	Ō	Ō	ž	Ō	Ō	5
15 Hairston, P.J.	1	6	i	5	Ō	Ō	Ō	i	1	1	3	1	ī	Ō	i	15
21 Simmons, Jackson		ŏ	Ó	Õ	Õ	ŏ	Õ	i	i	ó	Õ	Ó	ó	Ŏ	ó	1
22 Dupont, David	Õ	Ŏ	Õ	ŏ	Õ	ŏ	Õ	Ó	ò	ŏ	Õ	Õ	ŏ	Ŏ	Õ	i
24 Watts, Justin	ĭ	ž	Ŏ	ŏ	Õ	š	ŏ	ž	ž	ŏ	ž	Õ	ŏ		ĭ	6
30 Crouch, Patrick	i	ĩ	Õ	ŏ	Õ	Õ	Õ	ō	Õ	ŏ	2	Õ	ŏ	Ŏ	ó	ĭ
34 Cooper, Stewart	ò	ò	ŏ	ŏ	ŏ	ŏ	ŏ	ŏ	ŏ	ŏ	ō	ŏ	ŏ	ŏ	ŏ	i
35 Bullock, Reggie	ž	6	ĭ	4	ŏ	ŏ	š	3	6	ŏ	5	ŏ	ĭ	ŏ	ŏ	18
43 McAdoo, James Michae		ž	ó	ō	Õ	ĭ	ĭ	ñ	1	ž	ž	ñ	ó	ñ	1	12
TEAM		2	U	U	U		i	v	i	_	_	v	U	٠	•	12
Totals	21	69	2	16	9	14	16	29	45	11	73	15	12	ว	10	200
TOTAL FG% 1st Half:						Half							ız ame			
3-Pt. FG% 1st Half:						Half							ime			
FThrow % 1st Half:						Half				U			illit			
r IIIIOW 70 IST Hall: S	7- I	101.	0%	0	2110	пан	. 0	-o u.	.U%			G	111116	:. 0	4.3	70

Officials: Bryan Kersey, Les Jones, Tim Kelly Technical fouls: Miami-None. North Carolina-None. Attendance: 20,096

 1st
 2nd
 Total

 25
 31
 56

 40
 33
 73
 Score by Periods
Miami North Carolina

Points in the paint-UM 36,NC 48. Points off turnovers-UM 9,NC 14. 2nd chance points-UM 11,NC 15. Fast break points-UM 8,NC 14. Bench points-UM 11,NC 14. Score tied-2 times. Lead changed-6 times. Last FG-UM 2nd-00:32, NC 2nd-00:24, Largest lead-UM by 1 1st-18:21, NC by 23 2nd-17:05.

Miami 76, Clemson 73 **Game 16 BankUnited Center** 01-18-12

Clemson 9-9 (1-3) ## Player		to	t fga	3-	pt	4	6 1-2			nds		+-		٠.	.		nin
01 Sapp, T.J.	*	1	5	0	3	0	0	1	0	1	1	2	0	0	0	1	19
05 Smith, Tanner	*	8	13	4	7	3	4	Ó	2	2	2	23	5	5	Ō	Ó	36
11 Young, Andre	*	4	12	0	6	0	0	1	1	2	1	8	4	2	0	4	37
24 Jennings, Milton	*	3	7	1	2	2	4	1	4	5	2	9	0	2	2	2	27
31 Booker, Devin	*	3	6	0	1	1	1	1	3	4	3	7	0	2	1	2	25
04 Hall, Rod		0	3	0	0	0	0	0	4	4	0	0	2	0	0	0	13
10 Bacíu, Catalin		4	7	0	0	2	3	2	1	3	1	10	0	0	1	0	19
21 Narcisse, Bryan		1	1	1	1	0	0	0	0	0	2	3	0	0	0	0	7
32 McDaniels, K.J.		3	3	0	0	5	8	3	2	5	1	11	1	0	1	1	17
TEAM																	
Totals		27	57	6	20	13	20	9	17	26	13	73	12	11	5	10	200

TOTAL FG% 1st Half: 13-27 48.1% 2nd Half: 14-30 46.7% 3-Pt. FG% 1st Half: 6-12 50.0% 2nd Half: 0-8 0.0% F Throw% 1st Half: 7-11 63.6% 2nd Half: 6-9 66.7% Game: 30.0% Game: 65.0%

Mi	ami 10-6 (1-2)		to	t	3-	pt			re	bou	nds							
	Player		fq	fga	fq	fga	ft	fta	of	de	tot	pf	tp	a	to	b	s n	<u>nin</u>
	Durand Scott	*	4	5	2	2	0	0	1	5	6	2	10	4	2	0	2	32
03	Malcolm Grant	*	5	12	4	7	2	2	0	3	3	0	16	4	2	0	2	34
04	Trey McKinney Jones	*	4	11	2	5	2	2	0	6	6	3	12	3	4	0	2	31
35	Relilly Rauli	*	5	8	0	2	4	4	0	1	1	5	14	1	0	1	1	24
42	Reggie Johnson	*	2	3	0	0	3	4	1	6	7	4	7	3	2	2	0	29
00	Shane Larkin		0	1	0	0	2	2	1	0	1	1	2	3	1	0	3	12
05	DeQuan Jones		5	7	0	1	0	0	1	1	2	0	10	1	1	0	0	14
15	Rion Brown		2	5	1	3	0	0	1	1	2	1	5	0	2	0	0	24
	TEAM								2		2							
	Totals		27	52	9	20	13	14	7	23	30	16	76	19	14	3	102	200

TOTAL FG% 1st Half: 16-28 57.1% 2nd Half: 11-24 45.8% 3-Pt. FG% 1st Half: 4-9 44.4% 2nd Half: 5-11 45.5% FThrow % 1st Half: 6-6 100% 2nd Half: 7-8 87.5% Game: 51.9% Game: 45.0% Game: 92.9%

Officials: Bryan Kersey, Mike Eades, Raymond Styons Technical fouls: Clemson-None. Miami-None. Attendance: 4,420

Score by Periods	1st	2nd	Total
Clemson	39	34	73
Miami	42	34	76

Points in the paint-CU 36.UM 24. Points off turnovers-CU 11, UM 10. 2nd chance points-CU 8, UM 7. Fast break points-CU 16, UM 8. Bench points-CU 24, UM 17. Score tied-5 times. Lead changed-11 times. Last FG-CU 24, Od-00.05, UM 2nd-01:31. Largest lead-CU by 4 2nd-07:03, UM by 11 1st-13:36.

NC State 78, Miami 73 **Game 17** 01-22-12 **BankUnited Center**

NC STATE 15-5 (4-1)	to	t	3-	pt			re	bou	nds	;						min
## Player	fq	fga	fq	ifga	١ft	fta	of	de	tot	pf	tp	a	to	b	S	min
01 Howell, Richard f	3	5	0	0	1	2	0	3	3	5	7	0	2	0	1	18
05 Leslie,ĆJ f	3	7	0	0	5	8	1	6	7	4	11	3	1	2	2	25
	5	9	4	6		7	0	1	1	2	21	1	2	0	2	38
02 Brown,Lorenzo g	3	8	0	1	1	2	0	4	4	1	7	6	5	1	2	35
21 Williams.CJ g	4	10	2	3	0	0	2	1	3	1	10	0	2	0	0	31
00 Painter, DeShawn	5	12	0	0	8	10	3	4	7	3	18	2	0	1	1	33
03 Johnson, Alex	1	1	0	0	2	2	0	2	2	0	4	2	3	0	2	17
13 Thaey, Thomas de	0	0	0	0	0	0	0	2	2	0	0	0	0	0	0	3
TEAM							2	1	3							
Totals	24	52	6	10	24	131	8	24	32	16	78	14	15	4	10	1200
			-		_		-									

TOTAL FG% 1st Half: 12-27 44.4% 2nd Half: 12-25 48.0% 3-Pt. FG% 1st Half: 3-5 60.0% 2nd Half: 3-5 60.0% FThrow % 1st Half: 12-14 85.7% 2nd Half: 12-17 70.6%

MIAMI 10-/(1-3)	το		3-	pτ			re	DOU	ınas	,						
## Player	fq	fga	fq	fga	ft	fta	of	de	tot	pf	tp	a	to	b	s	min
35 Kenny Kadji f	8	15	0	1	4	6	5	6	11	3	20	2	2	4	2	35
42 Reggie Johnson c	4	5	0	0	4	4	0	4	4	4	12	0	1	1	1	22
01 Durand Scott q	4	11	0	2	0	0	2	4	6	5	8	3	4	0	3	36
03 Malcolm Grant g	0	7	0	5	5	6	0	0	0	0	5	0	1	0	0	21
04 Trey McKinney Jones q	0	2	0	1	0	0	1	4	5	3	0	0	3	0	0	21
00 Shane Larkin	3	7	1	5	2	2	0	1	1	1	9	5	3	0	3	22
05 DeQuan Jones	4	4	0	0	0	1	2	1	3	3	8	0	0	0	2	14
15 Rion Brown	4	9	1	6	1	2	1	3	4	1	10	0	0	0	0	23
21 Erik Swoope	0	1	0	0	1	2	0	0	0	2	1	0	0	0	0	6
TEAM '							1	1	2				2			
Totals	27	61	2	20	17	23	12	24	36	22	73	10	16	5	11	200

TOTAL FG% 1st Half: 7-25 28.0% 2nd Half: 20-36 55.6% 3-Pt. FG% 1st Half: 1-9 11.1% 2nd Half: 1-11 9.1% FThrow% 1st Half: 12-17 70.6% 2nd Half: 5-6 83.3% Game: 44.3%

Officials: Les Jones, Roger Ayers, Brian Dorsey Technical fouls: NC STATE-Leslie, CJ. Miami-None. Attendance: 4371 Score by Periods NC STATE **2nd** 39 46

Points in the paint-ST 26,UM 34. Points off turnovers-ST 21,UM 18. 2nd chance points-ST 9,UM 12. Fast break points-ST 10,UM 8. Bench points-ST 22,UM 28. Score tied-3 times. Lead changed-3 times. Last FG-ST 2nd-00:38, UM 2nd-00:02. Largest lead-ST by 16 1st-01:24, UM by 5 1st-14:19.

GAME 29 | vs. Boston College - Page 17

UNIVERSITI OF MIAMI	UAINE 29	vs. buston conege rage 17
Miami 64, Georgia Tech 49 Game 18 O1-24-12 Philips Arena	Miami 76, Boston College 54 Game 19 01-29-12 Conte Forum	Miami 90, Maryland 86 Game 20 02-01-12 BankUnited Center
## Player fg fga fg fga ft fta of de tot pf tp a to b s min fs fa fg fga fg fta fta of de tot pf tp a to b s min fs fa fg fga fg fta fta of de tot pf tp a to b s min fs fa fg fga fg fta fta of de tot pf tp a to b s min fs fa fg fga fg fta fta of de tot pf tp a to b s min fs fa fg fg fga ft fta of de tot pf tp a to b s min fs fa fg fg fga ft fta of de tot pf tp a to b s min fs fa fg fg fg fta fta of de tot pf tp a to b s min fs fa fg fg fg fg fg fg fg fg fg fg fg fg fg	Miami 12-7; 3-3 ACC	Maryland 13-8 (3-4) tot 3-pt rebounds ## Player fig fag fig af that of de tot pf to a to b s min 30 Ashton Pankey f 5 0 0 0 1 4 3 7 3 2 0 1 0 0 22 35 James Padgett f 4 6 0 0 1 2 1 4 5 0 9 0 2 0 1 0 0 22 12 12
Miami 78, No. 7/5 Duke 74 Game 21	RV Miami 65, Virginia Tech 49 Game 22 02-09-12 BankUnited Center	No. 15/17 FSU 64, RV Miami 59 Game 23
02-05-12 Cameron Indoor Stadium	72 07 12 Pallitoniton conton	02-11-12 Tucker Center
Miami 14-7, 5-3 ACC tot 3-pt rebounds ## Player fg fga fg fga ff fta of de tot pf tp a to b s min	Virginia Tech 13-11 (2-7) tot 3-pt rebounds ## Player fg fga fg fga ft fta of de tot pf tp a to b s min	Miami 15-8 (6-4 ACC) tot 3-pt rebounds ## Player fg fga fg fga ff fta of de tot pf tp a to b s min

WII AIIII 14-7, 3-3 ACC	LU	L.	Э-	pι					IIUS								
## Player	fq	fga	fq	fga	ı ft	fta	of	de	tot	pf	tp	a	to	b	1 2	<u>nin</u>	
	5	8	4	5	1	3	2	6	8	5	15	1	3	0	0	32	
	11			1		10		4		3	27	0	0	0	1	35	
			2	6	1	2	1	2	3	1	7	4	3	0	0	38	
01 Durand Scott q	3	12	0	1	5		4		6	4	11	2	4	0	2	35	
03 Malcolm Grant q	1	9			0	0	0	3	3		2	2	1	0	0	30	
04 Trey McKinney Jones	s 1	4	0	3	0	0	0	1	1	2	2	1	2	0	0	16	
05 DeQuan Jonés	3	5	0	0	3	4	2	6	8	1	9	0	0	0	0	23	
15 Rion Brown	2	4	1	2	0	0	1	0	1	2	5	1	0	0	1	16	
TEAM							2	4	6				1				
Totals	28	67	7	23	15	25	20	28	48	19	78	11	14	0	4	226	
TOTAL FG% 1st Half:	16-3	34 47	1.1	% :	2nd	Halt	f: 1()-28	35.	7%		Ga	ıme	: 4	1.8	%	

Duke 19-4,	, 6-2 ACC tot 3-p	t rebounds	
TOTAL FG% 3-Pt. FG% F Throw %	1st Half: 5-12 41.7%	6 2nd Half: 10-28 35.7% 2nd Half: 2-10 20.0% 2nd Half: 5-10 50.0%	Game: 41.8% Game: 30.4% Game: 60.0%
iotais	20 07 7 2	15 1525 2020 10 1570	11 110 1 220

## Player	fq	fga	fq	['] fga	ft	fta	of	de	tot	pf	tp	a	to	b	S	min
05 Mason Plumlee	f 2	7	0	0	2	3	7	6	13	4	6	0	4	2	0	28
15 Josh Hairston	f 1	4	0	0	0	0	2	0	2	2	2	0	1	1	0	13
00 Austin Rivers	q 7	15	1	7	5	9	2	7	9	3	20	0	2	0	2	43
03 Tyler Thornton	ğ 1	3	1	3	0	0	0	0	0	3	3	1	0	0	0	10
20 Ándre Dawkins	ğ 1	5	1	4	0	0	0	1	1	1	3	1	1	0	0	14
02 Quinn Cook	3	9	0	3	2	4	0	1	1	1	8	4	1	0	1	28
21 Miles Plumlee	1	2	0	0	0	0	2	2	4	3	2	1	0	0	1	24
30 Seth Curry	7	13	4	7	4	6	1	2	3	1	22	4	0	0	3	39
34 Ryan Kellý	3	10	2	7	0	0	3	4	7	4	8	1	2	2	1	26
TÉAM								3	3							
Totals	26	68	9	31	13	22	17	26	43	22	74	12	11	5	8	225

TOTAL FG% 1st Half: 11-30 36.7% 2nd Half: 13-31 41.9% 3-Pt. FG% 1st Half: 4-13 30.8% 2nd Half: 4-14 28.6% FThrow % 1st Half: 2-3 66.7% 2nd Half: 11-13 84.6% Game: 38.2% Game: 29.0% Game: 59.1%

Officials: Karl Hess, Ray Natili, Michael Stephens Technical fouls: Miami-None. Duke-None. Attendance: 9314

Score by Periods	1st	2nd	OT.	Total
Miami	42	27	9	78
Duke	28	41	5	74
IIM - Kadii fouled out	at 0.21 5	in 2nd		

Points in the paint-UM 38,DU 26. Points off turnovers-UM 15,DU 17. 2nd chance points-UM 22,DU 14. Fast break points-UM 6,DU 5. Bench points-UM 16,DU 40. Score tied-6 times. Lead changed-9 times. Last FG-UM 07-02-11, DU 07-01-16. Largest lead-UM by 16 2nd-19:04, DU by 3 1st-08:15.

## Player	`fq	fga	fq	fga	ft	fta	of	de	tot	pf	tp	a	to	b	s i	min
14 Victor Davila f	3	4	0	0	0	0	2	4	6	3	6	1	4	0	0	22
15 Dorian Finney-Smith f	2	6	0	1	0	0	2	6	8	1	4	1	2	1	0	32
10 Marquis Ránkin g	1	3	1	2	0	0	1	3	4	0	3	0	1	0	0	21
11 Erick Green g	7	17	0	4	3	5	1	4	5	1	17	0	2	0	1	39
31 Jarell Eddie g	2	6	2	4	0	0	0	7	7	3	6	1	2	1	2	24
01 Robert Brown	1	5	1	2	0	0	0	3	3	4	3	1	1	1	1	13
04 Cadarian Raines	0	5	0	0	2	2	1	0	1	1	2	1	0	0	1	18
05 Dorenzo Hudson	3	8	1	2	1	2	0	1	1	0	8	5	3	0	1	25
42 C.J. Barksdale	0	0	0	0	0	0	2	0	2	0	0	0	0	0	0	6
TEAM							3		3				2			
Totals	19	54	5	15	6	9	12	28	40	13	49	10	17	3	6	200

TOTAL FG% 1st Half: 9-26 34.6% 2nd Half: 10-28 35.7% 3-Pt. FG% 1st Half: 2-5 40.0% 2nd Half: 3-10 30.0% FThrow% 1st Half: 2-2 100% 2nd Half: 4-7 57.1% Game: 35.2% Game: 33.3% Game: 66.7%

Miami 15-7 (6-3)	tot	3-p	t 4	reb						_	•-		_	!
## Player		_fga								ŊΤ	ιp				<u>s</u>	<u>min</u>
35 Kenny Kadji	f 3	8	1	3	4	6	0	4	4	0	11	0	0	3	0	29
42 Reggie Johnson	с б	11	1	2	2	4	3	4	7	3	15	4	2	1	0	31
00 Shane Larkin	g 5	9	3	5	1	1	0	2	2	2	14	4	1	0	1	31
01 Durand Scott	ğ 1	7	0	1	0	0	1	5	6	1	2	1	3	0	1	28
03 Malcolm Grant	q 1	9	0	5	2	2	0	2	2	0	4	4	2	0	2	28
04 Trey McKinney Jor		6	1	3	0	0	1	2	3	0	7	0	0	0	0	19
05 DeÓuan Jonés	2	5	0	0	0	0	1	1	2	1	4	0	0	3	1	16
10 Raphael Akpejio	ri 0	0	0	0	0	0	0	0	0	0	0	0	0	0	0	0+
11 Ryan Quigtar	0	0	0	0	0	0	0	0	0	0	0	0	0	0	0	0+
12 Jústin Heller	0	0	0	0	0	0	0	0	0	0	0	0	0	0	0	0+
15 Rion Brown	3	3	1	1	1	2	2	1	3	0	8	0	1	0	1	18
21 Erik Swoope	0	0	0	0	0	0	0	0	0	0	0	0	0	0	0	0+
TEAM							1	2	3							
Totals	24	58	7	20	10	15	9	23	32	7	65	13	9	7	6	200

TOTAL FG% 1st Half: 12-31 38.7% 2nd Half: 12-27 44.4% 3-Pt. FG% 1st Half: 3-11 27.3% 2nd Half: 4-9 44.4% FThrow% 1st Half: 3-6 50.0% 2nd Half: 7-9 77.8% Game: 41.4% Game: 35.0% Game: 66.7%

Officials: Sean Corbin, Doug Sirmons, Bernard Clinton Technical fouls: Virginia Tech-None. Miami-None. Attendance: 4292

 1st
 2nd
 Total

 22
 27
 49

 30
 35
 65

Points in the paint-VT 14, UM 24. Points off turnovers-VT 14, UM 13. 2nd chance points-VT 12, UM 8. Fast break points-VT 8, UM 6. Bench points-VT 13, UM 19. Score tied-0 times. Lead changed-0 times. Last FG-VT 20d-03:03, UM 2nd-00:26. Largest lead-VT None, UM by 16 1st-02:48.

Game 23 cker Center

Miami 15-8 (6-4 A	(C)	tot		3-	pt		reb	our	ıds								
## Player		fg 1	fga	fg	fga	ft	fta	of	de	tot	pf	tp	a	to	b	s	<u>min</u>
35 Kenny Kadji	f :	5 8	8	1	4	3	3	2	4	6	4	14	1	3	1	0	32
42 Reggie Johnson	()	2 4	4	0	1	0	0	1	5	6	2	4	1	3	0	1	28
00 Shane Larkin	q '	1 !		0	3	3	4	4	1	5	1	5	1	2	0	1	34
01 Durand Scott		5	12	1	3	1		1	4	5	1	12	3	2	0	2	28
03 Malcolm Grant	g :	3 9	9	1	6	2	2	0	0	0	1	9	3	2	0	1	27
04 Trey McKinney Jo	nés i	1 4	4	1	3	0	0	0	3	3	2	3	1	1	0	0	17
05 DeÓuan Jonés		3 .	5	0	0	1	2	3	2	5	2	7	0	1	0	1	18
15 Rion Brown		2 :	5	1	2	0	0	1	2	3	2	5	0	1	0	0	16
TEAM								1	1	2							
Totals	22		56	5	22	10	113	13	22	35	15	59	10	15	1	6	200

TOTAL FG% 1st Half: 10-27 37.0% 2nd Half: 12-29 41.4% 3-Pt. FG% 1st Half: 2-11 18.2% 2nd Half: 3-11 27.3% FThrow % 1st Half: 4-4 100% 2nd Half: 6-9 66.7% Game: 39.3% Game: 22.7% Game: 76.9%

FSU 17-7 (8-2 ACC)		ţo		3.	pt	٠.	ŗeb										•
## Player	_	тg	rga	ITC	rga			OI	ae	tot	. pr	τp	<u>a</u>	το		5	<u>min</u>
01 Gibson, Xavier	f	2	5	0	1	0	0	1	1	2	1	4	0	0	0	0	15
05 James, Bernard	f	8	13	0	0	2	4	3	3	6	2	18	0	7	4	2	29
03 Loucks, Luke	q	3	7	1	2	0	3	2	4	6	1	7	6	0	0	2	31
04 Dulkys, Deividas	ď	1	3	0	2	0	0	0	1	1	2	2	1	1	0	2	20
21 Snaer, Michael	ď	4	11	2	6	2	2	0	5	5	3	12	2	4	0	0	37
10 White, Okaro	-	2	6	0	2	2	2	3	2	5	3	6	0	0	1	0	25
12 Peterson, Jeff		0	0	0	0	0	0	0	1	1	0	0	0	1	0	0	10
30 Miller, lan		2	4	2	3	5	6	0	0	0	1	11	0	1	0	1	23
50 Kreft, Jon		1	1	0	0	2	2	0	1	1	0	4	0	1	1	0	10
TEAM									2	2							
Totals	2	3	50	5	16	13	319	9	20	29	13	64	9	15	6	7	200

TOTAL FG% 1st Half: 11-27 40.7% 2nd Half: 12-23 52.2% 3-Pt. FG% 1st Half: 3-8 37.5% 2nd Half: 2-8 25.0% FThrow% 1st Half: 3-4 75.0% 2nd Half: 10-15 66.7% Game: 46.0% Game: 31.3% Game: 68.4%

Officials: Roger Ayers, Mike Eades, Dwayne Gladden Technical fouls: Miami-None. Florida State-None. Attendance: 11971

Score by Periods 1st 2nd Total Miami 26 33 59
Florida State 28 36 64

Points in the paint-UM 30,F5 26. Points off turnovers-UM 14,F5 16. 2nd chance points-UM 12,F5 6. Fast break points-UM 8,F5 2. Bench points-UM 15,F5 21. Score tied-9 times. Lead changed-5 times. Last FG-UM 2nd-00:03, F5 2nd-02:16. Largest lead-UM by 5 1st-11:03, F5 by 10 2nd-07:31.

GAME 29 | vs. Boston College - Page 18

No. 8/7 UNC 73, Miami 64	Game 24
02-15-12	BankUnited Center

UNC 22-4 (9-2 ACC)		t	3-	pt					nds							
## Player	fg	fga	fg	ifga	ft	fta	of	de	tot	pf	tp	a	to	b	S	min
31 Henson, John f		14	0	0		2	4	7	11	0	14	2	1	3	1	36
40 Barnes, Harrison f	9	19	3	7		3	4	2	6	2	23	2	0	0	0	32
		13	0	0	1	4	4	4	8	4	9	2	0	1	3	29
05 Marshall, Kendallg	0	6	0	4	5	6	2	0	2	0	5	9	2	0	1	38
35 Bullock, Reggie g	4	10	2	5	0	0	3	4	7	2	10	0	2	1	0	31
11 White, Stilman	0	0	0	0	0	0	0	0	0	1	0	0	0	0	0	2
15 Hairston, P.J.	1	3	0	2	2	2	2	2	4	1	4	1	1	0	1	8
24 Watts, Justin	2	2	0	0	0	0	1	0	1	0	4	0	1	1	1	9
43 McAdoo, James	0	1	0	0	4	6	0	3	3	2	4	1	0	0	1	15
TEAM							4		4				1			
Totals	26	68	5	18	16	23	24	22	46	12	73	17	8	6	8	200

TOTAL FG% 1st Half: 12-32 37.5% 2nd Half: 14-36 38.9% 3-Pt. FG% 1st Half: 0-6 0.0% 2nd Half: 5-12 41.7% FThrow% 1st Half: 6-10 60.0% 2nd Half: 10-13 76.9%

tot 3-pt
 Misami 15-9 (6-5 ACC)
 tot 3-pt
 rebunds

 ## Player
 fg afg fggat ft fta
 of de tot pt to

 35 Kenny Kadji
 f 5 16 1 2 2 2 4 3 7 2 13

 42 Reggie Johnson c 3 7 1 1 4 4 6 6 3 9 3 11

 05 Shane Larkin g 0 2 0 1 0 0 0 0 0 0 2 0 2

 01 Durand Scott g 7 12 1 3 0 0 1 1 2 3 3 15

 03 Malcolm Grant g 1 6 1 6 0 0 0 3 3 2 23

 04 Tery McKinney Jones 4 9 3 5 0 0 1 2 3 3 3 11

 05 DeQuan Jones 10 Raphael Akpejiori 0 10 Raphael Akpejiori 0 2 7 1 5 0 2 1 4 5 4 5

 15 Rion Brown 1 FLAM 10 15

 25 64 8 23 6 8 18 22 40 21 64
 to b s min
0 0 0 35
1 1 0 26
1 0 0 11
2 0 1 33
4 0 0 19
4 0 3 29
2 1 0 17
0 0 0 0 2

TOTAL FG% 1st Half: 14-33 42.4% 2nd Half: 11-31 35.5% 3-Pt. FG% 1st Half: 5-14 35.7% 2nd Half: 3-9 33.3% FThrow% 1st Half: 2-2 100% 2nd Half: 4-6 66.7%

Officials: Bryan Kersey, Brian Dorsey, Raymond Styons Technical fouls: North Carolina-None. Miami-None.

Points in the paint-NC 30, UM 28. Points off turnovers-NC 14, UM 6. 2nd chance points-NC 23, UM 16. Fast break points-NC 10, UM 6. Bench points-NC 12, UM 22. Score tied-3 times. Lead changed-6 times. Last FG-NC 340-00:16, UM 3nd-00:08. Largest lead-NC by 11 2nd-00:16, UM by 9 1st-04:48.

Miami 74, Wake Forest 56 **Game 25** 02-18-12 **BankUnited Center**

Wake Forest 12-15, 3-10 tot 3-pt

## Player	fq	fga	fq	'fga	ft	fta	of	de	tot	pf	tp	a	to	b	s	min
25 Mescheriakov, Nikita f	2	4	0	2	0	0	0	2	2	2	4	0	2	0	0	25
30 McKie,Travis f	3	8	1	3	3	5	0	5	5	2	10	1	3	0	1	36
01 Chennault, Tony q	1	3	1	3	2	2	0	0	0	5	5	3	3	0	1	25
10 Fischer, Chase g	5	9	2	4	0	0	1	3	4	0	12	3	0	0	2	38
11 Harris, C.J. g	5	13	2	5	2	2	1	2	3	1	14	5	1	0	2	35
02 Fields, Anthony	0	0	0	0	0	0	0	0	0	0	0	0	0	0	0	3
04 Green, Daniel	0	0	0	0	2	2	1	1	2	0	2	0	1	0	1	5
33 Desrosiers, Carson	3	9	1	4	0	0	1	1	2	2	7	0	1	1	0	16
40 Walker,Ty	1	2	0	0	0	0	0	3	3	0	2	0	1	2	0	16
41 Godwin, Brooks	0	0	0	0	0	0	0	0	0	0	0	0	0	0	0	0+
42 Jennings, Spencer	0	0	0	0	0	0	0	0	0	0	0	0	0	0	0	0+
43 Ingle, Aaron	0	0	0	0	0	0	0	0	0	0	0	0	0	0	0	0+
45 Keenan,Ryan	0	0	0	0	0	0	0	1	1	0	0	0	0	0	0	1
TEAM							1	1	2							
Totals	ንበ	/Ω	7	21	۵	11	5	10	2/	17	56	12	17	2	7	200

rotats ZU 48 / 21 9 11 5 19 24 12 56
TOTAL FG% 1st Half: 13-25 52.0% 2nd Half: 2-23 30.4%
3-Pt. FG% 1st Half: 5-11 45.5% 2nd Half: 2-10 20.0%
FThrow% 1st Half: 3-4 75.0% 2nd Half: 6-7 85.7% 12 12 3 7 200 Game: 41.7% Game: 33.3% Game: 81.8%

Miami 16-9, 7-5

2 2 15 24 39 11 74 20 9 3 5 200 30 65 1231 2 3 Totals totals 30 65 1231 2 3 1524 39 11: TOTAL FGØ 1st Half: 14-31 45.2% 2nd Half: 16-34 47.1% 3-Pt. FGØ 1st Half: 61-71 35.3% 2nd Half: 6-14 42.9% FThrow 1st Half: 6-00.0% 2nd Half: 2-3 66.7% Officials: Sean Hull, Tim Kelly, Bernard Clinton Technical fouls: Wake Forest-None. Miami-None. Attendance: 4121 Score by Pariods 14-2-3 Table 15-2-4 Table 1 Game: 66.7%

Score by Periods Wake Forest 2nd Total

Wake Forest 34 22 56
Miami 34 40 74
Points in the paint-WF 20,UM 24. Points off turnovers-WF 12,UM 13.
2nd chance points-WF 18,UM 16. Fast break points-WF 7,UM 4.
Bench points-WF 11,UM 20. Score tied-5 times. Lead changed-9 times.
Last FG-WF 2nd-04:46, UM 2nd-01:26.
Largest lead-WF by 6 1st-10:51, UM by 20 2nd-05:41.

Maryland 75, Miami 70 Game 26 **BankUnited Center** 02-21-12

Miami 16-10 (7-6)		to	ot	3-	pt			re	bou	ınds							
## Player		fq	fga	fq	['] fga	ft	fta	of	de	tot	pf	tp	a	to	b	s	min
35 Kenny Kadji	f	5	10	1	1	5	7	3	5	8	1	16	0	1	1	0	35
42 Reggie Johnson	c	1	5	0	0	1	2	2	2	4	1	3	1	2	0	0	15
00 Shane Larkin	q	1	6	0	1	1	2	0	2	2	5	3	3	1	0	0	25
01 Durand Scott	ď	5	11	0	2	4	5	2	3	5	5	14	1	2	0	0	28
03 Malcolm Grant	á	2	5	2		2	2	0	1	1	0	8	0	2	0	1	18
04 Trey McKinney Jone	Ś	5	6	3	4	0	0	0	2	2	0	13	0	1	0	0	28
05 DeQuan Jonés		1	6	0	0	5	6	1	3	4	4	7	0	0	0	2	23
10 Raphael Akpejiori		1	1	0	0	0	0	1	1	2	0	2	0	0	1	1	7
15 Rion Brown (1	4	0	2	2	2	1	0	1	2	4	0	0	0	0	21
25 Garrius Adams		0	0	0	0	0	0	0	0	0	0	0	0	0	0	0	0+
TEAM									2	2							
Totals		22	54	6	15	20	26	10	21	31	18	70	5	9	2	4	200

TOTAL FG% 1st Half: 12-32 37.5% 2nd Half: 10-22 45.5% 3-Pt. FG% 1st Half: 5-13 38.5% 2nd Half: 1-2 50.0% FThrow% 1st Half: 6-7 85.7% 2nd Half: 14-19 73.7% Game: 40 7%

Maryland 16-11 (6-7) tot 3-pt 26 57 4 15 1922 12 24 36 15 75 15 9 4 4 200

TOTAL FG% 1st Half: 12-26 46.2% 2nd Half: 14-31 45.2% 3-Pt. FG% 1st Half: 2-9 22.2% 2nd Half: 2-6 33.3% FThrow% 1st Half: 5-6 83.3% 2nd Half: 14-16 87.5% Game: 45.6% Game: 26.7%

Officials: Les Jones, Tim Nestor, Doug Sirmons Technical fouls: Miami-None. Maryland-None. Attendance: 12871

Score by Periods Miami Maryland **2nd** 35 44 35 31

Points in the paint-UM 26,MD 30. Points off turnovers-UM 10,MD 14. 2nd chance points-UM 13,MD 8. Fast break points-UM 4,MD 4. Bench points-UM 26,MD 10. Score tied-4 times. Lead changed-6 times. Last FG-UM 2nd-00:02, MD 2nd-00:44. Largest lead-UM by 8 1st-03:59, MD by 10 1st-15:32.

Miami 78, No. 15/16 FSU 62 **Game 27 BankUnited Center** 02-26-12

FSU 19-9 (10-4)		τo		3-	pτ					ınas							
## Player		fq	fga	fq	fga	ft	fta	of	de	tot	pf	tp	а	to	b	s	min
01 Gibson, Xavier	f	1	2	0	0	2	2	2	1	3	3	4	2	1	0	0	13
05 James, Bernard	f	4	8	0	0	0	1	3	6	9	2	8	1	1	2	0	33
03 Loucks, Luke	q	0	4	0	3	0	0	0	3	3	4	0	4	3	0	0	26
04 Dulkys, Deividas	ď	3	6	1	4	3	4	1	3	4	5	10	1	2	2	2	25
21 Snaer, Michael		7	13	3	5	3	4	5	3	8	2	20	4	4	0	1	36
10 White, Okaro	-	2	5	0	1	0	2	0	4	4	5	4	1	2	1	0	18
12 Peterson, Jeff		2	5	0	3	0	0	0	0	0	2	4	0	3	0	0	15
24 Space, Antwan		0	1	0	0	0	0	0	1	1	1	0	0	0	0	0	2
30 Miller, lan		5	13	1	6	1	3	1	1	2	3	12	0	2	0	2	24
31 Whisnant, Terry		0	1	0	1	0	0	0	0	0	2	0	0	0	0	0	5
50 Kreft, Jon		0	1	0	0	0	0	0	0	0	0	0	0	0	0	0	3
TEAM									1	1							
Totals		24	59	5	23	9	16	12	23	35	29	62	13	18	5	5	200

TOTAL FG% 1st Half: 10-26 38.5% 2nd Half: 14-33 42.4% 3-Pt. FG% 1st Half: 0-7 0.0% 2nd Half: 5-16 31.3% FThrow % 1st Half: 0-3 0.0% 2nd Half: 9-13 69.2% Game: 21.7%

Miami 17-10 (8-6) tot 3-pt ## Player for food of the country of 7
35 Kenny Kadji f 4 6 2 2 5 8 0 3
00 Shane Larkin g 2 6 1 2 8 9 0 2
01 Durand Scott g 6 11 0 2 5 8 3 4
03 Malcolm Grant g 2 6 2 5 0 0 0 1
04 Trey McKinney Jones 4 7 2 5 1 3 0 6
05 DeQuan Jones 2 3 0 0 2 3 1 3
15 Rion Brown 3 6 2 4 1 1 0 2
25 Garrius Adams 0 0 0 0 1 2 0 0 3 5 15 0 4 5 4 0 13 3 0 0 0 0 4 17 2 2 0 1 0 6 3 1 0 0 4 11 0 2 0 0 1 6 3 1 1 0 0 9 0 0 0 1 1 1 0 1 0 1 3 7 1 6 4 2 0 15 Rion Brown 25 Garrius Adams 23 47 9 20 2334 7 25 32 17 78 11 13 7 7 200

TOTAL FG% 1st Half: 9-24 37.5% 2nd Half: 14-23 60.9% 3-Pt. FG% 1st Half: 2-7 28.6% 2nd Half: 7-13 53.8% FThrow% 1st Half: 4-7 57.1% 2nd Half: 19-27 70.4% Game: 48.9% Game: 45 0%

Officials: James Luckie, Michael Stephens, Earl Walton Technical fouls: Florida State-None, Miami-None

1st 2nd Total 20 42 62 24 54 78 Score by Periods Florida State

Points in the paint-F5 32, JM 20, Points off turnovers-FS 18, JJM 20. 2nd chance points-FS 12, JJM 4. Fast break points-F5 6, JJM 13. Bench points-F5 20, JJM 27. Score tied-2 times. Lead changed-6 times. Last FG-F5 2nd-01:34, JJM 2nd-00:50. Largest lead-FS by 7 1st-05:37, JJM by 17 2nd-06:24.

NC State 77, Miami 73 Game 28 02-29-12 **RBC Center**

	ιυ		Э-	pι					IIIUS							
## Player	fq	fga	fq	'fga	ft	fta	of	de	tot	pf	tp	a	to	b	s	min
00 Shane Larkin *	1	5	0	3	2	2	0	1	1	1	4	2	1	0	3	18
01 Durand Scott *	3	10	0	2	4	4	6	5	11	5	10	3	2	0	0	33
03 Malcolm Grant *	4	12	4	7	2	2	0	3	3	2	14	1	0	0	0	28
35 Kenny Kadji *	3	14	0	4	1	4	3	4	7	3	7	3	1	2	0	36
	5	9	0	1	0	0	3	5	8	4	10	0	1	1	0	18
04 Trey McKinney Jones	0	1	0	1	0	2	0	0	0	1	0	0	0	0	0	10
05 DeQuan Jonés	4	9	0	2	0	1	1	3	4	1	8	0	1	0	0	22
15 Rion Brown	4	9	3	6	4	4	2	2	4	2	15	1	0	0	0	25
25 Garrius Adams	2	4	1	3	0	0	1	0	1	0	5	0	0	0	0	10
TEAM							6		6							
Totals	26	73	8	29	13	19	22	23	45	19	73	10	16	3	3	200
1																

TOTAL FG% 1st Half: 15-41 36.6% 2nd Half: 11-32 34.4% Game: 35.6% 3-Pt. FG% 1st Half: 3-14 21.4% 2nd Half: 5-15 33.3% Game: 27.6% F Throw % 1st Half: 3-5 60.0% 2nd Half: 10-14 71.4% Game: 68.4%

3 3 0 1 5 3 2 1 2 0 3 1 0 1 0 0 1 0 0 0 0 0 1 0 8 0 0 0 03 Johnson, Alex TEAM 28 56 7 16 1426 11 28 39 16 77 19 7 6 3 200

TOTAL FG% 1st Half: 13-31 41.9% 2nd Half: 15-25 60.0% Game: 50.0% 3-Pt. FG% 1st Half: 4-10 40.0% 2nd Half: 3-6 50.0% Game: 43.8% FThrow % 1st Half: 4-7 57.1% 2nd Half: 10-19 52.6%


Officials: Roger Ayers, Sean Hull, Bernard Clinton Technical fouls: Miami-None. NC STATE-None. Attendance: 14682

Score by Periods Miami 36 NC STATE Fouled out: Miami: #1 Scott, D. at :03.1 in 2nd half

Points in the paint-UM 22,ST 34. Points off turnovers-UM 9,ST 8. 2nd chance points-UM 21,ST 13. Fast break points-UM 7,ST 16. Bench points-UM 28,ST 11. Score tied-6 times. Lead changed-4 times. Last FG-UM 2nd-00:30, ST 2nd-01:98. Largest lead-UM by 6 2nd-18:28, ST by 8 2nd-09:24.

Miami - Boston College **Game 29** 03-03-12 **BankUnited Center**


2011-12 Photo Roster




25 Garrius Adams Jr. | G | 6-6 | 193 Apex, N.C. Middle Creek



10 Raphael Akpejiori So. | F | 6-10 | 230 Lagos, Nigeria Sunrise Christian Academy (Kan.)




15 Rion Brown So. | G | 6-6 | 194 Hinesville, Ga. Liberty County



Bishop Daniels
Fr. | G | 6-3 | 175
Raleigh, N.C.
Word of God Christian Academy



45 Julian Gamble Sr. | F/C | 6-10 | 265 Durham, N.C. Southern Durham




Malcolm Grant

Sr. | G | 6-1 | 188

Brooklyn, N.Y.


Robeson/Winchendon/Villanova



12 Justin Heller So. | G | 6-2 | 185 Boca Raton, Fla. West Boca Raton Community




42 Reggie Johnson Jr. | C | 6-10 | 284 Winston-Salem, N.C. Winston-Salem Prep



5 DeQuan Jones Sr. | G/F | 6-8 | 221 Stone Mountain, Ga. Wheeler




35 Kenny Kadji Jr. | F/C | 6-11 | 251 Douala, Cameroon Pendleton/IMG/Florida




Shane Larkin
Fr. | G | 5-11 | 160
Orlando, Fla.
Dr. Phillips (Fla.)




4
Trey McKinney Jones
R-Jr. | G | 6-5 | 216
Milwaukee, Wis.
South Milwaukee/UMKC



11 Ryan Quigtar Sr. | G | 5-11 | 180 Skyway, Wash. Renton



1 Durand Scott Jr. | G | 6-5 | 202 The Bronx, N.Y. Rice High



21 Erik Swoope So. | F | 6-6 | 230 Lake Elsinore, Calif. Harvard-Westlake



Jim Larranaga



Eric Konkol



Michael Huger



Chris Caputo



Mike Summey



GARRIUS ADAMS

Apex, N.C. | Middle Creek

Junior | Guard | 6-6 | 193

As a Junior (2011-12): Sat out 14 games with a lower extremity injury ... Had surgery on Jan. 19 and returned to the court Feb. 18.

As a Sophomore (2010-11): Played in all 36 games, with 24 starts including a stretch of 15 straight during ACC play (1/15-3/6)... Averaged 7.3 points, 3.7 rebounds, 1.8 assists and 1.0 steal in 28.2 minutes per game... Played at least 20 minutes in 33-of-36 games this season, with his 1,014 minutes on the hardwood ranking 17th in program history... Scored in double-figures 12 times, including seven times versus ACC opponents... Grabbed five-plus boards 11 times this season, including a season-high nine in the overtime win over Virginia (2/5).

As a Freshman (2009-10): Averaged 3.8 points and 2.1 rebounds per game, playing in 32 games as a true freshman -- tying Reggie Johnson for the second-most appearances among UM freshmen in 2009-10... Started seven-straight games in ACC play -- also second most among UM freshmen, posting 3.9 points and 1.7 boards per outing versus conference opponents... Knocked down a three-pointer in seven of his last 12 games... Scored in double figures twice, including season- and game-high 13 points at Wake Forest (2/2) on a season-best 4-of-8 shooting from the field -- including a season-best 3-for-5 from beyond the arc -- with three

High School: Ranked among the top 20 shooting guards by ESPN and among top 30 by Scout... Averaged 21.8 points per game as a senior en route to setting a new Middle Creek High School scoring record in career points... In 2009, named to N.C. Basketball Coaches Association District 5 All-District First Team and NCPreps.com All-State Boys Basketball Team... Competed in the North Carolina/South Carolina All-Star Classic... As a junior, averaged 18.2 points and 7.8 rebounds per game en route to NCHSAA 4-A All-State honors... Coached by David Kushner... Averaged 20.1 points per game with his AAU team -- Garner Road, and was named to the all-

tournament team at the Bob Gibbons Tournament of Champions in May 2008... Also recruited by Wake Forest, NC State, Virginia Tech and South Carolina.

Personal: First name is pronounced GARY-us ... Born Nov. 15, 1990 ... Son of Valerie and Gary Adams ... Brother to Devon, Ashley and Destiny ... A sports administration major with aspirations of becoming the general manager of an NBA team... Off the court, enjoys music.

10	_	
<u>۲</u>		_ <u>A</u>
3		0
	2	0
	2	1
	0	0
	2	0
	3	2
1	3	1
2	1	1
4		1
5	4	1
	5	0
	2	1
	8	1
	2	Ö
5	1	2
	1	0
6	2	1
0	1	0
2	2	3
4		1
		0
13	3	0
	3	1
6	3	0
5	0	2
2	2	0
3	3	0
9	1	0
0	1	Ō
	10 P 3 10 4 0 3 6 1 2 4 5 4 9 1 6 5 0 6 0 2 4 3 13 5 6 5 2 3 9 0	110 2 4 2 0 3 6 3 3 6 1 3 2 4 1 5 4 5 9 2 8 16 2 1 1 0 0 1 0 0

0 0

0

Missouri St.

at Alabama

Wake Forest

Duke

2010-11 Opposition P Jacksonville 3 at Memphis N.C. Central 5 10 at Rutgers McNeese St. at FGCU Ole Miss West Virginia Stetson UCF Oral Roberts Rice Akron Pepperdine at Duke 0 at Clemson Florida St. at NC State
UNC
at Virginia Tech
Georgia Tech
Virginia
at Wake Forest
Duke 6 4 at UNCG Clemson at Florida St. Maryland at Géorgia Tech Virginia UNC 10 5

Adams Season / Career Highs

Season: 15, at West Virginia 12/10/11 Career: 16, at UNGC 02/15/11

Rebounds

Season: 8, vs. Tennessee Tech 11/11/11 Career: 9, vs. Virginia 2/5/11

Season: 2 (3x), last at West Virginia 12/10/11 Career: 6, vs. McNeese State 11/24/10

Steals Season: 3, at Ole Miss 11/25/11

Career: 3, (4x) last at Ole Miss 11/25/11

Blocked Shots

Season: 1, vs. Rutgers 11/15/11 Career: 2, (2x) last vs. Boston College 1/19/10

Field Goals

Season: 5, at West Virginia 12/10/11 Career: 6, at UNCG 2/15/11

Field Goal Attempts

Season: 8, (2x) last vs. FGCU 11/22/11

Career: 11, at UNCG 2/15/11 **Free Throws**

Season: 4, vs. UNF 11/19/11 Career: 7, vs. UCF 12/18/10

Free Throw Attempts

Season: 4 (2x) last at Ole Miss 11/25/11

Career: 12, vs. UCF 12/18/10

3-Point Field Goals

Season: 4, at West Virginia 12/10/11 Career: 4 (2x) last at West Virginia 12/10/11

3-Point Field Goal Attempts

Season: 7, vs. FGCU 11/22/11 Career: 7 (4x) last vs. FGCU 11/22/11

Foul Disqualifications

Season: 1, vs. Tennessee Tech 11/11/11 Career: 1, vs. Tennessee Tech 11/11/11

Minutes

3

Season: 32 (2x) last at West Virginia 12/10/11 Career: 40, vs. Virginia 2/5/11

CAREER STAT						Total			3-Point				Throw		٥.		ounds						811			ring
	GS	Min.	Avg		FG	FGA	Pct.	FG	FGA	Pct.	FT			ct.	Off.	Def.	Tot.	Avg.	PF	FO ^	Ast.	TO	Blk	Stl	Pts.	
2009-10 32	/	540	16.9		38	118	.322	26	89	.292	19			655	19	47	66	2.1	20	0	19	25	6	23	121	3.8
	24	1014	28.2		88	227	.388	35	114	.307	51			680	37	95	132	3.7	68	0	66	60	6	37	262	7.3
2011-12 14	6	248	17.7		22	54	.407	15	38	.395	10			556	9	27	36	2.6	17	1_	12	13	1	9	69	4.9
TOTAL 82	37	1802	22.0)	148	399	.371	76	241	.315	80		<u> 22 .</u>	656	65	169	234	2.9	105	<u> </u>	97	98	13	69	452	5.5
ADAMS 2011-	12				TOTA	AL		3-PT	s		FRE	E THR	ows		REB	OUNDS										
Opponent	Date	e	GS	Min	FG	FGA	Pct	3FG	FGA	Pct	FT	FTA	Pct	0	ff De	f Tot	Avg	PF	F0	Α	TO	Blk	St		Pts	Avg
TENNESSEE TECH	11-1	1-11	*	26	1	5	.200	0	2	.000	1	2	.500	2	6	8	8.0	5	1	0	1	0	1		3	3.0
RUTGERS	11-1	5-11	*	24	3	5	.600	3	5	.600	0	1	.000	1	2	3	5.5	1	0	2	3	1	0		9	6.0
UNF	11-1	9-11	*	29	4	8	.500	2	5	.400	4	4	1.000	3	2	5	5.3	0	0	2	1	0	1		14	8.7
FLORIDA GULF COAS	T 11-2	2-11	*	32	2	8	.250	2	7	.286	1	2	.500	0	4	4	5.0	1	0	1	2	0	2		7	8.3
at Ole Miss	11-2	25-11	*	30	1	5	.200	0	2	.000	2	4	.500	1	6	7	5.4	2	0	1	2	0	3		4	7.4
at Purdue	11-2	9-11	*	21	1	5	.200	0	2	.000	0	0	.000	0	1	1	4.7	3	0	1	0	0	0		2	6.5
UMASS	12-0	3-11		DNP -	Lowe	er extrem	ity injury																			
MEMPHIS	12-0	16-11		5	0	0	.000	0	0	.000	0	0	.000	0	0	0	4.0	0	0	0	1	0	0		0	5.6
at West Virginia	12-1	0-11		32	5	7	.714	4	6	.667	1	3	.333	1	2	3	3.9	1	0	2	0	0	1		15	6.8
vs FAU	12-1	7-11		DNP -	Lowe	er extrem	ity injury																			
at Charlotte		2-11		DNP -	Lowe	er extrem	ity injury																			
<u>APPALACHIAN STATE</u>				11	1	2	.500	1	2	.500	0	0	.000	0	1	11	3.6	3	0	1	0	0	0		3	6.3
UNCG		12-12		3	0	0	.000	0	0	.000	0	0	.000	0	1_	1	3.3	0	0	1	2	0	0		0	5.7
<u>Virginia</u>		7-12		DNP -			ity injury																			
UNC		1-12					ity injury																			
CLEMSON		8-12					ity injury																			
NC State		2-12			ntil Fel		to knee s	urgery																		
WAKE FOREST		8-12		16	2	5	.400	2	4	.500	0	0	.000	0	2	2	3.2	0	0	1	0	0	0		6	5.7
at Maryland		21-12		0	0	0	.000	0	0	.000	0	0	.000	0	0	0	2.9	0	0	0	0	0	0		0	5.3
FLORIDA STATE		26-12		9	0	0	.000	0	0	.000	_1_	2	.500	0	0	0	2.7	1_	0	0	1	0	1_		1	4.9
at NC STATE	02-2	9-12		10	2	4	.500	1	3	.333	0	0	.000	1	0	1	2.6	0	0	0	0	0	0		5	4.9

.556

15



RAPHAEL AKPEJIORI

#10

Sophomore | Forward | 6-10 | 230

Lagos, Nigeria | Sunrise Christian Academy (Kan.)

As a Sophomore (2011-12): Averaged 11.9 minutes per game until the return of Reggie Johnson. As a Freshman (2010-11): Saw action in 20 games as a true freshman, averaging 1.6 points and 1.6 rebounds in 4.9 minutes per game ... Productive during his time on the hardwood, with his 12 blocks tying for third most on the squad... UM's second most active player on the glass, pulling down 18.5 percent of the rebounds when he's in the game - including 20.8 percent of the defensive boards... Hit both free throws at UNC Greensboro (2/15), converting five of his last six attempts from the charity stripe during the season... Registered at least one block in four-straight games - including a careerhigh four blocks in the win over McNeese State (11/24), for the second-most blocks in a game by a Cane in 2011.

High School: Kansas All-State Class 1-A Honorable Mention selection... Rated as the No. 64 power forward by ESPN... Helped his team finish with just two losses in 2009-10, with one of those to nationally-ranked power Providence School (Fla.) who won the 2-A FHSAA state title... Poured in a game-high 23 points (including three dunks) and 12 rebounds in a win over Liberal... Added another double-double with 14 points and 10 rebounds against Dodge City... Named to the Fantasy of Lights All-Tournament Team after helping his team to a championship game win over Mansfield Timber-

view... Sat out the 2008-09 season with an injury... Named to the Hawk Challenge All-Tournament Team following back-to-back double-digit scoring performances in the state of Florida... Played AAU basketball for Baltimore Elite... Played in the international game during the 2008 Jordan Brand Basketball Classic in New York City... Coached by Kyle Lindsted at Sunrise Christian.

Personal: Full name is Ethasor Raphael Akpejiori ... Goes by Raphael ... First name is pronounced A-tha-saur ... Last name is pronounced AHK-peh-jour-ee ... Born Oct. 10, 1990 ... A standout in the classroom as well as on the court, majoring in mechanical engineering... Also recruited by Texas A&M, Colorado, USF and UCF.

2010			
Opposition	P	R	<u>A</u>
Jacksonville	0	1	0
at Memphis	2	1	0
N.C. Central	8	5	0
at Rutgers	4	2	0
McNeese St.	2	4	0
at FGCU	1	2	0
West Virginia	0	0	0
Stetson	2	Ō	Ō
UCF	1	1	Ō
Oral Roberts	2	4	Ŏ
Rice	Ō	2	Ō
Pepperdine	3	2	Ō
at Duke	1	3	ŏ
at Clemson	ò	ő	ŏ
Florida St.	2	ŏ	ŏ
UNC	1	ĭ	ŏ
	Ó	Ó	0
at Virginia Tech at UNCG	2	2	0
Maryland	0	0	0
at Alabama	0	1	0
at Alabailla	U	١.	U

Akpejiori Season / Career Highs

Points

Season: 7, vs. Tennessee Tech 11/11/11 Career: 8, vs. NC Central 11/19/10

Rebounds

Season: 7, at Purdue 11/29/11 Career: 7, at Purdue 11/29/11

Assists

Season: 1 (2x), last at Purdue 11/29/11 Career: 1 (2x), last at Purdue 11/29/11

Steals

Season: 1 (2x), last at Purdue 11/29/11 Career: 1, 3x, last at Purdue 11/29/11

Blocked Shots

Season: 4 vs. UNF 11/19/11 Career: 4 (2x), last vs. UNF 11/19/11

Field Goals

Season: 3, vs. Tennessee Tech 11/11/11 Career: 3(2x) last vs. Tennessee Tech 11/11/11

Field Goal Attempts

Season: 4, UNF 11/19/11 Career: 4, UNF 11/19/11

Free Throws

Season: 2 (3x), last vs. Memphis 12/06/11

Career: 4, at Rutgers 11/21/10

Free Throw Attempts

Season: 4, vs. Memphis 12/06/11 Career: 4 (4x), last vs. Memphis 12/06/11

3-Point Field Goals

Season: -Career: -

3-Point Field Goal Attempts

Season: Career: Foul Disqualifications

Season: -Career: -Minutes

Season: 22, vs. UNF 11/19/11 Career: 22, vs. UNF 11/19/11

CAREER	R STA	TIST	rics			Total			3-Point		F	ree Thr	ows		Rebo	ounds									ring
Season	GP	GS	Min.	Avg.	FG	FGA	Pct.	FG	FGA	Pct.	FT	FTA	Pct.	Off.	Def.	Tot.	Avg.	PF	F0	Ast.	TO	Blk	Stl	Pts.	Avg.
2010-11	20	0	98	4.9	5	10	.500	0	0	.000	21	32	.656	13	18	31	1.6	16	0	0	5	12	2	31	1.6
2011-12	19	3	139	7.3	13	25	.520	0	0	.000	10	17	.588	21	10	31	1.6	27	0	2	6	11	3	36	1.9
TOTAL	39	3	237	6.1	18	35	.514	0	0	.000	31	49	.633	34	28	62	1.6	43	0	2	11	23	5	67	1.7

AKPEJIORI 20	11-12			TOTA	L		3-PT:	5		FRE	E THR	ows		REBOU	JNDS									
Opponent	Date	GS	Min	FG	FGA	Pct	3FG	FGA	Pct	FT	FTA	Pct	0ff	Def	Tot	Avg	PF	F0	A	TO	Blk	Stl	Pts	Avg
TENNESSEE TECH	11-11-11		12	3	3	1.000	0	0	.000	1	1	1.000	3	0	3	3.0	1	0	0	0	2	1	7	7.0
RUTGERS	11-15-11		7	1	2	.500	0	0	.000	1	2	.500	0	1	1	2.0	3	0	1	0	0	0	3	5.0
UNF	11-19-11		22	2	4	.500	0	0	.000	1	2	.500	3	1	4	2.7	3	0	0	0	4	0	5	5.0
FLORIDA GULF COAS	T11-22-11		6	0	0	.000	0	0	.000	0	0	.000	0	0	0	2.0	1	0	0	0	1	0	0	3.8
at Ole Miss	11-25-11		2	0	1	.000	0	0	.000	0	0	.000	1	0	1	1.8	0	0	0	0	0	0	0	3.0
at Purdue	11-29-11		14	0	2	.000	0	0	.000	2	2	1.000	5	2	7	2.7	3	0	1	3	0	1	2	2.8
UMASS	12-03-11	*	15	2	2	1.000	0	0	.000	2	3	.667	2	1	3	2.7	4	0	0	0	1	0	6	3.3
MEMPHIS	12-06-11	*	13	0	1	.000	0	0	.000	2	4	.500	1	1	2	2.6	2	0	0	3	1	0	2	3.1
at West Virginia	12-10-11		16	1	3	.333	0	0	.000	1	2	.500	1	1	2	2.6	3	0	0	0	0	0	3	3.1
vs FAU	12-17-11		DNP																					
at Charlotte	12-22-11		1	0	0	.000	0	0	.000	0	0	.000	0	0	0	2.3	0	0	0	0	0	0	0	2.8
APPALACHIAN STATE			2	0	1	.000	0	0	.000	0	0	.000	0	0	0	2.1	0	0	0	0	0	0	0	2.5
UNCG	01-02-12		DNP																					
<u>at Virginia</u>	01-07-12		DNP																					
at North Carolina	01-10-12		2	1	1	1.000	0	0	.000	0	0	.000	0	1	1	2.0	11	0	0	0	0	0	2	2.5
CLEMSON	01-18-12		DNP																					
at Georgia Tech	01-24-12		DNP																					
at Boston College	01-29-12		1	0	0	.000	0	0	.000	0	0	.000	0	0	0	1.8	0	0	0	0	0	0	0	2.3
MARYLAND	02-01-12		10	2	2	1.000	0	0	.000	0	1	.000	1	0	1	1.8	5	1	0	0	0	0	4	2.4
at Duke	02-05-12		DNP																					
VIRGINIA TECH	02-09-12		0	0	0	.000	0	0	.000	0	0	.000	0	0	0	1.7	0	0	0	0	0	0	0	2.3
at Florida State	02-11-12		DNP																					
NORTH CAROLINA	02-15-12		2	0	0	.000	0	0	.000	0	0	.000	0	0	0	1.6	0	0	0	0	0	0	0	2.1
WAKE FOREST	02-18-12		0	0	0	.000	0	0	.000	0	0	.000	0	0	0	1.5	0	0	0	0	0	0	0	2.0
at Maryland	02-21-12		7	1	1	1.000	0	0	.000	0	0	.000	1	1	2	1.5	0	0	0	0	1	1	2	2.0
FLORIDA STATE	02-26-12	*	7	0	2	.000	0	0	.000	0	0	.000	3	1	4	1.6	2	0	0	0	1	0	0	1.9
<u>Totals</u>		3	139	13	25	.520	0	0	.000	10	17	.588	21	10	31	1.6	27	0	2	6	11	3	36	1.9



RION BROWN Sophomore | Guard | 6-6 | 194

0

0

2

0

0 2 1

3 5

2010-11 Opposition P Jacksonville 3

at Memphis N.C. Central

at Rutgers McNeese St.

Ole Miss West Virginia

Oral Roberts

Akron Pepperdine at Duke

at Clemson

Florida St.

at NC State

at Virginia Tech

Georgia Tech

Virginia at Wake Forest

Duke

at UNCG

Clemson

at Florida St.

at Géorgia Tech

Maryland

Virginia UNC

Missouri St.

at Alabama

at FGCU

Stetson

Rice

Brown Season / Career Highs

Season: 15 (3x) last at NC State 2/29/12 Career: 19, vs. Maryland 3/2/11

Rebounds

Season: 6, last vs. Wake Forest, 2/18/12 Career: 8, vs. Georgia Tech 2/3/11

Season: 3 (2x), last vs. Wake Forest, 2/18/12 Career: 3 (4x), last vs. Wake Forest, 2/18/12

Steals

Season: 2 (2x) last, at BC, 1/29/12 Career: 3, vs. NC Central 11/19/10

Blocked Shots

Season: 1, vs. UMass 12/3/11 Career: 1, (4x) last vs. UMass 12/3/11

Field Goals

Season: 5 (2x), last vs. Wake Forest, 2/18/12

Career: 6, vs. Maryland 3/2/11

Field Goal Attempts Season: 9 (3x), last at NC State 2/29/12 Career: 10, at Florida State 2/26/11

Free Throws

Season: 5, vs. Appalachian State 12/30/11 Career: 5 (2x) last vs. App State 12/30/11

Free Throw Attempts

Season: 6, vs. Appalachian State 12/30/11 Career: 6 (2x) last vs. App State 12/30/11

3-Point Field Goals

Season: 4, vs. FAU 12/17/11 Career: 6, vs. Maryland 3/2/11

3-Point Field Goal Attempts Season: 6 (2x) last at NC State 2/29/12

Career: 7, vs. Maryland 3/2/11

Foul Disqualifications Season: -Career: -

Minutes

Season: 28, vs. UNC 2/16/12 Career: 31, vs. NC Central 11/19/10

Hinesville, Ga. | Liberty County

As a Freshman (2010-11): Played in all 36 games, starting all five contests in the postseason - two in ACC Tournament play and three in the NIT... Averaged 4.4 points and 2.0 rebounds in 16.9 minutes per game... Saw 15-plus minutes on the hardwood in each of the final 18 games, including a personal ACChigh 30 minutes in a breakout game versus Maryland (3/2)... Versus the Terps, registered career highs in points (19), field goals made (6), three-pointers made (6) and assists (3)... Finished 6-of-7 from long range, becoming the third Cane to convert six threes in a single game this season (Adrian Thomas and Malcolm Grant each did it twice)... His six three-pointers are the most by a Miami freshman in a decade -- since Darius Rice went 7-for-15 from downtown versus Virginia Tech on Jan. 10, 2001... Also had a big

As a Sophomore (2011-12): Did not play against UNF or Florida Gulf Coast due to illness.


game versus Virginia (2/5) - with the Canes trailing five points with 30 seconds remaining in regulation, sank a deep three-pointer from the U logo, and then with Miami down by three, converted all three free throws with just 13 seconds on the clock to send the game into overtime... Finished with eight points -- with those five in the final 30 seconds of regulation, three rebounds and a block in 24 minutes.

High School: Selected the Class 3-A South Player of the Year by the Georgia Athletic Coaches Association... Listed as a four-star recruit by Rivals and Scout.com... Rated as the No. 15 shooting guard by Scout, No. 47 shooting guard by ESPN and No. 61 nationally by Rivals... Selected as a GHSA State Senior All-Star... As a senior, averaged 22.8 points per game, while shooting 55 percent from the field and 38 percent from beyond the arc... Set school records with a single-game high of 42 points and the singleseason record of 660 points... Selected as the WTOC-TV Player of the Week (1/11/10) after that careerhigh 42-point performance in a win over Burke County... Helped lead his team to the second round of the Georgia 3-A High School State Playoffs... Scored a game-high 28 points (including 10 in the fourth quarter) in a win over West Laurens... Dropped in 28 points for Liberty County in a win over Metter and added 26 points against Bradwell as part of the Gentlemen's Classic Tournament in Statesboro, Ga... Finished with 25 points in Liberty County's win over Thomson... Teammate of Tennessee signee Jordan McRae... Coached by Willie Graham... Played AAU basketball for the Worldwide Renegades.

Personal: First name is pronounced Ryan ... Born Sept. 3, 1991 ... Son of Lisa Brown and Tico Brown, who played basketball at Georgia Tech, in the Continental Basketball Association and overseas. When he retired, Tico was the CBA's all-time leading scorer (8,538 points) and was voted to the All-Time CBA Team ... Brother to Tico Brown II ... Majoring in sports administration... Also recruited by Georgia, Alabama and Virginia.

CAREER	R STA	TIST	TICS			Total			3-Point		F	ree Thr	ows		Rebo	ounds								Scoring
Season	GP	GS	Min.	Avg.	FG	FGA	Pct.	FG	FGA	Pct.	FT	FTA	Pct.	Off.	Def.	Tot.	Avg.	PF	F0	Ast.	TO	Blk	Stl	Pts. Avg.
2010-11	36	5	607	16.9	51	141	.362	32	90	.356	23	33	.697	13	59	72	2.0	54	0	22	33	3	10	157 4.4
2011-12	26	0	476	18.3	51	123	.415	29	74	.392	30	39	.769	21	41	62	2.4	34	0	14	18	1	10	161 6.2
TOTAL	62	5	1083	17 5	102	264	386	61	16/	372	53	72	736	34	100	134	2.2	ጸጸ	n	36	51	4	20	318 51

BROWN 2011	-12			TOTA	L		3-PT	5		FRE	E THRO	ows		REBOU	JNDS									
Opponent	Date	GS	Min	FG	FGA	Pct	3FG	FGA	Pct	FT	FTA	Pct	0ff	Def	Tot	Avg	PF	F0	Α	TO_	Blk	Stl	Pts	Avg
TENNESSEE TECH	11-11-11		17	1	6	.167	1	4	.250	4	4	1.000	1	2	3	3.0	2	0	1	2	0	0	7	7.0
RUTGERS	11-15-11		8	0	4	.000	0	2	.000	0	0	.000	2	2	4	3.5	1	0	1	_1	0	0	0	3.5
UNF	11-19-11		DNP -	- Illness																				
FLORIDA GULF COAS			DNP -	- Illness																				
at Ole Miss	11-25-11		2	0	1	.000	0	1	.000	0	0	.000	0	0	0	2.3	0	0	0	1	0	1	0	2.3
<u>at Purdue</u>	11-29-11		24	1	4	.250	0	3	.000	1_	2	.500	11	3	4	2.8	0	0	0	0	0	0	3	2.5
UMASS	12-03-11		19	2	6	.333	1	2	.500	2	2	1.000	1	1	2	2.6	0	0	0	3	1	0	7	3.4
<u>MEMPHIS</u>	12-06-11		19	1	4	.250	1	2	.500	3	4	.750	0	_1	_1	2.3	0	0	0	0	0	0	6	3.8
at West Virginia	12-10-11		2	0	0	.000	0	0	.000	0	0	.000	0	0	0	2.0	0	0	0	0	0	0	0	3.3
vs FAU	12-17-11		27	5	7	.714	4	5	.800	1	2	.500	0	0	0	1.8	2	0	0	11	0	0	15	4.8
at Charlotte	12-22-11		17	3	5	.600	3	5	.600	2	2	1.000	0	2	2	1.8	3	0	0	2	0	0	11	5.4
APPALACHIAN STAT			27	4	5	.800	2	3	.667	5	6	.833	0	3	3	1.9	1	0	0	0	0	2	15	6.4
UNCG	01-02-12		27	2	5	.400	2	3	.667	0	0	.000	1	1	2	1.9	1	0	1	2	0	1	6	6.4
<u>at Virginia</u>	01-07-12		12	1	3	.333	1	2	.500	1	2	.500	0	_1	_1	1.8	0	0	0	0	0	0	4	6.2
at North Carolina	01-10-12		15	_1	_1	1.000	1	_1	1.000	0	0	.000	0	2	2	1.8	2	0	0	1	0	0	3	5.9
CLEMSON	01-18-12		24	2	5	.400	1	3	.333	0	0	.000	1	1	2	1.9	1	0	0	2	0	0	5	5.9
NC STATE	01-22-12		23	4	9	.444	1	6	.167	1	2	.500	1	3	4	2.0	1	0	0	0	0	0	10	6.1
at Georgia Tech	01-24-12		15	0	3	.000	0	2	.000	0	0	.000	1	0	1	1.9	3	0	1	0	0	0	0	5.8
MARYLÄND	02-01-12		20	1	4	.250	1	3	.333	2	2	1.000	1	2	3	2.1	1	0	1	1	0	0	5	5.5
at Duke	02-05-12		16	2	4	.500	_1	2	.500	0	0	.000	1	0	1	2.0	2	0	1	0	0	_1	5	5.5
VIRGINIA TECH	02-09-12		18	3	3	1.000	1	_1	1.000	_1_	2	.500	2	1	3	2.1	0	0	0	1	0	_1	8	5.6
at Florida State	02-11-12		16	2	5	.400	1	2	.500	0	0	.000	1	2	3	2.1	2	0	0	1	0	0	5	5.6
NORTH CAROLINA	02-15-12		28	2	7	.286	1	5	.200	0	2	.000	1	4	5	2.2	4	0	_1_	0	0	0	5	5.5
WAKE FOREST	02-18-12		26	5	9	.556	1	4	.250	0	0	.000	2	4	6	2.4	2	0	3	0	0	_1	11	5.8
at Maryland	02-21-12		21	1	4	.250	0	2	.000	2	2	1.000	1	0	1	2.3	2	0	0	0	0	0	4	5.7
FLORIDA STATE	02-26-12		13	3	6	.500	2	4	.500	_1_	1	1.000	0	22	2	2.3	0	0	0	0	0	_1	9	5.8
at NC STATE	02-29-12		25	4	9	.444	3	6	.500	4	4	1.000	2	2	4	2.4	2	0	1	0	0	0	15	6.2
Totals		0	476	51	123	.415	29	74	.392	30	39	.769	21	41	62	2.4	34	0	14	18	1	10	161	6.2
iuidis		U	4/0	<u> </u>	123	.413	29	/4	.372	20	27	./09		41	02	2.4	<u> </u>	U	14	10		10	101	0.2



BISHOP DANIELS Freshman | Guard | 6-3 | 175



Raleigh, N.C. | Word of God Christian Academy

As a Freshman (2011-12): Will redshirt after missing most of the fall semester with a foot injury.

High School: A speedy combo guard, known for his high-flying dunks... Has shown improved range after working on his three-point shot... Rated the No. 4 dunker in the 2011 class by Rivals... Also ranked among the nation's top shooting guards - at No. 29 by Scout and No. 46 by ESPN... As a senior, averaged 18 points, 5 rebounds and 4 assists per game en route to a state semifinals appearance and a 23-3 record... Averaged 13 points, 5 assists and 4 rebounds per game as a junior... Played for the same high school as John Wall, the No. 1 draft pick in 2010 by the Washington Wizards.... Played AAU ball for the CP3 All-Stars... Reconfirmed his commitment to the University of Miami after meeting with Coaches Larranaga and Huger.... Also recruited by Purdue, Tennessee, NC State, Rutgers, Colorado, DePaul and Charlotte.

Personal: Born Nov. 2, 19992 ... Given name is DeLante Bishop Daniels ... Son of Bonnie and Eugene Daniels ... The fourth North Carolina native on the roster, joining Reggie Johnson, Garrius Adams and Julian Gamble.



JULIAN GAMBLE

Senior | Forward/Center | 6-10 | 265

Durham, N.C. | Southern Durham

As a Senior (2011-12): Granted a clock extension by the NCAA, allowing the forward to play basketball next season ... Sitting out this year after injuring his left ACL in the summer.

As a Junior (2010-11): Played in all 36 games this season, with 13 starts - including six in ACC play... Averaged 4.0 points, 3.4 rebounds and 0.8 blocks per game, converting 59.8 percent of his field goals... Scored in 33-of-36 games, averaging 7.0 points and 4.8 rebounds over the last six outings, converting 73.9 percent of his field goals... In three NIT games, averaged 7.3 points and 5.7 rebounds while shooting 88.9 percent from the field (8-9).

2008-	-09		
Opposition Florida Southern	P	R	Α
Florida Southern	4	6	0
Southern Miss	0	0	0
Connecticut	0	1	0
San Diego	0	5	3 0
Stetson	1	5 2 3	
at Kentucky	0	3	1
FIU	6	3	1
Robert Morris	0		0
Clemson	0	3	0
at St. John's	10	3	1
UNF	13	13	1
NC Central	6	7	0
FAU	0	0	0
Maryland	0	0	0
at North Carolina	0	0	0
at NC State	2	3	0
at Maryland North Carolina	1	0	0
North Carolina	4	5 2	0
at Florida State	1		1
at Virginia NC State	0	1	0
	0	2	0
Virginia Tech	7	0	0
at Providence at Florida	2	1	0
at rivilud	U	1	U

2009-	10		
Opposition	P	R	Α
NC Central	10	3	1
Nova Southeasteri	15	4	0
Tulane	2	1	0
UNC Wilmington	2	0	0
South Carolina	0	0	0
FGCU	0	1	0
USC Upstate	4	5	4
Minnesota	0	1	0
at Boston College	0	0	0
SC State	0	4	3 0 0 3
at Stetson	4	2	0
FAU	2	1	0
NC A&T		4	3
Bethune-Cookman	10	0	1
at Pepperdine	4	3	1 0 0
Wake Forest	5	2	0
at Virginia Tech	0	0	0
at Virginia	0	0	0
Boston College	4	1	0
at Maryland	0	1	0
Virginia Tech	2	0	0
at Wake Forest	3	3	0
at Florida St.	2 3 9 4	3	1
Georgia Tech	3	3 3 7 5	1
at Clemson Duke	3 4	1	1
		12	1
Virginia NC State	13 6	12	3
at North Carolina	8	4 7	2
Florida St.	0	1	3 0 2 0 1
Wake Forest	5 8 2 4	13	1
	0	13	1
Virginia Tech Duke	1	כ	0
DUKE	4	2	U

2010			
Opposition	P	R	A
Jacksonville	10	5	0
at Memphis	4	3	0
N.C. Central		4	1
at Rutgers	2	1	0
McNeese St.	ž	5	Ö
at FGCU	2 2 4 2 6	Õ	Ö
Ole Miss	1	4	1
West Virginia	7	3	Ó
Stetson	6	7	1
UCF	4	1	0
Oral Roberts	4	0	0
	۷.		
Rice	4	3	1
Akron	3	3	0
Pepperdine	7	0	0
at Duke	/	3	0
at Clemson	4 3 2 7 2 4 2	0	1
BC	4	7	0
Florida St.	2	4	0
at NC State	4	6	2
UNC	0	2 5	0 0
at Virginia Tech	4	5	0
Georgia Tech	5	6	0
Virginia	0	1	0
at Wake Forest	4	7	1
Duke	4	7 2 5	1 2 2
at UNCG	8	5	2
Clemson	5 2 1	4	0
at BC	2	3	0
at Florida St.		0	0
Maryland	2	1	1
at Géorgia Tech	7	4	2
Virginia	2 7 11	5	0
UNC	2	5 3 8 3	1
FAU	8	8	1
Missouri St.	7	3	Ō
at Alabama	2 8 7 7	6	0
acazama	•	-	_

Gamb	le Season / Career Highs
Points	
Career:	13, (2x) last vs. Virginia 2/23/10
Reboui	nds
Career:	13, (2x) vs. Wake Forest 3/11/10
Assists	
Career:	4, vs. USC Upstate 11/28/09
Steals	
Career:	2 (7x), last at Clemson 1/8/11
Blocke	d Shots
Career:	4, at North Carolina 3/2/10
Field G	oals
Career:	6, vs. Virginia 2/23/10
Field G	oal Attempts
Career:	10, at North Carolina 3/2/10
Free Th	rows
Career:	7, vs. UNF 12/31/08
Free Th	row Attempts
	10, vs. UNF 12/31/08
3-Point	t Field Goals
Career:	1, at North Carolina 3/2/10
3-Point	t Field Goal Attempts
	2, at North Carolina 3/2/10
Foul Di	squalifications
Career:	5x, last at Wake Forest 2/9/11
Minute	ic .
	28 vs. Wake Forest 3/11/10

	GAMBL	E CA	REE	R STAT	TISTIC	S	Total			3-Point		F	ree Thr	ows		Reb	ounds								Scor	ing
ı	Season	GP	GS	Min.	Avg.	FG	FGA	Pct.	FG	FGA	Pct.	FT	FTA	Pct.	Off.	Def.	Tot.	Avg.	PF	F0	Ast.	TO	Blk	Stl	Pts.	Avg.
	2008-09	24	0	179	7.5	20	46	.435	0	0	.000	17	29	.586	22	39	61	2.5	23	0	8	4	14	3	57	2.4
ı	2009-10	33	11	440	13.3	45	94	.479	1	4	.250	24	34	.706	39	57	96	2.9	59	2	24	37	25	17	115	3.5
ı	2010-11	36	13	546	15.2	61	102	.598	0	1	.000	21	49	.429	41	83	124	3.4	92	3	18	33	30	14	143	4.0
	TOTAL	93	24	1165	12.5	126	242	.521	1	5	.200	62	112	.554	102	179	281	3.0	174	5	50	74	69	34	315	3.4

As a Sophomore (2009-10): Among five Hurricanes to play in all 33 games, including 11-straight starts to close the season... Averaged 6.6 points on 52.6 percent shooting from the field and 6.3 rebounds over his last seven starts... For the season, posted 3.5 points, 2.9 rebounds and 0.8 blocks per game, while converting 70.6 percent from the line... Posted multiple blocks in four games, including a career-high four at North Carolina (3/2)... Versus the Tar Heels, added eight points -- including his first career three-pointer to beat the halftime buzzer, seven boards, a career-high tying two steals and two assists in 26 minutes... Grabbed double-figure rebounds twice and five-plus boards seven times, including six times versus conference opponents... Honored with team's "Outstanding Student-Athlete Award" at the 2010 postseason banquet for his efforts on the court and in the classroom.

As a Redshirt Freshman (2008-09): Saw action in 24 games in his first campaign as a Hurricane, including 10 games versus ACC opponents... Among just six ACC freshmen to record a double-double during the season, posting a career-high 13 points and a career-high 13 rebounds in the win over North Florida (12/31), converting 3-of-5 field goals and a season-high 7-of-10 free throws... Also scored in double figures in the win at St. John's (12/27), finishing with 10 points on perfect 4-of-4 shooting from the field and 2-of-2 shooting from the line in 12 minutes... Grabbed five-or-more rebounds five times, including a four-point, five-board effort in 15 minutes versus then- No. 3/3 North Carolina (2/15).

High School: Three-year letterwinner at Southern Durham High School, the same high school as former UM teammate Anthony King... Averaged 18 points, 10 rebounds and five blocks per game as a senior... A two-time all-conference selection... Rated the No. 27 center in the class of 2007 by Scout.com and the No. 4 overall player in the state of North Carolina by Rivals.com... Coached by David Pyper.

Personal: Born Sept. 15, 1989 ... Son of Sarah Gamble ... Brother to Talonny, Javon, William and Raquel ... A sports administration major with a minor in business administration... Off the court, enjoys playing video games... Traveled to Africa during the summer of 2008 with Athletes in Action, getting the opportunity to play basketball with other collegians from across the country, as well as hold basketball clinics for local children... Big body... Great inside game-- team's best post passer... Strong basketball IQ and good skill level... Has shown tremendous growth through his redshirt season in 2007-08 up until the present... Nicknames include "Jules" and "JG".



MALCOLM GRANT

Senior | Guard | 6-1 | 188

Brooklyn, N.Y. | Paul Robeson High | Winchendon Academy (Mass.) | Villanova

Preseason All-ACC, 2011-12 | All-ACC Third Team, 2010-11

As a Senior (2011-12): Missed the game at Chalotte and vs. Appalachian State due to a death in the family. As a Senior (2011-12): Missed the game at Chalotte and vs. Appalachian State due to a death in the family. As a Senior (2011-12): Missed the game at Chalotte and vs. Appalachian State due to a death in the family. As a Senior (2011-12): Missed the game at Chalotte and vs. Appalachian State due to a death in the family. As a senior (2011-12): Missed the game at Chalotte and vs. Appalachian State due to a death in the family. As a senior (2011-12): Missed in the care of the season of the family of the season of the family of the season. As a senior (2011-12): Missed in the senior of the season of the s

at FGCU Ole Miss West Virginia Stetson 19 15 Oral Roberts Rice Akron Pepperdine at Duke 8 5 2 0 at Clemson Florida St. 20 at NC State UNC at Virginia Tech 14 15 Georgia Tech Virginia at Wake Forest Duke 1 16 16 at UNCG Clemson 7 15 at BC at Florida St. 19 Maryland 16 at Géorgia Tech Virginia UNC 16 7 5 3 2 1 16 ō Missouri St. 10 3 at Alabama

2010-11 Opposition P cksonville

at Memphis

N.C. Central

at Rutgers McNeese St.

Grant Season / Career Highs

Season: 22, at Ole Miss 11/25/11 Career: 26, vs. West Virginia 12/4/10

Rebounds

Season: 6, vs. Maryland 2/1/12 Career: 7, at Memphis 11/15/10

Season: 6. vs. Wake Forest, 2/18/12 Career: 9, vs. McNeese State 11/24/10

Season: 2 (7x), last vs. Virginia Tech 2/9/12 Career: 4, vs. North Carolina 3/11/11

Blocked Shots

Career: 1 (3x), last at Memphis 11/15/10

Field Goals

Season: 8, at Ole Miss 11/25/11 Career: 9, at NC State 1/23/11

Field Goal Attempts

Season: 18, at Ole Miss 11/25/11 Career: 18, at Ole Miss 11/25/11

Free Throws

Season: 7, vs. FGCU 11/22/11 Career: 13, vs. West Virginia 12/4/10

Free Throw Attempts

Season: 10, vs. FGCU 11/22/11 Career: 14, vs. West Virginia 12/4/10

3-Point Field Goals

Season: 6, at Ole Miss 11/25/11 Career: 6 (3x), last at Ole Miss 11/25/11

3-Point Field Goal Attempts

Season: 12(2x), last vs. Maryland 2/1/12 Career: 12(2x), last vs. Maryland 2/1/12

Foul Disqualifications

Season: Career: Minutes

Season: 42, vs. FAU 12/17/11 Career: 42, vs. FAU 12/17/11

High School: Prepped for one season at Winchendon Academy in Massachusetts... Graduated from Paul Robeson High School in his native Brooklyn in 2006... At Robeson, selected PSAL Player of the Year and named to the all-city second team... As a senior in 2005-06, averaged 23.0 points, 2.6 rebounds and 2.0 assists per game... Scored more than 1,500 career points... Coached by Todd Myles at Robeson and Michael Byrnes at Winchendon.

Personal: Born June 21, 1988 ... Son of William Duncan and Mary Grant ... Brother to Unique LeVar, and the late Sayeed ... Sports administration major with a minor in English literature... Nicknames include MG and Malky.

CAREER	R STA	\TIS1	ΓICS			Total		:	3-Point		Fi	ree Thr	ows		Rebo	ounds								Scoring
Season	GP	GS	Min.	Avg.	FG	FGA	Pct.	FG	FGA	Pct.	FT	FTA	Pct.	Off.	Def.	Tot.	Avg.	PF	F0	Ast.	TO	Blk	Stl	Pts. Avg.
2009-10	33	8	813	24.6	99	252	.393	61	148	.412	59	78	.756	5	57	62	1.9	43	0	117	66	2	20	318 9.6
2010-11	36	36	1165	32.4	158	378	.418	94	222	.423	122	143	.853	12	53	65	1.8	49	0	115	92	1	31	532 14.8
2011-12	26	26	771	29.7	92	275	.335	57	179	.318	53	67	.791	3	58	61	2.3	31	0	52	45	0	20	294 11.3
TOTAL	95	70	2749	28.9	349	905	.386	212	549	.386	234	288	.813	20	168	188	2.0	123	0	284	203	3	71	1144 12.0

																		12.0
GRANT 2011-12		TOTAL		3-PTS		FRE	ETHROW	IS		OUNDS								
Opponent Date GS	Min	FG FGA	Pct	3FG F	GA Pct	FT	FTA	Pct	Off D	ef Tot	Avg	PF	F0	A TO) Blk	Stl	Pts	Avg
TENNESSEETECH 11-11-11 *	36	4 11	.364	2 7	.286	4	5	.800	0 4	4	4.0	3	0	2 5	0	0	14	14.0
RUTGERS 11-15-11 *	27	5 14	.357	4 1	1 .364	- 5	6	.833	1 1	2	3.0	1	0	2 0	0	0	19	16.5
UNF 11-19-11 *	30	4 11	.364	3 6	.500	2	3	.667	0 3	3	3.0	0	0	2 0	0	1	13	15.3
FLORIDA GULF COAST 11-22-11 *	32	5 14	.357	4 1	1 .364	. 7	10	.700	0 4	4	3.3	1	0	0 0	0	2	21	16.8
at Ole Miss 11-25-11 *	41	8 18	.444	6 1	2 .500	0	0	.000	0 3	3	3.2 3.2	2	0	1 0	0	0	22	17.8
at Purdue 11-29-11 *	35	6 15	.400	2 6	.333	2	2	1.000	0 3	3	3.2	2	0	1 3	0	2	16	17.5
UMASS 12-03-11 *	34	5 14	.357	3 7	.429	2	4	.500	0 2	2	3.0	3	0	2 2	0	1	15	17.1
MEMPHIS 12-06-11 *	29	2 9	.222 .500	1 5	.200	0	0	.000	0 2	2	2.9	1	0	0 2	0	0	5	15.6 15.8
at West Virginia 12-10-11 *	37	7 14		1 6	.167	2	2	1.000	0 2	2	2.8	1	0	2 1	0	1	17	15.8
vs FAU 12-17-11 *	42	2 5	.400	2 2	1.00	0 3	6	.500	0 3	3	2.8	2	0	5 5	0	2	9	15.1
at Charlotte 12-22-11		eath in the f																
APPALACHIAN STATE 12-30-11	DNP - D	eath in the f																
UNCG 01-02-12 *	19	39	.333	1 6	.167	1	2	.500	0 1	1	2.6	3	0	2 0	0	1	8	14.5
at Virginia 01-07-12 *	35	3 12	.250 .250	2 8	.250	0	0	.000	1 4	5	2.8	3	0	1 2	0	0	8	13.9
at North Carolina 01-10-12 *	27	28	.250	0 5	.000	1	1	1.000	0 1	1	2.7	0	0	1 1	0	0	5	13.2
CLEMSON 01-18-12 *	34	5 12	.417	4 7	.571	2	2	1.000	0 3	3	2.7	0	0	4 2	0	2	16	13.4
NC STATE 01-22-12 *	21	0 7	.000	0 5	.000	5	6	.833	0 0	0	2.5	0	0	0 1	0	0	5	12.9
at Georgia Tech 01-24-12 *	30	6 10	.600	4 6	.667	0	0	.000	0 0	0	2.4	1	0	2 1	0	0	16	13.1
at Boston College 01-29-12 *	29	5 12	.417	2 8	.250	4	4	1.000	0 1	1_	2.3	1	0	2 1	0	2	16	13.2
MARYLAND 02-01-12 *	39	3 13	.231 .111	3 1	2 .250	5	6	.833	0 6	6	2.5	1	0	3 4	0	2	14	13.3
at Duke 02-05-12 *	30	1 9	.111	0 5	.000	0	0	.000	0 3	3	2.5	1	0	2 1	0	0	2	12.7
VIRGINIA TECH 02-09-12 *	28	<u> 19</u>	.111	0 5	.000	2	2	1.000	0 2	2	2.5	0	0	4 2	0	2	4	12.3
at Florida State 02-11-12 *	27	<u> 39</u>	.333 .167	1 6	.167	2	2	1.000	0 0	0	2.4	1_	0	3 2	0	_1	9	12.1 11.7
NORTH CAROLINA 02-15-12 *	19	16	.167	1 6	.167	0	0	.000	0 3	3	2.4	2	0	1 4	0	0	3	11.7
WAKE FOREST 02-18-12 *	27	<u>3 11 </u>	.273	3 1		0	0	.000	1 2	3	2.4	0	0	6 3	0	0	9	11.6
at Maryland 02-21-12 *	18	<u> 25</u>	.400	2 5	.400	2	2	1.000	0 1	1_	2.4	0	0	0 2	0	_1	8	11.4
FLORIDA STATE 02-26-12 *	17	2 6	.333	2 5	.400	0	0	.000	0 1	1	2.3	0	0	3 1	0	0	6	11.2
at NC STATE 02-29-12 *	28	4 12	.333	<u>47</u>	.571	2_	2	1.000	0 3	3	2.3	2_	0	<u> </u>	0	0	14	11.3
Totals 26	//1	92 275	.335	5/ 1	79 .318	53	67	.791	3 5	<u>8 61</u>	2.3	31	0	52 45	0	20	294	11.3



county, with an 82-73 victory.

JUSTIN HELLER Sophomore | Guard | 6-2 | 185

High School: After transferring to West Boca, played one year of varsity basketball for the Bulls... Among top 30 three-point scor-

ers in Palm Beach County in 2009-10... The Bulls were the only team to beat powerhouse Dwyer, the top-ranked high school in the

Personal: Born on Dec. 26, 1991 ... Son of Neal Heller and Liz Heller ... Brother to Anthony Anderson ... Majoring in business, with

Boca Raton, Fla. | West Boca Raton Community

As a Freshman (2010-11): Walked onto the team... Practiced, but did not see any game time.

aspirations of becoming a CEO... Recruited by American and North Florida ... Nickname is J-Hell.

As a Sophomore (2011-12): Saw first-career playing time at Charlotte.

#12

Cai

Heller Season / Career Highs
Points
Career:

Rebounds

Career: 2, vs. Appalachian State 12/30/11

Assists Career:

Steals Career:

Blocked Shots

Career:

Field Goals Career:

Field Goal Attempts

Career: 1, vs. Wake Forest, 2/18/12

Free Throws

Career:

Free Throw Attempts

areer:

3-Point Field Goals

Career:

3-Point Field Goal Attempts

Career:

Foul Disqualifications

Career: Minutes

Career: 2, vs. Appalachian State 12/30/11

CAREER STA Season GP	TISTICS GS Min.	. Av	g.	FG	Total FGA	Pct.	FG	-Point FGA	Pct.	FT	Free F			Off.	Rebo Def.	unds Tot.	Avg.	PF	FO	Ast.	TO	Blk	Stl	Scor Pts.	Āvg.
2011-12 5	0 2	0.4	1	0	1	.000	0	0	.000	0	0	.00	0	0	2	2	0.4	0	0	0	1	0	0	0	0.0
HELLER 2011	-12			TOT	AL		3-PT	s		FRI	E THR	ows		REBO	DUNDS	;									
Opponent	Date	GS	Min	FG	FGA	Pct	3FG	FGA	Pct	FT	FTA	Pct	0ff	Def	Tot	Avg	PF	F0	Α	T0	Blk	Stl		Pts	Avg
at Charlotte	12-22-11		0	0	0	.000	0	0	.000	0	0	.000	0	0	0	0.0	0	0	0	0	0	0		0	0.0
<u>APPALACHIAN STAT</u>	E 12-30-11		2	0	0	.000	0	0	.000	0	0	.000	0	2	2	1.0	0	0	0	1	0	0		0	0.0
at Boston Colleg	e 01-29-12		0	0	0	.000	0	0	.000	0	0	.000	0	0	0	0.7	0	0	0	0	0	0		0	0.0
VIRGINIA TECH	02-09-12		0	0	0	.000	0	0	.000	0	0	.000	0	0	0	0.5	0	0	0	0	0	0		0	0.0
WAKE FOREST	02-18-12		0	0	1	.000	0	0	.000	0	0	.000	0	0	0	0.4	0	0	0	0	0	0		0	0.0
Totals		0	2	0	1	.000	0	0	.000	0	0	.000	0	2	2	0.4	0	0	0	1	0	0		0	0.0



Reggie Johnson

Junior | Center | 6-10 | 284

Johnson Season / Career Highs

Season: 27, at Duke 2/5/12 Career: 27, at Duke 2/5/12

Rebounds

Season: 12, at Duke 2/5/12 Career: 20, vs. FAU 3/16/11

Wi	inston-Salam N.C. Winston-Salam Prop					Career: 20, vs. FAU 3/16/11
W	/inston-Salem, N.C. Winston-Salem Prep					Assists
	<u></u>					Season: 5, vs. FAU 12/17/11
2011 All-ACC Honorable Mention 2010 ACC College Sports Madness ACC Men's Basketb	C All-Tournament Second Team	303	0.10	2040	11	Career: 5, vs. FAU 12/17/11
College Sports Madness ACC Men's Basketh ACC Player of the Week - Feb. 6, 2011	pail Player of the Week - Dec. 19, 2011	Opposition	9-10 P R A	2010 Opposition)-11 P R A	Steals
As a Junior (2011-12): Declared ineligible	e prior to game against Florida State (Feb. 26) a	and reinstat- NC Central	4 0 1	Jacksonville	13 8 0	Season: 2, vs. Appalachian State 12/30/11
ed for Feb. 29 game at NC State In the process	ss of the ongoing joint NCAA-UM inquiry, it was	s discovered Nova Southeast	tern 2 2 0	at Memphis	12 12 0	Career: 2 (4x), last vs. Georgia Tech 2/3/11
that members of Johnson's family received imp basketball coaching staff. Johnson was unaware	iperinissible travel benefits from a member of 'e of the benefits and his family was told they w	The former Tuncurum	n 3 1 0	N.C. Central	12 10 1	Blocked Shots
basketball coaching staff. Johnson was unaware sible by that member of the former basketball c	coaching staff. UM is seeking his immediate rei	instatement South Carolina	7 7 1	at Rutgers	12 14 0	Season: 5, vs. FAU 12/17/11
from the NCAA Sat out the first nine games of	of the season after successfully undergoing surg	gery on June FGCU	5 2 0	McNeese St.	12 9 0	Career: 5 (2x) last vs. FAU 12/17/11
from the NCAA Sat out the first nine games of 30 to repair a torn meniscus in his right knee. He on June 27 and underwent a MRI on June 28.	ie injuieu die kileë durilig a pick-up game With	teammates USC Upstate Minnesota	13 6 0 2 1 1	at FGCU Ole Miss	11 10 1 17 10 1	
As a Sophomore (2010-11): Earned All-	I-ACC honorable mention accolades Appeare	red in all 36 at Boston Collec	ge 7 3 0	West Virginia	17 10 1 14 7 0	Field Goals
As a Sophomore (2010-11): Earned All- games, making 34 starts - tying for the third mo with 11.9 points, a team-high 9.6 rebounds an	nost in program hístory Averaged nearly à dou	uble-double SC State	ge / 3 0 1 11 6 1	Stetson	6 7 2	Season: 11, at Duke 2/5/12
percent from the field - the third-highest perce	entage in a season in UM history (minimum 20	00 field goal at Stetson	0 0 0	UCF	6 6 0	Career: 11, at Duke 2/5/12
percent from the field - the third-highest perce attempts) His 347 season boards are the most 1964-65 and rank sixth in UM history Grabbed	t for a Cane since Rick Barry notched a school-re	ecord 475 in FAU	8 10 1	Oral Roberts	14 12 0	Field Goal Attempts
1964-65 and rank sixth in UM history Grabbed	u a ceam-nigh 21./ percent of the available rebo	ounds while NC A&T	5 8 1	Rice	7 6 2	Season: 17, at Duke 2/5/12
boards (7th in the nation) Among the ACC's le	eaders in several categories, ranking fourth in	rebounding Bethune-Cookn		Akron	21 12 1	Career: 17 (2x), last at Duke 2/5/12
1964-b3 and rank sixth in UM history Grabbed on the court — 26.8 percent of the defensive boboards (7th in the nation) Among the ACC's le (28th in the nation), second in offensive relocation 20th in scoring Among the ACC's most improve average increasing 5.5 points per game and his points and 12.0 rebounds, shooting 70.6 perce (3-3) over three NIT games Scored in double fia a career-high 25 points in the road win at his herbounds 16 times, with 15-onlys boards there the rebounds of the presence of the property of the propert	unds (3.5 pg), fourth in defensive rebounds (6.1 pg) and hhis scoring Wake Forest	8 7 0 0 3 0	Pepperdine at Duke	12 15 0 22 9 0	Free Throws
average increasing 5.5 points per game and his r	rebounding jumping 5.0 boards an outing. With	h his scoring Wake Forest veraged 12.3 at Virginia Tech		at Duke at Clemson	6 8 1	Season: 7, vs. FAU 12/17/11
points and 12.0 rebounds, shooting 70.6 perce	ent from the field (17-24) and 100 percent from	rom the line at Virginia	6 8 1	BC		Career: 9, at Wake Forest 2/9/11
טיין טיפר urree NTT games Scored in double f a career-high 25 noints in the road win at his b	ngures in 23 games, with four 20-point outings nometown Wake Forest (2/9) Pulled down do	s - including buble-figure Boston College	15 9 0	Florida St.	7 9 0	Free Throw Attempts
rebounds 16 times, with 15-plus boards three til win over FAU (3/16) Those 20 boards are the m the return of Miami basketball in 1985-86 Ad double of the season - the fourth-most in the	imes - including a career-high 20 in the NIT ope	ening-round at Maryland	0 2 0	at NC State	20 14 1	Season: 10 (2x), last at Duke 2/5/12
win over FAU (3/16) Those 20 boards are the m	most for an ACC player this season and most for a	a Cane since Virginia Tech 13th double at Wake Forest	7 4 1 8 6 1	UNC	11 13 2 6 10 2	Career: 12, at Wake Forest 2/9/11
-double of the season - the fourth-most in the	ACC and tied with All-American Tim James for	r third-most at Wake Forest at Florida St.	8 6 1 2 0 0	at Virginia Tech Georgia Tech		
by a Hurricane in a single season (since the retu As a Redshirt Freshman (2009-10): Ap second-most games played by a freshman in 20 while converting 52.2 percent from the field and freshmen, tied for third in rebounds and ninth	ırn of the program in 1985-86).	lams for the Georgia Tech	10 7 0	Georgia iech Virginia	9 10 2 16 8 1	3-Point Field Goals
AS a Keashirt Freshman (2009-10): App second-most games played by a freshman in 20	opeared in 32-01-33 games tying Garrius Ad 109-10 - Averaged 6.4 points and 4.6 rehound	lams for the at Clemson	5 4 0	at Wake Forest	25 7 1	Season: 1 (3x), last vs. UNC 2/16/12
while converting 52.2 percent from the field and	d a team-best 78.5 percent from the foul line	Among ACC Duke	0 1 0	Duke	16 7 3	Career: 1 (3x), last vs. UNC 2/16/12
freshmen, tied for third in rebounds and ninth	in scoring Hit 23 of his last 27 free throws an	ind 66 of his Virginia	0 0 0	at UNCG	2 4 0	3-Point Field Goal Attempts
lest 80, shooting 82.4 percent from the line versi to rank ninth in the league Scored in double last four, and grabbed 10-plus boards three tin 13.7 points on 66.7 percent shooting from the stripe (17-20) 8.0 boards and 1.7 blocks per to ACC All-Tournament Second Team honors If	ous conterence opponents — pest among the AC - figures in seven games, including in three of t	C's big men, the season's	6 4 0	Clemson	7 9 2	Season: 2, vs. Virginia Tech 2/9/12
last four, and grabbed 10-plus boards three tim	nes Came on strong at the end of the season	n, averaging at North Carolin		at BC	15 6 2	Career: 2, vs. Virginia Tech 2/9/12
13.7 points on 66.7 percent shooting from the	e tioor (12-18) including 85.0 percent from	the charity Florida St.	12 3 0 22 4 2	at Florida St. Maryland	17 12 0 12 16 3	Foul Disqualifications
to ACC All-Tournament Second Team honors T	Turned in a season-high 22 points (tving forme	er Hurricane Virginia Tech	5 12 1	at Georgia Tech	4 12 0	Season: 1, last vs. Maryland, 2/1/12
adding the blaz for most points in an Acc roundar	intent game) on a perfect o-of-o enorthorn the	Duke	14 8 0	Virginia	8 6 1	Career: 6x, last vs. Maryland, 2/1/12
adding 6-01-6 Shooting from the line, four boar opening-round win against Wake Forest (2/11)	rrus, two assists and a blocked shot in the ACC i	Tournament		UNC	12 4 0	Minutes
freshman record, becoming the first rookie to f	finish 100 percent from the field in a tourney	game (minimum seven field goals	s made), breaking	FAU	14 20 1	Season: 36, vs. FAU 12/17/11
the previous freshman high of 81.8 percent (9-1	11) set by Maryland's Ernest Graham in 1978	. His 8-for-8 field goals against Wa	ke Forest also tied	Missouri St.	9 9 3	· ·
a scriour-record for field goal percentage in a G Improved Player" and recognized as the team's I	yame, marching reammare Dwayne Collins' 8- leading free throw shooter at UM's 2010 nostse	-vi-o enori againsi idiane (11/19) eason banquet.	, seiectea "Most	at Alabama	14 7 0	Career: 36, vs. FAU 12/17/11
adding 6-01-6 shouting from the line, four boad opening-round win against Wake Forest (3/11) freshman record, becoming the first rookle to fit her previous freshman high of 81.8 percent (9-1 a school-record for field goal percentage in a glimproved Player" and recognized as the team's 1 High School: Competed in basketball and championship in basketball, finishing with 25 p. All. Morthwest selection, led the learny with 2.4	d track & field at Winston-Salem Prep Helpec	d guide the Phoenix to the North	Carolina 1-A state			
cnampionship in basketball, finishing with 25 po	noints and a state championship record 23 rebout	unas en route to the title and MVP l	nonors Iwo-time in 2007-08 Otheri	individual honore inclu	ded NC Prens com	
1-A Player of the Year, NC Preps.com All-State Te	eam, Triad Sports Weekly County Player of the Ye	'ear and Triad Sports Weekly All-Fo	rsyth County Basketl	ball Team Considered	l a four-star recruit by	y Scout.com, which ranked him 17th among centers
Coached by Andre Gould Played AAU basketba	all for Boo Williams.	noral artemaior Mickeamaic Di- I	Zan Alco roccuited	hu Waka Earast Vira:-:	a Toch Vauiorand VCI	Off the court enjoys playing vides games Dlay-1
basketball in China during the summer of 2010	(a Jonnson Brotner to Chrisalyn Boston A III O with Athletes in Action Did not plav in 2008	berai arts major Nickname is Big i 8-09. but worked hard in practice. o	Reg Also recruited on conditioning and	in the weight room	Lost approximately 4	U Off the court, enjoys playing video games Played 40 pounds since arriving on campus in the summer of
2008 Provides a big body inside with a 7-2 win	ingspan Has great hands, as well as good agil	lity and foot speed Has a younge	r sister.		,,	5 - 1 - 1 - 1 - 1 - 1 - 1 - 1 - 1 - 1 -
CAREER STATISTICS	Total 3-Poin	nt Free Thro	ws	Rehounds		Scoring

CAREER	R STA	TIST	TICS			Total			3-Point		F	ree Thr	ows		Rebo	ounds								Scoi	ring
Season	GP	GS	Min.	Avg.	FG	FGA	Pct.	FG	FGA	Pct.	FT	FTA	Pct.	Off.	Def.	Tot.	Avg.	PF	F0	Ast.	TO	Blk	Stl	Pts.	Avg.
2009-10	32	6	434	13.6	60	115	.522	0	0	.000	84	107	.785	59	89	148	4.6	70	1	13	24	21	16	204	6.4
2010-11	36	34	935	26.0	165	279	.591	0	0	.000	100	150	.667	126	221	347	9.6	116	4	33	69	45	22	430	11.9
2011-12	18	17	470	26.1	73	145	.503	3	7	.429	41	58	.707	43	83	126	7.0	58	1	26	29	18	11	190	10.6
TOTAL	86	57	1839	21.4	298	539	.553	3	7	.429	225	315	.714	228	393	621	7.2	244	6	72	122	84	49	824	9.6

JOHNSON 201	1-12			TOTA	L		3-PTS	;		FRE	E THRO	ows		REBOL	JNDS									
Opponent	Date	GS	Min	FG	FGA	Pct	3FG	FGA	Pct	FT	FTA	Pct	Off	Def	Tot	Avg	PF	F0	Α	TO	Blk	Stl	Pts	Avg
vs FAU	12-17-11		36	4	6	.667	0	0	.000	7	10	.700	2	7	9	9.0	3	0	5	2	5	1	15	15.0
at Charlotte	12-22-11	*	26	3	7	.429	0	0	.000	5	6	.833	2	5	7	8.0	2	0	3	4	2	0	11	13.0
APPALACHIAN STATE	12-30-11	*	25	4	8	.500	0	0	.000	3	3	1.000	11	7	8	8.0	4	0	1	0	0	2	11	12.3
UNCG	01-02-12	*	15	2	5	.400	0	0	.000	2	4	.500	11	1	2	6.5	4	0	0	1	2	1	6	10.8
<u>at Virginia</u>	01-07-12	*	33	3	9	.333	0	0	.000	1	2	.500	6	3	9	7.0	3	0	1	2	0	0	7	10.0
at North Carolina	01-10-12	*	30	6	10	.600	0	0	.000	0	0	.000	1	8	9	7.3	4	0	0	2	0	1	12	10.3
CLEMSON	01-18-12	*	29	2	3	.667	0	0	.000	3	4	.750	1	6	7	7.3	4	0	3	2	2	0	7	9.9
NC STATE	01-22-12	*	22	4	5	.800	0	0	.000	4	4	1.000	0	4	4	6.9	4	0	0	_1	1	1	12	10.1
at Georgia Tech	01-24-12	*	24	4	11	.364	0	0	.000	0	0	.000	0	7	7	6.9	4	0	2	1	0	0	8	9.9
at Boston College	01-29-12	*	28	4	8	.500	0	0	.000	4	5	.800	3	2	5	6.7	2	0	1	1	1	1	12	10.1
MARYLAND	02-01-12	*	25	6	13	.462	_1	1	1.000	0	0	.000	2	3	5	6.5	5	1	1	3	1	1	13	10.4
at Duke	02-05-12	*	35	11	17	.647	0	1	.000	5	10	.500	8	4	12	7.0	3	0	0	0	0	1	27	11.8
VIRGINIA TECH	02-09-12	*	31	6	11	.545	_1	2	.500	2	4	.500	3	4	7	7.0	3	0	4	2	1	0	15	12.0
at Florida State	02-11-12	*	28	2	4	.500	0	1	.000	0	0	.000	1	5	6	6.9	2	0	1	3	0	1	4	11.4
NORTH CAROLINA	02-15-12	*	26	3	7	.429	1	1	1.000	4	4	1.000	6	3	9	7.1	3	0	1	1	1	0	11	11.4
WAKE FOREST	02-18-12	*	24	3	7	.429	0	0	.000	0	0	.000	1	7	8	7.1	3	0	2	_1	1	_1	6	11.1
at Maryland	02-21-12	*	15	1	5	.200	0	0	.000	1	2	.500	2	2	4	6.9	1	0	1	2	0	0	3	10.6
FLORIDA STATE	02-26-12		DNP																					
at NC STATE	02-29-12	*	18	5	9	.556	0	1	.000	0	0	.000	3	5	8	7.0	4	0	0	1	1	0	10	10.6
<u>Totals</u>		17	470	73	145	.503	3	7	.429	41	58	.707	43	83	126	7.0	58	1	26	29	18	11	190	10.6



DEQUAN JONES

2008-09

Ó

Senior | Guard/Forward | 6-8 | 221

Opposition

Southern Miss

Connecticut

orida Southern

Stone Mountain, Ga. | Wheeler

As a Senior (2011-12): Became eligible to play on Dec. 21 ... In September was told he would not participate in competition during the 2011-12 men's basketball season as the NCAA and University continued their joint investigation.

As a Junior (2010-11): Played in 28 games with 10 starts, averaging 4.5 points and 2.5 rebounds per game, converting 41.9 percent from the field... Grabbed five-ormore boards five times, including in NIT quarterfinal effort at Alabama (3/23)... Versus the Crimson Tide, poured in a season-high 12 points on 4-of-8 shooting from the field - including a few highlight-reel dunks, with five rebounds and a career-high three steals in a season-high 30 minutes... Put up a season-high three blocks and grabbed a pair of steals in the NIT second-round win over Missouri State (3/21)... Returned to the hardwood on Feb. 13 versus No. 5/5 Duke after missing seven games after sustaining a broken right hand during the Jan. 15 win over Boston College... Back in the starting lineup at UNC Greensboro (2/15) for the first time since returning to the hardwood after the injury, posting four points, five rebounds and an assist in 18 minutes.

As a Sophomore (2009-10): Played in 28 games, starting 20, as a sophomore... Came on strong during the ACC Tournament, averaging 11.7 points -- on 48.1 percent shooting from the field and a team-high 50.0 percent from beyond the arc, with 3.3 boards and 1.0 block through Miami's three-game run... Registered his fourth consecutive start in the ACC semifinal against Duke (3/13), finishing with seven points, two rebounds and a blocked shot... Posted his second-straight 14-point scoring effort on a career-high tying 6-for-11 shooting from the field with four rebounds and a block versus Virginia Tech (3/12) in the ACC Tournament quarterfinal... It

San Diego Stetson OHIO STATE at Kentucky 2 3 0 Robert Morris 0 0 0 2 1 Clemson 4 4 5 5 0 at St. John's NC Central at Boston College Maryland at North Carolina FLORIDA STATE 1 5 0 1 VIRGINIA TECH at NC State 0 1 0 0 0 0 0 0 1 0 1 at Maryland WAKE FOREST at Duke North Carolina at Florida State BOSTON COLLEGE 0 1 0 0 at Virginia 0 at Georgia Tech NC State Virginia Tech at Providence at Florida 0 2009-10 Opposition P NC Central Nova Control Nova Southeastern 9 623551342221130021201201442 Tulane **UNC Wilmington** South Carolina FGCU USC Upstate Minnesota at Boston College SC State at Stetson Bethune-Cookman 5 at Pepperdine Wake Forest at Virginia Tech 0 at Virginia Boston College at Maryland Virginia Tech at Wake Forest at Florida St. 0 6 4 2 0 4 0 0 2 at Clemson Duke 0 0 0 Virginia Florida St. 0 Wake Forest Virginia Tech Duke

2010-11 Opposition P Jacksonville 5 at Memphis N.C. Central 2 3 2 2 0 4 1 0 at Rutgers McNeese St. 0 1 0 0 0 at FGCU Ole Miss West Virginia Stetson Oral Roberts Rice Akron Pepperdine at Duke 3 at Clemson Duke 1 5 0 at UNCG Clemson at BC 3 0 3 6 1 at Florida St. at Georgia Tech Virginia UNC 0 FAU Õ 0 0 Missouri St. at Alabama

Jones Season / Career Highs

Season: 11, vs. Appalachian State 12/30/11

Career: 16, vs. FGCU 11/25/09

Rebounds

Season: 8 (2x) last at Duke 2/5/12 Career: 8 (3x) last at Duke 2/5/12

Season: 3. vs. Florida State 2/26/12 Career: 3 (2x) last vs. Florida State 2/26/12

Steals

Season: 2 (3x), last at Maryland, 2/21/12

Career: 3, at Alabama 3/23/11

Blocked Shots

Season: 3, vs. Virginia Tech 2/9/12 Career: 4, vs. FIU 12/12/08

Field Goals

Season: 5, vs. Clemson 1/18/12

Career: 6 (2x), last vs. Virginia Tech 3/12/10

Field Goal Attempts

Season: 9, at NC State 2/29/12 Career: 11, vs. Virginia Tech 3/12/10

Free Throws

Season: 5, at Maryland, 2/21/12 Career: 5, at Maryland, 2/21/12

Free Throw Attempts

Season: 7, vs. Appalachian State 12/30/11 Career: 7, vs. Appalachian State 12/30/11

3-Point Field Goals

Season: 1 (2x), last at Georgia Tech 1/24/12

Career: 2, vs. Wake Forest 3/11/10

3-Point Field Goal Attempts Season: 2, at NC State 2/29/12

Career: 3 (2x), last vs. Wake Forest 3/11/10

Foul Disqualifications

Season: --Career: --

Minutes

Season: 31, vs. Maryland 2/1/12 Career: 32, vs. Virginia Tech 3/12/10

marked the first back-to-back double-digit scoring performances of his career... Finished with 14 points, connecting on 5-of-7 field goals - including a career-high two three-pointers, with four rebounds, a block and a steal in the ACC Tournament win over Wake Forest (3/11)... Scored 12 first-half points -- including both threepointers -- to set a career high for points in a half... For the season, averaged 5.7 points and 2.1 rebounds per game, while shooting 53.3 percent from the field.

As a Freshman (2008-09): Played in all 32 games, making three starts as a true freshman -- including back-to-back ACC contests at then- No. 5/6 North Carolina (1/17) and versus Florida State (1/21)... Had an electrifying reverse dunk in the first half at then-No. 5/6 North Carolina (1/17) that landed at No. 1 on ESPN's Top 10 Plays of the day... Finished with eight points, a then-season-high tying five rebounds, a blocked shot and an assist versus the Tar Heels in a career-high 27 minutes... Posted four-or-more rebounds seven times... Grabbed a season-high six boards, a blocked shot and a steal in 11 minutes at then-No. 3/4 Duke (2/7)... Converted his first three-pointer as a Hurricane versus Virginia Tech (1/25).

High School: Averaged 15.2 points, 6.7 rebounds and 4.0 blocks per game as a senior en route to Class 5-A Player of the Year honors by the Atlanta Journal-Constitution and Northwest Player of the Year accolades... Also named to EA Sports' All-America Second Team and to the Parade All-America Fourth Team... Ranked as the nation's fifth-best small forward and 28th-best overall player by ESPN.com... Considered a five-star recruit by both Scout.com and Rivals.com... Ranked fourth among small forwards by Rivals.com... Helped Wildcats finish 30-3 with a No. 18 national ranking by USA Today... Team advanced to the state title game, where the Wildcats lost by just three points... Scored 17 points in the semifinal win over Hiram to help Wheeler advance to the finals... Region 6A champions in 2008... Participated in the iS8/Nike Spring High School Classic, earning second team honors... Played three years of varsity basketball... Competed in first two seasons of prep basketball at Stone Mountain... Coached at Wheeler by Doug Lipscomb... Played AAU basketball for the Worldwide Renegades.

Personal: Born June 20, 1990 ... Son of Irene Bell and Clady Jones ... Brother to Camron ... Majoring in liberal arts ... Nickname is "DI"... The most explosive athlete on the squad with dynamic hops... Also recruited by schools including Oregon, Memphis, Florida and Georgia.

CA	REER	R STA	TIST	TICS			Total			3-Point		F	ree Thr	ows		Rebo	ounds								Sco	ring
Sea	ison	GP	GS	Min.	Avg.	FG	FGA	Pct.	FG	FGA	Pct.	FT	FTA	Pct.	Off.	Def.	Tot.	Avg.	PF	F0	Ast.	TO	Blk	Stl	Pts.	Avg.
200	8-09	32	3	353	11.0	33	98	.337	1	13	.077	19	30	.633	20	35	55	1.7	33	0	15	30	12	10	86	2.7
200	9-10	28	20	466	16.6	65	122	.533	6	26	.231	24	36	.667	16	44	60	2.1	31	0	15	40	16	15	160	5.7
201	0-11	28	10	389	13.9	52	124	.419	1	12	.083	22	36	.611	28	42	70	2.5	32	0	14	32	12	14	127	4.5
201	1-12	18	1	314	17.4	43	89	.483	2	7	.286	23	38	.605	24	43	67	3.7	28	0	6	15	9	9	111	6.2
TOT	AL	106	34	1522	14.4	193	433	.446	10	58	.172	88	140	.629	88	164	252	2.4	124	0	50	117	49	48	484	4.6

JONES 2011-1	2			TOTA	\L		3-PTS	;		FRI	E THRO	ows		REBOL	INDS									
Opponent	Date	GS	Min	FG	FGA	Pct	3FG	FGA	Pct	FT	FTA	Pct	0ff	Def	Tot	Avg	PF	FO	Α	TO	Blk	Stl	Pts	Avg
at Charlotte	12-22-11		18	3	6	.500	0	0	.000	1	1	1.000	2	4	6	6.0	4	0	0	1	1	0	7	7.0
APPALACHIAN STAT			21	4	8	.500	0	0	.000	3	7	.429	2	6	8	7.0	1	0	0	4	0	1	11	9.0
UNCG	01-02-12		8	1	2	.500	0	1	.000	1	2	.500	1	1	2	5.3	1	0	0	1	0	0	3	7.0
at Virginia	01-07-12		10	2	2	1.000	1	1	1.000	1	1	1.000	0	1	1	4.3	1	0	0	0	0	0	6	6.8
at North Carolina	01-10-12		10	1	4	.250	0	0	.000	1	2	.500	1	3	4	4.2	1	0	0	1	0	0	3	6.0
CLEMSON	01-18-12		14	5	7	.714	0	1	.000	0	0	.000	1	1	2	3.8	0	0	1	1	0	0	10	6.7
NC STATE	01-22-12		14	4	4	1.000	0	0	.000	0	1	.000	2	1	3	3.7	3	0	0	0	0	2	8	6.9
at Georgia Tech	01-24-12		22	3	5	.600	1	1	1.000	0	0	.000	1	3	4	3.8	0	0	0	1	1	0	7	6.9
at Boston College	01-29-12		13	1	5	.200	0	0	.000	2	2	1.000	1	_1	2	3.6	2	0	0	0	0	0	4	6.6
MARYLAND	02-01-12	*	31	1	7	.143	0	1	.000	3	6	.500	2	2	4	3.6	3	0	1	1	1	2	5	6.4
at Duke	02-05-12		23	3	5	.600	0	0	.000	3	4	.750	2	6	8	4.0	1	0	0	0	0	0	9	6.6
VIRGINIA TECH	02-09-12		16	2	5	.400	0	0	.000	0	0	.000	1	1	2	3.8	11	0	0	0	3	1	4	6.4
at Florida State	02-11-12		18	3	5	.600	0	0	.000	1	2	.500	3	2	5	3.9	2	0	0	1	0	1	7	6.5
NORTH CAROLINA	02-15-12		17	3	5	.600	0	0	.000	0	0	.000	2	1	3	3.9	2	0	1	2	1	0	6	6.4
WAKE FOREST	02-18-12		7	0	11	.000	0	0	.000	0	0	.000	0	1	1	3.7	0	0	0	0	11	0	0	6.0
at Maryland	02-21-12		23	1	6	.167	0	0	.000	5	6	.833	1	3	4	3.7	4	0	0	0	0	2	7	6.1
FLORIDA STATE	02-26-12		27	2	3	.667	0	0	.000	2	3	.667	1	3	4	3.7	1	0	3	1	1	0	6	6.1
at NC STATE	02-29-12		22	4	9	.444	0	2	.000	0	_1	.000	1	3	4	3.7	1_	0	0	_1	0	0	8	6.2
Totals		1	314	43	89	.483	2	7	.286	23	38	.605	24	43	67	3.7	28	0	6	15	9	9	111	6.2



STATISTICS AT FLORIDA

KENNY KADJI Junior | Forward/Center | 6-11 | 251



UM Career: 30, vs. UNCG 01/02/12

Kadji Season / Career Highs

Rebounds UM Career: 12, vs. UNCG 01/02/12

Assists UM Career: 3, vs. UNF 11/19/11

Steals

UM Career: 4, vs. Florida State 2/26/12

Blocked Shots

UM Career: 5, vs. Florida State 2/26/12

Field Goals

UM Career: 10, vs UNCG 01/02/12 Field Goal Attempts

UM Career: 16, vs. UNC 2/15/12

Free Throws

UM Career: 10, vs. UNCG 01/02/12

Free Throw Attempts

UM Career: 13, vs UNCG 01/02/12

3-Point Field Goals

UM Career: 4, at Duke 2/5/12 3-Point Field Goal Attempts

UM Career: 5, at Duke 2/5/12

Foul Disqualifications

UM Career: 1 (2x), last vs. Clemson 1/18/12

Minutes

UM Career: 37 (2x), last vs. Florida St., 2/26/12

Scoring

Douala, Cameroon | Pendleton | IMG Academy | Florida

2011 Orange Bowl Basketball Classic Game MVP

As a Junior (2011-12): Scored a then-season-high 21 points against FAU to earn 2011 Orange Bowl Classic Game MVP honors.

As a Redshirt (2010-11): After transferring to Miami from Florida, the big man sat out the 2010-11 season... Expected to provide front-court depth with his size and shot-blocking ability... After a promising freshman campaign at UF, played in just eight games as a sophomore before having surgery on his back on Feb. 10... Was granted a medical hardship for the 2009-10 season and has three years of eligibility for the Hurricanes.

As a Sophomore at Florida (2009-10): Played in 42 games with Florida over two seasons, before his 2009-10 season was cut short ... As a sophomore in 2009-10, scored a season-high five points and grabbed a season-best three rebounds in 10 minutes of action versus Florida A&M.

As a Freshman at Florida (2008-09): Averaged 4.4 points, 2.7 rebounds and 0.7 blocks in 12.5 minutes per game over 34 appearances.. Scored in double figures four times, including a season-high 15 points on 6-of-10 shooting from the field and 3-of-3 shooting from the line, with seven boards versus UCF, and a season-high four blocked shots versus Vanderbilt... Hit 2-of-4 from the field to contribute four points versus UMKC (and future teammate Trey McKinney Jones) in Orlando... Made his first career start and grabbed a then-career-high six rebounds vs. Florida Gulf Coast... Was a perfect 3-for-3 from the field and finished with seven points and seven rebounds in the win over Georgia Southern... Scored 14 points on a career-high 7-of-10 shooting in 19 minutes vs. Longwood... Crashed the boards for a career-high eight rebounds in the win over Auburn, also dishing out a season-high tying two assists and two blocked shots, while contributing 11 points... Played a career-high 23 minutes versus Arkansas, scoring 10 points and collecting four rebounds... Scored four points and tallied five rebounds against Arkansas in the first round of the SEC Tournament... Posted four points in seven minutes of action versus Miami in the second round of the NIT.

High School: The fifth-ranked center in the class of 2008 by both Rivals.com and Scout.com and was rated in the top half of the ESPNU 100.. Averaged 28.0 points, 12.0 rebounds and 4.0 blocks per game at Pendleton/IMG Academy, playing for coach Mike Moreau... Participated in the 2008 adidas All-America All-Star game and in the 2008 adidas Kentucky Derby Festival basketball classic... Played AAU basketball with the Florida

3-Point


Personal: Last name is pronounced Kaad-jee ... Born May 19, 1988 ... Majoring in sociology with a minor in business administration... Has three brothers... Trained with current NBA player Jared Jeffries during the summer of 2009 at IMG Academy... Played the piano for five years.

Free Throws

Rebounds

Season GP	GS Mil			FG	FGA	Pct.	FG	FGA	Pct.	FI	F					Avg.	PF	F0	Ast.		BIK	Stl	Pts.	Avg.	
2008-09 34	1 426	5 1.	2.5	62	128	.484	0	1	.000	24	47				93	2.7	48	0	4	28	24	6	148	4.4	
2009-10 8	0 45		.6	3	8	.375	0	0	.000	2	4	.5	00		6	0.7	8	0	0	5	3	1	8	1.0	
TOTAL 42	1 471	1	1.2	65	136	.445	0	1	.000	26	51	1 .5	09		99	2.3	56	0	4	33	27	7	156	3.7	
STATISTICS	AT MIAI	MI			Total			3-Point			Free	Throws		Re	oound	ς .								Scori	ina
Season GP	GS Mi		va.	FG	FGA	Pct.	FG	FGA	Pct.	FT	FI			Off.	Def.	Tot.	Avg.	PF	F0	Ast.	TO	Blk	Stl		Ava.
2011-12 27	24 769		8.5	127	244	.520	25	53	.472	67	10			53	103	156	5.8	63	1	18	45	48	15	346	12.8
2011-12 21	27 /0.	, 2	ر.ن	127	277	.520	23	כנ	.7/2	07	- 1	.0.	JU))	105	טכו	5.0	UJ	7	10	7.7	TU	כו	טדע	12.0
KADJI 2011-1	12			TOT	ΆL		3-PT	S		FRE	E THRO	OWS		REBO	UNDS										
Opponent	Date	GS	Min	FG	FGA	Pct	3FG	FGA	Pct	FT	FTA	Pct	01	f Def	Tot	Avg	PF	F0	A	TO_	Blk	Stl		Pts	Avg
TENNESSEE TECH	11-11-1		19	0	3	.000	0	0	.000	0	1	.000	1	4	5	5.0	2	0	1	2	0	0		0	0.0
RUTGERS	11-15-1		30	6	11	.545	0	11	.000	1	4	.250	2	3	5	5.0	2	0	1	11	2	3		13	6.5
UNF	11-19-1		22	4	7	.571	0	0	.000	1_	2	.500	4	6	10	6.7	2	0	3	3	1	1_		9	7.3
FLORIDA GULF COAS		•	23	2	6	.333	0	0	.000	2	2	1.000	3	2	5	6.3	1_	0	0	0	2	0		6	7.0
at Ole Miss	11-25-1		11	1	4	.250	0	0	.000	0	0	.000	0	1_	_1_	5.2	1_	0	0	1	2	0		2	6.0
at Purdue	11-29-1		2	0	0	.000	0	0	.000	0	0	.000	0	0	0	4.3	0	0	0	1	0	0		0	5.0
UMASS	12-03-1		25	4	7	.571	0	0	.000	1_	3	.333	2	5	7	4.7	3	0	0	1	3	0		9	5.6
MEMPHIS	12-06-1		25	5	10	.500	0	_1	.000	2	6	.333	2	4	6	4.9	2	0	0	1_	4	1_		12	6.4
at West Virginia	12-10-1		30	4	6	.667	3	3	1.000	4	6	.667	0	3	3	4.7	5	_1_	1_	3	0	0_		15	7.3
vs FAU	12-17-1		37		11	.636	3	3	1.000	4	5	.800	0	3	3	4.5	1	0	0	2	3	2		21	8.7
at Charlotte	12-22-1		32	7	9	.778	2	2	1.000	2	3	.667	1_	9	10	5.0	1_	0	0		2	0		18	9.5
APPALACHIAN STA			21	10	5	.200	0	2	.000	10	2	.500	<u> </u>	<u> </u>	2	4.8	2	0	0	0	2	0		3	9.0
UNCG	01-02-12 01-07-12		33	<u>10</u> 5	15	.667	0	2	.000	10 3	13 4	.769 .750	<u>5</u>	6	12 10	5.3	3	0	0	3		0		30	10.6
at Virginia at North Carolina	01-07-12		36	7	10 11	.500	<u> </u>	3	.500	<u> </u>	3	.333	<u>4</u> 1	1	7	5.6 5.4	7	0	0	<u>3</u>	1	0		14 16	10.9
CLEMSON	01-10-12	<u> </u>	33 24		8	.636 .625	0	2	.333	4	<u> </u>	1.000	0	<u> </u>		5.4 5.1	<u> </u>	1	1	0	1	1		10 14	11.2 11.4
NC STATE	01-16-12		35	8	<u>o</u> 15	.533	0		.000	4	6	.667	<u>U</u>	6	11	5.5	3	0	<u>1</u>	2	4	2		14 20	11.4
at Georgia Tech	01-22-12		34	8	15	.533	2	4	.500	3	3	1.000	2	6	8	5.6	<u> </u>	0	2	3	1	0		<u>20 </u>	12.4
at Boston College			36	<u> </u>	9	.556	1	4 4	.250	3	4	.750	3	4	<u>0</u>	5.7	2	0	<u>_</u>	<u>3</u> 1	4	<u>U</u>		<u>21 </u>	12.4
MARYLAND	02-01-12				d injury	الدر.			.230		-	./ 30				٦.١		U			- 4			17	12.3
at Duke	02-01-12		32	5	<u>u iiijui y</u> 8	.625	4	5	.800	1	3	.333	2	6	8	5.8	5	1	1	3	0	0		15	12.6
VIRGINIA TECH	02-03-12		29	3	8	.375	1	3	.333	4	6	.667	0	4	4	5.7	0	0	- 0	0	3	0		11	12.5
at Florida State	02-11-12		32	-5	8	.625	1	4	.250	3	3	1.000	2	4	6	5.7	4	0	1	3	1	0		14	12.6
NORTH CAROLINA			35	5	16	.313	1	2	.500	7	2	1.000	4	3	7	5.8	2	0	0	0	0	0		13	12.6
WAKE FOREST	02-18-12		25	8	12	.667	'	2	1.000	0	1	.000	3	2	5	5.8	1	0	0	1	1	0		18	12.8
at Maryland	02-21-12		35	5	10	.500	1	1	1.000	5	7	.714	3	5	8	5.8	1	0	0	1	1	0		16	13.0
FLORIDA STATE	02-26-12		37	4	6	.667	2	2	1.000	5	8	.625	0	3	3	5.7	5	1	0	4	5	4		15	13.0
at NC STATE	02-29-12		36	3	14	.214	0	4	.000	1	4	.250	3	4	7	5.8	3	Ö	3	1	2	<u> </u>		7	12.8
						,	-	•		-	-														
Totals		24	769	127	244	.520	25	53	.472	67	105	.638	53	103	156	5.8	63	4	18	45	48	15		346	12.8
			. 02	,																					

Total



SHANE LARKIN Freshman | Guard | 5-11 | 160

Orlando, Fla. | Dr. Phillips (Fla.)



Larkin Career Highs

Points

Career: 18, vs. UNCG 01/02/12

Rebounds

Career: 7 vs. Maryland 2/01/12 **Assists**

Career: 5 (3x) vs. Georgia Tech 1/24/12

Steals

Career: 6 (2x) last at UNC 1/10/12

Blocked Shots

Career: 1, vs. UMass 12/03/11

Field Goals

Career: 5, at Purdue 11/29/11

Field Goal Attempts

Career: 11, vs. Maryland 2/01/12

Free Throws

Career: 8, vs. Florida State 2/26/12

Free Throw Attempts

Career: 9, vs. Florida State 2/26/12

3-Point Field Goals

Career: 4, at Purdue 11/29/11

3-Point Field Goal Attempts

Career: 5 (3x), last vs. NC State 1/22/12

Foul Disqualifications

Career: Minutes

Season: 41, vs. Maryland 2/01/12

ACC Rookie of the Week - Dec. 5

As a Freshman (2011-12): Scored 13 of Miami's 15 points from 14:27 to 10:45 in the second half at Purdue. In that span, Larkin hit a trio of threes, a jumper and two free throws ... Scored 12 consecutive points during a 1:27 span that helped the Hurricanes rally from a seven-point deficit early in the second half against UNCG. Larkin hit three 3-pointers and converted three free throws after being fouled on an attempted 3-pointer with 13:54 remaining. Larkin's free throws put Miami ahead for good at 68-67 ... Scored three points in his first possession each of his first three games with the Canes. In his debut, Larkin drained a three moments after he stepped on the court for the first time in a collegiate game. Against UNF, Larkin made a driving layup, then hit the and-one free throw for his first three points of the game. Against FGCU, Larkin again drained a long ball for his first points of the game.

High School: Averaged 18.8 points, 6.4 rebounds, 6.3 assists and 3.5 steals per game as a senior at Dr. Phillips High in Orlando, Fla. ... Ended high school career with a school record 320 steals and was second in career scoring behind 2010-11 All-SEC selection Chris Warren (Ole Miss) ... Two-time all-state player ... Twice was 6A Player of the Year runner up ... Ranked among the Top 20 point quards in the country by Scout.com ... The No. 72 overall player in the nation, according to Scout.com ... Led his team to a 27-6 record his senior season, advancing to the state championship game for the second consecutive year ... Three-time district champions ... Regional champion.

Personal: Born DeShane Larkin on Oct. 2, 1992, but goes by Shane ... Son of Lisa and Barry Larkin, the former Cincinnati Reds 12-time All-Star shortstop ... Brother to Cymber and Brielle ... Enjoys listening to music and playing video games ... Deion Sanders, Larkin's favorite athlete growing up, gave him the nickname SugaShane ... Comes from a long lineage of athletes, including his father as well as his uncles Byron Larkin (Xavier basketball), Mike Larkin (Notre Dame football) and Steve Larkin (Texas baseball) ... Larkin originally committed to DePaul in 2010, but was granted a release from the school in August 2011 ... He was also recruited by Boston College, George Mason, Colorado and Florida State.

CAREER STA	ATISTICS				Total		:	-Point			Free	Throws			Rebo	unds								Scor	ina
Season GP	GS Min		vg. I	FG	FGA	Pct.	FG	FGA	Pct.	FT	FI	A Pct	. 0	ff.	Def.	Tot.	Avg.	PF	F0	Ast.	TO	Blk	Stl	Pts.	Avg.
2011-12 27	15 680			54	157	.344	28	82	.341	51	57				51	65	2.4	44	1	70	52	2	42	187	6.9
2011 12 27	15 000		,	<i>,</i>	137	.511	20	02	.511	٠,	3,	.07.	,		<i>J</i> 1	03	2.1		•	, 0	32	-	12	107	0.7
LARKIN 2011-				TOT			3-PT				E THR				DUNDS								_		
Opponent	Date	GS	Min	FG	FGA	Pct	3FG		Pct	FT	FTA	Pct	0ff	Def	Tot	Avg	PF	F0	A	TO_	Blk	St	l	Pts	Avg
<u>TÉNNESSEE TEC</u>				<u>- Sat c</u>	<u>out due t</u>		<u>transfe</u>	<u>r rules</u>																	
RUTGERS	11-15-1		22	1_	_1	1.000	_1	1	1.000	0	0	.000	0	1	_1_	1.0	0	0	1_	3	0	1_		3	3.0
UNF	11-19-1		16	3	5	.600	_1	3	.333	_1_	1	1.000	0	2	2	1.5	1	0	2_	2	0	1_		8	5.5
FLORIDA GULF COA			28	2	6	.333	_1	3	.333	_3	3	1.000	_1	5	6	3.0	1_	0	5_	1	0	_1_		8	6.3
at Ole Miss	11-25-1		29	_1	8	.125	0	3	.000	0_	0	.000	_1	1	2	2.8	4	0	4_	2	0	6_		2	5.3
at Purdue	11-29-1		21	5	9	.556	4	4	1.000	2	2	1.000	0	0	0	2.2	4	0	2_	1	0	0		16	7.4
UMASS	12-03-1		22	_4	9	.444	2	3	.667	_4	4	1.000	_1	3	4	2.5	3	0	2_	3	1	_1_		14	8.5
MEMPHIS	12-06-1		26	3	8	.375	0	2	.000	_1_	1	1.000	0	3	3	2.6	0	0	0	1	0	1_		7	8.3
<u>at West Virginia</u>			19	3	8	.375	_1	5	.200	_1_	2	.500	1	1	2	2.5	1_	0	1_	2	0	1_		8	8.3
vs FAU	12-17-1		27	_1_	3	.333	_1	2	.500	0_	0	.000	0	2	2	2.4	3	0	4_	2	0	_1_		3	7.7
at Charlotte	12-22-1		34	2		.286	_1	5	.200	_3	4	.750	0	2	2	2.4	1_	0	2_	2	0	1_		8	7.7
APPALACHIAN STAT			32	3	6	.500	2	4	.500	3	3	1.000	0	2	2	2.4	1_	0	3	3	0	3		11	8.0
UNCG	01-02-1		28	4	6	.667	3	4	.750	7	<u> </u>	1.000	0	6	6	2.7	<u> </u>	0	3	3	0	4		18	8.8
at Virginia	01-07-1		12	0	1	.000	0	1	.000	0	0	.000	0	4	4	2.8	1	0	0	2	0	0		0	8.2
at North Carolin			24	1	5	.200	1	4	.250	0	0	.000	1	0	1	2.6	1	0	4	5	0	6		3	7.8
CLEMSON	<u>01-18-1</u>		12	0	1	.000	0	0	.000	2	2	1.000	_1	0	1	2.5	1_	0	3	1	0	3		2	7.4
NC STATE	01-22-1		22	3	7	.429	1	5	.200	2	2	1.000	0	1	1	2.4	1_	0	5	3	0	3		9	7.5
at Georgia Tech			31	2	3	.667	2	3	.667	0	0	.000	0	0	0	2.3	3	0	5	11	0	0		6	7.4
at Boston Colle			19	0	3	.000	0	2	.000	0	0	.000	0	2	2	2.3	2	0	0	2	0	1_		0	7.0
MARYLAND	02-01-1		41	3	11	.273	0	2	.000	6	6	1.000	2	5	7	2.5	1_	0	2	2	1	3		12	7.3
at Duke	02-05-1		38	2	8	.250	2	6	.333	1	2	.500	1	2	3	2.6	1_	0	4	3	0	0		7	7.3
VIRGINIA TECH	02-09-1	2 *	31	5	9	.556	3	5	.600	_1_	1	1.000	0	2	2	2.5	2	0	4	1	0	1_		14	7.6
<u>at Florida State</u>			34	1	9	.111	0	3	.000	3	4	.750	4	1	5	2.6	1_	0	1_	2	0	1_		5	7.5
NORTH CAROLII	NA02-15-1	2 *	11	0	2	.000	0	1	.000	0	0	.000	0	0	0	2.5	2	0	2	1	0	0		0	7.1
WAKE FOREST	02-18-1	2 *	30	1	5	.200	1	5	.200	0	0	.000	1	1	2	2.5	2	0	3	2	0	0		3	7.0
at Maryland	02-21-1		25	1	6	.167	0	1	.000	1	2	.500	0	2	2	2.5	5	1	3	1	0	0		3	6.8
FLORIDA STATE	02-26-1	2 *	28	2	6	.333	1	2	.500	8	9	.889	0	2	2	2.5	0	0	3	0	0	0		13	7.0
at NC STATE	02-29-1	2 *	18	1	5	.200	0	3	.000	2	2	1.000	0	1	1	2.4	1	0	2	11	0	3		4	6.9
<u>Totals</u>		15	680	54	157	.344	28	82	.341	51	57	.895	14	51	65	2.4	44	11	70	52	2	42		187	6.9



STATISTICS AT UMKC

Season GP GS Min.

Trey McKinney Jones



R-Junior | Guard | 6-5 | 216

Milwaukee, Wis. | South Milwaukee | UMKC

As a Junior (2011-12): Scored 10 points, grabbed seven rebounds and dished out four assists at Purdue in front of 30+ friends and family who came to watch live in West Lafayette.

2010-11: After transferring to Miami from UMKC, the combo guard sat out the 2010-11 season.

At UMKC (2008-10): Played basketball for two seasons at Missouri-Kansas City, appearing in 30 games and starting 25 as a sophomore in 2009-10 ... Averaged 10.9 points and 3.8 rebounds in 28.5 minutes per game, shooting a team-best 47.6 percent (110-231) from the field to rank eighth in the Summit League ... Dished out 60 assists -- second most on squad ... First half dunk was the "No. 1 Top Play of the Day" on ESPN SportCenter's Top-10 plays on Feb. 25 ... Named to the Summit League Winter/Spring Academic All-League Team.

High School: First Team All-Southeast Conference and high honorable mention all-suburban team honoree... Averaged 15.0 points, 6.0 assists and 5.7 rebounds per game as a senior... Helped Rockets to first North Division Championship in 22 years... Highest scoring point guard in the league, converting 49 percent from the field... Four games with more than 20 points, five rebounds and five assists... Two-year starter at point guard... Scored 545 points and shot 84.8 percent from the line over prep career... 2007 adidas Double Pump Camp All-Star... Played for Southeast Wisconsin All-Stars... Wendy's High School Heisman Trophy winner for Wisconsin... Won back-to-back Wisconsin state triple jump titles in 2007 and `08... State runner-up in the long jump in 2008, after finishing sixth at state meet as a junior... Offered track scholarships by Marguette and Minnesota... Achieved high honors in the classroom for having better than a 3.5 grade point average... Named to honor roll from his sophomore through senior years.

McKinney Jones UM Career Highs

UM Career: 13, at Maryland, 2/21/12

Rebounds

UM Career: 9, at Ole Miss 11/25/11 **Assists**

UM Career: 4 (3x), last vs. Clemson 2/18/12

Steak

UM Career: 3 (3x) last at UNC 2/16/12

Blocked Shots

UM Career: 1 (2x), last at Georgia Tech 1/24/12

Field Goals

UM Career: 5 (2x), last at Maryland, 2/21/12

Field Goal Attempts

UM Career: 11, Clemson 1/18/12

Free Throws

UM Career: 3(2x), last vs. Maryland 2/01/12

Free Throw Attempts

UM Career: 4(2x), last vs. Maryland 2/01/12

3-Point Field Goals

UM Career: 3 (2x), last at Maryland, 2/21/12

3-Point Field Goal Attempts

UM Career: 6 (2x) last vs. Memphis 12/06/11 **Foul Disqualifications**

UM Career: 1, at Ole Miss 11/25/11

Minutes

UM Career: 38, vs. Maryland 2/01/12

Scoring

Personal: Born August 27, 1990 ... Son of Dwight Jones, and Luann McKinney & Ed Schmitt ... Brother to Laine, Mariel and Dwight ... An economics major with a minor in marketing... From an athletic family - his uncle, Mark Jones, played in the NBA for the Orlando Magic and professionally overseas and his aunt. Esther Jones, was a national champion in track and field at LSU in 1990 in the 100- and 200-meters and an Olympic gold medalist in 1992 as a member of the 4x100-meter relay.

Free Throws

2009-10 30	2008-09 31	13 581	18./			98	.408	/	33	.212	24	42	.5/1		5	/9	94	3.0	69	2	39	26	!	14	111	3.6
STATISTICS AT MIAM Season GP 65 Min. Avg. F6 F6A Pct. F6A Pct. F6 F6A Pct. F1 F1A Pct. Off. Def. Tot. Avg. PF F0 Ast. T0 Blk St1 Pct. Avg. T0 Blk St1 Pct. T0 Blk St1																							3			
Season GP GS Min Avg FG FGA Pct FG FGA Pct FG FGA Pct FT FTA Pct Off Def Tot Avg PF FO Ast TO Blk Stl Pts Avg Pr Pc Avg Pr	TOTAL 61	38 1436	5 23.5	5 1	50	329	.456	25	85	.294	113	162	2 .698	3	7	171	208	3.4	163	5	99	95	4	33	438	7.2
Season GP GS Min Avg FG FGA Pct FG FGA Pct FG FGA Pct FT FTA Pct Off Def Tot Avg PF FO Ast TO Blk Stl Pts Avg Pr Pc Avg Pr																										
Season GP GS Min Avg FG FGA PCL FG FGA PCL FG FGA PCL FI FTA PCL Off. Def. Tot Avg PF FO Ast. TO Bik Stl Pts Avg PS PS PS PS PS PS PS P	STATISTICS A	T MIAM				Total			3-Point			Free T	hrows			Rebo	unds								Scor	ring
MCKINNEY JONES 2011-12	Season GP	GS Min.	. Ava	. F	:G	FGA	Pct.	FG	FGA	Pct.	FT	FT/	A Pct.	0	ff.	Def.	Tot.	Ava.	PF	F0	Ast.	TO	Blk	Stl		
MCKINNEY JONES 2011-12	2011-12 28	12 676	24.1	7	1	157	452	35	94	372	18	25	.720	1	7	87	104	3.7	62	1	40	39	2	18	195	7.0
Opponent Date GS Min FG FGA Pct 3FG FGA Pct FT FTA Pct Off Def Tot Avg PF FO A TO Blk Stl Pts Avg TENNESSETECH 11-11-11 24 4 6 6.667 2 3 6.667 2 2 1.000 0 4 4 4.0 2 0 0 2 0 1 12 12.0 12 12.0 13 13 13 15 10 0 0.000 0 0.000 0 0.000 0					•									•	•					•				-		
Opponent Date GS Min FG FGA Pct 3FG FGA Pct FT FTA Pct Off Def Tot Avg PF FO A TO Blk Stl Pts Avg TENNESSETECH 11-11-11 24 4 6 6.667 2 3 6.667 2 2 1.000 0 4 4 4.0 2 0 0 2 0 1 12 12.0 12 12.0 13 13 13 15 10 0 0.000 0 0.000 0 0.000 0	MCVININEV IO	NEC 201	1 12						_			. =														
TENNESSET IECH 11-11-11							D-4			D-4							A				-	DII.	C41		D4 -	A
RUIGERS 11-15-11 16 0 0000 0 0 0000 0 0000 0 2 2 3 3.0 0 0 0 0 0 0 0 0 0 6.0 UNF 11-15-11 15 3 6500 1 3333 0 0000 1 2 3 3.0 1 0 2 1 0 0 0 7 6.3 ENRINGAGULE (OAST 11-22-11 22 3 9 3.33 0 3000 3 4750 2 3 5 3.5 2 0 2 1 0 0 0 7 6.3 ENRINGAGULE (OAST 11-22-11 21 22 3 9 3.33 0 3000 3 4750 2 3 5 3.5 2 0 2 1 0 0 0 7 6.3 ENRINGAGULE (OAST 11-22-11 21 22 3 9 3.33 0 3000 3 4750 2 3 5 3.5 2 0 2 1 0 0 0 9 7.0 12 8.0 at Purdue 11-29-11 31 5 10500 2 5400 0 0 0000 2 7 7 9 4.6 5 1 3 2 0 0 12 8.0 at Purdue 11-29-11 * 32 3 10300 2 6333 2 2 1.0.000 2 5 7 5.0 2 0 4 1 0 0 10 10 8.3 UNASS 12-03-11 * 32 4 9444 2 5400 0 0 0000 0 0 8 8 5 5.4 4 0 3 1 0 3 10 8.6 ENEMPHIS 12-06-11 * 36 4 8500 2 6333 0 0000 0 0000 0 5 5 5 5.4 4 0 1 3 0 1 10 8.8 at West Virginia 12-10-11 * 20 1 5200 0 3000 0 0000 0 1 1 4.9 4 0 0 0 2 0 1 2 8.0 vs FAU 12-17-11 * 26 4 5800 2 3667 0 0000 0 1 1 4.9 4 0 0 0 2 0 1 2 8.0 vs FAU 12-17-11 * 26 4 5800 2 3667 0 0000 0 3 3 4.7 2 0 4 2 1 0 1 0 10 8.2 at Charlotte 12-22-11 * 33 2 4500 2 4500 2 2 4500 1 2500 2 4 4500 1 1 8.3 UNGG 01-02-12 * 28 4 7571 1 4250 2 2 1000 0 3 3 4.7 2 0 3 0 0 0 0 11 8.3 UNGG 01-02-12 * 28 0 2000 0 1000 0 0000 0 3 3 4.7 2 0 3 0 0 0 11 8.3 UNGG 01-02-12 * 28 0 2000 0 1000 0 0000 0 1 1 245 3 0 2 1 0 1 1 1 8.5 at Virginia 01-07-12 * 28 0 2000 0 1000 0 0000 0 1 4 5 4.4 3 0 0 0 3 0 0 0 0 11 8.5 at Distriction 01-07-12 * 2000 0 1 1000 0 0000 1 1000 0 0000 1 1 4 5 4.4 3 0 0 0 3 0 0 0 0 0 1 1000 0 0000 1 1 4 5 4.4 3 0 0 0 3 0 0 0 0 0 0 0 7.2 at Secreta End 10-02-12 * 2 2 1 0 0 2000 0 1 1000 0 0000 1 1 4 5 4.4 3 0 0 0 3 0 0 0 0 0 0 0 7.2 at Secreta End 10-02-12 * 2 2 1 0 0 2000 0 1 1000 0 0 0000 1 1 4 5 4.4 3 0 0 0 3 0 0 0 0 0 0 0 0 0 0 0 0 0 0																										
UNF 11-19-11 15 3 6 .500 1 3 .333 0 0 .000 1 2 3 3.0 1 0 2 1 0 0 7 6.3 FLORIDAGUIF COST 1-12-2-11 22 3 9 .333 0 3 .000 3 4 .750 2 3 5 .35 2 0 2 1 0 0 9 7.0 3 at Discription 11-29-11 3 1 5 10 .500 2 5 .400 0 0 .000 2 7 9 4.6 5 1 3 2 0 0 1 2 8.0 3 at Discription 11-29-11 3 3 2 3 10 .300 2 6 .333 2 2 1.000 2 5 .7 5.0 2 0 4 1 0 0 0 10 8.3 UMASS 12-03-11 3 3 2 4 9 4.44 2 5 .400 0 0 .000 0 0 8 8 5.4 4 0 3 1 0 3 1 0 8.6 MEMPHIS 12-06-11 3 6 4 8 .500 2 6 .333 0 0 .000 0 0 5 5 5.4 4 0 1 3 0 1 10 8.6 MEMPHIS 12-06-11 3 36 4 8 .500 2 6 .333 0 0 .000 0 5 5 5.4 4 0 1 3 0 1 10 8.6 MEMPHIS 12-06-11 3 20 1 5 .200 0 3 .000 0 0 .000 0 5 5 5.4 4 0 1 3 0 1 10 8.6 MEMPHIS 12-06-11 3 20 1 5 .200 0 3 .000 0 0 .000 0 1 1 4.9 4 0 0 2 0 1 2 8.0 At Charlotte 12-22-11 3 3 2 2 4 .500 2 4 .500 1 2 .500 0 3 3 .47 2 0 4 2 1 0 1 0 8.2 At Charlotte 12-22-11 3 3 2 2 4 .500 2 4 .500 1 2 .500 2 4 .6 4 8 4 0 2 2 1 0 1 7 8.1 APPALACHANISTIE 12-30-11 3 2 7 4 6 .667 1 3 .333 2 2 1.000 0 3 3 4.7 2 0 3 0 0 0 1 1 8.3 At Winding 01-07-12 2 28 0 2 .000 0 1 .000 0 1 2 .500 2 4 .6 4 8 4 0 2 1 1 0 1 7 8.1 APPALACHANISTIE 12-30-11 3 27 4 6 .667 1 3 .333 2 2 1.000 0 3 3 4.7 2 0 3 0 0 0 1 1 8.5 At Virginia 01-07-12 2 28 0 2 .000 0 1 .000 0 0 .000 0 3 3 4.7 2 0 3 0 0 0 1 1 8.5 At Virginia 01-07-12 2 28 0 2 .000 0 1 .000 0 0 .000 0 3 3 4.7 2 0 3 0 0 0 1 1 8.5 At Virginia 01-07-12 2 28 0 2 .000 0 1 .000 0 0 .000 0 3 3 4.7 2 0 3 0 0 0 0 1 1 8.5 At Virginia 01-07-12 3 3 4 7 .7 2 0 0 2 .000 0 1 .000 0 0 .000 0 3 3 4.4 2 0 0 2 0 1 0 0 1 1 8.5 At Wirginia 01-07-12 3 3 4 7 .7 2 0 0 0 0 0 0 0 0 0 0 0 0 0 0 0 0 0 0					•							-				_ •										
FLORIDA GULF COAST 11-22-11 22 3 9 .333 0 3 .000 3 4 .750 2 3 5 3.5 2 0 2 1 0 0 0 9 7.0 at Ole Miss 11-25-11 31 5 10 .500 2 5 .400 0 0 .000 2 7 9 4.6 5 1 3 2 0 0 12 8.0 1					_			1				-										<u> </u>				
at Die Miss 11-25-11 * 31 5 10 500 2 5 400 0 0 0.000 2 7 9 4.6 5 1 3 2 0 0 0 12 8.0 at Purdue 11-29-11 * 32 3 10 300 2 6 333 2 2 1.000 2 5 7 5.0 2 0 4 1 0 0 3 10 8.6 Miss 11-29-11 * 32 4 9 444 2 5 400 0 0 .000 0 88 8 5.4 4 0 3 1 0 3 10 3 10 8.6 Miss 12-03-11 * 32 4 9 444 2 5 400 0 0 .000 0 88 8 5.4 4 0 3 1 0 3 10 8.6 Miss 12-03-11 * 32 4 9 444 2 5 400 0 0 .000 0 5 5 5 5.4 4 0 1 3 0 1 1 10 8.8 Miss 12-05-11 * 32 4 9 444 2 5 400 0 0 .000 0 0 5 5 5 5.4 4 0 1 3 0 1 1 10 8.8 Miss 12-05-11 * 32 6 4 5 800 2 6 .333 0 0 .000 0 0 5 5 5 5.4 4 0 1 3 0 1 1 10 8.8 Miss 12-05-11 * 20 1 5 .200 0 3 .000 0 0 .000 0 1 1 4.9 4 0 0 2 0 1 2 8.0 VIST 14 12-07-11 * 20 1 5 .200 0 3 .000 0 0 .000 0 1 1 4.9 4 0 0 2 0 1 2 8.0 VIST 14 12-07-11 * 33 2 4 5.00 2 4 .500 2 4 .500 1 2 .500 2 4 6 4.8 4 0 2 1 0 1 0 1 0 8.2 Miss 14 12-12-11 * 33 2 2 4 .500 2 4 .500 1 2 .500 2 4 6 4.8 4 0 2 1 0 1 7 8.1 Miss 14 12-12-11 * 20 1 5 .200 0 0 3 .333 2 2 1 .000 0 3 3 4.7 2 0 4 2 1 0 1 7 8.1 Miss 14 12-12-11 * 20 1 1 7 8.1 Miss 14 12-12-12-12 * 20 1 1 7 8.1 Miss 14 12-12-12-12 * 20 1 1 7 8.1 Miss 14 12-12-12-12 * 20 1 1 7 8.1 Miss 14 12-12-12-12 *					2													<u> </u>			1				/	
at Purdue 11-29-11 * 32 3 10 300 2 6 333 2 2 1.000 2 5 7 5.0 2 0 4 1 0 0 0 10 8.3 UMASS 12-03-11 * 32 4 9 444 2 5 400 0 0 0.000 0 8 8 5.4 4 0 3 1 0 3 10 8.6 MEMPHIS 12-06-11 * 36 4 8 5.00 2 2 6 3.33 3 0 0.000 0 5 5 5.4 4 0 1 3 0 1 10 8.8 at West Virginia 12-10-11 * 20 1 5 .200 0 3 .000 0 0 .000 0 0 5 5 5.4 4 0 1 3 0 1 10 8.8 at West Virginia 12-10-11 * 20 1 5 .200 0 3 .000 0 0 0 .000 0 1 1 4.9 4 0 0 2 2 0 1 2 8.0 vs FAU 12-17-11 * 26 4 5 .800 2 3 .667 0 0 .000 0 3 3 4.7 2 0 4 2 1 0 1 0 10 8.2 at Charlotte 12-22-11 * 33 2 4 5.000 2 3 .667 0 0 .000 0 3 3 4.7 2 0 4 2 1 0 1 0 10 8.2 at Charlotte 12-22-11 * 33 2 4 5.000 2 3 .667 0 0 .000 0 3 3 4.7 2 0 4 2 1 0 1 7 8.1 APPALACHIAN STATE 12-30-11 * 27 4 6 6.667 1 3 .3333 2 2 1.000 0 3 3 4.7 2 0 3 0 0 0 11 8.3 at Virginia 0 1-07-12 * 28 4 7 5.77 1 4 .250 2 2 1.000 0 3 3 4.7 2 0 3 0 0 0 0 11 8.3 at Virginia 0 1-07-12 * 28 4 7 5.77 1 4 .250 2 2 1.000 1 1 2 4.5 3 0 2 1 0 1 11 8.5 at Virginia 0 1-07-12 * 28 0 2 .000 0 1 1.000 0 0 .000 0 3 3 4.4 2 0 0 2 2 1 0 1 1 11 8.5 at Virginia 0 1-07-12 * 28 0 2 .000 0 1 1.000 0 0 .000 0 3 3 4.4 2 0 0 0 2 0 3 0 7.9 at North Carolina 01-10-12 * 19 0 2 .000 0 1 1.000 0 0 .000 0 3 3 4.4 2 0 0 0 2 0 3 0 7.9 at North Carolina 01-10-12 * 19 0 2 .000 0 1 1.000 0 0 .000 0 3 3 4.4 2 0 0 0 2 0 3 0 7.9 at North Carolina 01-10-12 * 19 0 2 .000 0 1 1.000 0 0 .000 0 1 4 5 4.4 3 0 0 3 0 0 0 0 7.2 at Georgia Tech 01-24-12 10 0 1 1.000 0 1 1.000 0 0 .000 1 4 5 4.4 3 0 0 3 0 0 0 0 7.2 at Georgia Tech 01-24-12 10 0 1 1.000 0 1 1.000 0 0 .000 1 1 4 5 4.4 3 0 0 3 0 0 0 0 7.2 at Georgia Tech 01-24-12 10 0 1 1.000 0 1 1.000 0 0 0.000 1 2 3 4.0 0 0 0 0 0 0 0 0 7.0 at Rorth Carolina 01-24-12 10 0 1 1.000 0 1 1.000 0 0 0.000 1 2 3 4.0 0 0 0 0 0 0 0 0 7.0 at Rorth Carolina 01-24-12 10 0 1 1.000 0 1 1.000 0 0 0.000 1 2 3 4.0 0 0 0 0 0 0 0 0 0 7.0 at Rorth Carolina 01-24-12 10 0 1 1.000 0 1 1.000 0 0 0.000 1 2 3 3 4.0 0 0 0 0 0 0 0 0 0 0 0 7.0 at Rorth Carolina 01-24-12 10 0 1 1.000 0 1 1.000 0 0 0.000 0 1 2 3 3 4.0 0 0 0 0 0 0 0 0 0 0 0 0 0 0 0 0 0 0					5														1	- 2	2					
UMASS 12-03-11 * 32 4 9 .444 2 5 .400 0 0 .000 0 8 8 5.4 4 0 3 1 0 3 10 8.6 MEMPHIS 12-06-11 * 36 4 8 .500 2 6 .333 0 0 .000 0 5 5 5 5.4 4 0 1 3 0 1 10 8.8 at West Virginia 12-10-11 * 20 1 5 .200 0 3 .000 0 0 .000 0 1 1 4 9 4 0 0 0 2 0 1 2 2 0 1 5 2 2 0 1 2 2 8 4 7 .571 1 4 .250 1 2 1.000 0 3 3 3 4.7 2 0 4 2 1 0 1 0 1 7 8.1 MINCG 01-02-12 * 28 4 7 .571 1 4 .250 2 2 1.000 0 3 3 3 4.7 2 0 3 0 0 0 0 0 1 1 8.5 at Virginia 01-07-12 * 28 0 0 2 .000 0 1 1 .000 0 0 .000 0 1 1 2 4.5 3 0 2 1 0 1 1 8.5 at Virginia 01-07-12 * 28 0 0 2 .000 0 1 .000 0 0 .000 0 3 3 4.4 2 0 0 2 1 0 1 11 8.5 at Virginia 01-07-12 * 28 0 0 2 .000 0 1 .000 0 0 .000 0 3 3 4.4 2 0 0 0 2 0 3 0 0 7.9 at North Carolina 01-10-12 * 19 0 2 .000 0 1 .000 0 0 .000 0 0 2 2 4.2 2 0 0 2 1 0 1 10 7 .4 CIEMSON 01-18-12 * 31 4 11 .364 2 5 .400 2 2 1.000 0 3 3 4.4 2 0 0 0 2 0 3 0 0 7.9 at North Carolina 01-07-12 * 21 0 0 1 .000 0 1 .000 0 0 .000 0 1 4 5 4.4 3 0 0 3 4 0 2 1 2 7.7 NCSTATE 01-22-12 * 21 0 0 1 .000 0 1 .000 0 0 .000 0 1 4 5 4.4 3 0 0 3 0 0 0 0 7.2 at Georgia Tech 01-22-12 * 21 0 0 1 .000 0 1 .000 0 0 .000 0 1 4 5 4.4 3 0 0 3 0 0 0 0 7.2 at Georgia Tech 01-22-12 * 21 0 0 1 .000 0 1 .000 0 0 .000 0 1 4 5 4.4 3 0 0 0 3 0 0 0 0 7.2 at Georgia Tech 01-22-12 * 21 0 0 1 .000 0 1 .000 0 0 .000 0 1 4 5 4.4 3 0 0 0 3 0 0 0 0 7.2 at Georgia Tech 01-22-12 * 21 0 0 1 .000 0 1 .000 0 0 .000 1 1 4 5 4.4 3 0 0 0 3 0 0 0 0 7.2 at Georgia Tech 01-22-12 * 21 0 0 1 .000 0 1 .000 0 0 .000 0 1 4 5 4.2 1 0 1 0 0 1 0 0 0 0 9 6.9 MARYLAND 0 2-01-12 38 4 7 .571 2 5 .400 3 4 .750 1 4 5 4.2 0 0 2 1 0 0 1 1 0 0 3 6.8 MORTH CAROLINA 02-12-12 38 4 7 .571 2 5 .400 3 4 .750 1 4 5 4.2 0 0 0 2 1 0 0 1 1 0 0 3 6.8 MORTH CAROLINA 02-12-12 28 5 6 .833 1 3 .333 0 0 .000 0 0 .000 0 1 2 3 .39, 3 0 0 2 4 0 3 11 7.0 at Markland 02-21-12 28 5 6 .833 1 3 .333 0 0 .000 0 0 .000 0 1 2 3 .39, 3 0 0 2 4 0 0 3 11 7.0 at Markland 02-21-12 28 5 6 .833 1 3 .333 1 0 .000 0 0 0 0 0 0 0 0 0 0 0 0 0 0 0															5						1					
MEMPHIS 12-06-11 * 36 4 8 .500 2 6 .333 0 0 .000 0 5 5 5 5.4 4 0 1 3 0 1 10 8.8 at West Virginia 12-10-11 * 20 1 5 .200 0 3 .000 0 0 .000 0 0 1 1 4.9 4 0 0 2 0 1 2 8.0 SFAU 12-17-11 * 26 4 5 .800 2 3 .667 0 0 .000 0 3 3 .4 7 2 0 4 2 1 0 10 8.2 at Charlotte 12-22-11 * 33 2 4 .500 2 4 .500 1 2 .500 2 4 6 4.8 4 0 2 1 0 1 7 8.1 APPALACHIAN STAIE 12-30-11 * 27 4 6 .667 1 3 .333 2 2 1.000 0 3 3 4.7 2 0 3 0 0 0 0 11 8.3 at Virginia 01-07-12 * 28 4 7 .571 1 4 .250 2 2 1.000 1 1 2 .455 3 0 2 1 0 1 1 11 8.5 at Virginia 01-07-12 * 28 0 2 .000 0 1 .000 0 0 .000 0 3 3 4.4 2 0 0 2 0 3 0 0 7.9 at North Carolina 01-10-12 * 19 0 2 .000 0 1 .000 0 0 .000 0 2 2 2 4.2 2 0 2 1 0 1 1 0 1 1 18.5 at Virginia 01-10-12 * 31 4 11 .364 2 5 .400 2 2 1.000 0 3 3 4.4 2 0 0 2 2 1 0 1 0 7.4 at South Carolina 01-10-12 * 31 4 11 .364 2 5 .400 2 2 1.000 0 0 .000 0 2 2 4.2 2 0 2 1 0 1 0 1 0 7.4 at Georgia Tech 01-24-12 10 0 1 .000 0 1 .000 0 0 .000 1 4 5 4.4 3 0 0 3 0 0 0 0 7.2 at Georgia Tech 01-24-12 10 0 1 .000 0 1 .000 0 0 .000 1 4 5 4.4 3 0 0 3 0 0 0 0 7.2 at Georgia Tech 01-24-12 10 0 1 .000 0 1 .000 0 0 .000 1 4 5 4.4 3 0 0 3 0 0 0 0 7.2 at Georgia Tech 01-24-12 10 0 1 .000 0 1 .000 0 0 .000 1 4 5 4.4 3 0 0 3 0 0 0 0 7.2 at Georgia Tech 01-24-12 10 0 1 .000 0 1 .000 0 0 .000 1 4 5 4.4 3 0 0 3 0 0 0 0 7.2 at Georgia Tech 01-24-12 10 0 1 .000 0 1 .000 0 0 .000 1 4 5 4.4 3 0 0 3 0 0 0 0 7.2 at Georgia Tech 01-24-12 10 0 1 .000 0 1 .000 0 0 .000 1 4 5 4.4 3 0 0 0 3 0 0 0 0 7.2 at Georgia Tech 01-24-12 10 0 1 .000 0 1 .000 0 0 .000 1 1 .000 0 0 .000 1 1 .000 0 0 .000 1 1 .000 0 0 .000 1 1 .000 0 0 .000 1 1 .000 0 0 .000 0 1 .000 0 0 .000 1 1 .000 0 0 .000 0 1 .000 0 0 .000 0 1 .000 0 0																					1					
at West Virginia 12-10-11 * 20 1 5 .200 0 3 .000 0 0 .000 0 1 1 4.9 4 0 0 2 0 1 2 8.0 vs FAU 12-17-11 * 26 4 5 .800 2 3 .667 0 0 .000 0 3 3 4.7 2 0 4 2 1 0 1 10 8.2 at Charlotte 12-22-11 * 33 2 4 .500 2 4 .500 1 2 .500 1 2 .500 2 4 6 4.8 4 0 2 1 0 1 7 8.1 AFPALACHIAN STATE 12-30-11 * 27 4 6 .667 1 3 .333 2 2 1.000 0 3 3 4.7 2 0 3 0 0 0 11 8.3 UNCG 01-02-12 * 28 4 7 .571 1 4 .250 2 2 1.000 1 1 2 .45 3 0 2 1 0 1 1 8.3 UNCG 01-02-12 * 28 4 7 .571 1 4 .250 2 2 1.000 1 1 2 .45 3 0 2 1 0 1 1 18.5 at North Carolina 01-10-12 * 19 0 2 .000 0 1 .000 0 0 .000 0 0 3 3 4.4 2 0 0 2 1 0 1 1 18.5 at North Carolina 01-10-12 * 31 1 3.34 4 11 .364 2 5 .400 2 2 1.000 0 0 3 3 4.4 2 0 0 2 1 0 1 0 7.4 CLEMSON 01-18-12 * 31 4 11 .364 2 5 .400 2 2 1.000 0 0 6 6 4.3 3 0 0 3 4 0 2 12 7.7 NC STATE 01-22-12 * 21 0 2 .000 0 1 .000 0 0 .000 0 0 0 0 0 0 6 6 4.3 3 0 0 3 4 0 2 12 7.7 NC STATE 01-22-12 * 21 0 2 .000 0 1 .000 0 0 .000 0 1 4 5 4.4 3 0 0 3 0 0 0 0 7.2 at Georgia Tech 01-22-12 * 21 0 0 2 .000 0 1 .000 0 0 .000 0 1 4 5 4.4 3 0 0 3 0 0 0 0 0 7.2 at Georgia Tech 01-22-12 * 26 3 7 .429 3 5 .600 0 0 .000 0 1 4 5 4.4 3 0 0 3 0 0 0 0 0 7.2 at Boston College 01-29-12 26 3 7 .429 3 5 .600 0 0 .000 0 1 4 5 4.4 3 0 0 0 2 1 0 0 0 9 6.9 MARYLAND 02-01-12 38 4 7 .571 2 5 .400 3 4 .750 1 4 5 4.2 0 0 0 2 1 0 0 0 13 7.3 at Duke 02-05-12 16 1 4 .250 0 3 .000 0 0 .000 0 1 2 3 3 3 4.0 0 0 0 0 0 0 0 0 7 7 .0 at Florida State 02-11-12 17 1 4 .250 1 3 .333 0 0 .000 0 0 .000 1 2 3 3 .40 0 0 0 0 0 0 0 0 0 0 0 7 7 .0 at Florida State 02-11-12 18 5 6 .833 3 4 .750 0 0 .000 0 1 2 3 3.9 3 0 0 2 4 0 3 11 7.0 et NORTH CAROLINA 02-15-12 29 4 7 .571 2 5 .400 1 3 .333 0 0 .000 0 0 2 2 2 3.8 0 0 0 1 1 0 0 0 3 3 6.8 at Maryland 02-21-12 28 5 6 .833 3 4 .750 0 0 .000 0 2 2 .300 0 0 0 0 0 0 0 0 0 0 0 0 0 0 0 0 0															_					1	3		1			
vs FAU 12-17-11 * 26 4 5 .800 2 3 .667 0 0 .000 0 3 3 4.7 2 0 4 2 1 0 10 8.2 at Charlotte 12-22-11 * 33 2 4 .500 2 4 .500 2 4 6 4.8 4 0 2 1 0 1 7 8.1 APPALACHIAN STATE 12-30-11 * 27 4 6 .667 1 3 .333 2 2 1.000 0 3 3 4.7 2 0					1									_	1	1				<u> </u>	2		1			
AT CHARIOTITE 12-22-11 * 33 2 4 .500 2 4 .500 1 2 .500 2 4 6 4.8 4 0 2 1 0 1 7 8.1 APPALACHIAN STATE 12-30-11 * 27 4 6 6 .667 1 3 .333 2 2 1.000 0 3 3 3 4.7 2 0 3 0 0 0 0 11 83 UNCG 01-02-12 * 28 4 7 .571 1 4 .250 2 2 1.000 1 1 2 4.5 3 0 2 1 0 1 11 8.5 UNCG 01-07-12 * 28 0 2 .000 0 1 .000 0 0 .000 0 3 3 4.4 2 0 0 2 2 1 0 1 11 8.5 UNCG 01-07-12 * 28 0 2 .000 0 1 .000 0 0 .000 0 3 3 4.4 2 0 0 2 2 1 0 1 11 8.5 UNCG 01-07-12 * 28 0 2 .000 0 1 .000 0 0 .000 0 3 3 4.4 2 0 0 2 2 1 0 1 11 8.5 UNCG 01-07-12 * 28 0 2 .000 0 1 .000 0 0 .000 0 2 2 4.2 4.5 3 0 0 2 1 0 1 11 8.5 UNCG 01-07-12 * 28 0 2 .000 0 1 .000 0 0 .000 0 3 3 4.4 2 0 0 2 2 0 3 0 7.9 UNCG 01-07-12 * 19 0 2 .000 0 1 .000 0 0 .000 0 2 2 4.2 4.2 2 0 2 1 0 1 0 1 0 7.4 ULEMSON 01-18-12 * 31 4 11 .364 2 5 .400 2 2 1.000 0 6 6 4.3 3 0 3 4 0 2 12 7.7 NCSTATE 01-22-12 * 21 0 2 .000 0 1 .000 0 0 .000 1 4 5 4.4 3 0 0 3 4 0 2 12 7.7 UNCG 11-07-12 1					4									_	3	3					2	1	0			
APPALACHIAN STATE 12-30-11 * 27 4 6 .667 1 3 .333 2 2 1.000 0 3 3 4.7 2 0 3 0 0 0 11 8.3 UNCG 01-02-12 * 28 4 7 .571 1 4 .250 2 2 1.000 1 1 2 4.5 3 0 2 1 0 1 11 8.5 at Virginia 01-07-12 * 28 0 2 .000 0 1 .000 0 0 .000 0 3 3 4.4 2 0 0 2 1 0 1 0 1 11 8.5 at North Carolina 01-10-12 * 19 0 2 .000 0 1 .000 0 0 .000 0 2 2 4.2 2 0 2 1 0 0 1 0 7.4 CLEMSON 01-18-12 * 31 4 11 .364 2 5 .400 2 2 1.000 0 6 6 4.3 3 0 3 4 0 2 12 7.7 NC STATE 01-22-12 * 21 0 2 .000 0 1 .000 0 0 .000 1 4 5 4.4 3 0 0 3 4 0 2 12 7.7 NC STATE 01-22-12 * 21 0 0 1 .000 0 0 0 .000 1 4 5 4.4 3 0 0 3 0 0 0 0 7.2 at Georgia Tech 01-24-12 10 0 1 .000 0 1 .000 0 0 .000 1 4 5 4.4 3 0 0 0 3 0 0 0 7.2 at Boston College 01-29-12 26 3 7 .429 3 5 .600 0 0 .000 1 0 .1 4 5 4.4 3 0 0 0 3 0 0 0 0 7.2 MARYLAND 02-01-12 38 4 7 .571 2 5 .400 3 4 .750 1 4 5 4.2 0 0 2 1 0 0 0 1 3 7.3 at Duke 02-05-12 16 1 4 .250 0 3 .000 0 0 .000 0 1 1 4.5 4.2 0 0 2 1 0 0 0 1 3 7.3 at Louise 02-09-12 19 3 6 .500 1 3 .333 0 0 .000 0 1 2 3 4.0 0 0 0 0 0 0 0 0 0 0 0 0 0 0 0 0 0 0					•						1				4						1	0	1			
UNCG 01-02-12 * 28 4 7 .571 1 4 .250 2 2 1.000 1 1 2 4.5 3 0 2 1 0 1 11 8.5 at Virginia 01-07-12 * 28 0 2 .000 0 1 .000 0 0 .000 0 3 3 4.4 2 0 0 0 2 0 3 0 7.9 at North Carolina 01-10-12 * 19 0 2 .000 0 1 .000 0 0 .000 0 2 2 4.2 2 0 2 1 0 1 0 1 0 7.4 (LEMSON 01-18-12 * 31 4 11 .364 2 5 .400 2 2 1.000 0 6 6 4.3 3 0 3 4 0 2 11 2 7.7 NC STATE 01-22-12 * 21 0 2 .000 0 1 .000 0 0 .000 1 4 5 4.4 3 0 0 3 4 0 2 12 7.7 at Georgia Tech 01-24-12 10 0 1 .000 0 1 .000 0 0 .000 1 4 5 4.4 3 0 0 3 3 0 0 0 7.2 at Georgia Tech 01-24-12 10 0 1 .000 0 1 .000 0 0 .000 1 4 5 4.4 3 0 0 3 3 0 0 0 0 7.2 at Georgia Tech 01-29-12 26 3 7 .429 3 5 .600 0 0 .000 1 4 5 4.2 1 0 1 0 1 0 1 1 0 6.8 at Boston College 01-29-12 26 3 7 .429 3 5 .600 0 0 .000 0 3 3 4.1 2 0 1 0 0 0 0 9 6.9 MARYLAND 02-01-12 38 4 7 .571 2 5 .400 3 4 .750 1 4 5 4.2 0 0 2 1 0 0 0 13 7.3 at Duke 02-05-12 16 1 4 .250 0 3 .000 0 0 .000 0 1 1 4.5 4.2 0 0 0 2 1 0 0 0 13 7.3 at Duke 02-05-12 16 1 4 .250 0 3 .000 0 0 .000 1 2 3 4.0 0 0 0 0 0 0 0 0 0 0 0 0 0 0 0 0 0 0					4	6		1			2	2			3				0	3	0	0	0		11	
at Virginia 01-07-12 * 28 0 2 .000 0 1 .000 0 0 .000 0 3 3 4.4 2 0 0 2 0 3 0 7.9 at North Carolina 01-10-12 * 19 0 2 .000 0 1 .000 0 0 .000 0 2 2 4.2 2 0 2 1 0 1 0 1 0 7.4 CLEMSON 01-18-12 * 31 4 11 .364 2 5 .400 2 2 1.000 0 6 6 4.3 3 0 3 4 0 2 12 7.7 NC STATE 01-22-12 * 21 0 2 .000 0 1 .000 0 0 .000 1 4 5 4.4 3 0 0 3 0 0 0 0 7.2 at Georgia Tech 01-24-12 10 0 1 .000 0 0 1 .000 0 0 .000 1 4 5 4.4 3 0 0 0 3 0 0 0 0 7.2 at Georgia Tech 01-24-12 10 0 0 1 .000 0 0 1 .000 0 0 .000 1 4 5 4.4 3 0 0 0 3 0 0 0 0 7.2 at Georgia Tech 01-24-12 2 10 0 2 .000 0 1 .000 0 0 .000 1 4 5 4.4 3 0 0 0 3 0 0 0 0 0 7.2 at Georgia Tech 01-24-12 2 10 0 0 1 .000 0 0 1 .000 0 0 .000 1 4 5 4.4 3 0 0 0 3 0 0 0 0 0 0 0 0 0.000 1 0 0 0 0 0 0 0 0					4	7		1	4		2	2		1	1	2		3	0	2	1	0	1		11	
CLEMSON 01-18-12 * 31 4 11 .364 2 5 .400 2 2 1.000 0 6 6 4.3 3 0 3 4 0 2 12 7.7 NC STATE 01-22-12 * 21 0 2 .000 0 1 .000 0 0 .000 1 4 5 .44 3 0 0 3 0 0 0 7.2 at Georgia Tech 01-24-12 10 0 1 .000 0 1 .000 0 0 .000 1 0 1 .42 1 0 1 0 1 1 0 1 1 0 6.8 at Boston College 01-29-12 26 3 7 .429 3 5 .600 0 0 .000 0 3 3 4.1 2 0 1 0 0 0 0 9 6.9 MARYLAND 02-01-12 38 4 7 .571 2 5 .400 3 4 .750 1 4 5 4.2 0 0 2 1 0 0 0 13 7.3 at Duke 02-05-12 16 1 4 .250 0 3 .000 0 0 .000 0 1 1 4.00 2 0 1 2 0 0 2 7.0 VIRGINIA TECH 02-09-12 19 3 6 .500 1 3 .333 0 0 .000 1 2 3 4.0 0 0 0 0 0 0 0 0 0 7 7.0 at Florida State 02-11-12 17 1 4 .250 1 3 .333 0 0 .000 1 2 3 4.0 0 0 0 0 0 0 0 0 7 7.0 at Florida State 02-11-12 17 1 4 .250 1 3 .333 0 0 .000 1 2 3 3.9 2 0 1 1 0 0 3 11 7.0 WAKE FOREST 02-18-12 13 1 3 .333 1 3 .333 0 0 .000 1 2 2 3.8 0 0 0 0 1 1 0 0 0 3 6.8 at Maryland 02-21-12 28 5 6 .833 3 4 .750 0 0 .000 0 2 2 2 3.8 0 0 0 0 1 1 0 0 0 3 6.8 at Maryland 02-21-12 28 5 6 .833 3 4 .750 0 0 .000 0 2 2 2 3.8 0 0 0 0 0 1 1 7.2 at NC STATE 02-29-12 10 0 1 .000 0 1 .000 0 2 .000 0 0 .000 0 0 0 0 0 0 0 0	at Virginia	01-07-12	*	28	0	2	.000	0	1	.000	0	0	.000	0	3	3	4.4	2	0	0	2	0	3		0	
NCSTATE 01-22-12 * 21 0 2 .000 0 1 .000 0 0 .000 1 4 5 4.4 3 0 0 3 0 0 0 0 7.2 at Georgia Tech 01-24-12 10 0 1 .000 0 1 .000 0 0 .000 1 0 1 4.2 1 0 1 0 1 0 1 1 0 6.8 at Boston College 01-29-12 26 3 7 429 3 5 .600 0 0 .000 0 3 3 4.1 2 0 1 0 0 0 0 9 6.9 MARYLAND 02-01-12 38 4 7 .571 2 5 .400 3 4 .750 1 4 5 4.2 0 0 2 1 0 0 0 13 7.3 at Duke 02-05-12 16 1 4 .250 0 3 .000 0 0 .000 0 1 1 1 4.0 2 0 1 2 0 0 0 2 7.0 VIRGINIA TECH 02-09-12 19 3 6 .500 1 3 .333 0 0 .000 1 2 3 4.0 0 0 0 0 0 0 0 0 0 7 7.0 at Florida State 02-11-12 17 1 4 .250 1 3 .333 0 0 .000 1 2 3 4.0 0 0 0 0 0 0 0 0 0 7 7.0 at Florida State 02-15-12 29 4 9 .444 3 5 .600 0 0 .000 1 2 3 3.9 3 0 2 4 0 3 11 7.0 WAKE FOREST 02-18-12 13 1 3 .333 1 3 .333 0 0 .000 2 2 2 .38 0 0 0 0 1 1 0 0 3 6.8 at Maryland 02-21-12 28 5 6 .833 3 4 .750 0 0 .000 0 2 2 3.8 0 0 0 0 1 0 0 0 0 0 0 3 6.8 at Maryland 02-21-12 29 4 7 .571 2 5 .400 1 3 .333 0 6 .600 2 2 2 3.8 0 0 0 0 1 0 0 0 3 6.8 at Maryland 02-21-12 28 5 6 .833 3 4 .750 0 0 .000 0 2 2 3.8 0 0 0 0 1 0 0 0 0 0 0 0 0 7.0 at NCSTATE 02-26-12 29 4 7 .571 2 5 .400 1 3 .333 0 6 6 6 3.9 4 0 0 2 0 0 1 1 7.2 at NCSTATE 02-29-12 10 0 1 .000 0 1 .000 0 2 .000 0 0 0 0 0 0 0 0 0 0 0 0 0	at North Carolina	01-10-12	*	19	0	2	.000	0	1	.000	0	0	.000	0	2	2	4.2	2	0	2	1	0	1		0	7.4
at Georgia Tech 01-24-12 10 0 1 .000 0 1 .000 0 0 .000 1 0 1 4.2 1 0 1 0 1 0 1 1 0 6.8 at Boston College 01-29-12 26 3 7 .429 3 5 .600 0 0 .000 0 3 3 4 4.1 2 0 1 0 0 0 0 9 6.9 MARYLAND 02-01-12 38 4 7 .571 2 5 .400 3 4 .750 1 4 5 .42 0 0 0 2 1 0 0 0 13 7.3 at Duke 02-05-12 16 1 4 .250 0 3 .000 0 0 .000 0 1 1 4.0 2 0 1 2 0 0 0 2 1 0 0 0 13 7.3 at Duke 02-05-12 16 1 4 .250 0 3 .000 0 0 .000 0 1 1 4.0 2 0 1 2 0 0 0 2 7.0 at Florida State 02-11-12 17 1 4 .250 1 3 .333 0 0 .000 1 2 3 4.0 0 0 0 0 0 0 0 0 0 7 7.0 at Florida State 02-11-12 17 1 4 .250 1 3 .333 0 0 .000 0 3 3 3.9 2 0 1 1 0 0 3 6.8 NORTH CAROLINA 02-15-12 29 4 9 .444 3 5 .600 0 0 .000 1 2 3 3.9 3 0 2 4 0 3 11 7.0 WAKE FOREST 02-18-12 13 1 3 .333 1 3 .333 0 0 .000 0 2 2 3.8 0 0 0 0 1 1 0 0 3 6.8 at Maryland 02-21-12 28 5 6 .833 3 4 .750 0 0 .000 0 2 2 3.8 0 0 0 0 1 0 0 0 1 3 7.1 ELORIDA STATE 02-26-12 29 4 7 .571 2 5 .400 1 3 .333 0 6 6 6 3.9 4 0 0 2 0 0 1 1 7.2 at NC STATE 02-29-12 10 0 1 .000 0 1 .000 0 2 .000 0 0 3.7 1 0 0 0 0 0 0 0 0 7.0	CLEMSON	01-18-12	*	31	4	11	.364	2	5	.400	2	2	1.000	0	6	6	4.3	3	0	3	4	0	2		12	7.7
at Boston College 01-29-12 26 3 7 .429 3 5 .600 0 0 .000 0 3 3 4.1 2 0 1 0 0 0 9 6.9 MARYLAND 02-01-12 38 4 7 .571 2 5 .400 3 4 .750 1 4 5 4.2 0 0 2 1 0 0 13 7.3 at Duke 02-05-12 16 1 4 .250 0 3 .000 0 0 .000 0 1 1 4.0 2 0 1 2 0 0 2 7.0 VIRGINIA TECH 02-09-12 19 3 6 .500 1 3 .333 0 0 .000 0 1 2 3 4.0 0 0 0 0 0 0 0 0 0 7 7.0 VIRGINIA TECH 02-09-12 17 1 4 .250 1 3 .333 0 0 .000 0 3 3 3.9 2 0 1 1 0 0 0 3 6.8 NORTH CAROLINA 02-15-12 29 4 9 .444 3 5 .660 0 0 0 .000 1 2 3 3.9 3 0 2 4 0 3 11 7.0 WAKE FOREST 02-18-12 13 1 3 .333 1 3 .333 0 0 .000 0 2 1 3 3.8 2 0 1 1 0 0 3 6.8 at Maryland 02-21-12 28 5 6 .833 3 4 .750 0 0 .000 0 2 2 3.8 0 0 0 0 1 1 0 0 3 6.8 at Maryland 02-21-12 29 4 7 .571 2 5 .400 1 3 .333 0 6 6 3.9 4 0 0 2 0 0 11 7.2 at NC STATE 02-29-12 10 0 1 .000 0 1 .000 0 2 .000 0 3.7 1 0 0 0 0 0 0 0 7.0	NC STATE	01-22-12	*	21	0	2	.000	0	1	.000	0	0	.000	1	4	5	4.4	3	0	0	3	0	0		0	7.2
MARYLAND 02-01-12 38 4 7 .571 2 5 .400 3 4 .750 1 4 5 4.2 0 0 2 1 0 0 13 7.3 at Duke 02-05-12 16 1 4 .250 0 3 .000 0 0 .000 0 1 1 4 4.0 2 0 1 2 0 0 2 7.0 VIRGINIA TECH 02-09-12 19 3 6 .500 1 3 .333 0 0 .000 1 2 3 4.0 0 0 0 0 0 0 0 0 0 0 7 7.0 VIRGINIA TECH 02-112 17 1 4 .250 1 3 .333 0 0 .000 1 2 3 4.0 0 0 0 0 0 0 0 0 0 7 7.0 VIRGINIA TECH 02-11-12 17 1 4 .250 1 3 .333 0 0 .000 1 2 3 3.9 2 0 1 1 0 0 3 6.8 NORTH CAROLINA 02-15-12 29 4 9 .444 3 5 .600 0 0 0.000 1 2 3 3.9 3 0 2 4 0 3 11 7.0 VIRGINIA 02-15-12 13 1 3 .333 1 3 .333 0 0 .000 1 2 3 3.9 3 0 2 4 0 3 11 7.0 VIRGINIA 02-15-12 29 4 9 .444 3 5 .600 0 0 .000 1 2 3 3.9 3 0 2 4 0 3 11 7.0 VIRGINIA 02-15-12 13 1 3 .333 1 3 .333 0 0 .000 0 2 1 3 3.8 2 0 1 1 0 0 3 6.8 At Maryland 02-21-12 28 5 6 .833 3 4 .750 0 0 .000 0 2 2 3.8 0 0 0 0 1 1 0 0 13 7.1 FLORIDA STATE 02-26-12 29 4 7 .571 2 5 .400 1 3 .333 0 6 6 6 3.9 4 0 0 2 0 0 11 7.2 At NC STATE 02-29-12 10 0 1 .000 0 1 .000 0 2 .000 0 0 0 0 0 0 0 0 0 0 0 0 0	at Georgia Tech	01-24-12		10	0	1		0	1	.000	0	0	.000	1	0	1	4.2	1	0	1	0	1	1		0	6.8
at Duke 02-05-12 16 1 4 .250 0 3 .000 0 0 .000 0 1 1 4.0 2 0 1 2 0 0 2 7.0 VIRGINIA TECH 02-09-12 19 3 6 .500 1 3 .333 0 0 .000 1 2 3 .4.0 0 0 0 0 0 0 0 7 7.0 at Florida State 02-11-12 17 1 4 .250 1 3 .333 0 0 .000 1 2 3 .4.0 0 0 0 0 0 0 0 7 7.0 at Florida State 02-11-12 17 1 4 .250 1 3 .333 0 0 .000 1 2 3 .3.9 2 0 1 1 0 0 0 3 6.8 NORTH CAROLINA 02-15-12 29 4 9 .444 3 5 .600 0 0 .000 1 2 3 .3.9 3 0 2 4 0 3 11 7.0 WAKE FOREST 02-18-12 13 1 3 .333 1 3 .333 0 0 .000 2 1 3 3.8 2 0 1 1 0 0 3 6.8 at Maryland 02-21-12 28 5 6 .833 3 4 .750 0 0 .000 0 2 2 3 3.8 0 0 0 0 1 0 0 3 6.8 at Maryland 02-21-12 29 4 7 .571 2 5 .400 1 3 .333 0 6 6 3.9 4 0 0 2 0 0 11 7.2 at NC STATE 02-29-12 10 0 1 .000 0 1 .000 0 2 .000 0 0 .3.7 1 0 0 0 0 0 0 0 0 .7.0																		2			0					
VIRGINIA TECH 02-09-12 19 3 6 .500 1 3 .333 0 0 .000 1 2 3 4.0 0 0 0 0 0 0 0 7 7.0 at Florida State 02-11-12 17 1 4 .250 1 3 .333 0 0 .000 0 0 3 3 3 3.9 2 0 1 1 0 0 3 6.8 NORTH CAROLINA 02-15-12 29 4 9 .444 3 5 .600 0 0 .000 1 2 3 3.9 3 0 2 4 0 3 11 7.0 WAKE FOREST 02-18-12 13 1 3 .333 1 3 .333 0 0 .000 2 1 3 3.8 2 0 1 1 0 0 0 3 6.8 at Maryland 02-21-12 28 5 6 .833 3 4 .750 0 0 .000 2 2 3.8 0 0 0 1 0 0 0 1 0 0 3 6.8 at Maryland 02-21-12 29 4 7 .571 2 5 .400 1 3 .333 0 6 6 3.9 4 0 0 2 0 0 11 7.2 at NC STATE 02-29-12 10 0 1 .000 0 1 .000 0 2 .000 0 0 0 0 0 0 0 0 0 0 0 0 0					4							•			4	5				2	11					
At Florida State 02-11-12 17 1 4 .250 1 3 .333 0 0 .000 0 3 3 3 .9 2 0 1 1 0 0 3 6.8 NORTH CAROLINA 02-15-12 29 4 9 .444 3 5 .600 0 0 .000 1 2 3 3.9 3 0 2 4 0 3 11 7.0 WAKE FOREST 02-18-12 13 1 3 .333 1 3 .333 0 0 .000 2 1 3 3.8 2 0 1 1 0 0 3 6.8 At Maryland 02-21-12 28 5 6 .833 3 4 .750 0 0 .000 0 2 2 3.8 0 0 0 1 0 0 3 6.8 At Maryland 02-21-12 29 4 7 .571 2 5 .400 1 3 .333 0 6 6 3.9 4 0 0 2 0 0 11 7.2 At NC STATE 02-29-12 10 0 1 .000 0 1 .000 0 2 .000 0 0 3 3.7 1 0 0 0 0 0 0 0 7.0					1			0				•			1	1				1					2	
NORTH CAROLINA 02-15-12 29 4 9 .444 3 5 .600 0 0 .000 1 2 3 3.9 3 0 2 4 0 3 11 7.0 WAKE FOREST 02-18-12 13 1 3 .333 1 3 .333 0 0 .000 2 1 3 3.8 2 0 1 1 0 0 3 6.8 at Maryland 02-21-12 28 5 6 .833 3 4 .750 0 0 .000 0 2 2 3.8 0 0 0 0 1 0 0 1 3 7.1 FLORIDA STATE 02-26-12 29 4 7 .571 2 5 .400 1 3 .333 0 6 6 3.9 4 0 0 2 0 0 11 7.2 at NC STATE 02-29-12 10 0 1 .000 0 1 .000 0 2 .000 0 0 3.7 1 0 0 0 0 0 0 7.0					3			_1				•									0				7	
WAKE FOREST 02-18-12 13 1 3 .333 1 3 .333 0 0 .000 2 1 3 3.8 2 0 1 1 0 0 3 6.8 at Maryland 02-21-12 28 5 6 .833 3 4 .750 0 0 .000 0 2 2 3.8 0 0 0 0 1 0 0 13 7.1 FLORIDA STATE 02-26-12 29 4 7 .571 2 5 .400 1 3 .333 0 6 6 3.9 4 0 0 2 0 0 11 7.2 at NC STATE 02-29-12 10 0 1 .000 0 1 .000 0 2 .000 0 0 3.7 1 0 0 0 0 0 0 7.0					1			_1_													1					
at Maryland 02-21-12 28 5 6 .833 3 4 .750 0 0 .000 0 2 2 3.8 0 0 0 1 0 0 13 7.1 FLORIDA STATE 02-26-12 29 4 7 .571 2 5 .400 1 3 .333 0 6 6 3.9 4 0 0 2 0 0 11 7.2 at NC STATE 02-29-12 10 0 1 .000 0 1 .000 0 2 .000 0 0 3.7 1 0 0 0 0 0 7.0					4			3							2						4					
FLORIDÁ STATE 02-26-12 29 4 7 .571 2 5 .400 1 3 .333 0 6 6 3.9 4 0 0 2 0 0 11 7.2 at NC STATE 02-29-12 10 0 1 .000 0 1 .000 0 2 .000 0 0 3.7 1 0 0 0 0 0 7.0					1			_1_							1						1_					
at NC STATE 02-29-12 10 0 1 .000 0 1 .000 0 2 .000 0 0 3.7 1 0 0 0 0 0 7.0											0			_							1					
						/			5		1			_				4								
Totals 12 676 71 157 .452 35 94 .372 18 25 .720 17 87 104 3.7 62 1 40 39 2 18 195 7.0	at NC SIAIE	02-29-12		10	U	1	.000	0	1	.000	0	2	.000	0	0	0	3./	1	0	0	0	0	0		<u>U</u>	
<u>10tais 12 6/6 /1 15/ .452 35 94 .3/2 18 25 ./20 1/ 8/ 104 3./ 62 1 40 39 2 18 195 /.0</u>	Treate		12	(7)	71	157	452	25	0.4	272	10	25	720	17	07	101	2.7						10		105	7.0
	iotals		12	6/6	/ I	15/	.452	35	94	.3/2	18	25	./20	1/	8/	104	3./	62		40	39		18		195	



RYAN QUIGTAR Senior | Guard | 5-11 | 180

#11

Quigtar Season / Career Highs Points Season: -

Career: 3 (2x), last vs. Pepperdine 12/30/10

Rebound Season: -

Career: 2, vs. South Carolina St. 12/12/09

Assists Season: -

Career: 2, vs. South Carolina St. 12/12/09

Steals Season: -

Career: 1, vs. South Carolina St. 12/12/09

Blocked Shots

Season: -

Field Goals Season: -

Career: 1 (2x), last vs. Pepperdine 12/30/10

Field Goal Attempts

Season: -

Career: 3, vs. Nova Southeastern 11/16/09 Free Throws

Season: -

Career: 1, vs. South Carolina St. 12/12/09

Free Throw Attempts

eason: -

Career: 2, vs. South Carolina St. 12/12/09

3-Point Field Goals

Season: -

Career: 1, vs. Pepperdine 12/30/10

3-Point Field Goal Attempts

Season:

Career: 1 (2x), last vs. Pepperdine 12/30/10

Foul Disqualifications

Season: -Career: -

Minutes

Season: 2, vs. Appalachian State 12/30/11 Career: 3 (3x), last vs. Pepperdine 12/30/10

Skyway, Wash. | Renton

As a Senior (2011-12): Saw first playing time of the year at Charlotte.

No. 6/7 Wake Forest (2/4).

As a Junior (2010-11): Saw limited action in five games, knocking down his first career three-pointer in the final minutes versus Pepperdine (12/30).

first field goal as a Hurricane versus Nova Southeastern (11/16).

averaged 10.5 points, 4.1 rebounds, 4.0 assists and 2.1 steals per game.

2008-	.09		
Opposition	P	R	Α
Florida Southern	0	0	0
UNF	0	0	0
WAKE FOREST	0	0	0

As a Sophomore (2009-10): Came off the bench for his first action in an ACC Tournament game versus Wake Forest (3/11)... Hit his

As a Freshman (2008-09): Saw time on the court in three games for the Hurricanes... Got his first ACC action in the win over then-

High School: Three-time basketball letterwinner at Renton... Earned First Team All-Seamount League and Team MVP honors, as

the point guard helped all five starters to double-figure scoring averages... Three-time Seamount League champions... As a senior,


	2009- Opposition	10 P	R	Α
П	NC Central	0	0	0
	Nova Southeaster	n 2	0	0
	SC State	3	2	0
	at Pepperdine Wake Forest	0	0	2
	Wake Forest	0	0	0

		ו ַו -ט	_	_
<u>A</u>	Opposition	<u> </u>	R	<u>A</u>
0	N.C. Central	0	0	1
0	McNeese St.	0	0	0
0	Stetson	0	0	0
2	Pepperdine	3	0	1
0	Maryland	0	0	0
	•			

Personal: Last name is pronounced KWIG-tar ... Born on Dec. 22, 1989 ... Son of Raymond and Christina Quigtar ... A business management major with a minor in sports administration... Has one younger brother, Jordan ... Off the court, interests include God, family, video games, bowling and shoes.

CA	REER	STA	TIST	rics			Total			3-Point		F	ree Thr	ows		Rebo	ounds								Sco	ring
Sea	ason	GP	GS	Min.	Avg.	FG	FGA	Pct.	FG	FGA	Pct.	FT	FTA	Pct.	Off.	Def.	Tot.	Avg.	PF	F0	Ast.	TO	Blk	Stl	Pts.	Avg.
200	08-09	3	0	3	1.0	0	1	.000	0	0	.000	0	0	.000	0	0	0	0.0	1	0	0	0	0	0	0	0.0
200	09-10	5	0	9	1.8	2	5	.400	0	1	.000	1	2	.500	2	0	2	0.4	3	0	2	1	0	1	5	1.0
201	10-11	5	0	8	1.6	1	1	1.000	1	1	1.000	0	0	.000	0	0	0	0.0	0	0	2	1	0	0	3	0.6
201	11-12	6	0	3	0.5	0	0	.000	0	0	.000	0	0	.000	0	0	0	0.0	0	0	0	0	0	0	0	0.0
T01	ΓAL	19	0	23	1.2	3	7	.429	1	2	.500	1	2	.500	2	0	2	0.1	4	0	4	2	0	1	8	0.4

QUIGTAR 2011-12				TOTAL				3-PTS			FREE THROWS			REBOUNDS										
Opponent	Date	GS	Min	FG	FGA	Pct	3FG	FGA	Pct	FT	FTA	Pct	0ff	Def	Tot	Avg	PF	F0	Α	TO	Blk	Stl	Pts	Avg
at Charlotte	12-22-11		0+	0	0	.000	0	0	.000	0	0	.000	0	0	0	0.0	0	0	0	0	0	0	0	0.0
APPALACHIAN STATE	12-30-11		2	0	0	.000	0	0	.000	0	0	.000	0	0	0	0.0	0	0	0	0	0	0	0	0.0
at Boston College	01-29-12		0+	0	0	.000	0	0	.000	0	0	.000	0	0	0	0.0	0	0	0	0	0	0	0	0.0
MARYLAND	02-01-12		0+	0	0	.000	0	0	.000	0	0	.000	0	0	0	0.0	0	0	0	0	0	0	0	0.0
VIRGINIA TECH	02-09-12		0	0	0	.000	0	0	.000	0	0	.000	0	0	0	0.0	0	0	0	0	0	0	0	0.0
WAKE FOREST	02-18-12		1	0	0	.000	0	0	.000	0	0	.000	0	0	0	0.0	0	0	0	0	0	0	0	0.0
<u>Totals</u>		0	3	0	0	.000	0	0	.000	0	0	.000	0	0	0	0.0	0	0	0	0	0	0	0	0.0



DURAND SCOTT

Junior | Guard | 6-5 | 202

The Bronx, N.Y. | Rice

2010 ACC All-Rookie Team | 2010 ACC All-Tournament First Team 2010 Four-time ACC Rookie of the Week

As A Sophomore (2010-11): Played in all 36 games, with 35 starts - the second most in program his tory, averaging 13.6 points — second-best on the squad, 4.2 rebounds, 3.1 assists and a team-high 1.2 steals in a team-high 32.8 minutes per game, while shooting 44.5 percent from the field, 83.7 percent from the line and 39.1 percent from long range... Ranked among the ACC's leaders in scoring (12th), free throw percentage (3rd, 76th in the nation) and minutes played (6th)... His 1,182 minutes on the hardwood rank second-most in program history - just 14 minutes shy of the school record... Averaged a team-high 19.3 points, 3.3 assists and 3.3 rebounds over three NIT games, converting 50 percent from the field and 89 percent from the line.. Registered 100 assists for the second-straight season, becoming the first Cane to do so since John Salmons in 2001-02... Malcolm Grant went on to dish out 100 assists as well, with the duo becoming the first teammates to notch consecutive 100-assists easons since Thomas Hocker and Kevin Presto achieved the feat in both 1987-88 and 1988-89... His 225 career assists rank 15th in program history... Major improvement in his shooting percentage from the charity stripe (.670 to .837) and from beyond the arc (.276 to .391) between his first two seasons... Scored 10-plus points 29 times as a sophomore, with six performances of at least 20 points -- including back-to-back 20-point games to open his second campaign as a Cane and a season-high 27 points in the win over 0le Miss (11/30)... Played at least 30 minutes in 29 games, including 20 straight (1/127-2/13)... Carries a seven-game double-figure scoring streak into next season... Pulled down five-or-more rebounds 14 times, including a career-high 12 boards at UNC Greensboro (2/15) to go with 12 points and a season-high tying three steals to notch his first career double-double.

As A Freshman (2009-10): Played in all 33 games with 28 starts, averaging 10.3 points, 4.0 rebounds, 3.4 assists and a team-high 1.2 steals per game... Earned ACC All-Rookie Team, ACC All-Tournament First Team and Sporting News ACC All-Rookie Team honors... Four-time ACC Rookie of the Week — the first Hurricane to earn the honor more than once... Became the first Miami rookie since Guillermo Diaz (2003-04) to score 20 points in multiple games as a freshman... His season-high 29 points at North Carolina marked the most points by a Miami freshman in over nine years... Tied an ACC freshman record with 10 assists and zero turnovers in his UM debut... Named "Outstanding Defender" at team's 2010 postseason banquet... Just the second freshman and fifth player in UM history to amass 100 points, 100 boards and 100 assists in a single season... With 113 and intriplayer in our instary to display a sassists, became first UM rookie in 15 years — since Kevin Norris posted 102 assists (1994-95) — and the fifth UM rookie to top the century mark in assists... First Hurricane of any class to achieve this since Anthony Harris registered 133 assists as a sophomore (2004-05)... Led all freshmen and ranked 10th in the ACC in assist-toturnover ratio (1.55:1)... Among the ACCS freshmen leaders in almost every statistical category — turning in the league's top-three assists performances by a rookie in 2009-10... ACC freshmen leader in assists per game (3.4), and among the top six in scoring (10.3 ppg) and rebounding (4.0 rpg)... Averaged 14.7 points on 48.6 percent shooting from the field, with 5.0 boards and 3.0 assists over three games in the ACC Tournament.. The only ACC freshman with two games of 10 points, five rebounds and five assists — eighth best among all ACC players... His 29 points at UNC were the second-highest point production by an ACC rookie this season, the most points by a Hurricane since Jack McClinton's 35 versus North Carolina (2/15/09) and the most points by

a Miami freshman in over nine years (since Darius Rice scored 31 versus Virginia Tech on 1/10/01). High School: Ranked fifth in the nation among shooting guards by Scout, eighth by Rivals and 11th by ESPN... A five-star recruit, also ranked

among the top 25 overall players by Scout... Selected to play in the 2009 Jordan Brand Classic... As a senior, led Rice High School to the State Federation Class 2-A championship, earning tournament MVP honors after scoring 23 points in the title game -- including a three-pointer with 14.5

2009-10 Opposition P NC Central Nova Som 2010-11 Opposition P cksonville Nova Southeastern 14 at Memphis N.C. Central UNC Wilmington at Rutgers McNeese St. South Carolina 12 15 27 11 FGCU at FGCU 8 Ole Miss USC Unstate West Virginia Minnesota at Boston College Stetson SC State at Stetson 16 14 Oral Roberts Rice NC A&T 13 Bethune-Cookman 8 Akron Pepperdine at Duke at Pepperdine Wake Forest 4 4 10 at Clemson 2 at Virginia Tech 8 7 Florida St. at Virginia Boston College at NC State UNC at Maryland 13 12 9 9 2 10 4 4 6 0 at Virginia Tech Virginiá Tech at Wake Forest Georgia Tech Virginia at Wake Forest Duke at Florida St. Georgia Tech at Clemson 17 10 8 at UNCG Duke Virginia NC State Clemson 16 10 at North Carolina at Florida St. Maryland Wake Forest at Géorgia Tech Virginia Tech Duke 6 4 Virginia UNC 17 10 12 6 5 2 5 3

Missouri St.

at Alabama

20

Scott Season / Career Highs

Season: 24, vs. Maryland 2/01/12 Career: 29, at North Carolina 3/2/10

Rebounds

Season: 8, vs. Maryland 02/01/12 Career: 12, at UNCG 02/15/11

Season: 7, vs. Maryland 2/01/12 Career: 10, at NC Central 11/14/09

Season: 3 (5x), vs. Wake Forest, 2/18/12

Career: 4, vs. Minnesota 12/02/09

Blocked Shots Season: 2, vs. Rutgers 11/15/11 Career: 2, at Pepperdine 1/3/10

Field Goals

Season: 11, vs. Maryland, 2/01/12 Career: 11(2x), vs.Maryland 2/01/12

Field Goal Attempts

Season: 15, at Boston College, 1/29/12 Career: 17, vs. Minnesota 12/2/09

Free Throws

Season: 16, vs. UMass 12/03/11 Career: 16, vs. UMass 12/03/11

Free Throw Attempts

Season: 18, vs. UMass 12/03/11 Career: 18, vs. UMass 12/03/11

3-Point Field Goals

Season: 2 (5x), last vs. Wake Forest, 2/18/12

Career: 4, vs. North Carolina 1/26/11 3-Point Field Goal Attempts

Season: 5 (2x), last vs. FAU 12/17/11

Career: 5 (4x), last, vs. FAU 12/17/11 **Foul Disqualifications**

Season: 4, last at NC State 2/29/12 Career: 12x, last vs Maryland 2/01/12


Minutes

Season: 45, vs. FAU 12/17/11 Career: 45, vs. FAU 12/17/11

seconds left in regulation to send the game into overtime... As a junior, averaged 12.7 points, 5.4 rebounds, 2.9 assists and 1.6 steals per game en route to a 19-5 record and playoff run... Shot 89.7 percent from long range (26-29), 63.6 from the field and 75.6 from the charity stripe... Over his high school career, won two state championships and four city championships... Coached by Maurice Hicks... Played AAU basketball for the New York Gauchos who finished the 2008 season as the No. 1 ranked AAU program in the New York metropolitan area... Recruited by many of the nation's top basketball programs, including UConn, Pittsburgh, St. John's, Memphis, UCLA, Tennessee and West Virginia. Personal: Born Feb. 22, 1990 ... Brother to Alve, Rushell, Shemet and Lacey ... Majoring in business management ... Off the court, enjoys playing video games... Has two older brothers and two older sisters... Nickname is "Durand Durand"

CAREER STATISTICS **Free Throws** Scoring Rebounds **FG** 16 27 17 69 93 65 917 1182 945 126 162 127 73 100 .670 .837 27.8 32.8 29 42 .276 .391 152 149 139 2010-11 2011-12 13.6 490

SCOTT 2011-12			TOTA	L		3-PTS			FREE T	HROW	s	REBOUNDS												
Opponent	Date	GS	Min	FG	FGA	Pct	3FG	FGA	Pct	FT	FTA	Pct	Off	Def	Tot	Avg	PF	F0	Α	TO	Blk	Stl	Pts	Avg
TENNESSEE TECH	11-11-11	*	36	3	12	.250	2	5	.400	7	8	.875	1	5	6	6.0	0	0	5	1	0	1	15	15.0
RUTGERS	11-15-11	*	33	7	12	.583	2	3	.667	3	4	.750	2	3	5	5.5	0	0	4	0	2	0	19	17.0
UNF	11-19-11	*	33	1	10	.100	0	1	.000	9	10	.900	0	3	3	4.7	4	0	1	0	1	0	11	15.0
FLORIDA GULF COAST	11-22-11	*	35	2	8	.250	0	3	.000	11	2	.500	1	4	5	4.8	1	0	4	_1	_1	2	5	12.5
at Ole Miss	11-25-11	*	43	3	9	.333	1	3	.333	6	9	.667	0	6	6	5.0	3	0	4	6	0	1	13	12.6
at Purdue	11-29-11	*	32	3	7	.429	0	2	.000	6	10	.600	1	1	2	4.5	3	0	2	1	0	0	12	12.5
UMASS	12-03-11	*	36	0	6	.000	0	0	.000	16	18	.889	2	4	6	4.7	3	0	6	1	0	1	16	13.0
MEMPHIS	12-06-11	*	32	4	12	.333	1	2	.500	1	3	.333	1	5	6	4.9	1	0	5	2	0	0	10	12.6
at West Virginia	12-10-11	*	30	3	10	.300	0	0	.000	0	0	.000	3	3	6	5.0	3	0	2	1	0	0	6	11.9
vs FAU	12-17-11	*	45	7	11	.636	2	5	.400	2	2	1.000	0	1	1	4.6	3	0	2	4	0	0	18	12.5
at Charlotte	12-22-11	*	35	7	12	.583	0	3	.000	0	0	.000	2	2	4	4.5	11	0	4	1	0	0	14	12.6
APPALACHIAN STATE	12-30-11	*	25	7	9	.778	1	2	.500	2	2	1.000	0	2	2	4.3	1	0	4	1	0	0	17	13.0
UNCG	01-02-12	*	36	5	10	.500	0	0	.000	7	8	.875	3	4	7	4.5	0	0	3	5	0	3	17	13.3
at Virginia	01-07-12	*	34	4	12	.333	0	2	.000	4	4	1.000	1	2	3	4.4	1	0	3	0	0	1	12	13.2
at North Carolina	01-10-12	*	38	4	12	.333	0	2	.000	4	4	1.000	1	4	5	4.5	3	0	3	2	0	0	12	13.1
CLEMSON	01-18-12	*	32	4	5	.800	2	2	1.000	0	0	.000	1	5	6	4.6	2	0	4	2	0	2	10	12.9
NC STATE	01-22-12	*	36	4	11	.364	0	2	.000	0	0	.000	2	4	6	4.6	5	1	3	4	0	3	8	12.6
at Georgia Tech	01-24-12	*	34	3	6	.500	0	0	.000	0	0	.000	0	6	6	4.7	2	0	2	0	0	2	6	12.3
at Boston College	01-29-12	*	32	8	15	.533	1	1	1.000	2	2	1.000	3	3	6	4.8	1	0	4	0	0	3	19	12.6
MARYLAND	02-01-12	*	40	11	14	.786	1	3	.333	1	2	.500	2	6	8	5.0	5	1	7	2	1	0	24	13.2
at Duke	02-05-12	*	35	3	12	.250	0	1	.000	5	6	.833	4	2	6	5.0	4	0	2	4	0	2	11	13.1
VIRGINIA TECH	02-09-12	*	28	1	7	.143	0	1	.000	0	0	.000	1	5	6	5.0	1	0	1	3	0	1	2	12.6
at Florida State	02-11-12	*	28	5	12	.417	1	3	.333	1	2	.500	1	4	5	5.0	1	0	3	2	0	2	12	12.6
NORTH CAROLINA	02-15-12	*	33	7	12	.583	1	3	.333	0	0	.000	1	2	3	5.0	3	0	2	2	0	1	15	12.7
WAKE FOREST	02-18-12	*	30	7	11	.636	2	3	.667	2	2	1.000	3	4	7	5.0	0	0	4	0	0	3	18	12.9
at Maryland	02-21-12	*	28	5	11	.455	0	2	.000	4	5	.800	2	3	5	5.0	5	1	1	2	0	0	14	12.9
FLORIDA STATE	02-26-12	*	33	6	11	.545	0	2	.000	5	8	.625	3	4	7	5.1	4	0	2	2	0	1	17	13.1
at NC STATE	02-29-12	*	33	3	10	.300	0	2	.000	4	4	1.000	6	5	11	5.3	5	1	3	2	0	0	10	13.0
<u>Totals</u>		28	945	127	289	.439	17	58	.293	92	115	.800	47	102	149	5.3	65	4	90	51	5	29	363	13.0



ERIK SWOOPE Sophomore | Forward | 6-6 | 230

#21

2009-10 Opposition P Jacksonville 0

0

6 0

2 0

0 0

0

at Memphis N.C. Central

at Rutgers McNeese St.

Oral Roberts

at Clemson

Florida St.

at NC State UNC

at Virginia Tech

Georgia Tech

at Wake Forest

Duke

at UNCG

Virginia

at Florida St

Missouri St.

at Alabama

at Georgia Tech

at FGCU UCF

Akron Pepperdine Swoope Season / Career Highs

Points

Season: 11, vs. Tennessee Tech 11/11/11 Career: 13, vs. Pepperdine 12/30/10

Rebounds

Season: 8, vs. Rutgers 11/15/11 Career: 6, vs. NC Central 11/19/10

Assists

Season: 2, at West Virginia 12/10/11 Career: 2, at West Virginia 12/10/11

Steals

Season: 3 (2x), last vs. Rutgers 11/15/11 Career: 3 (3x), last vs. Rutgers 11/15/11

Blocked Shots

Season: 2 (2x), last vs. UNF 11/19/11 Career: 2 (2x), last vs. UNF 11/19/11

Field Goals

Season: 5, vs. Tennessee Tech 11/11/11 Career: 4, vs. Pepperdine 12/30/10

Field Goal Attempts

Season: 8, vs. Tennessee Tech 11/11/11

Career: 8, at Duke 1/2/11 Free Throws

Season: 2 (3x), last vs. App State 12/30/11 Career: 5, vs. Pepperdine 12/30/10

Free Throw Attempts

Season: 4 (2x) last vs. UNF 11/19/11 Career: 7, vs. Pepperdine 12/30/10

3-Point Field Goals Season: --

Career: --

3-Point Field Goal AttemptsSeason: 1, vs. Tennessee Tech 11/11/11
Career: 1, vs. Tennessee Tech 11/11/11

Foul Disqualifications

Season: 2, last vs. Memphis 12/06/11 Career: 2 - 1 in 2010-11, 1 in 2011-12

Minutes

Season: 36, at Ole Miss 11/25/11 Career: 36, at Ole Miss 11/25/11

Lake Elsinore, Calif. | Harvard-Westlake

As a Sophomore (2011-12): Grabbed a team-high eight rebounds to go along with six points, three steals, two blocks and assist against Rutgers ... Nearly passed his career high of 13 points with 11, and matched his career high in steals with three in the season opener ...He finished game with six rebounds and shot 62.5 percent (5-8) from the field.

As a Freshman (2010-11): Played in 29 games, making nine starts as a true freshman... Named to the 2011 ACC All-Academic Basketball Team... Averaged 1.4 points and 1.0 rebound in 6.5 minutes per game... After averaging just 3.8 minutes per game over the first 11 games this season, started eight-straight outings (12/22-1/23) - including five ACC games - for the Hurricanes with 14.6 minutes per game over that span, including a season-high 23 minutes versus Pepperdine (12/30).

High School: Named Mission League Most Valuable Player... The L.A. Daily News referred to him as the "most dominant boys' basketball player" in the San Fernando Valley... Rated as the No. 41 power forward by ESPN... As a senior, averaged 21.8 points, 8.9 rebounds, 1.6 assists and 1.5 blocks per game, converting 74 percent from the field and 71 percent from the foul line... Registered 16 games of 20-or-more points, including eight games with 30-plus points... Scored in double-figures in all but two games as a senior... Averaged 26.2 points per outing over his last six games... Picked up 12 double-doubles as a senior, including a 30-point, 21-rebound effort against South Hills... Turned in a season-best 40 points on 14-of-17 shooting from the field - adding a 12-of-13 touch at the charity stripe - in a win over Notre Dame Prep... Collected three-straight games of 30 points against Palos Verdes, South Hills and Calabasas... Picked up 2.8 steals per game... As a sophomore, helped his team to the runner-up title of the Mission League... Selected as an ESPN Rise California State Stat Star of the Week (Feb. 11, 2010)... Coached by Greg Hilliard... Played AAU basketball for Pump N' Run Elite... Attended the same high school that produced NBA players Jason Collins (Atlanta Hawks) and Jarron Collins (Phoenix Suns).

Personal: Last name is pronounced Swope ... Born May 8, 1992 ... Son of Denise and Gerald Swoope ... Brother to Devin Swoope ... Majoring in business marketing ... Attacks the basket with reckless abandon, and has the ability to finish plays in traffic ... Actor Ashton Kutcher was his freshman football coach at Harvard-Westlake ... Has been practicing yoga for three years.

												•	<i>3,</i> 3												
CAREE	ΓICS			Total		3-Point			F	ree Thr								Sco	ring						
Season	GP	GS	Min.	Avg.	FG	FGA	Pct.	FG	FGA	Pct.	FT	FTA	Pct.	Off.	Def.	Tot.	Avg.	PF	F0	Ast.	TO	Blk	Stl	Pts.	Avg.
2010-11	29	9	189	6.5	11	25	.440	0	0	.000	18	30	.600	12	17	29	1.0	26	1	5	7	2	13	40	1.4
2011-12	19	8	257	13.5	22	43	.512	0	2	.000	8	16	.500	19	18	37	1.9	42	2	7	7	10	9	52	2.7
TOTAL	48	17	446	93	33	68	485	0	2	000	26	46	565	31	35	66	14	68	3	12	14	12	22	92	19

SW00PE 2011	l-12			TOTA	۱L		3-PT	S		FR	EE THR	ows		REBO	OUNDS									
Opponent	Date	GS	Min	FG	FGA	Pct	3FG	FGA	Pct	FT	FTA	Pct	0ff	Def	Tot	Avg	PF	F0	Α	TO	Blk	Stl	Pts	Avg
<u>TÉNNESSEE TECH</u>		*	30	5	8	.625	0	1	.000	_1_	2	.500	3	3	6	6.0	3	0	1	1	1	3	11	11.0
RUTGERS	11-13-11	*	33	2	_2	1.000	0	0	.000	_2_	4	.500	_3	_5	8	7.0	3	0	_1_	0	2	3	6	8.5
UNF	11-19-11		33	3	3	1.000	0	0	.000	2	4	.500	2	1	3	5.7	4	0	_1_	1	2	_1	8	8.3
FLORIDA GULF COAST		*	22	2	5	.400	0	0	.000	0	0	.000	3	0	3	5.0	4	0	0	1_	0	0	4	7.3
at Ole Miss	11-25-11	*	36	3	4	.750	0	0	.000	0	0	.000	2	_1	3	4.6	4	0	0_	2	_1	0	6	7.0
at Purdue	11-29-11	*	19	2	2	1.000	0	0	.000	0	0	.000	0	1	1	4.0	5	1	_1_	1	_1	_1	4	6.5
UMASS	12-03-11		17	3	6	.500	0	0	.000	0	2	.000	_1_	_1	2	3.7	3	0	_1_	0	_1	0	6	6.4
MEMPHIS	12-06-11		15	1	4	.250	0	0	.000	0	0	.000	3	_1	4	3.8	5	_1	0_	0	0	0	2	5.9
<u>at West Virginia</u>	12-10-11		14	0	2	.000	0	0	.000	0	0	.000	1_	2	3	3.7	2	0	2_	0	0	0	0	5.2
vs FAU	12-17-11	*	10	1	2	.500	0	0	.000	0	0	.000	0	1	1_	3.4	_1_	0	0_	0	_1	_1		4.9
at Charlotte	12-22-11		4	0	0	.000	0	0	.000	0	0	.000	0	_1	_1	3.2	_1_	0	0	0	0	0	0	4.5
APPALACHIAN STATE			5	0	1	.000	0	0	.000	2	2	1.000	0	0	0	2.9	0	0	0	0	1	0	2	4.3
<u>UNCG</u>	01-02-12		3	0	0	.000	0	0	.000	0	0	.000	0	0	0	2.7	1	0	0	0	0	0	0	3.9
at Virginia	01-07-12		DNP	_	_	200	_	_	200	_		200			_	2.5				_				
at North Carolina			2	0	1	.000	0	0	.000	0	0	.000	0	0	0	2.5	1	0	0	0	0	0	0	3.6
CLEMSON	01-18-12		DNP	•	_		•			_	_	500	_	_		2.2	_	_	_	•				
NC STATE	01-22-12		6	0	1	.000	0	0	.000	1		.500	0	0	0	2.3	2	0	0	0	0	0	1	3.5
at Georgia Tech	01-24-12		DNP	•		200	•		200	_			_	_				•	_	•				
at Boston College	<u>201-29-12</u>		<u> </u>	0	0	.000	0	0	.000	0	0	.000	0	0	0	2.2	0	0	0	0	0	0	0	3.3
MARYLAND	02-01-12		6	0		.000	0	1	.000	0	0	.000	1	1		2.2		0	0	0	0	0	0	3.1
at Duke	02-05-12		DNP	^	^	000	^	•	000	_	^	000	_	_	•	2.1	_	_	_	^	•	^		- 2.0
VIRGINIA TECH	02-09-12		0	0	0	.000	0	0	.000	0	0	.000	0	0	0	2.1	0	0	0	0	0	0	0	2.9
at Florida State	02-11-12		DNP																					
NORTH CAROLINA			DNP	^	^	000	^	^	000	^	_	000	^	٥	^	1.0	1	0	_	1	^	^		
WAKE FOREST	02-18-12		I	0	0	.000	0	0	.000	0	0	.000	0	U	0	1.9		U	0		0	0	0	2.7
at Maryland	02-21-12		DNP																					
FLORIDA STATE	02-26-12		DNP																					
NC State	02-29-12	0	DNP	22	42	F13	^	_	000	0	1.0	F00	10	10	27	1.0	42	1	7	7	10	_		
<u>Totals</u>		8	257	22	43	.512	0		.000	8	16	.500	19	18	37	1.9	42				10	9	52	2.7

Fast Breaks: Garrius Adams

They are stories of perseverance. Stories about growing up, becoming men and being a part of a family. One-by-one, we hear from them. These are the Miami Hurricanes...

I was raised in Raleigh, NC. I was born and raised there. I was the only child and I had a lot of family to support me. When I was growing up I played basketball and soccer. Soccer was actually my first love. I played soccer until I was 13 or 14. It got way too hot in North Carolina, it's like a dry heat, so I just stuck with an indoor sport.

I started playing basketball when I was five or six. Probably because that's when those Fisher Price goals started coming out and I was dunking and all of your friends were talking about how high you could dunk on your Fisher Price goal.

I secretly wish I was five inches taller. I wish I was 7 feet. I feel like everything in basketball would be so much better if I was 7 feet.

I'm a Miami Hurricane because of my teammates, because of how they treated me so well on my visit. Also because I have a grandmother here and she always wanted me to visit more and it was awkward because I did not know I would be going here. Since I was an only child and really close to my family I thought I would stay in the state of North Carolina. But after taking a visit, I met my grandmother and just seeing her again here, I knew I would have another time here outside of school. She comes to games and tries to be the loudest one in the stands.

When I played basketball as a kid, I pretended to be Kobe Bryant, that was my favorite player. He still is, hands down. There was nobody else I imitated. I always watched Michael Jordan but Kobe was more of my time and he was doing all of the dunks and he was athletic and I stuck with him.

Playing basketball has given me something to do to keep me occupied and it is what I've been doing since I was a little kid. It's one of the best things I know how to do. It's kept me out of a lot of trouble.

My family is mostly from the East Coast. I probably have a family member in every state on the East Coast which is good because I always have support. My family is really strong and really close so my family is really big to me.

Competition is hard work and fun. Being born and raised in North Carolina, the ACC is everything. Competition is the most fun I've had, just being in this conference every night in and out.

The U is very family orientated and a really nice community. It's pretty much a small community and city and I really like it. I've been here for three years now. I haven't had any problems.

When I was introduced to Coach L I was very nervous and excited. I was excited to see what he had to say. When we first met him it was right when he had his conference and his excitement to me was just incredible. It was something you just had to be there to see it and you could tell he took his job very seriously from the first day. Ever since then we've had a good time.

The hardest part about being away from home probably family, especially when I have five little nephews and to not see them grow up

and they're growing up with all women. I don't really like that too much. I always wanted to be that male figure since I never had one. I had my father but I never had a brother. You miss a lot of events and stuff like that.

One thing everybody should know about Miami Basketball is it's a different team this year. Coach L is really doing a good job of setting down a great foundation of fundamentals. He's doing a really great job of just building character around the whole program and I think by the end of this year you'll definitely see the change and when you watch us play it's a big change.

I'm closest on the team with Durand and Reggie. Durand and I are in the same year. We're the only two left of our class. Because we're in the same year we're usually in the same housing. For example last year Durand and I were neighbors and we were the only two who were always together and had a lot of time together. Reggie and I are both from North Carolina. I knew him before I came here so we go home, we plan trips together to go home. I go stay with him and he stays with me so we're always together.

I'll never forget my visit to the University of Miami when I was in high school. I took a lot of visits before I committed here. The thing I won't forget is the family atmosphere. I felt coming down here, especially with my team, is kind of like I just fit in which is exactly what I was looking for. In basketball you're always getting better but sometimes with people it doesn't always work or it's just different from you. With this group here, we all fit together and I just felt at home.

Fast Breaks: Raphael Akpejiori

They are stories of perseverance. Stories about growing up, becoming men and being a part of a family. One-by-one, we hear from them. These are the Miami Hurricanes...

Playing basketball has given me the chance to travel to a lot of countries and meet a lot of people. Just have fun in general and get an education. Be in Miami, make a lot of friends.

I was recruited when I was in high school in Kansas by a bunch of different schools. Miami was a good place, I liked the coaches and the school. I liked that it was a small school. It's generally a nice place and they play in the ACC so that's really what drew me closer. I get to play against a pro every night and a good team or a good Hall of Fame coach or Hall of Fame coach in the making.

When I was introduced to Coach L he was a different breed I would say. He's just like my dad, a very straightforward person, a guy who looks you in the eye and tells you how it is. He's not going to be rude to you, but he's going to tell you. He is more fun than his age tells. He's 61 and he sounds like he's really old but he's like a 30 year old.

When I played basketball as a kid I pretended to be Shaq because I was the biggest person on the court and at that time and Shaq was winning all the rings with the Lakers. So I pretended to be Shaq for a while, then I pretended to be Tim Duncan. After that, I pretended to be LeBron James.

Lagos is full of too many people and traffic. That's the first thing that comes to my mind. You wake up in the morning and say you want to go from here to a distance of like South Beach, it would take you like two hours to get there because of the traffic. First thing that comes to mind is the traffic and the second thing is there are a lot of crazy people out there and a lot of fun people. I was back for a while to visit before I came back here for high school. My family still lives in Nigeria, all of them.

I just wanted something new. I had a scholarship to go to high school and I was good at basketball so I figured I would go [to the United States] and experience another world. It wasn't really tough, it was more fun and more of an adventure until I dislocated my ankle. That was really tough. That was in 2008 when I first got here. I couldn't play basketball for a whole year. I was basically useless to a lot of people, but some people were still kind to me until I got back to playing.

I'll never forget what my father told me when I was going to school in Nigeria and he was dropping me off. He told me "never cheat anyone and never allow myself to be cheated by anyone," so that's something I will never forget.

I secretly wish I played football. I see Calvin Johnson and Jimmy Graham and sometimes I think I could do that. On Sundays, everyone is wearing your jersey and you see old people going crazy. I think I can put on a tight end's jersey or a wide receiver's jersey.

My personal goals are to graduate with a mechanical engineering degree, to play in the NBA for a long time, to raise a family, and maybe be a lawyer some day.

When I was growing up I had a lot of fun with my sister. She was like my first best friend. We were together for a long time. Now she's grown and she's about to get married and it's just weird.

In mechanical engineering you just think about everything that works. Every single thing from the design of your spoons that you eat with, your house, your cars, your bridges and everything. Just anything that works. There's a process that makes it work. There's someone who designs it. There's a calculation.

To be an engineer you have to be perfect. Every little thing is in detail. The end of the bottle cap of a bottle is in detail. So in basketball, every little screen set, every angle of the screen, every turn, the way you stand to get a rebound, everything is in detail. There's a place you have to be for that to work. The spin behind the ball, the arc, when you shoot the ball, the form. So that's how mechanical engineering transitions to the court on every play. Everything is in detail.

My dad got married twice. We have six kids in my family and growing up was very fun because there was never a dull moment and there was always something going on. There's always a fight, and after a fight there's always laughter so it was fun. We went to church like three times a day so we grew up being Christians and tried to live life the best way we could and be nice to other people, hoping that people would be nice to us.

At the U I've learned so much from my professors, especially Dr. Rahm. He's a pain in the rear but he's a good guy. He really knows what he's saying. He's someone who is really good at what he does. I also learned a lot from Coach Haith when he was here. He was a nice person and he always took interest in what you did, how your life was. Also from Coach Larranaga. He has a winner's mentality. He knows how to do things the right way from the smallest things to the hardest things. He tells you to try to have class and attitude and be a good person overall.

My favorite thing about being a part of the U family is that everyone knows everyone. I know all the football players, they all know who we are. I know all the swimmers, names and last names. All the rowers, all the athletes. It's like a little family. The U is like a little cult where you go outside and you represent and someone throws the U up and you go hyper.

I am a competitive person. I hate losing. I learned to suck it up when you lose. Sometimes you play really well and you still lose, but being a competitive person gives you an edge to keep going and you know that you can win more than you lose. Everything I do, I do it hard and I try to do it well to the best of my abilities. Competition at the U is good. We have teammates who don't like to lose either so it makes it more fierce while you're competing against each other.

Fast Breaks: Rion Brown

They are stories of perseverance. Stories about growing up, becoming men and being a part of a family. One-by-one, we hear from them. These are the Miami Hurricanes...

The U means great tradition and pride, lots of pride.

My family means the world to me. Everything I do is for them.

Playing basketball has given me great opportunities and a chance to see places I never thought I'd ever see like Arkansas and Vegas, I had never been to Vegas. I went my senior year in high school to an AE tournament. So just basketball has allowed me to see amazing places that I never thought I would ever see in my life. It also allowed me to come to college to get a free education, travel the world. It's just a great experience.

I like to swim. That's the first thing that came to my head. My dad taught me how to swim when I was two years old. So I have always loved water. I love going to the pool and swimming, diving, actually, if I wasn't playing basketball that's probably what I'd be doing. I didn't swim in high school, we didn't have a team in high school, but In middle school I did. My best race was just a regular freestyle.

When I was introduced to Coach L we all met him in the conference room. He came in with a big smile, shook everybody's hand. The look in his eyes was just funny, I could just tell that he was like, 'Okay, this is going to be good'.

I started playing basketball when I was in sixth grade, it was rec basketball, my first time playing organized basketball. The most I remember was, I actually shot one in the wrong goal my very first game. I'll never forget that.

The hardest part of being away from home is not being able to see my son. I have a four-month-old son. So that's probably the hardest part about not being home. I'm always thinking about what he's doing, he might be doing something new today. So that's probably the hardest part.

I've learned from Coach L, that patience is a virtue on the court. Slowing everything down, that's the best thing that I've learned. I was always in a hurry, everything I did. Basically, if I have the ball in a pass or a shot situation, I see it, I look at everybody around me and think 'Okay, is this the right thing to do right now', instead of just rushing into it. It's like "is this the best shot or is this the best pass, is there somebody else open?" So just slowing everything down in my head and just knowing that I don't have to do everything right away. I can take my time and make the right play.

I was raised in Savannah, Ga., for about four or five years then I moved to Hinesville, Ga., and played high school basketball there, and then here at Miami. We had the southern hospitality down there so everything was real respectful with 'Yes ma'am, No ma'am'. You never talked back. Everything that they said that's what happened.

When I was growing up I would actually say that I had a great childhood. My parents were always there. I was their only child, and my parents were always there. My dad was basically like a brother to me, also. We did everything together; football, basketball, everything. We had a real great family and they were always there for me. They did everything for me. They are still there, every step of the way.

When I played basketball as a kid, I pretended to be Tracy McGrady. That was always my favorite player. I just liked his style, just everything about him. He always looked so sleepy, like he wasn't going to do anything and then he has the ball and he's going at you, so it kind of throws you off. And a lot of people say I played like him when I was younger because my face never changed. I had no emotion, so that's probably who I looked up to the most.

I'll never forget when I got chased by a dog and I had to jump on top of a car and my knee went through the windshield. My whole body ended up in-

side the car. My knee just broke and shattered the windshield. I had to get nine staples in my right knee. That's probably why the reason I have tendinitis in both my knees too. I'm sure that didn't help.

I am a Hurricane because I wanted to play in the ACC. I grew up watching my dad play at Georgia Tech and all the ACC teams. I just felt like this would be a great place to live. They had a great coaching staff before and they have a great coaching staff now, so it felt like this is where I belong.

Some of my personal goals include just being successful in life whether that be playing basketball or doing other things. I want to own my own restaurant, so just doing that and just being successful and able to take care of my family. I want to have an Italian restaurant. I just always had it in my mind because the way my name is spelled everybody would call me 'Rion' (Ree-on). And I just thought it sounded Italian. So I could have a restaurant called Rion. I just always had that in my head. But it might not work out like that. My favorite Italian meal is just regular pasta. I like chicken Alfredo and pasta with the meat marinara sauce, basically spaghetti. Those are my two favorites.

At the U, I've learned so much from Reggie Johnson. He was one of those people that when I first got here he was always in my head. I got tired of him, he got on my nerves, but when I really think about it, he was always trying to help me and guide me through the little things. Even off the court stuff that I was going through, like problems with school or personal stuff from home I was letting get to me. He would always talk to me, and tell me 'Hey, you've got to leave that outside for right now, you've got other work to do. If you do this, everything else will take care of itself." I learned a lot from him.

My favorite thing about the U family is that we are very close knit. We do everything together. We go out to eat, everybody goes. We go hang out and play video games, everybody is there. It is just a great family atmosphere. Everyone is laughing and joking, I love these dudes, it's just funny.

In high school I tried to score 40 on this one kid I didn't like. He was just one of those kids that ever since we were little, playing rec ball together, we just always grew up going at each other. So in high school we met one time, and I really wanted to score 40 on him, and I actually scored 42, it was my career high in high school.

I didn't think I would be playing college basketball at around ninth or 10th grade. It got a little frustrating for me. Things weren't working out. In my mind I wasn't the player that I needed to be to get to college. But, of course my dad stayed on me, we worked hard, I worked hard from the 10th to 11th grade - it basically felt like I was in college already. Waking up at six in the morning, I woke up shooting in the gym at the YMCA before I would even go to school, and after school I had to meet my dad over there. He stayed on me, so that's what I have to say about that.

We have great competition in the ACC. The games we play every day. Everything is in the margin of two to three points, so the plays you make at the end determine whether you lose by two or three or win by two or three. And with Pitt and Syracuse coming into it, it's about to be even better.

I secretly wish that I was about 7'2". I just always had it in my head that I was going to be seven feet tall since I was little. My dad is 6'6 and I'm 6'6, too, so it's just my imagination, but I thought was going to be seven feet.

Georgia is home. That's where my family is. That's my love. That's what I do it for, Georgia.

Fast Breaks: Bishop Daniels

They are stories of perseverance. Stories about growing up, becoming men and being a part of a family. One-by-one, we hear from them. These are the Miami Hurricanes...

Playing basketball has given me the opportunity to do many things that my family has never done before. I'm the first in my family to actually go to college and do something better with my life, rather than being on the streets or something like that.

When I was introduced to Coach L, I was at my house. I didn't know too much about him. He came down to try and convince me to stay with my commitment to Miami. I didn't know too much about his background, but he explained a lot, about what he's been through, who he knows, all of that. It made me realize that he's a good man all-around and coaching-wise.

When I played basketball as a kid, I never really pretended to be anybody else. As I was growing up, mostly I was into Michael Jordan. Everybody will say he's the best, if you watched his games and saw what he was doing, so I tried to be like him but I want to be one of the greatest.

The hardest part of being away from home is the food. Being so far away, the food is just not the same down here. I'm not used to eating fast food or any of that. I'm used to home-cooked meals, which I don't have here.

The U is about legacy. The swagger about it, the toughness, the simple fact that it intimidates people when they step on the field or the court, that's what the U is about.

At the U, I've learned so much from everybody. I've learned the same amount from every individual I've encountered. I don't think I've been here long enough to say one person more than another.

Some of my personal goals are to graduate from college and make it past just college basketball. Maybe become a professional, either overseas or in the NBA.

Dunking is in my genes. When he was younger, my dad could do basically the same things I can do and probably even more. Athleticism is in my genes. The reason why it stands out is because it's entertainment. More people like to see a dunk than a jump-shot or lay-up. The more you dunk, the more entertaining it is, and that's just how the hype comes.

I don't think people realize how fast I am until they actually see me on the court or see me play themselves. When Coach L came to me he told me he was looking for a running team, and that's the type of system he liked. To get as many basket attempts as possible, I think it should help a lot, getting up and down the floor as fast as we can.

My pull-up jumper and decision-making are two of the stronger assets of my game. If you've never seen me play and only seen highlights, you wouldn't know that.

Everybody on the team is equally close. We all hang out, go out together, whether it's to the movies or going out to eat, we're all equal. There are no cliques or anything, we're just one big group.

Word of God was a great experience. I was there for three years, and was there for John Wall's senior year. It was me and Dez Wells (Xavier) carrying on the legacy. There were ups and downs. We were tired from traveling and all that, but at the same time, we got to experience a lot of things kids don't experience. The things we got to do, and the people we played with, are remarkable. There's nothing better than to do something at your best, and that's what we did.

We went hard every day at Word of God, even with each other, just fouling hard and playing physical. We did whatever it took for us to get better. Going out there and doing it on the court, it was a great experience for all of us.

I have everything I want. I'm satisfied with what God gave me. He gave me what He gave me for a reason, so I can't say I wish I had something else. If anything, I wish that, even though I work hard, that I work even harder. There are no physical attributes I wish I could have or anything like that, it happened for a reason.

Family is first. Whatever I do, I always have in my mind that I'm doing it for my family. I haven't always had the best of anything, so I do it for my family back home, my friends, my circle. I don't have a big circle, but I do it for them. I'm just trying to make it like everyone else.

I was raised to never quit. That's one thing my mom and dad instilled in me growing up. Through tough times, when certain situations didn't go my way, they told me to never quit. No matter what it was either. It could be to the point where I'm in the worst situation possible, but they never wanted me to quit. I always take situations like that, put the blame on myself, and see what I can do to make it better.

Fast Breaks: Julian Gamble

They are stories of perseverance. Stories about growing up, becoming men and being a part of a family. One-by-one, we hear from them. These are the Miami Hurricanes...

I was raised in many different places. I moved around a lot as a child and met a lot of different people so that makes me very social, very easy to get along with and very outgoing. It helps me very easily adapt to different situations.

I started playing basketball when I was young. I grew up in North Carolina. It's a basketball state. I grew up around the ACC. I grew up watching North Carolina play. The Tar Heels were my favorite team, obviously not anymore since we play them, but where I grew up definitely influenced me to play basketball. I started young, probably around five.

My favorite holiday is Christmas, not necessarily because of getting gifts and giving gifts but because of the theme of the holiday and being with family and being able to give people gifts. Not necessarily things they can see, like material things, but things they'll remember for a long time and things that will change people's lives.

Nobody knows that I can cook. I've never even cooked for anybody but I can cook for myself. I have to eat, I eat a lot. I learned how to cook at a young age because my mom would travel a lot. I'm really good at making French toast. I lived one week straight off of just French toast.

To be a Miami Hurricane means a lot. I take a lot of pride in it. When I go home that's how people identify me as I'm the guy who went to Miami. Especially where I'm from, not a lot of people made it out. It's definitely a pride thing and I represent it everywhere I go with that in the back of my mind I know that I have to carry myself in the correct manner at all times.

Right now I'm listening to J. Cole. He's from North Carolina so it's like a sense of pride thing and when I listen to music I like lyricists and people who talk about different things in a song. Not something you can just listen to once and get it or just a catchy beat. I like a lot of music with content in it so it's definitely on repeat right now.

If I wasn't playing basketball I would be coaching somewhere or broadcasting or doing something with video. I'm very articulate and it's easy for me to talk to people. I don't get nervous in front of large crowds. I like teaching and I love basketball so all of that helps me to do some stuff now, especially since I started doing it at such a young age.

When I was younger I wanted to be a professional basketball player. I never thought I would make it to this level or have the opportunity to be able to play pro after college. Just to be here is a dream come true but I know I still have a long way to go.

My family is probably the most important thing in my life. My family is my motivation. I do everything for my family. I talk to my mom all the time. I have my mother, my sister and my grandmother's names all tattooed on my arm, I see it every day. Family is definitely a very important part of my life.

Legacy it is what you make it. I think some people put more of a premium on it than others, but I really feel like when it comes to legacy,

most of your legacy is made off the court than on the court within your career here. Of course you can make great moments on the court and people will remember that, but I think people remember more so who you were than how you played.

My favorite UM athlete is Jacory just because of the type of person he is. I know him and he's very humble, he's very intelligent and with the type of scrutiny he's under every game, one mistake people turn on him and he's still the same person, he doesn't change. I definitely look up to him in a sense of adversity and I hope our team can do the same.

The U is a special place. I committed to come here before I even saw the campus. I just had a good feeling about the coaching staff and the people here. Once I met the team, it's a real family atmosphere and everyone is so close-knit you can walk around and all of the athletes know each other and speak to each other when we see each other and it's just a very unique place. It's definitely one of a kind.

At The U, I've learned so much from Adrian Thomas. He just left and it's crazy because I'm in a similar situation. He was here for six years because he had two season-ending injuries and now that I have a season-ending injury. I kind of get to go down that same path and I just hope I can be half the person he was because he definitely dealt with adversity and still kept his head high and came out on top.

Before every game I try not to think about the game as much as I try to stay focused on the team and my teammates and go out and do anything possible to help them win. Not go out and score 20 points but if I need to get a block to win the game or a couple rebounds, I'm fine scoring no points and getting two rebounds and a block to win the game. I don't really care about stats.

My favorite movie is I'd have to say Friday After Next. I watch so many movies I don't have one favorite but that's just the one I'm watching the most on Netflix all the time.

Fast Breaks: Malcolm Grant

They are stories of perseverance. Stories about growing up, becoming men and being a part of a family. One-by-one, we hear from them. These are the Miami Hurricanes...

I started playing basketball at the age of four. When I was young and my parents wanted me to stop crying they would put on Michael Jordan "Come Fly with Me" and I would sit on the end of the couch and watch the whole tape.

My family is my whole life. I love them. They've been with me through thick and thin and I don't know where I would be without them.

The U is a family-oriented place. I'm so glad I came here and I'm always going to be a part of the U.

Playing basketball has given me so many experiences. It has shown me that I have truly been blessed and I'm just thankful every day that I'm able to play the game. I've been able to travel around the world. I've been to France because of basketball. I've played in the world's most famous arena in Madison Square Garden, so the game means everything to me. Basketball has given me so much joy. When I'm having problems off the court, those problems go away when I step on the court because it's something I love doing. It's my life. Hopefully, one day when I have kids, I can pass it on to them.

I like to play video games, watch movies, and sing in the house, stuff like that. I play NBA2k the latest one, Uncharted, things like that. When I get my vocals warmed up, I think I can compete at a high level.

When I was introduced to Coach L I started smiling. I was happy to see him. I remember playing against him when I was at Villanova. So I wanted to see if he would remember me and surely he did. He said "I hope you're going to hit as many threes for us as you did against us."

The hardest part of being away from home is missing my family every day, especially my niece and my nephews. I love them so much and I don't get a chance to see them a lot, so when I go home I try to make sure I'm around them and show them how much I miss them.

I can't lie I'm addicted to my phone. Everybody always gets on me. I'm always texting. Always on the phone. I'm just talking to family members and friends or sometimes I'm just on Google looking up stuff. My best Google search is looking at Beyonce's photos.

I've learned how to be a respectful young man, how to carry myself with class and treat others with respect. My family, my mother and my father taught me those things.

I was raised in Brooklyn, N.Y. I love Brooklyn. It's everything that I am because I was born there. It's just fun to be there and I miss all my friends and just the environment.

In my house growing up on Saturdays, early in the morning, like eight o'clock I was bouncing the ball, throwing the ball on the walls. My brothers and my mother would be yelling saying "Sit down, stop dribbling!" But my father would be like "Hey, this is your dream, keep doing it." So that was my house every day, especially on the weekends.

When I was growing up I thought I was a Power Ranger, especially the green one, Tommy. When the show came on and Tommy wasn't on there I was mad because that's who I wanted to see. I used to mimic him in class and at home sometimes.

When I played basketball as a kid, I pretended to be Michael Jordan. I was at the house with my Fisher Price rim dunking with my tongue out, trying all kinds to dunks, breaking plants in the house. I was doing all types of stuff. Then I also thought I was Kenny Anderson. I thought I was my brother Lavar Grant. Every other day I was somebody different. I had everything that Mike had, including the shoes.

I'll never forget the first time I met Michael Jordan. It was after his game, we all took a picture and I was just staring at him because I couldn't believe the man I looked up to for so long was right in front of me. I took a picture with him then I spoke with him and asked him how he used to make those unbelievable shots. He told me he used to practice them all the time, and that's one thing I remembered.

I'm a Hurricane because I wouldn't have it any other way in the world. I bleed the green, the white and the orange so that's where I want to be for life. Some of my personal goals especially this year, I want to be Player of the Year, I want to be first team All-ACC. Hopefully, God-willing, I'll be able to make it to the NBA and take care of my family and my neighborhood. I want to be able to come back and give tournaments and show my face and show that just because I made it, I haven't changed. I'm still the same person everyone knew when I was growing up and I appreciate what they all have done for me. The whole neighborhood knew me because they knew my father. Everyone knew my father. Every time I walk around they said "that's pops", they called my father pops. Just growing up, whatever park I went to, everyone knew me and made sure I stayed in line and didn't get in trouble. If I make it, I'll let those people know I remember that.

At the U I've learned so much from my teammates and my peers. Just interacting with them and they're always with me when I'm going through things. Lance Hurdle really took me under his wing. He's a former player on the basketball team. That's my brother and my right hand man. When I got here he definitely took me under his wing and to this day we're still close.

My favorite thing about the U family is how loving it is. When we're playing, you see other sports in the arena cheering us on and vice versa. When those guys are playing football or women's basketball, we're in the stands cheering for them. So I like that and appreciate that.

One thing people need to know about UM hoops is that we're going to be really good this year and we're going to get to the tournament. From this year on, we're going to be an elite basketball team.

I didn't think I would make it this far in basketball. You know I was just playing the game and you never know what happens in life. It just shows that if you work hard and believe in God and just let him take care of it, then anything is possible.

Competition is everything to me. If you ask Durand or Reggie, when I'm in the room playing a game and I'm losing, I've broken plenty of things, punch walls. I can't lose. I can't control it so sometimes I get beside myself and I have to control myself a little bit.

I like to compete against North Carolina and Duke. Everybody looks at them as the standard of success and they're the best team. So anytime I get a chance to compete against them I always want to come out on top.

I'm looking forward to playing against every player. Whoever steps in front of me, I want to make sure they remember that name.

I secretly wish I could fly. I don't know why but sometimes I find myself in the room and I just wish I could get up and fly to this place or that place. I guess it's because I watched Superman when I was younger.

New York is a place where dreams come true. (big smile) The Big Apple. If you can make it there, you can make it anywhere.

Fast Breaks: Justin Heller

They are stories of perseverance. Stories about growing up, becoming men and being a part of a family. One-by-one, we hear from them. These are the Miami Hurricanes...

I was raised in Boca Raton by my mom and dad. I was always brought up to set goals that I wanted to achieve and to try my hardest in everything I do.

Oldest nickname I've ever had is J. Bird from Taurean Green, who was someone I looked up to as a kid and he went on to win two championships at the University of Florida.

Right now I'm listening to J. Cole's first album The Sideline Story because in his music he talks a lot about overcoming obstacles and things that I can relate to.

After college I want to get a law degree to use in the business world. **One thing everyone should know about Miami Basketball is** that inside the locker room there are some of the craziest guys you've ever met but outside you wouldn't know it.

At The U, I've learned so much from Malcolm who, as a junior last year when I was a freshman, really taught me a lot about life and always made sure I was okay.

Before every game I'm usually with Durand and we go to the mall or something.

Coach Larranaga is a really old school guy. He knows a lot about basketball and his main thing is he likes to do things the right way and he's a great guy for the program.

Fast Breaks: Reggie Johnson

They are stories of perseverance. Stories about growing up, becoming men and being a part of a family. One-by-one, we hear from them. These are the Miami Hurricanes...

I was raised in Winston-Salem, N.C.

I started playing basketball my sophomore year of high school.

My favorite holiday is Christmas because I think it's time to be with your family and give. I love giving.

Nobody knows that I can sing. Nobody besides my roommates. I sing in the shower.

To be a Miami Hurricane means is a great honor because of the legacy here so I am very proud to be a Hurricane.

The oddest nickname I've ever had is Big Johnson. That's what my teammates made up.

If I wasn't playing basketball I would be I would be in the Worldwide Federation of Wrestling. I would be wrestling right now. I'm like The Rock a little bit mixed with a little bit of Rock Legend.

When I was younger I wanted to be a firefighter. I had a thing for being a firefighter and saving lives.

My family is crazy! They're my biggest fans. They always support me no matter what. They're always going to help me out in my tough times, Winning a game is everything. That's why I play the game of basketball. It means a lot to me.

I secretly wish that Jay-Z didn't have Beyonce and I could marry her. Legacy something that is important to you as far as what do you want to be known as when you leave. When I leave Miami I want to be known as a guy who worked hard, played hard and brought excitement to the fans.

My favorite current UM athlete is Mike James on the football team. I love the way he plays. He plays with a passion. Mike James is a good dude overall so I'm pulling for him.

Blocking is what I do! I block shots. I swat them. When you go in that lane, expect to go into the stands because I'm blocking that shot!

Becoming a man is something I had to do coming to college. I could have gone to Wake Forest which is a closer school to where I'm from, but I felt like I needed to go away and veer off a little bit. In high school my mother still washed my clothes and cooked for me so I had to learn how to do things in school and now I feel like I'm more prepared for life.

The U is one of the best colleges in America, if not the best. There's a lot of history in the program and it's a well-known institution.

I'm afraid of two things: snakes and spiders. You can put snakes and spiders around me and I'll tell you any type of secret.

After college I want to play in the NBA. Career-wise, I want to do something with kids. I want a Big Brother type of program with kids and get them going in the right direction and get them on the right path to do good things in life.

One thing everybody should know about Miami Basketball is this year the team will be on the rise. Everyone is returning and I really can't wait to get out there and start competing. **At The U** I've learned so much from my former coach, Coach Haith, who obviously is not here now. He taught me a lot about on and off the court things. That's the guy I really learned a lot from coming down here and first being away from home.

The most influential person in my life is my mother and grand-mother. They're the two I always turn to when I need advice for most things. They always work hard for everything, they were never given anything. My mother supported me and my little sister by herself and sometimes she didn't eat and that right there showed me what type of hunger you need just to survive in life.

In March I want to be dancing. I want to be out of class, dancing. I want to be in the tournament, just making the Hurricane family see excitement for the basketball tournament in March.

I never thought that I could be gone from my mother this long. I've been gone for four years and I'm always calling every day, but I'm adjusting.

Before every game I pray, always to the man above. I go through the same ritual doing the same thing over and over. I get the team going. My favorite quote is "he who works the hardest reaps the greatest rewards." That's from my high school coach. He always used to say that.

Fast Breaks: DeQuan Jones

They are stories of perseverance. Stories about growing up, becoming men and being a part of a family. One-by-one, we hear from them. These are the Miami Hurricanes...

I was raised on the east side of Atlanta, Stone Mountain to be particular. I grew up very involved in sports.

I started playing basketball when I was a kid, like six or seven years old. I always liked the sport but I didn't get serious about basketball until I was 15.

My favorite holiday is Halloween, because you get free candy.

Nobody knows that I can cook. I'm very skilled in the culinary arts. I can make a number of things, like baked chicken, spaghetti, just the usual. Then I can go into steak, depending on how you want it cooked. I just recently learned how to sauté and marinate steak. For Memorial Day, I marinated steak for like three days and baked it, then put it on the grill to give it that smokey taste.

To be a Miami Hurricane means it's always you against the world. **The oddest nickname I've ever had** is G-Money. My uncle gave me that nickname.

Right now I'm listening to old Southern blues. I'm a big fan of Sam Cook, Otis Redding, Johnny Taylor. Old school stuff.

If I wasn't playing basketball I would be an entrepreneur. I would be in the beginning stages of starting my own business.

When I was younger I wanted to be either a Power Ranger or an NBA player, so it was pretty cut and dry for me.

My favorite UM athlete is Sean Spence. The kid is phenomenal. He's a beast.

The U is very family-oriented. It's a close-knit community. Everyone is in-tune and close with each other.

I'm afraid of the little lizards you see running around when you're walking to class.

After college I want to start my own business. I'm not really sure in what field or what my expertise would be, but I want to start my own business.

One thing everyone should know about Miami basketball is we work extremely hard and we're extremely dedicated to bringing positive results to the school.

In March I want to still be playing.

I never thought college would be this hard. When I was a kid, I always watched A Different World. I always thought college would be like two or three hours of class and the rest was casual or leisure time.

My favorite quote is "the harder you work during peace, the less you bleed during war." My high school coach used to always tell us that, but he was known for always taking other people's words, so I don't really know where it originated from.

Before every game I like to relax and unwind. Usually I'll go to a movie or do something relaxing to get my mind and my focus off of the game.

My favorite midnight snack is eating cereal. I feel like cereal is the perfect balance of food and hydration (laughs).

Coach Larranaga is probably one of the most upbeat and energetic coaches I've ever played for. He knows exactly how to get the best out of all of his players.

My favorite movie is Antwone Fisher, because it moves you on so many different levels. It really taught me how that you never really know what type of person you are dealing with or other people's experiences until you know what type of obstacles they've overcame to get to where they are now.

The actor I would want to play me in a movie is Soulja Boy (laughs). Just kidding. I would say Denzel Washington probably because he's the greatest actor of my lifetime.

Fast Breaks: Kenny Kadji They are stories of perseverance. Stories about growing up, becoming men and being a part of a family. One-by-one, we hear from them.

These are the Miami Hurricanes...

My family is my number one fan. They always come to the games. They always talk to me when I'm down or if I need advice or something like that. So yeah, number one fans. They live pretty much everywhere: Cameroon, France, Tampa and now West Palm Beach. My mom is here staying in West Palm, and my dad comes back and forth.

Playing basketball has given me an opportunity to travel everywhere. I've been to France, Russia, L.A, and all over America. I feel like I've been on vacation my whole life just traveling everywhere.

I came to the United States from Cameroon after stopping in France first. We came here for a vacation and we actually met Alonzo Mourning on the street in Coconut Grove. I was about 13 years old when I met Alonzo. I was so scared. He was so tall and big. It was funny. He was like "This kid has got to play basketball". So my parents started thinking about it and when we went back home, they put me in a camp in France and I guess the coach liked me. So they were like "All right you have to stay". I went to school there for a year. I went to Russia for a tournament and I did pretty good. There were high school and college scouts and they said I should come to America and play.

The U is a family too. A family away from home. The students, everyone. Everywhere you go you hear about the U. Everybody wants to be a part of this and I'm happy that I am.

I like to play video games and people don't know but I like to read books. I like science fiction, action, Sherlock Holmes books. Intriguing stuff. I like NBA2K12 right now. Still trying to figure it out.

When I was introduced to Coach L I was surprised. He has a lot of energy. I didn't know what to expect when he came here. The guy knows what he is talking about, and he really wants everyone to get better every single day.

The hardest part of being away from home is home food. Especially coming from overseas, the culture is different. I miss my mom's food even though I get it once a week. It's just different. We eat like frog legs. They don't have it here, or I haven't found it yet. I like pasta, chicken carbonara, stuff like that.

I was raised in Africa for half my life, France for another half, and then here. I was raised to be the best kid, the most polite. I have three brothers, all here in Miami. One goes to school here. My littlest brother is going to school in Broward, playing basketball. He's pretty good too.

When I played basketball growing up I pretended to be Magic Johnson. Even though I'm pretty tall, I always liked to handle the ball and give nice passes. I like Magic.

I'll never forget the first time I met Alonzo Mourning. That's really what pushed me to play basketball. He came to me, shook my hand, and said "This kid has to play basketball. He's going to be pretty good". After that, I never stopped watching him. He's just a great player. I'll never forget that. What did he see in me? I think it was my hands. I had the big-

gest hands for a 13-year-old. So it was like "he has to play basketball. He's going to be tall." And he was right. I don't even know if he remembers it. We were just walking around. It was here at the Grove. I got a picture and an autograph. I still have those in a little book in West Palm.

As soon as I came to Florida, I knew I was coming to Miami. Just knowing that the Heat were here, a city with basketball players. I knew I was coming here.

I'm a Hurricane because the family, the atmosphere, just the city of Miami. The students here take a lot of pride in the school and the basketball team. Even though sometimes we have bad seasons and good seasons, they're always here. So that's something I like about the students, they really take pride in the U.

Some of my personal goals are to play professional and just help this team and play well this year for the team.

At the University I've learned so much from Coach L. Everything from being a basketball player to taking care of business off the court and how to approach stuff. Just growing up as a man.

Once thing everyone should know about UM hoops is we are going to be tough minded. We're going to play hard. It's going to be different on defense. We're going to run, it's going to be fun for people. They're going to see a lot of running, layups, dunks, it's going to be fun.

I never thought I would be here. Like I said, basketball took me a lot of places and I would have never thought I would be here

Competition is great. I love it. You have to be competitive in life. From video games to who finishes a meal first, I love competition with anvbody.

If I could play against any team, it would be Kentucky because they have a great team and great hype. You always want to play the best. I would have said North Carolina but we're playing them.

I secretly wish that I could dance. I can't. I tried to many times. I got the video and I think I can dance, but I can't. Sometimes, I try to have Malcolm help me, but he moves too fast for me. I tried to Dougie, I tried moonwalking, it's too hard. I'm good with the two steps, but after that I don't really do anything.

Cameroon is a great country. It's my home country, I love it. When I was there, there were really no worries. You know everybody because the country and city is so small. I just love it. The whole city knew me. I was one of the tallest kids. We were always outside with our friends, too, so everyone knew. My parents are from Cameroon. My mom grew up in France. My dad was born in France but raised in Cameroon. I was born in France too, but we're all Cameroonian.

Fast Breaks: Shane Larkin

They are stories of perseverance. Stories about growing up, becoming men and being a part of a family. One-by-one, we hear from them. These are the Miami Hurricanes...

My family is supportive. They've always been behind me with everything that I have done. Even though my dad wasn't always there due to baseball, my mom was always there for me, taking me to all of my games. My dad would talk to me after every game to see how I did and provide information on how I can improve. I have two sisters. My little sister is a young diva. She likes to sing and she's trying to do well in that so I support her with everything she does. My older sister played lacrosse in high school. Now she's at a cosmetology school doing make-up. I have a little brother. He's not my blood brother but he lives with us because he wasn't in such a good situation at home. We became friends my junior year of high school and he just moved in, his senior year and my freshman year of college. We just became best friends. We talk about everything, he's just like my little brother.

I like to joke around and have fun. I like playing video games and listening to music. I like having fun, playing around and having fun with everyone. My favorite videogame is 2k12. Everyone on the team is playing it but I would say I'm the best. I haven't played anybody but they're scared to play me.

I was raised to be humble. My dad played Major League Baseball and always told me people were going to criticize me because of who he was and say "you're spoiled, you're a rich kid" and he told me not to listen to it. I was really good at playing football and one time I scored a touchdown and there was no one within 20 yards of me so I started show-boating and doing my best Deion Sanders impersonation. After the game he pulled me to the side and I thought he was going to be excited but he just yelled at me. He said "don't ever do that again. Be humble. Don't show-boat. Do your best and let that do the talking." In basketball, you'll see me get hyped with the team for a little bit but if I hit a three, you won't see me running down the court with my hand up. I try to stay humble. You can enjoy what you're doing without doing it in a boasting way.

I started playing basketball at five years old. I got a Fisher Price hoop as a kid and I was pretty athletic so I would dunk on it. I started playing basketball at the YMCA. I've never really been a big scorer, always a passer. I was a rebounder and passer, really athletic just like Shawn Marion.

The hardest part about being away from home is being away from my mom simply because my dad wasn't there because he was playing baseball. My mom was there for me. She's been down here to see me a couple of times. We're really close so it's a good thing I'm close to home.

I can't lie I watch Jersey Shore and X-Factor. Those are my two favorite shows. The girl from down here, Melanie Amoro, she can sing. On Jersey Shore, I could see myself hanging out with Pauly D and Vinny because they're crazy.

I've learned how to be more responsible and how to assess a situation before I need to jump into something. I'm living on my own, in my own apartment right now so I can't wake up and ask my mom to wash something for me before school. It's not like when I was at home and can ask her to do something for me. I'm down here on my own, living on my own so there are a lot of responsibilities on me. I have to go to practice, keep my house clean, get groceries when I need them, and not to mention school work.

When I was younger I pretended to be Allen Iverson as best as I could. He was my favorite player, number 3 all the way. I just tried to be A.I. with all of the tricks. I had everything A.I. I had the wrist bands, the headbands, even with the curly hair I tried to braid my hair.

I'll never forget at the Championship game in Lakeland we were down two with 6.7 seconds left and they had the ball. We called a timeout and the coach was looking around trying to figure out who he was going to put in the game. I was already in the game and he said "Shane you need to get a steal". I was young so there was a lot of pressure on me already being in a national champi-

onship game so I was nervous and said I would try. The team tried to throw it over the top and I caught it at half court. Coach calls timeout and we went back to the huddle. I'm not a shooter at all, I'm just a driver who gets to the basket and he says "Shane we need you shoot this three". Coach stressed it was win or go home right now. There were four seconds left, I did my little A.I. move, took a step back and shot a three from three steps behind the line. I hit it and the fans went crazy. My Uncle Joe ran on the court and picked me up. My mom and cousins came out too.

I'm a Miami Hurricane because I love the city of Miami and I think this team can do something special. Coach L is a great coach with a lot of experience but coming from a mid-major school he hasn't had a lot of talent like he can get at this level. I think with him coming here and with his coaching abilities, we'll do great things.

Playing basketball has made me take advantage of plenty of opportunities that have been presented to me. I've been able to travel to different states. It's made me into the person I am. Everyone wanted me to play baseball because of my dad but I never really found baseball exciting. The reason why basketball has been my sport is because it motivates me to succeed in this sport. My dad played baseball and made it in baseball so they say I should have done the same. With me playing basketball I have to work for everything I get and I'm not going to be given anything, so it is my motivation to do better as an athlete.

I've visited about 30 of the 50 states and Hawaii was my favorite. We went to a holiday tournament in Hawaii my senior year of high school. We lost to Oak Hill in the semi-finals but it was a great experience.

The U is very family oriented. All of the athletes know each other. No matter where you are on campus, everyone knows who you are. Everyone is very supportive of the teams and it's just a great environment and in the city of Miami so you can't go wrong.

When I was first introduced to Coach Larranaga this was while he was at George Mason and he told me he really liked my game. He had a lot of energy and passion for the game of basketball. He's very experienced and you could tell he knows his stuff. It's been great playing for him, because I've always wanted to. With the situation going on with my family, he was very supportive. He's been with the same staff for a while now so they're like a family so he told me if I came to Miami it would have been the same for me and they would welcome me and treat me like their son. It's been everything he has said it would be so far.

At The U I've learned so much from Coach L and the rest of the coaching staff. They all have kids and they're always there for me and I love being able to grow up around them. When I first got here I was very structured but once I got comfortable I showed my true colors. They showed me it's time to grow up and this is more than just a game. In practice the other day I got a steal up front and I thought the play was over, so I took the ball to the other end and tossed up a silly shot. Coach got on me about never stopping the play and finishing the shot. I've learned a lot.

One thing everyone should know about UM hoops is we're really athletic and we're going to be a very good defensive team this year. Everyone who plays us should know we're going to be high in defensive stats and we'll make you earn every bucket.

I secretly wish I could sing better. I sing in the car and around my teammates. I'm always dancing but Malcolm, Durand, Bishop, and Julian are the biggest dancers on the team.

Fast Breaks: Trey McKinney Jones They are stories of perseverance. Stories about growing up, becoming men and being a part of a family. One-by-one, we hear from them.

These are the Miami Hurricanes...

I was raised in Milwaukee, Wis.

I started playing basketball in the third grade.

My favorite holiday is Christmas because I get to see my family, all of my family.

Nobody knows that I can cut hair. I cut or line up a few guys on the team when they need it. I cut my own hair.

To be a Miami Hurricane means that you need to put it all on the table for The U.

Oddest nickname I've ever had is Virge, because of what my name was when I was born.

Right now I'm listening to the J. Cole album.

If I wasn't playing basketball I would be I would be playing football somewhere.

When I was younger I wanted to be a professional basketball player, just like my uncle.

I secretly wish I didn't have to take classes and could just be an athlete.

Legacy is the road to the top or the climax of your career.

My favorite current UM athlete is Julian Gamble because I'm probably the closest with him. He's my roommate and after my visit he was the main one who texted me and called me to make sure everything was

Becoming a man is necessary in order to become a college basketball player.

The U is different than any other school.

I'm afraid of sharks. My family came to visit this summer and we rented a boat and we're out in the middle of the ocean and I jumped in. That was probably the scariest thing I've ever done.

After college I want to play professional basketball.

One thing everyone should know about Miami Basketball is that we're all brothers and we like to have fun.

At The U, I've learned so much from my teammates as a whole. I couldn't pick just one person because you learn different things from ev-

In March I want to still be playing basketball in the tournament.

I never thought I would actually be going here. Growing up I always liked Miami because of the jerseys, I'm not going to lie, but I never thought I would actually be here right now when I was really young.

Before every game I need to pray.

My favorite song lyric is . . . I honestly have a problem remembering song lyrics so I can't come up with one on the top of my head. I get that from my mom. She's the same way (laughs.)

My favorite midnight snack is Cheez-Itz

Coach Larranaga is a great coach who I believe is going to take us to that next level.

My favorite movie is The Dark Knight.

The actor I would want to play me in a movie is someone who semi-looks like me to play me. I would have to pick someone who's lightskinned so either Terrence Howard or Will Smith. Maybe Terrence Howard since he has light eyes.

Fast Breaks: Ryan Quigtar They are stories of perseverance. Stories about growing up, becoming men and being a part of a family. One-by-one, we hear from them.

These are the Miami Hurricanes...

I was raised in Seattle, Wash., particularly in Skyway, Wash. It's a smaller city right outside of the city.

I started playing basketball when I was five years old. I started out rec league and just playing in the backyard with my cousin Josh. We would always watch Michael Jordan in the playoffs and go right outside and try to imitate what he did in the games.

My favorite holiday is Christmas. It's right after my birthday and I just like the feeling of everybody giving presents and getting presents. It's good to see everyone smiling.

Nobody knows that I can barbeque. It's something that I've been working on. I'm learning from my dad, he's a great cook and I just love barbeque, too.

To be a Miami Hurricane means to walk around with pride knowing that The U has so much tradition; so many great players have come through this university, not only players but individuals in society as well.

The oddest nickname I've ever had is Ry Guy 3000. It was made up in seventh grade. I don't remember how it came to be but it stuck for the rest of the school year.

Right now I'm listening to Kendrick Lamar. He's a new up-andcoming artist out of LA and he's trying to bring West Coast music back and I'm from the West Coast so I'm excited about that.

If I wasn't playing basketball I would be still at the University of Miami. I was a walk-on but I would be trying to do more as far as with my degree since I had more time on my hands. Probably different internships.

When I was younger I wanted to be a congressman. My grandpa always used to ask me that and I always gave him the same answer. Now I'm nowhere near interested in being one.

My family is really close, from immediate family even to extended family my aunts and uncles on both sides have big families. I always talk to my aunts and uncles all the time and they really support me with everything I do.

My favorite current UM athlete is Jacory Harris because he's been under a lot of scrutiny but he still does what he's supposed to do on and off the field. He's very resilient and carries himself like a young man.

After college I want to hopefully get a good paying job but ultimately I want to open up a youth community center back home and help out all of the youth.

One thing everyone should know about Miami basketball is that we're here to stay. Coach L has created a strong foundation so far and I believe that it will carry on into the future and we'll be a great basketball program as well.

My favorite midnight snack is peanut butter and jelly, strawberry jelly to be exact. I don't just make a regular sandwich, I have to make it double decker because I always end up making two sandwiches in one at the same.

My favorite movie is Apocolyto. It's a great movie its about the Mayans back before pre-Columbus. It's just really captivating to me.

The actor I would want to play me in a movie is Al Pacino. I've grown to like Al Pacino and I've been watching a lot of his movies and I think he's one of the greatest actors ever so I think that would be great.

Fast Breaks: Durand Scott

They are stories of perseverance. Stories about growing up, becoming men and being a part of a family. One-by-one, we hear from them. These are the Miami Hurricanes...

I was raised in the borough of the Bronx with my mother and father and two brothers and two sisters until they got older and left me alone to be the baby.

I started playing basketball when I was nine years old. I was the worst basketball player ever and the only reason I got picked to be on the team was because I was pretty tall.

To be a Miami Hurricane means a lot because it stands for family unity and all of the right things that I've been preached since I was growing up so it was a perfect fit for me.

Nobody knows that I can dance. I dance a lot, all the time.

If I wasn't playing basketball I would be playing football because that was my first sport but then I hurt somebody so my mom believed the same thing could happen to me so I had to pick a new sport.

My favorite holiday is Christmas because you get presents from everybody other than family, family friends, whoever.

Right now I'm listening to a lot of Meek Mills

When I was younger I wanted to be like my father. He meant a lot to me and he paved the road for the man I am today.

My family is the most important thing to me in the world because they're always there for me and supporting me.

Winning a game is very important because I hate to lose. Even though I may not show it as much, I'm a great competitor and I've never lost a lot throughout my life.

My favorite current UM athlete is Sean Spence on the football team because he's always hyped on the football field and I know him personally.

Becoming a man was an easy step for me because of the help I got from my father.

The U is a great school which I don't regret attending and I enjoy my

stay here. I believe it was a perfect fit for me.

After college I want to finish my education and hopefully continue my basketball. Hopefully the NBA, if not, wherever it takes me.

One thing everybody should know about Miami Basketball is we're a great group of guys to be around and we try our hardest every day to do what we have to do.

At The U, I've learned so much from my old coach, Coach Fernandez. He took me under his wing and he's the one who recruited me. He showed me a lot and taught me the focus I need to have during the game, practice and off the court.

In March I want to be playing, which I know I will be playing because I'm going to make sure we'll still be playing.

I never thought I would have a new coach but it's a great experience but he's a great guy and a great coach. I think he's going to do great things for us this year.

Before every game I listen to music and go shoot and buy a new pair of sneakers.

My favorite movie is 'Crybaby' with Johnny Depp, which is a musical, and 'Friday After Next' starring Ice Cube.

My favorite quote is it's not my favorite, but one that just popped into my mind is 'Go Hard or Go Home' because once I step on the court I know I have to leave everything on the court because if not, I'll be disappointed.

My favorite midnight snack is cereal, Cinnamon Toast Crunch and Crunch Berries.

My teammate that would win Dancing With the Stars is me (laughs). I danced when I was younger and still do now to the hip stuff that these little kids call the Dougie and stuff like that. I'm pretty good at that.

Fast Breaks: Erik Swoope

They are stories of perseverance. Stories about growing up, becoming men and being a part of a family. One-by-one, we hear from them. These are the Miami Hurricanes...

I started playing basketball when I was about two years old. I first started playing soccer and kind of mixed the two, but I found my love in about middle school.

My favorite holiday is Christmas, especially because nowadays I don't get to see my family a lot. It's nice because I know everyone that's when everyone takes vacation.

Nobody knows that I can play the guitar. I just started about two months ago, so that's my new hidden talent.

When I was younger I wanted to be a professor. I also wanted to play professional soccer.

I secretly wish I could have a school year abroad.

Legacy represents your family name. I've always had that philosophy, which I think is old school. Everywhere you go you're representing you're family, which is why hopefully this year we have our names on the back of our jerseys.

The U is internationally known. It's something that, no matter where you are, people will respect you or ask about you or how you're affiliated. Either they have an interest, have heard of us or want to be a part of The U.

I'm afraid of spiders (laughs).

After college I want to play professionally. My two other dreams would be to do marketing for Nike or be a doctor.

My favorite quote is from my favorite movie Idlewild, "God don't make no mistakes." I know it's a double negative, but I still like it.

My favorite midnight snack is probably oatmeal raisin cookies.

Coach Larranaga is really influential in my life so far. His new philosophy towards how to approach the game in general is just a new twist compared to last year. His whole general outlook and philosophy that the whole coaching staff follows, I'm buying into it faster and just can't wait for the season to start.

The actor I would want to play me in a movie is Dave Chappelle. Since he just recently got buff I think he could do it (laughs).



2011-12 Miami Men's Basketball Miami Combined Team Statistics (as of Mar 01, 2012) All games

RECORD:			OVERALL HOME					AWAY NEUTRA					TRA	\L	_							
	_	AMES				17-11			12-3			4-8				-0						
		ERENC		_		8-7			5-2			3-5				0-0						
	NON-	CONFE	KENC	· E		9-4			7-1			1-3			1	-0						
					Tota		3-Poir	nt	F-Thro	W		Rebou	unds									
##	Player	gp-gs	min		fg-fga	fg%	3fg-fga	3fg%	ft-fta	ft%	off	def	tot	avg	pf	dq	а		blk		pts	avg
01	Durand Scott	28-28			127-289	.439	17-58		92-115	.800	47	102	149	5.3	65	4	90	51	5		363	13.0
35	Kenny Kadji	27-24	769		127-244	.520			67-105	.638	53	103	156	5.8	63	4	18		48		346	12.8
03	Malcolm Grant	26-26	771		92-275		57-179	.318	53-67	.791	3	58	61	2.3	31	0	52	45	0		294	11.3
42	Reggie Johnson	18-17	470	26.1	73-145	.503	3-7	.429	41-58	.707	43	83	126	7.0	58	1	26	29	18	11	190	10.6
04	Trey McKinney Jones	28-12	676	24.1	71-157	.452	35-94	.372	18-25	.720	17	87	104	3.7	62	1	40	39	2		195	7.0
00	Shane Larkin	27-15	680	25.2	54-157	.344	28-82	.341	51-57	.895	14	51	65	2.4	44	1	70	52	2	42	187	6.9
15	Rion Brown	26-0	476	18.3	51-123	.415	29-74	.392	30-39	.769	21	41	62	2.4	34	0	14	18	1	10	161	6.2
05	DeQuan Jones	18-1	314	17.4	43-89	.483	2-7	.286	23-38	.605	24	43	67	3.7	28	0	6	15	9	9	111	6.2
25	Garrius Adams	14-6	248	17.7	22-54	.407	15-38	.395	10-18	.556	9	27	36	2.6	17	1	12	13	1	9	69	4.9
21	Erik Swoope	19-8	257	13.5	22-43	.512	0-2	.000	8-16	.500	19	18	37	1.9	42	2	7	7	10	9	52	2.7
10	Raphael Akpejiori	19-3	139	7.3	13-25	.520	0-0	.000	10-17	.588	21	10	31	1.6	27	0	2	6	11	3	36	1.9
11	Ryan Quigtar	6-0	3	0.5	0-0	.000	0-0	.000	0-0	.000	0	0	0	0.0	0	0	0	0	0	0	0	0.0
12	Justin Heller	5-0	2	0.4	0-1	.000	0-0	.000	0-0	.000	0	2	2	0.4	0	0	0	1	0	0	0	0.0
	Team										45	45	90					13				
_	Total	28	5750		695-1602	.434	211-594	.355	403-555	.726	316	670	986	35.2	471	14	337	334	107	175	2004	71.6
	Opponents	28	5750		672-1603		177-540	.328	358-529	.677			987			16		360				67.1
TF	AM STATISTICS			UM	OF	P			Date	0	ppone	ent							Scoi	re		Att.
	ORING			004	18			_	11-11-11				TECH	1			W		69-5			600
Р	oints per game		7	71.6	67	'.1			11-15-11		UTGE		0.				W		72-5			180
	coring margin			+4.5		-			11-19-11		NF						W		75-6			483
	ELD GOALS-ATT		695-1		672-16				11-22-11	FI	LORID)A GU	ILF CC	DAST			W		60-5	0	3	316
	ield goal pct			434	.4				11-25-11		Ole N						Lo		61-6			721
	POINT FG-ATT		211-		177-5				11-29-11		Purd						L		65-7			927
	-point FG pct			355 7.5	.3:	28 5.3			12-03-11		MASS						W		83-7			653
	-pt FG made per game EE THROWS-ATT		403-		358-5				12-06-11		EMPH		sio.				L		54-7			500
	ree throw pct			726	.6				12-10-11 12-17-11		: West s FAU	viigii	lld				L Wo		66-7 93-9			257 262
	-Throws made per gam	е		14.4	12				12-17-11		Charl	Intte					W		76-6			202 281
	BOUNDS			986		87			12-30-11				AN ST	ATE			W		84-5			363
R	ebounds per game		3	35.2	35	.2			01-02-12		NCG						W		99-8			900
	ebounding margin			+0.0		-		*	01-07-12		Virgir						L		51-5	52	11	283
	SISTS			337		58			01-10-12		North		lina				L		56-7			096
	ssists per game			12.0	12				01-18-12		LEMS						W		76-7			420
	RNOVERS			334 11.9	30 12	60			01-22-12		C STA						L		73-7			371
	urnovers per game urnover margin			11.9 +0.9	12	9			01-24-12		Geor						W		64-4			009
	ssist/turnover ratio			1.0	1	.0			01-29-12 02-01-12		: Bosto ARYL		iege				W Wo		76-5 90-8			874 611
	EALS			175		.o 77			02-01-12		Duke						Wo		78-7			314
	teals per game			6.3		.3			02-03-12		IRGIN		СН				W		65-4			292
	ock's $$			107		05			02-11-12		Floric						L		59-6			971
	locks per game			3.8		8.8		*	02-15-12	N	ORTH	I CAR	OLINA	١			L		64-7			071
	TENDANCE			142	1405				02-18-12	W	AKE I	FORE	ST				W		74-5	6		121
	ome games-Avg/Game		15-4	276	12-107				02-21-12		Mary						L		70-7			871
N	eutral site-Avg/Game			-	1-112	b2			02-26-12		LORIE						W		78-6			261
500	ore by Periods	1st 2n	d O	т от	2 Total:	c		*	02-29-12	at	NC S	IATE					L		73-7	1	14	682
Mia		1st 2n 918 102			25 200			* _	Conferen	רם תפח	nα											
		839 99			8 187			=	Contenen	ce yan	IIC											
- -			٠.																			



RECORD: ALL GAMES

2011-12 Miami Men's Basketball Miami Combined Team Statistics (as of Mar 01, 2012) Conference games

HOME

5-2

AWAY

3-5

NEUTRAL

0-0

OVERALL

8-7

	CONFERENCE				8-7			5-2			3-5			0	-0							
	NON-C	CONFE	RENC	E		0-0			0-0			0-0			0	-0						
					Total		3-Poir	nt	F-Thro	W		Rebou	ınds									
##	Player	gp-gs	min	avg	fg-fga	fg%	3fg-fga	3fg%	ft-fta	ft%	off	def	tot	avg	pf	dq	а	to	blk	stl	pts	avg
35	Kenny Kadji	14-14	459	32.8	76-150	.507	17-39	.436	39-58	.672	32	55	87	6.2	38	3	12	26	25	8	208	14.9
01	Durand Scott	15-15	494	32.9	75-161	.466	8-29	.276	32-39	.821	31	59	90	6.0	42	4	44	27	1	21	190	12.7
42	Reggie Johnson	14-14	368	26.3	60-119	.504	3-7	.429	24-35	.686	37	63	100	7.1	45	1	17	22	9	7	147	10.5
03	Malcolm Grant	15-15	409	27.3	41-141	.291	28-100	.280	25-27	.926	2	30	32	2.1	12	0	33	27	0	10	135	9.0
15	Rion Brown	15-0	287	19.1	32-76	.421	15-44	.341	12-17	.706	15	26	41	2.7	24	0	11	6	0	6	91	6.1
05	DeQuan Jones	15-1	267	17.8	35-73	.479	2-6	.333	18-28	.643	19	32	51	3.4	22	0	6	9	8	8	90	6.0
04	Trey McKinney Jones	15-4	334	22.3	30-72	.417	18-46	.391	6-11	.545	7	39	46	3.1	27	0	14	22	1	10	84	5.6
00	Shane Larkin	15-11	376	25.1	22-81	.272	11-43	.256	26-30	.867	10	23	33	2.2	24	1	41	27	1	21	81	5.4
25	Garrius Adams	4-0	35	8.8	4-9	.444	3-7	.429	1-2	.500	1	2	3	8.0	1	0	1	1	0	1	12	3.0
10	Raphael Akpejiori	8-1	29	3.6	4-6	.667	0-0	.000	0-1	.000	5	3	8	1.0	7	0	0	0	2	1	8	1.0
21	Erik Swoope	6-0	16	2.7	0-4	.000	0-1	.000	1-2	.500	1	1	2	0.3	6	0	0	1	0	0	1	0.2
12	Justin Heller	3-0	0	0.0	0-1	.000	0-0	.000	0-0	.000	0	0	0	0.0	0	0	0	0	0	0	0	0.0
11	Ryan Quigtar	4-0	1	0.3	0-0	.000	0-0	.000	0-0	.000	0	0	0	0.0	0	0	0	0	0	0	0	0.0
	Team										23	23	46					8				
	Total	15	3075		379-893	.424	105-322	.326	184-250	.736	183	356	539	35.9	248	9	179	176	47	93	1047	69.8
	Opponents	15	3075		359-859	.418	82-276	.297	195-286	.682	182	356	538	35.9	232	6	187	186	60	98	995	66.3

TEAM STATISTICS	UM	OPP
SCORING	1047	995
Points per game	69.8	66.3
Scoring margin	+3.5	-
FIELD GOALS-ATT	379-893	359-859
Field goal pct	.424	.418
3 POINT FG-ATT	105-322	82-276
3-point FG pct	.326	.297
3-pt FG made per game	7.0	5.5
FREE THROWS-ATT	184-250	195-286
Free throw pct	.736	.682
F-Throws made per game	12.3	13.0
REBOUNDS	539	538
Rebounds per game	35.9	35.9
Rebounding margin	+0.1	-
ASSISTS	179	187
Assists per game	11.9	12.5
TURNOVERS	176	186
Turnovers per game	11.7	12.4
Turnover margin	+0.7	-
Assist/turnover ratio	1.0	1.0
STEALS	93	98
Steals per game	6.2	6.5
BLOCKS	47	60
Blocks per game	3.1	4.0
ATTENDANČE	36147	91100
Home games-Avg/Game	7-5164	8-11388
Neutral site-Avg/Game	-	0-0

Score by Periods	1st	2nd	OT	OT2	Totals
Miami	476	541	16	14	1047
Opponents	447	526	12	10	995

Date	Opponent		Score	Att.
01-07-12	at Virginia	L	51-52	11283
01-10-12	at North Carolina	L	56-73	20096
01-18-12	CLEMSON	W	76-73	4420
01-22-12	NC STATE	L	73-78	4371
01-24-12	at Georgia Tech	W	64-49	5009
01-29-12	at Boston College	W	76-54	5874
02-01-12	MARYLAND	Wo2	90-86	4611
02-05-12	at Duke	Wot	78-74	9314
02-09-12	VIRGINIA TECH	W	65-49	4292
02-11-12	at Florida State	L	59-64	11971
02-15-12	NORTH CAROLINA	L	64-73	7071
02-18-12	WAKE FOREST	W	74-56	4121
02-21-12	at Maryland	L	70-75	12871
02-26-12	FLORIDA STATE	W	78-62	7261
02-29-12	at NC STATE	L	73-77	14682

^{* =} Conference game



2011-12 Miami Men's Basketball Miami Season/Career Statistics (as of Mar 01, 2012) All games

SEASON STATISTICS

CAREER STATISTICS

SUMMARY	gp-gs m	in/g fg	1% 3fg%	ft%	r/g	a/g st		pts/g	gp-gs	min/g	fg%	3fg%	ft%	r/g	a/g	stl blk	
Durand Scott		3.8 .43		.800	5.3	3.2 2		13.0	97-91		446	.324	.780	4.5		13 15	
Kenny Kadji		8.5 .52		.638	5.8	0.7 1	5 48	12.8	27-24		520	.472	.638	5.8		15 48	
Malcolm Grant	26-26 2	9.7 .33		.791	2.3	2.0 20	0 0	11.3	95-70		386	.386	.813	2.0	3.0	71 3	
Reggie Johnson	18-17 2	6.1 .50		.707	7.0	1.4 1	1 18	10.6	86-57		553	.429	.714	7.2	8.0	49 84	
Trey McKinney Jones		4.1 .45		.720	3.7	1.4 18		7.0	28-12		452	.372	.720	3.7		18 2	
Shane Larkin		5.2 .34		.895	2.4	2.6 42		6.9	27-15		344	.341	.895	2.4		42 2	
Rion Brown	26-0 1	8.3 .4	15 .392	.769	2.4	0.5 10	0 1	6.2	62-5	17.5	386	.372	.736	2.2	0.6	20 4	5.1
DeQuan Jones	18-1 1	7.4 .48		.605	3.7	0.3	9	6.2	106-34	14.4	446	.172	.629	2.4		48 49	
Garrius Adams		7.7 .40		.556	2.6	0.9	9 1	4.9	82-37		371	.315	.656	2.9		69 13	
Erik Swoope	19-8 1	3.5 .5	12 .000	.500	1.9	0.4	9 10	2.7	48-17	9.3	485	.000	.565	1.4	0.3	22 12	
Raphael Akpejiori	19-3	7.3 .52		.588	1.6	0.1	3 11	1.9	39-3		514	.000	.633	1.6	0.1	5 23	
Ryan Quigtar	6-0	0.5 .00	.000	.000	0.0	0.0	0 0	0.0	19-0	1.2	429	.500	.500	0.1	0.2	1 (0.4
Justin Heller	5-0	0.4 .00	.000	.000	0.4	0.0	0 0	0.0	5-0	0.4	000	.000	.000	0.4	0.0	0 (0.0
SCORING	fg-fga	fg%	3fg-fga	3fg%	ft-fta	ft%	pts	pts/g	fg-fga	fg ^s		g-fga	3fg%	ft-fta	ft		
Durand Scott	127-289	.439	17-58	.293	92-115	.800	363	13.0	415-930			-185	.324	302-387	.78		
Kenny Kadji	127-244	.520	25-53	.472	67-105	.638	346	12.8	127-244			5-53	.472	67-105	.63		
Malcolm Grant	92-275	.335	57-179	.318	53-67	.791	294	11.3	349-905			2-549		234-288	.81		
Reggie Johnson	73-145	.503	3-7	.429	41-58	.707	190	10.6	298-539			3-7		225-315	.71		
Trey McKinney Jones	71-157	.452	35-94	.372	18-25	.720	195	7.0	71-157			5-94	.372	18-25	.72		
Shane Larkin	54-157	.344	28-82	.341	51-57	.895	187	6.9	54-157			3-82	.341	51-57	.89		
Rion Brown	51-123	.415	29-74	.392	30-39	.769	161	6.2	102-264			-164	.372	53-72	.73		
DeQuan Jones	43-89	.483	2-7	.286	23-38	.605	111	6.2	193-433)-58	.172	88-140	.62		
Garrius Adams	22-54	.407	15-38	.395	10-18	.556	69	4.9	148-399	.37	1 76	-241	.315	80-122	.65		
Erik Swoope	22-43	.512	0-2	.000	8-16	.500	52	2.7	33-68	.48	5 ()-2	.000	26-46	.56	5 92	
Raphael Akpejiori	13-25	.520	0-0	.000	10-17	.588	36	1.9	18-35	.51		0-0	.000	31-49	.63	3 67	
Ryan Quigtar	0-0	.000	0-0	.000	0-0	.000	0	0.0	3-7	.42		1-2	.500	1-2	.50	3 0	
Justin Heller	0-1	.000	0-0	.000	0-0	.000	0	0.0	0-1	.00	0 (0-0	.000	0-0	.00	0 (0.0
TOTALS	o-reb	d-reb	t-reb	pf	fo	ast	to	a/to	o-rel			t-reb	p		ast	to	a/to
Durand Scott	47	102	149	65	4	90	51	1.8	118		14	432	227		315	224	1.4
Kenny Kadji	53	103	156	63	4	18	45	0.4	5:		03	156	63		18	45	0.4
Malcolm Grant	3	58	61	31	0	52	45	1.2	20		68	188	123		284	203	1.4
Reggie Johnson	43	83	126	58	1	26	29	0.9	228		93	621	244		72	122	0.6
Trey McKinney Jones	17	87	104	62	1	40	39	1.0	1		87	104	62		40	39	1.0
Shane Larkin	14	51	65	44	1	70	52	1.3	1.		51	65	44		70	52	1.3
Rion Brown	21	41	62	34	0	14	18	0.8	34		00	134	88		36	51	0.7
DeQuan Jones	24	43	67	28	0	6	15	0.4	88		64	252	124		50	117	0.4
Garrius Adams	9	27	36	17	1	12	13	0.9	6!		69	234	105		97	98	1.0
Erik Swoope	19	18	37	42	2	7	7	1.0	3.		35	66	68		12	14	0.9
Raphael Akpejiori	21	10	31	27	0	2	6	0.3	34		28	62	43		2	11	0.2
Ryan Quigtar	0	0	0	0	0	0	0	0.0		2	0	2	4		4	2	2.0
Justin Heller	0	2	2	0	0	0	1	0.0	[()	2	2	(0	0	1	0.0



2011-12 Miami Men's Basketball Miami Team Game-by-Game Comparison (as of Mar 01, 2012) All games

Opponent	1st 2nd	Score	Mar	Total FG	FG Pct	3-Pointers	3FG Pct	Free Throws	FT Pct	Rebo	unds	Assist	T/Over	Block	Steal	Fouls
TENNESSEE TECH	27/32 42/20	69-58	+11	21-54/19-47	.389/.404	7-22/8-17	.318/.471	20-25/12-19	.800/.632	42/26	+16	10/7	14/15	3/5	7/5	18/22
RUTGERS	35/25 37/3	72-57	+15	25-51/24-65	.490/.369	10-23/9-23	.435/.391	12-21/0-6	.571/.000	34/39	(5)	13/12	10/14	7/2	7/3	11/17
UNF	31/25 44/3	75-62	+13	24-54/23-57	.444/.404	7-18/8-21	.389/.381	20-26/8-14	.769/.571	35/37	(2)	13/14	8/13	8/2	5/3	15/20
FLORIDA GULF COAST	42/24 18/2	60-50	+10	18-56/20-49	.321/.408	7-27/3-15	.259/.200	17-23/7-11	.739/.636	36/37	(1)	12/7	7/17	4/5	7/1	12/22
Ole Miss	25/29 29/2	61-64	(3)	22-60/19-50	.367/.380	9-26/7-21	.346/.333	8-13/19-30	.615/.633	37/39	(2)	13/11	16/16	3/7	11/6	21/19
Purdue	25/37 40/39	65-76	(11)	21-54/26-47	.389/.553	8-23/4-16	.348/.250	15-20/20-29	.750/.690	29/28	+1	12/10	11/10	1/5	4/4	22/17
UMASS	41/31 42/4	83-75	+8	24-59/24-66	.407/.364	8-17/7-24	.471/.292	27-36/20-27	.750/.741	40/45	(5)	14/12	11/14	7/3	6/6	23/27
MEMPHIS	26/27 28/4	54-71	(17)	20-56/28-60	.357/.467	5-18/1-12	.278/.083	9-18/14-20	.500/.700	33/41	(8)	6/12	14/8	5/7	3/10	15/19
West Virginia	37/35 29/42	66-77	(11)	24-55/27-50	.436/.540	9-23/8-20	.391/.400	9-15/15-18	.600/.833	26/33	(7)	10/19	9/11	0/3	4/3	20/15
FAU	34/30 38/42	93-90	+3	31-50/32-71	.620/.451	14-20/15-29	.700/.517	17-25/11-14	.680/.786	25/35	(10)	20/21	18/16	10/3	7/10	17/18
Charlotte	31/24 45/3	76-61	+15	27-50/19-59	.540/.322	8-19/8-23	.421/.348	14-18/15-21	.778/.714	38/30	+8	11/10	13/8	5/1	2/9	17/17
APPALACHIAN STATE	39/24 45/30	84-54	+30	28-51/20-57	.549/.351	7-16/6-22	.438/.273	21-27/8-16	.778/.500	34/30	+4	12/15	9/12	3/2	8/6	15/21
UNCG	49/49 50/40	99-89	+10	31-59/32-66	.525/.485	7-20/11-21	.350/.524	30-38/14-18	.789/.778	38/29	+9	12/21	18/20	4/0	11/13	17/28
Virginia	17/26 34/26	51-52	(1)	18-51/21-55	.353/.382	5-17/4-13	.294/.308	10-13/6-10	.769/.600	37/33	+4	5/10	12/7	1/1	4/5	14/15
North Carolina	25/40 31/3	56-73	(17)	23-55/31-69	.418/.449	3-16/2-16	.188/.125	7-10/9-14	.700/.643	29/45	(16)	10/15	17/12	1/2	8/10	17/11
CLEMSON	42/39 34/3	76-73	+3	27-52/27-57	.519/.474	9-20/6-20	.450/.300	13-14/13-20	.929/.650	30/26	+4	19/12	14/11	3/5	10/10	16/13
NC STATE	27/39 46/39	73-78	(5)	27-61/24-52	.443/.462	2-20/6-10	.100/.600	17-23/24-31	.739/.774	36/32	+4	10/14	16/15	5/4	11/10	22/16
Georgia Tech	35/22 29/2	64-49	+15	26-54/20-56	.481/.357	9-17/4-15	.529/.267	3-3/5-11	1000/.455	32/36	(4)	15/8	7/8	3/3	3/4	16/7
Boston College	34/31 42/23	76-54	+22	27-63/17-43	.429/.395	7-21/7-19	.333/.368	15-17/13-17	.882/.765	30/32	(2)	13/10	5/17	5/2	10/3	14/15
MARYLAND	34/23 35/4	90-86	+4	31-73/27-67	.425/.403	8-28/6-28	.286/.214	20-27/26-35	.741/.743	43/42	+1	17/11	16/19	4/5	8/8	22/23
Duke	42/28 27/4	78-74	+4	28-67/26-68	.418/.382	7-23/9-31	.304/.290	15-25/13-22	.600/.591	48/43	+5	11/12	14/11	0/5	4/8	19/22
VIRGINIA TECH	30/22 35/2	65-49	+16	24-58/19-54	.414/.352	7-20/5-15	.350/.333	10-15/6-9	.667/.667	32/40	(8)	13/10	9/17	7/3	6/6	7/13
Florida State	26/28 33/3	59-64	(5)	22-56/23-50	.393/.460	5-22/5-16	.227/.313	10-13/13-19	.769/.684	35/29	+6	10/9	15/15	1/6	6/7	15/13
NORTH CAROLINA	35/30 29/43	64-73	(9)	25-64/26-68	.391/.382	8-23/5-18	.348/.278	6-8/16-23	.750/.696	40/46	(6)	10/17	14/8	2/6	4/8	21/12
WAKE FOREST	34/34 40/22	74-56	+18	30-65/20-48	.462/.417	12-31/7-21	.387/.333	2-3/9-11	.667/.818	39/24	+15	20/12	9/12	3/3	5/7	11/12
Maryland	35/31 35/4	70-75	(5)	22-54/26-57	.407/.456	6-15/4-15	.400/.267	20-26/19-22	.769/.864	31/36	(5)	5/15	9/9	2/4	4/4	18/15
FLORIDA STATE	24/20 54/42	78-62	+16	23-47/24-59	.489/.407	9-20/5-23	.450/.217	23-34/9-16	.676/.563	32/35	(3)	11/13	13/18	7/5	7/5	17/29
NC STATE	36/34 37/43	73-77	(4)	26-73/28-56	.356/.500	8-29/7-16	.276/.438	13-19/14-26	.684/.538	45/39	+6	10/19	6/7	3/6	3/3	19/16

Note: Game totals are displayed in the format TEAM/OPPONENT for each category



2011-12 Miami Men's Basketball Miami Team High/Low Analysis (as of Mar 01, 2012) All games

Miami - TEAM GAME HIGHS

POINTS	99		UNCG (01-02-12)
	93		vs FAU (12-17-11)
	90		MARYLAND (02-01-12)
FIELD GOALS MADE	31		MARYLAND (02-01-12)
	31		UNCG (01-02-12)
	31		vs FAU (12-17-11)
FIELD GOAL ATTEMPTS	73		at NC STATE (02-29-12)
	73		MARYLAND (02-01-12)
FIELD GOAL PERCENTAGE	.620	(31-50)	vs FAU (12-17-11)
3 PT FIELD GOALS MADE	14		vs FAU (12-17-11)
3 PT FG ATTEMPTS	31		WAKE FOREST (02-18-12)
3 PT FG PERCENTAGE	.700	(14-20)	vs FAU (12-17-11)
FREE THROWS MADE	30		UNCG (01-02-12)
FREE THROW ATTEMPTS	38		UNCG (01-02-12)
FREE THROW PERCENTAGE	1.000	(3-3)	at Georgia Tech (01-24-12)
REBOUNDS	48		at Duke (02-05-12)
ASSISTS	20		WAKE FOREST (02-18-12)
	20		vs FAU (12-17-11)
STEALS	11		NC STATE (01-22-12)
	11		UNCG (01-02-12)
	11		at Ole Miss (11-25-11)
BLOCKED SHOTS	10		vs FAU (12-17-11)
TURNOVERS	18		UNCG (01-02-12)
	18		vs FAU (12-17-11)
FOULS	23		UMASS (12-03-11)



2011-12 Miami Men's Basketball Miami High/Low Analysis (as of Mar 01, 2012) All games

Opponent - GAME HIGHS

POINTS	90		vs FAU (12-17-11)
	89		UNCG (01-02-12)
	86		MARYLAND (02-01-12)
FIELD GOALS MADE	32		UNCG (01-02-12)
	32		vs FAU (12-17-11)
FIELD GOAL ATTEMPTS	71		vs FAU (12-17-11)
FIELD GOAL PERCENTAGE	.553	(26-47)	at Purdue (11-29-11)
3 PT FIELD GOALS MADE	15		vs FAU (12-17-11)
3 PT FG ATTEMPTS	31		at Duke (02-05-12)
3 PT FG PERCENTAGE	.600	(6-10)	NC STATE (01-22-12)
FREE THROWS MADE	26		MARYLAND (02-01-12)
FREE THROW ATTEMPTS	35		MARYLAND (02-01-12)
FREE THROW PERCENTAGE	.864	(19-22)	at Maryland (02-21-12)
REBOUNDS	46		NORTH CAROLINA (02-15-12)
ASSISTS	21		UNCG (01-02-12)
	21		vs FAU (12-17-11)
STEALS	13		UNCG (01-02-12)
BLOCKED SHOTS	7		MEMPHIS (12-06-11)
	7		at Ole Miss (11-25-11)
TURNOVERS	20		UNCG (01-02-12)
FOULS	29		FLORIDA STATE (02-26-12)



2011-12 Miami Men's Basketball Miami High/Low Analysis (as of Mar 01, 2012) All games

Miami - GAME LOWS

POINTS	51		at Virginia (01-07-12)
	54		MEMPHIS (12-06-11)
	56		at North Carolina (01-10-12)
FIELD GOALS MADE	18		FLORIDA GULF COAST (11-22-11)
	18		at Virginia (01-07-12)
FIELD GOAL ATTEMPTS	47		FLORIDA STATE (02-26-12)
FIELD GOAL PERCENTAGE	.321	(18-56)	FLORIDA GULF COAST (11-22-11)
3 PT FIELD GOALS MADE	2		NC STATE (01-22-12)
3 PT FG ATTEMPTS	15		at Maryland (02-21-12)
3 PT FG PERCENTAGE	.100	(2-20)	NC STATE (01-22-12)
FREE THROWS MADE	2		WAKE FOREST (02-18-12)
FREE THROW ATTEMPTS	3		at Georgia Tech (01-24-12)
	3		WAKE FOREST (02-18-12)
FREE THROW PERCENTAGE	.500	(9-18)	MEMPHIS (12-06-11)
REBOUNDS	25		vs FAU (12-17-11)
ASSISTS	5		at Virginia (01-07-12)
	5		at Maryland (02-21-12)
STEALS	2		at Charlotte (12-22-11)
BLOCKED SHOTS	0		at West Virginia (12-10-11)
	0		at Duke (02-05-12)
TURNOVERS	5		at Boston College (01-29-12)
FOULS	7		VIRGINIA TECH (02-09-12)



2011-12 Miami Men's Basketball Miami High/Low Analysis (as of Mar 01, 2012) All games

Opponent - GAME LOWS

POINTS	49		at Georgia Tech (01-24-12)
	49		VIRGINIA TECH (02-09-12)
	50		FLORIDA GULF COAST (11-22-11)
FIELD GOALS MADE	17		at Boston College (01-29-12)
FIELD GOAL ATTEMPTS	43		at Boston College (01-29-12)
FIELD GOAL PERCENTAGE	.322	(19-59)	at Charlotte (12-22-11)
3 PT FIELD GOALS MADE	1		MEMPHIS (12-06-11)
3 PT FG ATTEMPTS	10		NC STATE (01-22-12)
3 PT FG PERCENTAGE	.083	(1-12)	MEMPHIS (12-06-11)
FREE THROWS MADE	0		RUTGERS (11-15-11)
FREE THROW ATTEMPTS	6		RUTGERS (11-15-11)
FREE THROW PERCENTAGE	.000	(0-6)	RUTGERS (11-15-11)
REBOUNDS	24		WAKE FOREST (02-18-12)
ASSISTS	7		TENNESSEE TECH (11-11-11)
	7		FLORIDA GULF COAST (11-22-11)
STEALS	1		FLORIDA GULF COAST (11-22-11)
BLOCKED SHOTS	0		UNCG (01-02-12)
TURNOVERS	7		at Virginia (01-07-12)
	7		at NC STATE (02-29-12)
FOULS	7		at Georgia Tech (01-24-12)



2011-12 Miami Men's Basketball Miami Player High/Low Analysis (as of Mar 01, 2012) All games

Miami - INDIVIDUAL GAME HIGHS

			V V V V V V V V V V V V V V V V V V V
Points	30		Kenny Kadji vs UNCG (01-02-12)
	27		Reggie Johnson at Duke (02-05-12)
	24		Durand Scott vs Maryland (02-01-12)
Field Goals Made	11		Reggie Johnson at Duke (02-05-12)
	11		Durand Scott vs Maryland (02-01-12)
Field Goal Att.	18	/ = .>	Malcolm Grant at Ole Miss (11-25-11)
FG Pct (min 5 made)	.833	(5-6)	Trey McKinney Jones at Maryland (02-21-12)
3-Point FG Made	6		Malcolm Grant at Ole Miss (11-25-11)
3-Point FG Att.	12		Malcolm Grant vs Maryland (02-01-12)
	12	<i>(,</i> ,)	Malcolm Grant at Ole Miss (11-25-11)
3-Pt FG Pct (min 2 made)	1.000	(4-4)	Shane Larkin at Purdue (11-29-11)
	1.000	(3-3)	Kenny Kadji vs FAU (12-17-11)
	1.000	(3-3)	Kenny Kadji at West Virginia (12-10-11)
	1.000	(2-2)	Kenny Kadji vs Florida State (02-26-12)
	1.000	(2-2)	Kenny Kadji vs Wake Forest (02-18-12)
	1.000	(2-2)	Durand Scott vs Clemson (01-18-12)
	1.000	(2-2)	Kenny Kadji at Charlotte (12-22-11)
	1.000	(2-2)	Malcolm Grant vs FAU (12-17-11)
Free Throws Made	16		Durand Scott vs UMass (12-03-11)
Free Throw Att.	18	/ \	Durand Scott vs UMass (12-03-11)
FT Pct (min 3 made)	1.000	(7-7)	Shane Larkin vs UNCG (01-02-12)
	1.000	(6-6)	Shane Larkin vs Maryland (02-01-12)
	1.000	(4-4)	Durand Scott at NC STATE (02-29-12)
	1.000	(4-4)	Rion Brown at NC STATE (02-29-12)
	1.000	(4-4)	Reggie Johnson vs North Carolina (02-15-12)
	1.000	(4-4)	Malcolm Grant at Boston College (01-29-12)
	1.000	(4-4)	Reggie Johnson vs NC STATE (01-22-12)
	1.000	(4-4)	Kenny Kadji vs Clemson (01-18-12)
	1.000	(4-4)	Durand Scott at North Carolina (01-10-12)
	1.000	(4-4)	Durand Scott at Virginia (01-07-12)
	1.000	(4-4)	Shane Larkin vs UMass (12-03-11)
	1.000	(4-4)	Garrius Adams vs UNF (11-19-11)
	1.000	(4-4)	Rion Brown vs Tennessee Tech (11-11-11)
	1.000	(3-3)	Kenny Kadji at Florida State (02-11-12)
	1.000	(3-3)	Kenny Kadji at Georgia Tech (01-24-12)
	1.000	(3-3)	Reggie Johnson vs Appalachian State (12-30-11)
	1.000	(3-3)	Shane Larkin vs Appalachian State (12-30-11)
	1.000	(3-3)	Shane Larkin vs Florida Gulf Coast (11-22-11)
Rebounds	12		Reggie Johnson at Duke (02-05-12)
	12		Kenny Kadji vs UNCG (01-02-12)
Assists	7		Durand Scott vs Maryland (02-01-12)
Steals	6		Shane Larkin at North Carolina (01-10-12)
	6		Shane Larkin at Ole Miss (11-25-11)
Blocked Shots	5		Kenny Kadji vs Florida State (02-26-12)
	5		Reggie Johnson vs FAU (12-17-11)
Turnovers	6		Durand Scott at Ole Miss (11-25-11)
Fouls	5		Durand Scott at NC STATE (02-29-12)
	5		Kenny Kadji vs Florida State (02-26-12)
	5		Durand Scott at Maryland (02-21-12)
	5		Shane Larkin at Maryland (02-21-12)
	5		Kenny Kadji at Duke (02-05-12)
	5		Reggie Johnson vs Maryland (02-01-12)
	5		Durand Scott vs Maryland (02-01-12)

5	Durand Scott vs NC STATE (01-22-12)
5	Kenny Kadji vs Clemson (01-18-12)
5	Kenny Kadji at West Virginia (12-10-11)
5	Erik Swoope vs Memphis (12-06-11)
5	Erik Swoope at Purdue (11-29-11)
5	Trey McKinney Jones at Ole Miss (11-25-11)
5	Garrius Adams vs Tennessee Tech (11-11-11)



2011-12 Miami Men's Basketball Miami Opponent High/Low Analysis (as of Mar 01, 2012) All games

OPPONENT INDIVIDUAL GAME HIGHS

Points	36		SIMPSON, Trevis vs UNCG (01-02-12)
	33		Terrell Stoglin vs Maryland (02-01-12)
	27		Grier,Omari vs FAU (12-17-11)
	27		BRYANT, Darryl at West Virginia (12-10-11)
	27		BARTON, Will vs Memphis (12-06-11)
Field Goals Made	12		SIMPSON, Trevis vs UNCG (01-02-12)
	12		BARTON, Will vs Memphis (12-06-11)
Field Goal Att.	26		Terrell Stoglin vs Maryland (02-01-12)
FG Pct (min 5 made)	.778	(7-9)	Strickland, Dexter at North Carolina (01-10-12)
3-Point FG Made	7		SIMPSON, Trevis vs UNCG (01-02-12)
	7		Grier,Omari vs FAU (12-17-11)
3-Point FG Att.	20		Terrell Stoglin vs Maryland (02-01-12)
3-Pt FG Pct (min 2 made)	1.000	(3-3)	CARROLL, Austin vs Rutgers (11-15-11)
Free Throws Made	9		Terrell Stoglin vs Maryland (02-01-12)
Free Throw Att.	11		Leslie,CJ at NC STATE (02-29-12)
	11		Jackson, Lewis at Purdue (11-29-11)
FT Pct (min 3 made)	1.000	(9-9)	Terrell Stoglin vs Maryland (02-01-12)
	1.000	(7-7)	Wood, Scott vs NC STATE (01-22-12)
	1.000	(6-6)	Sean Mosley at Maryland (02-21-12)
	1.000	(5-5)	SIMPSON, Trevis vs UNCG (01-02-12)
	1.000	(4-4)	Zeller, Tyler at North Carolina (01-10-12)
	1.000	(4-4)	BRASWELL, Chris at Charlotte (12-22-11)
	1.000	(4-4)	BRYANT, Darryl at West Virginia (12-10-11)
	1.000	(4-4)	JONES, Kevin at West Virginia (12-10-11)
Rebounds	17		Holloway, Murphy at Ole Miss (11-25-11)
Assists	10		PARKER, Drew vs UNCG (01-02-12)
Steals	6		Tucker, Alex vs FAU (12-17-11)
Blocked Shots	4		James, Bernard at Florida State (02-11-12)
	4		Alex Len vs Maryland (02-01-12)
Turnovers	7		James, Bernard at Florida State (02-11-12)
Fouls	5		Dulkys, Deividas vs Florida State (02-26-12)
	5		White, Okaro vs Florida State (02-26-12)
	5		Chennault, Tony vs Wake Forest (02-18-12)
	5		Nick Faust vs Maryland (02-01-12)
	5		Sean Mosley vs Maryland (02-01-12)
	5		Howell, Richard vs NC STATE (01-22-12)
	5		HENRY, Aloysius vs UNCG (01-02-12)
	5		SIMPSON, Trevis vs UNCG (01-02-12)
	5		MAYFIELD, DeMario at Charlotte (12-22-11)
	5		HENRY, Pierria at Charlotte (12-22-11)
	5		McCoy, Jordan vs FAU (12-17-11)
	5		BROWN, Sherwood vs Florida Gulf Coast (11-22-11)
	5		JEUNE, David vs UNF (11-19-11)
	5		WILLIAMS, Jimmy vs UNF (11-19-11)
	5		INAMETI, Bassey vs Tennessee Tech (11-11-11)
	5		MCMORROW, Liam vs Tennessee Tech (11-11-11)