

2016 MIAMI BASEBALL GAME NOTES

Miami Athletic Communications • 5821 San Amaro Drive • Coral Gables, FL 33146

HurricaneSports.com • Twitter & Instagram: @CanesBaseball • Facebook: Facebook.com/TheUBaseball
Home to Four National Championships (1982, 1985, 1999, 2001) and 43 Consecutive NCAA Postseason Appearances

SERIES INFORMATION

Date: Friday, Feb. 26, 2016 - Sunday, Feb. 28, 2016

Game Time: 7 p.m. | 7 p.m. | 1 p.m.

Site: Coral Gables, Fla. / Alex Rodriguez Park (4,999)

TV: ESPN3 / WatchESPN (English & Spanish - all three)

- Friday: Joe Zagacki (pxp), Wicho Hernandez (color)
- Saturday: Kyle Sielaff (pxp), Wicho Hernandez (color)
- Sunday: Joe Zagacki (pxp), Wicho Hernandez (color)
- Spanish: Roly Martin (pxp), Bobby Salamanca Jr. (color)

Flagship Radio: 560 WQAM | WQAM.com (Saturday only)

• Talent: Joe Zagacki (pxp)

Student Radio: WVUM 90.5 FM | WVUM.org (all games)

Live Stats: HurricaneSports.com

Twitter Updates: @CanesBaseball / @MiamiHurricanes

Postgame Recap: HurricaneSports.com

Series History: Miami leads, 127-114-1 Coral Gables: Miami leads, 79-42 Gainesville: Florida leads, 70-47-1

First Meeting: April 9, 1940 - Florida won, 18-13 Last Meeting: June 17, 2015 - Florida won, 10-2

Streak: Florida, three wins

#6 MIAMI 4-0, 0-0 ACC

2015: 50-17, 22-8 ACC (first place, ACC Coastal)
Last Game: February 24, 2016 (Coral Gables, Fla.)

7-6 win, St. Thomas (10 innings)

Head Coach: Jim Morris (Elon, 1973)
DI Career: 1,489-649-4 (35th season)
at UM: 985-405-3 (23rd season)

vs UF: 40-48-0

Friday: SR LHP Thomas Woodrey (1-0, 1.80 ERA)
Saturday: SOPH LHP Michael Mediavilla (1-0, 0.00 ERA)
Sunday: JR LHP Danny Garcia (1-0, 0.00 ERA)

#1 FLORIDA

5-0, 0-0 SEC

2015: 52-18, 19-11 SEC (2nd place, SEC East) **Last Game:** Feb. 24, 2016 (Lakeland, Fla.)

8-7 win, Eastern Michigan

Head Coach: Kevin O'Sullivan

D1 Career: 349-173 (ninth season)
at UF: 349-173 (ninth season)

Twitter: @GatorsBB

Friday: JR RHP Logan Shore (1-0, 1.80 ERA)
Saturday: JR LHP A.J. Puk (0-0, 0.00 ERA)
Sunday: SO RHP Alex Faedo (1-0, 1.59 ERA)





GAMES 5-7

CORAL GABLES, FLA. (Alex Rodriguez Park at Mark Light Field)

#6 MIAMI HURRICANES (4-0, 0-0 ACC) Head Coach: Jim Morris (Elon, 1973)

Career Division I Record: 1,489-649-4 (35th season) | Record at Miami: 985-405-3 (23rd season)

Vs.

#1 **FLORIDA GATORS** (5-0, 0-0 SEC)


Head Coach: Kevin O'Sullivan (Virginia, 1991)

Career Division I Record: 349-173 (ninth season) | Record at Florida: 349-173 (ninth season)


RIVALRY WEEKEND STORY LINES & NEWS

- . No. 6 Miami welcomes in-state rival and top-ranked Florida to Mark Light Field for the annual rivalry series Feb. 26-28.
- Miami is ranked in the top 10 of every major college baseball poll. The Hurricanes check in at No. 4 in Collegiate
 Baseball Newspaper, No. 5 in NCBWA and No. 6 in the USA Today Coaches Poll, Baseball America & D1Baseball.
- The Hurricanes made their 24th trip to the College World Series in 2015, finishing with a 50-17 record and a 22-8 mark
 in ACC play. Miami was the No. 5 national seed for the postseason, and won its second straight ACC Coastal Division title.
- The two teams played each other five times in 2015, including the first two meetings ever in the College World Series.
- Miami leads the all-time series against Florida by a 127-114-1 margin; UM won the series last time as hosts in 2014.
- The Hurricanes' rotation combined for a 0.50 ERA on Opening Weekend, allowing one run in 18 combined innings.
- Miami returns several hitters from an offense that ranked No. 1 nationwide in runs scored in 2015, including Preseason All-America Zack Collins, two-time All-ACC outfielder Willie Abreu and CWS All-Tournament selection Jacob Heyward.
- Head coach Jim Morris entered 2016 with the sixth-most wins in Division I history (1,485) and the fourth-most among
 active skippers. With 20 more wins in 2016, Morris will move into fifth place in all-time Division I wins (Larry Hays, 1.508).
- In a preseason poll of ACC head coaches, the Hurricanes were picked to win the ACC Coastal Division in 2016.

PROJECTED STARTERS



Game 1: Thomas Woodrey 1-0, 1.80 ERA



Game 2: Michael Mediavilla 1-0, 0.00 ERA



Game 3: **Danny Garcia** 1-0, 0.00 ERA

| POTENTIAL STARTING LINEUP | | | | | | | | | | | |
|---------------------------|----|----------------------|------|----|---|---|----|----|----|-----|--------|
| Pos. | # | Player | AVG | AB | R | Н | 2B | 3B | HR | RBI | SB-SBA |
| С | 0 | Zack Collins | .400 | 10 | 3 | 4 | 0 | 0 | 0 | 1 | 0-0 |
| 1B | 17 | Christopher Barr | .375 | 16 | 3 | 6 | 0 | 1 | 0 | 3 | 1-1 |
| 2B | 2 | Randy Batista | .100 | 10 | 0 | 1 | 0 | 0 | 0 | 0 | 0-1 |
| SS | 4 | Johnny Ruiz | .538 | 13 | 2 | 7 | 1 | 0 | 0 | 7 | 1-1 |
| 3B | 10 | Romy Gonzalez | .267 | 15 | 2 | 4 | 3 | 0 | 0 | 0 | 0-0 |
| LF | 24 | Jacob Heyward | .143 | 14 | 4 | 2 | 0 | 0 | 0 | 1 | 0-0 |
| CF | 9 | Carl Chester | .267 | 15 | 3 | 4 | 1 | 0 | 0 | 2 | 0-0 |
| RF | 13 | Willie Abreu | .385 | 13 | 3 | 5 | 1 | 0 | 1 | 4 | 0-0 |
| DH | 44 | Peter Crocitto | .250 | 8 | 0 | 2 | 0 | 0 | 0 | 0 | 0-0 |



2016 SCHEDULE (4-0, 0-0 ACC) DATE OPPONENT TIME / RESULT DAY eb. 13 Saturday FanFest & Alumni Game** W. 17-4 Feb. 19 Friday **RUTGERS** W, 4-1 Feb. 20 Saturday RUTGERS W 2-N Feb. 21 Sunday RUTGERS W, 8-1 ST. THOMAS (FL) Feb. 24 Wednesday W, 7-6 (10) Feb. 26 **FLORIDA** 7:00 p.m. Friday **FLORIDA** Feb. 27 Saturday 7:00 p.m. Feb. 28 Sunday FINRIDA 1:00 p.m. March 1 Tuesday at Miami Marlins (exhibition) 1:05 p.m. 6:00 p.m. March 2 Wednesday **FGCU** March 4 Friday MANHATTAN 7:00 p.m. March 5 Saturday MANHATTAN 7:00 p.m. MANHATTAN 1:00 p.m. March 6 Sunday 6:00 p.m. March 8 Tuesday MAINE March 9 Wednesday STETSON 6:00 p.m. March 11 Friday at Virginia Tech* 5:30 p.m. March 12 1:00 p.m. Saturday at Virginia Tech* March 13 Sunday at Virginia Tech* 1:00 p.m. March 16 at UCF 6:30 p.m. Wednesday March 18 LOUISVILLE* 7:00 p.m. Friday LOUISVILLE* 8:00 p.m. March 19 Saturday March 20 LOUISVILLE* 2:30 p.m. Sunday March 23 Wednesday BETHUNE-COOKMAN 6:00 p.m. March 25 7:00 p.m. CLEMSON* Friday March 26 Saturday **CLEMSON*** 7:00 p.m. March 27 Sunday **CLEMSON*** 1:00 p.m. March 30 Wednesday at FAU 6:30 p.m. April 1 **NORTH CAROLINA*** 7:00 p.m. Friday April 2 **NORTH CAROLINA*** 7:00 p.m. Saturday April 3 Sunday **NORTH CAROLINA*** 1:00 p.m. April 5 Tuesday at FGCU 6:30 p.m. April 8 at Notre Dame* 6:05 p.m. Friday April 9 Saturday at Notre Dame* 4:05 p.m. April 10 at Notre Dame^{*} 1:05 p.m. Sunday April 13 Wednesday UCF 6:00 p.m. April 15 Friday at Duke* 6:00 p.m. April 16 at Duke* 1:00 p.m. Saturday April 17 at Duke* 1:00 p.m. Sunday April 20 6:00 p.m. Wednesday FAU April 22 VIRGINIA* 7:00 p.m. Friday April 23 Saturday **VIRGINIA*** 7:00 p.m. April 24 Sunday **VIRGINIA*** 1:00 p.m. April 29 Friday FLORIDA A&M 7:00 p.m. April 30 Saturday FLORIDA A&M 7:00 p.m. FLORIDA A&M May 1 Sunday 1:00 p.m. May 4 Wednesday FAU 7:00 p.m. May 7 7:00 p.m. Saturday at Georgia Tech* May 8 Sunday at Georgia Tech* 4:00 p.m. May 9 Monday at Georgia Tech* 7:00 p.m. May 10 Tuesday BETHUNE-COOKMAN 7:00 p.m. May 13 PITTSBURGH* 7:00 p.m. Friday May 14 PITTSRIIRGH* 7:00 p.m. Saturday May 15 PITTSBURGH* 1:00 p.m. Sunday May 17 Tuesday **FGCU** 7:00 p.m. at Florida State* May 19 Thursday 6:00 p.m. May 20 Friday at Florida State* 6:00 p.m. May 21 Saturday at Florida State* 1:00 p.m. May 24-29 Tues.-Sun. 2016 ACC Championship (Durham, N.C)

Home games in CAPS, played at Mark Light Field in Coral Gables, Fla. * indicates Atlantic Coast Conference game

UNIVERSITY INFORMATION

| | 0 1011 51 |
|---------------------|---|
| Location | Coral Gables, Fla. |
| Enrollment | 15,629 |
| Founded | 1925 |
| Nickname | Hurricanes |
| Colors | Orange (PMS 1665), Green (PMS 3435) and White |
| President | Dr. Julio Frenk |
| Athletics Director | Blake James |
| Conference | Atlantic Coast Conference |
| Stadium / Capacity | Alex Rodriguez Park at Mark Light Field / 4,999 |
| Ticket Office Phone | 305-284-2263 |
| | |

BASEBALL COACHING / SUPPORT STAFF

| Head Coach | Jim Morris |
|------------------------------------|-------------------------|
| Record at Miami / Seasons | 985-405-3 (.719) / 22 |
| Career Division I Record / Seasons | 1,489-649-4 (.695) / 34 |
| Career Coaching Record / Seasons | 1,620-688-4 (.700) / 38 |

Associate Head Coach / Recruiting Coor. / Hitting Gino DiMare (Miami, 1998)
Assistant Coach / Pitching J.D. Arteaga (Miami, 2002)
Assistant Coach / Catchers Norberto Lopez (Nova Southeastern, 1999)

Strength & Conditioning Coach
Athletic Trainer

Brian Gabriel (Incarnate Word, 1996)
H.R. Powell (Montclair State, 2013)

Director of Baseball Operations / Camps Robert "G.M." McDaniel (FIU, 2003)

PROGRAM HISTORY

| First Year of Baseball | 1940 |
|---|------------------------------------|
| All-Time Program Record | 2,456-990-18 (.708) |
| College World Series Appearances / Last | 24 / 2015 |
| College World Series Record | 48-40 (.545) |
| NCAA Regional Appearances/ Last | 44 / 2015 |
| NCAA Regional Record | 122-44 (.735) |
| NCAA Super Regional Appearances / Last | 11 / 2015 |
| NCAA Super Regional Record | 16-10 (.615) |
| Last Postseason Opponent | Florida / 2015 |
| | College World Series (Omaha, Neb.) |
| Result | Lost. 2-10 |

POSTSEASON HISTORY

National Championships: 4 (1982, 1985, 1999, 2001)

College World Series Appearances: 24 (1974, 1978, 1979, 1980, 1981, 1982, 1984, 1985, 1986, 1988, 1989, 1992, 1994, 1995, 1996, 1997, 1998, 1999, 2001, 2003, 2004, 2006, 2008, 2015)

Super Regional Appearances: 11 (1999, 2000, 2001, 2002, 2003, 2004, 2005, 2006, 2008, 2010, 2015)

Super Regional Titles: 7 (1999, 2001, 2003, 2004, 2006, 2008, 2015)

NCAA Regional Appearances: 44 (1971, 1973, 1974, 1975, 1976, 1977, 1978, 1979, 1980, 1981, 1982, 1983, 1984, 1985, 1986, 1987, 1988, 1989, 1990, 1991, 1992, 1993, 1994, 1995, 1996, 1997, 1998, 1999, 2000, 2001, 2002, 2003, 2004, 2005, 2006, 2007, 2008, 2009, 2010, 2011, 2012, 2013, 2014, 2015)

NCAA Regional Titles: 28 (1974, 1978, 1979, 1980, 1981, 1982, 1984, 1985, 1986, 1988, 1989, 1992, 1994, 1995, 1996, 1997, 1998, 1999, 2001, 2002, 2003, 2004, 2005, 2006, 2008, 2010, 2015)







^{*} indicates Atlantic Coast Conference game



2016 UNIVERSITY OF MIAMI BASEBALL ROSTER

No. Name Pos. B/T HT. WT. Year Hometown / High School / Previous School 0 **Zack Collins** L/R 6-3 Pembroke Pines, Fla. / American Heritage C 220 Jr. 2 Randy Batista INF S/R 6-0 185 Jr. Kissimmee, Fla. / Gateway / Indian River St. 4 INF L/R 5-11 195 Coral Gables, Fla. / Westminster Christian Johnny Ruiz Jr. 7 **Justin Smith** 0F R/R 6-2 205 Soph. St. John's, Fla. / Bartram Trail 9 0F 200 Carl Chester R/R 6-0 Soph. Longwood, Fla. / Lake Brantley 10 Romy Gonzalez INF R/R 6-2 200 Fr. Miami, Fla. / American Senior 13 Willie Abreu 0F 6-4 225 Hialeah, Fla. / Mater Academy L/L Jr. 14 Danny Garcia Miami, Fla. / Westwood Christian LHP L/L 6-1 195 Jr. R/R 16 Edgar Michelangeli INF 6-1 210 R-Jr. Miami, Fla. / Florida Christian 17 Christopher Barr 1B L/L 6-1 200 R-Jr. Royal Palm Beach, Fla. / Royal Palm Beach 18 Michael Mediavilla LHP L/L 6-5 225 Soph. Hialeah, Fla. / Mater Academy 19 **RHP** Miami, Fla. / Christopher Columbus Bryan Garcia R/R 6-1 205 Jr. 21 RHP R/R 170 Miami, Fla. / Westminster Christian Isaiah Musa 6-0 Fr. 24 **Jacob Heyward** 0F R/R 6-3 210 Jr. McDonough, Ga. / Eagle's Landing Christian 27 **Daniel Epstein** R-Fr. Weston, Fla. / University School LHP L/L 6-0 160 31 Barry Buchowski Moorestown, N.J. / St. Augustine / Indian River St. 0F R/R 6-3 215 Jr. **Devin Meyer** 35 L/R 6-3 190 Coral Springs, Fla. / Coral Springs Christian RHP R-Fr. 36 Miami, Fla. / Christopher Columbus Rvan Alvarez 0F L/R 6-1 185 Fr. 37 Keven Pimentel 6-3 Huntington Station, N.Y. / Montverde Academy RHP R/R 225 R-Fr. 39 **RHP** Cooper Hammond R/R 6-3 205 Jr. Venice, Fla. / Venice Senior 40 C S/R 190 Joe Gomez 6-0 Jr. Wellington, Fla. / King / Indian River St.

177

205

205

220

180

190

180

180

210

Fr.

Sr.

Soph.

R-Jr.

Sr.

Sr.

Fr.

Fr.

Soph.

Milton, Mass. / Milton Academy

Miami, Fla. / Christopher Columbus

Miramar, Fla. / American Heritage

Miami, Fla. / Coral Gables Senior

Beverly Hills, Fla. / Trinity Catholic

Palm City, Fla. / South Fork

Miami, Fla / TERRA

Lighthouse Point, Fla. / Cardinal Gibbons

Panama City, Panama / Academia Interamericana

Head Coach: Jim Morris, Elon (1973), 23rd season

Alex MacDonagh

Thomas Woodrey

Peter Crocitto

Ryan Guerra

Enrique Sosa

Brandon Lopez

Frankie Bartow

Jesse Lepore

Andrew Cabezas

Assistant Coaches: Gino DiMare, Miami (1998), 17th season

J.D. Arteaga, Miami (2002), 14th season

Norberto Lopez, Nova Southeastern (1999), first season

C

LHP

C/1B

RHP

RHP

RHP

RHP

RHP

SS

R/R

L/L

R/R

R/R

R/R

R/R

R/R

R/R

R/R

6-0

6-3

6-0

6-1

5-10

6-1

6-3

6-0

6-4

Strength & Conditioning Coach: Brian Gabriel, Incarnate Word (1996), third season Director of Baseball Operations & Camps: Robert McDaniel, FIU (2003), 14th season

Athletic Trainer: H.R. Powell, Montclair State (2013), first season Communications: Camron Ghorbi, Miami (2011), fifth season

PRONUNCIATION GUIDE

Willie Abreu uh-BRAY-oo Barry Buchowski buh-KOW-skee Frankie Bartow bar-TOE kuh-BAY-suss Andrew Cabezas Peter Crocitto cruh-SHEE-toe Jesse Lepore leh-POR-ee Michael Mediavilla med-EE-uh-VEE-uh Edgar Michelangeli my-cuh-LANJ-uh-lee MOOSE-uh Isaiah Musa Keven Pimentel PIM-in-tell J.D. Arteaga are-tee-AH-gah



41

43

44

45

47

51

52

53

55







JIM MORRIS

HEAD COACH

THE HURRICANES SKIPPER

1999 & 2001 National Coach of the Year (*Collegiate Baseball*)
1999 & 2001 National Coach of the year (*ABCA*)
1994 Coach of the Year (*Baseball America*)
2008 ACC Coach of the Year

It doesn't matter if his roster is full of rookies or veterans, University of Miami head coach Jim Morris continues to produce some of college baseball's most consistent and dominant teams in his 23rd season in Coral Gables. With a talented staff around him, Morris' Hurricanes are continually the class of collegiate baseball, having won national titles in 1999 and 2001 and the ACC Baseball Regular Season Championship in both 2008 and 2014.

In his 22-season tenure at Miami, no program has qualified for the College World Series as much as Morris and his Hurricanes. Miami, which has qualified for the NCAA Tournament a college baseball-record 43 consecutive years, has made it to Omaha in 12 of Morris' 22 seasons in Coral Gables - including most recently in 2015, when Miami was awarded the No. 5 national seed heading into the NCAA postseason.

Morris set an NCAA record for guiding a program to the CWS in each of his first six years at UM. In addition, Morris has won 16 of 22 NCAA Regional appearances at UM, including a record 13-straight to start his tenure in Coral Gables. His teams have qualified for NCAA Regionals for the last 31 years - 22 at Miami and nine at Georgia Tech.

A three-time national coach of the year and 2008 Atlantic Coast Conference Coach of the Year, Morris has directed the Hurricanes to a 985-405-3 (.706) mark since arriving in 1994. Including his 12 seasons at Georgia Tech (1982-93), Morris has forged a 1,489-649-4 (.694) Division I record in 33 years as a head coach. Overall, Morris has been the head coach at the collegiate level for 37 seasons, spending the first four at DeKalb (Ga.) C.C. from 1976-79, and has recorded a 1,620-690-4 (.698) mark.

In addition to carrying on Miami's great baseball reputation in the last 22 years, Morris personally led the charge in the construction of Alex Rodriguez Park, and logged hundreds of hours raising funds for the stadium's renovation prior to its reopening in 2009.

In 2015, Morris led the Hurricanes to their second straight ACC Coastal Division title, the 24th College World Series appearance in program history, and reached the 50-win mark for the 12th time in his 22 seasons.

Morris entered 2015 as among the winningest active coaches in Division I baseball with 1,435 wins. He wasted little time in moving up the record books, moving into sole possession of eighth place in all-time wins (1,439) on Feb. 15 with a 25-4 win over Rutgers and then seventh place with a 9-5 win over Louisville on March 7 (1,445).

Miami captured the 2014 ACC Regular Season Championship under his watch, recording 24 wins in conference play for the first time in program history. The conference win total set a new record for the program and tied the ACC's all-time single-season win total.

Morris reached two coaching milestones in the first half of the 2014 season. He became just the eighth Division I coach to reach 1,400 wins in a 5-2 win over Boston College on March 8, and won his 900th game at Miami in a 7-1 upset of No. 3 Virginia on March 22. The Hurricanes, who have never missed the Atlantic Coast Conference Championship since joining the ACC in 2004, qualified for their 10th straight conference tournament under Morris and earned a Regional host spot for their 42nd consecutive postseason trip.



Morris has reached a number of other coaching milestones in his time in Coral Gables. His 1,000th Division-I game on April 4, 2004, at his old stomping grounds at Georgia Tech. He also achieved another milestone during the 2004 season, winning his 500th game at the helm of the Miami program. Morris' 500th win came just a few weeks following his 1,000th overall win as a Division-I head coach by beating Florida State 7-3 on April 17.

Over 150 professional baseball players have played under Morris during their college careers at Miami, Georgia Tech and DeKalb.

Among the players Morris coached at Miami that went on to play in the Major Leagues were Ryan Braun (Milwaukee), Pat Burrell (Tampa Bay), Alex Cora (New York Mets), Bobby Hill (San Diego), Aubrey Huff (Detroit), Chris Perez (Cleveland), Cesar Carrillo (San Diego), Brian Barton (St. Louis), Gaby Sanchez (Florida), Charlton Jimerson (Houston), Jay Tessmer (New York Yankees), and Danny Graves (Cincinnati) and Jason Michaels (Houston). Several more Hurricanes during the Morris tenure are right on the cusp of making the show, including Mike Rodriguez (Houston), David Gil (Cincinnati) and Jon Jay (St. Louis). Standout players under Morris from his days at Georgia Tech were Nomar Garciaparra (Los Angeles Dodgers), Jay Payton (Oakland A's) and Jason Varitek (Boston Red Sox).

Morris has also enjoyed success on the International scene. From 1989-90, Morris served as head coach of the USA Baseball team that won a Silver Medal in the 1989 Presidential Cup (Taiwan), Bronze Medal at the Goodwill Games and the 1990 International Baseball Association (IBA) World All-Star Game in Atlanta.

FAMILY MAN

Coach Morris and his wife Nhan live in Miami with their four-year old son, James W. Morris IV (Will).







RIVALRY WEEKEND MATCHUP NEWS & NOTES

CANES AND GATORS RESUME RIVALRY

- Sixth-ranked Miami welcomes top-ranked Florida to Mark Light Field for a weekend series beginning Friday, Feb. 26. Game times are 7 p.m., 7 p.m. & 1 p.m., and the whole series will be carried on ESPN3.
- The Canes played five games against Florida in 2015, including the first two ever contests at the College World Series, and finished 1-4. But UM took the series from the UF in its last trip to The Light in 2014, winning Game 1 (6-4) & Game 2 (5-2), but falling in Game 3 (4-6).
- The Gators, under the direction of head coach Kevin O'Sullivan, are 5-0 to start the year, including a pair of midweek wins against Eastern Michigan and a weekend sweep of FGCU in Gainesville, Fla.
- Both Miami and Florida overcame late deficits in midweek games to stay unbeaten; the Gators trailed entering the ninth against Eastern Michigan on Wednesday, while Miami trailed St. Thomas in the ninth.
- The last two games of the series will be carried on ESPN3 in both English and Spanish, the first two college baseball games ever carried on ESPN3 in Spanish. Roly Martin & Bobby Salamanca are on the call.

FAMILIAR FOE

- The Hurricanes played the Gators five times in 2015, and the two teams have faced off 242 times in history, with Miami leading the all time series 127-114-1.
- Among Miami's top current performers against the Gators over their careers are junior closer Bryan Garcia (five appearances, 7.0 innings, 1.29 ERA, eight strikeouts, two saves), junior slugger Zack Collins (two home runs, six RBI) and senior starter Thomas Woodrey (8.2 innings, five hits, two runs, 1.04 ERA).
- Woodrey, who started Game 2 of the 2015 series in Gainesville but did not pitch against UF in Omaha, went 6.2 innings and allowed just one earned run and five hits in the 7-2 win on Feb. 21, 2015.
 - The first hit of Collins' career was a 3-R home run vs. UF in 2014.

OPENING WEEKEND SWEEP

- Led by dominant performances from the starting rotation, Miami opened its 2016 season with a sweep of visiting Rutgers.
- Lefthanders Thomas Woodrey (5 IP, 1 ER), Michael Mediavilla (6 IP. O R. 7 K) and Danny Garcia (7 IP. O R. 4 K) combined for a 0.50 ERA with two walks and 15 strikeouts in 18 innings of work.
- Junior Johnny Ruiz led the offense with a .667 (6-for-9) average against the Scarlet Knights.

HIGH EXPECTATIONS

- Miami was ranked in the top 10 in preseason polls from nearly every major college baseball outlet, including a No. 4 ranking from Collegiate Baseball Newspaper and a No. 6 ranking from Baseball America, D1Baseball.com, NCBWA and the USA Today Coaches Poll.
- The Hurricanes, who have won back-to-back ACC Coastal Division titles, were projected to once again win the division in 2016 in a preseason poll of ACC head coaches.
- Miami's preseason ranking of No. 4 from Collegiate Baseball Newspaper is its highest from the publication since 2005; its No. 6 ranking from Baseball America is its highest from BA since 2007.
- The Hurricanes are ranked as high as No. 4 (CBN) and as low as No. 9 (Perfect Game), but are in the top 10 of every poll.

OPENING DAY RESULTS

Jim Morris Era (20-3)

| 2016 | Rutgers | W, 4-1 |
|------|------------|-------------|
| 2015 | Rutgers | W, 5-2 |
| 2014 | Maine | W, 6-3 |
| 2013 | Rutgers | W, 6-2 |
| 2012 | Rutgers | W, 6-2 |
| 2011 | Rutgers | W, 2-1 (11) |
| 2010 | Rutgers | W, 12-1 |
| 2009 | Rutgers | W, 6-1 |
| 2008 | Cincinnati | W, 3-1 |
| 2007 | Mercer | L, 5-6 |
| 2006 | FIU | W, 17-3 |
| 2005 | FIU | W, 7-0 |
| 2004 | Florida | L, 0-3 |
| 2003 | FIU | W, 12-7 |
| 2002 | Tennessee | W, 5-4 |
| 2001 | FAU | W, 9-3 |
| 2000 | Lynn | W, 5-4 |
| 1999 | Barry | W, 8-3 |
| 1998 | Barry | W, 9-0 |
| 1997 | Hawai'i | L, 2-3 |
| 1996 | Barry | W, 25-0 |
| 1995 | FAU | W, 5-2 |
| 1994 | Barry | W, 8-0 |
| | | |

IN THE POLLS: WEEK 1

- Collegiate Baseball Newspaper: #4
- NCBWA: #5
- Baseball America: #6
- USA Today Coaches Poll: #6
- D1Baseball.com: #6

OPENING DAY STARTERS

- 2016 Thomas Woodrey vs. Rutgers (W)
- 2015 Andrew Suarez vs. Rutgers (ND)
- 2014 Chris Diaz vs. Maine (W)
- 2013 Chris Diaz vs. Maine (W)
- 2012 Eric Erickson vs. Rutgers (W)

WINNINGEST ACTIVE COACHES

- 1) Augie Garrido (Texas) 1,952
- 2) Mike Martin (Florida State) 1,860
- 3) Mark Marquess (Stanford) 1,557
- 4) JIM MORRIS (Miami) 1,489
- 5) Jim Gilligan (Lamar) 1,323
- 6) Mike Fox (North Carolina) 1,304
- 7) Pete Dunn (Stetson) 1,286
- 8) Paul Mainieri (LSU) 1,282
- 9) John Anderson (Minnesota) 1,175
- 10) Keith Guttin (Missouri State) 1,141

BASEBALL AMERICA TOP 25

- 1) Florida*
- 2) Louisville*
- 3) Texas A&M
- 4) Virginia*
- **|**5) **Oregon State**
- 6) MIAMI
- 7) Vanderbilt
- Louisiana State
- Houston
- 10) Louisiana-Lafayette
- 11) California
- 12) Oregon
- 13) Oklahoma State
- 14) Michigan
- 15) UCLA
- 16) Florida State*
- 17) Texas Christian
- 18) North Carolina State
- 19) Coastal Carolina
- 20) North Carolina*
- 21) Mississippi
- 22) Kentucky
- 23) Georgia Tech*
- Mississippi State
- 25) Oklahoma

ACC PRESEASON POLL

Atlantic Division

- 1) Louisville (14) 98
- 2) Florida State 74
- 3) NC State 72
- 4) Notre Dame 50
- 5) Clemson 46
- 6) Wake Forest 35
- 7) Boston College 17

Coastal Division

1) MIAMI (13) - 97

- 2) Virginia (1) 80
- 3) North Carolina 71
- 4) Georgia Tech 58
 - 5) Duke 38
- 6) Virginia Tech 30
- 7) Pittsburgh 18

Overall Champion:

Louisville (14)







indicates 2016 opponent

RIVALY WEEKEND MATCHUP NEWS & NOTES

MAKING AN EARLY MARK

- Among Hurricanes delivering offensively in the team's 4-0 start: junior Zack Collins (.400 average, .684 on-base percentage, eight walks), junior Johnny Ruiz (team-high .538 average, team-high seven RBI) and junior **Willie Abreu** (.385 average, five hits, one homer).
- Those who have impressed on the mound include all three starting pitchers, freshman reliever Frankie Bartow (three apeparances, 5.0 innings, 0.00 ERA two hits allowed), closer Bryan Garcia (0.00 ERA, two saves) and junior sidewinder Cooper Hammond (three appearances, 2.1 innings, 0.00 ERA).
- Five Hurricanes have made their debuts in the field freshman third baseman Romy Gonzalez, junior infielder Randy Batista, redshirt freshman outfielder Ryan Alvarez, junior outfielder Barry Buchowski, junior catcher Joe Gomez.
- Gonzalez (.267, three doubles) is the only newcomer to have started all four games. He has at least one hit in all four contests.
- Three Hurricanes made career-first appearances on the hill: Bartow, freshman Andrew Cabezas and redshirt freshman Keven Pimentel.

CLIMBING UP THE RECORD BOOKS

- Miami closer Bryan Garcia entered the year with the fifth-most saves in Miami history, and recorded saves in back-to-back games against Rutgers to open the year.
- Garcia is chasing the all-time record for saves in a career, which is 39 - held by George Huguet (2001-2004). Garcia's 15 saves as a freshman in 2014 tied for the seventh-most in a single season.
- Garcia needs two more saves to tie Danny Graves (1992-94 for fourth (29), seven more to tie Robbie Morrison (1996-98) for third (34), 10 more to tie **Rick Raether** (1984-86) for second (37) and is 12 behind **Huquet** for first.

DESTINATION: OMAHA

- Miami made its return to the College World Series in 2015, marking the program's first trip to Omaha, Neb., since 2008. Miami's 24 College World Series trips are the second-most of any program in
- The Hurricanes have won 48 games in the College World Series, the fourth-most of any program nationwide; Miami's four national championships (1982, 1985, 1999, 2001) rank fifth-most.
- Since the NCAA began award national seeds prior to the 1999 season, Miami has been among the top eight six seasons: 1999 (#1), 2001 (#2), 2003 (#8), 2004 (#3), 2008 (#1) and 2015 (#5).

LOOKING FOR A THREE-PEAT

- Miami won its second straight ACC Coastal Division title in 2015, posting a 22-8 record in ACC play to earn the division crown.
- once again in 2016, have won 46 ACC games over the past two seasons - the second-best two-year stretch by any program since
- most recently in 2014 when the Canes finished 24-6; the Hurricanes won the ACC regular season crown & ACC Tournament in 2008.

2015 TEAM LEADERS: RETURNERS

OFFENSE

Average: Jacob Heyward (.327) Games Played: Z. Collins / W. Abreu (66) Games Started: Z. Collins / W. Abreu (66)

At Bats: Zack Collins (242) Runs: Zack Collins (61) Hits: Zack Collins (73) Doubles: Zack Collins (14) Triples: Z. Collins/C. Barr (5) Home Runs: Zack Collins (15) Runs Batted In: Zack Collins (70) Total Bases: Zack Collins (142) SLG Percent.: Zack Collins (.587) Walks: Zack Collins (57)

OB Percent.: Zack Collins (.445) Stolen Bases: Christopher Barr (14)

PITCHING

ERA: Thomas Woodrey (2.88)

Wins: T Woodrey / D Garcia / E Sosa (7)

Losses: Enrique Sosa (5)

APP: C. Hammond / M. Mediavilla (37) Starts: T. Woodrey / E. Sosa (17) Complete Games: Thomas Woodrey (1)

Saves: Bryan Garcia (10) Innings: Thomas Woodrey (103.0) Hits Allowed: Thomas Woodrev (90) **Runs Allowed:** Thomas Woodrey (50) E. Runs Allowed: Enrique Sosa (39)

Walks: Enrique Sosa (31) Strikeouts: Danny Garcia (80) Wild Pitches: Enrique Sosa (8) **B/AVG**: Thomas Woodrey (.234)

THE LAST TIME A HURRICANE...

Led Off Game with HR.... Had Six Hits in a Game... Five Hits... Two Hits in One Inning... Hit Three HR's in a Game... Two HR's... Hit Two HR's in One Inning...

Hit Pinch Hit HR... Hit Inside the Park HR... Hit Grand Slam... Hit for the Cycle...

Recorded 10 RBI in One Game... Nine RBI... Eight RBI...

Recorded Back-to-Back CG's...

Recorded CG 1-Hit S/O...

Recorded a Perfect Game...

Recorded a No-Hitter (non-PG)...

Seven RBI... Six RBI...

Back-to-Back Games with Leadoff HR ... Charlton Jimerson (6/09/2001, 6/11/2001) Mark Sobolewski (3/18/2008 vs. Cornell) George Iskenderian (6/12/2015 vs. FAU) Jason Hagerty (3/7/2008 vs. Boston College) David Thompson (5/15/2015 vs. Georgia Tech) Zack Collins (5/3/2015 vs. Pittsburgh) Kevin Brown (3/16/1999 vs. Ohio State) Sebastian Diaz (5/2/2014 vs. Alabama St.) Paco Figueroa (5/8/2005 vs. Jacksonville) David Thompson (5/15/2015 vs. Georgia Tech) Gaby Sanchez (5/2/2003 vs. Pace)

Carl Chester (3/21/2015 vs. Wake Forest)

Kevin Brown (5/27/2001 vs. Stetson) David Thompson (5/15/2015 vs. Georgia Tech) Danny Valencia (4/9/2005 vs. Virginia) David Thompson (3/20/2015 vs. Wake Forest) Jacob Heyward (5/16/2015 vs. Georgia Tech)

Threw Complete Game Shutout... Thomas Woodrey (5/14/2015 vs. Georgia Tech) David Gil (5/12/2000, 5/27/2000) Thomas Woodrey (5/14/2015 vs. Georgia Tech) Javi Salas (3/4/2014 vs. Villanova) Alex Fernandez (3/18/1989 vs. Maine)

Struck Out 10 Batters... Andrew Suarez (4/4/2015 vs. Duke) Recorded Three-Pitch Inning... Chris Hernandez (6/2/2010 vs. Florida) Recorded Three Pickoffs in a Game... Brian Walker (3/16/2001 vs. East Carolina)



- ACC expanded to a 30-game conference schedule prior to 2005.
- Miami has won the ACC Regular Season Championship twice,





u 🕕

RIVALY WEEKEND MATCHUP NEWS & NOTES

ONES TO WATCH

- Two Hurricanes have picked up 2016 Preseason All-America honors: junior catcher **Zack Collins** and junior closer **Bryan Garcia**.
- Collins, a unanimous Preseason All-America candidate, was among the 50 players named to the initial watch list for the Golden Spikes Award by USA Baseball. He was also named to last year's list.
- Garcia, who was recognized by Louisville Slugger and Perfect Game, was named to the watch list for the Stopper of the Year Award by NCBWA for the second straight year.
- Both players have earned All-America recognition in their two-year Hurricane careers; Collins was a third-team ABCA/Rawlings All America choice last season, while Garcia was a NCBWA third-team All American after his freshman year in 2014.
- UM had three All-Americans in 2015: **David Thompson** (unanimous), **George Iskenderian** (NCBWA) & **Collins** (ABCA).

MIAMI ADDS ANOTHER MAJOR LEAGUER

- Arizona Diamondbacks slugger **Peter O'Brien** became the **53rd** former University of Miami player to play in Major League Baseball when he was called up late in 2015.
- O'Brien joined a 2015 group that included now Oakland A's teammates **Yonder Alonso** and **Danny Valencia**, new San Diego Padres outfielder **Jon Jay**, Dodgers All-Star catcher **Yasmani Grandal**, new D-Backs catcher/outfielder **Chris Herrmann**, infielders **Ryan Jackson** and **Jemile Weeks** and Milwaukee All-Star **Ryan Braun**.
- Miami had five players selected in the 2015 MLB Draft: lefthander Andrew Suarez, third baseman David Thompson, infielder George Iskenderian, catcher Garrett Kennedy and outfielder Ricky Eusebio.

ESPN NETWORK TO CARRY HOME SCHEDULE

- All 37 of Miami's home games will be carried on the ESPN Networks in 2016; 35 games will be broadcast on ESPN3, while a pair of games against Louisville are tentatively slated for ESPNU.
- In total, **46 of Miami's 55 games** are tentatively slated for broadcast on ESPN Networks.
- **560 WQAM**, the flagship radio station for Miami Athletics, is tentatively slated to carry 15 regular season games throughout the 2016 season. **WVUM 90.5 FM** carries every game, home and away.

HURRICANES TOP ALUMNI IN EXHIBITION

- In its annual exhibition against the program's alumni, the 2016 Hurricanes won 17-4 on Saturday, Feb 13.
- Roughly **2,000 fans** made their way thorugh the gates for Fan Fest and the Alumni Game, which featured a number of Hurricane greats taking part in pregame ceremonies.
- MLB All-Star Yasmani Grandal, former Marlins first-round Draft pick and retired number honoree Charles "CJ" Johnson and 2015 Miami staff ace Andy Suarez, with about 50 others, were introduced.
- Alumni taking part in the game included "Downtown" Kevin Brown, former MLB outfielder Brian Barton, fan favorite Jose Trujillo and sidewinder Sam Abrams, who was a key member of Miami's 2015 CWS team.
- Sophomore Carl Chester finished the Alumni game 3-for-6 with four RBI, while junior Johnny Ruiz went 3-for-4 with four runs scored.

MORRIS ERA: YEAR-BY-YEAR

| MU | nniə ena. Tean-di | - I EAN |
|------|---------------------------|---------|
| 2015 | College World Series | 50-17 |
| 2014 | NCAA Regional | 44-19 |
| 2013 | NCAA Regional | 37-25 |
| 2012 | NCAA Regional | 36-23 |
| 2011 | NCAA Regional | 38-23 |
| 2010 | NCAA Super Regional | 43-20 |
| 2009 | NCAA Regional | 38-22 |
| 2008 | College World Series | 53-11 |
| 2007 | NCAA Regional | 37-24 |
| 2006 | College World Series | 42-24 |
| 2005 | NCAA Super Regional | 41-19-1 |
| 2004 | College World Series | 50-13 |
| 2003 | College World Series | 45-17- |
| 2002 | NCAA Super Regional | 34-29 |
| 2001 | National Champions | 53-12 |
| 2000 | NCAA Super Regional | 41-19- |
| 1999 | National Champions | 50-13 |
| 1998 | College World Series | 51-12 |
| 1997 | College World Series | 51-18 |
| 1996 | College World Series | 40-14 |
| 1995 | College World Series | 48-17 |
| | | |

ACC YEAR-BY-YEAR RECORDS

1994 College World Series

| 2015 | 22-8 | First Place, Coastal |
|------|---------|-----------------------|
| 2014 | 24-6 | First Place, Coastal |
| 2013 | 14-16 | Fifth Place, Coastal |
| 2012 | 16-14 | Third Place, Coastal |
| 2011 | 19-10 | Fourth Place, Coastal |
| 2010 | 20-10 | Third Place, Coastal |
| 2009 | 18-12 | Third Place, Coastal |
| 2008 | 23-5 | First Place, Coastal |
| 2007 | 17-13 | Third Place, Coastal |
| 2006 | 17-13 | Fourth Place, Coastal |
| 2005 | 19-10-1 | Third Place, ACC |
| | | |

D1BASEBALL TOP 25

- 1) Florida*
- 2) Louisville*
- 3) Vanderbilt
- 4) Texas A&M
- 5) Oregon State
- 6) MIAMI
- 7) Louisiana State
- 8) North Carolina State
- 9) Oregon
- 10) North Carolina*
- 11) Virginia*
- 12) Oklahoma State
- 13) California
- l14) UCLA
- 15) South Carolina
- 16) Louisiana-Lafayette
- 17) Texas Christian
- 18) Florida State*
- 19) Coastal Carolina
- 20) Mississippi State
- 21) Southern California
- 22) Houston
- 23) Texas
- 24) Arkansas
- 25) Cal State Fullerton

GAMEWINNING HITS / RBI

| 2/19 vs. Rutgers | Abreu HR (4th) |
|---------------------|-------------------|
| 2/20 vs. Rutgers | Chester 1B (5th) |
| 2/21 vs. Rutgers | Ruiz 1B (1st) |
| 2/22 vs. St. Thomas | Heyward E-1 (10th |

HOME RUN TRACKER

| Date | Player | RBI | INN. | |
|----------------|--------|------|------|--|
| 2/19 - Rutners | Δhreu | solo | Δth | |
| | | | | |

PRESEASON HONORS

Zack Collins

- Golden Spikes Watch List
- Preseason All-America

Bryan Garcia

- Stopper of the Year Watch List
- Preseason All-America







^{*} indicates 2016 opponent

2016 MIAMI HURRICANES BASEBALL

PITCHER PROFILES

52 • FRANKIE BARTOW

RHP

6-3 • 180 • FR • Miami, FL • TERRA

- Earned 1st win of career last time vs. St. Thomas 2.0 scoreless
- Made first two appearances of career vs. Rutgers 3.0 IP, 0 R
- Pitching coach JD Arteaga says freshman has "no fear on mound"
- Was second-team All-Dade honoree by Miami Herald in final year
- Finished final season with 6-3 record and 3.05 ERA on the mound
- . Sisters Ashley & Brittany are UM grads; sis Chelsey is UM student

CAREER STATISTICS

| YEAR | ERA | W-L | APP | IP | Н | R | ER | BB | SO | SV |
|------|------|-----|-----|-----|---|---|----|----|----|----|
| 2016 | 0.00 | 1-0 | 3 | 5.0 | 2 | 0 | 0 | 1 | 1 | 0 |

CAREER HIGHS

Innings: 2.0, twice (last vs. St. Thomas, 2/24/2016)

Hits: 1, twice (last vs. Rutgers, 2/20/2016)

Runs: N/A Earned Runs: N/A

Strikeouts: 1, vs. Rutgers, 2/20/2016 **Walks:** 1, vs. Rutgers, 2/19/2016

53 • ANDREW CABEZAS

RHP

6-0 • 180 • FR • Miami Gardens, FL • Coral Gables Sr.

- Impressed in 3 IP of relief, then gave up 3-R HR vs. St. Thomas
- · Made debut against Rutgers in G3 and tossed one scoreless IP
- Drafted in 34th round of 2015 MLB Draft by Cleveland Indians
- Earned All-Dade recognition from Miami Herald in final three years
- Transferred to Coral Gables from Mater Academy before junior yr
- · Expected to compete for midweek starter role bright future
- Finished senior season at Gables with 84 strikeouts and 0.39 ERA

CAREER STATISTICS

| YEAR | | | | | | | | | | |
|------|------|-----|---|-----|---|---|---|---|---|---|
| 2016 | 7.71 | 0-0 | 2 | 4.2 | 4 | 4 | 4 | 2 | 2 | 0 |

CAREER HIGHS

nnings: 3.2, vs. St. Thomas, 2/24/2016 Hits: 4, vs. St. Thomas, 2/24/2016 Runs: 4, vs. St. Thomas, 2/24/2016 Earned Runs: 4, vs. St. Thomas, 2/24/2016

Strikeouts: 2, vs. St. Thomas, 2/24/2016 Walks: 1, twice (last vs. St. Thomas, 2/24/2016)

27 • DANIEL EPSTEIN

LHP

6-0 • 160 • R-FR • Weston, FL • University School

- · Did not see any game action in first season, redshirted
- Four-year letterwinner at University School in Weston • Finished senior season with 1.40 ERA and .321 batting average
- Only lefthander in pen could be relied on to get lefties out

19 • BRYAN GARCIA

6-1 • 205 • JR • Miami, FL • Christopher Columbus

- Picked up back-to-back saves in first two games vs. Rutges
- · Preseason All-America pick by Perfect Game & Louisville Slugger
- Preseason Watch List for Stopper of the Year Award (top closer)
- Ranks fifth all-time at Miami with 27 career saves; had 10 in 2015
- Pitched in all three UM games at CWS in 2015; 2.2 IP. 0 R. 4 K's
- · Refined his changeup in offseason, coaches call it "out" pitch
- 3rd-team All-ACC relief pitcher in back-to-back years (2014/2015)
- Two-year team captain, two-time ACC All-Academic Team pick
- Named 2013 Class 6A-8A Pitcher of the Year by Miami Herald

CARFER STATISTICS

| YEAR | ERA | W-L | APP | IP | Н | R | ER | BB | SO | SV |
|--------|------|------|-----|------|----|----|----|----|----|----|
| 2016 | 0.00 | 0-0 | 2 | 2.0 | 0 | 0 | 0 | 1 | 3 | 2 |
| 2015 | 2.50 | 6-2 | 35 | 39.2 | 29 | 12 | 11 | 20 | 38 | 10 |
| 2014 | 1.75 | 7-4 | 31 | 51.1 | 40 | 12 | 10 | 19 | 56 | 15 |
| CAREER | 2.03 | 13-6 | 68 | 93.0 | 69 | 24 | 21 | 40 | 97 | 27 |

RRVAN CARFER HIGHS

Innings: 3.0, three times (last vs. Texas Tech, 6/1/2014)

Hits: 3, 10 times (last vs. Virginia, 4/18/2015)

Runs: 4, vs. Virginia, 4/18/2015 Earned Runs: 4, vs. Virginia, 4/18/2015

Strikeouts: 4. three times (last vs. Duke, 5/24/2015)

Walks: 3, four times (last vs. NC State, 5/22/2015)

45 • RYAN GUERRA

RHP

6-1 • 220 • JR • Miami, FL • Christopher Columbus

- Played at Broward College in 2014-15, led team to state tourney Finished 12th in nation with 1.55 ERA in 40.2 innings at Broward
- Played two seasons at Columbus had 1.75 ERA in last year
- Older brother Rene played at Miami in 2008-2009
- Described by coaches as having "great makeup" locker room guy

39 • COOPER HAMMOND RHP

6-3 • 205 • JR • Venice, FL • Venice

- . Threw just two pitches in outing (0.1 innings) vs. St. Thomas
- Pitched in back-to-back games vs. Rutgers in eighth inning of G1/2
- Has served as Miami's top righthanded reliever for both years
- Tied for team lead with 37 total appearances in 2015
- Sidewinder who has been hard to hit in first two years at Miami
- Added changeup in offseason that should be tough on lefties
- Made six postseason appearances last year, including two in CWS
- Named 2013 Sarasota-Herald Tribune 7A Player of the Year
- Registered 9-0 record with 0.13 ERA in 56 innings as HS senior

CAREER STATISTICS

| YEAR | ERA | W-L | APP | IP | Н | R | ER | BB | SO | SV |
|--------|------|------|-----|------|----|----|----|----|----|----|
| 2016 | 0.00 | 0-0 | 3 | 2.1 | 0 | 0 | 0 | 0 | 2 | 0 |
| 2015 | 2.25 | 5-1 | 37 | 40.0 | 40 | 12 | 10 | 9 | 30 | 2 |
| 2014 | 2.29 | 5-2 | 35 | 35.1 | 32 | 14 | 9 | 11 | 37 | 2 |
| | | | | | | | | | | |
| CAREER | 2.20 | 10-3 | 75 | 77.2 | 72 | 26 | 19 | 20 | 69 | 4 |

CAREER HIGHS

Innings: 2.1, vs. Texas Tech, 6/2/2014 Hits: 4, twice (last at Wake Forest, 3/21/2015)

Runs: 3 vs Florida 6/13/2015

Earned Runs: 2, four times (last vs. Florida, 6/13/2015)

Strikeouts: 4, at Pittsburgh, 5/3/2015 Walks: 2, vs. Florida State, 4/24/2015

55 • JESSE LEPORE

RHP

6-4 • 210 • SO • Beverly Hills, FL • Trinity Catholic

- Surrendered six hits and two runs in first start (4.0 IP) vs. STU Saw action in 10 games in first season and recorded 1.93 ERA
- Ranked No. 65 2017 MLB Draft college prospect by D1Baseball
- Prototypical righthander with good downhill plane on fastball No. 210 national high school prospect by Perfect Game in 2014
- 2014 Pitcher of the Year by Ocala Star-Banner as SR 8-1 record

LEPORE CAREER STATISTICS

| LL: OILL | OAIII | | | .00 | | | | | | |
|----------|-------|-----|-----|------|----|---|----|----|----|----|
| YEAR | ERA | W-L | APP | IP | Н | R | ER | BB | SO | SV |
| 2016 | 4.50 | 0-0 | 1 | 4.0 | 6 | 2 | 2 | 1 | 1 | 0 |
| 2015 | 1.93 | 0-0 | 10 | 14.0 | 13 | 5 | 3 | 7 | 10 | 0 |
| CARFER | 2 50 | N-N | 11 | 18 N | 19 | 7 | 5 | 8 | 11 | n |

CAREER HIGHS

Innings: 4.0, vs. St. Thomas, 2/24/2016

Hits: 6. vs. St. Thomas, 2/24/2016

Runs: 3, vs. Rutgers, 2/14/2015 (G2) Earned Runs: 2, twice (last vs. St. Thomas, 2/24/2016)

Strikeouts: 4 vs NYIT 5/8/2015

Walks: 2, twice (last at FGCU, 3/10/2015)

35 • DEVIN MEYER RHP

6-3 • 190 • R-FR • Coral Springs, FL • Cor. Sp. Christian

- · Was progressing well in spring 2015 before suffering nerve injury
- Coaching staff has worked on regaining arm strength & velo
- Has not given up a run in Miami's intrasquad scrimmages either yr

All-County first-team recognition by Miami Herald junior season

21 • ISAIAH MUSA

RHP

6-0 • 170 • FR • Miami, FL • Westminster Christian

- Ranked No. 255 nationally in Perfect Game's senior rankings
- Four-year letterwinner at nearby Westminster Christian
- · Sister Kaitlyn plays softball at FIU, also has sister Katrina

37 • KEVEN PIMENTEL

RHP

6-3 • 225 • R-FR • Huntington Station, N.Y. • Montverde

- Made career debut vs. Rutgers, allowed one run but K'd the side
- Ranked No. 105 national high school prospect by Perfect Game
- Broke arm in high school that caused loss of velocity
- Has been clocked at 93 MPH recently, regaining arm strength
- Had run fastball up to 97 MPH in high school before arm break

CAREER STATISTICS

| OVIILE | 11 0 1 7 | | 00 | | | | | | | |
|--------|----------|-----|-----|----|---|---|----|----|----|----|
| YEAR | ERA | W-L | APP | IP | Н | R | ER | BB | SO | SV |
| 2016 | 0 00 | nη | 1 | 1 | 1 | 1 | 1 | 2 | 2 | n |

HITTER PROFILES

13 • WILLIE ABREU

0F

6-4 • 225 • JR • Hialeah, FL • Mater Academy

- Went 2-for-4 with 1 RBI, one walk, one run vs. St. Thomas
 - HR against Rutgers in G1 was GWH; went 3-for-9 (.333) in series
- Two-year team captain, described as "heart & soul" of Hurricanes
- Two-time All-ACC outfielder; started 66 of 67 games in 2015 Toolset stacks up among nation's best; rocket arm & big LH powe
- Summer ball in Cape Cod League for Orleans: 2nd in CCL HR Derby
- Ranked No. 70 Draft-eligible college prospect by D1Baseball.com Drafted in 14th round of 2013 MLB Draft by Cincinnati Reds

CAREER STATISTICS

| YEAR | AVG | GP-GS | AB | R | Н | 2B | 3B | HR | RBI | SB-A |
|------|------|-------|-----|----|----|----|----|----|-----|------|
| 2016 | .385 | 4-4 | 13 | 3 | 5 | 1 | 0 | 1 | 4 | 0-0 |
| 2015 | .288 | 66-66 | 229 | 44 | 66 | 10 | 1 | 6 | 47 | 4-4 |
| 2014 | .277 | 61-59 | 220 | 29 | 61 | 8 | 1 | 1 | 28 | 4-5 |
| | | | | | | | | | | |

CAREER .286 131-129 462 76 132 19 2 8 79

CAREER HIGHS At Bats: 7, vs. North Carolina, 5/16/2014 Runs: 3, three times (last vs. Columbia, 6/1/2015) Hits: 4, twice (last at Virginia, 4/19/2015)

RBI: 5, vs. Columbia, 6/1/2015 Walks: 2, nine times (last vs. Bethune-Cookman, 4/1/2015)

Steals: 1, eight times (last vs. Virginia Tech, 4/11/2015) Hitting Streak: 13 games (2015)

36 • RYAN ALVAREZ

0F

1B

8-9

6-1 • 185 • FR • Miami, FL • Christopher Columbus

- First official season with team did not play in 2015 due to injury
- Four-vear letterman and two-time Miami Herald All-Dade honoree

Known for his bat, hit .392 with four HR and 46 RBI senior year

6-1 • 200 • R-JR • Royal Palm Beach, FL • R. Palm Beach

17 • CHRISTOPHER BARR

- Two-out walk in 10th started game-winning rally vs. St. Thomas
- Riding career-best 11-game hitting streak dating back to 2015 Batted .364 vs. Rutgers (4-for-11) - had two-RBI triple in Game 3
- Started 58 games in 2015, hit second in order: .306 w/ .397 OBP
- Terrific defensively & one of top UM bunters 22-25 career SB
- Rated No. 37 first baseman in country by D1Baseball.com
- Father Jim won college championship w/Florida Southern in 1985 Returned in 2015 after one-year hiatus due to shoulder injury

CAREER STATISTICS

| YEAR | AVG | GP-GS | AB | R | Н | 2B | 3B | HR | RBI | SB-A |
|-------|------|--------|-----|----|----|----|----|----|-----|-------|
| 2016 | .375 | 5-5 | 16 | 3 | 6 | 0 | 1 | 0 | 3 | 1-1 |
| 2015 | .306 | 61-58 | 206 | 44 | 63 | 7 | 5 | 1 | 32 | 14-14 |
| 2013 | .217 | 55-29 | 115 | 27 | 25 | 1 | 1 | 0 | 6 | 7-10 |
| | | | | | | | | | | |
| CAREE | 279 | 120-91 | 337 | 74 | 94 | 8 | 7 | 1 | 41 | 22-25 |







PLAYER PROFILES

BARR CAREER HIGHS

At Bats: 6, vs. Florida State, 4/24/2015 Runs: 3, twice (last vs. NYIT, 5/10/2015)

Hits: 3, twice (last vs. Bethune-Cookman, 5/6/2015) RBI: 3, three times (last vs. Columbia, 6/1/2015) Walks: 2. three times (last vs. UCF, 4/1/2015)

Steals: 2 vs. North Carolina, 3/17/2013 Hitting Streak: 11 (2015-current)

2 • RANDY BATISTA

5-11 • 170 • JR • Kissimmee, FL • Indian River State

- Had first career hit last time out vs. St. Thomas · 1-for-5, 1 BB
- Started final two games against Rutgers did not record a hit
- Switch-hitting infielder is talented hitter can play both 2B and SS
- Coaches say he is a "spray" hitter; battled light elbow inj. in spring
- Brother Roman Jr. played four years college and some pro baseball

CAREER STATISTICS

R H 2B 3B HR RBI SB-A AVG GP-GS AB 3-3 10 0 1 0 0 0 2016

31 • BARRY BUCHOWSKI

0F

- 6-3 215 JR Moorestown, NJ Indian River State
- Made Miami debut Sunday vs. Rutgers as replacement leftfielder
- Played for Indian River State for one season before moving to UM
- Four-year high school letterman started college career at Tulane

9 • CARL CHESTER

CF

6-0 • 200 • SO • Longwood, FL • Lake Brantley

- Went 1-for-4 with one walk, one run last time out vs. St. Thomas
- Started all three games vs. Rutgers in CF; went 3-for-11 w/1 RBI
- · Showed power with five HRs; spent offseason in weight room
- Ranked No. 59 college prospect for 2017 Draft by D1Baseball.com Scored game-winning run as pinch runner vs. Arkansas at CWS
- Fastest player on team will start in CF, hit leadoff for Miami
- · Selected in 38th round of 2014 MLB Draft by Milwaukee Brewers
- Ranked No. 69 high school prospect by Baseball America in 2014

CAREER STATISTICS

| YEAR | AVG | GP-GS | AB | R | Н | 2B | 3B | HR | RBI | SB-A |
|--------|------|-------|-----|----|----|----|----|----|-----|-----------------------------|
| 2016 | .267 | 4-4 | 15 | 3 | 4 | 1 | 0 | 0 | 2 | 0.0 |
| | | | | | | | | | | SB-A 0-0 11-14 |
| CAREER | .267 | 68-51 | 206 | 40 | 55 | 11 | 1 | 5 | 27 | 11-14 |

CAREER HIGHS

At Bats: 6, vs. Wake Forest, 3/21/2015

Runs: 2, nine times (last vs. Bethune-Cookman. 5/6/2015)

Hits: 3, twice (last at Wake Forest, 3/21/2015)

RBI: 2, twice (last vs. Virginia Tech, 4/11/2015)

Walks: 2, twice (last at Wake Forest, 3/20/2015)

litting Streak: 7 (2015)

0 • ZACK COLLINS

C/DH

- 6-3 220 JR Pembroke Pines, Fla. Amer Heritage Posted .583 on-base percentage vs. Rutgers, including five walks
- 1 of just 50 on Golden Spikes Award Watch List by USA Baseball
- Rawlings 3T All-America in 2015; tied for sixth in nation w/70 RBI
- Rated No. 2 catcher in country entering 2016 by D1Baseball.com
- Ranked No. 17 Draft-eligible college prospect by D1Baseball.com
- Returning leader in H. 2B. 3B. HR. RBI. OBP. SLG. BB. TB. Runs
- Became 1st Cane since Y. Alonso (2006) w/HR as career-first hit.
- Drafted by Cincinnati Reds in 27th round of 2013 MLB Draft

CAREER STATISTICS

| YEAR | AVG | GP-GS | AB | R | Н | 2B | 3B | HR | RBI | SB-A |
|--------|------|---------|-----|----|-----|----|----|----|-----|---------------------------|
| 2016 | .286 | 4-4 | 10 | 3 | 4 | 0 | 0 | 0 | 1 | 0.0 |
| 2015 | .302 | 66-66 | 242 | 61 | 73 | 14 | 5 | 15 | 70 | 7-8 |
| 2014 | .298 | 61-58 | 205 | 32 | 61 | 14 | 3 | 11 | 54 | 0.0 |
| CAREER | .302 | 131-128 | 457 | 96 | 138 | 28 | 8 | 26 | 125 | SB-A 0-0 7-8 0-0 |

CAREER HIGHS

At Bats: 8, vs. Florida State, 4/24/2015

Runs: 4, vs. NYIT, 5/8/2015

Hits: 4, twice (last vs. NYIT, 5/8/2015)

RBI: 6, at NC State, 3/30/2014

Walks: 3, five times (last at Wake Forest, 3/20/2015)

itting Streak: 15 games (2015)

44 • PETER CROCITTO

1B/3B

- 6-0 205 SO Palm City, FL South Fork • Will see increased role in 2016 after hitting .389 in 2015
 - Swung bat well in fall and spring, impressed in practices
- Started Alumni Game at DH; saw action in 14 games in 2015
- · Four-year letterman at South Fork; named team MVP in final year

CAREER STATISTICS

| YEAR | AVG | GP-GS | AB | R | Н | 2B | 3B | HR | RBI | SB-A | |
|-------|--------|-------|----|---|---|----|----|----|-----|------|--|
| 2016 | .250 | 2-2 | 8 | 0 | 2 | 0 | 0 | 0 | 0 | 0-0 | |
| 2015 | .389 | 14-0 | 18 | 4 | 7 | 4 | 0 | 0 | 4 | 0-0 | |
| CAREE | R .345 | 16-2 | 26 | 4 | 9 | 4 | 0 | 0 | 4 | 0-0 | |

CAREER HIGHS

At Bats: 4, vs. Rutgers, 2/19/2016

Runs: 1. three times (last vs. Florida State, 4/25/2015)

Hits: 2, vs. Rutgers, 2/19/2016

RBI: 1, four times (last at Pittsburgh, 5/2/2015)

Hitting Streak: 3 games

40 • JOE GOMEZ

- 6-0 190 JR Wellington, FL Indian River State
- Made Miami debut in Sunday G3 vs. Rutgers late replacement
- Played two seasons at Indian River State before moving to Miami
- Will serve as primary backup catcher to Zack Collins in 2016
- Helped lead team to back-to-back district title at King's Academy
- Described by coaches as "grinder" who toughs out at hats

10 ● ROMY GONZALEZ

3B

C

6-2 • 200 • FR • Miami, FL • American Senior

- · Has opened career on four-game hitting streak in four starts
- Had one hit in each game vs. Rutgers, including two doubles
- Only freshman in Opening Day lineup starter at third base Heralded recruit w/RH power - Miami Herald All-Dade (2013-15)
- Checked in at No. 44 in D1Baseball's college freshman rankings
- Batted .420 with four HRs and 36 RBI senior season at American
- Full name is Roman, goes by "Romy"; played 2 seasons of HS FB

CAREER STATISTICS

| YEAR | AVG | GP-GS | AB | R | Н | 2B | 3B | HR | RBI | SB-A |
|------|------|-------|----|---|---|----|----|----|-----|------|
| 2016 | .267 | 4-4 | 15 | 2 | 4 | 3 | 0 | 0 | 0 | 0-0 |

24 • JACOB HEYWARD

OF

- 6-3 210 JR McDonough, GA Eagle's Landing Christian · Had one hit in Opening Weekend vs. Rutgers but had four walks
- Had breakout season in second year, emerging as starting LF
- Was 3rd with .327 average started 17 straight in LF to end year
- Coaches think his toolset stacks up against nation's best
- Ranked No. 65 Draft-eligible college prospect by D1Baseball.com
- 2015 CWS All-Tourney pick; hero w/walkoff hit & HR vs. Arkansas
- Had 5 hits in 3 games in Omaha, including two multi-hit games Older brother is new Chicago Cubs outfielder Jason Heyward

CAREER STATISTICS

| YEAR | AVG | GP-GS | AB | R | Н | 2B | 3B | HR | RBI | SB-A |
|--------|--------|-------|-----|----|----|----|----|----|-----|------|
| 2016 | .125 | 3-3 | 8 | 3 | 1 | 0 | 0 | 0 | 1 | 0-0 |
| 2015 | .327 | 56-22 | 110 | 37 | 36 | 4 | 0 | 4 | 24 | 7-9 |
| 2014 | .205 | 24-11 | 44 | 8 | 9 | 2 | 0 | 0 | 4 | 0-1 |
| | | | | | | | | | | |
| CAREER | R .284 | 83-36 | 162 | 48 | 46 | 6 | 0 | 4 | 29 | 7-10 |

CAREER HIGHS

At Bats: 5, three times (last vs. Columbia, 6/1/2015) Runs: 3, three times (last vs. Georgia Tech, 5/16/2015) Hits: 3, three times (last vs. Arkansas, 6/15/2015) **RBI:** 6, vs. Georgia Tech, 5/16/2015 Walks: 2, three times (last vs. Georgia Tech, 5/15/2015) Steals: 2 vs. VCU, 6/6/2015

51 ● BRANDON LOPEZ

Hitting Streak: 8 games (2015)

- 6-3 210 JR McDonough, GA Eagle's Landing Christian
- Had big season for Miami in CWS run in 2015, hitting .303 Has started 161 games at SS since freshman season in 2013
- Ranked No. 37 shortstop nationwide by D1Baseball.com
- Finished 3-for-3 at the plate in CWS debut against Florida in 2015 Known for highlight-reel plays in infield and powerful arm at SS
- Will start 2016 season on bench due to suspension

LOPEZ CAREER STATISTICS

| YEAR | AVG | GP-GS | AB | R | Н | 2B | 3B | HR | RBI | SB-A |
|------|------|-------|-----|----|----|----|----|----|-----|------|
| 2015 | .303 | 49-47 | 165 | 29 | 50 | 9 | 2 | 0 | 23 | 1-2 |
| 2014 | .233 | 56-56 | 189 | 23 | 44 | 6 | 1 | 0 | 29 | 6-11 |
| 2013 | 243 | 59.58 | 181 | 17 | 44 | 1 | n | 1 | 15 | 5.7 |

CAREER .258 164-161 545 69 138 16 3 1 67 12-19

CAREER HIGHS

At Bats: 7, vs. North Carolina, 5/16/2014 Runs: 2, eight times (last at Pittsburgh, 5/3/2015) Hits: 3, four times (last vs. Florida, 6/13/2015) RBI: 4. twice (last vs. Boston College, 3/7/2014) Walks: 3, twice (last at Clemson, 4/27/2014)

Steals: 2, at Clemson, 4/27/2014 Hitting Streak: 7 games (2013)

41 • ALEX MACDONAGH

6-0 • 177 • FR • Milton, MA • Milton Academy

- · Two-year letterwinner in baseball at Milton Academy
 - Joined team in spring as walk-on will add to catcher depth
- Intends to major in biochemistry

16 • EDGAR MICHELANGELI

INF

 \mathbf{C}

- 6-1 210 R-JR Miami, FL Florida Christian
- Started all three games vs. Rutgers (2 DH, 1 2B) hit .182 (2-11)
- Saw action in 36 games in 2015; could start 2016 at second
- Can play both third base and second base will be factor in INF • Hit .231 with four doubles and six RBI in 65 at bats in 2015
- Saw action in two postseason games, including CWS debut vs. UF · Sat out 2013 season due to NCAA transfer rules (Miami-Dade Coll)

| CARE | EK S I <i>i</i> | 411511U | S | | | | | | | |
|-------|-----------------|---------|-----|----|----|----|----|----|-----|------|
| YEAR | AVG | GP-GS | AB | R | Н | 2B | 3B | HR | RBI | SB-A |
| 2016 | .182 | 3-3 | 11 | 1 | 2 | 0 | 0 | 0 | 0 | 0-0 |
| 2015 | .231 | 36-10 | 65 | 10 | 15 | 4 | 0 | 0 | 6 | 1-1 |
| 2014 | .196 | 18-10 | 46 | 4 | 9 | 3 | 0 | 0 | 9 | 0-1 |
| | | | | | | | | | | |
| CAREE | R .213 | 57-23 | 122 | 15 | 26 | 7 | 0 | 0 | 15 | 1-2 |

CAREER HIGHS

At Bats: 5, at FGCU, 3/10/2015 Runs: 2, twice (last vs. NYIT, 5/10/2015) Hits: 2, vs. FAU, 2/17/2015 RBI: 2, twice (last vs. Rutgers, 2/14/2015) Walks: 2, vs. Wright State, 2/26/2015 Hitting Streak: 4 games (2015)

4 • JOHNNY RUIZ

3B

3-5

- 5-11 195 JR Coral Gables, FL Westminster Chr.
- . Went 1-for-4 with two RBI, one BB last time out vs. St. Thomas
- Early team leader in batting average (.538), hits (7) and RBI (7) • Led UM with .667 AVG vs. Rutgers, including 4 hits in Sunday G3
- Will start in infield after serving as top bat off bench in 2015
- Hit .315 sophomore year in 21 starts had 19 RBI and 16 runs
- Started at SS on Opening Day, has seen most time at second Named 2013 4A-2A Player of the Year by Miami Herald
- Hit .564 with five home runs and 40 RBI during senior season Selected first-team All-Dade as junior by Miami Herald

| CAREE | :R ST/ | ATISTIC | S | | | | | | | |
|--------|--------|---------|-----|----|----|----|----|----|-----|------|
| YEAR | AVG | GP-GS | AB | R | Н | 2B | 3B | HR | RBI | SB-A |
| 2016 | .538 | 4-4 | 13 | 2 | 7 | 1 | 0 | 0 | 7 | 1-1 |
| 2015 | .315 | 47-21 | 108 | 16 | 34 | 3 | 1 | 0 | 19 | 0-0 |
| 2014 | .229 | 45-38 | 131 | 22 | 30 | 7 | 0 | 0 | 11 | 2-4 |
| CAREEI | R .282 | 96-63 | 252 | 40 | 71 | 11 | 1 | 0 | 37 | 3-5 |

CAREER HIGHS

SS

At Bats: 5. vs. Rutgers, 2/15/2015 Runs: 2, five times (last vs. Duke, 5/10/2014) Hits: 4, vs. Rutgers, 2/21/2016

RBI: 3, vs. Rutgers, 2/13/2015 Walks: 2, eight times (last vs. Duke, 4/5/2015) Steals: 1 twice (last at Virginia Tech, 4/6/2014) Hitting Streak: 6 games (2014)








U

STARTING PITCHER PROFILES



Senior (2016)...

Made first career start on Opening Day and struck out four batters over five innings to earn a victory over Rutgers (Feb. 19).

Junior (2015)...

Stepped up in first season as starting pitcher, tossed at least 6.0 innings in every regular season start but one and earned second-team All-ACC recognition... Second among all pitchers with seven wins and first with 103.0 innings...2.88 ERA was lowest among weekend starters...Tossed first completegame, one-hit shutout by Miami pitcher since J.D. Cockroft in 2003 in final regular season start vs. Georgia Tech...Had best control of any starter...Moved up to Friday night role after Florida series, beginning vs Wright State (Feb. 20).

Sophomore (2014)...

Served as one of team's most reliable relievers, finishing with 31 appearances totaling 49.2 innings...Recorded 2.54 ERA – third-lowest among bullpen regulars...Struck out 36 batters compared to just 11 walks...19 of 31 appearances were of more than one inning...Made six postseason appearances: three in ACC Championship (May 21-24), and three in Coral Gables Regional (May 31-June 2).

Freshman (2013)...

Saw action in 19 games including three starts...Totaled 40.1 innings, fifth-most of any pitcher on staff...Ended season with 4-0 record and 3.12 ERA...Opened season as midweek starter before shifting to bullpen.

CAREER HIGHS

Innings: 9.0, vs. Georgia Tech, 5/14/2015 Hits Allowed: 11, vs. Louisville, 3/7/2015 Runs Allowed: 7, twice (last vs. Louisville, 3/7/2015) Earned Runs Allowed: 5, vs. Louisville, 3/7/2015 Strikeouts: 7, twice (last vs. Georgia Tech, 5/14/2015) Walks: 5, vs. FAU, 2/20/2013

CAREER STATISTICS

| YEAR | ERA | W-L | APP | IP | Н | R | ER | BB | SO | B/AVG |
|--------|------|------|-----|-------|-----|----|----|----|-----|-------|
| 2016 | 1.80 | 1-0 | 1 | 5.0 | 4 | 1 | 1 | 1 | 4 | .235 |
| 2015 | 2.88 | 7-2 | 17 | 103.0 | 90 | 50 | 33 | 24 | 62 | .234 |
| 2014 | 2.54 | 4-0 | 31 | 49.2 | 38 | 14 | 14 | 11 | 36 | .221 |
| 2013 | 3.12 | 4-0 | 19 | 40.1 | 35 | 18 | 14 | 14 | 30 | .230 |
| | | | | | | | | | | |
| CAREER | 2.81 | 16-2 | 68 | 198.0 | 167 | 83 | 62 | 50 | 132 | |



Sophomore (2016)...

Dazzled in first career start at Miami, striking out seven batters over six shutout innings to earn a win over Rutgers (Feb. 19).

True Freshman (2015)...

Served as team's top lefthanded reliever in first season and turned in dominant campaign...Recognized with Louisville Slugger Freshman All-America honors from *Collegiate Baseball Newspaper*...Recorded 1.94 ERA in team-leading 37 appearances (lowest among qualifying relievers), totaling 53 strikeouts in 41.2 innings...Held opponents to paltry .182 batting average and finished with 3-2 record...53 strikeouts were most among all relievers and fifth-most on staff... Made two relief appearances in team's series at Florida (Feb. 20-22) with three strikeouts...Had four strikeouts in 2.0 clean innings of relief at North Carolina (March 28)...Totaled four strikeouts in ACC Baseball Championship outing vs. Notre Dame (May 23), where he pitched 2.1 innings...Tossed 2.0 innings in back-to-back NCAA Coral Gables Super Regional games vs. VCU (June 5-6) and combined to strike out five batters...Saw action in all three games of team's run at College World Series, tossing 3.2 combined innings with three combined strikeouts.

High School/Prep...

Selected by Cincinnati Reds in 40th Round of 2014 MLB First-Year Player Draft...Ranked No. 240 national high school prospect by Perfect Game...Helped lead Mater to 2014 state championship...Finished pitching career with 25-4 record and 237 strikeouts...Hit seven home runs with 143 RBI over four seasons, including three home runs and 41 RBI in final year...

CAREER HIGHS

Innings: 6.0, vs. Rutgers, 2/20/2016

Hits Allowed: 3, twice (last vs. Rutgers, 2/20/2016)

Runs Allowed: 2, three times (last vs. Virginia, 5/20/2015)

Earned Runs Allowed: 2, twice (last vs. Virginia, 5/20/2015)

Strikeouts: 6, vs. Rutgers, 2/20/2016

Walks: 2, four times (last vs. Notre Dame, 5/23/2015)

CARFER STATISTICS

| CAREER | SIAIIS | 1163 | | | | | | | | |
|--------|--------|------|-----|------|----|----|----|----|----|-------|
| YEAR | ERA | W-L | APP | IP | Н | R | ER | BB | SO | B/AVG |
| 2016 | 0.00 | 1-0 | 1 | 6.0 | 3 | 0 | 0 | 0 | 7 | .158 |
| 2015 | 1.94 | 3-2 | 37 | 41.2 | 26 | 13 | 9 | 19 | 53 | .182 |
| CAREER | 1.70 | 4-2 | 38 | 47.2 | 29 | 13 | 9 | 19 | 60 | |







STARTING PITCHER PROFILES



Junior (2016)...

Made first start as member of weekend rotation against Rutgers (Feb. 21) and tossed seven shutout innings...Struck out four batters with one walk.

Sophomore (2015)...

Served as one of team's top pitchers in second season, ending year as No. 4 starter and primary left-handed long reliever...Made 23 appearances with 11 starts...Recorded 3.69 ERA and led all pitchers with 80 strikeouts...83.0 innings were third-most among all pitchers...Walked 17 batters...Tied for second on team with seven wins (7-1)...Tossed 7.2 innings with one earned run and nine strikeouts vs. Barry to pick up first win of his season (Feb. 25)...Struck out career-best 11 batters in 7.0 scoreless innings against Stetson (March 11)... Earned sixth win of season with 1.2 innings of relief at Pittsburgh (May 3)... Helped clinch NCAA Coral Gables Regional with 6.0 innings in finale vs. Columbia (June 1)... Made three relief appearances in College World Series (June 13-17), including 2.0 innings in CWS finale vs. Florida (June 17).

Freshman (2014)...

Saw action in 11 games, including three starts...Finished with 18 strikeouts... Recorded career-first start against Villanova (March 5), allowing two runs while striking out career-high eight...Struck out 11 batters in three starts.

High School/Prep...

Earned first-team All-Dade recognition from *Miami Herald* for final two seasons at Westwood Christian...Recorded 5-2 record with 1.85 ERA as senior, guiding WC to first state championship history...Program's all-time record in strikeouts.

CAREER HIGHS

Innings: 7.2, vs. Barry, 2/25/2015 Hits Allowed: 11, vs. FGCU, 3/25/2015 Runs Allowed: 7, vs. FGCU, 3/25/2015 Earned Runs Allowed: 5, vs. FGCU, 3/25/2015 Strikeouts: 11, vs. Stetson, 3/11/2015 Walks: 2, three times

CAREER STATISTICS

| 07111==11 1 | | | | | | | | | | |
|----------------------|------|-----|-----|-------|-----|----|----|----|-----|-------|
| YEAR | ERA | W-L | APP | IP | Н | R | ER | BB | SO | B/AVG |
| 2016 | 0.00 | 1-0 | 1 | 7.0 | 2 | 0 | 0 | 1 | 4 | .087 |
| 2015 | 3.69 | 7-1 | 23 | 83.0 | 88 | 37 | 34 | 17 | 80 | .275 |
| 2016 2015 2014 | 6.30 | 0-1 | 11 | 20.0 | 22 | 16 | 14 | 10 | 18 | .282 |
| CAREER | | | | | | | | | | |
| CAREER | 3.93 | 8-2 | 35 | 110.0 | 112 | 53 | 48 | 28 | 102 | |











2016 Miami Hurricanes Baseball Overall Statistics for Miami (FL) (as of Feb 24, 2016) (All games Sorted by Batting avg)



Record: 4-0 Home: 4-0 Away: 0-0 ACC: 0-0


| Player | avg | gp-gs | ab | r | h | 2b | 3b | hr | rbi | tb | slg% | bb | hp | so g | gdp | ob% | sf | sh | sb-att | ро | а | e fld% |
|--------------------|------|-------|-----|----|----|----|----|----|-----|----|------|----|----|------|-----|------|----|----|--------|-----|----|---------|
| Johnny Ruiz | .538 | 4-4 | 13 | 2 | 7 | 1 | 0 | 0 | 7 | 8 | .615 | 3 | 0 | 1 | 0 | .556 | 2 | 0 | 1-1 | 9 | 8 | 0 1.000 |
| Zack Collins | .400 | 4-4 | 10 | 3 | 4 | 0 | 0 | 0 | 1 | 4 | .400 | 8 | 1 | 3 | 1 | .684 | 0 | 0 | 0-0 | 23 | 2 | 1 .962 |
| Willie Abreu | .385 | 4-4 | 13 | 3 | 5 | 1 | 0 | 1 | 4 | 9 | .692 | 3 | 0 | 4 | 0 | .500 | 0 | 2 | 0-0 | 10 | 0 | 0 1.000 |
| Christopher Barr | .375 | 4-4 | 16 | 3 | 6 | 0 | 1 | 0 | 3 | 8 | .500 | 1 | 1 | 3 | 0 | .421 | 1 | 1 | 1-1 | 36 | 4 | 0 1.000 |
| Carl Chester | .267 | 4-4 | 15 | 3 | 4 | 1 | 0 | 0 | 2 | 5 | .333 | 2 | 2 | 3 | 0 | .421 | 0 | 1 | 0-0 | 13 | 0 | 0 1.000 |
| Romy Gonzalez | .267 | 4-4 | 15 | 2 | 4 | 3 | 0 | 0 | 0 | 7 | .467 | 2 | 0 | 4 | 0 | .353 | 0 | 0 | 0-0 | 1 | 7 | 1 .889 |
| Edgar Michelangeli | .182 | 3-3 | 11 | 1 | 2 | 0 | 0 | 0 | 0 | 2 | .182 | 0 | 0 | 4 | 2 | .182 | 0 | 1 | 0-0 | 1 | 5 | 0 1.000 |
| Jacob Heyward | .143 | 4-4 | 14 | 4 | 2 | 0 | 0 | 0 | 1 | 2 | .143 | 5 | 0 | 5 | 0 | .368 | 0 | 0 | 0-0 | 8 | 0 | 1 .889 |
| Randy Batista | .100 | 3-3 | 10 | 0 | 1 | 0 | 0 | 0 | 0 | 1 | .100 | 1 | 1 | 2 | 1 | .250 | 0 | 1 | 0-1 | 5 | 9 | 0 1.000 |
| | | | | | | | | | | | | | | | | | | | | | | |
| Peter Crocitto | .250 | 2-2 | 8 | 0 | 2 | 0 | 0 | 0 | 0 | 2 | .250 | 1 | 1 | 2 | 0 | .400 | 0 | 0 | 0-0 | 0 | 0 | 0 .000 |
| Joe Gomez | .000 | 1-0 | 1 | 0 | 0 | 0 | 0 | 0 | 0 | 0 | .000 | 0 | 0 | 1 | 0 | .000 | 0 | 0 | 0-0 | 3 | 0 | 0 1.000 |
| Barry Buchowski | .000 | 1-0 | 0 | 0 | 0 | 0 | 0 | 0 | 0 | 0 | .000 | 0 | 0 | 0 | 0 | .000 | 0 | 0 | 0-0 | 0 | 0 | 0 .000 |
| Ryan Alvarez | .000 | 1-0 | 0 | 0 | 0 | 0 | 0 | 0 | 0 | 0 | .000 | 0 | 0 | 0 | 0 | .000 | 0 | 0 | 0-0 | 0 | 0 | 0 .000 |
| Totals | .294 | 4 | 126 | 21 | 37 | 6 | 1 | 1 | 18 | 48 | .381 | 26 | 6 | 32 | 4 | .429 | 3 | 6 | 2-3 | 111 | 47 | 3 .981 |
| Opponents | .176 | 4 | 125 | 8 | 22 | 3 | 0 | 3 | 7 | 34 | .272 | 9 | 3 | 27 | 3 | .248 | 0 | 2 | 1-2 | 101 | 34 | 7 .951 |

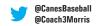
LOB - Team (45), Opp (20). DPs turned - Team (3), Opp (4).

(All games Sorted by Earned run avg)

| Player | era | w-l | app gs | cg | sho | sv | ip | h | r | er | bb | so | 2b | 3b | hr | b/avg | wp | hp | bk s | fa s | sha_ |
|--------------------|------|-----|--------|----|-----|----|------|----|----|----|----|----|----|----|----|-------|----|----|------|------|------|
| Danny Garcia | 0.00 | 1-0 | 1 1 | 0 | 0/0 | 0 | 7.0 | 2 | 0 | 0 | 1 | 4 | 0 | 0 | 0 | .087 | 0 | 0 | 0 | 0 | 0 |
| Michael Mediavilla | 0.00 | 1-0 | 1 1 | 0 | 0/1 | 0 | 6.0 | 3 | 0 | 0 | 0 | 7 | 0 | 0 | 0 | .158 | 0 | 1 | 0 | 0 | 0 |
| Frankie Bartow | 0.00 | 1-0 | 3 0 | 0 | 0/1 | 0 | 5.0 | 2 | 0 | 0 | 1 | 1 | 1 | 0 | 0 | .133 | 0 | 0 | 0 | 0 | 1 |
| Thomas Woodrey | 1.80 | 1-0 | 1 1 | 0 | 0/0 | 0 | 5.0 | 4 | 1 | 1 | 1 | 4 | 1 | 0 | 1 | .235 | 0 | 1 | 0 | 0 | 1 |
| Jesse Lepore | 4.50 | 0-0 | 1 1 | 0 | 0/0 | 0 | 4.0 | 6 | 2 | 2 | 1 | 1 | 1 | 0 | 1 | .375 | 0 | 0 | 0 | 0 | 0 |
| Andrew Cabezas | 7.71 | 0-0 | 2 0 | 0 | 0/0 | 0 | 4.2 | 4 | 4 | 4 | 2 | 2 | 0 | 0 | 1 | .235 | 0 | 1 | 0 | 0 | 0 |
| | | | | | | | | | | | | | | | | | | | | | |
| Cooper Hammond | 0.00 | 0-0 | 3 0 | 0 | 0/1 | 0 | 2.1 | 0 | 0 | 0 | 0 | 2 | 0 | 0 | 0 | .000 | 0 | 0 | 0 | 0 | 0 |
| Bryan Garcia | 0.00 | 0-0 | 2 0 | 0 | 0/1 | 2 | 2.0 | 0 | 0 | 0 | 1 | 3 | 0 | 0 | 0 | .000 | 0 | 0 | 0 | 0 | 0 |
| Keven Pimentel | 9.00 | 0-0 | 1 0 | 0 | 0/0 | 0 | 1.0 | 1 | 1 | 1 | 2 | 3 | 0 | 0 | 0 | .250 | 1 | 0 | 0 | 0 | 0 |
| Totals | 1.95 | 4-0 | 4 4 | 0 | 1/1 | 2 | 37.0 | 22 | 8 | 8 | 9 | 27 | 3 | 0 | 3 | .176 | 1 | 3 | 0 | 0 | 2 |
| Opponents | 3.21 | 0-4 | 4 4 | 0 | 0/0 | 0 | 33.2 | 37 | 21 | 12 | 26 | 32 | 6 | 1 | 1 | .294 | 2 | 6 | 1 | 3 | 6 |

Pickoffs - Team (3), Mediavilla 1, Woodrey, T. 1, Lepore, J. 1.









2016 Miami Hurricanes Baseball Overall Statistics for Miami (FL) (as of Feb 24, 2016) (All games Sorted by Fielding pct)



| Player | c | ро | а | е | fld% | dp | sba | csb | sba% | pb | ci |
|--------------------|-----|-----|----|---|-------|----|-----|-----|-------|----|----|
| Christopher Barr | 40 | 36 | 4 | 0 | 1.000 | 3 | 0 | 0 | | 0 | 0 |
| Johnny Ruiz | 17 | 9 | 8 | 0 | 1.000 | 3 | 0 | 0 | | 0 | 0 |
| Randy Batista | 14 | 5 | 9 | 0 | 1.000 | 1 | 0 | 0 | | 0 | 0 |
| Carl Chester | 13 | 13 | 0 | 0 | 1.000 | 0 | 0 | 0 | | 0 | 0 |
| Willie Abreu | 10 | 10 | 0 | 0 | 1.000 | 0 | 0 | 0 | | 0 | 0 |
| Edgar Michelangeli | 6 | 1 | 5 | 0 | 1.000 | 1 | 0 | 0 | | 0 | 0 |
| Frankie Bartow | 4 | 1 | 3 | 0 | 1.000 | 0 | 0 | 0 | | 0 | 0 |
| Joe Gomez | 3 | 3 | 0 | 0 | 1.000 | 0 | 0 | 0 | | 0 | 0 |
| Michael Mediavilla | 2 | 0 | 2 | 0 | 1.000 | 0 | 1 | 0 | 1.000 | 0 | 0 |
| Thomas Woodrey | 2 | 0 | 2 | 0 | 1.000 | 0 | 0 | 1 | .000 | 0 | 0 |
| Jesse Lepore | 2 | 0 | 2 | 0 | 1.000 | 1 | 0 | 0 | | 0 | 0 |
| Andrew Cabezas | 2 | 1 | 1 | 0 | 1.000 | 0 | 0 | 0 | | 0 | 0 |
| Danny Garcia | 1 | 0 | 1 | 0 | 1.000 | 0 | 0 | 0 | | 0 | 0 |
| Cooper Hammond | 1 | 0 | 1 | 0 | 1.000 | 0 | 0 | 0 | | 0 | 0 |
| Zack Collins | 26 | 23 | 2 | 1 | .962 | 0 | 1 | 0 | 1.000 | 0 | 0 |
| Romy Gonzalez | 9 | 1 | 7 | 1 | .889 | 0 | 0 | 0 | | 0 | 0 |
| Jacob Heyward | 9 | 8 | 0 | 1 | .889 | 0 | 0 | 0 | | 0 | 0 |
| Peter Crocitto | 0 | 0 | 0 | 0 | .000 | 0 | 0 | 0 | | 0 | 0 |
| Ryan Alvarez | 0 | 0 | 0 | 0 | .000 | 0 | 0 | 0 | | 0 | 0 |
| Barry Buchowski | 0 | 0 | 0 | 0 | .000 | 0 | 0 | 0 | | 0 | 0 |
| Keven Pimentel | 0 | 0 | 0 | 0 | .000 | 0 | 0 | 0 | | 0 | 0 |
| Bryan Garcia | 0 | 0 | 0 | 0 | .000 | 0 | 0 | 0 | | 0 | 0 |
| Totals | 161 | 111 | 47 | 3 | .981 | 3 | 1 | 1 | .500 | 0 | 0 |
| Opponents | 142 | 101 | 34 | 7 | .951 | 4 | 2 | 1 | .667 | 0 | 0 |

Hitting minimums - 3 Games 3 AB Pitching minimums - 1 Games 1.0 IP/Game







2016 Miami Hurricanes Baseball Games Summary for Miami (FL) (as of Feb 25, 2016) (All games)



| Score by Miami (F Opponen | L) | ngs | 1 5 0 | | 2 0 0 | 3 1 3 | 4 2 0 | 5 2 0 | 6 2 1 | 7 1 0 | 8 6 3 | 9 1 1 | EX 1 0 | Т | otal 21 8 |
|---------------------------------|-------------------------|--|---|---|--------------------|--|--------------------|--------------------|--------------------|--------------------|------------------------|---------------------------------|---|----------------------------------|---|
| | | Co Non-Co Hon Awa Ne Da Nig vs Le | when Over onferen onferen ne gam ay gam eutral si ay gam ht gam eft start | all ce ce es es te es es | | 4-0 0-0 4-0 4-0 0-0 0-0 1-0 3-0 | | | | | After | t · 7 le t · 8 le t | railir tie eadir railir tie | ig ed ig ig ed ig | 4-0 0-0 0-0 4-0 0-0 0-0 3-0 1-0 0-0 |
| | | 1-Ri 2-Ri 5+Ri Extr | ht start in gam in gam in gam a innin | es es es gs | | 3-0 1-0 1-0 1-0 | | | | | . 2+ l | hon nom | ne ru e rur | ın 1S | 3-0 1-0 0-0 |
| | S | Scoring | Shutou 0-2 ru 3-5 ru | ns | | 1-0 1-0 1-0 | | | Opp | | nt 0 l 1 | hon | | ın | 2-0 1-0 1-0 |
| | 0 | | 6-9 ru 10+ ru | ns ns | | 2-0 0-0 | | | | | | 1 | erro erro | or | 2-0 1-0 1-0 |
| | Ор | | 0-2 ru 3-5 ru 6-9 ru 10+ ru | ns ns | | 3-0 0-0 1-0 0-0 | | | 1 | | . mac | 1 | . erro | or | 0-0 1-0 3-0 |
| | Op | op. scoi Sc | Ist inning Ted in 1 Cores fir Cores fir | st | | 3-0 0-0 4-0 0-0 | | | C | O Out- | ut-hit hit by Hi | opp | onei onei e tie | nţ | 4-0 0-0 0-0 |
| Record v Runs W-L | when 0 0-0 | team s 1 0-0 | scores 2 1-0 | | 3 -0 | 4 1-0 |) | 5 0-0 | 6 0-0 | | 7 1-0 | | 3 -0 | 9 0-0 | 10+ 0-0 |
| Record v Runs W-L | when 0 1-0 | 1 | ent sc 2 0-0 | | 3 | 4 0-0 |) | 5 0-0 | 6 1-0 | | 7 0-0 | | 3 -0 | 9 0-0 | 10+ 0-0 |
| Record v Inn. W-L | when 1 3-0 | leadin 2 3-0 | g afte i 3 2-0 | 4 | 4 -0 | 5 4-0 |) | 6 4-0 | 7 4-0 | | 8 3-0 | | | | |
| Record v Inn. W-L | when 1 0-0 | trailin 2 0-0 | g after 3 0-0 | 4 | 4 -0 | 5 0-0 | | 6 0-0 | 7 0-0 | | 8 1-0 | | | | |
| Record v Inn. W-L | when 1 1-0 | tied at 2 1-0 | fter: 3 2-0 | | 4 -0 | 5 0-0 |) | 6 0-0 | 7 0-0 | | 8 0-0 | | | | |









2015 Miami Hurricanes Baseball Overall Statistics for Miami (FL) (as of Jun 18, 2015) (All games Sorted by Batting avg)



Record: 50-17 Home: 36-5 Away: 11-9 Neutral: 3-3 ACC: 23-8


| Player | avg | gp-gs | ab | r | h | 2b | 3b | hr | rbi | tb | slg% | bb | hp | so | gdp | ob% | sf | sh | sb-att | ро | а | е | fld% |
|--------------------|------|-------|------|-----|-----|-----|----|----|-----|------|------|-----|----|-----|-----|------|----|----|--------|------|-----|-----|-------|
| George Iskenderian | .364 | 67-67 | 250 | 71 | 91 | 15 | 2 | 3 | 55 | 119 | .476 | 40 | 7 | 41 | 4 | .458 | 4 | 4 | 23-25 | 113 | 167 | 18 | .940 |
| David Thompson | .328 | 67-67 | 253 | 59 | 83 | 18 | 2 | 19 | 90 | 162 | .640 | 43 | 9 | 29 | 9 | .434 | 6 | 3 | 1-4 | 128 | 111 | 13 | .948 |
| Jacob Heyward | .327 | 56-22 | 110 | 37 | 36 | 4 | 0 | 4 | 24 | 52 | .473 | 20 | 3 | 32 | 1 | .440 | 1 | 2 | 7-9 | 49 | 3 | 1 | .981 |
| Garrett Kennedy | .320 | 64-59 | 222 | 53 | 71 | 11 | 1 | 7 | 51 | 105 | .473 | 39 | 8 | 28 | 5 | .435 | 2 | 4 | 1-1 | 254 | 28 | 2 | .993 |
| Christopher Barr | .306 | 61-58 | 206 | 44 | 63 | 7 | 5 | 1 | 32 | 83 | .403 | 25 | 8 | 43 | 4 | .397 | 3 | 16 | 14-14 | 500 | 27 | 4 | .992 |
| Brandon Lopez | .303 | 49-47 | 165 | 29 | 50 | 9 | 2 | 0 | 23 | 63 | .382 | 29 | 4 | 26 | 1 | .417 | 1 | 5 | 1-2 | 54 | 138 | 11 | .946 |
| Zack Collins | .302 | 66-66 | 242 | 61 | 73 | 14 | 5 | 15 | 70 | 142 | .587 | 57 | 8 | 64 | 4 | .445 | 3 | 0 | 7-8 | 255 | 31 | 2 | .993 |
| Willie Abreu | .288 | 66-66 | 229 | 44 | 66 | 10 | 1 | 6 | 47 | 96 | .419 | 27 | 8 | 41 | 5 | .381 | 1 | 5 | 4-4 | 111 | 8 | 0 | 1.000 |
| Ricky Eusebio | .286 | 67-67 | 231 | 70 | 66 | 15 | 2 | 2 | 29 | 91 | .394 | 52 | 21 | 40 | 3 | .454 | 2 | 7 | 19-27 | 152 | 1 | 0 | 1.000 |
| Carl Chester | .267 | 64-47 | 191 | 37 | 51 | 10 | 1 | 5 | 25 | 78 | .408 | 18 | 9 | 45 | 3 | .355 | 2 | 6 | 11-14 | 72 | 4 | 5 | .938 |
| | | | | | | | | | | | | | | | | | | | | | | | |
| Peter Crocitto | .389 | 14-0 | 18 | 4 | 7 | 4 | 0 | 0 | 4 | 11 | .611 | 1 | 0 | 4 | 0 | .421 | 0 | 0 | 0-0 | 14 | 1 | 0 | 1.000 |
| Sebastian Diaz | .364 | 7-3 | 11 | 3 | 4 | 0 | 0 | 0 | 3 | 4 | .364 | 1 | 0 | 6 | 0 | .385 | 1 | 0 | 1-1 | 7 | 5 | 3 | .800 |
| Johnny Ruiz | .315 | 47-21 | 108 | 16 | 34 | 3 | 1 | 0 | 19 | 39 | .361 | 8 | 0 | 21 | 1 | .356 | 2 | 3 | 0-0 | 50 | 79 | 3 | .977 |
| Malik Rosier | .294 | 14-0 | 17 | 3 | 5 | 0 | 0 | 1 | 3 | 8 | .471 | 1 | 1 | 4 | 1 | .368 | 0 | 0 | 0-0 | 4 | 0 | 1 | .800 |
| Justin Smith | .237 | 24-3 | 38 | 6 | 9 | 1 | 0 | 0 | 1 | 10 | .263 | 5 | 3 | 14 | 0 | .370 | 0 | 0 | 0-0 | 8 | 0 | 0 | 1.000 |
| Edgar Michelangeli | .231 | 36-10 | 65 | 10 | 15 | 4 | 0 | 0 | 6 | 19 | .292 | 11 | 0 | 17 | 2 | .338 | 1 | 2 | 1-1 | 28 | 28 | 3 | .949 |
| Totals | .307 | 67 | 2356 | 547 | 724 | 125 | 22 | 63 | 482 | 1082 | .459 | 377 | 89 | 455 | 43 | .417 | 29 | 57 | 90-110 | 1824 | 726 | 76 | .971 |
| Opponents | .238 | 67 | 2255 | 264 | 537 | 85 | 10 | 30 | 227 | 732 | .325 | 210 | 48 | 517 | 44 | .314 | 16 | 42 | 38-62 | 1750 | 640 | 109 | .956 |

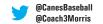
LOB - Team (614), Opp (483). DPs turned - Team (52), Opp (53). CI - Team (0), Opp (3).

(All games Sorted by Earned run avg)

| | I | | | | | - 1 | | _ | | | | - 1 | | | _ | 1 | | _ | | _ | _ |
|--------------------|------|-------|--------|----|-----|-----|-------|-----|-----|-----|-----|-----|-----|-----------|----|-------|----|----|------|-------|------------|
| Player | era | w-l | app gs | cg | sho | sv | ip | h | r | er | bb | so | 2b | <u>3b</u> | hr | b/avg | wp | hp | bk s | sfa : | <u>sha</u> |
| Thomas Woodrey | 2.88 | 7-2 | 17 17 | 1 | 1/1 | 0 | 103.0 | 90 | 50 | 33 | 24 | 62 | 15 | 5 | 11 | .234 | 0 | 9 | 2 | 3 | 9 |
| Andrew Suarez | 3.48 | 9-2 | 16 15 | 0 | 0/2 | 0 | 85.1 | 87 | 44 | 33 | 22 | 78 | 11 | 0 | 4 | .264 | 2 | 4 | 1 | 2 | 5 |
| Danny Garcia | 3.69 | 7-1 | 23 11 | 0 | 0/2 | 0 | 83.0 | 88 | 37 | 34 | 17 | 80 | 11 | 2 | 6 | .275 | 4 | 6 | 0 | 1 | 3 |
| Enrique Sosa | 4.35 | 7-5 | 17 17 | 0 | 0/2 | 0 | 80.2 | 79 | 43 | 39 | 31 | 71 | 11 | 1 | 7 | .256 | 8 | 8 | 0 | 4 | 3 |
| | | | | | | | | | | | | | | | | | | | | | |
| Andy Honiotes | 0.00 | 0-0 | 7 0 | 0 | 0/1 | 0 | 8.1 | 4 | 0 | 0 | 6 | 8 | 0 | 0 | 0 | .154 | 0 | 1 | 0 | 0 | 0 |
| Daniel Briggi | 1.76 | 1-0 | 22 0 | 0 | 0/2 | 0 | 30.2 | 13 | 6 | 6 | 15 | 26 | 5 | 0 | 1 | .130 | 1 | 1 | 0 | 0 | 1 |
| Jesse Lepore | 1.93 | 0-0 | 10 0 | 0 | 0/3 | 0 | 14.0 | 13 | 5 | 3 | 7 | 10 | 1 | 0 | 0 | .236 | 1 | 0 | 1 | 0 | 0 |
| Michael Mediavilla | 1.94 | 3-2 | 37 0 | 0 | 0/1 | 0 | 41.2 | 26 | 13 | 9 | 19 | 53 | 9 | 0 | 0 | .182 | 5 | 3 | 0 | 2 | 4 |
| Cooper Hammond | 2.25 | 5-1 | 37 0 | 0 | 0/2 | 2 | 40.0 | 40 | 12 | 10 | 9 | 30 | 4 | 0 | 0 | .260 | 1 | 5 | 0 | 0 | 4 |
| Sam Abrams | 2.38 | 2-0 | 16 0 | 0 | 0/2 | 0 | 22.2 | 19 | 6 | 6 | 11 | 19 | 5 | 0 | 0 | .241 | 0 | 3 | 0 | 2 | 3 |
| Bryan Garcia | 2.50 | 6-2 | 35 0 | 0 | 0/1 | 10 | 39.2 | 29 | 12 | 11 | 20 | 38 | 5 | 0 | 0 | .212 | 5 | 3 | 0 | 0 | 6 |
| Daniel Sayles | 4.50 | 0-0 | 7 1 | 0 | 0/1 | 0 | 4.0 | 5 | 3 | 2 | 1 | 1 | 0 | 1 | 0 | .313 | 0 | 0 | 0 | 0 | 0 |
| Ryan Otero | 4.70 | 0-0 | 14 2 | 0 | 0/1 | 1 | 23.0 | 19 | 13 | 12 | 7 | 12 | 4 | 1 | 0 | .218 | 2 | 4 | 0 | 2 | 0 |
| Derik Beauprez | 5.62 | 3-2 | 19 4 | 0 | 0/2 | 0 | 32.0 | 25 | 20 | 20 | 21 | 29 | 4 | 0 | 1 | .216 | 6 | 1 | 1 | 0 | 3 |
| Totals | 3.15 | 50-17 | 67 67 | 1 | 8/7 | 13 | 608.0 | 537 | 264 | 213 | 210 | 517 | 85 | 10 | 30 | .238 | 35 | 48 | 5 | 16 | 41 |
| Opponents | 6.93 | 17-50 | 67 67 | 1 | 1/1 | 5 | 583.1 | 724 | 547 | 449 | 377 | 455 | 125 | 22 | 63 | .307 | 87 | 89 | 2 | 29 | 56 |

PB - Team (6), Collins 4, Kennedy, G. 2, Opp (20). Pickoffs - Team (17), Garcia, D. 4, Collins 4, Suarez, A. 3, Kennedy, G. 2, Woodrey, T. 2, Mediavilla 1, Abrams, S. 1, Opp (13).











2015 Miami Hurricanes Baseball Overall Statistics for Miami (FL) (as of Jun 18, 2015) (All games Sorted by Fielding pct)



| Player | С | ро | а | е | fld% | dр | sba | csb | sba% | pb | ci |
|--------------------|------|------|-----|-----|-------|----|-----|-----|-------|----|----|
| Ricky Eusebio | 153 | 152 | 1 | 0 | 1.000 | 1 | 0 | 0 | | 0 | 0 |
| Willie Abreu | 119 | 111 | 8 | 0 | 1.000 | 1 | 0 | 0 | | 0 | 0 |
| Thomas Woodrey | 19 | 5 | 14 | 0 | 1.000 | 0 | 1 | 4 | .200 | 0 | 0 |
| Peter Crocitto | 15 | 14 | 1 | 0 | 1.000 | 0 | 0 | 0 | | 0 | 0 |
| Cooper Hammond | 9 | 1 | 8 | 0 | 1.000 | 0 | 10 | 2 | .833 | 0 | 0 |
| Michael Mediavilla | 9 | 2 | 7 | 0 | 1.000 | 0 | 1 | 3 | .250 | 0 | 0 |
| Justin Smith | 8 | 8 | 0 | 0 | 1.000 | 0 | 0 | 0 | | 0 | 0 |
| Sam Abrams | 6 | 1 | 5 | 0 | 1.000 | 0 | 2 | 0 | 1.000 | 0 | 0 |
| Ryan Otero | 5 | 3 | 2 | 0 | 1.000 | 0 | 2 | 0 | 1.000 | 0 | 0 |
| Daniel Briggi | 4 | 1 | 3 | 0 | 1.000 | 0 | 0 | 0 | | 0 | 0 |
| Daniel Sayles | 2 | 0 | 2 | 0 | 1.000 | 1 | 2 | 0 | 1.000 | 0 | 0 |
| Jesse Lepore | 1 | 0 | 1 | 0 | 1.000 | 0 | 0 | 0 | | 0 | 0 |
| Andy Honiotes | 1 | 0 | 1 | 0 | 1.000 | 0 | 0 | 2 | .000 | 0 | 0 |
| Zack Collins | 288 | 255 | 31 | 2 | .993 | 1 | 26 | 8 | .765 | 4 | 0 |
| Garrett Kennedy | 284 | 254 | 28 | 2 | .993 | 0 | 12 | 11 | .522 | 2 | 0 |
| Christopher Barr | 531 | 500 | 27 | 4 | .992 | 41 | 0 | 0 | | 0 | 0 |
| Jacob Heyward | 53 | 49 | 3 | 1 | .981 | 0 | 0 | 0 | | 0 | 0 |
| Johnny Ruiz | 132 | 50 | 79 | 3 | .977 | 15 | 0 | 0 | | 0 | 0 |
| Edgar Michelangeli | 59 | 28 | 28 | 3 | .949 | 10 | 0 | 0 | | 0 | 0 |
| David Thompson | 252 | 128 | 111 | 13 | .948 | 12 | 0 | 0 | | 0 | 0 |
| Brandon Lopez | 203 | 54 | 138 | 11 | .946 | 27 | 0 | 0 | | 0 | 0 |
| George Iskenderian | 298 | 113 | 167 | 18 | .940 | 30 | 0 | 0 | | 0 | 0 |
| Carl Chester | 81 | 72 | 4 | 5 | .938 | 0 | 0 | 0 | | 0 | 0 |
| Danny Garcia | 25 | 2 | 21 | 2 | .920 | 1 | 1 | 4 | .200 | 0 | 0 |
| Enrique Sosa | 9 | 2 | 6 | 1 | .889 | 0 | 4 | 5 | .444 | 0 | 0 |
| Andrew Suarez | 18 | 2 | 13 | 3 | .833 | 1 | 7 | 3 | .700 | 0 | 0 |
| Derik Beauprez | 11 | 5 | 4 | 2 | .818 | 0 | 7 | 0 | 1.000 | 0 | 0 |
| Bryan Garcia | 11 | 1 | 8 | 2 | .818 | 1 | 1 | 1 | .500 | 0 | 0 |
| Sebastian Diaz | 15 | 7 | 5 | 3 | .800 | 2 | 0 | 0 | | 0 | 0 |
| Malik Rosier | 5 | 4 | 0 | 1 | .800 | 0 | 0 | 0 | | 0 | 0 |
| Totals | 2626 | 1824 | 726 | 76 | .971 | 52 | 38 | 24 | .613 | 6 | 0 |
| Opponents | 2499 | 1750 | 640 | 109 | .956 | 53 | 90 | 20 | .818 | 20 | 3 |

Hitting minimums - 49 Games 3 AB Pitching minimums - 1 Games 1.0 IP/Game







2015 Miami Hurricanes Baseball #8 Miami (FL) at #5 Florida



Feb 20, 2015 at Gainesville, FL (McKethan Stadium)

Miami (FL) 3 (4-2)

Florida 4 (5-0)

| Player | ab | r | h | rbi | bb | so | ро | а | lob |
|--------------------------|----|---|----|-----|----|----|----|---|-----|
| Carl Chester If | 4 | 0 | 1 | 0 | 0 | 0 | 1 | 0 | 0 |
| Ricky Eusebio cf | 3 | 1 | 1 | 0 | 1 | 1 | 2 | 0 | 0 |
| Zack Collins c | 4 | 0 | 1 | 0 | 0 | 1 | 6 | 0 | 0 |
| Willie Abreu rf | 4 | 1 | 2 | 0 | 0 | 2 | 6 | 0 | 0 |
| David Thompson 3b | 4 | 1 | 2 | 1 | 0 | 0 | 0 | 2 | 3 |
| George Iskenderian ss | 4 | 0 | 1 | 0 | 0 | 0 | 1 | 1 | 0 |
| Garrett Kennedy dh | 2 | 0 | 0 | 0 | 0 | 1 | 0 | 0 | 2 |
| Edgar Michelangeli ph/dh | 2 | 0 | 1 | 0 | 0 | 0 | 0 | 0 | 0 |
| Johnny Ruiz 2b | 4 | 0 | 0 | 0 | 0 | 2 | 2 | 2 | 0 |
| Christopher Barr 1b | 3 | 0 | 1 | 0 | 0 | 1 | 8 | 0 | 0 |
| Ryan Otero p | 0 | 0 | 0 | 0 | 0 | 0 | 0 | 2 | 0 |
| Jesse Lepore p | 0 | 0 | 0 | 0 | 0 | 0 | 0 | 0 | 0 |
| Cooper Hammond p | 0 | 0 | 0 | 0 | 0 | 0 | 0 | 0 | 0 |
| Michael Mediavilla p | 0 | 0 | 0 | 0 | 0 | 0 | 0 | 2 | 0 |
| Totals | 34 | 3 | 10 | 1 | 1 | 8 | 26 | 9 | 5 |

| Player | ab | r | h | rbi | bb | so | ро | а | lob |
|----------------------|----|---|---|-----|----|----|----|----|-----|
| Dalton Guthrie 2b | 5 | 0 | 0 | 0 | 0 | 1 | 2 | 4 | 0 |
| Buddy Reed cf | 5 | 1 | 3 | 1 | 0 | 0 | 3 | 2 | 0 |
| Richie Martin ss | 3 | 2 | 1 | 0 | 1 | 0 | 1 | 5 | 1 |
| Harrison Bader If | 3 | 0 | 1 | 0 | 0 | 1 | 1 | 0 | 0 |
| JJ Schwarz dh | 3 | 0 | 0 | 0 | 0 | 1 | 0 | 0 | 0 |
| A.J. Puk 1b | 2 | 0 | 1 | 0 | 1 | 0 | 8 | 0 | 0 |
| Mike Fahrman ph | 1 | 0 | 0 | 0 | 0 | 1 | 0 | 0 | 0 |
| Christian Hicks 1b | 0 | 0 | 0 | 0 | 0 | 0 | 3 | 0 | 0 |
| Mike Rivera c | 3 | 0 | 1 | 2 | 1 | 1 | 9 | 0 | 2 |
| John Sternagel 3b | 2 | 0 | 0 | 0 | 0 | 0 | 0 | 0 | 2 |
| Jason Lombardozzi ph | 1 | 0 | 0 | 0 | 0 | 0 | 0 | 0 | 2 |
| Josh Tobias 3b | 0 | 1 | 0 | 0 | 0 | 0 | 0 | 2 | 0 |
| Ryan Larson rf | 3 | 0 | 0 | 0 | 0 | 1 | 0 | 0 | 0 |
| Logan Shore p | 0 | 0 | 0 | 0 | 0 | 0 | 0 | 0 | 0 |
| Bobby Poyner p | 0 | 0 | 0 | 0 | 0 | 0 | 0 | 0 | 0 |
| Mike Vinson p | 0 | 0 | 0 | 0 | 0 | 0 | 0 | 0 | 0 |
| Kirby Snead p | 0 | 0 | 0 | 0 | 0 | 0 | 0 | 0 | 0 |
| Alex Faedo p | 0 | 0 | 0 | 0 | 0 | 0 | 0 | 0 | 0 |
| Taylor Lewis p | 0 | 0 | 0 | 0 | 0 | 0 | 0 | 0 | 0 |
| Totals | 31 | 4 | 7 | 3 | 3 | 6 | 27 | 13 | 8 |

| Score by Innings | 1 | 2 | 3 | 4 | 5 | 6 | 7 | 8 | 9 | R | <u>H</u> | <u>E</u> |
|------------------|---|---|---|---|---|---|---|---|---|---|----------|----------|
| Miami (FL) | 0 | 0 | 0 | 0 | 0 | 3 | 0 | 0 | 0 | 3 | 10 | 0 |
| Florida | 0 | 0 | 0 | 1 | 0 | 2 | 0 | 0 | 1 | 4 | 7 | 0 |

Note: 2 outs, 1 runner LOB when the game ended.

DP - Gators 1. LOB - Hurricanes 5; Gators 8. 2B - Abreu, W. 2(2); Bader(4); Puk(1). HBP - Bader; Tobias. SH -Schwarz(1); R. Larson(1). SB - Chester, C.(1); Reed 2(4); Martin(2).

| Miami (FL) | ip | h | r | er | bb | so | ab | bf | np | Florida | ip | h | r | er | bb | so | ab | bf | np |
|--------------------|-----|---|---|----|----|----|----|----|----|--------------|-----|---|---|----|----|----|----|----|----|
| Ryan Otero | 3.0 | 2 | 1 | 1 | 1 | 0 | 11 | 13 | 44 | Logan Shore | 0.0 | 1 | 0 | 0 | 1 | 0 | 1 | 2 | 10 |
| Jesse Lepore | 2.0 | 1 | 2 | 2 | 1 | 0 | 7 | 8 | 25 | Bobby Poyner | 5.1 | 4 | 2 | 2 | 0 | 7 | 20 | 20 | 73 |
| Cooper Hammond | 2.0 | 2 | 0 | 0 | 1 | 3 | 8 | 9 | 45 | Mike Vinson | 0.1 | 1 | 1 | 1 | 0 | 0 | 2 | 2 | 11 |
| Michael Mediavilla | 1.2 | 2 | 1 | 1 | 0 | 3 | 5 | 8 | 31 | Kirby Snead | 0.2 | 2 | 0 | 0 | 0 | 1 | 3 | 3 | 15 |
| | | | | | | | | | | Alex Faedo | 1.1 | 2 | 0 | 0 | 0 | 0 | 4 | 4 | 13 |
| | | | | | | | | | | Taylor Lewis | 1.1 | 0 | 0 | 0 | 0 | 0 | 4 | 4 | 12 |

Win - Lewis (1-0). Loss - Mediavilla (0-1). Save - None.

WP - Snead(1). HBP - by Otero, R. (Bader); by Mediavilla (Tobias). BK - Lepore, J.(1); Vinson(1). PB - Rivera(1). Pitches/strikes: Otero, R. 44/25; Lepore, J. 25/13; Hammond, C. 45/27; Mediavilla 31/21; Shore 10/3; Poyner 73/53; Vinson 11/6; Snead 15/9; Faedo 13/8; Lewis 12/9.

Umpires - HP: John Bennett 1B: David Savage 2B: Tony Walsh 3B: Jack Cox

Start: 7:05 pm Time: 3:17 Attendance: 3661

Weather: Clear 48. Wind: F 3 mph











2015 Miami Hurricanes Baseball #8 Miami (FL) at #5 Florida



Feb 21, 2015 at Gainesville, FL (McKethan Stadium)

Miami (FL) 7 (5-2)

Florida 2 (5-1)

| Player | ab | r | h | rbi | bb | so | ро | а | lob |
|-----------------------|----|---|---|-----|----|----|----|---|-----|
| Carl Chester If | 4 | 1 | 1 | 0 | 1 | 2 | 2 | 0 | 3 |
| Ricky Eusebio cf | 3 | 2 | 1 | 0 | 2 | 0 | 7 | 1 | 0 |
| Zack Collins c | 4 | 2 | 2 | 3 | 1 | 1 | 4 | 0 | 0 |
| David Thompson dh | 4 | 0 | 1 | 1 | 0 | 0 | 0 | 0 | 0 |
| Willie Abreu rf | 3 | 0 | 0 | 1 | 0 | 0 | 5 | 0 | 0 |
| George Iskenderian 3b | 2 | 2 | 1 | 0 | 2 | 1 | 0 | 0 | 0 |
| Edgar Michelangeli 2b | 1 | 0 | 0 | 0 | 1 | 1 | 1 | 0 | 1 |
| Johnny Ruiz ph/2b | 2 | 0 | 1 | 1 | 0 | 0 | 1 | 2 | 2 |
| Christopher Barr 1b | 3 | 0 | 0 | 0 | 0 | 2 | 4 | 1 | 0 |
| Brandon Lopez ss | 4 | 0 | 1 | 1 | 0 | 2 | 2 | 2 | 0 |
| Thomas Woodrey p | 0 | 0 | 0 | 0 | 0 | 0 | 0 | 1 | 0 |
| Derik Beauprez p | 0 | 0 | 0 | 0 | 0 | 0 | 1 | 0 | 0 |
| Totals | 30 | 7 | 8 | 7 | 7 | 9 | 27 | 7 | 6 |

| Player | ab | r | h | rbi | bb | so | ро | а | lob |
|--------------------|----|---|---|-----|----|----|----|----|-----|
| Dalton Guthrie 2b | 4 | 0 | 2 | 0 | 0 | 0 | 2 | 4 | 1 |
| Buddy Reed cf | 4 | 0 | 1 | 0 | 0 | 0 | 1 | 0 | 1 |
| Richie Martin ss | 3 | 1 | 1 | 0 | 1 | 0 | 4 | 5 | 0 |
| Harrison Bader If | 4 | 0 | 0 | 0 | 0 | 0 | 1 | 0 | 1 |
| JJ Schwarz c | 4 | 1 | 1 | 1 | 0 | 2 | 9 | 1 | 1 |
| Mark Kolozsvary c | 0 | 0 | 0 | 0 | 0 | 0 | 0 | 0 | 0 |
| Mike Rivera dh | 3 | 0 | 1 | 0 | 1 | 0 | 0 | 0 | 0 |
| Josh Tobias 3b | 3 | 0 | 0 | 1 | 0 | 0 | 0 | 1 | 0 |
| John Sternagel 1b | 2 | 0 | 0 | 0 | 1 | 0 | 10 | 1 | 2 |
| Christian Hicks ph | 1 | 0 | 0 | 0 | 0 | 0 | 0 | 0 | 0 |
| Ryan Larson rf | 3 | 0 | 0 | 0 | 0 | 0 | 0 | 0 | 0 |
| Taylor Lane ph | 1 | 0 | 0 | 0 | 0 | 1 | 0 | 0 | 1 |
| A.J. Puk p | 0 | 0 | 0 | 0 | 0 | 0 | 0 | 0 | 0 |
| Aaron Rhodes p | 0 | 0 | 0 | 0 | 0 | 0 | 0 | 0 | 0 |
| Logan Browning p | 0 | 0 | 0 | 0 | 0 | 0 | 0 | 0 | 0 |
| Frank Rubio p | 0 | 0 | 0 | 0 | 0 | 0 | 0 | 0 | 0 |
| Totals | 32 | 2 | 6 | 2 | 3 | 3 | 27 | 12 | 7 |

| Score by Innings | 1 | 2 | 3 | 4 | 5 | 6 | 7 | 8 | 9 | R | Н | <u>E</u> |
|------------------|---|---|---|---|---|---|---|---|---|---|---|----------|
| Miami (FL) | 0 | 1 | 2 | 3 | 1 | 0 | 0 | 0 | 0 | 7 | 8 | 1 |
| Florida | 0 | 0 | 0 | 1 | 0 | 1 | 0 | 0 | 0 | 2 | 6 | 1 |

E - Lopez, B.(1); Schwarz(1). DP - Hurricanes 1; Gators 3. LOB - Hurricanes 6; Gators 7. 2B - Thompson, D.(2); Iskenderian(2). 3B - Chester, C.(1). HR - Collins, Z.(1); Schwarz(3). HBP - Barr, C.. SH - Thompson, D.(1); Abreu, W.(1). SF - Tobias(1). CS - Chester, C.(3).

| Miami (FL) | ip | h | r | er | bb | so | ab | bf | np | Florida | ip | h | r | er | bb | so | ab | bf | np |
|----------------|-----|---|---|----|----|----|----|----|----|----------------|-----|---|---|----|----|----|----|----|----|
| Thomas Woodrey | 6.2 | 5 | 2 | 1 | 2 | 1 | 24 | 27 | 84 | A.J. Puk | 2.1 | 4 | 3 | 3 | 2 | 2 | 11 | 14 | 61 |
| Derik Beauprez | 2.1 | 1 | 0 | 0 | 1 | 2 | 8 | 9 | 30 | Aaron Rhodes | 3.2 | 4 | 4 | 4 | 1 | 6 | 14 | 15 | 55 |
| | | | | | | | | | | Logan Browning | 1.1 | 0 | 0 | 0 | 2 | 1 | 2 | 6 | 20 |
| | | | | | | | | | | Frank Rubio | 1.2 | 0 | 0 | 0 | 2 | 0 | 3 | 5 | 23 |

Win - Woodrey, T. (2-0). Loss - Puk (1-1). Save - None.

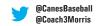
WP - Puk(1). HBP - by Puk (Barr, C.). Pitches/strikes: Woodrey, T. 84/56; Beauprez, D. 30/18; Puk 61/36; Rhodes 55/38; Browning 20/10; Rubio 23/9.

Umpires - HP: David Savage 1B: Tony Walsh 2B: Jack Cox 3B: John Bennett

Start: 7:33 pm Time: 2:50 Attendance: 6081

Weather: Clear 63, Wind: SE 4 mph









2015 Miami Hurricanes Baseball #8 Miami (FL) at #5 Florida



Feb 22, 2015 at Gainesville, FL (McKethan Stadium)

Miami (FL) 1 (5-3)

Florida 2 (6-1)

| Player | ab | r | h | rbi | bb | so | ро | а | lob | Player |
|-----------------------|----|---|---|-----|----|----|----|----|-----|-------------------|
| Carl Chester If | 4 | 0 | 0 | 0 | 0 | 1 | 1 | 0 | 0 | Dalton |
| Ricky Eusebio cf | 4 | 0 | 0 | 0 | 0 | 1 | 1 | 0 | 0 | Buddy |
| Zack Collins dh | 4 | 0 | 1 | 0 | 0 | 1 | 0 | 0 | 0 | Richie |
| David Thompson 1b | 4 | 0 | 0 | 0 | 0 | 0 | 11 | 1 | 2 | Harriso |
| Willie Abreu rf | 3 | 0 | 0 | 0 | 0 | 1 | 1 | 0 | 0 | JJ Schv |
| George Iskenderian 3b | 3 | 1 | 1 | 0 | 1 | 1 | 0 | 3 | 0 | A.J. Pu |
| Garrett Kennedy c | 3 | 0 | 0 | 0 | 1 | 0 | 4 | 2 | 0 | Josh ⁻ |
| Brandon Lopez ss | 3 | 0 | 1 | 0 | 1 | 1 | 1 | 4 | 2 | Mike R |
| Johnny Ruiz 2b | 2 | 0 | 0 | 0 | 0 | 1 | 2 | 4 | 2 | Christia |
| Edgar Michelangeli ph | 0 | 0 | 0 | 0 | 0 | 0 | 0 | 0 | 0 | Logan |
| Christopher Barr ph | 1 | 0 | 0 | 0 | 0 | 0 | 0 | 0 | 1 | Ryan |
| Sebastian Diaz 2b | 0 | 0 | 0 | 0 | 0 | 0 | 2 | 1 | 0 | Dane D |
| Enrique Sosa p | 0 | 0 | 0 | 0 | 0 | 0 | 1 | 0 | 0 | Dann |
| Michael Mediavilla p | 0 | 0 | 0 | 0 | 0 | 0 | 0 | 0 | 0 | Shaui |
| Bryan Garcia p | 0 | 0 | 0 | 0 | 0 | 0 | 0 | 0 | 0 | Kirby |
| Totals | 31 | 1 | 3 | 0 | 3 | 7 | 24 | 15 | 7 | _Taylo |
| | | | | | | | | | | |

| Player | ab | r | h | rbi | bb | so | ро | а | lob |
|-----------------------|----|---|---|-----|----|----|----|----|-----|
| Dalton Guthrie 2b | 4 | 0 | 1 | 0 | 0 | 1 | 0 | 6 | 0 |
| Buddy Reed cf | 3 | 0 | 1 | 1 | 1 | 1 | 2 | 0 | 0 |
| Richie Martin ss | 3 | 0 | 0 | 0 | 1 | 0 | 1 | 1 | 3 |
| Harrison Bader If | 4 | 1 | 1 | 1 | 0 | 1 | 0 | 0 | 0 |
| JJ Schwarz dh | 3 | 0 | 1 | 0 | 0 | 1 | 0 | 0 | 0 |
| A.J. Puk 1b | 3 | 0 | 2 | 0 | 0 | 0 | 12 | 0 | 0 |
| Josh Tobias 3b | 0 | 0 | 0 | 0 | 0 | 0 | 0 | 0 | 0 |
| Mike Rivera c | 3 | 0 | 0 | 0 | 0 | 0 | 7 | 1 | 2 |
| Christian Hicks 3b/1b | 2 | 1 | 0 | 0 | 1 | 0 | 3 | 5 | 0 |
| Logan Browning rf | 3 | 0 | 1 | 0 | 0 | 0 | 2 | 0 | 0 |
| Ryan Larson pr/rf | 0 | 0 | 0 | 0 | 0 | 0 | 0 | 0 | 0 |
| Dane Dunning p | 0 | 0 | 0 | 0 | 0 | 0 | 0 | 0 | 0 |
| Danny Young p | 0 | 0 | 0 | 0 | 0 | 0 | 0 | 0 | 0 |
| Shaun Anderson p | 0 | 0 | 0 | 0 | 0 | 0 | 0 | 0 | 0 |
| Kirby Snead p | 0 | 0 | 0 | 0 | 0 | 0 | 0 | 0 | 0 |
| Taylor Lewis p | 0 | 0 | 0 | 0 | 0 | 0 | 0 | 0 | 0 |
| Totals | 28 | 2 | 7 | 2 | 3 | 4 | 27 | 13 | 5 |

| Score by Innings | 1 | 2 | 3 | 4 | 5 | 6 | 7 | 8 | 9 | R | <u>H</u> | <u> </u> |
|------------------|---|---|---|---|---|---|---|---|---|---|----------|----------|
| Miami (FL) | 0 | 1 | 0 | 0 | 0 | 0 | 0 | 0 | 0 | 1 | 3 | 1 |
| Florida | 0 | 0 | 1 | 1 | 0 | 0 | 0 | 0 | Χ | 2 | 7 | 1 |

E - Iskenderian(3); Puk(1). DP - Hurricanes 2. LOB - Hurricanes 7; Gators 5. 2B - Puk(2). HR - Bader(4). HBP - Abreu, W.. SB - Eusebio, R.(4); Iskenderian(1). CS - Reed(1); Martin(1).

| Miami (FL) | ip | h | r | er | bb | so | ab | bf | np |
|--------------------|-----|---|---|----|----|----|----|----|----|
| Enrique Sosa | 6.0 | 7 | 2 | 2 | 2 | 3 | 23 | 25 | 87 |
| Michael Mediavilla | 0.1 | 0 | 0 | 0 | 0 | 0 | 2 | 2 | 10 |
| Bryan Garcia | 1.2 | 0 | 0 | 0 | 1 | 1 | 3 | 4 | 14 |

| Florida | ip | h | r | er | bb | so | ab | bf | np |
|----------------|-----|---|---|----|----|----|----|----|----|
| Dane Dunning | 5.0 | 0 | 1 | 0 | 3 | 4 | 16 | 20 | 81 |
| Danny Young | 1.2 | 1 | 0 | 0 | 0 | 1 | 6 | 6 | 24 |
| Shaun Anderson | 1.0 | 0 | 0 | 0 | 0 | 2 | 3 | 3 | 9 |
| Kirby Snead | 0.0 | 1 | 0 | 0 | 0 | 0 | 1 | 1 | 4 |
| Taylor Lewis | 1.1 | 1 | 0 | 0 | 0 | 0 | 5 | 5 | 10 |

Win - Dunning (2-0). Loss - Sosa, E. (1-1). Save - Lewis (1).

WP - Dunning(3). HBP - by Dunning (Abreu, W.). PB - Rivera(2). Pitches/strikes: Sosa, E. 87/56; Mediavilla 10/6;

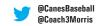
Garcia, B. 14/8; Dunning 81/49; Young 24/16; Anderson 9/7; Snead 4/3; Lewis 10/8.

Umpires - HP: Tony Walsh $\,$ 1B: Jack Cox $\,$ 2B: John Bennett $\,$ 3B: David Savage

Start: 1:09 pm Time: 2:40 Attendance: 4734 Weather: Sunny, 77; Wind: SSW 14 mph

Snead faced 1 batter in the 8th.











2015 College World Series Miami (FL) vs Florida



Jun 13, 2015 at Omaha, Neb. (TD Ameritrade Park)

Miami (FL) 3 (49-16)

Florida 15 (50-16)

| Plane | - 1- | | | l.: | L L | | | _ | la b |
|-----------------------|-----------|---|----|------------|------------|----|----|----------|------|
| Player | <u>ab</u> | r | | <u>rbi</u> | <u>bb</u> | so | ро | <u>a</u> | lob |
| Ricky Eusebio cf | 2 | 1 | 0 | 0 | 0 | 1 | 2 | 0 | 1 |
| Carl Chester ph/cf | 1 | 0 | 0 | 0 | 0 | 0 | 0 | 0 | 0 |
| Christopher Barr 1b | 5 | 0 | 2 | 0 | 0 | 1 | 8 | 1 | 4 |
| George Iskenderian 2b | 4 | 1 | 1 | 0 | 0 | 1 | 4 | 3 | 2 |
| Johnny Ruiz 2b | 1 | 0 | 0 | 0 | 0 | 0 | 1 | 0 | 0 |
| Zack Collins c | 5 | 0 | 2 | 0 | 0 | 0 | 4 | 1 | 0 |
| David Thompson 3b | 2 | 0 | 1 | 2 | 0 | 1 | 0 | 2 | 0 |
| Edgar Michelangeli 3b | 1 | 0 | 0 | 0 | 0 | 1 | 0 | 0 | 0 |
| Garrett Kennedy dh | 4 | 0 | 0 | 0 | 0 | 1 | 0 | 0 | 4 |
| Brandon Lopez ss | 3 | 1 | 3 | 0 | 1 | 0 | 1 | 5 | 0 |
| Willie Abreu rf | 4 | 0 | 0 | 0 | 0 | 1 | 3 | 0 | 0 |
| Jacob Heyward If | 4 | 0 | 2 | 1 | 0 | 1 | 1 | 0 | 0 |
| Andrew Suarez p | 0 | 0 | 0 | 0 | 0 | 0 | 0 | 0 | 0 |
| Sam Abrams p | 0 | 0 | 0 | 0 | 0 | 0 | 0 | 0 | 0 |
| Danny Garcia p | 0 | 0 | 0 | 0 | 0 | 0 | 0 | 0 | 0 |
| Derik Beauprez p | 0 | 0 | 0 | 0 | 0 | 0 | 0 | 0 | 0 |
| Michael Mediavilla p | 0 | 0 | 0 | 0 | 0 | 0 | 0 | 0 | 0 |
| Cooper Hammond p | 0 | 0 | 0 | 0 | 0 | 0 | 0 | 0 | 0 |
| Daniel Briggi p | 0 | 0 | 0 | 0 | 0 | 0 | 0 | 0 | 0 |
| Bryan Garcia p | 0 | 0 | 0 | 0 | 0 | 0 | 0 | 0 | 0 |
| Totals | 36 | 3 | 11 | 3 | 1 | 8 | 24 | 12 | 11 |

| Player | ab | r | h | rbi | bb | so | ро | а | lob |
|-----------------------|----|----|----|-----|----|----|----|---|-----|
| Harrison Bader If | 6 | 1 | 1 | 1 | 0 | 1 | 3 | 0 | 1 |
| Richie Martin ss | 4 | 1 | 0 | 0 | 1 | 0 | 3 | 1 | 1 |
| Josh Tobias 3b/2b | 4 | 2 | 1 | 3 | 1 | 1 | 0 | 0 | 0 |
| JJ Schwarz dh | 4 | 2 | 2 | 2 | 1 | 0 | 0 | 0 | 0 |
| Logan Browning pr | 0 | 0 | 0 | 0 | 0 | 0 | 0 | 0 | 0 |
| Buddy Reed cf | 4 | 2 | 2 | 1 | 1 | 1 | 4 | 0 | 0 |
| Peter Alonso 1b | 3 | 1 | 1 | 3 | 0 | 0 | 8 | 1 | 2 |
| Mike Rivera c | 3 | 2 | 2 | 1 | 1 | 0 | 6 | 1 | 1 |
| Mark Kolozsvary ph/c | 1 | 0 | 1 | 0 | 0 | 0 | 1 | 0 | 0 |
| Dalton Guthrie 2b | 3 | 2 | 3 | 1 | 0 | 0 | 0 | 5 | 0 |
| Christian Hicks ph/3b | 1 | 0 | 0 | 0 | 0 | 1 | 0 | 1 | 0 |
| Ryan Larson rf | 2 | 1 | 1 | 1 | 0 | 0 | 1 | 0 | 2 |
| Jeremy Vasquez ph/rf | 1 | 1 | 0 | 0 | 1 | 1 | 0 | 0 | 0 |
| Logan Shore p | 0 | 0 | 0 | 0 | 0 | 0 | 0 | 0 | 0 |
| Danny Young p | 0 | 0 | 0 | 0 | 0 | 0 | 0 | 0 | 0 |
| Aaron Rhodes p | 0 | 0 | 0 | 0 | 0 | 0 | 1 | 0 | 0 |
| Dane Dunning p | 0 | 0 | 0 | 0 | 0 | 0 | 0 | 0 | 0 |
| Totals | 36 | 15 | 14 | 13 | 6 | 5 | 27 | 9 | 7 |

| Score by Innings | 1 | 2 | 3 | 4 | 5 | 6 | 7 | 8 | 9 | R | Н | E |
|------------------|---|---|---|----|---|---|---|---|---|----|----|---|
| Miami (FL) | 1 | 0 | 1 | 0 | 0 | 1 | 0 | 0 | 0 | 3 | 11 | 3 |
| Florida | 0 | Ω | 1 | 11 | 0 | 0 | 3 | Ω | Χ | 15 | 14 | 1 |

E - Thompson, D.(13); Lopez, B. 2(11); Guthrie(6). DP - Miami 2; Florida 1. LOB - Miami 11; Florida 7. 2B - Collins(13); Lopez, B. 2(9); Bader(15); Alonso(9). HBP - Eusebio, R. 2; Alonso; Guthrie. SH - R. Larson(7). SF - Thompson, D. 2(6); Alonso(3).

| Miami (FL) | ip | h | r | er | bb | so | ab | bf | np |
|--------------------|-----|---|---|----|----|----|----|----|----|
| Andrew Suarez | 3.1 | 6 | 7 | 4 | 2 | 1 | 14 | 18 | 63 |
| Sam Abrams | 0.1 | 2 | 3 | 3 | 1 | 1 | 3 | 4 | 15 |
| Danny Garcia | 0.1 | 3 | 2 | 2 | 0 | 0 | 4 | 5 | 13 |
| Derik Beauprez | 1.0 | 0 | 0 | 0 | 0 | 0 | 3 | 3 | 9 |
| Michael Mediavilla | 1.0 | 0 | 0 | 0 | 0 | 1 | 3 | 4 | 16 |
| Cooper Hammond | 0.0 | 2 | 3 | 2 | 1 | 0 | 3 | 4 | 13 |
| Daniel Briggi | 1.0 | 0 | 0 | 0 | 2 | 0 | 2 | 4 | 19 |
| Bryan Garcia | 1.0 | 1 | 0 | 0 | 0 | 2 | 4 | 4 | 19 |

| Florida | ip | h | r | er | bb | so | ab | bf | np |
|--------------|-----|---|---|----|----|----|----|----|-----|
| Logan Shore | 5.0 | 7 | 3 | 2 | 0 | 6 | 21 | 25 | 100 |
| Danny Young | 2.0 | 3 | 0 | 0 | 0 | 1 | 8 | 8 | 24 |
| Aaron Rhodes | 1.0 | 1 | 0 | 0 | 1 | 0 | 4 | 5 | 16 |
| Dane Dunning | 1.0 | 0 | 0 | 0 | 0 | 1 | 3 | 3 | 10 |
| | | | | | | | | | |

Win - Shore (10-6). Loss - Suarez, A. (9-2). Save - None.

HBP - by Shore (Eusebio, R.); by Shore (Eusebio, R.); by Garcia, D. (Guthrie); by Mediavilla (Alonso). BK - Suarez, A.(1). Pitches/strikes: Suarez, A. 63/42; Abrams, S. 15/7; Garcia, D. 13/7; Beauprez, D. 9/4; Mediavilla 16/12; Hammond, C. 13/5; Briggi, D. 19/8; Garcia, B. 19/14; Shore 100/68; Young 24/17; Rhodes 16/10; Dunning 10/7.

Umpires - HP: Frank Svlvester 1B: Dannv Mascarro 2B: Patrick Rilev 3B: Barrv Chambers









2015 College World Series Florida vs Miami (FL)

2015 BASEBALL CHAMPIONSHIP

Jun 17, 2015 at Omaha, Neb. (TD Ameritrade Park)

Florida 10 (51-17)

Miami (FL) 2 (50-17)

| Player | ab | r | h | rbi | bb | so | ро | а | lob |
|-----------------------|----|----|----|-----|----|----|----|---|-----|
| Harrison Bader If | 4 | 2 | 2 | 1 | 1 | 2 | 2 | 0 | 0 |
| Richie Martin ss | 5 | 2 | 3 | 1 | 0 | 0 | 1 | 1 | 0 |
| Josh Tobias 3b | 5 | 1 | 1 | 1 | 0 | 0 | 0 | 1 | 3 |
| JJ Schwarz dh | 4 | 2 | 1 | 0 | 1 | 1 | 0 | 0 | 0 |
| Buddy Reed cf | 5 | 2 | 2 | 3 | 0 | 2 | 2 | 0 | 0 |
| Peter Alonso 1b | 5 | 1 | 2 | 2 | 0 | 0 | 7 | 1 | 0 |
| Christian Hicks pr/1b | 0 | 0 | 0 | 0 | 0 | 0 | 1 | 0 | 0 |
| Jeremy Vasquez rf | 4 | 0 | 1 | 2 | 0 | 0 | 1 | 0 | 0 |
| Ryan Larson rf | 1 | 0 | 0 | 0 | 0 | 1 | 1 | 0 | 1 |
| Mike Rivera c | 4 | 0 | 1 | 0 | 0 | 2 | 11 | 1 | 1 |
| Dalton Guthrie 2b | 4 | 0 | 1 | 0 | 0 | 0 | 0 | 3 | 1 |
| Alex Faedo p | 0 | 0 | 0 | 0 | 0 | 0 | 0 | 0 | 0 |
| Kirby Snead p | 0 | 0 | 0 | 0 | 0 | 0 | 1 | 0 | 0 |
| Shaun Anderson p | 0 | 0 | 0 | 0 | 0 | 0 | 0 | 0 | 0 |
| Totals | 41 | 10 | 14 | 10 | 2 | 8 | 27 | 7 | 6 |

| Player | ab | r | h | rbi | bb | so | ро | а | lob |
|-----------------------|----|---|---|-----|----|----|----|---|-----|
| Ricky Eusebio cf | 3 | 0 | 0 | 0 | 1 | 1 | 7 | 0 | 0 |
| Christopher Barr 1b | 4 | 1 | 1 | 0 | 0 | 2 | 8 | 0 | 0 |
| George Iskenderian 2b | 4 | 1 | 2 | 0 | 0 | 1 | 0 | 2 | 0 |
| Zack Collins dh | 3 | 0 | 0 | 0 | 1 | 2 | 0 | 0 | 0 |
| David Thompson 3b | 4 | 0 | 1 | 1 | 0 | 1 | 1 | 1 | 0 |
| Garrett Kennedy c | 2 | 0 | 0 | 0 | 2 | 0 | 7 | 1 | 0 |
| Jacob Heyward If | 4 | 0 | 0 | 0 | 0 | 2 | 3 | 0 | 3 |
| Willie Abreu rf | 4 | 0 | 0 | 0 | 0 | 2 | 1 | 0 | 3 |
| Brandon Lopez ss | 3 | 0 | 0 | 0 | 0 | 1 | 0 | 1 | 0 |
| Enrique Sosa p | 0 | 0 | 0 | 0 | 0 | 0 | 0 | 0 | 0 |
| Andrew Suarez p | 0 | 0 | 0 | 0 | 0 | 0 | 0 | 0 | 0 |
| Danny Garcia p | 0 | 0 | 0 | 0 | 0 | 0 | 0 | 0 | 0 |
| Derik Beauprez p | 0 | 0 | 0 | 0 | 0 | 0 | 0 | 0 | 0 |
| Michael Mediavilla p | 0 | 0 | 0 | 0 | 0 | 0 | 0 | 0 | 0 |
| Bryan Garcia p | 0 | 0 | 0 | 0 | 0 | 0 | 0 | 0 | 0 |
| Totals | 31 | 2 | 4 | 1 | 4 | 12 | 27 | 5 | 6 |

| Score by Innings | 1 | 2 | 3 | 4 | 5 | 6 | 7 | 8 | 9 | R | Н | <u>E</u> |
|------------------|---|---|---|---|---|---|---|---|---|----|----|----------|
| Florida | 3 | 0 | 0 | 0 | 4 | 1 | 2 | 0 | 0 | 10 | 14 | 1 |
| Miami (FL) | 0 | 0 | Ο | 0 | Ω | 2 | 0 | 0 | Ω | 2 | 4 | 0 |

E - Martin(9). DP - Florida 1. LOB - Florida 6; Miami 6. 2B - Bader(16); Alonso(10); Vasquez(7); Iskenderian(15). HR - Bader(16); Martin(6); Reed(4); Alonso(4).

| <u>Florida</u> | ip | h | r | er | bb | so | ab | bf | np |
|----------------|-----|---|---|----|----|----|----|----|----|
| Alex Faedo | 5.0 | 3 | 2 | 1 | 4 | 7 | 17 | 21 | 82 |
| Kirby Snead | 3.0 | 0 | 0 | 0 | 0 | 3 | 10 | 10 | 29 |
| Shaun Anderson | 1.0 | 1 | 0 | 0 | 0 | 2 | 4 | 4 | 14 |

| Miami (FL) | ip | h | r | er | bb | so | ab | bf | np |
|--------------------|-----|---|---|----|----|----|----|----|----|
| Enrique Sosa | 1.0 | 3 | 3 | 3 | 0 | 0 | 6 | 6 | 30 |
| Andrew Suarez | 3.0 | 5 | 3 | 3 | 1 | 3 | 14 | 15 | 54 |
| Danny Garcia | 2.0 | 3 | 2 | 2 | 0 | 1 | 9 | 9 | 26 |
| Derik Beauprez | 0.1 | 1 | 2 | 2 | 1 | 1 | 2 | 3 | 15 |
| Michael Mediavilla | 1.2 | 1 | 0 | 0 | 0 | 1 | 6 | 6 | 16 |
| Bryan Garcia | 1.0 | 1 | 0 | 0 | 0 | 2 | 4 | 4 | 18 |

Win - Faedo (6-1). Loss - Sosa, E. (7-5). Save - None.

WP - Snead 2(3). Pitches/strikes: Faedo 82/47; Snead 29/20; Anderson 14/11; Sosa, E. 30/17; Suarez, A. 54/37; Garcia, D. 26/15; Beauprez, D. 15/6; Mediavilla 16/11; Garcia, B. 18/13.

Umpires - HP: Jeff Henrichs 1B: Perry Costello 2B: Mike Morris 3B: Mike Duffy

Start: 7:05 pm Time: 3:05 Attendance: 24033

Weather: 85, mostly sunny, wind NNW 10

Game notes: Miami eliminated.

Suarez, A. faced 3 batters in the 5th. Faedo faced 2 batters in the 6th.





