

2018 MIAMI BASEBALL GAME NOTES

Contact: Camron Ghorbi • Miami Athletic Communications • 5821 San Amaro Drive • Coral Gables, FL 33146

Website: HurricaneSports.com • Facebook • Twitter • Instagram: @CanesBaseball

Home to Four National Championships (1982, 1985, 1999, 2001) and 45 NCAA Postseason Appearances

SERIES INFORMATION

Dates: Friday, May 4, 2018 - Sunday, May 6, 2018 Game Times (ET): 7 p.m. | 7 p.m. | 1 p.m. Site: Coral Gables, Fla. | Alex Rodriguez Park (4,999)

TV: ACC Network Extra (all home games)

Flagship Radio: 790 The Ticket (Friday, Sunday)

Student Radio: WVUM 90.5 FM | WVUM.org (all games)

Twitter Updates: @CanesBaseball / @MiamiHurricanes

Live Stats: HurricaneSports.com **Postgame Recap:** HurricaneSports.com

Series History: Miami leads, 34-6-0 Coral Gables: Miami leads, 34-6-0

Daytona Beach: N/A Neutral Site: N/A

First Meeting: February 15, 1983 - Miami won, 12-3

Last Meeting: May 7, 2017 - Miami won, 7-1

Streak: Miami, one win

MIAMI 18-25, 11-13 ACC

2017: 31-27, 16-13 ACC (third place, Coastal) **Last Game:** April 29, 2018 (Tallahassee, Fla.) 11-5 win, at #14 Florida State

 Head Coach:
 Jim Morris (Elon, 1973)

 DI Career:
 1,584-715-4 (37th season)

 at Miami:
 1,080-471-3 (25th season)

vs. B-CU: 31-6-0

Friday: SR LHP Jeb Bargfeldt (2-4, 3.75 ERA)
Saturday: SO RHP Evan McKendry (5-6, 3.48 ERA)
Sunday: JR RHP Andrew Cabezas (5-4, 4.25 ERA)

BETHUNE-COOKMAN 18-27, 12-9 MEAC

2017: 36-25, 15-8 (first place, Southern) **Last Game:** May 2, 2018 (Jacksonville, Fla.)

3-4 loss, at Jacksonville

Head Coach: Barrett Shaft (Western Carolina, 2008)

DI Career: 18-27 (first season) at B-CU: 18-27 (first season)

Twitter: @BCUDiamondCats

Friday: SR LHP Tyler Norris (3-5, 3.97 ERA)
Saturday: SO RHP Anthony Maldonado (6-2, 3.00 ERA)
Sunday: JR RHP Tyler Krull (1-3, 7.00 ERA)



GAMES 44-46

CORAL GABLES, Fla. (Alex Rodriguez Park at Mark Light Field)



MIAMI HURRICANES (18-25, 11-13 ACC)

Head Coach: Jim Morris (Elon. 1973)

Career Division I Record: 1,584-715-4 (37th season) | Record at Miami: 1,080-471-3 (25th season)



BETHUNE-COOKMAN WILDCATS (18-27, 12-9 MEAC)


Acting Head Coach: Barrett Shaft (Western Carolina, 2008)

Career Division I Record: 18-27 (first season) | Record at B-CU: 18-27 (first season)

WEEKEND STORYLINES & NEWS

- · Miami's 25th and final season under the direction of Jim Morris continues with a series vs. Bethune-Cookman (May 4-6).
- The Hurricanes lead the all-time series by a commanding 34-6 margin; all 40 matchups have been played in Coral Gables.
- In their last weekend with the Wildcats in 2017 (May 5-7), the Hurricanes won two of three games to capture a series win.
- Entering the week, Miami had the No. 1 strength of schedule nationwide according to WarrenNolan.com (from April 30).
 Morris, the fifth-winningest coach in the history of college baseball, has compiled 1.584 wins as a Division I head coach.
- Morris, the Intri-winningest coach in the history of college baseball, has compiled 1,584 wins as a Division I head coach.
- Senior LHP **Jeb Bargfeldt** (2-4, 3.75 ERA) will start the opener against the Wildcats opposite RHP **Tyler Norris** (3-5, 3.97)
- Last time out, Bargfeldt tossed eight innings and allowed just two runs with nine strikeouts at Florida State (April 27).
 Freshman Freddy Zamora leads all Hurricanes with 16 multi-hit games and leads the team with a .311 batting average.
- The Canes were ranked No. 24 in the preseason *USA TODAY* coaches' poll released in late January. Miami also picked up a
- No. 9 preseason ranking from Perfect Game and a No. 20 preseason ranking from Collegiate Baseball Newspaper.
- UM added a recruiting class ranked as the eighth-best nationwide by Baseball America to a group of 15 returning players.
- Miami has qualified for the College World Series 25 times the second-most of any program nationwide, trailing only Texas (35). The Hurricanes' four national championships (1982, 1985, 1999, 2001) are tied for fifth-most all-time.

PROJECTED STARTING PITCHERS



Game 1: LHP **Jeb Bargfeldt** 2-4, 3.75 ERA



<u>Game 2</u>: RHP **Evan McKendry** 5-6, 3.48 ERA



Game 3: RHP **Andrew Cabezas** 5-4, 4.25 ERA

POSSIBLE STARTING LINEUP											
Pos.	#	Player	AVG	AB	R	Н	2B	3B	HR	RBI	SB-SBA
С	31	Isaac Quinones	.309	123	15	38	9	0	1	19	1-1
1B	28	Raymond Gil	.184	87	11	16	5	0	2	10	3-4
2B	9	Willy Escala	.291	148	18	43	5	0	1	8	7-13
3B	10	Romy Gonzalez	.250	156	21	39	5	2	4	21	13-16
SS	16	Freddy Zamora	.311	161	23	50	9	3	1	20	14-17
LF	21	Hunter Tackett	.232	99	14	23	2	1	0	12	1-3
CF	4	Michael Burns	.256	156	20	40	7	2	0	18	6-9
RF	44	Dylan Cloonan	.254	63	8	16	6	0	0	5	0-2
DH	2	Danny Reyes	.250	60	7	15	5	0	3	7	1-1



2018 SCHEDULE (18-25, 11-13 ACC) FEBRUARY (3-5) DATE **OPPONENT** TIME / RESULT Feb. 13 Saturday FanFest & Alumni Game** W. 2-0 Feb. 16 Friday **RUTGERS %** W. 7-1 Feb. 17 Feb. 18 Saturday RUTGERS W, 8-5 **RUTGERS %** L, 5-7 Sunday Wednesday MISSOURI L. 0-9 Feb. 21 Feb. 23 Friday FLORIDA L. 3-7 Feb. 24 Saturday **FLORIDA** L, 2-8 Feb. 25 Sunday FLORIDA % W. 2-0 Feb. 28 Wednesday at FAU % L. 4-5 MARCH (9-9) DATE DAY **OPPONENT** TIME / RESULT March 2 Friday MAINE % L. 1-6 March 3 Saturday MAINE W, 7-6 (16) March 4 Sunday MAINE % W, 7-1 March 7 at FIU % Wednesday 1.3-5 March 9 Friday **NOTRE DAME*** % W, 3-0 March 10 Saturday NOTRE DAME* (Game 1) W. 9-0 March 10 Saturday NOTRE DAME* (Game 2) L, 5-9 (10) March 14 Wednesday at UCF W, 4-3 March 16 at Duke* Friday 1.3-4 March 17 at Duke* L, 1-4 Saturday March 18 at Duke* W. 8-2 Sunday March 21 Wednesday FAU L, 9-11 March 23 Friday VIRGINIA* W, 3-2 (11) March 24 **VIRGINIA*** % Saturday W. 1-0 March 25 **VIRGINIA*** W. 8-1 Sunday at Miami Marlins (exhibition) March 27 Tuesday 1.2-22 L, 0-1 March 28 Wednesday at FGCU March 30 Friday at Georgia Tech* L. 1-6 March 31 Saturday at Georgia Tech* L. 4-13 APRIL (6-11) TIME / RESULT DATE DAY **OPPONENT** Sunday at Georgia Tech* April 1 1.1-4 Wednesday April 4 FΔII L. 4-7 April 6 **NORTH CAROLINA*** Friday L, 4-8 (12) April 7 Saturday **NORTH CAROLINA*** L. 6-9 April 8 Sunday **NORTH CAROLINA* %** W, 7-5 (5) April 11 Wednesday UCF L. 0-4 April 13 Friday at Clemson* W, 12-11 (12) at Clemson* (Game 1) April 14 Saturday W, 6-1 April 14 Saturday at Clemson* (Game 2) 1 3-8 April 18 Wednesday **FGCU** W, 8-1 April 20 PITTSBURGH* % Friday L. 1-2 April 21 PITTSBURGH* (Game 1) Saturday L, 0-3 PITTSBURGH* (Game 1) April 21 Saturday W, 3-0 April 25 Wednesday FIU L, 6-14 at #14 Florida State* L. 0-2 April 27 Friday April 28 Saturday at #14 Florida State* 1.1-10 April 29 Sunday at #14 Florida State* W, 11-5 MAY (0-0) DATE DAY OPPONENT TIME / RESULT May 4 BETHUNE-COOKMAN Friday 7 p.m. May 5 Saturday **BETHUNE-COOKMAN** 7 p.m. May 6 May 9 Sunday **BETHUNE-COOKMAN** 1 p.m. Wednesday **FGCU** 7 p.m. May 11 Friday at Virginia Tech* 6 p.m. at Virginia Tech* May 12 Saturday 3 p.m. May 13 Sunday at Virginia Tech* 1 p.m. May 15 STETSON Tuesday 7 p.m. May 17 **BOSTON COLLEGE*** Thursday 7 p.m. May 18 May 19 Friday **BOSTON COLLEGE*** 7 p.m. **BOSTON COLLEGE*** Saturday 1 p.m. Tuesday - Sunday 2018 ACC Baseball Championship (Durham, N.C.) Mav 22-27 Home games in CAPS, played at Mark Light Field in Coral Gables, Fla.

indicates Atlantic Coast Conference game

% indicates game will be carried on 790 The Ticket | all games carried on WVUM 90.5 FM All home games carried on ACC Network Extra





UNIVERSITY INFORMATION

Location	Coral Gables, Fla.
Enrollment	15,629
Founded	1925
Nickname	Hurricanes
Colors	Orange (PMS 1665), Green (PMS 3435) and White
President	Dr. Julio Frenk
Athletics Director	Blake James
Conference	Atlantic Coast Conference
Stadium / Capacity	Alex Rodriguez Park at Mark Light Field / 4,999
Ticket Office Phone	305-284-2263

BASEBALL COACHING / SUPPORT STAFF

Head Coach	Jim Morris
Record at Miami / Seasons	1,080-471-3 (.710) / 24+
Career Division I Record / Seasons	1,584-715-4 (.697) / 36+
Career Coaching Record / Seasons	1,715-754-4 (.702) / 40+

Associate Head Coach / Recruiting Coor. / Hitting Gino DiMare (Miami, 1998)
Assistant Coach / Pitching J.D. Arteaga (Miami, 2002)
Assistant Coach / Catchers Norberto Lopez (Nova Southeastern, 1999)

Strength & Conditioning CoachBrian Gabriel (Incarnate Word, 1996)Athletic TrainerH.R. Powell (Montclair State, 2013)

Director of Baseball Operations / Camps Robert "G.M." McDaniel (FIU, 2003)

PROGRAM HISTORY

First Year of Baseball	1940
All-Time Program Record	2,554-1,055-18 (.707)
College World Series Appearances / Last	25 / 2016
College World Series Record	48-42 (.533)
NCAA Regional Appearances/ Last	45 / 2016
NCAA Regional Record	125-44 (.740)
NCAA Super Regional Appearances / Last	12 / 2016
NCAA Super Regional Record	18-11 (.621)
Last Postseason Opponent	UC Santa Barbara / 2016
	College World Series (Omaha, Neb.)
Docult	Lost 3-5

.....

POSTSEASON HISTORY

National Championships: 4 (1982, 1985, 1999, 2001)


College World Series Appearances: 25 (1974, 1978, 1979, 1980, 1981, 1982, 1984, 1985, 1986, 1988, 1989, 1992, 1994, 1995, 1996, 1997, 1998, 1999, 2001, 2003, 2004, 2006, 2008, 2015, 2016)

Super Regional Appearances: 12 (1999, 2000, 2001, 2002, 2003, 2004, 2005, 2006, 2008, 2010, 2015, 2016)

Super Regional Titles: 8 (1999, 2001, 2003, 2004, 2006, 2008, 2015, 2016)

NCAA Regional Appearances: 45 (1971, 1973, 1974, 1975, 1976, 1977, 1978, 1979, 1980, 1981, 1982, 1983, 1984, 1985, 1986, 1987, 1988, 1989, 1990, 1991, 1992, 1993, 1994, 1995, 1996, 1997, 1998, 1999, 2000, 2001, 2002, 2003, 2004, 2005, 2006, 2007, 2008, 2009, 2010, 2011, 2012, 2013, 2014, 2015, 2016)

NCAA Regional Titles: 29 (1974, 1978, 1979, 1980, 1981, 1982, 1984, 1985, 1986, 1988, 1989, 1992, 1994, 1995, 1996, 1997, 1998, 1999, 2001, 2002, 2003, 2004, 2005, 2006, 2008, 2010, 2015, 2016)



JB35EB3LL

No.	Name	B/T	POS.	HT.	WT.	Year	Hometown / High School / Previous School
0	Gregory Veliz	L/R	RHP	6-2	205	So.	Key West, Fla. (North Broward Prep)
2	Danny Reyes	R/R	OF	6-2	215	Jr.	Miami Springs, Fla. (Broward) (Florida) (Mater Academy)
4	Michael Burns	R/R	OF	5-9	180	RSr.	Littleton, Colo. (Cisco College) (Wichita St.) (Columbine)
7	Chris McMahon	R/R	RHP	6-2	190	Fr.	West Chester, Pa. (West Chester Bayard Rustin)
9	Willy Escala	R/R	INF	5-10	180	Fr.	Miami, Fla. (South Dade)
10	Romy Gonzalez	R/R	INF	6-2	200	Jr.	Miami, Fla. (American Senior)
13	Tyler Paige	R/R	INF	5-10	185	Fr.	Miami, Fla. (Westminster Christian)
14	Evan McKendry	R/R	RHP	6-3	210	So.	Pembroke Pines, Fla. (North Broward Prep)
16	Freddy Zamora	R/R	INF	6-1	180	Fr.	Miami, Fla. (Miami Killian Senior)
18	Michael Mediavilla	R/L	LHP	6-5	225	Sr.	Hialeah, Fla. (Mater Academy)
19	Jeb Bargfeldt	L/L	LHP	6-0	175	Sr.	Owasso, Okla. (Cisco College) (Wichita St.) (Owasso)
21	Hunter Tackett	R/R	OF	6-3	186	Sr.	Knoxville, Tenn. (NW Fla. St.) (Auburn) (Anderson County)
22	Albert Maury, Jr.	R/R	RHP	6-2	205	Sp.	Miami, Fla. (Belen Jesuit)
24	Michael Amditis	R/R	C	5-11	190	RFr	Boca Raton, Fla. (Boca Raton Community)
27	Daniel Epstein	L/L	LHP	6-0	175	RJr.	Weston, Fla. (University School)
28	Raymond Gil	R/R	INF	6-0	215	Fr.	Miami, Fla. (Gulliver Prep)
30	Alex Toral	L/L	1B	6-1	225	Fr.	Davie, Fla. (Archbishop McCarthy)
31	Isaac Quinones	R/R	C	5-9	189	Fr.	Pembroke Pines, Fla. (West Broward)
32	Alex Ruiz	R/R	RHP	6-1	195	Fr.	Miami, Fla. (Westminster Christian)
34	Daniel Rivero	R/R	RHP	6-3	200	So.	Davie, Fla. (Pembroke Pines Charter)
35	Andrew Cabezas	R/R	RHP	6-0	180	Jr.	Miami Gardens, Fla. (Coral Gables Senior)
36	Jeremy Cook	L/L	LHP	6-1	205	Fr.	Weston, Fla. (Flanagan)
37	Kam Lane	R/R	OF	6-2	195	Jr.	Eagle, Idaho (Salt Lake Community College) (Eagle)
38	Connor Allen	L/L	1B	6-4	210	Fr.	Merritt Island, Fla. (Merritt Island)
39	Cooper Hammond	R/R	RHP	6-3	205	RSr.	Venice, Fla. (Venice Senior)
43	Gabe Rivera	R/R	OF	5-11	210	Fr.	Miami, Fla. (Miami Killian Senior)
44	Dylan Cloonan	L/L	LHP/OF	6-2	194	Fr.	Cutler Bay, Fla. (Westminster Christian)
45	Joe Sparber	R/R	C	6-1	205	Fr.	Lincroft, N.J. (Christian Brothers Academy)
47	Michael Perez	R/R	RHP	6-1	210	RSr.	Miami, Fla. (Miami Dade College) (FIU) (Killian)
51	Tony Jenkins	R/R	OF	6-0	190	Fr.	Rockledge, Fla. (Holy Trinity Episcopal)
52	Frankie Bartow	R/R	RHP	6-3	200	Jr.	Miami, Fla. (TERRA)
99	Daniel Federman	L/R	RHP	6-0	195	Fr.	Pembroke Pines, Fla. (Archbishop McCarthy)

Head Coach: Jim Morris, Elon (1973), 25th season

Assistant Coaches: Gino DiMare, Miami (1998), 19th season

J.D. Arteaga, Miami (2002), 16th season

Norberto Lopez, Nova Southeastern (1999), third season

Student Coach: Chris Diaz, Miami (first season)

Strength & Conditioning Coach: Brian Gabriel, Incarnate Word (1996), fifth season **Director of Baseball Operations & Camps:** Robert McDaniel, FIU (2003), 16th season


Athletic Trainer: H.R. Powell, Montclair State (2013), third season **Communications**: Camron Ghorbi, Miami (2011), seventh season

PRONUNCIATION GUIDE

Michael Amditis am-DEE-tiss J.D. Arteaga ar-tee-AH-gah Jeb Bargfeldt BARG-feld bar-TOE Frankie **Bartow** Andrew Cabezas kuh-BAY-suss duh-MAWR-ee Gino **DiMare** Michael Mediavilla med-EE-uh-VEE-uh Isaac Quinones keh-NYO-nez Danny **Reyes** RAY-iss Gregory Veliz vuh-LEEZ









JIM MORRIS

HEAD COACH

THE HURRICANES' SKIPPER

1999 & 2001 National Coach of the Year (*CBN*) 1999 & 2001 National Coach of the year (*ABCA*) 1994 Coach of the Year (*Baseball America*) 2008 ACC Coach of the Year



It doesn't matter if his roster is full of rookies or veterans, University of Miami head coach Jim Morris continues to produce some of college baseball's most consistent and dominant teams entering his 25th and final season in Coral Gables. With a talented staff around him, Morris' Hurricanes are continually the class of collegiate baseball, having won national titles in 1999 and 2001 and the ACC Baseball Regular Season Championship in 2008, 2014 and 2016.

In his 24-season tenure at Miami, no program has qualified for the College World Series as much as Morris and his Hurricanes. Miami, which has qualified for the NCAA Tournament on 45 occasions, has made it to Omaha in 13 of Morris' 24 seasons in Coral Gables - including most recently in 2016, when Miami was awarded the No. 3 national seed for the NCAA postseason.

Morris set an NCAA record for guiding a program to the CWS in each of his first six years at UM. In addition, Morris has won 17 of 23 NCAA Regional appearances at UM, including a record 13 straight to start his tenure in Coral Gables. His teams qualified for NCAA Regionals for a streak of 32 straight years, beginning with his final nine seasons (1985-1993) at Georgia Tech and his first 23 seasons at Miami (1994-2016).

A three-time national coach of the year and 2008 Atlantic Coast Conference Coach of the Year, Morris has directed the Hurricanes to a 1,079-468-3 (.703) mark since arriving in 1994. Including his 12 seasons at Georgia Tech (1982-93), Morris has forged a 1,583-713-4 (.693) Division I record in 36 years as a head coach. Overall, Morris has been the head coach at the collegiate level for 40-plus seasons, spending the first four at DeKalb (Ga.) C.C. from 1976-79, and has recorded a 1,714-751-4 (.698) mark.

In addition to carrying on Miami's great baseball reputation in the last 24 years, Morris personally led the charge in the construction of Alex Rodriguez Park, and logged hundreds of hours raising funds for the stadium's renovation prior to its reopening in 2009.

Two Hurricanes were selected in the 2017 Major League Baseball First-Year Player Draft; junior outfielder Carl Chester was selected in the 12th round by Tampa Bay and junior righhander Jesse Lepore was drafted in the 24th round by Colorado. The Hurricanes finished sixth in the overall ACC standings in 2017 and advanced to the semifinals of the ACC Championship in Louisville, Ky.

Morris reached two coaching milestones in 2016, as he led the program to its 25th College World Series appearance in history, its third straight ACC Coastal Division title and the program's second ACC Regular Season Championship in a three-year span.

Morris became just the sixth coach in the history of Division I baseball to reach the 1,500-win plateau when Miami topped Louisville 8-4 in dramatic fashion on March 18, 2016. Eight days later, Miami topped Clemson 5-4 in 11 innings - also in walk-off fashion - to send Morris to his 1,000th win at the helm of the Hurricanes.

Under his direction, the Hurricanes set the program record for fielding percentage with a sparkling .983 mark in 2016, a figure that ranked best nationwide. Seven Hurricanes were selected in the 2016 Major League Baseball First-Year Player Draft, including the program's first first-round selection since 2010 in catcher Zack Collins (No. 10, Chicago



White Sox). Morris also helped guide two Hurricanes to a pair of major awards: Collins became the first Hurricane to win the Johnny Bench Award as the nation's top collegiate catcher in 2016, while Bryan Garcia set the program saves record and became the first Hurricane to win the NCBWA Stopper of the Year Award.

Morris entered 2015 as among the winningest active coaches in Division I baseball with 1,435 wins. He wasted little time in moving up the record books, moving into sole possession of eighth place in all-time wins (1,439) on Feb. 15 with a 25-4 win over Rutgers and then seventh place with a 9-5 win over Louisville on March 7 (1,445).

Miami captured the 2014 ACC Regular Season Championship under his watch, recording 24 wins in conference play for the first time in program history. Morris reached two coaching milestones in the first half of the 2014 season. He became just the eighth Division I coach to reach 1,400 wins in a 5-2 win over Boston College on March 8, and won his 900th game at Miami in a 7-1 upset of No. 3 Virginia on March 22.

Among the players Morris coached at Miami that have gone on to play in the Major Leagues are Peter O'Brien (Kansas City), Chris Hermann (Arizona), Yasmani Grandal (Los Angeles Dodgers), Jemile Weeks (Boston), Danny Valencia (Oakland), Jon Jay (Chicago), Yonder Alonso (Oakland), Ryan Braun (Milwaukee), Ryan Jackson (St. Louis), Pat Burrell (Philadelphia), Alex Cora (New York Mets), Bobby Hill (San Diego), Aubrey Huff (Detroit), Chris Perez (Cleveland), Cesar Carrillo (San Diego), Brian Barton (St. Louis), Gaby Sanchez (Florida), Charlton Jimerson (Houston), Jay Tessmer (New York Yankees), Danny Graves (Cincinnati) and Jason Michaels (Houston), among many others. From his days at Georgia Tech include Nomar Garciaparra (Los Angeles), Jay Payton (Oakland) and Jason Varitek (Boston).

FAMILY MAN

Coach Morris and his wife Nhan live in Miami with their six-year old son, James W. Morris IV (Will).





MIAMI HOSTS WILDCATS IN WEEKEND SERIES

- The University of Miami will continue its 25th and final season under the direction of head coach **Jim Morris** with a weekend series against visiting Bethune-Cookman at Mark Light Field (May 4-6).
- The series marks Miami's final nonconference weekend of the year; the Hurricanes close with an ACC road series at Virginia Tech (May 11-13) and an ACC home series with Boston College (May 17-19).
- Miami carries a commanding 34-6 all-time series record against Bethune-Cookman, with all 40 games taking place in Coral Gables. Head coach **Jim Morris** has a sparkling 31-6 all-time mark vs. the Wildcats as head coach at Miami. The Hurricanes took two of three games from Bethune-Cookman in a series last year (May 5-7, 2017).
- Senior lefthander Jeb Bargfeldt (2-3, 3.75 ERA) will oppose Bethune's RHP **Tyler Norris** (3-5, 3.97 ERA) in Friday's series opener.

MORRIS CLOSING LEGENDARY 41-YEAR CAREER

- Head coach **Jim Morris** the fifth-winningest coach in the history of Division I baseball and second-winningest active coach - is in his 25th and final season at the helm in Coral Gables in 2018. This season marks Morris' 41st as a head coach in the college baseball ranks.
- The "Jim Morris Final Season" logo will be painted behind home plate for all home games at The Light, and a jersey patch with the logo will adorn every one of the Hurricanes' uniform combos.

WEEKEND REWIND: UM CRASHES FSU'S PARTY

- Florida State head coach Mike Martin was searching for the Division I wins record Sunday, April 29, but Miami head coach **Jim Morris** and the Hurricanes crashed the party in an 11-5 win in Tallahassee against the rival Seminoles.
- The Hurricanes received a five-RBI day from freshman Isaac Quinones that included his first collegiate homer - a three-run shot to salvage the series in front of 5,000+ fans at Dick Howser Stadium.
- In the last regular season meeting between the two teams under two iconic coaches, the Hurricanes ensured Morris would exit with an all-time winning record against the rival Seminoles (59-57-1).

FINAL MONTH OF REGULAR SEASON BEGINS

- The University of Miami opens the month of May the final month of the regular season - Friday against Bethune-Cookman (7 p.m.).
- The Hurricanes have five nonconference games remaining, including three vs. Bethune-Cookman, Miami also has midweek matchups remaining with FGCU (May 9) and Stetson (May 15).
- Miami has two remaining Atlantic Coast Conference series remaining; three games at Virginia Tech (May 11-13) and three games at home against Boston College (May 17-19).

ZAMORA A FROSH ALL-AMERICA CANDIDATE

- Freshman shortstop **Freddy Zamora** has been one of Miami's top players in his first season, and leads the Hurricanes in several offensive categories in 2018.
- Zamora ranks first or is at least tied for first on Miami in hits (50). runs (23), at bats (161), doubles (nine), triples (three), total bases (68), slugging percentage (.422) and on-base percentage (404).
- He also leads UM in walks (21), hit-by-pitch (five), steals (14), stolen base attempts (17) and fewest strikeouts (14).

MORRIS ERA: YEAR BY YEAR

MO	KKIS EKA. TEAK DI	IEAR
2018		18-25
2017		31-27
2016	College World Series	50-14
2015	College World Series	50-17
2014	NCAA Regional	44-19
2013	NCAA Regional	37-25
2012	NCAA Regional	36-23
2011	NCAA Regional	38-23
2010	NCAA Super Regional	43-20
2009	NCAA Regional	38-22
2008	College World Series	53-11
2007	NCAA Regional	37-24
2006	College World Series	42-24
2005	NCAA Super Regional	41-19-1
2004	College World Series	50-13
2003	College World Series	45-17-1
2002	NCAA Super Regional	34-29
2001	National Champions	53-12
2000	NCAA Super Regional	41-19-1
1999	National Champions	50-13
1998	College World Series	51-12
1997	College World Series	51-18
1996	College World Series	40-14
1995	College World Series	48-17

LAST TEN MATCHUPS (Miami, 9-1)

49-14

1994 College World Series

5/7/17	UM 7, B-CU1 (Coral Gables)
5/6/17	B-CU 7, UM 3 (Coral Gables)
5/5/17	UM 6, B-CU 5 (Coral Gables
5/10/16	UM 14, B-CU 7 (Coral Gables)
3/23/16	UM 5, B-CU 4 (Coral Gables)
5/6/15	UM 14, B-CU 0 (Coral Gables)
4/1/15	UM 13, B-CU 3 (Coral Gables)
6/1/14	UM 10, B-CU 0 (Coral Gables)
5/30/14	UM 1, B-CU 0 (Coral Gables)
4/2/14	UM 10, B-CU 1 (Coral Gables)

WINNINGEST ACTIVE COACHES (5/3)

- 1) Mike Martin (Florida State) 1,975
- 2) JIM MORRIS (Miami) 1.584
- 3) Mike Fox (North Carolina) 1,419
- 4) Paul Mainieri (LSU) 1,404
- 5) John Anderson (Minnesota) 1,274

USA TODAY POLL (4/30)

- 1) Florida*
- 2) Stanford
- 3) Oregon State
- 4) Arkansas
- 5) Mississippi
- 6) North Carolina*
- 7) UCL A
- 8) Texas Tech
- 9) Clemson*
- North Carolina State
- 11) Southern Mississippi
- 12) Duke*
- 13) Kentucky
- 14) East Carolina
- 15) Florida State*
- 16) Coastal Carolina
- 17) Indiana
- 18) Texas A&M
- 19) Oklahoma State
- 20) Georgia
- 21) Vanderbilt
- 22) Minnesota
- 23) Connecticut
- 24) Texas
- 25) Tennessee Tech

2018 ACC PRESEASON POLL

Atlantic Division

- 1) Florida State (13) 95
 - 2) Louisville 78
 - 3) Clemson 70
 - 4) NC State 53
- 5) Wake Forest (1) 52
- 6) Boston College 25
- 7) Notre Dame 19

Coastal Division

- 1) North Carolina (12) 96
 - 2) Virginia (2) 83
 - 3) Duke 62
 - 4) MIAMI 60
 - 5) Georgia Tech 46
 - 6) Virginia Tech 27

 - 7) Pittsburgh 18

Overall Champion:

Florida State (10)

North Carolina - 3

Wake Forest - 1







^{*} indicates 2018 opponent

YOUNGSTERS PRODUCING IN SECOND HALF

- Miami has started 10 different true freshman and one redshirt freshman this season and the results have been impressive. The Hurricanes also battled early injuries to some top contributors.
- Freddy Zamora leads the Hurricanes with a .311 average, and right behind him is **Isaac Quinones** (.309). Freshman **Willy Escala** has at least one hit in 28 of his past 34 games, while freshman Daniel **Federman** has one of the lowest ERAs on the team at 2.36. He has totaled 49.2 innings on the hill this year - fourth most on Miami.
 - Freshman 1B **Alex Toral** is second on UM with 20 walks this year.

FEDERMAN DOING IT ALL IN FIRST SEASON

- Freshman **Daniel Federman** has been impressive in many roles, including a midweek starter, despite picking up a loss in his last start.
- Federman's 2.36 ERA is lowest among all qualifying pitchers and the second-lowest mark among any Miami pitcher on staff.
- On March 28 against FGCU, Federman was a hard-luck loser in a 1-0 loss vs. the Eagles (March 28). Federman allowed just four hits and had a career-high seven strikeouts against the Eagles. The one run he allowed was unearned, as Miami fell in a pitchers' duel.
- Federman is holding opponents to a paltry .202 batting average this season. He has made four starts and totaled 19 appearances.

UM RECOVERING FROM MIDYEAR INJURY BUG

- Freshman Chris McMahon (meniscus), junior Danny Reyes (torn ligament in thumb) and redshirt freshman catcher **Michael Amditis** (bone bruise) were among the Canes battling early injuries.
- Amditis made his return with a start behind the plate on March 30 and McMahon returned the same day. McMahon has made five appearances this season, including three straight midweek starts.
- Reyes, who was hurt sliding on Feb. 25 against Florida, missed 25 games this season before returning in Game 1 at Clemson (April 13).
- The Hurricanes have already lost relievers Albert Maury, Jr., and Alex Ruiz to season-ending Tommy John surgeries.

CABEZAS ENJOYING MOVE TO THE ROTATION

- In the series finale against Duke on March 18, junior righthander **Andrew Cabezas** made his first start since a 2016 NCAA Super Regional game against Boston College.
- The results were impressive Cabezas tossed six shutout innings for Miami and struck out five batters. Since that game, Cabezas has been Miami's No. 3 starter and has been impressive in that role.
- He matched his outing with another six innings against No. 24 Virginia to finish off a sweep on March 25.
- More recently, Cabezas earned the first ACC Pitcher of the Week honors of his career for a dominant performance vs. Pitt on April 21. Cabezas threw the first complete game shutout by a Miami hurler since May 14, 2015 and matched a career high with 11 strikeouts.
 - Last time, Cabezas tossed seven innings at FSU in a win (April 29)

HIGH EXPECTATIONS

• The Hurricanes were ranked in the top 25 in three preseason polls: #9 by Perfect Game, #20 by Collegiate Baseball Newspaper and #24 in the USA TODAY preseason coaches poll.

2017 RETURNING TEAM LEADERS

OFFENSE

Average: Amditis (.357) Games Plaved: Gonzalez (58) Games Started: Gonzalez (58)

At Bats: Gonzalez (223) Runs: Gonzalez (37)

Hits: Gonzalez (59)

Doubles: Gonzalez (9)

Triples: Burns (3)

Home Runs: Gonzalez (11) Runs Batted In: Gonzalez (38)

Total Bases: Gonzalez (103)

Slugging: Gonzalez (.462)

Walks: Gonzalez (27) On-Base: Amditis (.438)

Steals: Gonzalez (13)

PITCHING

ERA: Cabezas (2.15) Wins: Bargfeldt (7) Losses: Mediavilla (5) **Appearances**: Cabezas (35) **Starts:** Bargfeldt (15) Complete Games: Bargfeldt (1) Saves: Bartow (12) **Innings**: Barqfeldt (87.0) Hits Allowed: Bargfeldt/Mediavilla (62)

Runs Allowed: Mediavilla (45) Earned Runs Allowed: Mediavilla (37) Walks: Mediavilla (40)

Strikeouts: Cabezas (80) Wild Pitches: Mediavilla (9) **B/AVG**: Veliz (.166)

Carl Chester (3/21/2015 vs. Wake Forest)

THE LAST TIME A HURRICANE...

Led Off Game with HR.... Back-to-Back Games with Leadoff HR ... Charlton Jimerson (6/09/2001, 6/11/2001) Had Six Hits in a Game... Five Hits...

Two Hits in One Inning... Hit Three HR's in a Game...

Two HR's...

Hit Two HR's in One Inning...

Hit Pinch Hit HR... Hit Inside the Park HR...

Hit Grand Slam... Hit for the Cycle...

Mark Sobolewski (3/18/2008 vs. Cornell) George Iskenderian (6/12/2015 vs. FAU) Zack Collins (3/6/2016 vs. Manhattan) David Thompson (5/15/2015 vs. Georgia Tech) Romy Gonzalez (5/5/2017 vs. Bethune-Cookman) Kevin Brown (3/16/1999 vs. Ohio State) Johnny Ruiz (4/8/2017 vs. Duke) Paco Figueroa (5/8/2005 vs. Jacksonville) Michael Burns (4/22/2017 vs. Florida State) Gaby Sanchez (5/2/2003 vs. Pace)

Recorded 10 RBI in One Game... Nine RBI... Eight RBI...

Seven RBI... Six RBI...

Kevin Brown (5/27/2001 vs. Stetson) David Thompson (5/15/2015 vs. Georgia Tech) Danny Valencia (4/9/2005 vs. Virginia) Michael Burns (3/12/2017 vs. Georgia Tech) Jacob Heyward (5/16/2015 vs. Georgia Tech)

Threw Complete Game Shutout... Recorded Back-to-Back CG's... Recorded CG 1-Hit S/O... Recorded a Perfect Game... Recorded a No-Hitter (non-PG)...

Andrew Cabezas (4/21/2018 vs. Pitt (2)) David Gil (5/12/2000, 5/27/2000) Thomas Woodrey (5/14/2015 vs. Georgia Tech) Javi Salas (3/4/2014 vs. Villanova) Alex Fernandez (3/18/1989 vs. Maine)

Struck Out 10 Batters... Recorded Three-Pitch Inning... Recorded Three Pickoffs in a Game... Recorded Three-Pitch Inning...

Andrew Cabezas (4/21/2018 vs. Pitt (2)) Chris Hernandez (6/2/2010 vs. Florida) Brian Walker (3/16/2001 vs. East Carolina) Chris Hernandez (6/2/2010 vs. Florida)







McKENDRY SHINING IN SOPHOMORE SEASON

- Sophomore RHP Evan McKendry has been one of Miami's brighest stars this season, emerging as the top strikeoutp pitcher on staff in a breakthrough year.
- McKendry's 89 strikeouts are tied for the second-most in the ACC entering the weekend and his 11.9 strikeouts-per-nine ranking is the third-best in the ACC, behind only Griffin Roberts and RJ Freure.
- McKendry was named ACC Co-Pitcher of the Week on March 26. earning his third honor of the season and fourth by a Hurricane this year. He tossed seven shutout innings, striking out a career high-tying 12 batters in a 1-0 win over Virginia.
- McKendry tossed the first complete game of his career in a dominant effort at #8 Clemson on April 14, and followed that up with a nine-strikeout performance in 6.2 innings vs. Pitt on April 21.
- McKendry was also named ACC Pitcher of the Week Feb. 26 after helping Miami hand No. 1 Florida its first loss of the season on Feb. 25.

'FAB-5' A BIG PART OF MIAMI INFIELD IN 2018

- Four true freshmen and one redshirt freshman comprised the University of Miami's starting infield during the opening weekend against Rutgers, marking the first time in Jim Morris' 25 years that such a young group started in the field. That group got even younger when an all-true freshman infield started in Miami's series at Duke.
- 1B Alex Toral, 2B Willy Escala, SS Freddy Zamora, 3B Raymond **Gil** and C **Michael Amditis** all started in each of the three games against Rutgers. C Isaac Quinones emerged as starting catcher in Amditis' absence after he suffered a bone bruise vs. FAU (Feb. 28).

FRESHMEN SEEING KEY ROLES IN FIRST YEARS

- Miami's top three hitters Freddy Zamora (.311), Isaac Quinones (.309) and Willy Escala (.291) - are all true freshmen.
- Of Miami's 14 players who have started 12 or more games, eight are freshmen - players above, as well as **Dylan Cloonan** (15), **Tony** Jenkins (18), Raymond Gil (23), Alex Toral (28) & Gabe Rivera (14).

JEB! SOUTHPAW DELIVERING ON FRIDAYS

- Senior lefthander **Jeb Bargfeldt**, an All-ACC Second Team selection a season ago, picked up where he left off in his first start of the season, tossing five innings to pick up a win against Rutgers on Opening Day.
- In 26 career starts at the University of Miami, Bargfeldt has allowed two or fewer total runs in 18, including vs. Rutgers, Maine, Notre Dame, Virginia, Pittsburgh and Florida State this year.

TORAL. RIVERA IN ELITE COMPANY WITH HRS

- Freshman 1B **Alex Toral** joined elite company when he swatted his first hit as a Hurricane over the fence for a three-run home run in a 7-5 win over Rutgers on Sat., Feb. 17.
- Toral became the first Hurricane to connect on a home run for his first collegiate hit since Chicago White Sox' first-round draft pick **Zack Collins** did so in 2014. The last player before Collins did it was Cleveland Indians' All-Star slugger Yonder Alonso in 2006.
- Freshman **Gabe Rivera** managed the same feat in a game against Georgia Tech on March 30, crushing a two-run homer. Rivera has two home runs and nine RBI this season in 19 games.

MORRIS ERA: OPENING DAY

Jim Morris Era (22-3)

2018	Rutgers	W, 7-1
2017	Rutgers	W, 3-0
2016	Rutgers	W, 4-1
2015	Rutgers	W, 5-2
2014	Maine	W, 6-3
2013	Rutgers	W, 5-4
2012	Rutgers	W, 6-2
2011	Rutgers	W, 2-1 (11)
2010	Rutgers	W, 12-1
2009	Rutgers	W, 6-1
2008	Cincinnati	W, 3-1
2007	Mercer	L, 5-6
2006	FIU	W, 17-3
2005	FIU	W, 7-0
2004	Florida	L, 0-3
2003	FIU	W, 12-7
2002	Tennessee	W, 5-4
2001	FAU	W, 9-3
2000	Lynn	W, 5-4
1999	Barry	W, 8-3
1998	Barry	W, 9-0
1997	Hawai'i	L, 2-3
1996	Barry	W, 25-0
1995	FAU	W, 5-2
1994	Barry	W, 8-0

ACC YEAR-BY-YEAR RECORDS

	S I EVIV	DI TEAR RECORDS
2018	11-13	T-Fourth Place, Coastal
2017	16-13	Third Place, Coastal
2016	21-7	First Place, Coastal
2015	22-8	First Place, Coastal
2014	24-6	First Place, Coastal
2013	14-16	Fifth Place, Coastal
2012	16-14	Third Place, Coastal
2011	19-10	Fourth Place, Coastal
2010	20-10	Third Place, Coastal
2009	18-12	Third Place, Coastal
2008	23-5	First Place, Coastal
2007	17-13	Third Place, Coastal
2006	17-13	Fourth Place, Coastal
2005	19-10-1	Third Place, ACC*
I		

* no Atlantic / Coastal division split

PERFECT GAME POLL (4/30)

- 1) Florida*
- Stanford
- 2) 3) Oregon State
- 4) Mississippi
- 5) North Carolina State
- 6) Clemson*
- Arkansas
- Texas Tech
- UCI A
- 10) Southern Mississippi
- 11) North Carolina*
- 12) Indiana
- Vanderbilt 13)
- 14) Duke*
- 15) East Carolina
- 16) Florida State
- 17) Texas A&M
- 18) Vanderbilt
- 19) Minnesota
- 20) Auburn
- 21) Oklahoma State
- 22) South Florida
- 23) Coastal Carolina
- 24) Jacksonville
- 25) Texas

COLLEGIATE BASEBALL POLL (4/30)

- Stanford
- 2) Florida*
- 3) UCI A
- 4) North Carolina*
- 5) Oregon State
- Arkansas
- North Carolina State
- 8) Clemson*
- 9) Duke*
- 10) Georgia
- 11) Mississippi
- 12) Oklahoma State
- 13) Michigan
- 14) South Carolina
- 15) Vanderbilt
- 16) Texas Tech
- 17) Southern Mississippi
- 18) Texas
- 19) Houston
- 20) St. John's
- 21) Tennessee Tech
- 22) Texas A&M
- 23) Minnesota
- 24) Coastal Carolina
- 25) East Carolina



^{*} indicates 2018 opponent

^{*} indicates 2018 opponent

SUAREZ CALLED UP BY SAN FRANCISCO

• Lefthander **Andrew Suarez** (2012-2015) became the 54th Hurricane to make it to MLB when he made his San Francisco debut in a start on April 11 and was called up for another start on May 1.

REYES ANOTHER IMPACT NEWCOMER

- Junior outfielder **Danny Reyes** was another key addition to the Hurricanes this offseason after transferring in from Broward College.
- A power bat from Mater Academy and a native of Miami Springs, Fla., Reves missed every game since Feb. 25 with a torn ligament in his thumb before returning for the opener at Clemson (April 13).

THE DESTINATION IS THE SAME: OMAHA

- Miami made its second straight trip to the College World Series in 2016, marking the program's 25th all-time trip to Omaha, Neb.
- Miami's 25 College World Series trips are the second-most of any program in the country. The Hurricanes have won 48 games in the College World Series, the **fourth-most** of any program; Miami's four national championships rank fifth-most.
- Since the NCAA began award national seeds prior to 1999, Miami has been among the top eight seven times.

GIL. McMAHON PICK 'THE U' OVER 'THE SHOW'

- Freshmen Raymond Gil (37th round, Oakland) and Chris **McMahon** (33rd round, Atlanta) both spurned professional overtures for a career at Miami after being selected in the 2017 MLB Draft.
- McMahon was ranked No. 76 overall in Baseball America's list of the top 500 MLB Draft-eligible prospects. Fellow freshmen **Alex** Toral (No. 199), Gabe Rivera (No. 329) and Connor Allen (No. 440) also cracked Baseball America rankings.
- Miami's class was ranked as the eighth-best group nationwide by both Baseball America and D1Baseball in their yearly rankings.

MIAMI IS #MLBU

• No school in the ACC has had more players drafted than Miami, which has seen 282 players picked into the professional ranks including seven in 2016. Since 1990, UM has produced 181 draft picks - 18 more than the next-highest ACC total (163, Clemson).

"FROM THE CORNER OF PONCE & SAN AMARO"

- For the third consecutive season, every single one of the Miami Hurricanes' home baseball games at Mark Light Field will be broadcast and carried live on ACC Network Extra.
- 790 The Ticket (WAXY-AM) will be carrying 15 regular season games as well as all postseason baseball, including the ACC Championship and NCAA tournament. J
- Joe Zagacki, the Voice of the Hurricanes, will be carrying those games on 790 The Ticket.
- WVUM 90.5 FM, the student radio station at Miami, carries every Hurricanes Baseball game, home and away. They are live on local airwaves and also at WVUM.org.
- 990 AM ESPN Deportes has also picked up a selection of games, giving Miami fans three different radio outlets to tune into Hurricanes Baseball in 2018.

D1 Baseball Poll (4/30)

- Florida* 2)
 - Stanford
- 3) Oregon State
- 4) Mississippi
- 5) **Arkansas**
- 6) North Carolina*
- **UCLA**
- 8) North Carolina State
- 9) Texas Tech
- 10) Clemson*
- 11) Southern Mississippi
- 12) East Carolina
- 13) Duke*
- 14) Kentucky
- 15) Indiana
- 16) Florida State*
- 17) Oklahoma State
- 18) Coastal Carolina
- 19) Connecticut
- 20) Minnesota
- 21) Texas A&M
- South Florida 22)
- 23) Vanderbilt
- 24) Texas
- 25) Tennessee Tech

GAME-WINNING HITS / RBI

DAIL	UFF.	PLAILK	mii/kbi	IIIIIIII
2/16	Rutgers	Amditis	FC RBI	B-2
2/17	Rutgers	Burns	2-RBI 1B	B-3
2/25	Florida	Burns	RBI 2B	B-5
3/3	Maine	Toral	RBI 1B	B-15
3/4	Maine	Jenkins	2-RBI 3B	B-4
3/9	ND	Tackett	2-RBI 2B	B-2
3/10	ND (1)	Escala	solo HR	B-3
3/14	at UCF	Quinones	6-3 g/o	T-6
3/18	at Duke	Perez	RBI 2B	T-1
3/23	Virginia	Gil	RBI 1B	B-11
3/24	Virginia	Gonzalez	RBI 3B	B-2
3/25	Virginia	Quinones	2-RBI 2B	B-1
4/8	UNC	Zamora	2-RBI 2B	B-5
4/13	Clemson	Zamora	RBI 1B	T-12
4/14	Clemson (1)	Gonzalez	2-RBI 2B	T-4
4/18	FGCU	Gonzalez	RBI 5-3	B-1
4/21	Pitt (2)	Burns	RBI 1B	B-2
4/29	@FSU	Quinones	3-R HR	T-5

BASEBALL AMERICA POLL (4/30)

1)	Florida*	
2)	Stanford	

- 3) Mississippi
- 4) **Arkansas**
- 5) North Carolina*
- Oregon State 7)
 - North Carolina State
- 8) UCLA
- 9) Texas Tech
- 10) Clemson*
- 11) Duke*
- 12) Kentucky
- 13) Southern Mississippi
- 14) East Carolina
- 15) Coastal Carolina
- 16) Florida State*
- 17) Vanderbilt
- 18) Indiana
- 19) Oklahoma State
- 20) Texas
- 21) Houston
- 22) Minnesota
- 23) South Florida
- 24) Georgia
- Tennessee Tech 25)

HOME RUN TRACKER (17)

DATE	ODD	DLAVED	DUNC	INNING
DATE	OPP.	PLAYER	RUNS	INNING
2/16	Rutgers	Reyes	2-R	B-3
2/17	Rutgers	Toral	3-R	B-3
2/23	Florida	Perez	2-R	B-1
2/28	at FAU	Perez	2-R	T-3
3/2	Maine	Gonzalez	solo	B-6
3/10	ND (1)	Escala	solo	B-3
3/21	FAU	Gil	solo	B-2
3/31	at GT	Rivera	2-R	T-7
4/1	at GT	Gonzalez	solo	T-3
4/7	UNC	Rivera	3-R	B-1
4/7	UNC	Zamora	solo	B-7
4/13	Clemson	Gonzalez	solo	T-2
4/21	Pitt (2)	Reyes	solo	B-4
4/25	FIU	Gonzalez	solo	B-7
4/25	FIU	Reyes	solo	B-7
4/28	@FSU	Gil	solo	T-8
4/29	@FSU	Quinones	3-R	T-5








^{*} indicates 2018 opponent

^{*} indicates 2018 opponent



19 JEB BARGFELDT SR LHP OWASSO, OKLA. 6-0, 175 LB.



The Bargfeldt Profile

B/T: L/L

High School: Owasso

Junior College: Cisco (TX)

Other College: Wichita State

Career Record: 9-7
Career ERA: 2.94

Favorite Pitch: Changeup

Favorite Sport (non-baseball): Football

Favorite Movie: Lone Survior
Favorite Actor: Matt Damon
Favorite Music Type: Country

Favorite Athlete (non-baseball): Russell Wilson
Favorite Baseball Player: Madison Bumgarner

Major: Criminology / Minors: Communications, History

Senior (2018)...

Picked up where he left off in 2017 with another impressive performance on Opening Day, tossing five innings of one-run ball and picking up the win vs. Rutgers (Feb. 16)...Struggled vs. Florida (Feb. 23), allowing career-high nine hits and career high-tying five earned...Rebounded with 7.1 innings against Maine (March 2), allowing just one run with three strikeouts...Dominated in first ACC start, tossing 7.2 shutout innings in win over Notre Dame (March 9)...Surrendered four runs on four hits in 6.0 innings in ACC road opener at Duke (March 16)...Dominated vs. Virginia (March 23), allowing just two runs over season high-tying 7.2 innings with four strikeouts... Struggled vs. Georgia Tech (March 30), allowing 10 hits and five runs (four earned)...Was strong in start vs. North Carolina, tossing a quality outing with three earned runs allowed in 6.1 innings and four strikeouts...Allowed career-high six runs against Clemson (April 13)...Delivered one of the best starts of his season against Pittsburgh (April 20), striking out six in 7.0 innings with one run...Struck out season-high nine batters across eight strong innings but suffered loss at Florida State (April 27)...Has allowed two or fewer runs in 18 of 26 starts since arriving at The U in 2017.

Junior (2017)...

Served as ace of pitching staff in first season, earning second-team All-ACC honors after dominant first campaign...Finished 7-3 with 2.28 ERA...Topped rotation in almost every statistical category, including wins (seven), starts (15), ERA (2.28), innings pitched (87.0) and fewest earned runs allowed (22)...Did not miss start in ACC play, finishing with 6-2 record and eye-popping 1.63 ERA across 10 ACC starts...Totaled 60.2 innings and allowed just 11 earned runs against conference competition... Held ACC opponents to .172 batting average...At conclusion of regular season, had second-lowest ERA of any pitcher in conference (2.20) and second-lowest in ACC play (1.63)...Allowed two earned runs or fewer in 13 of 15 starts...Went at least 5.0 innings in 14 of 16 starts...Picked up win in Miami debut, tossing 5.2 innings with five strike-outs in victory over Rutgers (Feb. 18)...Charged with loss despite allowing just two runs in 6.0 innings at Florida (Feb. 25)...Struck out six batters in 6.0 innings against Georgia Tech (March 11)...Struck out career-best 10 batters in 7.0 shutout innings in win over Wake Forest (April 1)...Did not allow any runs in stretch of three starts from April 1-14...Tossed 5.0 shutout innings in win over Duke (April 9) and 5.0 shutout in back end of doubleheader at Pittsburgh (April 14)...Went 8.0 shutout innings with six strikeouts to earn win over Boston College...Tossed first complete game by Hurricane hurler since 2015 with nine innings in Game 1 of doubleheader at Virginia (May 13)...Struck out six Cavaliers and allowed just three hits...Went 7.0 innings and allowed just one run in win over Virginia Tech (May 19)...Tossed 5.0 innings and allowed two earned runs but exited with no-decision in eventual win over Wake Forest at 2017 ACC Championship in Louisville, Ky.

Before Miami...

Helped lead Cisco College to Junior College World Series in 2016...Finished only season with Wranglers with 12-1 record...Pitched at Wichita State in 2015 and finished 3-4 in 12 starts...Recorded 4.45 ERA in 58.2 innings with Shockers.

Personal...

Parents are John and Barbara...Has one brother and one sister...Father played professional baseball in Chicago Cubs organization and is current head softball coach at Tulsa...Mother works for Oklahoma Heart Institute.

BARGFELDT CAREER STATISTICS

YEAR	ERA	W-L	APP	IP	Н	R	ER	BB	SO	SV	B/AVG
2018	3.75	2-4	11	72.0	61	30	30	22	48	0	.240
2017	2.28	7-3	15	87.0	64	24	22	29	61	0	B/AVG .240 .198
CAREER	2.94	9-7	26	159.0	125	54	52	51	109	0	.217

BARGFELDT CAREER HIGHS

Innings: 9.0, at Virginia, 5/13/2017 [1] Hits: 10, at Georgia Tech, 3/30/2018 Runs: 5, at Clemson, 4/13/2018 Earned Runs: 6, at Clemson, 4/13/2018 Strikeouts: 10, vs. Wake Forest, 4/1/2017 Walks: 5, twice (last at Clemson, 4/13/2018)


	<u>Bargfeldt In 2018</u>													
DATE	OPPON.	W/L	IP	н	R	ER	ВВ	K	NP					
2/16	Rutgers	W	5.0	6	1	1	1	5	85					
2/23	Florida	L	6.0	9	5	5	3	2	100					
3/2	Maine	ND	7.1	6	1	1	1	3	96					
3/9	Notre Dame	W	7.2	5	0	0	2	5	102					
3/16	@Duke	L	6.0	4	4	4	2	4	85					
3/23	Virginia	ND	7.2	6	2	2	2	4	114					
3/30	@GT	L	5.0	10	5	4	1	3	72					
4/6	UNC	ND	6.1	4	3	3	4	4	103					
4/13	@Clemson	ND	5.0	6	6	6	5	2	107					
4/20	Pitt	ND	7.0	5	1	1	0	6	98					
4/27	@FSU	L	8.0	3	2	2	3	9	122					







14 EVAN McKENDRY SO RHP PEMBROKE PINES, FLA. 6-4, 220 LB.



The McKendry Profile

B/T: R/R

High School: North Broward Prep

Career Record: 9-8
Career ERA: 3.78

Favorite Pitch: Slider

Favorite Sport (non-baseball): Football

Favorite Movie: 22 Jump Street

Favorite Actor: Kevin Hart

Favorite Band / Aritst: Drake

Favorite Athlete (non-baseball): Mike White
Favorite Baseball Player: Jose Fernandez
Major: Business / Minor: Sports Administration

Sophomore (2018)...

Has been Miami's best pitcher this season...Leads all players in the ACC with three 'ACC Pitcher of the Week' or 'Co-Pitcher of the Week' selctions... first weekend start of career vs. Rutgers (Feb. 18) and allowed four earned runs in 3.1 innings...Struck out eight batters against Scarlet Knights...Twirled six shutout innings against No. 1 Florida to hand Gators their first loss of season (Feb. 25)...Struck out eight and did not allow first hit vs. Florida until fifth inning...Earned ACC Pitcher of the Week honors for dominant performance...Tossed six innings and allowed just one run with career high-tying 10 strikeouts vs. Maine (March 4)...Named ACC Pitcher of the Week for second time in three weeks with six shutout innings vs. Notre Dame in Game 1 of a doubleheader (March 10)...Struck out career-high 12 batters to pick up third straight win on weekend...Picked up first loss since opening weekend in seven innings at Duke (March 17)...Delivered best start of his career and was named ACC Co-Pitcher of the Week for seven shutout innings with 12 strikeouts against No. 24 Virginia (March 24)...Allowed career-high nine hits and six earned runs at Georgia Tech (March 31)... Struggled vs. North Carolina (April 7), allowing seven runs with four walks in 5.1 innings...Struck out seven vs. Tar Heels...Tossed first complete game of career in Game 1 of doubleheader at then-No. 8 Clemson (April 14), allowing just one run in dominant outing...Struck out nine but picked up loss in 6.2-inning effort vs. Pitt (April 21)... Whiffed nine batters for second straight start but charged with loss in six-inning effort at Florida State (April 28).

True Freshman (2017)...

Made 18 appearances with seven starts in first season...Posted 4-2 record and 4.10 ERA in 63.2 innings...Compiled 64 strikeouts and held opponents to .236 average in impressive rookie campaign...63.2 innings and 64 strikeouts were third-most on team...Made career debut with 1.2 innings of relief against Rutgers (Feb. 19)...Picked up first win of career with scoreless inning of relief at FAU (March 1)...Totaled 5.0 shutout innings with six strikeouts and no walks in first start of career at FIU (March 8)...Went 7.0 innings, struck out six batters, surrendered two runs and earned second win of career in start against Maine (March 14)...Fanned six batters in 4.1 innings of relief against Wake Forest (April 2)...Threw 6.0 innings and allowed two earned runs with six strikeouts in win over FAU (April 19)...Delivered efficient outing vs. UCF (May 10), striking out seven batters in 6.0 innings, but picked up loss...Compiled career-high 10 strikeouts over career-long-tying 7.0 shutout innings vs. FGCU (May 16) in final midweek start of season...Allowed just two hits and two walks against Eagles...Started ACC Championship opener vs. Georgia Tech (May 23) in Louisville, Ky., and surrendered five runs with four strikeouts in first start against ACC competition.

High School/Prep...

Four-year varsity letterwinner...Ranked No. 236 player in high school class by Perfect Game...Finished senior season at North Broward Prep with 1.50 ERA and 74 strikeouts in 56.0 innings...Named to 2016 All-Broward First Team by Miami Herald...Recognized with first-team All-Broward 6A-2A honors by South Florida Sun Sentinel... Recorded 1.85 ERA with 66 strikeouts in 56.2 innings during junior year...2015 All-Broward second-team selection by Herald after junior season...2015 Honorable Mention All-Broward pick by Sentinel...Earned all-district recognition for final three years of high school.

Personal..

Parents are Dan and Veronica McKendry...Has one brother, Brendan, who plays baseball at Flagler College...Intends to major in School of Business...Father Dan played collegiate soccer, mother Veronica member of college swimming & diving team.

McKENDRY CAREER STATISTICS

YEAR	ERA	W-L	APP	IP	Н	R	ER	BB	SO	SV	B/AVG
2018	3.48	5-6	11	67.1	55	32	26	26	89	0	.216
2017	4.10	4-2	18	63.2	57	37	29	27	64	0	.236
Career	3.78	9-8	29	131.0	112	69	55	53	153	0	.225

McKENDRY CAREER HIGHS

Innings: 9.0, at Clemson (1), 4/14/2018 Hits: 9, at Georgia Tech, 3/31/2018

Runs: 7, twice (last at Georgia Tech, 3/31/2018) Earned Runs: 7, vs. North Carolina, 4/7/2018 Strikeouts: 12, twice (last vs. Virginia, 3/24/2018) Walks: 4, twice (last vs. North Carolina, 4/7/2018)

		<u>Mc</u>	Kend	dry I	n 20	<u>018</u>			
DATE	OPPON.	W/L	IP	н	R	ER	BB	K	NP
2/18	Rutgers	L	3.1	4	7	4	2	8	67
2/25	Florida	W	6.0	2	0	0	2	8	87
3/4	Maine	W	6.0	5	1	1	3	10	105
3/10	Notre Dame (1)	W	6.0	2	0	0	2	12	105
3/17	at Duke	L	7.0	7	3	3	0	5	92
3/24	Virginia	W	7.0	3	0	0	3	12	114
3/31	@GT	L	5.0	9	7	6	3	4	93
4/7	UNC	L	5.1	8	7	7	4	7	108
4/13	@Clemson (1)	W	9.0	6	1	1	2	5	121
4/21	Pitt (1)	L	6.2	3	2	2	2	9	107
4/28	@FSU	L	6.0	6	4	2	3	9	105






35 ANDREW CABEZAS

RHP

MIAMI GARDENS, FLA.

6-0. 180 LB.



The Cabezas Profile Favorite Pitch: Slider

B/T: R/R **Favorite Sport (non-baseball):** Football

High School: Coral Gables Senior Favorite Movie: Now You See Me

Career Record: 13-8 Favorite Actor: Adam Sandler

JR

Career ERA: 3.76 Favorite Music Type: EDM

Career Strikeouts: 199 Favorite Baseball Player: Marcus Stroman

Favorite Athlete (non-baseball): Dwyane Wade

Junior (2018)...

Has impressed since moving from role as team's closer to rotation prior to series at Duke (March 16-18)...Started Sunday game at Duke and tossed six scoreless innings... Start vs. Blue Devils (March 18) was first since 2016 NCAA Coral Gables Super Regional Game 3, when he helped guide Miami to the College World Series...Did not start a game as a sophomore...Starting at Miami was always his dream...Added six innings vs. Virginia in series finale (March 25) to help finish off sweep of No. 24 Cavaliers... Delivered impressive start at Georgia Tech (April 1), despite picking up loss...Struck out career-high 11 batters in career-long outing (7.2 innings) in Atlanta...Earned win last time out vs. North Carolina (April 8), helping Miami salvage series...Struck out four in 5.0 innings and scattered six hits and five runs...Struggled against #8 Clemson (April 14) in Game 2 of doubleheader, allowing career-high eight runs in 5.2 innings...Struck out nine and walked three against Tigers...Delivered best performance of career against Pittsburgh (April 21), striking out career high-tying 11 in complete game shutout...Named ACC Pitcher of the Week for performance versus Panthers... Complete game shutout was first by Miami hurler since May 14, 2015...Earned win with seven innings against Florida State in finale (April 29).

Sophomore (2017)...

Delivered sparkling season in relief, finishing with bullpen-low 2.15 ERA in 35 appearances...Recorded 5-3 record and totaled three saves...Struck out 80 batters in 62.2 innings and surrendered just 15 earned runs...Held opponents to .221 average and walked just 23 batters...Finished with 2.48 ERA in ACC play, with 38 strikeouts compared to nine walks in 32.2 innings...Struck out multiple batters in 20 of 35 appearances...Tossed 2.0 scoreless innings in season debut against Rutgers (Feb. 17)...Struck out three batters in 2.0 shutout innings at Florida (Feb. 25)...Over span of four appearances, struck out 14 batters and walked three from March 8-14...Earned first save of career with 2.0 scoreless innings against Maine (March 14)...Did not allow any earned runs for stretch of six appearances spanning 8.2 innings from March 31-April 14...Struck out multiple batters in stretch of seven straight appearances from April 22-May 10, compiling 20 strikeouts compared to three walks over that stretch in 13.1 innings...Picked up second save of career with 2.0 innings in first game of doubleheader against Virginia Tech (May 19)...Delivered best performance of career in ACC Championship pool game vs. Georgia Tech (May 23), tossing 6.1 shutout innings of relief and throwing 90 pitches...Struck out career-best 10 batters and did not allow any hits in dominant outing vs. Yellow Jackets...Earned third save of career in final outing of season, tossing scoreless ninth inning against Wake Forest (May 26).

True Freshman (2016)...

Served as one of team's primary relievers in first season, totaling 55.0 innings in 28 appearances...Made starts during final two series of regular season...Struck out 54 batters and walked 24...Held opponents to .227 average...Struck out multiple batters in 17 of 28 appearances, including stretch of six straight appearances from March 5-March 20...Made career debut with one scoreless inning against Rutgers (Feb. 21)...Struck out five in 4.2 innings in start vs. Pittsburgh (May 13)...Made two appearances in Coral Gables Regional, both against Long Beach State...Earned win against Dirtbags (June 4), pitching final 1.2 innings in relief...Made two appearances in NCAA Super Regional against Boston College...Tossed 1.2 innings of relief vs. BC in Game 2 (June 11)...Started and threw 2.2 innings in Game 3 finale vs. Eagles (June 12)... Tossed two scoreless innings of relief in College World Series debut vs. Arizona (June 18)...Struck out two batters vs. Wildcats.

High School/Prep...

Drafted in 34th round of 2015 Major League Baseball Draft by Cleveland...Played final two seasons of high school career at Coral Gables Senior HS, earning Miami Herald first-team All-Dade honors in 2015...Finished senior season at Coral Gables with 6-3 record and 84 strikeouts.

CADET	ACC	DEED	STATISTIC	C
LADEL	43 L/	AKEEK	SIALISTIC	3

YEAR	ERA	W-L	APP	ΙP	Н	R	ER	BB	SO	SV	B/AVG
2018	4.25	5-4	16	59.1	41	30	28	34	65	2	.195
2017	2.15	5-3	35	62.2	52	24	15	23	80	3	.221
2018 2017 2016	5.07	3-1	28	55.0	45	31	31	24	54	0	.227
Career	3.76	13-8	79	177.0	138	85	74	81	199	5	.215

CABEZAS CAREER HIGHS

Innings: 9.0, vs. Pittsburgh (2), 4/21/2018 Hits: 8, at Georgia Tech, 4/1/2018 Runs: 8, at Clemson (2), 4/14/2018 Earned Runs: 7, at Clemson (2), 4/14/2018

Strikeouts: 11, twice (last vs. Pittsburgh [2], 4/21/2018)

Walks: 5, at Florida State, 4/29/2018

		<u>Ca</u>	bez	<u>as ir</u>	<u>1 20</u>	<u> 18</u>			
DATE	OPPON.	W/L	IP	н	R	ER	BB	K	NP
2/17	Rutgers	S	1.2	1	0	0	1	1	28
2/18	Rutgers	ND	1.1	0	0	0	1	1	26
2/23	Florida	ND	1.0	0	0	0	1	0	13
2/25	Florida	S	3.0	1	0	0	3	5	64
2/28	at FAU	ND	0.1	0	0	0	0	1	6
3/2	Maine	L	0.0	2	3	3	2	0	24
3/3	Maine	ND	1.0	1	2	2	2	2	28
3/10	Notre Dame	L	3.2	1	4	3	2	4	57
3/14	at UCF	ND	1.0	1	0	0	1	1	16
3/18	at Duke*	W	6.0	3	0	0	1	5	74
3/25	Virginia*	W	6.0	3	-1	1	2	8	90
4/1	@GT*	L	7.2	8	4	4	3	11	105
4/8	UNC*	W	5.0	6	5	5	4	4	74
4/14	@Clemson (2)*	L	5.2	6	8	7	3	9	104
4/21	Pitt (2)*	W	9.0	3	0	0	3	11	120
4/29	@FSU	W	7.0	5	3	3	5	2	115









2018 Miami Hurricanes Baseball Game Results for Miami (FL) (as of Apr 29, 2018) (All games)



Date	Opponent	5	Score	Inns	Overall	ACC	Pitcher of record	Attend	Time
Feb 16, 2018	RUTGERS	Ν	7-1	9	1-0-0	0-0-0	Bargfeldt, J (W 1-0)	3001	3:14
Feb 17, 2018	RUTGERS	Ν	8-5	9	2-0-0	0-0-0	Hammond, C. (W 1-0)	2750	3:56
Feb 18, 2018	RUTGERS	L	5-7	9	2-1-0	0-0-0	McKendry, E. (L 0-1)	2257	3:22
Feb 21, 2018	MIZZOU	L	0-9	9	2-2-0	0-0-0	Mediavilla (L 0-1)	2202	3:20
Feb 23, 2018	#1 FLORIDA	L	3-7	9	2-3-0	0-0-0	Bargfeldt, J (L 1-1)	3596	2:43
Feb 24, 2018	#1 FLORIDA	L	2-8	9	2-4-0	0-0-0	Veliz, G. (L 0-1)	4156	2:56
Feb 25, 2018	#1 FLORIDA	Ν	2-0	9	3-4-0	0-0-0	McKendry, E. (W 1-1)	3388	2:48
Feb 28, 2018	at FAU	L	4-5	9	3-5-0	0-0-0	Mediavilla (L 0-2)	1844	3:23
Mar 02, 2018	MAINE	L	1-6	9	3-6-0	0-0-0	Cabezas, A. (L 0-1)	2290	3:05
Mar 03, 2018	MAINE	Ν	7-6	(15)	4-6-0	0-0-0	Epstein, D. (W 1-0)	2593	6:00
Mar 04, 2018	MAINE	Ν	7-1	9	5-6-0	0-0-0	McKendry, E. (W 2-1)	2368	3:03
Mar 07, 2018	at FIU	L	3-5	9	5-7-0	0-0-0	Federman, D. (L 0-1)	1715	3:05
* Mar 09, 2018	NOTRE DAME	Ν	3-0	9	6-7-0	1-0-0	Bargfeldt, J (W 2-1)	2650	2:58
* Mar 10, 2018	NOTRE DAME-1	Ν	9-0	9	7-7-0	2-0-0	McKendry, E. (W 3-1)	_	2:53
* Mar 10, 2018	NOTRE DAME-2	L	5-9	(10)	7-8-0	2-1-0	Cabezas, A. (L 0-2)	2573	3:31
Mar 14, 2018	at #19 UCF	Ν	4-3	9	8-8-0	2-1-0	Federman, D. (W 2-0)	2188	2:51
* Mar 16, 2018	at #21 Duke	L	3-4	9	8-9-0	2-2-0	Bargfeldt, J (L 2-2)	531	2:58
* Mar 17, 2018	at #21 Duke	L	1-4	9	8-10-0	2-3-0	McKendry, E. (L 3-2)	1006	2:23
* Mar 18, 2018	at #21 Duke	Ν	8-2	9	9-10-0	3-3-0	Cabezas, A. (W 1-2)	1126	3:04
Mar 21, 2018	FAU	L	9-11	9	9-11-0	3-3-0	Hammond, C. (L 1-1)	2831	3:20
* Mar 23, 2018	#24 VIRGINIA	Ν	3-2	(11)	10-11-0	4-3-0	Bartow, F. (W 1-0)	2347	3:41
* Mar 24, 2018	#24 VIRGINIA	Ν	1-0	9	11-11-0	5-3-0	McKendry, E. (W 4-2)	2962	3:00
* Mar 25, 2018	#24 VIRGINIA	Ν	8-1	9	12-11-0	6-3-0	Cabezas, A. (W 2-2)	2273	3:19
Mar 28, 2018	at Florida Gulf Coast	L	0-1	9	12-12-0	6-3-0	Federman, D. (L 1-2)	1982	2:21
* Mar 30, 2018	at Georgia Tech	L	1-6	9	12-13-0	6-4-0	Bargfeldt, J (L 2-3)	1191	2:45
* Mar 31, 2018	at Georgia Tech	L	4-13	9	12-14-0	6-5-0	McKendry, E. (L 4-3)	1648	3:00
* Apr 01, 2018	at Georgia Tech	L	1-4	9	12-15-0	6-6-0	Cabezas, A. (L 2-3)	1137	2:28
Apr 04, 2018	FAU	L	4-7	9	12-16-0	6-6-0	Federman, D. (L 1-3)	2253	3:10
* Apr 06, 2018	NORTH CAROLINA	L	4-8	(12)	12-17-0	6-7-0	Mediavilla (L 0-3)	2599	4:40
* Apr 07, 2018	NORTH CAROLINA	L	6-9	9	12-18-0	6-8-0	McKendry, E. (L 4-4)	3175	3:23
* Apr 08, 2018	NORTH CAROLINA	Ν	7-5	6	13-18-0	7-8-0	Cabezas, A. (W 3-3)	2346	2:53
Apr 11, 2018	UCF	L	0-4	9	13-19-0	7-8-0	Hammond, C. (L 1-2)	2366	3:22
* Apr 13, 2018	at #3 Clemson	N 1	12-11	(12)	14-19-0	8-8-0	Bartow, F. (W 2-0)	5350	4:35
* Apr 14, 2018	at #3 Clemson-1	Ν	6-1	9	15-19-0	9-8-0	McKendry, E. (W 5-4)	_	2:59
* Apr 14, 2018	at #3 Clemson-2	L	3-8	9	15-20-0	9-9-0	Cabezas, A. (L 3-4)	6513	2:50
Apr 18, 2018	FLORIDA GULF COAST	Ν	8-1	9	16-20-0	9-9-0	McMahon, C. (W 1-0)	2197	2:55
* Apr 20, 2018	PITTSBURGH	L	1-2	9	16-21-0	9-10-0	Federman, D. (L 1-4)	2478	2:37
* Apr 21, 2018		L	0-3	9	16-22-0	9-11-0	McKendry, E. (L 5-5)	2066	3:05
* Apr 21, 2018		Ν	3-0	9	17-22-0	10-11-0	Cabezas, A. (W 4-4)	3123	2:26
Apr 25, 2018			6-14	9	17-23-0	10-11-0	McMahon, C. (L 1-1)	2259	3:57
* Apr 27, 2018	at #14 Florida State	L	0-2	9	17-24-0	10-12-0	Bargfeldt, J (L 2-4)	4432	2:32
* Apr 28, 2018		L	1-10	9	17-25-0	10-13-0	McKendry, E. (L 5-6)	5356	2:42
* Apr 29, 2018			11-5	9	18-25-0		Cabezas, A. (W 5-4)	5377	3:44
							, ,		

() extra inning game



2018 Miami Hurricanes Baseball Overall Statistics for Miami (FL) (as of Apr 29, 2018) (All games Sorted by Batting avg)



Record: 18-25 Home: 13-14 Away: 5-11 ACC: 11-13

Player	avg	gp-gs	ab	r	h	2b	3b	hr	rbi	tb	slg%	bb	hp	SO 9	gdp	ob%	sf	sh	sb-att	ро	а	е	fld%_
Freddy Zamora	.311	43-43	161	23	50	9	3	1	20	68	.422	21	5	14	2	.404	1	4	14-17	60	94	11	.933
Isaac Quinones	.309	34-33	123	15	38	9	0	1	19	50	.407	12	5	38	5	.387	2	0	1-1	238	17	1	.996
Willy Escala	.291	42-42	148	18	43	5	0	1	8	51	.345	14	4	53	1	.367	0	4	7-13	83	115	6	.971
Michael Burns	.256	43-43	156	20	40	7	2	0	18	51	.327	22	5	33	2	.366	0	0	6-9	81	5	2	.977
Romy Gonzalez	.250	41-41	156	21	39	5	2	4	21	60	.385	12	4	46	2	.318	1	2	13-16	44	42	2	.977
Hunter Tackett	.232	31-28	99	14	23	2	1	0	12	27	.273	10	4	36	1	.322	2	3	1-3	47	1	1	.980
Michael Perez	.200	26-21	75	7	15	1	2	2	9	26	.347	12	2	24	3	.322	1	0	1-1	1	10	3	.786
Tony Jenkins	.189	26-18	74	9	14	2	1	0	6	18	.243	12	2	28	2	.318	0	0	2-7	34	0	1	.971
Raymond Gil	.184	35-23	87	11	16	5	0	2	10	27	.310	9	1	39	0	.265	1	3	3-4	108	24	7	.950
Alex Toral	.165	32-28	91	9	15	4	0	1	10	22	.242	20	3	39	0	.328	2	0	3-4	223	13	3	.987
Kam Lane	.333	16-0	3	2	1	0	0	0	0	1	.333	0	0	1	0	.333	0	0	1-1	1	0	0	1.000
Dylan Cloonan	.254	24-15	63	8	16	6	0	0	5	22	.349	10	1	21	2	.365	0	1	0-2	24	1	2	.926
Danny Reyes	.250	16-16	60	7	15	5	0	3	7	29	.483	1	2	18	0	.281	1	0	1-1	10	0	0	1.000
Gabe Rivera	.232	19-14	56	6	13	2	1	2	9	23	.411	4	4	17	1	.323	1	0	0-1	23	2	3	.893
Michael Amditis	.215	20-17	65	7	14	3	0	0	8	17	.262	3	1	15	1	.257	1	1	0-0	144	9	3	.981
Tyler Paige	.067	14-4	15	4	1	0	0	0	2	1	.067	8	1	7	0	.417	0	1	0-1	12	14	1	.963
Connor Allen	.000	4-1	6	0	0	0	0	0	0	0	.000	0	1	5	0	.143	0	0	0-0	8	0	0	1.000
Joe Sparber	.000	4-0	1	0	0	0	0	0	0	0	.000	0	0	1	0	.000	0	0	0-0	2	1	0	1.000
Totals	.245	43	1439	181	353	65	12	17	164	493	.343	170	45	435	22	.341	13	19	53-81	1161	414	59	.964
Opponents	.235	43	1456	210	342	58	9	25	184	493	.339	169	38	385	23	.327	14	15	27-39	1158	386	40	.975

LOB - Team (347), Opp (321). DPs turned - Team (32), Opp (30).

(All games Sorted by Earned run avg)

	I					ı						ı				1					
Player	era	w-I	app gs	cg	sho	SV	ip	h	r	er	bb	SO	2b	3b	hr	b/avg	wp	hp	bk s	sfa s	<u>sha</u>
Daniel Federman	2.36	1-4	19 4	1	0/0	0	49.2	37	23	13	16	49	4	1	4	.202	3	0	0	4	2
Evan McKendry	3.48	5-6	11 11	1	0/3	0	67.1	55	32	26	26	89	10	2	1	.216	8	7	0	1	2
Jeb Bargfeldt	3.75	2-4	11 11	1	0/1	0	72.0	64	30	30	22	48	12	2	6	.240	1	6	1	0	2
Andrew Cabezas	4.25	5-4	16 7	2	1/1	2	59.1	41	30	28	34	65	10	0	1	.195	8	8	1	2	2
Cooper Hammond	2.18	1-2	20 0	0	0/1	3	20.2	30	14	5	2	15	6	0	2	.345	0	2	0	2	2
Frankie Bartow	2.77	2-0	16 0	0	0/2	2	26.0	22	9	8	11	24	0	0	1	.224	4	2	0	0	0
Greg Veliz	3.31	0-1	4 4	0	0/0	0	16.1	12	11	6	14	26	0	1	1	.197	4	3	1	1	1
Chris McMahon	3.86	1-1	5 3	0	0/0	0	23.1	19	11	10	7	18	5	2	1	.224	2	1	0	0	2
Jeremy Cook	4.58	0-0	19 0	0	0/0	0	17.2	18	9	9	16	16	1	0	2	.273	4	6	0	3	0
Dylan Cloonan	6.23	0-0	4 0	0	0/0	0	4.1	6	7	3	5	2	1	0	0	.316	0	0	0	0	0
Michael Mediavilla	6.31	0-3	14 3	0	0/0	0	25.2	30	26	18	13	31	5	1	5	.288	5	1	0	1	2
Daniel Epstein	14.54	1-0	7 0	0	0/0	0	4.1	8	7	7	1	1	4	0	1	.400	2	1	0	0	0
Daniel Rivero	27.00	0-0	1 0	0	0/0	0	0.1	0	1	1	2	1	0	0	0	.000	0	1	0	0	0
Totals	3.81	18-25	43 43	5	5/4	7	387.0	342	210	164	169	385	58	9	25	.235	41	38	3	14	15
Opponents	3.57	25-18	43 43	0	5/5	13	386.0	353	181	153	170	435	65	12	17	.245	39	45	4	13	19

PB - Team (11), Amditis, M. 7, Quinones, I. 4, Opp (9). Pickoffs - Team (7), Bargfeldt, J 3, McKendry, E. 2, Veliz, G. 1, Hammond, C. 1, Opp (5).



2018 Miami Hurricanes Baseball Overall Statistics for Miami (FL) (as of Apr 29, 2018) (All games Sorted by Fielding pct)



Player	С	ро	а	е	fld%	dp	sba	csb	sba%	pb	ci
Cooper Hammond	12	2	10	0	1.000	0	4	2	.667	0	0
Danny Reyes	10	10	0	0	1.000	0	0	0		0	0
Connor Allen	8	8	0	0	1.000	2	0	0		0	0
Chris McMahon	8	3	5	0	1.000	0	2	0	1.000	0	0
Frankie Bartow	6	2	4	0	1.000	0	0	1	.000	0	0
Joe Sparber	3	2	1	0	1.000	0	0	0		0	0
Kam Lane	1	1	0	0	1.000	0	0	0		0	0
Isaac Quinones	256	238	17	1	.996	2	12	6	.667	4	0
Alex Toral	239	223	13	3	.987	14	0	0		0	0
Michael Amditis	156	144	9	3	.981	0	9	3	.750	7	0
Hunter Tackett	49	47	1	1	.980	1	0	0		0	0
Romy Gonzalez	88	44	42	2	.977	7	0	0		0	0
Michael Burns	88	81	5	2	.977	0	0	0		0	0
Tony Jenkins	35	34	0	1	.971	0	0	0		0	0
Willy Escala	204	83	115	6	.971	24	0	0		0	0
Tyler Paige	27	12	14	1	.963	1	0	0		0	0
Jeb Bargfeldt	20	2	17	1	.950	1	2	4	.333	0	0
Raymond Gil	139	108	24	7	.950	10	0	0		0	0
Freddy Zamora	165	60	94	11	.933	19	0	0		0	0
Dylan Cloonan	27	24	1	2	.926	0	0	0		0	0
Andrew Cabezas	11	4	6	1	.909	0	2	0	1.000	0	0
Gabe Rivera	28	23	2	3	.893	0	0	0		0	0
Michael Mediavilla	5	1	3	1	.800	0	0	1	.000	0	0
Michael Perez	14	1	10	3	.786	0	0	0		0	0
Jeremy Cook	4	1	2	1	.750	0	1	2	.333	0	0
Greg Veliz	4	0	3	1	.750	0	4	0	1.000	0	0
Daniel Federman	15	2	9	4	.733	0	2	1	.667	0	0
Evan McKendry	12	1	7	4	.667	0	3	1	.750	0	0
Daniel Epstein	0	0	0	0	.000	0	1	0	1.000	0	0
Daniel Rivero	0	0	0	0	.000	0	0	0		0	0
Totals	1634	1161	414	59	.964	32	27	12	.692	11	0
Opponents	1584	1158	386	40	.975	30	53	28	.654	9	0

Hitting minimums - 25 Games 5 AB
Pitching minimums - 1 Games 1.0 IP/Game



2018 Miami Hurricanes Baseball Conference statistics for Miami (FL) (as of Apr 29, 2018) (ACC games only Sorted by Batting avg)



Record: 11-13 Home: 7-5 Away: 4-8 ACC: 11-13

Player	avg	gp-gs	ab	r	h	2b	3b	hr	rbi	tb	slg%	bb	hp	SO !	gdp	ob%	sf	sh	sb-att	ро	а	е	fld%
Isaac Quinones	.333	24-24	93	11	31	6	0	1	12	40	.430	6	3	28	5	.388	1	0	1-1	163	14	0	1.000
Willy Escala	.315	24-24	89	12	28	3	0	1	3	34	.382	6	3	27	1	.378	0	4	2-7	42	65	3	.973
Michael Burns	.297	24-24	91	12	27	3	2	0	11	34	.374	10	0	14	2	.366	0	0	4-5	46	3	1	.980
Freddy Zamora	.293	24-24	92	11	27	4	1	1	12	36	.391	15	2	9	1	.404	0	1	8-11	37	50	4	.956
Hunter Tackett	.292	21-21	72	12	21	2	1	0	12	25	.347	7	3	25	0	.369	2	2	1-3	34	1	0	1.000
Romy Gonzalez	.244	23-23	86	11	21	2	2	2	10	33	.384	4	3	22	1	.298	1	1	5-7	20	35	2	.965
Alex Toral	.216	15-12	37	4	8	2	0	0	3	10	.270	10	1	13	0	.388	1	0	0-0	97	4	0	1.000
Raymond Gil	.178	18-12	45	7	8	4	0	1	7	15	.333	2	0	18	0	.213	0	3	2-2	81	11	3	.968
Kam Lane	.333	11-0	3	1	1	0	0	0	0	1	.333	0	0	1	0	.333	0	0	1-1	0	0	0	.000
Dylan Cloonan	.324	13-8	34	5	11	5	0	0	4	16	.471	5	0	8	2	.410	0	0	0-1	8	0	0	1.000
Gabe Rivera	.190	14-11	42	5	8	2	0	2	8	16	.381	4	3	13	1	.300	1	0	0-0	19	2	3	.875
Tyler Paige	.167	8-2	6	3	1	0	0	0	1	1	.167	5	1	2	0	.583	0	1	0-0	5	9	0	1.000
Michael Amditis	.160	9-6	25	2	4	1	0	0	1	5	.200	2	0	6	1	.222	0	0	0-0	46	4	1	.980
Tony Jenkins	.156	12-8	32	3	5	1	0	0	3	6	.188	5	0	13	2	.270	0	0	1-2	16	0	1	.941
Michael Perez	.125	12-9	32	1	4	1	0	0	2	5	.156	5	0	13	2	.243	0	0	0-0	0	2	2	.500
Danny Reyes	.115	7-7	26	1	3	0	0	1	1	6	.231	0	1	11	0	.148	0	0	1-1	4	0	0	1.000
Connor Allen	.000	2-1	5	0	0	0	0	0	0	0	.000	0	0	4	0	.000	0	0	0-0	8	0	0	1.000
Joe Sparber	.000	3-0	1	0	0	0	0	0	0	0	.000	0	0	1	0	.000	0	0	0-0	2	1	0	1.000
Totals	.256	24	811	101	208	36	6	9	90	283	.349	86	20	228	18	.340	6	12	26-41	639	230	27	.970
Opponents	.229	24	791	109	181	34	4	13	95	262	.331	86	27	214	14	.323	5	7	13-20	645	234	24	.973

LOB - Team (189), Opp (168). DPs turned - Team (22), Opp (21).

(ACC games only Sorted by Earned run avg)

	l						ĺ						1				ĺ					
Player	era	w-I	app g	S	cg	sho	SV	ip	h	r	er	bb	SO	2b	3b	hr	b/avg	wp	hp	bk s	sfa s	<u>sha</u>
Evan McKendry	3.63	3-5	8	8	1	0/2	0	52.0	44	24	21	19	63	8	1	1	.226	7	5	0	1	2
Jeb Bargfeldt	3.86	1-3	8	8	1	0/1	0	53.2	43	23	23	19	37	10	2	4	.219	1	6	1	0	2
Andrew Cabezas	4.14	5-3	8	7	2	1/0	0	50.0	35	25	23	23	54	9	0	1	.199	7	7	1	2	1
Daniel Epstein	0.00	0-0	3	0	0	0/0	0	1.1	2	0	0	0	0	1	Ο	0	.400	0	0	0	0	0
Dylan Cloonan	0.00	0-0	1	0	0	0/0	0	0.1	1	3	0	2	1	0	0	0	.500	0	0	0	0	0
Frankie Bartow	2.37	2-0	11	0	0	0/2	2	19.0	15	5	5	9	17	0	0	1	.217	4	2	0	0	0
Daniel Federman	2.70	0-1	5	0	0	0/0	0	10.0	10	6	3	3	12	2	0	2	.256	1	0	0	1	0
Cooper Hammond	3.38	0-0	7	0	0	0/1	2	5.1	7	4	2	1	4	2	0	1	.292	0	1	0	0	1
Greg Veliz	4.50	0-0	1	1	0	0/0	0	4.0	3	4	2	1	8	0	0	1	.200	0	1	0	1	0
Jeremy Cook	6.23	0-0	10	0	0	0/0	0	8.2	11	6	6	6	8	1	0	1	.314	2	5	0	0	0
Chris McMahon	7.71	0-0	1	0	0	0/0	0	2.1	1	2	2	1	2	0	0	0	.125	2	0	0	0	0
Michael Mediavilla	8.53	0-1	5	0	0	0/0	0	6.1	9	7	6	2	8	1	1	1	.333	1	0	0	0	1
Totals	3.93	11-13	24 2	24	4	4/3	4	213.0	181	109	93	86	214	34	4	13	.229	25	27	2	5	7
Opponents	3.39	13-11	24 2	24	0	2/2	6	215.0	208	101	81	86	228	36	6	9	.256	17	20	2	6	12

PB - Team (3), Amditis, M. 2, Quinones, I. 1, Opp (5). Pickoffs - Team (4), McKendry, E. 2, Bargfeldt, J 2, Opp (2).



2018 Miami Hurricanes Baseball Conference statistics for Miami (FL) (as of Apr 29, 2018) (ACC games only Sorted by Fielding pct)



Player	С	ро	а	е	fld%	dp	sba	csb	sba%	pb	ci
Isaac Quinones	177	163	14	0	1.000	2	9	5	.643	1	0
Alex Toral	101	97	4	0	1.000	7	0	0		0	0
Hunter Tackett	35	34	1	0	1.000	1	0	0		0	0
Tyler Paige	14	5	9	0	1.000	1	0	0		0	0
Dylan Cloonan	8	8	0	0	1.000	0	0	0		0	0
Connor Allen	8	8	0	0	1.000	2	0	0		0	0
Danny Reyes	4	4	0	0	1.000	0	0	0		0	0
Frankie Bartow	4	1	3	0	1.000	0	0	1	.000	0	0
Cooper Hammond	3	1	2	0	1.000	0	3	0	1.000	0	0
Joe Sparber	3	2	1	0	1.000	0	0	0		0	0
Michael Mediavilla	1	1	0	0	1.000	0	0	1	.000	0	0
Michael Amditis	51	46	4	1	.980	0	3	1	.750	2	0
Michael Burns	50	46	3	1	.980	0	0	0		0	0
Willy Escala	110	42	65	3	.973	15	0	0		0	0
Raymond Gil	95	81	11	3	.968	8	0	0		0	0
Romy Gonzalez	57	20	35	2	.965	6	0	0		0	0
Freddy Zamora	91	37	50	4	.956	12	0	0		0	0
Tony Jenkins	17	16	0	1	.941	0	0	0		0	0
Jeb Bargfeldt	14	2	11	1	.929	0	2	3	.400	0	0
Andrew Cabezas	11	4	6	1	.909	0	2	0	1.000	0	0
Gabe Rivera	24	19	2	3	.875	0	0	0		0	0
Daniel Federman	4	1	2	1	.750	0	0	0		0	0
Evan McKendry	10	1	5	4	.600	0	2	1	.667	0	0
Michael Perez	4	0	2	2	.500	0	0	0		0	0
Greg Veliz	0	0	0	0	.000	0	2	0	1.000	0	0
Chris McMahon	0	0	0	0	.000	0	1	0	1.000	0	0
Jeremy Cook	0	0	0	0	.000	0	0	1	.000	0	0
Kam Lane	0	0	0	0	.000	0	0	0		0	0
Daniel Epstein	0	0	0	0	.000	0	0	0		0	0
Totals	896	639	230	27	.970	22	13	7	.650	3	0
Opponents	903	645	234	24	.973	21	26	15	.634	5	0

Hitting minimums - 15 Games 5 AB
Pitching minimums - 1 Games 1.0 IP/Game



2018 Miami Hurricanes Baseball Miscellaneous Stats for Miami (FL) (as of May 03, 2018) (All games)



Multiple Hit Games	2	3	4	5+	Total
Freddy Zamora	12	2	2	-	16
Isaac Quinones	10	2	-	-	12
Willy Escala	11	1	-	-	12
Romy Gonzalez	5	1	2	-	8
Michael Burns	8	-	-	-	8
Hunter Tackett	5	1	-	-	6
Danny Reyes	2	2	-	-	4
Raymond Gil	3	1	-	-	4
Dylan Cloonan	2	1	-	-	3
Michael Perez	2	1	-	-	3
Michael Amditis	3	-	-	-	3
Gabe Rivera	1	2	-	-	3
Alex Toral	2	1	-	-	3
Tony Jenkins	2	-	-	-	2
TEAM	68	15	4	0	87

Multiple RBI Games	2	3	4	5+	Total
Isaac Quinones	3	-	1	1	5
Romy Gonzalez	4	-	-	-	4
Michael Burns	3	1	-	-	4
Willy Escala	3	-	-	-	3
Freddy Zamora	2	1	-	-	3
Gabe Rivera	2	1	-	-	3
Michael Perez	3	-	-	-	3
Tony Jenkins	2	-	-	-	2
Hunter Tackett	2	-	-	-	2
Raymond Gil	2	-	-	-	2
Dylan Cloonan	1	-	-	-	1
Michael Amditis	-	1	-	-	1
Alex Toral	-	1	-	-	1
Danny Reyes	-	1	-	-	1
TEAM	27	6	1	1	35

Hitting Streaks	Longest	Current
Isaac Quinones	14	2
Willy Escala	9	2
Michael Burns	7	3
Freddy Zamora	7	1
Michael Amditis	6	-
Romy Gonzalez	6	1
Tony Jenkins	5	-
Hunter Tackett	5	1
Dylan Cloonan	4	2
Danny Reyes	4	-
Michael Perez	3	-
Alex Toral	3	-
Gabe Rivera	3	-
Raymond Gil	2	2
Kam Lane	1	-
Tyler Paige	1	-

Reached Base Streaks	Longest	Current
Willy Escala	17	2
Michael Burns	17	17
Isaac Quinones	15	2
Michael Perez	13	1
Freddy Zamora	11	11
Hunter Tackett	8	2
Tony Jenkins	8	-
Romy Gonzalez	8	2
Alex Toral	7	-
Gabe Rivera	7	-
Michael Amditis	6	-
Dylan Cloonan	5	4
Danny Reyes	5	1
Tyler Paige	4	1
Raymond Gil	4	3
Connor Allen	1	-
Kam Lane	1	-



2018 Miami Hurricanes Baseball Miscellaneous Stats for Miami (FL) (as of May 03, 2018) (All games)



Starting Lineup By Position (Team W-L record when starter)

•		,
PITCHER: Jeb Bargfeldt Evan McKendry Andrew Cabezas Greg Veliz Daniel Federman Chris McMahon Michael Mediavilla CATCHER:	11 11 7 4 4 3 3	(4-7) (5-6) (5-2) (2-2) (1-3) (1-2) (0-3)
Isaac Quinones Michael Amditis	27 16	(13-14) (5-11)
FIRST BASE: Alex Toral Raymond Gil Romy Gonzalez Connor Allen SECOND BASE:	28 11 3 1	(11-17) (4-7) (2-1) (1-0)
Willy Escala Tyler Paige	41 2	(17-24) (1-1)
THÍRD BAŠE: Romy Gonzalez Raymond Gil Michael Perez Tyler Paige SHORTSTOP:	20 12 9 2	(7-13) (4-8) (5-4) (2-0)
Freddy Zamora Willy Escala LEFT FIELD:	42 1	(18-24) (0-1)
Michael Burns Hunter Tackett Dylan Cloonan Danny Reyes Tony Jenkins CENTER FIELD:	14 12 9 5 3	(6-8) (6-6) (4-5) (1-4) (1-2)
Michael Burns Tony Jenkins	29 14	
RIGHT FIELD: Hunter Tackett Gabe Rivera Romy Gonzalez Dylan Cloonan DESIGNATED HITTER:	16 14 9 4	(8-8) (5-9) (3-6) (2-2)
Michael Perez Danny Reyes Romy Gonzalez Isaac Quinones Dylan Cloonan Freddy Zamora Tony Jenkins Michael Amditis	12 11 9 6 2 1 1	(3-9) (6-5) (5-4) (1-5) (2-0) (0-1) (1-0) (0-1)

Starting Lineup By Lineup Spot (Team W-L record when starter)

LEADOFF:		
Freddy Zamora	26	(10-16)
Tony Jenkins	10	(5-5) (3-4)
Michael Burns	7	(3-4)
2ND SPOT: Willy Escala	19	(7-12)
Dylan Cloonan	10	(6-4)
Michael Burns	9	(3-6)
Michael Perez	3	(1-2)
Tyler Paige	1	(1-0)
Tony Jenkins	1	(0-1)
3RD ŠPOT:	4.0	((7)
Romy Gonzalez	13	(6-7)
Hunter Tackett Isaac Quinones	10 8	(5-5) (1-7)
Gabe Rivera	8	(4-4)
Freddy Zamora	3	(2-1)
Danny Reyes	1	(0-1)
CLEANUP:	-	(/
Michael Perez	14	(6-8)
Romy Gonzalez	10	(3-7)
Danny_Reyes	7	(3-4)
Isaac Quinones	5 3 3	(3-2)
Hunter Tackett	3	(1-2)
Michael Burns	ა 1	(2-1)
Gabe Rivera 5TH SPOT:	I	(0-1)
Michael Burns	13	(6-7)
Romy Gonzalez	6	(3-3)
Freddy Zamora	5	(2-3)
Isaac Quinones	5	(2-3)
Danny Reyes	4	(1-3)
Hunter Tackett	5 4 3 2 1	(2-1)
Alex Toral	3	(0-3)
Michael Amditis	2	(1-1) (1-0)
Gabe Rivera Raymond Gil	1	(0-1)
6TH SPOT:	I	(0-1)
Isaac Quinones	8	(4-4)
Michael Burns	8	(3-5)
Alex Toral	7	(3-4)
Romy Gonzalez	6	(2-4)
Michael_Amditis	3	(0-3)
Danny Reyes	3	(2-1)
Willy Escala	2	(0-2) (2-0)
Raymond Gil Dylan Cloonan	3 2 2 1	(2-0) $(0-1)$
Hunter Tackett	1	(0-1)
Freddy Zamora	1	(1-0)
Michael Perez	1	(1-0)
7TH SPOT:		, ,
Willy Escala	10	(6-4)
Hunter Tackett	/	(3-4)
Tony Jenkins	5	(1-4) (1-2)
Romy Gonzalez Raymond Gil	ა ვ	(1-2)
Dylan Cloonan	3	(1-2)
Michael Burns	3	(1-2)
Isaac Quinones	3	(2-1)
Alex Toral	2	(2-0)
Michael Amditis	7 5 3 3 3 3 2 2	(0-2)
Gabe Rivera	1 1	(0-1)
Michael Perez	I	(0-1)



2018 Miami Hurricanes Baseball Miscellaneous Stats for Miami (FL) (as of May 03, 2018) (All games)



STARTERS SUMMARY

						Po	sitio	n		Batting Order											
Player	GS	р	С	1b	2b	3b	SS	lf	cf	rf	of	dh	1st	2nd	3rd	4th	5th	6th	7th	8th	9th
Michael Burns	43							14	29				7	9		3	13	8	3		
Freddy Zamora	43						42					1	26		3		5	1		4	4
Willy Escala	42				41		1							19				2	10	5	6
Romy Gonzalez	41			3		20				9		9			13	10	6	6	3	2	1
Isaac Quinones	33		27									6			8	5	5	8	3	2	2
Alex Toral	28			28													3	7	2	3	13
Hunter Tackett	28							12		16					10	3	3	1	7	4	
Raymond Gil	23			11		12											1	2	3	7	10
Michael Perez	21					9						12		3		14		1	1	2	
Tony Jenkins	18							3	14			1	10	1					5		2
Michael Amditis	17		16									1					2	3	2	9	1
Danny Reyes	16							5				11			1	7	4	3		1	
Dylan Cloonan	15							9		4		2		10				1	3	1	
Gabe Rivera	14									14					8	1	1		1	3	
Jeb Bargfeldt	11	11																			
Evan McKendry	11	11																			
Andrew Cabezas	7	7																			
Greg Veliz	4	4																			
Tyler Paige	4				2	2								1							3
Daniel Federman	4	4																			
Chris McMahon	3	3																			
Michael Mediavilla	3	3																			
Connor Allen	1			1																	1



2018 Miami Hurricanes Baseball Games Summary for Miami (FL) (as of May 03, 2018) (All games)



Score by inr Miami (FL) Opponents	nings	1 19 29	2 23 22	3 25 12	4 27 24	5 20 20	6 15 21	7 15 14	8 20 32	9 11 25	EX 6 11	T	otal 181 210		
	Non-Co Hom Awa Neu Da Nigh vs Lef	Overage of the control of the contro	all ce ce ce ce ce ce ce ce ce ce ce ce ce	18-2 11-1 7-1 13-1 5-1 0- 8- 10-1	3 2 4 1 0 6 9 6				Afte	t t t r 8 le t	eadir railir tie eadir railir tie railir tie	ng ed ng ng ed ng	15-4 1-18 1-3 15-2 1-19 1-4 15-1 1-21		
	2-Ru 5+Ru Extra	n game n game n game a inning	es es es Js	12-1 5- 2- 8- 3-	4 4 8 2		One		2+	hon hom	ne ru e rur	ın 1S	12-16 6-7 0-2		
	Scoring		ıs	5- 2-1	2		Opi		ent 0 1	hor		ın 2-7			
		3-5 rur 6-9 rur 0+ rur	าร	4-1 10- 2-	3					1	erroi 1 erroi erroi	or	5-5 9-9 4-11		
C		3-5 rur 6-9 rur	is Is	12- 4- 1-1 1-	7 1				o. mad	1	l erro	or	6-13 7-4 5-8		
	cored in 1: Opp. score Sco Opp. sco	ed in 1: ores fir:	st st	6- 4-1 14- 4-1	1 6		(Out-hi hit by H	opp		nt	17-5 0-19 1-1		
Record whe Runs 0 W-L 0-5	n team s 1 1-6	cores: 2 1-1	3 3-4		1 - 4	5 0-2	6 1-		7 4-0		8 -0	9 1-1	10+ 2-0		
Record whe Runs 0 W-L 5-0	n oppone 1 5-1	ent sco 2 2-2	ores: 3 1-1	0-	1 - 4	5 3-2	6 1-		7 0-3		8 -3	9 0-3	10+ 1-4		
Record whe Inn. 1 W-L 4-5	n leading 2 7-5	g after 3 9-3	: 4 12-3		5 -2	6 15-4		7 -2	8 15-1						
Record whe Inn. 1 W-L 3-10	2	g after 3 5-11	: 4 3-12		5 14	6 1-18	7 1-		8 1-21						
Record whe Inn. 1 W-L 11-10	2	ter: 3 4-11	4 3-10		5 -9	6 1-3	7 1-		8 1-3						
Current winn Longest winr Longest losin	ing streak	<: 3													

Home attendance : 69099 (26 dates avg = 2657) Away attendance : 41396 (15 dates avg = 2759) Total attendance: 110495 (41 dates avg = 2695)



2018 Miami Hurricanes Baseball Overall Statistics for Miami (FL) (as of May 03, 2018) (2017 vs. Bethune-Cookman Sorted by Batting avg)



Record: 2-1 Home: 2-1 Away: 0-0 ACC: 0-0

Player	avg	gp-gs	ab	r	h	2b	3b	hr	rbi	tb	slg%	bb	hp	so g	gdp	ob%	sf	sh	sb-att	ро	а	e fld%
Nico Baldor	.400	3-1	5	0	2	0	0	0	0	2	.400	0	1	2	0	.500	0	0	0-0	3	0	0 1.000
Romy Gonzalez	.364	3-3	11	2	4	0	0	2	4	10	.909	1	1	1	1	.462	0	0	0-0	8	9	0 1.000
Michael Burns	.333	3-2	6	1	2	1	0	0	1	3	.500	1	0	2	0	.429	0	0	0-0	2	0	0 1.000
Joe Gomez	.300	3-2	10	2	3	1	0	0	4	4	.400	1	0	0	0	.364	0	0	0-0	22	1	0 1.000
James Davison	.273	3-3	11	4	3	0	0	0	0	3	.273	1	1	1	0	.385	0	1	3-3	5	1	0 1.000
Christopher Barr	.222	3-3	9	2	2	0	0	0	0	2	.222	2	1	0	1	.417	0	1	0-0	24	0	2 .923
Hunter Tackett	.222	3-3	9	1	2	0	0	0	1	2	.222	2	1	1	0	.385	1	0	0-1	0	0	0 .000
Johnny Ruiz	.222	3-3	9	1	2	0	0	1	2	5	.556	4	0	2	0	.462	0	0	0-0	5	11	0 1.000
Carl Chester	.182	3-3	11	2	2	0	0	0	0	2	.182	2	0	0	0	.308	0	0	0-1	9	0	0 1.000
Edgar Michelangeli	.111	3-3	9	1	1	0	0	0	0	1	.111	2	1	2	1	.333	0	0	0-0	0	2	0 1.000
	1		ı																			
Alex Sanchez	.000	1-1	1	0	0	0	0	0	0	0	.000	0	0	1	0	.000	0	0	0-0	3	0	0 1.000
Totals	.253	3	91	16	23	2	0	3	12	34	.374	16	6	12	3	.395	1	2	3-5	81	29	2 .982
Opponents	.255	3	102	13	26	3	0	3	11	38	.373	12	2	24	3	.342	1	1	0-0	75	30	5 .955

LOB - Team (25), Opp (24). DPs turned - Team (3), Opp (3).

(2017 vs. Bethune-Cookman Sorted by Earned run avg)

Player	era	w-I	app gs	cg	sho	sv	ip	h	r	er	bb	so	2b	3b	hr I	b/avg	wp	hp	bk s	sfa s	sha_
Andrew Cabezas	0.00	1-0	2 0	0	0/0	0	3.0	2	0	0	1	6	0	0	О	.182	0	0	0	0	0
Gregory Veliz	1.50	1-0	1 1	0	0/0	0	6.0	2	1	1	2	6	1	0	0	.105	2	2	0	0	0
Evan McKendry	2.70	0-0	1 0	0	0/0	0	3.1	2	1	1	2	3	0	0	1	.167	0	0	0	0	0
Jesse Lepore	2.84	0-0	1 0	0	0/0	0	6.1	7	2	2	1	6	0	0	1	.292	0	0	0	0	0
Jeb Bargfeldt	9.82	0-0	1 1	0	0/0	0	3.2	5	4	4	2	0	1	0	1	.333	0	0	0	0	0
Cooper Hammond	0.00	0-0	1 0	0	0/0	0	1.0	2	0	0	0	0	0	0	0	.500	0	0	0	0	0
Frankie Bartow	0.00	0-0	1 0	0	0/0	1	1.0	1	0	0	1	0	0	0	0	.250	0	0	0	0	0
Michael Mediavilla	3.38	0-1	1 1	0	0/0	0	2.2	5	5	1	3	3	1	0	0	.385	1	0	0	1	1
Totals	3.00	2-1	3 3	0	0/0	1	27.0	26	13	9	12	24	3	0	3	.255	3	2	0	1	1
Opponents	4.32	1-2	3 3	0	0/0	0	25.0	23	16	12	16	12	2	0	3	.253	5	6	0	1	2

PB - Team (1), Sanchez, A. 1. Pickoffs - Team (1), Bargfeldt, J 1.



2018 Miami Hurricanes Baseball Overall Statistics for Miami (FL) (as of May 03, 2018) (2017 vs. Bethune-Cookman Sorted by Fielding pct)



Player	С	ро	а	е	fld%	dp	sba	csb	sba%	pb	ci
Joe Gomez	23	22	1	0	1.000	0	0	0		0	0
Romy Gonzalez	17	8	9	0	1.000	3	0	0		0	0
Johnny Ruiz	16	5	11	0	1.000	3	0	0		0	0
Carl Chester	9	9	0	0	1.000	0	0	0		0	0
James Davison	6	5	1	0	1.000	0	0	0		0	0
Nico Baldor	3	3	0	0	1.000	0	0	0		0	0
Alex Sanchez	3	3	0	0	1.000	0	0	0		1	0
Edgar Michelangeli	2	0	2	0	1.000	0	0	0		0	0
Michael Burns	2	2	0	0	1.000	0	0	0		0	0
Michael Mediavilla	2	0	2	0	1.000	0	0	0		0	0
Jesse Lepore	1	0	1	0	1.000	0	0	0		0	0
Frankie Bartow	1	0	1	0	1.000	0	0	0		0	0
Jeb Bargfeldt	1	0	1	0	1.000	0	0	0		0	0
Christopher Barr	26	24	0	2	.923	3	0	0		0	0
Andrew Cabezas	0	0	0	0	.000	0	0	0		0	0
Hunter Tackett	0	0	0	0	.000	0	0	0		0	0
Gregory Veliz	0	0	0	0	.000	0	0	0		0	0
Cooper Hammond	0	0	0	0	.000	0	0	0		0	0
Evan McKendry	0	0	0	0	.000	0	0	0		0	0
Totals	112	81	29	2	.982	3	0	0		1	0
Opponents	110	75	30	5	.955	3	3	2	.600	0	0

Hitting minimums - 3 Games 2 AB
Pitching minimums - 1 Games 1.0 IP/Game