

2016 MIAMI BASEBALL GAME NOTES

Miami Athletic Communications • 5821 San Amaro Drive • Coral Gables, FL 33146

HurricaneSports.com • Twitter & Instagram: @CanesBaseball • Facebook: Facebook.com/TheUBaseball Home to Four National Championships (1982, 1985, 1999, 2001) and 43 Consecutive NCAA Postseason Appearances

CHAMPIONSHIP INFORMATION

Dates: Tuesday, May 24, 2016 - Sunday, May 29, 2016 Site: Durham, N.C. | Durham Bulls Athletic Park (10,000)

Miami All-Time in ACC Championship: 17-18, 1 title (2008)

Game 1: No. 8 BC / No. 9 GT - Wed., May 25, 3 p.m. Game 2: No. 5 NC State - Thurs., May 26, 7 p.m. Game 3: No. 4 Florida State - Sat., May 28, 3 p.m.

TV: RSN / ESPN3 (all Pool games) | ESPN2 (Championship)

Flagship Radio: 560 WQAM | WQAM.com (all games)

Talent: Joe Zagacki (pxp)

Student Radio: WVUM 90.5 FM | WVUM.org (all games)

• Talent: Jorgie Salas, Dylan White

Satellite Radio: Sirius 106 / XM 193 (all Pool games)

SiriusXM CSN Channel 84 (Championship)

Live Stats: TheACC.com

In-Game Updates: @CanesBaseball / @MiamiHurricanes

#4 FLORIDA STATE 34-19, 16-10 ACC

Last Game: Florida State beat Miami 3-2 (10 inn.), May 21 All-Time Series: Florida State leads, 148-128-4 Last Meeting: Florida State won, 3-2 (May 21, 2016)

Series Streak: Florida State, one win Last Ten: Florida State leads, 6-4

#5 NC STATE

34-18, 15-13 ACC

Last Game: NC State beat North Carolina 10-1, May 21 All-Time Series: Miami leads, 33-14

Last Meeting: NC State won, 5-4 (12 inn.) (May 22, 2016)

Series Streak: NC State, one win Last Ten: Miami leads, 7-3

#8 BOSTON COLLEGE 31-19, 13-15 ACC

Last Game: Boston College beat Georgia Tech 7-6, May 21

All-Time Series: Miami leads, 18-6

Last Meeting: Miami won, 4-3 (March 9, 2014)

Series Streak: Miami, three wins Last Ten: Miami leads, 8-2

#9 GEORGIA TECH 35-20, 13-16 ACC

Last Game: Georgia Tech lost to Boston College 7-6, May 21 All-Time Series: Miami leads, 57-36-2

Last Meeting: Miami won, 17-6 (May 9, 2016)

Series Streak: Miami, one win

Last Ten: Miami leads, 6-4

MIAMI ATHLETICS COMMUNICATIONS

Camron Ghorbi (Miami, 2011) c.ghorbi@miami.edu | @CamronGhorbi (786-877-7329 (mobile)







GAMES 54-56

DURHAM, N.C. (Durham Bulls Athletic Park)



#1 MIAMI HURRICANES (43-10, 21-7 ACC)

Head Coach: Jim Morris (Elon, 1973)

Career Division I Record: 1,528-659-4 (35th season) | Record at UM: 1,024-415-3 (23rd season)



#4 **FLORIDA STATE** SEMINOLES (34-19, 16-10 ACC)

Head Coach: Mike Martin (Florida State, 1966)

Career Division | Record: 1.891-668-4 (37th season) | Record at FSU: 1.891-668-4 (37th season)



#5 **NC STATE WOLFPACK** (34-18, 15-13 ACC)

Head Coach: Elliott Avent (Virginia Commonwealth, 1983)

Career Division I Record: 940-652 (28th season) | Record at NCST: 715-439 (20th season)



#8 BOSTON COLLEGE | #9 GEORGIA TECH

Season Record: 31-19, 13-15 ACC

Season Record: 35-20, 13-16 ACC

Head Coach: Mike Gambino (Boston College, 2000) Head Coach: Danny Hall (Miami-OH, 1977)


ACC BASEBALL CHAMPIONSHIP PROJECTED STARTERS



vs. BC / GT: Jesse Lepore 8-0, 2.37 ERA



vs. NC State: Danny Garcia 9-3, 3.18 ERA



vs. FSU: Michael Mediavilla 10-1, 3.24 ERA

| POTENTIAL STARTING LINEUP | | | | | | | | | | | |
|---------------------------|----|-------------------------|------|-----|----|----|----|----|----|-----|--------|
| Pos. | # | Player | AVG | AB | R | Н | 2B | 3B | HR | RBI | SB-SBA |
| С | 0 | Zack Collins | .381 | 155 | 42 | 59 | 8 | 0 | 11 | 51 | 0-3 |
| 1B | 17 | Christopher Barr | .272 | 195 | 37 | 53 | 5 | 3 | 0 | 23 | 13-14 |
| 2B | 4 | Johnny Ruiz | .342 | 196 | 39 | 67 | 12 | 2 | 2 | 50 | 3-7 |
| 3B | 16 | Edgar Michelangeli | .276 | 181 | 29 | 50 | 5 | 1 | 2 | 25 | 1-3 |
| SS | 51 | Brandon Lopez | .390 | 177 | 40 | 69 | 13 | 0 | 1 | 38 | 3-4 |
| LF | 24 | Jacob Heyward | .227 | 181 | 39 | 41 | 10 | 0 | 6 | 33 | 7-10 |
| CF | 9 | Carl Chester | .338 | 207 | 53 | 70 | 8 | 0 | 2 | 26 | 16-23 |
| RF | 13 | Willie Abreu | .274 | 197 | 41 | 54 | 11 | 2 | 11 | 50 | 5-7 |
| DH | 2 | Randy Batista | .305 | 105 | 23 | 32 | 1 | 1 | 2 | 19 | 7-8 |
| | | | | | | | | | | | |

| KEY RELIEVERS | | | | | | | | | | | | |
|---------------|----|-----------------------|------|-----|-----|------|----|----|----|----|----|----|
| L/R | # | Player | ERA | W-L | APP | IP | Н | R | ER | BB | SO | SV |
| LHP | 43 | Thomas Woodrey | 5.02 | 5-4 | 15 | 66.1 | 80 | 43 | 37 | 28 | 39 | 0 |
| RHP | 52 | Frankie Bartow | 2.38 | 3-0 | 33 | 41.2 | 43 | 13 | 11 | 6 | 24 | 0 |
| RHP | 19 | Bryan Garcia | 2.05 | 2-0 | 27 | 30.2 | 18 | 10 | 7 | 15 | 48 | 14 |



| | | (43-10, 21-7 ACC | , |
|----------------------|--------------------|------------------------------|----------------------|
| FEBRUARY | (5-2) | | |
| DATE | DAY | OPPONENT | TIME / RESULT |
| Feb. 13 | Saturday | FanFest & Alumni Game** | W, 17-4 |
| Feb. 19 | Friday | RUTGERS | W, 4 -1 |
| Feb. 20 | Saturday | RUTGERS | W, 2-0 |
| Feb. 21 | Sunday | RUTGERS | W, 8-1 |
| Feb. 24 | Wednesday | ST. THOMAS (FL) | W, 7-6 (10 |
| Feb. 26 | Friday | #1 FLORIDA | L, 0-! |
| Feb. 27 | Saturday | #1 FLORIDA | W, 5-3 |
| Feb. 28 | Sunday | #1 FLORIDA | L, 3-7 |
| MARCH (15 | 5-2) | | |
| DATE | DAY | OPPONENT | TIME / RESULT |
| March 1 | Tuesday | at Miami Marlins (exhibition | n) L, 1- |
| March 2 | Wednesday | FGCU | W. 6-2 |
| March 4 | Friday | MANHATTAN | W, 10-0 |
| March 5 | Saturday | MANHATTAN | W, 14-4 |
| March 6 | Sunday | MANHATTAN | W. 7-4 |
| March 8 | Tuesday | MAINE | W. 6-2 |
| March 9 | Wednesday | STETSON | W, 4-2 |
| | | | - |
| March 11 | Friday | at Virginia Tech* | L, 3-14 |
| March 12 | Saturday | at Virginia Tech* | W, 8-6 |
| March 13 | Sunday | at Virginia Tech* | W, 7-2 |
| March 16 | Wednesday | at UCF | W, 5-2 |
| March 18 | Friday | LOUISVILLE* | W, 8-4 |
| March 19 | Saturday | LOUISVILLE* | W, 6-3 |
| March 20 | Sunday | LOUISVILLE* | L, 3-4 |
| March 23 | Wednesday | BETHUNE-COOKMAN | W, 5-4 |
| March 25 | Friday | CLEMSON* | W, 9-8 |
| March 26 | Saturday | CLEMSON* | W, 5-4 |
| March 27 | Sunday | CLEMSON* | W, 10-! |
| March 30 | Wednesday | at FAU | cancelle |
| waren 50 | weanesday | attAo | cancene |
| APRIL (12-4 Date | - | ODDONENT | TIME / DECILI |
| | DAY | OPPONENT | TIME / RESULT |
| April 1 | Friday | NORTH CAROLINA* | W, 10-4 |
| April 2 | Saturday | NORTH CAROLINA* | W, 7- |
| April 3 | Sunday | NORTH CAROLINA* | W, 7- |
| April 5 | Tuesday | at FGCU | W, 4-0 |
| April 8 | Saturday | at Notre Dame* (1) | cancelle |
| April 9 | Saturday | at Notre Dame* (2) | cancelle |
| April 10 | Sunday | at Notre Dame* | W, 10-2 |
| April 12 | Tuesday | NOVA SOUTHEASTERN | W, 8-3 |
| April 13 | Wednesday | UCF | W. 8-4 |
| April 15 | Friday | at Duke* | W, 14-2 |
| April 16 | Saturday | at Duke* | L, 5-12 |
| April 17 | Sunday | at Duke* | W, 9-0 |
| April 20 | Wednesday | FAU | L, 3-4 |
| • | Friday | | |
| April 22 | • | VIRGINIA* | L, 5-(|
| April 23 | Saturday | VIRGINIA* | W, 9-2 |
| April 24 | Sunday | VIRGINIA* | L, 3-1 |
| April 29 April 30 | Friday Saturday | FLORIDA A&M Florida A&M | W, 13-3 W, 11-2 |
| - | • | | |
| MAY (11-2) | | | |
| DATE | DAY | OPPONENT | TIME / RESULT |
| May 1 | Sunday | FLORIDA A&M | W, 12-7 |
| May 4 | Thursday | FAU | W, 5-2 |
| May 7 | Saturday | at Georgia Tech* | L, 1-12 |
| May 8 | Sunday | at Georgia Tech* | W, 12-2 |
| May 9 | Monday | at Georgia Tech* | W, 17-6 |
| May 10 | Tuesday | BETHUNE-COOKMAN | W, 14-7 |
| May 13 | Friday | PITTSBURGH* | W, 14-7 |
| | | | |
| May 14 | Saturday | PITTSBURGH* | W, 4-3 (11 |
| May 15 | Sunday | PITTSBURGH* | W, 8-4 |
| May 17 | Tuesday | FGCU | W, 8-3 |
| May 19 | Thursday | at Florida State* | W, 4-2 |
| | | . EL '.L O * | W 0 I |
| May 20 | Friday | at Florida State* | |
| May 20 May 21 | Friday Saturday | at Florida State* | W, 8-5 L, 3-2 (11 |



| Location | Coral Gables, Fla. |
|---------------------|---|
| Enrollment | 15,629 |
| Founded | 1925 |
| Nickname | Hurricanes |
| Colors | Orange (PMS 1665), Green (PMS 3435) and White |
| President | Dr. Julio Frenk |
| Athletics Director | Blake James |
| Conference | Atlantic Coast Conference |
| Stadium / Capacity | Alex Rodriguez Park at Mark Light Field / 4,999 |
| Ticket Office Phone | 305-284-2263 |
| | |

BASEBALL COACHING / SUPPORT STAFF

| Head Coach | Jim Morris |
|------------------------------------|--------------------------|
| Record at Miami / Seasons | 1,024-415-3 (.719) / 22+ |
| Career Division I Record / Seasons | 1,528-659-4 (.695) / 34+ |
| Career Coaching Record / Seasons | 1,658-698-4 (.700) / 38+ |
| | |

| Associate Head Coach / Hitting / Recr | uiting Coor. Gino DiMare (Mian | ni, 1998) |
|---------------------------------------|----------------------------------|-----------|
| Assistant Coach / Pitching | J.D. Arteaga (Mian | ni, 2002) |
| Assistant Coach / Catchers | Norberto Lopez (Nova Southeaster | n, 1999) |

| Strength & Conditioning Coach | Brian Gabriel (Incarnate Word, 1996) |
|-------------------------------|--------------------------------------|
| Athletic Trainer | H.R. Powell (Montclair State, 2013) |

Director of Baseball Operations / Camps Robert "G.M." McDaniel (FIU, 2003)

PROGRAM HISTORY

| First Year of Baseball | 1940 |
|---|------------------------------------|
| All-Time Program Record | 2,495-999-18 (.708) |
| College World Series Appearances / Last | 24 / 2015 |
| College World Series Record | 48-40 (.545) |
| NCAA Regional Appearances/ Last | 44 / 2015 |
| NCAA Regional Record | 122-44 (.735) |
| NCAA Super Regional Appearances / Last | 11 / 2015 |
| NCAA Super Regional Record | 16-10 (.615) |
| Last Postseason Opponent | Florida / 2015 |
| | College World Series (Omaha, Neb.) |
| Result | Inst 2-10 |

POSTSEASON HISTORY

National Championships: 4 (1982, 1985, 1999, 2001)

College World Series Appearances: 24 (1974, 1978, 1979, 1980, 1981, 1982, 1984, 1985, 1986, 1988, 1989, 1992, 1994, 1995, 1996, 1997, 1998, 1999, 2001, 2003, 2004, 2006, 2008, 2015)

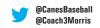
Super Regional Appearances: 11 (1999, 2000, 2001, 2002, 2003, 2004, 2005, 2006, 2008, 2010, 2015)

Super Regional Titles: 7 (1999, 2001, 2003, 2004, 2006, 2008, 2015)

NCAA Regional Appearances: 44 (1971, 1973, 1974, 1975, 1976, 1977, 1978, 1979, 1980, 1981, 1982, 1983, 1984, 1985, 1986, 1987, 1988, 1989, 1990, 1991, 1992, 1993, 1994, 1995, 1996, 1997, 1998, 1999, 2000, 2001, 2002, 2003, 2004, 2005, 2006, 2007, 2008, 2009, 2010, 2011, 2012, 2013, 2014, 2015)

NCAA Regional Titles: 28 (1974, 1978, 1979, 1980, 1981, 1982, 1984, 1985, 1986, 1988, 1989, 1992, 1994, 1995, 1996, 1997, 1998, 1999, 2001, 2002, 2003, 2004, 2005, 2006, 2008, 2010, 2015)









J BaseBall

| No. | Name | Pos. | B/T | HT. | WT. | Year | Hometown / High School / Previous School |
|-----|--------------------|------|-----|------|-----|-------|---|
| 0 | Zack Collins | С | L/R | 6-3 | 220 | Jr. | Pembroke Pines, Fla. / American Heritage |
| 2 | Randy Batista | INF | S/R | 6-0 | 185 | Jr. | Kissimmee, Fla. / Gateway / Indian River St. |
| 4 | Johnny Ruiz | INF | L/R | 5-11 | 195 | Jr. | Coral Gables, Fla. / Westminster Christian |
| 9 | Carl Chester | OF | R/R | 6-0 | 200 | Soph. | Longwood, Fla. / Lake Brantley |
| 10 | Romy Gonzalez | INF | R/R | 6-2 | 200 | Fr. | Miami, Fla. / American Senior |
| 13 | Willie Abreu | OF | L/L | 6-4 | 225 | Jr. | Hialeah, Fla. / Mater Academy |
| 14 | Danny Garcia | LHP | L/L | 6-1 | 195 | Jr. | Miami, Fla. / Westwood Christian |
| 16 | Edgar Michelangeli | INF | R/R | 6-1 | 210 | R-Jr. | Miami, Fla. / Florida Christian |
| 17 | Christopher Barr | 1B | L/L | 6-1 | 200 | R-Jr. | Royal Palm Beach, Fla. / Royal Palm Beach |
| 18 | Michael Mediavilla | LHP | L/L | 6-5 | 225 | Soph. | Hialeah, Fla. / Mater Academy |
| 19 | Bryan Garcia | RHP | R/R | 6-1 | 205 | Jr. | Miami, Fla. / Christopher Columbus |
| 21 | Isaiah Musa | RHP | R/R | 6-0 | 170 | Fr. | Miami, Fla. / Westminster Christian |
| 24 | Jacob Heyward | OF | R/R | 6-3 | 210 | Jr. | McDonough, Ga. / Eagle's Landing Christian |
| 27 | Daniel Epstein | LHP | L/L | 6-0 | 160 | R-Fr. | Weston, Fla. / University School |
| 31 | Barry Buchowski | OF | R/R | 6-3 | 215 | Jr. | Moorestown, N.J. / St. Augustine / Indian River St. |
| 35 | Devin Meyer | RHP | L/R | 6-3 | 190 | R-Fr. | Coral Springs, Fla. / Coral Springs Christian |
| 36 | Ryan Alvarez | OF | L/R | 6-1 | 185 | Fr. | Miami, Fla. / Christopher Columbus |
| 37 | Keven Pimentel | RHP | R/R | 6-3 | 225 | R-Fr. | Huntington Station, N.Y. / Montverde Academy |
| 39 | Cooper Hammond | RHP | R/R | 6-3 | 205 | Jr. | Venice, Fla. / Venice Senior |
| 40 | Joe Gomez | C | S/R | 6-0 | 190 | Jr. | Wellington, Fla. / King / Indian River St. |
| 41 | Alex MacDonagh | C | R/R | 6-0 | 177 | Fr. | Milton, Mass. / Milton Academy |
| 43 | Thomas Woodrey | LHP | L/L | 6-3 | 205 | Sr. | Lighthouse Point, Fla. / Cardinal Gibbons |
| 44 | Peter Crocitto | C/1B | R/R | 6-0 | 205 | Soph. | Palm City, Fla. / South Fork |
| 45 | Ryan Guerra | RHP | R/R | 6-1 | 220 | R-Jr. | Miami, Fla. / Christopher Columbus |
| 47 | Enrique Sosa | RHP | R/R | 5-10 | 180 | Sr. | Panama City, Panama / Academia Interamericana |
| 51 | Brandon Lopez | SS | R/R | 6-1 | 190 | Sr. | Miramar, Fla. / American Heritage |
| 52 | Frankie Bartow | RHP | R/R | 6-3 | 180 | Fr. | Miami, Fla / TERRA |
| 53 | Andrew Cabezas | RHP | R/R | 6-0 | 180 | Fr. | Miami, Fla. / Coral Gables Senior |
| 55 | Jesse Lepore | RHP | R/R | 6-4 | 210 | Soph. | Beverly Hills, Fla. / Trinity Catholic |

Head Coach: Jim Morris, Elon (1973), 23rd season

Assistant Coaches: Gino DiMare, Miami (1998), 17th season

J.D. Arteaga, Miami (2002), 14th season

Norberto Lopez, Nova Southeastern (1999), first season

Strength & Conditioning Coach: Brian Gabriel, Incarnate Word (1996), third season **Director of Baseball Operations & Camps:** Robert McDaniel, FIU (2003), 14th season

Athletic Trainer: H.R. Powell, Montclair State (2013), first season Communications: Camron Ghorbi, Miami (2011), fifth season

PRONUNCIATION GUIDE

uh-BRAY-oo Willie Abreu Barry **Buchowski** buh-KOW-skee Frankie Bartow bar-TOE Andrew Cabezas kuh-BAY-suss Peter Crocitto cruh-SHEE-toe Jesse Lepore leh-POR-ee Michael Mediavilla med-EE-uh-VEE-uh my-cuh-LANJ-uh-lee Edgar Michelangeli MOOSE-uh Isaiah Musa Keven Pimentel PIM-in-tell J.D. Arteaga are-tee-AH-gah









JIM MORRIS

HEAD COACH

THE HURRICANES SKIPPER

1999 & 2001 National Coach of the Year (*Collegiate Baseball Newspaper*)
1999 & 2001 National Coach of the Year (ABCA)
1994 Coach of the Year (*Baseball America*)
2008 ACC Coach of the Year

It doesn't matter if his roster is full of rookies or veterans, University of Miami head coach Jim Morris continues to produce some of college baseball's most consistent and dominant teams in his 23rd season in Coral Gables. With a talented staff around him, Morris' Hurricanes are continually the class of collegiate baseball, having won national titles in 1999 and 2001 and the ACC Baseball Regular Season Championship in both 2008 and 2014.

In his 22-plus season tenure at Miami, no program has qualified for the College World Series as much as Morris and his Hurricanes. Miami, which has qualified for the NCAA Tournament a college baseball-record 43 consecutive years, has made it to Omaha in 12 of Morris' 22 seasons in Coral Gables - including most recently in 2015, when Miami was awarded the No. 5 national seed heading into the NCAA postseason.

Morris set an NCAA record for guiding a program to the CWS in each of his first six years at UM. In addition, Morris has won 16 of 22 NCAA Regional appearances at UM, including a record 13-straight to start his tenure in Coral Gables. His teams have qualified for NCAA Regionals for the last 31 years - 22 at Miami and nine at Georgia Tech.

A three-time national coach of the year and 2008 Atlantic Coast Conference Coach of the Year, Morris has directed the Hurricanes to a 1,024-415-3 (.709) mark since arriving in 1994. Including his 12 seasons at Georgia Tech (1982-93), Morris has forged a 1,528-659-4 (.697) Division I record in 33 years as a head coach. Overall, Morris has been the head coach at the collegiate level for 37 seasons, spending the first four at DeKalb (Ga.) C.C. from 1976-79, and has recorded a 1,658-698-4 (.700) mark.


In addition to carrying on Miami's great baseball reputation in the last 22 years, Morris personally led the charge in the construction of Alex Rodriguez Park, and logged hundreds of hours raising funds for the stadium's renovation prior to its reopening in 2009.

Morris became just the sixth coach in the history of Division I baseball to reach the 1,500win plateau when Miami topped Louisville 8-4 in dramatic fashion on March 18, 2016. A walk-off grand slam from junior Willie Abreu gave Morris his 1,500th.

In 2015, Morris led the Hurricanes to their second straight ACC Coastal Division title, the 24th College World Series appearance in program history, and reached the 50-win mark for the 12th time in his 22 seasons.

Miami captured the 2014 ACC Regular Season Championship under his watch, recording 24 wins in conference play for the first time in program history. The conference win total set a new record for the program and tied the ACC's all-time single-season win total.

Morris reached two coaching milestones in the first half of the 2014 season. He became just the eighth Division I coach to reach 1,400 wins in a 5-2 win over Boston College on March 8, and won his 900th game at Miami in a 7-1 upset of No. 3 Virginia on March 22. The Hurricanes, who have never missed the Atlantic Coast Conference Championship since joining the ACC in 2004, qualified for their 10th straight conference tournament under Morris and earned a Regional host spot for their 42nd consecutive postseason trip.



Morris has reached a number of other coaching milestones in his time in Coral Gables. His 1,000th Division-I game on April 4, 2004, at his old stomping grounds at Georgia Tech. He also achieved another milestone during the 2004 season, winning his 500th game at the helm of the Miami program. Morris' 500th win came just a few weeks following his 1,000th overall win as a Division-I head coach by beating Florida State 7-3 on April 17.

Over 150 professional baseball players have played under Morris during their college careers at Miami, Georgia Tech and DeKalb.

Among the players Morris coached at Miami that went on to play in the Major Leagues were Ryan Braun (Milwaukee), Pat Burrell (Tampa Bay), Alex Cora (New York Mets), Bobby Hill (San Diego), Aubrey Huff (Detroit), Chris Perez (Cleveland), Cesar Carrillo (San Diego), Brian Barton (St. Louis), Gaby Sanchez (Florida), Charlton Jimerson (Houston), Jay Tessmer (New York Yankees), and Danny Graves (Cincinnati) and Jason Michaels (Houston). Several more Hurricanes during the Morris tenure are right on the cusp of making the show, including Mike Rodriguez (Houston), David Gil (Cincinnati) and Jon Jay (St. Louis). Standout players under Morris from his days at Georgia Tech were Nomar Garciaparra (Los Angeles Dodgers), Jay Payton (Oakland A's) and Jason Varitek (Boston Red Sox).

Morris has also enjoyed success on the International scene. From 1989-90, Morris served as head coach of the USA Baseball team that won a Silver Medal in the 1989 Presidential Cup (Taiwan), Bronze Medal at the Goodwill Games and the 1990 International Baseball Association (IBA) World All-Star Game in Atlanta.

FAMILY MAN

Coach Morris and his wife Nhan live in Miami with their four-year old son, James W. Morris IV (Will).









CANES OPEN POSTSEASON PLAY

- After capturing the 2016 **ACC Regular Season Championship** in the final weekend of the regular season vs. Florida State, **top-seeded Miami** will head Pool A at the 2016 ACC Baseball Championship.
- With a 21-7 ACC record, Miami successfully captured the regular season title for the **second time in three years** and for the third time in history (2008, 2014). Louisville will head Pool B as the **No. 2** seed.
- The Hurricanes have not missed the ACC Championship since ioining the conference prior to 2005: UM's lone ACC title came in 2008.
- UM went 2-1 as the No. 2 seed at the 2015 ACC Championship; its last title game appearance was in 2012, an 8-5 loss to Georgia Tech.

THREE STRAIGHT COASTAL CROWNS

- The Canes clinched their **third straight ACC Coastal Division** title on May 15 during its series finale with Pitt at Mark Light Field.
- The division crown was the fourth all-time for Miami, who have also claimed titles in 2008, 2014 and 2015.

CONFERENCE HONORS

- Miami had seven players recognized with All-ACC honors on May 23, the second-most among all teams in the ACC (Louisville - 9).
- Zack Collins (first team, C), Johnny Ruiz (second team, 2B),
 Brandon Lopez (third team, SS), Willie Abreu (third team, OF), Carl
 Chester (third team, OF), Michael Mediavilla (third team, SP) and
 Bryan Garcia (third team, RP) were all recognized by the ACC.

MIAMI RANKED IN TOP FOUR OF EVERY POLL

- The Hurricanes were ranked as high as **No. 2** in polls released on May 23; Miami was ranked No. 2 by *Collegiate Baseball Newspaper* and D1Baseball, **No. 3** by *Baseball America*, Perfect Game and NCBWA and No. 4 in the *USA TODAY* Coaches Poll.
- Miami was ranked **No. 1** in **five of six polls** released Monday, April 25 marking the first time the Hurricanes were No. 1 in **back-to-back** weeks (April 18, April 25) since **June 3, 2008 and June 10, 2008**.

CLIMBING UP THE RECORD BOOKS

- Bryan Garcia entered the year with the **fifth-most saves in Miami history** (25) & moved into a tie for first with his **39th save** on May 21.
- 39 career saves are the most by **any active pitcher** in the nation.
- Garcia noved past **Rick Raether** (1984-86) into sole possession of second place (38) with a save against Florida State in Game 1 of the series, and tied **Georgia Huguet** (2001-2004) for first in Game 2 (39).

A PERFECT TEN

 With a win in his final regular season start against Florida State on May 21, Michael Mediavilla became Miami's first 10-game winner on the hill since Chris Hernandez in 2010 (10-3).

MORRIS EARNS MILESTONE WINS IN STYLE

- With a walk-off grand slam by junior Willie Abreu vs. Louisville on March 18, Miami head coach Jim Morris became just the sixth coach in history of Division I baseball to reach the 1,500-win milestone.
- A little over a week later, Morris became the **second coach** in the history of Miami baseball to win **1,000 games** when the Hurricanes walked off against Clemson 5-4 on **March 26** (Ron Fraser 1,267).

FINAL 2016 ACC STANDINGS

Atlantic Division

| | Overall | <u>ACC</u> |
|-----------------|---------|------------|
| Louisville* | 46-10 | 22-8 |
| Florida State* | 34-19 | 16-10 |
| NC State* | 34-18 | 15-13 |
| Clemson* | 38-18 | 16-14 |
| Boston College* | 31-19 | 13-15 |
| Wake Forest* | 32-23 | 13-17 |
| Notre Dame | 27-27 | 11-17 |
| | | |

Coastal Division

| | Overall | <u>ACC</u> |
|----------------|---------|------------|
| MIAMI* | 43-10 | 21-7 |
| Virginia* | 36-18 | 19-11 |
| Duke* | 33-21 | 14-15 |
| Georgia Tech* | 35-20 | 13-16 |
| North Carolina | 34-21 | 13-17 |
| Pitt | 25-26 | 10-18 |
| Virginia Tech | 19-36 | 6-24 |
| | | |

MIAMI IN THE ACC

| Year | Record | Finish (ACC / Div.) |
|------|---------|---------------------|
| 2016 | 21-7 | 1st / 1st Coastal |
| 2015 | 22-8 | 2nd / 1st Coastal |
| 2014 | 24-6 | 1st / 1st Coastal |
| 2013 | 14-16 | 8th / 5th Coastal |
| 2012 | 16-14 | 5th / 3rd Coastal |
| 2011 | 19-10 | 4th / 4th Coastal |
| 2010 | 20-10 | 3rd / 3rd Coastal |
| 2009 | 18-12 | 5th / 3rd Coastal |
| 2008 | 23-5 | 1st / 1st Coastal |
| 2007 | 17-13 | 5th / 3rd Coastal |
| 2006 | 17-13 | 5th / 4th Coastal |
| 2005 | 19-10-1 | 3rd Place (no div.) |

IN THE POLLS: MAY 23

- Collegiate Baseball Newspaper: #2
- D1Baseball.com: #2
- Baseball America: #3
- Perfect Game: #3
- NCBWA: #3
- USA TODAY Coaches Poll: #4

BASEBALL AMERICA TOP 25

- 1) Texas A&M
- 2) Mississippi State
- 3) MIAMI
- 4) Florida*
- 5) Texas Tech
- 6) Louisville*
- 7) Louisiana State
- 8) Virginia*
- 9) South Carolina
- 10) Mississippi
- 11) Tulane
- 12) Vanderbilt
- 13) Florida Atlantic*
- 14) Texas Christian
- 15) Clemson*
- 16) NC State*
- 10) NO Otato
- 17) Oklahoma State
- 18) Florida State*
- 19) Coastal Carolina
- 20) Southern Mississippi
- 21) Bryant
- 22) Long Beach State
- 23) Cal State Fullerton
- 24) Louisiana-Lafayette
- 25) Rice
- * indicates 2016 opponent

2016 ALL-ACC SELECTIONS (7)

First Team (1)

Zack Collins (C)

Second Team (1)

Johnny Ruiz (2B)

Third Team (5)

Brandon Lopez (SS) Willie Abreu (OF) Carl Chester (OF) Michael Mediavilla (SP) Bryan Garcia (RP)

All-Freshman Team (1)

Frankie Bartow (RP)









SENIOR SHINES AT THE PLATE

- Though his career-long 14-game hitting streak came to an end in the series opener at Florida State, shortstop **Brandon Lopez** ended the regular season with the third-highest average in the ACC (.390).
- Lopez streak of 36 consecutive games ended May 21 the longest active stretch for any Miami player this year, surpassing Zack Collins' stretch of 33 straight games reaching base which ended April 29.

COLLINS, GARCIA AWARD CANDIDATES

- Miami juniors Zack Collins and Bryan Garcia were among the 60 players named to the midseason watch list for the 2016 Golden Spikes Award, USA Baseball announced Wednesday, April 20.
- Miami was one of just eight schools to have multiple players listed; former third baseman David Thompson was a 2015 Golden Spikes Award semifinalist. Pat Burrell (1998) was UM's only winner.
- On May 20, both Collins and Garcia were named among 43 semifinalists for the 2016 Dick Howser Trophy.

ONE OF THE ACC'S COMPLETE TEAMS

- Miami and Louisville ended the regular season as the only two teams to rank in top five of all major statistical categories: batting average, earned run average and fielding percentage.
- The Hurricanes were **fourth** in team average (.302), **third** in team ERA (3.51) and first in team fielding percentage (.982).

USA TODAY TABS MIAMI #3 PROGRAM

- In a ranking of Division I baseball programs by "athletic competitiveness, academic quality, return on investment and leadership, Miami was ranked the No. 3 program in America by USA Today.
 - Miami trailed only Vanderbilt & LSU in the list released on March 4.

COLLINS AMONG NATION'S BEST

- As of games through May 23, junior slugger Zack Collins ranked among the nation's active career leaders in a number of hitting categories: home runs (37, third), RBI (175, third) and walks (161).
 - Collins is projected to become a 2016 MLB Draft first-round pick.

GOLD GLOVE DEFENSE

- In the newest NCAA Division I statistics released May 23, Miami had the third-best fielding percentage in the country and the best fielding percentage in the ACC at .982.
- Miami has made just 36 errors in 2016, compared to 84 by opponents.
- The Hurricanes' starting infield of third baseman Edgar Michelangeli (3), shortstop Brandon Lopez (5), second baseman Johnny Ruiz (6) and first baseman Christopher Barr (2) have combined for just 16 errors.

BUILDING A RESUME

- In Preseason 'Field of 64 projections' by both Baseball America and D1Baseball.com in May, Miami was projected to be the No. 1 national seed for the NCAA postseason.
- Miami was ranked No. 3 in the latest RPI release from the NCAA on May 23, with a 17-9 record against the RPI top 25.

2015 TEAM LEADERS: RETURNERS

OFFENSE

Average: Jacob Heyward (.327) Games Played: Z. Collins / W. Abreu (66)

Games Started: Z. Collins / W. Abreu (66)

At Bats: Zack Collins (242) Runs: Zack Collins (61) Hits: Zack Collins (73) Doubles: Zack Collins (14) Triples: Z. Collins/C. Barr (5) Home Runs: Zack Collins (15) Runs Batted In: Zack Collins (70) Total Bases: Zack Collins (142) SLG Percent.: Zack Collins (.587) Walks: Zack Collins (57)

OB Percent.: Zack Collins (.445) Stolen Bases: Christopher Barr (14)

PITCHING

ERA: Thomas Woodrey (2.88)

Wins: T Woodrey / D Garcia / E Sosa (7)

Losses: Enrique Sosa (5)

APP: C. Hammond / M. Mediavilla (37) Starts: T. Woodrey / E. Sosa (17) Complete Games: Thomas Woodrey (1)

Saves: Bryan Garcia (10) Innings: Thomas Woodrey (103.0) Hits Allowed: Thomas Woodrey (90) Runs Allowed: Thomas Woodrev (50) E. Runs Allowed: Enrique Sosa (39)

Walks: Enrique Sosa (31) Strikeouts: Danny Garcia (80) Wild Pitches: Enrique Sosa (8) B/AVG: Thomas Woodrey (.234)

THE LAST TIME A HURRICANE...

Led Off Game with HR....

Back-to-Back Games with Leadoff HR ... Had Six Hits in a Game...

Five Hits...

Two Hits in One Inning...

Hit Three HR's in a Game...

Two HR's...

Hit Two HR's in One Inning...

Hit Pinch Hit HR... Hit Inside the Park HR...

Hit Grand Slam...

Hit for the Cycle...

Recorded 10 RBI in One Game...

Nine RBI... Eight RBI... Seven RBI... Six RBI...

Threw Complete Game Shutout... Recorded Back-to-Back CG's...

Recorded CG 1-Hit S/O... Recorded a Perfect Game...

Recorded a No-Hitter (non-PG)...

Struck Out 10 Batters... Recorded Three-Pitch Inning...


Carl Chester (3/21/2015 vs. Wake Forest) Charlton Jimerson (6/09/2001, 6/11/2001) Mark Sobolewski (3/18/2008 vs. Cornell) George Iskenderian (6/12/2015 vs. FAU) Zack Collins (3/6/2016 vs. Manhattan) David Thompson (5/15/2015 vs. Georgia Tech) Willie Abreu (5/8/2016 vs. Georgia Tech) Kevin Brown (3/16/1999 vs. Ohio State) Sebastian Diaz (5/2/2014 vs. Alabama St.) Paco Figueroa (5/8/2005 vs. Jacksonville) Randy Batista (5/1/2016 vs. Florida A&M) Gaby Sanchez (5/2/2003 vs. Pace)

Kevin Brown (5/27/2001 vs. Stetson) David Thompson (5/15/2015 vs. Georgia Tech) Danny Valencia (4/9/2005 vs. Virginia) David Thompson (3/20/2015 vs. Wake Forest) Jacob Heyward (5/16/2015 vs. Georgia Tech)

Thomas Woodrey (5/14/2015 vs. Georgia Tech) David Gil (5/12/2000, 5/27/2000) Thomas Woodrey (5/14/2015 vs. Georgia Tech) Javi Salas (3/4/2014 vs. Villanova) Alex Fernandez (3/18/1989 vs. Maine)

Thomas Woodrey (3/4/2016 vs. Manhattan) Chris Hernandez (6/2/2010 vs. Florida) Recorded Three Pickoffs in a Game... Brian Walker (3/16/2001 vs. East Carolina)









WOODREY SENIOR CLASS AWARD FINALIST

- Senior lefthander **Thomas Woodrey** was recognized as one of 10 finalists for the **2016 Senior CLASS Award** an acronym standing for "Celebrating Loyalty and Achievement for Staying in School"
- The award focuses on the total student-athlete and encourages students to make a positive impact as leaders in their communities.

MIDWEEK WARRIORS

• Miami finished the year **12-1 in midweek games**, including a 10-1 home mark. UM beat FGCU **8-3** in its final midweek game on May 17.

WALK-OFF WILLIE

- Junior right fielder Willie Abreu has earned the nickname "Walk Off Willie" after connecting on walk-off home runs on back-to-back Friday nights vs. Louisville (March 18) and Clemson (March 25).
- Abreu's first walk-off was a grand slam against Cardinals All American closer Zack Burdi, the second shot was a two-run HR vs. Clemson.

HAPPY HOMECOMING FOR HEYWARD

- Largely thanks to a career day from junior **Jacob Heyward**, Miami won its rubber game with host **Georgia Tech** at Russ Chandler Stadium Monday, May 9 to secure its **tenth series victory of 2016**.
- Heyward, a native of McDonough, Ga., had five RBI one shy of his career high with a pair of two-RBI doubles and a solo home run.

DESTINATION: OMAHA

- Miami made its return to the College World Series in 2015, marking the program's first trip to Omaha, Neb., since 2008. Miami's 24 College World Series trips are the second-most of any program.
- The Hurricanes have won 48 games in the College World Series, the fourth-most of any program nationwide; Miami's four national championships (1982, 1985, 1999, 2001) rank fifth-most.

MIAMI SWEEPS TAR HEELS AT THE LIGHT

- The Hurricanes captured their fourth straight series over No. 9 North Carolina and fifth straight series of 2016 from April 1-3.
- The series win was Miami's third straight over North Carolina and sixth in the last seven years dating back to 2010.
- Miami won the head-to-head series in 2010, 2011, 2012, 2014,
 2015 and 2016, and lost the series in 2013 in Chapel Hill, N.C.

CANES HAND CARDS 1ST ACC SERIES LOSS

- By capturing the **first two games** of a weekend series against **#4 Louisville** (8-4 in Game 1, 6-3 in Game 2) from March 18-20, Miami handed UofL its **first ACC series loss** since joining te conference.
- UM is now 19-6 in ACC play through its first nine weekends, having won eight of its first nine ACC series.

MIAMI HANDS #1 FLORIDA FIRST LOSS

• Miami dropped **two of three** in its weekend series with No. 1 Florida at Mark Light Field from Feb. 26-28; the Hurricanes **won Game 2** by a final score of **5-3**, but dropped Games 1 and 3.

MORRIS ERA: YEAR-BY-YEAR

| 2016 | | 43-10 |
|------|---------------------------|--------|
| 2015 | College World Series | 50-17 |
| 2014 | NCAA Regional | 44-19 |
| 2013 | NCAA Regional | 37-25 |
| 2012 | NCAA Regional | 36-23 |
| 2011 | NCAA Regional | 38-23 |
| 2010 | NCAA Super Regional | 43-20 |
| 2009 | NCAA Regional | 38-22 |
| 2008 | College World Series | 53-11 |
| 2007 | NCAA Regional | 37-24 |
| 2006 | College World Series | 42-24 |
| 2005 | NCAA Super Regional | 41-19- |
| 2004 | College World Series | 50-13 |
| 2003 | College World Series | 45-17- |
| 2002 | NCAA Super Regional | 34-29 |
| 2001 | National Champions | 53-12 |
| 2000 | NCAA Super Regional | 41-19- |
| 1999 | National Champions | 50-13 |
| 1998 | College World Series | 51-12 |
| 1997 | College World Series | 51-18 |
| 1996 | College World Series | 40-14 |
| 1995 | College World Series | 48-17 |
| 1994 | College World Series | 49-14 |

ACC YEAR-BY-YEAR RECORDS

| 2016 | 21-7 | First Place, Coastal |
|------|---------|-----------------------|
| 2015 | 22-8 | First Place, Coastal |
| 2014 | 24-6 | First Place, Coastal |
| 2013 | 14-16 | Fifth Place, Coastal |
| 2012 | 16-14 | Third Place, Coastal |
| 2011 | 19-10 | Fourth Place, Coastal |
| 2010 | 20-10 | Third Place, Coastal |
| 2009 | 18-12 | Third Place, Coastal |
| 2008 | 23-5 | First Place, Coastal |
| 2007 | 17-13 | Third Place, Coastal |
| 2006 | 17-13 | Fourth Place, Coastal |
| 2005 | 19-10-1 | Third Place, ACC* |
| I | | |

* no Atlantic / Coastal division split

GAMEWINNING HITS / RBI

| 2/20 | 2/19 | Rutgers | Abreu HR (4th) |
|--|------|------------------|-----------------------|
| 2/24 St. Thomas | 2/20 | Rutgers | Chester 1B (5th) |
| 2/27 | 2/21 | Rutgers | Ruiz 1B (1st) |
| Solution Collins Col | 2/24 | St. Thomas | Heyward E-1 (10th) |
| Manhattan | 2 27 | Florida | Collins 1B (3rd) |
| Manhattan | 3/2 | FGCU | Collins HR (5th) |
| Manhattan Ruiz 1B (3rd) | 3/4 | Manhattan | Ruiz 1B (1st) |
| Maine Batista 1 B (6th) | 3/5 | Manhattan | N/A (E-1, 3rd) |
| Stetson | 3/6 | Manhattan | Ruiz 1B (3rd) |
| Stetson | 3/8 | Maine | Batista 1B (6th) |
| 3/12 | 3/9 | Stetson | |
| 3/16 | 3/12 | | |
| 3/16 | 3/13 | at Virginia Tech | Heyward HR (1st) |
| Solution Solution | 3/16 | | Ruiz 1B (5th) |
| 3/23 Bethune-Cookman Gorizalez 1B (6th) | 3/18 | Louisville | Abreu HR (9th) |
| Abreu HR (9th) Abreu HR (9th) | 3/19 | Louisville | Heyward HR (4th) |
| | 3/23 | Bethune-Cookman | Gonzalez 1B (6th) |
| Signature Sign | 3/25 | Clemson | Abreu HR (9th) |
| A/1 | 3/26 | Clemson | Michelangeli 1B (11tl |
| A 2 | 3/27 | Clemson | Crocitto 1B (4th) |
| A 3 | 4/1 | North Carolina | Collins 2B (5th) |
| 4/5 at FGCU Ruiz 1B (6th) 4/10 at Notre Dame Collins 2B (3rd) 4/12 Nova Southeast. Gomez sac fly (2nd) 4/13 UCF Lopez walk (1st) 4/15 at Duke Ruiz 2B (4th) 4/17 at Duke Chester 1B (3rd) 4/123 Virginia Lopez 1B (6th) 4/29 Florida A&M Abreu 2B (4th) 4/10 Florida A&M Lopez 1B (1st) 5/1 Florida A&M Heyward FC (3rd) 5/1 FAU Lopez 1B (1st) 5/15 FAU Lopez 1B (1st) 5/19 Georgia Tech Gonzalez 1B (4th) 5/10 Bethune-Cookman Collins HR (1st) 5/13 Pittsburgh Chester HR (8th) 5/14 Pittsburgh Lopez 1B (5th) 5/17 FGCU Lopez 1B (1st) 5/19 FSU Batista 2B (7th) | 4/2 | North Carolina | Lopez 2B (3rd) |
| A 10 | 4/3 | North Carolina | N/A (wild pitch, 5th) |
| 4/12 Nova Southeast. Gomez sac fly (2nd) 4/13 UCF Lopez walk (1st) 4/15 at Duke Ruiz 2B (4th) 4/17 at Duke Chester 1B (3rd) 4/23 Virginia Lopez 1B (6th) 4/29 Florida A&M Abreu 2B (4th) 4/30 Florida A&M Lopez 1B (1st) 5/1 FAU Lopez 1B (1st) 5/5 FAU Lopez 1B (1st) 5/8 Georgia Tech Lopez 1B (1st) 5/9 Georgia Tech Gonzalez 1B (4th) 5/10 Bethune-Cookman Collins HR (1st) 5/13 Pittsburgh Chester HR (8th) 5/14 Pittsburgh Heyward HR (11th) 5/15 FGCU Lopez 1B (1st) 5/19 FGU Lopez 1B (1st) | 4/5 | at FGCU | Ruiz 1B (6th) |
| 4/13 UCF Lopez walk (1st) 4/15 at Duke Ruiz 2B (4th) 4/17 at Duke Chester 1B (3rd) 4/17 at Duke Chester 1B (3rd) 4/18 Virginia Lopez 1B (6th) 4/29 Florida A&M Lopez 1B (1st) 5/1 Florida A&M Heyward FC (3rd) 5/5 FAU Lopez 1B (1st) 5/8 Georgia Tech Gonzalez 1B (1st) 5/9 Georgia Tech Gonzalez 1B (4th) 5/10 Bethune-Cookman Collins HR (1st) 5/13 Pittsburgh Chester HR (8th) 5/14 Pittsburgh Lopez 1B (5th) 5/15 Pittsburgh Lopez 1B (5th) 5/17 FGCU Lopez 1B (1st) 5/19 FSU Batista 2B (7th) | 4/10 | | Collins 2B (3rd) |
| 4/15 at Duke Ruiz 2B (4th) 4/17 at Duke Chester 1B (3rd) 4/23 Virginia Lopez 1B (6th) 4/29 Florida A&M Lopez 1B (1st) 5/1 Florida A&M Lopez 1B (1st) 5/15 FAU Lopez 1B (1st) 5/8 Georgia Tech Gonzalez 1B (4th) 5/10 Bethune-Cookman Collins HR (1st) 5/10 Bethune-Cookman Collins HR (1st) 5/13 Pittsburgh Chester HR (8th) 5/14 Pittsburgh Lopez 1B (5th) 5/15 Pittsburgh Lopez 1B (5th) 5/17 FGCU Lopez 1B (1st) 5/19 FSU Batista 2B (7th) | 4/12 | Nova Southeast. | Gomez sac fly (2nd) |
| 4/173 at Duke Chester 1B (3rd) 4/123 Virginia Lopez 1B (6th) 4/29 Florida A&M Abreu 2B (4th) 4/30 Florida A&M Lopez 1B (1st) 5/1 Florida A&M Heyward FC (3rd) 5/5 FAU Lopez 1B (1st) 5/9 Georgia Tech Gonzalez 1B (1st) 5/10 Bethune-Cookman Collins HR (1st) 5/13 Pittsburgh Chester HR (8th) 5/14 Pittsburgh Lopez 1B (5th) 5/15 Pittsburgh Lopez 1B (1st) 5/17 FGCU Lopez 1B (1st) 5/19 FSU Batista 2B (7th) | | | |
| 4/23 Virginia Lopez 1B (6th) 4/29 Florida A&M Abreu 2B (4th) 4/30 Florida A&M Lopez 1B (1st) 5/1 Florida A&M Lopez 1B (1st) 5/5 FAU Lopez 1B (1st) 5/8 Georgia Tech Lopez 1B (1st) 5/9 Georgia Tech Gonzalez 1B (4th) 5/10 Bethune-Cookman Collins HR (1st) 5/13 Pittsburgh Chester HR (8th) 5/14 Pittsburgh Heyward HR (11th) 5/15 Pittsburgh Lopez 1B (5th) 5/17 FGCU Lopez 1B (1st) 5/19 FSU Batista 2B (7th) | 4/15 | at Duke | Ruiz 2B (4th) |
| 4/29 Florida A&M Abreu 2B (4th) 4/30 Florida A&M Lopez 1B (1st) 5/1 Florida A&M Heyward FC (3rd) 5/5 FAU Lopez 1B (1st) 5/8 Georgia Tech Lopez 1B (1st) 5/9 Georgia Tech Gonzalez 1B (4th) 5/10 Bethune-Cookman Collins HR (1st) 5/13 Pittsburgh Chester HR (8th) 5/14 Pittsburgh Heyward HR (11th) 5/15 Pittsburgh Lopez 1B (5th) 5/17 FGCU Lopez 1B (1st) 5/19 FSU Batista 2B (7th) | | | |
| 4/30 Florida A&M Lopez 1B (1st) 5/1 Florida A&M Heyward FC (3rd) 5/5 FAU Lopez 1B (1st) 5/8 Georgia Tech Lopez 1B (1st) 5/9 Georgia Tech Gonzalez 1B (4th) 5/10 Bethune-Cookman Collins HR (1st) 5/13 Pittsburgh Chester HR (8th) 5/14 Pittsburgh Lopez 1B (5th) 5/15 Pittsburgh Lopez 1B (5th) 5/17 FGCU Lopez 1B (1st) 5/19 FSU Batista 2B (7th) | | | |
| 5/1 Florida A&M Heyward FC (3rd) 5/5 FAU Lopez 1B (1st) 5/8 Georgia Tech Lopez 1B (1st) 5/9 Georgia Tech Gonzalez 1B (4th) 5/10 Bethune-Cookman Collins HR (1st) 5/13 Pittsburgh Chester HR (8th) 5/14 Pittsburgh Lopez 1B (5th) 5/15 Pittsburgh Lopez 1B (5th) 5/17 FGCU Lopez 1B (1st) 5/19 FSU Batista 2B (7th) | | | |
| 5/5 FAU Lopez 1B (1st) 5/8 Georgia Tech Lopez 1B (1st) 5/9 Georgia Tech Gonzalez 1B (4th) 5/10 Bethune-Cookman Collins HR (1st) 5/13 Pittsburgh Chester HR (8th) 5/14 Pittsburgh Heyward HR (11th) 5/15 Pittsburgh Lopez 1B (5th) 5/17 FGCU Lopez 1B (1st) 5/19 FSU Batista 2B (7th) | | Florida A&M | |
| 5/8 Georgia Tech Lopez 1B (1st) 5/9 Georgia Tech Gonzalez 1B (4th) 5/10 Bethune-Cookman Collins HR (1st) 5/13 Pittsburgh Chester HR (8th) 5/14 Pittsburgh Heyward HR (11th) 5/15 Pittsburgh Lopez 1B (5th) 5/17 FGCU Lopez 1B (1st) 5/19 FSU Batista 2B (7th) | 5/1 | | |
| 5/9 Georgia Tech Gonzalez 1B (4th) 5/10 Bethune-Cookman Collins HR (1st) 5/13 Pittsburgh Chester HR (8th) 5/14 Pittsburgh Heyward HR (11th) 5/15 Pittsburgh Lopez 1B (5th) 5/17 FGCU Lopez 1B (1st) 5/19 FSU Batista 2B (7th) | | FAU | |
| 5/10 Bethune-Cookman Collins HR (1st) 5/13 Pittsburgh Chester HR (8th) 5/14 Pittsburgh Heyward HR (11th) 5/15 Pittsburgh Lopez 1B (5th) 5/17 FGCU Lopez 1B (1st) 5/19 FSU Batista 2B (7th) | | | |
| 5/13 Pittsburgh Chester HR (8th) 5/14 Pittsburgh Heyward HR (11th) 5/15 Pittsburgh Lopez 1B (5th) 5/17 FGCU Lopez 1B (1st) 5/19 FSU Batista 2B (7th) | | | |
| 5/14 Pittsburgh Heyward HR (11th) 5/15 Pittsburgh Lopez 1B (5th) 5/17 FGCU Lopez 1B (1st) 5/19 FSU Batista 2B (7th) | | | |
| 5/15 Pittsburgh Lopez 1B (5th) 5/17 FGCU Lopez 1B (1st) 5/19 FSU Batista 2B (7th) | | | |
| 5/17 FGCU Lopez 1B (1st) 5/19 FSU Batista 2B (7th) | | | |
| 5/19 FSU Batista 2B (7th) | | | |
| | | | |
| 5/21 FSU (G1) Collins HR (1st) | | | |
| | 5/21 | FSU (G1) | Collins HR (1st) |
| | | | |

HOME RUN TRACKER (38)

| Date | Game | Player | RBI | INN. |
|------|--------------|--------------|------|-------|
| 2/19 | Rutgers | Abreu | solo | 4th |
| 3/2 | FGCU | Collins | solo | 1st |
| 3/2 | FGCU | Collins | 2-R | 5th |
| 3/5 | Manhattan | Collins | 2-R | 3rd |
| 3/9 | Stetson | Abreu | 3-R | 4th |
| 3/11 | Va. Tech | Collins | solo | 5th |
| 3/12 | Va. Tech | Ruiz | solo | 2nd |
| 3/13 | Va. Tech | Heyward | 2-R | 1st |
| 3/13 | Va. Tech | Collins | 3-R | 8th |
| 3/18 | Louisville | Abreu | 3-R | 2nd |
| 3/18 | Louisville | Abreu | slam | 9th |
| 3/19 | Louisville | Heyward | 2-R | 4th |
| 3/20 | Louisville | Collins | solo | 6th |
| 3/25 | Clemson | Abreu | 2-R | 11 th |
| 4/10 | Notre Dame | Collins | 3-R | 6th |
| 4/16 | Duke | Abreu | 3-R | 6th |
| 4/17 | Duke | Collins | 3-R | 3rd |
| 4/22 | Virginia | Heyward | solo | 6th |
| 4/22 | Virginia | Michelangeli | solo | 9th |
| 4/23 | Virginia | Michelangeli | solo | 7th |
| 4/23 | Virginia | Heyward | 3-R | 8th |
| 4/23 | Virginia | Abreu | solo | 8th |
| 4/24 | Virginia | Collins | 2-R | 4th |
| 4/29 | Florida A&M | Chester | 2-R | 6th |
| 4/29 | Florida A&M | Lopez | solo | 8th |
| 5/1 | Florida A&M | Batista | slam | 7th |
| 5/7 | Georgia Tech | Gonzalez | solo | 9th |
| 5/8 | Georgia Tech | Ruiz | 2-R | 3rd |
| 5/8 | Georgia Tech | Abreu | solo | 3rd |
| 5/8 | Georgia Tech | Abreu | 2-R | 7th |
| 5/8 | Georgia Tech | Batista | 3-R | 9th |
| 5/9 | Georgia Tech | Heyward | solo | 8th |
| 5/10 | Bethune | Collins | solo | 1st |
| 5/13 | Pittsburgh | Chester | 3-R | 8th |
| 5/14 | Pittsburgh | Heyward | solo | 11 th |
| 5/21 | FSU (G1) | Collins | solo | 1st |
| 5/21 | FSU (G1) | Abreu | solo | 2nd |
| 5/22 | FSU (G2) | Abreu | solo | 7th |





HIGH EXPECTATIONS

- Miami was ranked in the top 10 in preseason polls from nearly every major college baseball outlet, including a No. 4 ranking from Collegiate Baseball Newspaper and a No. 6 ranking from several outlets.
- Miami's preseason ranking of No. 4 from Collegiate Baseball Newspaper was its highest from the publication since 2005; its No. 6 ranking from Baseball America was its highest from BA since 2007.

MIAMI ADDS ANOTHER MAJOR LEAGUER

- Arizona Diamondbacks slugger Peter O'Brien became the 53rd former University of Miami player to play in Major League Baseball when he was called up late in 2015.
- O'Brien joined a group that now includes Oakland A's teammates Yonder Alonso and Danny Valencia, San Diego Padres outfielder Jon Jay & infielder Jemile Weeks, Dodgers All-Star Yasmani Grandal, new D-Back Chris Herrmann, and Milwaukee All-Star Ryan Braun.
- Miami had five players selected in the 2015 MLB Draft: lefthander Andrew Suarez, third baseman David Thompson, infielder George Iskenderian, catcher Garrett Kennedy and outfielder Ricky Eusebio.

DEATH, TAXES & THE NCAA POSTSEASON

- The Miami Hurricanes extended their own college baseball record with their 43rd consecutive trip to the NCAA postseason in 2015. Miami has not missed the postseason since 1973.
- The Hurricanes' 43 straight trips to the NCAA postseason are the longest active postseason streak of any Division I program in any sport nationwide.
- Jim Morris has led teams to the NCAA postseason in 31 straight years - all 22 years at Miami and his final nine years at Georgia
- Miami is the only school in the state of Florida to have won a national championship; UM won titles in 1982, 1985, 1999 & 2001.

THE MILKSHAKE RACE

• The Wizard (16 wins), The Omaha Express (10) and the Jayro (one) race after the third inning every weekend at The Light.

HURRICANES TOP ALUMNI IN EXHIBITION

- In its annual exhibition against the program's alumni, the 2016 Hurricanes won 17-4 on Saturday, Feb 13.
- Roughly 2,000 fans made their way thorugh the gates for Fan Fest and the Alumni Game, which featured a number of Hurricane greats taking part in pregame ceremonies.
- MLB All-Star Yasmani Grandal, former Marlins first-round Draft pick and retired number honoree Charles "CJ" Johnson and 2015 Miami staff ace Andy Suarez, with about 50 others, were introduced.
- Alumni taking part in the game included "Downtown" **Kevin** Brown, former MLB outfielder Brian Barton, fan favorite Jose Trujillo and sidewinder Sam Abrams.
- Sophomore Carl Chester finished the Alumni game 3-for-6 with four RBI, while junior Johnny Ruiz went 3-for-4 with four runs scored.

D1BASEBALL POLL

- 1) Texas A&M
- 2) MIAMI
- 3) Mississippi State
- 4) Florida*
- 5) Louisville*
- 6) Texas Tech
- 7) Virginia*
- 8) Louisiana State
- 9) South Carolina
- 10) Vanderbilt
- 11) Mississippi
- 12) Clemson*
- 13) North Carolina State*
- 14) Tulane
- 15) Texas Christian
- 16) Florida State*
- 17) Coastal Carolina
- 18) Florida Atlantic*
- 19) Oklahoma State
- 20) Louisiana-Lafayette
- 21) Washington
- 22) Arizona State
- 23) Southern Mississippi
- 24) Rice
- 25) Cal State Fullerton

PERFECT GAME TOP 25

- 1) Mississippi State
- 2) Texas A&M
- 3) MIAMI
- 4) 5) Louisville*
- Florida*
- 6) Texas Tech
- 7) South Carolina
- 8) Louisiana State
- 9) Vanderbilt
- 10) Mississippi
- 111) Oklahoma State
- Virginia* 12)
- 13) Tulane
- 14) Texas Christian
- 15) Bryant
- **UNC** Wilmington 16)
- 17) Coastal Carolina
- 18) Florida Atlantic*
- |19) North Carolina State*
- 20) Clemson*
- 21) Florida State*
- 22) Louisiana-Lafavette
- 23) Kent State
- 24) **UC Santa Barbara**
- Long Beach State

COLLEGIATE BASEBALL POLL

- Mississippi State
- 2) MIAMI*
- 3) Louisville*
- 4) South Carolina
- 5) Texas A&M
- 6) Florida*
- 17) Texas Tech
- Virginia*
- 9) Louisiana State
- 10) Vanderbilt
- 111) Florida State*
- 12) Oklahoma State
- 13) North Carolina State*
- 14) Texas Christian
- Washington 15)
- 16) Mississippi
- 17) Tulane
- 18) Louisiana-Lafayette
- 19) Coastal Carolina
- 20) Cal State Fullerton
- 21) Arizona State
- 22) Long Beach State
- 23) Florida Atlantic*
- 24) Arizona
- 25) South Alabama

USA TODAY COACHES POLL

- Florida* (8)
- Texas A&M (7)
- 3) Mississippi State (6)
- 4) MIAMI (5)
- 5) Louisville*(4)
- Vanderbilt
- **|**7) Louisiana State
- 8) Texas Tech
- 9) South Carolina
- 10) Mississippi
- T-11) Texas Christian
- T-11) Virginia*
- 13) Florida State*
- 14) North Carolina State*
- 15) Clemson*
- 16) Oklahoma State
- T-17) Florida Atlantic*
- T-17) Louisiana-Lafayette
- 19) Coastal Carolina
- 20) Tulane
- 21) UC Santa Barbara
- 22) North Carolina*
- 23) Bryant
- 24) Southern Mississippi
- 25) Cal State Fullerton







MIAMI IN THE ACC CHAMPIONSHIP

2005: Jacksonville, Fla. (0-2)

Wed., May 25

#6 NC State - 2 (WP: Brackman - 4-0) #3 Miami - 1 (LP: Carrillo - 12-2)

Thurs., May 26

#3 Miami - 1 (LP: Touchet - 3-5) #2 Clemson - 9 (WP: Cribb - 7-4)

2006: Jacksonville, Fla. (1-2)

Wed., May 24

#5 Miami - 1 (LP: Maine - 10-3) #4 Georgia Tech - 2 (WP: Wood - 9-4)

Thurs., May 25

#5 Miami - 4 (WP: Miguelez - 7-4) #8 Wake Forest - 1 (LP: Keadle - 5-4)

Fri., May 26

#4 Georgia Tech - 7 (WP: Hyatt - 3-0) #5 Miami - 4 (LP: Albir - 0-1)

2007: Jacksonville, Fla. (1-2)

Wed., May 23

#5 Miami - 4 (LP: Housey - 0-3) #4 Clemson - 5 (WP: Farina - 5-3)

Fri., May 25

#1 Florida State - 3 (LP: Strauss - 9-3) #5 Miami - 9 (WP: Erickson - 10-3)

Sat., May 26

#8 Wake Forest - 7 (LP: Garcia - 7-4) #5 Miami - 3 (WP: Hunter - 7-6)

2008: Jacksonville, Fla. (4-0)*

Wed, May 21

#8 Clemson - 1 (LP: Mitchell - 6-5) #1 Miami - 7 (WP: Hernandez - 11-0)

Thurs., May 22

#1 Miami - 15 (WP: Gutierrez - 4-2) #2 Clemson - 13 (LP: Rulon - 3-1)

Sat., May 24

#4 NC State - 2 (LP: Buchanan - 2-2) #1 Miami - 5 (WP: Garcia - 6-2)

Sun., May 25 (Championship Game)

#1 Miami - 8 (WP: Gutierrez - 4-0) #6 Virginia - 4 (LP: McAnanaey - 4-5)

MIAMI IN THE ACC CHAMPIONSHIP

2009: Durham, N.C. (1-2)

Wed., May 20

#5 Miami - 8 (WP: D. Gutierrez - 3-6) #4 Georgia Tech - 6 (LP: McGuire - 10-1)

Thurs., May 21

#1 Florida State - 4 (WP: Busch - 6-2) #5 Miami - 2 (LP: Hernandez - 7-4)

Fri., May 22

#8 Boston College 10 (WP: Dean - 6-4) #5 Miami - 1 (LP: Nazario - 6-4)

2010: Greensboro, N.C. (1-2)

Wed, May 26

#4 Miami - 9 (WP: Whaley - 6-1) #5 Florida State - 3 (LP: Gilmartin - 6-7)

Thurs., May 27

#8 Boston College - 12 (WP: Moran - 8-5) #4 Miami - 10 (LP: Miller - 1-1)

Sat., May 29

#4 Miami - 8 (LP: Encinosa - 1-1) #1 Virginia - 12 (WP: Hultzen - 9-1)

2011: Durham, N.C. (2-1)

Thurs., May 26

#5 Miami - 7 (WP: Salcines - 1-0) #4 North Carolina - 5 (LP: Orlan - 1-1)

Fri., May 27

#1 Virginia - 6 (WP: Thompson - 3-1) #5 Miami - 4 (LP: Miller - 2-1)

Sat., May 28

#8 Wake Forest - 2 (LP: Stadler - 2-9) #5 Miami - 4 (WP: Encinosa - 5-5)

2012: Greenboro, N.C. (2-2)

Wed, May 23

#6 Miami - 2 (LP: Nedeljkovic - 0-2) #3 NC State - 3 (WP: Williams - 3-3)

Thurs., May 24

#3 North Carolina - 3 (LP: Emanuel - 8-4) #6 Miami - 5 (WP: Ewing - 6-2)

Fri., May 25

#4 Wake Forest - 3 (LP: Holmes - 7-3) #6 Miami - 6 (WP: Whaley - 4-4)

Sun., May 27 (Championship Game) #8 Georgia Tech - 8 (WP: Didrick - 2-0) #6 Miami - 5 (LP: Salas - 6-3)

@CanesBaseball

@Coach3Morris

MIAMI IN THE ACC CHAMPIONSHIP

2013: Durham, N.C. (1-2)

Thurs., May 23

#8 Miami - 0 (LP: Suarez - 3-5)

#1 North Carolina - 10 (WP: Emanuel - 9-3)

Fri., May 24

#4 NC State - 7 (WP: Woeck - 6-1) #8 Miami - 1 (LP: Diaz - 6-5)

Sat., May 25

#8 **Miami** - 7 (WP: Radziewski - 9-2) #5 Clemson - 0 (LP: Schmidt - 3-4)

2014: Greensboro, N.C. (1-2)

Wed., May 21

#9 Georgia Tech - 6 (WP: Heddinger - 4-4) #1 Miami - 3 (LP: Hammond - 5-1)

Fri., May 22

#1 Miami - 2 (LP: Garcia - 5-4) #5 Clemson - 3 (WP: Moyer - 5-1)

Sat., Mav 25

#1 Miami - 6 (WP: Garcia - 6-4) #4 Duke - 5 (LP: Istler - 8-8)

2015: Durham, N.C. (2-1)

Wed., May 20


#7 Virginia - 5 (LP: Bettinger 4-4) #2 Miami - 9 (WP: Garcia 5-2)

Fri., May 22

#2 Miami - 4 (LP: Mediavilla 3-2) #6 NC State - 5 (WP: DeJuneas 3-3)

Sat., May 25

#3 Notre Dame - 5 (LP: Bass 3-1) #2 Miami - 6 (WP: Hammond 5-1)











2016 MIAMI HURRICANES BASEBALL

PITCHER PROFILES

52 • FRANKIE BARTOW RHP

6-3 • 180 • FR • Miami, FL • TERRA

- One of just two relief pitchers named to ACC All-Freshman Team
- Has impressed as one of team's primary relievers in first season
- Ended regular season tied for second in ACC in appearances (33)
- Has served as 7th/8th inning bridge to team's closer, Bryan Garcia
- No earned runs allowed since April 22 stretch of 15.2 innings
- Picked up team's "Rookie of the Year" and "Fan Favorite" awards
- Earned W vs Clemson (3/26); 2 shutout innings, Morris' 1,000th W
- $\bullet\hspace{0.4cm}$ Heavy sink on FB leads to groundballs strikeout rate is up of late
- · Pitching coach JD Arteaga says freshman has "no fear on mound"
- · Sisters Ashley & Brittany are UM grads; sis Chelsey is UM student

CAREER STATISTICS

| YEAR | ERA | W-L | APP | IP | Н | R | ER | BB | SO | SV |
|------|------|-----|-----|------|----|----|----|----|----|----|
| 2016 | 2.38 | 3-0 | 33 | 41.2 | 43 | 13 | 11 | 6 | 24 | 0 |

DATE OPPO. W-L GS IP H R ER BB SO SV NP

BARTOW CAREER HIGHS

Innings: 2.1, vs. Florida, 2/27/2016 Hits: 4, twice (last vs. UCF, 4/13/2016) Runs: 3, twice (last vs. UCF, 4/13/2016) Earned Runs: 3, twice (last vs. UCF, 4/13/2016) Strikeouts: 3, twice (last at Florida State, 5/21/2016 [1]) Walks: 1, six times (last at Georgia Tech, 5/9/2016)

BARTOW GAME-BY-GAME

| DAIL | 0110. | ** - | 40 | | | | | | - | 0. | |
|-------|------------|------|----|-----|---|---|---|---|---|----|----|
| 2/19 | Rutgers | | | 2.0 | 1 | 0 | 0 | 1 | 0 | | 16 |
| 2/20 | Rutgers | | | 1.0 | 1 | 0 | 0 | 0 | 1 | | 14 |
| 2/24 | STU | W | | 2.0 | 0 | 0 | 0 | 0 | 0 | | 18 |
| 2 27 | Florida | | | 2.1 | 3 | 1 | 1 | 0 | 1 | | 36 |
| 3/2 | FGCU | | | 1.1 | 0 | 0 | 0 | 0 | 0 | | 11 |
| 3/6 [| Manhattan | | | 1.0 | 4 | 3 | 3 | 0 | 0 | | 20 |
| 3/8 | Maine | | | 1.0 | 1 | 0 | 0 | 0 | 1 | | 15 |
| 3/12 | @Va Tech | | | 0.0 | 3 | 1 | 1 | 0 | 0 | | 10 |
| 3/13 | @Va Tech | | | 1.0 | 0 | 0 | 0 | 0 | 0 | | 6 |
| 3/16 | @UCF | | | 1.0 | 1 | 0 | 0 | 0 | 0 | | 10 |
| 3/19 | Louisville | | | 0.2 | 2 | 1 | 1 | 0 | 1 | | 17 |
| 3/20 | Louisville | | | 1.0 | 0 | 0 | 0 | 1 | 0 | | 11 |
| 3/23 | Bethune | | | 1.0 | 0 | 0 | 0 | 0 | 0 | | 9 |
| 3/25 | Clemson | | | 1.0 | 0 | 0 | 0 | 1 | 0 | | 21 |
| 3/26 | Clemson | W | | 2.0 | 3 | 0 | 0 | 0 | 1 | | 30 |
| 4/2 | Carolina | | | 0.2 | 0 | 0 | 0 | 0 | 1 | | 6 |
| 4/3 | Carolina | | | 1.1 | 2 | 1 | 1 | 0 | 1 | | 20 |
| 4/5 | @FGCU | | | 1.0 | 1 | 0 | 0 | 0 | 0 | | 15 |
| 4/10 | @ND | | | 1.2 | 0 | 0 | 0 | 1 | 0 | | 23 |
| 4/13 | UCF | | | 0.1 | 4 | 3 | 3 | 0 | 0 | | 18 |
| 4/17 | @Duke | | | 1.0 | 0 | 0 | 0 | 1 | 0 | | 12 |
| 4/20 | FAU | | | 1.2 | 2 | 0 | 0 | 0 | 2 | | 22 |
| 4/22 | Virginia | | | 1.0 | 1 | 1 | 1 | 0 | 1 | | 19 |
| 4/23 | Virginia | | | 2.0 | 2 | 0 | 0 | 0 | 3 | | 22 |
| 5/1 | FAMU | | | 1.1 | 1 | 0 | 0 | 0 | 2 | | 19 |
| 5/5 | FAU | | | 1.0 | 1 | 0 | 0 | 0 | 1 | | 12 |
| 5/8 | @GTech | | | 1.0 | 0 | 0 | 0 | 0 | 1 | | 9 |
| 5/9 | @GTech | | | 2.0 | 1 | 0 | 0 | 1 | 2 | | 23 |
| 5/13 | Pitt | W | | 1.0 | 1 | 0 | 0 | 0 | 1 | | 7 |
| 5/14 | Pitt | | | 1.1 | 3 | 0 | 0 | 0 | 0 | | 17 |
| 5/15 | Pitt | | | 1.0 | 0 | 0 | 0 | 0 | 1 | | 10 |
| 5/19 | @FSU | | | 2.0 | 2 | 0 | 0 | 0 | 0 | | 19 |
| 5/21 | @FSII (1) | | | 2 በ | 3 | 2 | n | n | 3 | | 36 |

27 • DANIEL EPSTEIN LHP

6-0 • 175 • R-FR • Weston, FL • University School

- Got last out of W vs. UVA (4/23); pitched ninth vs. FAMU (4/30)
- Tossed 0.2 innings of clean relief in loss to Duke (April 16)
- Made career debut vs. Manhattan (3/4) and allowed just one 1B
- Four-year letterwinner at University School in Weston
- · Finished senior season with 1.40 ERA and .321 batting average

CAREER STATISTICS

| YEAR | ERA | W-L | APP | IP | Н | R | ER | BB | SO | SV |
|------|------|-----|-----|-----|---|---|----|----|----|----|
| 2016 | 5.40 | 0-0 | 5 | 3.1 | 6 | 2 | 2 | 1 | 1 | 0 |

EPSTEIN CAREER HIGHS

Innings: 1.0, twice (last vs. Florida A&M, 4/30/2016) Hits: 2, twice (last vs. Florida A&M, 4/30/2016) Runs: 1, twice (last vs. Florida A&M, 4/30/2016) Earned Runs: 1, twice (last vs. Florida A&M, 4/30/2016) Walks: 1. at Virginia Tech. 3/11/2016

EPSTEIN GAME-BY-GAME

| DATE | OPPO. | W-L | GS | IΡ | Н | R | ER | BB | SO | SV | NP |
|-------|-----------|-----|----|-----|---|---|----|----|----|----|----|
| 3/4 M | lanhattan | | | 1.0 | 1 | 0 | 0 | 0 | 0 | | 12 |
| 3/11 | @Va Tech | | | 0.1 | 2 | 1 | 1 | 1 | 0 | | 17 |
| 4/16 | @Duke | | | 0.2 | 1 | 0 | 0 | 0 | 0 | | 10 |
| 4/23 | Virginia | | | 0.1 | 0 | 0 | 0 | 0 | 0 | | 4 |
| 4/30 | FAMU | | | 1.0 | 2 | 1 | 1 | 0 | 1 | | 21 |

19 • BRYAN GARCIA RHP

6-1 • 205 • JR • Miami, FL • Christopher Columbus

- Tied for 1st in UM history, nation's active leader w/ 39 career SVs
- Third-team All-ACC selection as reliever for third straight season
- 14 saves in 2016 were most in ACC; 27 appearances 6th-most
- Dick Howser semifinalist, Golden Spikes Midseason Watch List
- Moved into tie for 1st at UM w/ save in G1 of DH at FSU (5/21)
- $\bullet \;\;$ Blew save in Game 2 vs. Pitt on May 13, allowing tying run in 9th
- Blown save vs. Pitt was only second of season; has been dominant
- Among team's most vocal leaders, two-year team captain
- Preseason Watch List for Stopper of the Year Award (top closer)

CARFER STATISTICS

| YEAR | ERA | W-L | APP | IP | Н | R | ER | BB | SO | SV |
|--------|-------|-------|-----|------|----|----|----|----|------|----|
| 2016 | 2.05 | 2-0 | 27 | 30.2 | 18 | 10 | 7 | 15 | 48 | 14 |
| 2015 | 2.50 | 6-2 | 35 | 39.2 | 29 | 12 | 11 | 20 | 38 | 10 |
| 2014 | 1.75 | 7-4 | 31 | 51.1 | 40 | 12 | 10 | 19 | 56 | 15 |
| | | | | | | | | | | |
| CADEED | 2 0 7 | 1 5 6 | ດາ | 1212 | 07 | 24 | 20 | EΛ | 1/12 | 20 |

GARCIA CAREER HIGHS

Innings: 3.0, three times (last vs. Texas Tech, 6/1/2014) Hits: 4, vs. Pittsburgh, 5/13/2016 Runs: 4, vs. Virginia, 4/18/2015 Earned Runs: 4, vs. Virginia, 4/18/2015 Strikeouts: 4, six times (last vs. UCF, 4/13/2016) Walks: 3, four times (last vs. NC State, 5/22/2015)

GARCIA GAME-BY-GAME

| DATE | OPPO. | W-L | GS | IP | Н | R | ER | BB | SO | SV | NP |
|-------|------------|-----|----|-----|---|---|----|----|----|----|----|
| 2/19 | Rutgers | | | 1.0 | 0 | 0 | 0 | 1 | 1 | 1 | 22 |
| 2/20 | Rurgers | | | 1.0 | 0 | 0 | 0 | 0 | 2 | 2 | 11 |
| 2/27 | Florida | | | 0.1 | 1 | 0 | 0 | 0 | 1 | 3 | 10 |
| 3/2 | FGCU | | | 1.0 | 0 | 0 | 0 | 0 | 3 | | 17 |
| 3/6 M | lanhattan | | | 1.0 | 1 | 1 | 1 | 0 | 0 | | 16 |
| 3/9 | Stetson | | | 2.0 | 1 | 0 | 0 | 2 | 4 | 4 | 40 |
| 3/12 | @Va Tech | | | 2.0 | 0 | 0 | 0 | 1 | 4 | 5 | 30 |
| 3/13 | @Va Tech | | | 1.0 | 0 | 0 | 0 | 0 | 3 | | 13 |
| 3/16 | @UCF | | | 1.0 | 1 | 0 | 0 | 0 | 1 | 6 | 23 |
| 3/18 | Louisville | W | | 1.0 | 0 | 0 | 0 | 0 | 2 | | 11 |
| 3/19 | Louisville | | | 1.1 | 2 | 1 | 1 | 0 | 3 | 7 | 28 |
| 3/23 | Bethune | | | 1.0 | 0 | 0 | 0 | 1 | 0 | 8 | 13 |
| 3/25 | Clemson | W | | 2.0 | 3 | 3 | 3 | 1 | 3 | | 42 |
| 4/2 | Carolina | | | 1.0 | 0 | 0 | 0 | 0 | 2 | | 11 |
| 4/3 | Carolina | | | 1.1 | 1 | 0 | 0 | 0 | 1 | 9 | 10 |
| 4/5 | @FGCU | | | 1.0 | 0 | 0 | 0 | 0 | 1 | | 13 |
| 4/13 | UCF | | | 1.2 | 0 | 0 | 0 | 1 | 4 | 10 | 26 |
| 4/17 | @Duke | | | 1.0 | 0 | 0 | 0 | 0 | 1 | | 22 |
| 4/20 | FAU | | | 0.1 | 0 | 0 | 0 | 1 | 0 | | 5 |
| 4/24 | Virginia | | | 1.1 | 2 | 2 | 0 | 2 | 1 | | 37 |
| 5/1 | FAMU | | | 1.1 | 0 | 0 | 0 | 0 | 3 | | 19 |
| 5/5 | FAU | | | 1.0 | 0 | 0 | 0 | 0 | 1 | 11 | 7 |
| 5/9 | @GTech | | | 1.0 | 0 | 0 | 0 | 0 | 1 | | 9 |
| 5/13 | Pitt | | | 1.0 | 4 | 2 | 2 | 0 | 1 | 12 | 25 |
| 5/14 | Pitt | | | 1.0 | 2 | 1 | 0 | 2 | 2 | | 30 |
| 5/19 | @FSU | | | 1.0 | 0 | 0 | 0 | 1 | 0 | 13 | 17 |
| 5/21 | @FSU (1) | | | 1.0 | 0 | 0 | 0 | 2 | 3 | 14 | 23 |

45 • RYAN GUERRA RH

6-1 • 220 • JR • Miami, FL • Christopher Columbus

- Allowed walk-off home run to Florida State in last outing (5/21)
- Needed just one pitch to earn first career win vs. Pitt (5/14)
- Made career debut vs. VT (3/1): 3.2 IP, 1 H, 1 ER, 2 BB, 3 Ks
 Older brother Rene played at Miami in 2008-2009; "great makeup'

CARFER STATISTICS

| YEAR | ERA | W-L | APP | IP | Н | R | ER | BB | SO | SV |
|------|------|-----|-----|-----|----|---|----|----|----|----|
| 2016 | 4.66 | 1-1 | 8 | 9.2 | 10 | 5 | 5 | 2 | 6 | 0 |

GUERRA CAREER HIGHS

Innings: 3.2, at Virginia Tech, 3/11/2016 Hits: 3, vs. Florida A&M, 4/30/2016

Runs: 1, four times (last at Florida State, 5/21/2016 [2])
Earned Runs: 1, four times (last at Florida State, 5/21/2016 [2])

Strikeouts: 3, at Virginia Tech, 3/11/2016 Walks: 2, at Virginia Tech, 3/11/2016

GUERRA GAME-BY-GAME

| DATE | OPPO. | W-L | GS | IP | Н | R | ER | BB | SO | SV | NP |
|------|----------|-----|----|-----|---|---|----|----|----|----|----|
| 3/11 | @Va Tech | | | 3.2 | 1 | 1 | 1 | 2 | 3 | | 58 |
| 4/16 | @Duke | | | 1.0 | 1 | 1 | 1 | 0 | 0 | | 14 |
| 5/1 | FAMU | | | 1.0 | 3 | 1 | 1 | 0 | 0 | | 21 |
| 5/7 | @GTech | | | 1.1 | 1 | 1 | 1 | 0 | 1 | | 11 |
| 5/8 | @GTech | | | 1.0 | 1 | 0 | 0 | 0 | 1 | | 11 |
| 5/10 | Bethune | | | 1.0 | 2 | 0 | 0 | 0 | 1 | | 14 |
| 5/14 | Pitt | W | | 0.1 | 0 | 0 | 0 | 0 | 0 | | 1 |
| 5/21 | @FSU (2) | L | | 0.1 | 1 | 1 | 1 | 0 | 0 | | 3 |

39 • COOPER HAMMOND RHP

6-3 • 205 • JR • Venice, FL • Venice

- $\bullet~$ Had Tommy John surgery on Monday, May 9 $\cdot~$ out for season
- Pulled in app. vs. Maine with arm injury (3/8); top reliever 1st 2 yrs

CAREER STATISTICS

| YEAR | ERA | W-L | APP | IP | Н | R | ER | BB | SO | SV |
|------|------|-----|-----|------|----|----|----|----|----|----|
| 2016 | 3.18 | 0-0 | 7 | 5.2 | 2 | 2 | 2 | 0 | 6 | 0 |
| 2015 | 2.25 | 5-1 | 37 | 40.0 | 40 | 12 | 10 | 9 | 30 | 2 |
| 2014 | 2.29 | 5-2 | 35 | 35.1 | 32 | 14 | 9 | 11 | 37 | 2 |
| | | | | | | | | | | |

CAREER 2.33 10-3 79 81.0 74 28 21 20 73

35 • DEVIN MEYER

RHP

RHP

6-3 • 190 • R-FR • Coral Springs, FL • Cor. Sp. Christian

- Seen increasing action out of bullpen of late; 6 app. in last 14 gms
- Allowed only 3rd ER of season last time out at Florida State (5/21)
- Career-long 3.0 innings vs. Duke (4/16) 2.0 IP vs. FAMU (4/3)
- Was progressing well in spring 2015 before suffering nerve injury

MEYER CAREER STATISTICS

| YEAR | ERA | W-L | APP | IP | Н | R | ER | BB | SO | SV |
|------|------|-----|-----|------|----|---|----|----|----|----|
| 2016 | 1 84 | 1-0 | q | 14.2 | 10 | Δ | 3 | 6 | 8 | Π |

MEYER CAREER HIGHS

Innings: 3.0 at Duke, 4/16/2016 Hits: 3 at Duke, 4/16/2016

Runs: 1, three times (last vs. Pittsburgh, 5/15/2016)

Earned Runs: 1, twice (last vs. Pittsburgh, 5/15/2016)

Strikeouts: 3, at Duke, 4/16/2016 Walks: 3, vs. Pittsburgh, 5/15/2016

MEYER GAME-BY-GAME

| DAT | E OPPO. | W-L | GS | IP | Н | R | ER | BB | SO | SV | NP |
|------|-----------|-----|----|-----|---|---|----|----|----|----|----|
| 2/26 | Florida | | | 1.0 | 0 | 0 | 0 | 0 | 0 | | 13 |
| 3/5 | Manhattan | | | 1.0 | 1 | 0 | 0 | 1 | 0 | | 21 |
| 4/16 | @Duke | | | 3.0 | 3 | 1 | 1 | 1 | 3 | | 55 |
| 4/30 | FAMU | | | 2.0 | 1 | 0 | 0 | 0 | 2 | | 22 |
| 5/10 | Bethune | | | 2.0 | 1 | 1 | 0 | 0 | 0 | | 25 |
| 5/13 | Pitt | | | 2.1 | 1 | 0 | 0 | 0 | 1 | | 16 |
| 5/15 | Pitt | | | 1.0 | 0 | 1 | 1 | 3 | 0 | | 28 |
| 5/19 | @FSU | | | 1.1 | 1 | 0 | 0 | 1 | 1 | | 26 |
| 5/21 | @FSU (2) | | | 1.0 | 2 | 1 | 1 | 0 | 1 | | 17 |

21 • ISAIAH MUSA

6-0 • 170 • FR • Miami, FL • Westminster Christian

- Tagged for career-high 4 ER last time out vs. Florida A&M (5/1)
- Retired CU's Seth Beer for final out of sweep vs. Tigers (3/27)
- Retired CO's Seth Beer for final out of sweep vs. Figers (3)27
 Ranked No. 255 nationally in *Perfect Game*'s senior rankings

CAREER STATISTICS

| YEAR | ERA | W-L | APP | IP | Н | R | ER | BB | SO | SV |
|------|------|-----|-----|------|---|---|----|----|----|----|
| 2016 | 7.84 | 0-0 | 11 | 10.1 | 8 | 9 | 9 | 11 | 8 | 0 |

MUSA CAREER HIGHS

Innings: 2.0, vs. Maine, 3/8/2016 Hits: 2, twice (last vs. Virginia, 4/23/2016) Runs: 4, vs. Florida A&M, 5/1/2016

Ruins: 4, vs. Friorida Acum, 5/1/2016 Earned Runs: 4, vs. Florida A&M, 5/1/2016 Strikeouts: 2, twice (last at Duke, 4/15/2016) Walks: 4, at Virginia Tech, 3/11/2016

MUSA GAME-BY-GAME

| DATE | OPPO. | W-L | GS | IP | Н | R | ER | BB | SO | SV | NP |
|-------|----------|-----|----|-----|---|---|----|----|----|----|----|
| 2/28 | Florida | | | 1.0 | 1 | 0 | 0 | 1 | 0 | | 13 |
| 3/5 M | anhattan | | | 1.0 | 0 | 0 | 0 | 1 | 1 | | 16 |
| 3/8 | Maine | | | 2.0 | 1 | 0 | 0 | 1 | 2 | | 35 |
| 3/11 | @Va Tech | | | 1.1 | 2 | 3 | 3 | 4 | 1 | | 35 |
| 3/27 | Clemson | | | 0.1 | 0 | 0 | 0 | 0 | 0 | | 4 |
| 4/10 | and | | | 1.0 | 0 | 0 | 0 | 2 | 1 | | 23 |







INF

PLAYER PROFILES

MUSA GAME-BY-GAME (continued)

| DATE | OPPO. | W-L | GS | IP | Н | R | ER | ВВ | SO | SV | NP |
|------|----------|-----|----|-----|---|---|----|----|----|----|----|
| 4/12 | Nova | | | 1.1 | 0 | 0 | 0 | 0 | 1 | | 22 |
| 4/15 | @Duke | | | 1.0 | 0 | 0 | 0 | 0 | 2 | | 14 |
| 4/16 | @Duke | | | 0.1 | 0 | 0 | 0 | 0 | 0 | | 6 |
| 4/23 | Virginia | | | 0.2 | 2 | 2 | 2 | 1 | 0 | | 25 |
| 5/1 | FAMU | | | 0.1 | 2 | 4 | 4 | 1 | 0 | | 20 |

37 • KEVEN PIMENTEL

RHP

- 6-3 225 R-FR Huntington Station, N.Y. Montverde
- Tossed three shutout innings in relief in finale at FSU (5/21)
- Three scoreless inning to close win over FGCU, earn save (5/17)
- Earned first career save with 3.0 scoreless IP G1 vs. FAMU (4/29) Has served as team's primary long relief pitcher in first season
- . Delivered impressive first career start vs. Stetson: 5.2 IP, 2 H, 0 R
- Started vs. Marlins in exhibition, held his own: 4 IP, 6 H, 3 ER
- Broke arm junior year of high school; ranked #105 by Perfect Game

CAREER STATISTICS

| γ | EAR | ERA | W-L | APP | IP | Н | R | ER | BB | SO | SV |
|---|------------|------|-----|-----|------|----|----|----|----|----|----|
| 2 | EAR 016 | 3.78 | 2-0 | 17 | 33.1 | 45 | 18 | 14 | 12 | 20 | 2 |

PIMENTEL CAREER HIGHS

Innings: 5.2, vs. Stetson, 3/9/2016

Hits: 5, three times (last at Georgia Tech, 5/7/2016)

Runs: 5, vs. Georgia Tech, 5/7/2016 Earned Runs: 4, vs. Georgia Tech, 5/7/2016 Strikeouts: 3. vs. North Carolina, 4/1/2016 Walks: 2, three times (last at Duke, 4/16/2016)

PIMENTEL GAME-RY-GAME

oppo wi ce

| DAIL | UPPU. | W-L | 65 | IP | н | K | ĿК | RR | 50 | SV | MP |
|------|----------|-----|----|-----|---|---|----|----|----|----|----|
| 2/21 | Rutgers | | | 1.0 | 1 | 1 | 1 | 2 | 3 | | 28 |
| 2/28 | Florida | | | 1.0 | 1 | 0 | 0 | 0 | 0 | | 18 |
| 3/9 | Stetson | W | Х | 5.2 | 4 | 0 | 0 | 0 | 2 | | 81 |
| 3/23 | Bethune | W | | 3.0 | 4 | 2 | 2 | 0 | 2 | | 42 |
| 3/26 | Clemson | | | 2.0 | 3 | 2 | 2 | 0 | 2 | | 33 |
| 3/27 | Clemson | | | 1.2 | 5 | 2 | 2 | 1 | 0 | | 32 |
| 4/1 | Carolina | | | 2.0 | 3 | 1 | 1 | 2 | 3 | | 38 |
| 4/3 | Carolina | | | 0.1 | 0 | 0 | 0 | 0 | 0 | | 2 |
| 4/12 | Nova | | | 3.2 | 3 | 3 | 0 | 1 | 1 | | 59 |
| 4/16 | @Duke | | | 1.1 | 3 | 2 | 2 | 2 | 2 | | 35 |
| 4/24 | Virginia | | | 0.1 | 0 | 0 | 0 | 0 | 0 | | 3 |
| 4/29 | FAMU | | | 3.0 | 5 | 0 | 0 | 1 | 1 | 1 | 52 |
| 5/1 | FAMU | | | 0.1 | 2 | 0 | 0 | 0 | 0 | | 13 |
| 5/7 | @GTech | | | 1.2 | 5 | 5 | 4 | 1 | 2 | | 41 |
| 5/10 | Bethune | | | 0.1 | 0 | 0 | 0 | 0 | 0 | | 3 |
| 5/17 | FGCU | | | 3.0 | 3 | 0 | 0 | 0 | 1 | | 31 |
| 5/21 | @FSU (2) | | | 3.0 | 3 | 0 | 0 | 2 | 1 | | 46 |
| ı | | | | | | | | | | | |

43 • THOMAS WOODREY

- 6-3 205 SR Lighthouse Point, Fla. Cardinal Gibbons Started season in rotation before moving to pen prior to Pitt series
- Has made 15 appearances in 2016, including 11 games started
- 3.00 ERA in four appearances out of bullpen in 2016 (6.0 total IP)
- UM bullpen was lacking experienced lefthanded arm before move
- Tossed 1.2 scoreless innings in last outing vs. FSU (May 21) Made two relief appearances vs. Pitt and recorded 3.1 scoreless IP
- Second-team All-ACC selection a season ago as starting pitcher
- One of 10 Senior CLASS Award finalists excellence on & off field
- Pitched first two seasons as too lefthanded reliever in 2013/2014
- Has career record of 20-6 in four seasons, among top contributors

CAREER STATISTICS

| YEAR | ERA | W-L | APP | IP | Н | R | ER | BB | SO | SV |
|--------------------------------------|------|------|-----|-------|-----|-----|----|----|-----|----|
| 2016 | 5.02 | 5-4 | 15 | 66.1 | 80 | 43 | 37 | 28 | 39 | 0 |
| 2015 | 2.88 | 7-2 | 17 | 103.0 | 90 | 50 | 33 | 24 | 62 | 0 |
| 2014 | 2.54 | 4-0 | 31 | 49.2 | 38 | 14 | 14 | 11 | 36 | 0 |
| YEAR 2016 2015 2014 2013 | 3.12 | 4-0 | 19 | 40.1 | 36 | 18 | 14 | 14 | 30 | 1 |
| CAREER | 3.40 | 20-6 | 82 | 259.1 | 244 | 125 | 98 | 77 | 167 | 1 |

WOODREY CAREER HIGHS

Innings: 9.0, vs. Georgia Tech, 5/14/2015 Hits: 11, twice (last at Georgia Tech, 5/7/2016) Runs: 9, at Virginia Tech, 3/11/2016 Earned Runs: 8, at Virginia Tech, 3/11/2016 Strikeouts: 10, vs. Manhattan, 3/4/2016 Walks: 5. vs. FAU. 2/20/2013

HITTER PROFILES

13 • WILLIE ABREU

6-4 • 225 • JR • Hialeah, FL • Mater Academy

- Hitting .333 over last 10 games with four home runs and 10 RBI
- Hit solo home run in both games of doubleheader at FSU (5/21)
- Leads team with 102 total bases, ranks second with, 518 SLG
- 11 HR tied for most on Miami, more than 1st 2 yrs. combined (7)
- Mom Rosie, who had stroke after '15 ACCT, was at final home GM
- "Walk-Off Willie" 2nd walk-off Friday night homer vs. Clem (3/25)
- Walk-off grand slam vs. Louisville (3/18) capped 2 HR, 7 RBI game
- Two-vear team captain, described as "heart & soul" of Hurricanes
- Toolset stacks up among nation's best; rocket arm & big LH power
- Drafted in 14th round of 2013 MLB Draft by Cincinnati Reds

ABREU CAREER STATISTICS

| YEAR | AVG | GP-GS | AB | R | Н | 2B | 3B | HR | RBI | SB-A |
|------|------|-------|-----|----|----|----|----|----|-----|------|
| 2016 | .274 | 53-53 | 197 | 41 | 54 | 11 | 2 | 11 | 50 | 5-7 |
| 2015 | .288 | 66-66 | 229 | 44 | 66 | 10 | 1 | 6 | 47 | 4-4 |
| 2014 | .277 | 61-59 | 220 | 29 | 61 | 8 | 1 | 1 | 28 | 4-5 |
| | | | | | | | | | | |

CAREER .280 180-178 646 114 181 29 4 18 125 13-16

ABREU CAREER HIGHS

At Bats: 7, vs. North Carolina, 5/16/2014 Runs: 3. three times (last vs. Columbia, 6/1/2015) Hits: 4, three times (last at Georgia Tech, 5/8/2016) RBI: 7, vs. Louisville, 3/19/2016 Walks: 2, 10 times (last vs. FGCU, 3/2/2016)

Steals: 1, 12 times (last at Notre Dame, 4/10/2016)

Hitting Streak: 13 games (2015)

36 • RYAN ALVAREZ

6-1 • 185 • FR • Miami, FL • Christopher Columbus

- · Known for sweet swing & offensivive talent; .400 AVG off bench
- Has served as one of team's top bats off bench in 2016
- Recorded first hit of career vs. Nova Southeastern 8th inning 1B
- Four-year letterman and two-time Miami Herald All-Dade honoree

CAREER STATISTICS

| YEAR | AVG | GP-GS | AB | R | Н | 2B | 3B | HR | RBI | SB-A |
|------|------|-------|----|---|---|----|----|----|-----|------|
| 2016 | .400 | 16-0 | 15 | 1 | 6 | 1 | 0 | 0 | 1 | 0-0 |

ALVAREZ CAREER HIGHS

At Bats: 2, vs. Manhattan, 3/5/2016 Runs: 1, at Duke, 4/15/2016 Hits: 1, six times (last at Florida State, 5/21/2016 [1]) RBI: 1, at Duke, 4/15/2016

Walks: 1, vs. UCF, 4/13/2016

17 • CHRISTOPHER BARR

6-1 • 200 • R-JR • Royal Palm Beach, FL • R. Palm Beach

- Hitting .300 over last 15 GP with 6 steals, tied for team-high
- Tied career high with three RBI in finale vs. Pittsburgh (5/15)
- Hit .308 with four hits, three runs in series win at Georgia Tech
- Missed three games w/hamstring pull, returned for Virginia series Team-best 27-for-28 dating to beginning of 2015 in steal attempts
- Rated No. 37 first baseman by D1Baseball.com; stellar defensively
- Single in ninth inning in finale broke up no-hitter by Florida (2/28)
- Father Jim won college championship w/Florida Southern in 1985
- Returned in 2015 after one-year hiatus due to shoulder injury

CARFER STATISTICS

| YEAR | AVG | GP-GS | AB | R | Н | 2B | 3B | HR | RBI | SB-A |
|--------|-------|---------|-----|-----|-----|----|----|----|-----|-------|
| 2016 | .272 | 50-50 | 195 | 37 | 53 | 5 | 3 | 0 | 23 | 13-14 |
| 2015 | .306 | 61-58 | 206 | 44 | 63 | 7 | 5 | 1 | 32 | 14-14 |
| 2013 | .217 | 55-29 | 115 | 27 | 25 | 1 | 1 | 0 | 6 | 7-10 |
| | | | | | | | | | | |
| CARFFI | 2 273 | 166-137 | 516 | 108 | 141 | 13 | q | 1 | 61 | 34.38 |

BARR CAREER HIGHS

At Bats: 6, vs. Florida State. 4/24/2015 Runs: 3, three times (last vs. Florida A&M, 4/30/2016) Hits: 3, four times (last vs. Florida A&M, 4/30/2016) RBI: 3, four times (last vs. Pittsburgh, 5/15/2016)

Walks: 2. four times (last at Georgia Tech. 5/8/2016) Steals: 2, three times (last vs. FGCU, 5/17/2016) Hitting Streak: 11 (2015-2016)

> @CanesBaseball @Coach3Morris

2 • RANDY BATISTA

5-11 • 170 • JR • Kissimmee, FL • Indian River State

- · Riding four-game hitting streak into Wednesday's tourney opener
- .500 AVG over team's last 15 games (20-for-40) with .583 OBP
- Grand slam vs. FAMU capped career-best four-hit game (4-for-5)
- First Cane since Frank Fleizach ('98) w/1st HR to be a grand slam
- Has started 31 games, mostly at designated hitter in 8- or 9-hole
- Spray hitter who has shown good discipline 20 BBs in 138 PAs

BATISTA CAREER STATISTICS

| YEAR | AVG | GP-GS | AB | R | Н | 2B | 3B | HR | RBI | SB-A |
|------|------|-------|-----|----|----|----|----|----|-----|------|
| 2016 | .305 | 43-31 | 105 | 23 | 32 | 1 | 1 | 2 | 19 | 7-8 |

BATISTA CAREER HIGHS

0F

At Bats: 6, at Georgia Tech, 5/9/2016

Runs: 2, eight times (last vs. Bethune-Cookman, 5/10/2016)

Hits: 4, twice (last at Georgia Tech, 5/9/2016)

RBI: 4, vs. Florida A&M, 5/1/2016

Walks: 3. vs. Bethune-Cookman, 5/10/2016

Steals: 1, seven times (last at Florida State, 5/21/2016 [1])

Hitting Streak: 4 games (current)

31 • BARRY BUCHOWSKI

0F

CF

C

6-3 • 215 • JR • Moorestown, NJ • Indian River State

- Went 2-for-2 with double, 2 RBI in two pinch hit at bats vs. Duke
- Four-year high school letterman started college career at Tulane

BUCHOWSKI CAREER STATISTICS

| YEAR | AVG | GP-GS | AB | R | Н | 2B | 3B | HR | RBI | SB-A |
|------|------|-------|----|---|---|----|----|----|-----|------|
| 2016 | .222 | 11-0 | 9 | 1 | 2 | 1 | 0 | 0 | 3 | 0.0 |

BUCHOWSKI CAREER HIGHS At Bats: 2, vs. Manhattan, 3/5/2016 Runs: 1, at Duke, 4/15/2016

Hits: 1, three times (last vs. Florida A&M, 5/1/2016)

RBI: 1, at Duke, 4/15/2016

9 • CARL CHESTER

6-0 • 200 • SO • Longwood, FL • Lake Brantley

- · 3rd-team All-ACC pick tied for team lead w/23 multi-hit games
- Has been catalyst for offense in leadoff role .435 OBP, 70 hits
- Hit by pitch 17x tied for 4th-most in single season in UM history First 3-steal game of career in finale vs. Pitt; 16 SBs is team-high
- Ranks 4th on UM with .338 average; 53 R, 70 H leads all players
- Reached base 13x in team's series with Clemson 5x in G2 & G3
- Showed power with five HRs in '15; also is fastest player on team
- Ranked No. 59 college prospect for 2017 Draft by D1Baseball.com Scored game-winning run as pinch runner vs. Arkansas at CWS
- Selected in 38th round of 2014 MLB Draft by Milwaukee Brewers

| CANE | EN 31 <i>1</i> | 4110110 | ,o | | | | | | | |
|-------|----------------|---------|-----|----|-----|----|----|----|-----|-------|
| YEAR | AVG | GP-GS | AB | R | Н | 2B | 3B | HR | RBI | SB-A |
| 2016 | .338 | 53-53 | 207 | 53 | 70 | 8 | 0 | 2 | 26 | 16-23 |
| 2015 | .267 | 64-47 | 191 | 37 | 51 | 10 | 1 | 5 | 25 | 11-14 |
| CAREE | R .304 | 115-98 | 398 | 90 | 121 | 18 | 1 | 7 | 51 | 27-37 |

CHESTER CAREER HIGHS At Bats: 6, vs. Wake Forest, 3/21/2015 Runs: 3, at Notre Dame, 4/10/2016 Hits: 3, seven times (last vs. Pittsburgh, 5/15/2016) RBI: 3, seven times (last vs. Pittsburgh, 5/13/2016) Walks: 3, vs. Clemson, 3/26/2016

Steals: 3, vs. Pittsburgh, 5/15/2016 Hitting Streak: 7, twice (last in 2016)

0 • ZACK COLLINS

6-3 • 220 • JR • Pembroke Pines, Fla. • Amer Heritage

- Regarded as one of nation's most disciplined & talented hitters
- Projected as first-round MLB Draft pick in upcoming 2016 Draft
- 1st back-to-back UM 1st-Team All-ACC since Jon Jay (2005/06)
- .381 average was 4th-best in ACC; 62 BB & .552 OBP was 1st Tied for UM lead w/11 HRs; 37 career HRs - 1 shy of top-10 at UM
- 175 career RBI, 10th-most UM history; 62 BB T-9th in single year
- Among semifinalists for Dick Howser Trophy, Johnny Bench Award
- 159 career walks is most among active D1 players; 37 HRs T-3rd
- 175 career RBI 3rd-most among active D1 players; .470 OBP 2nd 1 of just 50 on Golden Spikes Award Watch List by USA Baseball
- Rawlings 3T All-America in 2015: tied for sixth in nation w/70 RBI
- · Drafted by Cincinnati Reds in 27th round of 2013 MLB Draft

PLAYER PROFILES

| | | ur-uə | AB | R | Н | 2B | 3B | HR | RBI | SB-A |
|------|------|-------|-----|----|----|----|----|----|-----|------|
| 2016 | .381 | 51-51 | 155 | 42 | 59 | 8 | 0 | 11 | 51 | 0-3 |
| 2015 | .302 | 66-66 | 242 | 61 | 73 | 14 | 5 | 15 | 70 | 7-8 |
| 2014 | .298 | 61-58 | 205 | 32 | 61 | 14 | 3 | 11 | 54 | 0-0 |

COLLINS CAREER HIGHS

At Bats: 8, vs. Florida State, 4/24/2015 Runs: 4, vs. NYIT, 5/8/2015 Hits: 4, twice (last vs. NYIT, 5/8/2015) RBI: 6, at NC State, 3/30/2014 Walks: 4, vs. Clemson, 3/26/2016 litting Streak: 15 games (2015)

44 • PETER CROCITTO

1B/3B

6-0 • 205 • SO • Palm City, FL • South Fork

- Has started 13 games this season seen most time at DH
- Swung hat well in fall and spring, impressed in practices

CAREER STATISTICS

| YEAR | AVG | GP-GS | AB | R | Н | 2B | 3B | HR | RBI | SB-A |
|--------|------|-------|----|----|----|----|----|----|-----|------|
| 2016 | .222 | 24-13 | 54 | 8 | 12 | 2 | 0 | 0 | 2 | 0.0 |
| 2015 | .389 | 14-0 | 18 | 4 | 7 | 4 | 0 | 0 | 4 | 0-0 |
| CAREER | .264 | 38-13 | 72 | 12 | 19 | 6 | 0 | 0 | 6 | 0-0 |

CROCITTO CAREER HIGHS

At Bats: 4, twice (last vs. FAU, 4/20/2016) Runs: 1, three times (last vs. Florida State, 4/25/2015) lits: 2, vs. Rutgers, 2/19/2016 RBI: 1, four times (last at Pittsburgh, 5/2/2015)

litting Streak: 3 games

40 • JOE GOMEZ

- 6-0 190 JR Wellington, FL Indian River State
- Served as primary backup catcher; started finale at FSU (5/21)
- Started final two games of FAMU series while Collins sat w/illness
- . Made first start of career vs. Nova: 2B & had game winning RBI

CAREER STATISTICS

| YEAR | AVG | GP-GS | AB | R | Н | 2B | 3B | HR | RBI | SB-A |
|------|------|-------|----|----|---|----|----|----|-----|--------------------|
| 2016 | .308 | 15-5 | 26 | 12 | 8 | 4 | 1 | 0 | 6 | SB-A 0-0 |

GOMEZ CAREER HIGHS

At Bats: 4, twice (last vs. Florida State, 5/21/2016 [2]) Runs: 2, three times (last vs. Florida A&M, 5/1/2016) lits: 2, vs. Manhattan, 3/4/2016 RBI: 1, four times (last vs. Florida A&M, 4/29/2016)

Walks: 1. twice (last vs. Florida A&M, 4/30/2016)

10 • ROMY GONZALEZ

3B

- 6-2 200 FR Miami, FL American Senior • Hit first home run of career in series opener vs. Georgia Tech (5/7)
- Only freshman in Opening Day lineup starter at third base
- Heralded recruit w/RH power Miami Herald All-Dade (2013-15)
- Batted .420 with four HRs and 36 RBI senior season at American

CAREER STATISTICS

| YEAR | AVG | GP-GS | AB | R | Н | 2B | 3B | HR | RBI | SB-A |
|------|------|-------|----|----|----|----|----|----|-----|------|
| 2016 | .173 | 27-18 | 75 | 11 | 13 | 5 | 0 | 1 | 10 | 0-0 |

GONZALEZ CAREER HIGHS At Bats: 5, at Georgia Tech, 5/9/2016

Runs: 3, vs. Manhattan, 3/5/2016 Hits: 3, vs. Bethune-Cookman, 5/10/2016

RBI: 2, four times (last vs. Bethune-Cookman, 5/10/2016)

Walks: 2, vs. St. Thomas, 2/24/2016

itting Streak: 4 games (2016)

24 • JACOB HEYWARD

6-3 • 210 • JR • McDonough, GA • Eagle's Landing Christian

- Two hits in finale at Florida State (5/21); eight multi-hit games
- Hit walk-off solo home run in 11th inning vs. Pittsburgh on 5/14
- Had 5-RBI game in finale at Ga Tech homecoming for him in ATL
- · Ranks second on team with 38 walks; .390 OBP despite .227 AVG • Hit two home runs in series vs. Virginia; 6 HRs is 3rd-most on UM
- · Coaches think his raw toolset stacks up against nation's best • 2015 CWS All-Tourney pick; hero w/walkoff hit & HR vs. Arkansas
- Older brother is new Chicago Cubs outfielder Jason Heyward

HEYWARD CAREER STATISTICS

| YEAR | AVG | GP-GS | AB | R | Н | 2B | 3B | HR | RBI | SB-A | |
|--------|------|--------|-----|----|----|----|----|----|-----|-------|--|
| 2016 | .227 | 53-53 | 181 | 39 | 41 | 10 | 0 | 6 | 33 | 7-10 | |
| 2015 | .327 | 56-22 | 110 | 37 | 36 | 4 | 0 | 4 | 24 | 7-9 | |
| 2014 | .205 | 24-11 | 44 | 8 | 9 | 2 | 0 | 0 | 4 | 0-1 | |
| | | | | | | | | | | | |
| CAREER | .257 | 133-86 | 335 | 84 | 86 | 16 | 0 | 10 | 61 | 14-20 | |

HEYWARD CAREER HIGHS

At Bats: 6, vs. St. Thomas, 2/24/2016 Runs: 3, five times (last at Georgia Tech, 5/9/2016) Hits: 3, five times (last at Georgia Tech, 5/9/2016) **RBI:** 6, vs. Georgia Tech, 5/16/2015 Walks: 3, at UCF, 3/16/2016

Steals: 2, twice (last vs. Maine, 3/8/2016) Hitting Streak: 8 games (2015)

51 • BRANDON LOPEZ

0F

6-1 • 190 • SR • Miramar, FL • American Heritage

- Third-team All-ACC selection ended year ranked 3rd in ACC in AVG
- Known for defense in first three years, now hitting cleanup for UM
- Career-long 14-game hitting strk came to end in FSU opener (4/19)
- Streak of 36 straight games reaching base ended in season finale
- Ranks second on UM in hits (69), leads team in 2B (13) .480 SLG
- Batted .727 vs. FAMU (8-for-11) offensive numbers are way up
- · Crushed first home run since freshman year in Game 1 vs. Rattlers
- . Has been among team's most reliable defensive players in four yrs
- · Has started 208 games at SS since freshman season in 2013

CAREER STATISTICS

| YEAR | AVG | GP-GS | AB | R | Н | 2B | 3B | HR | RBI | SB-A |
|-------|--------|---------|-----|-----|-----|----|----|----|-----|-------|
| 2016 | .390 | 47-47 | 177 | 40 | 69 | 13 | 0 | 1 | 38 | 3-4 |
| 2015 | .303 | 49-47 | 165 | 29 | 50 | 9 | 2 | 0 | 23 | 1-2 |
| 2014 | .233 | 56-56 | 189 | 23 | 44 | 6 | 1 | 0 | 29 | 6-11 |
| 2013 | .243 | 59-58 | 181 | 17 | 44 | 1 | 0 | 1 | 15 | 5-7 |
| CAREE | R .287 | 211-208 | 722 | 109 | 207 | 29 | 3 | 2 | 105 | 15-23 |

LOPEZ CAREER HIGHS

At Bats: 7, vs. North Carolina, 5/16/2014 Runs: 4, vs. Florida A&M, 4/29/2016 Hits: 3, nine times (last vs. Florida A&M, 4/30/2016)

RBI: 4, three times (last at Georgia Tech, 5/8/2016) Walks: 3, twice (last at Clemson, 4/27/2014)

Steals: 2, at Clemson, 4/27/2014 Hitting Streak: 13 games (current)

16 • EDGAR MICHELANGELI

6-1 • 210 • R-JR • Miami, FL • Florida Christian

- Had five hits in team's series with Pittsburgh, incl. 3-for-3 in G1
- Hit solo home runs in back-to-back games vs. Virginia (4/22, 4/23)
- . Homers were first two of his career; has seven XBHs, 23 RBI
- 1 of players who has stepped up after major departures from '15
- Impressively has made just two errors defensively at third base
- Walk-off 1B vs. Clemson (3/26) in 11th was 4th hit; Morris 1K win

CAREER STATISTICS

| YEAR | AVG | GP-GS | AB | R | Н | 2B | 3B | HR | RBI | SB-A |
|-------|--------|--------|-----|----|----|----|----|----|-----|------|
| 2016 | .269 | 47-46 | 167 | 26 | 45 | 5 | 1 | 2 | 23 | 1-3 |
| 2015 | .231 | 36-10 | 65 | 10 | 15 | 4 | 0 | 0 | 6 | 1-1 |
| 2014 | .196 | 18-10 | 46 | 4 | 9 | 3 | 0 | 0 | 9 | 0-1 |
| | | | | | | | | | | |
| CAREE | R .248 | 101-66 | 278 | 40 | 69 | 12 | 1 | 2 | 38 | 2-5 |

MICHELANGELI CAREER HIGHS

At Bats: 6, vs. Clemson, 3/26/2016 Runs: 3 vs. Manhattan, 3/5/2016 Hits: 4, vs. Clemson, 3/26/2016 RBI: 3, at Notre Dame, 4/10/2016 Walks: 2, vs. Wright State, 2/26/2015 Hitting Streak: 4 games, twice (last 2016)



2B

5-11 • 195 • JR • Coral Gables, FL • Westminster Chr.

- · Second-team All-ACC selection had standout year for Miami
- One of team's top producers offensively .342 AVG w/50 RBI
- · One of just four players to start all 53 games for Miami
- · Career-long 10-game hitting streak was snapped in Pitt finale
- Hit .538 in team's series at Ga Tech: 7-for-13, 1 2B, 1 HR, 5 runs
- Batted .700 (7-for-10) with 5 RS, 1 2B, 1 3B, 8 RBI vs. FAMU
- · Flourishing in first season as regular starter at second base • Big game in Duke opener: reached in all 6 PA (4 BB), had GWH - 2B
- Started at SS on Opening Day, has seen most time at second
- Named 2013 4A-2A Player of the Year by Miami Herald

RIIIZ CARFFR STATISTICS

4 • JOHNNY RUIZ

| YEAR | AVG | GP-GS | AB | R | Н | 2B | 3B | HR | RBI | SB-A |
|------|------|-------|-----|----|----|----|----|----|-----|------|
| 2016 | .342 | 53-53 | 196 | 39 | 67 | 12 | 2 | 2 | 50 | 3-7 |
| 2015 | .315 | 47-21 | 108 | 16 | 34 | 3 | 1 | 0 | 19 | 0.0 |
| 2014 | .229 | 45-38 | 131 | 22 | 30 | 7 | 0 | 0 | 11 | 2-4 |
| | | | | | | | | | | |

CAREER .303 145-112 435 77 131 22 3 2 80

RUIZ CAREER HIGHS At Bats: 5, seven times (last at Duke, 4/17/2016) Runs: 3. at Duke, 4/15/2016

Hits: 4, vs. Rutgers, 2/21/2016 RBI: 4, at Virginia Tech, 3/12/2016 Walks: 4, at Duke, 4/15/2016

Steals: 1 four times Hitting Streak: 6 games (2014)

PITCHER PROFILES



Freshman (2016)...

Had efficent first career start on May 13 vs Pittsburgh: 4.2 IP, 4 H, 4 R, 3 BB, 5 Ks...Said he was "speechless" upon hearing news regarding first start... Matched career-long with 4.2 innings against Florida State (4/19)...Allowed just two runs against Seminoles...Had been among team's top arms out of bullpen prior to moving to rotation...Wipeout slider among best pitches on staff - also good fastball...Allowed one earned run in two relief appearances vs. Virginia: 4.2 IP, 1 BB, 4 Ks...Charged with first loss of career vs. FAU (4/20): 1.0 + IP, 2 ER...Earned first career win with 3.0 scoreless innings vs. VT (3/11)...Coaches considered him best pitcher in Dade County senior year.

High School / Prep...

Drafted in 34th round of 2015 Major League Baseball Draft by Cleveland... Played final two seasons of high school career at Coral Gables Senior HS, earning *Miami Herald* first-team All-Dade honors in 2015...Was third-team All-Dade selection by *Herald* as junior in 2014...Honorable Mention selection sophomore season at Mater Academy...Finished senior season at Coral Gables with 6-3 record and 84 strikeouts...Recorded 0.39 ERA with just eight walks.

Personal...

Parents are Armando and Haydee Cabezas...Intends to major in sports administration.

CAREER HIGHS

Innings: 4.2, twice (last vs. Florida State, 5/19/2016)
Hits: 4, twice (last vs. Pittsburgh, 5/13/2016)
Runs: 4, twice (last vs. Pittsburgh, 5/13/2016)
Earned Runs: 4, twice (last vs. Pittsburgh, 5/13/2016)
Strikeouts: 5, twice (last vs. Pittsburgh, 5/13/2016)
Walks: 3, twice (last vs. Florida State, 5/19/2016)

CAREER STATISTICS

| YEAR | | | | | | | | | | |
|--------|------|-----|----|------|----|----|----|----|----|------|
| 2016 | 5.04 | 2-1 | 22 | 44.2 | 39 | 25 | 25 | 20 | 48 | .239 |
| CAREER | 5.04 | 2-1 | 22 | 44.2 | 39 | 25 | 25 | 20 | 48 | .239 |



Sophomore (2016)...

Dazzled in first career start, striking out seven batters over six shutout innings to earn a win over Rutgers (Feb. 20)...Earned second straight victory with five solid innings vs. No. 1 Florida (Feb. 27), allowing just one earned run...Struck out five batters in 106-pitch outing, allowing four hits, one earned run and four walks to earn third win of season over Manhattan (March 5)...Tossed seven innings, earned win vs. No. 4 Louisville (3/19)..Allowed three runs in career-long 7.1 innings with five strikeouts in win over UNC (4/2)...Improved to 6-0 with 6.0 innings of one-run ball at Notre Dame (4/10)....Six shutout innings for win vs. UVA (4/23)...Five shutout innings vs. FAMU to improve to 7-0 at home (8-1 overall)...63 strikeouts are most among all starters...Became Miami's first 10-game winner on hill since Chris Hernandez (2010) with six innings against FSU (4/21)...Earned third-team All-ACC recognition for standout season.

True Freshman (2015)...

Served as team's top lefthanded reliever in first season and turned in dominant campaign...Recognized with Louisville Slugger Freshman All-America honors from *Collegiate Baseball Newspaper*...Recorded 1.94 ERA in team-leading 37 appearances (lowest among qualifying relievers), totaling 53 strikeouts in 41.2 innings...Held opponents to paltry .182 batting average and finished with 3-2 record...Saw action in all three games of team's run at College World Series...

High School/Prep...

Selected by Cincinnati Reds in 40th Round of 2014 MLB First-Year Player Draft...Ranked No. 240 national high school prospect by Perfect Game...Helped lead Mater to 2014 state championship...Finished pitching career with 25-4 record and 237 strikeouts...Hit seven home runs with 143 RBI over four seasons.

CAREER HIGHS

Innings: 7.1, vs. North Carolina, 4/1/2016

Hits Allowed: 8, twice (last at Georgia Tech, 5/8/2016)

Runs Allowed: 8, at Duke, 4/16/2016


Earned Runs Allowed: 8, at Duke, 4/16/2016

Strikeouts: 9, at Virginia Tech, 3/12/2016

Walks: 5, vs. Virginia, 4/23/2016

CAREER STATISTICS

| 07111==11 | <u> </u> | | | | | | | | | |
|----------------------|----------|------|-----|-------|----|----|----|----|-----|-------|
| YEAR | ERA | W-L | APP | IP | Н | R | ER | BB | SO | B/AVG |
| 2016 | 3.24 | 10-1 | 14 | 77.2 | 64 | 30 | 28 | 33 | 63 | .225 |
| YEAR 2016 2015 | 1.94 | 3-2 | 37 | 41.2 | 26 | 13 | 9 | 19 | 53 | .182 |
| CAREER | 2.79 | 13-3 | 51 | 119.1 | 90 | 43 | 37 | 52 | 116 | |





LJ

PITCHER PROFILES



Junior (2016)...

Made first start as member of rotation against Rutgers (Feb. 21) and tossed seven shutout innings...Had strong start in win over Manhattan - 6.0 IP, 5 H, 0 R, 0 BB, 3 Ks (March 6)...Allowed two unearned runs and five hits in start at Virginia Tech (3/13) - 7 SO in 7.0 IP...Tied season-long seven innings vs. Clemson (3/27) - earned win, threw 98 pitches...Earned win on 50 pitch count vs. Nova Southeastern (4/12), tossing four shutout innings...Picked up second win in five days with 7.0 shutout innings at Duke (4/17)...Tied for team high ninth win with five solid innings vs. Pittsburgh (5/15)...3 IP vs. FSU in predetermined pitch count with ACC Championship looming.

Sophomore (2015)...

Served as one of team's top pitchers in second season, ending year as No. 4 starter and primary left-handed long reliever...Recorded 3.69 ERA and led all pitchers with 80 strikeouts...83.0 innings were third-most among all pitchers... Tossed 7.2 innings with one earned run and nine strikeouts vs. Barry (Feb. 25)...Helped clinch NCAA Coral Gables Regional with 6.0 innings in finale vs. Columbia (June 1)... Made three relief appearances in CWS (June 13-17).

Freshman (2014)...

Saw action in 11 games, including three starts...Recorded career-first start against Villanova (March 5), allowing two runs with eight strikeouts.

High School/Prep...

Earned first-team All-Dade recognition from *Miami Herald* for final two seasons at Westwood Christian...Recorded 5-2 record with 1.85 ERA as senior, guiding WC to first state championship history...Program's all-time record in strikeouts.

CAREER HIGHS

Innings: 7.2, vs. Barry, 2/25/2015
Hits Allowed: 11, vs. FGCU, 3/25/2015
Runs Allowed: 7, vs. FGCU, 3/25/2015
Earned Runs Allowed: 5, vs. FGCU, 3/25/2015
Strikeouts: 11, vs. Stetson, 3/11/2015
Walks: 4, three times (last vs. Pittsburgh, 5/15/2016)

CAREER STATISTICS

| YEAR | ERA | W-L | APP | IP | Н | R | ER | BB | SO | B/AVG |
|--------|------|------|-----|-------|-----|----|----|----|-----|-------|
| 2016 | 3.18 | 9-3 | 14 | 76.1 | 75 | 32 | 27 | 28 | 40 | .264 |
| 2015 | 3.69 | 7-1 | 23 | 83.0 | 88 | 37 | 34 | 17 | 80 | .275 |
| 2014 | 6.30 | 0-1 | 11 | 20.0 | 22 | 16 | 14 | 10 | 18 | .282 |
| | | | | | | | | | | |
| CAREER | 3.76 | 16-5 | 48 | 179.1 | 185 | 85 | 75 | 55 | 138 | |



Sophomore (2016)...

Made first career start vs. St. Thomas (Feb. 24) and allowed six hits over four innings, exited with no-decision...Tossed 5.2 innings and had career-high seven strikeouts in second start vs. FGCU (March 2), picking up first win of career... Earnd win with line of 6.0 innings, 6 H, 1 R, 1 BB, 6 Ks vs. Maine (March 8)... Won for third straight decision with 5.0+ at UCF (March 16)...Delivered one of best starts of career in win over FGCU (April 5): 7.0 IP, 0 R, 7 Ks...Earned second straight win over UCF (April 13) with 6.0 IP, 2 H, 1 R, 6 Ks...Went at least 6.0 IP for third straight start, exited with no decision vs. FAU (4/20)...Picked up win with seven innings vs. FAU (5/5), striking out six and allowing two runs.

Freshman (2015)...

Saw action in 10 games in first season and recorded 1.93 ERA...Struck out 10 batters in 14.0 innings...Made final appearance of season vs. NYIT (May 8), striking out career-high four batters and surrendering just one hit.

High School/Prep

Ranked No. 210 national high school prospect by Perfect Game...Four-year letterwinner at Trinity Catholic...Led team to state championship in final season... Earned Pitcher of the Year recognition from Ocala Star-Banner in 2014... Finished final season with 8-1 record...Struck out 97 batters in 55.1 innings, allowing just five earned runs with 0.63 ERA...Struck out 111 batters junior season, finishing with 1.2 ERA.

High School/Prep...

Son of John and Linda...Has two brothers, Jon (25) and Joe (23)...Won English Award and Student-Athlete Award in final year at Trinity Catholic...Boasted 4.4 cumulative GPA...Member of Spanish Honor Society...

CAREER HIGHS

Innings: 7.0, at FGCU, 4/5/2016

Hits Allowed: 6, four times (last at UCF, 3/16/2016)

Runs Allowed: 3, twice (last vs. FGCU, 5/17/2016)

Earned Runs Allowed: 3, vs. FGCU, 5/17/2016

Strikeouts: 8, vs. FGCU, 5/17/2016

Walks: 4, three times (last vs. FAU, 4/20/2016)

CAREER STATISTICS

| JOYHIEEH (| | | | | | | | | | |
|----------------------|------|-----|-----|------|----|----|----|----|----|-------|
| YEAR | ERA | W-L | APP | IP | Н | R | ER | BB | SO | B/AVG |
| 2016 | 2.37 | 8-0 | 12 | 64.2 | 53 | 20 | 17 | 25 | 51 | .227 |
| YEAR 2016 2015 | 1.93 | 0-0 | 10 | 14.0 | 13 | 5 | 3 | 7 | 10 | .236 |
| CAREER | 2.29 | 8-0 | 22 | 78.2 | 66 | 25 | 20 | 32 | 61 | |







#55 Jesse Lepore - 11 appearances ()

| Date | Opponent | GŞ | IP | Н | R | ER | ВВ | SQ | 2B | 3B | HŖ | WP | ВК | HBP | IBB | Score | W-L | Sy | ERA | NP |
|--------|-----------------------|----|------|----|----|----|----|----|----|----|----|----|----|-----|-----|-------|-----|----|------|-----|
| Feb 24 | ST. THOMAS | * | 4.0 | 6 | 2 | 2 | 1 | 1 | 1 | 0 | 1 | 0 | 0 | 0 | 0 | 7-6 | 0-0 | 0 | 4.50 | 48 |
| Mar 02 | FLORIDA GULF COAS | * | 5.2 | 6 | 2 | 2 | 0 | 7 | 0 | 0 | 1 | 0 | 0 | 0 | 0 | 6-2 | 1-0 | 0 | 3.72 | 90 |
| Mar 08 | MAINE | * | 6.0 | 6 | 1 | 1 | 1 | 6 | 1 | 0 | 1 | Ó | Ó | 1 | 0 | 6-2 | 2-0 | Ó | 2.87 | 84 |
| Mar 16 | at UCF | * | 5.0 | 6 | 2 | 2 | 4 | 3 | 1 | 0 | 0 | 0 | 0 | 0 | 0 | 5-2 | 3-0 | 0 | 3.05 | 89 |
| Mar 23 | BETHUNE-COOKMAN | * | 4.0 | 3 | 2 | 2 | 3 | 3 | 0 | 0 | Ó | 0 | 0 | Ó | Ó | 5-4 | 3-0 | Ó | 3.28 | 83 |
| Apr 05 | at Florida Gulf Coast | * | 7.0 | 2 | 0 | 0 | 1 | 7 | 0 | 0 | 0 | 0 | 0 | 1 | 0 | 4-0 | 4-0 | 0 | 2.56 | 101 |
| Apr 13 | UCF | * | 6.0 | 2 | 1 | 1 | 4 | 6 | 1 | 0 | 0 | 0 | 0 | 0 | 0 | 8-4 | 5-0 | 0 | 2.39 | 90 |
| Apr 20 | FAU | * | 6.0 | 4 | 2 | 2 | 4 | 1 | 1 | 0 | 1 | 1 | 0 | 0 | 0 | 3-4 | 5-0 | 0 | 2.47 | 96 |
| May 05 | FAU | * | 7.0 | 4 | 2 | 2 | 1 | 6 | 0 | 0 | 1 | 0 | 0 | 0 | 0 | 5-2 | 6-0 | 0 | 2.49 | 91 |
| May 10 | BETHUNE-COOKMAN | * | 5.0 | 7 | 3 | 0 | 1 | 2 | 0 | 1 | 0 | 1 | 0 | 0 | 0 | 14-7 | 7-0 | 0 | 2.26 | 101 |
| May 17 | FLORIDA GULF COAS | * | 6.0 | 6 | 3 | 3 | 2 | 8 | 1 | 0 | Ó | 0 | 0 | 0 | 0 | 8-3 | 8-0 | 0 | 2.48 | 105 |
| Totals | | 11 | 61.2 | 52 | 20 | 17 | 22 | 50 | 6 | 1 | 5 | 2 | 0 | 2 | 0 | 71-36 | 8-0 | 0 | 2.48 | _ |

#14 Danny Garcia - 14 appearances (All games)

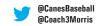
| Date Feb 21 | Opponent RUTGERS | GS * | IP 7.0 | H 2 | R 0 | ER 0 | ВВ 1 | SO 4 | 2B 0 | 3B 0 | HR 0 | WP 0 | ВК 0 | HBP 0 | IBB 0 | Score 8-1 | W-L 1-0 | Sv 0 | ERA 0.00 | NP 92 |
|-----------------------|---------------------|---------|-----------|--------|---------------|---------|----------------|----------------|----------------|----------------|---------|---------|----------------|----------|----------|--------------|-------------------|---------|--------------------|-----------------|
| Feb 28 | FLORIDA | * | 5.1 | 7 | 4 | Š | 2 | 1 | Ŏ | Ŏ | Ŏ | Ŏ | Ŏ | Ĭ | Ŏ | 3-7 | 1-1 | Ŏ | 2.19 | 91 |
| Mar 06 | MANHATTAN | * | 6.0 | 5 | 0 | 0 | 0 | 3 | 0 | 0 | 0 | 0 | 0 | 0 | 0 | 7-4 | 2-1 | 0 | 1.47 | 75 |
| Mar 13 | at Virginia Tech | * | 7.0 | 5 | 2 | 0 | 3 | 7 | 0 | 0 | 0 | 1 | 0 | 1 | 0 | 7-2 | 3-1 | 0 | 1.07 | 106 |
| Mar 20 | LOUIŠVILLE | * | 5.0 | 4 | 4 | 3 | 4 | 1 | 0 | 0 | 1 | 0 | 0 | 0 | 0 | 3-4 | 3-2 | 0 | 1.78 | 76 |
| Mar 27 | CLEMSON | * | 7.0 | 8 | 3 | 3 | 1 | 3 | 2 | 0 | 3 | 0 | 0 | 0 | 0 | 10-5 | 4-2 | 0 | 2.17 | 98 |
| Apr 03 | NORTH CAROLINA | * | 3.2 | 6 | 3 | 3 | 4 | 3 | 2 | 0 | 0 | 0 | 0 | 0 | 0 | 7-4 | 4-2 | 0 | 2.63 | 77 |
| Apr 12 | NOVA SOUTHEASTE | * | 4.0 | 4 | 0 | 0 | 1 | 1 | 1 | 0 | 0 | 0 | 0 | 0 | 0 | 8-3 | 5-2 | 0 | 2.40 | 49 |
| Apr 17 | at Duke | * | 7.0 | 8 | 0 | 0 | 1 | 3 | 1 | 0 | 0 | 0 | 0 | 0 | 0 | 9-0 | 6-2 | 0 | 2.08 | 92 |
| Apr 24 | VIRGINIA | * | 6.0 | 6 | 4 | 4 | 3 | 2 | 1 | 0 | 1 | 0 | 0 | 0 | 0 | 3-7 | 6-3 | 0 | 2.48 | 94 |
| May 01 | FLORIDA A&M | * | 5.1 | 6 | 3 | 3 | 2 | 3 | 0 | 0 | 3 | 0 | 0 | 0 | 0 | 12-7 | 7-3 | 0 | 2.70 | 88 |
| May 09 | at Georgia Tech | * | 5.0 | 6 | 5 | 5 | 1 | 3 | 2 | 0 | 3 | 0 | 0 | 0 | 0 | 17-6 | 8-3 | 0 | 3.16 | 85 |
| May 15 | PITTSBÚRGH | * | 5.0 | 6 | 3 | 2 | 4 | 4 | 1 | 0 | 0 | 0 | 1 | 0 | 0 | 8-4 | 9-3 | 0 | 3.19 | 91 |
| <u>May 21</u> | at Florida State-2 | * | 3.0 | 2 | 1_ | 1_ | 1_ | 2 | 0 | 1_ | 0 | 0 | 0 | 1_ | 0 | 2-3 | 9-3 | 0 | 3.18 | <u>55</u> |
| Totals | | 14 | 76.1 | 75 | 32 | 27 | 28 | 40 | 10 | 1 | 11 | 1 | 1 | 3 | 0 | 104-57 | 9-3 | 0 | 3.18 | - |

#18 Michael Mediavilla - 14 appearances (All games)

| Date | Opponent | GS | IΡ | Н | R | ER | BB | SO | 2B | 3B | HR | WP | ВК Н | IBP | IBB | Score | W-L | Sv | ERA | NP |
|--------|--------------------|----|------|----|----|----|----|----|----|----|----|----|------|-----|-----|--------|------|----|------|-----|
| Feb 20 | RUTGERS | * | 6.0 | 3 | 0 | 0 | 0 | 7 | 0 | 0 | 0 | 0 | 0 | 1 | 0 | 2-0 | 1-0 | 0 | 0.00 | 88 |
| Feb 27 | FLORIDA | * | 5.0 | 2 | 1 | 1 | 4 | 4 | Õ | Ŏ | Ŏ | Ŏ | Ŏ | Ò | Ŏ | 5-3 | 2-0 | Ŏ | 0.82 | 98 |
| Mar 05 | MANHATTAN | * | 6.0 | 4 | Ż | 1 | 4 | 5 | Ĭ | Ŏ | Ŏ | Ĭ | Ŏ | Ŏ | Ŏ | 14-4 | 3-0 | Ŏ | 1.06 | 106 |
| Mar 12 | at Virginia Tech | * | 4.0 | 7 | 5 | 4 | 2 | ğ | 2 | Ŏ | Ĭ | Ò | Ŏ | Ĭ | Ŏ | 11-6 | 3-0 | Ŏ | 2.57 | 109 |
| Mar 19 | LOUISVILLE | * | 7.0 | 5 | Ž | 1 | 1 | 4 | 2 | Ŏ | Ò | Ŏ | Ŏ | 2 | Ŏ | 6-3 | 4-0 | Ŏ | 2.25 | 87 |
| Mar 26 | CLEMSON | * | 4.0 | 3 | 2 | 2 | 4 | 6 | 1 | Ŏ | Ž | Ŏ | Ŏ | 0 | Ŏ | 5-4 | 4-0 | Ŏ | 2.53 | 100 |
| Apr 02 | NORTH CAROLINA | * | 7.1 | 4 | 3 | 3 | 1 | 5 | 2 | Ŏ | 2 | Ŏ | Ŏ | 1 | Ŏ | 7-3 | 5-0 | Ŏ | 2.75 | 112 |
| Apr 10 | at Notre Dame | * | 6.0 | 4 | 1 | 1 | 3 | 3 | 1 | Ŏ | 1 | Ŏ | Ŏ | Ò | Ŏ | 10-2 | 6-0 | Ŏ | 2.58 | 97 |
| Apr 16 | at Duke | * | 1.2 | 8 | 8 | 8 | Ž | Ŏ | 2 | Ŏ | Ò | Ž | Ŏ | Ŏ | Ŏ | 5-12 | 6-1 | Ŏ | 4.02 | 47 |
| Apr 23 | VIRGINIA | * | 6.0 | Ť | Ŏ | Ŏ | 5 | 4 | 0 | Ŏ | Ŏ | Ó | Ŏ | Ŏ | Ŏ | 9-2 | 7-1 | Ŏ | 3.57 | 91 |
| Apr 30 | FLORIDA A&M | * | 5.0 | 3 | Ŏ | Ŏ | 2 | 4 | Ŏ | Ŏ | Ŏ | Ŏ | Ŏ | Ŏ | Ŏ | 11-2 | 8-1 | Ŏ | 3.26 | 73 |
| May 08 | at Georgia Tech | * | 7.0 | 8 | 2 | 2 | 1 | 5 | 1 | Ŏ | Ž | Ŏ | Ŏ | Ŏ | Ŏ | 12-2 | 9-1 | Ŏ | 3.18 | 100 |
| May 14 | PITTSBURGH | * | 6.2 | 7 | 2 | 2 | 1 | 3 | 1 | Ó | 0 | Ó | Ó | Ó | Ó | 4-3 | 9-1 | Ó | 3.14 | 94 |
| May 21 | at Florida State-1 | * | 6.0 | 5 | 3 | 3 | 4 | 4 | 1 | Ŏ | Ŏ | Ŏ | Ó | Ó | Ŏ | 8-5 | 10-1 | Ŏ | 3.24 | 112 |
| Totals | | 14 | 77.2 | 64 | 30 | 28 | 33 | 63 | 14 | 0 | 6 | 2 | 0 | 5 | 0 | 109-51 | 10-1 | 0 | 3.24 | _ |

#53 Andrew Cabezas - 2 appearances ()

| Date | Opponent | GS | ΙP | Н | R | ER | ВВ | SO | 2B | 3B | HR | WP | ВК | HBP | IBB | Score | W-L | Sv | ERA | NP |
|--------|------------------|----|-----|---|---|----|----|----|----|----|----|----|----|-----|-----|-------|-----|----|------|----|
| May 13 | PITTSBURGH | * | 4.2 | 4 | 4 | 4 | 3 | 5 | 0 | 0 | 1 | 1 | 0 | 0 | 0 | 7-6 | 0-0 | 0 | 7.71 | 68 |
| May 19 | at Florida State | * | 4.2 | 3 | 2 | 2 | 3 | 3 | 2 | 0 | 0 | 0 | 0 | 3 | 0 | 4-2 | 0-0 | 0 | 5.79 | 99 |
| Totals | | 2 | 91 | 7 | 6 | 6 | 6 | 8 | 2 | 0 | 1 | 1 | 0 | 3 | 0 | 11-8 | 0-0 | 0 | 5 79 | _ |









2016 Miami Hurricanes Baseball Overall Statistics for Miami (FL) (as of May 21, 2016) (All games Sorted by Batting avg)



Record: 43-10 Home: 32-6 Away: 11-4 ACC: 21-7

| Player | avg | gp-gs | ab | r | h | 2b | 3b | hr | rbi | tb | slg% | bb | hp | so | gdp | ob% | sf | sh | sb-att | ро | а | e | fld% |
|--------------------|------|-------|------|-----|-----|----|----|----|-----|-----|------|-----|----|-----|-----|------|----|----|--------|------|-----|----|-------|
| Brandon Lopez | .390 | 47-47 | 177 | 40 | 69 | 13 | 0 | 1 | 38 | 85 | .480 | 18 | 5 | 23 | 7 | .453 | 3 | 7 | 3-4 | 64 | 121 | 5 | .974 |
| Zack Collins | .381 | 51-51 | 155 | 42 | 59 | 8 | 0 | 11 | 51 | 100 | .645 | 62 | 2 | 39 | 2 | .552 | 4 | 0 | 0-3 | 312 | 19 | 4 | .988 |
| Johnny Ruiz | .342 | 53-53 | 196 | 39 | 67 | 12 | 2 | 2 | 50 | 89 | .454 | 30 | 3 | 42 | 3 | .426 | 6 | 3 | 3-7 | 116 | 135 | 6 | .977 |
| Carl Chester | .338 | 53-53 | 207 | 53 | 70 | 8 | 0 | 2 | 26 | 84 | .406 | 20 | 17 | 29 | 3 | .435 | 2 | 10 | 16-23 | 148 | 2 | 2 | .987 |
| Randy Batista | .305 | 43-31 | 105 | 23 | 32 | 1 | 1 | 2 | 19 | 41 | .390 | 20 | 4 | 29 | 2 | .431 | 1 | 9 | 7-8 | 8 | 19 | 2 | .931 |
| Edgar Michelangeli | .276 | 51-50 | 181 | 29 | 50 | 5 | 1 | 2 | 25 | 63 | .348 | 12 | 2 | 51 | 4 | .322 | 4 | 4 | 1-3 | 34 | 87 | 3 | .976 |
| Willie Abreu | .274 | 53-53 | 197 | 41 | 54 | 11 | 2 | 11 | 50 | 102 | .518 | 14 | 7 | 50 | 4 | .344 | 0 | 6 | 5-7 | 134 | 4 | 2 | .986 |
| Christopher Barr | .272 | 50-50 | 195 | 37 | 53 | 5 | 3 | 0 | 23 | 64 | .328 | 16 | 9 | 36 | 4 | .348 | 4 | 10 | 13-14 | 411 | 31 | 2 | .995 |
| Jacob Heyward | .227 | 53-53 | 181 | 39 | 41 | 10 | 0 | 6 | 33 | 69 | .381 | 38 | 11 | 43 | 3 | .390 | 1 | 2 | 7-10 | 93 | 2 | 1 | .990 |
| | ī | | | | | | | | | | | | | | | | | | | | | | |
| Ryan Alvarez | .400 | 16-0 | 15 | 1 | 6 | 1 | 0 | 0 | 1 | 7 | .467 | 1 | 1 | 5 | 0 | .471 | 0 | 0 | 0-0 | 3 | 0 | 0 | 1.000 |
| Joe Gomez | .308 | 15-5 | 26 | 12 | 8 | 4 | 1 | 0 | 6 | 14 | .538 | 2 | 3 | 5 | 0 | .406 | 1 | 1 | 0-0 | 48 | 3 | 0 | 1.000 |
| Peter Crocitto | .222 | 24-13 | 54 | 8 | 12 | 2 | 0 | 0 | 2 | 14 | .259 | 2 | 2 | 10 | 2 | .276 | 0 | 1 | 0-0 | 34 | 2 | 0 | 1.000 |
| Barry Buchowski | .222 | 11-0 | 9 | 1 | 2 | 1 | 0 | 0 | 3 | 3 | .333 | 0 | 1 | 4 | 0 | .273 | 1 | 0 | 0-0 | 4 | 0 | 0 | 1.000 |
| Romy Gonzalez | .173 | 27-18 | 75 | 11 | 13 | 5 | 0 | 1 | 10 | 21 | .280 | 3 | 1 | 21 | 2 | .215 | 0 | 4 | 0-0 | 6 | 22 | 5 | .848 |
| Totals | .302 | 53 | 1773 | 376 | 536 | 86 | 10 | 38 | 337 | 756 | .426 | 238 | 68 | 387 | 36 | .400 | 27 | 57 | 55-79 | 1437 | 544 | 36 | .982 |
| Opponents | .253 | 53 | 1794 | 213 | 453 | 70 | 8 | 43 | 201 | 668 | .372 | 187 | 32 | 362 | 37 | .331 | 19 | 25 | 27-43 | 1360 | 551 | 84 | .958 |

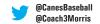
LOB - Team (430), Opp (407). DPs turned - Team (41), Opp (44). CI - Team (0), Opp (3).

(All games Sorted by Earned run avg)

| Blaver | 0.50 | 147_I | 200 GC | | sho | | in | h | r | ۵. | bb | اءء | 2b | 3b | hr | b/avg | n | hn | hl. | - f - 4 | cha |
|--------------------|------|-------|--------|----|-----|----|-------|-----|-----|-----|-----|-----|----|----|----|-------|----|----|-----|----------------|------|
| Player | era | w-l | app gs | cg | | sv | ip | | | er | | so | | 30 | | | • | | | | siia |
| Jesse Lepore | 2.37 | 8-0 | 12 11 | 0 | 0/1 | 0 | 64.2 | 53 | 20 | 17 | 25 | 51 | 6 | 1 | 5 | .227 | 3 | 2 | 0 | 3 | 2 |
| Danny Garcia | 3.18 | 9-3 | 14 14 | 0 | 0/1 | 0 | 76.1 | 75 | 32 | 27 | 28 | 40 | 10 | 1 | 11 | .264 | 1 | 3 | 1 | 2 | 7 |
| Michael Mediavilla | 3.24 | 10-1 | 14 14 | 0 | 0/1 | 0 | 77.2 | 64 | 30 | 28 | 33 | 63 | 14 | 0 | 6 | .225 | 2 | 5 | 0 | 6 | 2 |
| Thomas Woodrey | 5.02 | 5-4 | 15 11 | 0 | 0/1 | 0 | 66.1 | 80 | 43 | 37 | 28 | 39 | 6 | 0 | 9 | .305 | 2 | 4 | 0 | 1 | 8 |
| | | | | | | | | | | | | | | | | | | | | | |
| Devin Meyer | 1.84 | 1-0 | 9 0 | 0 | 0/0 | 0 | 14.2 | 10 | 4 | 3 | 6 | 8 | 3 | 1 | 1 | .200 | 2 | 1 | 0 | 0 | 0 |
| Bryan Garcia | 2.05 | 2-0 | 27 0 | 0 | 0/3 | 14 | 30.2 | 18 | 10 | 7 | 15 | 48 | 4 | 0 | 2 | .162 | 3 | 0 | 0 | 0 | 1 |
| Frankie Bartow | 2.38 | 3-0 | 33 0 | 0 | 0/3 | 0 | 41.2 | 43 | 13 | 11 | 6 | 24 | 11 | 1 | 1 | .277 | 0 | 3 | 1 | 3 | 1 |
| Cooper Hammond | 3.18 | 0-0 | 7 0 | 0 | 0/1 | 0 | 5.2 | 2 | 2 | 2 | 0 | 6 | 1 | 0 | 0 | .100 | 0 | 0 | 0 | 0 | 0 |
| Keven Pimentel | 3.78 | 2-0 | 17 1 | 0 | 0/0 | 2 | 33.1 | 45 | 18 | 14 | 12 | 20 | 8 | 3 | 4 | .321 | 1 | 3 | 1 | 2 | 2 |
| Ryan Guerra | 4.66 | 1-1 | 8 0 | 0 | 0/0 | 0 | 9.2 | 10 | 5 | 5 | 2 | 6 | 2 | 0 | 2 | .256 | 0 | 1 | 0 | 0 | 0 |
| Andrew Cabezas | 5.04 | 2-1 | 22 2 | 0 | 0/0 | 0 | 44.2 | 39 | 25 | 25 | 20 | 48 | 3 | 1 | 2 | .239 | 4 | 8 | 2 | 1 | 2 |
| Daniel Epstein | 5.40 | 0-0 | 5 0 | 0 | 0/1 | 0 | 3.1 | 6 | 2 | 2 | 1 | 1 | 1 | 0 | 0 | .400 | 1 | 0 | 0 | 1 | 0 |
| Isaiah Musa | 7.84 | 0-0 | 11 0 | 0 | 0/0 | 0 | 10.1 | 8 | 9 | 9 | 11 | 8 | 1 | 0 | 0 | .211 | 0 | 2 | 0 | 0 | 0 |
| Totals | 3.51 | 43-10 | 53 53 | 0 | 4/4 | 16 | 479.0 | 453 | 213 | 187 | 187 | 362 | 70 | 8 | 43 | .253 | 19 | 32 | 5 | 19 | 25 |
| Opponents | 6.00 | 10-43 | 53 53 | 1 | 1/0 | 4 | 453.1 | 536 | 376 | 302 | 238 | 387 | 86 | 10 | 38 | .302 | 50 | 68 | 5 | 27 | 57 |

PB - Team (4), Collins, Z. 3, Gomez, J. 1, Opp (7). Pickoffs - Team (17), Garcia, D. 7, Mediavilla 4, Lepore, J. 3, Woodrey, T. 2, Cabezas, A. 1, Opp (12).







2016 Miami Hurricanes Baseball

Team Game-by-Game for Miami (FL) (as of May 22, 2016) **Batting (All games)**

| Feb 19 RÜTGERS 26 4 9 4 1 0 1 13 3 0 0 0 1 3 2 1 8 27 13 1 7 .346 Feb 21 RUTGERS 27 2 6 2 1 0 0 0 0 0 2 8 27 10 0 9 283 Feb 24 ST. THOMAS 39 7 11 5 2 0 0 13 12 0 0 4 2 1 0 8 30 18 0 2 2.94 Feb 26 FLORIDA 28 0 4 0 1 0 0 5 0 0 0 1 1 0 0 2 2.96 1 2 2 0 0 0 1 1 7 7 2 9 2.26 6 1 | Date | Opponent | ah | r | h | rbi | 2b | 3b | hr | tb | hh | ibb | ch | 00 | hhn | cac | sf | adp | k | no | 2 | e | lob | 21/0 |
|---|--------|------------------|-----------------|-----|-----|-----|----|-----|-----|-----|-----------|-----|----|-----------|-------|-----|-----|------------|-----|------|-----|----|-----|------|
| Feb 20 RUTGERS | | | <u>ab</u> 26 | 1 | a | | | | 1 | | <u>bb</u> | | Sb | <u>CS</u> | hbp : | | | <u>gup</u> | 8 | 27 | 13 | | | 3/16 |
| Feb 21 RUTGERS 34 8 11 7 2 1 0 15 5 0 0 0 0 0 0 2 8 27 6 2 7 299 Feb 24 ST. THOMAS 39 7 11 5 2 0 0 13 12 0 0 0 4 2 1 0 8 30 18 0 22 294 Feb 26 FLORIDA 28 0 4 0 1 0 0 5 0 0 0 1 1 0 0 1 8 27 12 0 2 266 Feb 27 FLORIDA 27 5 9 5 2 0 0 11 3 0 0 1 3 5 0 0 7 27 7 2 9 276 Feb 28 FLORIDA 31 3 3 3 1 0 0 4 3 0 0 0 0 0 0 1 1 7 27 17 1 4 250 Mar 02 FLORIDA 31 3 3 3 1 0 0 4 3 0 0 0 0 0 0 1 1 7 27 17 1 4 250 Mar 04 MANHATTAN 37 10 18 9 4 0 0 22 2 0 1 2 1 0 3 0 7 27 10 0 9 290 Mar 05 MANHATTAN 37 14 13 10 0 0 1 16 2 0 0 0 4 2 0 0 4 27 10 1 7 297 Mar 06 MANHATTAN 31 7 8 5 0 0 0 8 5 0 0 1 2 0 0 0 4 27 18 0 7 294 Mar 08 MAINE 34 6 10 6 3 0 0 13 5 0 0 0 1 2 0 0 0 4 27 18 0 7 294 Mar 09 STETSON 28 4 10 4 2 0 1 15 2 0 0 3 1 2 0 0 6 27 10 2 5 298 *Mar 12 at Virginia Tech 35 3 9 3 2 0 1 14 3 3 0 0 0 1 1 2 2 2 3 1 7 24 11 1 9 295 *Mar 13 at Virginia Tech 33 1 7 8 7 0 0 2 14 6 0 3 1 2 2 2 2 3 1 7 2 27 2 1 4 300 *Mar 18 LOUISVILLE 36 8 12 8 0 0 2 18 5 0 0 0 1 1 2 1 0 0 1 2 9 27 10 0 10 299 *Mar 20 LOUISVILLE 31 3 3 4 2 1 0 1 8 4 0 1 1 2 2 0 0 1 1 2 7 7 7 1 9 294 *Mar 25 CLEMSON 38 9 14 8 2 1 1 21 2 0 0 0 1 4 0 1 9 33 14 0 17 290 *Mar 26 CLEMSON 38 9 14 8 2 1 1 21 2 0 0 1 4 0 1 9 33 14 0 17 290 *Mar 26 CLEMSON 38 5 8 4 1 1 0 0 1 1 12 2 0 0 1 4 0 1 9 33 14 0 17 290 | | | | | | | 1 | • | 'n | | | _ | - | | 1 | 1 | | 1 | | | | | • | |
| Feb 24 ST. THOMAS 39 7 11 5 2 0 0 13 12 0 0 0 4 2 1 0 8 30 18 0 22 294 Feb 26 FLORIDA 28 0 4 0 1 0 0 5 0 0 0 1 1 1 0 0 1 8 27 12 0 2 266 Feb 27 FLORIDA 27 5 9 5 2 0 0 11 3 0 0 1 3 5 0 0 7 27 7 2 9 276 Feb 28 FLORIDA 31 3 3 3 1 0 0 4 3 0 0 0 0 0 0 0 1 17 27 17 1 4 250 Mar 02 FLORIDA GULF COAST 30 6 10 6 3 0 2 19 6 1 2 2 0 1 0 0 4 27 10 0 9 290 Mar 04 MANHATTAN 37 10 18 9 4 0 0 22 2 0 1 2 1 0 3 0 7 27 10 0 9 290 Mar 05 MANHATTAN 37 14 13 10 0 0 1 16 2 0 0 0 4 2 0 0 4 27 10 1 7 297 Mar 06 MANHATTAN 31 7 8 5 0 0 0 0 8 5 0 0 1 2 0 0 0 4 27 10 1 7 297 Mar 08 MAINE 34 6 10 6 3 0 0 13 5 0 0 1 2 0 0 0 4 2 7 10 1 7 294 Mar 08 MAINE 34 6 10 6 3 0 0 13 5 0 0 1 2 0 0 0 4 27 10 2 5 298 Mar 11 at Virginia Tech 35 3 9 3 2 0 1 14 3 0 0 0 1 10 0 0 1 7 24 11 1 9 295 Mar 12 at Virginia Tech 33 1 7 8 7 0 0 2 14 6 0 3 1 2 2 2 3 1 7 2 7 2 1 4 300 Mar 13 at Virginia Tech 31 7 8 7 0 0 2 14 6 0 3 1 2 2 2 3 1 7 2 7 7 2 6 297 Mar 18 LOUISVILLE 31 6 8 12 8 0 0 2 18 5 0 0 0 1 1 2 1 0 0 1 1 2 9 27 10 0 10 299 Mar 18 LOUISVILLE 31 6 8 12 8 0 0 2 18 5 0 0 0 1 1 2 1 0 0 1 1 2 7 14 3 8 293 Mar 23 BETHUNE-COOKMAN 31 5 7 5 0 0 0 0 7 1 1 0 0 0 2 1 0 7 27 7 1 1 9 294 Mar 25 CLEMSON 38 9 14 8 2 1 1 0 1 1 1 2 2 0 0 0 1 4 0 1 9 33 14 0 17 299 Mar 26 CLEMSON 36 5 8 4 1 1 0 11 12 2 0 0 0 1 4 0 1 9 33 14 0 17 299 | | | | | | | | - | - | | | • | | | , | 'n | - | | | | | | | 200 |
| Feb 26 FLORIDA 28 0 4 0 1 0 0 5 0 0 0 1 1 0 0 0 1 8 27 12 0 2 266 Feb 27 FLORIDA 27 5 9 5 2 0 0 11 3 0 0 1 3 5 0 0 7 27 7 2 9 276 Feb 28 FLORIDA 31 3 3 3 1 0 0 4 3 0 0 0 0 0 0 1 17 27 17 1 4 250 Mar 02 FLORIDA GULF COAST 30 6 10 6 3 0 2 19 6 1 2 2 0 1 0 0 4 27 8 0 7 260 Mar 04 MANHATTAN 37 10 18 9 4 0 0 22 2 0 1 2 1 0 3 0 7 27 10 0 9 290 Mar 05 MANHATTAN 37 14 13 10 0 0 1 1 16 2 0 0 0 4 2 0 0 4 27 10 1 7 297 Mar 06 MANHATTAN 31 7 8 5 0 0 0 8 5 0 0 1 2 0 0 0 4 27 18 0 7 294 Mar 08 MAINE 34 6 10 6 3 0 0 13 5 0 4 0 1 0 0 0 5 27 13 0 10 294 Mar 09 STETSON 28 4 10 4 2 0 1 15 2 0 0 3 1 2 0 0 6 27 10 2 5 298 *Mar 11 at Virginia Tech 35 3 9 3 2 0 1 14 3 0 0 0 1 10 0 1 7 24 11 1 9 295 *Mar 12 at Virginia Tech 33 11 12 10 5 0 1 20 2 1 1 2 2 2 3 1 7 27 2 1 4 300 *Mar 18 LOUISVILLE 31 36 8 12 8 0 0 2 18 5 0 0 0 1 1 2 0 0 1 1 6 27 10 0 10 299 Mar 18 LOUISVILLE 31 36 8 12 8 0 0 2 18 5 0 0 0 1 1 2 1 0 0 1 1 6 27 10 0 10 301 *Mar 29 LOUISVILLE 31 3 3 4 2 1 0 1 8 4 0 1 1 2 2 0 3 1 0 0 4 27 11 1 7 290 *Mar 25 CLEMSON 38 9 14 8 2 1 1 2 1 2 0 0 0 0 1 4 0 1 9 33 14 0 17 290 | | | | | | - | | | - | | - | • | - | - | - | - | - | | | | - | | | 201 |
| Feb 27 FLORIDA 27 5 9 5 2 0 0 111 3 0 0 0 1 3 5 0 0 7 27 7 2 9 276 Feb 28 FLORIDA 31 3 3 3 1 0 0 4 3 0 0 0 0 0 0 0 1 17 27 17 1 4 250 Mar 02 FLORIDA GULF COAST 30 6 10 6 3 0 2 19 6 1 2 2 0 1 0 0 4 27 8 0 7 260 Mar 04 MANHATTAN 37 10 18 9 4 0 0 22 2 0 1 2 1 0 3 0 7 27 10 0 9 290 Mar 05 MANHATTAN 37 14 13 10 0 0 1 16 2 0 0 0 4 2 0 0 4 27 10 1 7 297 Mar 06 MANHATTAN 31 7 8 5 0 0 0 8 5 0 0 1 2 0 0 0 4 27 10 1 7 297 Mar 08 MAINE 34 6 10 6 3 0 0 13 5 0 4 0 1 0 0 0 5 27 13 0 10 294 Mar 09 STETSON 28 4 10 4 2 0 1 15 2 0 0 3 1 2 0 0 6 27 10 2 5 298 *Mar 11 at Virginia Tech 35 3 9 3 2 0 1 14 3 0 0 0 1 1 0 0 1 7 24 11 1 9 295 *Mar 12 at Virginia Tech 31 7 8 7 0 0 2 14 6 0 3 1 2 1 0 0 6 27 10 2 5 298 *Mar 13 at Virginia Tech 31 7 8 7 0 0 2 14 6 0 3 1 2 1 0 0 6 27 10 2 5 298 *Mar 14 at UCF 30 5 10 4 2 0 0 12 10 2 1 0 0 6 27 7 2 6 297 Mar 18 LOUISVILLE 36 8 12 8 0 0 2 18 5 0 0 0 1 1 2 1 0 0 1 6 27 10 0 10 299 *Mar 19 LOUISVILLE 36 8 12 8 0 0 2 18 5 0 0 0 1 1 2 1 0 0 1 1 2 7 14 3 8 293 Mar 25 CLEMSON 38 9 14 8 2 1 1 21 2 2 0 1 0 0 1 4 0 1 9 33 14 0 17 290 *Mar 26 CLEMSON 38 9 14 8 2 1 1 1 1 1 1 1 2 2 0 0 0 1 4 0 1 9 33 14 0 17 290 | | | | | | | | - | - | | | | - | 1 | • | | | | | | | | | 266 |
| Feb 28 FLORIDA 31 3 3 3 1 0 0 0 4 3 0 0 0 0 0 0 1 17 27 17 1 4 250 Mar 02 FLORIDA GULF COAST 30 6 10 6 3 0 2 19 6 1 2 2 0 1 0 0 4 27 8 0 7 260 Mar 04 MANHATTAN 37 10 18 9 4 0 0 22 2 0 1 2 1 0 3 0 7 27 10 0 9 290 Mar 05 MANHATTAN 37 14 13 10 0 0 1 16 2 0 0 0 4 2 0 0 4 27 10 1 7 294 Mar 08 MAINE 34 6 10 6 3 0 0 13 5 0 4 0 1 0 0 0 5 27 13 0 10 294 Mar 09 STETSON 28 4 10 4 2 0 1 15 2 0 0 3 1 2 0 0 6 27 10 2 5 298 *Mar 11 at Virginia Tech 35 3 9 3 2 0 1 14 3 0 0 0 0 1 0 0 1 7 24 11 1 9 295 *Mar 12 at Virginia Tech 31 7 8 7 0 0 2 14 6 0 3 1 2 2 2 3 1 7 27 2 1 4 300 *Mar 18 LOUISVILLE 36 8 12 8 0 0 2 18 5 0 0 0 1 1 2 1 0 0 6 27 10 0 10 301 *Mar 19 LOUISVILLE 36 8 12 8 0 0 2 18 5 0 0 0 1 1 2 1 0 0 11 27 14 3 8 293 Mar 25 CLEMSON 38 9 14 8 2 1 1 21 2 2 0 1 1 0 0 1 4 0 1 9 33 14 0 17 290 *Mar 26 CLEMSON 36 5 8 4 1 1 0 11 12 2 0 0 1 4 0 1 9 33 14 0 17 290 *Mar 26 CLEMSON 36 5 8 4 1 1 0 11 12 2 0 0 1 4 0 1 9 33 14 0 17 290 | | | | | | | | | | | | | - | 1 | | | | | | | | | | |
| Mar 02 FLORIDA GULF COAST 30 6 10 6 3 0 2 19 6 1 2 2 0 1 0 0 4 27 8 0 7 .260 Mar 04 MANHATTAN 37 10 18 9 4 0 0 22 2 0 1 2 1 0 3 0 7 27 10 0 9 .290 Mar 05 MANHATTAN 31 7 8 5 0 0 0 4 2 0 0 4 27 10 1 7 .297 Mar 08 MANHATTAN 31 7 8 5 0 0 0 4 27 10 1 7 .297 Mar 09 STETSON 28 4 10 4 2 0 1 15 2 0 0 3 1 2 | | | | | | | | - | - | | | • | • | ١ | - | • | - | - | • | | - | | - | 250 |
| Mar 04 MANHATTAN 37 10 18 9 4 0 0 22 2 0 1 2 1 0 3 0 7 27 10 0 9 .290 Mar 05 MANHATTAN 37 14 13 10 0 0 1 16 2 0 0 0 4 27 10 1 7 .297 Mar 06 MANHATTAN 31 7 8 5 0 0 0 1 2 0 0 0 4 27 18 0 7 .294 Mar 08 MAINE 34 6 10 6 3 0 0 13 5 0 4 0 0 0 5 27 13 0 10 .294 Mar 09 STETSON 28 4 10 4 2 0 1 15 2 0 0 3 1 2 0 0 6 27 10 2 5 <td></td> <td>-</td> <td>1</td> <td>•</td> <td>-</td> <td>•</td> <td>1</td> <td>•</td> <td>•</td> <td></td> <td></td> <td></td> <td></td> <td></td> <td>260</td> | | | | | | | | | | | - | 1 | • | - | • | 1 | • | • | | | | | | 260 |
| Mar 05 MANHATTAN 37 14 13 10 0 0 1 16 2 0 0 4 2 0 0 4 2 0 0 4 2 0 0 4 2 0 0 4 2 0 0 4 2 0 0 4 2 0 0 4 2 0 0 4 2 0 0 4 2 0 0 4 2 1 0 2 2 1 0 0 0 4 2 1 0 0 0 0 4 2 1 0 | | | | | | | | | | | | 1 | | | | 1 | - | | | | | | - | |
| Mar 06 MANHATTAN 31 7 8 5 0 0 0 8 5 0 0 1 2 0 0 4 27 18 0 7 .294 Mar 08 MAINE 34 6 10 6 3 0 0 13 5 0 4 0 1 0 0 0 5 27 13 0 10 .294 Mar 09 STETSON 28 4 10 4 2 0 1 15 2 0 0 3 1 2 0 0 6 27 10 2 5 .298 *Mar 11 at Virginia Tech 33 11 12 10 5 0 1 20 2 1 1 2 2 2 3 1 7 27 2 1 4 300 *Mar 12 at Virginia Tech 31 7 8 7 0 0 2 14 6 0 3 | | | | | | | | | - | | | | | | | | | | | | | | | |
| Mar 08 MAINE 34 6 10 6 3 0 0 13 5 0 4 0 1 0 0 0 5 27 13 0 10 .294 Mar 09 STETSON 28 4 10 4 2 0 1 15 2 0 0 3 1 2 0 0 6 27 10 2 5 .298 *Mar 11 at Virginia Tech 35 3 9 3 2 0 1 14 3 0 0 0 1 7 24 11 1 9 .295 *Mar 12 at Virginia Tech 31 7 8 7 0 0 2 14 6 0 3 1 2 1 0 0 1 7 27 2 1 4 300 *Mar 13 at Virginia Tech 31 | | | | | | | | | | | | • | • | 0 | | | • | - | | | | • | | |
| Mar 09 STETSON 28 4 10 4 2 0 1 15 2 0 0 3 1 2 0 0 6 27 10 2 5 .298 *Mar 11 at Virginia Tech 35 3 9 3 2 0 1 14 3 0 0 0 1 0 0 1 7 24 11 1 9 .295 *Mar 12 at Virginia Tech 33 11 12 10 5 0 1 20 2 1 1 2 2 2 3 1 7 27 2 1 4 .300 *Mar 13 at Virginia Tech 31 7 8 7 0 0 2 14 6 0 3 1 2 1 0 0 6 27 7 2 6 .297 Mar 16 at UCF 30 5 10 4 2 0 0 12 10 2 1 0 0 1 1 2 9 27 10 0 10 .299 *Mar 18 LOUISVILLE 36 8 12 8 0 0 2 18 5 0 0 0 1 1 0 1 6 27 10 0 10 .301 *Mar 19 LOUISVILLE 27 6 8 5 3 0 1 14 5 1 1 0 0 4 2 1 8 27 12 0 8 .301 *Mar 20 LOUISVILLE 31 3 4 2 1 0 1 8 4 0 1 1 2 1 0 0 11 27 14 3 8 .293 Mar 23 BETHUNE-COOKMAN 31 5 7 5 0 0 0 0 7 1 0 2 0 3 1 0 0 4 27 11 1 7 .290 *Mar 25 CLEMSON 38 9 14 8 2 1 1 21 2 0 1 0 0 2 1 0 0 1 9 33 14 0 17 .290 *Mar 26 CLEMSON 36 5 8 4 1 1 0 11 12 2 0 0 1 4 0 1 9 33 14 0 17 .290 | | | | | | | | | | | | • | • | ı | 4 | - | - | | | 27 | | | | |
| *Mar 11 at Virginia Tech 35 3 9 3 2 0 1 14 3 0 0 0 1 0 0 1 7 24 11 1 9 .295 *Mar 12 at Virginia Tech 33 11 12 10 5 0 1 20 2 1 1 2 2 2 3 1 7 27 2 1 4 .300 *Mar 13 at Virginia Tech 31 7 8 7 0 0 2 14 6 0 3 1 2 1 0 0 6 27 7 2 6 .297 Mar 16 at UCF 30 5 10 4 2 0 0 12 10 2 1 0 0 1 1 2 9 27 10 0 10 .299 *Mar 18 LOUISVILLE 36 8 12 8 0 0 2 18 5 0 0 0 1 1 0 1 6 27 10 0 10 .301 *Mar 19 LOUISVILLE 27 6 8 5 3 0 1 14 5 1 1 0 0 4 2 1 8 27 12 0 8 .301 *Mar 20 LOUISVILLE 31 3 4 2 1 0 1 8 4 0 1 1 2 1 0 0 11 27 14 3 8 .293 Mar 23 BETHUNE-COOKMAN 31 5 7 5 0 0 0 7 1 0 2 0 3 1 0 0 4 27 11 1 7 .290 *Mar 25 CLEMSON 38 9 14 8 2 1 1 21 2 0 1 0 0 2 1 0 7 27 7 1 9 .294 *Mar 26 CLEMSON 36 5 8 4 1 1 0 11 12 2 0 0 1 4 0 1 9 33 14 0 17 .290 | | | | | | | | | 0 | | | • | | | 1 | - | - | | | | | | | |
| *Mar 12 at Virginia Tech 33 11 12 10 5 0 1 20 2 1 1 2 2 2 3 1 7 27 2 1 4 .300 *Mar 13 at Virginia Tech 31 7 8 7 0 0 2 14 6 0 3 1 2 1 0 0 6 27 7 2 6 .297 Mar 16 at UCF 30 5 10 4 2 0 0 12 10 2 1 0 0 1 1 2 9 27 10 0 10 .299 *Mar 18 LOUISVILLE 36 8 12 8 0 0 2 18 5 0 0 0 1 1 0 1 6 27 10 0 10 .301 *Mar 19 LOUISVILLE 27 6 8 5 3 0 1 14 5 1 1 0 0 4 2 1 8 27 12 0 8 .301 *Mar 20 LOUISVILLE 31 3 4 2 1 0 1 8 4 0 1 1 2 1 0 0 11 27 14 3 8 .293 Mar 23 BETHUNE-COOKMAN 31 5 7 5 0 0 0 7 1 0 2 0 3 1 0 0 4 27 11 1 7 .290 *Mar 25 CLEMSON 38 9 14 8 2 1 1 21 2 0 1 0 0 2 1 0 7 27 7 1 9 .294 *Mar 26 CLEMSON 36 5 8 4 1 1 0 11 12 2 0 0 1 4 0 1 9 33 14 0 17 .290 | | | | | | | | | 1 | | | • | • | | 1 | | • | • | 0 | | | | | .298 |
| *Mar 13 at Virginia Tech 31 7 8 7 0 0 2 14 6 0 3 1 2 1 0 0 6 27 7 2 6 .297 Mar 16 at UCF 30 5 10 4 2 0 0 12 10 2 1 0 0 1 1 2 9 27 10 0 10 .299 *Mar 18 LOUISVILLE 36 8 12 8 0 0 2 18 5 0 0 0 1 1 0 1 6 27 10 0 10 .301 *Mar 19 LOUISVILLE 27 6 8 5 3 0 1 14 5 1 1 0 0 4 2 1 8 27 12 0 8 .301 *Mar 20 LOUISVILLE 31 3 4 2 1 0 1 8 4 0 1 1 2 1 0 0 11 27 14 3 8 .293 Mar 23 BETHUNE-COOKMAN 31 5 7 5 0 0 0 7 1 0 2 0 3 1 0 0 4 27 11 1 7 .290 *Mar 25 CLEMSON 38 9 14 8 2 1 1 2 1 2 0 1 0 0 2 1 0 7 27 7 1 9 .294 *Mar 26 CLEMSON 36 5 8 4 1 1 0 11 12 2 0 0 1 4 0 1 9 33 14 0 17 .290 | | | | | 40 | - | | - | 1 | | 3 | 0 | 0 | | 1 | • | | | 7 | | | | | .295 |
| Mar 16 at UCF 30 5 10 4 2 0 0 12 10 2 1 0 0 1 1 2 9 27 10 0 10 .299 *Mar 18 LOUISVILLE 36 8 12 8 0 0 2 18 5 0 0 0 1 1 0 1 6 27 10 0 10 .301 *Mar 29 LOUISVILLE 27 6 8 5 3 0 1 14 5 1 1 0 0 4 2 1 8 27 12 0 8 .301 *Mar 20 LOUISVILLE 31 3 4 2 1 0 1 1 2 1 0 0 1 1 8 27 12 0 8 .301 *Mar 23 BETHUNE-COOKMAN 31 5 7 5 0 0 7 1 0 2 0 3 | | | | | | | | - | | | | 1 | 1 | | | 4 | - | • | / | | | • | | |
| *Mar 18 LOUISVILLE 36 8 12 8 0 0 2 18 5 0 0 0 1 1 0 1 6 27 10 0 10 .301 *Mar 19 LOUISVILLE 27 6 8 5 3 0 1 14 5 1 1 0 0 4 2 1 8 27 12 0 8 .301 *Mar 20 LOUISVILLE 31 3 4 2 1 0 1 8 4 0 1 1 2 1 0 0 11 27 14 3 8 .293 Mar 23 BETHUNE-COOKMAN 31 5 7 5 0 0 0 7 1 0 2 0 3 1 0 0 4 27 11 1 7 .290 *Mar 25 CLEMSON 38 9 14 8 2 1 1 21 2 0 1 0 0 2 1 0 7 27 7 1 9 .294 *Mar 26 CLEMSON 36 5 8 4 1 1 0 11 12 2 0 0 1 4 0 1 9 33 14 0 17 .290 | | | | | | | | | | | | | 3 | | | -] | - 7 | | | | | | | .297 |
| *Mar 19 LOUISVILLE 27 6 8 5 3 0 1 14 5 1 1 0 0 4 2 1 8 27 12 0 8 .301 *Mar 20 LOUISVILLE 31 3 4 2 1 0 1 8 4 0 1 1 2 1 0 0 11 27 14 3 8 .293 Mar 23 BETHUNE-COOKMAN 31 5 7 5 0 0 0 7 1 0 2 0 3 1 0 0 4 27 11 1 7 .290 *Mar 25 CLEMSON 38 9 14 8 2 1 1 21 2 0 1 0 0 2 1 0 7 27 7 1 9 .294 *Mar 26 CLEMSON 36 5 8 4 1 1 0 11 12 2 0 0 1 4 0 1 9 33 14 0 17 .290 | | | | | | | | • | | | | | 1 | | • | 1 | | 2 | | | | | | .299 |
| *Mar 20 LOUISVILLE 31 3 4 2 1 0 1 8 4 0 1 1 2 1 0 0 11 27 14 3 8 .293 Mar 23 BETHUNE-COOKMAN 31 5 7 5 0 0 0 7 1 0 2 0 3 1 0 0 4 27 11 1 7 .290 *Mar 25 CLEMSON 38 9 14 8 2 1 1 21 2 0 1 0 0 2 1 0 7 27 7 1 9 .294 *Mar 26 CLEMSON 36 5 8 4 1 1 0 11 12 2 0 0 1 4 0 1 9 33 14 0 17 .290 | | | | | | | | - | | | | | Ų | - | • | 1 | - | 1 | | | | | | |
| Mar 23 BETHUNE-COOKMAN 31 5 7 5 0 0 0 7 1 0 2 0 3 1 0 0 4 27 11 1 7 .290 *Mar 25 CLEMSON 38 9 14 8 2 1 1 21 2 0 1 0 0 2 1 0 7 27 7 1 9 .294 *Mar 26 CLEMSON 36 5 8 4 1 1 0 11 12 2 0 0 1 4 0 1 9 33 14 0 17 .290 | | | | | | | | - | 1 | | | - : | 1 | Ų | - | 4 | | 1 | - | | | - | - | |
| *Mar 25 CLEMSON 38 9 14 8 2 1 1 21 2 0 1 0 0 2 1 0 7 27 7 1 9 .294 *Mar 26 CLEMSON 36 5 8 4 1 1 0 11 12 2 0 0 1 4 0 1 9 33 14 0 17 .290 | | | | | | | | | 1 | | - | - | 1 | 1 | | 1 | - | | | | | | | .293 |
| *Mar 26 CLEMSON 36 5 8 4 1 1 0 11 12 2 0 0 1 4 0 1 9 33 14 0 17 .290 | | | | | | | | • | | | | • | 2 | | | 1 | • | | 4 | | | | • | |
| ^Mar 26 CLEMSON 36 5 8 4 1 1 0 11 12 2 0 0 1 4 0 1 9 33 14 0 17 .290 | | | | | | | | • | | | | - | 1 | - | - | | | | / | | | • | | |
| *** 07 0151001 | | | | | | - | | | - | | | _ | - | - | | 4 | - | | | | | | | .290 |
| *Mar 27 CLEMSON 35 10 14 8 1 0 0 15 6 0 0 0 3 1 2 2 3 27 9 0 13 .295 | | | | | | | | | | | | | | - | | 1 | | | | | | | | |
| *Apr 01 NORTH CAROLINA 36 10 15 9 3 0 0 18 5 0 2 0 1 1 0 1 7 27 10 1 10 .301 | | | | | | | | | | | | • | | - | 1 | 1 | - | • | | | | • | | .301 |
| *Apr 02 NORTH CAROLINA 34 7 10 7 2 0 0 12 3 0 0 0 1 0 0 0 9 27 7 0 7 300 | | | | | | | | - | | | | 0 | 0 | - | 1 | Q | • | - | | | - | - | | .300 |
| *Apr 03 NORTH CAROLINA 31 7 7 5 1 0 0 8 9 1 1 0 0 1 1 0 9 27 9 0 11 298 | | | | | | | | - | - | | | 1 | 1 | 0 | - | 1 | - | - | | | | | | |
| Apr 05 at Florida Gulf Coast 34 4 10 4 1 0 0 11 3 0 2 1 2 1 0 1 9 27 9 0 9 .298 | | | | - | | | | | - 1 | | | | 2 | 1 | | 1 | | • | | | | | | |
| *Apr 10 at Notre Dame 36 10 12 9 2 0 1 17 5 0 1 1 1 3 0 0 12 27 5 0 8 299 | | | | | 12 | | | - | | | • | • | 1 | 1 | | • | | | | | - | | - | .299 |
| Apr 12 NOVA SOUTHEASTER 34 8 12 7 2 1 0 16 0 0 1 0 2 0 2 2 7 27 13 2 6 301 | | | | | | | | | - | | | 0 | 1 | - | | - | | | - | | | | - | .301 |
| Apr 13 UCF 29 8 7 6 0 0 0 7 14 1 1 0 2 2 0 1 7 27 4 0 15 .299 | | | | | | | | | - | | | 1 | 1 | | | 2 | - | • | | | - | | | |
| *Apr 15 at Duke 38 14 12 13 5 0 0 17 11 0 1 0 1 1 0 0 8 27 13 1 10 .300 | | | | | | | | | | | | • | 1 | | | 1 | - | | | | | - | | |
| *Apr 16 at Duke 30 5 3 5 0 0 1 6 6 0 0 0 2 0 0 0 8 24 8 1 6 .294 | | | | | . 3 | | | • | | | | • | • | • | | • | • | | | 24 | - | | - | .294 |
| *Apr 17 at Duke 40 9 13 8 2 0 1 18 2 0 0 0 0 0 0 6 27 10 0 6 .295 | | | | | | | | - | | | | • | - | - | | 0 | - | - | | | | | | |
| Apr 20 FAU 31 3 5 2 0 0 0 5 3 0 3 0 1 1 0 1 8 27 7 0 6 .292 | | _ | | | | | - | - | - | | | - | - | - | | 1 | - | • | | | - | - | - | |
| *Apr 22 VIRGINIA 35 5 9 5 3 0 2 18 5 2 0 0 0 1 0 2 5 27 11 1 9 .291 | | | | | | | | - | | | | | • | | | 1 | 0 | | | 27 | | | | .291 |
| *Apr 23 VIRGINIA 32 9 9 8 2 0 3 20 3 1 0 0 1 0 1 1 5 27 11 0 4 .290 | | | | | | | | | | | | | • | - | | • | 1 | | - | | | - | | |
| *Apr 24 VIRGINIA 30 3 8 3 0 0 1 11 4 0 0 1 0 2 0 1 9 27 13 1 6 .290 | | | | | | | | | | | | - | 0 | | - | | • | • | | | | | | |
| Apr 29 FLORIDA A&M 38 13 15 11 4 1 2 27 2 0 1 1 1 0 0 1 6 27 13 0 4 .293 | | | | | | | - | | | | | • | 1 | | | - | - | • | - | | | - | | .293 |
| Apr 30 FLORIDA A&M 32 11 14 9 1 0 0 15 5 0 3 2 2 0 2 2 7 27 11 0 7 .296 | | | | | | | | | - 1 | | | | 3 | | | | _ | | | | | | | |
| May 01 FLORIDA A&M 39 12 17 12 3 0 1 23 3 0 1 0 1 2 0 0 3 27 11 0 9 .301 | | | | | | | | - | | | | 0 | 1 | - | 1 | _ | - | - | - | | | - | - | |
| May 05 FAU 31 5 8 5 0 0 0 8 4 1 4 0 1 2 0 0 4 27 11 0 9 .300 | | | | | | | | - | - | | - | 1 | • | - | 1 | | - | | • | | | | - | .300 |
| *May 07 at Georgia Tech 33 1 9 1 0 0 1 12 4 0 0 0 1 0 0 2 5 24 11 3 10 .299 | | | | | | - | | - | | | | - | | - | | 0 | - | 2 | - | | | | | |
| *May 08 at Georgia Tech 41 12 16 12 1 0 4 29 4 0 1 0 0 1 0 1 9 27 7 0 7 .302 | | | | | | | | | | | | • | | | | 1 | - | 1 | | | | | | |
| *May 09 at Georgia Tech 47 17 22 17 5 1 1 32 3 0 2 0 2 1 0 1 9 27 5 0 9 .307 | | | | | | | | | 1 | | | - | | - | | 1 | - | | 9 | | - | | - | .307 |
| May 10 BETHUNE-COOKMAN 36 14 15 13 2 0 1 20 9 0 2 0 3 0 1 1 7 27 16 3 11 .309 | | | | | | | | - | 1 | | | - | | - | | 0 | | | 7 | | | | | |
| *May 13 PITTSBURGH 32 7 9 6 3 0 1 15 3 0 0 0 2 1 0 0 8 27 10 0 7 .309 | | | | | | | | | 1 | | | | 0 | | | 1 | - | | 8 | | | | | |
| *May 14 PITTSBURGH 41 4 10 3 0 1 1 15 3 0 1 0 0 0 2 7 33 13 1 8 .307 | | | | | | | | - : | 1 | | | • | 1 | 0 | | 0 | | | 7 | | | | | |
| *May 15 PITTSBURGH 31 8 10 6 0 1 0 12 6 0 6 1 1 1 2 0 7 27 12 2 9 .307 | | | | | | - | • | | • | | | U | | 1 | | 1 | 2 | • | | | | | - | |
| May 17 FLORIDA GULF COAST 32 8 9 7 0 0 0 9 2 0 2 0 1 1 1 0 5 27 3 0 5 307 | | | | | | | - | - | | | | 0 | | | • | 1 | 1 | - | | | | | | |
| *May 19 at Florida State 28 4 4 4 1 2 0 9 4 1 0 2 2 1 0 0 9 27 14 0 4 .304 | | | | | | - | • | | | | | 1 | 0 | | | 1 | - | - | - | | | - | - | |
| *May 21 at Florida State 37 8 13 8 3 0 2 22 2 1 1 0 2 0 1 0 10 27 5 2 8 .305 | | | | | | | 3 | | 2 | | 2 | 1 | 1 | | | • | 1 | 0 | | | | | | |
| *May 21 at Florida State 33 2 5 2 1 0 1 9 1 0 0 0 1 0 1 1 11 27 13 0 4 302 | | at Florida State | | | | | 1_ | | 1 | | 1 | | | | | | 1 | 1 | | | | | | |
| Totals 1773 376 536 337 86 10 38 756 238 15 55 24 68 57 27 36 387 1437 544 36 430 .302 | Totals | | 1773 | 376 | 536 | 337 | 86 | 10 | 38 | 756 | 238 | 15 | 55 | 24 | 68 | 57 | 27 | 36 | 387 | 1437 | 544 | 36 | 430 | .302 |





2016 Miami Hurricanes Baseball Team Game-by-Game for Miami (FL) (as of May 22, 2016) Pitching (All games)

| Date | Opponent | qi | h | r | er | bb | SO | 2b | 3b | hr | QW | bk | hbp | dp | ibb | score | W-l | SV | era |
|---------|-----------------------|-------|-----|-----|-----|-----|-----|----|----|----------------|-----|----|-----|----|-----|---------|-------|----------------|------|
| Feb 19 | RUTGERS | 9.0 | 5 | 1 | 1 | 3 | 5 | 2 | Ö | - 1 | · 0 | 0 | 1 | 1 | 0 | 4-1 | 1-0 | - 1 | 1.00 |
| Feb 20 | RUTGERS | 9.0 | 4 | 0 | 0 | 0 | 12 | 0 | 0 | 0 | 0 | 0 | 1 | 0 | 0 | 2-0 | 2-0 | 2 | 0.50 |
| Feb 21 | RUTGERS | 9.0 | 3 | 1 | 1 | 4 | 7 | 0 | 0 | 0 | 1 | 0 | 0 | 0 | 0 | 8-1 | 3-0 | 2 | 0.67 |
| Feb 24 | ST. THOMAS | 10.0 | 10 | 6 | 6 | 2 | 3 | 1 | 0 | 2 | 0 | 0 | 1 | 2 | 0 | 7-6 | 4-0 | 2 | 1.95 |
| Feb 26 | FLORIDA | 9.0 | 8 | 5 | 5 | 5 | 1 | 0 | 0 | 2 | 1 | 0 | 0 | 1 | 0 | 0-5 | 4-1 | 2 | 2.54 |
| Feb 27 | FLORIDA | 9.0 | 7 | 3 | 3 | 4 | 9 | 3 | Ŏ | 0 | Ó | Ö | Ö | Ó | Ŏ | 5-3 | 5-1 | 3 | 2.62 |
| Feb 28 | FLORIDA | 9.0 | 12 | 7 | 6 | 4 | 2 | 1 | 1 | Ō | Õ | Ō | Ž | Ō | Ō | 3-7 | 5-2 | 3 | 3.09 |
| Mar 02 | FLORIDA GULF COAST | 9.0 | 6 | 2 | 2 | 0 | 11 | 0 | 0 | 1 | Ō | Ō | Ó | Ō | Ö | 6-2 | 6-2 | 3 | 2.96 |
| Mar 04 | MANHATTAN | 9.0 | 3 | 0 | 0 | 1 | 10 | 0 | Ó | 0 | 0 | 0 | 0 | 0 | Ó | 10-0 | 7-2 | 3 | 2.63 |
| Mar 05 | MANHATTAN | 9.0 | 7 | 4 | 3 | 8 | 8 | 2 | 0 | 0 | 2 | 0 | 0 | 1 | 0 | 14-4 | 8-2 | 3 | 2.67 |
| Mar 06 | MANHATTAN | 9.0 | 10 | 4 | 4 | Õ | 3 | 1 | Ŏ | 1 | 0 | Ŏ | Ŏ | 2 | Ŏ | 7-4 | 9-2 | 3 | 2.79 |
| Mar 08 | MAINE | 9.0 | 9 | 2 | 2 | 2 | 9 | 1 | 0 | 1 | 0 | 0 | 1 | 0 | 0 | 6-2 | 10-2 | 3 | 2.72 |
| Mar 09 | STETSON | 9.0 | 8 | 2 | 2 | 3 | 9 | 0 | Ó | 0 | 1 | 0 | 0 | 1 | 0 | 4-2 | 11-2 | 4 | 2.67 |
| *Mar 11 | at Virginia Tech | 8.0 | 15 | 14 | 13 | 9 | 5 | 0 | 0 | 1 | 1 | 0 | 1 | 0 | 0 | 3-14 | 11-3 | 4 | 3.43 |
| *Mar 12 | at Virginia Tech | 9.0 | 11 | 6 | 5 | 4 | 18 | 3 | Ŏ | 1 | Ó | Ŏ | 1 | Ö | Ŏ | 11-6 | 12-3 | 5 | 3.53 |
| *Mar 13 | at Virginia Tech | 9.0 | 5 | 2 | 0 | 3 | 10 | 0 | 0 | 0 | 1 | 0 | 1 | 1 | 0 | 7-2 | 13-3 | 5 | 3.31 |
| Mar 16 | at UCF | 9.0 | 8 | 2 | 2 | 5 | 6 | 1 | 0 | 0 | 0 | 0 | 1 | 2 | 0 | 5-2 | 14-3 | 6 | 3.24 |
| *Mar 18 | LOUISVILLE | 9.0 | 9 | 4 | 4 | 2 | 8 | 1 | Ŏ | 2 | Ō | Ö | 2 | 1 | Ŏ | 8-4 | 15-3 | 6 | 3.28 |
| *Mar 19 | LOUISVILLE | 9.0 | 9 | 3 | 3 | 1 | 8 | 4 | 1 | 0 | 0 | 0 | 2 | 1 | 0 | 6-3 | 16-3 | 7 | 3.26 |
| *Mar 20 | LOUISVILLE | 9.0 | 5 | 4 | 3 | 5 | 3 | 0 | 0 | 1 | 0 | 0 | 1 | 1 | 0 | 3-4 | 16-4 | 7 | 3.25 |
| Mar 23 | BETHUNE-COOKMAN | 9.0 | 7 | 4 | 4 | 4 | 5 | 0 | 0 | 1 | 0 | 0 | 0 | 0 | 0 | 5-4 | 17-4 | 8 | 3.29 |
| *Mar 25 | CLEMSON | 9.0 | 10 | 8 | 7 | 7 | 8 | 1 | 0 | 2 | 2 | 1 | 0 | 1 | 0 | 9-8 | 18-4 | 8 | 3.45 |
| *Mar 26 | CLEMSON | 11.0 | 11 | 4 | 4 | 4 | 12 | 4 | 0 | 2 | 0 | 0 | 1 | 1 | 0 | 5-4 | 19-4 | 8 | 3.44 |
| *Mar 27 | CLEMSON | 9.0 | 13 | 5 | 5 | 2 | 3 | 2 | Ž | 4 | Ō | Ö | Ó | 2 | Ŏ | 10-5 | 20-4 | 8 | 3.51 |
| *Apr 01 | NORTH CAROLINA | 9.0 | 7 | 4 | 3 | 5 | 5 | 2 | 0 | 0 | 0 | 0 | 0 | 1 | 0 | 10-4 | 21-4 | 8 | 3.49 |
| *Apr 02 | NORTH CAROLINA | 9.0 | 4 | 3 | 3 | 1 | 8 | 2 | 0 | 2 | 0 | 0 | 1 | 0 | 0 | 7-3 | 22-4 | 8 | 3.47 |
| *Apr 03 | NORTH CAROLINA | 9.0 | 11 | 4 | 4 | 4 | 9 | 3 | Ó | 0 | 0 | 0 | 0 | 0 | 0 | 7-4 | 23-4 | 9 | 3.49 |
| Apr 05 | at Florida Gulf Coast | 9.0 | 3 | 0 | 0 | 1 | 8 | 0 | 0 | 0 | 0 | 0 | 1 | 0 | 0 | 4-0 | 24-4 | 9 | 3.37 |
| *Apr 10 | at Notre Dame | 9.0 | 6 | 2 | 2 | 7 | 4 | 1 | Ŏ | 1 | Ŏ | 1 | Ó | Ö | Ŏ | 10-2 | 25-4 | 9 | 3.32 |
| Apr 12 | NOVA SOUTHEASTER | 9.0 | 7 | 3 | 0 | 2 | 3 | 2 | 0 | 0 | 0 | 0 | 0 | 1 | 0 | 8-3 | 26-4 | 9 | 3.21 |
| Apr 13 | UCF | 9.0 | 7 | 4 | 4 | 6 | 12 | 1 | Ó | 0 | 0 | 0 | 1 | 1 | 0 | 8-4 | 27-4 | 10 | 3.23 |
| *Apr 15 | at Duke | 9.0 | 7 | 2 | 1 | 3 | 6 | 1 | 0 | 0 | 0 | 0 | 1 | 3 | 0 | 14-2 | 28-4 | 10 | 3.17 |
| *Apr 16 | at Duke | 8.0 | 16 | 12 | 12 | 4 | 5 | 3 | 2 | 3 | 1 | 0 | 0 | 0 | 0 | 5-12 | 28-5 | 10 | 3.44 |
| *Apr 17 | at Duke | 9.0 | 8 | 0 | 0 | 2 | 4 | 1 | 0 | 0 | 0 | 0 | 0 | 2 | 0 | 9-0 | 29-5 | 10 | 3.34 |
| Apr 20 | FAU | 9.0 | 6 | 4 | 4 | 6 | 4 | 2 | 0 | 1 | 1 | 0 | 2 | 1 | 1 | 3-4 | 29-6 | 10 | 3.36 |
| *Apr 22 | VIRGINIA | 9.0 | 10 | 6 | 6 | 1 | 5 | 1 | 0 | 2 | 0 | 0 | 0 | 0 | 0 | 5-6 | 29-7 | 10 | 3.43 |
| *Apr 23 | VIRGINIA | 9.0 | 5 | 2 | 2 | 6 | 7 | 1 | 0 | 0 | 0 | 0 | 1 | 1 | 0 | 9-2 | 30-7 | 10 | 3.40 |
| *Apr 24 | VIRGINIA | 9.0 | 11 | 7 | 5 | 6 | 4 | 1 | 0 | 1 | 0 | 0 | 0 | 0 | 0 | 3-7 | 30-8 | 10 | 3.44 |
| Apr 29 | FLORIDA A&M | 9.0 | 12 | 3 | 3 | 4 | 7 | 0 | 0 | 1 | 1 | 0 | 0 | 0 | 0 | 13-3 | 31-8 | 11 | 3.43 |
| Apr 30 | FLORIDA A&M | 9.0 | 9 | 2 | 2 | 2 | 7 | 2 | 0 | 0 | 1 | 0 | 1 | 3 | 0 | 11-2 | 32-8 | 11 | 3.39 |
| May 01 | FLORIDA A&M | 9.0 | 13 | 7 | 7 | 3 | 8 | 2 | 0 | 3 | 0 | 0 | 1 | 1 | 0 | 12-7 | 33-8 | 11 | 3.48 |
| May 05 | FAU | 9.0 | 5 | 2 | 2 | 1 | 8 | 0 | 0 | 1 | 0 | 0 | 0 | 0 | 0 | 5-2 | 34-8 | 12 | 3.44 |
| *May 07 | at Georgia Tech | 8.0 | 17 | 12 | 10 | 4 | 8 | 3 | 0 | 0 | 0 | 1 | 1 | 1 | 0 | 1-12 | 34-9 | 12 | 3.60 |
| *May 08 | at Georgia Tech | 9.0 | 9 | 2 | 2 | 1 | 7 | 1 | 0 | 1 | 0 | 0 | 0 | 0 | 0 | 12-2 | 35-9 | 12 | 3.57 |
| *May 09 | at Georgia Tech | 9.0 | 8 | 6 | 6 | 2 | 8 | 2 | 0 | 3 | 1 | 1 | 1 | 1 | 0 | 17-6 | 36-9 | 12 | 3.62 |
| May 10 | BETHUŇE-COOKMAN | 9.0 | 14 | 7 | 2 | 2 | 3 | 0 | 1 | 0 | 1 | 0 | 0 | 1 | 0 | 14-7 | 37-9 | 12 | 3.59 |
| *May 13 | PITTSBURGH | 9.0 | 10 | 6 | 6 | 3 | 8 | 0 | 0 | 1 | 1 | 0 | 0 | 1 | 0 | 7-6 | 38-9 | 13 | 3.64 |
| *May 14 | PITTSBURGH | 11.0 | 15 | 3 | 2 | 3 | 6 | 2 | 0 | 0 | 0 | 0 | 0 | 1 | 1 | 4-3 | 39-9 | 13 | 3.59 |
| *May 15 | PITTSBURGH | 9.0 | 6 | 4 | 3 | 8 | 5 | 1 | 0 | 0 | 1 | 1 | 0 | 1 | 0 | 8-4 | 40-9 | 13 | 3.58 |
| May 17 | FLORIDA GULF COAST | 9.0 | 9 | 3 | 3 | 2 | 9 | 2 | 0 | 0 | 0 | 0 | 0 | 1 | 0 | 8-3 | 41-9 | 14 | 3.56 |
| *May 19 | at Florida State | 9.0 | 6 | 2 | 2 | 5 | 4 | 5 | 0 | 0 | 2 | 0 | 4 | 2 | 0 | 4-2 | 42-9 | 15 | 3.53 |
| *May 21 | at Florida State | 9.0 | 8 | 5 | 3 | 6 | 10 | 1 | 0 | 0 | 0 | 0 | 0 | 0 | 0 | 8-5 | 43-9 | 16 | 3.52 |
| *May 21 | at Florida State | 9.0 | 9 | 3 | 3 | 5 | 5 | 1 | 2 | 1 | 0 | 0 | 2 | 0 | 0 | 2-3 | 43-10 | 16 | 3.51 |
| Totals | | 479.0 | 453 | 213 | 187 | 187 | 362 | 70 | 8 | 43 | 19 | 5 | 32 | 41 | 2 | 376-213 | 43-10 | 16 | 3.51 |
| | | | | | | | | | | | | | | | | | | | |







2016 Miami Hurricanes Baseball Conference statistics for Miami (FL) (as of May 21, 2016) (ACC games only Sorted by Batting avg)



Record: 21-7 Home: 12-3 Away: 9-4 ACC: 21-7

| Player | avg | gp-gs | ab | r | h | 2b | 3b | hr | rbi | tb | slg% | bb | hp | so | gdp | ob% | sf | sh | sb-att | ро | а | е | fld% |
|--------------------|------|-------|-----|-----|-----|----|----|----|-----|-----|------|-----|----|-----|-----|------|----|----|--------|-----|-----|----|-------|
| Zack Collins | .386 | 28-28 | 88 | 26 | 34 | 7 | 0 | 7 | 31 | 62 | .705 | 36 | 0 | 21 | 0 | .547 | 4 | 0 | 0-2 | 175 | 9 | 1 | .995 |
| Brandon Lopez | .339 | 28-28 | 112 | 20 | 38 | 7 | 0 | 0 | 21 | 45 | .402 | 10 | 3 | 13 | 6 | .405 | 1 | 5 | 1-1 | 32 | 64 | 3 | .970 |
| Johnny Ruiz | .327 | 28-28 | 107 | 24 | 35 | 7 | 1 | 2 | 22 | 50 | .467 | 19 | 1 | 27 | 3 | .426 | 2 | 2 | 1-3 | 59 | 72 | 5 | .963 |
| Carl Chester | .316 | 28-28 | 114 | 24 | 36 | 3 | 0 | 1 | 13 | 42 | .368 | 10 | 10 | 17 | 2 | .415 | 1 | 5 | 7-10 | 83 | 2 | 2 | .977 |
| Randy Batista | .300 | 23-19 | 60 | 14 | 18 | 1 | 1 | 1 | 9 | 24 | .400 | 10 | 1 | 20 | 0 | .403 | 1 | 6 | 5-5 | 0 | 1 | 0 | 1.000 |
| Willie Abreu | .295 | 28-28 | 112 | 26 | 33 | 8 | 1 | 9 | 33 | 70 | .625 | 6 | 4 | 26 | 2 | .352 | 0 | 2 | 3-3 | 75 | 2 | 2 | .975 |
| Edgar Michelangeli | .267 | 27-27 | 101 | 15 | 27 | 3 | 1 | 2 | 13 | 38 | .376 | 6 | 1 | 32 | 0 | .309 | 2 | 2 | 0-1 | 20 | 55 | 3 | .962 |
| Christopher Barr | .248 | 26-26 | 105 | 20 | 26 | 4 | 2 | 0 | 12 | 34 | .324 | 10 | 2 | 23 | 3 | .319 | 2 | 6 | 5-5 | 212 | 14 | 2 | .991 |
| Jacob Heyward | .208 | 28-28 | 101 | 22 | 21 | 7 | 0 | 6 | 22 | 46 | .455 | 19 | 6 | 24 | 2 | .362 | 1 | 0 | 1-2 | 52 | 1 | 0 | 1.000 |
| | ı | | | | | | | | | | | | | | | | | | | | | | |
| Ryan Alvarez | .429 | 8-0 | 7 | 1 | 3 | 0 | 0 | 0 | 1 | 3 | .429 | 0 | 1 | 3 | 0 | .500 | 0 | 0 | 0-0 | 0 | 0 | 0 | .000 |
| Barry Buchowski | .400 | 5-0 | 5 | 1 | 2 | 1 | 0 | 0 | 2 | 3 | .600 | 0 | 0 | 2 | 0 | .400 | 0 | 0 | 0-0 | 2 | 0 | 0 | 1.000 |
| Peter Crocitto | .250 | 11-7 | 28 | 6 | 7 | 1 | 0 | 0 | 1 | 8 | .286 | 1 | 1 | 4 | 1 | .300 | 0 | 0 | 0-0 | 18 | 2 | 0 | 1.000 |
| Joe Gomez | .222 | 7-2 | 9 | 3 | 2 | 0 | 1 | 0 | 2 | 4 | .444 | 1 | 0 | 1 | 0 | .300 | 0 | 1 | 0-0 | 19 | 1 | 0 | 1.000 |
| Romy Gonzalez | .167 | 9-3 | 18 | 2 | 3 | 0 | 0 | 1 | 4 | 6 | .333 | 0 | 0 | 4 | 0 | .167 | 0 | 1 | 0-0 | 0 | 2 | 0 | 1.000 |
| Totals | .295 | 28 | 967 | 204 | 285 | 49 | 7 | 29 | 186 | 435 | .450 | 128 | 30 | 217 | 19 | .389 | 14 | 30 | 23-32 | 759 | 273 | 21 | .980 |
| Opponents | .269 | 28 | 970 | 135 | 261 | 47 | 6 | 28 | 127 | 404 | .416 | 113 | 20 | 193 | 19 | .354 | 11 | 14 | 14-21 | 740 | 302 | 47 | .957 |


LOB - Team (227), Opp (234). DPs turned - Team (22), Opp (21). CI - Team (0), Opp (2).

(ACC games only Sorted by Earned run avg)

| Player | era | w-I | app gs | cg | sho | sv | ip | h | r | er | bb | so | 2b | 3b | hr | b/avg | wp | hp | bk s | fa s | sha |
|--------------------|------|------|--------|----|-----|----|-------|-----|-----|-----|-----|-----|----|----|----|-------|----|----|------|------|-----|
| Andrew Cabezas | 3.41 | 2-0 | 13 2 | 0 | 0/0 | 0 | 31.2 | 24 | 12 | 12 | 11 | 35 | 2 | 0 | 1 | .216 | 3 | 5 | 2 | 1 | 2 |
| Danny Garcia | 3.88 | 5-2 | 9 9 | 0 | 0/1 | 0 | 48.2 | 51 | 25 | 21 | 22 | 28 | 9 | 1 | 8 | .271 | 1 | 2 | 1 | 2 | 5 |
| Michael Mediavilla | 4.20 | 6-1 | 10 10 | 0 | 0/0 | 0 | 55.2 | 52 | 27 | 26 | 23 | 43 | 13 | 0 | 6 | .249 | 1 | 4 | 0 | 5 | 2 |
| Thomas Woodrey | 5.62 | 2-3 | 10 7 | 0 | 0/0 | 0 | 41.2 | 56 | 31 | 26 | 20 | 19 | 5 | 0 | 5 | .329 | 1 | 3 | 0 | 1 | 5 |
| | | | | | | | | | | | | | | | | | | | | | |
| Frankie Bartow | 1.52 | 2-0 | 19 0 | 0 | 0/1 | 0 | 23.2 | 23 | 6 | 4 | 5 | 16 | 6 | 1 | 1 | .267 | 0 | 1 | 1 | 2 | 0 |
| Devin Meyer | 3.12 | 1-0 | 5 0 | 0 | 0/0 | 0 | 8.2 | 7 | 3 | 3 | 5 | 6 | 3 | 1 | 1 | .226 | 2 | 0 | 0 | 0 | 0 |
| Bryan Garcia | 3.18 | 2-0 | 14 0 | 0 | 0/1 | 6 | 17.0 | 14 | 9 | 6 | 9 | 27 | 4 | 0 | 1 | .212 | 2 | 0 | 0 | 0 | 0 |
| Ryan Guerra | 4.70 | 1-1 | 6 0 | 0 | 0/0 | 0 | 7.2 | 5 | 4 | 4 | 2 | 5 | 1 | 0 | 2 | .179 | 0 | 1 | 0 | 0 | 0 |
| Daniel Epstein | 6.75 | 0-0 | 3 0 | 0 | 0/0 | 0 | 1.1 | 3 | 1 | 1 | 1 | 0 | 0 | 0 | 0 | .429 | 0 | 0 | 0 | 0 | 0 |
| Keven Pimentel | 8.03 | 0-0 | 8 0 | 0 | 0/0 | 0 | 12.1 | 22 | 12 | 11 | 8 | 10 | 4 | 3 | 3 | .386 | 0 | 3 | 1 | 0 | 0 |
| Isaiah Musa | 9.64 | 0-0 | 6 0 | 0 | 0/0 | 0 | 4.2 | 4 | 5 | 5 | 7 | 4 | 0 | 0 | 0 | .235 | 0 | 1 | 0 | 0 | 0 |
| Totals | 4.23 | 21-7 | 28 28 | 0 | 1/1 | 6 | 253.0 | 261 | 135 | 119 | 113 | 193 | 47 | 6 | 28 | .269 | 10 | 20 | 5 | 11 | 14 |
| Opponents | 6.24 | 7-21 | 28 28 | 0 | 0/0 | 3 | 246.2 | 285 | 204 | 171 | 128 | 217 | 49 | 7 | 29 | .295 | 22 | 30 | 2 | 14 | 30 |

PB - Team (3), Collins, Z. 2, Gomez, J. 1, Opp (5). Pickoffs - Team (8), Mediavilla 3, Garcia, D. 3, Woodrey, T. 1, Cabezas, A. 1, Opp (6).











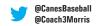
2016 Miami Hurricanes Baseball Game Results for Miami (FL) (as of May 21, 2016) (All games)



| Date | Opponent | | Score | Inns | Overall | ACC | Pitcher of record | Attend | Time |
|----------------|------------------------|---|-------|------|---------|--------|----------------------|--------|------|
| Feb 19, 2016 | RUTGERS | W | 4-1 | 9 | 1-0-0 | 0-0-0 | Woodrey, T. (W 1-0) | 3299 | 2:28 |
| Feb 20, 2016 | RUTGERS | W | 2-0 | 9 | 2-0-0 | 0-0-0 | Mediavilla (W 1-0) | 3047 | 2:23 |
| Feb 21, 2016 | RUTGERS | W | 8-1 | 9 | 3-0-0 | 0-0-0 | Garcia, D. (W 1-0) | 2888 | 2:52 |
| Feb 24, 2016 | ST. THOMAS | W | 7-6 | (10) | 4-0-0 | 0-0-0 | Bartow, F. (W 1-0) | 2470 | 10:1 |
| Feb 26, 2016 | #1 FLORIDA | L | 0-5 | 9 | 4-1-0 | 0-0-0 | Woodrey, T. (L 1-1) | 4147 | 2:25 |
| Feb 27, 2016 | #1 FLORIDA | W | 5-3 | 9 | 5-1-0 | 0-0-0 | Mediavilla (W 2-0) | 4999 | 3:24 |
| Feb 28, 2016 | #1 FLORIDA | L | 3-7 | 9 | 5-2-0 | 0-0-0 | Garcia, D. (L 1-1) | 4784 | 3:03 |
| Mar 02, 2016 | FLORIDA GULF COAST | W | 6-2 | 9 | 6-2-0 | 0-0-0 | Lepore, J. (W 1-0) | 2289 | 2:50 |
| Mar 04, 2016 | MANHATTAN | W | 10-0 | 9 | 7-2-0 | 0-0-0 | Woodrey, T. (W 2-1) | 2608 | 2:32 |
| Mar 05, 2016 | MANHATTAN | W | 14-4 | 9 | 8-2-0 | 0-0-0 | Mediavilla (W 3-0) | 2734 | 3:03 |
| Mar 06, 2016 | MANHATTAN | W | 7-4 | 9 | 9-2-0 | 0-0-0 | Garcia, D. (W 2-1) | 2659 | 2:29 |
| Mar 08, 2016 | MAINE | W | 6-2 | 9 | 10-2-0 | 0-0-0 | Lepore, J. (W 2-0) | 2411 | 2:38 |
| Mar 09, 2016 | STETSON | W | 4-2 | 9 | 11-2-0 | 0-0-0 | Pimentel, K. (W 1-0) | 2393 | 2:37 |
| * Mar 11, 2016 | at Virginia Tech | L | 3-14 | 9 | 11-3-0 | 0-1-0 | Woodrey, T. (L 2-2) | 1053 | 3:03 |
| * Mar 12, 2016 | at Virginia Tech | W | 11-6 | 9 | 12-3-0 | 1-1-0 | Cabezas, A. (W 1-0) | 1457 | 3:21 |
| * Mar 13, 2016 | at Virginia Tech | W | 7-2 | 9 | 13-3-0 | 2-1-0 | Garcia, D. (W 3-1) | 357 | 2:36 |
| Mar 16, 2016 | at UCF | W | 5-2 | 9 | 14-3-0 | 2-1-0 | Lepore, J. (W 3-0) | 2434 | 3:35 |
| * Mar 18, 2016 | #4 LOUISVILLE | W | 8-4 | 9 | 15-3-0 | 3-1-0 | Garcia, B. (W 1-0) | 2905 | 3:19 |
| * Mar 19, 2016 | #4 LOUISVILLE | W | 6-3 | 9 | 16-3-0 | 4-1-0 | Mediavilla (W 4-0) | 3316 | 3:07 |
| * Mar 20, 2016 | #4 LOUISVILLE | L | 3-4 | 9 | 16-4-0 | 4-2-0 | Garcia, D. (L 3-2) | 2503 | 2:47 |
| Mar 23, 2016 | BETHUNE-COOKMAN | W | 5-4 | 9 | 17-4-0 | 4-2-0 | Pimentel, K. (W 2-0) | 2430 | 2:33 |
| * Mar 25, 2016 | #17 CLEMSON | W | 9-8 | 9 | 18-4-0 | 5-2-0 | Garcia, B. (W 2-0) | 2811 | 3:58 |
| * Mar 26, 2016 | #17 CLEMSON | W | 5-4 | (11) | 19-4-0 | 6-2-0 | Bartow, F. (W 2-0) | 3246 | 4:28 |
| * Mar 27, 2016 | #17 CLEMSON | W | 10-5 | 9 | 20-4-0 | 7-2-0 | Garcia, D. (W 4-2) | 2480 | 3:05 |
| * Apr 01, 2016 | #9 NORTH CAROLINA | W | 10-4 | 9 | 21-4-0 | 8-2-0 | Woodrey, T. (W 3-2) | 3243 | 3:28 |
| * Apr 02, 2016 | #9 NORTH CAROLINA | W | 7-3 | 9 | 22-4-0 | 9-2-0 | Mediavilla (W 5-0) | 3441 | 2:47 |
| *Apr 03, 2016 | #9 NORTH CAROLINA | W | 7-4 | 9 | 23-4-0 | 10-2-0 | Cabezas, A. (W 2-0) | 3125 | 3:30 |
| Apr 05, 2016 | at Florida Gulf Coast | W | 4-0 | 9 | 24-4-0 | 10-2-0 | Lepore, J. (W 4-0) | 2254 | 2:46 |
| *Apr 10, 2016 | at Notre Dame | W | 10-2 | 9 | 25-4-0 | 11-2-0 | Mediavilla (W 6-0) | 400 | 3:10 |
| Apr 12, 2016 | NOVA SOUTHEASTERN | W | 8-3 | 9 | 26-4-0 | 11-2-0 | Garcia, D. (W 5-2) | 2395 | 2:47 |
| Apr 13, 2016 | UCF | W | 8-4 | 9 | 27-4-0 | 11-2-0 | Lepore, J. (W 5-0) | 2661 | 3:36 |
| * Apr 15, 2016 | at Duke | W | 14-2 | 9 | 28-4-0 | 12-2-0 | Woodrey, T. (W 4-2) | 673 | 3:46 |
| *Apr 16, 2016 | at Duke | L | 5-12 | 9 | 28-5-0 | 12-3-0 | Mediavilla (L 6-1) | 817 | 2:56 |
| * Apr 17, 2016 | at Duke | W | 9-0 | 9 | 29-5-0 | 13-3-0 | Garcia, D. (W 6-2) | 667 | 2:34 |
| Apr 20, 2016 | #21 FAU | L | 3-4 | 9 | 29-6-0 | 13-3-0 | Cabezas, A. (L 2-1) | 2333 | 3:00 |
| * Apr 22, 2016 | VIRGINIA | L | 5-6 | 9 | 29-7-0 | 13-4-0 | Woodrey, T. (L 4-3) | 3015 | 4:37 |
| * Apr 23, 2016 | VIRGINIA | W | 9-2 | 9 | 30-7-0 | 14-4-0 | Mediavilla (W 7-1) | 4099 | 3:02 |
| * Apr 24, 2016 | VIRGINIA | L | 3-7 | 9 | 30-8-0 | 14-5-0 | Garcia, D. (L 6-3) | 2837 | 3:33 |
| Apr 29, 2016 | FLORIDA A&M | W | 13-3 | 9 | 31-8-0 | 14-5-0 | Woodrey, T. (W 5-3) | 2754 | 2:58 |
| Apr 30, 2016 | FLORIDA A&M | W | 11-2 | 9 | 32-8-0 | 14-5-0 | Mediavilla (W 8-1) | 3420 | 3:05 |
| May 01, 2016 | FLORIDA A&M | W | 12-7 | 9 | 33-8-0 | 14-5-0 | Garcia, D. (W 7-3) | 2931 | 3:14 |
| May 05, 2016 | #19 FAU | W | 5-2 | 9 | 34-8-0 | 14-5-0 | Lepore, J. (W 6-0) | 2546 | 2:47 |
| * May 07, 2016 | at #20 Georgia Tech | L | 1-12 | 9 | 34-9-0 | 14-6-0 | Woodrey, T. (L 5-4) | 2099 | 3:06 |
| * May 08, 2016 | at #20 Georgia Tech | W | 12-2 | 9 | 35-9-0 | 15-6-0 | Mediavilla (W 9-1) | 1519 | 2:55 |
| * May 09, 2016 | at #20 Georgia Tech | W | 17-6 | 9 | 36-9-0 | 16-6-0 | Garcia, D. (W 8-3) | 1516 | 3:04 |
| May 10, 2016 | BETHUNE-COOKMAN | W | 14-7 | 9 | 37-9-0 | 16-6-0 | Lepore, J. (W 7-0) | 2356 | 3:33 |
| * May 13, 2016 | PITTSBURGH | W | 7-6 | 9 | 38-9-0 | 17-6-0 | Bartow, F. (W 3-0) | 2715 | 2:55 |
| * May 14, 2016 | PITTSBURGH | W | 4-3 | (11) | 39-9-0 | 18-6-0 | Guerra, R. (W 1-0) | 2984 | 3:59 |
| * May 15, 2016 | PITTSBURGH | W | 8-4 | 9 | 40-9-0 | 19-6-0 | Garcia, D. (W 9-3) | 3169 | 3:38 |
| May 17, 2016 | FLORIDA GULF COAST | W | 8-3 | 9 | 41-9-0 | 19-6-0 | Lepore, J. (W 8-0) | 2383 | 2:49 |
| * May 19, 2016 | at #12 Florida State | W | 4-2 | 9 | 42-9-0 | 20-6-0 | Meyer, D. (W 1-0) | 4156 | 3:07 |
| * May 21, 2016 | at #12 Florida State-1 | W | 8-5 | 9 | 43-9-0 | 21-6-0 | Mediavilla (W 10-1) | - | 3:24 |
| * May 21, 2016 | at #12 Florida State-2 | L | 2-3 | (10) | 43-10-0 | 21-7-0 | Guerra, R. (L 1-1) | 5024 | 3:05 |

^{*} = Conference game







⁽⁾ extra inning game



2016 Miami Hurricanes Baseball Games Summary for Miami (FL) (as of May 21, 2016) (All games)



| Score by innings Miami (FL) Opponents | 1 35 30 | 2 30 35 | 3 44 22 | 4 54 12 | 5 51 21 | 6 47 18 | 7 38 20 | 8 35 34 | 9 39 20 | EX 3 1 | | otal 376 213 |
|--|---|----------------------|-----------------------------|----------------------|----------------------|--------------------------------|----------------------|------------------------|---------------------------------|--|------------------|--|
| C Non-C Hoi Aw N E Nig vs L | Record when Overall Conference Non-Conference Home games Away games Neutral site Day games Night games vs Left starter vs Right starter 1-Run games | | | | | | | After | t - 7 le t - 8 le t | eadin railin tie eadin railin tie eadin railin tie | gd ggd ggd | 38-0 3-7 2-3 40-0 1-8 2-2 40-0 1-9 2-1 |
| | 27-6 6-4 4-0 19-4 3-1 4-1 | ↓) ↓ | | Opp | | dit 0 1 . 2+ nt 0 | hon hom | ne ru e run | n s | 23-3 13-6 7-1 24-2 | | |
| | Shutouts Scoring 0-2 runs 3-5 runs 6-9 runs 10+ runs | | | | | | | 1 Mad | hon 2 de 0 1 | ne ru + HR error . erro | n s s r | 11-5 8-3 27-3 8-5 |
| | t 0-2 run . 3-5 run . 6-9 run 10+ run | S S | 18-0 18-4 7-3 0-3 | } } | | (| | . mad | de 0 1 | . errc | s r | 2-6 16-1 25-3 |
| S | 1st innin ored in 1s cores firs cores firs | st st | 19-3 8-7 29-1 14-9 | | | C | O Out-l | ut-hit hit by Hi | opp | oner oner e tie | ıt | 33-0 7-10 3-0 |
| Record when team Runs 0 1 W-L 0-1 0-1 | scores: 2 1-1 | 3 0-5 | 4 5-0 | | 5 5-2 | 6 3- | | 7 6-0 | | 3 -0 | 9 3-0 | 10+ 13-0 |
| Record when opporations 0 1 W-L 4-0 2-0 | 2 | 3 | 4 9-2 | 2 | 5 2-1 | 6 4- | 1 | 7 2-2 | 1 | 3 -0 | 9 0-0 | 10+ 0-3 |
| Record when leadi Inn. 1 2 W-L 17-1 21-1 | Record when leading after: Inn. 1 2 3 4 W-L 17-1 21-1 24-1 30- | | | | | | | 8 40-0 | | | | |
| Record when traili Inn. 1 2 W-L 7-5 11-8 | 3 | 4 | 5 4-8 | 8 | 6 3-7 | 7 1-8 | | 8 1-9 | | | | |
| Record when tied a Inn. 1 2 W-L 19-4 11-1 | after: 3 10-1 | 4 8-3 | 5 4-2 | 2 | 6 2-3 | 7 2-: | | 8 2-1 | | | | |











2016 Miami Hurricanes Baseball Miscellaneous Stats for Miami (FL) (as of May 22, 2016) (All games)



| Multiple Hit Games | 2 | 3 | 4 | 5+ | Total |
|---------------------------|-----|----|---|----|-------|
| Carl Chester | 16 | 7 | - | - | 23 |
| Brandon Lopez | 16 | 7 | - | - | 23 |
| Zack Collins | 17 | 4 | - | - | 21 |
| Johnny Ruiz | 12 | 7 | 1 | - | 20 |
| Willie Abreu | 14 | 2 | 1 | - | 17 |
| Christopher Barr | 13 | 2 | - | - | 15 |
| Edgar Michelangeli | 8 | 5 | 1 | - | 14 |
| Jacob Heyward | 6 | 2 | - | - | 8 |
| Randy Batista | 4 | 1 | 2 | - | 7 |
| Romy Gonzalez | - | 1 | - | - | 1 |
| Peter Crocitto | 1 | - | - | - | 1 |
| Joe Gomez | 1 | - | - | - | 1 |
| TEAM | 108 | 38 | 5 | 0 | 151 |

| Multiple RBI Games | 2 | 3 | 4 | 5+ | Total |
|--------------------|----|----|---|----|-------|
| Zack Collins | 5 | 5 | 2 | 1 | 13 |
| Johnny Ruiz | 6 | 4 | 2 | - | 12 |
| Willie Abreu | 7 | 2 | 1 | 2 | 12 |
| Brandon Lopez | 7 | 2 | 1 | - | 10 |
| Jacob Heyward | 5 | 1 | - | 1 | 7 |
| Randy Batista | 2 | 3 | 1 | - | 6 |
| Christopher Barr | 5 | 1 | - | - | 6 |
| Carl Chester | 4 | 1 | - | - | 5 |
| Edgar Michelangeli | 4 | 1 | - | - | 5 |
| Romy Gonzalez | 4 | - | - | - | 4 |
| Barry Buchowski | 1 | - | - | - | 1 |
| TEAM | 50 | 20 | 7 | 4 | 81 |

| Hitting Streaks | Longest | Current |
|--------------------|---------|---------|
| Brandon Lopez | 14 | _ |
| Johnny Ruiz | 10 | - |
| Christopher Barr | 9 | - |
| Carl Chester | 7 | - |
| Jacob Heyward | 6 | 1 |
| Edgar Michelangeli | 5 | 2 |
| Joe Gomez | 5 | - |
| Willie Abreu | 4 | 3 |
| Randy Batista | 4 | 4 |
| Zack Collins | 4 | 2 |
| Romy Gonzalez | 4 | - |
| Peter Crocitto | 3 | - |
| Barry Buchowski | 2 | - |
| Ryan Alvarez | 2 | 2 |

| Reached Base Streaks | Longest | Current |
|-----------------------------|---------|---------|
| Brandon Lopez | 36 | - |
| Zack Collins | 33 | 12 |
| Carl Chester | 16 | 16 |
| Johnny Ruiz | 16 | 3 |
| Jacob Heyward | 13 | 1 |
| Willie Abreu | 11 | 3 |
| Christopher Barr | 9 | - |
| Randy Batista | 9 | 9 |
| Joe Gomez | 8 | - |
| Edgar Michelangeli | 7 | 2 |
| Romy Gonzalez | 4 | - |
| Peter Crocitto | 3 | - |
| Ryan Alvarez | 3 | 2 |
| Barry Buchowski | 2 | - |







2015 Miami Hurricanes Baseball Overall Statistics for Miami (FL) (as of May 22, 2016) (2015 ACC Championship Sorted by Batting avg)



Record: 2-1 Home: 0-0 Away: 0-0 Neutral: 2-1 ACC: 0-0

| Player | avg | gp-gs | ab | r | h | 2b | 3b | hr | rbi | tb | slg% | bb | hp | so | gdp | ob% | sf | sh | sb-att | ро | а | e fld% |
|--------------------|------|-------|-----|----|----|----|----|----|-----|----|------|----|----|----|-----|------|----|----|--------|----|----|---------|
| Christopher Barr | .364 | 3-3 | 11 | 3 | 4 | 0 | 0 | 1 | 3 | 7 | .636 | 1 | 0 | 2 | 1 | .385 | 1 | 2 | 0-0 | 29 | 1 | 0 1.000 |
| Zack Collins | .333 | 3-3 | 9 | 3 | 3 | 0 | 0 | 1 | 5 | 6 | .667 | 4 | 0 | 5 | 0 | .467 | 2 | 0 | 0-0 | 14 | 3 | 0 1.000 |
| David Thompson | .300 | 3-3 | 10 | 1 | 3 | 1 | 0 | 0 | 2 | 4 | .400 | 3 | 2 | 0 | 0 | .533 | 0 | 0 | 0-0 | 3 | 9 | 1 .923 |
| Willie Abreu | .250 | 3-3 | 12 | 1 | 3 | 0 | 0 | 0 | 0 | 3 | .250 | 1 | 0 | 2 | 0 | .308 | 0 | 0 | 0-0 | 8 | 0 | 0 1.000 |
| Ricky Eusebio | .250 | 3-3 | 8 | 5 | 2 | 0 | 0 | 0 | 2 | 2 | .250 | 6 | 0 | 1 | 0 | .533 | 1 | 0 | 2-2 | 8 | 0 | 0 1.000 |
| Jacob Heyward | .200 | 3-3 | 10 | 2 | 2 | 0 | 0 | 0 | 0 | 2 | .200 | 1 | 1 | 5 | 0 | .333 | 0 | 1 | 0-0 | 3 | 0 | 0 1.000 |
| George Iskenderian | .167 | 3-3 | 12 | 2 | 2 | 0 | 0 | 0 | 3 | 2 | .167 | 2 | 0 | 3 | 0 | .286 | 0 | 1 | 1-2 | 8 | 3 | 2 .846 |
| Garrett Kennedy | .154 | 3-3 | 13 | 1 | 2 | 0 | 0 | 1 | 3 | 5 | .385 | 1 | 0 | 5 | 0 | .214 | 0 | 1 | 0-0 | 12 | 4 | 0 1.000 |
| Brandon Lopez | .154 | 3-3 | 13 | 1 | 2 | 0 | 0 | 0 | 1 | 2 | .154 | 2 | 0 | 4 | 0 | .267 | 0 | 0 | 1-2 | 0 | 10 | 1 .909 |
| | | | | | | | | | | | | | | | | | | | | | | |
| Carl Chester | .000 | 3-0 | 1 | 0 | 0 | 0 | 0 | 0 | 0 | 0 | .000 | 0 | 0 | 1 | 0 | .000 | 0 | 0 | 0-0 | 0 | 0 | 2 .000 |
| Johnny Ruiz | .000 | 1-0 | 0 | 0 | 0 | 0 | 0 | 0 | 0 | 0 | .000 | 0 | 0 | 0 | 0 | .000 | 0 | 0 | 0-0 | 1 | 1 | 0 1.000 |
| Totals | .232 | 3 | 99 | 19 | 23 | 1 | 0 | 3 | 19 | 33 | .333 | 21 | 3 | 28 | 1 | .370 | 4 | 5 | 4-6 | 87 | 37 | 6 .954 |
| Opponents | .221 | 3 | 104 | 15 | 23 | 5 | 0 | 2 | 13 | 34 | .327 | 16 | 2 | 27 | 2 | .333 | 1 | 5 | 4-6 | 85 | 27 | 5 .957 |

LOB - Team (28), Opp (26). DPs turned - Team (2), Opp (1).

(2015 ACC Championship Sorted by Earned run avg)

| Player | era | w-l | app gs | cg | sho | sv | ip | h | r | er | bb | so | 2b | 3b | hr l | b/avg | wp | hp | bk s | sfa s | <u>sha</u> |
|--------------------|------|-----|--------|----|-----|----|------|----|----|----|----|----|----|----|------|-------|----|----|------|-------|------------|
| Cooper Hammond | 0.00 | 1-0 | 3 0 | 0 | 0/0 | 0 | 4.0 | 2 | 0 | 0 | 0 | 2 | 0 | 0 | 0 | .143 | 0 | 0 | 0 | 0 | 0 |
| Danny Garcia | 3.00 | 0-0 | 1 0 | 0 | 0/0 | 0 | 3.0 | 3 | 1 | 1 | 2 | 3 | 0 | 0 | 0 | .250 | 0 | 0 | 0 | 0 | 0 |
| Thomas Woodrey | 3.18 | 0-0 | 1 1 | 0 | 0/0 | 0 | 5.2 | 3 | 3 | 2 | 2 | 2 | 1 | 0 | 1 | .150 | 0 | 0 | 0 | 0 | 1 |
| Andrew Suarez | 4.50 | 0-0 | 1 1 | 0 | 0/0 | 0 | 6.0 | 5 | 3 | 3 | 2 | 8 | 0 | 0 | 1 | .217 | 0 | 1 | 0 | 0 | 1 |
| Bryan Garcia | 5.40 | 1-0 | 3 0 | 0 | 0/0 | 0 | 3.1 | 4 | 2 | 2 | 4 | 4 | 1 | 0 | 0 | .333 | 0 | 0 | 0 | 0 | 1 |
| Michael Mediavilla | 7.36 | 0-1 | 3 0 | 0 | 0/0 | 0 | 3.2 | 4 | 4 | 3 | 3 | 6 | 2 | 0 | 0 | .286 | 0 | 1 | 0 | 0 | 0 |
| | | | | | | | | | | | | | | | | | | | | | |
| Derik Beauprez | 0.00 | 0-0 | 1 0 | 0 | 0/0 | 0 | 1.2 | 1 | 0 | 0 | 0 | 1 | 1 | 0 | 0 | .200 | 0 | 0 | 0 | 0 | 1 |
| Enrique Sosa | 5.40 | 0-0 | 1 1 | 0 | 0/0 | 0 | 1.2 | 1 | 2 | 1 | 3 | 1 | 0 | 0 | 0 | .250 | 0 | 0 | 0 | 1 | _1 |
| Totals | 3.72 | 2-1 | 3 3 | 0 | 0/0 | 0 | 29.0 | 23 | 15 | 12 | 16 | 27 | 5 | 0 | 2 | .221 | 0 | 2 | 0 | 1 | 5 |
| Opponents | 4.76 | 1-2 | 3 3 | 0 | 0/0 | 0 | 28.1 | 23 | 19 | 15 | 21 | 28 | 1 | 0 | 3 | .232 | 5 | 3 | 0 | 4 | 5 |

PB - Team (0), Opp (1). Pickoffs - Team (2), Kennedy, G. 1, Mediavilla 1.











2015 Miami Hurricanes Baseball #24 Virginia vs #6 Miami (FL)



May 20, 2015 at Durham, N.C. (Durham Bulls Ath Pk)

Virginia 5 (34-20)

Matt Doughty p

Totals

ab r h rbi bb so ро Adam Haseley cf Daniel Pinero ss Matt Thaiss 1b Kenny Towns 3b Pavin Smith If 3 1 1 Robbie Coman c 2 0 1 Joe McCarthy rf Jack Gerstenmaier dh Ernie Clement 2b 0 0 1 0 Connor Jones p 0 0 Kevin Doherty p 0 0 0 0 0 0 0 0 Alec Bettinger p

0 0 0 0 0 0

33 5 7

Miami (FL) 9 (43-13)

| Player | ab | r | h | rbi | bb | so | ро | а | lob |
|-----------------------|----|---|---|-----|----|----|----|----|-----|
| Ricky Eusebio cf | 2 | 1 | 0 | 1 | 1 | 0 | 4 | 0 | 0 |
| Christopher Barr 1b | 4 | 1 | 1 | 1 | 0 | 0 | 10 | 0 | 0 |
| George Iskenderian 2b | 4 | 2 | 1 | 1 | 0 | 1 | 2 | 2 | 0 |
| Johnny Ruiz 2b | 0 | 0 | 0 | 0 | 0 | 0 | 1 | 1 | 0 |
| Zack Collins dh | 3 | 1 | 1 | 1 | 1 | 2 | 0 | 0 | 0 |
| David Thompson 3b | 4 | 1 | 1 | 2 | 0 | 0 | 0 | 2 | 1 |
| Garrett Kennedy c | 4 | 1 | 1 | 3 | 0 | 2 | 4 | 1 | 0 |
| Willie Abreu rf | 3 | 1 | 1 | 0 | 1 | 0 | 5 | 0 | 0 |
| Carl Chester If | 0 | 0 | 0 | 0 | 0 | 0 | 0 | 0 | 0 |
| Brandon Lopez ss | 4 | 0 | 0 | 0 | 0 | 1 | 0 | 3 | 0 |
| Jacob Heyward lf/rf | 3 | 1 | 1 | 0 | 0 | 1 | 1 | 0 | 1 |
| Thomas Woodrey p | 0 | 0 | 0 | 0 | 0 | 0 | 0 | 0 | 0 |
| Cooper Hammond p | 0 | 0 | 0 | 0 | 0 | 0 | 0 | 1 | 0 |
| Michael Mediavilla p | 0 | 0 | 0 | 0 | 0 | 0 | 0 | 0 | 0 |
| Bryan Garcia p | 0 | 0 | 0 | 0 | 0 | 0 | 0 | 1 | 0 |
| Totals | 31 | 9 | 7 | 9 | 3 | 7 | 27 | 11 | 2 |

| Score by Innings | 1 | 2 | 3 | 4 | 5 | 6 | 7 | 8 | 9 | R | Н | E |
|------------------|---|---|---|---|---|---|---|---|---|---|---|---|
| Virginia | 0 | 0 | 0 | 0 | 0 | 3 | 0 | 2 | 0 | 5 | 7 | 3 |
| Miami (FL) | 1 | 0 | 0 | 0 | 1 | 0 | 0 | 7 | Χ | 9 | 7 | 2 |

E - Pinero, D.(18); Clement, E.(4); Jones, C.(2); Iskenderian 2(18). DP - UM 2. LOB - VA 6; UM 2. 2B - Towns, K.(17); McCarthy, J.(2). HR - Towns, K.(5); Kennedy, G.(7). HBP - Coman, R.. SH - Coman, R.(7). SF - Eusebio, R.(2). SB - Coman, R.(2). CS - Lopez, B.(1).

| Virginia | ip | h | r | er | bb | so | ab | bf | n | <u>)</u> | Miami (FL) | ip | h | r | er | bb | so | ab | bf | np |
|----------------|-----|---|---|----|----|----|----|----|----|----------|--------------------|-----|---|---|----|----|----|----|----|----|
| Connor Jones | 7.1 | 4 | 4 | 2 | 2 | 7 | 25 | 28 | 11 | Ĺ | Thomas Woodrey | 5.2 | 3 | 3 | 2 | 2 | 2 | 20 | 23 | 75 |
| Kevin Doherty | 0.0 | 1 | 1 | 1 | 0 | 0 | 1 | 1 | | 3 | Cooper Hammond | 1.2 | 1 | 0 | 0 | 0 | 0 | 6 | 6 | 25 |
| Alec Bettinger | 0.1 | 2 | 4 | 3 | 1 | 0 | 4 | 5 | 1 | 5 | Michael Mediavilla | 0.1 | 2 | 2 | 2 | 1 | 1 | 3 | 5 | 22 |
| Matt Doughty | 0.1 | 0 | 0 | 0 | 0 | 0 | 1 | 1 | | ļ | Bryan Garcia | 1.1 | 1 | 0 | 0 | 0 | 1 | 4 | 4 | 21 |

Win - Garcia, B. (5-2). Loss - Bettinger, A (4-4). Save - None.

HBP - by Mediavilla (Coman, R.). Pitches/strikes: Jones, C. 111/70; Doherty, K. 3/1; Bettinger, A 15/9; Doughty, M.

4/2; Woodrey, T. 75/45; Hammond, C. 25/16; Mediavilla 22/12; Garcia, B. 21/14.

Umpires - HP: Frank Sylvester 1B: Randy Watkins 2B: Barry Chambers 3B: Danny Everett

Start: 3:09 PM Time: 3:17 Attendance: 2774

Weather: Sunny, 84 degrees

Doherty, K. faced 1 batter in the 8th.









2015 Miami Hurricanes Baseball #6 Miami (FL) vs NC State



May 22, 2015 at Durham, N.C. (Durham Bulls Ath Pk)

Miami (FL) 4 (43-14)

NC State 5 (33-20)

| Player | ab | r | h | rbi | bb | so | ро | а | lob |
|-----------------------|----|---|---|-----|----|----|----|----|-----|
| Ricky Eusebio cf | 3 | 3 | 1 | 1 | 3 | 1 | 0 | 0 | 0 |
| Christopher Barr 1b | 3 | 0 | 1 | 0 | 1 | 1 | 13 | 0 | 0 |
| George Iskenderian 2b | 5 | 0 | 1 | 2 | 1 | 2 | 3 | 0 | 0 |
| Zack Collins c | 4 | 0 | 0 | 1 | 1 | 3 | 14 | 3 | 2 |
| David Thompson 3b | 3 | 0 | 1 | 0 | 2 | 0 | 0 | 3 | 0 |
| Garrett Kennedy dh | 5 | 0 | 0 | 0 | 1 | 2 | 0 | 0 | 2 |
| Willie Abreu rf | 5 | 0 | 1 | 0 | 0 | 1 | 2 | 0 | 6 |
| Carl Chester If | 1 | 0 | 0 | 0 | 0 | 1 | 0 | 0 | 0 |
| Brandon Lopez ss | 4 | 1 | 1 | 0 | 2 | 3 | 0 | 5 | 0 |
| Jacob Heyward lf/rf | 5 | 0 | 0 | 0 | 0 | 3 | 1 | 0 | 4 |
| Andrew Suarez p | 0 | 0 | 0 | 0 | 0 | 0 | 0 | 1 | 0 |
| Cooper Hammond p | 0 | 0 | 0 | 0 | 0 | 0 | 0 | 0 | 0 |
| Bryan Garcia p | 0 | 0 | 0 | 0 | 0 | 0 | 0 | 1 | 0 |
| Michael Mediavilla p | 0 | 0 | 0 | 0 | 0 | 0 | 0 | 0 | 0 |
| Totals | 38 | 4 | 6 | 4 | 11 | 17 | 33 | 13 | 14 |

| Player | ab | r | h | rbi | bb | so | ро | а | lob |
|------------------------|----|---|---|-----|----|----|----|---|-----|
| Logan Ratledge ss | 6 | 0 | 2 | 2 | 0 | 0 | 2 | 1 | 0 |
| Andrew Knizner c | 6 | 0 | 2 | 1 | 0 | 0 | 16 | 2 | 0 |
| Preston Palmeiro 1b | 5 | 1 | 1 | 0 | 1 | 2 | 11 | 0 | 1 |
| Joe Dunand 3b | 5 | 0 | 1 | 0 | 0 | 2 | 1 | 3 | 4 |
| Ryne Willard 2b | 4 | 1 | 1 | 1 | 1 | 2 | 1 | 2 | 0 |
| Bubby Riley rf | 3 | 0 | 0 | 0 | 1 | 3 | 1 | 0 | 0 |
| Chance Shepard dh | 4 | 1 | 1 | 0 | 1 | 1 | 0 | 0 | 1 |
| Jake Fincher cf | 2 | 1 | 0 | 0 | 0 | 1 | 2 | 0 | 1 |
| Brock Deatherage ph/cf | 2 | 0 | 0 | 0 | 0 | 2 | 0 | 0 | 1 |
| Josh McLain If | 2 | 0 | 0 | 0 | 0 | 0 | 2 | 0 | 2 |
| Shane Shepard ph | 0 | 0 | 0 | 0 | 1 | 0 | 0 | 0 | 0 |
| Jake Armstrong pr/lf | 1 | 1 | 0 | 0 | 0 | 1 | 0 | 0 | 0 |
| Cory Wilder p | 0 | 0 | 0 | 0 | 0 | 0 | 0 | 0 | 0 |
| Will Gilbert p | 0 | 0 | 0 | 0 | 0 | 0 | 0 | 1 | 0 |
| Jon Olczak p | 0 | 0 | 0 | 0 | 0 | 0 | 0 | 0 | 0 |
| Travis Orwig p | 0 | 0 | 0 | 0 | 0 | 0 | 0 | 0 | 0 |
| Tommy DeJuneas p | 0 | 0 | 0 | 0 | 0 | 0 | 0 | 0 | 0 |
| Totals | 40 | 5 | 8 | 4 | 5 | 14 | 36 | 9 | 10 |

| Score by Innings | 1 | 2 | 3 | 4 | 5 | 6 | 7 | 8 | 9 | 10 | 11 | 12 | R | <u>H</u> | <u> </u> |
|------------------|---|---|---|---|---|---|---|---|---|----|----|----|---|----------|----------|
| Miami (FL) | 1 | 0 | 1 | 2 | 0 | 0 | 0 | 0 | 0 | 0 | 0 | 0 | 4 | 6 | 2 |
| NC State | 0 | 0 | 2 | 0 | 0 | 1 | 0 | 0 | 1 | 0 | 0 | 1 | 5 | 8 | 1 |

E - Chester, C.(4); Lopez, B.(9); Willard(10). LOB - UM 14; ST 10. 2B - Thompson, D.(16); Palmeiro(12). HR - Willard(4). HBP - Thompson, D.; Fincher. SH - Barr, C. 2(15); Heyward, J.(1); Riley(1); McLain(3). SF - Collins, Z.(2). SB - Eusebio, R.(17); Iskenderian(23); Lopez, B.(1); Shepard, C.(1). CS - Iskenderian(2).

| Miami (FL) | ip | h | r | er | bb | so | ab | bf | np | <u> </u> | NC State | ip | h | r | er | bb | so | ab | bf | np |
|--------------------|-----|---|---|----|----|----|----|----|----|----------|----------------|-----|---|---|----|----|----|----|----|----|
| Andrew Suarez | 6.0 | 5 | 3 | 3 | 2 | 8 | 23 | 27 | 96 | • | Cory Wilder | 2.0 | 1 | 2 | 2 | 4 | 3 | 6 | 11 | 47 |
| Cooper Hammond | 2.0 | 1 | 0 | 0 | 0 | 2 | 7 | 7 | 17 | , | Will Gilbert | 3.1 | 4 | 2 | 2 | 4 | 2 | 11 | 18 | 79 |
| Bryan Garcia | 2.0 | 1 | 1 | 1 | 3 | 3 | 6 | 10 | 39 |) | Jon Olczak | 3.1 | 0 | 0 | 0 | 1 | 6 | 10 | 12 | 45 |
| Michael Mediavilla | 1.0 | 1 | 1 | 0 | 0 | 1 | 4 | 4 | ç |) | Travis Orwig | 0.1 | 0 | 0 | 0 | 1 | 0 | 1 | 2 | 11 |
| | | | | | | | | | | | Tommy DeJuneas | 3.0 | 1 | 0 | 0 | 1 | 6 | 10 | 11 | 49 |

 $\label{eq:win-DeJuneas} \mbox{ (3-3). Loss - Mediavilla (3-2). Save - None.}$

WP - Gilbert(4); Olczak(9); DeJuneas(5). HBP - by Suarez, A. (Fincher); by Olczak (Thompson, D.). Pitches/strikes: Suarez, A. 96/63; Hammond, C. 17/12; Garcia, B. 39/20; Mediavilla 9/8; Wilder 47/20; Gilbert 79/46; Olczak 45/29; Orwig 11/5; DeJuneas 49/32.

Umpires - HP: Troy Fullwood 1B: A.J. Lostaglio 2B: Scott Kennedy 3B: Frank Sylvester

Start: 7:17 PM Time: 3:51 Attendance: 6806

Weather: Sunny, 72 degrees Wilder faced 2 batters in the 3rd.











2015 Miami Hurricanes Baseball #20 Notre Dame vs #6 Miami (FL)



May 23, 2015 at Durham, N.C. (Durham Bulls Ath Pk)

Notre Dame 5 (36-20)

Miami (FL) 6 (44-14)

| Player | ab | r | h | rbi | bb | so | ро | а | lob |
|------------------------|----|---|---|-----|----|----|----|---|-----|
| Cavan Biggio 2b | 4 | 0 | 1 | 0 | 1 | 1 | 3 | 2 | 1 |
| Kyle Fiala 3b | 1 | 1 | 0 | 0 | 3 | 0 | 0 | 2 | 0 |
| Conor Biggio pr | 0 | 1 | 0 | 0 | 0 | 0 | 0 | 0 | 0 |
| Phil Mosey 3b | 0 | 0 | 0 | 0 | 0 | 0 | 0 | 0 | 0 |
| Ryan Bull If | 5 | 0 | 1 | 1 | 0 | 1 | 3 | 0 | 0 |
| Torii Hunter Jr. pr/lf | 0 | 1 | 0 | 0 | 0 | 0 | 0 | 0 | 0 |
| Ryan Lidge c | 4 | 0 | 0 | 0 | 1 | 2 | 5 | 0 | 2 |
| Robert Youngdahl rf | 4 | 1 | 2 | 2 | 1 | 1 | 2 | 0 | 0 |
| Lane Richards ss | 5 | 1 | 3 | 0 | 0 | 0 | 2 | 3 | 4 |
| Zak Kutsulis 1b | 2 | 0 | 0 | 0 | 1 | 1 | 6 | 0 | 0 |
| Jake Shepski dh | 3 | 0 | 1 | 1 | 0 | 1 | 0 | 0 | 1 |
| Mac Hudgins cf | 2 | 0 | 0 | 0 | 1 | 2 | 4 | 0 | 2 |
| James Nevant ph | 1 | 0 | 0 | 0 | 0 | 0 | 0 | 0 | 0 |
| Kyle Richardson cf | 0 | 0 | 0 | 0 | 0 | 0 | 0 | 0 | 0 |
| Sean Guenther p | 0 | 0 | 0 | 0 | 0 | 0 | 0 | 1 | 0 |
| Evy Ruibal p | 0 | 0 | 0 | 0 | 0 | 0 | 0 | 0 | 0 |
| Connor Hale p | 0 | 0 | 0 | 0 | 0 | 0 | 0 | 1 | 0 |
| Brad Bass p | 0 | 0 | 0 | 0 | 0 | 0 | 0 | 0 | 0 |
| Scott Tully p | 0 | 0 | 0 | 0 | 0 | 0 | 0 | 0 | 0 |
| Totals | 31 | 5 | 8 | 4 | 8 | 9 | 25 | 9 | 10 |

| Player | ab | r | h | rbi | bb | so | ро | а | lob |
|-----------------------|----|---|----|-----|----|----|----|----|-----|
| Ricky Eusebio cf | 3 | 1 | 1 | 0 | 2 | 0 | 4 | 0 | 2 |
| Christopher Barr 1b | 4 | 2 | 2 | 2 | 0 | 1 | 6 | 1 | 2 |
| George Iskenderian 2b | 3 | 0 | 0 | 0 | 1 | 0 | 3 | 1 | 0 |
| Zack Collins dh | 2 | 2 | 2 | 3 | 2 | 0 | 0 | 0 | 0 |
| David Thompson 3b | 3 | 0 | 1 | 0 | 1 | 0 | 3 | 4 | 0 |
| Garrett Kennedy c | 4 | 0 | 1 | 0 | 0 | 1 | 8 | 3 | 3 |
| Brandon Lopez ss | 5 | 0 | 1 | 1 | 0 | 0 | 0 | 2 | 0 |
| Willie Abreu rf | 4 | 0 | 1 | 0 | 0 | 1 | 1 | 0 | 2 |
| Carl Chester If | 0 | 0 | 0 | 0 | 0 | 0 | 0 | 0 | 0 |
| Jacob Heyward If/rf | 2 | 1 | 1 | 0 | 1 | 1 | 1 | 0 | 0 |
| Enrique Sosa p | 0 | 0 | 0 | 0 | 0 | 0 | 0 | 0 | 0 |
| Danny Garcia p | 0 | 0 | 0 | 0 | 0 | 0 | 0 | 0 | 0 |
| Derik Beauprez p | 0 | 0 | 0 | 0 | 0 | 0 | 0 | 1 | 0 |
| Michael Mediavilla p | 0 | 0 | 0 | 0 | 0 | 0 | 1 | 1 | 0 |
| Bryan Garcia p | 0 | 0 | 0 | 0 | 0 | 0 | 0 | 0 | 0 |
| Cooper Hammond p | 0 | 0 | 0 | 0 | 0 | 0 | 0 | 0 | 0 |
| Totals | 30 | 6 | 10 | 6 | 7 | 4 | 27 | 13 | 12 |

| Score by Innings | 1 | 2 | 3 | 4 | 5 | 6 | 7 | 8 | 9 | R | Н | <u>E</u> |
|------------------|---|---|---|---|---|---|---|---|---|---|----|----------|
| Notre Dame | 0 | 2 | 0 | 0 | 1 | 0 | 0 | 0 | 2 | 5 | 8 | 1 |
| Miami (FL) | 0 | 0 | 2 | 0 | 1 | 0 | 1 | 0 | 2 | 6 | 10 | 2 |

Note: 1 out, 3 runners LOB when the game ended.

E - Ca Biggio(5); Thompson, D.(12); Chester, C.(5). DP - ND 1. LOB - ND 10; UM 12. 2B - Ca Biggio(12); R Bull(6). HR - Barr, C.(1); Collins, Z.(15). HBP - Thompson, D.; Heyward, J.. SH - K Fiala(5); Z Kutsulis(6); Iskenderian(3); Kennedy, G.(3). SF - J Shepski(2); Barr, C.(2); Collins, Z.(3). SB - R Youngdahl(7); J Shepski(1); Eusebio, R.(18). CS - L Richards(2); Z Kutsulis(4).

| Notre Dame | ip | h | r | er | bb | so | ab | bf | np | Miami (FL) | ip | h | r | er | bb | so | ab | bf | np |
|---------------|-----|---|---|----|----|----|----|----|----|--------------------|-----|---|---|----|----|----|----|----|----|
| Sean Guenther | 3.0 | 2 | 2 | 1 | 5 | 1 | 7 | 15 | 59 | Enrique Sosa | 1.2 | 1 | 2 | 1 | 3 | 1 | 4 | 9 | 33 |
| Evy Ruibal | 2.0 | 1 | 1 | 1 | 1 | 1 | 7 | 9 | 35 | Danny Garcia | 3.0 | 3 | 1 | 1 | 2 | 3 | 12 | 14 | 52 |
| Connor Hale | 1.2 | 3 | 1 | 1 | 0 | 1 | 7 | 8 | 33 | Derik Beauprez | 1.2 | 1 | 0 | 0 | 0 | 1 | 5 | 6 | 21 |
| Brad Bass | 1.2 | 2 | 2 | 2 | 1 | 1 | 7 | 9 | 41 | Michael Mediavilla | 2.1 | 1 | 1 | 1 | 2 | 4 | 7 | 9 | 37 |
| Scott Tully | 0.0 | 2 | 0 | 0 | 0 | 0 | 2 | 2 | 8 | Bryan Garcia | 0.0 | 2 | 1 | 1 | 1 | 0 | 2 | 3 | 12 |
| | | | | | | | | | | Cooper Hammond | 0.1 | Ω | Ω | Ω | Ω | Ω | 1 | 1 | 5 |

Win - Hammond, C. (5-1). Loss - B Bass (3-1). Save - None.

WP - C Hale 2(2). HBP - by E Ruibal (Heyward, J.); by B Bass (Thompson, D.). PB - R Lidge(7). Pitches/strikes: S Guenther 59/27; E Ruibal 35/19; C Hale 33/21; B Bass 41/24; S Tully 8/4; Sosa, E. 33/14; Garcia, D. 52/34; Beauprez, D. 21/12; Mediavilla 37/23; Garcia, B. 12/5; Hammond, C. 5/4.

Umpires - HP: Danny Everett 1B: Frank Sylvester 2B: A.J. Lostaglio 3B: Scott Kennedy

Start: 3:09 PM Time: 3:35 Attendance: 4249

Weather: Sunny, 74 degrees

Garcia R faced 3 hatters in the 9th





