

Assoc. AD for Communications: Chris Freet (c.freet@miami.edu); LaTonya Sadler (l.sadler@miami.edu); Scott Zavitz (szavitz@miami.edu) Athletic Communications, University of Miami, 5821 San Amaro Drive, Coral Gables, FL 33146 (305) 284-3244, (305) 284-2807 FAX

	<b>MIAMI HURRICANES (5</b>	-4)	
Date	Opponent (TV)	Time/Result	
Sept. 5	at Maryland* (ESPN/ESPN3D)	L, 32-24	
Sept. 17	17/16 OHIO STATE (ESPN)	W, 24-6	
Sept. 24	KANSAS STATE (ESPNU)	L, 28-24	
Oct. 1	<b>BETHUNE-COOKMAN (ESPNU)</b>	W, 45-14	
Oct. 8	21/17 Virginia Tech* (ABC/ESPN)	L, 38-35	
Oct. 15	at North Carolina* (ACC Net)	W, 30-24	
Oct. 22	20/19 GEORGIA TECH*	W, 24-7	
Oct. 27	VIRGINIA* (ESPN/ESPN3D)	L, 28-21	
Nov. 5	DUKE* (ACC Net)	W, 49-14	
Nov. 12	at Florida State* (ABC/ESPN)	3:30 p.m.	
Nov. 19	at USF	TBA	
Nov. 25	BOSTON COLLEGE* (ABC)	3:30 p.m.	
*ACC game; All times Eastern; Home games in bold			

FLO	RIDA STATE SEMINOLES	5 (6-3)
Sept. 3	LOUISIANA-MONROE (ESPNU)	W, 34-0
Sept. 10	CHARLESTON SOUTHERN (ESPN	I3) W, 62-10
Sept. 17	7/7 OKLAHOMA (ABC)	L, 23-13
Sept.	24 at 9/10 Clemson* (ESPN)	L, 35-30
Oct. 8	at Wake Forest* (ACC Net)	L, 35-30
Oct. 15	at Duke* (RSN)	W, 41-16
Oct. 22	MARYLAND* (ABC/ESPN2)	W, 41-16
Oct. 29	NORTH CAROLINA STATE* (ESPN	IU) W, 34-0
Nov. 3	at Boston College* (ESPN)	W, 38-7
Nov. 12	MIAMI* (ABC/ESPN)	3:30 p.m.
Nov. 19	VIRGINIA*	TBA
Nov. 26	at Florida	TBA

\*ACC game; All times Eastern; Home games in bold

#### 2011 STATISTICAL COMPARISON

Offense	Florida State	Miami
Scoring	323	276
Points per game	35.9	30.7
First Downs	195	161
Rush-pass-pen	73-107-15	68-83-10
Total offense	3769	3467
Average per play	6.4	6.5
Average per game	418.8	385.2
Rushing yards	1138	1429
Yards per rush	3.8	4.7
Yards per game	126.4	158.8
Passing yards	2631	2038
Pass compattint.	186-285-12	150-230-6
Yards per attempt	9.2	8.9
Yards per completion	14.1	13.6
Yards per game	292.3	226.4
Completion pct.	65.3	65.2
Defense		
Total points allowed	142	191
Points per game	15.8	21.2
First downs allowed	135	187
Rush-pass-pen	47-72-16	91-91-5
Total offense allowed	2412	3462
Yards per game	268.0	384.7
Rushing yards allowed	710	1611
Yards per carry	2.2	4.4
Yards per game	78.9	179.0
Pass yards allowed	1702	1851
Pass compattint.	160-272-8	163-248-5
Yards per attempt	6.3	7.5
Yards per completion	10.6	11.4
Yards per game	189.1	205.7

		GAME INFORMATION
GA GA	ME	Date: Saturday, Nov. 12, 2011
B - "G		Location: Doak S. Campbell Stadium / 82,300 / Grass
2007		Tallahassee, Fla.
		Kickoff: 3:30 p.m. (ET)
FLORIDA STATE	MIAMI	
SEMINOLES	HURRICANES	ABC/ESPN
Rankings	Rankings	Sean McDonough (play-by-play)
RV (AP); RV (Coaches)	NR (AP); RV (Coaches)	Matt Millen (color)
Last Game	Last Game	Heather Cox (sideline)
Florida State 38. BC 7	Miami 49. Duke 14	NATIONAL RADIO
Head Coach	Head Coach	ESPN Radio
Jimbo Fisher	Al Golden	Marc Kestecher (play-by-play)
Fisher's Career Record:	Golden's Career Record:	Tom Luginbill (color)
16-7 (Second season at FSU)	5-4 (First season at UM)	lan Fitzsimmons (sideline)
	32-38 (Sixth season overall)	
16-7 (Second season overall) vs. Miami	vs. Florida State	LOCAL RADIO
vs. mami 1-0	0-0	560 WQAM (www.wqam.com)
1-0		Joe Zagacki (play-by-play)
2011 STAT LEADERS	2011 STAT LEADERS	Don Bailey Jr. (color) Josh Darrow (sideline)
Rushing - Att. / Yds / TDs	Rushing - Att. / Yds / TDs	
	L. Miller - 173 / 1016 / 8	SPANISH RADIO
D. Freeman – 70 / 367 / 6	L. Willer - 1/3/ 1010/ 8	CIMA 106.3 FM
		Jose Campos (play-by-play)
Passing - C / A / I / Yards / TDs	Passing - C / A / I / Yards / TDs	Joe Martinez (color)
E. Manuel - 142 / 213 / 8 / 1956 / 14	J. Harris - 125 / 195 / 4 / 1757 / 18	
		<u>Sirius (92), XM (190)</u>
Receiving - C / Yards / TDs	Receiving - C / Yards / TDs	WEBSITES
R. Smith – 28 / 486 / 3	T. Streeter - 32 / 666 / 8	Miami: www.HurricaneSports.com
		Miami Blog: www.TheUFootball.com
Tackles - UA / A / Total	Tackles - UA / A / Total	Florida State: www.Seminoles.com
N. Bradham – 33 / 19 / 52	S. Spence - 46 / 37 / 83	
N. Bradham 007 107 02		

# MIAMI AND RIVAL SEMINOLES SET FOR SATURDAY IN TALLAHASSEE

▶ The Miami Hurricanes will play in their first of two consecutive road games when they head to the state capitol to take on Florida State in the newest edition of one of college football's greatest rivalries. Kick-off is set for 3:30 p.m. at Bobby Bowden Field at Doak S. Campbell Stadium. The game will be televised regionally on ABC and mirrored nationally on ESPN.

▶ Lamar Miller gained 147 against Duke to top the 1,000-yard rushing mark. His 22-yard TD run in the fourth quarter gave him 1,016 yards. Miller is the eighth player in school history to cross the plateau. The last Hurricane to top 1,000 yards was Willis McGahee in 2002, who gained 1,753 on the ground. Below is a chart of 1,000-yard rushers.

#### Player- Year- Rushing Yards- Rushing Attempts

- 1) Willis McGahee 2002, 1,753, 282
- 2) Edgerrin James 1998, 1,416, 242
- 3) Ottis Anderson 1978, 1,266, 224
- 4) Clinton Portis 2001, 1,200, 220
- 5) Edgerrin James 1997, 1,098, 183
- 6) Danyell Ferguon 1995, 1,069, 212
- 7) Lamar Miller 2011, 1,016, 173
- 8) James Jackson 2000, 1,006, 201

▶ With three more receiving yards, Miami's senior wide receiver Travis Benjamin will become just the sixth player in program history to join the 2,000-yard plateau. The Belle Glade, Fla. native is on the verge of joining former UM and NFL greats Santana Moss, Reggie Wayne, Michael Irvin, Lamar Thomas and Leonard Hankerson.

▶ Miami's leading tackler Sean Spence once again led the Canes with eight takedowns on Saturday against Duke, five of them solo and two tackles for a loss. The Miami native ranks 15th nationally in tackles per game and is tied for 11th in tackles for loss. He ranks second in the ACC in tackles. Spence has been named the ACC Linebacker of the Week three times this season and on three occasions has been recognized as the College Football Performance Awards Honorable Mention Linebacker of the Week. On the year, Spence has tallied 83 tackles, 46 of those solo.

HURRICANESPORTS.COM . TWITTER: @HURRICANESPORTS . FACEBOOK.COM/MIAMIHURRICANES . THEUFOOTBALL.COM

# The MIAMI-FLORIDA STATE SERIES

- ▶ Miami leads the all-time series, 31-24.
- ▶ Neither team has been able to win back-to-back meetings since the Seminoles did it in '05 and '06.
- Miami has won the last two meetings at Doak Campbell Stadium and are 4-1 in the past decade.

## A CANES WIN OVER THE SEMINOLES WOULD...

- ▶ Give the Hurricanes their third consecutive victory at Doak Campbell Stadium.
- ▶ Give the Hurricanes a 4-3 Atlantic Coast Conference record.
- ▶ Be Miami's second straight Atlantic Coast Conference victory.
- ▶ Give Al Golden his first victory over Florida State.

## The COACHES

Al Golden is in his first year as Miami's head coach and owns an overall record of 31-38. Florida State head coach Jimbo Fisher sports a career record of 16-7 in his second season leading the Seminoles.

## Scouting THE SEMINOLES

▶ Florida State is on a roll coming off of four consecutive victories, outscoring their opponents 154-39 in the process.

The Seminoles possess one of the nation's most potent defenses, ranking 4th nationally in total defense (268 yards/gm), and 3rd nationally in rush defense, allowing a scant 78.89 yards/gm on the ground.

Look for the Seminoles to rely heavily on the pass, redshirt junior quarterback EJ Manuel has tossed for 1,956 yards for 14 scores with an efficiency rating of 158.0.

The Florida State receiving corps has four different receivers with 20 or more receptions with Miami-native junior Rodney Smith leading the way with 486 yards on 28 catches and three touchdowns.

▶ Freshman running back Devonta Freeman has racked up 376 yards on the ground, adding six touchdowns on just 70 carries while splitting carries with quarterback EJ Manuel.

▶ Linebacker Nigel Bradham and cornerback Mike Harris with 52 and 48 takedowns, respectively will lead Florida State's top-10 senior-heavy defense. The tandem has 12 tackles for loss and three sacks between them.

# Up NEXT...

• The Canes continue their road trip, heading across the Sunshine State to take on the USF Bulls (11/19) before heading home to Sun Life Stadium for their final regular season game against the Golden Eagles of Boston College (11/25).

### Harris AND HORN NAMED ACC PLAYERS OF THE WEEK

▶ Jacory Harris became the first Hurricane in 2011-12 to win ACC Offensive Back of the Week for his standout showing in a 49-14 win against the Blue Devils. Harris, who completed 14-of-20 passes for 202 yards and three touchdowns, posted his fifth 200-yard game of the season Saturday. Harris became only the second quarterback in program history to throw for over 8,000 career yards (Ken Dorsey).

▶ Center Tyler Horn, the anchor of an offensive line that allowed no sacks against Duke, was awarded Co-Offensive Lineman of the Week honors for his efforts. Horn also helped pave the way for 265 yards on the ground, including four rushing touchdowns, against a stout Blue Devils rushing defense. Horn and the rest of the offensive line have allowed only 12 sacks through the Hurricanes' first nine games.

### Spence NAMED BUTKUS AWARD SEMIFINALIST

➤ On Oct. 24, Miami linebacker Sean Spence was named as one of 12 finalists for the 27th Annual Butkus Award® honoring the nation's top college linebacker.

Spence was again the Canes' leader on defense against Duke. The prolific linebacker racked up eight tackles to lead his team. The Miami native had five solo stops and a two tackles for a loss of two yards.

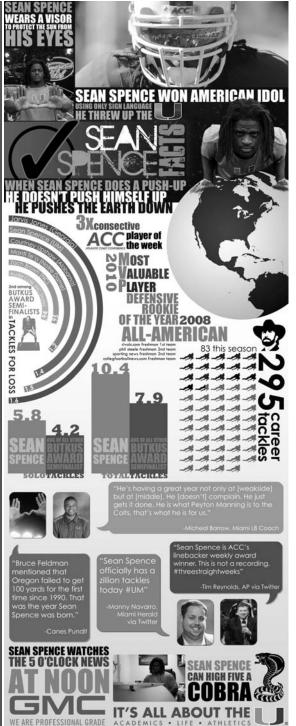
▶ Spence has been the anchor of the defense all season and has amassed 83 total tackles (15th nationally),

11.5 tackles for loss (t-10th nationally) for 37 yards, three sacks for 23 yards and a forced fumble.
No other player at a BCS institution has won defensive player of the week honors for their conference three times this season. Only Mike Taylor, a linebacker at Wisconsin, has won it twice.

THIS WEEK IN MIAMI FOOTBALL (practice times subject to change)

Tuesday	Wednesday	Thursday	Friday	Saturday	Sunday	Monday
8	9	10	11	12	13	14
7 a.m. practice, first 15 minutes open to media. 9 a.m. coaches and players available. Noon Players' Press Conference. 12:30 p.m. Al Golden Press Confernece in Edgerrin James Room	9 a.m. Coach Golden, assistant coaches and student-athletes available to media	No Media Availability	No Media Availability	MIAMI at FLORIDA STATE 3:30 p.m. ABC/ESPN	4:30 p.m. AL GOLDEN FLORIDA STATE RECAP CONFERENCE CALL	Head coach Al Golden available to speak to media at 11 a.m. on the Greentree Practice Fields

HURRICANESPORTS.COM . TWITTER: @HURRICANESPORTS . FACEBOOK.COM/MIAMIHURRICANES . THEUFOOTBALL.COM



**NOVEMBER 2011** 

#### MIAMI FOOTBALL NOTES

#### Tracking LAMAR MILLER

Miller's Big Plays (25 yards or more)				
Play	Yds	Result	Opponent	Date
Run	59 yds	(TD, 3Q)	Kansas State	10/24/11
Run	54 yds	(1st Down, 1Q)	Ohio State	10/17/11
Run	47 yds	(1st Down, 3Q)	Virginia Tech	11/20/10
Run	43 Yds	(TD, 3Q)	B-CU	10/1/11
Run	41 yds	(TD, 2Q)	Maryland	10/5/11
Run	37 yds	(1st Down, 4Q)	Virginia Tech	10/8/11
Run	30 yds	(TD, 4Q)	Virginia Tech	10/8/11
Run	28 yds	(1st Down, 3Q)	Virginia Tech	11/20/10
Catch	28 Yds	(1st Down, 4Q)	Notre Dame	12/31/10
Run	27 yds	(1st Down, 3Q)	UNC	10/23/10
Run	25 yds	(1st Down, 3Q)	Ohio State	9/17/11

#### Miller's All-Purpose Production

Game	Rush	Rec.	Ret.	Total
Maryland	119	3	100	222
Ohio State	184	1	20	205
Kansas State	106	11	22	139
Bethune-Cookman	102	-3	0	99
Virginia Tech	166	23	0	189
North Carolina	29	16	0	45
Georgia Tech	93	0	0	93
Virginia	70	7	0	77
Duke	147	0	0	147
Season	1,016	58	142	1,216

#### Benjamin AMONG ELITE

> Senior wide receiver Travis Benjamin is on the verge of becoming just the sixth player in program history to reach 2,000 career receiving yards. The Belle Glade, Fla. native currently has 1,997 yards on 122 receptions, averaging 16.4 yards per catch.

#### Miami's All-Time Receiving Yards Leaders

Player	Total
1. Santana Moss (1997-00)	2,546
2. Reggie Wayne (1997-00)	2,510
3. Michael Irvin (1985-87)	2,423
4. Lamar Thomas (1989-92)	2,271
5. Leonard Hankerson (2007-10)	2,160
6. Travis Benjamin (2008-11)	1,997
7. Andre Johnson (2000-02)	1,831
8. Eddie Brown (1983-84)	1,754
9. Wesley Carroll (1989-90)	1,722
10. Larry Brodsky (1979-81)	1,696

# Miami's All-Time Receptions Leaders

Player	Total
1. Reggie Wayne (1997-00)	173
2. Lamar Thomas (1989-92)	144
3. Michael Irvin (1985-87)	143
4. Santana Moss (1997-00)	143
5. Leonard Hankerson (2007-10)	134
6. Travis Benjamin (2008-11)	122
7. Kellen Winslow (2001-03)	119
8. Willie Smith (1984-86)	114
9. Wesley Carroll (1989-90)	114
10. Glenn Dennison (1981-83)	108

#### Miller TIME

▶ Lamar Miller now has eight career games of 100 or more rushing yards.

Date	Opponents	Yards
11/06/10	vs. Maryland	125
11/20/10	vs. Virginia Tech	163
09/05/11	at Maryland	119
09/17/11	vs. Ohio State	184
09/24/11	vs. Kansas State	106
10/01/11	vs. Bethune-Cookman	102
10/08/11	at Virginia Tech	166
11/05/11	vs. Duke	147

• Miller is second in the Atlantic Coast Conference with 112.9 rushing yards per game, ranking 17th nationally.

> Through the first four games of the season, Miller was the only back in America with a rush of 40-yards or more in every game. He did not extend that streak at Virginia Tech, but did have runs of 37 and 30 vards.

• Of his 11 career rushes/receptions of 25-yards or more, nine have come after halftime.

Miller recorded 166 rushing yards on 18 carries against Virginia Tech, posting his fifth-straight game with at least 100 yards rushing. Miller is the first Cane to open the season with five-straight 100-yard rushing games. Willis McGahee started the 2002 season with 100-plus in four of the first five games. The last time a Cane recorded five-straight 100-yard rushing games was Clinton Portis in 2001.

▶ Miller has nine plays of 25-yards or longer this season: seven rushes and two kick returns.

> Until the Ohio State game (184 yards), Miller's output against Virginia Tech was a career best. The Hokies' run defense came into the 2011 meeting ranked No. 4 nationally against the run, giving up only 58.20 yards on the ground.

▶ Miller joins former Cane Frank Gore (2001-04) with eight career 100-yard rushing games. Edgerrin James (1995-98) is the all-time leader with 15 games of 100 or more yards on the ground.

## When IT COUNTS

> You can only bottle up the electric Lamar Miller for so long. His career shows that the second half is clearly Miller Time. Not only do his biggest plays (especially runs) come in the second half, but nearly 60 percent of his career yards have come after intermission

2011

Here is the breakdown of his vardage output in the second half of games:

2010	
Opponent	2nd Half Yards
FAMU	66
Ohio State	8
Pitt	31
Clemson	12
North Carolina	43
Virginia	22
Maryland	47
Georgia Tech	21
Virginia Tech	126
USF	10
Notre Dame	0

Opponent	2nd Half Yards
Maryland	61
Ohio State	56
Kansas State	61
Bethune-Cookman	78
Virginia Tech	146
North Carolina	17
Georgia Tech	35
Virginia	55
Duke	71

Totals: 580 (57.1%) of Miller 1.016 rushing vards in 2011 have come in the 2nd half

Totals: 386 (59.8%) of Miller's 646 rushing yards in 2010 came in the 2nd half

• Career Perspective: 966 (58.1%) of Miller's 1,662 career rushing yards have come in the second half.

### GSR SCORES SHOW CONTINUED SUCCESS OF MIAMI ATHLETICS

In what has become an annual upward trend, student-athletes at the University of Miami continue to excel in the classroom at a record pace. According to the NCAA's Graduation Success Rates (GSR), Miami established a new athletics department-wide record with a GSR of 89 percent.

▶ Last year, the athletics department-wide GSR was at its then-record high of 86 percent.

> The athletics department has exceeded the NCAA average for GSR in each of the last seven years.

#### Miami Compared to the NCAA

wianii Compareu to	ulle NCAA						
	2005	2006	2007	2008	2009	2010	2011
MIAMI	77%	78%	83%	81% 8	2%	86%	89%
NCAA	76%	77%	77%	78%	79%	79%	82

#### Wieclaw NAMED LOU GROZA SEMIFINALIST

The Palm Beach County Sports Commission has released its 20 semi-finalists for the 2011 Lou Groza Collegiate Place-Kicker Award presented by the Orange Bowl Committee and Miami's Jake Wieclaw is among those receiving recognition.

▶ The New Lenox, III. native has converted on all 36 of his extra point attempts and has made 8-of-10 field goal attempts, with a season-long 43-yarder coming at North Carolina.

> On 52 kickoffs, Wieclaw has recorded three touchbacks and has limited the opposition to an average starting field positon of the 23-yard line.

## Miami BY THE NUMBERS

1—Rank of Miami's offensive efficiency according to footballoutsiders.com. The ranking is based on the opponent-adjusted efficiency of the given team's offense.

5—Games in which Sean Spence has recorded double-digit tackles. Spence has only three games in which he had fewer than 10 tackles.

5—Number of different players scoring on the first five touchdowns vs. Duke. In order: Chase Ford, Mike James, Phillip Dorsett, Tommy Streeter and Lamar Miller.

7—Number of touchdowns scored by the Canes in 49-14 win over Duke. It was the first time since scoring four TDs at Duke in 2010 that the Canes only scored touchdowns.

**9**—Number of touchdowns that Jacory Harris must throw to move into third place on the ACC's career TD passes list.

**13**—Number of plays of 25-yards or more that WR Tommy Streeter has collected this season.

**10.38**—Tackles per game by senior linebacker Sean Spence to lead the team and rank second in the ACC.

**20.81**—Yards per catch by Tommy Streeter to rank third in the nation.

**31**—Victories by the Canes over Florida State in the all-time series. UM leads 31-24.

**49**—Points scored by the Canes in the win over Duke. It marked the most points scored since a 48-16 victory over FAMU on 10/10/09.

**55**—Number of times Florida State and Miami have met. The Canes have not played another team more times in the history of the program.

**68**—Career touchdowns by QB Jacory Harris to rank tied for fourth place among all ACC signal callers.

**76**—Combined yards after contact for Smash and Dash on Saturday.

**78**—Longest opening drive for the Canes this season. It took only five plays to cover 78 yards and score against Duke.

**148**—Number of straight weeks that a proCane has caught a TD pass dating back to week 15 of the 2002 season.

**166.15**—Harris' pass efficiency rating to date to rank sixth nationally and second in the ACC. Harris has connected on 125-of-195 passes with four interceptions.

**1,016**—Yards amassed by R-So. RB Lamar Miller to become only the eighth Hurricane to surpass the 1,000-yard rushing mark.

**8,000**—On Saturday, Jacory Harris became the second Miami QB to pass for 8,000 or more yards in his career. He entered the game with 7,895 yards and added 202 against Duke to end with 8,097.

## A GAME OF FIRSTS - DUKE RECAP

▶ Freshman WR Phillip Dorsett recorded his first-career touchdown, a two-yard pass from Jacory Harris in the second quarter.

 Senior TE Chase Ford reeled in his first touchdown of the season, a one-yard pass from Jacory Harris on the first drive of the game.

 Junior DB Ray-Ray Armstrong picked off Duke's Renfree for his first interception of the season.

► TE Dyron Dye, RT Seantrel Henderson and S Ray-Ray Armstrong all earned their first start of the season.

▶ Running backs Lamar Miller and Mike James both scored two touchdowns, marking the first time this season that both have scored multiple times in the same game.

Miami scored 49 points on seven TDs against Duke, the most points scored since the Canes defeated FAMU 48-16 on Oct. 10, 2009.

 For the first time this season, Miami scored touchdowns on its first four possessions. Each of UM's first five touchdowns were by a different player.

### Streak CONTINUES

 Former Hurricanes and current proCanes Kellen Winslow (Tampa Bay) and Willis McGahee (Denver) scored touchdowns in Week 9 of the NFL season.

 At least one former Cane has now scored a touchdown every NFL week since Week 15 of the 2002 season - a span of 148 straight weeks.

### Honoring A LEGEND

UM honored Russell Maryland in an on-field ceremony in the Sept. 17 contest against Ohio State to commemorate the defensive tackle's upcoming induction into the College Football Hall of Fame in December.
 Maryland finished his college career with 279 tackles, 25 tackles for losses and 20.5 quarterback sacks. He was the Jack Harding Most Valuable Player Award winner in 1990 and led the Hurricanes to four consecutive bowl berths, two national championships and an overall record of 45-3 during his career.

#### Canes OPEN NEW ERA UNDER GOLDEN

Golden owns an overall record of 32-38 and is in his sixth season as a head coach.

▶ Golden arrived in Coral Gables after spending the last five seasons as the head coach at Temple University. Over five seasons at Temple, Golden took the Owls to unprecedented heights. Before his arrival, TU had just two winning seasons over its previous 26 years and had only won 22 percent of its games over the previous 30 years. Quickly, Golden made the Owls a contender, leading the team to a combined record of 17-8 his last two years there. The 2009 season marked Temple's first winning season since 1990, and Golden was rewarded with MAC Coach of the Year honors.

#### UM HAS NATION'S MOST EFFICIENT OFFENSE

 According to footballoutsiders.com, the Hurricanes have the country's No. 1 most efficeent offense. Below is an excerpt from the site:

▶ The Hurricanes are averaging a pedestrian 385 yards per game (67th in the nation), but unlike some of the teams at the top of those stat sheets, they play at a very deliberate pace. They are maximizing value on the plays they do run (6.5 yards per play, 15th nationally) and possessions. Last weekend against lowly Duke (No. 91 DFEI), Miami scored touchdowns on each of its first five offensive possessions, the fifth of which concluded with less than 10 minutes left in the third quarter. Garbage time hadn't officially kicked in at that point, but they were ruthlessly efficient against a weak opposing defense, as elite offenses must be.

#### Miller CRUISES TO 1,000 YARDS

▶ Lamar Miller reached 1,000 rushing yards in Miami's ninth game of the season. Edgerrin James reached the milestone in the same amount of games in 1998. Only Willis McGahee in 2002 surpassed 1,000 yards quicker, when it took him only eight games.

#### **2011 HURRICANES RADIO NETWORK**

Miami football games can be heard throughout the state of Florida on the Hurricane Sports Network, anchored by WQAM (560 AM). WQAM.com will also stream the game online free of charge.

#### FLAGSHIP STATIONS

Miami/Fort Lauderdale	WQAM (560 AM)
University of Miami	WVUM (90.5 FM)

#### AFFILIATES

WQAM (560)
CIMA (106.3)
WBGF (900)
WSWN (93.5 FM)
WIXC (1060)
ESPN (770)
WPSL (1590)
XLAM (1010)
WSTU (1450)
ESPN (1080)
WKWF (1600)
WFFG (1300)
WIXC (1060)
WIXC (1060)
ESPN (770)
ESPN (1080)
WPSL (1590)
XLAM (1010)
WMGG (1470)
WHBO ESPN (1040)
WSTU (1450)
ESPN (97.9 FM)
WHBO ESPN (1040)
WWBA (820)
WMGG (1470)
WIXC (1060)
ESPN (760)

#### MIAMI MEDIA POLICIES Releases Available Via E-Mail

Media members interested in receiving Miami football releases via e-mail should send requests to LaTonya Sadler (I.sadler@miami.edu) and Scott Zavitz (szavitz@miami.edu).

#### GAME DAY PRESS POLICIES

Only working press will be admitted to the Sun Life Stadium press box. Seats will be issued according to the following criteria:

1. State newspapers by circulation, wire services, national publications, newspapers from opponent's area, and student newspapers from UM and opponent's schools.

2. Other daily newspapers, with preference to those that regularly cover UM.

**3.** Radio and television personnel not broadcasting, but considered reporting.

4. Non-daily newspapers, with preference to those which regularly cover UM.

5. Scouts. Freelance and/or non-daily writers may be asked to produce copies of actual publications in which their work has appeared. In some cases, these materials will be required as verification of the writers' status.

## Jacory IN THE CLUTCH

▶ Below is a breakdown of Miami quarterback Jacory Harris' touchdown statistics:

YEAR	TDs	INTs
2008	12	7
2009	24	17
2010	14	15
2011	18	4
Total	68	43

Harris' 68 career touchdown passes rank second in school history and 4th all time among ACC passers. His career TD-to-Int ratio is 1.58-to-1.

HALF	TDs	INTs
First	35	30
Second	33	13

The numbers above show that Harris is a slow starter as his TD-to-Int ratio in the opening half is just 1.17-to-1. However, in the second half, his numbers improve dramatically to 2.54-to-1.

Beyond that increase, Harris' red zone numbers are outstanding. When inside the opponent's 20-yard and facing a more condensed defense, the senior has:

	TDs	INTs
Red Zone	42	5

That equates to an impressive 8.4-to-1 TD-to-Int ratio.

When the game is on the line and points are necessary in the red zone, Harris has proven to come through in the clutch.

#### Jacory SOARING

► Under the tutelage of offensive coordinator and quarterbacks coach Jedd Fisch, Miami quarterback Jacory Harrris' completion rate (64.1%), QB rating

(166.15), yards per attempt (9.0) and longest pass (77 yards) this season are all career highs.

## J12 AMONG THE BEST

With his 202-yard performance against Duke on Nov. 5, Jacory Harris remains in second place in Miami's all-time records book with 8,097 career passing yards, surpassing Gino Torretta and trailing only Ken Dorsey (9,565).
 Harris is among the nation's best quarterbacks with a passing efficiency of 166.15 - ranking 6th nationally. Harris has connected on 125 of 195 passes with 18 touchdowns and four interceptions.

> Players since Oct. 1 with at least 14 passing TDs and 1 or fewer interceptions: Case Keenum and Jacory Harris.

• Over the last six games, Harris carries an efficiency rating of 174.9. Over that same span, Stanford's Andrew Luck's rating is 174.3.

▶ Harris entered the season ranked among Miami's top signal callers as he appears in six different career records categories.

▶ Harris is ranked second all-time in passing yardage, pass completions, pass attempts, touchdows thrown and total offense, while ranking third in completion percentage. Harris is on track to upend Ken Dorsey in two categories, needing to complete 26 passes and attempt 89 passes to surpass Dorsey as the record holder. Last season he connected on 148 passes and attempted 270.

▶ He moved into sole possession of second place all-time in career passing TDs on Oct. 23, 2010 when he threw touchdown passes to LaRon Byrd, Travis Benjamin and Leonard Hankerson against the Tar Heels.

▶ With his three TD passes against Duke, Harris moved into a fourth-place tie with Darian Durant (North Carolina, 2001-04) on the ACC's Career TD passes list with 68. The senior is now only eight touchdown passes shy of Russell Wilson (NC State - 2008-10). NC State's Phillip Rivers is the all-time leader with 95.

▶ Harris passed Wake Forest's Brian Kuklick (1994-98; 8,017), with his 202-yard performance against the Blue Devils, for 17th place on the ACC's career passing yardage stats, as he now has 8,097 career passing yards.

Category	 Leader
Pass Completions	 
Pass Attempts	 Ken Dorsey (1,153)
Passing Yardage	 Ken Dorsey (9,565)
Touchdown Passes Thrown	 

#### TOP 10 CAREER TOUCHDOWN PASSES IN UM HISTORY

Rank		TDs
1	Ken Dorsey (1999-02)	86
2	Jacory Harris (2008-pr.)	68
3t	Vinny Testaverde (1982-86)	48
	Steve Walsh (1986-88)	48
5	Gino Torretta (1989-92)	47
6	Craig Erickson (1987-90)	46
7	Ryan Clement (1994-97)	43
8	Bernie Kosar (1983-84)	40
9	Kyle Wright (2004-07)	38
10	Brock Berlin (2003-04)	34

#### Miami CAPTAINS

▶ Here is a game-by-game look at the Hurricanes' captains throughout the 2011 season:

Maryland: Tyler Horn, Mike James, JoJo Nicolas and Kendal Thompkins Ohio State: Jacory Harris, Tyler Horn, JoJo Nicolas, Sean Spence and Eduardo Clements Kansas State: Jacory Harris, Harland Gunn, Sean Spence and Jake Wieclaw Bethune-Cookman: Jacory Harris, Tyler Horn, JoJo Nicolas, Sean Spence and Ramon Buchanan Virginia Tech: Jacory Harris, Travis Benjamin, JoJo Nicolas, Sean Spence and Denzel Perryman North Carolina: Jacory Harris, Tyler Horn, JoJo Nicolas, Sean Spence and Andrew Swasey Georgia Tech: Jacory Harris, Tyler Horn, JoJo Nicolas, Sean Spence Virginia: Jacory Harris, Tyler Horn, JoJo Nicolas, Sean Spence Virginia: Jacory Harris, Tyler Horn, JoJo Nicolas, Sean Spence

#### Scout TEAM PLAYERS OF THE WEEK

• Throughout the season, the Miami coaching staff selects their top scout team performers from the week's practices. Below are each week's selections:

Maryland: Ben Bruneau and Sean Goldstein Ohio State: Eduardo Lopez and Dallas Crawford Kansas State: Spencer Whipple and Shayon Green Bethune-Cookman: Jermaine Barton and Nantambu Fentress Virginia Tech: Jeremy Lewis and Corey King North Carolina: Ben Bruneau and Miles Levine Georgia Tech: Dallas Crawford and Akil Craig Virginia: Garrett Kidd and Thurston Armbrister Duke: Asante Cleveland and Andrew Swasey

## Scoring DRIVES FOR MIAMI IN 2011

▶ Here is a look at every scoring result for the Canes this season:

Play	Орр	Time
M. James rush for 1 yard (TD)	Maryland	3:33
L. Miller rush for 41 yards (TD)	Maryland	1:40
S. Morris rush for 5 yards (TD)	Maryland	4:46
J. Wieclaw 30-yard field goal (FG)	Maryland	8:25
A. Hurns 3-yard pass from J. Harris (TD)	Ohio State	1:19
A. Hurns 3-yard pass from J. Harris (TD)	Ohio State	5:58
J. Wieclaw 25-yard field goal (FG)	Ohio State	3:40
M. James rush for 1 yard (TD)	Ohio State	8:48
J. Wieclaw 39-yard field goal (FG)	Kansas State	3:48
T. Streeter 4-yard pass from J. Harris (TD)	Kansas State	2:35
L. Miller rush for 59 yards (TD)	Kansas State	0:48
T. Benjamin 34-yard pass from J. Harris (TD)	Kansas State	1:08
T. Streeter 56-yard pass from J. Harris (TD)	Bethune-Cookman	0:09
L. Miller rush for 3 yards (TD)	Bethune-Cookman	0:10
L. Miller rush for 43 yards (TD)	Bethune-Cookman	1:13
J. Wieclaw 30-yard field goal (FG)	Bethune-Cookman	3:30
T. Streeter 27-yard pass from J. Harris (TD)	Bethune-Cookman	1:39
Eduardo Clements rush for 1 yards (TD)	Bethune-Cookman	1:47
Kelvin Cain 59-yard interception return (TD)	Bethune-Cookman	
A. Hurns 15-yard pass from J. Harris (TD)	Virginia Tech	3:30
T. Benjamin 77-yard pass from J. Harris (TD)	Virginia Tech	1:25
T. Streeter 4-yard pass from J. Harris (TD)	Virginia Tech	5:31
L. Miller 16-yard pass from P. Dorsett (TD)	Virginia Tech	3:40
L. Miller rush for 30 yards (TD)	Virginia Tech	3:12
M. James 4-yard pass from J. Harris (TD)	North Carolina	6:03
T. Streeter 27-yard pass from J. Harris (TD)	North Carolina	0:06
J. Wieclaw 41-yard field goal (FG)	North Carolina	3:59
J. Wieclaw 43-yard field goal (FG)	North Carolina	2:27
T. Benjamin 30-yard pass from J. Harris (TD)	North Carolina	1:56
J. Wieclaw 28-yard field goal (FG)	North Carolina	2:19
M. James rush for 1 yards (TD)	Georgia Tech	5:24
J. Nicholas 0-yard fumble recovery (TD)	Georgia Tech	
L. Miller rush for 14 yards (TD)	Georgia Tech	0:37
J. Wieclaw 39-yard field goal (FG)	Georgia Tech	4:54
T. Streeter 3-yard pass from J. Harris (TD)	Virginia	3:40
T. Streeter 51-yard pass from J. Harris (TD)	Virginia	2:23
A. Hurns 9-yard pass from J. Harris (TD)	Virginia	4:46
C. Ford 1-yard pass from J. Harris (TD)	Duke	2:24
M. James rush for 1 yard (TD)	Duke	3:45
P. Dorsett 2-yard pass from J. Harris (TD)	Duke	6:16
T. Streeter 2-yard pass from J. Harris (TD)	Duke	5:27
L. Miller rush for 3 yards (TD)	Duke	2:57
L. Miller rush for 22 yards (TD)	Duke	0:48
M. James rush for 6 yards (TD)	Duke	2:09

## UM LEADS STATE & NO. 38 IN U.S. NEWS & WORLD REPORT RANKINGS

▶ In the 2012 edition of the U.S. News & World Report's annual "Best Colleges" issue, released today, the University of Miami has risen to number 38 - up from 47 last year, a nine point rise. UM remains the highest ranked school in the state of Florida.

▶ In an impressive ascent, UM has moved up 29 slots in the last 10 years, making it one of the fastest-rising institutions among national universities in recent times. UM is the only school currently in the top 50 to move up nine spots in one year and 29 spots in the past 10 years.

## Home SWEET SUNSHINE STATE HOME

Miami's game at North Carolina was the last of three games that the Canes played outside of the Sunshine State this
regular season.

• Miami traveled to play Maryland, Virginia Tech and North Carolina in its only out-of-state games on the year.

Nine games this season will be played in Florida, including a trip to Tallahassee to face Florida State on Nov. 12 and to Tampa for a tilt with USF on November 19.

#### MIAMI FOOTBALL NOTES

Quick FACTS	
Location	Coral Gables, Fla.
Enrollment	15,629
Founded	1925
Nickname	Hurricanes
Colors	Orange, Green and White
President	Donna E. Shalala
Athletics Director	Shawn M. Eichorst
Conference	Atlantic Coast Conference (ACC)
Stadium/Capacity	Sun Life Stadium/74,916
Press Box Phone	305.943.8060
Ticket Office Phone	1.800.GO CANES (462.2637)

# Coaching STAFF

Head Coach	Al Golden
Miami Record/Years	5-4/First season
Overall Record/Years	32-38/sixth season
Assistant Head Coach/DC	Mark D'Onofrio
Offensive Coordinator/Quarterbacks	Jedd Fisch
TEs/National Recruiting Coordinator	Brennan Carroll
Senior Defensive Assistant/DL	Jethro Franklin
Linebackers/Special Teams	Micheal Barrow
Offensive Line	Art Kehoe
Wide Receivers	George McDonald
RBs/Florida Recruiting Coordinator	Terry Richardson
Defensive Backs	Paul Williams
Head Strength & Conditioning Coach	Andreu Swasey

## Team INFO

2010 Overall Record	7-6
2010 Home Record	3-4
2010 Road Record	4-2
2010 ACC Record/Finish	5-3/2nd in Coastal Division
2010 ACC Home Record	2-2
2010 ACC Road Record	3-1
All-Time Record/seasons	568-320/.640, 85 seasons
Offensive Scheme	Pro-Style
Defensive Scheme	Multiple

# Returning STARTERS

15

**OFFENSE:** Travis Benjamin, WR; Harland Gunn, OL; Jacory Harris, QB; Tyler Horn, OL; Seantrel Henderson, OL; Brandon Washington, OL.

**DEFENSE:** Ramon Buchanan, LB; Marcus Forston, DL; JoJo Nicolas, DB; Micanor Regis, DL; Sean Spence, LB; Vaughn Telemaque, DB; Olivier Vernon, DL.

SPECIAL TEAMS: Chris Ivory, LS; Spencer Whipple, H

#### COVERING THE HURRICANES

Interview requests for players and coaches after practicemust be submitted by 12 p.m. the previous day. Media members wishing to write feature stories should submit feature story requests to LaTonya Sadler (I.sadler@miami.edu) Sundays by 5 p.m. Sadler and the Communications Staff will make every effort to schedule a separate time to accommodate those requests. Media members may only request two (2) student-athletes and/or assistant coaches for post-practice interviews.

# ACC Teleconference Call - Wed. Nov. 9 - (Contact UM Media Relations for the phone number)

IV			
	10:30 a.m.	Frank Spaziani, Boston College	
	10:40 a.m.	Dabo Swinney, Clemson	
	10:50 a.m.	Frank Beamer, Virginia Tech	
	11:00 a.m.	Jimbo Fisher, Florida State	
	11:10 a.m.	Paul Johnson, Georgia Tech	
	11:20 a.m.	Randy Edsall, Maryland	
	11:30 a.m.	Jim Grobe, Wake Forest	
	11:40 a.m.	Everett Withers, North Carolina	
	11:50 a.m.	Tom O'Brien, NC State	
	12:00 p.m.	Mike London, Virginia	
	12:10 p.m.	David Cutcliffe, Duke	
	12:20 p.m.	Al Golden, Miami	

#### MIAMI FOOTBALL MEDIA RELATIONS

Chris Freet	Associate AD/Communications	
LaTonya Sadler As	ssoc. Athletic Communications Dir.	
Scott Zavitz	Asst. Athletic Communications Dir.	
Phone	(305) 284-3244	
Fax	(305) 284-2807	

#### COACHES SHOW

UM's coaches show, "Hurricane Game Day with Al Golden" airs twice weekly on CSS, at 5:30 p.m. Thursdays and 10 a.m. Saturdays. The show is hosted by Joe Zagacki and Don Bailey Jr. and features Hurricanes players as coach Golden's guests.

#### HURRICANE HOTLINE

Hurricane Hotline is a weekly two-hour show hosted by Joe Zagacki and Don Bailey Jr. that airs from 7-9 p.m. Tuesday or Wednesday nights during the season from Monty's (2550 South Bayshore Drive Coconut Grove, Florida 33133). Hurricane Hotline features interviews with UM head football coach Al Golden, players, coaches and other UM personnel as well as other featured guests. Fans are encouraged to listen on 560 WQAM or view the show in-person at Monty's in Coconut Grove.

This week's show will be held Wednesday night and will feature offensive line coach Art Kehoe and linemen. In addition, spirit squads and Sebatian the Ibis will be on hand for the show.

## Canes IN THE NATIONAL RANKINGS

▶ Several Hurricanes are ranked among the nation's elite statistically after eight weeks of college football:

Player	Statistic	Avg.	Natl. Rank
L. Miller	Rushing	112.89	17
J. Harris	Pass Efficiency	166.15	6
J. Harris	Passing	219.63	52
J. Harris	Total Offense	227.38	58
T. Streeter	Receiving Yards	74.0	50
T. Benjamin	Kick Returns	25.44	36
J. Wieclaw	Field Goals	0.89	t-68
L. Miller	All-Purpose Yards	135.11	38
T. Benjamin	All-Purpose Yards	127.88	46
M. Robinsor	n Sacks	.44	t-100
S. Spence	Tackles	10.38	15
S. Spence	Solo Tackles	5.75	t-11
S. Spence	Tackles for Loss	1.50	t-10
D. Perrymar	Forced Fumbles	0.22	t-85

#### Four TO ENTER UM HALL OF FAME

▶ The University of Miami Sports Hall of Fame announced on Sept. 22 that four former Hurricane football players will be among those to be enshrined in its Class of 2012. Current Baltimore Ravens Ed Reed and Bryant McKinnie as well as Rich Mercier and Ray Bellamy - the university's first African-American football player - will be enshrined into the hall on March 29, 2012.

#### ► Ed Reed (1998-2001)

Consensus First Team All-America and All-BIG EAST selection in 2000 and 2001... Set UM career records for interceptions (21) and interception return yards (389)... His nine interceptions in 2001 is the second-highest single-season total in UM history... Recorded eight interceptions in 2000 (third-best in UM history).

#### Bryant McKinnie (2000-2001)

Outland Trophy winner as college football's outstanding interior lineman in 2001... Named a First Team All-American by *The Football News* in 2000 and a consensus first team All-American by every national service in 2001, including the Associated Press, Football Writers Association, *The Football News*, *The Sporting News* and the Walter Camp and the National Football Football Football Soundations... The 2001 National Player of the Year by CNNSI.com... The 2001 College Football Offensive Player of the Year by The Football News... Did not allow a quarterback sack during his entire UM career.

#### ▶ Ray Bellamy (1967-1970)

Miami's first African-American football player... Endured hardships and led the way for future African-American athletes... In 1968, had 37 receptions for 549 yards and two touchdowns... Had eight receptions for 121 yards vs. Auburn in 1968... In 1969, caught 45 passes for 712 yards... Near-fatal auto accident limited his career... Was voted Miami's first African-American student body president in 1971.

#### ▶ Rich Mercier (1995-1999)

First Team All-America selection by *The Sporting News* in 1999... Two-time All-BIG EAST First Team selection (1998-99)... Team leader in pancake blocks in both his junior and senior seasons... Tied Mike Sullivan for the UM record in career starts (48)... Invited to play in the Senior Bowl, Hula Bowl, East-West Shrine Game and Florida Citrus All Star Gridiron Classic.

#### Situational **RECORDS**

▶ Below is a list of Miami's record in special game situations:

UM vs. Top-25 opponents (AP or coaches) 2-1
UM vs. Top-10 opponents (AP or coaches) 0-0
UM scores first
Opponent scores first
UM leads after 1st quarter
Opponent leads after 1st quarter
UM leads at halftime
Opponent leads at halftime
UM leads after 3rd quarter
Opponent leads after 3rd quarter

#### MIAMI OFFENSE

SCORING: 20 or more points	5-4
SCORING: 30 or more points	
TOTAL OFFENSE: 400 or more yards	1-3
TOTAL OFFENSE: 500 or more yards	0-1
RUSHING: 200 or more yards	2-1
RUSHING: 300 or more yards	0-0
RUSHING ATT: 40 or more	2-1
PASSING: 200 or more yards	4-2
PASSING: 300 or more yards	0-1
PASSING ATT: 25 or more	1-3
1st DOWNS: at least 20	1-2
3rd DOWNS: convert at least 40%	2-2
TURNOVERS: two or less	5-2
AVG. FIELD POSITION: 20 or better	2-2
AVG. FIELD POSITION: 30 or better	4-2

#### MIAMI DEFENSE

SCORING: allow 15 points or less
SCORING: allow 20 points or less
TOTAL OFFENSE: allow 300 yards or less 2-0
RUSHING: allow 150 yards or less
RUSHING: allow 100 yards or less
PASSING: allow 150 yards or less
PASSING: allow 100 yards or less
1st DOWNS: allow 15 or less
3rd DOWN: opponent convert 35% or less 1-0
TURNOVERS: opponent has two or more
AVG. FIELD POSITION: 30 or worse
AVG. FIELD POSITION: 20 or worse

#### TEAM COMPARISONS

RUSHING YARDS: UM has more	.2-2
PASSING YARDS: UM has more	4-2
TURNOVERS: UM has fewer	.3-1
TIME OF POSSESSION: advantage	.3-1
FIRST DOWNS: UM has more	.2-0
AVG. FIELD POSITION: UM advantage	.4-3
PENALTIES: UM has fewer	
SPECIAL TEAMS SCORES: UM scores	.1-0

#### MIAMI INDIVIDUALS

RUSHING: 100-yard rusher
PASSING: 200-yard passer
RECEIVING: 100-yard receiver0-0
RUSH/PASS: 100-yard rusher/200-yard passer 1-2

## Big PLAY TRACKER

▶ Here is a look at every play that resulted in a gain of 25 yards or more for the Canes on offense this season:

Play	Орр	Yards
S. Morris to A. Hurns (1st down	) Maryland	37
L. Miller rush (TD)	Maryland	41
L. Miller rush (1st down)	Ohio State	54
J. Harris to T. Streeter (1st down	n) Ohio State	29
L. Miller rush (1st down)	Ohio State	25
J. Harris to A. Hurns (1st down)	Kansas State	29
J. Harris to P. Dorsett (1st down)	Kansas State	31
L. Miller rush (TD)	Kansas State	59
J. Harris to T. Benjamin (TD)	Kansas State	34
J. Harris to C. Ford (1st down)	Kansas State	33
J. Harris to T. Streeter (TD) Bethu	ine-Cookman	56
L. Miller rush (TD) Bethu	ine-Cookman	43
J. Harris to T. Streeter (TD) Bethu	ine-Cookman	27
J. Harris to T. Streeter (1st down)	Virginia Tech	26
J. Harris to A. Hurns (1st down)	Virginia Tech	41
J. Harris to T. Benjamin (TD)	Virginia Tech	77
J. Harris to C. Walford (1st down)	Virginia Tech	25
L. Miller rush (1st down)	Virginia Tech	37
L. Miller rush (TD)	Virginia Tech	30
J. Harris to T. Streeter (TD)	lorth Carolina	27
J. Harris to T. Streeter (1st down) N	lorth Carolina	25
J. Harris to T. Streeter (1st down) N	lorth Carolina	28
J. Harris to T. Benjamin (TD) N	lorth Carolina	30
J. Harris to T. Streeter (1st down)	Georgia Tech	48
J. Harris to T. Streeter (1st down)	Georgia Tech	32
J. Harris to T. Streeter (1st down)	Virginia	57
J. Harris to T. Streeter (1st down)	Virginia	26
J. Harris to T. Benjamin (TD)	Virginia	39
J. Harris to T. Streeter (TD)	Virginia	51
J. Harris to M. James (1st down)	Duke	36
M. James rush (1st down)	Duke	32
J. Harris to T. Streeter (1st down)	Duke	27

## Harris AND MILLER EARN WEEKLY AWARD

Jacory Harris and Lamar Miller were named Honorable Mention Players of the Week for their performances against
 Duke by College Football Performance.

▶ Harris, who finished the game 14-for-20 for 202 yards and three touchdowns, was named Honorable Mention Quarterback of the Week.

▶ Miller, who paced a 265-yard ground attack by the Hurricanes with 147 of his own, was named Honorable Mention Running Back of the Week.

> Below is a list of all the Miami players that have been recognized by the College Football Performance Awards:

o 09/18/11 vs. Ohio State - RB Lamar Miller

o 09/25/11 vs. Kansas State - LB Sean Spence

o 10/02/11 vs. Bethune-Cookman - LB Sean Spence

o 10/09/11 at Virginia Tech - LB Sean Spence, TE Clive Walford and RB Lamar Miller

- o 10/16/11 at North Carolina QB Jacory Harris, K Jake Wieclaw
- o 10/22/11 vs. Georgia Tech LB Denzel Perryman, KOS Jake Wieclaw

o 10/27/11 vs. Virginia - WR Tommy Streeter

o 11/6/11 vs. Duke - QB Jacory Harris, RB Lamar Miller

## Spence WITH PRESEASON PRAISE

• Miami senior linebacker Sean Spence drew national acclaim from publications and organizations prior to the 2011 season. Here is a list of his preseason accolades...

#### LB SEAN SPENCE

Butkus Award Watch List Lombardi Award Watch List Nagurski Award Watch List Bednarik Award Watch List Pony Express Award Watch List Rivals.com Top 100 College Football Player Countdown (No. 59) Preseason All-America Candidate (Phil Steele) Preseason All-ACC Preseason All-ACC Preseason All-ACC Candidate (ESPN, Phil Steele, Lindy's Blue Ribbon Yearbook) College Football Performance Awards Linebackers Watch List

## JoJo NICOLAS RECOGNIZED FOR OUTSTANDING PLAY

Miami safety JoJo Nicolas was recognized by Intersport as he was nominated for the Defensive Performance of the Year for his performance against Georgia Tech. The senior ended the game with an interception and a fumble recovery for a touchdown. The Defensive Performance of the Year is part of a four-month competition that lets fans determine which individual performances reign supreme during the 2011 college football season.

## Miami FOOTBALL RANKED EIGHTH NATIONALLY IN APR

▶ When the NCAA's Academic Progress Report (APR) was announced in May, the Canes' football program headlined an outstanding academic showing by the University of Miami this past school year. The football team (along with baseball, men's basketball and men's tennis) improved upon its APR score for an impressive seventh straight season. In fact, the UM football program's APR score (978) ranked eighth among all FBS schools.

## Eight CANES GO IN 2011 NFL DRAFT

► The University of Miami's success in the NFL Draft continued this past spring, as eight Canes were selected in 2011. Orlando Franklin (2nd round to Denver), Brandon Harris (2nd round to Houston), Leonard Hankerson (3rd round to Washington), DeMarcus Van Dyke (3rd round to Oakland), Allen Bailey (3rd round to Kansas City), Colin McCarthy (4th round to Tennessee), Richard Gordon (6th round to Oakland) and Matt Bosher (6th round to Atlanta) were all taken off the board in the Top 200 picks.

- ▶ Miami's eight draftees trailed only USC (9) and North Carolina (9) for the most in the country in 2011.
- ▶ Since 2000, only Ohio State (78) and USC (77) have had more players drafted than the Canes (75).

▶ Miami continues to comfortably lead the nation in first round draft picks in recent years, as 26 Canes have been selected in the first round since 2000. Ohio State (17) remains a distant second.

#### Tracking THE OPPONENTS

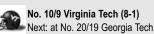


RV/RV Ohio State (6-3) Next: at Purdue

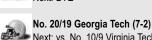


No. 17/22 Kansas State (7-2) Next: vs. --/RV Texas A&M

Bethune-Cookman (6-3) Next: vs. Savannah State



North Carolina (6-4) Next: BYE



Next: vs. No. 10/9 Virginia Tech

**RV/RV Virginia (6-3)** Next: vs. Duke



Next: at RV/RV Virginia



RV/RV Florida State (6-3)



Next: vs. --/RV Miami USF (4-4)

Next: at Syracuse

Boston College (2-7) A. Next: vs. North Carolina State

Where ARE THE COACHES
▶ Here is where you will find the Miami coaches during
the game:
Up in the Box:
TE Brennan Carroll
DB Paul Williams

LB and Special Teams Micheal Barrow	
GA Defense Phil Eisenstein	
CA Offense Tenu Comentine	

GA Offense Tony Sorrentino

On the S	Sidelines:
----------	------------

Head Coach Al Golden
Defensive Coordinator Mark D'Onofrio
Offensive Coordinator Jedd Fisch
DL Jethro Franklin
RB Terry Richardson
OL Art Kehoe
WR George McDonald

## Comparison: MIAMI AND FLORIDA STATE

▶ Here is a quick look at the match-ups you will see when the Canes and Seminoles square off Saturday at Sun Life Stadium based on this season's statistics.

	MIAMI		FLORIDA STATE				
Offense	Avg	NCAA Rank	Defense	Avg	NCAA Rank		
Total	385.22	67	Total	268.00	4		
Rushing	158.78	59	Rushing	78.89	3		
Passing	226.44	66	Passing	189.11	22		
Defense	Avg	NCAA Rank	Offense	Avg	NCAA Rank		
Total	384.67	64	Total	418.78	45		
Rushing	179.00	81	Rushing	126.44	91		
Passing	205.67	39	Passing	292.33	18		
Net Punting	Avg	NCAA Rank	PR	Avg	NCAA Rank		
Average	41.34	47	Average	8.32	56		
PR	Avg	NCAA Rank	Net Punting	Avg	NCAA Rank		
Average	10.75	30	Average	45.76	4		

	ASSOCIATED PR	RESS TO	P 25	U	SA TODAY COAC	CHES' T	OP 25	Н	ARRIS INTERAC	TIVE T	OP 25
	Nov. 6, 20	011			Nov. 6, 20	011			Nov. 6, 20	)11	
No	Team	Record	Pts.	No	Team	Record	I Pts.	No	Team	Record	d Pts.
1	LSU (59)	9-0	1499	1	LSU (59)	9-0	1475	1	LSU (112)	9-0	2,848
2	Oklahoma State	9-0	1398	2	Stanford	9-0	1378	2	Oklahoma State	9-0	2,658
3	Stanford	9-0	1369	3	Oklahoma State	9-0	1359	3	Stanford (2)	9-0	2,623
4	Alabama	8-1	1334	4	Alabama	8-1	1286	4	Alabama	8-1	2,505
5	Boise State (1)	8-0	1288	5	Boise State	8-0	1242	5	Boise State	8-0	2,422
6	Oregon	8-1	1184	6	Oregon	8-1	1180	6	Oregon	8-1	2,258
7	Oklahoma	8-1	1138	7	Oklahoma	8-1	1141	7	Oklahoma	8-1	2,194
8	Arkansas	8-1	1107	8	Arkansas	8-1	1075	8	Arkansas	8-1	2,071
9	Clemson	8-1	979	9	Virginia Tech	8-1	955	9	Clemson	8-1	1,850
10	Virginia Tech	8-1	885	10	Clemson	8-1	946	10	Virginia Tech	8-1	1,785
11	Houston	9-0	804	11	Houston	9-0	828	11	Houston	9-0	1,629
12	Penn State	8-1	725	12	Penn State	8-1	799	12	Penn State	8-1	1,453
13	Michigan State	7-2	718	13	Michigan State	7-2	696	13	Michigan State	7-2	1,310
14	Georgia	7-2	657	14	Wisconsin	7-2	654	14	Wisconsin	7-2	1,284
15	South Carolina	7-2	654	15	South Carolina	7-2	618	15	Georgia	7-2	1,114
16	Wisconsin	7-2	602	16	Georgia	7-2	572	16	South Carolina	7-2	1,110
17	Kansas State	7-2	546	17	Nebraska	7-2	530	17	Nebraska	7-2	1,050
18	USC	7-2	502	18	Cincinnati	7-1	386	18	Kansas State	7-2	855
19	Nebraska	7-2	491	19	Georgia Tech	7-2	354	19	Georgia Tech	7-2	793
20	Georgia Tech	7-2	340	20	Texas	6-2	339	20	Texas	6-2	739
21	Texas	6-2	313	21	Michigan	7-2	334	21	Michigan	7-2	638
22	Michigan	7-2	264	22	Kansas State	7-2	328	22	Cincinnati	7-1	596
23	Cincinnati	7-1	206	23	Southern Miss	8-1	301	23	Southern Miss	8-1	449
24	Auburn	6-3	181	24	TCU	7-2	115	24	Auburn	6-3	357
25	Southern Miss	8-1	161	25	Auburn	6-3	109	25	TCU	7-2	18

ORV: TCU 56, Ohio State 50, Arizona State 15, Florida State 12, Baylor 3, West Virginia 1, Tulsa 1, Virginia 1

**ORV:** Arizona State 49, Florida State 44, Notre Dame 22, Ohio State 22, Washington 8, Iowa 4, Notre Dame 4, Washington 10, Iowa 8, Texas A&M 6, West Virginia 6, Baylor 3, Rutgers 2, Virginia 1, Miami (FL) 1, Arkansas State 1

ORV: Ohio State 85; Arizona State 84; West Virginia 31; Florida State 23; Virginia 16; Notre Dame 14; Iowa 8; Washington 8; Louisville 3; Texas A&M 2; Arkansas State 1; Baylor 1; Mississippi State 1; Tulsa 1

# Miami TEAM LEADERS

▶ Here is list of Miami's statistical team leaders so far this season:

Passing Yards	Jacory Harris	1757
Rushing Yards	Lamar Miller	1016
Receiving Yards	Tommy Streeter	666
Receptions	T. Benjamin/T. Streeter	32
Punt Return Yards	Travis Benjamin	86
Kick Return Yards	Travis Benjamin	458
Total Touchdowns	Lamar Miller	9
Scoring	Jake Wieclaw	60
All-Purpose Yards	Lamar Miller	1216
Solo Tackles	Sean Spence	46
Total Tackles	Sean Spence	83
Tackles for a loss	Sean Spence	12.0
Sacks	Marcus Robinson	4.0
Interceptions	JoJo Nicolas	2
Pass breakups	Five Tied	2
Fumbles recovered	Eight Tied	1
Fumbles forced	Perryman/Robinson	2

# Hurricanes IN THE ACC IN 2011

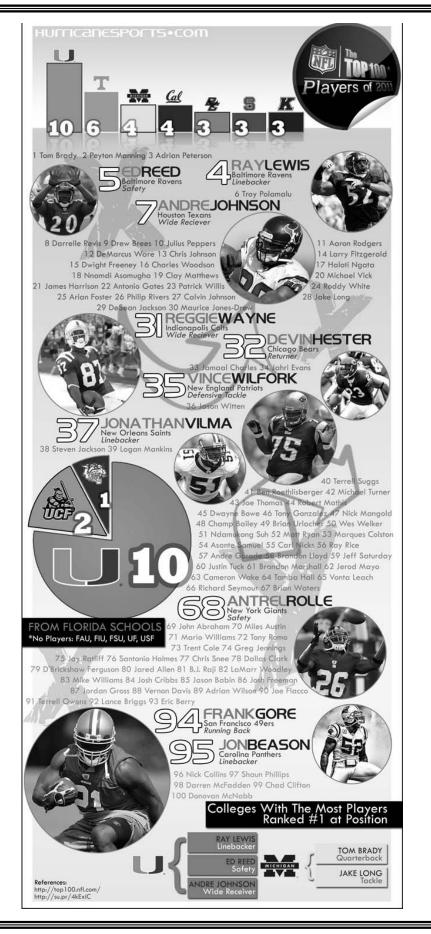
• The following is a list of where UM ranks as a team and individually in the Atlantic Coast Conference this season:

Team	Rank
Scoring Offense	4th (30.7)
Scoring Defense	3rd (21.2)
Pass Offense	9th (226.4)
Pass Defense	5th (205.7)
Rush Offense	6th (158.8)
Rush Defense	10th (179.0)
Total Offense	7th (385.2)
Total Defense	8th (384.7)
Kickoff Coverage	3rd (47.0)
Kickoff Returns	5th (21.9)
Punting	2nd (37.3)
Punt Return Avg.	2nd (10.8)
Interceptions	11th (5)
Turnover Margin	t-6th (+2)
First Downs	10th (17.9)
Opponent 1st Downs	t-9th (20.8)
Red Zone Offense	4th (84.8)
Red Zone Defense	3rd (74.3)
Sacks By	5th (2.11)
Sacks Against	4th (1.33)
Penalties	7th (40.2)
Opponent Penalties	8th (38.3)
Time of Possession	11th (28.55)
3rd Down Conv.	4th (44.2)
Opp. 3rd Down Conv.	11th (44.9)
4th Down Conv.	7th (47.1)
Opp. 4th Down Conv.	9th (53.3)
Field Goals	3rd (.800)
PAT Kicking	t-1st (1.000)
Pass Efficiency	2nd (161.7)
Pass Def. Efficiency	11th (141.7)

Player	Rank	
Lamar Miller		
Rushing Yards	2nd (112.9)	
Scoring (TDs)	t-5th (6.0)	
All-Purpose Yards	4th (135.1)	
Jacory Harris		
Passing Avg/Game	7th (219.6)	
Pass Efficiency	1st (166.1)	
Total Offense	6th (227.4)	
Tommy Streeter		
Receiving Yds./Game	5th (74.0)	
Travis Benjamin		
Kick Return Avg.	3rd (25.4)	
All-Purpose	6th (127.9)	
Jake Wieclaw		
Scoring	t-9th (6.7)	
Field Goals Per Game	8th (0.89)	
FG %	3rd (80.0)	
PAT %	t-1st (100.0)	
Dalton Botts		
Punting Avg.	4th (41.3)	
Sean Spence		
Tackles/Game	2nd (10.4)	
Tackles for Loss	1st (1.50)	
James Gaines		
Tackles/Game	t-22nd (5.9)	
JoJo Nicolas		
Tackles/Game	t-27th (5.6)	
Vaughn Telemaque		
Tackles/Game	t-42nd (4.9)	
Denzel Perryman		
Tackles/Game	t-32nd (5.3)	
Marcus Robinson		
Sacks	t-9th (0.44)	
Anthony Chickillo	· · · · ·	
Sacks	t-14th (0.39)	

# 100 YARDS ON THE GROUND Here is a list of the University of Miami's all-time 100yard rushing performances: MOST 100-YARD RUSHING GAMES

(SINCE 1975)		
<u>Player</u>	<u>No</u>	<u>Years</u>
Edgerrin James	15	1995-98
Clinton Portis	14	1999-01
Ottis Anderson	13	1976-78
James Jackson	11	1997-00
Willis McGahee	10	2002
Frank Gore	8	2001, 2003-04
Lamar Miller	8	2010-present
Tyrone Moss	7	2003-06
Graig Cooper	6	2007-10
Stephen McGuire	6	1989-91
Damien Berry	5	2007-10
Javarris James	5	2006-09
Danyell Ferguson	5	1995-96
Alonzo Highsmith	5	1984
James Stewart	4	1993-94
Leonard Conley	4	1987-90
Jarrett Payton	3	2003
Dyral McMillian	3	1996
Warren Williams	3	1985-87
Melvin Bratton	3	1984-87
Derron Thomas	1	2005-08
Donnell Bennett	1	1993
Larry Jones	1	1993
Alex Johnson	1	1989
Albert Bentley	1	1983
Speedy Neal	1	1982
Lorenzo Roan	1	1980
Ken McMillian	1	1978
Taylor Timmons	1	1977
Chris Hobbs	1	1977



HURRICANESPORTS.COM . TWITTER: @HURRICANESPORTS . FACEBOOK.COM/MIAMIHURRICANES . THEUFOOTBALL.COM

## GAME 10 - MIAMI AT FLORIDA STATE - NOV. 12, 2011

#### MIAMI FOOTBALL NOTES

		<b>DETRO</b> Jason F
		GREEN Sam Sh
NFI	9	HOUST Rashad Brandor Andre J Chris M Darryl S Eric Wir
Canes AND THE L → More than 275 former have gone on to play in the	Hurricanes	<b>INDIAN</b> Reggie
▶ 34 Hurricanes have been Super Bowl winning team a	n a part of a nd a total of	KANSA Allen Ba
<ul><li>67 former Canes have playe</li><li>Bowl.</li><li>▶ Sam Shields was a me</li></ul>	·	MIAMI I Vernon
Super Bowl XLV Champior Packers this past season.		NEW EI Vince W
with NFL teams as of Aug. 2	•	NEW O
ARIZONA CARDINALS Calais Campbell	DL	Jonatha
ATLANTA FALCONS Spencer Adkins	LB	NEW Y Kenny F Antrel R
Matt Bosher Brett Romberg	K/P OL	<b>OAKLA</b> Richard
BUFFALO BILLS Roscoe Parrish	WR	DeMarc PHILAD
BALTIMORE RAVENS		Antonio
Ray Lewis Bryant McKinnie Ed Reed	LB OT S	<b>SAN FF</b> Frank G
CAROLINA PANTHERS		Tavares
Jon Beason Greg Olsen Jeremy Shockey	LB TE TE	TAMPA Kellen V
CHICAGO BEARS Devin Hester	WR/PR	TENNE: Colin M
Brandon Meriweather	S	<b>WASHII</b> Phillip B
CINCINNATI BENGALS Kelly Jennings	DB	Leonard Rocky M Santana
<b>DENVER BRONCOS</b> Orlando Franklin Willis McGahee D.J. Williams	OT RB LB	

DETROIT LIONS Jason Fox	ОТ
GREEN BAY PACKERS Sam Shields	СВ
HOUSTON TEXANS Rashad Butler Brandon Harris Andre Johnson Chris Myers Darryl Sharpton Eric Winston	OT CB WR C LB OT
INDIANAPOLIS COLTS Reggie Wayne	WR
KANSAS CITY CHIEFS Allen Bailey	DE
MIAMI DOLPHINS Vernon Carey	OL
NEW ENGLAND PATRIOTS Vince Wilfork	DL
NEW ORLEANS SAINTS Jimmy Graham Jonathan Vilma	TE LB
NEW YORK GIANTS Kenny Phillips Antrel Rolle	S DB
OAKLAND RAIDERS Richard Gordon DeMarcus Van Dyke	TE CB
PHILADELPHIA EAGLES Antonio Dixon	DT
SAN FRANCISCO 49ERS Frank Gore Tavares Gooden	RB LB
TAMPA BAY BUCCANEERS Kellen Winslow	TE
TENNESSEE TITANS Colin McCarthy	LB
WASHINGTON REDSKINS Phillip Buchanon Leonard Hankerson Rocky McIntosh Santana Moss	CB WR LB WR

'Ca	nes IN THE PRC	) BOWL						
	► Ten former University of Miami football players were named to the 2010 NFL Pro Bowl,							
easily the highest representation for any school in the nation. The list included:								
DB	Antrel Rolle	New York Giants						
WR	Andre Johnson	Houston Texans						
WR	Reggie Wayne	Indianapolis Colts						
LB	Ray Lewis	Baltimore Ravens						
LB	Jon Beason	Carolina Panthers						
S	Ed Reed	Baltimore Ravens						
KR	Devin Hester	Chicago Bears						
S	Brandon Meriweather	New England Patriots						
DT	Vince Wilfork	New England Patriots						
LB	Jonathan Vilma	New Orleans Saints						
Can	es IN THE NFL	- 2011 TOP PERFORMERS WEEK 9						
Willis	McGahee – Denver RB	vs. Oakland						
Fin	ished with 163 yards rushi	ing for two touchdowns versus Oakland						
Frank	Gore – San Francisco F	१B vs. Washington						
Rai	n for 107 yards and caugh	t one pass for seven yards versus Washington						
Chris	Myers and Eric Winston	- Houston OL vs. Cleveland						
Leo	I the way for 261 yards rus	shing and didn't allow a sack against Cleveland						
Jimm	y Graham – New Orleans	s TE vs. Tampa Bay						
Ca	ught six passes for 78 yard	ds versus Tampa Bay						
Calais Campbell – Arizona DE vs. St. Louis								
Recorded six tackles, one and a half sacks, and three QB hits against St. Louis								
Kellen Winslow – Tampa Bay TE vs. New Orleans								
Reeled in four catches for 29 yards and a touchdown against the Saints								
	y Phillips – New York Gia							
	aled eight tackles versus N							
		gton WR vs. San Francisco						
		34 yards against the 49ers						
	ie Wayne – Indianapolis							
Ma	de four receptions for 30 y	ards against Atlanta						
Antre	I Rolle – New York Giant	s FS vs. New England						
Red	corded six tackles against	the Patriots						
Ray L	ewis – Baltimore LB vs.	Pittsburgh						
Red	Recorded five tackles and one pass deflection against Pittsburgh							

Vince Wilfork – New England DT vs. New York Giants

Recorded four tackles including one for a loss and two QB hits against the Giants

### GAME 10 - MIAMI AT FLORIDA STATE - NOV. 12, 2011

Kickoff Return For TD	By Hurricane:	Lamar Miller at Ohio State, 9/11/10, 88 yards, OSU 36-24
	By Opponent:	C.J. Spiller, Clemson, 10/24/09, 90 yards, Clemson 40-37 (OT)
Punt Return For TD	By Hurricane:	Travis Benjamin at Ohio State, 9/11/10, 79 yards, OSU 36-24
	By Opponent:	Ricky Hall, Virginia Tech, 11/13/99, 64 yards, VT 43-10
Blocked Punt Return For TD	By Hurricane:	Quadtrine Hill vs. North Carolina, 10/29/05, recovered in end zone, blocked by Quadtrine Hill, UM 34-16 Bill Schautz, Virginia, 11/07/09, 20 yard return, blocked by Trey Womack, UM 52-17
Interception Deturn For TD	By Opponent:	
Interception Return For TD	By Hurricane: By Opponent:	Kelvin Cain vs. Bethune-Cookman, 10/1/11, 59 yards, UM 45-14 Cameron Chism, Maryland, 9/5/11, 54 yards, Maryland 32-24
Fumble Return For TD	By Opponent. By Hurricane:	JoJo Nicolas vs. Georgia Tech, 10/22/11, 0 yards, UM 24-7
	By Opponent:	Joe Vellano, Maryland, 9/5/11, 30 yards, Maryland 32-24
Safety Recorded	By Opponent. By Hurricanes:	vs. Georgia Tech, 9/17/09, Bad snap, Chandler Anderson kicks ball out of end zone, UM 33-17
Salety Recolded	By Opponent:	at Florida, 9/6/08, Matt Bosher punt blocked out of the endzone, UF 26-3
Shutout at Home	By Opponent. By Hurricanes:	vs. Florida A&M, 9/2/10, UM 45-0
	By Opponent:	vs. Virginia, 11/10/07, VA 48-0
Shutout On Road	By Hurricanes:	at Syracuse, 11/18/00, UM 26-0
	By Opponent::	at Florida State, 10/4/97, FSU 47-0
Blocked Punt	By Hurricane:	Richard Gordon vs. UCF, 10/11/08, UM 20-14
	By Opponent:	Trey Womack, Virginia, 11/08/09, UM 52-17
Blocked Field Goal	By Hurricane:	Ramon Buchanan vs. Kansas State, 9/24/11, Kansas State 28-24
	By Opponent:	Devon Torrence, Ohio State, blocked 39-yard attempt, 9/11/10, OSU 36-24
Missed Extra Point	By Hurricanes:	Matt Bosher, vs. Maryland, blocked, 11/6/10, UM 26-20
	By Opponent:	Dustin Hopkins, FSU, 9/7/09, UM 38-34
100-Yard Rushing-Game	By Hurricane:	Lamar Miller, vs. Duke, 147 yards, 11/5/11, UM 49-14
<b>T</b>	By Opponent:	Giovani Bernard, North Carolina, 114 yards, 10/15/11, UM 30-24
200-Yard Rushing-Game	By Hurricane:	Willis McGahee vs. Virginia Tech, 205 yards, 39 carries, 12/7/02, UM 56-45
	By Opponent:	Tashard Choice, Georgia Tech, 204 yards, 37 carries, 10/13/07, GT 17-14
300-Yard Passing-Game	By Hurricane:	Jacory Harris vs. Virginia, 311 yards, 10/27/11, 21 of 30, Virginia 28-21
	By Opponent:	Logan Thomas, Virginia Tech, 10/8/11, 310 yards, 23 of 25, Virginia Tech 38-35
400-Yard Passing-Game	By Hurricane:	Ken Dorsey at West Virginia, 10/26/02, 422 yards, 22 of 36, UM 40-23
	By Opponent:	Luke McCown, Louisiana Tech, 10/28/00, 418 yards, 42 of 72, UM 42-31
500-Yard Passing-Game	By Hurricane:	None
	By Opponent:	Cade McNown, UCLA, 12/5/98, 513 yards, 26 of 35, UM 49-45
100-199 Yard Receiving-Game	By Hurricane:	Tommy Streeter vs. Virginia, 176 yards, 10/27/11, Virginia 28-21
	By Opponent:	Jarrett Boykin, Virginia Tech, 10/8/11, 120 yards, 7 receptions, Virginia Tech 38-35
200+Yard Receiving-Game	By Hurricane:	Wesley Carroll vs. California, 9/15/90, 208 yards, 11 receptions, UM 52-24
	By Opponent:	Gerard Phelan, Boston College, 11/23/84, 226 yards, 11 receptions, BC 47-45
60-69 Yard Punt	By Hurricane:	Matt Bosher at Virginia, 62 yards, 10/30/10, UVa 24-19
	By Opponent:	Ben Buchanan, Ohio State, 9/17/11, 60 yards, UM 24-6
70+Yard Punt	By Hurricane:	Matt Bosher at Duke, 10/18/08, 76 yards, UM 49-31
	By Opponent:	Ben Arndt, Georgia Tech, 11/19/05, 78 yards, GT 14-10
50+Yard Field Goal	By Hurricane:	Matt Bosher at Ohio State, 9/11/10, 51 yards, OSU 36-24
From Field October October	By Opponent:	David Ruffer, Notre Dame, 12/31/10, 50 yards, Notre Dame 33-17
Four Field Goals-Game	By Hurricane:	Jon Peattie vs. West Virginia, 10/2/03, (22, 32, 43, 30, 23), UM 22-20
Fire Field Coole Come	By Opponent:	Nick Ferrara, Maryland, 9/5/11 (24, 29, 28, 32), Maryland 32-24
Five Field Goals-Game	By Hurricane:	Jon Peattie vs. West Virginia, 10/2/03, (22, 32, 43, 30, 23), UM 22-20
Three TDe Come	By Opponent: By Hurricane:	Devin Barclay, Ohio State, 9/11/10 (24, 41, 21, 24, 24), OSU 36-24 Leonard Hankerson at Clemson, 10/2/10 (22 rec, 65 rec, 7 rec), UM 30-21
Three TDs-Game	By Opponent:	Leonard Hankerson at Glernson, 10/2/10 (22 fee, 65 fee, 7 fee), OM 30-21 Logan Thomas, Virginia Tech, 10/8/11 (7, run, 40 pass, 3 pass, 60 pass, 19 run), Virginia Tech 38-35
Three Rushing TDs-Game	By Opponent. By Hurricane:	Tyrone Moss vs. North Carolina, 10/29/05 (1 run, 1 run, 4 run, 15 run), UM 34-16
Three Rushing TDs-Game	By Opponent:	Reggie Merriweather, Clemson, 11/6/04 (27, 1, 2), Clemson (24-17 (OT)
Four Rushing TDs-Game	By Hurricane:	Tyrone Moss vs. North Carolina, 10/29/05 (1 run, 1 run, 4 run, 15 run), UM 34-16
Tour Austing TDS-Gaille	By Opponent:	Antone Smith, Florida State, 10/4/08, (19, 2, 5, 20), FSU 41-39
Three Passing TDs-Game	By Opponent. By Hurricane:	Jacory Harris vs. Duke, 11/5/11 (1 pass, 2 pass, 2 pass), UM 49-14
These rassing restoants	By Opponent:	Logan Thomas, Virginia Tech, 10/8/11 (40 pass, 2 pass, 60 pass), Virginia Tech 38-35
Five Passing TDs-Game	By Hurricane:	(5) Kyle Wright at Wake Forest, 11/12/05, (64, 11, 15, 76, 10), UM 47-17
The russing rus-baine	By Opponent:	(5) Cade McNown, UCLA, 12/5/98, (77, 7, 14, 61, 59), UM 49-45 and (5)
	by opponent.	Sam Bradford, Oklahoma, 9/8/07 (23, 24, 6, 30, 9), OU 51-13
Three Receiving TDs-Game	By Hurricane:	Leonard Hankerson at Clemson, 10/2/10 (22, 65, 7), UM 30-21
	By Opponent:	Malcolm Kelly, Oklahoma, 9/8/07 (23 pass, 24 pass, 30 pass), OU 51-13
	By opponent.	

# **TIAMI FOOTBALL © 0 0 0 0**

# **MIAMI HURRICANES NUMERICAL ROSTER**

mi, Fla./Carol City		Name	Pos.	Ht.	Wt.	Class	Hometown/High School/College
	48	Andrew Smith	DL	6-3	250	Sr.	Coconut Creek, Fla./Monarch
ville, La./Hahnville	49	Dyron Dye	ΤE	6-5	275	R-So.	Sanford, Fla./Seminole
a./Glades Central	50	Junior Alexis	DL	6-2	240	Fr.	Los Angeles, Calif./Crenshaw
Ridge Community	51	Erik Akre	LB	6-2	240	R-So.	Granite Bay, Calif./Granite Bay/Saddleback
Miami, Fla./Killian	51	Shayon Green	DL	6-3	255	R-So.	Tifton, Ga./Tifton County
Long Beach Poly	52	Denzel Perryman	LB	6-0	217	Fr.	Coral Gables, Fla./Coral Gables
Fla./Northwestern	53	Sean Goldstein	LB	6-0	232	Jr.	Dresher, Pa./Chestnut Hill Academy
Corrigan-Camden	54	Micanor Regis	DL	6-3	305	Sr.	Pahokee, Fla./Pahokee
Miramar/Memphis	55	Ben Jones	OL	6-5	310	Jr.	Miami, Fla./Northwestern
Fla./Northwestern	56	Marcus Robinson	DL	6-1	255	Sr.	Homestead, Fla./Homestead
alif./Moorpark CC	57	Nantambu Fentress	LB	5-9	185	Fr.	Nashville, Tenn./Ensworth
la./Saint Andrews	57	Miles Levine	LB	5-11	220	Gr.	East Montpelier, Vt./Union-23/Vermont
Thomas Aquinas	57	Erik Lichter	LB	5-11	225	Jr.	Coconut Grove, Fla./Gulliver Prep
ne Richland (Pa.)	58	Jordan Futch	LB	6-3	235	Sr.	Hollywood, Fla./Chaminade Madonna Prep
./Monsignor Pace	59	James Gaines	LB	6-3	220	So.	Getzville, N.Y./Canisius
Fla./Cypress Bay	60	Chris Ivory	LS	6-2	230	Sr.	Ocala, Fla./Belleview
Calif./Chaminade	61	Joel Figueroa	OL	6-6	315	Gr.	North Miami, Fla./North Miami
Naples, Fla./Lely	62	Shane McDermott	OL	6-4	290	R-Fr.	Lake Worth, Fla./Palm Beach Central
Burroughs School	63	Tyler Horn	OL	6-4	305	Sr.	Memphis, Tenn./Memphis University School
la./Miami Central	64	Hunter Wells	OL	6-6	300	Fr.	Canton, Ill./Canton
on, Fla./Plantation	65	Brandon Linder	OL	6-6	310	So.	Southwest Ranches, Fla./St. Thomas Aquinas
Southlake Carroll	66	Harland Gunn	OL	6-2	310	Sr.	Omaha, Neb./Central
ker T. Washington	67	Corey King	DL	6-1	270	Fr.	Boca Raton, Fla./West Boca Raton
ker T. Washington	68	Jeremy Lewis	OL	6-4	315	Jr.	West Palm Beach, Fla./Palm Beach Lakes
South Fort Myers	69	Eduardo Lopez	OL	6-0	300	R-So.	Miami, Fla./Southwest Miami
ord, Fla./Seminole	70	Jon Feliciano	OL	6-5	320	R-Fr.	Davie, Fla./Western
Thomas Aquinas	71	Anthony Chickillo	DL	6-4	248	Fr.	Tampa, Fla./Alonso
, Fla./Vero Beach	72	Brandon Washington	OL	6-4	320	Jr.	Miami, Fla./Northwestern/Milford (N.Y.) Academy
Carol City Senior	73	Jermaine Barton	OL	6-7	305	R-Fr.	Fort Lauderdale, Fla./St. Thomas Aquinas
Iomestead Senior	74	Sean McNally	LS	5-10	220	Jr.	Bakersfield, Calif./Garces Memorial/Bakers
, Texas/Hightower	75	Jared Wheeler	OL	6-5	315	R-So.	Hollywood, Fla./American Heritage
Fla./Northwestern	76	Sean Harvey	DL	6-4	265	So.	Largo, Fla./Indian Rocks Christian/UCF
, Miss./Coffeeville	77	Seantrel Henderson	OL	6-8	345	So.	St. Paul, Minn./Cretin-Derham Hall
/Tampa Bay Tech	78	Jermaine Johnson	OL	6-6	320	R-So.	Fort Lauderdale, Fla./Hargrave Military Acad.
ville, Fla./Wakulla	79	Malcolm Bunche	OL	6-7	320	R-Fr.	Newark, Del./Newark
mi, Fla./American	80	Rashawn Scott	WR	6-2	198	Fr.	Melbourne, Fla./Melbourne Central
and, Fla./Kathleen	82	Asante Cleveland	TE	6-5	255	So.	Sacramento, Calif./Christian Brothers
d, Mich./Plymouth	83	Kendal Thompkins	WR	5-10	182	Jr.	Miami, Fla./Northwestern
topher Columbus	84	Cory White	TE	6-6	275	R-So.	Orange Park, Fla./Fleming Island
a./Hollywood Hills	85	Phillip Dorsett	WR	5-9	170	Fr.	Fort Lauderdale, Fla./St. Thomas Aquinas
ni, Fla./Coral Reef	86	Blake Ayles	TE	6-5	265	Sr.	Orange, Calif./Orange Lutheran
-Westlake School	87	Ben Bruneau	WR	6-2	195	Sr.	Opa-Locka, Fla./Monsignor Pace
, Ga./Stephenson	88	Billy Sanders	TE	6-4	245	R-So.	Phoenix, Ariz./Brophy College Prep
coln Way Central	90	Chris Dunckel	DL	6-3	228	Jr.	Bethesda, Md./St. John's College
erbert Henry Dow	90	Ricardo Williams	DL	6-5	220	Fr.	Homestead, Fla./Homestead Senior
Bay/Wake Forest	91	Olsen Pierre	DL	6-4	265	Fr.	Rahway, N.J./Fork Union (Va.) Military Academy
./Sebastian River	92	Jalen Grimble	DL	6-2	280	Fr.	Las Vegas, Nev./Bishop Gorman
, Fla./Vero Beach	93	Luther Robinson	DL	6-3	295	R-So.	Fort Pierce, Fla./Westwood
Ga./North Atlanta	94	Kelvin Cain	LB	6-3	230	So.	Clovis, Calif./Buchanan
ne, Fla./Palm Bay	95	David Perry	TE	6-7	260	R-Fr.	Pembroke Pines, Fla./University School
Fla./Bishop Verot	96	Curtis Porter	DL	6-1	300	So.	Charlotte, N.C./Victory Christian
	97	Adewale Ojomo	DL	6-4	270	Jr.	Hialeah, Fla./Hialeah
a./Glades Central	31						
a./Glades Central Fla./Tampa Jesuit	98	Darius Smith	DL	6-2	360	Jr.	New Britain, Conn./New Britain/Lackawanna

No.		Pos.	Ht.		Class	Hometown/High School/College
1	Allen Hurns	WR	6-3	185	So.	Miami, Fla./Carol City
2	LaRon Byrd	WR	6-4	220	Sr.	Hahnville, La./Hahnville
3	Travis Benjamin	WR	5-10	175	Sr.	Belle Glade, Fla./Glades Central
5	Mike James	RB	5-11	222	Jr.	Haines City, Fla./Ridge Community
6	Lamar Miller	RB	5-11	212	R-So.	Miami, Fla./Killian
7	Vaughn Telemaque	DB	6-2	200	Jr.	Long Beach, Calif./Long Beach Poly
8	Tommy Streeter	WR	6-5	215	Jr.	Miami, Fla./Northwestern
9	Chase Ford	TE	6-6	245	Sr.	Corrigan, Texas/Corrigan-Camden
1	Ryan Williams	QB	6-6	220	So.	Pembroke Pines, Fla./Miramar/Memphis
2	Jacory Harris	QB	6-4	195	Sr.	Miami, Fla./Northwestern
3	Dalton Botts	Р	6-3	198	R-So.	Taft, Calif./Moorpark CC
5	Cameron Dean	Р	6-3	225	Jr.	Gulf Stream, Fla./Saint Andrews
5	Ben Hopfinger	Κ	6-0	195	R-Fr.	Plantation, Fla./St. Thomas Aquinas
6	Spencer Whipple	QB	6-2	205	Sr.	Miami, Fla./Pine Richland (Pa.)
7	Stephen Morris	QB	6-2	210	So.	Miami, Fla./Monsignor Pace
8	Chad Barnes	WR	5-8	170	R-So.	Weston, Fla./Cypress Bay
8	Matt Goudis	K	6-0	160	Fr.	West Hills, Calif./Chaminade
9	Darion Hall	RB	5-11	195	R-Fr.	Naples, Fla./Lely
9	Robert Wright	DB	6-0	180	Fr.	St. Louis, Mo./John Burroughs School
20	Thomas Finnie	DB	5-10	170	Fr.	Miami, Fla./Miami Central
!1	Brandon McGee	DB	6-0	190	Jr.	Plantation, Fla./Plantation
2	Kacy Rodgers	DB	6-2	200	So.	Southlake, Texas/Southlake Carroll
3	Eduardo Clements	RB	5-9	195	So.	Miami, Fla./Booker T. Washington
4	Davon Johnson	DB	6-0	185	Jr.	Miami, Fla./Booker T. Washington
5	Dallas Crawford	DB	5-10	193	Fr.	Fort Myers, Fla./South Fort Myers
6	Ray-Ray Armstrong	DB	6-4	215	Jr.	Sanford, Fla./Seminole
.7	Keion Payne	DB	5-10	185	R-Fr.	Fort Lauderdale, Fla./St. Thomas Aquinas
8	Shawn O'Dare	WR	5-10	190	R-So.	Vero Beach, Fla./Vero Beach
.8	Andrew Swasey	DB	5-10	195	Jr.	Miami, Fla./Miami Carol City Senior
9	JoJo Nicolas	DB	6-1	200	Sr.	Homestead, Fla./Homestead Senior
0	A.J. Highsmith	DB	6-0	195	R-So.	Missouri City, Texas/Hightower
1	Sean Spence	LB	6-0	224	Sr.	Miami, Fla./Northwestern
2	Lee Chambers	DB	5-10	185	Sr.	Coffeeville, Miss./Coffeeville
3	Maurice Hagens	RB	5-11	240	So.	Riverview, Fla./Tampa Bay Tech
4	C.J.Holton	RB	6-1	230	Jr.	Crawfordville, Fla./Wakulla
5	Olivier Vernon	DL	6-4	265	Jr.	Miami, Fla./American
6	Gionni Paul	LB	6-0	230	Fr.	Lakeland, Fla./Kathleen
7	Nathan Gholston	DB	5-7	185	Jr.	Westland, Mich./Plymouth
7	Alex Irastorza	K/P	6-3	190	So.	Miami, Fla./Christopher Columbus
8	Thurston Armbrister	DB	6-3	195	Fr.	Hollywood, Fla./Hollywood Hills
8	David Thompson	RB	5-10	240	Jr.	Miami, Fla./Coral Reef
8	Jordan Tolson	DB	6-1	195	R-Fr.	Inglewood, Calif./Harvard-Westlake School
39	Tyrone Cornileus	DB	6-2	195	So.	Stone Mountain, Ga./Stephenson
0	Jake Wieclaw	Κ	6-2	200	Jr.	New Lenox, III./Lincoln Way Central
1	Garrett Kidd	WR	6-2	170	Fr.	Midland, Mich./Herbert Henry Dow
1	Mike Williams	DB	6-1	170	Gr.	Melbourne, Fla./Palm Bay/Wake Forest
3	John Calhoun	ΤE	6-3	250	Jr.	Micco, Fla./Sebastian River
3	Ken Jackson	DB	5-10	170	Fr.	Vero Beach, Fla./Vero Beach
4	Eddie Johnson	LB	6-1	230	Fr.	Atlanta, Ga./North Atlanta
15	Ramon Buchanan	LB	6-1	222	Sr.	Melbourne, Fla./Palm Bay
6	Hugo Delapenha Jr.	DB	5-11	180	So.	Cape Coral, Fla./Bishop Verot
6	Clive Walford	TE	6-4	245	R-Fr.	Belle Glade, Fla./Glades Central
17	Akil Craig	LB	6-1	215	R-So.	Tampa, Fla./Tampa Jesuit
17	Darris Hughes	RB	5-10	195	So.	Clewiston, Fla./Clewiston

PRONUNCIATION GUIDE			
Erik Akre	Acre	Shayon Green	SHAY-on
Ramon Buchanan	ray-MUHN luh-RON	Davon Johnson	duh-VON
LaRon Byrd	luh-RON	JoJo Nicolas	NICK-o-less
Asante Cleveland	AH-sahn-tay	Adewale Ojomo	ad-uh-WALL-ee o-JO-mo
Dyron Dye	DYE-ron	Keion Payne	KEY-ahn
Jón Feliciano	FAH-lee-see-ah-no	Micanor Regis	muh-connor REE-gis
Nantambu Fentress	nan-tam-BOO	Vaughn Telemaque	TELL-uh-mack
Joel Figueroa	Jo-el fi g-er-OH-uh	Olivier Vernon	OH-liv-ee-ay
Matt Goudis	GOO-dis	Jake Wieclaw	WHY-claw

HURRICANESPORTS.COM . TWITTER: @HURRICANESPORTS . FACEBOOK.COM/MIAMIHURRICANES . THEUFOOTBALL.COM

#### mia ۲ 10 NATIONAL CHAMPIONS . 1983 . 1987 . 1989 . 1991 . 2001

# MIAMI HURRICANES ALPHABETICAL ROSTER

No.	Name	Pos.	Ht.	Wt	Class	Hometown/High School/College	No	Name	Pos.	Ht.	Wt	Class	Hometown/High School/College
51	Erik Akre	LB	6-2	240	R-So.	Granite Bay, Calif./Granite Bay/Saddleback	43	Ken Jackson	DB	5-10	170	Fr.	Vero Beach, Fla./Vero Beach
50	Junior Alexis	DL	6-2	240	Fr.	Los Angeles, Calif./Crenshaw	5	Mike James	RB	5-11	222	Jr.	Haines City, Fla./Ridge Community
38	Thurston Armbrister	DB	6-3	195	Fr.	Hollywood, Fla./Hollywood Hills	24	Davon Johnson	DB	6-0	185	Jr.	Miami, Fla./Booker T. Washington
26	Ray-Ray Armstrong	DB	6-4	215	Jr.	Sanford, Fla./Seminole	44	Eddie Johnson	LB	6-1	230	Fr.	Atlanta, Ga./North Atlanta
86	Blake Ayles	TE	6-5	265	Sr.	Orange, Calif./Orange Lutheran	78	Jermaine Johnson	OL	6-6	320	R-So.	Fort Lauderdale, Fla./Hargrave Military Acad.
18	Chad Barnes	WR	5-8	170	R-So.	Weston, Fla./Cypress Bay	55	Ben Jones	OL	6-5	310	Jr.	Miami, Fla./Northwestern
73	Jermaine Barton	OL	6-7	305	R-Fr.	Fort Lauderdale, Fla./St. Thomas Aguinas	41	Garrett Kidd	WR	6-2	170	Fr.	Midland, Mich./Herbert Henry Dow
3	Travis Benjamin	WR	5-10	175	Sr.	Belle Glade, Fla./Glades Central	67	Corey King	DL	6-1	270	Fr.	Boca Raton, Fla./West Boca Raton
13	Dalton Botts	Р	6-3	198	R-So.	Taft, Calif./Moorpark CC	57	Miles Levine	LB	5-11	220	Gr.	East Montpelier, Vt./Union-23/Vermont
87	Ben Bruneau	WR	6-2	195	Sr.	Opa-Locka, Fla./Monsignor Pace	68	Jeremy Lewis	OL	6-4	315	Jr.	West Palm Beach, Fla./Palm Beach Lakes
45	Ramon Buchanan	LB	6-1	222	Sr.	Melbourne, Fla./Palm Bay	57	Erik Lichter	LB	5-11	225	Jr.	Coconut Grove, Fla./Gulliver Prep
79	Malcolm Bunche	OL	6-7	320	R-Fr.	Newark, Del./Newark	65	Brandon Linder	OL	6-6	310	So.	Southwest Ranches, Fla./St. Thomas Aquinas
2	LaRon Byrd	WR	6-4	220	Sr.	Hahnville, La./Hahnville	69	Eduardo Lopez	OL	6-0	300	R-So.	Miami, Fla./Southwest Miami
94	Kelvin Cain	LB	6-3	230	So.	Clovis, Calif./Buchanan	62	Shane McDermott	OL	6-4	290	R-Fr.	Lake Worth, Fla./Palm Beach Central
43	John Calhoun	TE	6-3	250	Jr.	Micco, Fla./Sebastian River	21	Brandon McGee	DB	6-0	190	Jr.	Plantation, Fla./Plantation
32	Lee Chambers	DB	5-10	185	Sr.	Coffeeville, Miss./Coffeeville	74	Sean McNally	LS	5-10	220	Jr.	Bakersfield, Calif./Garces Memorial/Bakers
71	Anthony Chickillo	DL	6-4	248	Fr.	Tampa, Fla./Alonso	6	Lamar Miller	RB	5-11	212	R-So.	Miami, Fla./Killian
23	Eduardo Clements	RB	5-9	195	So.	Miami, Fla./Booker T. Washington	17	Stephen Morris	QB	6-2	210	So.	Miami, Fla./Monsignor Pace
82	Asante Cleveland	TE	6-5	255	So.	Sacramento, Calif./Christian Brothers	29	JoJo Nicolas	DB	6-1	200	Sr.	Homestead, Fla./Homestead Senior
39	Tyrone Cornileus	DB	6-2	195	So.	Stone Mountain, Ga./Stephenson	28	Shawn O'Dare	WR	5-10	190	R-So.	Vero Beach, Fla./Vero Beach
47	Akil Craig	LB	6-1	215	R-So.	Tampa, Fla./Tampa Jesuit	97	Adewale Ojomo	DL	6-4	270	Jr.	Hialeah, Fla./Hialeah
25	Dallas Crawford	DB	5-10	193	Fr.	Fort Myers, Fla./South Fort Myers	36	Gionni Paul	LB	6-0	230	Fr.	Lakeland, Fla./Kathleen
15	Cameron Dean	Р	6-3	225	Jr.	Gulf Stream, Fla./Saint Andrews	27	Keion Payne	DB	5-10	185	R-Fr.	Fort Lauderdale, Fla./St. Thomas Aquinas
46	Hugo Delapenha Jr.	DB	5-11	180	So.	Cape Coral, Fla./Bishop Verot	95	David Perry	TE	6-7	260	R-Fr.	Pembroke Pines, Fla./University School
85	Phillip Dorsett	WR	5-9	170	Fr.	Fort Lauderdale, Fla./St. Thomas Aquinas	52	Denzel Perryman	LB	6-0	217	Fr.	Coral Gables, Fla./Coral Gables
90	Chris Dunckel	DL	6-3	228	Jr.	Bethesda, Md./St. John's College	91	Olsen Pierre	DL	6-4	265	Fr.	Rahway, N.J./Fork Union (Va.) Military Academy
49	Dyron Dye	TE	6-5	275	R-So.	Sanford, Fla./Seminole	96	Curtis Porter	DL	6-1	300	So.	Charlotte, N.C./Victory Christian
70	Jon Feliciano	OL	6-5	320	R-Fr.	Davie, Fla./Western	54	Micanor Regis	DL	6-3	305	Sr.	Pahokee, Fla./Pahokee
57	Nantambu Fentress	LB	5-9	185	Fr.	Nashville, Tenn./Ensworth	93	Luther Robinson	DL	6-3	295	R-So.	Fort Pierce, Fla./Westwood
61	Joel Figueroa	OL	6-6	315	Gr.	North Miami, Fla./North Miami	56	Marcus Robinson	DL	6-1	255	Sr.	Homestead, Fla./Homestead
20	Thomas Finnie	DB	5-10	170	Fr.	Miami, Fla./Miami Central	22	Kacy Rodgers	DB	6-2	200	So.	Southlake, Texas/Southlake Carroll
9	Chase Ford	TE	6-6	245	Sr.	Corrigan, Texas/Corrigan-Camden	88	Billy Sanders	TE	6-4	245	R-So.	Phoenix, Ariz./Brophy College Prep
99	Marcus Forston	DL	6-3	300	Jr.	Miami, Fla./Northwestern	80	Rashawn Scott	WR	6-2	198	Fr.	Melbourne, Fla./Melbourne Central
58	Jordan Futch	LB	6-3	235	Sr.	Hollywood, Fla./Chaminade Madonna Prep	48	Andrew Smith	DL	6-3	250	Sr.	Coconut Creek, Fla./Monarch
59	James Gaines	LB	6-3	220	So.	Getzville, N.Y./Canisius	98	Darius Smith	DL	6-2	360	Jr.	New Britain, Conn./New Britain/Lackawanna
37	Nathan Gholston	DB	5-7	185	Jr.	Westland, Mich./Plymouth	31	Sean Spence	LB	6-0	224	Sr.	Miami, Fla./Northwestern
53	Sean Goldstein	LB	6-0	232	Jr.	Dresher, Pa./Chestnut Hill Academy	8	Tommy Streeter	WR	6-5	215	Jr.	Miami, Fla./Northwestern
18	Matt Goudis	Κ	6-0	160	Fr.	West Hills, Calif./Chaminade	28	Andrew Swasey	DB	5-10	195	Jr.	Miami, Fla./Miami Carol City Senior
51	Shayon Green	DL	6-3	255	R-So.	Tifton, Ga./Tifton County	7	Vaughn Telemaque	DB	6-2	200	Jr.	Long Beach, Calif./Long Beach Poly
<u>92</u>	Jalen Grimble	DL	6-2	280	Fr.	Las Vegas, Nev./Bishop Gorman	83	Kendal Thompkins	WR	5-10	182	Jr.	Miami, Fla./Northwestern
66	Harland Gunn	OL	6-2	310	Sr.	Omaha, Neb./Central	38	David Thompson	RB	5-10	240	Jr.	Miami, Fla./Coral Reef
33	Maurice Hagens	RB	5-11	240	So.	Riverview, Fla./Tampa Bay Tech	38	Jordan Tolson	DB	6-1	195	R-Fr.	Inglewood, Calif./Harvard-Westlake School
19	Darion Hall	RB	5-11	195	R-Fr.	Naples, Fla./Lely	35	Olivier Vernon	DL	6-4	265	Jr.	Miami, Fla./American
12	Jacory Harris	QB	6-4	195	Sr.	Miami, Fla./Northwestern	46	Clive Walford	TE	6-4	245	R-Fr.	Belle Glade, Fla./Glades Central
76	Sean Harvey	DL	6-4	265	So.	Largo, Fla./Indian Rocks Christian/UCF	72	Brandon Washington		6-4	320		Miami, Fla./Northwestern/Milford (N.Y.) Academy
77	Seantrel Henderson	OL	6-8	345	So.	St. Paul, Minn./Cretin-Derham Hall	64	Hunter Wells	OL	6-6	300	Fr.	Canton, III./Canton
30	A.J. Highsmith	DB	6-0	195	R-So.	Missouri City, Texas/Hightower	75	Jared Wheeler	OL	6-5	315	R-So.	Hollywood, Fla./American Heritage
34	C.J.Holton	RB	6-1	230	Jr.	Crawfordville, Fla./Wakulla	16	Spencer Whipple	QB	6-2	205	Sr.	Miami, Fla./Pine Richland (Pa.)
15	Ben Hopfinger	K	6-0	195	R-Fr.	Plantation, Fla./St. Thomas Aquinas	84	Cory White	ΤE	6-6	275	R-So.	Orange Park, Fla./Fleming Island
63	Tyler Horn	OL	6-4	305	Sr.	Memphis, Tenn./Memphis University School	40	Jake Wieclaw	K	6-2	200	Jr.	New Lenox, Ill./Lincoln Way Central
47	Darris Hughes	RB	5-10	195	So.	Clewiston, Fla./Clewiston	41	Mike Williams	DB	6-1	170	Gr.	Melbourne, Fla./Palm Bay/Wake Forest
1	Allen Hurns	WR	6-3	185	So.	Miami, Fla./Carol City	90	Ricardo Williams	DL	6-5	220	Fr.	Homestead, Fla./Homestead Senior
37	Alex Irastorza	K/P	6-3	190	So.	Miami, Fla./Christopher Columbus	<u>11</u>	Ryan Williams	QB	6-6	220	So.	Pembroke Pines, Fla./Miramar/Memphis
60	Chris Ivory	LS	6-2	230	Sr.	Ocala, Fla./Belleview	19	Robert Wright	DB	6-0	180	Fr.	St. Louis, Mo./John Burroughs School

# Canes DEPTH CHART

Ξ

• Below is Miami's depth chart heading into the Florida State game. Returning starters are listed in bold.

# OFFENSE (PRO)

	· · ·	
WR	8	Tommy Streeter (6-5, 217, Jr.)
	1	Allen Hurns (6-3, 190, So.)
	2	LaRon Byrd (6-4, 222, Sr.)
LT	72	BRANDON WASHINGTON (6-4, 320, JR.)
	79	Malcolm Bunche (6-7, 325, R-Fr.)
LG	66	HARLAND GUNN (6-2, 317, SR.)
	61	Joel Figueroa (6-6, 317, Gr.)
C	63	TYLER HORN (6-4, 305, SR.)
	62	Shane McDermott (6-4, 295, R-Fr.)
RG	65	Brandon Linder (6-6, 310, So.)
	75	Jared Wheeler (6-5, 315, So.)
RT	77	Seantrel Henderson (6-8, 345, So.)
or	70	Jon Feliciano (6-5, 320, R-Fr.)
TE	49	Dyron Dye (6-5, 275, R-So.)
	46	Clive Walford (6-4, 245, R-Fr.)
	9	Chase Ford (6-6, 260, Sr.)
FB	33	Maurice Hagens (5-11, 240, Sr.)
	43	John Calhoun (6-3, 245, Jr.)
QB	12	JACORY HARRIS (6-4, 200, SR.)
	17	Stephen Morris (6-2, 210, So.)
	16	Spencer Whipple (6-2, 205, Sr.)
HB	6	Lamar Miller (5-11, 215, So.)
	5	Mike James (5-11, 222, Jr.)
or	23	Eduardo Clements (5-9, 195, So.)
WR	3	TRAVIS BENJAMIN (5-10, 171, SR.)
	85	Phillip Dorsett (5-9, 178, Fr.)

DEFE	NSE (4	-3)
DE	71	Anthony Chickillo (6-4, 255, Fr.)
	48	Andrew Smith (6-3, 248, Sr.)
DT	97	Adewale Ojomo (6-4, 265, Jr.)
	92	Jalen Grimble (6-2, 280, Fr.)
DT	98	Darius Smith (6-2, 335, Jr.)
	54	MICANOR REGIS (6-3, 300, SR.)
DE	56	Marcus Robinson (6-1, 250, Sr.)
	35	Olivier Vernon (6-4, 265, Jr.)
SLB	58	Jordan Futch (6-3, 235, Sr.)
	94	Kelvin Cain (6-3, 230, So.)
MLB	59	Jimmy Gaines (6-3, 225, So.)
	36	Gionni Paul (6-0, 230, Fr.)
WLB	31	SEAN SPENCE (6-0, 225, SR.)
	52	Denzel Perryman (6-0, 221, Fr.)
СВ	41	Mike Williams (6-1, 182, Gr.)
	32	Lee Chambers (5-10, 185, Sr.)
SS	7	VAUGHN TELEMAQUE (6-2, 202, JR.)
	26	Ray-Ray Armstrong (6-4, 215, Jr.)
FS	29	JOJO NICOLAS (6-1, 195, SR.)
	11	A.J. Highsmith (6-0, 195, Jr.)
	22	Kacy Rodgers (6-2, 195, So.)
СВ	21	Brandon McGee (6-0, 185, Jr.)
	20	Thomas Finnie (5-10, 180, So.)

# SPECIAL TEAMS

PK	40	Jake Wieclaw (6-2, 195, Jr.)	LS	60	
	18	Matt Goudis (6-0, 160, Fr.)		64	
KO	40	Jake Wieclaw (6-2, 195, Jr.)	SS	60	
	18	Matt Goudis (6-0, 160, Fr.)		64	
Ρ	13	Dalton Botts (6-3, 207, R-So.)	PR	3	
	40	Jake Wieclaw (6-2, 195, Jr.)		85	
Н	16	SPENCER WHIPPLE (6-2, 205, SR.)	KR	24	
	13	Dalton Botts (6-3 207, R-So.)	and	3	

LS	60	CHRIS IVORY (6-2, 225, SR.)
	64	Sean McNally (5-10, 220, Jr.)
SS	60	CHRIS IVORY (6-2, 225, SR.)
_	64	Sean McNally (5-10, 220, Jr.)
PR	3	TRAVIS BENJAMIN (5-10, 171, SR.)
	85	Phillip Dorsett (5-9, 178, Fr.)
KR	24	Devon Johnson (6-0, 185, Jr.)
and	3	TRAVIS BENJAMIN (5-10, 171, SR.)
anu	3	

HURRICANESPORTS.COM . TWITTER: @HURRICANESPORTS . FACEBOOK.COM/MIAMIHURRICANES . THEUFOOTBALL.COM



# 2011 University of Miami Football Miami (Fla.) Overall Team Statistics (as of Nov 05, 2011) All games



276 30.7 161 68 83 10 1429 1593 164 306 4.7 158.8	191 21.2 187 91 91 5 1611 1811 200 364
161 68 83 10 1429 1593 164 306 4.7	187 91 91 5 1611 1811 200 364
68 83 10 1429 1593 164 306 4.7	91 91 5 1611 1811 200 364
83 10 1429 1593 164 306 4.7	91 5 1611 1811 200 364
10 1429 1593 164 306 4.7	5 1611 1811 200 364
1429 1593 164 306 4.7	1611 1811 200 364
1593 164 306 4.7	1811 200 364
164 306 4.7	200 364
306 4.7	364
4.7	
150.0	4.4 179.0
15	
	8 1851
	163-248-5
	7.5
	11.4
	205.7
	13
	3462
	612
	5.7
	384.7
	48-886
	10-57
	6-92
	18.5
	5.7
	15.3
	19-8
	44-345
	38.3
	34-1329
	39.1
	34.8
	31:05
	57/127
	45%
	8/15
	53%
19-103	12-72
0	0
36	23
8-10	10-14
0-0	1-2
(28-33) 85%	(26-35) 74%
(23-33) 70%	(16-35) 46%
(36-36) 100%	(21-21) 100%
296624	179108
6/49437	3/59703
	0/0
от <b>Total</b>	
0 276	
0 191	
	2038 150-230-6 8.9 13.6 226.4 19 3467 536 6.5 385.2 33-722 8-86 5-59 21.9 10.8 11.8 13-5 48-362 40.2 29-1199 41.3 37.3 28:55 46/104 44% 8/17 47% 19-103 0 36 8-10 0 0 36 8-10 0 0 36 8-10 0 0 36 8-10 0 0 36 8-10



# 2011 University of Miami Football Miami (Fla.) Overall Individual Statistics (as of Nov 05, 2011) All games



Rushing	gp-gs	att	gain	loss	net	avg	td	lg	avg/g
Lamar Miller	9-9	173	1058	42	1016	5.9	8	59	112.9
Mike James	9-2	61	254	8	246	4.0	5	32	27.3
Eduardo Clements	9-0	10	70	0	70	7.0	1	22	7.8
Jacory Harris	8-8	35	140	78	62	1.8	0	19	7.8
Travis Benjamin	8-7	7	28	9	19	2.7	0	9	2.4
Maurice Hagens	9-3	6	19	0	19	3.2	0	5	2.1
Stephen Morris	4-1	9	24	20	4	0.4	1	13	1.0
Spencer Whipple	9-0	1	0	2	-2	-2.0	0	0	-0.2
TEAM	4-0	4	0	5	-5	-1.2	0	0	-1.2
Total	9	306	1593	164	1429	4.7	15	59	158.8
Opponents	9	364	1811	200	1611	4.4	8	47	179.0

Passing	gp-gs	effic	comp-att-int	pct	yds	td	lg avg/g
Jacory Harris	8-8	166.15	125-195-4	64.1	1757	18	77 219.6
Stephen Morris	4-1	124.29	24-34-2	70.6	265	0	37 66.2
Phillip Dorsett	9-0	564.40	1-1-0	100.0	16	1	16 1.8
Total	9	161.69	150-230-6	65.2	2038	19	77 226.4
Opponents	9	141.69	163-248-5	65.7	1851	13	78 205.7

Receiving	gp-gs	no.	yds	avg	td	lg	avg/g
Tommy Streeter	9-4	32	666	20.8	8	57	74.0
Travis Benjamin	8-7	32	460	14.4	3	77	57.5
Allen Hurns	9-6	22	321	14.6	4	41	35.7
Lamar Miller	9-9	13	58	4.5	1	16	6.4
Clive Walford	9-5	11	106	9.6	0	25	11.8
Phillip Dorsett	9-0	10	120	12.0	1	31	13.3
Mike James	9-2	8	78	9.8	1	36	8.7
Chase Ford	9-7	6	57	9.5	1	33	6.3
LaRon Byrd	9-1	5	50	10.0	0	17	5.6
Eduardo Clements	9-0	4	71	17.8	0	24	7.9
Maurice Hagens	9-3	3	26	8.7	0	13	2.9
Kendal Thompkins	9-0	2	17	8.5	0	14	1.9
Asante Cleveland	8-0	1	6	6.0	0	6	0.8
Rashawn Scott	6-0	1	2	2.0	0	2	0.3
Total	9	150	2038	13.6	19	77	226.4
Opponents	9	163	1851	11.4	13	78	205.7

Punt Returns	no.		vg td	lg
Travis Benjamin	8		).8 0	44
Total	8	86 10	0 8.	44
Opponents	10	57 5	i.7 0	27
Interceptions	no.	yds a	vg td	lg
JoJo Nicolas	2	0 0	0.0	0
Ray-Ray Armstrong	1	0 0	0.0	0
Kelvin Cain	1	59 59	9.0 1	59
Vaughn Telemaque	1	0 0	0.0	0
Total	5	59 11	.8 1	59
Opponents	6	92 15	i.3 1	54
Kick Returns	no.	yds a	vg td	lg
Travis Benjamin	18	458 25	i.4 0	54
Lamar Miller	6	142 23	8.7 0	34
Davon Johnson	2	45 22	2.5 0	24
Phillip Dorsett	2	43 21	.5 0	22
A.J. Highsmith	1	0 0	0.0	0
Maurice Hagens	1	77	.0 0	7
TEAM	1	0 0	0.0	0
Denzel Perryman	1	0 0	0.0	0
Brandon McGee	1	27 27	.0 0	27
Total	33	722 21	.9 0	54
Opponents	48	886 18	8.5 0	39
Fumble Returns	no.	yds a	vg td	lg
Nathan Gholston	1		2.0 0	<u>lg</u> 2
JoJo Nicolas	0	0 0	).0 1	0
Total	1	2 2	2.0 1	0 2
Opponents	2	30 15	i.0 1	30



# 2011 University of Miami Football Miami (Fla.) Overall Individual Statistics (as of Nov 05, 2011) All games



				PAT				
Scoring	td	fg	kick	rush	rcv pas	s dxp	saf	pts
Jake Wieclaw	-	8-10	36-36	-		-	-	60
Lamar Miller	9	-	-	-		-	-	54
Tommy Streeter	8	-	-	-		-	-	48
Mike James	6	-	-	-		-	-	36
Allen Hurns	4	-	-	-		-	-	24
Travis Benjamin	3	-	-	-		-	-	18
JoJo Nicolas	1	-	-	-		-	-	6
Stephen Morris	1	-	-	-		-	-	6
Eduardo Clements	1	-	-	-		-	-	6
Phillip Dorsett	1	-	-	-		-	-	6
Chase Ford	1	-	-	-		-	-	6
Kelvin Cain	1	-	-	-		-	-	6
Total	36	8-10	36-36	-		-	-	276
Opponents	23	10-14	21-21	-	1 1-2	-	-	191

Total Offense	g	plays	rush	pass	total	avg/g
Jacory Harris	8	230	62	1757	1819	227.4
Lamar Miller	9	173	1016	0	1016	112.9
Stephen Morris	4	43	4	265	269	67.2
Mike James	9	61	246	0	246	27.3
Eduardo Clements	9	10	70	0	70	7.8
Travis Benjamin	8	7	19	0	19	2.4
Maurice Hagens	9	6	19	0	19	2.1
Phillip Dorsett	9	1	0	16	16	1.8
Spencer Whipple	9	1	-2	0	-2	-0.2
TEAM	4	4	-5	0	-5	-1.2
Total	9	536	1429	2038	3467	385.2
Opponents	9	612	1611	1851	3462	384.7

Field Goals	fg	pct. 01-19	20-29	30-39	40-49	50-99	lg blk
Jake Wieclaw	8-10	80.0 0-0	2-2	4-4	2-4	0-0	43 1
FG Sequence	Miami (	Fla.)		Орро	nents		
Maryland	(30)			(24),(	29),(28	),23,(32	)
Ohio State	(25)			(22),(	24)		
Kansas State	(39)			46			
Bethune-Cookman	(30)			38			
Virginia Tech	-			(28)			
North Carolina	(41),(43	3),(28)		(20)			
Georgia Tech	47,(39)			-			
Virginia	40			(22),(	24),32		
Duke	-			-			

Punting	no.	yds	avg	lg	tb	fc	i20 5	60+	blk
Dalton Botts	29	1199	41.3	58	3	12	7	4	0
Total	29	1199	41.3	58	3	12	7	4	0
Opponents	34	1329	39.1	60	3	9	5	4	0
Kickoffs	no.	yds	avg	tb	ob	retr	n ne	et y	ydIn
Jake Wieclaw	52	3390	65.2	3	1				
Total	52	3390	65.2	3	1	18.5	i 47.	0	23
Opponents	40	2487	62.2	6	2	21.9	9 41.	1	28

Numbers in (parentheses) indicate field goal was made.



# 2011 University of Miami Football Miami (Fla.) Overall Individual Statistics (as of Nov 05, 2011) All games



All Purpose	g	rush	rcv	pr	kr	ir	total	avg/g
Lamar Miller	9	1016	58	0	142	0	1216	135.1
Travis Benjamin	8	19	460	86	458	0	1023	127.9
Tommy Streeter	9	0	666	0	0	0	666	74.0
Mike James	9	246	78	0	0	0	324	36.0
Allen Hurns	9	0	321	0	0	0	321	35.7
Phillip Dorsett	9	0	120	0	43	0	163	18.1
Eduardo Clemen	9	70	71	0	0	0	141	15.7
Clive Walford	9	0	106	0	0	0	106	11.8
Jacory Harris	8	62	0	0	0	0	62	7.8
Kelvin Cain	6	0	0	0	0	59	59	9.8
Chase Ford	9	0	57	0	0	0	57	6.3
Maurice Hagens	9	19	26	0	7	0	52	5.8
LaRon Byrd	9	0	50	0	0	0	50	5.6
Davon Johnson	9	0	0	0	45	0	45	5.0
Brandon McGee	9	0	0	0	27	0	27	3.0
Kendal Thompki	9	0	17	0	0	0	17	1.9
Asante Clevelan	8	0	6	0	0	0	6	0.8
Stephen Morris	4	4	0	0	0	0	4	1.0
Rashawn Scott	6	0	2	0	0	0	2	0.3
Spencer Whippl	9	-2	0	0	0	0	-2	-0.2
TEAM	4	-5	0	0	0	0	-5	-1.2
Total	9	1429	2038	86	722	59	4334	481.6
Opponents	9	1611	1851	57	886	92	4497	499.7



# 2011 University of Miami Football Miami (Fla.) Overall Defensive Statistics (as of Nov 05, 2011) All games



				Та	ckles		Sacks	Pass o	lefense		Fumbles		blkd	
##	Defensive Leaders	gp-gs	ua	а	tot	tfl/yds	no-yds	int-yds	brup	qbh	rcv-yds	ff	kick	saf
31	Sean Spence	8-8	46	37	83	12.0-37	3.0-23					1		
59	James Gaines	9-8	19	34	53	3.0-7			1					
29	JoJo Nicolas	9-9	28	22	50	2.5-3		2-0	1		1-0	1		
52	Denzel Perryman	9-2	33	15	48	3.0-5	1.0-3			1		2		
7	Vaughn Telemaque	9-9	25	19	44	0.5-1		1-0	1		1-0			
71	Anthony Chickillo	9-6	13	20	33	5.0-18	3.5-13			1	1-0	1	-	
56	Marcus Robinson	9-6	19	12	31	6.5-21	4.0-16		2	1		2		
54	Micanor Regis	8-6	15	15	30	3.0-8	1.0-4		2	1				
21	Brandon McGee	9-9	19	9	28	2.5-11	1.0-8		2					
26	Ray-Ray Armstrong	5-1	15	10	25	0.5-1		1-0	2		1-0			
41	Mike Williams	9-9	15	8	23	1.5-6			1		1-0			
58	Jordan Futch	9-4	9	11	20	2.0-9	1.0-8		2	1	1-0			
48	Andrew Smith	9-4	11	8	19	0.5-1				1			-	
98	Darius Smith	9-4	12	7	19	3.0-12	1.0-3		1					
45	Ramon Buchanan	4-4	11	7	18	2.0-5							1	
97	Adewale Ojomo	8-7	9	9	18	3.5-14	1.5-10			1		1		
32	Lee Chambers	8-0	11	4	15				1					
20	Thomas Finnie	8-0	10	3	13	1.0-4			1					
30	A.J. Highsmith	8-0	7	4	11									
28	Andrew Swasey	9-0	6	3	9				1					
83	Kendal Thompkins	9-0	7	1	8									
23	Eduardo Clements	9-0	6	2	8									
35	Olivier Vernon	3-0	6	1	7	1.0-3					1-0			
39	Tyrone Cornileus	6-0	4	3	7									
40		6-0	5	1	6									
94	Kelvin Cain	6-0	4	2	6			1-59						
99	Marcus Forston	3-3	3	2	5	1.0-6	1.0-6		-		•	1	-	
91	Olsen Pierre	7-0	3	1	4	0.5-0		•						
36	Gionni Paul	6-0	1	3	4	0.0 0			•		•		•	
22	Kacy Rodgers	7-0	2	1	3	1.0-1		·						
24	Davon Johnson	9-0	2	1	3	1.0 1		•	•		•	•	•	•
51	Shayon Green	2-0	1	2	3	0.5-1		•	•			·	•	·
85	Phillip Dorsett	9-0	•	2	2	0.0 1		•	•		•	•	•	•
37	Nathan Gholston	5-0	. 1	1	2			•	·		1-2		•	·
70	Jon Feliciano	7-6	2		2			•	•		12	•	•	•
2	LaRon Byrd	9-1	2	•	2						•		•	·
5	Mike James	9-2	2	•	2			•	•		•	1	•	•
87	Ben Bruneau	1-0	1	·	1		•	•	•		•	1	•	- i
43	John Calhoun	9-0	1	•	1		•	•	•	•	•	•	•	•
90	Chris Dunckel	2-0	1	•	1		•	•	•			·	•	·
90 76	Sean Harvey	2-0 1-0	1	•	1	•	•	•	•	•	•	•	•	•
	Dalton Botts	9-0	1	1	1		•	•	•		•	•	•	i i
13	Shane McDermott	9-0 9-0	•	-	=	•		•	•	•	•	•		•
62 1	Allen Hurns		1	1	1 1			•	•	•	•	·	•	
1		9-6		•				•	•	•	•	•	•	•
40	Jake Wieclaw	9-0	1	•	1			•	•	•		·	•	
6	Lamar Miller	9-9	201		672		10 100							
	Total	9	391	282	673	56-174	19-103	5-59	18	7 9	8-2	10	1	
	Opponents	9	332	192	524	41-139	12-72	6-92	26	9	4-30	6	1	



# 2011 University of Miami Football Miami (Fla.) Combined Team Statistics (as of Nov 05, 2011) All games



<ul> <li>* Sep 05, 2011 Sep 17, 2011 Sep 24, 2011 Oct 01, 2011</li> <li>* Oct 08, 2011</li> <li>* Oct 15, 2011</li> <li>* Oct 22, 2011</li> <li>* Oct 27, 2011</li> </ul>	Opponent at Maryland #17 OHIO STA BETHUNE-CO at #21 Virginia at North Carolir #20 GEORGIA VIRGINIA DUKE Conference gam	TE OKM Tech 1a TECI			L W L W W U	Score 24-32 24-6 24-28 45-14 35-38 30-24 24-7 21-28 49-14	At 5287 6627 4378 4038 6623 6000 4371 4040 6205	75 79 36 37 33 30 00 6 33
Rushing Lamar Miller Mike James Eduardo Clements Jacory Harris Travis Benjamin Maurice Hagens Stephen Morris Spencer Whipple TEAM Total Opponents	gp-gs 9-9 9-0 8-8 8-7 9-3 4-1 9-0 4-0 9 9	att 173 61 10 35 7 6 9 1 4 306 364	gain 1058 254 70 140 28 19 24 0 0 1593 1811	8 0 78 9 0 20 20 2 5 164	net 1016 246 70 62 19 19 4 -2 -5 1429 1611	avg 5.9 4.0 7.0 1.8 2.7 3.2 0.4 -2.0 -1.2 4.7 4.4	td         lg           8         59           5         32           1         22           0         19           0         9           1         13           0         0           15         59           8         47	avg/g 112.9 27.3 7.8 2.4 2.1 1.0 -0.2 -1.2 158.8 179.0
Passing Jacory Harris Stephen Morris Phillip Dorsett Total Opponents		eff 166.1 124.2 564.4 161.6 141.6	15 125 29 24 10 1 59 150	<b>p-att-in</b> 5-195-4 1-34-2 1-1-0 3-230-6 3-248-5	64 70 100 65	1.1 17 ).6 2 ).0 5.2 20	yds         td           757         18           265         0           16         1           038         19           351         13	lg avg/g 77 219.6 37 66.2 16 1.8 77 226.4 78 205.7
Receiving Tommy Streeter Travis Benjamin Allen Hurns Lamar Miller Clive Walford Phillip Dorsett Mike James Chase Ford LaRon Byrd Eduardo Clements Maurice Hagens Kendal Thompkins Asante Cleveland Rashawn Scott Total Opponents	gp-gs 9-4 8-7 9-6 9-9 9-5 9-0 9-2 9-7 9-1 9-0 9-3 9-0 8-0 6-0 9 9	no. 32 32 22 13 11 10 8 6 5 4 3 2 1 1 150 163	yds 666 460 321 58 106 120 78 57 50 71 26 17 6 2 2038 1851	avg 20.8 14.4 14.6 4.5 9.6 12.0 9.8 9.5 10.0 17.8 8.7 8.5 6.0 2.0 13.6 11.4	td 8 3 4 1 0 1 1 1 0 0 0 0 0 0 0 0 19 13	lg 57 77 41 16 25 31 36 33 17 24 13 14 6 2 77 78	avg/g 74.0 57.5 35.7 6.4 11.8 13.3 8.7 6.3 5.6 7.9 2.9 1.9 0.8 0.3 226.4 205.7	
Field Goals Jake Wieclaw	<b>fg</b> 8-10	<b>pct.</b> 80.0	01-19 0-0	20-29 2-2	30-39 4-4	40-49 2-4	50-99 0-0	<b>lg blk</b> 43 1
Scoring Jake Wieclaw Lamar Miller Tommy Streeter Mike James Allen Hurns Travis Benjamin Phillip Dorsett Chase Ford JoJo Nicolas Kelvin Cain Stephen Morris Eduardo Clements Total Opponents	td fg - 8- 9 - 8 - 6 - 4 - 3 - 1 - 1 - 1 - 1 - 36 8- 23 10-	10	kick 36-36 - - - - - - - - - - - 36-36 21-21	PAT rush - - - - - - - - - - - - - - - - - -		pass - - - - - - - - - - - - - - 1-2	dxp saf   	pts 60 54 48 36 24 18 6 6 6 6 6 276 191
<u>Score by Quarters</u> Miami (Fla.) Opponents	5 1s 55 35	5 8	nd 3ro 33 52 74 30	2 86	C	) 2	otal 276 191	

<b>Record:</b> All games Conference	Overall 5-4 3-3 2-1	4	me -2 -1	Aw 1- 1-	2 2	Neutral 0-0 0-0 0-0
Non-Conference Team Statistics FIRST DOWNS Rushing Passing Penalty RUSHING YARDAG Rushing Attempts Average Per Rush Average Per Game TDS Rushing PASSING YARDAG Comp-Att-Int Average Per Pass Average Per Catch Average Per Catch Average Per Game TDS Passing TOTAL OFFENSE Average Per Game KICK RETURNS: #- PUNT RETURNS: #- FUMBLES-LOST PENALTIES-Yards PUNTS-AVG TIME OF POSSESS	e E Yards -Yards ards SION/Game		2	0- UM 161 68 83 10 1429 306 4.7 158.8 15 2038 -230-6 8.9 13.6 226.4 19 3467 6.5 385.2 33-722 8-86 5-59 13-5 48-362 9-41.3 28:55	0	0-0 <b>OPP</b> 187 91 5 1611 364 4.4 179.0 8 1851 163-248-5 7.5 11.4 205.7 13 3462 5.7 384.7 384.7 48-886 10-57 6-92 19-8 44-345 34-39.1 31:05
3RD-DOWN Conver 4TH-DOWN Conver JoJo Nicolas Ray-Ray Armstrong Vaughn Telemaque Kelvin Cain		<b>yds</b> 0 0 59	<b>avg</b> 0.0 0.0 0.0	46/104 8/17 td 0 0 0 1	lg 0 0 59	57/127 8/15
Punting Dalton Botts	no.		vg lo	g tb		20 50+ blk 7  4  0
<b>Punt Returns</b> Travis Benjamin Total Opponents	<b>no</b> . 8 8 10		<b>avg</b> 10.8 10.8 5.7	0	<b>lg</b> 44 44 27	
Kick Returns Travis Benjamin Lamar Miller Davon Johnson Phillip Dorsett Denzel Perryman Brandon McGee A.J. Highsmith TEAM Maurice Hagens Total Opponents	no. 18 6 2 2 1 1 1 1 1 33 48	142 45 43 0 27 0 0 7	avg 25.4 23.7 22.5 21.5 0.0 27.0 0.0 7.0 21.9 18.5	0 0 0 0 0 0 0 0 0	lg 54 34 22 0 27 0 27 0 7 54 39	
All Purpose Lamar Miller Travis Benjamin Tommy Streeter Mike James Allen Hurns Total Opponents	g         rush           9         1016           8         19           9         0           9         246           9         0           9         1429           9         1611	rcv 58 460 666 78 321 2038 1851	86 0 0 0 86		0 0 0 0 59	total         avg/g           1216         135.1           1023         127.9           666         74.0           324         36.0           321         35.7           4334         481.6           4497         499.7
Total Offense Jacory Harris Lamar Miller Stephen Morris Mike James Eduardo Clements Total Opponents	g 8 9 4 9 9 9 9 9	43 61 10 536	rush 62 1016 4 246 70 1429 1611	pass 1757 0 265 0 0 2038 1851	tot 181 101 26 24 346 346	19 227.4 16 112.9 59 67.2 16 27.3 70 7.8 57 385.2





Date	Opponent		Score	Overall	Conference	Time	Attend
* Sep 05, 2011	at Maryland	L	24-32	0-1	0-1	3:17	52875
Sep 17, 2011	#17 OHIO STATE	W	24-6	1-1	0-1	3:00	66279
Sep 24, 2011	KANSAS STATE	L	24-28	1-2	0-1	3:06	43786
Oct 01, 2011	BETHUNE-COOKMAN	W	45-14	2-2	0-1	3:23	40387
* Oct 08, 2011	at #21 Virginia Tech	L	35-38	2-3	0-2	3:21	66233
* Oct 15, 2011	at North Carolina	W	30-24	3-3	1-2	3:24	60000
* Oct 22, 2011	#20 GEORGIA TECH	W	24-7	4-3	2-2	3:01	43716
* Oct 27, 2011	VIRGINIA	L	21-28	4-4	2-3	3:07	40403
* Nov 05, 2011	DUKE	W	49-14	5-4	3-3	3:06	62053

\* = Atlantic Coast Conference game



# 2011 University of Miami Football Miami (Fla.) Team Game-by-Game (as of Nov 05, 2011) All games



## TEAM STATISTICS

						I LAW 3	IAI	131103											
			ſ	Rushing	1 1	Receiving			Pas	sing	1	Kic	k Retu	rns	[	Punt R	Returns	:	tot
Date	Opponent		no.	yds td		yds td	lq	cmp-	-att-int	υ.	td Ig	no.		td	lg no				off
Sep 05	at Maryland		40	172 3		195 0			9-28-2	195	0 37	8	170				0 0		367
Sep 17	OHIO STATE		42	240 1			29		5-23-2	123	2 29	2	37				4 0		363
Sep 24	KANSAS STATE		27	139 1		272 2			1-31-1	272	2 34	5	117				7 0		411
Oct 01	BETHUNE-COOKMAN		24	126 3		209 2			5-20-0	209	2 56	2	61				4 0		335
Oct 08	at Virginia Tech		38	236 1		283 4			4-22-0	283	4 77	3	39				7 0		519
Oct 15	at North Carolina		27	44 0	11 20	267 3	30	20	0-30-0	267	3 30	4	42	0	19	1 -	7 0	0	311
Oct 22	GEORGIA TECH		41		18 8	140 0	48	8	3-23-1	140	0 48	1	48	0	48	1 -	2 0	0	262
Oct 27	VIRGINIA		28	85 0	19 23	347 3	57	23	3-32-0	347	3 57	6	175	0	54	0	0 0	0	432
Nov 05	DUKE		39	265 4		202 3			4-21-0	202	3 36	2	33	0	~~		3 0		467
			306	1429 15	59 150	2038 19			-230-6		19 77	33	722				6 0		3467
Opponer	nts		364	1611 8	47 163	1851 13	78	163-	248-5	1851	13 78	48	886	0	39 1	05	7 0	27	3462
	played: 9																		
	rush: 4.7																		
• •	catch: 13.6																		
	iciency: 161.69																		
	avg: 21.9																		
	avg: 10.8 ose avg/game: 481.6																		
	ense avg/gm: 385.2																		
10(01011			т	ackles	1	Sacks	I	Fumble		Pass	Defense		Blko	Ч	PAT At	tomnt	۰ I		
Date	Opponent	ua	a	total	tfl-yds	no-yds			r-yds	int-yds	qbh	brup			kick i		rcv	saf	pts
	at Maryland	49	34	83	5.0-13	0.0-0		0	0-0	1-0	0	2		0	3-3	0	0	0	24
	OHIO STATE	36	22	58	3.0-12	2.0-10		1	1-0	1-0	1	1	(	0	3-3	0	0	0	24
	KANSAS STATE	35	36	71	8.0-28	4.0-18		2	0-0	0-0	0	1		1	3-3	0	0	0	24
	BETHUNE-COOKMAN	60	30	90	10.0-43	7.0-39		2	1-0	1-59	0	4	(	0	6-6	0	0	0	45
Oct 08	at Virginia Tech	30	46	76	6.0-15	0.0-0		1	1-0	0-0	0	0	(	0	5-5	0	0	0	35
	at North Carolina	51	40	91	8.0-32	4.0-23		2	2-2	0-0	4	1	(	0	3-3	0	0	0	30
	GEORGIA TECH	50	12	62	6.0-14	2.0-4		2	2-0	1-0	0	3		0	3-3	0	0	0	24
	VIRGINIA	40	26	66	6.0-13	0.0-0		0	0-0	0-0	1	4		0	3-3	0	0	0	21
Nov 05	DUKE	40	36	76	4.0-4	0.0-0		0	1-0	1-0	1	2		0	7-7	0	0	0	49
		391	282	673	56.0-174	18.0-94		10	8-2	5-59	7	18			36-36	0	0	0	276
Opponer	nts	332	192	524	41.0-139	12.0-72	l	6	4-30	6-92	9	26		1	21-21	0	1	0	191
	1				Dun	ting				1	Field	d Goa	lc	I.		Kic	koffs		
Date	Opponent	no.	yd	s avg	long	blkd	tb	fc	50+	i20	md-att	lon		h	no. y	ds	avg	tb	ob
-	at Maryland	2	<b>j</b> u 7		41	0	0	1	0	0	1-1		0			22	64.4	0	0
	OHIO STATE	4	19		58	0	0	2	1	0	1-1			0		33	58.2	0	
	KANSAS STATE	4	15		42	0	1	3	0	1	1-1			0		94	58.8	1	0
	BETHUNE-COOKMAN	3	11		42	0	0	2	0	1	1-1			0		26	65.8	0	
	at Virginia Tech	2	8		46	0	0	0	0	0	0-0			0		08	68.0	-	1
	at North Carolina	5	17			0	0	2	0	0	3-3			0		59	65.6		0
	GEORGIA TECH	4	18		58	0	1	0	2	2	1-2		9	1	53	49	69.8	2	
Oct 27	VIRGINIA	3	12	9 43.0	58	0	0	2	1	2	0-1		0 (	0	4 2	63	65.8	0	0
Nov 05	DUKE	2	8	9 44.5		0	1	0	0	1	0-0			0		36	67.0	0	
		29	119	9 41.3	58	0	3	12	4	7	8-10	4	3 ´	1	52 33	90	65.2	3	1
Opponer	nts	34	132	9 39.1	60	0	3	9	4	5	10-14	3	2 1	1	40 24	87	62.2	6	2
										-									



# 2011 University of Miami Football Miami (Fla.) Opponent Game-by-Game (as of Nov 05, 2011) All games



# **OPPONENT STATISTICS**

Date         Opponent         no         vds         id         no         vds         vds         id         no								////011											
Date         Opponent         no.         vds u         jd         no.         vds u         jd         no.         vds u         jd         of         vds         jd         jd         of         vds         jd         jd         of         vds         jd         jd         of         vds         jd         of         vds         jd         jd         vds         jd         jd         vds         jd         jd         vds         jd         jd         vds         jd         jd         jd         vds         jd         jd<			R	ushina	1 1	Receivina			Pas	ssina		Kic	k Retu	rns		Punt F	eturns	.	tot
Sep 05       at Maryland       34       151       0       1       2       0       1       1       2       0       2       0       2       0       2       0       2       0       2       0       2       0       2       0       2       0	Date Opponent					•	la	cmp		σ.	td la								
Sep 24       KANSAS STATE       44       265       2       47       12       133       2 34       1218-0       133       2 34       12       133       2 34       12       133       2 34       13       2 34       13       2 34       13       11       17       0       17       14       13       14       1       17       0       17       14       1       13       0       17       14       13       14       11       17       77       0       17       73       13       23       14       14       11       13       13       13       13       13       14																1			
Oct 01         BETHUNE-COCKMAN         46         219         1 37         23         203         1 23         203         1 23         203         1 23         203         1 23         203         1 23         203         1 23         203         1 23         203         1 23         203         1 23         203         1 23         203         1 23         203         1 23         203         1 23         203         1 23         203         203         203         203         233         203         233         203         233         203         233         203         233         203         203         233         203         203         233         203	Sep 17 OHIO STATE		37	174 0	17 4	35 0	12		4-18-1	35	0 12	4	71	0	26	2 3	2 0	27	209
Oct 08         at Wrighina Tech         38         77.2         1         71         41         1         20         23         30         3         60         5         88         0         23         1         17         0         17         4         18         429          Oct 22         GEORGA         11         1         7         77         0         17         74         17         0         17         3         45         0         23         1         9         0         0         2         47           Oct 27         VIRGINIA         42         207         0         37         1         10         10         10         11         10         0         1         10         11         10         0         11         10         0         11         10         0         11         10         10         11         11         11         11         11         11         10         10         11         10         10         11         10         11         10         10         11         10         10         11         10         10         11         10         11         10	Sep 24 KANSAS STATE		44	265 2	47 12	133 2	34	12	2-18-0	133	2 34	4	64	0	21	0	0 0	0	398
Cit 15         at North Carolina         42         14         1         20         29         28         2         39         7         17         0         39         3         13         0         18         42           Oct 22         CEORGA TECH         48         14         1         7         77         17         71.41         77         0         17         34         45         0         2         470           Nov 05         DUKE         33         148         1         14         22         2.33         78         14         59         0         28         1         2         0         2         470           Marit (Fia)         306         1429         15         59         150         20.38         19         77         33         72         0         54         8         6         44         3467           Games played: 9         Awg per catch: 11.4         Pass efficiency: 11.69         Kst ret avgr. 15.7         7         1         0         2.2         1         0         0         2.2         0         0         3         72.0         0         3         0         0.0         0         32 <td>Oct 01 BETHUNE-COOKMAN</td> <td></td> <td></td> <td></td> <td></td> <td></td> <td>23</td> <td></td> <td></td> <td></td> <td>1 23</td> <td>8</td> <td></td> <td>0</td> <td></td> <td></td> <td></td> <td>0</td> <td></td>	Oct 01 BETHUNE-COOKMAN						23				1 23	8		0				0	
Oct 22         GEORGIA TECH (MGNIA)         48         134         1         1         7         7         0         17         3         45         0         2         1         9         0 <th< td=""><td>5</td><td></td><td></td><td></td><td></td><td></td><td></td><td></td><td></td><td></td><td></td><td></td><td></td><td></td><td></td><td></td><td></td><td></td><td></td></th<>	5																		
Oct 27         VIRGINIA         42         207         0         37         12         203         378         4         59         0         28         1         2         0         0         0         0         0         0         0         3         18         14         14         2         194         1         30         22-32-1         194         1         30         8         15         0         21         1         0         0         0         332           Mami (Fla.)         306         1429         15         59         150         2038         19         77         33         722         0         54         8         86         0         44         36           Games played: 9         Avg per trist: 4         Avg per tris: 4         Avg per tris: 4         Avg per																			
Nov 05         DUKE         33         148         1         1         21         1         30         8         1         1         0         0         0         9         142           Mamil (Fla.)         306         1429         15         59         150         138         18         18         886         0         31         10         57         0         27         3462           Games played: 9         306         1429         15         59         150         2038         19         71         33         722         0         54         8         86         0         44         3467           Games played: 9         Avg per catch. 114         Pass Ediciency: 141.69         North 14         Pass Defense         Bikd         PAT Attempts         kick rush rev         saf         pts           Total offense avg/gen: 384.7         Tackles         Sev 05         at Maryland         37         50         87         6.0-22         2.0-12         2         2.57         0         1         0         2.2         0         0         0         0         2.2         0         0         0         2.2         0         0         0         2																			
364         1611         8         47         163         185         13         78         163/248-5         1851         13         78         163/248-5         1851         13         78         163/248-5         1851         13         78         163/248-5         1851         13         78         163/248-5         13         78         163/248-5         13         78         163/248-5         13         78         163/248-5         13         78         163/248-5         13         78         163/248-5         13         78         163/248-5         13         78         163/248-5         13         78         163/248-5         13         78         163/248-5         13         78         163/248-5         163/248-5         13         78         163/248-5         13         78         163/248-5         185         13         78         163/248-5         13         78         163/248-5         13         78         163/248-5         13         78         163/248-5         13         78         163/248-5         13         78         163/248-5         13         78         163/248-5         13         163/248-5         13         163/248-5         163/248-5         163/248-5         163/248																•		_	
Miami (Fla.)       306       1429       15       59       150       2038       19       77       33       722       0       54       8       86       0       44       3467         Games played: 9 Avg per rush: 4.4 Avg per rush: 1.4       Avg per rush: 4.4       Avg per rush: 1.14       Pass efficiency: 141.69       Kick rel avg: 18.5       Punt rel avg: 5.7       Rel avg/gm: 384.7       Pass Defense       Blkd       PAT Attempts       saf       pts	NOV US DUKE																		
Games played: 9 Aug per rush: 4.4 Avg per rush: 4.4 Avg per rush: 1.4 Pass efficiency: 141.09 Kick ret avg: 18.5 Punt ret avg: 18.5 Punt ret avg: 5.7 All purpose avg/game: 499.7 Total offense avg/gm: 384.7       Bikd       PAT Attempts         Date       Qagonent       ua       a total       Punt ret avg: 5.7 Total offense avg/gm: 384.7         Date       Opponent       ua       a total       Punt ret avg: 5.7 Total offense avg/gm: 384.7         Date       Opponent       ua       a total       Punt ret avg: 5.7 Total offense avg/gm: 384.7         Colspan="2">Colspan="2">Bikd       PAT Attempts       saft pict kick rush rov saft pist Sep 05 at Maryland       Saft pict kick rush rov saft pist Sep 05 at Maryland       Saft pict kick rush rov saft pist Sep 05 at Maryland         Colspan="2">Colspan="2">Bikd       PAT Attempts         Virginia Tech       22       64       30       Opto Maryland       Saft pict pict pict pict pict pict pict pic	Miami (Ela.)																		
Avg per cach:       1.4         Pass efficiency:       11.4         Pass efficiency:       11.4         Pass efficiency:       11.69         Kick ret avg:       18.5         Punt ret avg:       5.7         All purpose avg/game:       384.7         Date       Opponent       ua       a       total       ff       fryds       int-yds       qbh       brup       kick       kick       rus       saf       pts         Sep 05       at Maryland       37       50       87       6.022       2.0-12       2       2.30       2.57       0       1       0       2.2       0       <	IVIIdITII (FId.)	I	300	1429 15	94 190	2038 19	11	150-	-230-0	2038	19 //	33	122	0	94 <b> </b>	8 6	0 0	44	3407
Avg per cach:       1.4         Pass efficiency:       11.4         Pass efficiency:       11.69         Kick ret avg:       18.5         Punt ret avg:       5.7         All purpose avg/game:       39.7         Total offense avg/gm:       38.7         Date       Opponent       ua       a       total       tfl-yds       int-yds       ph/s       bits       kick       rus       saf       pts         Sep 05       at Maryland       37       50       87       6.022       2.0-12       2       2.30       2.57       0       1       0       2.2       0	Games played: 9																		
Avg per calch: 11.4         Pass efficiency: 141.69         Kick ret avg: 5.7         All purpose avg/game: 499.7         Total offense avg/gm: 384.7         Date       Opponent       ua       a       total       tityds       provids       ff       fryds       ght/ds       pass       p																			
Pass efficiency: 141.69 Kick ret avg: 18.5 Punt ret avg: 5.7       Tackles       Sacks       Fumble       Pass Defense       Bikd       PAT Attempts       saf       pts         Date       Opponent       ua       a       total       tflyds       noyds       ff       fryds       thlyds       thlyds       kkick rush       rck       saf       pts         Sep 05       tflwards       37       50       87       6.0-22       2.0-12       2.30       2.57       0       1       0       2.2       0																			
Kick relavg: 18.5         Punt retavg: 5.7         All purpose avg/game: 499.7         Total offense avg/game: 490.7																			
All purpose avg/game: 499.7 Total offense avg/gm: 384.7       Tackles       Sacks       Fumble       Pass Defense       Bild       PAT Attempts       kick       ki																			
Total offense avgrgm: 384.7         Tackles         Tackles         Noveds         Fumble         Pass Defense         Bild         PAT Attempts           Sep 05         at Maryland         37         50         87         6.0-22         2.0-12         2         2-30         2-57         0         1         0         2.2         0         0         0         32           Sep 17         OHIO STATE         42         2.2         64         3.0-4         0.0-0         1         0         2.2         0         0         0         0         6           Sep 17         OHIO STATE         42         2.2         64         3.0-4         0.0-0         1         10         2.2         0         0         0         2           Sep 17         OHIO STATE         32         6         38         4.0-16         2.0-12         1         1         0         0         2.2         0 </td <td>Punt ret avg: 5.7</td> <td></td>	Punt ret avg: 5.7																		
Date         Opponent         ua         a         total         tfl-yds         Fumble         Pass Defense         Bikd         PAT Attempts           Sep 05         at Maryland         37         50         87         6.0-22         2.0-12         2         2-30         2-2-37         0         0.2-2         0         0         32           Sep 05         at Maryland         37         50         87         6.0-22         2.0-12         2         2-30         2-2-37         0																			
Date         Opponent         ua         a         total         tfl-yds         no-yds         ff         fr-yds         int-yds         pts         kick         rush         rcv         saf         pts           Sep 05         at Maryland         37         50         87         6.0-22         2.0-12         2         2-30         2-57         0         1         0         2-2         0         0         0         32           Sep 17         OHIO STATE         42         22         64         3.0-4         0.0-0         0         0         1         0         3         0         4-4         0         0         0         22           Oct 01         BETHUNE-COOKMAN         32         6         38         4.0-16         2.0-12         1         1-0         0<00	Total offense avg/gm: 384.7		_						ı	_	_		1	л					
Sep 05 at Maryland       37       50       87       6.0-22       2.0-12       2       2.30       2.57       0       1       0       2.2       0       0       32         Sep 17       OHIO STATE       42       22       64       3.0-4       0.0-0       1       0-0       2.19       0       3       0       0-0       0       0       6       6         Sep 17       OHIO STATE       37       18       55       1.0-2       0.0-0       0       0-0       1       10       0       2.2       0       0       0       6       6       0       0       0       11       0       3       0       2.2       0       0       0       6       3       0 </td <td>Data Ormanant</td> <td></td> <td></td> <td></td> <td>10</td> <td></td>	Data Ormanant				10														
Sep 17         OHIO STATE         42         22         64         3.04         0.00         1         0-0         2.19         0         3         0         0-0         0         0         6           Sep 24         KANSAS STATE         37         18         55         1.0-2         0.0-0         0         0-0         1         10         3         0         4-4         0         0         28           Oct 08         BTHUNE-COOKMAN         32         6         65         60.24         3.0-16         0         0-0         6         2         0         5.5         0         0         33         0         0         2.2         0         0         33         0         0         2.2         0         0         33         0         0         2.2         0         0         0         33         0         0         2.2         0         0         0         33         0         0         2.2         0	••											Drup 1		_					<u>pis</u>
Sep 24       KANSAS STATE       37       18       55       1.0-2       0.0-0       0       0-0       1-11       0       3       0       4-4       0       0       0       28         Oct 01       BETHUNE-COOKMAN       32       6       38       4.0-16       2.0-12       1       1-0       0-0       1       3       0       2-2       0       0       0       14         Oct 08       at Virginia Tech       29       36       65       6.0-24       3.0-16       0       0-0       0.0       6       2       0       5.5       0       0       0       33       0       0       22       0       0       0       33       0       0       0       22       0       0       0       33       0												ر ۱		-			-		
Oct 01         BETHUNE-COOKMAN         32         6         38         4.0-16         2.0-12         1         1-0         0-0         1         3         0         2-2         0         0         0         14           Oct 08         at Virginia Tech         29         36         65         6.0-24         3.0-16         0         0-0         6         2         0         5.5         0         0         0         38           Oct 15         at North Carolina         39         16         55         7.0-27         2.0-15         0         0-0         0         2         4         0         3.3         0         0         0         24           Oct 22         GEORGIA TECH         37         6         43         5.0-12         0.0-0         0         0         0         0         3         0         2-2         0         1         0         28           Nov 05         DUKE         37         22         59         1.0-1         0.0-0         0         0         0         0         0         14         0         14           Mami (Fla.)         391         282         673         56.0-174         18.0-94 <td>•</td> <td></td> <td>_</td> <td></td> <td></td> <td></td> <td></td> <td></td>	•													_					
Oct 08       at Virginia Tech       29       36       65       6.0-24       3.0-16       0       0-0       6       2       0       5-5       0       0       0       33         Oct 15       at North Carolina       39       16       55       7.0-27       2.0-15       0       0-0       0-0       2       4       0       3-3       0       0       0       24         Oct 22       GEORGIA TECH       37       6       43       5.0-12       0.0-0       0       0-0       1-5       0       5       1       1-1       0       0       7         Oct 27       VIRGINIA       42       16       58       8.0-31       3.0-17       2       1-0       0-0       0       2       2       0       0       10       28         Nov 05       DUKE       37       22       59       1.0-1       0.0-0       0       0       0       0       0       2       2       0       0       10       191         Miami (Fla.)       391       282       673       56.0-174       18.0-94       10       8-2       5-59       7       18       1       36-36       0       <	· · ·											3		-			-		
Oct 15       at North Carolina       39       16       55       7.0-27       2.0-15       0       0-0       2       4       0       3-3       0       0       24         Oct 22       GEORGIA TECH       37       6       43       5.0-12       0.0-0       0       0-0       1-5       0       5       1       1-1       0       0       7         Oct 27       VIRGINIA       42       16       58       8.0-31       30.017       2       1-0       0-0       0       3       0       2.2       0       1       0       0       7         Nov 05       DUKE       37       22       59       1.0-1       0.0-0       0       0       0       0       2.2       0       1       0       14         Miami (Fla.)       391       282       673       56.0-174       18.0-94       10       8-2       5-59       7       18       1       36-36       0       0       2.72       0       1       1       0       2.72       0       1       1       0       0       2.72       0       1       0       1       1       0       0       1       1											-	2		-					
Oct 22       GEORGIA TECH       37       6       43       5.0-12       0.0-0       0       0-0       1-5       0       5       1       1-1       0       0       7         Oct 27       VIRGINIA       42       16       58       8.0-31       3.0-17       2       1-0       0-0       0       3       0       2-2       0       0       0       1       0       28         Nov 05       DUKE       37       22       59       1.0-1       0.0-0       0       0-0       0       2       0       2-2       0       0       0       1       0       18       1       0       0       0       14       0       0       14       0       0       0       14       0       0       0       14       0       0       0       14       0       0       0       14       0	.,		16					0	0-0	0-0		4		0	3-3	0	0	0	
Nov 05         DUKE         37         22         59         1.0-1         0.0-0         0         0-0         0         2         0         2-2         0         0         14           332         192         524         41.0-139         12.0-72         6         4-30         6-92         9         26         1         21-21         0         1         0         191           Miami (Fla.)         391         282         673         56.0-174         18.0-94         10         8-2         5-59         7         18         1         36-36         0         0         276           Punting         Field Goals         Kickoffs           Date         Opponent         no.         yds         avg         long         blkd         tb         fc         50+         i20         md-att         long         blkd         no.         yds         avg         tb         ob           Sep 05         at Maryland         1         48         48.0         48         0         0         0         1         4-5         32         0         8         468         58.5         0         0           Sep	Oct 22 GEORGIA TECH	37	6	43	5.0-12	0.0-0		0	0-0	1-5	0	5		1	1-1	0	0	0	
Bate         Opponent         no.         yds         avg         long         blkd         tb         fc         5-59         7         18         1         21-21         0         1         0         191           Miami (Fla.)         391         282         673         56.0-174         18.0-94         10         8-2         5-59         7         18         1         36-36         0         0         276           Date         Opponent         no.         yds         avg         long         blkd         tb         fc         50+         i20         md-att         long         blkd         no.         yds         avg         tb         ob           Sep 05         at Maryland         1         48         48.0         48         0         0         0         1         4-5         32         0         8         468         58.5         0         0           Sep 05         at Maryland         1         48         48.0         48         0         0         0         1         4-5         32.0         8         468         58.5         0         0           Sep 24         KANSAS STATE         4         1	Oct 27 VIRGINIA	42		58	8.0-31	3.0-17		2	1-0	0-0	0	3		0	2-2	0	1	0	28
Miami (Fla.)       391       282       673       56.0-174       18.0-94       10       8-2       5-59       7       18       1       36-36       0       0       0       276         Date       Opponent       no.       yds       avg       long       blkd       tb       fc       50+       i20       md-att       long       blkd       no.       yds       avg       tb       ob         Sep 05       at Maryland       1       48       48.0       48       0       0       0       1       4-5       32       0       8       468       58.5       0       0         Sep 05       at Maryland       1       48       48.0       48       0       0       0       1       4-5       32       0       8       468       58.5       0       0         Sep 17       OHIO STATE       6       279       46.5       60       0       1       3       12       3       13       2-2       24       0       3       194       64.7       1       0         Sep 24       KANSAS STATE       4       157       39.2       52       0       1       0       0 <td>Nov 05 DUKE</td> <td></td> <td></td> <td></td> <td></td> <td></td> <td></td> <td></td> <td></td> <td></td> <td>-</td> <td>2</td> <td></td> <td>_</td> <td></td> <td></td> <td>0</td> <td></td> <td></td>	Nov 05 DUKE										-	2		_			0		
Date         Opponent         no.         yds         avg         long         blkd         tb         fc         50+         i20         md-att         long         blkd         no.         yds         avg         tb         ob           Sep 05         at Maryland         1         48         48.0         48         0         0         0         1         4-5         32         0         8         468         58.5         0         0           Sep 05         at Maryland         1         48         48.0         48         0         0         0         1         4-5         32         0         8         468         58.5         0         0           Sep 17         OHIO STATE         6         279         46.5         60         0         1         3         1         3         2-2         24         0         3         194         64.7         1         0           Sep 24         KANSAS STATE         4         157         39.2         52         0         1         0         0-1         0         3         172         57.3         0         1           Oct 08         at Virginia Tech														_			1		
Date         Opponent         no.         yds         avg         long         blkd         tb         fc         50+         i20         md-att         long         blkd         no.         yds         avg         tb         ob           Sep 05         at Maryland         1         48         48.0         48         0         0         0         1         4-5         32         0         8         468         58.5         0         0           Sep 17         OHIO STATE         6         279         46.5         60         0         1         3         1         3         2-2         24         0         3         194         64.7         1         0           Sep 24         KANSAS STATE         4         157         39.2         52         0         1         0         0-1         0         1         5         318         63.6         0         0           Oct 01         BETHUNE-COOKMAN         6         218         36.3         42         0         0         1         0         0         1         1         28         0         7         452         64.6         4         0         0 <t< td=""><td>Miami (Fla.)</td><td>391</td><td>282</td><td>673</td><td>56.0-174</td><td>18.0-94</td><td></td><td>10</td><td>8-2</td><td>5-59</td><td>7</td><td>18</td><td></td><td>1</td><td>36-36</td><td>0</td><td>0</td><td>0</td><td>276</td></t<>	Miami (Fla.)	391	282	673	56.0-174	18.0-94		10	8-2	5-59	7	18		1	36-36	0	0	0	276
Date         Opponent         no.         yds         avg         long         blkd         tb         fc         50+         i20         md-att         long         blkd         no.         yds         avg         tb         ob           Sep 05         at Maryland         1         48         48.0         48         0         0         0         1         4-5         32         0         8         468         58.5         0         0           Sep 17         OHIO STATE         6         279         46.5         60         0         1         3         1         3         2-2         24         0         3         194         64.7         1         0           Sep 24         KANSAS STATE         4         157         39.2         52         0         1         0         0-1         0         1         5         318         63.6         0         0           Oct 01         BETHUNE-COOKMAN         6         218         36.3         42         0         0         1         0         0         1         1         28         0         7         452         64.6         4         0         0 <t< td=""><td></td><td>1</td><td></td><td></td><td>Pun</td><td>tina</td><td></td><td></td><td></td><td>1</td><td>Fiel</td><td>d Goa</td><td>ls</td><td>T</td><td></td><td>Kic</td><td>koffs</td><td></td><td></td></t<>		1			Pun	tina				1	Fiel	d Goa	ls	T		Kic	koffs		
Sep 05       at Maryland       1       48       48.0       48       0       0       0       1       4.5       32       0       8       468       58.5       0       0         Sep 17       OHIO STATE       6       279       46.5       60       0       1       3       1       3       2-2       24       0       3       194       64.7       1       0         Sep 24       KANSAS STATE       4       157       39.2       52       0       1       0       1       0       0.1       0       1       5       318       63.6       0       0         Oct 01       BETHUNE-COOKMAN       6       218       36.3       42       0       0       1       0       0.1       0       3       172       57.3       0       1         Oct 08       at Virginia Tech       2       84       42.0       52       0       0       1       1       28       0       7       452       64.6       4       0         Oct 15       at North Carolina       4       136       34.0       47       0       1       0       0       1       1       2.3	Date Opponent	no.	vds	ava			tb	fc	50+	i20				d	no.			th	ob
Sep 17       OHIO STATE       6       279       46.5       60       0       1       3       1       3       2-2       24       0       3       194       64.7       1       0         Sep 24       KANSAS STATE       4       157       39.2       52       0       1       0       1       0       1       0       1       0       1       5       318       63.6       0       0         Oct 01       BETHUNE-COOKMAN       6       218       36.3       42       0       0       1       0       0       0.1       0       3       172       57.3       0       1         Oct 08       at Virginia Tech       2       84       42.0       52       0       0       1       0       0       1.1       28       0       7       452       64.6       4       0         Oct 15       at North Carolina       4       136       34.0       47       0       1       0       0       0       1.1       20       0       4       227       56.8       0       1       0         Oct 22       GEORGIA TECH       5       185       37.0       52					<u>v</u>									_					
Sep 24       KANSAS STATE       4       157       39.2       52       0       1       0       1       0       1       0       1       5       318       63.6       0       0         Oct 01       BETHUNE-COOKMAN       6       218       36.3       42       0       0       1       0       0       0-1       0       3       172       57.3       0       1         Oct 08       at Virginia Tech       2       84       42.0       52       0       0       0       1       0       0       1-1       28       0       7       452       64.6       4       0         Oct 15       at North Carolina       4       136       34.0       47       0       1       0       0       0       1-1       28       0       7       452       64.6       4       0         Oct 15       at North Carolina       4       136       34.0       47       0       1       0       0       0       0       4       227       56.8       0       1         Oct 22       GEORGIA TECH       5       185       37.0       52       0       0       1       0 <td></td> <td>6</td> <td></td> <td></td> <td></td> <td></td> <td></td> <td></td> <td></td> <td>3</td> <td></td> <td></td> <td></td> <td>-</td> <td></td> <td></td> <td></td> <td></td> <td></td>		6								3				-					
Oct 01       BETHUNE-COOKMAN       6       218       36.3       42       0       0       1       0       0       1       0       0       3       172       57.3       0       1         Oct 08       at Virginia Tech       2       84       42.0       52       0       0       0       1       0       0       1-1       28       0       7       452       64.6       4       0         Oct 15       at North Carolina       4       136       34.0       47       0       1       0       0       1-1       28       0       7       452       64.6       4       0         Oct 15       at North Carolina       4       136       34.0       47       0       1       0       0       0       1-1       20       0       4       227       56.8       0       1         Oct 22       GEORGIA TECH       5       185       37.0       52       0       0       3       1       0       0-0       0       2       134       67.0       1       0         Oct 27       VIRGINIA       3       112       37.3       39       0       1       0	•	4				0			1					_					
Oct 15       at North Carolina       4       136       34.0       47       0       1       0       0       0       1.1       20       0       4       227       56.8       0       1         Oct 22       GEORGIA TECH       5       185       37.0       52       0       0       3       1       0       0-0       0       2       134       67.0       1       0         Oct 27       VIRGINIA       3       112       37.3       39       0       0       1       0       1       2.3       24       0       6       385       64.2       0       0         Nov 05       DUKE       3       110       36.7       39       0       0       1       0       0       0       0       2       137       68.5       0       0         Nov 05       DUKE       34       1329       39.1       60       0       3       9       4       5       10-14       32       1       40       2487       62.2       6       2	· · ·	6	218	36.3	42	0	0	1	0	0	0-1		0	0	3 1	172	57.3	0	1
Oct 22         GEORGIA TECH         5         185         37.0         52         0         0         3         1         0         0-0         0         2         134         67.0         1         0           Oct 27         VIRGINIA         3         112         37.3         39         0         0         1         0         1         2-3         24         0         6         385         64.2         0         0           Nov 05         DUKE         3         110         36.7         39         0         0         1         0         0         0         0         2         137         68.5         0         0           Image: Complex 10         34         1329         39.1         60         0         3         9         4         5         10-14         32         1         40         2487         62.2         6         2		2	84	42.0	52	0	0	0	1	0	1-1	2	28	0	7 4	152	64.6	4	0
Oct 27         VIRGINIA         3         112         37.3         39         0         0         1         0         1         2-3         24         0         6         385         64.2         0         0           Nov 05         DUKE         3         110         36.7         39         0         0         1         0         0         0         0         2         137         68.5         0         0           34         1329         39.1         60         0         3         9         4         5         10-14         32         1         40         2487         62.2         6         2		4				0	1	0	0	0			20	0					1
Nov 05 DUKE         3         110         36.7         39         0         0         1         0         0         0.0         2         137         68.5         0         0           34         1329         39.1         60         0         3         9         4         5         10-14         32         1         40         2487         62.2         6         2		5				0	0	3	1	-									0
34 1329 39.1 60 0 3 9 4 5 10-14 32 1 40 2487 62.2 6 2														_					
	Nov 05 DUKE	-	-			-													
IVIIAMI (FIA.)   29 T199 41.3 58 0 3 12 4 /  8-10 43 1  52 3390 65.2 3 1														_					
	iviiami (Fia.)	29	1199	41.3	58	0	3	12	4	/	8-10	) 4	3	I]	52 33	590	65.2	3	1



# 2011 University of Miami Football Miami (Fla.) Team Game-by-Game Comparison (as of Nov 05, 2011) All games



			First [	Downs			Rushing			Passing		Total Offense	Return	Turn-
Opponent	Score	Total	Rush	Pass	Pen	N	umber-Yards	s	Cor	mp-Att-Int	Yards	Plays-Yards	Yards	Overs
Maryland	24 - 32	18 / 28	8/9	8 / 1	9 2/0	40-	172 / 34-1	51	19-28-	2 / 31-44-1	195 / 348	68-367 / 78-499	170 / 167	4 / 1
OHIO STATE	24 - 6	16 / 15	9 / 12	7/2	2 0/1	42-2	240 / 37-1	74	16-23-	2 / 4-18-1	123 / 35	65-363 / 55-209	61 / 122	2/2
KANSAS STATE	24 - 28	18 / 16	6 / 11	11 / 5	5 1/0	27-	139 / 44-2	65	21-31-	1 / 12-18-0	272 / 133	58-411 / 62-398	134 / 75	1 / 0
BETHUNE-COOKMAN	45 - 14	15 / 24	6 / 11	7 / 1	3 2/0	24-	126 / 46-2	19	15-20-	0 / 23-38-1	209 / 203	44-335 / 84-422	164 / 153	1 / 2
Virginia Tech	35 - 38	21 / 26	11 / 11	9/1	4 1/1	38-2	236 / 38-1	72	14-22-	0 / 23-25-0	283 / 310	60-519 / 63-482	46 / 105	0 / 1
North Carolina	30 - 24	15 / 25	2 / 11	12 / 1	4 1/0	27	-44 / 42-1	41	20-30-	0 / 29-38-0	267 / 288	57-311 / 80-429	37 / 187	1 / 2
GEORGIA TECH	24 - 7	14 / 14	8/9	6/5	5 0/0	41-	122 / 48-1	34	8-23-	1 / 7-14-1	140 / 77	64-262 / 62-211	46 / 41	1/3
VIRGINIA	21 - 28	20 / 21	6 / 10	13 / 9	9 1/2	28	-85 / 42-2	.07	23-32-	0 / 12-21-0	347 / 263	60-432 / 63-470	175 / 61	1 / 0
DUKE	49 - 14	24 / 18	12 / 7	10 / 1	0 2/1	39-2	265 / 33-1	48	14-21-	0 / 22-32-1	202 / 194	60-467 / 65-342	36 / 154	0/2
Totals	276 - 191	161 / 187	68 / 91	83 / 9	91 10 / 5	306-1-	429 / 364-	1611	150-230-	6 / 163-248-5	2038 / 1851	536-3467 / 612-3462	869 / 1065	11 / 13
												1		
	3rd E	Down	4th Dow	/n	Time of		TOP	ļ	Avg	Avg	Avg	Punting	Penalties	
Opponent	Conve	rsions	Conversi	ons	Possessio	n	Margin	Yds	/Rush	Yds/Pass	Yds/Play	Number-Avg	Number-Yards	Sacks
Maryland	6-13	6-14	1-3 / 2	-2	33:07 / 26:	:53	6:14	4.	3 / 4.4	7.0 / 7.9	5.4 / 6.4	2-38.5 / 1-48.0	10-65 / 4-35	0/2
OHIO STATE	9-15 /	4-12	1-2 / 0	-0	34:30 / 25:	:30	9:00	5.	7 / 4.7	5.3 / 1.9	5.6 / 3.8	4-47.8 / 6-46.5	5-31 / 4-25	2/0
KANSAS STATE	4-10 /	9-15	0-1 / 0	-0	26:37 / 33:	:23	-6:46	5.	1 / 6.0	8.8 / 7.4	7.1 / 6.4	4-39.0 / 4-39.2	4-30 / 6-51	4 / 0
BETHUNE-COOKMAN	3-9	7-18	0-1 / 2	-3	21:01 / 38:	:59	-17:58	5.	2 / 4.8	10.4 / 5.3	7.6 / 5.0	3-39.0 / 6-36.3	6-41 / 12-116	7/2
Virginia Tech	6-11 /	/ 5-10	0-2 / 1	-1	28:35 / 31:	:25	-2:50	6.	2 / 4.5	12.9 / 12.4	8.6 / 7.7	2-41.5 / 2-42.0	9-84 / 5-35	0/3
North Carolina	5-14 /	6-14	1-1 / 0	-2	26:28 / 33:	:32	-7:04	1.	6 / 3.4	8.9 / 7.6	5.5 / 5.4	5-34.2 / 4-34.0	3-19 / 2-25	4/2
GEORGIA TECH	5-14 /	8-15	2-3 / 0	-2	30:36 / 29:	:24	1:12	3.	0 / 2.8	6.1 / 5.5	4.1 / 3.4	4-46.5 / 5-37.0	1-5 / 2-10	2/0
VIRGINIA	2-9/	6-15	2-3 / 1	-1	29:21 / 30:	:39	-1:18	3.	0 / 4.9	10.8 / 12.5	7.2 / 7.5	3-43.0 / 3-37.3	5-51 / 3-18	0/3
DUKE	6-9	6-14	1-1 / 2	-4	30:03 / 29:	:57	0:06	6.	8 / 4.5	9.6 / 6.1	7.8 / 5.3	2-44.5 / 3-36.7	5-36 / 6-30	0/0
Totals	46-104 /	57-127	8-17 / 8	-15	260:18 / 279	9:42	-19:24	4.	7 / 4.4	8.9 / 7.5	6.5 / 5.7	29-41.3 / 34-39.1	48-362 / 44-345	19 / 12

Note: Game totals are displayed in the format TEAM/OPPONENT for each category





# INDIVIDUAL GAME HIGHS

Rushes	27	Lamar Miller vs Georgia Tech (Oct 22, 2011)
Yards Rushing	184	Lamar Miller vs Ohio State (Sep 17, 2011)
TD Rushes	2	Lamar Miller vs Bethune-Cookman (Oct 01, 2011)
	2	Mike James vs Duke (Nov 05, 2011)
	2	Lamar Miller vs Duke (Nov 05, 2011)
Long Rush	59	Lamar Miller vs Kansas State (Sep 24, 2011)
Pass attempts	31	Jacory Harris vs Kansas State (Sep 24, 2011)
Pass completions	21	Jacory Harris vs Kansas State (Sep 24, 2011)
	21	Jacory Harris vs Virginia (Oct 27, 2011)
Yards Passing	311	Jacory Harris vs Virginia (Oct 27, 2011)
TD Passes	3	Jacory Harris at Virginia Tech (Oct 08, 2011)
	3	Jacory Harris at North Carolina (Oct 15, 2011)
	3	Jacory Harris vs Virginia (Oct 27, 2011)
	3	Jacory Harris vs Duke (Nov 05, 2011)
Long Pass	77	Jacory Harris at Virginia Tech (Oct 08, 2011)
Receptions	8	Travis Benjamin at North Carolina (Oct 15, 2011)
Yards Receiving	176	Tommy Streeter vs Virginia (Oct 27, 2011)
TD Receptions	2	Allen Hurns vs Ohio State (Sep 17, 2011)
	2	Tommy Streeter vs Bethune-Cookman (Oct 01, 2011)
	2	Tommy Streeter vs Virginia (Oct 27, 2011)
Long Reception	77	Travis Benjamin at Virginia Tech (Oct 08, 2011)
Field Goals	3	Jake Wieclaw at North Carolina (Oct 15, 2011)
Long Field Goal	43	Jake Wieclaw at North Carolina (Oct 15, 2011)
Punts	5	Dalton Botts at North Carolina (Oct 15, 2011)
Punting Avg	47.8	Dalton Botts vs Ohio State (Sep 17, 2011)
Long Punt	58	Dalton Botts vs Ohio State (Sep 17, 2011)
	58	Dalton Botts vs Georgia Tech (Oct 22, 2011)
	58	Dalton Botts vs Virginia (Oct 27, 2011)
Punts inside 20	2	Dalton Botts vs Georgia Tech (Oct 22, 2011)
	2	Dalton Botts vs Virginia (Oct 27, 2011)
Long Punt Return	44	Travis Benjamin vs Bethune-Cookman (Oct 01, 2011)
Long Kickoff Return	54	Travis Benjamin vs Virginia (Oct 27, 2011)
Tackles	14	Sean Spence vs Kansas State (Sep 24, 2011)
	14	Sean Spence at North Carolina (Oct 15, 2011)
Sacks	3.0	Marcus Robinson vs Bethune-Cookman (Oct 01, 2011)
Tackles For Loss	3.5	Marcus Robinson vs Bethune-Cookman (Oct 01, 2011)
Interceptions	1	Vaughn Telemaque at Maryland (Sep 05, 2011)
	1	JoJo Nicolas vs Ohio State (Sep 17, 2011)
	1	Kelvin Cain vs Bethune-Cookman (Oct 01, 2011)
	1	JoJo Nicolas vs Georgia Tech (Oct 22, 2011)
	1	Ray-Ray Armstrong vs Duke (Nov 05, 2011)





# **TEAM GAME HIGHS**

	1								
Rushes	42	vs Ohio State (Sep 17, 2011)							
Yards Rushing	265	vs Duke (Nov 05, 2011)							
Yards Per Rush	6.8	vs Duke (Nov 05, 2011)							
TD Rushes	4	vs Duke (Nov 05, 2011)							
Pass attempts	32	vs Virginia (Oct 27, 2011)							
Pass completions	23	vs Virginia (Oct 27, 2011)							
Yards Passing	347	vs Virginia (Oct 27, 2011)							
Yards Per Pass	12.9	at Virginia Tech (Oct 08, 2011)							
TD Passes	4	at Virginia Tech (Oct 08, 2011)							
Total Plays	68	at Maryland (Sep 05, 2011)							
Total Offense	519	at Virginia Tech (Oct 08, 2011)							
Yards Per Play	8.6	at Virginia Tech (Oct 08, 2011)							
Points	49	vs Duke (Nov 05, 2011)							
Sacks By	7	vs Bethune-Cookman (Oct 01, 2011)							
First Downs	24	vs Duke (Nov 05, 2011)							
Penalties	10	at Maryland (Sep 05, 2011)							
Penalty Yards	84	at Virginia Tech (Oct 08, 2011)							
Turnovers	4	at Maryland (Sep 05, 2011)							
Interceptions By	1	at Maryland (Sep 05, 2011)							
	1	vs Ohio State (Sep 17, 2011)							
	1	vs Bethune-Cookman (Oct 01, 2011)							
	1	vs Georgia Tech (Oct 22, 2011)							
	1	vs Duke (Nov 05, 2011)							
Punts	5	at North Carolina (Oct 15, 2011)							
Punting Avg	47.8	vs Ohio State (Sep 17, 2011)							
Long Punt	58	vs Ohio State (Sep 17, 2011)							
0	58	vs Georgia Tech (Oct 22, 2011)							
	58	vs Virginia (Oct 27, 2011)							
Punts inside 20	2	vs Georgia Tech (Oct 22, 2011)							
		vs Virginia (Oct 27, 2011)							
Long Punt Return	44	vs Bethune-Cookman (Oct 01, 2011)							





# **OPPONENT INDIVIDUAL GAME HIGHS**

Rushes	27	Bernard, G, at North Carolina (Oct 15, 2011)
Yards Rushing	166	Hubert, John, vs Kansas State (Sep 24, 2011)
TD Rushes		
	2 47	Thomas, L, at Virginia Tech (Oct 08, 2011)
Long Rush		Hubert, John, vs Kansas State (Sep 24, 2011)
Pass attempts	44	O'Brien, at Maryland (Sep 05, 2011)
Pass completions	31	O'Brien, at Maryland (Sep 05, 2011)
Yards Passing	348	O'Brien, at Maryland (Sep 05, 2011)
TD Passes	3	Thomas, L, at Virginia Tech (Oct 08, 2011)
Long Pass	78	Rocco,M, vs Virginia (Oct 27, 2011)
Receptions	9	Jones, D, at North Carolina (Oct 15, 2011)
	9	Bernard, G, at North Carolina (Oct 15, 2011)
Yards Receiving	124	Dorsey, at Maryland (Sep 05, 2011)
TD Receptions	1	Tyler, at Maryland (Sep 05, 2011)
	1	Lockett, Tyler, vs Kansas State (Sep 24, 2011)
	1	Tannahill, T., vs Kansas State (Sep 24, 2011)
	1	POOLE,Eddie, vs Bethune-Cookman (Oct 01, 2011)
	1	Boykin, J, at Virginia Tech (Oct 08, 2011)
	1	Coale, D, at Virginia Tech (Oct 08, 2011)
	1	Wilson, D, at Virginia Tech (Oct 08, 2011)
	1	Jones, D, at North Carolina (Oct 15, 2011)
	1	Wilkins, R, at North Carolina (Oct 15, 2011)
	1	Smith,T, vs Virginia (Oct 27, 2011)
	1	Jennings, D, vs Virginia (Oct 27, 2011)
	1	Jones, P, vs Virginia (Oct 27, 2011)
	1	Vernon, C, vs Duke (Nov 05, 2011)
Long Reception	78	Jones, P, vs Virginia (Oct 27, 2011)
Field Goals	4	Ferrara, at Maryland (Sep 05, 2011)
Long Field Goal	32	Ferrara, at Maryland (Sep 05, 2011)
Punts	6	Buchanan, Ben, vs Ohio State (Sep 17, 2011)
	6	KOWALSKI,Kory, vs Bethune-Cookman (Oct 01, 2011)
Punting Avg	48.0	Ferrara, at Maryland (Sep 05, 2011)
Long Punt	60	Buchanan, Ben, vs Ohio State (Sep 17, 2011)
Punts inside 20	3	Buchanan, Ben, vs Ohio State (Sep 17, 2011)
Long Punt Return	27	Hall, Jordan, vs Ohio State (Sep 17, 2011)
Long Kickoff Return	39	Brown, C, at North Carolina (Oct 15, 2011)
Tackles	14	Drakeford, at Maryland (Sep 05, 2011)
	1.0	Drakeford, at Maryland (Sep 05, 2011)
Sacks		
	1.0	Monroe, at Maryland (Sep 05, 2011)
	1.0	SANDILANDS,R., vs Bethune-Cookman (Oct 01, 2011)
	1.0	DAVIS,Ryan, vs Bethune-Cookman (Oct 01, 2011)
	1.0	Tweedy, A, at Virginia Tech (Oct 08, 2011)
	1.0	Collins, JR, at Virginia Tech (Oct 08, 2011)
	1.0	Taylor, B, at Virginia Tech (Oct 08, 2011)
	1.0	Coples, Q, at North Carolina (Oct 15, 2011)
	1.0	Johnson, C, vs Virginia (Oct 27, 2011)
	1.0	Snyder,J, vs Virginia (Oct 27, 2011)
	1.0	TEAM, vs Virginia (Oct 27, 2011)
Tackles For Loss	2.5	Coples, Q, at North Carolina (Oct 15, 2011)
Interceptions	1	Tate, at Maryland (Sep 05, 2011)
	1	Chism, at Maryland (Sep 05, 2011)
	1	Barnett, C.J., vs Ohio State (Sep 17, 2011)
	1	Roby, Bradley, vs Ohio State (Sep 17, 2011)
	1	Malone, Nigel, vs Kansas State (Sep 24, 2011)
		Attaochu, J., vs Georgia Tech (Oct 22, 2011)





# **OPPONENT TEAM GAME HIGHS**

Rushes	48	vs Georgia Tech (Oct 22, 2011)								
Yards Rushing	265	vs Kansas State (Sep 24, 2011)								
Yards Per Rush	6.0	vs Kansas State (Sep 24, 2011)								
TD Rushes	2	vs Kansas State (Sep 24, 2011)								
	2	at Virginia Tech (Oct 08, 2011)								
Pass attempts	44	at Maryland (Sep 05, 2011)								
Pass completions	31	at Maryland (Sep 05, 2011)								
Yards Passing	348	at Maryland (Sep 05, 2011)								
Yards Per Pass	12.5	vs Virginia (Oct 27, 2011)								
TD Passes	3	at Virginia Tech (Oct 08, 2011)								
	3	vs Virginia (Oct 27, 2011)								
Total Plays	84	vs Bethune-Cookman (Oct 01, 2011)								
Total Offense	499	at Maryland (Sep 05, 2011)								
Yards Per Play	7.7	at Virginia Tech (Oct 08, 2011)								
Points	38	at Virginia Tech (Oct 08, 2011)								
Sacks By	3	at Virginia Tech (Oct 08, 2011)								
	3	vs Virginia (Oct 27, 2011)								
First Downs	28	at Maryland (Sep 05, 2011)								
Penalties	12	vs Bethune-Cookman (Oct 01, 2011)								
Penalty Yards	116	vs Bethune-Cookman (Oct 01, 2011)								
Turnovers	3	vs Georgia Tech (Oct 22, 2011)								
Interceptions By	2	at Maryland (Sep 05, 2011)								
	2	vs Ohio State (Sep 17, 2011)								
Punts	6	vs Ohio State (Sep 17, 2011)								
	6	vs Bethune-Cookman (Oct 01, 2011)								
Punting Avg	48.0	at Maryland (Sep 05, 2011)								
Long Punt	60	vs Ohio State (Sep 17, 2011)								
Punts inside 20	3	vs Ohio State (Sep 17, 2011)								
Long Punt Return	27	vs Ohio State (Sep 17, 2011)								



# 2011 University of Miami Football Miami (Fla.) Total Tackles Game-by-Game (as of Nov 05, 2011) All games



Total Tackles	UA-A	Total	MD	OSU	KS	BCU	VT	NC	GT	VA	DU
Spence, S. LB	46-37	83	DNP	3-3	8-6	6-2	5-8	7-7	6-4	6-4	5-3
Gaines, J. LB	19-34	53	1-6	2-4	1-2	4-4	3-5	4-5	2-1	2-5	0-2
Nicolas, J. DB	28-22	50	5-3	1-1	4-4	1-5	3-2	6-4	2-0	2-2	4-1
Perryman, D. LB	33-15	48	2-1	2-1	0-3	7-0	4-2	2-3	6-1	5-2	5-2
Telemaque, V. DB	25-19	44	7-1	1-2	5-1	2-3	0-2	2-3	5-0	3-3	0-4
Chickillo, A. DL	13-20	33	1-1	1-2	0-1	3-1	2-6	5-2	1-1	0-4	0-2
Robinson, M. DL	19-12	31	1-2	2-1	3-2	4-1	1-1	1-3	3-0	4-1	0-1
Regis, M. DL	15-15	30	3-1	3-1	2-4	3-2	2-1	1-2	DNP	1-1	0-3
McGee, B. DB	19-9	28	5-3	-	4-0	0-1	2-2	5-1	1-0	0-1	2-1
Armstrong, R. DB	15-10	25	DNP	DNP	DNP	DNP	2-5	4-1	5-0	1-0	3-4
Williams, M. DB	15-8	23	7-1	1-0	0-1	3-1	0-1	2-3	-	1-0	1-1
Futch, J. LB	9-11	20	1-3	-	2-0	2-1	0-3	1-3	-	2-0	1-1
Smith, A. DL	11-8	19	2-2	3-2	0-2	0-1	-	2-0	4-0	-	0-1
Smith, D. DL	12-7	19	2-1	1-1	0-2	2-0	0-1	-	3-1	2-1	2-0
Ojomo, A. DL	9-9	18	DNP	1-2	0-2	0-1	1-1	1-0	2-2	3-1	1-0
Buchanan, R. LB	11-7	18	4-4	4-1	1-1	2-1	DNP	DNP	DNP	DNP	DNP
Chambers, L. DB	11-4	15	2-1	3-0	1-0	2-1	2-1	DNP	-	-	1-1
Finnie, T. DB	10-3	13	2-1	1-0	0-1	2-0	DNP	1-1	1-0	-	3-0
Highsmith, A. DB	7-4	11	1-1	0-1	-	4-1	-	DNP	-	1-0	1-1
Swasey, A. DB	6-3	9	1-0	-	1-2	1-0	1-0	1-0	-	-	1-1
Clements, E.	6-2	8	2-0	1-0	-	-	1-0	1-0	-	1-0	0-2
Thompkins, K.	7-1	8	-	2-0	1-0	1-0	-	1-0	1-0	-	1-1
Cornileus, T. DB	4-3	7	DNP	DNP	DNP	2-0	0-1	0-1	1-1	1-0	-
Vernon, O. DL	6-1	7	DNP	DNP	DNP	DNP	DNP	DNP	1-0	3-0	2-1
Fentress, N. LB	5-1	6	DNP	DNP	DNP	1-0	-	1-0	0-1	-	3-0
Cain, K. LB	4-2	6	DNP	DNP	DNP	2-0	0-1	1-0	1-0	0-1	-
Forston, M. DL	3-2	5	DNP	2-0	1-1	0-1	DNP	DNP	DNP	DNP	DNP
Pierre, O. DL	3-1	4	0-1	-	DNP	1-0	-	-	2-0	DNP	-
Paul, G. LB	1-3	4	0-1	DNP	-	DNP	-	DNP	-	1-0	0-2
Green, S. DL	1-3	3	DNP	DNP	DNP	1-2	-	DNP	DNP	DNP	DNP
Johnson, D. DB	2-1	3	-	DIM	-	-	-	1-1	1-0	-	DINI
Rodgers, K. DB	2-1	3	DNP	DNP	-	1-1	-	-	-	-	1-0
Dorsett, P.	0-2	2	DINF -		0-1	-	-	-	-	-	0-1
James, M.	2-0	2	-	-	-	-	-	-	1-0	1-0	0-1
Gholston, N. DB	1-1	2	DNP	DNP	DNP	-	0-1	-	-	DNP	1-0
Feliciano, J.	2-0	2	-	-	-	-	1-0	1-0	-	DNP	DNP
Byrd, L.	2-0	2	-	- 1-0	-	- 1-0	-	-	-	DNF -	DINF -
McDermott, S.	0-1	1	-	-	-	-	0-1		-	-	-
	1-0	1			-			-	- 1-0		-
Calhoun, J.	1-0	1	-	-	-	- 1-0	-	-		-	-
Wieclaw, J.	1-0 1-0	-		- DNP	- DNP		- DNP	- DNP	- DNP	- DNP	- DNP
Harvey, S. DL	1-0 1-0	1	DNP			1-0					
Dunckel, C. DL		1	DNP	DNP	DNP	-	DNP	DNP	DNP	DNP	1-0
Botts, D.	0-1	1	-	-	-	-	0-1	-	-	-	-
Miller, L.	1-0	1	-	-	1-0	-	-	-	-	-	-
Bruneau, B.	1-0	1	DNP	DNP	DNP	DNP	DNP	DNP	DNP	DNP	1-0
Hurns, A.	1-0	1	-	1-0	-	-	-	-	-	-	-





##	PLAYER	GP-GS	MD	OSU	KS	BCU	VT	NC	GT	VA	DU
1E	Armbrister, T.	2/-	XXX	XXX							
26	Armstrong, R.	5/1					XXX	XXX	XXX	XXX	START
3	Benjamin, T.	8/7		START	XXX						
13	Botts, D.	9/-	XXX								
87	Bruneau, B.	1/-									XXX
45	Buchanan, R.	4/4	START	START	START	START					
79	Bunche, M.	6/1	XXX	XXX		XXX			XXX	START	XXX
2	Byrd, L.	9/1	START	XXX							
94	Čain, K.	6/-				XXX	XXX	XXX	XXX	XXX	XXX
43	Calhoun, J.	9/-	XXX								
32	Chambers, L.	8/-	XXX	XXX	XXX	XXX	XXX		XXX	XXX	XXX
71	Chickillo, A.	9/6	XXX	XXX	XXX	START	START	START	START	START	START
23	Clements, E.	9/-	XXX								
82	Cleveland, A.	8/-	XXX		XXX						
39	Cornileus, T.	6/-				XXX	XXX	XXX	XXX	XXX	XXX
4L	Craig, A.	1/-				XXX					
85	Dorsett, P.	9/-	XXX								
90	Dunckel, C.	2/-				XXX					XXX
49	Dye, D.	3/1							XXX	XXX	START
70	Feliciano, J.	7/6	XXX	START	START	START	START	START	START		
40	Fentress, N.	6/-				XXX	XXX	XXX	XXX	XXX	XXX
61	Figueroa, J.	6/1	START		XXX	XXX	XXX			XXX	XXX
20	Finnie, T.	8/-	XXX	XXX	XXX	XXX		XXX	XXX	XXX	XXX
9	Ford, C.	9/7	START	START	XXX	START	START	START	START	XXX	START
99	Forston, M.	3/3		START	START	START					
58	Futch, J.	9/4	START	XXX	XXX	XXX	START	START	XXX	START	XXX
59	Gaines, J.	9/8	START	XXX							
37	Gholston, N.	5/-				XXX	XXX	XXX	XXX		XXX
53	Goldstein, S.	2/-				XXX					XXX
51	Green, S.	2/-				XXX	XXX				
92	Grimble, J.	7/-	XXX	XXX	XXX			XXX	XXX	XXX	XXX
66	Gunn, H.	9/9	START								
33	Hagens, M.	9/3	XXX	XXX	XXX	XXX	START	XXX	START	XXX	START
19	Hall, D.	1/-				XXX					
12	Harris, J.	8/8		START							
76	Harvey, S.	1/-				XXX					
77	Henderson, S.	6/1				XXX	XXX	XXX	XXX	XXX	START
30	Highsmith, A.	8/-	XXX	XXX	XXX	XXX	XXX		XXX	XXX	XXX
34	Holton, C	3/-	XXX			XXX					XXX
63	Horn, T.	9/9	START								
1	Hurns, A.	9/6	START	START	START	START	XXX	XXX	START	START	XXX
60	Ivory, C.	9/-	XXX								
5	James, M.	9/2	XXX	XXX	XXX	XXX	XXX	START	XXX	START	XXX
24	Johnson, D.	9/-	XXX								
78	Johnson, J.	1/-		XXX							
7G	King, Corey	1/-						XXX			
68	Lewis, J.	1/-									XXX





											<b>_</b>
##	PLAYER	GP-GS	MD	OSU	KS	BCU	VT	NC	GT	VA	DU
65	Linder, B.	9/9	START								
62	McDermott, S.	9/-	XXX								
21	McGee, B.	9/9	START								
6	Miller, L.	9/9	START								
17	Morris, S.	4/1	START			XXX				XXX	XXX
29	Nicolas, J.	9/9	START								
97	Ojomo, A.	8/7		START	START	XXX	START	START	START	START	START
36	Paul, G.	6/-	XXX		XXX		XXX		XXX	XXX	XXX
27	Payne, K.	2/-				XXX					XXX
95	Perry, D.	4/-			XXX				XXX	XXX	XXX
52	Perryman, D.	9/2	XXX	XXX	XXX	XXX	XXX	XXX	START	XXX	START
91	Pierre, O.	7/-	XXX	XXX		XXX	XXX	XXX	XXX		XXX
54	Regis, M.	8/6	START	START	START	START	START	START		XXX	XXX
56	Robinson, M.	9/6	START	XXX	XXX	XXX	START	START	START	START	START
22	Rodgers, K.	7/-			XXX						
80	Scott, R.	6/-	XXX	XXX	XXX	XXX	XXX	XXX			
48	Smith, A.	9/4	START	START	START	START	XXX	XXX	XXX	XXX	XXX
98	Smith, D.	9/4	START	XXX	XXX	XXX	XXX	XXX	START	START	START
31	Spence, S.	8/8		START							
8	Streeter, T.	9/4	XXX	XXX	START	XXX	START	XXX	XXX	START	START
28	Swasey, A.	9/-	XXX								
7	Telemaque, V.	9/9	START								
83	Thompkins, K.	9/-	XXX								
38	Thompson, D.	1/-			XXX						
35	Vernon, O.	3/-							XXX	XXX	XXX
46	Walford, C.	9/5	START	START	START	START	XXX	START	XXX	XXX	XXX
72	Washington, B.	9/9	START								
75	Wheeler, J.	9/-	XXX								
16	Whipple, S.	9/-	XXX								
40	Wieclaw, J.	9/-	XXX								
41	Williams, M.	9/9	START								