

2017-18 @CANESWBB GAME NOTES

Miami Athletics Communications • 5821 San Amaro Drive • Coral Gables, FL 33146 • HurricaneSports.com Assistant Director of Communications: Alex Schwartz • Email: alexschwartz@miami.edu • Phone: 609-802-3674/305-284-3249 Twitter: @CanesWBB | Instagram: @CanesWBB | Facebook: /CanesWBB

CENTURY MARK

Miami was one of two (2) ACC teams to score 100 points in a conference game last year, its most ever in an ACC outing.

PRODIGIOUS PAIR

Two (2) schools are in the Coaches Poll in football, men's basketball and women's basketball: Miami and Notre Dame.

Following the 2016-17 campaign, Katie Meier's contract was extended three (3) years, through the 2023-24 season.

NOT SINCE MOT

Prior to Friday, Miami last had a freshman start a season opener four (4) years ago, on Nov. 8, 2013, when Adrienne Motley had nine points in a 79-39 win over North Florida.

DOUBLE-DIGIT W's

Miami, Duke and Florida State are the only schools with **10**-plus ACC victories in at least five of the past seven seasons.

GREAT EXPECTATIONS

Erykah Davenport is one of **20** power forwards—three are from the ACC—on the Katrina McClain Award Watch List.

Miami has recorded **20**-plus wins in seven of the past eight 20 seasons after doing so once in the prior 16 years.

The Hurricanes are ranked in the preseason USA TODAY Coaches Poll for the second year in a row, placing No. **24**.

CONSISTENT CANES

With a 160-68 record since the start of the 2010-11 season, Miami has the third-most wins of any team that has been in the ACC for that entire stretch.

2017-18 SCHEDULE

DATE	OPPONENT	TIME/SCORE (TV)
OCT. 31	****	W, 102-47 (ACCN Extra)
NOV. 10	TRV/241 FIU	W, 77-69 (ACCN Extra)
NOV. 12	[RV/24] VERMONT	2 p.m. (ACCN Extra)
Nov. 18	at Colorado	3 p.m. (Pac-12 Plus)
NOV. 21	NEW ORLEANS	11 a.m. (ACCN Extra)
NOV. 24	MAINE^	TBA (ACCN Extra)
	KENNESAW STATE/MARYLAND^	TBA (ACCN Extra)
NOV. 30		7 p.m. (ACCN Extra)
DEC. 3	ST. JOHN'S	1 p.m. (ACCN Extra)
DEC. 10	KENTUCKY	1 p.m. (ACCN Extra)
DEC. 15	ALABAMA STATE	7 p.m. (ACCN Extra)
Dec. 19	vs. Sacramento State%	6 p.m. (FloHoops)
Dec. 20	vs. Western Michigan%	6 p.m. (FloHoops)
DEC. 28	BETHUNE-COOKMAN	7 p.m. (ACCN Extra)
DEC. 31	DUKE*	12:30 p.m. (RSN)
Jan. 4	at Notre Dame*	7 p.m. (ACCN Extra)
JAN. 7	WAKE FOREST*	12 p.m. (ACCN Extra)
Jan. 11	at Florida State*	7 p.m. (RSN)
Jan. 14 JAN. 18	at Clemson*	2 p.m. (ACCN Extra)
Jan. 18 Jan. 21	SYRACUSE* at Boston College*	7 p.m. (RSN) 1 p.m. (ACCN Extra)
JAN. 25	LOUISVILLE*	11 a.m. (ACCN Extra)
Jan. 28	at Virginia Tech*	2 p.m. (ACCN Extra)
Feb. 4	at North Carolina*	2 p.m. (ACCN Extra)
FEB. 8	NC STATE*	7 p.m. (ACCN Extra)
FEB. 11	FLORIDA STATE*	4 p.m. (ESPN2)
FEB. 15	PITTSBURGH*	7 p.m. (ACCN Extra)
Feb. 18	at Virginia*	12:30 p.m. (RSN)
Feb. 22	at Georgia Tech*	7 p.m. (RSN)
Feb. 25	VIRGINIA TECH*	4 p.m. (ACCN Extra)

BOLD CAPS - home game, played at the Watsco Center in Coral Gables, Fla.

[#/#] - Miami's Associated Press Poll/USA TODAY Coaches Poll rankings

- ACC game

- Miami Thanksgiving Tournament (Coral Gables, Fla.)

! - Big Ten/ACC Challenge (Coral Gables, Fla.)

% - Puerto Rico Classic (San Juan, Puerto Rico) All times Eastern and subject to change

GAME 2 Nov. 12, 2017 • 2 P.M. ET • CORAL GABLES, FLA.



RV/24 MIAMI HURRICANES (1-0)

Head Coach: Katie Meier (Duke, 1989 [B.A.], 1990 [M.A.]) **Record at UM:** 232-152 (13th season), **Career Record:** 308-197 (17th season)



VERMONT CATAMOUNTS (0-1)

Head Coach: Chris Day (West Chester, 1997)

Record at UVM: 10-20 (second season), Career Record: 10-20 (second season)

SERIES HISTORY

The Hurricanes and Catamounts have never squared off previously. Vermont is the first of four teams Miami will play this season it has not previously faced, along with Colorado, Alabama State and Sacramento State.

Broadcast Information

ACC Network Extra • Play-by-Play: Kyle Sielaff • Color: Megan Perry | http://es.pn/2m3jFTQ WVUM 90.5 FM • Austin Pert | Max Thoma | WVUM.org

NEWS & NOTES

WELCOME TO THE U

On Nov. 8, Katie Meier announced the signing of Jamir Huston to a National Letter of Intent. A 6-foot forward from John Hay (Ohio) High School, Huston is ranked as the No. 14 wing recruit in the class of 2018 by espnW HoopGurlz. As a junior at Shaker Heights (Ohio) High School, Huston averaged a double-double, tallying 13.8 and 12.7 boards per game. That followed a sophomore campaign in which she averaged 14.9 points per outing.

CHANGING OF THE GUARDS

Miami's four most experienced guards last year will not be playing in 2017-18, as Adrienne Motley and Jessica Thomas graduated, Nigia Greene transferred for her fifth year and Laura Cornelius is injured. The lone returning guard is Neydja Petithomme, who has played in seven games at Miami, while Shaneese Bailey and Sarah Mortensen are returning guard/forwards. Miami's freshman class includes four guards and a guard/forward.

FLORIDA-GEORGIA LINE

Of Miami's six newcomers, two are from Florida and two are from Georgia. Overall, eight of the Hurricanes' 11 American players hail from either the Sunshine State or the Peach State, with five and three, respectively.

The Hurricanes' top three scorers each of the last two seasons—Keyona Hayes, Adrienne Motley and Jessica Thomas—graduated after the 2016-17 campaign. They combined to average 36.6 points per game last year and 36.5 the prior season. In addition, the trio combined for 194 of a possible 198 starts over the past two years.

Top-25 TRIUMPHS

Last year was the first time since the 2010-11 campaign the Hurricanes registered at least four top-25 victories in a season and the first time since 2003-04 they won multiple top-25 road games in a campaign. It was also the first time in the ACC era (since 2004-05), Miami logged three ranked wins away from home in a season.

POSTSEASON PLAY

Miami has made the postseason in eight straight seasons, far more than doubling the previous program record (2002-04) and surpassing its total (six) from the prior 16 years. Additionally, the Hurricanes have reached the NCAA Tournament six times in the last seven years after making three appearances in the previous 17 seasons.

The Catamounts, who lost their opener at Dartmouth, were led last year by now-senior guard Sydney Smith's 12.1 points per game. Vermont, 9-20 (6-10 AE) in 2016-17, was picked seventh in America East this season.

PROJECTED STARTERS

Kevanna Harris 6-0 | F | Sr. Riviera Beach, Fla.



CAREER HIGHS Points: 17 Rebounds: 9

Steals: 5 Blocks: 2 Assists: 4 Minutes: 29

Endia Banks 5-9 | G | Fr. Duluth. Fla.



CAREER HIGHS

Points: 15 Rebounds: 8 Assists: 4

Steals: 1 Blocks: 0 Minutes: 34

Mykea Gray 5-4 | G | Fr. Upper Marlboro, Md.



CAREER HIGHS

Points: 27 Rebounds: 3 Assists: 5

Steals: 3 Blocks: 0 Minutes: 35

Sarah Mortensen 6-1 | G/F | So. Copenhagen, Denmark

CAREER HIGHS Points: 12

Rebounds: 7 Assists: 3

Steals: 1 Blocks: 1 Minutes: 20

Erykah Davenport 6-2 | F/C | Sr. Decatur, Ga.



CAREER HIGHS

Points: 16 Rebounds: 15 Assists: 2

Steals: 5 Blocks: 5 Minutes: 34

Roster Breakdown

NUMERICAL ROST	

NO.	NAME	POS	<i>HT</i>	CL	HOMETOWN / LAST SCHOOL
0	Keyanna Harris	F	6-0	Sr.	Riviera Beach, Fla. / William T. Dwyer
1	Laura Cornelius	G	5-8	Jr.	Groningen, Netherlands / Caland Lyceum
3	Endia Banks	G	5-9	Fr.	Duluth, Ga. / Duluth
4	Shaneese Bailey	G/F	5-9	RSr.	Callahan, Fla. / Florida Atlantic / University Christian School
5	Mykea Gray	G	5-4	Fr.	Upper Marlboro, Md. / National Christian Academy
12	Sarah Mortensen	G/F	6-1	So.	Copenhagen, Denmark / Long Island Luthern (N.Y.)
13	Taylor Mason	G	5-9	Fr.	Decatur, Ga. / Norcross
15	Neydja Petithomme	G	5-8	Sr.	Boca Raton, Fla. / Auburn / Grandview Prep
20	Kelsey Marshall	G	5-9	Fr.	Davie, Fla. / Miami Country Day School
21	Emese Hof	F/C	6-3	Jr.	Utrecht, Netherlands / Caland Lyceum
23	Rebecca Ripley	G/F	6-0	Fr.	Stratham, N.H. / New Hampton School
25	Khaila Prather	F	6-1	Sr.	Upper Marlboro, Md. / Riverdale Baptist
30	Erykah Davenport	F/C	6-2	Sr.	Decatur, Ga. / Tucker
32	Beatrice Mompremier	F	6-4	Jr.	Miami, Fla. / Baylor / Miami Senior
51	Serena-Lynn Geldof	С	6-6	So.	Ostend, Belgium / KA Redingenhof Leuven
ALPHABE	TICAL ROSTER				

ALFIIADE	HICAL KOSTEK				
NO.	NAME	POS	HT	CL	HOMETOWN / LAST SCHOOL
4	Shaneese Bailey	G/F	5-9	RSr.	Callahan, Fla. / Florida Atlantic / University Christian School
3	Endia Banks	G	5-9	Fr.	Duluth, Ga. / Duluth
1	Laura Cornelius	G	5-8	Jr.	Groningen, Netherlands / Caland Lycecum
30	Erykah Davenport	F/C	6-2	Sr.	Decatur, Ga. / Tucker
51	Serena-Lynn Geldof	C	6-6	So.	Ostend, Belgium / KA Redingenhof Leuven
5	Mykea Gray	G	5-4	Fr.	Upper Marlboro, Md. / National Christian Academy
0	Keyanna Harris	F	6-0	Sr.	Riviera Beach, Fla. / William T. Dwyer
21	Emese Hof	F/C	6-3	Jr.	Utrecht, Netherlands / Caland Lyceum
20	Kelsey Marshall	G	5-9	Fr.	Davie, Fla. / Miami Country Day School
13	Taylor Mason	G	5-9	Fr.	Decatur, Ga. / Norcross
32	Beatrice Mompremier	F	6-4	Jr.	Miami, Fla. / Baylor / Miami Senior
12	Sarah Mortensen	G/F	6-1	So.	Copenhagen, Denmark / Long Island Luthern (N.Y.)
15	Neydja Petithomme	G	5-8	Sr.	Boca Raton, Fla. / Auburn / Grandview Prep
25	Khaila Prather	F	6-1	Sr.	Upper Marlboro, Md. / Riverdale Baptist
23	Rebecca Ripley	G/F	6-0	Fr.	Stratham, N.H. / New Hampton School
	-				

Head Coach: Katie Meier (Duke '89 [B.A] & '90 [M.A.], 13th season)

Assistant Coach: Octavia Blue (Miami '98, sixth season) Assistant Coach: Tia Jackson (Iowa '95, third season)

Assistant Coach: Fitzroy Anthony (Palm Beach Atlantic '08, third season))

Director of Basketball Operations & Special Projects: Margie Gill (Florida '03, fourth season)

Director of Basketball Operations / Coordinator of Recruiting: Lonnette Hall (Cal State Northridge '94, 11th season)

Coordinator of Video Operations: Michael Whalen (Ohio State '16, second season) Assistant Video Coordinator: Jay Carroll (North Carolina '16, first season)

Coordinator of Program & Player Development: Sakellie Daniels (Charlotte '06, first season)

Athletic Trainer: Natalie Fontela (Miami '13, third season)

Strength & Conditioning Coach: Kristin Zdanczewicz (UW-Whitewater '03, first season)

RETURNEES (9)

No. 0	Kevanna Harris
NO. U	
No. 1	Laura Cornelius
No. 4	Shaneese Bailey
No. 12	Sarah Mortensen
No. 15	Neydja Petithomme
No. 21	Emese Hof
No. 25	Khaila Prather
No. 30	Erykah Davenport
No. 51	Serena-Lynn Geldof

FRESHMEN (5)

No. 3	Endia Banks
No. 5	Mykea Gray
No. 13	Taylor Mason
No. 20	Kelsey Marshall
No. 23	Rebecca Ripley

SOPHOMORES (2)

No. 12	Sarah Mortensen
No. 51	Serena-Lynn Geldof

JUNIORS (3)

Laura Cornelius No. 21 Emese Hof

Beatrice Mompremier (redshirting as a transfer)

SENIORS

No. 0	Keyanna Harris
No. 4	Shaneese Bailey (redsh
No. 15	Neydja Petithomme
No. 25	Khaila Prather
No. 30	Erykah Davenport

GEOGRAPHIC BREAKDOWN

FLORIDA (5)

No. 0	Keyanna Harris
No. 4	Shaneese Bailey
No. 15	Neydja Petithomme
No. 20	Kelsey Marshall
No. 32	Beatrice Mompremie

GEORGIA (3)

OLUNO	n (3)
No. 3	Endia Banks
No. 13	Taylor Mason
No. 30	Erykah Davenport

MARYLAND (2)

No. 5	Mykea Gray
No. 25	Khaila Prathe

NETHERLANDS (2)

Laura Cornelius No. 21 Emese Hof

BELGIUM (1)

No. 51 Serena-Lynn Geldof

DENMARK (1)

No. 12 Sarah Mortensen

NEW HAMPSHIRE (1)

No. 23 Rebecca Ripley

NEWCOMERS (6)

No. 3	Endia Banks
No. 5	Mykea Gray
No. 13	Taylor Mason
No. 20	Kelsey Marshall
No. 23	Rebecca Ripley
No. 32	Beatrice Mompremier (redshirting as a transfer)

PRONUNCIATION GUIDE

Katie **Meier**: MY-Urr **Sakellie** Daniels: Suh-KELLY Kristin **Zdanczewicz**: Zuh-DAN-Sih-Vich **Shaneese** Bailey: Shuh-NEESE

Endia Banks: ENN-Dee-Uh **Erykah** Davenport: Erica Mykea Gray: My-KEY-Uh Keyanna Harris: Key-AH-Nuh Emese Hof: Uh-MASE-Uh HOFF

Neydja Petithomme: NEE-Zhuh PET-Ee-Home

Khaila Prather: KAY-Luh PRAY-Thur

Beatrice Mompremier: BEE-Uh-Triss MOM-Prih-Meer

PLAYER SPOTLIGHTS



#O KEYANNA HARRIS SR • F • 6-0 • Riviera Beach, Fla.

	GP-GS	PPG	RPG	APG	MPG
2016-17	33-27	4.8	3.5	1.0	20.1
CAREER	89-28	3.2	2.2	0.7	13.4



#1 LAURA CORNELIUS
JR • G • 5-8 • Groningen, Netherlands

			. ,		
	GP-GS	PPG	RPG	APG	MPG
2016-17	31-6	8.0	3.3	2.8	25.8
CAREER	64-6	6.8	2.6	2.7	24.0



#3 ENDIA BANKS FR • G • 5-9 • Duluth, Ga.

	GP-GS	PPG	RPG	APG	MPG
2016-17	0-0	0-0	0-0	0-0	0-0
CAREER	1-1	15.0	8.0	4.0	34.0



#4 SHANEESE BAILEY RSR • G/F • 5-9 • Callahan, Fla.

	GP-GS	PPG	RPG	APG	MPG
2016-17	33-2	3.3	1.7	0.4	10.1
CAREER	93-35	8.2	3.5	0.6	16.2



#5 MYKEA GRAY
FR • G • 5-4 • Upper Marlboro, Md.

	GP-GS	PPG	RPG	APG	MPG
2016-17	0-0	0-0	0-0	0-0	0-0
CAREER	1-1	27.0	3.0	5.0	35.0



#12 SARAH MORTENSEN
SO • G/F • 6-1 • Copenhagen, Denmark

	GP-GS	PPG	RPG	APG	MPG
2016-17	30-0	2.4	1.7	0.4	7.2
CAREER	31-1	2.4	1.7	0.5	7.6



#13 TAYLOR MASON SO • G • 5-9 • Decatur, Ga.

	GP-GS	PPG	RPG	APG	MPG
2016-17	0-0	0-0	0-0	0-0	0-0
CAREER	1-1	0.0	1.0	1.0	13.0



#15 NEYDJA PETITHOMME SR • G • 5-8 • Boca Raton, Fla.

	GP-GS	PPG	RPG	APG	MPG
2016-17	7-0	0.3	0.3	0.4	1.9
CAREER	39-16	4.5	1.8	2.6	18.0



#20 KELSEY MARSHALL SO • G • 5-9 • Davie, Fla.

	GP-GS	PPG	RPG	APG	MPG	
2016-17	0-0	0-0	0-0	0-0	0-0	
CAREER	0-0	0-0	0-0	0-0	0-0	



#21 EMESE HOF
JR • F/C • 6-3 • Utrecht, Netherlands

	GP-GS	PPG	RPG	APG	MPG
2016-17	31-3	6.5	4.1	0.8	16.5
CAREER	65-15	7.6	4.8	0.8	17.8



FR • G/F • 6-0 • Stratham, N.H.

	GP-GS	PPG	RPG	APG	MPG
2016-17	0-0	0-0	0-0	0-0	0-0
CAREER	0-0	0-0	0-0	0-0	0-0



#25 KHAILA PRATHER
SR • F • 6-1 • Upper Mariboro, Md.

	GP-GS	PPG	RPG	APG	MPG
2016-17	27-0	1.2	2.5	0.0	8.1
CAREER	93-2	1.7	2.8	0.1	10.4



#30 ERYKAH DAVENPORT SR • F/C • 6-2 • Decatur, Ga.

	GP-GS	PPG	RPG	APG	MPG
2016-17	33-30	6.8	4.9	0.4	18.5
CAREER	100-52	5.5	4.6	0.3	16.3



#32 BEATRICE MOMPREMIER
JR • F • 6-4 • Miami, Fla.

	· · · · · · · · · · · · · · · · · · ·											
	GP-GS	PPG	RPG	APG	MPG							
2016-17	32-10	8.3	6.5	0.5	14.5							
CAREER	70-36	7.7	6.3	0.6	14.7							



#51 SERENA-LYNN GELDOF SO • C • 6-6 • Ostend, Belgium

	GP-GS	PPG	RPG	APG	MPG
2016-17	12-0	1.4	1.3	0.0	4.3
CAREER	13-0	1.5	1.4	0.0	5.0



UPCOMING CAREER MILESTONES

Shaneese Bailey is four free throw attempts away from 250... **Erykah Davenport** is two steals away from 100... **Keyanna Harris** is 16 points away from 300... **Emese Hof** is seven points away from 500... **Sarah Mortensen** is 13 minutes played away from 250... **Khaila Prather** is three free throw attempts away from 100.

ALL IN THE FAMILY

Four Hurricanes, three of whom are newcomers, have older brothers who play(ed) college basketball. Kelsey Marshall's brother, Khyle, was a three-year starter at Butler and made the 2011 NCAA title game. Taylor Mason's brother, Nate, is a senior at Minnesota and was a First Team All-Big Ten pick in 2016-17. Beatrice Mompremier's brother, Wadly, is a senior at Arkansas-Little Rock after playing three seasons at Ohio. Sarah Mortensen's brother, Daniel, is a junior at Barry and made the SSC All-Newcomer Team last year after transferring from Wright State. Both of Mortensen's parents also played basketball growing up. In addition, four other Miami players have direct relatives who play(ed) basketball. Keyanna Harris' sister, Shamar, played at Lynn. Emese Hof's parents both played and her sister, Roos, is a professional player in the Netherlands. Khaila Prather's father, Craig, was a teammate of David Robinson at Navy and was on the 1986-87 team that went 30-5. Rebecca Ripley's mother, Jen, played at UMass Dartmouth. Eight of the 15 Hurricanes have a sibling and/or parent who played basketball in college and/or professionally.

LOCAL FLAVOR

Miami has four players from South Florida on its roster in Keyanna Harris (Riviera Beach), Kelsey Marshall (Davie), Beatrice Mompremier (Miami) and Neydja Petithomme (Boca Raton). The Hurricanes also have a fifth in-state player in Shaneese Bailey (Callahan).

FROM OVERSEAS TO THE U

The Hurricanes have four players on their roster born outside the United States in Laura Cornelius (Netherlands), Serena-Lynn Geldof (Belgium), Emese Hof (Netherlands) and Sarah Mortensen (Denmark).

MAYOR JAMES

Miami's all-time leading scorer, Tamara James, was elected as the Dania Beach, Fla., mayor on Nov. 6, 2016. A four-time all-conference pick and three-time conference scoring champion, James tallied 2,406 points from 2002-06. The UM Sports Hall of Fame member was a 2006 WBNS Second Team All-American. One of two players to lead Miami in scoring four times, James went eighth in the 2006 WNBA Draft to the Washington Mystics.

<u>TV TIME</u>

This season, for the first time ever, all of Miami's games will be televised, including playing five games on RSN and one on ESPN2. Additionally, for the third straight season, all of Miami's home games will be televised.

PRESEASON PICKS

Miami was one of seven schools, four of which are in the ACC, with both its men's and women's basketball teams ranked in the preseason USA TODAY Coaches Poll. The others on the list were Baylor, Duke, Louisville, Notre Dame, UCLA and West Virginia.

ERYKAH'S ACCOLADE

Erykah Davenport was one of 20 power forwards in the nation—three of them were ACC players—named to the Katrina McClain Award Watch List before the season.

RECORDS AGAINST 2017-18 OPPONENTS

OPPONENT	RECORD	STREA	AK LAST MEETING
FIU	35-22	W3	12/16/16, W, 69-49, away
Vermont	n/a	n/a	n/a
Colorado	n/a	n/a	n/a
New Orleans	1-0	W1	11/26/84, W, 77-57, neutral
Maine	2-2	W1	12/20/16, W, 76-51, home
Kennesaw State*	1-0	W1	11/12/10, W, 93-39, home
Maryland*	5-10	L2	2/13/14, L, 67-52, home
Michigan State	2-2	W1	12/1/11, W, 76-60, away
St. John's	19-6	W9	11/20/16, W, 62-50, away
Kentucky	1-6	L2	11/11/16, L, 82-66, away
Alabama State	n/a	n/a	n/a
Sacramento State	n/a	n/a	n/a
Western Michigan	2-0	W2	12/29/00, W, 64-51, home
Bethune-Cookman	8-1	W6	11/15/15, W, 55-47, home
Duke	2-14	L2	3/4/17, L, 57-52, neutral (ACCT)
Notre Dame	4-18	L4	1/8/17, L, 67-55, home
Wake Forest	10-8	W2	2/2/17, W, 79-56, away
Florida State	14-41	W1	3/3/17, W, 56-54, neutral (ACCT)
Clemson	10-6	W3	2/12/17, W, 81-57, home
Syracuse	18-9	L2	1/22/17, L, 81-48, away
Boston College	26-17	W3	1/29/17, W, 58-51, home
Louisville	1-3	L3	1/15/17, L, 63-59, away
Virginia Tech	18-7	W12	2/23/17, W, 79-68, away
North Carolina	8-13	W2	1/26/17, W, 100-88, home
NC State	10-10	W2	1/5/17, W, 67-64, away
Pittsburgh	20-9	W3	1/2/17, W, 82-50, away
Virginia	8-9	W1	2/9/17, W, 63-52, home
Georgia Tech * - Miami will play Kennes	15-13 saw State OR Mary	W4 /land A	3/2/17, W, 87-71, neutral (ACCT) All information is as of the start of the 2016-17 season

- Miami will play Kennesaw State OR Maryland All information is as of the start of the 2016-17 season

MEIER AT MIAMI

One of two coaches with over 200 wins at Miami, Katie Meier has led the team to a 182-82 (.689) mark since 2009-10, including 160-68 (.702) since 2010-11. Her nine postseason appearances in 12 seasons with the Hurricanes are two fewer than the program's six other coaches combined for in 33 years.

WELCOME TO THE HALL

Katie Meier was a part of the University of Miami Sports Hall of Fame's Class of 2017. The fourth Miami basketball coach, male or female, to be in inducted, Meier was joined by Ryan Braun, Jeremy Shockey and six others in the class. She is one of five female coaches in the UMSHoF, three of whom are still active at Miami. Chanivia Broussard (2000-04) will soon become the 10th former Miami women's basketball player to make the UMSHoF. as one of nine Class of 2018 honorees.

MEIER'S PROCANES

Twenty of Katie Meier's players at Miami have played professionally: Diane Barnes, Maria Brown, Charmaine Clark, LaToya Drake, Keyona Hayes, Tamara James, Shenise Johnson, Suriya McGuire, Adrienne Motley, Laura Quevedo, Maurita Reid, Necole Sterling, Morgan Stroman, Renee Taylor, Jessica Thomas, Carla Williams, Jassany Williams, Riquna Williams, Shawnice Wilson and Stefanie Yderstrom. Of those 20, James, Johnson and Williams have all played in WNBA regular season games. Motley was also a WNBA draftee, while Hayes, Thomas and Wilson signed WNBA contracts.

DIFFERENT DYNAMIC

In 2016-17, Miami returned over 90 percent of its scoring, rebounding and blocks and at least 80 percent of its assists, steals and starts. This year, it brought back under 70 percent in all those areas, including below 45 percent in half of them.

TREMENDOUS TRIO

Three members of Miami's 2016-17 senior class—Keyona Hayes, Adrienne Motley and Jessica Thomas—signed WNBA contracts, becoming the first graduating trio in program history to do so. In addition, they were the second trio of active Hurricanes to all have 1,000 points, finishing their careers with a combined total of 4,266. Motley and Thomas, All-ACC honorees who went on to be teammates in Sweden, placed sixth and No. 16, respectively, on the Hurricanes' all-time scoring list. Meanwhile, Hayes concluded her career at No. 21 on the Hurricanes' leaderboard. Each finished top-10 all-time at Miami in at least three statistical categories.

TWO YEARS TO REMEMBER

During the 2015-16 and 2016-17 seasons, the Miami men's and women's basketball teams combined to go 96-38, good for a .716 winning percentage. The 96 victories tied with 2011-12 and 2012-13 for the most the two teams have combined to post in a two-year span. The .716 mark ranks second behind 2011-12 and 2013-13 (.722) for the best two-year winning percentage between the two teams. In addition, 2015-16 and 2016-17 was the first time both Miami teams reached the NCAA Tournament in back-toback campaigns.

WATSCO CENTER

After 13-plus years as the BankUnited Center, Miami's on-campus arena is now the Watsco Center. Watsco, Inc., based in Miami, is traded on the NYSE and is the largest distributor of air conditioning, heating and refrigeration products with annual sales of more than \$4 billion, 5,000 employees and 563 locations in North America. Watsco has provided funding to Miami since the 1990s through its "Watsco's Kids" program, giving kids in the community free access to performance arts, sports and other events at UM.

FACILITY UPGRADES

The Miami basketball facility has undergone a multimillion-dollar renovation. The project featured upgrades to the locker rooms, studentathlete lounges, office spaces, weight room, practice facility hallways and concourse. The coaches' offices and hallways of the facility now showcase highlights from great moments in program history, plus photos of select stars from both the men's and women's teams. Also on display are largescale images of UM's ProCanes, as well as the newest Miami adidas gear. The players' lounge has a gaming center with couches and televisions. The walls of the practice facility show photos of celebrity Canes fans throwing up the U. Student-athletes have custom lockers and the sound system in the locker room, film room, lounges and coaches' offices were upgraded, too. The concourse features a variety of changes and has new displays.

EXTENSION, DONATION, CHALLENGE

Prior to the contract extension she received this past offseason, Katie Meier earned one on Oct. 13, 2014. Upon signing that deal, Meier announced plans to contribute \$75,000 back to the school towards women's athletics and she challenged the UM and South Florida communities to donate, too.

PRESEASON POLL

The Hurricanes will play at least five games this season against teams in the top 15 of the preseason USA TODAY Coaches Poll. Below is the full preseason poll, with Miami's 2017-18 opponents listed in bold.

- 1. Connecticut
- 2. South Carolina 3.
 - **Baylor**
- 4. Mississippi State
- 5. **Notre Dame**
- 6. Texas
- 7. **UCLA**
- Ohio State
- Stanford
- 10. Louisville 11. Oregon
- 12. Duke
- 13. Maryland (possible meeting)
- 14. Florida State (two meetings)
- 15. West Virginia
- 16. Missouri
- 17. Oregon State
- 18. Tennessee
- 19. Marguette
- 20. DePaul
- 21. Oklahoma
- 22. USF
- 23. Michigan
- 24. Miami
- T- 25. California
- T-25. Washington

Miami has also has eight games against teams that received votes in the preseason USA TODAY Coaches Poll: Georgia Tech, Kentucky, Michigan State, NC State, Syracuse, Virginia and Virginia Tech (two meetings).

NEW AT THE U

Miami has three newcomers on its staff this year. Jay Carroll joins the fold as the assistant video coordinator, while Sakellie Daniels, who played for Katie Meier at Charlotte, is now the coordinator of program & player development and Kristin Zdanczewicz is the strength & conditioning coach.

FINAL ACC STANDINGS

Miami finished in seventh place in the ACC last season. It marked the seventh straight year the Hurricanes went at least .500 in ACC play and ended the season top eight of the standings. It was also the fifth time in the last seven seasons Katie Meier directed Miami to 10-plus ACC wins.

1.	Notre Dame	15-1
2.	Florida State	13-3
3.	Duke	13-3
4.	NC State	12-4
5.	Louisville	12-4
6.	Syracuse	11-5
7.	Miami	10-6
8.	Virginia	7-9
9.	Wake Forest	6-10
10.	Georgia Tech	5-11
11.	Pittsburgh	4-12
12.	Virginia Tech	4-12
13.	Clemson	3-13
14.	North Carolina	3-13
15	Boston College	2-14

ACC PRESEASON POLL

Miami was picked to finish fifth in the ACC this year by the Blue Ribbon Panel and eighth by the ACC Coaches. It marked the second straight year the Hurricanes were voted fifth by the Blue Ribbon Panel. Below are the preseason polls from both outlets. with the number of points and first place votes received.

#	BRP	COACH
1.	ND (858, 35)	ND (212, 8)
2.	UL (809, 5)	UL (205, 1)
3.	DU (799, 10)	DU (200, 3)
4.	FS (752, 10)	FS (188, 3)
5.	UM (515)	VA (148)
6.	VA (505)	GT (141)
7.	SU (497)	SU (122)
8.	ST (463)	UM (113)
9.	GT (456)	NC (103)
10.	NC (434)	ST (97)
11.	VT (334)	WF (90)
12.	WF (316)	VT (82)
13.	UP (193)	CU (43)
14.	CU (164)	UP (37)
15.	BC (86)	BC (19)

LONG-RANGE LAURA

Laura Cornelius has shot 6-of-6 from 3-point range twice in her career, something no other player in program history has done once. Three of the 17 instances of a Hurricane making sixplus threes have been by Cornelius.

FIVE FANTASTIC FRESHMEN

Miami's 2017 signing class was one of the best in program history and includes five talented prospects. The group was ranked as a top-20 class by both ProspectsNation.com and espnW HoopGurlz. Four of Miami's signees were at least four-star, top-70 recruits according to both outlets, while all were four-star, top-125 players on at least one site.

- ~ Endia Banks, 5-9, Guard, Duluth, Ga.: ProspectsNation: 4 stars, No. 53 . . . espnW: 3 stars, unranked
- ~ Mykea Gray, 5-4, Guard, Upper Marlboro, Md.: ProspectsNation: 4 stars, No. 60 . . . espnW: 4 stars, No. 69
- ~ Kelsey Marshall, 5-9, Guard, Davie, Fla.: ProspectsNation: 4 stars, No. 90 . . . espnW: 5 stars, No. 44
- ~ Taylor Mason, 5-9, Guard, Decatur, Ga.: ProspectsNation: 4 stars, No. 82 . . . espnW: 4 stars, No. 66
- ~ Rebecca Ripley, 6-0, Guard/Forward, Stratham, N.H.: ProspectsNation: 4 stars, No. 125 . . . espnW: 3 stars, unranked

QUICK FACTS

UNIVERSITY INFORMATION Coral Gables, Fla. Location **Enrollment** 17.021 Founded 1925 Nickname Hurricanes Colors Orange (PMS 1665), Green (PMS 3435) and White President Dr. Julio Frenk **Director of Athletics** Blake James Conference Atlantic Coast Conference Arena / Capacity Watsco Center / 7.972 Ticket Office / Press Row 1-800-GO-CANES / 305-284-2111

COACHING STAFF Katie Meier (Duke, 1989 [B.A.], 1990 [M.A.]) **Head Coach** Record at Miami 232-152 (13th season) 308-197 (17th season) Career Record **Assistant Coach** Octavia Blue (Miami '98, sixth season) **Assistant Coach** Tia Jackson (Iowa '95, third season) Fitzroy Anthony (Palm Beach Atlantic '08, third season) **Assistant Coach Director of Ops / Coordinator of Recruiting** Lonnette Hall (Cal State Northridge '94, 11th season) **Director of Ops & Special Projects** Margie Gill (Florida '03, fourth season) Michael Whalen (Ohio State '16, second season) Coordinator of Video Operations **Assistant Video Coordinator** Jay Carroll (North Carolina '16, first season Coordinator of Program & Player Development Sakellie Daniels (Charlotte '06, first season) Athletic Trainer Natalie Fontela (Miami '13. third season) **Strength & Conditioning Coach** Kristin Zdanczewicz (UW-Whitewater '03, first season)

PROGRAM INFORMATION

First Year of Basketball	irst Year of Basketball 1972-								
All-Time Record				738-52	26 (.584)				
All-Time ACC Record				93-1	03 (.474)				
NCAA Tournament Appearance	ces 12 (1	989, '92, '93, '	98, 2003, '04	I, '11, '12, '13, '15	5, '16, '17)				
Last NCAA Tournament Oppo	nent	Quinni	piac, 2017 (L,	85-78, Second	d Round)				
WNIT Appearances			Six (1990,	'99, 2002, '06	, '10, '14)				
Last WNIT Opponent		9	Stetson, 2014	(L, 70-63, Firs	t Round)				
2016-17 Overall Record					24-9				
Home / Away / Neutral				15-2 /	7-5 / 3-2				
ACC Record / Finish				1	0-6 / 7th				
Letter Winners Returning / Lo	ost				9/5				
Starters Returning / Lost					2/3				
Newcomers					6				
RETURNING STARTERS	CL	POS	PPG	RPG	APG				
Erykah Davenport	Sr.	F/C	6.8	4.9	0.4				
Keyanna Harris	Sr.	F	4.8	3.5	1.0				
KEY LOSSES (5.0+PPG)		POS	PPG	RPG	APG				
Keyona Hayes (graduation)		F	10.3	6.1	1.2				
Adrienne Motley (graduation)		G	13.3	12.9	2.7				
Jessica Thomas (graduation)		G	13.0	2.4	3.9				
RETURNING NUMBERS		AVG/NUN	1	PCT					
Points		32.2		.447					
Rebounds		25.5		.669					
Assists		5.8		.414					
Blocks		2.4		.661					
Steals		5.5		.586					
Starts		68 of 165		.412					
NEWCOMERS		POS	HT	CL					
Endia Banks		G	5-9	Fr.					
Mykea Gray		G	5-4	Fr.					
Kelsey Marshall		G	5-9	Fr.					
Taylor Mason		G	5-9	Fr.					
Beatrice Mompremier (redshirting	ig as a transfer)		6-4	Jr.					
Rebecca Ripley		G/F	6-0	Fr.					

EIGHT STRAIGHT POSTSEASON BERTHS

Miami has now made the postseason in each of the last eight years, far more than doubling the program's prior top streak of three, which was set from 2002 to 2004.

2009-10: WNIT Finals (22-14, 4-10 ACC)

2010-11: NCAA Tournament Second Round (28-5, 12-2 ACC) **2011-12:** NCAA Tournament Second Round (26-6, 14-2 ACC)

2012-13: NCAA Tournament First Round (21-11, 11-7 ACC)

2013-14: WNIT First Round (16-15, 8-8 ACC)

2014-15: NCAA Tournament Second Round (20-13, 8-8 ACC) **2015-16:** NCAA Tournament First Round (24-9, 10-6 ACC) **2016-17:** NCAA Tournament Second Round (24-9, 10-6 ACC)

THE LAST TIME IT HAPPENED...

TEAM SCORING

 Miami scored 100+ points
 100 vs. North Carolina (1/26/17)

 An opponent scored 100+ points
 111 by [1/1] Maryland (1/10/07)

 Miami scored 90-99 points
 94 at [9/10] Ohio State (12/1/16)

 An opponent scored 90-99 points
 90 by [3/3] Notre Dame (2/14/16)

 Miami scored 80-89 points
 87 vs. Georgia Tech (3/2/17)

 An opponent scored 80-89 points
 83 by [13/14] Duke (2/19/17)

MARGIN OF VICTORY

 Miami won by 50+ points
 51 vs. Illinois State (11/28/14)

 An opponent won by 50+ points
 58 by [1/1] Maryland (1/10/07)

 Miami won by 40-49 points
 40 vs. Coppin State (12/19/16)

 An opponent won by 40-49 points
 40 by [5/5] Maryland (1/31/08)

 Miami won by 30-39 points
 32 at Pittsburgh (1/2/17)

 An opponent won by 30-39 points
 33 by [RV/24] Syracuse (1/22/17)

OVERTIME

Miami won in overtime 94-89 (OT) at [9/10] Ohio State (12/1/16)

Miami lost in overtime 72-67 (OT) vs. Florida State (3/6/14)

RANKINGS

Miami defeated a ranked opponent 56-54 vs. [8/12] Florida State (3/3/17) Miami lost to a ranked opponent 57-52 vs. [13/11] Duke (3/4/17) 82-75 vs. [15/16] Virginia Tech (1/11/17) Miami defeated a top 11-15 opponent Miami lost to a top 11-15 opponent 57-52 vs. [13/11] Duke (3/4/17) Miami defeated a top 6-10 opponent 56-54 vs. [8/12] Florida State (3/3/17) 63-59 at [9/8] Louisville (1/15/17) Miami lost to a top 6-10 opponent 78-63 vs. [4/4] Notre Dame (1/8/15) Miami defeated a top 5 opponent Miami lost to a top 5 opponent 80-71 at [5/5] Florida State (2/6/17)

POINT:

A UM player scored 40+ points
An opponent scored 40+ points
A UM player scored 30-39 points
A UM player scored 30-39 points
An opponent scored 30-39 points
An opponent scored 30-39 points
Ty Marshall of Georgia Tech (2/24/13)

REBOUND

A UM player had 20+ rebounds
An opponent had 20+ rebounds
A UM player had 15-19 rebounds
An opponent 15-19 rebounds

Assists

A UM player had 10+ assists 10 by Riquna Williams at Cornell (12/21/09) An opponent had 10+ assists 11 by Emily Pollock of Austin Peay (11/28/08)

STEAL

A UM player had 5+ steals 5 by Erykah Davenport vs. Clemson (2/12/17) An opponent had 5+ steals 5 by Kyley Simmons of Illinois (12/2/15)

BLOCKED SHOTS

A UM player had 5+ blocks 5 by Erykah Davenport at Loyola Chicago (11/21/15) An opponent had 5+ blocks 6 by Brianna Turner of Notre Dame (2/14/16)

ATHLETICS COMMUNICATIONS

Assistant Director of Communications (Women's Basketball Primary) Alex Schwartz Phone C: 609-802-3674 / O: 305-284-3249 **Fmail** alexschwartz@miami.edu Twitter @AlexJSchwartz Communications Assistant (Women's Basketball Secondary) Teodor Handarov Phone / Email C: 757-332-1542 / txh480@miami.edu **Athletics Website** HurricaneSports.com Twitter @CanesWBB | @MiamiHurricanes **Coach Meier Twitter** @CoachKatieMeier Instagram @CanesWBB | @Miami Hurricanes /CanesWBB | /MiamiHurricanes Facebook 5821 San Amaro Drive, Coral Gables, FL 3314 **Mailing Address**



HEAD COACH KATIE MEIER

13th Season | Duke, 1989 (B.A.) | Duke, 1990 (M.A.)

Hometown: Wheaton, III. | Head Coach: Charlotte, 2001-05 | Miami, 2005-present

MEIER'S CAREER

Assistant Coach

1993-94 **UNC** Asheville 1994-99 Tulane Associate Head Coach

1999-2001 Tulane

Head Coach

2001-05 Charlotte 2005-pres. Miami

EDUCATION

Wheaton Central High School, 1985 Duke University, 1989 B.A. English (Literature) Duke University, 1990 M.A. English (Teaching English)

NCAA APPEARANCES

2003 - Charlotte

2011 - Miami

2012 - Miami

2013 - Miami

2015 - Miami

2016 - Miami 2017 - Miami

WNIT APPEARANCES

2004 - Charlotte

2005 - Charlotte

2006 - Miami

2010 - Miami

2014 - Miami

PLAYING CAREER

Wheaton Central High School, 1981-85 Duke University, 1985-90 BBC Mini-Flat Waregem (Belgium), 1990-93

MISCELLANEOUS

ACC Rookie of the Year, 1986 GTE Academic All-American, 1988 First Team All-ACC, 1990 Kodak/WBCA District All-American, 1990 Duke Hall of Honor Inductee, 2002 C-USA Coach of the Year. 2003 WBCA Region 4 Coach of the Year, 2003 ACC Tournament Legend, 2006 ACC Coach of the Year, 2011 WBCA Region 2 Coach of the Year, 2011 AP National Coach of the Year, 2011 USA Basketball Coach of the Year, 2013

PERSONAL

Hometown: Wheaton, III.

Katie Meier completed her 12th season at the helm of the Hurricanes' women's basketball program in 2016-17. A well-known and respected figure in women's basketball with 16 years of head coaching experience, Meier has worked tirelessly to put her mark on Miami's program and to build a winning tradition.

In 2016-17, Meier guided her team to an eighth consecutive postseason, a sixth trip to the NCAA Tournament in the last seven years, and a seventh 20-plus win season in the last eight years, all extending program records. The Hurricanes finished with a 24-9 record, tied for the fifth-most wins in a single campaign in program history, and made the ACC Tournament semifinals for the second straight year.

Following the season, Meier was indcuted into the University of Miami Sports Hall of Fame, becoming the fourth basketball coach, male or female, to garner the prestigious honor.

In January 2014, Meier was named a co-recipient of the 2013 USA Basketball National Coach of the Year award after leading the USA U19 team to a gold medal and perfect 9-0 record at the 2013 FIBA U19 World Championship.

All of her hard work was rewarded after the 2010-11 season when she was named the Associated Press National Coach of the Year - sharing the award with Connecticut's Geno Auriemma and Stanford's Tara VanDerveer.

That season, Meier led the Hurricanes into the NCAA tournament for the first time since 2004 and their win over Gardner-Webb in the first round was the first tournament win for Miami since 1993. The Canes entered the 2010-11 season with high internal expectations, but were picked eighth in the Preseason ACC Poll after a season in which they were the No. 12 seed in the Atlantic Coast Conference Tournament.

However, the Hurricanes exceeded all of the outside expectations and, at one point, won 17 straight games. They were a perfect 20-0 inside the BankUnited Center and finished 12-2 in ACC play - earning their first regular season conference title since joining the league in 2004. As a reward, Meier was named the ACC Coach of the Year and later would be selected as the WBCA/RUSSELL ATHLETIC Region 2 Coach of the Year, as voted on by her peers.

Meier continued that success into the 2011-12 season, a year in which the Canes accomplished many firsts for the program. Miami defeated Maryland - the eventual ACC Tournament champ - twice during the regular season, the first when the Terrapins were ranked fifth in the nation. It was the first time in program history that the Hurricanes had defeated a top-five

team. Later in the year, UM ascended to its highest ranking ever, also at No. 5.

The Hurricanes have proved to be formidable on the court in the BankUnited Center, as the 2011-12 season saw Miami go undefeated at home for the second consecutive season. Their 16-0 mark on the year pushed the Canes record home win streak to 40 straight games. Only Stanford ended the season with a longer active streak.

For her dedication to the University of Miami and the athletic department, Meier was signed to a two-year contract extension, securing the Wheaton, III., native through the 2017-18 season. Prior to the 2014-15 season, Meier received another extension, through the 2020-21 campaign, and donated \$75,000 back to the school to go towards women's athletics as well as challenged to community to contribute as well.

Meier earned another well-deserved extension after a 2016-17 season that included the Hurricanes hosting NCAA Tournament play for the first time since 1993. The new deal added three years to her contract, which now runs through the 2023-24 season.

School

Miami

Overall

Charlotte

Five people who have been assistants for Meier during her head coaching career have gone on to earn Division I head coaching positions: Lynn Bria (Stetson), Amanda Butler (Florida), Darrick Gibbs (North Florida), Carolyn Kieger (Marquette) and Stephanie McCormick (Western Carolina). Additionally, 20 of Meier's players at Miami have signed professional contracts after their college careers.

Through the 2016-17 campaign, Meier has a career record of 307-197, including a 231-152 mark at Miami.

A New Era

Hired April 19, 2005, Meier was appointed by then-Miami AD Paul Dee in front of national and local media, fans, alumni and support staff, signifying the beginning of

of the premier women's basketball programs in the country.

Following an unprecedented career as one of the greatest athletes to ever play in the Atlantic Coast Conference, Meier quickly established herself in the coaching ranks. Following an impressive four-year tenure as the head coach at Charlotte where she helped bring the 49er program into national prominence, Meier made it clear that her goal was to make Miami one

MEIER'S CAREER RECORDS

Years

2001-05

Overall

76-45

2005-pres. 232-152

Conference

36-20

89-93 308-197 125-113

Creating a Winning Program

In her first season, Meier wasted little time in making the first steps towards those goals. After receiving little attention in the ACC preseason polls, the Hurricanes posted an impressive overall record of 17-13. They fought through a conference that would send nine teams to the postseason, including three to the NCAA Final Four. Miami finished with a sixth-place, 6-8 record

in ACC play en route to earning a berth into the second round of the 2006 Women's National Invitation Tournament.

During the season, Miami posted wins over ranked teams such as No. 25 Mississippi, No. 21 Boston College and No. 25 Virginia Tech, and nearly knocked off then-No. 1 Duke in double overtime. The Hurricanes also recorded wins over two eventual conference champions in Hartford (America East) and Oakland (Mid-Continent). Under Meier's direction, in 2005-06, standout Tamara James produced one of the greatest seasons ever seen by a UM player, becoming the Miami's all-time leading scorer. James was selected with the eighth overall pick in the 2006 WNBA Draft by the Washington Mystics.

In Meier's second season in 2006-07, the Hurricanes got off to a strong start, winning seven of their first eight games-including a 79-70 win over Indiana to claim the UM Thanksgiving Tournament title. On Dec. 1, Meier picked up her 100th career

victory as the Hurricanes defeated Jackson State, 77-50.

Renee Taylor emerged as the ACC's leading scorer, upholding Miami's streak of producing the league's leading scorer in all three years it had been a member. The All-ACC Second Team selection a set school records in single-game scoring with 42 points at Houston. In addition, transfer Maurita Reid emerged as a defensive threat, tying the school record with 10 steals versus Wake Forest and finishing among the ACC's leaders and NCAA's top 10 in steals per game.

The 2007-08 season, Meier's third with the Hurricanes, saw Maurita Reid continue her rise among the ACC elite. The senior was nothing short of impressive shooting beyond the

arc and picking opponent's pockets. She hit four or more 3-pointers on 10 different occasions and finished the season with 110 steals, good for second in the conference and fifth in the NCAA. The Queens, N.Y. native led the team in points (15.3 ppg) and rebounding (5.6 rpg) and was named to the All-ACC Defensive Team.

With the No. 21-ranked incoming recruiting class, Meier and the Hurricanes saw significant improvement during the 2008-09 season. The freshman class was highlighted by McDonald's All-American Shenise Johnson of Henrietta, N.Y., and Riguna Williams from nearby Pahokee, Fla.

Johnson lived up to the hype, as she was the team leader on the season in points, rebounds, assists and steals. Under Meier's guidance, Johnson was named the ACC Rookie of the Week on three occasions and was named to the ACC All-Freshmen team as well as ACC Honorable Mention. The versatile guard/forward also led the U19 USA team to a gold medal finish in the 2009 World Championships in Bangkok, Thailand

The 2009-10 season was one of the most successful in program history. Under Meier's vision, the Hurricanes advanced to the WNIT Championship game. Miami posted a 22-14 overall record - the first 20-win campaign since the 2002-03 season and just the eighth all-time in history.

In her sophomore season, Johnson was joined by a healthy Riquna Williams and the duo racked up accolades throughout the season. Johnson was named first team All-ACC, while Williams garnered second-team honors. The tandem led Miami to a 5-1 WNIT record - the deepest postseason run in team history, with both earning all-tournament honors along the way.

Following the 2009-10 campaign, then-Miami AD Kirby Hocutt announced that Meier signed a contract extension through 2015.

Miami's success proved to be immediate, as it earned a conference regular season title in 2010-11

and returned to the NCAA Tournament for the first time in seven seasons.

Johnson and Williams turned out to be the All-America candidates that they were expected to become. In fact, Johnson was named to four different All-America squads and became the second player in program history to be named the conference player of the year (Frances Savage - BIG EAST - 1992). Johnson also garnered All-ACC Defensive Team honors for the second straight season and was named to the ACC All-Tournament Team. Williams, along with Johnson, was named First Team All-ACC and was the conference scoring leader, posting 21.7 points per game.

The duo combined for seven ACC Player of the Week accolades on the season as Williams took home the award on four occasions. No other team in the league was recognized more than twice for the weekly honor.

Miami's success continued into the 2011-12 season. The Canes finished second in the conference standings with a record of 14-2 and were 26-6 overall. UM also defeated the eventual conference tournament champion, Maryland, both times they played in the regular season.

Seniors Shenise Johnson and Riguna Williams continued to live up to the hype of being the nation's top backcourt duo as they were second and third in the league in scoring and each were again named First Team All-ACC. The accolade was the third straight honor for Johnson and the second for Williams. Johnson was also named to the All-ACC Defensive Team for the third consecutive season. Johnson earned a place on five different All-America teams, including the WBCA squad for the second straight year. Williams eanred AP All-America third team recognition in her final collegiate campaign as well.

Unfortunately, junior forward Morgan Stroman, a former McDonald's All-American who was a Third Team All-ACC pick in 2010-11 after posting a team-best 11 double-doubles, suffered a season-ending injury midway through the conference schedule. However, junior guard Stefanie Yderstrom stepped up and ended the season with more 3-pointers than any other player in the league and was rewarded with a Third Team All-ACC nod.

Miami once again advanced to the NCAA Tournament as a No. 3 seed. The Canes traveled to Spokane, Wash., and defeated the No. 14 seed, Idaho State in the first round, but fell to host Gonzaga in the second.

The Hurricanes went to a school record third straight NCAA Tournament in 2012-13, earning a No. 8 seed. Miami dropped its first round contest to ninth-seeded lowa, the host school, but picked up two top-10 wins during the season. Meier's Hurricanes defeated No. 6/7 Penn State and knocked off No. 5/4 Duke on senior day, marking the first win over a team in the top four of either poll in program history and the school's first win over the Blue Devils, who went 20-1 against ACC opponents that season, including winning the ACC Tournament. Stroman averaged 12.9 points and 8.8 rebounds, while Yderstrom posted 11.7 points per game, and both received First Team All-ACC honors.

After reaching the WNIT in 2014, Meier guided the Hurricanes back to the NCAA Tournament in 2015 and the 11th-seeded Hurricanes defeated No. 6 seed Washington in the first round, before dropping their second round matchup against third-seeded lowa, the host school. The victory over the Huskies made Meier the first coach in program history to win an NCAA Tournament game in three different years.

Earlier in the 2014-15 season, Meier also led the Hurricanes to the program's first win over a team in the top four of the AP Poll. They defeated No. 4/4 Notre Dame, 78-63, the Fighting Irish's only loss in their first two years in the ACC. Sophomore guard Adrienne Motley went on to be named a consensus First Team All-ACC pick after averaging 16.9 points on 49.2 percent shooting. Meier also earned her 250th career win during the season.

In 2015-16, Meier led Miami to a 24-9 record to tie for the fifth-most wins in a season in program history. The Hurricanes defeated No. 14/10 Florida State, 74-56, to reach the ACC Tournament semifinals for the second time. Miami received a No. 5 seed the NCAA Tournament and made its fifth appearance in the field in the past six years.

The 2015-16 campaign also saw the Hurricanes beat both Duke and North Carolina in the same year for the first time. The victory at North Carolina was good for the 200th of Meier's tenure at Miami. Adrienne Motley was also tabbed as a consensus First Team All-ACC honoree for the second straight year, in addition to garnering WBCA All-America Team Honorable Mention recognition.

In 2016-17, Meier guided the Hurricanes to a second straight 24-9 record. In the quarterfinals of the ACC Tournament, Miami again defeated a Florida State team ranked in the top 10, downing the No. 8/12 Seminoles, 56-54, to earn back-to-back semifinal appearances for the first time. The Hurricanes beat four top-25 teams, defeating three ranked teams – two of which were in the top 10 - away from home for the first time in the ACC era. Miami earned a No. 4 seed in the NCAA Tournament, hosting the first two rounds of play, and reached the second round for the fourth time in seven years.

Adrienne Motley and Jessica Thomas were both consensus Second Team All-ACC picks in 2016-17, with Motley becoming Miami's fifth WNBA Draft pick. In addition, Motley, Thomas and Keyona Hayes formed the second Miami teammate trio to all reach 1,000 points and each signed a WNBA contract, the first time three Hurricanes in the same class did so.

Establishing Her Legacy as a Player

Meier's success as a coach is a direct reflection of her playing career as a standout at Duke University. A four-year letter winner for the Blue Devils under head coach Debbie Leonard from 1986-90, Meier's name is scattered throughout the Duke record books.

She currently ranks among the school's all-time career leaders in scoring average (16.2 points per game), steals (232), free throws made (447) and free throws attempted (624). She is also listed among Duke's leaders in career points (1,761), field goals made (653), field goals attempted (1,283), assists (409) and rebounding average (6.1 rebounds per game). Meier wasted no time making her mark at Duke, earning ACC Rookie of the Year and Basketball Yearbook Freshman All-America honors in 1986. Meier injured her knee in 1988 during her junior season and ultimately missed the entire 1988-89 campaign while recovering.

Meier returned to Duke for her senior season in 1990 without missing a beat, earning Kodak/WBCA District 2 All-America and All-ACC first team accolades while being named the Blue Devils' most valuable player.

In 2002, Meier was honored by Duke for her efforts as a player when she was named to the inaugural induction class in the Blue Devils' Hall of Honor. That same year, Meier was named to the ACC's 50th Anniversary Team. In 2006, she was once again honored by the conference when she was named an ACC Legend at the 2006 ACC Women's Basketball Tournament.

Meier's success on the court was only outdone by her accomplishments in the classroom. She was named to the Dean's List from 1986-88. In 1988 she also earned GTE Academic All-America Second Team honors.

After receiving a bachelor's degree in English literature with cum laude honors in 1989, Meier went on to earn a master's degree in teaching English from Duke in 1990.

Following her career at Duke, Meier moved overseas to play three seasons with BBC Mini-Flat Waregem in Belgium from 1990-93. There, she helped lead her team to three First Division regular season titles and one Belgian Cup Championship. While in Belgium, Meier also spent time teaching classes of conversational English while coaching teams of 15- to

A native of Wheaton, Ill., Meier graduated from Wheaton Central High School in 1985 and in October 2009 was inducted into her high school's athletic hall of fame.

MEIER Y	EAR-BY-YEAR						
		Overall	Confe	erence	Post-		
Year	School	W-L	W-L	Finish	Season		
2001-02	Charlotte	16-13	7-7	t-7			
2002-03	Charlotte	21-9	12-2	1	NCAA 0-1		
2003-04	Charlotte	17-14	8-6	7	WNIT 1-1		
2004-05	Charlotte	22-9	9-5	t-5	WNIT 0-1		
2005-06	Miami	17-13	6-8	6	WNIT 1-1		
2006-07	Miami	11-19	2-12	11			
2007-08	Miami	9-21	2-12	12			
2008-09	Miami	13-17	2-12	t-10			
2009-10	Miami	22-14	4-10	t-10	WNIT 5-1		
2010-11	Miami	28-5	12-2	t-1	NCAA 1-1		
2011-12	Miami	26-6	14-2	2	NCAA 1-1		
2012-13	Miami	21-11	11-7	t-4	NCAA 0-1		
2013-14	Miami	16-15	8-8	8	WNIT 0-1		
2014-15	Miami	20-13	8-8	8	NCAA 1-1		
2015-16	Miami	24-9	10-6	t-5	NCAA 0-1		
2016-17	Miami	24-9	10-6	7	NCAA 1-1		
2017-18	Miami	1-0					
	Overall 308-197 125-113						



SHANEESE BAILEY

#4

REDSHIRT SENIOR | GUARD/FORWARD | 5-9

Callahan, Fla. | Florida Atlantic | University Christian School

- Earned the first start of her Miami career against North Carolina (1/26/17) and set a season high in points (17)—matching her total from the prior 12 games—as well as in rebounds (six), field goals made (seven) and minutes (24)
- One of four Floridians from the Orlando area and above to play for Katie Meier at Miami
- Recorded the highest single-game

rebounding total in each of her seasons at Florida Atlantic (15 as a freshman, 17 as a sophomore)

Deposition P R P R I P R

- Listed by Katie Meier as possibly the most athletic player she has ever coached

2016-17			
Opposition 2010-17	Р	R	Α
at Kentucky	0	2	0
vs. Albany	3	2	0
Charlotte	4	3	2
at St. John's	4	2	0
Grambling State	9	2	0
Texas Tech	2	4	0
at Ohio State	4	0	0
Old Dominion	0	3	0
Loyola Chicago	7	3	2
at FIU	0	4	0
Coppin State	2	3	2
Maine	0	1	- 1
Florida State	0	0	0
at Pittsburgh	6	1	0
at NC State	0	0	0
Notre Dame	0	0	0
Virginia Tech	0	0	0
at Louisville	0	0	0
at Syracuse	2	3	0
North Carolina	17	6	2
Boston College	4	0	0
at Wake Forest	5	0	0
at Florida State	6	2	0
Virginia	5	1	0
Clemson	3	2	1
at Duke	2	3	0
at Virginia Tech	0	0	0
Georgia Tech	8	0	0
vs. Georgia Tech	8	5	2
vs. Florida State	3	2	1
vs. Duke	0	0	0
FGCU	4	1	1
Quinnipiac	0	2	0

2014-15 (at Florid		
<u>Opposition</u>	P	R
at UCF	10	5
at Bethune-Cookman		7
Cleveland State	9	4
Western Illinois	6	1
NJIT	26	17
Northeastern	21	6
Webber International	17	3
at Colorado State	11	5
at Long Beach State	16	1
vs. New Mexico State	12	12
UNC-Wilmington	12	3
at FIU	29	4
UAB	29	11
Middle Tennessee	27	7
at Western Kentucky	14	9
at Marshall	16	5
FIU	25	4
Charlotte	10	6
Old Dominion	15	7
at UTEP	12	5
at UTSA	9	2
Louisiana Tech	24	3
Southern Miss	11	3
at North Texas	17	5
at Rice	-	-
Western Kentucky	19	4
Marshall	19	7
at UAB	13	3
at Middle Tennessee	5	2
vs. Louisiana Tech	19	3

4		2013-14 (at Florio	da Atl	antic) A
<u>4</u> 1		at Akron	2	1	0
0		at Ohio State	4	i	2
1		Florida Memorial	15	5	1
n		at Western Illinois	0	1	0
z		at Cleveland State	6	4	0
z		Georgia Southern	6	6	1
2		Rhode Island	4	0	0
1		UCF	9	9	2
0 3 3 2 1 1 1 2		vs. Abilene Christian	5	1	1
0		at Texas Tech	0	4	0
2		vs. Jacksonville	0	0	0
1		at UNC-Wilmington	3	3	0
0		Bethune-Cookman	8	4	0
0		at East Carolina	0	1	0
1		Rice	11	5	0
1		FIU	5	3	2
0		at Old Dominion	9	4	0
1 1 2 2 2 2 2 1 1		at Louisiana Tech	0	0	0
1		North Texas	11	4	0
0		at FIU	14	10	1
0		UAB	4	2	0
2		at Tulsa	9	4	1
0		Tulane	2	0	0
1		Middle Tennessee	0	0	0
-		at Charlotte	4	1	0
3		Southern Miss	18	4	0
1		at Marshall	13	15	0
2		at UTSA	7	8	1
		UTEP	2	2	1
1		vs. Marshall	11	7	2
	ı				

Bailey Season / Career Highs (Career includes two years at Florida Atlantic)

Points

Season: 17, vs. North Carolina, 1/26/17 Career: 29, vs. UAB, 1/8/15 ACC: 17, vs. North Carolina, 1/26/17

Rebounds

Season: 6, vs. North Carolina, 1/26/17 Career: 17, vs. NJIT, 11/28/14 ACC: 6, vs. North Carolina, 1/26/17

Assists

Season: 2!*, vs. Georgia Tech, 3/2/17 Career: 3*, vs. Western Kentucky, 2/26/15 ACC: 2, vs. North Carolina, 1/26/17

Steals

Season: 2*, at Duke, 2/19/17

Career: 5, at Long Beach State, 12/19/14 ACC: 2, at Duke, 2/19/17

Blocked Shots

Season: 1, at St. John's, 11/20/16 Career: 1*, at St. John's, 11/20/16

CC: N/A

Field Goals Made Season: 7, vs. North Carolina, 1/26/17

Career: 12, at FIU, 1/4/15

ACC: 7, vs. North Carolina, 1/26/17 Field Goal Attempts

Season: 10, vs. North Carolina, 1/26/17 Career: 21*, vs. UAB, 1/8/15

ACC: 10, vs. North Carolina, 1/26/17

Free Throws Made

Season: 4*, vs. Georgia Tech, 2/26/17 Career: 10, at Marshall, 1/17/15

ACC: 4*, vs. Georgia Tech, 2/26/17

Free Throw Attempts

Season: 4*, vs. Georgia Tech, 2/26/17

Career: 13, at Marshall, 1/17/15 ACC: 4*, vs. Georgia Tech, 2/26/17 **3-Point Field Goals Made**

Season: N/A

Career: 2, vs. UAB, 1/8/15

ACC: N/A

3-Point Field Goal Attempts Season: 1*, vs. Georgia Tech, 2/26/17

Career: 4, vs. UAB, 1/8/15 ACC: 1*, vs. Georgia Tech, 2/26/17

Minutes

Season: 24, vs. North Carolina, 1/26/17 Career: 37*, vs. UAB, 1/8/15 ACC: 24, vs. North Carolina, 1/26/17

* Recorded more than once with most recent listed | ACC Tournament game

team-best (no min.) clip of 83.7 percent and rank fourth in makes ... Co-led Miami in rebounding on one occasion ... Notched a pair of rebounds in seven minutes of action her Miami debut at No. 19/19 Kentucky (11/11) ... Scored her first three points as a Hurricane and logged a co-season-high two steals versus Albany (11/13) ... Registered four points, three rebounds and her first two assists as a Hurricane in the home opener against Charlotte (11/16) ... Notched four points and the first blocked shot of her career at St. John's (11/20) ... Logged nine points on 4-of-5 shooting and a season-high-tying two steals versus Grambling State (11/25) ... Registered seven points and a season-high-tying two assists against Loyola Chicago (12/6) ... Scored six points in her first ACC road game at Pittsburgh (1/2) ... In her first start as a Hurricane versus North Carolina (1/26), set season highs in points (17), rebounds (six), minutes (24), field goals made (seven) and field goals attempted (10), plus tied her season best with two assists ... Scored Miami's first nine points against the Tar Heels, matching her highest mark in any

other full game all season ... Also earned the starting nod against Boston College (1/29), logging four

- Versatile defender who is explosive, can make plays in the air and has improved her 3-point range

As a Redshirt Junior (2016-17): Played in all 33 games and earned a pair of starts ... Averaged 3.3

points and 1.7 rebounds in 10.1 minutes per game ... Shot 36-of-43 from the free throw line to post a

points ... Posted six points and made all four of her free throw attempts at fifth-ranked Florida State (2/6) ... Registered eight points and went 4-of-4 from the stripe in the regular season finale against Georgia Tech (2/26) ... Totaled eight points, a co-game-high five rebounds and a season-high-tying two assists versus Georgia Tech (3/2) in the ACC Tournament opener.

As a Junior (2015-16): Transferred from Florida Atlantic University ... Sat out season due to NCAA transfer rules.

As a Sophomore at Florida Atlantic (2014-15): First Team All-C-USA ... C-USA Co-Player of the Week (12/1/14)

Played in 29 of 30 games with 28 starts and scored in double figures 25 times, including 16 games in a row ... Posted 15-plus points on 16 occasions and had a stretch of three straight games with 27-plus points ... Led the team in points per game (16.2), steals (34), field goal percentage (51.3), field goals made (175), free throws made (107) and free throws attempted (138) ... Ranked second on Florida Atlantic in rebounds per game (5.3), 3-point field goal percentage (min. 1 3PA per game, 35.3) and free throw percentage (77.5), as well as third in offensive rebounds (42) ... Finished fifth in Conference USA in field goal percentage, seventh in scoring and seventh in free throw percentage, one of just two players in the top seven of all three categories ... Set a career high with 37 minutes played in the season opener

Continued on next page

SHANEESE BAILEY



at UCF (11/14) and scored 10 points ... Tallied 16 points and seven rebounds in a victory at Bethune-Cookman (11/16) ... Posted a double-double with 26 points on 11-of-21 shooting and a career-high 17 rebounds, the most by an Owl all season, against NJIT (11/28), while setting a career high with three assists ... Scored 21 points and tied her career high with three assists in a win over Northeastern (11/29) ... Logged 17 points on 7-of-11 shooting in only 15 minutes in a victory over Webber International (12/6) ... Netted 16 points on 7-of-9 shooting against Long Beach State (12/19) and set a career high with five steals ... Recorded a double-double against New Mexico State (12/20) with 12 points and 12 rebounds ... Poured in a career-high 29 points on a career-best 12 made field goals (12-of-18) in a victory at FIU (1/4) ... Matched her career highs in minutes (37) and points (29) on 11-of-21 shooting in a win against UAB (1/8) and also had 11 rebounds for a double-double ... Tallied 27 points and seven rebounds against Middle Tennessee State (1/10) ... Logged 14 points and nine rebounds at Western Kentucky (1/15) ... Scored 16 points and shot 10-of-13 at the free throw line at Marshall (1/17) ... Had 25 points on 11-of-16 shooting to go along with four steals in only 18 minutes in a win over FIU (1/24) ... Netted 15 points on 7-of-11 shooting and had seven rebounds in just 18 minutes against Old Dominion (1/31) ... Recorded 24 points on 9-of-17 shooting against Louisiana Tech (2/12) ... Posted 17 points and shot 7-of-10 at the free throw line at North Texas (2/19) ... Tallied 19 points, seven rebounds and a career-high-tying three assists against Western Kentucky (2/26), while shooting 7-of-9 at the free throw line ... Had 19 points and seven rebounds in 34 minutes in a victory over Marshall (2/28) ... Scored 19 points in the C-USA Tournament opener against Louisiana Tech (3/11).

As a Freshman at Florida Atlantic (2013-14): C-USA Freshman of the Week (3/3/14)

Played in all 30 games with five starts and scored double digits seven times, including in three of the final five games of the season ... Finished second on the team in field goal percentage (48.6), third in offensive rebounds (50), fourth in rebounds per game (3.6), fourth in free throws attempted (64) and fifth in free throws made (41) ... Made her college debut at Akron (11/8), scoring two points in five minutes ... Poured in 15 points on 6-of-9 shooting in just 15 minutes in a win over Florida Memorial (11/16), also recording her first blocked shot ... Logged nine points, nine rebounds and a season-high four steals in a double overtime victory against UCF (12/13) ... Scored eight points in her first start, a win over Bethune-Cookman (1/2) ... Started and posted 11 points in a win against Rice (1/11) ... Tallied 11 points in only 13 minutes in a victory over North Texas (1/25) ... Tallied her first double-double with 14 points on 7-of-13 shooting and 10 rebounds at FIU (2/1) ... Scored a season-high 18 points on 6-of-9 shooting in just 20 minutes against Southern Miss (2/22), while also tying her season high with four steals and making the first 3-pointer of her career ... Played a season-high 24 minutes and logged a double-double with 13 points and a season-best 15 rebounds, the highest total by an Owl all season, in a win at Marshall (2/26), while also shooting 7-of-10 at the free throw line, both season highs ... Netted 11 points and pulled down seven rebounds in the first round of the C-USA Tournament against Marshall (3/11).

High School: Graduated from University Christian School ... Ranked among the top 250 prospects in her class by Collegiate Girls Basketball Report ... Listed as a three-star recruit by espnW HoopGurlz ... Scored over 1,000 points in her career ... Selected to the FABC/Source Hoops 3A All-State Team as a senior ... Named to the Florida Times-Union All-First Coast First Team as a senior, the second team as a junior and the third team as a sophomore and freshman ... Helped team to a 44-8 record over her final two seasons and won the district title both years ... Attended West Nassau High School as a freshman and led the 3A state classification in scoring ... Lettered in track and field all four years of high school and finished fourth in the 2A state high jump finals as a sophomore ... Earned a letter in volleyball as a freshman ... Member of the National Honor Society.

Personal: Full name is Shaneese Renae Bailey ... First name is pronounced Shuh-NEESE ... Born Sept. 15, 1994 ... Parents are Ken and Alma Bailey ... Mother is a physical education teacher ... Has an older sister, Shayla, and an older brother, Shannon ... Cousin of former NFL players Champ Bailey, a 12-time Pro Bowl selection, and Boss Bailey ... Majoring in communication studies ... Favorite athlete is Kobe Bryant because he will do whatever it takes to win ... Best sports memory is signing with Miami ... Chose Miami because of its atmosphere of both family and competition on the court and in the classroom ... Committed to Miami over Auburn, St. John's, USF and Temple.

CAREE	R ST	ATIS	TICS		Tota	ı		3-Pc	oint		Free	Throw	S		Rebo	ounds								Scor	ring
Year	GP	GS	Min	Avg	FG	FGA	Pct	FG	FGA	Pct	FT	FTA	Pct	Off	Def	Tot	Avg	PF	FO	Ast	TO	Blk	Stl	Pts	Avg
2013-14*	30	5	421	14.0	70	144	.486	1	12	.083	41	64	.640	50	59	109	3.6	72	2	15	27	2	37	182	6.1
2014-15*	29	28	730	25.2	175	341	.513	12	34	.353	107	138	.775	42	112	154	5.3	80	2	29	59	1	34	469	16.2
2015-16	DNI)																							
2016-17	33	2	333	10.1	36	86	.419	0	10	.000	36	43	.837	21	36	57	1.7	50	1	14	36	1	15	108	3.3
2017-18	1	0	23	23.0	1	4	.250	0	0	.000	0	1	.000	2	4	6	6.0	2	0	0	2	0	2	2	2.0
TOTAL	93	35	1507	16.2	282	575	.490	13	56	.232	184	246	.748	115	211	326	3.5	204	- 5	58	124	4	88	761	8.2
* - at Flor	rida A	tlant	ic Univ	ersity																					



ENDIA BANKS

FRESHMAN | GUARD | 5-9



Duluth, Ga. | Duluth

- One of three Miami players from the Atlanta area, along with fellow freshman Taylor Mason (Decatur) and senior Erykah Davenport (Decatur)
- Of Miami's five freshmen, she is one of three who are 5-foot-9
- Possesses a high basketball IQ, has great command on the court and knows where everyone should be
- Has made a very smooth transition to the college game and can be a go-to scorer when needed

High School: Graduated from Duluth High School ... Listed by ProspectsNation.com as a four-star recruit and the No. 53 player in the country, including the No. 13 guard and the eighth-best player in Georgia ... McDonald's All-American Game nominee ... As a senior, named the Region 6-7A Player of the Year by the league's coaches and a *Gwinnett Daily Post* Super Six selection ... Helped lead her team to the state Sweet 16 while serving as a captain ... Tabbed as a Second Team All- Region 7-6A pick following a junior year in which she averaged 13.6 points, 7.0 rebounds, 3.9 assists, 2.4 steals and 1.3 blocks per game ... Also chosen as a Second Team All-Region 6-7A pick as a sophomore ... George Rogers, the 1980 Heisman Trophy winner and first pick in the 1981 NFL Draft, also attended Duluth, as did Brian McCann of the Houston Astros and former MLB player Nick Green.

Vermont at Colorado New Orleans Maine Kennesaw St./Maryland Michigan State St. John's (entucky Alabama State vs. Sacramento State vs. Western Michigan at Notre Dame Wake Forest at Florida State Syracuse at Boston College Louisville at Virginia Tech at North Carolini Florida State Pittsburgh at Virginia Virginia Tech

Personal: Full name is Endia Nakyra Banks ... First name is pronounced ENN-Dee-Uh ... Born Feb. 9, 1999 in Starkville, Miss. ... Parents are Dewitt Banks and Yalunda Winters ... Has two younger sisters, Olivia and London ... Intends to major in physical therapy ... Enjoys playing the piano and drawing ... Favorite athlete is LeBron James because he is a champion and it is so rare it is to find a player with his size and athleticism ... Best sports memory is defeating her top rival, Norcross High School, as a freshman ... Chose Miami because of the way the coaches treated her and the family-oriented nature of the program ... Committed to Miami over Auburn, Cincinnati and Georgia Tech.

CA	REE	R ST	ATIS	STICS		Tota	il		3-P	oint		Free	Throw	s		Rebo	ounds								Scoi	ring
Yea	r	GP	GS	Min	Avg	FG	FGA	Pct	FG	FGA	Pct	FT	FTA	Pct	Off	Def	Tot	Avg	PF	FO	Ast	TO	Blk	Stl	Pts	Avg
201	7-18	1	1	34	34.0	7	13	.538	0	1	.000	1	3	.333	3	5	8	8.0	2	0	4	2	0	1	15	15.0
TOT	AL	1	1	34	34.0	7	13	.538	0	1	.000	1	3	.333	3	5	8	8.0	2	0	4	2	0	1	15	15.0



LAURA CORNELIUS

JUNIOR | GUARD | 5-8

Groningen, Netherlands | Caland Lyceum

- While injured this season, serving phenomenally on the sidelines helping the coaches, as well as taking the other guards under her wing and aiding in the
- In her first 45 games at Miami, recorded three of the 18 occurrences in program history of a player making at least six 3-pointers
- Has twice shot 6-of-6 from 3-point range, something no other Hurricane has done even once, doing so against NC State (12/30/15) in her first-career ACC game and at Pittsburgh (1/2/17)
- Missed Miami's game at St. John's last season due her to participation in the 2017 FIBA EuroBasket Qualifiers with the Dutch National Team and then did not play in the next game versus Grambling State as a coach's decision
- Verbally committed to Gonzaga as a class of 2014 prospect, but reopened her recruitment after a right knee injury
- True court leader who excels in the pick and roll game and possesses both elite court vision and basketball IQ

As a Sophomore (2016-17): All-ACC Academic Team ... Miami Thanksgiving Tournament All-Tournament Team

Played in 31 of 33 games and earned six starts ... Scored in double figures 10 times, including posting 20-plus twice ... Led Miami in 3-point percentage (min. 1 3PM per game, 37.3) and placed second in assists (2.8) ... Ranked third on the team in minutes (25.8) and 3-pointers made (44) ... Finished fourth among Hurricanes in scoring (8.0), steals (1.2) and defensive rebounding (2.5), as well as tied for fifth in field goals made (87) ... Recorded the most 3-pointers made (six), 3-pointers made without a miss (six) and field goals made without a miss (eight) by a Hurricane all season ... Led or co-led Miami in scoring four times, in rebounding twice and in assists eight times ... Posted a top-10 singleseason 3-point percentage for the second year in a row, tying for No. 10 in the Miami record book ... Connected on six 3-pointers in a game without a miss for the second straight season, something no other Hurricane has done even once ... Logged the 17th and 18th occurences in program history of a Miami player making at least six 3-pointers in a game ... Lone player in the ACC all season to make eight field goals in a game without a miss and to make six 3-pointers without a miss ... Ranked No. 14 in the conference in 3-point percentage and placed No. 10 in ACC-only play (39.1) ... In conference

action only, also finished No. 11 in assist/turnover ratio (1.26:1) and No. 13 in assists (3.1) ... Making her first start as a collegian, logged a career-high-tying seven assists, good for a game best, at No. 19/19 Kentucky (11/11) in the season opener ... Had a team-best 12 points on 5-of-7 shooting, plus a co-season-high three steals, tying for the game lead, in a team-high 27 minutes versus Albany (11/13) ... Missed Miami's game at St. John's (11/20) due to her participation in the 2017 FIBA EuroBasket Qualifiers with the Dutch National Team and then did not play in the following game versus Grambling State (11/25) due to a coach's decision ... Upon returning to the court, scored a game-high 22 points, then a career best, against Texas Tech (11/27), shooting 8-of-13 from the field, including 6-of-10 from long range, with both marks co-career-highs in makes ... Logged 11 points and three assists in the overtime triumph at No. 9/10 Ohio State (12/1) ... Scored 13 points versus Loyola Chicago (12/6) ... Pulled down a team-best six boards at FIU (12/16) ... Tallied a season- and game-high 24 points in just 21 minutes at Pittsburgh (1/2), hitting all eight of her field goal attempts, including finishing 6-of-6 from beyond the arc ... Scored nine points and dished out a co-game-high five assists, with just one turnover, in 34 minutes in the win at RV/No. 23 NC State (1/5) ... Posted eight points at No. 9/8 Louisville (1/15) ... Recorded a team-best six assists versus No. 7/6 Notre Dame (2/8) ... Finished

2017-18			
Opposition	Р	R	_A
FIU	-	-	-
Vermont	-	-	-
at Colorado	-	-	-
New Orleans	-	-	-
Maine	-	-	-
Kennesaw St./Maryland	-	-	-
Michigan State	-	-	-
St. John's	-	-	-
Kentucky	-	-	-
Alabama State	-	-	-
vs. Sacramento State	-	-	-
vs. Western Michigan	-	-	-
Bethune-Cookman	-	-	-
Duke	-	-	-
at Notre Dame	-	-	-
Wake Forest	-	-	-
at Florida State	-	-	-
at Clemson	-	-	-
Curacuco			

at Boston College Louisville

at Virginia Tech

NC State Florida State

at Virginia at Georgia Tech

Virginia Tech

Pittsburgh

at North Carolina

Opposition	Р	R	<u>A</u>	Opposition	Ρ
at Kentucky	5	5	7	Wright State	6
vs. Albany	12	4	2	Bethune-Cookman	6
Charlotte	6	4	4	at Old Dominion	8
at St. John's	-	-	-	at Loyola Chicago	5
Grambling State	-	-	-	at Charlotte	2
Texas Tech	22	1	0	Milwaukee	10
at Ohio State	11	5	3	La Salle	2
Old Dominion	3	0	0	Illinois	0
Loyola Chicago	13	0	2	Coppin State	3
at FIU	4	6	1	UMass Lowell	3
Coppin State	5	4	3	vs. Baylor	7
Maine	6	2	2	vs. Indiana	12
Florida State	2	5	2	FIU	6
at Pittsburgh	24	2	3	NC State	20
at NC State	9	4	5	at Virginia	7
Notre Dame	2	3	6	Pittsburgh	4
Virginia Tech	13	6	2	at Clemson	17
at Louisville	8	3	1	Wake Forest	0
at Syracuse	0	0	2	at North Carolina	13
North Carolina	19	6	4	Florida State	0
Boston College	15	3	1	at Virginia Tech	3
at Wake Forest	8	4	5	Syracuse	8
at Florida State	0	3	2	at Boston College	6
Virginia	0	2	2	Duke	3
Clemson	14	4	3 5	at Georgia Tech	3
at Duke	10	4		at Notre Dame	0
at Virginia Tech	6	6	2	Virginia Tech	3
Georgia Tech	0	0	4	Louisville	3
vs. Georgia Tech	8	5	3	at Florida State	3
vs. Florida State	9	1	4	vs. Pittsburgh	4
vs. Duke	6	1	3	vs. Florida State	0
FGCU	7	7	2	vs. Notre Dame	2
Quinnipiac	2	2	3	vs. South Dakota State	18

2016-17

2015-16			
<u>Opposition</u>	Р	R	<u>A</u>
Wright State	6	4	4
Bethune-Cookman	6	1	2
at Old Dominion	8	4	5
at Loyola Chicago	5	0	4
at Charlotte	2	1	2 2 3 2 3 5
Milwaukee	10	3	2
La Salle	2	1	3
Illinois	0	2	2
Coppin State	3	2	3
UMass Lowell	3	4	5
vs. Baylor	7	1	2
vs. Indiana	12	1	
FIU	6	1	1
NC State	20	1	0
at Virginia	7	4	2 5 2 5
Pittsburgh	4	2	5
at Clemson	17	1	2
Wake Forest	0	3	5
at North Carolina	13	8	7 1 2 2
Florida State	0	2	1
at Virginia Tech	3	2	2
Syracuse	8	2	2
at Boston College	6	0	1
Duke	3	5	3
at Georgia Tech	3	1	2
at Notre Dame	0	2	0
Virginia Tech	3	2	1
Louisville	3	1	5
at Florida State	3	1	2
vs. Pittsburgh	4	2	3
vs. Florida State	0	2	1

Points Season: 24, at Pittsburgh, 1/2/17 Career: 24, at Pittsburgh, 1/2/17 24, at Pittsburgh, 1/2/17 Rebounds Season: 7+, FGCU, 3/18/17 Career: 8, at North Carolina, 1/17/16 8, at North Carolina, 1/17/16 Assists Season: 7, at Kentucky, 11/11/16 Career: 7*, at Kentucky, 11/11/16 7, at North Carolina, 1/17/16 Steals Season: 3*, at Wake Forest, 2/2/17 Career: 3*, at Wake Forest, 2/2/17 ACC: 3*, at Wake Forest, 2/2/17 **Blocked Shots** Season: N/A Career: 1, at Georgia Tech, 2/11/16 ACC: 1, at Georgia Tech, 2/11/16

Field Goals Made Season: 8*, at Pittsburgh, 1/2/17 Career: 8*, at Pittsburgh, 1/2/17 8, at Pittsburgh, 1/2/17

Field Goal Attempts Season: 14, vs. North Carolina, 1/26/17 Career: 14, vs. North Carolina, 1/26/17

Cornelius Season / Career Highs

14. vs. North Carolina, 1/26/17 Free Throws Made

Season: 4!*, vs. Georgia Tech, 3/2/17 Career: 4!*, vs. Georgia Tech, 3/2/17 ACC: 3*, at Duke, 2/19/17 Free Throw Attempts

Season: 6, at Ohio State, 12/1/16 Career: 6, at Ohio State, 12/1/16 4*, at Duke, 2/19/17 3-Point Field Goals Made

Season: 6*, at Pittsburgh, 1/2/17 Career: 6*, at Pittsburgh, 1/2/17 ACC: 6*, at Pittsburgh, 1/2/17

3-Point Field Goal Attempts Season: 10, vs. Texas Tech, 11/27/16 Career: 10, vs. Texas Tech, 11/27/16 8*, vs. North Carolina, 1/26/17

Minutes

Season: 36, vs. North Carolina, 1/26/17 Career: 36, vs. North Carolina, 1/26/17 36, vs. North Carolina, 1/26/17

* Recorded more than once with most recent listed

! ACC Tournament game + NCAA Tournament game

Continued on next page

Laura Cornelius



with 13 points and six rebounds against No. 15/16 Virginia Tech (1/11) ... Playing a career- and game-high 36 minutes, registered 19 points, shooting 5-of-8 from 3-point range, and grabbed six boards versus North Carolina (1/26) ... Notched 15 points, tying for the team lead, against Boston College (1/29), shooting 5-of-6 from the floor, including 3-of-4 from beyond the arc ... At Wake Forest (2/2), logged eight points, a co-team-best five assists and a season-high-tying three steals ... Scored 14 points against Clemson (2/12) ... Had 10 points and a game-leading five assists at No. 13/14 Duke ... Tallied six boards at Virginia Tech (2/23) ... Scored eight points, grabbed a co-game-best five boards and tied her career high in free throws made by finishing 4-of-4 at the line versus Georgia Tech (3/2) in the ACC Tournament opener ... Logged nine points and a team-high four assists in the ACC Tournament quarterfinal win over No. 8/12 Florida State (3/3) ... Pulled down a season-best seven rebounds against FGCU (3/18) in the first round of the NCAA Tournament.

As a Freshman (2015-16): Played in all 33 games, logging double-digit points in six of them ... Led the team in 3-point percentage (42.3) and finished third in 3-pointers made (47) ... Also tied for third on the team in assists (2.5) and ranked fifth in minutes (22.4) ... Posted the third-best 3-point percentage in a single season in program history ... Tied the school record with four 3-pointers made in an NCAA Tournament game ... Became the first Hurricane to make six 3-pointers in a game without a miss and was the eighth (16th occurrence) with at least a half-dozen 3-pointers in a contest ... Finished third in the ACC in 3-point percentage and also ranked third in conferenceonly games with a 43.6 percent clip ... Ranked fourth among ACC freshmen in assists ... One of two ACC players to make six 3-pointers in game without a miss and the only one to do so in an ACC contest ... Made her Hurricane debut against Wright State (11/13), finishing with six points and four assists in 24 minutes ... Scored eight points and dished out a game-high five assists at Old Dominion (11/17) ... Logged her first double-digit scoring game with 10 points against Milwaukee (11/27), shooting 4-of-4 from the floor and 2-of-2 at the stripe ... Tallied a co-game-high five assists to go along with two assists, her first-career multi-steal game, versus UMass Lowell (12/6) ... Scored 12 points in the win over Indiana (12/20) ... In the first ACC game of her career, shot 6-of-6 from 3-point range and 2-of-2 at the line to tally a season-high 20 points in the victory against NC State (12/30) ... Posted five assists and a season-high three steals versus Pittsburgh (1/7) ... Poured in 17 points and shot 5-of-8 from 3-point range at Clemson (1/10) ... Filled the stat sheet in Miami's win at North Carolina (1/17), tallying 13 points, a team-best eight rebounds and a season- and game-high seven assists in a season-high 34 minutes ... Registered co-game-high five assists versus No. 10/10 Louisville (2/25) ... Scored 18 points on 7-of-11 shooting from the floor, including 4-of-6 from beyond the arc, in the NCAA Tournament against South Dakota State (3/19).

High School/Prior to Miami: Graduated from Caland Lyceum ... Played for CTO Amsterdam in Women's First Division in the Netherlands ... Averaged 15.8 points, 6.1 rebounds, 3.3 assists and 2.7 steals per game in 2013-14 ... Listed by ProspectsNation.com as a five-star prospect and the third-best international prospect in her class, including the top point guard ... Named to the Women's First Division All-Star Team in 2014 and helped her team reach the playoff semifinals ... Set the CTO Amsterdam career records for points, assists and steals, as well as ranked third in rebounds ... Named the Rookie of the Year in the Dutch Eredivisie in 2012-13 after posting 12.0 points, 4.3 rebounds, 4.0 assists and 1.6 steals per game ... Helped her team advance to the playoff semifinals that season ... Recorded 6.7 points, 3.3 rebounds, 2.8 assists and 1.0 steal per game in 2011-12 ... In July 2015, led the FIBA U19 World Championship in assists (6.7) and ranked fifth in average efficiency rating (18.1) ... Part of the first Dutch team regardless of age or gender to win a top-flight medal at a European Championship, earning bronze at the FIBA U20 European Championship in July 2015 ... Ranked eighth in the tournament in 3-point percentage (42.9) and ninth in assists (2.9) ... Averaged 11.4 points per game at the FIBA U19 World Championship in July 2013 ... Selected to the All-Star Five at the FIBA U18 European Championship Division A in July 2013 after finishing first in free throw percentage (85.2), seventh in 3-point percentage (40.0), eighth in field goal percentage (42.7) and ninth in assists (3.0) ... Also played in four other FIBA competitions from 2010-15, for a total of eight.

Personal: Full name is Laura Cornelius ... Born Feb. 8, 1996 ... Parents are Ernst-Jan Cornelius and Marie-Louise Cornelius-DeJonge ... Father is an agriculture official and mother works at a law firm ... Has a younger brother, Stefan ... Intends to major in public health ... Favorite athletes are Stephen Curry because of his shooting ability and great skills, and LeBron James because of his strong mentality and athleticism ... Best sports memory is winning the bronze medal at the 2015 U20 FIBA European Championship Division A ... Chose Miami because of its basketball program and high-level academics ... Committed to Miami over Duke, Gonzaga, Iowa State and Kansas State.

CAREE	R ST	ATIS	STICS		Tota	ıl		3-Pc	oint		Free	Throw	S		Rebo	ounds								Scoring
Year	GP	GS	Min	Avg	FG	FGA	Pct	FG	FGA	Pct	FT	FTA	Pct	Off	Def	Tot	Avg	PF	FO	Ast	TO	Blk	Stl	Pts Avg
2015-16	33	0	738	22.4	66	167	.395	47	111	.423	8	10	.800	14	53	67	2.0	55	1	84	56	1	23	187 5.7
2016-17	31	6	799	25.8	87	215	.405	44	118	.373	31	41	.756	25	77	102	3.3	59	1	88	77	0	38	249 8.0
2017-18	0	0	0	0.0	0	0	.000	0	0	.000	0	0	.000	0	0	0	0.0	0	0	0	0	0	0	0.0
TOTAL	64	6	1537	24.0	153	382	.401	91	229	.397	39	51	.765	39	130	169	2.6	114	2	172	133	1	61	436 6.8



ERYKAH DAVENPORT

Senior | Forward/Center | 6-2

Decatur, Ga. | Tucker

- Has two doubledoubles in her career, logging the first in Miami's overtime win at No. 9/10 Ohio State (12/1/16), as she finished with 10 points
- First Hurricane in

2017-18			
Opposition	Р	R	,
FIU	11	9	(
Vermont	-	-	
at Colorado	-	-	
New Orleans	-	-	
Maine	-	-	
Kennesaw St./Maryland	-	-	
Michigan State	-	-	
St. John's	-	-	
Kentucky	-	-	
Alabama State	-	-	
vs. Sacramento State	-	-	
vs. Western Michigan	-	-	
Bethune-Cookman	-	-	
Duke	-	-	
at Notre Dame	-	-	
Wake Forest	-	-	
at Florida State	-	-	
at Clemson	-	-	
Syracuse	-	-	
at Boston College	-	-	
Louisville	-	-	
at Virginia Tech	-	-	
at North Carolina	-	-	
NC State	-	-	
Florida State	-	-	
Pittsburgh	-	-	
at Virginia	-	-	
at Georgia Tech	-	-	
Virginia Tech	-	-	

2016-17	0	0	
Opposition at Kentucky	P 10	<u>R</u> 5	_ <u>A</u>
vs. Albany	10	4	1
Charlotte	11	4	2
at St. John's	16	9	1
Grambling State	9	2	0
Texas Tech	8	8	1
at Ohio State	10	10	0
Old Dominion	8	5	0
Lovola Chicago	10	9	0
at FIU	4	5	0
Coppin State	15	4	0
Maine	11	10	1
Florida State	0	1	0
at Pittsburgh	8	6	1
at NC State	3	8	0
Notre Dame	2	5	0
Virginia Tech	2	0	0
at Louisville	2	5	0
at Syracuse	0	2	0
North Carolina	4	4	0
Boston College	2	4	0
at Wake Forest	8	4	0
at Florida State	9	5	0
Virginia	6	1	0
Clemson	10	5	-1
at Duke	6	2	0
at Virginia Tech	5	5	- 1
Georgia Tech	8	2	2
vs. Georgia Tech	7	5	0
vs. Florida State	6	2	1
vs. Duke	4	5	0
FGCU	4	8	0
Quinnipiac	5	8	0

2015-16				2014-15	
<u>Opposition</u>	Р	R	<u>A</u>	Opposition P R	Α
Wright State	2	4	0	Oakland 6 2	0
Bethune-Cookman	6	6	1	at Middle Tennessee 0 2	0
at Old Dominion	10	9	0	North Florida 2 4	0
at Loyola Chicago	6	9	2	Arizona State 4 2	0
at Charlotte	3	4	0	Illinois State 5 2	0
Milwaukee	8	6	0	Tulsa 0 0	0
La Salle	12	3	1	Wisconsin 0 2	0
Illinois	6	1	0	Jacksonville 9 5	1
Coppin State	10	7	0	Coppin State 5 5	0
UMass Lowell	10	5	0	vs. UCLA 4 4	0
vs. Baylor	2	2	0	at Tulane 4 0	0
vs. Indiana	2	5	0	Florida A&M 1 5	0
FIU	11	4	1	LSU 0 1	0
NC State	0	5	0	Boston College 7 4	0
at Virginia	9	5	0	Notre Dame 0 0	0
Pittsburgh	6	4	1	at Virginia Tech 2 5	0
at Clemson	12	4	0	Clemson 2 2	0
Wake Forest	2	2	0	at Duke 4 7	1
at North Carolina	4	5	1	Virginia 3 9	0
Florida State	2	2	2	at Louisville 0 2	0
at Virginia Tech	9	7	0	at Pittsburgh 13 8	0
Syracuse	2	8	0	Virginia Tech 5 7	0
at Boston College	8	9	1	at Florida State 2 3	0
Duke	6	15	1	at Syracuse 8 5	0
at Georgia Tech	12	4	0	Georgia Tech 0 3	0
at Notre Dame	4	2	0	at NC State 4 3	1
Virginia Tech	5	7	2	North Carolina 10 3	0
Louisville	7	2	0	at Wake Forest 4 2	0
at Florida State	9	7	0	Florida State 5 3	0
vs. Pittsburgh	6	5	1	vs. Virginia 0 2	0
vs. Florida State	4	8	0	vs. Notre Dame 1 3	0
vs. Notre Dame	8	4	0	vs. Washington 6 13	1
vs. South Dakota State	0	2	0	at Iowa 0 3	0

Davenpo	rt Se	ason /	Career	Highs
Points				
C 1C	-T CT	1 - 1 2 -	11/20/10	

Season: 16. at St. John's. 11/20/16 Career: 16, at St. John's, 11/20/16 13, at Pittsburgh, 2/1/15

Rebounds

Season: 10*. vs. Maine. 12/20/16 Career: 15, vs. Duke, 2/7/16 15, vs. Duke, 2/7/16

Assists

Season: 2*, vs. Georgia Tech, 2/26/17 Career: 2*, vs. Georgia Tech, 2/26/17 2*, vs. Georgia Tech, 2/26/17

Steals

Season: 5*, vs. Clemson, 2/12/17 Career: 5*, vs. Clemson, 2/12/17 ACC: 5*, vs. Clemson, 2/12/17

Blocked Shots

Season: 2!*, vs. Duke, 3/4/17 Career: 5, at Loyola Chicago, 11/21/15 ACC: 2*, vs. Virginia, 2/9/17

Field Goals Made

Season: 6*, vs. Coppin State, 12/19/16 Career: 6*, vs. Coppin State, 12/19/16 6, at Pittsburgh, 2/1/15

Field Goal Attempts

Season: 10!*, vs. Duke, 3/4/17 Career: 10!*, vs. Duke, 3/4/17 10, at Pittsburgh, 2/1/15

Free Throws Made

Season: 4*, at Duke, 2/19/17 Career: 6, vs. Pittsburgh, 1/7/16 6, vs. Pittsburgh, 1/7/16

Free Throw Attempts

Season: 8, at St. John's, 11/20/16 Career: 8*, at St. John's, 11/20/16 8, vs. Pittsburgh, 1/7/16

3-Point Field Goals Made

Season: N/A Career: N/A

3-Point Field Goal Attempts

Season: N/A

Career: 1, vs. Virginia Tech, 2/21/16 1, vs. Virginia Tech, 2/21/16

Minutes

Season: 34, at St. John's, 11/20/16 Career: 34, at St. John's, 11/20/16 30. at Florida State. 2/28/16

* Recorded more than once with most recent listed ! ACC Tournament game

and 10 rebounds Represented Miami at 2017 ACC Women's

Basketball Media Day freshman Meier era to record 13 rebounds in a game away from home, with Shenise Johnson (12 at FIU, 11/25/08) the only prior one with even 12

	Р	R	L
FIU	11	9	
Vermont	-	-	
at Colorado	-	-	
New Orleans	-	-	
Maine	-	-	
Kennesaw St./Maryland	-	-	
Michigan State	-	-	
St. John's	-	-	
Kentucky	-	-	
Alabama State	-	-	
vs. Sacramento State	-	-	
vs. Western Michigan	-	-	
Bethune-Cookman	-	-	
Duke	-	-	
at Notre Dame	-	-	
Wake Forest	-	-	
at Florida State	-	-	
at Clemson	-	-	
Syracuse	-	-	
at Boston College	-	-	
Louisville	-	-	
at Virginia Tech	-	-	
at North Carolina	-	-	
NC State	-	-	
Florida State	-	-	
Pittsburgh	-	-	
at Virginia	-	-	
at Georgia Tech	-	-	
Virginia Tech	-	-	

<u>Opposition</u>	Р	R	A
at Kentucky	10	5	C
vs. Albany	10	4	-1
Charlotte	11	4	2
at St. John's	16	9	-1
Grambling State	9	2	C
Texas Tech	8	8	- 1
at Ohio State	10	10	C
Old Dominion	8	5	C
Loyola Chicago	10	9	C
at FIU	4	5	C
Coppin State	15	4	C
Maine	11	10	1
Florida State	0	1	C
at Pittsburgh	8	6	1
at NC State	3	8	C
Notre Dame	2	5	C
Virginia Tech	2	0	C
at Louisville	2	5	C
at Syracuse	0	2	C
North Carolina	4	4	C
Boston College	2	4	C
at Wake Forest	8	4	C
at Florida State	9	5	C
Virginia	6	1	C
Clemson	10	5	1
at Duke	6	2	C
at Virginia Tech	5	5	1
Georgia Tech	8	2	2
vs. Georgia Tech	7	5	C
vs. Florida State	6	2	- 1
vs. Duke	4	5	C
FGCU	4	8	C
Quinnipiac	5	8	C

Fillwadacc	0	0	0	Tuisu
La Salle	12	3	1	Wisconsin
Illinois	6	1	0	Jacksonville
Coppin State	10	7	0	Coppin State
UMass Lowell	10	5	0	vs. UCLA
vs. Baylor	2	2	0	at Tulane
vs. Indiana	2	5	0	Florida A&M
FIU	11	4	1	LSU
NC State	0	5	0	Boston College
at Virginia	9	5	0	Notre Dame
Pittsburgh	6	4	1	at Virginia Tech
at Clemson	12	4	0	Clemson
Wake Forest	2	2	0	at Duke
at North Carolina	4	5	1	Virginia
Florida State	2	2	2	at Louisville
at Virginia Tech	9	7	0	at Pittsburgh
Syracuse	2	8	0	Virginia Tech
at Boston College	8	9	1	at Florida State
Duke	6	15	1	at Syracuse
at Georgia Tech	12	4	0	Georgia Tech
at Notre Dame	4	2	0	at NC State
Virginia Tech	5	7	2	North Carolina
Louisville	7	2	0	at Wake Forest
at Florida State	9	7	0	Florida State
vs. Pittsburgh	6	5	1	vs. Virginia
vs. Florida State	4	8	0	vs. Notre Dame
vs. Notre Dame	8	4	0	vs. Washington
vs. South Dakota State	0	2	0	at Iowa

10-foot jump shot

As a Senior (2017-18): Katrina McClain Award Watch List

Possesses quality composure and

leadership, as well as tremendous athleticism

As a Junior (2016-17): Miami Holiday Tournament All-Tournament Team

Played in all 33 games, starting the first 18 outings and the final 12 for a total of 30 ... Scored doubledigit points nine times, including eight times in the first 12 games of the season ... Posted 10 rebounds twice and had five steals three times ... Finished with two double-doubles ... Led the Hurricanes in field goal percentage (min. 1 FGM per game, 56.5) ... Ranked second on the team in blocked shots (23), rebounding (4.9), offensive rebounding (2.0) and defensive rebounding (2.9) ... Placed third among Hurricanes in steals (1.4), fourth in field goals made (95) and fifth in both scoring (6.8) and free throws made (33) ... Paced Miami in scoring twice and led or co-led the team in rebounding seven times ... Just missed qualifying for the ACC field goal percentage leaderboard and would have finished fifth if eligible ... Had 10 points and five rebounds in the season opener at No. 19/19 Kentucky (11/11) ... Posted 10 points and a co-game-high three steals versus Albany (11/13), finishing 4-of-5 at the line ... Notched 11 points on 5-of-5 shooting to go along with a game-leading four steals and a career-high-tying two assists against Charlotte (11/16) ... Set career highs in points (team-high 16) and minutes (34) at St. John's

- Runs the floor well, has great speed and has improved her game to include pinch post play and a

(11/20), as well as posted co-season-highs in field goals made (six), free throws made (four) and blocks (co-game-high two), plus grabbed nine rebounds ... Marked the fourth game in a row she scored in double figures ... Shot 3-of-3 from the field and from the line to finish with nine points against Grambling State (11/25) ... Logged eight points and eight rebounds versus Texas Tech (11/27) ... Posted 10 points on 5-of-7 shooting and a co-season-high 10 rebounds, good for the team lead, in the overtime victory at No. 9/10 Ohio State (12/1), earning her first double-double in 32 minutes of action ... Totaled eight points, five rebounds, a co-season-high five steals and a co-season-high two blocks, leading all players in the latter two categories, versus Old Dominion (12/4) ... Finished with 10 points on 5-of-6 shooting to go along with a game-best nine rebounds against Loyola Chicago (12/6) ... Scored a co-game-high 15 points on 6-of-7 shooting from the field versus Coppin State (12/19) ... Registered her second double-double against Maine, tallying 10 points on 5-of-7 shooting and a game-best 10 boards, tying her season high ... Recorded eight points and a team-leading six rebounds to go along with a co-game-high two steals at Pittsburgh (1/2) ... Had a co-game-high three steals versus No. 7/6 Notre Dame (1/8) ... Grabbed eight rebounds in the win at RV/No. 23 NC State (1/5) ... Logged a season-high-tying five steals, tied for the game lead, against Boston College (1/29) ... At Wake Forest (2/2), had eight points and a co-season-high two blocked shots, tying for the game high ... Posted nine points, a team-high-tying five rebounds and a co-season-best

Continued on next page

ERYKAH DAVENPORT

two blocks, good for the game lead, at fifth-ranked Florida State (2/6) ... Against Virginia (2/9), led the team with a pair of blocks, notching two for the third game in a row ... Tallied 10 points, a co-team-high five boards and a game-best five steals, tying a season high, versus Clemson (2/12) ... Finished with eight points and a career-high-tying two steals against Georgia Tech (2/26) ... Co-led all players with five rebounds versus Georgia Tech (3/2) in the ACC Tournament opener ... Notched eight rebounds in both of Miami's NCAA Tournament games, against FGCU (3/18) and Quinnipiac (3/20), tying for the team lead in the latter.

As a Sophomore (2015-16): Played in all 33 games, starting the first 11 contests and the final 10 for a total of 21 ... Scored in double figures seven times ... Lone Hurricane to tally five blocked shots in a game and tied for the most rebounds (15) and steals (five) on the team in a game all season ... Led Miami in defensive rebounds (3.6) and finished second in blocked shots (25) ... Ranked third on the team in field goal percentage (51.2) and rebounding (5.2) ... Fourth among Hurricanes in offensive rebounding (1.6) and free throws attempted (72), as well as fifth in steals (31) ... Averaged 6.2 points, scoring a total of 203 points on the season ... Made her first-career start in the season opener against Wright State (11/13) ... Nearly recorded a double-double with 10 points on 5-of-6 shooting and a co-game-high nine rebounds at Old Dominion (11/17) ... Led the Hurricanes in rebounding for the second game in a row with nine at Loyola Chicago (11/21) ... Scored 12 points, recorded four steals and blocked two shots versus La Salle (11/29) ... Recorded double-digit points in back-to-back games for the first time in her career with 10 against both Coppin State (12/4) and UMass Lowell (12/6) ... Posted 11 points in Miami's victory over FIU (12/22) ... Tallied 12 points at Clemson (1/10) ... Finished with nine points and a co-team-high seven boards at Virginia Tech (1/28) ... Led all players with eight rebounds against eventual NCAA runner-up Syracuse (2/1) ... Scored eight points and grabbed a game-high nine rebounds versus Boston College (2/4) ... Set a career best with a game-high 15 rebounds in the Hurricanes' victory over Duke (2/7), marking her fourth straight game with at least seven boards ... Logged 12 points on 5-of-7 shooting blocked a pair of shots in her first-career game in her home state when Miami won at Georgia Tech (2/11) ... Tied for the team lead with seven rebounds against Virginia Tech (2/21) ... Registered nine points, seven rebounds, a game- and career-high five steals and two blocks at N

As a Freshman (2014-15): Played in all 33 games, twice scored double figures and finished second on Miami with 18 blocks ... Ranked fifth on the team with 121 rebounds on the season and had the most boards of any Hurricane in a single game with 13 in the first round of the NCAA Tournament ... Had six points, two rebounds and one block in her Hurricane debut against Oakland (11/14) ... Recorded a block in each of the first five games of her career ... Set then-career bests in points (nine), rebounds (five), field goals (four) and field goal attempts (six) in the win over Jacksonville (12/6), with her five boards tying for the team lead ... Recorded multiple blocks for the first time in her career in Miami's win over Boston College (1/4) ... Set a season high with three steals at Virginia Tech (1/11) and also had five rebounds ... Set a thencareer best with a team-high seven rebounds and also played a season-high 24 minutes at No. 16/14 Duke (1/18) ... Set a new career high in rebounds for the second consecutive game, this time grabbing nine to tie for the game's top mark in the win over Virginia (1/21) ... Recorded a season-high 13 points and pulled down eight rebounds, including a career-high six on the offensive end, at Pittsburgh (2/1), while also equaling her career best with two blocks ... Had seven rebounds in the win over Virginia Tech (2/5), the fourth time in a five-game stretch she had seven-plus boards ... Posted eight points and a season-high-tying three steals in the victory at No. 23/22 Syracuse (2/12) ... Scored in double figures for the second time in her career with 10 points against No. 17/14 North Carolina (2/22), giving her 100 points as a Hurricane ... Led all players with a season-high 13 rebounds in the win over No. 6 seed Washington (3/20) in the first round of the NCAA Tournament, with the 13 boards placing her tied for seventh in program history in NCAA Tournament action, her five offensive rebounds tied for eighth and eight defensive boards tied for sixth ... Became the eighth player in program history with a block in multiple NCAA Tournament games when she recorded one in the second round against third-seeded lowa (3/22).

High School: Graduated from Tucker High School ... Averaged 15.0 points, 10.0 rebounds, 6.0 assists and 4.0 steals per game as a senior, leading her team in scoring, rebounding and steals ... Ranked as a three-star prospect and top-25 forward recruit by ESPN HoopGurlz ... Selected as the 5A Georgia Player of the Year as a senior ... Team captain and team MVP as both a junior and senior ... Won the first state title in school history as a senior, finishing the season with a 27-4 record ... Averaged 16 points and nine rebounds as a junior ... Named all-state as a sophomore and junior ... Received a varsity letter in basketball all four years of high school ... Played on the volleyball team as a junior and senior ... Junior class president ... Graduated with honors distinction ... Member of the beta club ... Part of the Cupcake Kids, a volunteer organization ... High school prom queen ... Notable Tucker alumni in athletics include Dwayne Harris of the New York Giants and former NBA player MarShon Brooks, who now plays in China.

Personal: Full name is Erykah Joyn'e Davenport ... First name is pronounced like Erica ... Nickname is "E" ... Born July 24, 1996 ... Mother is Quovadis Davenport ... Has an older brother, Erus ... Majoring in broadcast journalism ... Enjoys singing and taking pictures ... Favorite athlete is Érika de Souza of the Atlanta Dream.

CAREE Year			STICS Min	Avg	Tota FG	l FGA	Pct	3-Po FG		Pct	Free FT	Throw	s Pct	Off	Rebo Def	ounds Tot	Avg	PF	FO	Ast	TO	Blk	Stl	Scor Pts	
2014-15	33	0	409	12.4	50	114	.439	0	0	.000	16	37	.432	47	74	121	3.7	76	2	4	48	18	21	116	3.5
2015-16	33	21	591	17.9	83	162	.512	0	1	.000	37	72	.514	53	119	172	5.2	80	3	14	53	25	31	203	6.2
2016-17	33	30	609	18.5	95	168	.565	0	0	.000	33	60	.550	65	97	162	4.9	86	3	13	50	23	45	223	6.8
2017-18	1	1	19	19.0	3	7	.429	0	0	.000	5	8	.625	6	3	9	9.0	4	0	0	2	0	1	11	11.0
TOTAL	100	52	1628	16.3	231	451	.512	0	1	.000	91	177	.514	171	293	464	4.6	246	8	31	153	66	98	553	5.5





SERENA-LYNN GELDOF

SOPHOMORE | CENTER | 6-6

Ostend, Belgium | KA Redingenhof Leuven

- Tallest player Miami has signed out of high school under Katie Meier
- Joins fellow 6-foot-6 center Shawnice "Pepper" Wilson as the two tallest Hurricanes to play for Meier
- Highly-skilled post player with great fluidity and dexterity for her size, allowing her to play in Miami's system
- Added about 15 pounds to her frame since her freshman year and is a player whose potential and development the staff is excited about
- Gained confidence while playing with the Belgian National Team at the 2017 FIBA European Championships, as the team won a bronze medal

As a Freshman (2016-17): Played in 12 games and ended the year with 17 points, 16 rebounds and four blocked shots ... Shot 53.8 percent from the floor, connecing on seven of her 13 field goal attempts ... Made all three of her free throws ... Debuted with a co-season-high three

rebounds and one blocked shot against Albany (11/13) ... Notched her first three points, plus two rebounds, versus Grambling State (11/25) in her first

home appearance ... Logged two points and two rebounds in a season-high eight minutes against Coppin State (12/19) ... Had two points and one rebound at Pittsburgh (1/2) in her first ACC action ... Scored a season-best four points and pulled down a pair of rebounds at RV/No. 24 Syracuse (1/22) ... Recorded two points and season-high-tying three boards against Clemson (2/12).

High School/Prior to Miami: Graduated from KA Redingenhof Leuven ... Ranked by ProspectsNation.com as a four-star recruit and the No. 18 international player in her class, including fifth among post players ... Averaged 8.1 points and 8.3 rebounds per game at the U20 FIBA European Championship Division A in July 2016 ... Tallied 10.2 points, 8.1 rebounds and 2.1 blocks per contest at the FIBA U18 European Championship Division A in August 2015 ... Led all players in the event in blocks per game and single-game blocks (five), plus ranked ninth in defensive rebounds per contest (5.9) ... Notched 8.7 points and 6.1 rebounds a game at the FIBA U19 World Championship in July 2015 ... Averaged 10.8 points, 6.8 rebounds and 3.8 blocks an outing at the FIBA U16 European Championship Division A in July 2013 ... Logged two double-doubles in the tournament, led all players in blocks per game and single-game blocks (10), as well as finished fourth in field goal percentage (45.7) ... Also played in three other FIBA

tournaments with Belgium from 2012-16 for a total of seven ... Participated in the EuroCup with

the Lotto Young Cats in both 2014 and 2015 ... Soccer player Dries Mertens of the Belgian Men's National Team and former Alabama men's basketball player Retin Obasohan also attended KA Redingenhof Leuven.

Personal: Full name is Serena-Lynn Petra G Geldof ... The "G" in her middle name is for her godfather, whose name is Guy ... Goes by Serena ... Born March 2, 1997 ... Parents are Paul Covemaecker and Sandra Geldof ... Father is a mechanist and mother is a physiotherapist ... Has an older stepbrother, Vic ... Intends to major in forensic science ... Career goal is to be a forensic scientist for the police ... Enjoys swimming, lifequarding and reading ... Favorite athletes are Ann Wauters and Emma Meesseman because they are Belgian centers who played in the WNBA ... Best sports memory is winning a tournament in Vienna ... Chose Miami because of the coaching staff, the vibe of the team and Katie Meier's familiarity with playing overseas ... Committed to Miami over Illinois.

				,									- J	10.00	.,										
CAREE	R ST	ATIS	STICS		Tota	ıl		3-P	oint		Free	Throw	s		Rebo	ounds								Sco	ring
Year	GP	GS	Min	Avg	FG	FGA	Pct	FG	FGA	Pct	FT	FTA	Pct	Off	Def	Tot	Avg	PF	FO	Ast	TO	Blk	Stl	Pts	Avg
2016-17	12	0	52	4.3	7	13	.538	0	0	.000	3	3	1.000	7	9	16	1.3	11	0	0	4	4	3	17	1.4
2017-18	1	0	13	13.0	1	3	.333	0	0	.000	1	2	.500	0	2	2	2.0	2	0	0	1	2	0	3	3.0
TOTAL	13	0	65	5.0	8	16	.500	0	0	.000	4	5	.800	7	11	18	1.4	13	0	0	5	6	3	20	1.5

2017-18				2016-17			
Opposition	Р	R	<u>A</u>	<u>Opposition</u>	Р	R	_A
FIU	3	2	0	at Kentucky	-	-	-
Vermont	-	-	-	vs. Albany	0		0
at Colorado	-	-	-	Charlotte	0	1	0
New Orleans	-	-	-	at St. John's	3	2	0
Maine	-	-	-	Grambling State	-	-	-
Kennesaw St./Maryland	-	-	-	Texas Tech	-	-	-
Michigan State	-	-	-	at Ohio State	-	-	-
St. John's	-	-	-	Old Dominion	-	-	-
Kentucky	-	-	-	Loyola Chicago	2		0
Alabama State	-	-	-	at FIU	2	2	0
vs. Sacramento State	-	-	-	Coppin State	2	1	0
vs. Western Michigan	-	-	-	Maine	0	1	0
Bethune-Cookman	-	-	-	Florida State	-	-	-
Duke	-	-	-	at Pittsburgh	2	1	0
at Notre Dame	-	-	-	at NC State	-	-	-
Wake Forest	-	-	-	Notre Dame	-	-	-
at Florida State	-	-	-	Virginia Tech	-	-	-
at Clemson	-	-	-	at Louisville	-	-	-
Syracuse	-	-	-	at Syracuse	4	2	0
at Boston College	-	-	-	North Carolina	-	-	-
Louisville	-	-	-	Boston College	-	-	-
at Virginia Tech	-	-	-	at Wake Forest	0	0	0
at North Carolina	-	-	-	at Florida State	-	-	-
NC State	-	-	-	Virginia	-	-	-
Florida State	-	-	-	Clemson	2	3	0
Pittsburgh	-	-	-	at Duke	-	-	-
at Virginia	-	-	-	at Virginia Tech	-	-	-
at Georgia Tech	-	-	-	Georgia Tech	0	0	0
Virginia Tech	-	-	-	vs. Georgia Tech	-	-	-
-				vs. Florida State	-	-	-
				vs Duko			

Quinnipiac

2016-17			
Opposition	Р	R	_A
at Kentucky	-	-	-
vs. Albany	0	3	0
Charlotte	0	1	0
at St. John's	3	2	0
Grambling State	-	-	-
Texas Tech	-	-	-
at Ohio State	-	-	-
Old Dominion	-	-	-
Loyola Chicago	2	0	0
at FIU	2	2	0
Coppin State	2	1	0
Maine	0	1	0
Florida State	-	-	-
at Pittsburgh	2	1	0
at NC State	-	-	-
Notre Dame	-	-	-
Virginia Tech	-	-	-
at Louisville	-	-	-
at Syracuse	4	2	0
North Carolina	-	-	-
Boston College	-	-	-
at Wake Forest	0	0	0
at Florida State	-	-	-
Virginia	-	-	-
Clemson	2	3	0
at Duke	-	-	-
at Virginia Tech	-	-	-
Georgia Tech	0	0	0
vs. Georgia Tech	-	-	-
vs. Florida State		-	-
vs. Duke		-	-
FGCU	-	-	-

Geldof Season / Career Highs

Season: 4, at Syracuse, 1/22/17 Career: 4, at Syracuse, 1/22/17 4, at Syracuse, 1/22/17

Rebounds

Season: 3*, vs. Clemson, 2/12/17 Career: 3*, vs. Clemson, 2/12/17 3, vs. Clemson, 2/12/17

Assists Season: N/A Career: N/A ACC: N/A

Steals Season: 1*, at Syracuse, 1/22/17 Career: 1*, at Syracuse, 1/22/17 1, at Syracuse, 1/22/17

Blocked Shots Season: 1*, at FIU, 12/16/16 Career: 1*, at FIU, 12/16/16

N/A Field Goals Made

Season: 2, at Syracuse, 1/22/17 Career: 2, at Syracuse, 1/22/17 ACC: 2, at Syracuse, 1/22/17

Field Goal Attempts Season: 2*, vs. Clemson, 2/12/17 Career: 2*, vs. Clemson, 2/12/17

ACC: 2*, vs. Clemson, 2/12/17 Free Throws Made

Season: 2, vs. Clemson, 2/12/17 Career: 2, vs. Clemson, 2/12/17

2, vs. Clemson, 2/12/17 **Free Throw Attempts** Season: 2, vs. Clemson, 2/12/17

Career: 2, vs. Clemson, 2/12/17 ACC: 2, vs. Clemson, 2/12/17 3-Point Field Goals Made

Season: N/A Career: N/A

3-Point Field Goal Attempts

Season: N/A Career: N/A N/A

Minutes Season: 8. vs. Coppin State, 12/19/16 Career: 8, vs. Coppin State, 12/19/16 6. at Pittsburgh, 1/2/17

* Recorded more than once with most recent listed



MYKEA GRAY FRESHMAN | GUARD | 5-4



Upper Marlboro, Md. | National Christian Academy

- Meier's second recruit at Miami from Maryland, following teammate Khaila Prather, who is also from Upper Marlboro
- Fourth player 5-foot-4 or shorter whom Katie Meier has coached at Miami, along with 5-foot-2-inch Renee Taylor (2005-07), 5-foot-3-inch Lee Anna Osei (2009-10) and 5-foot-4-inch Tara Schwitter (2013-14)
- Electrifying point guard who reminds Katie Meier of Renee Taylor
- A deceptively good, smart defender who plays downhill all the time offensively

High School: Graduated from SHABACH! Christian Academy Homeschool and played basketball for National Christian Academy ... Listed by ProspectsNation.com as a four-star recruit, the No. 60 overall player and the No. 16 point guard ... Ranked as a four-star prospect and the No. 69 prospect in the country by espnW HoopGurlz, as well as the No. 14 point guard and third-best player in Maryland ... Two-time *Washington Post* First Team All-Met selection and a McDonald's All-American Game nominee ... Averaged 18.9 points per game as a senior, helping her team to a 25-7 record and a No. 3 finish in the *Washington Post*'s area rankings ... Tabbed as the Maryland Gatorade Player of the Year and a *USA TODAY* First Team All-State pick as a junior ... Logged 18.1 points, 4.2 assists and 2.9 assists, as her team finished a perfect 30-0 ... Attended Capital Christian Academy as a freshman ... Member of the honor society ... Played on the AAU circuit with the Fairfax Stars and won the Nike EYBL championship in 2015 ... Dante Taylor, a 2013 McDonald's All-American, also played for National Christian Academy, as did Kevin Durant for his first two years of high school.

2017-18			
Opposition	Р	R	_A
FIU	27	3	5
Vermont	-	-	-
at Colorado	-	-	-
New Orleans	-	-	-
Maine	-	-	-
Kennesaw St./Maryland	-	-	-
Michigan State	-	-	-
St. John's	-	-	-
Kentucky	-	-	-
Alabama State	-	-	-
vs. Sacramento State	-	-	-
vs. Western Michigan	-	-	-
Bethune-Cookman	-	-	-
Duke	-	-	-
at Notre Dame	-	-	-
Wake Forest	-	-	-
at Florida State	-	-	-
at Clemson	-	-	-
Syracuse	-	-	-
at Boston College	-	-	-
Louisville	-		-
at Virginia Tech	-		-
at North Carolina	-		-
NC State	-		-
Florida State	-	-	-
Pittsburgh			-
at Virginia			-
at Georgia Tech			
Virginia Tech			

Personal: Full name is Mykea Denise Gray ... First name is pronounced My-KEY-Uh ... Nickname is Kea ... Born May 19, 1998 ... Parents are Michael II and Nakia Gray ... Father is a realtor and mother is a lawyer ... Has a younger brother, Michael III ... Intends to major in criminal justice ... Career goal is to be an FBI agent ... Enjoys dancing and listening to music ... Favorite athlete is Kyrie Irving because of how difficult he is to guard ... Best sports memory is hitting a game-winning shot at the buzzer while playing up in age as a seventh grader and hugging her dad afterwards ... Chose Miami because it was the best school she visited in terms of the combination of academics and basketball ... Committed to Miami over DePaul, George Washington, Georgia, Penn State, Rhode Island, Seton Hall, USF and Temple.

CAREE	R ST	ATIS	STICS		Tota	ıl		3-Pc	oint		Free	Throw	s		Rebo	ounds								Scoi	ring
Year	GP	GS	Min	Avg	FG	FGA	Pct	FG	FGA	Pct	FT	FTA	Pct	Off	Def	Tot	Avg	PF	F0	Ast	TO	Blk	Stl	Pts	Avg
2017-18	1	1	35	35.0	8	16	.500	3	8	.375	8	11	.727	0	3	3	3.0	3	0	5	5	0	3	27	27.0
TOTAL	1	1	35	35.0	8	16	.500	3	8	.375	8	11	.727	0	3	3	3.0	3	0	5	5	0	3	27	27.0



KEYANNA HARRIS

SENIOR | FORWARD | 6-0



Riviera Beach, Fla. | William T. Dwyer

- Started 27 of 33 games as a junior after starting none in her first two years as a Hurricane
- Went to high school with Gage Batten, a fullback on the Miami football team in 2015 and 2016
- Really active, high-energy player who makes hustle plays and excels in pressing situations
- Has become more of a facilitator and some one whom the ball can swing through and will make the right reads

As a Junior (2016-17): Played in all 33 games and started 27, including each of the final 12 ... Averaged 4.8 points, 3.5 rebounds, 1.0 assist and 1.8 steals in 20.1 minutes per game .. Recorded double-digit points

four times ... Placed second on the team in steals, plus fourth in rebounding and offensive rebounding (1.5) ... Ranked fifth

on Miami in both assists, blocks and minutes ... Led or co-led the Hurricanes in rebounding five times and co-led the team in assists once ... Became the fourth player in program history

to make multiple 3-pointers in an NCAA Tournament game

without a miss ... Scored 11 points on 5-of-10 shooting and grabbed four rebounds versus Albany (11/13) ... Registered a game- and career-high nine rebounds and a co-season-high three assists in a team-best 27 minutes against Charlotte (11/16) in the home opener ... Grabbed five rebounds and a co-game-high two steals at St. John's (11/20) in the first start of her career ... Posted seven points, a game-high eight rebounds and a game-best four steals in 26 minutes versus Grambling State (11/25) ... Had eight points, six boards in the overtime victory at No. 9/10 Ohio State (12/1), shooting 2-of-2 from beyond the arc for her first outing with multiple made 3-pointers ... Notched six points and five rebounds ar FIU (12/16) ... Totaled six points, four rebounds and a co-game-high three steals versus Coppin State (12/19) ... Tallied nine points against Maine (12/20) ... Posted five points, four rebounds, a season-high-tying three assists, good for the team lead, and a co-team-high two steals versus seventh-ranked Florida (12/29) ... Grabbed a co-teambest six rebounds at Pittsburgh (1/2) ... Set career highs in points (17), field goals made (six) and free throws made (four) versus North Carolina (1/26), finishing 6-of-9 from the field and 4-of-4 at the line in 27 minutes of court time ... Logged four rebounds and a game-high-tying five steals against Boston College (1/29) ... Put up 10 points at Wake Forest (2/2) ... Tallied eight points, five rebounds and a game-leading five steals versus Virginia (2/9) a career best with a game-high two blocked shots in a career-high 29 minutes versus FGCU (3/18) in the opening round of the NCAA Tournament, also tying for the game lead with two steals ... Finished with 10 points on 4-of-5 shooting, including making both of her 3-pointers, against Quinnipiac (3/20) in the second round of the NCAA Tournament, plus tallied a co-game-high two steals.

As a Sophomore (2015-16): Played in 32 of 33 games ... Averaged 2.9 points and 1.9 rebounds ... Tallied 22 steals ... Shot 26-of-39 at the free throw line ... Ranked fourth on the team in free throw percentage (2.9 points and 1.9 tecture). ... Recorded her first double-digit scoring game with 10 points on a career-high five made field goals at Charlotte (11/23) ... Set a career best with five rebounds against Milwaukee (11/27) ... Posted 10 points for the second time in her career a win against Coppin State (12/4), while also matching her career best with five rebounds and shooting 4-of-5 at the stripe... Scored eight points against UMass Lowell (12/6) ... Logged a career-high and co-game-high four assists in a career-best 21 minutes the Hurricanes' victory over FIU (12/22) and also shot 4-of-4 at the line ... Posted three steals in a game for the first time against No. 10/10 Louisville (2/25), while also setting a career high with six free throws attempted ... Scored six points in Miami's NCAA Tournament game versus South Dakota State (3/19).

As a Freshman (2014-15): Played in 23 games and finished the season with 25 points, 15 rebounds, 14 steals and eight assists ... Connected on 8-of-11 free throws in her first season at Miami ... Made her Hurricane debut against Oakland (11/14), recording two steals ... Posted the first points, rebound and assist of her career in the win over North Florida (11/21) ... Set several season highs against Illinois State (11/28), including minutes (17), points (nine), assists (three), field goals made (four) and field goal attempts (five), as well recorded her first block and made 3-pointer ... Scored her first career points in ACC play at No. 9/8 Florida State (2/8) ... Scored five points, the second-most of her season, to help Miami to a win at No. 23/22 Syracuse (2/12) ... Had three assists at Wake Forest (2/26), tying

for the team lead and matching her season high, while also setting season bests in free throws made (three) and attempted (three).

High School: Graduated from William T. Dwyer High School ... Averaged 20.4 points, 9.3 rebounds, 4.1 assists and 5.3 steals as a senior ... Ranked as a three-star prospect and a top-25 forward recruit by ESPN HoopGurlz ... McDonald's All-American Game nominee ... Named the Palm Beach Post Large Schools Player of the Year as a junior, as well as the Sun Sentinel 8A Player of the Year ... Palm Beach County Athletic Association First Team selection as a junior ... Won a district title and finished as the state runner-up her junior year ... First team all-conference as a sophomore ... Second team all-county and Outstanding Rookie of the Year as a freshman ... Member of the track and field team ... Set the school record in the high jump and made regionals ... Named to the honor roll ... Notable Dwyer alumni in athletics include eight-year NBA veteran Alonzo Gee, four-year NFL veteran Matt Elam and Nick O'Leary of the Buffalo Bills.

Personal: Full name is Keyanna Renika Harris ... Nickname is Keke ... Born Feb. 14, 1995 ... Parents are Lamar and Beverly Harris ... Has an older sister, Shamar, and an older brother, Chris ... Sister played

FIU	/	О	- 1	dl
Vermont	-	-	-	VS.
at Colorado	-	-	-	Ch
New Orleans	-	-	-	at S
Maine	-	-	-	Gra
Kennesaw St./Maryland	-	-	-	Tex
Michigan State	-	-	-	at (
St. John's	-	-	-	Old
Kentucky	-	-	-	Loy
Alabama State	-	-	-	at I
vs. Sacramento State	-	-	-	Co
vs. Western Michigan	-	-	-	Ma
Bethune-Cookman	-	-	-	Flo
Duke	-	-	-	at I
at Notre Dame	-	-	-	at I
Wake Forest	-	-	-	No
at Florida State	-	-	-	Vir
at Clemson	-	-	-	at I
Syracuse	-	-	-	at S
at Boston College	-	-	-	No
Louisville	-	-	-	Bo
at Virginia Tech	-	-	-	at \
at North Carolina	-	-	-	at I
NC State	-	-	-	Vir
Florida State	-	-	-	Cle
Pittsburgh	-	-	-	at I
at Virginia	-	-	-	at 1
at Georgia Tech	-	-	-	Ge
Virginia Tech	-	-	-	VS.

Opposition	Р	R	Α
at Kentucky	4	3	0
vs. Albany	11	4	0
Charlotte	2	9	3
at St. John's	2	5	0
Grambling State	7	8	3
Texas Tech	4	5	-1
at Ohio State	8	6	- 1
Old Dominion	2	3	3
Loyola Chicago	4	3	- 1
at FIU	6	5	- 1
Coppin State	6	4	2
Maine	9	2	0
Florida State	5	4	3
at Pittsburgh	2	6	-1
at NC State	6	3	0
Notre Dame	2	2	3
Virginia Tech	3	2	-1
at Louisville	0	0	0
at Syracuse	0	0	0
North Carolina	17	1	2
Boston College	0	4	2
at Wake Forest	10	3	-1
at Florida State	0	1	0
Virginia	8	5	-1
Clemson	6	5	-1
at Duke	6	2	0
at Virginia Tech	5	6	0
Georgia Tech	3	2	0
vs. Georgia Tech	3	1	0
vs. Florida State	4	3	2
vs. Duke	0	2	-1
FGCU	4	3	-1
Quinnipiac	10	5	0

Wright State	4	1	0	Oakland	0	0
Bethune-Cookman	0	1	2	at Middle Tennessee	0	0
at Old Dominion	2	1	1	North Florida	2	-1
at Loyola Chicago	2	2	0	Arizona State	-	-
at Charlotte	10	3	0	Illinois State	9	2
Milwaukee	4	5	0	Tulsa	0	-1
La Salle	3	2	0	Wisconsin	0	0
Illinois	0	0	0	Jacksonville	2	2
Coppin State	10	5	1	Coppin State	2	-1
UMass Lowell	8	2	2	vs. UCLA	-	-
vs. Baylor	0	0	0	at Tulane	0	0
vs. Indiana	2	0	0	Florida A&M	0	2
FIU	4	4	4	LSU	-	-
NC State	2	2	1	Boston College	0	0
at Virginia	0	2	1	Notre Dame	-	-
Pittsburgh	5	4	0	at Virginia Tech	0	0
at Clemson	0	3	2	Clemson	0	-1
Wake Forest	0	1	0	at Duke	0	1
at North Carolina	5	2	0	Virginia	0	0
Florida State	1	0	2	at Louisville	-	-
at Virginia Tech	3	0	0	at Pittsburgh	0	1
Syracuse	2	3	0	Virginia Tech	0	1
at Boston College	2	2	1	at Florida State	2	1
Duke	0	3	0	at Syracuse	5	0
at Georgia Tech	2	1	1	Georgia Tech	0	0
at Notre Dame	3	1	0	at NC State	0	1
Virginia Tech	2	1	0	North Carolina	-	-
Louisville	5	4	0	at Wake Forest	3	0
at Florida State	-	-	-	Florida State	0	0
vs. Pittsburgh	2	1	0	vs. Virginia	-	-
vs. Florida State	0	2	0	vs. Notre Dame	-	-
vs. Notre Dame	4	1	0	vs. Washington	-	-
vs. South Dakota State	6	3	1	at Iowa	-	-

	2014-15				ı
<u>4</u>	<u>Opposition</u>	Р	R	<u>A</u>	ı
	Oakland	0	0	0	ı
2	at Middle Tennessee	0	0	0	ı
1	North Florida	2	1	1	ı
0	Arizona State	-	-	-	ı
0	Illinois State	9	2	3	ı
0	Tulsa	0	1	0	ı
0	Wisconsin	0	0	0	ı
0	Jacksonville	2	2	0	ı
1	Coppin State	2	1	1	ı
2	vs. UCLA	-	-	-	
0	at Tulane	0	0	0	ı
0	Florida A&M	0	2	0	ı
4	LSU	-	-	-	ı
1	Boston College	0	0	0	ı
1	Notre Dame	-	-	-	ı
0	at Virginia Tech	0	0	0	ı
2	Clemson	0	1	0	ı
2	at Duke	0	1	0	ı
0	Virginia	0	0	0	ı
2	at Louisville	-	-	-	ı
0	at Pittsburgh	0	1	0	ı
0	Virginia Tech	0	1	0	ı
1	at Florida State	2	1	0	ı
0	at Syracuse	5	0	0	ı
1	Georgia Tech	0	0	0	ı
0	at NC State	0	1	0	
0	North Carolina	-	-	-	
0	at Wake Forest	3	0	3	
-	Florida State	0	0	0	
0	vs. Virginia	-	-	-	
0	vs. Notre Dame	-	-	-	
0	vs. Washington	-	-	-	

Harris Season / Career Highs

Season: 17, vs. North Carolina, 1/26/17 Career: 17, vs. North Carolina, 1/26/17 17, vs. North Carolina, 1/26/17

Rebounds

Season: 9, vs. Charlotte, 11/16/16 Career: 9, vs. Charlotte, 11/16/16 6*, at Virginia Tech, 2/23/17

Assists

Season: 3*, vs. Notre Dame, 1/8/17 Career: 4, vs. FIU, 12/22/15

3*, vs. Notre Dame, 1/8/17

Steals Season: 5*, vs. Virginia, 2/9/17 Career: 5*, vs. Virginia, 2/9/17 ACC: 5*, vs. Virginia, 2/9/17

Blocked Shots

Season: 2+, FGCU, 3/18/17 Career: 2+*, FGCU, 3/18/17 ACC: 1*, vs. Georgia Tech, 2/26/17

Field Goals Made

Season: 6, vs. North Carolina, 1/26/17 Career: 6, vs. North Carolina, 1/26/17 ACC: 6, vs. North Carolina, 1/26/17
Field Goal Attempts

Season: 12. at Wake Forest. 2/2/17 Career: 12, at Wake Forest, 2/2/17 12, at Wake Forest, 2/2/17

Free Throws Made

Season: 4, vs. North Carolina, 1/26/17 Career: 4*, vs. North Carolina, 1/26/17 ACC: 4, vs. North Carolina, 1/26/17

Free Throw Attempts

Season: 4*, vs. North Carolina, 1/26/17 Career: 6, vs. Louisville, 2/25/16 6, vs. Louisville, 2/25/16

3-Point Field Goals Made

Season: 2+*, vs. Quinnipiac, 3/20/17 Career: 2+*, vs. Quinnipiac, 3/20/17 ACC: 1*, vs. Georgia Tech, 2/26/17

3-Point Field Goal Attempts

Season: 4, vs. Albany, 11/13/16 Career: 4, vs. Albany, 11/13/16 ACC: 2*, vs. Georgia Tech, 2/26/17

Minutes

Season: 29+, FGCU, 3/19/17 Career: 29+, FGCU, 3/19/17

28. vs. Georgia Tech. 2/26/17

* Recorded more than once with most recent listed + NCAA Tournament game

basketball at Indiana Feve							layer Jum	naine Jo	nes M	ajoring in	crimin	ology l	Loves to	dance	Lists fo	rmer M	iami All-	-Ameri	can Sh	enise J	lohnsor	ı, a cur	rent st	andout	with the
CAREE	R ST	ATIS	STICS		Tota	al		3-P	oint		Free	e Throw	S		Rebo	ounds								Scor	ing
Year	GP	GS	Min	Avg	FG	FGA	Pct	FG	FGA	Pct	FT	FTA	Pct	Off	Def	Tot	Avg	PF	FO	Ast	TO	Blk	Stl	Pts	Avg
201/1_15	22		1//Ω	6.4	Ω	27	7/10	1		200	Q	11	727	- 6	a	15	Λ7	2/	\overline{n}	Q	1/	7	1//	25	11

37 69 1.9 3.5 19 34 18 37 26 19 20.1 33 65 153 .425 .270 35 543 48 117 159 4.8 27 662 49 48 2016-17 10 21.0 .750 0 6.0 2017-18 286 .000 7.0 1192 270 121 200 284 TOTAL 28 13.4 108 .400 .629 128 62 3.2



EMESE HOF

JUNIOR | FORWARD/CENTER | 6-3



Utrecht, Netherlands | Caland Lyceum

- Tied for the third-best field goal percentage at the 2016 ACC Tournament (71.4 percent, 15-of-21)
- Logged 15 rebounds in the fifth game of her career, the most by a Miami freshman in a game away from home during the Meier era
- Did not play in Miami's game at St. John's last year due her to participation in the 2017 FIBA EuroBasket Qualifiers with the Dutch National Team and then missed the following game against Grambling State due to injury
- Played with fellow Hurricane freshman Laura Cornelius in the Netherlands, but the two made independent decisions to attend Miami
- Played through a significant ankle injury in 2016-17 and is more mobile this season.
- Has tremendous touch for a post player, shares the ball as well as ant Hurricane and plays with great flow to her game
- Experienced player has extended her offensive game to 15 feet and is a high-level defender

2017-18	_		
<u>Opposition</u>	P	<u>R</u> 5	_A
FIU	8	5	1
Vermont	-	-	-
at Colorado	-	-	-
New Orleans	-	-	-
Maine	-	-	-
Kennesaw St./Maryland	-	-	-
Michigan State	-	-	-
St. John's	-	-	-
Kentucky	-	-	-
Alabama State	-	-	-
vs. Sacramento State	-	-	-
vs. Western Michigan	-	-	-
Bethune-Cookman	-	-	-
Duke	-	-	-
at Notre Dame	-	-	-
Wake Forest	-	-	-
at Florida State	-	-	-
at Clemson	-	-	-
Syracuse	-	-	-
at Boston College	-	-	-
Louisville	-	-	-
at Virginia Tech	-	-	-
at North Carolina	-	-	-
NC State	-	-	-
Florida State	-	-	-
Pittsburgh	-	-	-
at Virginia	-	-	-
at Georgia Tech	-	-	-
Virginia Tech			

2016-17 Opposition	Р	R		2015-16			
at Kentucky	2	0	_ <u>A</u>	Opposition Wright State	<u>Р</u>	<u>R</u> 8	
vs. Albanv	4	5	1	Bethune-Cookman	0	1	
Charlotte	8	5	i	at Old Dominion	8	8	
at St. John's	0	-		at Lovola Chicago	14	7	
Grambling State				at Charlotte	11	15	
Texas Tech	2	2	0	Milwaukee	6	7	
at Ohio State	5	3	0	La Salle	12	6	
Old Dominion	3	6	1	Illinois	13	6	
Loyola Chicago	2	3	i	Coppin State	9	5	
at FIU	1	3	0	UMass Lowell	11	3	
Coppin State	8	6	1	vs. Baylor	9	4	
Maine	6	2	1	vs. Indiana	26	14	
Florida State	12	6	2	FILI	4	2	
at Pittsburgh	8	1	4	NC State	8	6	
at NC State	6	2	0	at Virginia	8	3	
Notre Dame	11	6	0	Pittsburgh	8	8	
Virginia Tech	14	7	1	at Clemson	7	5	
at Louisville	10	5	1	Wake Forest	4	5	
at Syracuse	12	4	2	at North Carolina	10	4	
North Carolina	8	5	2	Florida State	6	4	
Boston College	0	3	0	at Virginia Tech	0	2	
at Wake Forest	4	9	0	Svracuse	6	7	
at Florida State	4	5	0	at Boston College	6	2	
Virginia	0	1	0	Duke	3	6	
Clemson	5	1	0	at Georgia Tech	2	3	
at Duke	4	5	3	at Notre Dame	12	5	
at Virginia Tech	12	6	2	Virginia Tech	15	7	
Georgia Tech	3	6	0	Louisville	4	3	
vs. Georgia Tech	14	5	2	at Florida State	5	3	
vs. Florida State	6	6	0	vs. Pittsburgh	11	5	
vs. Duke	7	3	0	vs. Florida State	15	4	
FGCU	14	5	1	vs. Notre Dame	8	3	
Quinnipiac	6	2	0	vs. South Dakota State	17	9	
							I

	2015-16			
A	Opposition	Ρ	R	_A
0	Wright State	6	8	1
1	Bethune-Cookman	0	1	0
1	at Old Dominion	8	8	1
-	at Loyola Chicago	14	7	2 2
-	at Charlotte	11	15	
0	Milwaukee	6	7	0
0	La Salle	12	6	4
1	Illinois	13	6	0
1	Coppin State	9	5	1
0	UMass Lowell	11	3	1
1	vs. Baylor	9	4	0
1	vs. Indiana	26	14	1
2	FIU	4	2	0
4	NC State	8	6	1
0	at Virginia	8	3	1
0	Pittsburgh	8	8	0
1	at Clemson	7	5	1
1	Wake Forest	4	5	0
2	at North Carolina	10	4	2
2	Florida State	6	4	0
	at Virginia Tech	0	2	1
0	Syracuse	6	7	0
0	at Boston College	6	2	0
0	Duke	3	6	2
0	at Georgia Tech	2	3	1
3 2 0	at Notre Dame	12	5	0
2	Virginia Tech	15	7	0
0	Louisville	4	3	0
2	at Florida State	5	3	0
0	vs. Pittsburgh	11	5	1
0	vs. Florida State	15	4	0

Hof Season / Career Highs

Season: 14+*, FGCU, 3/18/17 Career: 26, vs. Indiana, 12/20/15 15, vs. Virginia Tech, 2/21/16

Rebounds

Season: 9, at Wake Forest, 2/2/17 Career: 15, at Charlotte, 11/23/15 9, at Wake Forest, 2/2/17

Assists

Season: 4, at Pittsburgh, 1/2/17 Career: 4*, at Pittsburgh, 1/2/17 4, at Pittsburgh, 1/2/17

Season: 3, vs. Georgia Tech, 2/26/17 Career: 4, vs. La Salle, 11/29/15 vs. Georgia Tech, 2/26/17

Blocked Shots

Season: 3!*, vs. Georgia Tech, 3/2/17 Career: 4*, vs. South Dakota State, 3/19/16 4, vs. Pittsburgh, 1/7/16

Field Goals Made

Season: 7!*, vs. Georgia Tech, 3/2/17 Career: 10, vs. Indiana, 12/20/15 7. vs. Virginia Tech. 1/11/17

Field Goal Attempts

Season: 13. vs. Virginia Tech. 1/11/17 Career: 14+, vs. South Dakota State, 3/19/16 ACC: 13, vs. Virginia Tech, 1/11/17
Free Throws Made

Season: 4+, FGCU, 3/18/17 Career: 9, vs. Virginia Tech, 2/21/16 ACC: 9, vs. Virginia Tech, 2/21/16

Free Throw Attempts

Season: 6+, FGCU, 3/18/17 Career: 11, vs. Virginia Tech, 2/21/16 11, vs. Virginia Tech, 2/21/16

3-Point Field Goals Made

Season: N/A Career: N/A

3-Point Field Goal Attempts

Season: N/A

Career: 1+, vs. South Dakota State, 3/19/16 N/A

Minutes

Season: 26*, at Louisville, 1/15/17 Career: 32!, vs. Florida State, 3/4/16

31, vs. Virginia Tech, 2/21/16

* Recorded more than once with most recent listed ! ACC Tournament game

+ NCAA Tournament game

As a Sophomore (2016-17): All-ACC Academic Team

Played in 31 of 33 games, making three starts ... Registered double-digit points eight times ... Led Miami in blocked shots (31) ... Placed third in field goal percentage (min. 1 FGM per game, 51.5), rebounding (4.1) and defensive rebounding (2.8) ... Also ranked fifth on the team in offensive rebounding (1.4) and free throws attempted (45), plus tied for fifth in field goals made (87) ... Topped Miami in scoring once, led or co-led the Hurricanes in rebounding seven times and tied for the lead in assists once ... Tied for No. 13 in the ACC in blocks per game (1.0) ... In ACC play only, shot 53.8 percent, good for the seventhbest mark in the conference ... Also tied for No. 13 in ACC-only acion with 1.1 blocks per outing ... Logged eight points and five rebounds in the home opener against Charlotte (11/16) ... Missed Miami's game at St. John's (11/20) due to her participation in the 2017 FIBA EuroBasket Qualifiers with the Dutch National Team and then did not play in the following game versus Grambling State (11/25) due to injury ... Recorded a co-season-high three blocked shots, good for the game lead, against Lovola Chicago (12/6) ... Had eight points and six rebounds versus Coppin State (12/19) ... Registered 12 points on 5-of-7 shooting to go along with six rebounds and a game-best two blocks against seventh-ranked Florida State (12/29) ... Notched eight points and a career-high-tying four assists, matching the team high, at Pittsburgh (1/2) ... Posted 11 points and a team-leading six rebounds in a co-season-best 26 minutes versus No. 7/6 Notre Dame (1/8) ... Logged a co-season-best 14 points to go along with a team- and season-high seven rebounds against No. 15/16 Virginia Tech (1/11), connecing on a season-high seven

field goals ... Totaled 10 points on 5-of-7 shooting, plus five rebounds, in a season-high-tying 26 minutes of action at No. 9/8 Louisville (1/15) ... Scored in double figures for the fourth straight game with a co-team-best 12 points at RV/No. 24 Syracuse (1/22) in her first start of the year ... Started against North Carolina (1/26) and finished with eight points, five rebounds and a game-high two blocked shots ... Pulled down a season-best nine rebounds at Wake Forest (2/2) to lead all Hurricanes ... Tied for the team lead with five boards at fifth-ranked Florida State (2/6) ... Posted a team-high five rebounds and season-best three steals, tied for the game lead, at No. 13/14 Duke (2/19) ... Recorded 12 points, six rebounds and a co-game-high two blocks at Virginia Tech (2/23) ... Blocked a co-season-high three shots, good for the game lead, and grabbed six boards against Georgia Tech (2/26) ... Shot 7-of-11 in the ACC Tournament opener versus Georgia Tech (3/2), tying season bests in field goals made, points (14) and blocked shots (three), leading all players in blocks ... Tallied a season-high-tying 14 points against FGCU (3/18) in the opening round of the NCAA Tournament.

As a Freshman (2015-16): All-ACC Academic Team

Played in 33 games, starting 12 of them ... Scored in double figures 12 times and tallied a pair of double-doubles ... Led the Hurricanes in field

Continued on next page

EMESE HOF

goal percentage (54.2), offensive rebounding (2.2) blocked shots (42) ... Ranked second on the team in rebounding (5.5), free throws made (50) and free throws attempted (81) ... Fourth on Miami in scoring (8.6) and field goals made (117) ... Scored the most points (26) and tied for the most rebounds (15) by a Hurricane all season ... Recorded the fourth-best single-season field goal percentage in program history, as well as the No. 10 single-season blocks total ... Tied the program record with four blocked shots in an NCAA Tournament game ... Became the first Hurricane in the Katie Meier era to log 15 rebounds in a game away from home ... Ranked fifth in the ACC in field goal percentage ... Also finished No. 11 in the ACC in blocked shots (1.3) and tied for No. 12 in conference-only games (1.1) ... Ranked second among ACC freshmen in both field goal percentage and blocked shots ... Also finished sixth among ACC freshmen in rebounding and No. 12 (min. 10 games played) in scoring ...Tied for the third-best field goal percentage at the 2016 ACC Tournament (71.4, 15-of-21) ... Made her Miami debut with six points and eight rebounds versus Wright State (11/13) ... Recorded eight points, the first three steals of her career and her first multi-block game at Old Dominion (11/17) ... Tallied her first double-digit scoring game with 14 points at Loyola Chicago (11/21), shooting 6-of-6 from the floor and 2-of-2 at the line, to go along with seven rebounds ... Registered her first double-double with 11 points and a season- and game-high 15 rebounds at Charlotte (11/23) ... Against La Salle (11/29), scored 12 points, shot 4-of-4 at the stripe and set season highs in assists (four) and steals (four) ... Logged 13 points on 6-of-10 shooting in the win over Illinois (12/2) ... Posted 11 points versus UMass Lowell (12/6) ... In the first start of her career, against Indiana (12/20), poured in a team-high 26 points and a game-high 14 rebounds for her second-career doubledouble, while shooting 10-of-13 from the floor and 6-of-7 from the line ... Recorded eight points, eight rebounds and a game-high four steals against Pittsburgh (1/7) ... Shot 5-of-5 in the victory at North Carolina (1/17) to finish with 10 points ... Tallied 12 points at third-ranked Notre Dame (2/14) ... Scored 15 points, pulled down a co-team-high seven boards and set season bests in free throws made (nine) and attempted (11) ... Registered 11 points in the ACC Tournament against Pittsburgh (3/3) ... Scored 15 points on 7-of-10 shooting in a season-best 32 minutes played in the ACC Tournament quarterfinal win versus No. 14/10 Florida State (3/4) ... Scored 17 points and tied her season high with four blocks in the NCAA Tournament against South Dakota State (3/19).

High School/Prior to Miami: Graduated from Caland Lyceum ... Played for CTO Amsterdam in the Women's First Division in the Netherlands ... Listed by ProspectsNation.com as a four-star recruit and the No. 14 international prospect in her class, including fifth among post players ... Named to the Women's First Division All-Star Team in 2015 and helped lead the team to the playoff semifinals ... Set the CTO Amsterdam career records for rebound and blocks, while ranking second in points and steals, as well as fourth in assists ... At the FIBA U19 World Championship in July 2015, ranked in the top five of the tournament in six different categories, finishing second in average efficiency rating (24.4) and free throw percentage (83.3), third in field goal percentage (51.8), fourth in both scoring (16.9) and rebounding (10.0) and fifth in blocks (2.1) ... Selected to the All-Star Five at the FIBA U20 European Championship Division A in July 2015 after helping the Netherlands win the bronze medal, the nation's first top-flight medal at the European Championship, regardless of age or gender ... Led all players in the tournament in field goal percentage (55.0), tied for third in double-doubles (three), ranked fourth in scoring (14.8) and finished fifth in both rebounding (7.9) and blocks (1.4) ... Finished fifth in blocks (1.1) and sixth in rebounding (7.9) at the FIBA U18 European Championship Division A in July 2014 ... Ranked fourth in field goal percentage (43.2), sixth in blocks (1.2) and seventh in offensive rebounds (3.0) at the FIBA U18 European Championship Division A in July 2012 ... Also participated in four other FIBA competitions from 2011-15, for a total of nine.

Personal: Full name is Emese Eva Hof ... Name is pronounced Uh-MASE-Uh HOFF ... Nickname is Mese ... Born May 29, 1996 ... Parents are Ed Hof and Lia Mourits ... Father is an ICT system analyst and mother runs a physiotherapy practice ... Has an older sister, Roos, and a younger brother, Rik ... Parents both played basketball and sister plays professionally in the Netherlands ... Major is undecided ... Favorite athlete is Elena Delle Donne of the Chicago Sky ... Best sports memory is winning the bronze medal at the 2015 U20 FIBA European Championship Division A ... Chose Miami because she felt it would help her grow on and off the court, as well as its academic quality and scenic campus ... Committed to Miami over Syracuse and Vanderbilt.

CAREE	R ST	ATIS	STICS		Tota	ı		3-Pc	oint		Free	Throw	'S		Rebo	ounds								Scoring
Year	GP	GS	Min	Avg	FG	FGA	Pct	FG	FGA	Pct	FT	FTA	Pct	Off	Def	Tot	Avg	PF	FO	Ast	TO	Blk	Stl	Pts Avg
2015-16	33	12	631	19.1	117	216	.542	0	1	.000	50	81	.617	73	107	180	5.5	88	1	24	57	42	25	284 8.6
2016-17	31	3	510	16.5	87	169	.515	0	1	.000	27	45	.600	42	86	128	4.1	84	4	26	41	31	15	201 6.5
2017-18	1	0	16	16.0	4	6	.667	0	0	.000	0	1	.000	2	3	5	5.0	2	0	1	1	1	0	8 8.0
TOTAL	65	15	1157	17.8	208	391	.532	0	2	.000	77	127	.606	117	196	313	4.8	174	5	51	99	74	40	493 7.6





KELSEY MARSHALL

#20

Freshman | Guard | 5-9

Davie, Fla. | Miami Country Day School

- Did not play in the season opener due to a family matter
- One of four Hurricanes from South Florida, including the only one from Broward County
- Miami's first player from Broward County since fellow Davie native Jassany Williams (2013-15)
- Brings a winning pedigree, a scorer's mentality and great shooting range to the team
- A confident player who believes she is ready for any challenge and is adaptive to whatever is needed on the floor

High School: Graduated from Miami Country Day School ... Listed by espnW HoopGurlz as a five-star prospect and the No. 44 player in the nation, including the No. 13 guard and third-best Floridian ... Considered a four-star recruit by ProspectsNation.com, which ranked her No. 90 overall, No. 20 among guards and eighth in the state ... Four-year starter, three-time *Miami Herald* First Team All-Dade selection and a McDonald's All-American Game nominee ... Aided her team to four state titles and the DICK's Nationals crown as both a senior and sophomore ... Served as a captain as a senior and averaged 18.5 points, 7.5 rebounds and 4.5 assists ... Led her team to a 29-1 and No. 1 national ranking in the *USA TODAY* Super 25 Expert Rankings in 2016-17 ... Posted 17.5 points, 6.2 rebounds and 4.7 assists per outing during a 21-6 junior campaign ... Member of the honor roll her senior year ... Manny Diaz, the defensive coordinator of the Miami football team, also attended MCDS, as did singer Emily Estefan and actresses Zoë Kravitz and Navi Rawat.

2017-18			
<u>Opposition</u>	Р	R	
FIU	-	-	
Vermont	-	-	
at Colorado	-	-	
New Orleans	-	-	
Maine	-	-	
Kennesaw St./Maryland	-	-	
Michigan State	-	-	
St. John's	-	-	
Kentucky	-	-	
Alabama State	-	-	
vs. Sacramento State	-	-	
vs. Western Michigan	-	-	
Bethune-Cookman	-	-	
Duke	-	-	
at Notre Dame	-	-	
Wake Forest	-	-	
at Florida State	-	-	
at Clemson	-	-	
Syracuse	-	-	
at Boston College	-	-	
Louisville	-	-	
at Virginia Tech	-	-	
at North Carolina	-	-	
NC State	-	-	
Florida State	-	-	
Pittsburgh	-	-	
at Virginia	-	-	
at Georgia Tech	-	-	
Virginia Tech	-	-	

Personal: Full name is Kelsey Allysandra Marshall ... Nickname is Kels ... Born Feb. 26, 1999 ... Parents are Joseph and Myrline Marshall ... Father is a teacher chief and mother is the head manager of a hospital ... Has two older brothers, Khyle and Brandon ... Khyle, a professional basketball in France, was a three-year starter at Butler and played in the 2011 national title game ... Major is undecided ... Enjoys listening to music ... Favorite athlete is LeBron James because he is so versatile and is a hard worker ... Best sports memory is winning the DICK's Nationals title at Madison Square Garden in 2015 ... Chose Miami because of how much she liked the coaches and players when she visited ... Committed to Miami over Illinois and USF.

CAREE	R ST	ATI:	STICS		Tota	ıl		3-Pc	oint		Free	Throw	s		Rebo	ounds								Sco	ring
													Pct												
2017-18	0	0	0.0	0	0	0	.000	0	0	.000	0	0	.000	0	0	0	0.0	0	0	0	0	0	0	0	0.0
TOTAL	0	0	0.0	0	0	0	.000	0	0	.000	0	0	.000	0	0	0	0.0	0	0	0	0	0	0	0	0.0



Taylor Mason

#13

Freshman | Guard | 5-9

Decatur, Ga. | Norcross

- One of two Decatur natives on Miami's roster, along with senior Erykah Davenport
- Attended the rival high school of fellow Miami freshman Endia Banks
- Coached at Norcross by Angie Hembree, who was an assistant under Katie Meier at Miami from 2005-07 and coached Maya Moore in high school
- Gritty, gutsy, tough and a fearless competitor
- Plays with both speed and poise

High School: Graduated from Norcross High School ... Tabbed by espnW HoopGurlz as a four-star prospect and the nation's No. 66 recruit, including No. 21 among guards and sixth in Georgia ... Ranked as a four-star player by ProspectsNation.com, which ranks her No. 82 overall, No. 18 at the guard position and No. 13 among Georgians ... McDonald's All-American Game nominee ... Aided her team to the region title every year and earned all-county honors three times ... As a senior, selected as a 7A North All-State pick and First Team All-Region 7-7A choice by the coaches ... Also tabbed as a *Gwinnett Daily Post* First Team All-County and Super Six honoree ... Served as a captain and helped her team to the 7A state championship game, while finishing 29-3 ... Posted 17 points and eight rebounds in the state final ... As a junior, chosen as a *Gwinnett Daily Post* Second Team All-County pick, as well as a *The Atlanta Journal Constitution* Class 6A all-state honorable mention ... Team captain as a junior and led her team to a 25-5 record ... Averaged 10.8 points, 6.4 rebounds and 2.4 assists per outing ... *Gwinnett Daily Post* Third Team All-County choice as a sophomore ... Reached the 6A state

championship game ... Teammate of Diamond DeShields as a freshman ... Won the 2016 Nike EYBL title with Team Elite ... NBA players Al-Farouq Aminu, Jeremy Lamb, Gani Lawal and Jodie Meeks also attended Norcross, as did NFL players Jeff Backus, Brice Butler, Geremy Davis, Max Garcia, Larry Grant and Alvin Kamara.

Personal: Full name is Taylor Symone Mason ... Nickname is Taymay ... Born Sept. 8, 1998 in Baltimore ... Parents are Nate and LaTonya Mason ... Father is a car dealer and mother is a letter carrier ... Has an older brother, Nate, who plays basketball at Minnesota and was a First Team All-Big Ten pick in 2016-17 ... Intends to major in human development ... Career goal is play basketball and be an entrepreneur ... Enjoys running, writing poetry, meditating and listening to music ... Favorite athlete is Maya Moore because she is an all-around player who never quits or shows weakness ... Chose Miami because of the coaching staff, the genuine love the school is filled with and the family feeling of the basketball program ... Committed to Miami over Auburn, Georgia, Ole Miss and Virginia.

CAI	REEF	R ST	ATIS	STICS		Tota	ı		3-Pc	oint		Free	Throw	s		Rebo	ounds								Scor	ring
Year	r	GP	GS	Min	Avg	FG	FGA	Pct	FG	FGA	Pct	FT	FTA	Pct	Off	Def	Tot	Avg	PF	FO	Ast	TO	Blk	Stl	Pts	Avg
2017	7-18	1	0	13	13.0	0	4	.000	0	1	.000	0	0	.000	0	1	1	1.0	3	0	1	1	0	0	0	0.0
TOTA	AL	1	0	13	13.0	0	4	.000	0	1	.000	0	0	.000	0	1	1	1.0	3	0	1	1	0	0	0	0.0



BEATRICE MOMPREMIER

Junior | Forward | 6-4

Miami, Fla. | Baylor | Miami Senior

- Redshirting this season after transferring to Miami from Baylor
- Former top-20 prospect is one of the most highly-recruited players to ever attend Miami
- In her 12th game as a freshman at Baylor, earned her third collegiate start versus the Hurricanes, finishing with five points and seven rebounds in 12 minutes of action in a neutralsite contest in Winter Park, Fla.
- Great help in Miami practices while redshirting, making her fellow post players better
- Intense competitor is mobile, rangy and makes it difficult to get shots off against her

As a Junior (2017-18): Transferred from Baylor University ... Sitting out season due to NCAA transfer rules.

As a Sophomore at Baylor (2016-17): Played in 32 of 37 games and started 10, all consecutively to open the season ... Scored double-digit points 13 times, doing so in 10 of the first 16 games and tallying 15-plus three times ... Finished with double figures in the rebounding column eight times, including 15-plus twice ... Recorded six double-doubles ... Ranked second on the team in rebounds per game (6.5), as

well as third in both offensive (2.2) and defensive (4.3) board per game ... Also ranked third in blocks (47) and free throw attempts (102) ... Placed fourth in field goal percentage (55.0) and free throws made (59), plus fifth in points per game (8.3) and field goals made (104) ... Opened the year with 14 points on 7-of-11 shooting and seven rebounds against Houston Baptist (11/11) ... Pulled down 10 boards at top-ranked Connecticut (11/17) ... Notched 11 points and 15 rebounds against Mississippi Valley State (11/20), shooting 7-of-10 at the line and blocking three shots ... Scored 18 points on 8-of-9 shooting against Southeastern Louisiana (11/22) ... Registered 14 points on 6-of-9 shooting in a season-high 26 minutes versus No. 18/17 DePaul (11/26) ... Posted 13 points, 14 rebounds and a co-season-best four

UT Arlington Houston Baptist UCLA at Connecticut USF Mississippi Valley State Southeastern Louisiana DePaul vs. Cincinnati vs. Michigan State vs. Kent State vs DePaul Rice vs. Ohio State 13 Abilene Christian Grambling State at Tennessee McNeese State 13 Texas State Oral Roberts Winthrop Kansas State vs. Miami vs. James Madison Kansas 10 at Oklahoma State at West Virginia Oklahoma at Oklahoma State at Kansas TCU at Kansas West Virginia Iowa State West Virginia at Texas at Iowa State at Kansas State Texas Tech Oklahoma at Iowa State at Texas Tech at West Virginia Kansas State 15 6 12 Texas at TCU at TCU 0 6 2 at Texas Tech Oklahoma State Oklahoma State at Texas Iowa State Texas Tech at Oklahoma vs. Texas Tech at Oklahoma at Kansas State vs. Texas Tech vs. Kansas State vs. West Virginia Texas Southern California vs. Oklahoma 0 2 0 Idaho vs. Louisville vs. Mississippi State

13

Auburn

vs. Florida State

2015-16 (at Baylor)

2016-17 (at Baylor)

Mompremier Season / Career Highs (Recorded at Baylor University) **Points** Season: 22+, vs. Texas Southern, 3/18/17 Career: 22+, vs. Texas Southern, 3/18/17 Rebounds

Season: 17, vs. Winthrop, 12/15/16 Career: 17*, vs. Winthrop, 12/15/16

Assists Season: 4+, vs. Texas Southern, 3/18/17

Career: 4+*, vs. Texas Southern, 3/18/17

Season: 1!*, vs. Louisville, 3/24/17 Career: 3*, at Kansas State, 2/27/16 **Blocked Shots**

Season: 4*, vs. Kansas, 1/1/17 Career: 5, vs. Oklahoma State, 2/17/16

Field Goals Made Season: 10+, vs. Texas Southern, 3/18/17 Career: 10+, vs. Texas Southern, 3/18/17

Field Goal Attempts Season: 14!, vs. Texas Southern, 3/18/17

Career: 15, at West Virginia, 1/30/16 Free Throws Made

Season: 9, vs. Kansas, 1/1/17 Career: 9, vs. Kansas, 1/1/17 Free Throw Attempts

Season: 12, vs. Kansas, 1/1/17 Career: 13. vs. TCU, 1/9/16. 3-Point Field Goals Made

Season: N/A Career: N/A

3-Point Field Goal Attempts Season: N/A

Career: N/A Minutes

Season: 26, vs. DePaul, 11/26/16 Career: 26*, vs. DePaul, 11/26/16

+ NCAA Tournament game

blocks in a win over eighth-ranked Ohio State (11/27) ... Scored 12 points against Texas State (12/6) ... Tallied nine points, a season-best 17 boards and a season-high-tying four blocks versus Winthrop (12/15) ... Had 15 points, 10 rebounds and a co-season-high four blocked shots against Kansas (1/1) and went 9-of-12 at the line, both career bests ... Recorded 12 points and eight rebounds in the victory at No. 17/16 West Virginia (1/4) ... Scored 12 points at Oklahoma State (1/7) ... Logged 11 points and 11 rebounds versus Texas Tech (2/25) ... Registered nine points and eight boards in the win at No. 19/16 Oklahoma (2/27) ... Tallied a career-high 22 points on 10-of-14 shooting, both season bests, and added 11 rebounds, a season-high four assists and three blocks in just 21 minutes versus Texas Southern (3/18) in the opening round of the NCAA Tournament ... Posted 14 points and 13 rebounds in the victory over No. 13/12 Louisville (3/24) in the Sweet 16.

As a Freshman at Baylor (2015-16): Big 12 All-Freshman Team (unanimous) ... Two-time Big 12 Freshman of the Week (12/28/15,

One of five Lady Bears to play in all 38 games ... Earned 26 starts, including each of the final 22 ... Scored in double figures nine times, including 15-plus on five occasions ... Grabbed double-digit rebounds in five outings, recording 15-plus twice ... Tallied four double-doubles ... Notched three-plus blocks 10 times ... Co-led the team in rebounds (6.1) and offensive rebounds per game (2.3), as well as placed second in defensive rebounds per game (3.9) ... Also paced Baylor in blocked shots (60) ... Ranked fourth in field goal percentage (53.5), field goals made (116) and free throws attempted (101), as well as fifth in points per game (7.2) and steals (25) ... Posted eight points and six rebounds in 14 minutes in her college debut against UT Arlington (11/13) ... Notched nine points, seven boards and her first two collegiate blocks and steals versus Southern Miss (11/16) ... Tallied a co-season-best four assists versus Cincinnati (11/26) ... Registered 12 points of 6-of-7 shooting to go along with seven rebounds against Northwestern State (12/4) ... Posted co-season-highs in points and field goals made against Grambling State (12/6), finishing with 18 points on 8-of-11 shooting and adding eight rebounds ... Recorded her first double-double with 15 points and 13 boards in her opening start against McNeese State (12/13), going 7-of-9 from the floor and posting a trio of both assists and blocks ... Playing against No. 23/21 Miami (12/19), had five points and seven rebounds ... In a co-season-high 26 minutes versus

Continued on next page

BEATRICE MOMPREMIER

James Madison (12/21), tallied 14 points and a season-best 17 rebounds ... Logged 10 points and seven boards at Oklahoma State (12/30) in her first conference game ... Scored a season-high-tying 18 points on a co-season-best eight made field goals against TCU (1/9) and set a season high with 13 free throw attempts ... Registered 16 points and 15 rebounds at No. 24/RV West Virginia (1/30) and set or tied season highs in minutes (26), field goals made (eight) and field goal attempts (15) ... Notched 14 points and 12 rebounds against Kansas (2/6) and made a season-best four free throws on five attempts ... Set a season high with five blocks in the win over No. 17/24 Oklahoma State (2/17) ... Finished with nine points and nine rebounds at No. 20/21 Oklahoma (2/22) ... Against No. 6/8 Texas (2/29), notched nine points, 10 rebounds and three blocked shots ... Tied a season high with four assists in the Big 12 Tournament quarterfinals versus Texas Tech (3/5) ... Blocked four shots in the semifinals in a win over No. 24/22 Oklahoma (3/6) ... Tallied 15 points on 6-of-10 shooting and added nine boards versus seventh-ranked Texas (3/7) to help the Lady Bears win the conference title ... Started all four of Baylor's NCAA Tournament games.

High School: Graduated from Miami Senior High School ... Started in the McDonald's All-American Game and also made the Jordan Brand Classic ... Ranked as a four-star prospect and the No. 11 player in the country, including third-best post recruit and top Floridian. by ProspectsNation.com ... Tabbed by espnW HoopGurlz as a five-star recruit, the No. 20 overall prospect, third-ranked post player and second-best Floridian ... Helped the USA U18 National Team to a FIBA Americas Championship gold medal in 2014 ... Played in all five games in the tournament, averaging 9.0 points and 5.4 rebounds, shooting 58.1 percent from the field, fourth-best among all players ... Two-time Florida Gatorade Player of the Year, three-time first team all-state pick and the 2015 Miss Florida Basketball honoree ... Two-time South Florida player of the year and three-time Miami Herald First Team All-Dade selection ... Named the Miami Herald All-Dade 8A-6A Girls' Athlete of the Year as a senior, becoming the first Miami High athlete to win the award in any classification ... Also tabbed as the 8A-6A Player of the Year as a senior ... Garnered 8A state tournament MVP honors and USA TODAY Florida Player of the Year recognition as a junior ... Won back-to-back 8A state titles to conclude her career after finishing as the runner-up her sophomore season ... Averaged a double-double all four years ... Posted 25.2 points, 15.2 rebounds, 5.0 blocks, 3.5 steals and 2.6 assists per game as a senior, shooting 63.2 percent and helping the team finish 29-3 ... As a junior, logged 14.2 points and 13.6 rebounds per outing, as the team went 31-1 ... Averaged 11.9 points and 14.5 rebounds per game in a 25-7 campaign as a sophomore ... Tallied 10.5 points and 13.5 rebounds per game her freshman year ... Also competed in volleyball and cross country ... Volunteered as a youth basketball instructor and scorekeeper with the school's special education program, as well as with Key Club International and Kiwanis International ... Among the many notable Miami High alumni are former University of Miami stars Eddie Brown, Doug Edwards, Andre Johnson Gardnar Mulloy and Roscoe Parrish, basketball coaches Anthony Grant and Frank Martin, Udonis Haslem of the Miami HEAT, Atlanta Falcons defensive coordinator Marguand Manuel, 1953 American League MVP AI Rosen, Pulitzer Prize-winning poet Donald Justice and 18-year U.S. Senator George Smathers.

Personal: Full name is Beatrice Mompremier ... Name is pronounced BEE-Uh-Triss MOM-Prih-Meer ... Nickname is "B" ... Born Aug. 8, 1996 ... Parents are Madilien Mompremier and Marie Claude Edouard ... Has three older brothers, Clifford, Wadly and Claudy, a younger brother, Rodney, and a younger sister, Marilyn ... Wadly plays basketball at Arkansas-Little Rock ... Intends to major within the business school ... Enjoys singing, reading comic books and doing yoga ... Speaks Creole ... Favorite athlete is Chris Bosh because he is a great athlete and she would like to expand her game like his ... Best sports memories are winning two state titles in high school ... Chose Miami because of the environment, the proximity to home and the quality of business school ... Committed to Miami over Florida State.

CARE	ER ST	ATIS	STICS		Tota	ı		3-Pc	oint		Free	Throw	S		Rebo	ounds								Scorin	ng
Year																								Pts A	
2015-16	* 38	26	568	14.9	116	217	.535	0	0	.000	41	101	.406	86	147	233	6.1	66	0	25	69	60	25	273 7.	/.2
2016-17	* 32	10	464	14.5	104	189	.550	0	0	.000	59	102	.578	69	139	208	6.5	52	1	17	55	47	3	267 8	3.3
TOTAL	70	36	1032	14.7	220	406	.542	0	0	.000	100	203	.493	155	286	441	6.3	118	1	42	124	107	28	540 7.	7.7
* - at B	aylor U	niver	sity																						





SARAH MORTENSEN

SOPHOMORE | GUARD/FORWARD | 6-1

Copenhagen, Denmark | Long Island Lutheran (N.Y.)

- Earned the first start of her career in Miami's 2017-18 season opener
- Made all three of her field-goal attempts in the first ACC Tournament game of her career, a win over Georgia Tech (3/2/17)
- The Denmark native and Belgian freshman Serena-Lynn Geldof represent the eighth and ninth different nations Katie Meier has had a player from at Miami (Belgium, Canada, Denmark, England, Jamaica, Lithuania, the Netherlands, Sweden and the U.S.)
- Swing player with deep 3-point range who is also a deceptive offensive rebounder and a quality back-side rebounder on the defensive end
- Highly coachable, has strong fundamentals, does things the right way on the court and has a great nose for the ball

As a Freshman (2016-17): Played in 30 of 33 games ... Averaged 2.4 points and 1.7 rebounds per outing ... Twice scored in double figures ... Shot 40.0 percent from 3-point range, the best mark on the team (no min.) ... Ranked fifth on Miami in 3-pointers made (16) ... Led the Hurricanes in rebounding on one occasion and tied for the lead in assists once ... Made her collegiate debut with one assist in five minutes of play at No. 19/19 Kentucky (11/11) ... Pulled down the first four rebounds of her career versus Albany (11/13) ... Got in the scoring column for the first time by posting two points in the home opener against Charlotte

(11/16) ... Recorded six points, four rebounds and the first steal of her career in a season-high 20 minutes versus Grambling State (11/25) ... Posted six points, six rebounds and a co-season-

best three assists against Loyola Chicago (12/6) ... Scored a season-high 12 points in 12 minutes at FIU (12/16), shooting 4-of-5 from the field, including 3-of-3 from beyond the arc ... Notched six points and a season-best seven rebounds, good for a game high, versus Coppin State (12/19) ... Tied her season high with a co-team-leading three assists against seventh-ranked Florida State (12/29) ... Registered 10 points in 15 minutes against No. 15/16 Virginia Tech (1/11), tying a season high with four made field goals and recording her first blocked shot ... Grabbed four rebounds at RV/No. 24 Syracuse (1/22) ... Totaled six points at fifth-ranked Florida State (2/6), making both of her shots from 3-point range ... Scored six points, connecting on both of her long range attempts, at No. 13/14 Duke (2/19) ... Logged seven points in the ACC Tournament opener against Georgia Tech (3/2), hitting all three of her shots from the floor.

High School: Attended Long Island Lutheran (N.Y.) High School as a senior ... Went to Falkonergården in Denmark prior to coming to the United States ... Ranked by ProspectsNation.com as a four-star recruit and the No. 15 international player in her class, including third among wings ... Led Long Island Lutheran to the AA state title game as a senior in 2015-16, as the team finished 19-5 and ranked third in the MSG Varsity tri-state (CT/NJ/NY) rankings ... Named by MSG Varsity as the Long Island Player of the Year and an All-Metro First Team pick as a senior ... Also selected as the team MVP after averaging 22.5 points, 9.5 rebounds and 3.0 assists, while shooting 57.0 percent from the field ... Averaged 14.0 points, 8.4 rebounds and 2.6 assists at the U18 European Championship Division B in July 2015 ... Recorded two double-doubles in the tournament, including posting 26 points and 13 rebounds against the host nation of Romania ... Led all players in the tournament in free throw percentage (85.7), while ranking fourth in free throws made per game (3.6), eighth in scoring and ninth in rebounding ... Tallied 14.3 points and 8.9 rebounds per game at the U16 European Championship Division B in July 2013 ... Averaged 13.7 points and 11.1 rebounds at the U16 European Championship

Division B in July 2012 ... Led Denmark to the U-18 Nordic Championship title in May 2015 and was selected as the tournament MVP ... Played club basketball with BMS at both the senior and U-19 level in 2014-15 ... Named tournament MVP after the U-19 team won the Nordic Championship ... In the senior age group, averaged 18.1 points, 9.3 rebounds, 2.3 assists and shot 45.8 percent from the field, en route to earning the Talent of the Year award, given to the top young player ... Played in the Eastern European Basketball League with BMS at the U-18 level in 2013-14 and the U-17 level in 2012-13 ... Selected as an all-star both years after leading the league in scoring ... Named to the honor roll her senior year ... Three-time NBA champion Bill Wennington also attended Long Island Lutheran.

Personal: Full name is Sarah Sofie Mortensen ... Nickname is Sosa ... Born May 5, 1997 ... Parents are René and Pia Mortensen ... Father is an appraiser and mother is a secretary ... Both parents played basketball growing up ... Has an older brother, Daniel, and a younger sister, Josefine ... Brother plays basketball at Barry ... Intends to major within the arts and sciences department ... Enjoys cooking and baking ... Favorite athlete is Maya Moore because of how she plays the game and how humble and likeable she is ... Best sports memories are winning Nordic Championships with both her club team and national team ... Chose Miami because of the coaching staff, family atmosphere and the hard competition in the ACC ... Committed to Miami over Boston College, George Washington and Virginia Tech.

CAREE	R ST	ATIS	STICS		Tota	ı		3-P	oint		Free	Throw	'S		Rebo	ounds								Scoi	ring
Year													Pct												
2016-17	30	0	217	7.2	26	69	.377	16	40	.400	4	9	.444	18	32	50	1.7	28	0	13	13	2	4	72	2.4
2017-18	1	1	20	20.0	1	4	.250	0	3	.000	0	0	.000	2	1	3	3.0	2	0	1	1	0	0	2	2.0
TOTAL	31	1	237	7.6	27	73	.370	16	43	.372	4	9	.444	20	33	53	1.7	30	0	14	14	2	4	74	2.4

2017-18				2016-17			
<u>Opposition</u>	Р	R	A	<u>Opposition</u>	Ρ	R	Α
FIU	2	3	1	at Kentucky	0	0	1
Vermont	-	-	-	vs. Albany	0	4	0
at Colorado	-	-	-	Charlotte	2	1	0
New Orleans	-	-	-	at St. John's	1	1	0
Maine	-	-	-	Grambling State	6	4	2
Kennesaw St./Maryland	-	-	-	Texas Tech	0	0	0
Michigan State	-	-	-	at Ohio State	-	-	-
St. John's	-	-	-	Old Dominion	0	0	0
Kentucky	-	-	-	Loyola Chicago	6	6	3
Alabama State	-	-	-	at FIU	12	3	0
vs. Sacramento State	-	-	-	Coppin State	6	7	1
vs. Western Michigan	-	-	-	Maine	0	0	1
Bethune-Cookman	-	-	-	Florida State	0	1	3
Duke	-	-	-	at Pittsburgh	3	1	0
at Notre Dame	-	-	-	at NC State	-	-	-
Wake Forest	-	-	-	Notre Dame	0	0	0
at Florida State	-	-	-	Virginia Tech	10	3	0
at Clemson	-	-	-	at Louisville	0	2	0
Syracuse	-	-	-	at Syracuse	0	4	0
at Boston College	-	-	-	North Carolina	3	1	0
Louisville	-	-	-	Boston College	1	2	0
at Virginia Tech	-	-	-	at Wake Forest	3	1	1
at North Carolina	-	-	-	at Florida State	6	2	0
NC State	-	-	-	Virginia	0	0	0
Florida State	-	-	-	Clemson	0	1	0
Pittsburgh	-	-	-	at Duke	6	0	0
at Virginia	-	-	-	at Virginia Tech	0	4	1
at Georgia Tech	-	-	-	Georgia Tech	0	1	0
Virginia Tech	-	-	-	vs. Georgia Tech	7	1	0
-				vs. Florida State	0	0	0
				vs. Duke	0	0	0
				FGCU	0	0	0

Quinnipiac

Mortensen Season / Career Highs Points

Season: 12, at FIU, 12/16/16 Career: 12, at FIU, 12/16/16 10, vs. Virginia Tech, 1/11/17

Rebounds

Season: 7, vs. Coppin State, 12/19/16 Career: 7, vs. Coppin State, 12/19/16 4*, at Virginia Tech, 2/23/17

Season: 3*, vs. Florida State, 12/29/16 Career: 3*, vs. Florida State, 12/29/16 3, vs. Florida State, 12/29/16

Season: 1*, at Louisville, 1/15/17 Career: 1*, at Louisville, 1/15/17 ACC: 1*, at Louisville, 1/15/17

Blocked Shots

Season: 1*, at Virginia Tech, 2/23/17 Career: 1*, at Virginia Tech, 2/23/17 ACC: 1*, at Virginia Tech, 2/23/17

Field Goals Made

Season: 4*, vs. Virginia Tech, 1/11/17 Career: 4*, vs. Virginia Tech, 1/11/17 ACC: 4, vs. Virginia Tech, 1/11/17

Field Goal Attempts

Season: 7*, vs. Virginia Tech, 1/11/17 Career: 7*, vs. Virginia Tech, 1/11/17 ACC: 7, vs. Virginia Tech, 1/11/17

Free Throws Made

Season: 1*, vs. Boston College, 1/29/17 Career: 1*, vs. Boston College, 1/29/17 1*, vs. Boston College, 1/29/17

Free Throw Attempts

Season: 2*, at Syracuse, 1/22/17 Career: 2*, at Syracuse, 1/22/17 ACC: 2*, at Syracuse, 1/22/17

3-Point Field Goals Made Season: 3, at FIU, 12/16/16 Career: 3, at FIU, 12/16/16 ACC: 2*, at Duke, 2/19/17

3-Point Field Goal Attempts Season: 4*, vs. Virginia Tech, 1/11/17

Career: 4*, vs. Virginia Tech, 1/11/17 4, vs. Virginia Tech, 1/11/17

Season: 20, vs. Grambling State, 11/25/16 Career: 20, vs. Grambling State, 11/25/16 15, vs. Virginia Tech, 1/11/17

* Recorded more than once with most recent listed

26



NEYDJA **P**ETITHOMME

SENIOR | GUARD | 5-8

Boca Raton, Fla. | Auburn | Grandview Prep

- Joined Miami for the 2016 spring semester and, in accordance with NCAA transfer rules, was eligible to begin competing for the Hurricanes following the 2016 fall semester when they played at FIU (12/16/16)

Opposition FIU Vermont at Colorado New Orleans Maine Kennesaw St./Maryland Michigan State St. John's Kentucky Alabama State vs. Sacramento State vs. Western Michigan Bethune-Cookman Duke at Notre Dame Wake Forest at Florida State at Clemson Syracuse at Boston College Louisville at North Carolina NC State Florida State Pittsburgh at Virginia at Georgia Tech

As a senior year, helped team to the class 2A state title, the first in school history ... Named MVP of the state final ... Tabbed as an FABC First Team All-State selection as a senior ... Chosen as the Palm Beach Post Small Schools Player

of the Year as a junior ... Selected as the Sun Sentinel 5A-2A Player of the Year as a sophomore after leading the team

2016-17			
Opposition	Р	R	_
at Kentucky	-	-	
vs. Albany	-	-	
Charlotte	-	-	
at St. John's	-	-	
Grambling State	-	-	
Texas Tech	-	-	
at Ohio State	-	-	
Old Dominion	-	-	
Loyola Chicago	-	-	
at FIU	0	0	(
Coppin State	0	0	- 2
Maine	0	0	(
Florida State	-	-	
at Pittsburgh	1	1	(
at NC State	-	-	
Notre Dame	-	-	
Virginia Tech	-	-	
at Louisville	-	-	
at Syracuse	1	0	
North Carolina	0	1	(
Boston College	-	-	
at Wake Forest	-	-	
at Florida State	-	-	
Virginia	-	-	
Clemson	0	0	(
at Duke	-	-	
at Virginia Tech	-	-	
Georgia Tech	-	-	
vs. Georgia Tech	-	-	
vs. Florida State	-	-	
vs. Duke	-	-	
FGCU	-	-	

2014-15 (at Auburn) Oppositio at Virginia at Winthro Southeastern Louisiana Samford at SMU at FIU vs. Hampton at South Carolina at Kentucky at Alabama Mississippi State at Arkansas at Texas A&M at Missouri Arkansas Ole Miss at Georgia at Vanderbilt Alabama vs. Florida vs. Texas A&M

Petithomme Season / Career Highs

(Career includes one year at Auburn)

Season: 1*, at Syracuse, 1/22/17 Career: 12. vs. Alabama, 3/1/15

5, at Pittsburgh, 1/2/17 * Recorded more than once with most recent listed = SEC Tournament game

to the first of three consecutive 2A state semifinal trips ... Four-time Sun Sentinel All-County selection, including as an eighth grader ... Participated in the 2011 USA U16 National Team Trials in Colorado Springs, Colo. ... Member of the Spanish National Honor Society, chess club and debate club.

Personal: Full name is Neydja D'Jenay Petithomme ... Name is pronounced NEE-Zhuh PET-Ee-Home ... Parents are Dr. Yveny Petithomme II and Junette Petithomme ... Father is a doctor and mother is a nurse ... Has a younger brother, Yveny III ... Majoring in broadcast journalism ... Career goal is to be a television anchor or broadcaster ... Enjoys playing the piano and volunteering at her church ... Favorite athlete is Chris Paul because of his finesse, smooth style of play ... Best sports memory is winning the state championship as a high school senior ... Chose Miami because of its great academics, quality of its conference and the coaching staff.

C	AREE	R ST	ATIS	STICS		Tota	ıl		3-Pc	oint		Free	Throw	S		Rebo	ounds								Sco	ring
Y	ear	GP	GS	Min	Avg	FG	FGA	Pct	FG	FGA	Pct	FT	FTA	Pct	Off	Def	Tot	Avg	PF	FO	Ast	TO	Blk	Stl	Pts	Avg
	014-15*	31	16	683	22.0	67	206	.325	19	66	.288	18	39	.462	13	53	66	2.1	40	0	98	87	3	38	171	5.5
2	015-16	DNI	Р																							
2	016-17	7	0	13	1.9	0	2	.000	0	0	.000	2	4	.500	0	2	2	0.3	1	0	3	1	0	1	2	0.3
2	017-18	1	0	6	6.0	1	2	.500	0	0	.000	0	0	.000	0	1	1	1.0	1	0	0	1	0	1	2	2.0
T	OTAL	39	16	702	18.0	68	210	.324	19	66	.288	20	43	.465	13	56	69	1.8	42	0	101	89	3	40	175	4.5
*	- at Aul	burn l	Jnive	ersity																						

when they played at 110 (12/10/10)	Maine	-	Grambling State		at winthrop	0 2 4	Caleer. 12, vs. Alabama, 3/1/13
- Hails from Palm Beach County and is one of	Kennesaw St./Maryland Michigan State	-	Texas Tech		Marquette Southeastern Louisiana	8 1 3	ACC: 1*, at Syracuse, 1/22/17
four South Florida natives on Miami's roster	St. John's		at Ohio State Old Dominion		Samford Samford	9 1 1	Rebounds
	Kentucky	-	Loyola Chicago		Savannah State	4 1 1	Season: 1*, at Wake Forest, 2/2/17
- Speedy guard who plays the game at a great	Alabama State	-	at FIU	0 0 0	at St. John's	0 0 0	Career: 9. at Missouri, 2/8/15
pace	vs. Sacramento State	-	Coppin State Maine	0 0 2	at SMU	0 0 4	ACC: 1*, at Wake Forest, 2/2/17
- Defends with toughness and effort	vs. Western Michigan Bethune-Cookman		Florida State	0 0 0	at FIU vs. Hampton	10 4 8 0 1 1	Assists
Deterior with toughness and entire	Duke	-	at Pittsburgh	1 1 0	at South Carolina	10 4 3	Season: 2, vs. Coppin State, 12/19/16
	at Notre Dame	-	at NC State		Florida	7 1 3	Career: 8, at FIU, 12/29/14
As a Junior (2016-17): Sat out the first nine	Wake Forest at Florida State	-	Notre Dame		at Kentucky	4 3 5	ACC: 1, at Syracuse, 1/22/17
games of the season during the fall semester	at Florida State at Clemson		Virginia Tech at Louisville		Georgia Tennessee	9 2 4 0 1 3	Steals
	Syracuse	-	at Syracuse	1 0 1	at Alabama	5 3 3	
in accordance with NCAA transfer rules	at Boston College	-	North Carolina	0 1 0	Mississippi State	11 0 3	Season: 1, at Pittsburgh, 1/2/17
Played in seven games, finishing the year with	Louisville at Virginia Tech	-	Boston College		at Arkansas	1 0 3	Career: 4, vs. Grambling State, 11/17/14
two points, two rebounds and three assists	at Virginia iech at North Carolina		at Wake Forest at Florida State		at Texas A&M	6 1 2 0 2 0	ACC: 1, at Pittsburgh, 1/2/17
	NC State	-	Virginia		at Missouri	8 9 5	Blocked Shots
Committed just one turnover Made her Miami	Florida State	-	Clemson	0 0 0	Arkansas	7 2 1	Season: N/A
debut at FIU (12/16) Tallied a pair of assists	Pittsburgh	-	at Duke		Ole Miss	2 4 2	Career: 1*, at Missouri, 2/8/15
in the first home outing of her career against	at Virginia at Georgia Tech		at Virginia Tech Georgia Tech		at Georgia at Vanderbilt	4 5 6 9 3 3	ACC: N/A
	Virginia Tech	-	vs. Georgia Tech		Alabama	12 3 5	Field Goals Made
Coppin State (12/19) Notched her first point			vs. Florida State		vs. Florida	8 1 4	Season: N/A
and rebound as a Hurricane in a season-high			vs. Duke FGCU		vs. Texas A&M	4 1 2	Career: 5, vs. Mississippi State, 1/26/15
five minutes at Pittsburgh (1/2) in the first ACC	playing time of I	her	Quinnipiac				ACC: N/A
career Registered one point at RV/No. 24 Syrac			danniplac				Field Goal Attempts
career Registered one point at RV/NO. 24 Syrat	.use (1/22).						Season: 1*, vs. Clemson, 2/12/17
							Career: 13, vs. Mississippi State, 1/26/15
As a Sophomore (2015-16): Transferred from A	uburn University	after	the fall se	mester	Sat out seaso	n due to	ACC: 1*, vs. Clemson, 2/12/17
NCAA transfer rules.							Free Throws Made
NCAA transfer rules.							
							Season: 1*, at Syracuse, 1/22/17
As a Freshman at Auburn (2014-15): Played in a	ll 31 games, startin	ng the	e final 16 S	Scored in c	double digits f	ive times	Career: 4=, vs. Florida, 3/4/15
Led the Tigers in assists per game (3.2) and fir							ACC: 1*, at Syracuse, 1/22/17
							Free Throw Attempts
per game (5.5) Made her college debut agains							Season: 2*, at Syracuse, 1/22/17
21 minutes Recorded 11 points and connected	on a season-high	three	e 3-pointers	s against S	Southeastern l	_ouisiana	Career: 7, vs. Alabama, 3/1/15
(12/4) Scored 10 points and tallied a season-b	est eight assists a	t FIL	l (12/29)	Posted 10	points her fir	st-career	ACC: 2*, at Syracuse, 1/22/17
							3-Point Field Goals Made
conference game at top-ranked South Carolina (1							Season: N/A
Kentucky (1/8) Scored 11 points against No. 18/	20 Mississippi Sta	ite (1,	/26) Post	ed eight p	oints and pull	ed down	Career: 3, vs. SE Lousiana, 12/4/14
a season-high nine rebounds at Missouri (2/8)	Tallied nine point	s in a	a season-hi	ah-tvina 3	30 minutes of	action at	ACC: N/A
Vanderbilt (2/26) Notched a season-high 12 po				g c,g c			3-Point Field Goal Attempts
variationit (2/20) Notched a season high iz po	illis at Alabama (ا (ر					Season: N/A
							Career: 5*, vs. Arkansas, 2/15/15
High School: Graduated from Grandview Prepa	ratory School	Plave	ed varsitv k	oasketball	at American	Heritage	ACC: N/A
(Delray Beach) School in eighth and ninth grade							Minutes
							Season: 5, at Pittsburgh, 1/2/17
ESPN HoopGurlz McDonald's All-American Ga							Career: 30*, at Vanderbilt, 2/26/15
and steals Scored over 1,800 points in her car	eer Four-time t	team	captain an	ıd four-tim	ne district cha	mpion	ACC: 5. at Pittsburgh, 1/2/17



KHAILA PRATHER

Junior | Forward | 6-1



Upper Marlboro, Md. | Riverdale Baptist

- Member of Miami's Student-Athlete Advisory Committee (SAAC) Executive Board

Missed the 2017 ACC and NCAA Tournament Tournament due to a left leg

- Katie Meier's first recruit at Miami from Maryland - Possesses the length and

energy typically seen on successful Miami teams

- A tremendous leader who is incredibly intelligent, plays with high mental energy, can defend anywhere on the floor and is relentless on the glass

As a Junior (2016-17): Allstate WBCA Good Works Team Nominee

Played in 27 games ... Missed the final five games of the season with a left leg injury Averaged 1.2 points and

among Hurricanes in offensive rebounding (1.5) ... Coled the team in rebounding one time ... Registered a coseason-high five points to go along with four rebounds

(2/21) ... Also received the starting nod against No. 10/10 Louisville (2/25).

2.5 rebounds ... Ranked third

2017-18 **Opposition** at Colorado New Orleans Kennesaw St./Maryland Michigan State St. John's Kentucky vs. Western Michigan Duke at Notre Dame Wake Forest at Florida State at Clemson Syracuse at Boston College at Virginia Tech at North Carolina NC State Florida State Pittsburgh at Virginia at Georgia Tech Virginia Tech

2016-17			
Opposition	Р	R	_,
at Kentucky	0	0	-
vs. Albany	2	1	-
Charlotte	5	4	-
at St. John's	1	4	-
Grambling State	5	5	-
Texas Tech	0	0	-
at Ohio State	0	0	-
Old Dominion	0	0	-
Loyola Chicago	2	5	-
at FIU	0	2	-
Coppin State	0	5	-
Maine	0	0	-
Florida State	-	-	
at Pittsburgh	0	2	-
at NC State	0	0	-
Notre Dame	2	2	-
Virginia Tech	2	4	
at Louisville	0	6	-
at Syracuse	0	1	-
North Carolina	0	4	-
Boston College	2	2	-
at Wake Forest	2	5	-
at Florida State	4	2	-
Virginia	0	2	-
Clemson	2	1	-
at Duke	4	4	-
at Virginia Tech	0	5	-
Georgia Tech	0	1	-
vs. Georgia Tech	-	-	
vs. Florida State	-	-	
vs. Duke	-	-	
FGCU	-	-	
Quinnipiac	-	-	

against Charlotte (11/16) ... Posted a season-high-tying five points versus Grambling State (11/25), also pulling down five rebounds ... Notched two points and five rebounds against Loyola Chicago (12/6) ... Blocked a season-best two shots, good for a game high, and had two rebounds at

FIU (12/16) ... Posted two points and four rebounds against No. 15/16 Virginia Tech (1/11) ... Tallied a season-high six rebounds, tied for the most on

the team, at No. 9/8 Louisville (1/15) ... Registered two points and five boards at Wake Forest (2/2) ... Finished with four points, two rebounds and

a season-high two steals, tied for the game lead, at fifth-ranked Florida State (2/6) ... Recorded four points and four rebounds in a season-high 17

As a Sophomore (2015-16): Played in all 33 games and earned a pair of starts ... Averaged 1.9 points and 2.7 rebounds ... Finished fifth on the

team in both blocked shots (nine) and offensive rebounds (38) ... Scored four points and grabbed six rebounds in 20 minutes against Bethune-

Cookman (11/15) ... Tallied six points and made both of her free throw attempts versus Milwaukee (11/27) ... Led all players with eight rebounds

in Miami's win over UMass Lowell (12/6) ... Recorded six boards and attempted a career-high six free throws against FIU (12/22) ... Pulled down

seven rebounds in a co-season-high 21 minutes in the Hurricanes' victory at North Carolina (1/17) ... Blocked two shots at Boston College (2/4) ...

Logged six points on 3-of-4 shooting to go along with a team-best six rebounds, a game- and career-high three blocked shots and a co-gamehigh, career-high-tying three steals at third-ranked Notre Dame (3/5) ... Made the first start of her career in an overtime win versus Virginia Tech

As a Freshman (2014-15): Played in all 33 games and ranked third on the team with 15 blocked shots ... Grabbed 105 rebounds on the season

minutes at No. 13/14 Duke (2/19) ... Suffered a season-ending injury in Miami's regular season finale versus Georgia Tech (2/26).

2015-16				2014-15			
Opposition 2013-10	Р	R	Α	Opposition	Р	R	,
Wright State	4	1	0	Oakland	4	1	-
Bethune-Cookman	4	6	0	at Middle Tennessee	0	3	-
at Old Dominion	2	5	0	North Florida	3	6	-
at Loyola Chicago	0	3	0	Arizona State	0	0	-
at Charlotte	0	3	0	Illinois State	2	5	-
Milwaukee	6	2	1	Tulsa	2	4	
La Salle	1	3	0	Wisconsin	0	2	-
Illinois	0	2	0	Jacksonville	2	5	-
Coppin State	5	2	0	Coppin State	5	4	
UMass Lowell	3	8	0	vs. UCLA	0	0	-
vs. Baylor	4	2	0	at Tulane	0	0	-
vs. Indiana	0	2	0	Florida A&M	6	5	
FIU	3	6	1	LSU	6	6	-
NC State	3	5	0	Boston College	4	2	-
at Virginia	4	4	0	Notre Dame	2	3	-
Pittsburgh	1	2	0	at Virginia Tech	4	6	
at Clemson	0	1	0	Clemson	2	5	1
Wake Forest	4	2	0	at Duke	2	3	1
at North Carolina	2	7	1	Virginia	2	6	
Florida State	0	0	1	at Louisville	2	3	
at Virginia Tech	4	2	0	at Pittsburgh	0	6	- 1
Syracuse	0	1	0	Virginia Tech	0	2	
at Boston College	2	2	0	at Florida State	2	10	
Duke	0	2	0	at Syracuse	1	3	
at Georgia Tech at Notre Dame	6	6	0	Georgia Tech at NC State	0	1	
	2	1	0	North Carolina	1	2	
Virginia Tech Louisville	0	5	0	at Wake Forest	0	2	
at Florida State	0	0	0	at wake Forest Florida State	2	2	
vs. Pittsburgh	0	1	0	vs. Virginia	0	0	
vs. Pittsburgn vs. Florida State	0	1	0	vs. Virginia vs. Notre Dame	2	3	
vs. Florida State vs. Notre Dame	0	1	0	vs. Washington	1	1	ı
vs. Notre Dame vs. South Dakota State	0	0	0	at lowa	2	3	ı
vs. south pakota state	U	U	U	dt IUWd	2	3	

Tulsa	2	4	1
Wisconsin	0	2	0
Jacksonville	2	5	0
Coppin State	5	4	1
vs. UCLA	0	0	0
at Tulane	0	0	0
Florida A&M	6	5	1
LSU	6	6	0
Boston College	4	2	0
Notre Dame	2	3	0
at Virginia Tech	4	6	1
Clemson	2	5	0
at Duke	2	3	0
Virginia	2	6	1
at Louisville	2	3	0
at Pittsburgh	0	6	0
Virginia Tech	0	2	2
at Florida State	2	10	0
at Syracuse	2	3	0
Georgia Tech	1	1	0
at NC State	0	1	0
North Carolina	1	2	0
at Wake Forest	0	2	0
Florida State	2	2	0
vs. Virginia	0	0	0
vs. Notre Dame	2	3	0
vs. Washington	1	1	0
at Iowa	2	3	0

Prather Season / Career Highs

Season: 5*, vs. Grambling State, 11/25/16 Career: 6*, at Notre Dame, 2/14/16 6, at Notre Dame, 2/14/16

Rebounds

Season: 6, at Louisville, 1/15/17 Career: 10, at Florida State, 2/8/15 10, at Florida State, 2/8/15

Season: 1, vs. Virginia Tech, 1/11/17 Career: 2, vs. Virginia Tech, 2/5/15 2, vs. Virginia Tech, 2/5/15

Steals

Season: 2, at Florida State, 2/6/17 Career: 3, at Notre Dame, 2/14/16 ACC: 3, at Notre Dame 2/14/16 at Notre Dame, 2/14/16

Blocked Shots

Season: 2, at FIU, 12/16/16 Career: 3, at Notre Dame, 2/14/16 ACC: 3, at Notre Dame, 2/14/16

Field Goals Made

Season: 2*, at Duke, 2/19/17 Career: 3*, at Notre Dame, 2/14/16 ACC: 3, at Notre Dame, 2/14/16

Field Goal Attempts

Season: 6, vs. Charlotte, 11/16/16 Career: 7, at Old Dominion, 11/17/15 ACC: 5, at North Carolina, 1/17/16

Free Throws Made

Season: 3, vs. Grambling State, 11/25/16 Career: 3*, vs. Grambling State, 11/25/16 ACC: 3, vs. NC State, 12/30/15

Free Throw Attempts

Season: 6, vs. Loyola Chicago, 12/6/16 Career: 6, vs. Loyola Chicago, 12/6/16 4*, at Virginia Tech, 2/23/17

3-Point Field Goals Made

Season: N/A Career: N/A

3-Point Field Goal Attempts

Season: N/A Career: N/A N/A

Minutes

Season: 17, at Duke, 2/19/17 Career: 27, at Florida State, 2/8/15 27, at Florida State, 2/8/15

* Recorded more than once with most recent listed

... Made her Miami debut against Oakland (11/14), scoring four points in the game ... Had a then-career-best six rebounds in 13 minutes in the win over North Florida (11/21) to tie for the game high ... Grabbed five rebounds against Illinois State (11/28) ... Her five rebounds in 11 minutes against Jacksonville (12/6) tied for the game high ... Set career highs with six points and three made field goals against Florida A&M (12/28), also grabbing five rebounds in the game ... Matched career highs with six points, a team-high six rebounds, three made field goals and two steals in the Miami Holiday Tournament championship game against LSU (12/29) ... Blocked multiple shots for the first time in her career in the win over Boston College (1/4) ... Matched a then-career high with six rebounds in 20 minutes of action at Virginia Tech (1/11) ... Set a then-career high with 23 minutes played against Virginia (1/21) and also equaled her then-career best with six rebounds ... Blocked two shots at fourth-ranked Louisville (1/25), tying her season best ... Recorded multiple assists for the first time in her career against Virginia Tech (2/5) and also equaled her

season high with two blocks ... Grabbed a team-leading, career-high 10 rebounds at No. 9/8 Florida State (2/8) and also played a career-high 27 minutes in the game.

High School: Graduated from Riverdale Baptist School ... Averaged 12 points, 12 rebounds and 2.5 blocks as a senior, and her team was ranked No. 10 by ESPN ... Won the Dick's Sporting Goods High School National Tournament at Madison Square Garden as a senior and the National Association of Christian Athletes championship ... McDonald's All-American Game nominee and MVP of the 2014 Roundball Classic ... Selected to the All-Gazette Second Team as a senior ... As a junior at North Point High School, helped the team to a 4A state title and the first undefeated season in school history at 27-0, finishing No. 25 in the ESPN rankings ... Started every game of her high school basketball career ... Received two varsity letters in cross country and two in track and field ... Won the Minds in Motion Scholar Award and the Scholar Athlete Award at North Point ... Riverdale Baptist Distinguished Honor Roll as a senior, North Point Highest Honors and Honor Roll the prior three years ... Member of the National Honor Society ... Three-year WNBA veteran Tianna Hawkins also attended Riverdale Baptist.

Personal: Full name is Khaila Alese Prather ... Name is pronounced KAY-Luh PRAY-Thur ... Nicknames are "KP" and "KK" ... Born June 21, 1996 ... Parents are Craig and Susan Prather ... Has an older brother, Craig, Jr. ... Father is a captain in the U.S. Navy and played basketball at the U.S. Naval Academy, where he was a teammate of eventual NBA Hall of Famer David Robinson on the 1986-87 team that went 30-5 ... Career goal is to be a pediatrician ... Enjoys writing poetry and reading ... Athletic role models are Elena Delle Donne of the Washington Mystics and Candace Parker of the Los Angeles Sparks.

CAREE	R ST	ATIS	STICS		Tota	ıl		3-P	oint		Free	e Throw	ıs		Rebo	ounds								Scor	ing
Year	GP	GS	Min	Avg	FG	FGA	Pct	FG	FGA	Pct	FT	FTA	Pct	Off	Def	Tot	Avg	PF	FO	Ast	TO	Blk	Stl	Pts	Avg
2014-15	33	0	393	11.9	22	69	.319	0	0	.000	17	36	.472	41	64	105	3.2	61	0	7	30	15	11	61	1.8
2015-16	33	2	351	10.6	24	67	.358	0	0	.000	14	35	.400	38	50	88	2.7	48	0	5	40	9	16	62	1.9
2016-17	27	0	220	8.1	12	43	.279	0	0	.000	9	26	.346	41	26	67	2.5	36	1	1	19	6	11	33	1.2
2017-18	0	0	0	0.0	0	0	.000	0	0	.000	0	0	.000	0	0	0	0.0	0	0	0	0	0	0	0	0.0
TOTAL	93	2	964	10.4	58	179	.324	0	0	.000	40	97	.412	120	140	260	2.8	145	1	13	89	30	38	156	1.7





REBECCA RIPLEY

#23

Freshman | Guard/Forward | 6-0

Stratham, N.H. | New Hampton School

- Missed Miami's season-opening game due to injury
- The first player from New England whom Meier has signed in her tenure at Miami
- Only member of Miami's five-player freshman class who is not a pure guard and is over 5-foot-9
- Can stretch the floor with her shooting range and brings physicality to the guard/forward spot
- Relentless competitor on the glass who rebounds well

High School: Graduated from New Hampton School ... Ranked by ProspectsNation.com as a four-star recruit and the No. 125 player in the nation, including No. 21 among wings ... Four-year high school starter competed in the 2017 Rose Classic and was a McDonald's All-American Game nominee ... Averaged 20.0 points, 10.0 rebounds and 2.0 assists per game as a senior ... Garnered MVP honors and All-NEPSAC distinction for the second year in a row ... Aided her team to a 20-7 record and a berth in the NEPSAC AA championship game ... Named the New Hampshire Gatorade Player of the Year as a junior ... Posted 15.2 points, 10.5 points, 1.9 assists and 1.3 blocks per game ... Helped her team to a 21-7 mark and a NEPSAC AA semifinals appearance ... Averaged 15.0 points and 9.0 rebounds per game as a sophomore ... Logged 13.0 points and 8.0 rebounds an outing during her freshman season ... Member of the high honor roll her final three years of high school ... For her AAU basketball, played with the New York Gauchos on the Nike EYBL circuit ... Current NBA players Tyler Lydon and Noah Vonleh also attended New Hampton, as did former NBA players Rashad McCants and Darius Songaila, two-time MLB All-Star Roberto Hernandez, former U.S. Supreme Court justice Nathan Clifford and three ex-governors.

2017-18	_		
<u>Opposition</u>	Р	R	<u>A</u>
FIU	-	-	-
Vermont	-	-	-
at Colorado	-	-	-
New Orleans	-	-	-
Maine	-	-	-
Kennesaw St./Maryland	-	-	-
Michigan State	-	-	-
St. John's	-	-	-
Kentucky	-	-	-
Alabama State	-	-	-
vs. Sacramento State	-	-	-
vs. Western Michigan	-	-	-
Bethune-Cookman	-	-	-
Duke	-	-	-
at Notre Dame	-	-	-
Wake Forest	-	-	-
at Florida State	-	-	-
at Clemson	-	-	-
Syracuse	-	-	-
at Boston College	-	-	-
Louisville	-	-	-
at Virginia Tech	-	-	-
at North Carolina	-	-	-
NC State	-	-	-
Florida State	-	-	-
Pittsburgh	-	-	-
at Virginia	-	-	-
at Georgia Tech	-	-	-
Virginia Tech	-	-	-
_			

Personal: Full name is Rebecca Rae Ripley ... Goes by Becca ... Born Nov. 11, 1998 ... Parents are Jen and Bill Ripley ... Mother, a teacher, played Division III basketball at UMass Dartmouth ... Has an older brother, Neil ... Intends to major in marketing ... Career goal is to own a business or work at a large corporation ... Enjoys surfing, swimming and doing community service ... Favorite athlete is LeBron James because of his relentlessness, effort and ability ... Best sports memory is defeating the top team her league, Worcester Academy, to reach the championship game as a senior ... Chose Miami because of its location, the quality of the ACC and the coaching staff, with whom she formed a great bond ... Committed to Miami over Ohio State, St. John's and Syracuse.

				STICS		Tota			3-Pc				Throw				ounds								Scor	
														Pct												
201	7-18	0	0	0.0	0	0	0	.000	0	0	.000	0	0	.000	0	0	0	0.0	0	0	0	0	0	0	0	0.0
TOT	TAL	0	0	0.0	0	0	0	.000	0	0	.000	0	0	.000	0	0	0	0.0	0	0	0	0	0	0	0	0.0



Official Basketball Box Score -- Game Totals -- Final Statistics FIU vs Miami 11/10/17 6:00 p.m. at Watsco Center | Coral Gables, Fla.

FIU 69 • 0-1

			Total	3-Ptr		Rel	ooun	ds							
##	Player		FG-FGA	FG-FGA	FT-FTA	Off	Def	Tot	PF	TP	Α	TO	Blk	Stl	Min
01	Kiandre'a Pound	f	3-7	2-2	5-6	0	11	11	3	13	0	0	0	2	40
23	Callie Cavanaugh	f	1-3	0-0	0-0	0	0	0	4	2	0	0	0	0	14
03	Lauryn Snipes	g	2-10	1-4	5-6	0	3	3	3	10	1	2	1	3	30
15	Kristian Hudson	g	6-16	3-4	6-7	0	5	5	2	21	1	6	0	1	39
21	Alexis Gordon	g	0-1	0-0	0-0	0	0	0	0	0	1	2	0	0	7
00	Elizabeth Toye		0-0	0-0	0-0	0	0	0	0	0	0	0	0	0	1
05	Kayla Rogers		2-3	0-0	1-2	1	2	3	5	5	5	5	0	1	29
10	Tamiracle Taylor		3-3	0-0	0-1	0	0	0	1	6	0	2	0	0	15
34	Shante Walker		5-9	1-2	1-4	1	2	3	4	12	1	5	0	1	25
	Team					2	4	6				1			
	Totals		22-52	7-12	18-26	4	27	31	22	69	9	23	1	8	200
1s	t - FG %: 5-11 45.5% 3FG %: 2-2 100.0% FT %: 7-11 63.6%	2nd: 6-15 1-4 4-4	40.0% 25.0% 100.0%	3rd: 8-14 3-4 6-7	57.1% 75.0% 85.7%	4th:	3-1. 1-2 1-4	: 50	5.0% 0.0% 5.0%	Game	: 22- 7-: 18-	12	42.3% 58.3% 69.2%	R	Deadball ebounds

Miami 77 ● 1-0

			Total	3-Ptr		Rel	ooun	ıds							
##	Player		FG-FGA	FG-FGA	FT-FTA	Off	Def	Tot	PF	TP	Α	TO	Blk	Stl	Min
00	Keyanna Harris	f	2-7	0-2	3-4	0	6	6	3	7	1	3	1	2	21
12	Sarah Mortensen	f	1-4	0-3	0-0	2	1	3	2	2	1	1	0	0	20
30	Erykah Davenport	С	3-7	0-0	5-8	6	3	9	4	11	0	2	0	1	19
03	Endia Banks	g	7-13	0-1	1-3	3	5	8	2	15	4	2	0	1	34
05	Mykea Gray	g	8-16	3-8	8-11	0	3	3	3	27	5	5	0	3	35
04	Shaneese Bailey		1-4	0-0	0-1	2	4	6	2	2	0	2	0	2	23
13	Taylor Mason		0-4	0-1	0-0	0	1	1	3	0	1	1	0	0	13
15	Neydja Petithomme		1-2	0-0	0-0	0	1	1	1	2	0	1	0	1	6
21	Emese Hof		4-6	0-0	0-1	2	3	5	2	8	1	1	1	0	16
51	Serena-Lynn Geldof		1-3	0-0	1-2	0	2	2	2	3	0	1	2	0	13
	Team					2	2	4				1			
	Totals		28-66	3-15	18-30	17	31	48	24	77	13	20	4	10	200

Deadball 1st - FG %: 7-17 41.2% 2nd: 7-15 46.7% 3rd: 8-20 40.0% 4th: 6-14 42.9% Game: 28-66 42.4% 3FG %: 1-4 0.0% 20.0% 25.0% 1-3 33.3% 1-5 0-3 3-15 20.0% Rebounds FT %: 4-6 0.0% 60.0% 66.7% 4-5 80.0% 0-1 10-18 55.6% 18-30 6

Officials: Mark Hardcastle, Maggie Tieman, Talisa Green

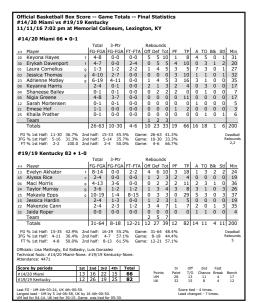
Technical fouls: FIU-None. Miami-None.

Attendance: 1073

Score by periods	1st	2nd	3rd	4th	Total
FIU	19	17	25	8	69
Miami	19	19	17	22	77

Off In 2nd Fast Paint T/O **Points** Chance Break Bench **FIUW** 20 24 1 2 23 19 UM 40 18 6 15

Last FG - FIUW 4th-04:27, UM 4th-02:30. Largest lead - FIUW by 7 3rd-07:11, UM by 8 4th-00:32. FIUW led for 17:56. UM led for 13:44. Game was tied for 08:09. Score tied - 15 times. Lead changed - 14 times.



#14/20 Miami 77 • 1-1														
#14/20 Miami // • 1-1		Total	3-Ptr		Reh	noun	ds							
ee Player			FG-FGA	ET-ETA				PF	TP	Α	TO	RIV	Stil	Mir
20 Keyona Hayes	ſ	3-4	0-0	0-0	1	6	7	0	6	1	2	2	0	20
Erykah Davenport		3-4	0-0	4-5	2	2	4	3	10	1	2	1	3	16
1 Laura Cornelius	9	5-7	2-4	0-0	2	2	4	1	12	2	4	0	3	27
3 lessica Thomas	q	4-11	3-7	0-0	0	0	0	1	11	5	3	0	2	26
23 Adrienne Motley	9	3-9	3-7	0-0	1	3	4	1	9	7	5	0	î	20
o Keyanna Harris	-	5-10	1-4	0-1	3	1	4	1	11	0	1	0	2	17
34 Shaneese Bailey		0-2	0-1	3-4	1	1	2	4	3	0	3	0	2	12
s Nigia Greene		3-4	3-4	0-0	1	0	1	1	9	3	3	0	0	18
2 Sarah Mortensen		0-5	0-3	0-0	3	1	4	1	ō	0	2	0	0	9
21 Emese Hof		2-4	0-0	0-2	3	2	5	2	4	1	3	0	1	9
22 Zada Williams		0-1	0-0	0-0	2	1	3	0	0	0	0	0	1	5
25 Khaila Prather		1-1	0-0	0-0	1	0	1	2	2	0	1	0	0	9
si Serena-Lynn Geldof		0-2	0-0	0-0	1	2	3	0	0	0	0	1	0	7
Team					1	3	4				1			
Totals		29-64	12-30	7-12	22	24	46	17	77	20	30	4	15	200
FT % 1st Half: 4-5 80.0%	2nd	Total	-14 42.9 I-7 42.9	9% Gan 9% Gan	ne: 2 ne: 1 ne: 1	9-64 2-30 7-12	45 40 58 ds	.3% .0% .3%			30			
3FG % 1st Half: 6-16 37.5% FT % 1st Half: 4-5 80.0% Albany 53 • 0-2	2nd 2nd	half: 6 half: 3 Total FG-FGA	14 42.9 -7 42.9 3-Ptr FG-FGA	9% Gan 9% Gan	ne: 2 ne: 1 ne: 1	9-64 2-30 7-12 ooun Def	45 40 58 ds	.0% .3%	тр	A	то		R Sti	4,1 Min
3FG % 1st Half: 6-16 37.5% FT % 1st Half: 4-5 80.0% Albany 53 • 0-2 Player 10 Bailey Hixson	2nd 2nd	half: 6 half: 3 Total FG-FGA 2-6	3-Ptr FG-FGA	9% Gan 9% Gan FT-FTA 0-0	ne: 2 ne: 1 ne: 1	9-64 2-30 7-12 ooun Def	45 40 58 ds Tot	.0% .3% PF 0	TP 5	A 0	TO 3	0	Stl 0	ebour 4,1 Min 21
3FG % 1st Half: 6-16 37.5% FT % 1st Half: 4-5 80.0% Albany 53 • 0-2 Player 10 Bailey Hixson 15 Jessica Fequiere	2nd 2nd	Total FG-FGA 2-6 2-8	3-Ptr FG-FGA 1-4	FT-FTA 0-0 0-0	Reb Off	9-64 2-30 7-12 ooun Def 0	45 40 58 ds Tot 0	.0% .3% PF 0 2	TP 5	A 0 1	TO 3 1	0	Sti 0	Mir 21
3RG % 1st Half: 6-16 37.5% FT % 1st Half: 4-5 80.0% Albany 53 • 0-2 ** Player 10 Bailey Hixson 15 Jessica Fequiere 22 Heather Forster	2nd 2nd	Total FG-FGA 2-6 2-8 1-2	3-Ptr FG-FGA 1-4 1-4 0-0	FT-FTA 0-0 0-0 1-2	Reti Off 0	9-64 2-30 7-12 boun Def 0 1	45 40 58 ds Tot 0 3	.0% .3% PF 0 2 4	TP 5 5 3	A 0 1	TO 3 1 1 1	0	Sti 0 0 2	Mir 21 32
3RG % 1st Half: 6-16 37.5% FT % 1st Half: 4-5 80.0% Albany 53 ◆ 0-2 Player 10 Bailey Hixson 11 Jessica Fequiere 12 Heather Forster 20 Mackenzie Trycic	2nd 2nd f f f	Total FG-FGA 2-6 2-8 1-2 1-5	3-Ptr FG-FGA 1-4 1-4 0-0 1-4	FT-FTA 0-0 0-0 1-2 0-0	Ret: 0 0 2 0 2	9-64 2-30 7-12 ooun Def 0 1 0	45 40 58 ds Tot 0 3 0 4	.0% .3% PF 0 2 4	TP 5 5 3 3 3	A 0 1 0 5	TO 3 1 1 4	0 0 0	Stl 0 0 2 0	Mir 21 32 13 27
3RG % 1st Half: 6-16 37.5% FT % 1st Half: 4-5 80.0% Albany 53 ◆ 0-2	2nd 2nd	Total FG-FGA 2-6 2-8 1-2 1-5 10-17	3-Ptr FG-FGA 1-4 1-4 0-0 1-4 0-1	FT-FTA 0-0 0-0 1-2 0-0 3-3	Ret Off 0 2 0 2 3	9-64 2-30 7-12 ooun Def 0 1 0 2	45 40 58 ds Tot 0 3 0 4 6	.0% .3% PF 0 2 4 1 2	TP 5 5 3 3 23	A 0 1 0 5 2	TO 3 1 1 4 4 4	0 0 0 0	Sti 0 0 2 0 3	Mir 21 32 13 27 35
## 916 % is t Half: 6-16 37.5% ## 97 % is t Half: 4-5 80.0% ## 180.0% ## 1	2nd 2nd f f f	Total FG-FGA 2-6 2-8 1-2 1-5 10-17 1-5	3-Ptr FG-FGA 1-4 1-4 0-0 1-4 0-1 0-1	FT-FTA 0-0 0-0 1-2 0-0 3-3 0-0	Ret: 0 0 2 0 2 3 0	9-64 2-30 7-12 0oun Def 0 1 0 2 3	45 40 58 ds Tot 0 3 0 4 6 2	.0% .3% PF 0 2 4 1 2 0	TP 5 5 3 3 23 23 2	A 0 1 0 5 2	TO 3 1 1 4 4 4	0 0 0 0 0	Stl 0 0 2 0 3 2	Mir 21 32 13 27 35
376 % Lat Half: 6-16 37.5% F1% Lat Half: 4-5 80.0% Albany 53 • 0-2 Player 10 Balley Hixson 15 Jessica Fequiere 12 Heather Forster 10 Mackenzie Trpcic 12 Imani Take 13 Khepera Stokes 13 Bose Alyalogbe	2nd 2nd f f f	Total FG-FGA 2-6 2-8 1-2 1-5 10-17 1-5 2-6	3-Ptr FG-FGA 1-4 0-0 1-4 0-1 0-1 0-0	FT-FTA 0-0 0-0 1-2 0-0 3-3 0-0 0-0	Ret: 0 0 2 0 2 3 0 2	9-64 2-30 7-12 0 0 1 0 2 3 2 4	45 40 58 ds Tot 0 3 0 4 6 2	.0% .3% PF 0 2 4 1 2 0 2	TP 5 5 3 23 23 4	A 0 1 0 5 2 1 0	TO 3 1 1 4 4 4 5	0 0 0 0 0	Sti 0 0 2 0 3 2 1	Mir 21 32 13 27 35 16
## Alfa ## Alf	2nd 2nd f f f	Total FG-FGA 2-6 2-8 1-2 1-5 10-17 1-5 2-6 1-2	3-Ptr FG-FGA 1-4 0-0 1-4 0-1 0-1 0-0 0-0	FT-FTA 0-0 0-0 1-2 0-0 3-3 0-0 0-0 2-4	Reb Off 0 2 0 2 3 0 2	9-64 2-30 7-12 00un Def 0 1 0 2 3 2 4 1	45 40 58 ds Tot 0 3 0 4 6 2 6	.0% .3% PF 0 2 4 1 2 0 2	TP 5 5 3 3 23 2 4 4	A 0 1 0 5 2 1 0 0	TO 3 1 1 4 4 4 5 3	0 0 0 0 0 0 0	Sti 0 0 2 0 3 2 1 0	Mir 21 32 13 27 35 16 23
## 1976 % Ist Half: 6-16 37.5% ## 15 % Ist Half: 4-5 80.0% ## 18 ## 19 #	2nd 2nd f f f	Total FG-FGA 2-6 2-8 1-2 1-5 10-17 1-5 2-6	3-Ptr FG-FGA 1-4 0-0 1-4 0-1 0-1 0-0	FT-FTA 0-0 0-0 1-2 0-0 3-3 0-0 0-0	Reti Off 0 2 0 2 3 0 2 0	9-64 2-30 7-12 00un Def 0 1 0 2 3 2 4 1	45 40 58 ds Tot 0 3 0 4 6 2 6 1 2	.0% .3% PF 0 2 4 1 2 0 2	TP 5 5 3 23 23 4	A 0 1 0 5 2 1 0	TO 3 1 1 4 4 4 5 3 0	0 0 0 0 0	Sti 0 0 2 0 3 2 1	Mir 21 32 13 27 35 16 23
## Alfa ## Alf	2nd 2nd f f f	Total FG-FGA 2-6 2-8 1-2 1-5 10-17 1-5 2-6 1-2	3-Ptr FG-FGA 1-4 1-4 0-0 1-4 0-1 0-1 0-0 0-0	FT-FTA 0-0 0-0 1-2 0-0 3-3 0-0 0-0 2-4 2-2	Reb 0 2 0 2 0 2 0 2 0 1	9-64 2-30 7-12 00un Def 0 1 0 2 3 2 4 1 1 0	45 40 58 ds Tot 0 3 0 4 6 2 6	.0% .3% PF 0 2 4 1 2 0 2 3	TP 5 5 3 23 23 4 4 4	A 0 1 0 5 2 1 0 0 0	TO 3 1 1 4 4 4 5 3 0	0 0 0 0 0 0 0	Sti 0 0 2 0 3 2 1 0	Min 21 32 13 27 35 16 23 18
976 % tat Hair: 6-16 375% **T % tat Hair: 6-16 375% **Albany 53 • 0-2 **IPayer **Description **Descriptio	2nd 2nd f f f g q	Total FG-FGA 2-6 2-8 1-2 1-5 10-17 1-5 2-6 1-2 1-4 21-55	3-Ptr FG-FGA 1-4 0-0 1-4 0-1 0-1 0-0 0-0 3-14	FT-FTA 0-0 0-0 1-2 0-0 3-3 0-0 0-0 2-4 2-2	Reb Off 0 2 0 2 3 0 2 0 1 0	9-64 2-30 7-12 000un Def 0 1 0 2 3 2 4 1 1 0	45 40 58 ds Tot 0 3 0 4 6 2 6 1 2 0	.0% .3% PF 0 2 4 1 2 0 2 3 1	TP 5 5 3 23 23 4 4 4	A 0 1 0 5 2 1 0 0	TO 3 1 1 4 4 4 5 3 0	0 0 0 0 0 0 0 0	Stil 0 0 2 0 3 2 1 0 0 0	Mir 21 32 27 35 16 23 18 15 200
1976 % Lat Hair: 6-16 375% 1976 % Lat Hair: 6-16 375% 1Mbany 53 • 0-2 142 Player 159 Balley Hixson 159 Jessica Fequiere 2 Heather Forster 150 Mackenzie Tripcic 2 Imani Take 150 Jessica Fequiere 150 Mackenzie Tripcic 150 Mackenzie Jessica Fequiere 150 Mackenzie Jessica Fequiere 150 Mackenzie Jessica Fequiere 150 Jessica Feq	2nd 2nd f f f g q	Total FG-FGA 2-6 2-8 1-2 1-5 10-17 1-5 2-6 1-2 1-4	3-Ptr FG-FGA 1-4 0-0 1-4 0-1 0-0 0-0 3-14	FT-FTA 0-0 0-0 1-2 0-0 3-3 0-0 0-0 2-4 2-2	Ret: 2 0 0 2 0 1 0 1 0 0 1 0 0 0 0 0 0 0 0 0	9-64 2-30 7-12 00un Def 0 1 0 2 3 2 4 1 1 0 14	45 40 58 ds Tot 0 3 0 4 6 2 6 1 2 0 24	PF 0 2 4 1 2 0 2 3 1 1 15 .2%	TP 5 5 3 23 23 4 4 4	A 0 1 0 5 2 1 0 0 0	TO 3 1 1 4 4 4 5 3 0	0 0 0 0 0 0 0 0	Stil 0 0 2 0 3 2 1 0 0 0 8	Mir 21 32 27 35 16 23 18 15
JAC % List Hair: 6-16 375% Altbany 53 • 0-2 Altbany 53 • 0-2 Jacob Balley Hixson Jacob Balley	f f g q	Total FG-FGA 2-6 1-2 1-5 10-17 1-5 2-6 1-2 1-4 21-55	3-Ptr FG-FGA 1-4 0-0 1-4 0-1 0-1 0-0 0-0 3-14	FT-FTA 0-0 0-0 1-2 0-0 3-3 0-0 2-4 2-2 8-11	Reb Off 0 2 0 2 3 0 2 0 1 0	9-64 2-30 7-12 000un Def 0 1 0 2 3 2 4 1 1 0 14	45 40 58 Tot 0 3 0 4 6 2 6 1 2 0 24	.0% .3% PF 0 2 4 1 2 0 2 3 1	TP 5 5 3 23 23 4 4 4	A 0 1 0 5 2 1 0 0 0	TO 3 1 1 4 4 4 5 3 0	0 0 0 0 0 0 0 0	Stil 0 0 2 0 3 2 1 0 0 0 8	Mir 21 32 27 35 16 23 18 15
## Alban 53 • 0-2 ## Player ## Displayer	f f f g q	Total FG-FGA 2-6 2-8 1-2 1-5 10-17 1-5 2-6 1-2 1-4 21-55 half: 9 half: 9	3-Ptr FG-FGA 1-4 0-0 1-4 0-1 0-0 0-0 0-0 3-14 -23 39.1 -8 62.5	FT-FTA 0-0 0-0 1-2 0-0 3-3 0-0 2-4 2-2 8-11	Reb Off 0 2 0 2 3 0 10 10	9-64 2-30 7-12 000un Def 0 1 0 2 3 2 4 1 1 0 14	45 40 58 Tot 0 3 0 4 6 2 6 1 2 0 24	PF 0 2 4 1 2 0 2 3 1 15 .2% .4%	TP 5 5 3 23 23 4 4 4	A 0 1 0 5 2 1 0 0 0	TO 3 1 1 4 4 4 5 3 0	0 0 0 0 0 0 0 0	Stil 0 0 2 0 3 2 1 0 0 0 8	Min 21 32 13 27 35 16 23 18 15 200 0eadb
## Albam 53 • 0-2 ## Player ## Display Hisson ##	f f f g g 2nd	Total FG-FGA 2-6 2-8 1-2 1-5 10-17 1-5 2-6 1-2 1-4 21-55 half: 9 half: 9 trualani Sp	3-Ptr FG-FGA 1-4 0-0 1-4 0-1 0-1 0-0 0-0 3-14 23 39.1 1-3 0.6	FT-FTA 0-0 0-0 1-2 0-0 3-3 0-0 2-4 2-2 8-11	Reb Off 0 2 0 2 3 0 10 10	9-64 2-30 7-12 000un Def 0 1 0 2 3 2 4 1 1 0 14	45 40 58 Tot 0 3 0 4 6 2 6 1 2 0 24	PF 0 2 4 1 2 0 2 3 1 15 .2% .4%	TP 5 5 3 23 23 4 4 4	A 0 1 0 5 2 1 0 0 0	TO 3 1 1 4 4 4 5 3 0	0 0 0 0 0 0 0 0	Stil 0 0 2 0 3 2 1 0 0 0 8	Min 21 32 13 27 35 16 23 18 15 200 0eadb
## Alban 53 • 0-2 ## Player ## Displayer	f f f g g 2nd	Total FG-FGA 2-6 2-8 1-2 1-5 10-17 1-5 2-6 1-2 1-4 21-55 half: 9 half: 9	3-Ptr FG-FGA 1-4 0-0 1-4 0-1 0-1 0-0 0-0 3-14 23 39.1 1-3 0.6	FT-FTA 0-0 0-0 1-2 0-0 3-3 0-0 2-4 2-2 8-11	Reb Off 0 2 0 2 3 0 10 10	9-64 2-30 7-12 000un Def 0 1 0 2 3 2 4 1 1 0 14	45 40 58 Tot 0 3 0 4 6 2 6 1 2 0 24	PF 0 2 4 1 2 0 2 3 1 15 .2% .4%	TP 5 5 3 23 23 4 4 4	A 0 1 0 5 2 1 0 0 0	TO 3 1 1 4 4 4 5 3 0	0 0 0 0 0 0 0 0	Stil 0 0 2 0 3 2 1 0 0 0 8	Min 21 32 13 27 35 16 23 18 15 200 0eadb
## Albam 53 • 0-2 ## Player Dailey Hixson Balley Hixson	r r g q 2nd	Total FG-FGA 2-6 2-8 1-2 1-5 10-17 1-5 2-6 1-2 1-4 21-55 I half: 9	3-Ptr FG-FGA 1-4 1-4 0-0 1-4 0-1 0-1 0-0 0-0 0-0 3-14 1-3 0.0 1-8 62.5 surlock	FT-FTA 0-0 0-0 1-2 0-0 3-3 0-0 2-4 2-2 8-11 1% Garrish	Reb Off 0 2 0 2 3 0 10 10	9-64 2-30 7-12 000un Def 0 1 0 2 3 2 4 1 1 0 14	45 40 58 Tot 0 3 0 4 6 2 6 1 2 0 24	0% 3% PF 0 2 4 1 2 0 2 3 1 15 	TP 5 5 3 3 23 2 4 4 4 4 53	A 0 1 0 5 2 1 0 0 1	TO 3 1 1 4 4 4 5 3 0 1 1 26	0 0 0 0 0 0 0 3 0 0	Sti 0 0 2 0 3 2 1 0 0 0 8	Min 21 32 13 27 35 16 23 18 15 200 0eadb
167 % Ist Hair: 6-16 37.5%	f f f g q 2nd	Total FG-FGA 2-6 2-8 1-2 1-5 10-17 1-5 1-2 1-4 21-55 half: 9 half: 5 pualani Spalbany-Ni	3-Ptr FG-FGA 1-4 1-4 0-1 0-1 0-1 0-0 0-0 3-14 23 39.1 1-3 0.6 1-8 62.5 surlock	9% Gar 64 Gar 64 Gar 65 Gar 66 Gar 66 Gar 66 Gar 66 Gar 66 Gar 66 Gar	Reb Off 0 2 0 2 3 0 10 10	9-64 2-30 7-12 00un Def 0 1 0 2 3 2 4 1 1 0 14 3-14 8-11	45 40 58 ds Tot 0 3 0 4 6 2 6 1 2 0 24	0% 3% PF 0 2 4 1 2 0 0 2 3 1	TP 5 5 3 3 2 3 2 4 4 4 4 5 5 3	A 0 1 0 5 2 1 0 0 1	TO 3 1 1 4 4 4 4 5 3 0 0 1 26	0 0 0 0 0 0 0 0 3 0	Stil 0 0 2 0 3 2 1 0 0 0 8 8	Min 21 32 13 27 35 16 23 18 15 200 Deadb. ebour 2
## 167 % 154 Mair. 6-16 375 % **Whath \$3 • 0-2 **Dayer** **Dayer* **Dayer** **Dayer** **Dayer** **Dayer* **Dayer* **Dayer** **Dayer* **Dayer* **Dayer* **Dayer* **	r r g q 2nd	Total FG-FGA 2-6 2-8 1-2 1-5 10-17 1-5 2-6 1-2 1-4 21-55 I half: 9	3-Ptr FG-FGA 1-4 1-4 0-1 0-1 0-1 0-0 0-0 3-14 23 39.1 1-3 0.6 1-8 62.5 surlock	FT-FTA 0-0 0-0 1-2 0-0 3-3 0-0 2-4 2-2 8-11 1% Garrish	Reb Off 0 2 0 2 3 0 2 0 1 10 ne: 2	9-64 2-30 7-12 000un Def 0 1 0 2 3 2 4 1 1 0 14	45 40 58 ds Tot 0 3 0 4 6 2 6 1 2 0 24	0% 3% PF 0 2 4 1 2 0 2 3 1 15 	TP 5 5 3 3 2 3 2 4 4 4 4 5 5 3	A 0 1 0 5 2 1 0 0 1 1	TO 3 1 1 4 4 4 5 3 0 1 1 26	0 0 0 0 0 0 0 0 3 0	Sti 0 0 2 0 3 2 1 0 0 8 8	Min 21 32 13 27 35 16 23 18 15 200 0eadb

Ch	arlotte 46 • 2-1														
٠	unotte 40 - 2 2		Total	3-Ptr		Reb	oun	is							
	Plaver		FG-FGA	FG-FGA	FT-FTA	Off	Def :	Tot	PF	TP	A	TO	Blk	Sti	Min
01	Ciara Gregory	×	2-12	1-8	0-0	2	0	2	3	5	3	2	0	1	25
04	Laia Raventos	×	1-6	0-1	1-2	1	2	3	2	3	4	8	0	3	34
21	Lefty Webster		2-11	0-4	3-4	1	3	4	3	7	2	3	0	2	32
23	Kenva Ollev	×	2-2	0-0	0-0	0	1	1	2	4	0	0	0	0	9
44	Amaya Ransom		3-6	2-4	0-0	1	4	5	1	8	0	0	0	0	26
15	Nvilah Jamison-Myers		2-9	0-0	4-10	3	0	3	2	8	0	0	2	1	19
22	Lauren Harley		0-2	0-0	2-4	4	1	5	0	2	2	1	0	1	18
30	Jaida Robinson		1-4	0-2	1-4	0	5	5	0	3	0	2	1	0	18
34	Dara Pearson		3-5	0-0	0-0	1	3	4	1	6	0	0	1	2	19
	Team					3	4	7				2			
	Totals		16-57	3-19	11-24	16	23	39	14	46	11	18	4	10	200
	『% 1st Half: 4-10 40.0% ami 80 • 2-1		i half: 7-	-14 50.0 3-Ptr		ne: 1	ouni								
	Player		FG-FGA	FG-FGA	FT-FTA	Off	Def	Tot	PF	TP	A	то	Blk	Sti	Min
01	Laura Cornelius	×	2-5	2-4	0-0	0	4	4	1	6	4	1	0	2	21
03	Jessica Thomas	×	7-9	3-5	1-1	0	1	1	0	18	5	3	0	1	24
20	Kevona Haves		1-1	0-0	0-0	0	6	6	1	2	1	2	0	1	16
23	Adrienne Motley	×	4-9	3-4	1-2	0	2	2	3	12	2	1	0	0	25
30	Erykah Davenport	*	5-5	0-0	1-2	2	2	4	4	11	2	1	0	4	13
00	Keyanna Harris		1-6	0-0	0-0	4	5	9	2	2	3	2	0	1	27
04	Shaneese Bailey		2-3	0-0	0-0	0	3	3	1	4	2	2	0	0	13
05	Nigia Greene		2-8	2-5	0-0	0	0	0	0	6	1	1	0	2	19
12	Sarah Mortensen		1-4	0-1	0-0	0	1	1	2	2	0	1	0	0	10
21	Emese Hof		3-6	0-0	2-2	0	5	5	1	8	1	0	1	1	11
22	Zada Williams		1-1	0-0	2-2	0	1	1	0	4	0	0	0	0	4
25	Khaila Prather		2-6	0-0	1-2	1	3	4	3	5	0	0	0	1	14
51	Serena-Lynn Geldof		0-0	0-0	0-0	1	0	1	3	0	0	0	1	1	3
_	Team Totals		24.62	10-19	0.44	3	0	3	24	-00	21	2	_		200
3F0	701dis 5 % 1st Half: 18-31 58.1% 6 % 1st Half: 9-17 52.9% 6 % 1st Half: 2-4 50.0% cials: Dee Kanter, Jennifer Re	2nd	half: 13 half: 1 half: 6	-32 40.6 -2 50.0 -7 85.7	% Gan 1% Gan 1% Gan	11 ne: 3 ne: 1 ne: 8	1-63 0-19	49 52		901	121	16	2		200 Deadba Sebound
Atte	nnical fouls: Charlotte-None. Indance: 582 ore by periods	zac, Miam	i-None.	I 4th	Total 46		Point	s	In Paint		o c	2nd Thance		ak	Bench
		30	17 20		80		CHA		18	1	5	10			19
		20	21 20	123	-		UM		36	1	8	12	6	5	31
Cha											ied - I				

#22/22 Miami vs St. Jol L1/20/16 7:00 p.m. at (ens, N.Y	/. (Carı	nesecca	Are	ena)						
#22/22 Miami 62 • 3-1												
		Total	3-Ptr		Reb	ounds						
* Plaver		FG-FGA	FG-FGA	FT-FTA	Off	Def To	PF	TP	А ТО	Blk	Stil 1	Min
0 Kevanna Harris	f	1-4	0-0	0-2	2	3 5	3	2	0 2	0	2	20
Keyona Hayes	f	5-12	2-3	1-1	0	11 11	2	13	4 2	2	1	33
Erykah Davenport	c	6-10	0-0	4-8	4	5 9	2	16	1 3	2	1	34
3 Jessica Thomas	a	1-10	0-2	13-15	1	4 5	3	15	4 6	0	1	35
3 Adrienne Motlev	9	1-7	0-3	3-4	0	3 3	4	5	0 5	1	1	24
4 Shaneese Bailey	_	1-3	0-0	2-2	2	0 2	4	4	0 2	1	0	10
s Nigia Greene		2-3	0-0	1-3	2	0 2	1	5	0 1	1	2	33
2 Sarah Mortensen		0-0	0-0	1-2	0	1 1		1	0 0	0	0	2
s Khaila Prather		0-0	0-0	1-2	3	1 4		1	0 1	0	0	9
Team					0	6 6						
Totals		17-49	2-8	26-39	14	34 48		62	9 22	7	8 2	00
St. John's 50 • 1-2		Total	3-Ptr		Dah	oounds						
# Player		FG-FGA		l			l PF	TP	а то	ъ.		Min
	-	7 12	F 7									
Akina Wellere	f	7-12	5-7	0-0	0	1 1	5	19	1 6	1	2	31
Akina Wellere Jade Walker	f	0-2	0-0	0-0 2-2	0	1 1	5	19 2	1 6 0 3	1	2	31 10
Akina Wellere Jade Walker Imani Littleton	r	0-2 1-2	0-0	0-0 2-2 1-4	0 1 3	1 1 4 5 5 8	5 5 3	19 2 3	1 6 0 3 2 1	1 0 2	2 0 0	31 10 22
Akina Wellere Jade Walker Imani Littleton Alisha Kebbe	f f g	0-2	0-0	0-0 2-2	0	1 1	5 5 3 4	19 2	1 6 0 3	1	2 0 0	31 10
Akina Wellere Jade Walker Imani Littleton Alisha Kebbe Aaliyah Lewis	r	0-2 1-2 0-5	0-0 0-0 0-2	0-0 2-2 1-4 1-2	0 1 3	1 1 4 5 5 8 0 1 7 7	5 5 3 4 5	19 2 3 1 4	1 6 0 3 2 1 0 1	1 0 2 0	2 0 0	31 10 22 10 36
Akina Wellere Jade Walker Imani Littleton Alisha Kebbe Aliyah Lewis Tamesha Alexander	f f g	0-2 1-2 0-5 2-13	0-0 0-0 0-2 0-6	0-0 2-2 1-4 1-2 0-0	0 1 3 1 0	1 1 4 5 5 8 0 1 7 7	5 5 3 4 5	19 2 3 1	1 6 0 3 2 1 0 1 4 3	1 0 2 0 0	2 0 0 1	31 10 22 10
Akina Wellere Jade Walker I Imani Littleton Alisha Kebbe Aaliyah Lewis Tamesha Alexander Kendyl Nunn	f f g	0-2 1-2 0-5 2-13 0-0 0-0	0-0 0-0 0-2 0-6 0-0	0-0 2-2 1-4 1-2 0-0 0-2	0 1 3 1 0	1 1 4 5 5 8 0 1 7 7 1 1	5 5 3 4 5 0	19 2 3 1 4 0	1 6 0 3 2 1 0 1 4 3 0 3 0 0	1 0 2 0 0 0	2 0 0 1 0 0	31 10 22 10 36 3
Akina Wellere Adade Walker Imani Littleton Alisha Kebbe Aliyah Lewis Tamesha Alexander Kendyl Nunn Crystal Simmons	f f g	0-2 1-2 0-5 2-13 0-0	0-0 0-0 0-2 0-6 0-0	0-0 2-2 1-4 1-2 0-0 0-2 0-0 1-4	0 1 3 1 0 0	1 1 4 5 5 8 0 1 7 7 1 1	5 5 3 4 5 0 0	19 2 3 1 4	1 6 0 3 2 1 0 1 4 3 0 3	1 0 2 0 0	2 0 0 1 0 0 0 0	31 10 22 10 36 3
Akina Wellere Adae Walker Iman Littleton Alisha Kebbe Aliyah Lewis Imanesha Alexander Kendyl Nunn Crystal Simmons Andrayah Adams	f f g	0-2 1-2 0-5 2-13 0-0 0-0 2-3	0-0 0-0 0-2 0-6 0-0 0-0	0-0 2-2 1-4 1-2 0-0 0-2 0-0	0 1 3 1 0 0 1	1 1 4 5 8 0 1 7 7 7 1 1 1 0 1 0 1	5 5 3 4 5 0 0 2 2	19 2 3 1 4 0 0 5	1 6 0 3 2 1 0 1 4 3 0 3 0 0 2 1	1 0 2 0 0 0 0	2 0 0 1 0 0 0 0	31 10 22 10 36 3 1 32
20 Akina Wellere 25 Jade Walker 26 Jale Walker 26 Jale Walker 27 Jane Littleton 28 Alisha Kebbe 29 Alisha Lewis 20 Tamesha Alexander 20 Kendyl Nunn 21 Crystal Simmons 21 Andrayah Adams 23 Jordan Agustus	f f g	0-2 1-2 0-5 2-13 0-0 0-0 2-3 1-8	0-0 0-0 0-2 0-6 0-0 0-0 0-0	0-0 2-2 1-4 1-2 0-0 0-2 0-0 1-4 3-4	0 1 3 1 0 0 1 1	1 1 1 1 5 8 0 1 1 1 1 1 1 1 1 1 1 1 1 1 1 1 1 1 1	5 5 3 4 5 0 0 2 2	19 2 3 1 4 0 0 5 5	1 6 0 3 2 1 0 1 4 3 0 3 0 0 2 1 0 0	1 0 2 0 0 0 0 0	2 0 0 1 0 0 0 0 1 0	31 10 22 10 36 3 1 32 13
Akina Wellere Akina Wellere Ade Walker Imani Littleton Alisha Kebbe Alisha Lewis Tamesha Alexander Kendyl Nunn Cystal Simmons Ardrayah Adams Jordan Agustus Sandra Udobi	f f g	0-2 1-2 0-5 2-13 0-0 0-0 2-3 1-8 0-3	0-0 0-0 0-2 0-6 0-0 0-0 0-0 0-4 0-0	0-0 2-2 1-4 1-2 0-0 0-2 0-0 1-4 3-4 1-2	0 1 3 1 0 0 1 1 1 0	1 1 4 5 5 8 0 1 7 7 7 1 1 1 0 1 1 1 1 0 1 1 1 1 0 1 1	5 5 3 4 5 0 0 2 2 0	19 2 3 1 4 0 0 5 5	1 6 0 3 2 1 0 1 4 3 0 3 0 0 2 1 0 0 0 2	1 0 2 0 0 0 0 0 0	2 0 0 1 0 0 0 1 0 0	31 10 22 10 36 3 1 32 13 9
Akina Wellere A Jade Walker Jade Walker Jamai Littleton Alisha Kebbe Alisha Kebbe Tamesha Alexander Kendyl Nunn Crystal Simmons Ardrayah Adams Jordan Agustus Sandra Udobi	f f g	0-2 1-2 0-5 2-13 0-0 0-0 2-3 1-8 0-3 1-3	0-0 0-0 0-2 0-6 0-0 0-0 0-0 0-4 0-0	0-0 2-2 1-4 1-2 0-0 0-2 0-0 1-4 3-4 1-2 0-0	0 1 3 1 0 0 1 1 1 0	1 1 1 4 5 8 0 1 7 7 7 1 1 1 0 1 1 1 1 0 1 0 1 0 1 0	5 5 3 4 5 0 0 2 2 2 4	19 2 3 1 4 0 0 5 5 1 2	1 6 0 3 2 1 0 1 4 3 0 3 0 0 2 1 0 0 0 2 0 1	1 0 2 0 0 0 0 0 0	2 0 0 1 0 0 0 1 0 0	31 10 22 10 36 3 1 32 13 9
100 Akina Welliere 101 Akina Welliere 101 Akina Welliere 101 Tamesha Alexander 101 Tamesha Alexander 102 Kendyl Nunn 103 Crystal Simmons 103 Crystal Simmons 104 Adams 105 Andrayah Adams 105 Jordan Agustus 105 Maya Singleton	f f g	0-2 1-2 0-5 2-13 0-0 0-0 2-3 1-8 0-3 1-3	0-0 0-0 0-2 0-6 0-0 0-0 0-0 0-4 0-0 0-0	0-0 2-2 1-4 1-2 0-0 0-2 0-0 1-4 3-4 1-2 0-0	0 1 3 1 0 0 1 1 0 1 0 2	1 1 1 5 8 0 1 7 7 7 1 1 1 0 1 1 1 1 0 1 1 1 1 0 1 1 1 1	5 5 3 4 5 0 0 2 2 2 0 2	19 2 3 1 4 0 0 5 5 1 2	1 6 0 3 2 1 0 1 4 3 0 3 0 0 2 1 0 0 0 2 0 1	1 0 2 0 0 0 0 0 0	2 0 0 1 0 0 0 1 0 0	31 10 22 10 36 3 1 32 13 9 11 22
	f f f g g	0-2 1-2 0-5 2-13 0-0 0-0 2-3 1-8 0-3 1-3 4-9 18-60 8 half: 10 8 half: 20 9 half: 5-	0-0 0-0 0-2 0-6 0-0 0-0 0-4 0-0 0-0 0-0 0-0 5-19 -30 33.3 -8 25.0 12 41.7	0-0 2-2 1-4 1-2 0-0 0-2 0-0 1-4 3-4 1-2 0-0 0-0	0 1 3 1 0 0 1 1 0 1 0 2 4 14	1 1 1 1 1 1 1 1 1 1 1 1 1 1 1 1 1 1 1	5 5 3 4 5 0 0 2 2 2 0 2	19 2 3 1 4 0 0 5 5 5 1 2 8	1 6 0 3 2 1 0 1 4 3 0 3 0 0 0 2 1 0 0 0 2 0 1 0 0 0	1 0 2 0 0 0 0 0 0 0	2 0 0 1 0 0 0 1 0 0 0 0 2	31 10 22 10 36 3 1 32 13 9 11 22
100 Akina Wellere 101 Akina Wellere 101 Inani Littleton 101 Alisha Kebes 1	r r r g g g	0-2 1-2 0-5 2-13 0-0 0-0 2-3 1-8 0-3 1-3 4-9 18-60 8 half: 10 half: 2 half: 5 Keith Mill St. John's	0-0 0-0 0-2 0-6 0-0 0-0 0-0 0-0 0-0 5-19 -30 33.3 -8 25.(12 41.7	0-0 2-2 1-4 1-2 0-0 0-2 0-0 1-4 3-4 1-2 0-0 0-0 9-20	0 1 3 1 0 0 1 1 0 1 0 1 0 2 4 14	1 1 1 1 1 1 1 1 1 1 1 1 1 1 1 1 1 1 1	5 5 3 4 5 0 0 2 2 2 4 32 0.0% 6.3% 5.0%	19 2 3 1 4 0 0 5 5 5 1 2 8	1 6 0 3 2 1 0 1 4 3 0 3 0 0 2 1 0 0 0 0 2 0 1 0 0	1 0 2 0 0 0 0 0 0 0 0 0 4	2 0 0 1 0 0 0 0 1 1 0 0 0 2 2	31 10 22 10 36 3 1 32 13 9 11 22
20 Akina Wellere 24 Jade Walker 35 Imani Littleton 36 Ilisha Kebes 36 Allshy Allshy Allshy 36 Allshy Allshy 37 Allshy Allshy 37 Allshy Allshy 37 Allshy Allshy 38 Allshy Allshy 38 Allshy	r r r g g g	0-2 1-2 0-5 2-13 0-0 0-0 2-3 1-8 0-3 1-3 4-9 18-60 8 half: 10 8 half: 20 9 half: 5-	0-0 0-0 0-2 0-6 0-0 0-0 0-0 0-0 0-0 0-0 5-19 -30 33.3 -8 25.6 12 41.7	0-0 2-2 1-4 1-2 0-0 0-2 0-0 1-4 3-4 1-2 0-0 0-0	0 1 3 1 0 0 1 1 0 1 0 1 0 2 4 14	1 1 1 1 1 1 1 1 1 1 1 1 1 1 1 1 1 1 1	5 5 3 4 5 0 0 2 2 2 0 2 4 32 0.0% 6.3%	19 2 3 1 4 0 0 0 5 5 5 1 2 8	1 6 0 3 2 1 0 1 4 3 0 3 0 0 2 1 0 0 0 2 0 1 0 0 0 9 21	1 0 2 0 0 0 0 0 0 0 1 0 0	2 0 0 1 0 0 0 1 0 0 0 0 2 2	31 10 22 10 36 3 1 32 13 9 11 22

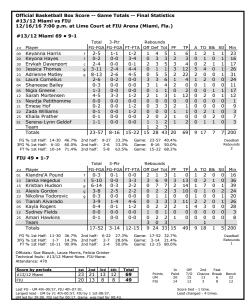
Official Basketball Box Grambling State vs #2	1/22	Miami						cs						
11/25/16 4:29 p.m. at		sco Cer	iter (Co	ral Gal	oles,	Fla	.)							
Grambling State 61 • :	1-4													
		Total	3-Ptr			ound								
** Player			FG-FGA			Def :		PF	TP		TO			
04 Monisha Neal		4-10	0-1	0-2	2	4	6	3	8	1	2	0	1	38
os Shakyla Hill		7-13	0-1	2-4	3	3	6	4	16	1	6	0	2	35
13 Jazmin Boyd		3-10	2-7	3-4	0	3	3	2	11	1	1	0	2	32
20 Jazmine Torian		4-11	0-1	2-2	3	2	5	1	10	1	4	0	0	33
Bre'Nae Andrews Takerra Parsons		3-5	3-5 0-0	1-2 0-0	0	3	3	1	10	2	1	0	1	34
		0-2	0-0	0-0	0	0	0	0	0	1	1	0	0	- 1
		0-2	0-2	0-0	0	0	0	1	0	0	0	0	0	- 5
11 Khadijah Pearson 23 Darae Taylor		0-0	0-0	0-0	0	1	1	0	0	0	0	0	0	4
24 Chantiara Lewis		1-1	0-0	0-0	1	0	1	1	2	0	0	0	0	2
25 Aliah Kennedy		1-1	0-0	0-0	0	1	1	1	2	0	0	0	0	- 4
Team		1-2	0-0	0-0	3		10	-	- 4				۰	-
Totals		24-62	5-17	8-14	12			15	61	9	16	1	6	200
FG % 1st Half- 11-33 33 3		half: 13			ne: 2				01	_		-)oadi
#21/22 Miami 89 • 4-	1	Total	3-Ptr		Ret	nound	ds							
				l	1		1							
			FG-FGA			Def		PF	TP		то			
o Keyanna Harris	:	3-8	0-2	1-1	3	5	8	1	7	3	1	0	4	26
00 Keyanna Harris 03 Jessica Thomas	:	3-8 5-12	0-2 4-7	1-1 0-0	3	5	8	1	7	3	1 0	0	4 2	26
Neyanna Harris Jessica Thomas Keyona Hayes		3-8 5-12 3-6	0-2 4-7 1-1	1-1 0-0 1-2	3 0 1	5 0 6	8 0 7	1 0 2	7 14 8	3 5 0	1 0 2	0 0 1	4 2 0	26
Keyanna Harris Jessica Thomas Keyona Hayes Adrienne Motley		3-8 5-12 3-6 5-13	0-2 4-7 1-1 2-7	1-1 0-0 1-2 0-0	3 0 1	5 0 6 2	8 0 7 3	1	7 14 8 12	3 5 0 5	1 0 2 2	0 0 1	4 2 0	26 29 20 28
Keyanna Harris Jessica Thomas Keyona Hayes Adrienne Motley Erykah Davenport		3-8 5-12 3-6	0-2 4-7 1-1	1-1 0-0 1-2	3 0 1	5 0 6	8 0 7	1 0 2 3	7 14 8	3 5 0	1 0 2	0 0 1	4 2 0	26 29 20 28
Keyanna Harris Jessica Thomas Keyona Hayes Keyona Hayes Adrienne Motley Erykah Davenport Shaneese Bailey		3-8 5-12 3-6 5-13 3-3	0-2 4-7 1-1 2-7 0-0	1-1 0-0 1-2 0-0 3-3	3 0 1 1	5 0 6 2 2	8 0 7 3 2	1 0 2 3 4	7 14 8 12 9	3 5 0 5	1 0 2 2	0 0 1 0	4 2 0 0	26 29 20 28 12
Keyanna Harris Jessica Thomas Keyona Hayes Adrienne Motley Erykah Davenport Shaneese Bailey Nigia Greene		3-8 5-12 3-6 5-13 3-3 4-5	0-2 4-7 1-1 2-7 0-0 0-0	1-1 0-0 1-2 0-0 3-3 1-3	3 0 1 1 0 0	5 0 6 2 2 2	8 0 7 3 2 2	1 0 2 3 4	7 14 8 12 9	3 5 0 5 0	1 0 2 2 1	0 0 1 0 1	4 2 0 0 0 2	26 29 20 28 12 14
Keyanna Harris Sessica Thomas Keyona Hayes Adrienne Motley Frykah Davenport Shaneese Bailey Nigia Greene Sarah Mortensen		3-8 5-12 3-6 5-13 3-3 4-5 3-8	0-2 4-7 1-1 2-7 0-0 0-0 2-7	1-1 0-0 1-2 0-0 3-3 1-3 0-0	3 0 1 1 0 0	5 0 6 2 2 2	8 0 7 3 2 2 0	1 0 2 3 4 1	7 14 8 12 9 9	3 5 0 5 0 0 3	1 0 2 2 1 2 0	0 0 1 0 1 0 0	4 2 0 0 0 2	26 29 20 28 12 14 19
Neyanna Harris Keyanna Harris Keyona Hayes Adrienne Motley Keyona Hayes Adrienne Motley Keyona Hayes Keyona Harris Keyona Hayes		3-8 5-12 3-6 5-13 3-3 4-5 3-8 3-7	0-2 4-7 1-1 2-7 0-0 0-0 2-7 0-1	1-1 0-0 1-2 0-0 3-3 1-3 0-0	3 0 1 1 0 0 0	5 0 6 2 2 2 2 0	8 0 7 3 2 2 0 4	1 0 2 3 4 1 0 2	7 14 8 12 9 9 8 6	3 5 0 5 0 0 3 2	1 0 2 2 1 2 0 0	0 0 1 0 1 0 0 0	4 2 0 0 0 2 0	26 29 20 28 12 14 19 20
Keyanna Harris Jessica Thomas Keyona Hayes Adrienne Motley Frykah Davenport Manese Bailey S Nigia Greene S Sarah Mortensen Z Zada Williams Khalla Prather		3-8 5-12 3-6 5-13 3-3 4-5 3-8 3-7 4-4	0-2 4-7 1-1 2-7 0-0 0-0 2-7 0-1 0-0	1-1 0-0 1-2 0-0 3-3 1-3 0-0 0-0	3 0 1 1 0 0 0 2	5 0 6 2 2 2 2 0 2 3	8 0 7 3 2 2 0 4 4	1 0 2 3 4 1 0 2	7 14 8 12 9 9 8 6	3 5 0 5 0 0 3 2	1 0 2 2 1 2 0 0	0 0 1 0 1 0 0 0 0	4 2 0 0 0 2 0 1	26 29 20 28 12 14 19 20 12
Keyanna Harris Jessica Thomas Keyona Hayes Adrienne Motley Frykah Davenport Manaese Bailey S Nigia Greene S Sarah Mortensen C Zada Williams Khaila Prather Frena-Lynn Geldof Team		3-8 5-12 3-6 5-13 3-3 4-5 3-8 3-7 4-4 1-2	0-2 4-7 1-1 2-7 0-0 0-0 2-7 0-1 0-0 0-0	1-1 0-0 1-2 0-0 3-3 1-3 0-0 0-0 0-0 3-4 1-1	3 0 1 1 0 0 0 2 1 2	5 0 6 2 2 2 0 2 3 3 1	8 0 7 3 2 2 0 4 4 5	1 0 2 3 4 1 0 2 1	7 14 8 12 9 9 8 6 8 5 3	3 5 0 5 0 0 3 2 0 0	1 0 2 2 1 2 0 0 1 2	0 0 1 0 1 0 0 0 0	4 2 0 0 0 2 0 1 0	26 29 20 28 12 14 19 20 12
Keyanna Harris Keyanna Harris Keyona Hayes Arienne Motley Frykah Davenport Shaneese Balley Nijai Greene Zarah Mortensen Zada Williams Khaila Prather		3-8 5-12 3-6 5-13 3-3 4-5 3-8 3-7 4-4 1-2	0-2 4-7 1-1 2-7 0-0 0-0 2-7 0-1 0-0	1-1 0-0 1-2 0-0 3-3 1-3 0-0 0-0 0-0 3-4	3 0 1 1 0 0 0 2 1 2	5 0 6 2 2 2 0 2 3 3 1 3	8 0 7 3 2 2 0 4 4 5 2 6	1 0 2 3 4 1 0 2 1	7 14 8 12 9 9 8 6 8 5	3 5 0 5 0 0 3 2 0 0	1 0 2 2 1 2 0 0 1 2	0 0 1 0 1 0 0 0 0	4 2 0 0 0 2 0 1 0	26 29 20 28 12 14 19 20 12
200 Keyanna Harris 201 Jessica Thomas 201 Keyona Hayes 202 Adrienna Mottey 202 Adrienna Mottey 202 Erykah Davenport 203 Santa Mortensen 203 Zadd Williams 203 Adrienna Mortensen 203 Zadd Williams 204 Milliams 204 Milliams 205 Khalia Prather 205 Totals 204 Williams 206 Milliams 207 Williams 207 Williams 207 Williams 207 Williams 207 Williams 207 Williams 208 Williams 2	% 2nc % 2nc % 2nc m Mars	3-8 5-12 3-6 5-13 3-3 4-5 3-8 3-7 4-4 1-2 1-2 35-70 8 half: 16 6 half: 6 6 half: 6	0-2 4-7 1-1 2-7 0-0 0-0 2-7 0-1 0-0 0-0 0-0 9-25 -32 50.0 16 37.9 -9 66.7	1-1 0-0 1-2 0-0 3-3 1-3 0-0 0-0 0-0 3-4 1-1 10-14	3 0 1 1 0 0 0 2 1 2 1 3	5 0 6 2 2 2 0 2 3 3 1 3 29	8 0 7 3 2 2 2 0 4 4 4 5 2 6 43	1 0 2 3 4 1 0 2 1 1 1 1 16	7 14 8 12 9 9 8 6 8 5 3	3 5 0 5 0 0 3 2 0 0	1 0 2 2 1 2 0 0 1 2	0 0 1 0 1 0 0 0 0 0	4 2 0 0 0 2 0 1 1 0	26 29 20 28 12 14 19 20 12 13
00 Keyanna Harris 20 Jessica Thomas 20 Keyona Hayes 20 Keyona Hayes 21 Adrienne Motley 210 Erykah Davenport 22 Sthanesse Salaiey 23 Miglia Greene 22 Zadd Williams 25 Khalia Prather 25 Kenala Prather 26 Kenala Prather 27 Genetics 19-38 50,07 27 Fig. 1st Half: 19-38 50,07 27 Fig. 1st Half: 45 80,07 28 Fig. 19-38 50,07 28 Fig. 19-38 50,07 28 Fig. 18 Half: 45 80,07 29 Fig. 18 Half: 45 80,07 20 Fig. 18 Half: 19-38 50,07 20	% 2nd % 2nd % 2nd % 2nd m Marsite-None	3-8 5-12 3-6 5-13 3-3 4-5 3-8 3-7 4-4 1-2 1-2 35-70 6 half: 16 6 half: 6 6 half: 6 half: 6 half	0-2 4-7 1-1 2-7 0-0 0-0 2-7 0-1 0-0 0-0 0-0 9-25 i-32 50.0 i-16 37.5 i-9 66.2	1-1 0-0 1-2 0-0 3-3 1-3 0-0 0-0 0-0 3-4 1-1 10-14 % Gar % Gar	3 0 1 1 0 0 0 2 1 2 1 3	5 0 6 2 2 2 0 2 3 3 1 3 29	8 0 7 3 2 2 2 0 4 4 4 5 2 6 43	1 0 2 3 4 1 0 0 2 1 1 1 1 1 1 6 0 0 9 6 9 9 9 9 9 9 9 9 9 9 9 9 9 9 9	7 14 8 12 9 9 8 6 8 8 5 3	3 5 0 5 0 0 3 2 0 0 0	1 0 2 2 1 2 0 0 1 2 0	0 0 1 0 0 1 0 0 0 0 0 1 1 4	4 2 0 0 0 2 0 1 1 0	Min 26 29 20 28 12 14 19 20 12 13 7 200 Deadb.
200 Keyanna Harris 201 Jessica Thomas 201 Keyona Hayes 202 Adrienne Mottey 202 Adrienne Mottey 202 Farkah Davenport 203 Niglia Greene 203 Niglia Greene 203 Sarah Mortensen 204 Sarah Mortensen 205 Sarah Mortensen 205 Sarah Mortensen 205 Sarah Mortensen 207 Add Sarah 207 Harris 207 Harri	% 2nd % 2nd % 2nd % 2nd m Mars te-None	3-8 5-12 3-6 5-13 3-3 4-5 3-8 3-7 4-4 1-2 1-2 35-70 6 half: 66 6 half: 66 h, Linda Na. #21/22 2nd 3rc	0-2 4-7 1-1 2-7 0-0 0-0 2-7 0-1 0-0 0-0 0-0 9-25 i-32 50.0 illes Miami-Ne	1-1 0-0 1-2 0-0 3-3 1-3 0-0 0-0 3-4 1-1 10-14 1% Gar % Gar	3 0 1 1 0 0 0 2 1 2 1 3	5 0 6 2 2 2 2 0 2 3 3 1 3 29 9-25 0-14	8 0 7 3 2 2 0 4 4 4 5 5 2 6 43	1 0 2 3 4 1 0 2 1 1 1 1 1 6 0 9% 4 9%	7 14 8 12 9 9 8 6 8 8 5 3	3 5 0 0 5 0 0 0 3 2 0 0 0	1 0 2 2 1 2 0 0 1 1 2 0	0 0 0 1 1 0 0 0 0 0 1 1 1 4	4 2 0 0 0 0 2 0 0 1 1 0 0 10 I R	26 29 20 20 20 12 14 19 20 20 20 20 20 20 20 20 20 20 20 20 20
20 Keyanna Harris 20 Keyanna Harris 20 Keyona Hayes 20 Keyona Hayes 20 Adrienne Mottley 21 Adrienne Mottley 22 Adrienne Mottley 23 Shaneese Balley 24 Shaneese Balley 25 Shaneese Balley 26 Shaneese Balley 26 Shaneese Balley 26 Shaneese Balley 26 Shaneese Balley 27 Add Williams 26 Shaneese Balley 27 Add Williams 28 Shaneese Balley 28 Shaneese Balley 28 Shaneese 28 S	% 2nd % 2nd % 2nd % 2nd m Marsite-None	3-8 5-12 3-6 5-13 3-3 4-5 3-8 3-7 4-4 1-2 1-2 35-70 6 half: 16 6 half: 6 half: 6 half: 6 half: 6 half: 6 half: 4 half: 6 half:	0-2 4-7 1-1 2-7 0-0 0-0 2-7 0-1 0-0 0-0 0-0 9-25 i-32 50.0 i-16 37.5 i-9 66.7 tilles Miami-Ne	1-1 0-0 1-2 0-0 3-3 1-3 0-0 0-0 0-0 3-4 1-1 10-14 % Gar % Gar	3 0 1 1 0 0 0 2 1 2 1 3	5 0 6 2 2 2 2 0 2 3 3 1 3 29 9-25 0-14	8 0 7 3 2 2 0 4 4 4 5 5 2 6 43	1 0 2 3 4 1 0 2 1 1 1 1 16	7 14 8 8 12 9 9 8 6 8 8 5 3 89	3 5 0 0 0 0 0 0 0 18	1 0 2 2 1 2 0 0 1 1 2 0 1 1 2 1 1 2 1 1 1 1	0 0 0 1 1 0 0 0 0 0 0 1 1 1 4	4 2 0 0 0 0 2 0 1 1 0 0 1 0 R	26 29 20 28 12 14 19 20 20 20 20 20 20 20 20 20 20 20 20 20
20 Keyanna Harris 20 Keyanna Harris 20 Keyona Hayes 20 Keyona Hayes 20 Adrienne Mottley 21 Adrienne Mottley 22 Adrienne Mottley 23 Shaneese Balley 24 Shaneese Balley 25 Shaneese Balley 26 Shaneese Balley 26 Shaneese Balley 26 Shaneese Balley 26 Shaneese Balley 27 Add Williams 26 Shaneese Balley 27 Add Williams 28 Shaneese Balley 28 Shaneese Balley 28 Shaneese 28 S	% 2nc % 2nc % 2nc m Mars te-Noni	3-8 5-12 3-6 5-13 3-3 4-5 3-8 3-7 4-4 1-2 1-2 1-2 1-2 1-2 1-2 1-2 1-2	0-2 4-7 1-1 2-7 0-0 0-0 2-7 0-1 0-0 0-0 0-0 9-25 i-32 50.0 i-16 37.5 i-9 66.7 tilles Miami-Ne	1-1 0-0 1-2 0-0 3-3 1-3 0-0 0-0 0-0 3-4 1-1 10-14 10-14 10-14	3 0 1 1 0 0 0 2 1 2 1 3	5 0 6 2 2 2 2 0 2 3 3 1 3 29 9-25 0-14	8 0 7 3 2 2 0 4 4 4 5 5 2 6 43	1 0 2 3 4 1 0 2 1 1 1 1 1 6 0 9% 4 9%	7 14 8 12 9 9 8 6 8 8 5 3	3 5 0 0 0 0 0 0 0 18	1 0 2 2 1 2 0 0 1 1 2 0	0 0 0 1 1 0 0 0 0 0 1 1 1 4	4 2 0 0 0 0 2 0 1 1 0 0 1 0 R	26 29 20 20 20 12 14 19 20 20 20 20 20 20 20 20 20 20 20 20 20
00 Keyanna Harris 20 Jessica Thomas 20 Keyona Hayes 20 Adrienne Motley 30 Erykah Davenport 40 Shaneese Balley 30 Singlia Greene 41 Sanah Mortensen 41 Sanah Mortensen 42 Sarah Mortensen 43 Serena-Lynn Geldof 45 Team 46 Totals 56 Ka talef: 19-28 5.0.0 67 % 1st thelf: 19-28 5.0.0	% 2nd % 2nd % 2nd m Mars te-None	3-8 5-12 3-6 5-13 3-3 4-5 3-8 3-7 4-4 1-2 1-2 35-70 4 half: 66 4 half: 66 4 half: 6 4 half: 6 5 half: 6 6 half: 6	0-2 4-7 1-1 2-7 0-0 0-0 2-7 0-1 0-0 0-0 0-0 9-25 i-32 50.0 i-32 50.0 i-16 37.5 i-9 66.7 itiles	1-1 0-0 1-2 0-0 3-3 1-3 0-0 0-0 0-0 3-4 1-1 10-14 10-14 10-14	3 0 1 1 0 0 0 2 1 2 1 3	5 0 6 2 2 2 2 0 2 3 3 1 3 29 9-25 0-14	8 0 7 3 2 2 0 4 4 4 5 5 2 6 43	1 0 2 3 4 1 0 0 2 1 1 1 1 1 1 1 1 1 1 1 1 1 1 1 1	7 14 8 8 12 9 9 8 6 8 8 5 3 89	3 5 0 0 0 0 0 0 0 18	1 0 2 2 2 1 2 0 0 1 1 2 0 0 1 1 1 1 1 1	0 0 0 1 1 0 0 0 0 0 1 1 1 4 4 Fa	4 2 0 0 0 0 2 0 1 1 0 1 1 0 1 R	26 29 20 28 12 14 19 20 20 20 20 20 20 20 20 20 20 20 20 20

Official Basketball Box Texas Tech vs #21/22			ne Tota	als Fi	nal	Stat	tist	ics						
11/27/16 12:00 p.m. a	t Wa	tsco Ce	enter (0	Coral G	able	s, F	la.)							
Texas Tech 56 • 3-2														
Texas Tech 30 • 3-2		Total	3-Ptr		Dol	houn	de							
** Player				FT-FTA				PF	TP	А	TO	DII	Sti	Min
02 Ivonne CookTaylor		4-7	0-0	0-0	011	5	5	0	8	0	3	0	2	30
na Recee Caldwell		2-12	2-9	2-2	0	2	2	1	8	2	2	0	1	35
os Larryn Brooks		2-6	2-4	0-0	1	ō	1	1	6	3	2	0	Ô	30
12 Jada Terry	*	4-5	0-0	3-6	1	5	6	4	11	0	0	1	0	26
23 Arella Guirantes		6-16	1-5	1-2	Ô	3	3	1	14	2	3	Ô	1	36
10 Grayson Bright		0-0	0-0	0-2	1	0	1	0	0	1	0	1	1	10
20 Brittany Brewer		2-4	0-0	1-2	3	1	4	3	5	0	4	1	0	17
32 Dayo Olabode		1-2	1-1	1-2	1	2	3	2	4	0	1	0	0	13
42 Ionna McKenzie		0-0	0-0	0-0	0	0	0	0	0	0	0	0	0	3
Team					3	5	8							
Totals		21-52	6-19	8-16	10	23	33	12	56	8	15	3	5	200
FG % 1st Half: 10-26 38.59 3FG % 1st Half: 2-7 28.69 FT % 1st Half: 1-4 25.09 #21/22 Miami 74 • 5-1	2ni 2ni		-12 33.1 -12 58.1	3% Gar	ne: I ne: ne:	6-19	31	1.4% 1.6% 1.0%						Deadball sebounds 5
		Total	3-Ptr		Rel	boun	ds							
** Player		FG-FGA	FG-FGA	FT-FTA	Off	Def	Tot	PF	TP	Α	TO	Blk	Stl	Min
00 Keyanna Harris	*	2-5	0-1	0-1	2	3	5	2	4	1	3	0	1	23
03 Jessica Thomas	*	3-12	0-7	4-6	0	3	3	0	10	4	1	0	0	37
20 Keyona Hayes	*	5-12	0-0	2-2	6	4	10	3	12	3	2	2	2	27
23 Adrienne Motley	*	6-11	2-4	0-0	1	3	4	1	14	3	0	3	2	33
30 Erykah Davenport	*	4-6	0-0	0-0	4	4	8	2	8	1	0	0	0	26
01 Laura Cornelius		8-13	6-10	0-0	0	1	1	1	22	0	1	0	1	22
04 Shaneese Bailey		1-2	0-1	0-0	1	3	4	1	2	0	1	0	0	12
os Nigia Greene		0-2	0-2	0-0	0	0	0	0	0	0	1	0	0	10
12 Sarah Mortensen		0-0	0-0	0-0	0	0	0	0	0	0	0	0	0	1
21 Emese Hof		1-3	0-0	0-0	1	1	2	2	2	0	0	1	0	6
25 Khaila Prather		0-0	0-0	0-0	0	0	0	U	0	0	0	0	0	3
Team Totals		30-66	8-25	6-9	15	24	39	12	74	12	9	6	6	200
FG % 1st Half: 14-32 43.8% 3FG % 1st Half: 3-11 27.3% FT % 1st Half: 0-1 0.0% Officials: Billy Smith, Carla Four Fechnical fouls: Texas Tech-Nor tttendance: 722	2nı 2nı tain,	d half: 16 d half: 5- d half: 6 deffrey Sn	i-34 47.: -14 35.: i-8 75.0	1% Gar 7% Gar 1% Gar	ne: :		45	i.5% i.0% i.7%	7-71	12	9	0		Deadball Debounds
Score by periods	1st	2nd 3rd	4th	Total				In	or	п	2nd	Fi	ist	
Texas Tech	9	14 20	13	56		Point	is	Paint	T/1	0 0	hance			Bench 9
#21/22 Miami	13	18 19	24	74		UM		22 30	19		12		0	9 26
Last FG - TTU 4th-00:42, UM 4th-0: Largest lead - TTU by 1 3rd-06:17, TTU led for 00:08. UM led for 39:17	UM by	21 4th-01: e was tied	50. for 00:35.						core ti ead ch					

#1	8/16 Miami 94 • 6-1	ı												
	.,		Total	3-Ptr		Reb	ounds							
	Player		FG-FG	FG-FGA	FT-FTA	Off I	Def To	t PF	TP	A	TO	Blk	StI	Min
00	Keyanna Harris	f	3-8	2-2	0-0	1		5 1	8	1	1	0	0	23
20	Keyona Hayes	f	9-14	1-1	4-7	1	5	5 4	23	1	2	0	0	35
30	Erykah Davenport	f	5-7	0-0	0-0	3	7 1	5 0	10	0	0	0	0	32
03	Jessica Thomas	q	4-8	1-1	7-8	0	3	3 2	16	5	1	0	1	42
23	Adrienne Motley	9	1-11	0-4	6-6	0	1	1 2	8	8	2	0	0	28
01	Laura Cornelius		3-7	1-3	4-6	1	4	5 4	11	3	1	0	1	31
04	Shaneese Bailey		1-1	0-0	2-2	0	0	0 2	4	0	1	0	1	7
05	Nigia Greene		3-7	2-4	1-2	1	1	2 0	9	0	0	0	2	17
21	Emese Hof		2-4	0-0	1-1	2		3 3	5	0	2	0	0	9
25	Khaila Prather		0-0	0-0	0-0	0	0	0 1	0	0	2	0	0	1
	Team					1	3 .	4	_		1			
	Totals		31-67	7-15	25-32	10	30 4	0 24	94	18	13	0	5	225
3FC FT	5 % 1st Half: 13-33 39.4% 5 % 1st Half: 3-6 50.0% 6 % 1st Half: 12-14 85.7% 0/10 Ohio State 89 •	6 2nd	d half:	6-31 51. 3-8 37. 8-12 66.	5% OT:	2-3 1-1 5-6	66.1 10 83.3	0.0	ame: ame: ame:	7-1	5 4	6.7%	b R	
3F0 F1 #9	5 % 1st Half: 3-6 50.0% F % 1st Half: 12-14 85.7% 0/10 Ohio State 89 ●	6 2nd	d half: d half: Total	3-8 37. 3-12 66.	5% OT: 7% OT:	1-1 5-6 Reb	10 83.3 ounds	0.0 G	ame:	7-1 25-	5 4 32 7	16.7% 18.1%	b R	ebouni 4
3F0 F1 #9	5 % 1st Half: 3-6 50.0% F % 1st Half: 12-14 85.7%	5 2nd	d half: d half: Total	3-8 37. 8-12 66. 3-Ptr	5% OT: 7% OT:	1-1 5-6 Reb	10 83.: ounds	0.0 G	iame:	7-1 25-	5 4 32 7	16.7% 18.1% Blk	b R	ebouni
3F0 F1 #9	5 % 1st Half: 3-6 50.0% F % 1st Half: 12-14 85.7% D/10 Ohio State 89 •	6 2nd	t half: t half: Total	3-8 37. 8-12 66. 3-Ptr	5% OT: 7% OT: FT-FTA	1-1 5-6 Reb	10 83.: ounds	0.0 C	ame: iame:	7-1 25-	5 4 32 7	16.7% 18.1%	Sti	ebouni 4 Min
#9 #8 22	5 % 1st Half: 3-6 50.0% f % 1st Half: 12-14 85.7% 1/10 Ohio State 89 ● Player Alexa Hart	5-3	Total	3-8 37. 8-12 66. 3-Ptr A FG-FGA 0-0	5% OT: 7% OT: FT-FTA 1-3	1-1 5-6 Reb Off I	ounds Def To 3	0.0 C	TP	7-1 25-	5 4 32 7	16.7% '8.1% Blk 3	Stl 0	Min 33
3FC FT	3 % 1st Half: 3-6 50.0% 1 % 1st Half: 12-14 85.7% 10 Ohio State 89 ● Player Alexa Hart Shayla Cooper	5-3 f f	Total FG-FG 5-6 6-11	3-8 37. 8-12 66. 3-Ptr A FG-FGA 0-0 1-4	5% OT: 7% OT: FT-FTA 1-3 4-6	1-1 5-6 Reb Off I	10 83.3 ounds Def To 3 7 1 4	t PF 5 2 1 4	TP 11 17	7-1 25-: A 1	TO 0 8	8.1% Blk 3	Stl 0	Min 33
#9 #2 22 32 03	3 % 1st Half: 3-6 50.0% 1 % 1st Half: 12-14 85.7% 1/10 Ohio State 89 ● Player Alexa Hart Shayla Cooper Kelsey Mitchell	5-3 f f g	Total FG-FG 5-6 6-11 9-21	3-8 37. 8-12 66. 3-Ptr A FG-FGA 0-0 1-4 5-11	FT-FTA 1-3 4-6 6-7	1-1 5-6 Reb Off I 2 4	10 83.3 ounds Def To 3 7 1 4	t PF 5 2 1 4 4 4	TP 11 17 29	7-1 25-1 A 1 3	TO 0 8 5	Blk 0 0	Stl 0 1	Min 33 30 45 32
#9 #9 22 32 03 04 20	3 % 1st Half: 3-6 50.0% 7 % 1st Half: 12-14 85.7% // 10 Ohio State 89 ● Player Alexa Hart Shayla Cooper Kelsey Mitchell Sierra Calhoun	5-3 f f	Total FG-FG 5-6 6-11 9-21 3-13	3-8 37. 8-12 66. 3-Ptr A FG-FGA 0-0 1-4 5-11 1-7	FT-FTA 1-3 4-6 6-7 1-2	1-1 5-6 Reb Off I 2 4 0	00 83.3 00 00 00 00 00 00 00 00 00 00 00 00 00	0.0 cs PF 5 2 1 4 4 4 3 1	TP 11 17 29 8	7-1 25-1 A 1 3 2	TO 0 8 5 0	Blk 3 0 0	Stl 0 1 1 0	Min 33 30 45 32
#9 #8 22 32 03 04 20 00	3 % 1st Half: 3-6 50.0% 5 % 1st Half: 12-14 85.7% 1/10 Ohio State 89 • Player Alexa Hart Shayla Cooper Kelsey Mitchell Siera Calhoun Asia Doss	5-3 f f g	Total FG-FG 5-6 6-11 9-21 3-13	3-8 37.1 8-12 66.1 3-Ptr A FG-FGA 0-0 1-4 5-11 1-7 0-3	FT-FTA 1-3 4-6 6-7 1-2 2-2	1-1 5-6 Reb Off I 2 4 0 2	10 83.: ounds Def To 3 7 1 4 1 4 3	0.0 C 8% C 5 2 1 4 4 4 3 1 5 5	TP 11 17 29 8 4	7-1 25-: A 1 3 2 0 2	TO 0 8 5 0 1	Blk 3 0 0	Stl 0 1 1 0 0 0	Min 33 30 45 32
#9 #9 22 32 03 04 20 00 23	3 % 1st Half: 3-6 50.0% fr % 1st Half: 12-14 85.7% //10 Ohio State 89 ● Player Alexa Hart Shayla Cooper Kelsey Mitchell Sierra Calhoun Asia Doss Tori Mccoy	5-3 f f g	Total FG-FG 5-6 6-11 9-21 3-13 1-6 2-2	3-8 37.1 8-12 66.1 3-Ptr A FG-FGA 0-0 1-4 5-11 1-7 0-3 0-0	FT-FTA 1-3 4-6 6-7 1-2 2-2 1-2	1-1 5-6 Off I 2 4 0 2 1	10 83.: ounds Def To 3 7 1 4 1 4 3	0.0 C 8% C 5 2 1 4 4 4 3 1 5 5 4 3	TP 11 17 29 8 4 5	A 1 3 2 0 2	TO 0 8 5 0 1 1	Blk 3 0 0 0	Stl 0 1 1 0 0 0 0	Min 33 30 45 32 40 14
#9 #9 22 32 03 04 20 00 23	3 % 1st Half: 3-6 50.0% (* % 1st Half: 12-14 85.7% * * * * * * * * * * * * * * * * * * *	5-3 f f g	Total FG-FG 5-6 6-11 9-21 3-13 1-6 2-2 5-8	3-8 37. 8-12 66. 3-Ptr A FG-FGA 0-0 1-4 5-11 1-7 0-3 0-0 1-3	5% OT: 7% OT: FT-FTA 1-3 4-6 6-7 1-2 2-2 1-2 0-0 0-5	1-1 5-6 Off I 2 4 0 2 1 1 0 1	10 83.3 ounds Def To 3 7 1 4 1 4 3 1 4	0.0 C 8% C 5 2 1 4 4 4 3 1 5 5 4 3 1 2	TP 11 17 29 8 4 5 11	7-1 25-1 A 1 3 2 0 2 0	TO 0 8 5 0 1 1 1	Blk 3 0 0 0 1	Stl 0 1 1 0 0 0 0 0	Min 33 30 45 32 40 14
#9 #9 22 32 03 04 20 00 23	3% 1st Half: 3-6 50,00 % 1st Half: 12-14 85.7% // 10 Ohio State 89 ● Player Alexa Hart Shayla Cooper Kelsey Mitchell Sierra Callhoun Asia Doss Tori Mccoy Kiara Lewis Makayla Waterman	5-3 f f g	Total FG-FG 5-6 6-11 9-21 3-13 1-6 2-2 5-8	3-8 37. 8-12 66. 3-Ptr A FG-FGA 0-0 1-4 5-11 1-7 0-3 0-0 1-3 0-0	FT-FTA 1-3 4-6 6-7 1-2 2-2 1-2 0-0	1-1 5-6 Reb Off I 2 4 0 2 1 1 0 1	10 83.: ounds Def To 3 7 1 4 1 4 3 1 4 2	0.0 C PF 5 2 1 4 4 4 3 1 5 5 4 3 1 2 5 2	TP 11 17 29 8 4 5 11	7-1 25-1 3 2 0 2 0 1	TO 0 8 5 0 1 1 1 1 1	Blk 3 0 0 0 1	Stl 0 1 1 0 0 0 0 0	Min 33 30 45 32 40 14 16 15
#9 #9 22 32 03 04 20 00 23 24	3% ist Half: 3-6 50.00 7,10 Ohio State 89 ● Player Alexa Hart Shayla Cooper Kelsey Mitchell Sierra Calhoun Asia Doss Tori Mccoy Kiara Lewis Makayla Waterman Team Totals	5-3 f f g g	Total FG-FG. 5-6 6-11 9-21 3-13 1-6 2-2 5-8 2-2 33-69	3-8 37.3 3-Ptr 66. 3-Ptr FG-FGA 0-0 1-4 5-11 1-7 0-3 0-0 1-3 0-0 1-3 0-0 8-28	5% OT: 7% OT: 1-3 4-6 6-7 1-2 2-2 1-2 0-0 0-5	1-1 5-6 Off I 2 4 0 2 1 1 0 1 1	0 0 0 0 0 0 0 0 0 0 0 0 0 0 0 0 0 0 0	0.0 cs PF 5 2 1 4 4 4 3 1 5 5 4 3 1 2 2 3 3 1 2 3	TP 11 17 29 8 4 5 11 4 89	7-1 25-1 3 2 0 2 0 1 0	TO 0 8 5 0 1 1 1 1 1 1 7	Blk 3 0 0 0 1 0 1	Stl 0 1 1 0 0 0 0 0 0 0 0 0 0 0	Min 333 30 45 32 40 14 16 15
#9 #9 22 32 03 04 20 00 23 24	5% ist Half: 3-6 50.00 7, 1st Half: 12-16 85.79 7, 10 Ohio State 89 ● Player Alexa Hart Shayla Cooper Kelsey Mitchell Sierra Calhoun Asia Doss Tori Mccoy Kiara Lewis Makayla Waterman Team	5-3 f f g g	Total FG-FG. 5-6 6-11 9-21 3-13 1-6 2-2 5-8 2-2 33-69	3-8 37 3-Ptr A FG-FGA 0-0 1-4 5-11 1-7 0-3 0-0 1-3 0-0 18-28 (1-28 75.)	5% OT: 7% OT: FT-FTA 1-3 4-6 6-7 1-2 2-2 1-2 0-0 0-5 15-27	1-1 5-6 Off I 2 4 0 2 1 1 0 1	10 83.: ounds Def To 3 7 1 4 1 4 3 1 4 2 29 4	0.0 C	TP 11 17 29 8 4 5 11 4 89 same:	7-1 25-1 3 2 0 2 0 1 0 9	TO 0 8 5 0 1 1 1 1 1 1 1 1 1 7 59 4 8 8 2	Blk 3 0 0 0 1 5 17.8%	Stl 0 1 1 1 0 0 0 0 0 0 0 0 0 0 0 0 0 0 0	Min 333 30 45 32 40 14 16 15 225 Deadba
#9 #9 22 32 03 04 20 00 23 24	5% ist Half: 3-6 50.00 % ist Half: 12-14 85.7% // 10 Ohio State 89 ● Player Alexa Hart Shayla Cooper Kelsey Mitchell Sierra Calhoun Asia Doss Tori Mccoy Kiara Lewis Makayla Waterman Team Team 5% ist Half: 10-31 32.3% % ist Half: 1-13 7.7%	6 2nd 6 2nd 5-3 f f g g g	Total FG-FG. 5-6 6-11 9-21 3-13 1-6 2-2 5-8 2-2 33-69 1 half: 2 half:	3-8 37 3-Ptr A FG-FGA 0-0 1-4 5-11 1-7 0-3 0-0 1-3 0-0 18-28 (1-28 75.)	5% OT: 7% OT: 1-3 4-6 6-7 1-2 2-2 1-2 0-0 0-5 15-27	1-1 5-6 Reb Off 2 4 0 2 1 1 0 1 1 1 2 2-10 1-5	10 83.: ounds Def To 3 7 1 4 1 4 3 1 4 2 29 4	0.0 C	TP 11 17 29 8 4 5 11 4 89	7-1 25-1 3 2 0 2 0 1 0 9	TO 0 8 5 0 1 1 1 1 1 1 1 1 1 7 59 4 8 8 2	Blk 3 0 0 0 1 5 17.8%	Stl 0 1 1 1 0 0 0 0 0 0 0 0 0 0 0 0 0 0 0	Min 33 30 45 32 40 14 16 15
#9 #9 22 32 03 04 20 00 23 24	1% ist Half: 3-6 50.0% (iv. ist Half: 12-16 85.7% (iv. ist Half: 12-13 7.7% (iv. ist Half: 12-14 64.3% (iv. ist Half: 12-16 85.7% (iv. iv. ist Half: 12-16 85.7% (iv. iv. ist Half: 12-16 85.7% (iv. iv. iv. iv. iv. iv. iv. iv. iv. iv.	5-3 f f g g g g g	Total FG-FG. 5-6 6-11 9-21 3-13 1-6 2-2 33-69 1 half:	3-8 37 3-Ptr A FG-FGA 0-0 1-4 5-11 1-7 0-3 0-0 1-3 0-0 1-8-28 11-28 75 5-10 60.6	5% OT: 7% OT: 1-3 4-6 6-7 1-2 2-2 1-2 0-0 0-5 15-27	1-1 5-6 Reb Off 2 4 0 2 1 1 0 1 1 1 2 2-10 1-5	10 83.: ounds Def To 3 7 1 4 1 4 3 1 4 2 29 4	0.0 C	TP 11 17 29 8 4 5 11 4 89 same:	7-1 25-1 3 2 0 2 0 1 0 9	TO 0 8 5 0 1 1 1 1 1 1 1 1 1 7 59 4 8 8 2	Blk 3 0 0 0 1 5 17.8%	Stl 0 1 1 1 0 0 0 0 0 0 0 0 0 0 0 0 0 0 0	Min 333 30 45 32 40 14 16 15
#9 #9 22 32 03 04 20 00 23 24	5% ist Half: 3-6 50.00 % ist Half: 12-14 85.7% // 10 Ohio State 89 ● Player Alexa Hart Shayla Cooper Kelsey Mitchell Sierra Calhoun Asia Doss Tori Mccoy Kiara Lewis Makayla Waterman Team Team 5% ist Half: 10-31 32.3% % ist Half: 1-13 7.7%	f f g g g g g	Total FG-FG 5-6 6-11 9-21 3-13 1-6 2-2 5-8 2-2 33-69 1 half: i half: in half: in a Cruse	3-8 37.3 3-12 66. 3-Ptr A FG-FGA 0-0 1-4 5-11 1-7 0-3 0-0 1-3 0-0 1-8-28 75.6-10 60.6-13 46.	5% OT: 7% OT: FT-FTA 1-3 4-6 6-7 1-2 2-2 1-2 0-0 0-5 15-27 0% OT: 0% OT:	1-1 5-6 Reb Off 2 4 0 2 1 1 0 1 1 1 2 2-10 1-5	10 83.: ounds Def To 3 7 1 4 1 4 3 1 4 2 29 4	0.0 C	TP 11 17 29 8 4 5 11 4 89 same:	7-1 25-1 3 2 0 2 0 1 0 9	TO 0 8 5 0 1 1 1 1 1 1 1 1 1 7 59 4 8 8 2	Blk 3 0 0 0 1 5 17.8%	Stl 0 1 1 1 0 0 0 0 0 0 0 0 0 0 0 0 0 0 0	Min 333 30 45 32 40 14 16 15
#9 #9 22 32 03 04 20 00 23 24 FG 3FG FI	i % ist Half: 3-6 50.0% // 10 Ohio State 89 ◆ Player Player Alexa Hart Shayla Cooper Kelsey Mitchell Sierra Calhoun Asia Doss Tori Mccov Makayla Waterman Team Team **Totals %** ist Half: 10-31 32.3% %** ist Half: 10-31 32.7% %** ist Half: 1-31 7.7% %** ist Half: 9-31 6-4.3%	f f g g g g g	Total FG-FG 5-6 6-11 9-21 3-13 1-6 2-2 5-8 2-2 33-69 1 half: i half: in half: in a Cruse	3-8 37.3 3-12 66. 3-Ptr A FG-FGA 0-0 1-4 5-11 1-7 0-3 0-0 1-3 0-0 1-8-28 75.6-10 60.6-13 46.	5% OT: 7% OT: FT-FTA 1-3 4-6 6-7 1-2 2-2 1-2 0-0 0-5 15-27 0% OT: 0% OT:	1-1 5-6 Reb Off 2 4 0 2 1 1 0 1 1 1 2 2-10 1-5	10 83.: ounds Def To 3 7 1 4 1 4 3 1 4 2 29 4	0.0 C	TP 11 17 29 8 4 5 11 4 89 same:	7-1 25-1 3 2 0 2 0 1 0 9	TO 0 8 5 0 1 1 1 1 1 1 1 1 1 7 59 4 8 8 2	Blk 3 0 0 0 1 5 17.8%	Stl 0 1 1 1 0 0 0 0 0 0 0 0 0 0 0 0 0 0 0	Min 333 30 45 32 40 14 16 15
#9 #9 22 32 03 04 20 00 23 24 FG 3FG FI Offici Atte	"% 1st Hair: 3-6 50/4 65/7 % 1st Hair: 1-214	5-3 f f g g g g g	Total FG-FG. 5-6 6-11 9-21 3-13 1-6 2-2 33-69 1 half: if	3-8 37.3 3-12 66. 3-Ptr A FG-FGA 0-0 1-4 5-11 1-7 0-3 0-0 1-3 0-0 1-3 0-0 1-3 0-0 1-3 0-0 1-3 0-0 8-28 11-28 75.5-10 60.5-13 46.	5% OT: 7% OT: 7% OT: 7% OT: 01: 02: 02: 02: 02: 02: 02: 02: 02: 02: 02	1-1 5-6 Reb Off 1 2 4 0 2 1 1 1 1 1 1 1-5 0-0	10 83.: ounds Def To 3 7 1 4 1 4 3 1 4 2 29 4	tt PF 5 2 1 4 4 4 4 4 4 5 3 1 1 2 2 5 5 2 2 3 3 1 2 2 3 3 1 2 3 3 3 1 2 3 3 3 1 2 3 3 3 1 2 3 3 3 1 2 3 3 3 1 2 3 3 3 3	TP 11 17 29 8 4 5 5 11 4 89 Same:	7-1 25-1 3 2 0 2 0 1 0 9 33-1 8-2 15-1	TO 0 8 5 0 1 1 1 1 1 1 1 1 7 59 4 8 2 2 7 5	Blk 3 0 0 0 1 1 77.8%	Stl 0 1 1 0 0 0 0 0 0 0 0 0 0 0 0 0 0 0 0	Min 333 30 45 32 40 14 16 15
#9 #9 22 32 03 04 20 00 23 24 FG Tedi Atte	1% is their: 3-6 50.7% is their: 2-14 50.7% is their: 2-14 50.7% // 10 Ohio State 89 • Player Alexa Hart Shayin Gooper Kelsey Mitchell Sierra Calhoun Asia Doss Tori Mccoy Kilara Lewis Makayla Waterman Team Totals (% is their: 1-13 7.7% % is their: 1-14 7.7% % is t	f f g g g g g	Total FG-FG. 5-6 6-11 9-21 3-13 1-6 2-2 33-69 1 half: if	3-8 37.3 3-12 66. 3-Ptr A FG-FGA 0-0 1-4 5-11 1-7 0-3 0-0 1-3 0-0 8-28 75.5-10 60.5-13 46	5% OT: 7% OT: FT-FTA 1-3 4-6 6-7 1-2 2-2 1-2 0-0 0-5 15-27 0% OT: 0% OT:	1-1 5-6 Reb Off 2 4 0 2 1 1 1 0 1 1 1 1-5 0-0	10 83.: ounds Def To 3 7 1 4 1 4 3 1 4 2 29 4	0.0 C	TP 11 17 29 8 4 5 5 11 4 89 8 6 8 6 8 6 8 6 8 6 8 6 8 6 8 6 8 6	7-1 25-1 3 2 0 2 0 1 0 9 33-1 8-2 15-1	TO 0 8 5 0 1 1 1 1 1 1 1 7 559 4 2 27 5	Blk 3 0 0 0 1 5 17.8%	Stl 0 1 1 0 0 0 0 0 0 0 0 0 0 0 0 0 0 0 0	Min 333 30 45 32 40 14 16 15

Official Basketball Box Sco Old Dominion vs #18/16	1iami					ics						
12/04/16 2:02 p.m. at Co	ral Gable	es, Fla.	(Watsc	o Cent	ter)							
Old Dominion 56 • 3-3												
	Total	3-Ptr		Reboi	unds							
** Player	FG-FGA	FG-FGA	FT-FTA	Off De	of Tot	PF	TP	A	то	Blk	StI	Min
01 Manaya Jones	· 4-10	0-0	1-4	3	6 9	3	9	0	2	1	1	30
02 Makayla Timmons	× 1-5	0-2	0-0		1 1	3	2	2	5	0	0	21
	* 8-16	3-5	5-6		4 5	4	24	3	4	0	3	37
	* 1-3	0-1	2-2		3 3	3	4	1	1	1	0	16
	* 6-12	0-0	0-1	3 1		4	12	3	3	1	1	36
00 Rhaven Kemp	0-2	0-1	0-0		1 1	1	0	3	5	0	2	16
04 Jessica Munoz	0-0	0-0	0-0		0 0	0	0	0	0	0	0	5
os Gianna Smith	1-4	1-2	2-4		0 1	2	5	0	1	0	1	22
14 Annika Holopainen	0-0	0-0	0-0		0 0	0	0	0	0	0	0	0+
20 Keyana Brown	0-2	0-2	0-2		0 0	0	0	0	0	0	0	8
34 Odegua Oigbokie	0-1	0-0	0-0		1 1	1	0	0	0	0	0	9
Team Totals	21-55	4-13	10-19	10.2	3 5	21	56	12	22	3	8	200
	nd half: 1	2-27 44.4		ne: 21-		.2%						ebounds
FT % 1st Half: 5-8 62.5% 2		-11 45.		ne: 4-1 ne: 10-								4
FT % 1st Half: 5-8 62.5% 2					19 52							
FT % 1st Half: 5-8 62.5% 2	nd half: 5	-11 45.	% Gan	ne: 10-	19 52 unds	.6%	TP	A	то	Blk	Sti	
FT % 1st Half: 5-8 62.5% 2 #18/16 Miami 66 • 7-1	nd half: 5	-11 45.	% Gan	Reboi	19 52 unds	.6% PF	TP 2	3	TO 1	Blk 0	Stl 2	4
FT % 1st Half: 5-8 62.5% 2 #18/16 Miami 66 • 7-1 ** Player	Total	3-Ptr	FT-FTA 2-2 7-10	Reboi Off De	unds ef Tot 1 3 3 3	PF 1 3	21	3	1 4	0	Sti 2 3	Min 23 34
#18/16 Miami 66 • 7-1 ## Player Keyanna Harris	Total FG-FGA	3-Ptr FG-FGA 0-2	FT-FTA	Reboi Off De 2 0	unds ef Tot 1 3 3 3 5 7	PF 1 3 3 3	2 21 18	3 5 2	4 2	0 0 1	Sti 2 3	Min 23 34 28
#18/16 Miami 66 • 7-1 #8 Player 00 Keyanna Harris 03 Jessica Thomas	Total FG-FGA 0-5 6-12 6-12 1-6	3-Ptr FG-FGA 0-2 2-4 0-1 0-1	FT-FTA 2-2 7-10 6-7 0-0	Rebor	unds ef Tot 1 3 3 3 5 7 1 2	PF 1 3 3 3 3	21 18 2	3 5 2 2	1 4 2	0 0 1	Stl 2 3 1 0	Min 23 34 28 23
FT % 1st Half: 5-8 62.5% 2 #18/16 Miami 66 ◆ 7-1 ## Player to Keyanna Harris Keyanna Harris Keyona Hayes Keyona Hayes Adrienne Motley Grykah Davenport	Total FG-FGA 0-5 6-12 1-6 4-8	3-Ptr FG-FGA 0-2 2-4 0-1 0-1 0-0	FT-FTA 2-2 7-10 6-7 0-0 0-2	Rebor Off De 2 0 2	unds ef Tot 1 3 3 3 5 7 1 2 4 5	PF 1 3 3 3 3 3 3	21 18 2 8	3 5 2 2 0	1 4 2 1 0	0 0 1 0 2	Stl 2 3 1 0 5	Min 23 34 28 23 24
FT% 1st telf: 5-8 62.5% 2 #18/16 Miami 66 • 7-1 ## Player 00 Keyanna Harris 03 Jessica Thomas 20 Keyona Hayes 23 Adrienne Motley 30 Erykah Davenport 01 Laura Cornelius	Total FG-FGA 0-5 6-12 1-6 4-8 1-3	3-Ptr FG-FGA 0-2 2-4 0-1 0-1 0-0 1-1	FT-FTA 2-2 7-10 6-7 0-0 0-2 0-0	Reboi Off De 2 0 2 1	unds ef Tot 1 3 3 3 5 7 1 2 4 5 0 0	PF 1 3 3 3 3 1	2 21 18 2 8 3	3 5 2 2 0 0	1 4 2 1 0 3	0 0 1 0 2 0	Stl 2 3 1 0 5 2	Min 23 34 28 23 24 22
FF % 1st Half: 5-8 62.5% 2 #18/16 Miami 66 • 7-1 ** Player O Keyanna Harris 3 Jessica Thomas 2 Keyona Hayes 2 Adrienne Motley 3 Erykah Davenport 1 Laura Cornellus 4 Shaneses Bailey	Total FG-FGA • 0-5 • 6-12 • 1-6 • 4-8 1-3 0-2	3-Ptr FG-FGA 0-2 2-4 0-1 0-1 0-0 1-1 0-1	FT-FTA 2-2 7-10 6-7 0-0 0-2 0-0 0-0	Reboil Off De 2 0 2 1 1 0 0	unds ef Tot 1 3 3 3 5 7 1 2 4 5 0 0 3 3	PF 1 3 3 3 3 1 0	2 21 18 2 8 3 0	3 5 2 2 0 0	1 4 2 1 0 3	0 0 1 0 2 0	Stl 2 3 1 0 5 2 0	Min 23 34 28 23 24 22 9
FT % 1st Half: 5-8 62.5% 2 #18/16 Miami 66 • 7-1 ## Player O Keyanna Harris J Jessica Thomas S Keyona Hayes Adrienne Motley Laura Comelius I Laura Comelius Nigia Greene	Total FG-FGA • 0-5 • 6-12 • 6-12 • 1-6 • 4-8 1-3 0-2 3-3	3-Ptr FG-FGA 0-2 2-4 0-1 0-1 0-0 1-1 0-1 1-1	FT-FTA 2-2 7-10 6-7 0-0 0-2 0-0 0-0 2-2	Reboil Off De 2 0 2 1 1 0 0 0 0 0 0 0 0 0 0 0 0 0 0 0	unds of Tot 1 3 3 3 5 7 1 2 4 5 0 0 3 3 2 2	PF 1 3 3 3 3 1 0 1	2 21 18 2 8 3 0	3 5 2 2 0 0 0	1 4 2 1 0 3 1	0 0 1 0 2 0 0	Stl 2 3 1 0 5 2 0 1	Min 23 34 28 23 24 22 9
FT % 1st Half: 5-8 62.5% 2 #18/16 Miaml 66 • 7-1 ## Player 0	Total FG-FGA - 0-5 - 6-12 - 1-6 - 4-8 1-3 0-2 3-3 0-0	3-Ptr FG-FGA 0-2 2-4 0-1 0-1 0-0 1-1 0-1 1-1 0-0	FT-FTA 2-2 7-10 6-7 0-0 0-2 0-0 2-2 0-0	Reboil 0	unds of Tot 1 3 3 3 5 7 1 2 4 5 0 0 3 3 2 2 0 0	PF 1 3 3 3 3 1 0 1 0 0	2 21 18 2 8 3 0 9	3 5 2 2 0 0 0 0	1 4 2 1 0 3 1 1	0 0 1 0 2 0 0 0	Sti 2 3 1 0 5 2 0 1 0	Min 23 34 28 23 24 22 9 17 2
FT % 1st Half: 5-8 62.5% 2 #18/16 Miami 66 • 7-1 ### Player ### Player ### Society of Miami 66 • 7-1 ### Player ### Society of Miami 66 • 7-1 #### Player #### Society of Miami 64 • 7-1 #### Laura Cornellus #### Shaneese Bailey #### Nigia Greene ##### Sarah Mortensen ###### Emse Hof	Total FG-FGA 0-5 6-12 1-6 4-8 1-3 0-2 3-3 0-0 1-6	3-Ptr FG-FGA 0-2 2-4 0-1 0-1 0-0 1-1 0-1 1-1 0-0 0-0	FT-FTA 2-2 7-10 6-7 0-0 0-2 0-0 0-2 1-2	Reboil Off De 2 0 2 1 1 1 0 0 0 0 0 2 2 1 1 1 1 0 0 0 0	unds ef Tot 1 3 3 3 5 7 1 2 4 5 0 0 3 3 2 2 0 0 4 6	PF 1 3 3 3 1 0 1 0 2	2 21 18 2 8 3 0 9 0	3 5 2 2 0 0 0 0	1 4 2 1 0 3 1 1 0	0 0 1 0 2 0 0 0 0	Sti 2 3 1 0 5 2 0 1 0 0 0	Min 23 34 28 23 24 22 9 17 2
FT % 1st Haif: 5-8 6.2.5% 2 HB/818 / 16 Miami 66 • 7-1 ## Player O Keyanna Harris O Keyanna Harris O Keyanna Harris Marris Marri	Total FG-FGA - 0-5 - 6-12 - 1-6 - 4-8 1-3 0-2 3-3 0-0	3-Ptr FG-FGA 0-2 2-4 0-1 0-1 0-0 1-1 0-1 1-1 0-0	FT-FTA 2-2 7-10 6-7 0-0 0-2 0-0 2-2 0-0	Reboil Off De 2 0 2 1 1 1 0 0 0 0 0 2 0 0 0 0 0 0 0 0	unds ef Tot 1 3 3 3 5 7 1 2 4 5 0 0 3 3 2 2 0 0 4 6 0 0	PF 1 3 3 3 3 1 0 1 0 0	2 21 18 2 8 3 0 9	3 5 2 2 0 0 0 0	1 4 2 1 0 3 1 1	0 0 1 0 2 0 0 0	Sti 2 3 1 0 5 2 0 1 0	Min 23 34 28 23 24 22 9 17 2
FT % 1st Isil: 5-8 6.2.5% 2 \$18/16 Miami 66 • 7-1 \$18/16 Miami 66 • 7-1 \$2 Player O Keyanna Harris O Keyanna Harris O Keyanna Horis O Keyanna Horis O Keyanna Horis O Keyanna Horis O Karana Horis O	Total FG-FGA 0-5 6-12 6-12 1-6 4-8 1-3 0-0 1-6 0-1	3-Ptr FG-FGA 0-2 2-4 0-1 0-1 0-1 1-1 0-0 0-0 0-0	FT-FTA 2-2 7-10 6-7 0-0 0-2 0-0 0-0 2-2 0-0 1-2 0-0	Rebon Off De 2 0 2 1 1 0 0 0 0 0 0 0 0 0 0 0 0 0 0 0	unds of Tot 1 3 3 3 5 7 1 2 4 5 0 0 3 3 2 2 0 0 4 6 0 0 6 6	PF 1 3 3 3 1 0 1 0 2 1	2 21 18 2 8 3 0 9 0 3 0	3 5 2 2 0 0 0 0 0	1 4 2 1 0 3 1 1 0 1	0 0 1 0 2 0 0 0 0 0	Sti 2 3 1 0 5 2 0 1 0 0 1 1	Min 23 34 28 23 24 22 9 17 2 15 3
FT % 1st Half: 5-8 6.2.5% 2 H8/16 Miami 66 • 7-1 ## Player O Keyanna Harris O Keyanna Harris O Keyona Hayes Marina Motley Elaura Cornelius Laura Cornelius Fixian Half Minder Mind Moterane Sense Hof Sarah Mortensen Esser Hof Skhalla Prather Team Totals	Total FG-FGA 0-5 6-12 6-12 1-6 4-8 1-3 0-2 3-3 0-0 1-6 0-1 22-58	3-Ptr FG-FGA 0-2 2-4 0-1 0-1 0-0 1-1 0-0 1-1 0-0 0-0 4-11	FT-FTA 2-2 7-10 6-7 0-0 0-2 0-0 0-0 2-2 0-0 1-2 0-0	Reboil 0 0 0 0 0 0 0 0 0 0 0 0 0 0 0 0 8 2	unds ef Tot 1 3 3 3 5 7 1 2 4 5 0 0 3 3 2 2 0 0 4 6 0 0 6 6 9 37	PF 1 3 3 3 3 1 0 0 1 0 2 1 1 18	2 21 18 2 8 3 0 9 0	3 5 2 2 0 0 0 0 0	1 4 2 1 0 3 1 1 0	0 0 1 0 2 0 0 0 0	Sti 2 3 1 0 5 2 0 1 0 0 0	Min 23 34 28 23 24 22 9 17 2 15 3
## 18/16 Miami 66 * 7-1 ## Player OK Keyanna Harris OK Miami Miam	Total FG-FGA 0-5 - 0-5 - 6-12 - 1-6 - 1-3 0-2 3-3 0-0 1-6 0-1 22-58 and half: 11 an	3-Ptr FG-FGA 0-2 2-4 0-1 0-1 0-0 1-1 0-0 0-0 1-1 0-0 0-0 4-11 5-33 45.3 3-7 42.9 0-15 66.	FT-FTA 2-2 7-10 6-7 0-0 0-2 0-0 1-2 0-0 1-2 0-0 18-25 6% Gar	Rebon Off De 2 0 2 1 1 0 0 0 0 0 0 0 0 0 0 0 0 0 0 0	unds ef Tot 1 3 3 3 5 7 1 2 4 5 0 0 3 3 2 2 0 0 4 6 0 6 6 6 9 37	PF 1 3 3 3 3 1 0 0 1 1 0 0 2 1 1 18 .9% .4%	2 21 18 2 8 3 0 9 0 3 0	3 5 2 2 0 0 0 0 0	1 4 2 1 0 3 1 1 0 1	0 0 1 0 2 0 0 0 0 0	Sti 2 3 1 0 5 2 0 1 0 0 0 1 1 15	Min 23 34 28 23 24 22 9 17 2 15 3
IT % is their. 5-8 6.25/m. 2 ##8/16 Miami 66 • 7-1 ## Player OK Keyanna Harris OK Keyanna Harris OK Keyanna Harris OK Keyanna Harris ### Addressed #### Addressed #### Addressed #### Addressed #### Addressed #### Addressed ##### Addressed ##### Addressed #################################	Total FG-FGA 0-5 0-5 1-6 12 3-3 0-0 1-6 0-1 22-58 and half: 11 castle, Manual FG-FGA 1-1 1-1 1-1 1-1 1-1 1-1 1-1 1-1 1-1 1-	3-Ptr FG-FGA 0-2 2-4 0-1 0-1 0-1 0-1 1-1 0-0 0-0 0-0 4-11 5-33 45.3 3-7 42.9 -15 66.	FT-FTA 2-2 7-10 6-7 0-0 0-2 0-0 1-2 0-0 1-2 0-0 18-25 6 Gar	Reboil Off De 2 0 2 1 1 1 0 0 0 0 0 2 0 0 8 2 0 0 8 2 0 0 0 8 2 0 0 0 0	unds ef Tot 1 3 3 3 5 7 1 2 4 5 0 0 3 3 2 2 0 0 4 6 0 6 6 6 9 37	PF 1 3 3 3 3 1 0 0 1 1 0 0 2 1 1 18 .9% .4%	2 21 18 2 8 3 0 9 0 3 0	3 5 2 2 0 0 0 0 0	1 4 2 1 0 3 1 1 0 1	0 0 1 0 2 0 0 0 0 0	Sti 2 3 1 0 5 2 0 1 0 0 0 1 1 15	Min 23 34 28 23 24 22 9 17 2 15 3 200 200 200 200 200 200 200 200 200 2
##8/16 Mami 66 • 7-1 ##8/16 Mami 66 • 7-1 ##B/16 Mami 67 Mam	Total FG-FGA	3-Ptr FG-FGA 0-2 2-4 0-1 0-1 0-1 1-1 0-0 0-0 1-1 1-1 0-0 0-0	FT-FTA 2-2 7-10 6-7 0-0 0-2 0-0 1-2 0-0 18-25 6 Gar	Reboto off De 2 0 0 0 0 0 0 0 0 0 0 0 0 0 0 0 0 0 0	unds Tot 1 3 3 3 3 5 5 1 1 2 2 4 5 0 0 0 0 3 2 2 2 0 0 0 6 6 6 6 6 9 37 5 8 37 11 36 22 5 72	PF 1 3 3 3 3 1 0 0 1 1 0 2 1 1 18 4 4 % 6 4 % 6 1 0 %	2 21 18 2 8 3 0 9 0 3 3 0	3 5 2 2 0 0 0 0 0 1 0	1 4 2 1 0 3 1 1 1 0 1 1 1	0 0 1 0 2 0 0 0 0 0 1 0 4	Sti 2 3 1 0 5 2 0 0 1 1 15 R	Min 23 34 28 23 24 22 9 17 2 15 3 200 2000 2000 66
FIT is talet. 58 6.25.90 2.59.00 2.59.	Total FG-FGA 0-5 - 0-5 - 6-12 - 1-6 - 12 - 1-6 - 12 - 1-6 - 12 - 1-6 - 12 - 1-6 - 1-3 - 0-0 - 1-6 - 1-6 - 1-1 - 1-	3-Ptr FG-FGA 0-2 2-4 0-1 0-1 1-1 0-0 1-1 1-1 1-1 0-0 0-0 4-11 5-33 45.: 3-7 42.9 1-15 66.: 5 Merritt tiami-Non	FT-FTA 2-2 7-10 6-7 0-0 0-2 0-0 2-2 0-0 1-2 0-0 18-25 6 Gar	Rebot Off De 2	unds ef Tot 1 3 3 3 5 7 1 2 4 5 0 0 3 3 2 2 0 0 4 6 0 6 6 6 9 37	PF 1 3 3 3 3 1 0 0 1 1 0 2 1 1 18 1.9% 4% 6.0%	2 21 18 2 8 3 0 9 0 3 3 0	3 5 2 2 0 0 0 0 0 0 1 0	1 4 2 1 0 3 1 1 0 1 1 1	0 0 1 0 2 0 0 0 0 0 1 0 4	Sti 2 3 1 0 5 5 2 0 1 1 15 R	Min 23 34 28 23 24 22 9 17 2 15 3 200 Okaadball sebounds

Official Basketball Box S Lovola Chicago vs #14/1			ne Tota	als Fi	nal	Staf	tist	ics						
12/06/16 11:00 a.m. at			es, Fla.	. (Wats	со С	Cent	er)							
				•			•							
Loyola Chicago 43 • 0-8														
		Total	3-Ptr FG-FGA	l — —.		boun Def		ı						
## Player		FG-FGA	n-2	7-4	Off	Def 4	Tot 4	PF 1	TP 12	A	TO 4	Blk 0	StI	Min 34
	f	1-3	0-2	0-0	3	4	7	2	2	1	0	0	0	
33 Lee Williams 10 Kaitlyn Williams	f	2-8	2-6	0-0	0	0	0	0	6	0	2	0	1	19 31
12 Citiana Negatu	q	1-5	0-0	3-5	1	0	1	0	5	0	4	0	1	31
31 Miva Williams	9	0-2	0-0	0-0	0	2	2	0	0	0	1	0	0	11
03 Kianna Mavers	9	0-0	0-0	0-0	0	1	1	0	0	0	0	1	0	3
os Tiara Wallace		3-5	1-1	0-0	0	1	1	2	7	4	2	0	1	19
11 Brandi Segars		1-10	0-1	1-2	1	3	4	1	3	3	2	1	2	28
22 Kiana Coomber		3-6	1-2	1-2	0	4	4	1	8	0	4	0	0	24
Team					3	4	7		Ť		2		Ť	
Totals		16-52	4-14	7-13	8	23	31	7	43	9	21	2	5	200
FG % 1st Half: 8-23 34.8%	2nc	half: 8	29 27.6	5% Gar	ne: :	16-52	30	1.8%						Deadball
3FG % 1st Half: 2-7 28.6%	2nd	half: 2	-7 28.6	5% Gar	ne:	4-14	28	.6%						ebounds
FT % 1st Half: 4-6 66.7%	2nc	half: 3	-7 42.9	9% Gar	ne:	7-13	53	1.8%						3
#14/16 Miami 81 • 8-1														
		Total	3-Ptr		Rel	boun	ds							
** Player		FG-FGA	FG-FGA	FT-FTA	orr	Def	Tot	PF	TP	Α	то	Blk	Stil	Min
00 Kevanna Harris	f	2-3	0-1	0-0	0	3	3	2	4	1	0	0	2	18
20 Kevona Haves	f	2-2	0-0	1-2	1	5	6	2	5	1	0	1	1	18
30 Erykah Davenport	f	5-6	0-0	0-0	5	4	9	2	10	0	1	1	0	14
03 Jessica Thomas	g	2-9	0-5	0-0	0	4	4	0	4	5	2	0	2	26
23 Adrienne Motley	9	5-14	2-7	0-0	1	1	2	0	12	3	1	2	2	26
01 Laura Cornelius		5-8	2-5	1-1	0	0	0	2	13	2	1	0	2	18
04 Shaneese Bailey		3-5	0-1	1-1	0	3	3	0	7	2	1	0	1	16
os Nigia Greene		5-9	4-8	0-0	1	3	4	1	14	2	1	0	3	22
12 Sarah Mortensen		2-6	2-4	0-0	3	3	6	3	6	3	1	0	0	12
21 Emese Hof		1-5	0-0	0-0	2	1	3	2	2	1	3	3	1	13
25 Khaila Prather		0-3	0-0	2-6	3	2	5	1	2	0	1	0	0	10
51 Serena-Lynn Geldof		1-1	0-0	0-0	0	0	0	2	2	0	1	0	1	7
Team Totals		33-71	10-31	5-10	17	31	48	17	81	20	13	7	15	200
					1/	21	48	1/	61	20	13	/	12	200
FG % 1st Half: 13-37 35.1%		half: 20				33-71								Deadball
3FG % 1st Half: 3-16 18.8% FT % 1st Half: 3-6 50.0%		half: 7-	15 46.7 -4 50.0		ne: :	10-31 5-10	. 32 50	1.3%					R	ebounds 3
				Gui		_ 10	-							
Officials: Maj Forsberg, Pualani Si														
Technical fouls: Loyola Chicago-N Attendance: 4989	one.	#14/16	nami-Nor	ne.										
Program record for home attenda	nce													
Score by periods	1st	2nd 3rd	4th	Total				In	0	,,	2nd	Fi		
	11	11 8	13	43		Point	s	Paint	T/	0 0	Chano	e Bn	aak	Bench
	20	12 29	20	81		LUC		20 38	1		5 12	1	9	18 46
	_													
Last FG - LUC 4th-04:10, UM 4th-00: Largest lead - LUC by 2 1st-04:13, UI	19. M by	38 4th-00-	19						core t ead ch					
LUC led for 00:14. UM led for 36:09.	Gami	was tied	for 03:36.						end C	ge	u - 2	un Nes		



20 Vai 23 Chi 21 Mia 21 Kee 11 Cai 12 Olu 24 Ale 25 Jor 34 Olu	yer ra Goode nessa Neal ance Graham t Crooms ena Samuels ndice Beverly iwadamilol Oloyede xis Taylor dan Meaur Pickett	f f c g	Total FG-FGA 2-9 1-4 2-6 2-12 4-9 3-4	3-Ptr FG-FGA 1-5 0-1 0-0 1-4	FT-FTA 1-2 0-0		Def 2		PF 2	TP 6	Α 0	TO 2	Blk 1	Stl 3	Min 32
14 Tia 20 Vai 23 Chi 21 Kei 21 Cai 12 Olt 24 Ale 25 Jor 34 Olt	ra Goode nessa Neal ance Graham a Crooms ena Samuels ndice Beverly wadamilol Oloyede xis Taylor	f c g	2-9 1-4 2-6 2-12 4-9	1-5 0-1 0-0	1-2	1								3	
20 Vai 23 Chi 21 Mia 21 Kee 11 Cai 12 Olu 24 Ale 25 Jor 34 Olu	nessa Neal ance Graham a Crooms ena Samuels ndice Beverly awadamiloi Oloyede xis Taylor	f c g	1-4 2-6 2-12 4-9	0-1 0-0									1		
23 Chi 21 Mia 21 Kei 21 Cai 22 Olu 24 Ale 25 Jor 34 Olu	ance Graham crooms ena Samuels ndice Beverly wadamilol Oloyede xxis Taylor	9	2-6 2-12 4-9	0-0	0-0				3						
01 Mia 21 Kei 11 Cai 12 Olu 24 Ale 25 Jor 34 Olu	e Crooms ena Samuels ndice Beverly iwadamilol Oloyede xis Taylor	g	2-12 4-9		0-2	3	0	0	2	2	1	0	1	0	18
21 Kee 11 Cai 12 Olu 24 Ale 25 Jor 34 Olu	ena Samuels ndice Beverly wadamilol Oloyede xis Taylor		4-9		0-2	1	2	3	1	5	2	2	0	2	29
11 Cai 12 Olu 24 Ale 25 Jor 34 Olu	ndice Beverly wadamilol Oloyede xis Taylor	q		0-3	0-2	0	2	2	2	8	0	4	0	3	36
12 Olu 24 Ale 25 Jor 34 Olu	wadamilol Oloyede xis Taylor			0-3	0-0	1	0	1	2	6	1	4	0	0	16
Ale S Jor OL	xis Taylor		0-2	0-0	1-2	0	0	0	1	1	0	0	0	0	10
s Jor			1-3	0-0	1-2	2	3	5	0	3	0	0	1	0	25
34 OIL		-	0-1	0-0	0-0	0	0	0	0	3	0	0	0	1	23
	waseun Adeniii		0-0	0-0	0-0	0	0	0	0	0	0	0	0	0	2
Tea		-	0-0	0-0	0-0	0	3	3		- 0	U	2	U	U	- 2
	als	-	15-50	2-13	3-12			23	13	35	4	15	4	10	200
e Pla				3-Ptr FG-FGA		Off		Tot		TP	А	то		Stl	Min
	yanna Harris	f	2-4	1-2	1-3	3	1	4	1	6	2	0	0	3	17
	yona Hayes	f	2-3	0-1	0-1	0	3	3	1	4	0	1	0	0	17
	kah Davenport	f	6-7	0-0	3-4	3	1	4	0	15	0	2	0	2	18
	sica Thomas	g	2-8	1-5	0-0	0	2	2	0	5	5	3	0	3	24
	rienne Motley	q	6-9	3-4	0-0	1	2	3	1	15	2	0	0	0	21
	ıra Cornelius aneese Bailev		2-8 0-2	1-5 0-1	0-0 2-2	2	2	4	2	5	3	2	0	0	21
	aneese Bailey ila Greene		2-7	1-4	0-0	0	1	1	1	5	1	2	0	0	19
	rah Mortensen		2-7	2-3	0-0	2	5	7	3	6	1	0	0	0	19
	vdia Petithomme		0-0	0-0	0-0	0	0	ó	0	0	2	1	0	0	3
	ese Hof		4-6	0-0	0-0	2									
									1	8	1	1		0	
	da Williams		1-1	0-0	0-0	1	4	6	1	8	1	1	1	0	15
22 Za				0-0	0-0					2			1		15
z Zai	da Williams		1-1			1	2	3	1	2	0	0	1	0	15

	icial Basketball Box S ine vs #11/11 Miami /20/16 5:00 p.m. at								ıcs						
1a	ine 51 • 7-6														
			Total	3-Ptr		Reb	oun	ds .							
	Player		FG-FGA	FG-FGA	FT-FTA	Off	Def	Tot	PF	TP	Α	TO	Blk	Sti	Min
3	Laia Sole	f	3-4	0-0	0-0	0	- 1	1	- 1	6	0	- 2	0	0	17
1	Fanny Wadling	f	1-2	0-1	1-3	0	1	1	1	3	3	0	1	1	32
2	Blanca Millan	g	0-3	0-2	0-0	0	0	0	2	0	0	0	0	1	11
3	Tanesha Sutton	9	3-6	1-2	6-7	3	3	6	3	13	2	2	0	0	30
2	Sigi Koizar	9	2-13	1-10	2-2	0	2	2	1	7	4	3	0	0	28
3	Naira Caceres		0-3	0-0	0-0	0	0	0	1	0	0	2	0	2	24
4	Maddy Mcvicar		0-0	0-0	0-0	0	0	0	1	0	0	0	0	0	3
5	T. Stojsavljevic		1-1	0-0	0-0	0	0	0	0	2	0	1	0	1	6
0	Julie Brosseau		4-11	2-6	0-0	0	0	0	2	10	0	0	0	1	21
1	Sheraton Jones		1-3	0-0	2-4	3	2	5	0	4	0	0	0	0	11
1	Anita Kelava		1-1	0-0	2-2	0	2	2	1	4	0	1	0	0	12
2	I. Hernandez Pepe		1-2	0-1	0-0	1	0	1	0		0	0	0	0	2
3	Kirsten Johnson		0-0	0-0	0-0	0	0	0	0	0	0	1	0	0	3
	Team Totals		17-49	4-22	13-18	9	14	23	13	51	9	15	1	6	200
1	1/11 Miami 76 • 11-	1	Total	3-Ptr			oun								
	Player		FG-FGA	FG-FGA	FT-FTA	Off	Def	Tot	PF	TP	Α	TO	Blk	Sti	Min
0	Keyanna Harris	f	4-6	1-1	0-0	1	1	2	2	9	0	3	0	1	24
0	Keyona Hayes	f	2-7	0-0	2-2	6	3	9	3	6	1	2	1	0	24
0	Erykah Davenport	f	5-7	0-0	1-2	5	- 5	10	2	11	1	2	0	0	23
3	Jessica Thomas	9	5-14	1-6	1-1	0	5	5	0	12	7	0	0	1	31
3	Adrienne Motley	g	8-9	3-3	2-2	0	1	1	1	21	3	1	0	0	29
1	Laura Cornelius		2-6	0-1	2-2	2	0	2	3	6	2	2	0	1	19
4	Shaneese Bailey Nigia Greene		0-1 2-3	1-2	0-0	0	2	1	2	5	1	1	0	1	11
5	Nigia Greene Sarah Mortensen		0-2	0-2	0-0	0	0	0	1	0	1	2	0	0	
5	Nevdia Petithomme		0-2	0-2	0-0	0	0	0	0	0	0	0	0	0	11
1	Fmese Hof		3-5	0-0	0-0	0	2	2	3	6	1	0	1	0	14
2	Zada Williams		0-0	0-0	0-0	0	0	0	0	0	0	0	0	0	1
5	Khaila Prather		0-0	0-0	0-0	0	0	0	1	ő	0	0	0	0	2
1	Serena-Lynn Geldof		0-0	0-0	0-0	0	1	1	0	0	0	0	0	0	2
	Team					0	4	4		-		1		-	
FG	Totals 1% 1st Half: 17-30 56.7% 1% 1st Half: 2-6 33.3% 1% 1st Half: 5-5 100.0 1als: Edward Sidlasky, Fatou	2ni	d half: 3	-9 44.4 -4 75.0	1% Gan			40	.7% i.0% i.9%	76	17	14	2		200 Deadball sebounds 1
ech	inical fouls: Maine-None. #1 indance: 624	1/11	Miami-No	ne.		rut.									
	re by periods	1st	2nd 3rd		Total 51		Point	c	In Paint	O T/	ř c	2nd hano	Fa o Pro	st	Rench
co	ne	21	20 13		76		MAIN		14	1	5	12		5	22
ico					70		UM		40	2	L	14	1	0	17
ico	/11 Miami	21	20 13												

Official Basketball Box #7/7 Florida State vs : 12/29/16 7:00 p.m. at	#11/:	11 Miai	mi					cs						
#7/7 Florida State 81	• 13-	1, 1-0	ACC											
		Total	3-Ptr			ooun								
** Player			FG-FGA	FT-FTA	Off		Tot		TP		TO		Stl	Min
20 Shakayla Thomas	f	5-16	0-0	4-6	6	5	11	3	14	0	2	0	1	27
23 Ivey Slaughter	f	1-3	0-1	1-2	1	1	2	5	3	3	3	0	2	22
10 Leticia Romero	9	7-11	3-6	2-2	0	3	3	0	19	6	2	0	4	30
2 Brittany Brown	9	3-8	0-2	4-5	4	3	7	1	10	4	3	0	1	35
12 Imani Wright	9	7-13	4-7	1-1	0	4	4	2	19	1	0	0	1	36
1 A'Tyanna Gaulden		0-0	0-0	1-2	0	0	0	1	1	0	0	0	0	2
11 Maria Conde		1-3	0-2	0-0	0	1	1	1	2	1	0	0	0	14
3 Nausia Woolfolk		0-0	0-0	0-0	0	0	0	0	0	0	1	0	0	1
4 Nicole Ekhomu		0-0	0-0	0-0	0	0	0	1	0	0	0	0	0	2
s Ama Degbeon		0-0	0-0	0-0	0	0	0	2	0	0	2	0	0	4
12 Kai James		0-1	0-0	0-0	2	2	4	0	0	0	0	0	0	5
60 Chatrice White		5-11	0-3	3-3	6	4	10	2	13	0	1	1	0	22
Team					1	0	1							
Totals		29-66	7-21	16-21	20	23	43	18	81	15	14	1	9	200
#11/11 Miami 66 • 11	-2, 0	Total	3-Ptr			ooun								
ee Player			FG-FGA	FT-FTA		Def	Tot	PF	TP		TO		Stl	Min
o Keyanna Harris	f	1-2	0-0	3-4	2	2	4	1	5	3	1	0	2	18
No Keyona Hayes	f	1-4	0-1	0-2	1	0	1	0	2	0	2	0	1	18
Erykah Davenport	f	0-3	0-0	0-0	0	1	1	1	0	1	2	0	0	17
3 Jessica Thomas	9	7-12	4-6	2-3	0	3	3	1	20	1	6	0	1	36
3 Adrienne Motley	q	6-11	4-7	2-4	0	1	1	2	18	1	1	0	0	35
1 Laura Cornelius		0-4	0-1	2-2	1	4	5	3	2	2	3	0	2	23
o4 Shaneese Bailey		0-0	0-0	0-0	0	0	0	2	0	0	0	0	0	5
s Nigia Greene		1-3	1-3	0-0	0	1	1	1	3	1	2	0	0	11
12 Sarah Mortensen		0-1	0-1	0-0	0	1	1	1	0	3	1	0	0	8
Emese Hof		5-7	0-0	2-4	0	6	6	5	12	0	0	0	1	25
		2-2	0-0	0-0	2	0	2	U	4	U	0	U	U	4
Team Totals		23-49	9-19	11-19		19	25	17	66	14	18	2	7	200
FG % 1st Half: 12-26 46.29 3FG % 1st Half: 6-12 50.09 FT % 1st Half: 1-4 25.09	% 2nd	half: 11 half: 3	-23 47.8 3-7 42.9 3-15 66.7	1% Gar 1% Gar	ne: 2 ne: 1	3-49 9-19	46		001	14	10	_		Deadbour Sebouri
Officials: Bryan Burnette, Luis Fechnical fouls: #7/7 Florida S Attendance: 1780	tate-No	ne. #11/	11 Miami-											
Score by periods	1st			Total		Point		In Paint	O T/		2nd hance	Fa Bre		Bench
#7/7 Florida State	19	13 28		81		FS		30	ż	9	20	8	3	16
#11/11 Miami ast FG - FS 4th-02:46. UM 4th-01	12	19 14	21	66		UM		18	1	3	4 D time	. !	5	21
arcest lead - FS by 22 4th-05:42.		1 1st-09:2	2. or 00:38.								d - 1 t			

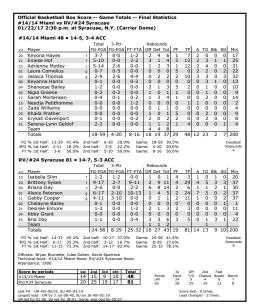
01/02/17 7:00 PM at Pe		sen Eve		nter (Pi	ttsb	urg	h, F	Pa.)						
#14/11 Miami 82 • (12-	2, :	I-1 ACC	3-Ptr		D - 1	noun								
# Player			FG-FGA	ET ETA				PF	TP		то	DIII	CH	Min
Kevanna Harris	ſ	1-4	0-2	0-0	1	5	6	2	2	1	1	0	1	22
Keyanna Harris Keyona Haves	1	3-7	0-1	0-2	1	3	4	2	6	2	0	1	2	15
Erykah Davenport		4-7	0-0	0-0	5	1	6	3	8	1	1	î	2	21
3 Jessica Thomas	a	3-7	0-1	4-4	0	3	3	0	10	3	3	0	1	28
3 Adrienne Motley	9	3-7	1-3	0-2	0	2	2	3	7	4	0	0	1	2
1 Laura Cornelius		8-8	6-6	2-2	0	2	2	0	24	3	5	0	0	21
4 Shaneese Bailey		2-2	0-0	2-2	1	0	1	1	6	0	1	0	1	9
s Nigia Greene		1-4	1-4	2-2	2	1	3	0	5	1	1	0	1	13
2 Sarah Mortensen		1-4	0-2	1-2	0	1	1	2	3	0	0	0	1	11
s Neydja Petithomme		0-1	0-0	1-2	0	1	1	1	1	0	0	0	1	
n Emese Hof		4-6	0-0	0-1	1	0	1	1	8	4	1	0	0	17
2 Zada Williams		0-0	0-0	0-0	0	0	0	0	0	0	0	0	0	- 3
s Khaila Prather		0-1	0-0	0-0	1	1	2	0	0	0	1	0	1	6
Serena-Lynn Geldof Team		1-1	0-0	0-0	0	1	1	1	- 4	0	1	0	U	
Totals	_	31-59	8-19	12-19		24	36	10	82	10	15	2	12	200
Player			3-Ptr FG-FGA		Off	ouni Def	Tot	PF	TP	А		Blk	StI	
2 Destinie Gibbs	f	FG-FGA 3-7	FG-FGA 0-2	0-0	Off 0	Def 3	Tot 3	0	6	2	5	0	0	32
2 Destinie Gibbs 30 Brenna Wise	f	FG-FGA 3-7 1-6	FG-FGA 0-2 0-3	0-0 5-6	Off 0 4	Def 3 4	Tot 3 8	0	6 7	2	5	0	0	32 2!
Destinie Gibbs Brenna Wise Brandi Harvey-Carr	f c	7-7-1-6-10	FG-FGA 0-2 0-3 1-3	0-0 5-6 1-1	0 4 4	3 4 2	3 8 6	0 0 3	6 7 14	1 2	5 4 2	0 1 0	0	32 25 28
Destinie Gibbs Brenna Wise Brandi Harvey-Carr Aysia Bugg	f c	3-7 1-6 6-10 1-10	0-2 0-3 1-3 1-2	0-0 5-6 1-1 0-0	0 4 4 0	3 4 2	Tot 3 8 6	0 0 3 2	6 7 14 3	2 1 2 3	5 4 2 4	0 1 0	0 0 1 0	25 25 25 25 25
Destinie Gibbs Brenna Wise Brandi Harvey-Carr Aysia Bugg Jasmine Whitney	f c	3-7 1-6 6-10 1-10 3-8	FG-FGA 0-2 0-3 1-3 1-2 1-3	0-0 5-6 1-1 0-0 1-2	Off 0 4 4 0 1	3 4 2 1	3 8 6 1 4	0 0 3 2 2	6 7 14 3 8	2 1 2 3 5	5 4 2 4 4	0 1 0 1	0 0 1 0 2	25 25 25 27 27 37
Destinie Gibbs Brenna Wise Brandi Harvey-Carr Aysia Bugg Jasmine Whitney Kauai Bradley	f c	3-7 1-6 6-10 1-10 3-8 1-2	FG-FGA 0-2 0-3 1-3 1-2 1-3 0-1	0-0 5-6 1-1 0-0 1-2 0-0	0 4 4 0 1	3 4 2 1 3	Tot 3 8 6 1 4	0 0 3 2 2 3	6 7 14 3 8 2	2 1 2 3 5	5 4 2 4 4 3	0 1 0 1 1	0 0 1 0 2 1	25 28 22 23 33
Destinie Gibbs Brenna Wise Brandi Harvey-Carr Aysia Bugg Jasmine Whitney Kauai Bradley Cassidy Walsh	f c	7 1-6 6-10 1-10 3-8 1-2 2-4	FG-FGA 0-2 0-3 1-3 1-2 1-3 0-1 2-4	0-0 5-6 1-1 0-0 1-2 0-0 0-2	0 4 4 0 1 0	Def 3 4 2 1 3 1	Tot 3 8 6 1 4 1 2	0 0 3 2 2 3 3	6 7 14 3 8 2 6	2 1 2 3 5 0 2	5 4 2 4 4 3 2	0 1 0 1 1 0 0	0 0 1 0 2 1	25 25 25 25 27 37 17
Destinie Gibbs Brenna Wise Brandi Harvey-Carr Aysia Bugg Jasmine Whitney Kauai Bradley Cassidy Walsh Alayna Gribble	f c	3-7 1-6 6-10 1-10 3-8 1-2	FG-FGA 0-2 0-3 1-3 1-2 1-3 0-1	0-0 5-6 1-1 0-0 1-2 0-0	0 4 4 0 1	3 4 2 1 3	Tot 3 8 6 1 4	0 0 3 2 2 3	6 7 14 3 8 2	2 1 2 3 5	5 4 2 4 4 3	0 1 0 1 1	0 0 1 0 2 1	32 25 22 22 32 13 13
Destinie Gibbs Brenna Wise Brandl Harvey-Carr Aysia Bugg Jamine Whitney Kauai Bradley Cassidy Walsh Alayna Gribble Madison Serio	f c	7 1-6 6-10 1-10 3-8 1-2 2-4 0-2	FG-FGA 0-2 0-3 1-3 1-2 1-3 0-1 2-4 0-2	0-0 5-6 1-1 0-0 1-2 0-0 0-2 0-0	Off 0 4 4 0 1 0 1 0	3 4 2 1 3 1 1	Tot 3 8 6 1 4 1 2	0 0 3 2 2 3 3 0	6 7 14 3 8 2 6 0	2 1 2 3 5 0 2	5 4 2 4 4 3 2 0	0 1 0 1 1 0 0	0 0 1 0 2 1 1	32 28 22 32 13 13
2 Destinie Gibbs 8 Brenna Wise 4 Brandi Harvey-Carr 2 Aysia Bugg 3 Jasmine Whitney 5 Kauai Bradley 0 Cassidy Walsh 3 Alayna Gribble 4 Madison Serio 2 Kallista Walters Team	f c	FG-FGA 3-7 1-6 6-10 1-10 3-8 1-2 2-4 0-2 0-0 2-3	FG-FGA 0-2 0-3 1-3 1-2 1-3 0-1 2-4 0-2 0-0 0-0	0-0 5-6 1-1 0-0 1-2 0-0 0-2 0-0 0-0 0-0	Off 0 4 4 0 1 0 1 0 0 0 1	3 4 2 1 3 1 1 0 0 2	Tot 3 8 6 1 4 1 2 0 0 2 2	0 0 3 2 2 3 3 0 2	6 7 14 3 8 2 6 0 0	2 1 2 3 5 0 2 0 0 2	5 4 2 4 4 3 2 0 1	0 1 0 1 1 0 0 0	0 0 1 0 2 1 1 0 0	32 21 22 32 31 11
22 Destinie Gibbs 30 Brenna Wise 44 Brandi Harvey-Carr 52 Aysia Bugg 55 Aguai Bradley 56 Kauai Bradley 56 Cassidy Walsh 51 Alayna Gribble 56 Madison Serio 52 Kallista Walters 56 Team 67 Totals	f c	7 1-6 6-10 1-10 3-8 1-2 2-4 0-2 0-0	FG-FGA 0-2 0-3 1-3 1-2 1-3 0-1 2-4 0-2 0-0	0-0 5-6 1-1 0-0 1-2 0-0 0-2 0-0 0-0 0-0 7-11	Off 0 4 4 0 1 0 1 0 0 0 1	Def 3 4 2 1 3 1 1 0 0 2 1	Tot 3 8 6 1 4 1 2 0 0 2 2 2	0 0 3 2 2 3 3 0 2	6 7 14 3 8 2 6 0	2 1 2 3 5 0 2 0 0 2	5 4 2 4 4 3 2 0 1	0 1 0 1 1 0 0 0	0 0 1 0 2 1 1 0 0	32 21 22 32 31 11
2 Destinie Gibbs Derena Wise Brand Harvey-Carr 2 Aysia Bugg 3 Jasmine Whitney 5 Kauaii Bradiey 0 Cassidw Walsh Allayna Gribble 2 Allayna Gribble 1 Allayna Gribble 1 Allayna Gribble 2 Kalista Walters Team Totals 7 Gw 1st Hair. 9-25 7 % 1st Hair. 9-25 7 % 1st Hair. 3-6 6 % 1st Gentler (R), Dennis (Ricaler, Sue Blauch (R), Dennis	f c g q 2nd	FG-FGA 3-7 1-6 6-10 1-10 3-8 1-2 2-4 0-0 2-3 19-52 half: 10 half: 3 half: 5 ayo, Gina	FG-FGA 0-2 0-3 1-3 1-3 0-1 2-4 0-2 0-0 0-0 5-20 5-20 7.7.0 11 27.3 -8 62.5 Cross	0-0 5-6 1-1 0-0 1-2 0-0 0-2 0-0 0-0 0-0 7-11 % Gar	Off 0 4 4 0 1 0 1 0 0 0 1 1 1 0 1 1 1 0 1 1 1 1	Def 3 4 2 1 3 1 1 0 0 2 1 18 9-52	Tot 3 8 6 1 4 1 2 0 0 2 2 2 29	0 0 3 2 2 3 3 0 2	6 7 14 3 8 2 6 0 0	2 1 2 3 5 0 2 0 0 2	5 4 2 4 4 3 2 0 1	0 1 0 1 1 0 0 0 0	0 0 1 0 2 1 1 0 0 1	32 25 25 32 11 11 20 20 20 20
22 Destinie Gibbs Brenna Wise Brandi Harvey-Carr Aysia Bugi Brandi Harvey-Carr Aysia Bugi Kaual Bradley Cassidy Walsh Alayna Gribble Madison Serio Kalaista Walters Totals For % 1st Huft 9-25 56,0% For % 1st Huft 9-25 36,0% For % 1st Huft 9-25 36,0% For % 1st Huft 9-25 36,0% For % 1st Huft 9-12 36,0%	f c g g q 2nd	FG-FGA 3-7 1-6 6-10 1-10 3-8 1-2 2-4 0-2 0-0 2-3 19-52 half: 10 half: 3 half: 5 ayo, Gina Pittsburgh	FG-FGA 0-2 0-3 1-3 1-2 1-3 0-1 2-4 0-2 0-0 0-0 5-20 -27 37.0 11 27.3 -8 62.5 Cross	0-0 5-6 1-1 0-0 1-2 0-0 0-2 0-0 0-0 0-0 7-11 % Gar % Gar	Off 0 4 4 0 1 0 1 0 0 0 1 1 1 0 1 1 1 0 1 1 1 1	Def 3 4 2 1 3 1 1 0 0 2 1 18 9-52 5-20	Tot 3 8 6 1 4 1 2 0 0 2 2 2 29	0 0 3 2 2 3 3 0 2 2 2 17 .5% .6%	6 7 14 3 8 2 6 0 0 4	2 1 2 3 5 0 2 0 0 2	5 4 2 4 4 3 2 0 1 0 1 26	0 1 0 1 1 1 0 0 0 0 0 1	0 0 1 0 2 1 1 0 0 1	32 25 28 22 32 13 17 5 24 200 Deadb
22 Destinie Gibbs Brenna Wise Brenna Wise Brenna Harvey-Carr Brenna Harvey-Carr Signature Signat	f c g g q 2nd	FG-FGA 3-7 1-6 6-10 1-10 3-8 1-2 2-4 0-2 0-0 2-3 19-52 half: 10 half: 3 half: 5 ayo, Gina Pittsburgh	FG-FGA 0-2 0-3 1-3 1-2 1-3 0-1 2-4 0-2 0-0 0-0 5-20 5-20 -27 37.0 11 27.3 -8 62.5 Cross 1-None.	0-0 5-6 1-1 0-0 1-2 0-0 0-2 0-0 0-0 0-0 7-11 % Gar	0ff 0 4 4 0 1 1 0 0 1 1 1 1 1 1 1 1 1 1 1 1 1 1	Def 3 4 2 1 3 1 1 0 0 2 1 18 9-52 5-20	Tot 3 8 6 1 4 1 2 0 0 2 2 2 2 9	0 0 3 2 2 3 3 0 2 2 2	6 7 14 3 8 2 6 0 0	2 1 2 3 5 0 2 0 0 2 17	5 4 2 4 4 3 2 0 1	0 1 0 1 1 1 0 0 0 0 0 1 1 4	0 0 1 0 2 1 1 0 0 1	33 29 28 22 33 11 11 11 20 20 20 20 20 20 20 20 20 20 20 20 20
22 Destinie Gibbs 25 Pernan Wise 46 Brand Harvey-Carr 26 Aysis Bugo 27 Aysis Bugo 28 Asista Walters 28 Asista Walters 28 Asista Walters 29 Asista Walters 29 Asista Walters 29 Asista Walters 20 Asista Walters 21 Asista Walters 22 Asista Walters 23 Asista Walters 24 Asista Walters 25 Asista Walters 26 Asista Walters 26 Asista Walters 27 Asista Walters 28	f c g g q 2nd	FG-FGA 3-7 1-6 6-10 1-10 3-8 1-2 2-4 0-2 0-0 2-3 19-52 half: 3 half: 3 half: 3 sayo, Gina Pittsburgh	FG-FGA 0-2 0-3 1-3 1-2 1-3 0-1 2-4 0-2 0-0 0-0 5-20 5-20 -27 37.0 -11 27.3 -8 62.5 Cross -None.	0-0 5-6 1-1 0-0 1-2 0-0 0-2 0-0 0-0 0-0 7-11 % Gar % Gar	0ff 0 4 4 0 1 1 0 0 0 1 1 11 ne: 1 1 ne: 1 1 ne: 1 1 ne: 1 1	Def 3 4 2 1 3 1 1 0 0 2 1 18 9-52 5-20 7-11	Tot 3 8 6 1 4 1 2 0 0 2 2 2 2 9	0 0 3 2 2 2 3 3 0 0 2 2 2 17	6 7 14 3 8 2 6 0 0 4 50	2 1 2 3 5 0 2 0 0 2 17	5 4 2 4 4 3 2 0 1 0 1 2 6	0 1 0 1 1 1 0 0 0 0 1 1 4	0 0 1 0 2 1 1 0 0 1 1 6 6 sst	33 29 28 22 33 11 11 24 200 Deadth
22 Destrinic Gibbs 25 Bernan Wise 46 Brand Harvey-Carr 26 Aysis Bugo 30 Jasmine Whitney 30 Jasmine Whitney 30 Jasmine Whitney 40 Cassidy Walph 26 Aysis Bugo 40 Madison Serio 50 Madison	f c g g q 2nd	FG-FGA 3-7 1-6 6-10 1-10 3-8 1-2 2-4 0-2 0-0 2-3 19-52 half: 10 half: 3 half: 5 ayo, Gina Pittsburgh	FG-FGA 0-2 0-3 1-3 1-2 1-3 0-1 2-4 0-2 0-0 0-0 5-20 5-20 -27 37.0 -11 27.3 -8 62.5 Cross -None.	0-0 5-6 1-1 0-0 1-2 0-0 0-2 0-0 0-0 0-0 7-11 % Gar	0ff 0 4 4 0 1 1 0 0 0 1 1 11 ne: 1 1 ne: 1 1 ne: 1 1 ne: 1 1	Def 3 4 2 1 3 1 1 0 0 2 1 1 18 9-52-20 7-11	Tot 3 8 6 1 4 1 2 0 0 2 2 2 2 9	0 0 3 2 2 3 3 0 2 2 2 17 17 5% 6%	6 7 14 3 8 2 6 0 0 4 50	2 1 2 3 5 0 2 0 0 2 17	5 4 2 4 4 3 2 0 1 0 1 26	0 1 0 1 1 1 0 0 0 0 0 1 1 4	0 0 1 0 2 1 1 0 0 1 1 6 6 sst	Deadb tebour 2

#14/14 N	asketball Box liami vs RV/# 7:02 pm at 1	23 N	C State						ics						
	4iami 67 • 13	-			(,	,								
#14/14	1101111 07 4 13	-2 (2	Total	3-Ptr		n - 1	houn								
** Player					FT-FTA		Def		PF	TP	Α	то	nu.	Stil	Min
			3-5	0-0	0-0	OII	3	10t	4	6	0	1	0	1	20
	na Harris Thomas	×	3-10	0-0	3-3	0	2	2	3	9	5	2	0	3	31
	a Haves	- ;	8-13	0-4	2-6	4	6	10	2	18	1	2	1	2	35
	ne Motlev	×	6-15	2-4	2-0	1	2	10	3	16	1	1	0	0	34
	ne motiey Davenport		1-5	0-0	1-2	5	3	8	5	16	0	3	0	0	19
	Cornelius		3-8	0-0	3-4	0	4	4	2	9	5	1	0	0	34
	cornellus ese Bailev		0-1	0-0	0-0	0	0	0	1	0	0	1	0	0	34
			0-1	0-0	0-0	0	0	0	0	0	0	0	0	0	5
os Nigia (Greene		3-3	0-0	0-0	0	2	2	5	6	0	4	1	0	12
	Prather		0-0	0-0	0-0	0	0	0	0	0	0	0	0	0	6
	Pratner		0-0	0-0	0-2				U	U	U		U	U	ь
Team						- 6	_3	9				_1	_	_	
Totals			27-60	2-10	11-19	16	25	41	25	67	12	16	2	6	200
3FG % 1st F FT % 1st F		% 2nd	half: 7	-5 0.1 -13 53.1 .CC)	0% Gar	ne: 2 ne: ne: 1	2-10 11-19	57	.0% 1.0% 1.9%						Deadball ebounds 4
			Total	3-Ptr			boun								
ee Player					FT-FTA		Def		PF	TP		TO		Sti	Min
	pencer		6-12	0-2	4-5	1	2	3	4	16	5	4	0	1	32
04 Ashley	Williams	×	1-4	1-4	0-0	0	6	6	4	3	2	2	0	1	35
	a Nelson	*	4-6	0-1	3-5	2	2	4	3	11	0	1	0	1	20
	er Mathurin	*	6-13	2-7	3-3	2	2	4	3	17	0	0	0	0	35
22 Domin	ique Wilson		3-11	1-4	3-4	1	5	6	3	10	4	1	0	2	38
01 Aislinn	Konig		2-6	1-4	0-0	0	1	1	1	5	1	2	0	0	12
02 Kaila B	aley		0-0	0-0	0-0	1	0	1	0	0	0	1	0	0	4
21 DD Ro	gers		0-1	0-0	0-2	0	1	1	1	0	0	1	0	0	5
24 Erika (Cassell		0-1	0-0	0-0	0	0	0	1	0	0	0	0	0	3
32 Akela	Maize		1-1	0-0	0-0	1	0	1	3	2	0	0	0	0	9
44 Nae N	ae Cole		0-0	0-0	0-2	0	1	- 1	0	0	0	0	0	0	7
Team						2	1	3	_						
Totals			23-55	5-22	13-21	10	21	31	23	64	12	12	0	- 5	200
3FG % 1st F FT % 1st F Officials: Kar Technical fou Attendance:	lalf: 2-7 28.69 en Preato, Frank S ls: #14/14 Miami-	% 2nd % 2nd terator None.	half: 11 re, Tom D RV/#23 N 12 in 4th i	-9 11. -14 78.0 anaher IC State-I	1% Gar 5% Gar	ne: 2 ne: ne: 1	5-22	22	.7%						Deadball ebounds 5
Score by pe		1st			Total				In	Of		2nd	Fa		
#14/14 Mian		13	23 14		67		Point UM	S	Paint 36	T/1		hano 11		aak 5	Bench 15
RV/#23 NC	State	23	9 12	20	64		ST		34	22		13	-		7
Largest lead -	th-01:17, ST 4th-00 UM by 11 4th-07:49 28. ST led for 13:35	. ST by	14 1st-01: was tied f	11. or 01:41.						core ti ead ch					

Official Basketball Box 5 #7/6 Notre Dame vs #1	4/1	4 Mian	ii					cs						
01/08/17 3:00 p.m. at \				irai Gat	nes,	FIA	1.)							
#7/6 Notre Dame 67 •	15-2	2, 3-1 A Total	3-Ptr		D - h	noun								
* Plaver			S-PER FG-FGA	l				ne.	ТР		то	ъ.	cul	Min
3 Marina Mabrev		5-11	2-7	3-4	1	4	5	1	15	A	4	OIK O	4	33
11 Brianna Turner		3-4	0-0	1-2	2	8	10	4	7	2	4	0	1	35
15 Lindsav Allen		3-7	0-1	1-1	o o	2	2	2	7	7	1	0	ô	29
24 Arike Ogunbowale	*	5-12	0-3	1-1	0	4	4	1	11	1	4	1	1	19
33 Kathryn Westbeld		6-11	0-1	2-2	3	2	5	î	14	Ô	1	2	3	31
s Jackie Young		4-7	1-1	0-0	5	1	6	2	9	1	2	0	0	20
14 Mychal Johnson		0-0	0-0	0-0	ő	1	1	3	ő	Ô	ō	0	1	10
20 Ali Patberg		0-0	0-0	0-2	0	0	0	2	0	1	2	0	0	11
21 Kristina Nelson		2-3	0-0	0-2	1	1	2	0	4	0	2	0	0	8
22 Erin Bolev		0-1	0-0	0-0	0	1	1	0	0	0	0	0	0	4
Team					2	1	3		-		1		_	
Totals FG % 1st Half: 13-27 48.1% 3FG % 1st Half: 1-5 20.0% FT % 1st Half: 3-6 50.0%	2nd 2nd	half: 2 half: 5	3-13 -29 51.7 -8 25.0 -8 62.5	1% Gan	14 ne: 2 ne: 1	3-13	39 50 23	.0%	67	16		3		
FG % 1st Half: 13-27 48.1% 3FG % 1st Half: 1-5 20.0%	2nd 2nd	half: 15 half: 2 half: 5	-29 51.7 -8 25.0	1% Gan 1% Gan	ne: 2 ne: :	8-56 3-13	39 50 23 57	.0%	67	16		3		Deadbal
FG % 1st Half: 13-27 48.1% 3FG % 1st Half: 1-5 20.0% FT % 1st Half: 3-6 50.0% #14/14 Miami 55 • 13-	2nd 2nd	half: 15 half: 2 half: 5 -2 ACC Total	-29 51.7 -8 25.0 -8 62.5	% Gan 1% Gan 5% Gan	ne: 2 ne: 1	8-56 3-13 8-14	39 5 50 23 57	.0% .1% .1%	67 TP				R	Deadbal
FG % 1st Half: 13-27 48.1% 3FG % 1st Half: 1-5 20.0% FT % 1st Half: 3-6 50.0% #14/14 Miami 55 • 13-	2nd 2nd	half: 15 half: 2 half: 5 -2 ACC Total	-29 51.7 -8 25.0 -8 62.5	% Gan 1% Gan 5% Gan	ne: 2 ne: 1	8-56 3-13 8-14	39 5 50 23 57	.0% .1% .1%			21		R	eadba ebound 4
FG % 1st Half: 13-27 48.1% 3FG % 1st Half: 1-5 20.0% FT % 1st Half: 3-6 50.0% #14/14 Miami 55 • 13- Player 10 Keyanna Harris	2nd 2nd 3, 2-	half: 15 half: 2 half: 5 -2 ACC Total FG-FGA 1-2 6-11	-29 51.7 -8 25.0 -8 62.5 3-Ptr FG-FGA 0-1 2-5	96 Gan 96 Gan 96 Gan 97 Gan 97 Gan 97 Gan	Ret Off	8-56 3-13 8-14 boun Def 2	39 50 23 57 ods Tot 2	.0% .1% .1%	TP 2 15	A 3	21 TO 2 2	Blk 0 0	Sti 1	Min 16 33
FG % 1st Helf: 13-27 48.1% SFG % 1st Helf: 1-5 20.0% FT % 1st Helf: 3-6 50.0% #14/14 Miami 55 • 13- Description Player ST	2nd 2nd 3, 2-	half: 15 half: 2 half: 5 -2 ACC Total FG-FGA 1-2 6-11 1-6	3-Ptr FG-FGA 0-1 2-5 0-1	96 Gan 96 Gan 96 Gan 97 Gan 97 Gan 97 Gan 97 Gan 98 Gan 98 Gan	Ret Off 0	18-56 3-13 8-14 Doun Def 2 0	39 5 50 23 57 ds Tot 2 1	.0% .1% .1% .1%	TP 2 15 2	A 3 3	TO 2 2 1	Blk 0 0 0	Sti 1 3 0	Min 16 33 22
FG % 1st half: 13-27 48.1% SFG % 1st half: 1-5 20.0% FT % 1st half: 3-6 50.0% #14/14 Miami 55 • 13- DE Player Keyanna Harris SESSICA Thomas Keyan Hayes	2nd 2nd 3, 2	half: 15 half: 2 half: 5 -2 ACC Total FG-FGA 1-2 6-11	-29 51.7 -8 25.0 -8 62.5 3-Ptr FG-FGA 0-1 2-5 0-1 2-4	9% Gan 9% Gan 9% Gan 100 Gan 1-2 1-2 1-2 1-4	Ret Off 0 1 2 0	8-56 3-13 8-14 Doun Def 2 0 1	39 50 23 57 ods Tot 2 1 3	.0% .1% .1% .PF 2 3 0 2	TP 2 15 2 14	A 3 3 1 0	TO 2 2 1 4	Blk 0 0 0	Stl 1 3 0 3	Min 16 33 22 34
FG % 1st Half: 13-27 48.1% 3FG % 1st Half: 1-5 20.0% FT % 1st Half: 3-6 50.0% #14/14 Miami 55 • 13- Player 50 Keyanna Harris 50 Jessica Thomas 50 Keyona Hayes 23 Adrienne Motley 50 Erykah Davenport	2nd 2nd 3, 2-	half: 15 half: 2 half: 5 -2 ACC Total FG-FGA 1-2 6-11 1-6 4-13 1-1	3-Ptr FG-FGA 0-1 2-5 0-1 2-4 0-0	FT-FTA 0-0 1-2 0-0 4-4 0-0	Ret Off 0 1 2 0 1	2 0 1 4	39 50 23 57 ads Tot 2 1 3	.0% .1% .1% .1%	TP 2 15 2 14 2	A 3 3 1 0 0	TO 2 2 1 4 3	Blk 0 0 0 0 0 0 0	Stl 1 3 0 3 3 3	Min 16 33 22 34
FG % 1st Half: 13-27 48.1% 9FG % 1st Half: 1-5 20.0% FT % 1st Half: 3-6 50.0% #14/14 Miami 55 • 13- 12 Player 13 Jessica Thomas 10 Keyona Hayes 13 Adrienne Motley 10 Erykah Davenport 11 Laura Cornelius	2nd 2nd 3, 2-	half: 15 half: 2 half: 5 -2 ACC Total FG-FGA 1-2 6-11 1-6 4-13 1-1 1-7	3-Ptr FG-FGA 0-1 2-5 0-1 2-4 0-0 0-3	FT-FTA 0-0 1-2 0-0 4-4 0-0 0-2	Ret Off 0 1 2 0 1 0	200un Def 2 0 1 4 3	39 50 23 57 ds Tot 2 1 3 1 5	.0% .1% .1% .1%	TP 2 15 2 14 2 2	A 3 1 0 0 6	TO 2 2 1 4 3 2	Blk 0 0 0 0	Stl 1 3 0 3 3 1	Min 16 33 22 34 12 28
FG % 1st Half: 13-27 48.1%, GFG % 1st Half: 13-5 20.0%, FF % 1st Half: 15-5 20.0%, FF % 1st Half: 3-6 50.0%, F1 % 1st Half	2nd 2nd 3, 2-	half: 15 half: 2 half: 5 -2 ACC Total FG-FGA 1-2 6-11 1-6 4-13 1-1 1-7 0-0	3-Ptr FG-FGA 0-1 2-5 0-1 2-4 0-0 0-3 0-0	FT-FTA 0-0 1-2 0-0 4-4 0-0 0-2 0-0	Ret 0 1 2 0 1 0 0 0	200un Def 2 0 1 4 3	39 5 50 23 57 ds Tot 2 1 3 1 5	.0% .1% .1% .2 .3 .0 .2 .1 .2 .2	TP 2 15 2 14 2 2 0	A 3 3 1 0 0 6 0	21 2 2 2 1 4 3 2 2	Blk 0 0 0 0 0	Stl 1 3 0 3 3 1 0	Min 16 33 22 34 12 28
FG % 1st Helf: 13-27 48.1% 3FG % 1st Helf: 15-20.0% FF % 1st Helf: 3-6 50.0% #114/14 Miami 55 • 13- 22 Player 33 Jessica Thomas 30 Jessica Thomas 30 Jessica Thomas 30 Keyanna Harris 31 Jessica Thomas 32 Adrienne Motley 32 Erykah Davenport 33 Laura Cornellus 44 Shaneese Balley 55 Nigia Greene	2nd 2nd 3, 2-	half: 15 half: 2 half: 5 -2 ACC Total FG-FGA 1-2 6-11 1-6 4-13 1-1 1-7 0-0 2-5	3-Ptr FG-FGA 0-1 2-5 0-1 2-4 0-0 0-3 0-0 1-4	% Gan % Gan % Gan % Gan 0-0 1-2 0-0 4-4 0-0 0-2 0-0	Ret Off 0 1 2 0 1 0 0 0 0	28-56 3-13 8-14 00um Def 2 0 1 1 4 3 0	39 5 50 23 57 Tot 2 1 3 1 5 3 0 0	.0% .1% .1% .1%	TP 2 15 2 14 2 2 0 5	A 3 3 1 0 0 6 0 0	TO 2 2 1 4 3 2 2 0	Blk 0 0 0 0 0 0 0 0 0 0	Stil 1 3 0 3 3 3 1 0 0	Min 16 33 22 34 12 28 4
176 % 134 Helf: 13-27 88.1% 136 % 134 Helf: 13-27 88.1% 136 % 134 Helf: 13-5 20.0% ##14/14 Miami 55 • 13-12 Helf:	2nd 2nd 3, 2-	half: 15 half: 2 half: 5 -2 ACC Total FG-FGA 1-2 6-11 1-6 4-13 1-1 1-7 0-0 2-5 0-0	3-Ptr FG-FGA 0-1 2-5 0-0 0-3 0-0 1-4 0-0	% Gan % Gan % Gan % Gan 7 Gan	Ret Off 0 1 2 0 0 0 0 0 0	28-56 3-13 8-14 000un Def 2 0 1 1 4 3 0 0	39 5 50 23 57 3 1 5 3 0 0 0 0	.0% .1% .1% .2 .3 .0 .2 .1 .2 .0 .0	TP 2 15 2 14 2 2 0 5 0	A 3 3 1 0 0 6 0 0	TO 2 2 1 4 3 2 2 0 0 0	Bik 0 0 0 0 0 0 0 0 0 0 0 0 0 0 0 0 0 0 0	Stil 1 3 0 3 3 1 0 0 0 0	Min 16 33 22 34 12 28 4 15
150% at Helf 13-27 88.1% 1576% la Helf 15-2 80.5% 176%	2nd 2nd 3, 2-	half: 15 half: 2 half: 5 half:	3-Ptr FG-FGA 0-1 2-5 0-0 0-3 0-0 1-4 0-0	% Gan % Gan % Gan % Gan 7% Gan 7% Gan 70-0 1-2 0-0 4-4 0-0 0-2 0-0 0-0 0-0 3-4	Ret Off 0 1 2 0 0 0 0 0 0 2	28-56 3-13 8-14 000un Def 2 0 1 1 4 3 0 0 0 4	39 5 50 23 57 Tot 2 1 3 1 5 3 0 0 0 6	PF 2 3 0 2 1 2 2 0 0 3	TP 2 15 2 14 2 2 0 5 0 11	A 3 3 1 0 0 6 0 0 0	TO 2 2 1 4 3 2 2 0 0 1 1	Bik 0 0 0 0 0 0 0 0	Stil 1 3 0 3 3 1 0 0 0 1	Min 16 33 22 34 12 28 4 15 1
16 % 12 Helf 13-27 88.1% 17 % 12 Helf 13-27 88.1% 17 % 12 Helf 13-6 50.0% 17 % 12 Helf 13-6 50.0% 17 % 12 Helf 13-6 50.0% 18 14/14 Miami 55 • 13- 18 Player 10 Keyanna Harris 20 Laura Comrelius 31 Adrienne Motey 21 Laura Comrelius 32 Sarlah Mortensen 21 Emese Hof 22 Strahl Mortensen 22 Khalla Prather	2nd 2nd 3, 2-	half: 15 half: 2 half: 5 -2 ACC Total FG-FGA 1-2 6-11 1-6 4-13 1-1 1-7 0-0 2-5 0-0	3-Ptr FG-FGA 0-1 2-5 0-0 0-3 0-0 1-4 0-0	% Gan % Gan % Gan % Gan 7 Gan	Ret: 2 0 0 1 2 0 0 0 0 0 2 2 2	28-56 3-13 8-14 000un Def 2 0 1 1 4 3 0 0 0 4 0	39 50 23 57 Tot 2 1 3 1 5 3 0 0 0 6 2	.0% .1% .1% .2 .3 .0 .2 .1 .2 .0 .0	TP 2 15 2 14 2 2 0 5 0	A 3 3 1 0 0 6 0 0	TO 2 2 1 4 3 2 2 0 0 1 0	Bik 0 0 0 0 0 0 0 0 0 0 0 0 0 0 0 0 0 0 0	Stil 1 3 0 3 3 1 0 0 0 0	Min 16 33 22 34 12 28 4 15
FG % 1s Helf: 13-27 68.3% FG % 1s Helf: 15 20.0% FF % 1s Helf: 3-6 50.0% FF % 1s Helf: 3-6 50	2nd 2nd 3, 2-	half: 15 half: 2 half: 5 -2 ACC Total FG-FGA 1-2 6-11 1-6 4-13 1-1 1-7 0-0 2-5 0-0 4-9 1-2	3-Ptr FG-FGA 0-1 2-5 0-1 2-4 0-0 1-4 0-0 0-0 0-0	% Gan % Gan % Gan 0-0 1-2 0-0 4-4 0-0 0-2 0-0 0-0 0-0 0-0 3-4	Reb Off 0 1 2 0 0 0 0 0 0 0 0 0 0 0 0 0	28-56 3-13 8-14 000un Def 2 0 1 1 4 3 0 0 0 4 0 1	39 50 23 57 Tot 2 1 3 1 5 3 0 0 0 6 2 5	.0% .1% .1% .1% .2 .3 .0 .2 .1 .2 .2 .0 .0 .3 .1	TP 2 15 2 14 2 2 0 5 0 11 2	A 3 3 1 0 0 6 0 0 0 0	TO 2 2 1 4 3 2 2 0 0 1 0 1	Bik 0 0 0 0 0 0 0 0 0	Stil 1 3 0 3 3 1 0 0 0 0 1 0	Min 16 33 22 34 12 28 4 15 1 26 9
16 % 12 Helf 13-27 88.1% 17 % 12 Helf 13-27 88.1% 17 % 12 Helf 13-6 50.0% 17 % 12 Helf 13-6 50.0% 17 % 12 Helf 13-6 50.0% 18 14/14 Miami 55 • 13- 18 Player 10 Keyanna Harris 20 Laura Comrelius 31 Adrienne Motey 21 Laura Comrelius 32 Sarlah Mortensen 21 Emese Hof 22 Strahl Mortensen 22 Khalla Prather	2nd 2nd 3, 2-	half: 15 half: 2 half: 5 half:	3-Ptr FG-FGA 0-1 2-5 0-1 2-4 0-0 1-4 0-0 0-0 0-0	% Gan % Gan % Gan % Gan 7% Gan 7% Gan 70-0 1-2 0-0 4-4 0-0 0-2 0-0 0-0 0-0 3-4	Ret: 2 0 0 1 2 0 0 0 0 0 2 2 2	28-56 3-13 8-14 000un Def 2 0 1 1 4 3 0 0 0 4 0	39 50 23 57 Tot 2 1 3 1 5 3 0 0 0 6 2	PF 2 3 0 2 1 2 2 0 0 3	TP 2 15 2 14 2 2 0 5 0 11	A 3 3 1 0 0 6 0 0 0 0	TO 2 2 1 4 3 2 2 0 0 1 0	Bik 0 0 0 0 0 0 0 0	Stil 1 3 0 3 3 1 0 0 0 1	Min 16 33 22 34 12 28 4 15 1
FG % 1st helf: 1-27 de.3% FG % 1st helf: 1-5 20.0% FF % 1st helf: 3-6 50.0% FF % 1st helf: 3-20 50.0% FF % 1st helf: 3-20 50.0% FF % 1st helf: 3-20 50.0% FF % 1st helf: 1-27 de.7% FF % 1st helf: 1-27 de.7% FF % 1st helf: 1-27 de.7%	2nd	half: 15 half: 2 half: 5 -2 ACC Total FG-FGA 1-2 6-11 1-6 4-13 1-1 1-7 0-0 2-5 0-0 4-9 1-2	3-Ptr FG-FGA 0-1 2-5 0-1 2-4 0-0 0-3 0-0 1-4 0-0 0-0 0-0 0-0 0-0 0-0	% Gan % Gan % Gan % Gan 7 1-2 0-0 4-4 0-0 0-2 0-0 0-0 0-0 3-4 0-0 8-12	Ret 0ff 0 1 2 0 0 0 0 0 2 2 4 12 ne: 2	28-56 3-13 8-14 000un Def 2 0 1 1 4 3 0 0 0 4 0 0 1 16	39 5 50 23 57 ads Tot 2 1 3 1 5 3 0 0 0 6 2 2 5 5 7	.0% .1% .1% .1% .1% .2 .3 .0 .2 .1 .2 .2 .0 .0 .3 .1 .1 .1 .1 .1 .1 .1 .1 .1 .1 .1 .1 .1	TP 2 15 2 14 2 2 0 5 0 11 2	A 3 3 1 0 0 6 0 0 0 0	TO 2 2 1 4 3 2 2 0 0 1 0 1	Bik 0 0 0 0 0 0 0 0 0	Stil 1 3 0 0 0 1 1 0 0 12	Min 16 33 22 34 12 28 4 15 1 26 9 200 Deadba
Fig. 4. 1 1 1 2 7 6 8 1 1 1 2 7 6 8 1 1 1 1 2 7 6 8 1 1 1 1 1 2 7 6 1 1 1 1 1 1 1 1 1 1 1 1 1 1 1 1 1 1	2nd	half: 15 half: 2 half: 2 half: 5 Total 1-2 6-11 1-6 4-13 1-1 1-7 0-0 2-5 0-0 4-9 1-2 21-56 half: 10 half: 10	3-Ptr FG-FGA 0-1 2-5 0-1 2-4 0-0 0-3 0-0 1-4 0-0 0-0 5-18	% Gan FT-FTA 0-0 1-2 0-0 4-4 0-0 0-2 0-0 0-0 0-0 3-4 0-0 8-12 6-6 Gan	Ret Off 0 1 2 0 0 0 0 0 2 2 4 1 1 2	28-56 3-13 8-14 00unn Def 2 0 1 1 4 3 0 0 0 4 0 0 1 1 16 5-18	39 55 50 23 57 6ds Tot 2 1 3 3 1 5 5 3 0 0 0 6 6 2 5 5 28 6 37 27 27	0% .1% .1% .1% .2 .3 .0 .2 .1 .2 .2 .0 .0 .3 .1	TP 2 15 2 14 2 2 0 5 0 11 2	A 3 3 1 0 0 6 0 0 0 0	TO 2 2 1 4 3 2 2 0 0 1 0 1	Bik 0 0 0 0 0 0 0 0 0	Stil 1 3 0 0 0 1 1 0 0 12	Min 16 33 34 12 28 4 15 1 26 9 200

Last FG - VT 4th-00:15, UM 4th-01:43. Largest lead - VT by 9 1st-05:25, UM by 10 4th-00:34. VT led for 18:05. UM led for 16:46. Game was tied for 04:58

#14/14 Miami 59 • 14	4, 3	-3 ACC												
		Total	3-Ptr			boun								
# Plaver		FG-FGA	FG-FGA	FT-FTA	Off	Def	Tot	PF	TP	Α	TO	Blk	Sti	Min
00 Kevanna Harris	f	0-0	0-0	0-0	0	0	0	3	0	0	0	0	0	6
Kevona Haves	f	5-6	0-0	0-0	0	2	2	3	10	2	3	0	1	29
Erykah Davenport	f	1-4	0-0	0-0	2	3	5	0	2	0	1	0	0	10
3 Jessica Thomas	a	4-11	0-4	3-4	0	2	2	2	11	5	2	0	3	37
3 Adrienne Motley	9	4-12	3-6	2-2	0	6	6	3	13	6	1	0	0	37
1 Laura Cornelius		3-8	2-5	0-0	1	2	3	3	8	1	3	0	1	22
4 Shaneese Bailey		0-1	0-0	0-0	0	0	0	1	0	0	0	0	0	3
s Nigia Greene		2-5	1-3	0-0	0	0	0	0	5	0	0	0	0	15
2 Sarah Mortensen		0-2	0-1	0-0	0	2	2	1	0	0	0	0	1	4
1 Emese Hof		5-7	0-0	0-0	2	3	5	3	10	1	1	1	1	26
s Khaila Prather		0-2	0-0	0-0	3	3	6	1	0	0	0	1	1	11
Team					0	0	0							
Totals		24-58	6-19	5-6	8	23	31	20	59	15	11	2	8	200
FT % 1st Half: 2-2 100.0 #9/8 Louisville 63 • 16	-		1-4 75.0 3-Ptr	1% Gar		5-6 boun		1.3%						1,1
# Player				FT-FTA		Def		PF	те	٨	то	DIII	Sti	Min
2 Mvisha Hines-Allen	r	4-11	0-0	2-2	4	7	11	0	10	1	2	0	2	27
4 Mariva Moore	r	8-18												
									24	2	4	0	0	
			4-9	4-5	4	3	7	2	24	2	4	0	0	39
3 Cortnee Walton	f	2-4	0-0	0-0	2	4	6	4	4	0	0	0	0	24
3 Cortnee Walton 6 Briahanna Jackson	f g			0-0			6 5							
3 Cortnee Walton 10 Briahanna Jackson 15 Asia Durr	f	2-4 5-11	0-0	0-0	2	4	6 5 8	4	4 11 8	0	0	0	3	24 37 38
3 Cortnee Walton 10 Briahanna Jackson 15 Asia Durr 13 Sam Fuehring	f g	2-4 5-11 2-12	0-0 0-1 1-5	0-0 1-2 3-5	1 3	4 5	6 5	4	4 11	0 4 4	1 3	0	0	24
3 Cortnee Walton 10 Briahanna Jackson 15 Asia Durr 16 Sam Fuehring 17 Taylor Johnson	f g	2-4 5-11 2-12 0-1	0-0 0-1 1-5 0-0	0-0 1-2 3-5 0-0	2 1 3	4 5 2	6 5 8 3	4 4 1 0	4 11 8 0	0 4 4 0	0 1 3 1	0 0	0 3 1	24 37 38 6
Cortnee Walton Briahanna Jackson Sala Durr Sam Fuehring Taylor Johnson Kylee Shook	f g	2-4 5-11 2-12 0-1 0-1	0-0 0-1 1-5 0-0 0-0	0-0 1-2 3-5 0-0 0-0	2 1 3 1 0	4 4 5 2 0	6 5 8 3 0	4 4 1 0 0	4 11 8 0 0	0 4 4 0 0	0 1 3 1 0	0 0 0	0 3 1 0	24 37 38 6 3
3 Cortnee Walton 10 Briahanna Jackson 25 Asia Durr 26 Sam Fuehring 27 Taylor Johnson 28 Kylee Shook 29 Jazmine Jones	f g	2-4 5-11 2-12 0-1 0-1 0-1	0-0 0-1 1-5 0-0 0-0	0-0 1-2 3-5 0-0 0-0	2 1 3 1 0	4 4 5 2 0	6 8 3 0	4 4 1 0 0	4 11 8 0 0	0 4 4 0 0	0 1 3 1 0	0 0 0	0 3 1 0 0	24 37 38 6 3
3 Corrínee Walton 10 Briahanna Jackson 25 Asia Durr 26 Sam Fuehring 27 Taylor Johnson 28 Kylee Shook 29 Jazmine Jones 20 Jessica Laemmle	f g	2-4 5-11 2-12 0-1 0-1 0-1 1-3	0-0 0-1 1-5 0-0 0-0 0-0	0-0 1-2 3-5 0-0 0-0 0-0	1 3 1 0 0	4 4 5 2 0 0	6 5 8 3 0 0	4 4 1 0 0 0	4 11 8 0 0 0	0 4 4 0 0 0	0 1 3 1 0 1 0	0 0 0 0 0 0	0 3 1 0 0 0	24 37 38 6 3 1
3 Corrinee Walton Briahanna Jackson 5 Asia Durr 13 Sam Fuehring 5 Taylor Johnson 14 Kylee Shook 15 Jazmine Jones 16 Jessica Laemmle 17 Bionca Dunham	f g	2-4 5-11 2-12 0-1 0-1 0-1 1-3 0-0	0-0 0-1 1-5 0-0 0-0 0-0 0-0	0-0 1-2 3-5 0-0 0-0 0-0 0-0	1 3 1 0 0 0	4 4 5 2 0 0 1	6 5 8 3 0 0 1	4 4 1 0 0 0 1	4 11 8 0 0 0 2 0	0 4 4 0 0 0 0	0 1 3 1 0 1 0	0 0 0 0 0 0 0	0 3 1 0 0 0 0	24 37 38 6 3 1 16 0+
3 Cortnee Walton Briahanna Jackson Asia Durr 3 Sam Fuehring 5 Taylor Johnson Kylee Shook 3 Jazmine Jones 4 Jessica Laemmle 3 Bionca Dunham	f g	2-4 5-11 2-12 0-1 0-1 0-1 1-3 0-0 2-3	0-0 0-1 1-5 0-0 0-0 0-0 0-0 0-0 0-0	0-0 1-2 3-5 0-0 0-0 0-0 0-0 0-0 0-0	2 1 3 1 0 0 0 0 3 1 1	4 4 5 2 0 0 1 0	6 5 8 3 0 0 1 0 3	4 4 1 0 0 0 1 0	4 11 8 0 0 0 2 0 4 0	0 4 4 0 0 0 0 0	0 1 3 1 0 1 0 0	0 0 0 0 0 0 0	0 3 1 0 0 0 0 0	24 37 38 6 3 1 16 0+
as Cortnee Walton Briahanna Jackson Briahanna Jackson Asia Durr Sam Fuehring Taylor Johnson Likylee Shook Jazmine Jones Jessica Laemmle Sinca Dunham Clera Johnson	f g	2-4 5-11 2-12 0-1 0-1 0-1 1-3 0-0 2-3	0-0 0-1 1-5 0-0 0-0 0-0 0-0 0-0	0-0 1-2 3-5 0-0 0-0 0-0 0-0 0-0	2 1 3 1 0 0 0 0 3 1	4 4 5 2 0 0 1 0 0	6 8 3 0 0 1 0 3	4 4 1 0 0 0 1 0 0	4 11 8 0 0 0 2 0 4	0 4 4 0 0 0 0 0	0 1 3 1 0 1 0 0	0 0 0 0 0 0 0	0 3 1 0 0 0 0 0	24 37 38 6 3 1 16 0+ 6 3
13 Cortnee Walton 15 Asia Durr 16 Asia Durr 17 Asia Durr 18 Taylor Johnson 18 Light Sam Fuehring 18 Sam Fuehring 18 Taylor Johnson 19 Jessica Laemmle 18 Bionca Dunham 19 Ciera Johnson 10 Team	r 9 9 9 2n 2n Lewi	2-4 5-11 2-12 0-1 0-1 1-3 0-0 2-3 0-0 24-65 d half: 10 d half: 3 d half: 8-	0-0 0-1 1-5 0-0 0-0 0-0 0-0 0-0 0-0 0-0 0-0 0-0 0	0-0 1-2 3-5 0-0 0-0 0-0 0-0 0-0 0-0 0-0 10-14	2 1 3 1 0 0 0 0 3 1 1	4 4 5 2 0 0 1 0 0 0 0 26	6 5 8 3 0 0 1 0 3 1 1 46 33	4 4 1 0 0 0 1 0 0 0 1 2 3%	4 11 8 0 0 0 2 0 4 0	0 4 4 0 0 0 0 0	0 1 3 1 0 1 0 0 1	0 0 0 0 0 0 0 0	0 3 1 0 0 0 0 0 0	24 37 38 6 3 1 16 0+ 6 3
13 Cortnee Walton De Brighanna Jackson 15 Asia Durrunio 15 Asia Durrunio 15 Asia Durrunio 15 Asia Durrunio 16 Asia Durrunio 16 Kylee Shook 18 Asia Dessaira Dessaira 18 Espaina Dones 18 Jessica Learnnie 18 J	f g g g g g g g g g g g g g g g g g g g	2-4 5-11 2-12 0-1 0-1 1-3 0-0 2-3 0-0 24-65 d half: 10 d half: 3 d half: 8 s, Mark Re #9/8 Loui	0-0 0-1 1-5 0-0 0-0 0-0 0-0 0-0 0-0 0-0 5-15 1-7 42.9 1-12 66.7	0-0 1-2 3-5 0-0 0-0 0-0 0-0 0-0 0-0 0-0 10-14 10-14 9% Gar 196 Gar	2 1 3 1 0 0 0 0 3 1 1 1 20	4 4 5 2 0 0 1 0 0 0 0 26	6 5 8 3 0 0 1 0 3 1 1 46 33	4 4 1 0 0 0 1 1 0 0 0 1 1 2 3 3 4 8 4 8 4 8 8 8 8 8 8 8 8 8 8 8 8 8	4 11 8 0 0 0 2 0 4 0	0 4 4 0 0 0 0 0 0 0 0	0 1 3 1 0 0 1 1 0 0 1 1	0 0 0 0 0 0 0 1 0	0 3 1 0 0 0 0 0 0 0	24 37 38 6 3 1 16 0+ 6 3 200
13 Cortnee Walton 20 Bridahana Jackson 15 Asia Durr 15 Asia Durr 21 Sam Fuehring 15 Taylor Johnson 21 Kylee Shook 21 Session Learnine 22 Blonca Dunham 20 Clera Johnson 21 Team 20 Totals 27 Walt Half: 2-8 2509 24 February 25 Session Learnine 26 Clera Johnson 26 Team 27 Totals 27 Walt Half: 2-8 2509 26 Walt Half: 2-8 2509 27 Waltham 27 Learnine 27 Waltham 27 Learnine 28 Session 28 Ses	r 9 9 9 2n 2n Lewi	2-4 5-11 2-12 0-1 0-1 1-3 0-0 2-3 0-0 24-65 d half: 10 d half: 3 d half: 8-	0-0 0-1 1-5 0-0 0-0 0-0 0-0 0-0 0-0 0-0 0-0 5-15 1-27 37.0 1-7 42.9 1-12 66.7 1-28 ch.	0-0 1-2 3-5 0-0 0-0 0-0 0-0 0-0 0-0 0-0 10-14	2 1 3 1 0 0 0 0 3 1 1 1 20	4 4 5 2 0 0 1 0 0 0 0 26 24-65 5-15 10-14	6 5 8 3 0 0 1 1 0 3 1 1 1 46 3 3 7 1	4 4 1 0 0 0 1 1 0 0 0 1 1 0 0 0 1 1 0 0 0 0 1	4 11 8 0 0 0 2 0 4 0 63	0 4 4 0 0 0 0 0 0 0 0 0	0 1 3 1 0 0 1 0 0 1 1	0 0 0 0 0 0 0 0 0 1	0 3 1 0 0 0 0 0 0 0 0 0	24 37 38 6 3 1 16 0+ 6 3 200 Deadball ebounds
3 Cortnee Walton Brijahanna Jackson 5 Asia Durr Sam Fuelning Sam	f g g g g g g g g g g g g g g g g g g g	2-4 5-11 2-12 0-1 0-1 0-1 1-3 0-0 2-3 0-0 24-65 d half: 10 d half: 8 s, Mark Re #9/8 Loui	0-0 0-1 1-5 0-0 0-0 0-0 0-0 0-0 0-0 0-0 0-0 5-15 1-7 42.5 1-2 66.7	0-0 1-2 3-5 0-0 0-0 0-0 0-0 0-0 0-0 0-0 10-14 196 Gar	2 1 3 1 0 0 0 0 3 1 1 1 20	4 4 5 2 0 0 1 0 0 0 0 26 24-65 5-15 00-14	6 5 8 3 0 0 1 1 0 3 1 1 1 46 3 3 7 1	4 4 1 0 0 0 1 0 0 0 1 1 2 3 3 4 5 1 1 1 1 1 1 1 1 1 1 1 1 1 1 1 1 1 1	4 11 8 0 0 0 2 0 4 0 63	0 4 4 0 0 0 0 0 0 0 0 0	0 1 3 1 0 0 1 0 0 1 1 1	0 0 0 0 0 0 0 0 0 0 1	0 3 1 0 0 0 0 0 0 0 0 0	24 37 38 6 3 1 16 0+ 6 3 200 Deadball sebounds



North Carolina 88 • 12-	9, 1	-7 ACC											
		Total	3-Ptr		Reb	ound	s						
# Player		FG-FGA	FG-FGA	FT-FTA	Off	Def T	ot P	F TP	A	TO	Blk	StI	Min
1 Taylor Koenen	g	2-7	0-2	0-0	1	1	2) 4	0	3	1	1	21
s Stephanie Watts	g	3-12	1-7	1-2	0	3	3	2 8	2	0	1	0	37
o Jamie Cherry	g	7-12	3-7	5-7	0	1		1 22	5	5	0	2	35
2 Paris Kea	g	12-18	1-2	1-2	0	4	4	5 26	4	3	1	2	36
4 Destinee Walker	9	7-12	4-4	5-6	3	3		3 23	1	1	0	3	39
5 Olivia Smith		0-2	0-2	0-0	0	0	0	2 0	0	0	0	0	6
1 Alyssa Okoene		2-2	0-0	1-2	3	3	6	5 5	1	1	1	1	26
Team					1	0	1						
Totals		33-65	9-24	13-19	8	15 2	23 2	1 88	13	13	4	9	200
# Player		Total FG-FGA	3-Ptr FG-FGA	FT-FTA		ound Def T		F TP	A	то	Blk	stil	Mir
Kevona Haves	f	3-5	0-0	2-2	4			3 8	1	1	0	0	26
1 Emese Hof	f	4-7	0-0	0-0	2	3	5	2 8	2	1	2	0	21
1 Laura Cornelius	q	7-14	5-8	0-0	1	5		1 19	4	4	0	2	36
	9	7-14 8-17	5-8 1-6	0-0 7-7	0	2	2	2 24	7	3	0	0	
Jessica Thomas Shaneese Bailey		8-17 7-10	1-6 0-1	7-7 3-4	0	2	2	2 24	7	3	0	0	34
Jessica Thomas Shaneese Bailey Keyanna Harris	9	8-17 7-10 6-9	1-6 0-1 1-2	7-7 3-4 4-4	0 3 0	2 3 1	6	2 24 3 17 1 17	7 2 2	2 2	0	1	34 24 27
Jessica Thomas Shaneese Bailey Keyanna Harris Nigia Greene	9	8-17 7-10 6-9 0-1	1-6 0-1 1-2 0-1	7-7 3-4 4-4 0-0	0 3 0 1	2 3 1 0	6 1	2 24 3 17 1 17 2 0	7 2 2 0	3 2 2 1	0 0 0	0 1 1 0	24
Jessica Thomas Shaneese Bailey Keyanna Harris Nigia Greene Sarah Mortensen	9	8-17 7-10 6-9 0-1 1-3	1-6 0-1 1-2 0-1 1-2	7-7 3-4 4-4 0-0 0-0	0 3 0 1	2 3 1 0	2 6 1 1 1 1 1	2 24 3 17 1 17 2 0	7 2 2 0 0	3 2 2 1 0	0 0 0 0	0 1 1 0 0	24 27
3 Jessica Thomas 4 Shaneese Bailey 5 Keyanna Harris 5 Nigia Greene 2 Sarah Mortensen 5 Khaila Prather	9	8-17 7-10 6-9 0-1 1-3 0-2	1-6 0-1 1-2 0-1 1-2 0-0	7-7 3-4 4-4 0-0 0-0 0-0	0 3 0 1 0 2	2 3 1 0 1 2	2 6 1 1 1 4	2 24 3 17 1 17 2 0 0 3	7 2 2 0 0	3 2 2 1 0	0 0 0 0 0 0	0 1 1 0 0	34 24 27 27
3 Jessica Thomas 4 Shaneese Bailey 6 Keyanna Harris 5 Nigia Greene 2 Sarah Mortensen 5 Khaila Prather 6 Erykah Davenport	9	8-17 7-10 6-9 0-1 1-3	1-6 0-1 1-2 0-1 1-2	7-7 3-4 4-4 0-0 0-0	0 3 0 1 0 2	2 3 1 0 1 2 3	2 6 1 1 1 4 4	2 24 3 17 1 17 2 0	7 2 2 0 0	3 2 2 1 0	0 0 0 0	0 1 1 0 0	34 24 27 27
3 Jessica Thomas 4 Shaneese Bailey 0 Keyanna Harris 5 Nigia Greene 2 Sarah Mortensen 5 Khaila Prather	9	8-17 7-10 6-9 0-1 1-3 0-2	1-6 0-1 1-2 0-1 1-2 0-0 0-0	7-7 3-4 4-4 0-0 0-0 0-0	0 3 0 1 0 2 1 4	2 3 1 0 1 2 3 1	2 6 1 1 1 4 4 5	2 24 3 17 1 17 2 0 0 3	7 2 2 0 0 0	3 2 2 1 0 1	0 0 0 0 0 0	0 1 1 0 0 1 0	24 22 23 14
3 Jessica Thomas 4 Shaneese Bailey 5 Keyanna Harris 5 Nigia Greene 2 Sarah Mortensen 5 Khaila Prather 0 Erykah Davenport Team	g g 2nd 2nd 2nd idlask	8-17 7-10 6-9 0-1 1-3 0-2 2-4 38-72 half: 19 half: 5 half: 13	1-6 0-1 1-2 0-1 1-2 0-0 0-0 8-20 8-20	7-7 3-4 4-4 0-0 0-0 0-0 0-0 16-17 % Gan	0 3 0 1 0 2 1 4 18 ne: 3 ne: 8	2 3 1 0 1 2 3 1 27 4 8-72 3-20	2 6 1 1 1 4 4 5	2 24 3 17 1 17 2 0 0 3 0 0 3 4 7 100	7 2 2 0 0 0	3 2 2 1 0 1	0 0 0 0 0 0 0	0 1 0 0 1 0	36 34 24 27 5 8 5 14 200 leadb
3 Jessica Thomas 4 Shanesse Bailey 6 Keyanna Harris 7 Nigla Greene 2 Sarah Mortensen 5 Khalla Prather 6 Erykah Davenport Team Totals 7 Night 13-42 45.2% 7 Night 14-17 14-12 45.2% 7 Night 14-17 14-12 14-12 7 Night 14-17 14-12 14-12 7 Night 14-17 Night 14-17 14-12 7 Night 14-17 Night 14-17 7 Night	g g g 2nd 2nd 2nd idlask	8-17 7-10 6-9 0-1 1-3 0-2 2-4 38-72 half: 19 half: 5 half: 13 xy, Norma	1-6 0-1 1-2 0-1 1-2 0-0 0-0 8-20 1-30 63.3 1-7 71.4 1-13 100 1-30 diami-Key	7-7 3-4 4-4 0-0 0-0 0-0 0-0 16-17 1% Gan 0.0 Gan	0 3 0 1 0 2 1 4 18 ne: 3 ne: 8	2 3 1 0 1 2 3 1 27 4 8-72 3-20	2 6 1 1 1 4 4 5 45 1 5 40.0 94.1	2 24 3 17 1 17 2 0 0 3 0 0 3 4 7 100	7 2 2 0 0 0 0 0	3 2 2 1 0 1 0	0 0 0 0 0 0 0 0	0 1 1 0 0 1 0	24 27 27 8 14 200
a Jessica Thomas kannese Bailey keyanna Harris s Nigla Greene 2 Sarah Mortensen s Khalla Prather Erykah Davenport Team Totals FG % Ist Half: 19-42 45.2% FG % Ist Half: 3-13 23.1% ff(fidals: Dec Kantner, Edward 5	g g 2nd 2nd 2nd idlask	8-17 7-10 6-9 0-1 1-3 0-2 2-4 38-72 half: 19 half: 5 half: 13	1-6 0-1 1-2 0-1 1-2 0-0 0-0 8-20 1-30 63.3 1-7 71.4 1-13 100 1-13 diami-Key	7-7 3-4 4-4 0-0 0-0 0-0 0-0 16-17 % Gan	0 3 0 1 0 2 1 4 18 ne: 3 ne: 8	2 3 1 0 1 2 3 1 27 4 8-72 3-20	2 6 1 1 1 4 4 5 45 1 5 2.8° 40.0° 94.1°	2 24 3 17 1 17 2 0 0 3 0 0 3 4 7 100	7 2 2 0 0 0 0 0	3 2 2 1 0 1	0 0 0 0 0 0 0	0 1 1 0 0 0 1 0	24 27 27 8 14 200

Official Basketball Box Boston College vs #17, 01/29/17 1:02 p.m. at	17 !	1ian	ni						cs						
Boston College 51 • 8-	14, 1	-8 /	cc												
		To		3-Ptr			oun								
## Player		FG-I	FGA	FG-FGA	FT-FTA	Off	Def	Tot	PF	TP	Α	TO	Blk	Stl	Min
11 Emma Guy	f	1.	-6	0-0	1-1	1	2	3	3	3	1	3	2	1	21
14 Kailey Edwards	f	3-	6	0-1	2-2	2	0	2	3	8	3	2	0	2	34
34 Mariella Fasoula	c	7-	11	0-0	7-12	1	5	6	4	21	0	6	2	1	34
04 Taylor Ortlepp	a	2-	-5	0-2	0-0	0	2	2	1	4	2	6	0	3	25
23 Kelly Hughes		2-	8	2-6	0-0	0	7	7	4	6	3	2	0	2	37
02 Georgia Pineau		2-	4	0-0	0-0	2	5	7	4	4	1	10	1	2	24
21 Martina Mosetti		1-	2	0-1	1-2	1	2	3	5	3	0	2	0	3	17
22 Emilee Daley		1-	3	0-2	0-0	1	1	2	2	2	0	1	0	0	7
42 Katie Quandt		0-	0	0-0	0-0	0	0	0	0	0	0	0	0	0	1
Team						3	3	6				2			
Totals		19	45	2-12	11-17	11	27	38	26	51	10	34	5	14	200
FG % 1st Half: 8-21 38.19 3FG % 1st Half: 1-6 16.79 FT % 1st Half: 1-2 50.09 #17/17 Miami 58 • 16	6 2n		10		7% Gar	ne: 1 ne: 1 ne: 1	2-12	16	.7%						Deadba ebound 1
#17/17 Miami 58 • 16	-5, 5	To		3-Ptr		Dob	nun	de							
## Player					FT-FTA		Def		PF	TP	А	TO	DIL	SH	Min
21 Fmese Hof	f	0.		0-0	0-0	1	2	3	5	0	0	1	2 2	0	19
oi Laura Cornelius		5.		3-4	2-2	2	1	3	1	15	1	6	0	0	28
03 Jessica Thomas	9	5-		1-3	4-6	0	2	2	1	15	3	6	0	2	35
		2.		0-0	0-0	0	0	0	2	4	0	3	0	1	14
04 Shaneese Bailey 23 Adrienne Motley	9	2.		1-3	4-4	0	1	1	1	9	0	4	2	3	31
00 Kevanna Harris	q	0.		0-0	0-2	3	1	4	0	0	2	0	0	5	17
os Nigia Greene		0.		0-0	0-2	0	1	1	0	0	0	1	0	0	5
12 Sarah Mortensen		0.		0-0	1-1	0	2	2	1	1	0	0	0	0	7
20 Kevona Haves		2.		1-1	5-8	4	4	8	1	10	1	1	2	2	18
25 Khaila Prather		0.		0-0	2-4	2	0	2	1	2	0	1	0	1	10
30 Ervkah Davenport		1.		0-0	0-1	2	2	4	4	5	0	3	1	5	18
Team		1.	. 5	0-0	0-1	0	4	4	**	- 4	U	1	1	2	10
Totals		17-	52	6-13	18-28	14	20	34	17	58	7	27	7	19	200
FG % 1st Half: 11-33 33.39 3FG % 1st Half: 4-7 57.19	6 2n	half d half d half d half	6- 2 12	19 31.6 -6 33.3 -19 63.3	5% Gar 8% Gar	ne: 1 ne: 6 ne: 1	7-52 5-13	32 46	.7%	501	,		•		Deadba ebound 4
Technical fouls: Boston College Attendance: 1868	-None	#17,	/17 Ñ	fiami-No:											
Score by periods	1st Q	2nd Q	3rd	4th	Total 51		Point		In Paint	Of T/		2nd hanc	Fa Pro		Bench
#17/17 Miami	10	22	12	14	58		BC	-	26	25	5	10	-		9
#17/17 Miami Last FG - BC 4th-03:26, UM 4th-00		22	12	1 47	30		UM		14	24 com ti		9 3 time	,		15

02	/02/17 7:00 p.m. at	Wins	ston-S	alem, N	.C. (LJ\	M C	olis	eur							
	16/16 Miami 79 • 17		4 466												
** 3	10/10 Miami /9 • 1/	-5, 0	Total	3-Ptr		Dak	oun	de							
	Player			Alfg-FGA	ET-ETA				PF	TP	Δ.	то	RIV	StI	Min
00	Kevanna Harris	f	5-12	0-2	0-0	2	1	3	1	10	1	1	0	2	24
20		f	1-2	0-0	1-4	3	0	3	4	3	1	1	0	3	18
30	Erykah Davenport	- ;	4-6	0-0	0-2	2	2	4	3	8	0	Ô	2	2	13
03			8-20		0-0	0	2	2	1	20	4	3	0	4	33
23			5-13	1-6	5-6	2	3	5	1	16	5	2	0	- 1	29
01			3-9	2-6	0-0	1	3	4	1	8	5	1	0	3	25
04	Shaneese Bailey		2-5	0-1	1-2	0	0	0	3	5	0	1	0	1	15
05			0-0	0-0	0-0	0	0	0	0	0	0	0	0	0	2
12			1-1	1-1	0-0	0	1	1	1	3	1	0	0	0	6
15			0-0	0-0	0-0	0	1	1	0	0	0	0	0	0	0+
21			2-2	0-0	0-0	2	7	9	3	4	0	3	1	2	22
22	Zada Williams		0-0	0-0	0-0	0	1	1	0	0	0	0	1	0	2
25			1-3	0-0	0-0	4	1	5	0	2	0	1	0	1	9
51	Serena-Lynn Geldof		0-0	0-0	0-0	0	0	0	0	0	0	0	0	0	2
	Team					0	0	0							
3F0	Totals G % 1st Half: 11-37 29.79 G % 1st Half: 4-13 30.89 T % 1st Half: 5-10 50.09 ake Forest 56 • 13-9	% 2nd	half: 2 half: half: ACC	8-25 1-36 58.1 4-12 33.1 2-4 50.0	3% Gar 3% Gar	ne: 3 ne: 1 ne: 1	3-25 7-14	43 32 50	.8% .0% .0%	79	17	13	4		200 Deadba Sebouni 4,1
3FG F	G % 1st Half: 11-37 29.7% G % 1st Half: 4-13 30.8% T % 1st Half: 5-10 50.0% ake Forest 56 • 13-9	% 2nd	half: 2 half: half: ACC Total	1-36 58.1 4-12 33.1 2-4 50.0 3-Ptr	3% Gar 3% Gar 3% Gar	ne: 3 ne: ! ne: !	2-73 3-25 7-14	43 32 50 ds	.8% .0% .0%					F	Deadba teboun 4,1
Wi	G % 1st Half: 11-37 29.79 G % 1st Half: 4-13 30.89 T % 1st Half: 5-10 50.09 ake Forest 56 • 13-9	% 2nd % 2nd	half: 2 half: half: ACC Total FG-FG	1-36 58.1 4-12 33.1 2-4 50.0 3-Ptr	3% Gar 3% Gar 3% Gar	ne: 3 ne: ! ne: :	2-73 3-25 7-14 soun Def	43 32 50 ds Tot	.8% .0% .0%	TP	A	то	Blk	Sti	Deadba seboun 4,1
3F0 Wi	S % 1st Half: 11-37 29.79 S % 1st Half: 4-13 30.89 T % 1st Half: 5-10 50.09 ake Forest 56 • 13-9 Player Milan Quinn	% 2nd % 2nd), 4-5	half: 2 half: half: ACC Total FG-FG/	1-36 58.: 4-12 33.: 2-4 50.0 3-Ptr A FG-FGA 0-0	3% Gar 3% Gar 3% Gar 1% Gar	Ret	2-73 3-25 7-14 soun Def	43 32 50 ds Tot	.8% .0% .0%	TP 5	A 1	то 3	Blk 2	Stl 3	Min 32
3F0 Wi ## 32 41	S % 1st Half: 11-37 29.79 S % 1st Half: 4-13 30.89 T % 1st Half: 5-10 50.09 ake Forest 56 ● 13-9 Player Milan Quinn Elisa Penna	% 2nd % 2nd 0, 4-5	half: 2 half: half: ACC Total FG-FG/ 2-7 1-8	3-Ptr A FG-FGA 0-0 1-5	3% Gar 3% Gar 3% Gar 1% Gar FT-FTA 1-2 0-0	Ret Off	2-73 3-25 7-14 soun Def 4 2	ds Tot 7	.8% .0% .0%	TP 5 3	A 1 3	TO 3 5	Blk 2 0	Stl 3	Min 32 24
3F0 F Wa 32 41 02	3 % 1st Half: 11-37 29.79 3 % 1st Half: 4-13 30.89 7 % 1st Half: 5-10 50.09 ake Forest 56 ● 13-9 Player Milan Quinn Elisa Penna Amber Campbell	% 2nd % 2nd 0, 4-5	half: 2 half: half: ACC Total FG-FG/ 2-7 1-8 1-6	3-Ptr A FG-FGA 0-0 1-5 0-0	8% Gar 3% Gar 3% Gar 1% Gar FT-FTA 1-2 0-0 2-2	Ret Off 3	2-73 3-25 7-14 soun Def 4 2	43 32 50 ds Tot 7 3	.8% .0% .0%	TP 5 3 4	A 1 3 3	TO 3 5 8	Blk 2 0 0	Sti 3 0 1	Min 32 24 25
3F0 F 32 41 02 14	3 % 1st Half: 11-37 29.79 3 % 1st Half: 4-13 30.81 7 % 1st Half: 5-10 50.01 ake Forest 56 ● 13-9 Player Millan Quinn Elisa Penna Amber Campbell Alex Sharp	% 2nd % 2nd % 2nd r r r g	ACC Total FG-FG/ 2-7 1-8 1-6 4-12	3-Ptr A FG-FGA 0-0 1-5 0-0 0-1	FT-FTA 1-2 0-0 2-2 0-0	Ret Off 3 1 0	2-73 3-25 7-14 soun Def 4 2 2	ds Tot 7 3 2	.8% .0% .0%	TP 5 3 4 8	A 1 3 3	TO 3 5 8 6	Blk 2 0 0 0 0	Sti 3 0 1 0	Min 32 24 25
3F0 F 32 41 02 14 25	3 % 1st Half: 11-37 29.79 3 % 1st Half: 4-13 30.89 7 % 1st Half: 5-10 50.09 ake Forest 56 ● 13-9 Player Milan Quinn Elisa Penna Amber Campbell Alex Sharp Ariel Stephenson	% 2nd % 2nd 0, 4-5	half: 2 half: half: Total FG-FG/ 2-7 1-8 1-6 4-12 8-16	3-Ptr A FG-FGA 0-0 1-5 0-1 2-4	FT-FTA 1-2 0-0 2-2 0-0 6-6	Ret Off 3 1 0 4 0	2-73 3-25 7-14 soun Def 4 2 2 7 2	ds Tot 7 3 2 11 2	.8% .0% .0%	TP 5 3 4 8 24	A 1 3 3 1 4	TO 3 5 8 6 3	Blk 2 0 0 0 1	Stl 3 0 1 0 1 1	Min 32 24 25 40 38
3F0 F W3 32 41 02 14 25 05	3 % 1st Half: 11-37 29.79 5 % 1st Half: 4-13 30.81 7 % 1st Half: 5-10 50.07 ake Forest 56 • 13-9 Player Milan Quinn Elisa Penna Amber Campbell Alex Sharp Ariel Stephenson Clarisse Berranger	% 2nd % 2nd % 2nd r r r g	half: 2 half: half: half: Total FG-FG/ 2-7 1-8 1-6 4-12 8-16 0-0	3-Ptr A FG-FGA 0-0 1-5 0-0 0-1 2-4 0-0	FT-FTA 1-2 0-0 2-2 0-0 6-6 0-0	Ret Off 3 1 0 4 0 0	2-73 3-25 7-14 soun Def 4 2 2 7 2	ds Tot 7 3 2 11 2	.8% .0% .0% .0%	TP 5 3 4 8 24 0	A 1 3 3 1 4 0	TO 3 5 8 6 3 0	Blk 2 0 0 0 1 1 0	Sti 3 0 1 0 1 0 0	Min 32 24 25 40 38
3F0 F 32 41 02 14 25 05 15	3 % 1st Half: 11-37 29.79 3 % 1st Half: 4-13 30.89 7 % 1st Half: 5-10 50.00 ake Forest 56 ● 13-9 Player Milan Quinn Elisa Penna Amber Campbell Alex Sharp Ariel Stephenson Clarisse Berranger Korthi Simmons	% 2nd % 2nd % 2nd r r r g	half: 2 half: half: half: Total FG-FG/ 2-7 1-8 1-6 4-12 8-16 0-0 1-2	3-Ptr A FG-FGA 0-0 1-5 0-0 0-1 2-4 0-0 0-0	FT-FTA 1-2 0-0 2-2 0-0 6-6 0-0 1-4	Ret Off 3 1 0 4 0	2-73 3-25 7-14 soun Def 4 2 2 7 2 1 0	ds Tot 7 3 2 11 2	.8% .0% .0% .0%	TP 5 3 4 8 24 0 3	A 1 3 3 1 4 0 1	TO 3 5 8 6 3 0 1	Blk 2 0 0 0 1 0 0 0	Sti 3 0 1 1 0 1 1 0 1 1	Min 32 24 25 40 38 3
3F0 F W3 32 41 02 14 25 05	3 % 1st Half: 11-37 29.79 5 % 1st Half: 4-13 30.81 7 % 1st Half: 5-10 50.07 ake Forest 56 • 13-9 Player Milan Quinn Elisa Penna Amber Campbell Alex Sharp Ariel Stephenson Clarisse Berranger	% 2nd % 2nd % 2nd r r r g	half: 2 half: half: half: Total FG-FG/ 2-7 1-8 1-6 4-12 8-16 0-0	3-Ptr A FG-FGA 0-0 1-5 0-0 0-1 2-4 0-0	FT-FTA 1-2 0-0 2-2 0-0 6-6 0-0	Ret Off 3 1 0 4 0 0	2-73 3-25 7-14 soun Def 4 2 2 7 2	ds Tot 7 3 2 11 2	.8% .0% .0% .0%	TP 5 3 4 8 24 0	A 1 3 3 1 4 0	TO 3 5 8 6 3 0	Blk 2 0 0 0 1 1 0	Sti 3 0 1 0 1 0 0	Min 32 24 25 40 38
3F0 F Wi 32 41 02 14 25 05 15 42	6 % 1st Hslf: 11-37 29.79 5 % 1st Hslf: 41-3 20.89 5 % 1st Hslf: 41-3 20.89 6 % 1st Hslf: 5 20.99 8 ke Forest 56 • 13-9 Player Milan Quinn Elisa Penna Amber Campbell Alex Sharp Ariel Stephenson Clarisse Berranger Kortni Simmons Tyra Whitehead Ona Udoh	% 2nd % 2nd % 2nd r r r g	half: 2 half: half: half: half: half: half: half: half: 2-7 1-8 1-6 4-12 8-16 0-0 1-2 4-5	3-Ptr A FG-FGA 0-0 1-5 0-0 0-1 2-4 0-0 0-0 0-0	3% Gar 3% Gar 3% Gar 3% Gar 4 1-2 0-0 2-2 0-0 6-6 0-0 1-4 0-0	Ret Off 3 1 0 4 0 0	2-73 3-25 7-14 soun Def 4 2 2 7 2 1 0 3	ds Tot 7 3 2 11 2 1 4	.8% .0% .0% .0%	TP 5 3 4 8 24 0 3 8	A 1 3 3 1 4 0 1	TO 3 5 8 6 3 0 1 2	Blk 2 0 0 0 1 0 0 0 0 0	Stil 3 0 1 1 0 1 2	Min 32 24 25 40 38 311
3F0 F Wi 32 41 02 14 25 05 15 42	5 % 1st Half: 11-37 29.7% 5 % 1st Half: 4-13 20.8% 7 % 1st Half: 5-10 50.0% ake Forest 56 • 13-9 Player Milan Quinn Elisa Penna Amber Campbell Alex Sharp Ariel Stephenson Clarisse Berranger Kortni Simmons Tyra Whitehead	% 2nd % 2nd % 2nd r r r g	half: 2 half: half: half: half: half: half: half: half: 2-7 1-8 1-6 4-12 8-16 0-0 1-2 4-5	11-36 58.3 4-12 33.3 2-4 50.0 3-Ptr A FG-FGA 0-0 1-5 0-0 0-1 2-4 0-0 0-0 0-0	3% Gar 3% Gar 3% Gar 3% Gar 4 1-2 0-0 2-2 0-0 6-6 0-0 1-4 0-0	Ret Off 3 1 0 4 0 0 1 1 1 4	2-73 3-25 7-14 sound Def 4 2 2 7 2 1 0 3 3 4	ds Tot 7 3 2 11 2 1 4 4	.8% .0% .0% .0%	TP 5 3 4 8 8 24 0 3 3 8 1	A 1 3 3 1 4 0 1	TO 3 5 8 6 3 0 1 2	Blk 2 0 0 0 1 0 0 0 0 0	Stl 3 0 1 1 0 1 2 0	Min 32 24 25 40 38 3 11
3F0 F 32 41 02 14 25 05 15 42 44 F Offi	19 tar tell 11-37 20-77 6 var tell 11-37 20-77 6 var tell 11-37 20-77 6 var tell 11-37 6 va	% 2nc % 2nc % 2nc % 2nc g g g g g y Dear	half: 2 half: half	11-36 58.1 4-12 33.3 2-4 50.6 3-Ptr A FG-FGA 0-0 1-5 0-0 0-1 2-4 0-0 0-0 0-0 0-0 1-3 33.3 33.3 50 Feek	FT-FTA 1-2 0-0 2-2 0-0 6-6 0-0 1-4 0-0 1-2 11-16 3% Gar 3%	Ret Off 3 1 0 4 0 0 1 1 1 4	2-73 3-25 7-14 soun Def 4 2 2 7 2 1 0 3 3 4 28	ds Tot 7 3 2 11 2 1 1 4 4 8 43	.8% .0% .0% .0% .0% .0% .0 .0 .0 .0 .0 .0 .0 .0 .0 .0 .0 .0 .0	TP 5 3 4 8 8 24 0 3 3 8 1	A 1 3 3 1 4 0 1 0 0	TO 3 5 8 6 3 0 1 2	Blk 2 0 0 0 1 0 0 0 0 0 0	Stil 3 0 1 1 0 1 1 2 0 0 8	Min 32 24 25 40 38 3 111 19 8 2000
32 41 02 14 25 05 15 42 44 FO 3FO FO Office Attree	1 % 12 kelf 1.137 20 % 12 kelf 1.137 20 % 12 kelf 1.137 20 % 12 kelf 1.13 20 kelf 5.10 5.07 kelf 5.10 kelf 5.10 5.07 kelf 5.10 5.07 kelf 5.10 kelf	% 2nc	half: 2 half: half	3-Ptr FG-FGA 0-0 1-5 0-0 0-0 0-0 0-0 1-2-6 42.1-3 33.2-6 33.0 n Feck rest-None.	9% Gar 9% Gar 1% Gar 1-2 0-0 2-2 0-0 6-6 0-0 1-4 0-0 1-2 11-16	Rek Off 3 1 0 4 0 0 1 1 1 1 4 15	2-73 3-25 7-14 soun Def 4 2 2 7 2 1 0 3 3 4 28	ds Tot 7 3 2 11 2 1 1 4 4 8 43	.8% .0% .0% .0% .0% .0% .0 .0 .0 .0 .0 .0%	TP 5 3 4 8 24 0 3 8 1 56	A 1 3 3 1 4 0 1 0 0	TO 3 5 8 6 3 0 1 2 1	Bilk 2 0 0 0 1 1 0 0 0 0 0 3	Stl 3 0 1 1 0 1 1 2 0 8 8	Min 3224 255 400 88 3 111 199 8
3F0 F 32 41 02 14 25 05 15 42 44 F Offi Tec Attre	19 12 Helf. 11-37 20 27 18 18 18 18 18 18 18 18 18 18 18 18 18	% 2nc	half: 2 half: half	11-36 58.: 4-12 33.: 4-12 33.: 3-Ptr A FG-FGA 0-0 1-5 0-0 0-1 2-4 0-0 0-0 0-0 0-0 0-0 0-0 0-0 0-0 0-0 0	FT-FTA 1-2 0-0 2-2 0-0 6-6 0-0 1-4 0-0 1-2 11-16 3% Gar 3%	Rek Off 3 1 0 4 0 0 1 1 1 1 4 15	2-73 3-25 7-14 soun Def 4 2 2 7 2 1 0 3 3 4 28	43 32 50 ds Tot 7 3 2 11 2 1 1 4 4 4 4 8 3 3 3 3 3 3 3 3 3 3 3 3 3 3 3	.8% .0% .0% .0% .0% .0% .0 .0 .0 .0 .0 .0 .0 .0 .0 .0 .0 .0 .0	TP 5 3 4 8 8 24 0 3 3 8 1 1 56	A 1 3 3 1 4 0 1 0 0 0	TO 3 5 8 6 3 0 1 2	Bilk 2 0 0 0 0 1 0 0 0 0 0 3	Stil 3 0 1 1 0 1 1 2 0 8 8 1 F	Min 3224 255 400 88 3 111 199 8

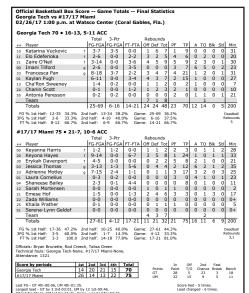
,	6/16 Miami vs #5/5 /06/17 7:00 pm at th				Tallaha	asse	e, F	L							
#1	6/16 Miami 71 • 17-	6, 6	-5 ACC												
			Total	3-Ptr		Reb	oun	ds .							
	Player		FG-FGA	FG-FGA	FT-FTA	Off	Def	Tot	PF	TP	Α	TO	Blk	StI	Min
00	Kevanna Harris	f	0-2	0-0	0-0	0	1	1	4	0	0	2	1	0	8
20	Keyona Hayes	f	7-11	1-1	2-3	0	3	3	3	17	0	3	1	1	30
30	Erykah Davenport	c	3-6	0-0	3-5	1	4	5	4	9	0	1	2	2	23
03	Jessica Thomas	g	6-15	2-7	2-3	0	1	1	0	16	2	5	0	1	38
23	Adrienne Motley	g	4-11	0-1	1-2	0	0	0	4	9	3	1	0	2	32
01	Laura Cornelius		0-3	0-2	0-0	0	3	3	3	0	2	4	0	0	26
04	Shaneese Bailey		1-3	0-0	4-4	1	1	2	3	6	0	1	0	0	10
12	Sarah Mortensen		2-2	2-2	0-0	1	1	2	0	6	0	0	0	0	6
21	Emese Hof		1-6	0-0	2-2	2	3	5	4	4	0	1	1	0	18
25	Khaila Prather Team		2-2	0-0	0-1	1 4	1	2	3	4	0	0	0	2	9
	Totals		26-61	5-13	14-20	10	21	31	28	71	7	18	5	8	200
FT	% 1st Half: 4-7 57.1%	2nd	half: 10	-13 76.9	9% Gan	ne: 1	4-20	70	0%						4
#5	/5 Florida State 80 •	22-													
	,	22-	Total	3-Ptr			oun								
	Player		Total FG-FGA	3-Ptr FG-FGA		Off	Def	Tot	PF	ТР		то		StI	
## 20	Player Shakayla Thomas	f	Total FG-FGA 8-17	3-Ptr FG-FGA 0-0	3-9	Off 0	Def 2	Tot 2	PF 2	19	2	2	1	0	29
## 20 23	Player Shakayla Thomas Ivey Slaughter	f	Total FG-FGA 8-17 3-5	3-Ptr FG-FGA 0-0 0-1	3-9 5-6	Off 0 3	Def 2 3	Tot 2 6	PF 2 4	19 11	2	2	1	0	29
## 20 23 10	Player Shakayla Thomas Ivey Slaughter Leticia Romero	f f	Total FG-FGA 8-17 3-5 3-5	3-Ptr FG-FGA 0-0 0-1 1-2	3-9 5-6 2-2	Off 0 3 3	2 3 4	Tot 2 6 7	PF 2 4 4 4	19 11 9	0	2 3 2	1 1 1	0 0 2	29 20 24
20 23 10	Player Shakayla Thomas Ivey Slaughter Leticia Romero Brittany Brown	f f g	Total FG-FGA 8-17 3-5 3-5 4-9	3-Ptr FG-FGA 0-0 0-1 1-2 1-4	3-9 5-6 2-2 4-6	Off 0 3 3	Def 2 3 4 4	Tot 2 6 7 4	PF 2 4 4 1	19 11 9 13	2 0 1 6	2 3 2 4	1 1 1 0	0 2 2	29 20 24 35
20 23 10 12 32	Player Shakayla Thomas Ivey Slaughter Leticia Romero Brittany Brown Imani Wright	f f	Total FG-FGA 8-17 3-5 3-5 4-9 3-8	3-Ptr FG-FGA 0-0 0-1 1-2 1-4 2-3	3-9 5-6 2-2 4-6 1-3	Off 0 3 3 0 0	2 3 4 4 3	Tot 2 6 7 4 3	PF 2 4 4 1 1 4	19 11 9 13 9	2 0 1 6 0	2 3 2 4 5	1 1 1 0	0 2 2 0	29 20 24 35 35
20 23 10 12 32	Player Shakayla Thomas Ivey Slaughter Leticia Romero Brittany Brown Imani Wright Maria Conde	f f g	Total FG-FGA 8-17 3-5 3-5 4-9 3-8 0-4	3-Ptr FG-FGA 0-0 0-1 1-2 1-4 2-3 0-1	3-9 5-6 2-2 4-6 1-3 0-0	Off 0 3 3 0 0	Def 2 3 4 4 4 3	Tot 2 6 7 4 3	PF 2 4 4 1 4 3	19 11 9 13 9	2 0 1 6 0	2 3 2 4 5	1 1 1 0 1 0	0 0 2 2 0	29 20 24 35 35 20
20 23 10 12 32 11 25	Player Shakayla Thomas Ivey Slaughter Leticia Romero Brittany Brown Imani Wright Maria Conde Ama Deqbeon	f f g	Total FG-FGA 8-17 3-5 3-5 4-9 3-8 0-4 0-1	3-Ptr FG-FGA 0-0 0-1 1-2 1-4 2-3 0-1 0-0	3-9 5-6 2-2 4-6 1-3 0-0 0-0	0 3 3 0 0 0	Def 2 3 4 4 3 1	Tot 2 6 7 4 3 1	PF 2 4 4 1 4 3 3 3	19 11 9 13 9 0	2 0 1 6 0 1	2 3 2 4 5 0	1 1 1 0 1 0 1	0 0 2 2 0 2	29 20 24 35 35 20
20 23 10 12 32 11 25	Player Shakayla Thomas Ivey Slaughter Leticia Romero Brittany Brown Imani Wright Maria Conde Ama Deqbeon Chatrice White	f f g	Total FG-FGA 8-17 3-5 3-5 4-9 3-8 0-4	3-Ptr FG-FGA 0-0 0-1 1-2 1-4 2-3 0-1	3-9 5-6 2-2 4-6 1-3 0-0	0 3 3 0 0 0 0	Def 2 3 4 4 3 1 0 9	Tot 2 6 7 4 3 1 0 14	PF 2 4 4 1 4 3	19 11 9 13 9	2 0 1 6 0	2 3 2 4 5	1 1 1 0 1 0	0 0 2 2 0	29 20 24 35 35 20
20 23 10 12 32 11 25	Player Shakayla Thomas Ivey Slaughter Leticia Romero Brittany Brown Imani Wright Maria Conde Ama Deqbeon	f f g	Total FG-FGA 8-17 3-5 3-5 4-9 3-8 0-4 0-1	3-Ptr FG-FGA 0-0 0-1 1-2 1-4 2-3 0-1 0-0	3-9 5-6 2-2 4-6 1-3 0-0 0-0	0 3 3 0 0 0 0 5 4	Def 2 3 4 4 3 1 0 9	Tot 2 6 7 4 3 1	PF 2 4 4 1 4 3 3 3 2	19 11 9 13 9 0	2 0 1 6 0 1 0	2 3 2 4 5 0	1 1 1 0 1 0 1	0 0 2 2 0 2	29 20 24 35 35 20 28
20 23 10 12 32 11 25 50 FG FG FF	Player Shakayla Thomas Ivey Slaughter Lettica Romero Brittany Brown Innani Wright Maria Conde Ama Deqbeon Chatrice White Team Totals % 1st Half: 13-32 40.6% % 1st Half: 5-11 45.5% % 1st Half: 5-31 65.2% slabi: Mark Zentz, Karen Prea	f f g g g g 2nd	Total FG-FGA 8-17 3-5 3-5 4-9 3-8 0-4 0-1 4-9 25-58 I half: 12 i half: 16 i half: 17 i half: 18 i h	3-Ptr FG-FGA 0-0 0-1 1-2 1-4 2-3 0-1 0-0 1-3 5-14 1-26 46.2 1-3 0.0 1-23 69.6 urlock	3-9 5-6 2-2 4-6 1-3 0-0 0-0 10-10 25-36 2% Gar 3% Gar	0 3 3 0 0 0 0 5 4	Def 2 3 4 4 3 1 0 9 1 27 5-58	Tot 2 6 7 4 3 1 0 14 5 42	PF 2 4 4 1 4 3 3 2 23 .1% .7%	19 11 9 13 9 0 0	2 0 1 6 0 1 0	2 3 2 4 5 0 1	1 1 0 1 0 1 1	0 0 2 2 0 2 0 0	29 20 24 35 35 20 9 28
20 23 10 12 32 11 25 50 FG 3FG FT Offic fech	Player Shakayla Thomas Ivey Slaughter Letica Romero Brittany Brown Imani Wright Maria Conde Ama Deqbeon Chatrice White Team We 1st Half: 13-32 40.6% We 1st Half: 5-11 45.5% We 1st Half: 5-31 65.2% Glais: Mark Zent, Karen Pres oricial fools: #16/16 Miami-N definer: 3571	f f g g g g 2nd	Total FG-FGA 8-17 3-5 3-5 4-9 3-8 0-4 0-1 4-9 25-58 I half: 12 i half: 16 i half: 17 i half: 18 i h	3-Ptr FG-FGA 0-0 0-1 1-2 1-4 2-3 0-1 0-0 1-3 5-14 2-26 46.2 1-3 0.0 1-23 69.6 urlock ida State-	3-9 5-6 2-2 4-6 1-3 0-0 10-10 25-36 296 Gar 396 Gar None.	Off 0 3 3 0 0 0 0 5 4 15	Def 2 3 4 4 3 1 0 9 1 27 5-58	Tot 2 6 7 4 3 1 0 14 5 42	PF 2 4 4 1 4 3 3 2 23 .1% .7%	19 11 9 13 9 0 0 19	2 0 1 6 0 1 0 0	2 3 2 4 5 0 1	1 1 0 1 0 1 1	0 0 2 2 0 2 0 0	29 20 24 35 35 20 9 28 200 ebour
20 23 10 12 32 11 25 50 FG 3FG FT Office Cechatte	Player Shakayla Thomas Ivey Slaughter Lettica Romero Brittany Brown Imani Wright Maria Conde Maria Conde Chatrice White Team Totals % 1st Half: 13-32 40,6% % 1st Half: 5-11 45,5% % 1st Half: 5-11 45,5% istic Maria Chatrica White Totals 13-32 40,6% % 1st Half: 5-11 45,5% mist Half: 5-11 45,5% mist Half: 5-11 45,5% mist Half: 5-13 69,2% mist Half: 5-13 69,2% mist Jake Zentz, Karen Prea mical Foxis: 8 16/16 Mismi-N mical Foxis: 8 16/16 Mismi-N mical Foxis: 8 16/16 Mismi-N mical Foxis: 9 16/16 Mismi-N mical	f f g g g g	Total FG-FGA 8-17 3-5 3-5 4-9 3-8 0-4 0-1 4-9 25-58 I half: 12 I half: 16 I half: 17 I half: 18 I h	3-Ptr FG-FGA 0-0 0-1 1-2 1-4 2-3 0-1 0-0 1-3 5-14 2-26 46.2 3-3 0.0 i-23 69.6 urlock ida State-	3-9 5-6 2-2 4-6 1-3 0-0 0-0 10-10 25-36 Gar None.	Off 0 3 3 0 0 0 0 5 4 15	Def 2 3 4 4 3 1 0 9 1 27 5-58 5-14 5-36	Tot 2 6 7 4 3 1 0 14 5 42 43 35 69	PF 2 4 4 1 1 4 3 3 2 23 11% 77% 4%	19 11 9 13 9 0 0 19	2 0 1 6 0 1 0 0	2 3 2 4 5 0 1 1 1	1 1 0 1 0 1 1 1 6	0 0 2 2 0 0 0 6	
20 23 10 12 32 11 25 50 FG 3FG FT Office Fech	Player Shakayla Thomas Shukayla Thomas Maria Conde Ama Dedeon Chatrice White Team Totalis % Ist Half: 1-32 4.0-6% % Ist Half: 9-13 69.2% % Ist Half: 9-13 69.2% missi Mark Zett, Jasik	f f g g g g g	Total FG-FGA 8-17 3-5 3-5 4-9 3-8 0-4 0-1 4-9 25-58 i half: 12 i half: 16 in	3-Ptr FG-FGA 0-0 0-1 1-2 1-4 2-3 0-1 1-3 0-1 1-3 1-3 0-1 1-3 1-3 1-3 1-3 1-4 2-3 1-3 1-4 2-3 1-4 2-3 1-4 2-3 1-3 1-4 2-3 1-3 1-4 1-3 1-4 1-3 1-4 1-3 1-3 1-3 1-3 1-3 1-3 1-3 1-3 1-3 1-3	3-9 5-6 2-2 4-6 1-3 0-0 0-0 10-10 25-36 Gar None.	Off 0 3 3 3 0 0 0 0 5 4 15 ne: 2 ne: 2	Def 2 3 4 4 3 1 0 9 1 27 5-58 5-14 5-36	Tot 2 6 7 4 3 1 0 14 5 42 43 35 69	PF 2 4 4 1 1 4 3 3 2 2 23 1.1% -7% 4.4%	19 11 9 13 9 0 0 19 80	2 0 1 6 0 1 0 0	2 3 2 4 5 0 1 1 1 18	1 1 1 0 1 1 0 1 1 1	0 0 2 2 0 0 2 0 0 6 ER	29 20 24 35 35 20 9 28 200 eadb.eabours 8
20 23 10 12 32 11 25 50 FG 3FG FT Office Fech	Player Shakayla Thomas Ivey Slaughter Lettica Romero Brittany Brown Imani Wright Maria Conde Maria Conde Chatrice White Team Totals % 1st Half: 13-32 40,6% % 1st Half: 5-11 45,5% % 1st Half: 5-11 45,5% istic Maria Chatrica White Totals 13-32 40,6% % 1st Half: 5-11 45,5% mist Half: 5-11 45,5% mist Half: 5-11 45,5% mist Half: 5-13 69,2% mist Half: 5-13 69,2% mist Jake Zentz, Karen Prea mical Foxis: 8 16/16 Mismi-N mical Foxis: 8 16/16 Mismi-N mical Foxis: 8 16/16 Mismi-N mical Foxis: 9 16/16 Mismi-N mical	f f g g g g	Total FG-FGA 8-17 3-5 3-5 4-9 3-8 0-4 0-1 4-9 25-58 I half: 12 I half: 16 I half: 17 I half: 18 I h	3-Ptr FG-FGA 0-0 0-1 1-2 1-4 2-3 0-1 1-3 0-1 1-3 1-3 0-1 1-3 1-3 1-3 1-3 1-4 2-3 1-3 1-4 2-3 1-4 2-3 1-4 2-3 1-3 1-4 2-3 1-3 1-4 1-3 1-4 1-3 1-4 1-3 1-3 1-3 1-3 1-3 1-3 1-3 1-3 1-3 1-3	3-9 5-6 2-2 4-6 1-3 0-0 0-0 10-10 25-36 Gar None.	Off 0 3 3 0 0 0 0 5 4 15 ne: 2	Def 2 3 4 4 3 1 0 9 1 27 5-58 5-14 5-36	Tot 2 6 7 4 3 1 0 14 5 42 43 35 69	PF 2 4 4 1 1 4 3 3 2 23 11% 77% 4%	19 11 9 13 9 0 0 19	2 0 1 6 0 1 0 0	2 3 2 4 5 0 1 1 1	1 1 0 1 0 1 1 1	0 0 2 2 0 0 0 0 6	29 20 24 35 35 20 9 28 200 Deadb ebour 8

Official Basketball Box Virginia vs #16/17 Mia 02/09/17 7:02 p.m. at	mi							ics						
Virginia 52 • 15-9, 4-7	ACC													
		Total	3-Ptr			ooun								
## Player			FG-FGA			Def			TP	Α		Blk	Stl	Min
21 Lauren Moses	f	6-17	0-0	0-2	3	7	10	3	12	1	4	3	2	28
04 Dominique Toussaint	9	2-5	0-2	1-2	0	5	5	4	5	1	4	1	1	24
12 Breyana Mason	9	5-15	1-5	0-0	0	0	0	2	11	7	2	0	1	39
13 Jocelyn Willoughby	9	3-7	0-0	1-3	3	4	7	5	7	1	4	0	2	29
23 Aliyah Huland El	9	0-6	0-2	0-0	0	2	2	2	0	0	1	0	0	24
10 J'Kyra Brown		5-12	4-9	1-2	2	2	4	4	15	1	3	0	2	29
14 Lisa Jablonowski		0-1	0-0	0-0	1	0	1	0	0	0	0	0	0	10
30 Felicia Aiyeotan		1-1	0-0	0-0	0	0	0	0	2	0		0	0	. 7
32 Mone Jones Team		0-0	0-0	0-0	6	1	9	1	0	1	0	0	0	10
Totals		22-64	5-18	3-9	15	24	39	21	52	12	23	4	8	200
FG % 1st Half: 8-25 32.09 3FG % 1st Half: 2-6 33.39 FT % 1st Half: 0-0 0.09 #16/17 Miami 63 • 18	6 2n 6 2n	d half: 3	I-39 35.9 -12 25.0 I-9 33.3	0% Gar	ne: 2 ne: :		27	1.4% 1.8% 1.3%						Deadball ebounds 5,1
,	-, -	Total	3-Ptr		Ret	oun	ds							
## Plaver		FG-FGA	FG-FGA	FT-FTA	Off	Def	Tot	PF	TP	Α	то	Blk	Stl	Min
oo Kevanna Harris	f	3-7	0-2	2-2	2	3	5	0	8	1	3	0	5	22
20 Kevona Haves	f	7-11	0-0	0-0	5	8	13	4	14	2	4	0	3	31
30 Erykah Davenport	- c	3-5	0-0	0-1	0	1	1	2	6	0	3	2	1	25
03 Jessica Thomas	g	5-13	1-6	4-8	0	5	5	0	15	3	3	0	1	38
23 Adrienne Motley	g	6-12	2-5	1-5	2	4	6	5	15	1	3	1	2	32
01 Laura Cornelius		0-5	0-2	0-2	0	2	2	0	0	2	2	0	2	22
04 Shaneese Bailey		1-2	0-0	3-4	0	1	1	0	5	0	0	0	0	9
12 Sarah Mortensen		0-0	0-0	0-0	0	0	0	0	0	0	0	0	0	3
21 Emese Hof		0-1	0-0	0-0	0	1	1	1	0	0	0	0	2	9
25 Khaila Prather		0-2	0-0	0-0	1	1	2	1	0	0	0	1	0	9
Team Totals		25-58	3-15	10-22	3 13	28	5 41	13	63	9	21	4	16	200
FG % 1st Half: 12-29 41.49 3FG % 1st Half: 1-7 14.39 FT % 1st Half: 1-3 33.39 Officials: Billy Smith, Bruce Mor Technical fouls: Virginia-None.	6 2n 6 2n тіз, Je	d half: 13 d half: 2 d half: 9 ffery Smit	I-29 44.8 I-8 25.0 -19 47.4	3% Gar 3% Gar	ne: 2 ne: 1	5-58 3-15	43	1.1%	0.5	9	21	*		Deadball ebounds 7
Attendance: 1008														
Score by periods	1st	2nd 3rd		Total		Point	_	In Paint	Of T/		2nd hanc		ist rak	Bench
Virginia	12	6 13		52		Point VA	S	Paint 24	T//		Thano		eak)	Bench 17
#16/17 Miami	21	5 15	22	63		йM		34	23		10		2	5
Last FG - VA 4th-00:32, UM 4th-02 Largest lead - VA None, UM by 15 o VA led for 00:00. UM led for 39:46.	th-03:	18. was tied f	or 00:11.					Si Lo	ore ti	ed - I ange	0 time d - 0	es. times		

Cle	emson 57 • 14-12, 3-	10 /		3.00-											
	Player		Total	3-Ptr FG-FGA	ET ETA		ound:		PF	TP		то	DIL	Sti	Min
24	Ivv Atkism	f	1-1	0-0	1-2	1	1	2	2	3	0	1	0	0	20
00	Nelly Perry		2-10	0-0	4-6	2	3	5	2	8	1	5	0	1	30
	Victoria Cardaci	9	2-10	2-8	0-0	0		0	4	6	0	0	0	1	27
03	Victoria Cardaci Danielle Edwards	q	3-12	0-3	4-5	0	1	1	2	10	5	6	1	1	36
05		9		0-3	3-4	4		10	5			3		0	
12	Aliyah Collier	9	7-10							17	1		1		31
11	Siana Fields		1-3	1-3	0-0	0	0	0	1	3	2	1	0	0	26
20	Sirah Diarra		1-1	0-0	0-0	1	0	1	0	2	0	0	0	0	5
44	Kobi Thornton		3-6	0-0	2-4	4	1	5	4	8	1	0	3	1	25
	Team					2	4	6				2	_		
	Totals		20-51	3-17	14-21	14	16 3	30	20	57	10	18	5	4	200
	6 % 1st Half: 10-23 43.5%			-28 35.7	% Gan	ne: 2	0-51	39.							Deadb
	6 % 1st Half: 2-7 28.6% 6 % 1st Half: 8-12 66.7%		d half: 1 d half: 6		1% Gan	ne: :	3-17 4-21	17.						P	ebour
	Player		IFG-FGA	FG-FGA	FT-FTA	Off	Def T	nt	PF	TP	Α	то	Blk	Stl	Mir
	Player Kevanna Harris	f	FG-FGA 3-5	FG-FGA 0-0	FT-FTA 0-0	Off 2	Def To	ot 5	PF 2	TP 6	A 1	TO 1	Blk 0	Stl 0	
00		r r						5						0	Mir 20 17
00	Keyanna Harris		3-5	0-0	0-0	2	3	5 1 5	2	6	1	1	0	0 1 5	20
00 20	Keyanna Harris Keyona Hayes	f	3-5 1-3	0-0 0-0	0-0 2-2	2	3	5	2	6	1 2	1	0	0 1 5 2	20
00 20 30	Keyanna Harris Keyona Hayes Erykah Davenport	f f	3-5 1-3 4-7	0-0 0-0 0-0	0-0 2-2 2-2	2 0 1	3 1 4	5 1 5	2 2 1	6 4 10	1 2 1	1 3 1	0 0 1	0 1 5	20 17 23 24
00 20 30 03 23	Keyanna Harris Keyona Hayes Erykah Davenport Jessica Thomas	r r g	3-5 1-3 4-7 5-8	0-0 0-0 0-0 2-4	0-0 2-2 2-2 6-7	2 0 1	3 1 4 1	5 1 5	2 2 1 2	6 4 10 18	1 2 1 0	1 3 1	0 0 1	0 1 5 2	20 17 27 24 27
00 20 30 03	Keyanna Harris Keyona Hayes Erykah Davenport Jessica Thomas Adrienne Motley	r r g	3-5 1-3 4-7 5-8 7-14	0-0 0-0 0-0 2-4 1-4	0-0 2-2 2-2 6-7 0-0	2 0 1 0	3 1 4 1	5 1 5 1	2 2 1 2 0	6 4 10 18 15	1 2 1 0 4	1 3 1 1 0	0 0 1 0	0 1 5 2	20 17 23 24 27 25
00 20 30 03 23 01	Keyanna Harris Keyona Hayes Erykah Davenport Jessica Thomas Adrienne Motley Laura Cornelius	r r g	3-5 1-3 4-7 5-8 7-14 4-9	0-0 0-0 0-0 2-4 1-4 3-6	0-0 2-2 2-2 6-7 0-0 3-4	2 0 1 0 0	3 1 4 1 1 3	5 1 5 1 1 4	2 2 1 2 0 0	6 4 10 18 15 14	1 2 1 0 4 3	1 3 1 1 0 1	0 0 1 0 0	0 1 5 2 2 1	20 17 23 24 27 25 17
00 20 30 03 23 01 04	Keyanna Harris Keyona Hayes Erykah Davenport Jessica Thomas Adrienne Motley Laura Cornelius Shaneese Bailey	r r g	3-5 1-3 4-7 5-8 7-14 4-9 1-5	0-0 0-0 0-0 2-4 1-4 3-6 0-1	0-0 2-2 2-2 6-7 0-0 3-4 1-1	2 0 1 0 0 1 2	3 1 4 1 1 3 0	5 1 5 1 1 4 2	2 2 1 2 0 0	6 4 10 18 15 14 3	1 2 1 0 4 3	1 3 1 1 0 1	0 0 1 0 0 0	0 1 5 2 2 1 0	20 17 23
00 20 30 03 23 01 04 05	Keyanna Harris Keyona Hayes Erykah Davenport Jessica Thomas Adrienne Motley Laura Cornellus Shaneese Bailey Nigia Greene	r r g	3-5 1-3 4-7 5-8 7-14 4-9 1-5 1-2	0-0 0-0 0-0 2-4 1-4 3-6 0-1 0-1	0-0 2-2 2-2 6-7 0-0 3-4 1-1 0-0	2 0 1 0 0 1 2	3 1 4 1 1 3 0	5 1 5 1 4 2 2	2 2 1 2 0 0 1	6 4 10 18 15 14 3 2	1 2 1 0 4 3 1 2	1 3 1 1 0 1 1 0	0 0 1 0 0 0 0	0 1 5 2 2 1 0	20 17 22 24 27 25 17
00 20 30 03 23 01 04 05	Keyanna Harris Keyona Hayes Erykah Davenport Jessica Thomas Adrienne Motley Laura Cornelius Shaneese Bailey Nigia Greene Sarah Mortensen	r r g	3-5 1-3 4-7 5-8 7-14 4-9 1-5 1-2 0-0	0-0 0-0 0-0 2-4 1-4 3-6 0-1 0-1	0-0 2-2 2-2 6-7 0-0 3-4 1-1 0-0	2 0 1 0 0 1 2 1	3 1 4 1 1 3 0 1	5 1 5 1 4 2 2 1 0	2 2 1 2 0 0 1 0 2	6 4 10 18 15 14 3 2	1 2 1 0 4 3 1 2	1 3 1 1 0 1 1 0 0	0 0 1 0 0 0 0	0 1 5 2 2 1 0 0 0 0	20 17 23 24 27 25 17 17
00 20 30 03 23 01 04 05 12 15	Keyanna Harris Keyona Hayes Erykah Davenport Jessica Thomas Adrienne Motley Laura Cornelius Shaneese Balley Nigia Greene Sarah Mortensen Neydja Petithomme	r r g	3-5 1-3 4-7 5-8 7-14 4-9 1-5 1-2 0-0 0-1	0-0 0-0 0-0 2-4 1-4 3-6 0-1 0-1 0-0	0-0 2-2 2-2 6-7 0-0 3-4 1-1 0-0 0-0	2 0 1 0 0 1 2 1 0	3 1 4 1 1 3 0 1 1	5 1 5 1 4 2 2 1 0	2 2 1 2 0 0 1 0 2 0	6 4 10 18 15 14 3 2 0	1 2 1 0 4 3 1 2 0	1 3 1 1 0 1 1 0 0 0	0 0 1 0 0 0 0 0	0 1 5 2 2 1 0 0	20 17 23 24 25 25 17 11
00 20 30 03 23 01 04 05 12 15	Keyanna Harris Keyona Hayes Erykah Davenport Jessica Thomas Adrienne Motley Laura Cornelius Shaneese Bailey Nigia Greene Sarah Mortensen Neydja Petithomme Emese Hof	r r g	3-5 1-3 4-7 5-8 7-14 4-9 1-5 1-2 0-0 0-1 1-1	0-0 0-0 0-0 2-4 1-4 3-6 0-1 0-1 0-0 0-0	0-0 2-2 2-2 6-7 0-0 3-4 1-1 0-0 0-0 0-0 3-5	2 0 1 0 0 1 2 1 0 0	3 1 4 1 1 3 0 1 1 0	5 1 5 1 4 2 2 1 0	2 2 1 2 0 0 1 0 2 0 4	6 4 10 18 15 14 3 2 0 0 5	1 2 1 0 4 3 1 2 0 0	1 3 1 0 1 1 0 0 0 0	0 0 1 0 0 0 0 0 0	0 1 5 2 2 1 0 0 0 0	20 17 23 24 27 25 17 17
00 20 30 03 23 01 04 05 12 15 21 22	Keyanna Harris Keyanna Hayes Erykah Davenport Jessica Thomas Adrienne Motley Laura Cornelius Shaneese Bailey Nigia Greene Sarah Mortensen Neydja Petithomme Emese Hof Zada Williams	r r g	3-5 1-3 4-7 5-8 7-14 4-9 1-5 1-2 0-0 0-1 1-1 0-0	0-0 0-0 0-0 2-4 1-4 3-6 0-1 0-1 0-0 0-0 0-0	0-0 2-2 2-2 6-7 0-0 3-4 1-1 0-0 0-0 0-0 3-5 0-0	2 0 1 0 0 1 2 1 0 0 0	3 1 4 1 1 3 0 1 1 0 1	5 1 5 1 4 2 2 1 0	2 2 1 2 0 0 1 0 2 0 4 0	6 4 10 18 15 14 3 2 0 0 5	1 2 1 0 4 3 1 2 0 0 0	1 3 1 0 1 1 0 0 0 0 0	0 0 1 0 0 0 0 0 0 0	0 1 5 2 2 1 0 0 0 0	20 17 22 24 27 25 17 11 12 12 12 13
00 20 30 03 23 01 04 05 12 15 21 22	Keyanna Harris Keyona Hayes Erykah Davenport Jessica Thomas Adrienne Mottey Laura Cornelius Shaneese Balley Nigia Greene Sarah Mortensen Neydja Petithomme Ermese Hof Zada Williams Khalla Prather	r r g	3-5 1-3 4-7 5-8 7-14 4-9 1-5 1-2 0-0 0-1 1-1 0-0 1-1	0-0 0-0 0-0 2-4 1-4 3-6 0-1 0-1 0-0 0-0 0-0 0-0	0-0 2-2 2-2 6-7 0-0 3-4 1-1 0-0 0-0 0-0 3-5 0-0	2 0 1 0 0 1 2 1 0 0 0 0	3 1 4 1 1 3 0 1 1 0 1 0	5 1 5 1 4 2 2 1 0 1	2 2 1 2 0 0 1 0 2 0 4 0	6 4 10 18 15 14 3 2 0 0 5 0	1 2 1 0 4 3 1 2 0 0 0 0	1 3 1 0 1 1 1 0 0 0 1 1	0 0 1 0 0 0 0 0 0 0	0 1 5 2 2 1 0 0 0 0 1	20 17 23 24 27 25 17 17
00 20 30 03 23 01 04 05 12 15 21	Keyanna Harris Keyona Hayes Erykah Davenport Jessica Thomas Adrienne Motley Laura Cornelius Shaneese Bailey Nigia Greene Sarah Mortensen Neydja Petithomme Emese Hof Zada Williams Khaila Prather Serena-Lynn Geldof	r r g	3-5 1-3 4-7 5-8 7-14 4-9 1-5 1-2 0-0 0-1 1-1 0-0 1-1	0-0 0-0 0-0 2-4 1-4 3-6 0-1 0-1 0-0 0-0 0-0 0-0	0-0 2-2 2-2 6-7 0-0 3-4 1-1 0-0 0-0 0-0 3-5 0-0	2 0 1 0 0 1 2 1 0 0 0 0 1 2 1 2 3 3	3 1 4 1 1 3 0 1 1 0 1 0 1	5 1 5 1 1 4 2 2 1 0 1 0 1 3 3 3	2 2 1 2 0 0 1 0 2 0 4 0	6 4 10 18 15 14 3 2 0 0 5 0	1 2 1 0 4 3 1 2 0 0 0 0 0	1 3 1 0 1 1 1 0 0 0 1 1	0 0 1 0 0 0 0 0 0 0	0 1 5 2 2 1 0 0 0 0 1	20 17 23 24 27 25 17 17 18
00 20 30 03 23 01 04 05 12 15 21 22 25 51	Keyana Harris Keyona Hayes Erykah Davenport Jessica Thomas Adrienne Motley Laura Cornelius Shaneese Bailey Nigia Greene Sarah Mortensen Neydja Petithomme Emese Hof Zada Williams Khaila Prather Serena-Lynn Geldof Team	r r g q	3-5 1-3 4-7 5-8 7-14 4-9 1-5 1-2 0-0 0-1 1-1 0-0 28-58	0-0 0-0 0-0 2-4 1-4 3-6 0-1 0-1 0-0 0-0 0-0 0-0 0-0	0-0 2-2 2-2 6-7 0-0 3-4 1-1 0-0 0-0 3-5 0-0 0-0 2-2	2 0 1 0 0 1 2 1 0 0 0 0 1 2 1 2 1 3 1 3 1 3 1 3 1 3 1 3 1 3 1 3	3 1 4 1 1 3 0 1 1 0 0 1 0 0 1 1 0 0 1 1 0 0 1 0 0 1 0 0 0 0 1 0	5 1 5 1 1 4 2 2 1 0 1 0 1 3 3 3	2 2 1 2 0 0 1 0 2 0 4 0 1 1 1	6 4 10 18 15 14 3 2 0 0 5 0 2 2	1 2 1 0 4 3 1 2 0 0 0 0 0	1 3 1 1 0 0 1 1 1 0 0 0 0 0 1 0 0	0 0 1 0 0 0 0 0 0 0 0	0 1 5 2 2 1 0 0 0 0 0 0 0	200 17 22 24 27 25 17 11 12 48 48 47 47 47 47 47 47 47 47 47 47 47 47 47
00 20 30 03 23 01 04 05 12 15 21 22 25 51	Keyana Harris Keyona Hayes Erykah Davenpot Jessica Thomas Adrienne Motley Laura Cornellus Shaneese Balley Niglia Greene Sarah Mortensen Sarah Mortensen Grade Williams Khalia Prather Serena-Lynn Geldof Team Totals	r r g q	3-5 1-3 4-7 5-8 7-14 4-9 1-5 1-2 0-0 0-1 1-1 0-0 1-1 0-2	0-0 0-0 0-0 2-4 1-4 3-6 0-1 0-1 0-0 0-0 0-0 0-0 0-0 0-0	0-0 2-2 2-2 6-7 0-0 3-4 1-1 0-0 0-0 3-5 0-0 0-0 2-2	2 0 1 0 0 1 2 1 0 0 0 0 1 2 1 0 0 0 1 1 2 1 0 0 0 0	3 1 4 1 1 3 0 1 1 0 1 0 1 0 1 0 1 0 1 0 1 0 1	5 1 5 1 1 4 2 2 1 0 1 3 3 3 4 4 8 4 8 8 8 8 8 8 8 8 8 8 8 8 8	2 2 1 2 0 0 1 0 2 0 4 0 1 1 1	6 4 10 18 15 14 3 2 0 0 5 0 2 2	1 2 1 0 4 3 1 2 0 0 0 0 0	1 3 1 1 0 0 1 1 1 0 0 0 0 0 1 0 0	0 0 1 0 0 0 0 0 0 0 0	0 1 5 2 2 1 0 0 0 0 0 0 0	20 17 23 24 27 25 17 17 18
00 20 30 03 23 01 04 05 12 15 21 22 25 51	Keyana Harris Keyona Hayes Erykah Davenport Jessica Thomas Adrienne Motley Laura Cornelius Shaneese Bailey Nigia Greene Sarah Mortensen Neydja Petithomme Emese Hof Zada Williams Khaila Prather Serena-Lynn Geldof Team	r r g q	3-5 1-3 4-7 5-8 7-14 4-9 1-5 1-2 0-0 0-1 1-1 0-0 1-1 0-2	0-0 0-0 0-0 2-4 1-4 3-6 0-1 0-1 0-0 0-0 0-0 0-0 0-0 0-0	0-0 2-2 2-2 6-7 0-0 3-4 1-1 0-0 0-0 3-5 0-0 0-0 2-2 19-23	2 0 1 0 0 1 2 1 0 0 0 0 0 1 2 1 2 1 0 0 0 0	3 1 4 1 1 3 0 1 1 0 1 0 1 0 1 0 1 0 1 0 1 0 1	5 1 5 1 1 4 2 2 1 0 1 3 3 3 3 4 8 3 7	2 2 1 2 0 0 1 0 2 0 4 0 1 1 1	6 4 10 18 15 14 3 2 0 0 5 0 2 2	1 2 1 0 4 3 1 2 0 0 0 0 0	1 3 1 1 0 0 1 1 1 0 0 0 0 0 1 0 0	0 0 1 0 0 0 0 0 0 0 0	0 1 5 2 2 1 0 0 0 0 0 0 0	20 1 2 2 2 2 2 1 1 1 1 2 2 2 2 2 2 1
00 20 30 03 23 01 04 05 12 15 21 22 25 51	Kevanna Harris Keyona Hayes Erykah Davenport Jessica Thomas Adrienne Motley Laura Cornellus Shaneese Bailey Nigla Greene Neydja Petithomne Ermese Hof Zada Williams Khaila Prather Serena-Lynn Geldof Team Totals % 1st Half: 3-6 58.1% % 1st Half: 3-6 18.8%	r r r g g g g s 2ncc s	3-5 1-3 4-7 5-8 7-14 4-9 1-5 1-2 0-0 0-1 1-1 0-0 1-1 0-2 28-58 d half: 10 d half: 3 d half: 10	0-0 0-0 0-0 2-4 1-4 3-6 0-1 0-0 0-0 0-0 0-0 0-0 0-0 0-0 0-0 0-1 0-1	0-0 2-2 2-2 6-7 0-0 3-4 1-1 0-0 0-0 3-5 0-0 0-0 2-2 19-23	2 0 1 0 0 1 2 1 0 0 0 0 0 1 2 1 2 1 0 0 0 0	3 1 4 1 1 3 0 1 1 0 1 0 1 0 1 0 1 0 1 7 3 8 8 8 8 8 8 8 8 8 8 9 8 8 8 8 8 8 8 8	5 1 5 1 1 4 2 2 1 0 1 3 3 3 3 4 8 3 7	2 2 1 2 0 0 1 0 2 0 4 0 1 1 1	6 4 10 18 15 14 3 2 0 0 5 0 2 2	1 2 1 0 4 3 1 2 0 0 0 0 0	1 3 1 1 0 0 1 1 1 0 0 0 0 0 1 0 0	0 0 1 0 0 0 0 0 0 0 0	0 1 5 2 2 1 0 0 0 0 0 0 0	20 1 2 2 2 2 2 1 1 1 1 2 2 2 2 2 2 1
00 20 30 03 23 01 04 05 12 15 21 22 25 51	Kevanna Harris Keyona Hayes Erykah Davenport Jessica Thomas Adrienne Motlev Laura Cornellus Nigia Greene Sarah Mortensen Neydia Petithomme Emese Hof Zada Williams Khalia Prather Totals % 1st Half: 18-31 58.1% % 1st Half: 36-5 50.0% % 1st Half: 36-5 50.0%	f f f g g q o	3-5 1-3 4-7 5-8 7-14 4-9 1-5 1-2 0-0 0-1 1-1 0-0 1-1 0-2 28-58 d half: 10 d half: 3 d half: 12 zzc, Luis 6	0-0 0-0 0-0 2-4 1-4 3-6 0-1 0-1 0-0 0-0 0-0 0-0 0-0 0-0 0-0 0-1 0-1	0-0 2-2 2-2 6-7 0-0 3-4 1-1 0-0 0-0 3-5 0-0 0-0 2-2 19-23	2 0 1 0 0 1 2 1 0 0 0 0 0 1 2 1 2 1 0 0 0 0	3 1 4 1 1 3 0 1 1 0 1 0 1 0 1 0 1 0 1 7 3 8 8 8 8 8 8 8 8 8 8 9 8 8 8 8 8 8 8 8	5 1 5 1 1 4 2 2 1 0 1 3 3 3 3 4 8 3 7	2 2 1 2 0 0 1 0 2 0 4 0 1 1 1	6 4 10 18 15 14 3 2 0 0 5 0 2 2	1 2 1 0 4 3 1 2 0 0 0 0 0	1 3 1 1 0 0 1 1 1 0 0 0 0 0 1 0 0	0 0 1 0 0 0 0 0 0 0 0	0 1 5 2 2 1 0 0 0 0 0 0 0	20 1 2 2 2 2 2 1 1 1 1 2 2 2 2 2 2 1
00 20 30 03 23 01 04 05 12 15 21 22 25 51 FG 3FG FT	Keyana Harris Keyona Haye Erykah Davenport Jessica Thomas Adrienne Motles Sarah Mortensen Sarah Mortensen Neydja Petthomme Sarah Mortensen Neydja Petthomme Neydja Petthomme Adria Williams Khalla Prather Serena-Lynn Geldof Team % 1st Half: 18-21 58.1% % 1st Half: 18-21 58.1% % 1st Half: 18-21 58.1% ide: Demis Debtyo, Jemila Lake Demis Debtyo, Jemila Hospenskone.	f f f g g q o	3-5 1-3 4-7 5-8 7-14 4-9 1-5 1-2 0-0 0-1 1-1 0-0 1-1 0-2 28-58 d half: 10 d half: 3 d half: 12 zzc, Luis 6	0-0 0-0 0-0 2-4 1-4 3-6 0-1 0-1 0-0 0-0 0-0 0-0 0-0 0-0 0-0 0-1 0-1	0-0 2-2 2-2 6-7 0-0 3-4 1-1 0-0 0-0 3-5 0-0 0-0 2-2 19-23	2 0 1 0 0 1 2 1 0 0 0 0 0 1 2 1 2 1 0 0 0 0	3 1 4 1 1 3 0 1 1 0 1 0 1 0 1 0 1 0 1 7 3 8 8 8 8 8 8 8 8 8 8 9 8 8 8 8 8 8 8 8	5 1 5 1 1 4 2 2 1 0 1 3 3 3 3 4 8 3 7	2 2 1 2 0 0 1 0 2 0 4 0 1 1 1	6 4 10 18 15 14 3 2 0 0 5 0 2 2	1 2 1 0 4 3 1 2 0 0 0 0 0	1 3 1 1 0 0 1 1 1 0 0 0 0 0 1 0 0	0 0 1 0 0 0 0 0 0 0 0	0 1 5 2 2 1 0 0 0 0 0 0 0	20 1 2 2 2 2 2 1 1 1 1 2 2 2 2 2 2 1
00 20 30 03 23 01 04 05 12 15 21 22 25 51 FG 3FG FT	Keyana Harris Keyona Hayes Erykah Davenport Jessica Thomas Adrienne Motley Shanese Balley Nigla Greene Sarah Mortensen Neydja Petithomme Emese Ho! Zada Williams Zada Williams Sarena Lyim Geldof Team Nigla Greene Sarena Lyim Geldof Team Nigla Greene Sarena Lyim Geldof Team Nigla Greene Nigla	2nc 2nc 2nc 2nc 2nc 2nc 416/1	3-5 1-3 4-7 5-8 7-14 4-9 1-5 1-2 0-0 0-1 1-1 0-0 1-1 0-2 28-58 d half: 10 d half: 3 d half: 17 Miami-	0-0 0-0 0-0 2-4 1-4 3-6 0-1 0-1 0-0 0-0 0-0 0-0 0-0 0-0 0-0 0-1 0-1	0-0 2-2 2-2 6-7 0-0 3-4 1-1 0-0 0-0 3-5 0-0 0-0 2-2 19-23	2 0 1 0 0 1 2 1 0 0 0 0 0 1 2 1 2 1 0 0 0 0	3 1 4 1 1 3 0 1 1 0 1 0 1 0 1 0 1 0 1 7 3 8 8 8 8 8 8 8 8 8 8 9 8 8 8 8 8 8 8 8	5 1 5 1 1 4 2 2 1 0 1 3 3 3 3 4 8 3 7	2 2 1 2 0 0 1 0 2 0 4 0 1 1 1 1 1 1 1 1 1 1 1 1 1 1 1 1 1	6 4 10 18 15 14 3 2 0 0 5 0 2 2 2	1 2 1 0 4 3 1 1 2 0 0 0 0 0 0	1 3 1 1 0 0 1 1 0 0 0 0 1 1 0 0	0 0 0 0 0 0 0 0 0 0 0 0 0 0 0 0 0 0 0 0	0 1 5 2 2 1 0 0 0 0 0 0 0 0	200 21 22 25 11 11 200 200
00 20 30 03 23 01 04 05 12 15 21 22 25 51 FG 3FG FT	Keyana Harris Keyona Haye Erykah Davenport Jessica Thomas Adrienne Motles Sarah Mortensen Sarah Mortensen Neydja Petthomme Sarah Mortensen Neydja Petthomme Neydja Petthomme Adria Williams Khalla Prather Serena-Lynn Geldof Team % 1st Half: 18-21 58.1% % 1st Half: 18-21 58.1% % 1st Half: 18-21 58.1% ide: Demis Debtyo, Jemila Lake Demis Debtyo, Jemila Hospenskone.	2nc 2nc 2nc 2nc 416/1	3-5 1-3 4-7 5-8 7-14 4-9 1-5 1-2 0-0 0-1 1-1 0-0 1-1 0-2 28-58 6 half: 10 6 half: 10 6 half: 10 7 Miami-	0-0 0-0 0-0 2-4 1-4 3-6 0-1 0-1 0-0 0-0 0-0 0-0 0-0 0-0 0-0 0-1 0-1	0-0 2-2 2-2 6-7 0-0 3-4 1-1 0-0 0-0 3-5 0-0 2-2 19-23 19-23 76 Gan	2 0 1 0 0 1 2 1 0 0 0 0 0 1 2 1 2 1 0 0 0 0	3 1 4 1 1 3 0 0 1 1 0 0 1 0 0 1 0 0 1 7 3 8 6 6 6 6 6 6 9 9 2 3	5 1 5 1 1 4 2 2 1 0 1 3 3 3 3 8 2 8 2	2 2 2 1 2 0 0 1 0 2 0 4 0 1 1 1 1 1 6 6 6 6 6 6 6 6 6 6 6 6 6 6	6 4 10 18 15 14 3 2 0 0 5 0 2 2 2	1 2 1 0 4 3 1 2 0 0 0 0 0 0	1 3 1 1 0 0 1 1 1 0 0 0 0 1 0 1	0 0 0 1 0 0 0 0 0 0 0 0 0 0 0 0 0 0 0 0	0 1 5 2 2 1 0 0 0 0 0 0 0 1 1 2	2 2 2 2 2 1 1 1
00 20 30 03 23 01 04 05 12 15 21 22 25 51 FG 3FG FT Offfice Tech	Keyana Harris Keyona Hayes Erykah Davenport Jessica Thomas Adrienne Motley Shanese Balley Nigla Greene Sarah Mortensen Neydja Petithomme Emese Ho! Zada Williams Zada Williams Sarena Lyim Geldof Team Nigla Greene Sarena Lyim Geldof Team Nigla Greene Sarena Lyim Geldof Team Nigla Greene Nigla	2nc 2nc 2nc 2nc 2nc 2nc 416/1	3-5 1-3 4-7 5-8 7-14 4-9 1-5 1-2 0-0 0-1 1-1 0-0 1-1 0-2 28-58 d half: 10 d half: 3 d half: 17 Miami-	0-0 0-0 0-0 2-4 1-4 3-6 0-1 0-1 0-0 0-0 0-0 0-0 0-0 0-0 0-0 0-1 0-1	0-0 2-2 2-2 6-7 0-0 3-4 1-1 0-0 0-0 3-5 0-0 0-0 2-2 19-23	2 0 1 0 0 1 2 1 0 0 0 0 0 1 2 1 2 1 0 0 0 0	3 1 4 1 1 3 0 1 1 0 1 0 1 0 1 0 1 0 1 7 3 8 8 8 8 8 8 8 8 8 8 9 8 8 8 8 8 8 8 8	5 1 5 1 1 4 2 2 1 0 1 3 3 3 3 8 2 8 2	2 2 1 2 0 0 1 0 2 0 4 0 1 1 1 1 1 1 1 1 1 1 1 1 1 1 1 1 1	6 4 10 18 15 14 3 2 0 0 5 0 2 2 2	1 2 1 0 4 3 1 1 2 0 0 0 0 0 0 0 0 1 1 4	1 3 1 1 0 0 1 1 0 0 0 0 1 1 0 0	0 0 0 1 0 0 0 0 0 0 0 0 0 0 0 0 0 0 0 0	0 1 5 2 2 1 0 0 0 0 0 0 0 1 1 2	2 1 2 2 2 2 2 1 1 1

Official Basketball Box Se #16/17 Miami vs #13/102/19/17 1:00 PM at Du	4 D	uke												
			•					•						
#16/17 Miami 70 • 19-7	, 8	Total	3-Ptr		Dah	nun	de							
## Plaver			FG-FGA	FT-FTA				PF	TP	A	то	Blk	Stl	Min
oo Kevanna Harris	f	3-7	0-2	0-0	1	1	2	2	6	0	4	0	2	23
20 Keyona Hayes	f	0-2	0-0	3-4	1	2	3	1	3	0	0	2	0	21
30 Erykah Davenport	1	1-1	0-0	4-6	0	2	2	3	6	0	1	0	1	18
03 Jessica Thomas	a	1-11	0-7	4-5	0	0	0	2	6	3	3	0	0	24
23 Adrienne Motley	9	9-21	4-11	1-1	3	0	3	3	23	1	1	0	2	36
01 Laura Cornelius		3-10	1-5	3-4	2	2	4	4	10	5	1	0	1	27
04 Shaneese Bailey		0-2	0-0	2-2	1	2	3	1	2	0	0	0	2	8
os Nigia Greene		0-0	0-0	0-0	0	0	0	2	0	0	0	0	0	3
12 Sarah Mortensen		2-2	2-2	0-0	0	0	0	0	6	0	0	0	0	2
21 Emese Hof		2-6	0-1	0-0	1	4	5	4	4	3	1	0	3	21
25 Khaila Prather		2-5	0-0	0-0	2	2	4	4	4	0	Ô	0	0	17
Team		2.3			2	2	4	-		Ü	1		_	
Totals	_	23-67	7-28	17-22			30	26	70	12	12	7	11	200
FT % 1st Half: 6-7 85.7% #13/14 Duke 83 • 24-4,		-3 ACC	-15 73.3	8% Gan	ne: 1	7-22 iound		.3%						6
** Player			J-Ptr FG-FGA	l				PF	TP		то	DII.	Stl	Min
21 Kendall Cooper	,	5-9	0-0	2-4	1	3	4	3	12	0	1	3	0	23
22 Oderah Chidom	f	1-5	0-1	2-4	0	5	5	4	4	4	4	1	0	28
na Lexie Brown		8-10	4-4	8-8	0	2	2	3	28	2	4	0	2	39
15 Kyra Lambert	q	1-8	0-1	3-4	2	3	5	0	5	3	2	0	1	25
23 Rebecca Greenwell	9	7-10	1-2	7-7			13	3	22	4	5	1	0	36
os Leanna Odom	q	4-6	0-0	3-3	2	1	3	4	11	1	3	0	3	20
13 Crystal Primm		0-0	0-0	0-0	0	1	1	1	0	1	0	0	0	6
14 Faith Suggs		0-0	0-0	0-0	0	0	0	0	0	0	0	0	0	3
35 Frin Mathias		0-0	0-0	1-2	1	1	2	3	1	1	1	1	1	20
Team		0-2	0-0	1-2	0	4	4	,	- 1	-	1	-	ů	20
Totals	_	26-50	5-8	26-32			39	21	83	16	21	6	7	200
FG % 1st Half: 13-26 50.0% 3FG % 1st Half: 3-5 60.0% FT % 1st Half: 3-3 100.0 Officials: Lawson Newton, Carla F Technical fouls: #16/17 Miami-No Attendance: 4153	2nd 2nd ount	I half: 2 I half: 23 ain, Ange		P% Gan B% Gan en	ne: 2 ne: ne: 2	5-8	62	.0% .5% .3%						Deadball ebounds 4
Attendance: 4153														
		2nd 3rd		Total				In	0		2nd	Fa		
	14	17 17	22	70		Point	s	Paint 20	T/ 1		hance 11	Bre		Bench 26
#13/14 Duke	18	14 25	26	83		DU		34	1		9		0	12
Last FG - UM 4th-01:13, DU 4th-00:0 Largest lead - UM by 6 2nd-07:15, DL UM led for 09:50. DU led for 29:26. G	by:										1 time d - 4 t			

2/23/17 7:00 PM at 0	nia T Casse		eum, Bl	lacksbu	ırg, '	Va.								
‡17/17 Miami 79 • 20	-7. 9	-6 ACC												
•	, .	Total	3-Ptr		Rel	oun	ds							
# Plaver		FG-FGA	FG-FGA	FT-FTA	Off	Def	Tot	PF	TP	Α	то	Blk	Stil	Min
Kevanna Harris	*	2-4	0-0	1-2	5	1	6	2	5	0	0	1	0	17
3 Jessica Thomas	*	1-8	1-6	4-6	0	5	5	3	7	4	2	0	0	30
o Kevona Haves		6-11	0-0	6-9	2	3	5	4	18	1	2	1	1	24
3 Adrienne Motley	*	8-17	2-7	8-11	3	4	7	2	26	1	2	1	2	36
 Erykah Davenport 	*	2-4	0-0	1-2	1	4	5	1	5	1	3	0	1	13
1 Laura Cornelius		2-7	2-4	0-0	2	4	6	1	6	2	2	0	0	31
4 Shaneese Bailey		0-2	0-0	0-0	0	0	0	2	0	0	0	0	0	6
s Nigia Greene		0-0	0-0	0-0	1	1	2	1	0	0	1	0	0	5
2 Sarah Mortensen		0-5	0-3	0-0	1	3	4	1	0	1	0	1	0	10
1 Emese Hof		6-9	0-0	0-1	2	4	6	3	12	2	1	2	0	20
s Khaila Prather		0-1	0-0	0-4	3	2	5	2	0	0	1	1	0	8
Team Totals		27-68	5-20	20-35	21	36	6 57	22	79			7	4	200
								004						
FIG % 1st Helf: 1-9 11.1: FIG % 1st Helf: 9-13 69.2: Viriginia Tech 69 ● 16- Player Sidney Cook Vanessa Panousis Reqan Maqarity Chanette Hicks Samantha Hill Kendyl Brooks	% 2nd	Total FG-FGA 1-1 6-20 3-6 6-22 2-10 2-7	3-Ptr FG-FGA 1-1 3-12 0-2 0-3 1-4 2-7	FT-FTA 0-0 2-2 2-3 9-12 5-6 0-0	Off 0 2 4 2 3	0-35 0oun Def 1 3 6 5 4 3	57 ds Tot 1 5 10 7 7	PF 3 4 3 3 4 3	TP 3 17 8 21 10 6	1 1 1 4 2 0	TO 1 1 3 1 1 1 1 1 1	0 0 0 2 0	Sti 0 0 1 2 2 1	Min 6 35 26 37 37 31
FT % 1st Half: 9-13 69.2/ firginia Tech 69 • 16- # Player 2 Sidney Cook 5 Vanessa Panousis 1 Regan Magarity 2 Chanette Hicks 5 Samantha Hill 0 Kendyl Brooks 4 Kaela Kinder	% 2nd	Total FG-FGA 1-1 6-20 3-6 6-22 2-10 2-7 1-4	3-Ptr FG-FGA 1-1 3-12 0-2 0-3 1-4 2-7 0-0	FT-FTA 0-0 2-2 2-3 9-12 5-6 0-0 0-0	Ret Off 0 2 4 2 3 1 0	0-35 Def 1 3 6 5 4 3	57 ds Tot 1 5 10 7 7 4 1	PF 3 4 3 3 4 3 0	3 17 8 21 10 6 2	1 1 4 2 0	1 1 3 1 1 1 0	0 0 0 2 0 0	Sti 0 0 1 2 2 1	Min 6 35 26 37 37 31
FT % 1st Helf: 9-13 69.2 //irginia Tech 69 • 16- //irginia Tech 18- //irg	% 2nd	FG-FGA 1-1 6-20 3-6 6-22 2-7 1-4 1-1	3-Ptr FG-FGA 1-1 3-12 0-2 0-3 1-4 2-7 0-0 0-0	FT-FTA 0-0 2-2 2-3 9-12 5-6 0-0 0-0	Ret Off 0 2 4 2 3 1 0 0	0-35 0oun Def 1 3 6 5 4 3 1 2	57 ds Tot 1 5 10 7 7 4 1	PF 3 4 3 3 4 3 0 3	3 17 8 21 10 6 2	1 1 4 2 0 0	1 1 3 1 1 1 0 0	0 0 0 2 0 0 0	Sti 0 0 1 2 2 1 1 0	Min 6 35 26 37 37 31 12
FT % 1st Half: 9-13 69.2/ firginia Tech 69 • 16- » Player 2 Sidney Cook » Vanessa Panousis 1 Regan Magarity 2 Chanette Hicks 5 Samantha Hill Kendyl Brooks 4 Kaela Kinder 5 Tara Nahodil 6 Erinn Brooks	% 2nd	Total FG-FGA 1-1 6-20 3-6 6-22 2-10 2-7 1-4	3-Ptr FG-FGA 1-1 3-12 0-2 0-3 1-4 2-7 0-0	FT-FTA 0-0 2-2 2-3 9-12 5-6 0-0 0-0	Ret Off 0 2 4 2 3 1 0 0	0-35 00un Def 1 3 6 5 4 3 1 2	57 ds Tot 1 5 10 7 7 4 1 2 2	PF 3 4 3 3 4 3 0	3 17 8 21 10 6 2	1 1 4 2 0	1 1 3 1 1 1 0 0	0 0 0 2 0 0	Sti 0 0 1 2 2 1	Min 6 35 26 37 37 31
FT % 1st Helf: 9-13 69.2 //irginia Tech 69 • 16- //irginia Tech 18- //irg	% 2nd	FG-FGA 1-1 6-20 3-6 6-22 2-7 1-4 1-1	3-Ptr FG-FGA 1-1 3-12 0-2 0-3 1-4 2-7 0-0 0-0	FT-FTA 0-0 2-2 2-3 9-12 5-6 0-0 0-0	Ret Off 0 2 4 2 3 1 0 0	0-35 0oun Def 1 3 6 5 4 3 1 2	57 ds Tot 1 5 10 7 7 4 1	PF 3 4 3 3 4 3 0 3	3 17 8 21 10 6 2	1 1 4 2 0 0	1 1 3 1 1 1 0 0	0 0 0 2 0 0 0	Sti 0 0 1 2 2 1 1 0	Min 6 35 26 37 37 31 12
Ff % is teal: 9-13 69.2 / firingina Tech 69 • 16- # Player 2 Sidney Cook 5 Vanessa Panousis 1 Regan Magarity 2 Chanette Hicks 5 Samantha Hill 5 Samantha Hill 6 Kinder 6 Kaela Kinder 6 Tara Nahodil 6 Erinn Brooks 7 Teal 7 Totals 7 Totals 7 Totals 7 Total Section 19-13 31.3 / Totals 7 Totals 7 Totals 7 Totals 7 Totals 7 Totals 8 Totals 9 Totals	% 2nd * * * * * * * * * * * * * * * * * * *	Total FG-FGA 1-1 6-20 3-6 6-22 2-10 0-1 1-4 1-1 0-1 22-72 d half: 13 d half: 13 d half: 3-1 3 d half	-22 50.0 3-Ptr FG-FGA 1-1 3-12 0-2 0-3 1-4 2-7 0-0 0-0 7-29 1-40 30.0 1-14 92.5 Humphrey	FT-FTA 0-0 2-2 2-3 9-12 5-6 0-0 0-0 0-0 18-23 96 Gar	Ret Off 0 2 4 2 3 1 0 0 2	0-35 00un Def 1 3 6 5 4 3 1 2 0 0 25	57 ds Tot 1 5 10 7 7 4 1 2 2 3 42	PF 3 4 3 3 4 4 3 0 3 1 1 24 6% 1%	3 17 8 21 10 6 2 2	1 1 4 2 0 0 0	1 1 3 1 1 1 0 0 1 1	0 0 0 2 0 0 0 2	Sti 0 0 1 2 2 1 1 0 0 0 7	Min 6 35 26 37 37 31 12 12 4
TT % 1st Nett. 9-13 69.2 (firginia Tech 69 • 16- Player 2 Stdney Cook 5 Vanessa Panousis 1 Reaan Maaarity 2 Chanette Hicks 5 Samantha Hill 6 Kendyl Brooks 4 Kale Kinder 4 Kale Kinder 1 Cotal 7 Totals 1 Re% 1 10-12 31.7 (for 18 the 1	* * * * * * * * * * * * * * * * * * *	# Half: 11 -12 ACC Total FG-FGA 1-1 6-20 3-6 6-22 2-10 2-7 1-4 1-1 0-1 22-72 # Half: 12 # Half: 33 # Half: 33 # Half: 13 //is, Paryl //irginia T	-22 50.0 3-Ptr FG-FGA 1-1 3-12 0-2 0-3 1-4 2-7 0-0 0-0 0-0 7-29 1-40 30.0 1-6 18.8 1-14 92.9 Humphreyech-None	FT-FTA 0-0 2-2 2-3 9-12 5-6 0-0 0-0 0-0 18-23 % Gar 9% Gar	Ret Off 0 2 4 2 3 1 0 0 2 2 3 17 ne: 2	0-35 00un Def 1 3 6 5 4 3 1 2 0 0 25	57 ds Tot 1 5 10 7 7 4 1 2 2 3 42	PF 3 4 3 3 4 3 0 3 1 224 .6% 3%	3 17 8 21 10 6 2 2 0	1 1 1 4 2 0 0 0 0 0	1 1 3 1 1 1 0 0 1 1 1 1 1 0	0 0 0 2 0 0 0 2 0	Stil 0 0 1 1 2 2 1 1 0 0 0 7 R	Min 6 35 26 37 37 31 12 12 4 200 Deadball ebounds
TT % 1st Mar. 9-13 69.2 (firginia Tech 69 • 16-17 (firginia Tech 69 • 16-17 (firginia Tech 69 • 16-17 (firginia Tech 90 •	* * * * * * * * * * * * * * * * * * *	## Half: 11 -12 ACC Total FG-FGA 1-1 6-20 3-6 6-22 2-10 2-7 1-4 1-1 0-1 22-72 d half: 13 d half: 13 vis, Daryl Virginia T	3-Ptr FG-FGA 1-1 3-12 0-2 0-3 1-4 2-7 0-0 0-0 0-0 7-29 2-40 30.0 16 18.8 1-14 92.9 Humphreyech-None	FT-FTA 0-0 2-2 2-3 9-12 5-6 0-0 0-0 18-23 9-39 Gar 99 Gar	Ret Off 0 2 4 2 3 1 0 0 2 2 3 17 ne: 2	00-35 00un Def 1 3 6 5 4 3 1 2 0 0 0 25 7-29 8-23	57 ds Tot 1 5 10 7 7 4 1 2 2 3 42 30 24 78	PF 3 4 3 3 4 4 3 3 1 24 .6% .1% .3%	3 17 8 8 21 10 6 2 2 0	1 1 4 2 0 0 0 0	1 1 3 1 1 1 1 0 0 1 1 1 1 1 0	0 0 0 2 0 0 0 2 0	Sttl 0 0 1 2 2 1 1 1 0 0 0 7 1 R	Min 6 35 26 37 37 31 12 12 4 200 Deadball ebounds
FT % is theif: 9-13 69.2 /irginia Tech 69 • 16- /irginia Tech 90 • 16- /irg	* * * * * * * * * * * * * * * * * * *	# Half: 11 -12 ACC Total FG-FGA 1-1 6-20 3-6 6-22 2-10 2-7 1-4 1-1 0-1 22-72 # Half: 12 # Half: 33 # Half: 33 # Half: 13 //is, Paryl //irginia T	-22 50.0 3-Ptr FG-FGA 1-1 3-12 0-2 0-3 1-4 2-7 0-0 0-0 0-0 7-29 2-40 30.0 16 18.8 1-14 92.9 Humphre; ech-None	FT-FTA 0-0 2-2 2-3 9-12 5-6 0-0 0-0 0-0 18-23 % Gar 9% Gar	Ret Off 0 2 4 2 3 1 0 0 2 2 3 17 ne: 2	0-35 00un Def 1 3 6 5 4 3 1 2 0 0 25	57 ds Tot 1 5 10 7 7 4 1 2 2 3 42 30 24 78	PF 3 4 3 3 4 3 0 3 1 224 .6% 3%	3 17 8 8 21 10 6 2 2 0	1 1 1 4 2 0 0 0 0 0	1 1 3 1 1 1 0 0 1 1 1 1 1 0	0 0 0 2 0 0 0 2 0	Sti 0 0 1 2 2 1 1 1 0 0 7 7 R	Min 6 35 26 37 37 31 12 12 4 200 Deadball ebounds



Georgia Tech vs #16/: 03/02/17 6:00 pm at			ter - Co	nway,	sc									
Georgia Tech 71 • 17-	14, 5	-11 AC												
		Total	3-Ptr		Ret	oun	ds							
** Player		FG-FGA	FG-FGA	FT-FTA	Off	Def '	Tot	PF	TP	Α	TO	Blk	StI	Mir
10 Katarina Vuckovic	f	5-9	2-6	0-0	0	2	2	1	12	0	3	1	1	3:
11 Elo Edeferioka	f	2-6	0-0	1-2	2	2	4	2	5	0	1	1	1	3:
21 Zaire O'Neil	f	6-10	0-0	0-4	1	0	1	4	12	0	1	0	0	2:
oo Imani Tilford	9	3-11	0-0	5-6	1	2	3	5	11	5	5	1	1	3!
33 Francesca Pan	9	2-10	1-6	0-0	1	0	1	3	5	2	2	0	0	28
01 Kaylan Pugh		8-12	0-0	5-9	2	3	5	3	21	1	1	0	2	23
04 Anne Diouf		0-0	0-0	0-0	0	0	0	0	0	0	0	0	0	0+
15 Chelsea Guimaraes		0-0	0-0	0-0	0	0	0	0	0	0	0	0	0	- 3
24 Chanin Scott		1-2	0-0	0-0	2	3	5	1	2	1	1	1	0	20
ss Antonia Peresson		1-1	1-1	0-0	0	0	0	0	3	1	0	0	1	9
Team					6	1	_7						_	
Totals		28-61	4-13	11-21	15	13	28	19	71	10	14	4	6	200
#16/16 Miami 87 • 22	2-7, 1	Total	3-Ptr		Dak	oun	de							
				1					- 1				- 1	
** Player		FG-FGA		FT-FTA	Off	Def	Tot	PF	TP		то		StI	
oo Keyanna Harris	r	FG-FGA 1-1	0-0	1-2	Off 0	Def	Tot 1	3	3	0	1	1	1	18
00 Keyanna Harris 20 Keyona Hayes	f	FG-FGA 1-1 8-11	0-0 0-0	1-2 0-1	Off 0	Def 1 3	Tot 1 3	3	3 16	0	1	0	1	18
00 Keyanna Harris 20 Keyona Hayes 30 Erykah Davenport	f f	FG-FGA 1-1 8-11 3-5	0-0 0-0 0-0	1-2 0-1 1-2	0 0 0 2	Def 1 3 3	Tot 1 3 5	3 2	3 16 7	0 1 0	1 0	0 2	1 0 0	18 22 18
00 Keyanna Harris 20 Keyona Hayes 30 Erykah Davenport 03 Jessica Thomas	f f	FG-FGA 1-1 8-11 3-5 4-9	0-0 0-0 0-0 1-2	1-2 0-1 1-2 0-0	0 0 0 2	Def 1 3 3	Tot 1 3 5	3 2 2	3 16 7 9	0 1 0 4	1 1 0 2	1 0 2 0	1 0 0	18 22 18 28
00 Keyanna Harris 20 Keyona Hayes 30 Erykah Davenport 03 Jessica Thomas 23 Adrienne Motley	f f	FG-FGA 1-1 8-11 3-5 4-9 6-9	0-0 0-0 0-0 1-2 1-2	1-2 0-1 1-2 0-0 2-2	0 0 0 2 0	Def 1 3 3 1	Tot 1 3 5 1	3 2 2 1	3 16 7 9 15	0 1 0 4 3	1 0 2 3	1 0 2 0 0	1 0 0 1	18 22 18 28 31
00 Keyanna Harris 20 Keyona Hayes 30 Erykah Davenport 31 Jessica Thomas 22 Adrienne Motley 31 Laura Cornelius	f f	FG-FGA 1-1 8-11 3-5 4-9 6-9 2-5	0-0 0-0 0-0 1-2 1-2 0-1	1-2 0-1 1-2 0-0 2-2 4-4	0 0 2 0 0	Def 1 3 3 1 1 4	Tot 1 3 5 1 1	3 2 2 1	3 16 7 9 15 8	0 1 0 4 3	1 0 2 3 5	1 0 2 0 0	1 0 0 1 1 2	18 22 18 28 3:
Keyanna Harris Keyona Hayes Keyona Hayes Jessica Thomas Adrienne Motley Laura Cornelius Shaneese Bailey	f f	FG-FGA 1-1 8-11 3-5 4-9 6-9 2-5 3-4	0-0 0-0 0-0 1-2 1-2 0-1 0-0	1-2 0-1 1-2 0-0 2-2 4-4 2-2	0 0 2 0 0 0 1 1 1	Def 1 3 3 1 1 4 4	Tot 1 3 5 1 1 5	3 2 2 1 2	3 16 7 9 15 8	0 1 0 4 3 3	1 1 0 2 3 5	1 0 2 0 0 0	1 0 0 1 1 2 0	18 22 18 28 31 30 22
Keyanna Harris Keyona Hayes Keyona Hayes Erykah Davenport Jessica Thomas Adrienne Motley Laura Cornelius Shaneese Bailey Nigla Greene	f f	FG-FGA 1-1 8-11 3-5 4-9 6-9 2-5 3-4 0-0	0-0 0-0 0-0 1-2 1-2 0-1 0-0	1-2 0-1 1-2 0-0 2-2 4-4 2-2 0-0	Off 0 0 2 0 0 1 1	Def 1 3 3 1 1 4 4 0	Tot 1 3 5 1 1 5 0	3 2 2 1 2 2 0	3 16 7 9 15 8 8	0 1 0 4 3 3 2	1 1 0 2 3 5 1	1 0 2 0 0 0 0	1 0 0 1 1 2 0	18 22 18 28 31 30 22
Keyanna Harris Keyona Hayes Erykah Davenport Jessica Thomas Adrienne Motley Laura Cornelius Shaneese Bailey Nijia Greene Sarah Mortensen	f f	FG-FGA 1-1 8-11 3-5 4-9 6-9 2-5 3-4 0-0 3-3	0-0 0-0 0-0 1-2 1-2 0-1 0-0 0-0	1-2 0-1 1-2 0-0 2-2 4-4 2-2 0-0 0-0	Off 0 0 2 0 0 1 1 1 0	1 3 3 1 1 4 4 0 0	Tot 1 3 5 1 1 5 0 1	3 2 2 1 2 2 0 0	3 16 7 9 15 8 8 0 7	0 1 0 4 3 3 2 0	1 1 0 2 3 5 1 0	1 0 2 0 0 0 0 0	1 0 0 1 1 2 0 0	18 22 18 28 31 30 22
oo Keyanna Harris 20 Keyona Hayes 30 Erykah Davenport 30 Jessica Thomas 21 Adrienne Motley 41 Laura Cornelius 52 Shaneese Bailey 53 Nigla Greene 54 Sarah Mortensen 55 Sarah Mortensen 56 Sarah Mortensen 57 Serah Mortensen	f f	FG-FGA 1-1 8-11 3-5 4-9 6-9 2-5 3-4 0-0 3-3 7-11	0-0 0-0 1-2 1-2 0-1 0-0 0-0 1-1 0-0	1-2 0-1 1-2 0-0 2-2 4-4 2-2 0-0 0-0	Off 0 0 2 0 0 1 1 1 0 1 2	Def 1 3 3 1 1 4 4 0 0 3	Tot 1 3 5 1 1 5 5 0 1	3 2 2 2 1 2 2 0 0	3 16 7 9 15 8 8 0 7	0 1 0 4 3 3 2 0 0	1 1 0 2 3 5 1 0 1 2	1 0 2 0 0 0 0 0 0	1 0 0 1 1 2 0 0 0	18 22 18 28 31 30 22 1 8
Keyanna Harris Keyona Hayes Erykah Davenport Sessica Thomas Adrienne Motley Laura Cornelius Shaneese Bailey Nigia Greene Sarah Mortensen Ersese Hof Zada Williams	f f	FG-FGA 1-1 8-11 3-5 4-9 6-9 2-5 3-4 0-0 3-3	0-0 0-0 0-0 1-2 1-2 0-1 0-0 0-0	1-2 0-1 1-2 0-0 2-2 4-4 2-2 0-0 0-0	Off 0 0 2 0 0 1 1 1 0	1 3 3 1 1 4 4 0 0	Tot 1 3 5 1 1 5 0 1 5	3 2 2 1 2 2 0 0	3 16 7 9 15 8 8 0 7	0 1 0 4 3 3 2 0	1 1 0 2 3 5 1 0	1 0 2 0 0 0 0 0	1 0 0 1 1 2 0 0	18 22 18 28 31 30 22 1 8
Keyanna Harris Keyona Hayes Erykah Davenport Sessica Thomas Adrienne Motley Laura Cornelius Shaneese Bailey Nigia Greene Sarah Mortensen Ersese Hof Zada Williams	f f	FG-FGA 1-1 8-11 3-5 4-9 6-9 2-5 3-4 0-0 3-3 7-11	0-0 0-0 1-2 1-2 0-1 0-0 0-0 1-1 0-0	1-2 0-1 1-2 0-0 2-2 4-4 2-2 0-0 0-0	Off 0 0 2 0 0 1 1 1 0 1 2	1 3 3 1 1 4 4 0 0 0 3	Tot 1 3 5 1 1 5 0 1 5	3 2 2 2 1 2 2 0 0	3 16 7 9 15 8 8 0 7	0 1 0 4 3 3 2 0 0	1 1 0 2 3 5 1 0 1 2	1 0 2 0 0 0 0 0 0	1 0 0 1 1 2 0 0 0	1 2 1 2 3 3 2
oo Keyanna Harris 20 Keyona Hayes 30 Erykah Davenport 30 Jessica Thomas 21 Adrienne Motley 41 Laura Cornelius 52 Shaneese Bailey 53 Nigla Greene 54 Sarah Mortensen 55 Sarah Mortensen 56 Sarah Mortensen 57 Serah Mortensen	f f g g g 9	FG-FGA 1-1 8-11 3-5 4-9 6-9 2-5 3-4 0-0 3-3 7-11 0-0 37-58	0-0 0-0 1-2 1-2 0-1 0-0 0-0 1-1 0-0	1-2 0-1 1-2 0-0 2-2 4-4 2-2 0-0 0-0 0-0 0-0 10-13	Off 0 0 2 0 0 1 1 1 0 1 2 0 1 1 8	Def 1 3 3 1 1 1 4 4 4 0 0 0 3 0 1 21 27 58 3-6	Tot 1 3 5 1 1 1 5 5 0 1 1 5 0 2 2 9 63 50	3 3 2 2 1 2 2 0 0 2 1 18 .8%	3 16 7 9 15 8 8 0 7 14 0	0 1 0 4 3 3 2 0 0	1 0 2 3 5 1 0 1 2	1 0 2 0 0 0 0 0 0	1 0 0 1 1 1 2 0 0 0 0 0	200 200 200 200 200 200
00 Keyanna Harris 20 Keyona Harris 20 Erykah Davenport 20 Erykah Davenport 20 Jesska Thomes 21 Laura Cornelius 21 Laura Cornelius 22 Laura Cornelius 23 Laura Cornelius 24 Laura Cornelius 25 Shaneses Balley 26 Niglia Greene 27 Learn 28 Laura Cornelius 28 Laura Cornelius 29 Laura Cornelius 29 Laura Cornelius 20 Shanese Hof 20 Laura Cornelius 20 Laura Corn	% 2nd % 2nd % 2nd % 2nd n Preato Zaire O' sen's To ce #2-s	FG-FGA 1-1 8-11 3-5 4-9 6-9 2-5 3-4 0-0 3-3 7-11 0-0 37-58 half: 17 half: 1 half: 5 half: 10-10-10-10-10-10-10-10-10-10-10-10-10-1	0-0 0-0 0-0 1-2 1-2 1-2 0-1 0-0 1-1 0-0 0-0 3-6 -27 63.0 -27 71.4 lorris /16 Miam	1-2 0-1 1-2 0-0 2-2 4-4 2-2 0-0 0-0 0-0 0-0 10-13 196 Gar 196 Gar i-None.	0 0 0 0 0 0 0 0 0 0 0 0 0 0 0 0 0 0 0	Def 1 3 3 3 1 1 4 4 4 0 0 0 3 0 1 21 27-58 3-6 0-13	Tot 1 3 5 1 1 5 0 0 1 5 0 2 2 29	3 3 2 2 1 2 2 2 0 0 2 1 1 88% 09% 99%	3 16 7 9 15 8 8 0 7 14 0	0 1 0 4 3 3 2 0 0 2 0	1 1 0 2 3 5 1 0 1 2 0	1 0 2 0 0 0 0 0 0 0 0 3 0	1 0 0 1 1 1 2 0 0 0 0 0 0	18 21 18 28 3 3 3 2 2 19 200
00 Keyanna Harris 20 Keyona Harvis 20 Erykah Davenport 20 Erykah Davenport 20 Laura Cornelius 20 Adrienne Motley 21 Laura Cornelius 20 Miglia Creene 21 Emese Hore 22 Zada Williams 22 Teada Williams 24 Team 25 Team 26 Team 26 Team 27 Team 27 Team 27 Team 28 Team 29 Team 29 Team 20 Team	f f g g g g g g g g g g g g g g g g g g	FG-FGA 1-1 8-11 8-11 3-5 4-9 6-9 2-5 3-4 0-0 3-3 7-11 0-0 37-58 half: 17 half: 1 half: 5 , Bruce M Neil. #16 eed Floric znd 3rc	0-0 0-0 0-0 1-2 1-2 1-2 0-1 0-0 0-0 1-1 0-0 0-0 3-6 1-2-2 50.6 1-7 71.4 lorris /16 Miam	1-2 0-1 1-2 0-0 2-2 4-4 2-2 0-0 0-0 0-0 0-0 10-13	0 0 0 0 0 0 0 0 0 0 0 0 0 0 0 0 0 0 0	Def 1 3 3 1 1 4 4 4 0 0 0 1 21 77-588 3-6 0-13	Tot 1 3 5 5 1 1 5 5 0 1 5 5 0 2 2 2 9 6 6 3 5 0 7 6	3 3 2 2 1 2 2 2 0 0 0 2 1 1 18 8% 0.0%	3 16 7 9 15 8 8 0 0 7 14 0	0 1 0 4 3 3 2 0 0 2 0	1 1 0 2 3 5 1 0 1 2 0	1 0 2 0 0 0 0 0 0 0 0 0 0 6	1 0 0 1 1 1 2 0 0 0 0 0 0 0 0	18 22 18 31 30 22 18 8 19 3 3 3 3 3 3 3 3 3 3 3 3 3 3 3 3 3 3
00 Keyanna Harris 20 Keyona Harris 20 Erykah Davenport 20 Erykah Davenport 20 Jesska Thomes 21 Laura Cornelius 21 Laura Cornelius 22 Laura Cornelius 23 Laura Cornelius 24 Laura Cornelius 25 Shaneses Balley 26 Niglia Greene 27 Learn 28 Laura Cornelius 28 Laura Cornelius 29 Laura Cornelius 29 Laura Cornelius 20 Shanese Hof 20 Laura Cornelius 20 Laura Corn	% 2nd % 2nd % 2nd % 2nd n Preato Zaire O' sen's To ce #2-s	FG-FGA 1-1 8-11 3-5 4-9 6-9 2-5 3-4 0-0 3-3 7-11 0-0 37-58 half: 17 half: 1 half: 5 half: 10-10-10-10-10-10-10-10-10-10-10-10-10-1	0-0 0-0 0-0 1-2 1-2 1-1 0-0 0-0 1-1 0-0 0-0 3-6 2-27 63.0 2-27 50.0 1-7 71.4 lorris 14th Marm	1-2 0-1 1-2 0-0 2-2 4-4 2-2 0-0 0-0 0-0 0-0 10-13 196 Gar 196 Gar i-None.	0 0 0 0 0 0 0 0 0 0 0 0 0 0 0 0 0 0 0	Def 1 3 3 3 1 1 4 4 4 0 0 0 3 0 1 21 27-58 3-6 0-13	Tot 1 3 5 5 1 1 5 5 0 1 5 5 0 2 2 2 9 6 6 3 5 0 7 6	3 3 2 2 1 2 2 2 0 0 2 1 1 88% 09% 99%	3 16 7 9 15 8 8 0 0 7 14 0	0 1 0 4 3 3 2 0 0 2 0	1 1 0 2 3 5 1 0 1 2 0	1 0 2 0 0 0 0 0 0 0 0 0 0 6	1 0 0 1 1 2 0 0 0 0 0 0 0 0 0	Mirr 18 22 18 28 31 30 22 1 8 8 19 3 3 1 1 1 1 1 1 1 1 1 1 1 1 1 1 1 1

	/03/17 6:00 pm at th				,,										
#1	.6/16 Miami 56 • 23-	7, 1													
			Total	3-Ptr			ound								
	Player		FG-FGA	FG-FGA	FT-FTA	Off	Def 1	Γot	PF	TP		TO	Blk	Sti	Min
00	Keyanna Harris	f	2-5	0-1	0-0	2	1	3	0	4	2	1	1	1	18
20		f	5-8	0-0	2-3	1	3	4	4	12	0	3	0	0	31
30		c	3-7	0-0	0-0	0	2	2	4	6	1	0	0	3	18
03	Jessica Thomas	9	2-9	0-4	0-0	0	7	7	1	4	3	1	0	1	32
23	Adrienne Motley	q	6-11	0-2	0-0	2	1	3	1	12	1	3	0	0	36
01			4-8	1-4	0-0	0	1	1	1	9	4	5	0	1	31
04			1-2	0-0	1-2	1	1	2	0	3	1	0	0	0	8
12	Sarah Mortensen		0-0	0-0	0-0	0	0	0	2	0	0	1	0	0	1
21	Emese Hof		2-5	0-0	2-2	1	5	6	1	6	0	0	1	0	25
	Team		25.55			2	0	2			43		_	-	200
	Totals		25-55	1-11	5-7	9	21	30	14	56	12	14	2	6	200
	Г% 1st Half: 4-5 80.0% В/12 Florida State 54			-2 50.0 -3 ACC 3-Ptr	one Gan		5-7		.4%						2
	Discorr				FT-FTA		Def 1		PF	трІ		то.	nu.	ایت	
**	Player Challenda Thomas	-	6-14	n-n	1-2	Off 1	2 Der 1	3	2	13	1	TO 2		Sti 2	Min 33
20	Shakayla Thomas	f	2-5	0-0	0-2	4	5	9	4	4	1	4	0	0	23
23		f	5-11	3-5	1-2	2	4	6	2	14	5	5	0	0	36
		g													
10		-	2-12		0-0	2	6	a	1	7	1	2			26
12	Brittany Brown	9	3-12	1-4	0-0	3	6	9	1	7	4	2	0	3	36
12	Brittany Brown Imani Wright	9	3-6	2-4	0-0	1	1	2	2	8	1	3	0	3	30
12 32 11	Brittany Brown Imani Wright Maria Conde		3-6 0-0	2-4 0-0	0-0	1	0	0	2	8	1	3	0	0	30 14
12 32 11 24	Brittany Brown Imani Wright Maria Conde Nicole Ekhomu		3-6 0-0 0-1	2-4 0-0 0-1	0-0 0-0 0-0	1 0 0	1 0 1	2 0 1	2 2 0	8 0 0	0 0	3 0 1	0 0 0	0 0	30 14 4
12 32 11 24 25	Brittany Brown Imani Wright Maria Conde Nicole Ekhomu Ama Degbeon		3-6 0-0	2-4 0-0	0-0	1	0	0	2	8	1	3	0	0	30 14
12 32 11 24 25	Brittany Brown Imani Wright Maria Conde Nicole Ekhomu Ama Degbeon		3-6 0-0 0-1 0-0	2-4 0-0 0-1 0-0	0-0 0-0 0-0	0 0 0	1 0 1 0	2 0 1 0	2 0 0	8 0 0	1 0 0	3 0 1 0	0 0 0 0	0 0 0	30 14 4 8
12 32 11	Brittany Brown Imani Wright Maria Conde Nicole Ekhomu Ama Degbeon Chatrice White		3-6 0-0 0-1 0-0	2-4 0-0 0-1 0-0 0-0	0-0 0-0 0-0	1 0 0 0	1 0 1 0 1 1	2 0 1 0 3	2 2 0 0 3	8 0 0 0 8	1 0 0	3 0 1 0 0	0 0 0 0	0 0 0	30 14 4 8 16
12 32 11 24 25 50 FC 3FC F	Brittany Brown Imani Wright Maria Conde Nicole Ekhomu Ama Degbeon Chatrice White Team	g 2nd 2nd 2nd untai	3-6 0-0 0-1 0-0 4-5 23-54 I half: 12 I half: 5 I half: 0	2-4 0-0 0-1 0-0 0-0 6-14 -28 42.9 -7 71.4 -2 0.0 Spurlock	0-0 0-0 0-0 0-0 0-1 2-7 2% Gan 3% Gan 3% Gan	1 0 0 0 2 0 13	1 0 1 0 1 1 21	2 0 1 0 3 1 34	2 2 0 0 3	8 0 0 0 8	1 0 0 0 1	3 0 1 0 0	0 0 0 0 0 0	3 0 0 0 0 0	30 14 4 8 16 200
12 32 11 24 25 50 FC 3FC FC Offi Ted Atte Gan	Brittany Brown Imani Wright Maria Conde Nicole Ekhomu Ama Degbeon Chatrice White Team 7 totals 9% 1st Half: 11-26 42.3% 9% 1st Half: 17-7 14.3% 9% 1st Half: 25-5 40.0% 1nicals: List Gorantez, Carla Fc hinical foisi: \$16/16 Miamih- midance: 3600 ne 10 (Quarterinal 3) of the sed Miami advances to face	2nc 2nc 2nc iuntai lone. 2017 Duke	3-6 0-0 0-1 0-0 4-5 23-54 8 half: 12 8 half: 5 1 half: 5 1 half: 5 1 half: 5 ACC Won	2-4 0-0 0-1 0-0 0-0 6-14 -28 42.9 -7 71.4 -2 0.0 Spurlock rida Stati	0-0 0-0 0-0 0-0 0-1 2-7 2-7 3% Gan 196 Gan 196 Gan 196 Gan 196 Fan	1 0 0 2 0 13 ne: 2 ne: 6	1 0 1 0 1 1 21 23-54 6-14 2-7	2 0 1 0 3 1 34 42 42 28	2 2 0 0 3 16 .6% .9%	8 0 0 0 8 54	1 0 0 0 0 1 1 13	3 0 1 0 0 0	0 0 0 0 0 2 3	3 0 0 0 0 0 0	30 14 4 8 16 200 Deadba
12 32 11 24 25 50 FO 3FO FO Offi Ted Atte Gan #7-	Brittany Brown Imani Wright Maria Conde Nicole Ekhomu Ama Degbeon Chatrice White Team Totals % 1st Half: 11-26 42.3% % 1st Half: 17- 14.3% % 1st Half: 15- 40.0% clais: Luis Gonzalez, Carla Fc 16- 16- 16- 16- 16- 16- 16- 16- 16- 16-	2nc 2nc 2nc untai lone. 2017 Duke	3-6 0-0 0-1 0-0 4-5 23-54 8 half: 12 8 half: 5 half: 0 n, Pualani #8/12 Fic ACC Won -Syracusu	2-4 0-0 0-1 0-0 0-0 6-14 -28 42.9 -7 71.4 -2 0.0 Spurlockrida Statinen's Tou e winner,	0-0 0-0 0-0 0-0 0-1 2-7 29% Gan 19% Gan 19% Gan 19% Gan 19% Gan Total	1 0 0 2 0 13 ne: 2 ne: 6	1 0 1 0 1 1 21 23-54 6-14 2-7	2 0 1 0 3 1 34 42 42 28	2 2 0 0 3 16 .6%	8 0 0 0 8	1 0 0 0 0 1 1 13	3 0 1 0 0	0 0 0 0 0 0 2	3 0 0 0 0 0 0	30 14 4 8 16 200 Deadba
12 32 11 24 25 50 FO 3FO FO Offi Ted Atte Gan	Brittany Brown Imani Wright Maria Conde Nicole Ekhomu Ama Degbeon Chatrice White Team 7 totals 9% 1st Half: 11-26 42.3% 9% 1st Half: 17-7 14.3% 9% 1st Half: 25-5 40.0% 1nicals: List Gorantez, Carla Fc hinical foisi: \$16/16 Miamih- midance: 3600 ne 10 (Quarterinal 3) of the sed Miami advances to face	2nc 2nc 2nc iuntai lone. 2017 Duke	3-6 0-0 0-1 0-0 4-5 23-54 8 half: 12 8 half: 5 1 half: 5 1 half: 5 1 half: 5 ACC Won	2-4 0-0 0-1 0-0 0-0 6-14 -28 42.5 -7 71.4 -2 0.0 Spurlock rida Statinen's Tou e winner,	0-0 0-0 0-0 0-0 0-1 2-7 2-7 3% Gan 196 Gan 196 Gan 196 Gan 196 Fan	1 0 0 2 0 13 ne: 2 ne: 6	1 0 1 0 1 1 21 23-54 6-14 2-7	2 0 1 0 3 1 34 42 42 28	2 2 0 0 3 16 .6% .9%	8 0 0 0 8 54	10000001113	3 0 1 0 0 0	0 0 0 0 0 0 2	3 0 0 0 0 0 0 0	30 14 4 8 16 200 Deadba ebound 2

03/04/17 2:30 pm at th				nway,	30									
#16/16 Miami 52 • 23-	8, 1	O-6 ACC	3-Ptr		ъ.	oun								
			3-Ptr FG-FGA						TP					
* Player										A 1	TO			Min
oo Keyanna Harris	f	0-2	0-1	0-0 3-6	2	7	2	1	17	0	1	1	1	21
20 Keyona Hayes	f	7-11	0-1		4		9	2			3	2	0	26
30 Erykah Davenport	f	2-10	0-0	0-0	0	2	2	2	4	0	0	0	2	37
3 Jessica Thomas 23 Adrienne Motlev	9	4-11	1-5	1-2 0-0	1	4	5	2	9	2	0	0	2	35
	9	2-8	1-6	1-2	1	0	1	2	6	3	2	0	2	26
1 Laura Cornelius 14 Shaneese Bailey		0-0	0-0	0-0	0	0	0	2	0	0	2	0	0	26
		0-0	0-0	0-0	0	0	0	0	0	0	0	0	0	2
12 Sarah Mortensen 21 Emese Hof		3-5	0-0	1-1	1	2	3	2	7	0	1	0	0	16
21 Emese Hor Team		3-5	0-0	1-1	2	2	4	- 2	-/	U	1	U	U	10
Totals		22-59	2-17	6-11	12		31	16	52	9	12	3	8	200
FT % 1st Half: 4-8 50.0% #13/11 Duke 57 • 27-4		-3 ACC	-3 66.7	1% Gar	ne:			1.5%						3,1
		Total	3-Ptr			oun			_1				1	
Player Player			FG-FGA						TP		TO			Min
21 Kendall Cooper	f	2-7	0-0	0-0	2	3	5	2	4	2	1	2	0	16
22 Oderah Chidom	f	0-1	0-0	0-0	0	4	4	3	0	0	2	2	0	23
14 Lexie Brown	9	5-12 2-5	2-5	8-9	0	8	8	1	20	4	5	0	4	38
15 Kyra Lambert 23 Rehecca Greenwell	9	3-7	2-4	1-2 0-0	2	3	5	1	6	1	3	0	1	27 37
23 Rebecca Greenwell 25 Leaonna Odom	9	5-5	0-0	3-4	1	1	2	2	13	0	1	0	0	25
		2-5	0-0	0-0	0	0	0	0	4	0	1	0	0	11
			0.0			0	0	0	0	0	0	0	0	2
13 Crystal Primm		0-0												3
13 Crystal Primm 14 Faith Suggs		0-0	0-0	0-0	0			-1		0	- 1	0		
13 Crystal Primm 14 Faith Suggs 14 Lynee Belton		0-1	0-0	0-0	0	0	0	1	0	0	1	0	0	
13 Crystal Primm 14 Faith Suggs 14 Lynee Belton 15 Erin Mathias					0	0	0	1	2	0	1	1	0	18
13 Crystal Primm 14 Faith Suggs 14 Lynee Belton		0-1	0-0	0-0	0 0 2	0 2 0	0	1		Ō				18
13 Crystal Primm 14 Faith Suggs 14 Lynee Belton 15 Erin Matthias 16 Team 17 Totals 16 % 1st Half: 1-2 33.3% 17 % 1st Half: 1-3 33.3% 17 % 1st Half: 2-2 100.0	2nd 2nd Preat	0-1 1-3 20-46 I half: 10 I half: 4 I half: 10 o, Billy Sr	0-0 0-0 5-12 -20 50.0 -9 44.4 -13 76.9	0-0 0-0 12-15 1% Gar 1% Gar 1% Gar	0 0 2	0 2 0 24 10-46 5-12	0 2 2 31 43 41	14	2	Ō	1	1	6	18
13	Preatione.	0-1 1-3 20-46 I half: 10 I half: 4 I half: 10 o, Billy Sr #13/11 D	0-0 0-0 0-0 5-12 1-20 50.0 1-9 44.4 1-13 76.5 nith nuke-None n's Tourna Dame in	0-0 0-0 12-15 1% Gar 1% Gar 1% Gar 1	0 0 2 7 ne: 2 ne: 1	0 2 0 24 10-46 5-12 12-15	0 2 31 43 41 80	1 14 3.5% 3.7% 0.0%	57	10	17	5	0 6	200 Deadball ebounds
13 Crystal Primm 14 Faith Suggs 14 Lynee Belton 15 Erin Mathias Team Totals F6 % 1st Helf: 10-26 38.5% 16 % 1st Helf: 10-3 33.5% 16 % 1st Helf: 12-3 23.0% 16 % 1st Helf: 12-3 23.0% 16 % 1st Helf: 13-3 33.0% 16 % 1st Helf: 13-3 33.0% 17 % 1st Helf: 12-2 100.0 16 % 1st Helf: 13-3 33.0% 16 % 1st Helf: 13-3 33.0% 17 % 1st Helf: 13-3 33.0% 18 % 1st Helf: 10-26 38.0% 18 % 1st Helf: 10-26 38	Preatione.	0-1 1-3 20-46 half: 10 half: 4 half: 10 o, Billy Sr #13/11 D C Womer sed Notre	0-0 0-0 5-12 -20 50.0 -9 44.4 -13 76.5 nith uke-None	0-0 0-0 12-15 1% Gar 1% Gar 1% Gar 1.	0 0 2 7 ne: 2 ne: 1	0 24 24 20-46 5-12 2-15	0 2 2 31 43 41 80	1 14 1.5% 1.7% 1.0%	2 57	10	1 17	1 5	6 r	18 200 Deadball ebounds 2,3
13 Crystal Primm 14 Faith Suggs 1 Lynee Belton 25 Erin Mathias Team Totals FG % 1st Half: 10-26 38.5% 3FG % 1st Half: 1-3 33.3%	Preatione.	0-1 1-3 20-46 I half: 10 I half: 4 I half: 10 o, Billy Sr #13/11 D	0-0 0-0 5-12 -20 50.0 -9 44.4 -13 76.9 nith uke-None o's Tourna Dame in	0-0 0-0 12-15 1% Gar 1% Gar 1% Gar 1	0 0 2 7 ne: 2 ne: 1	0 2 0 24 10-46 5-12 12-15	0 2 2 31 43 41 80	1 14 3.5% 3.7% 0.0%	57	0	17	1 5	6 E	200 Deadball ebounds

FGCU 60 • 26-9, 12-2 ASUN														
FG	CU 60 • 26-9, 12-2 A	SUN	Total	3-Ptr		Reb	ounds							
	Player		FG-FGA	FG-FGA	FT-FTA	Off I	ef Tot	PF	TP	А	TO	Blk	Sti	Min
32	Rosemarie Julien	f	4-7	2-5	0-0	1	4 5	5	10	2	1	0	0	28
42	Tytionia Adderly	f	2-3	0-0	0-0	2	3 5	3	4	0	2	0	1	16
11	Erica Nelson	9	1-6	0-4	0-0	1	0 1	2	2	0	0	0	0	18
13	Jordin Alexander	9	5-12	0-1	1-2	1	4 5	4	11	5	4	0	1	36
24	Taylor Gradinian	a	3-12	3-11	0-0	0	3 3	3	9	1	2	0	1	37
01	Jessica Cattani		2-4	1-2	0-0	0	0 0	2	5	2	0	0	2	17
20	Haley Laughter		3-6	3-6	0-0	0	0 0	0	9	1	0	1	0	20
21	Mikala McGhee		0-0	0-0	0-0	0	0 0		0	0	0	0	0	3
22	China Dow		4-14	0-5	2-4	1	3 4	2	10	3	2	0	1	25
	Team					3	0 3				1			
	Totals		24-64	9-34	3-6	9 :	17 26	21	60	14	12	1	6	200
#16/16 Miami 62 • 24-8, 10-6 ACC Total 3-Ptr Rebounds ## Player G-FGA FG-FGA FT-FTA Off Def Tot PF TP A TO BIK Stil Min														
		8, 1	Total	3-Ptr	ı									
	Player	_	Total FG-FGA	3-Ptr FG-FGA		Off D	Def Tot		ТР		то		StI	Min
##	Player Keyanna Harris	· ·	Total FG-FGA 1-5	3-Ptr FG-FGA 0-3	2-2	Off E	Def Tot	1	4	1	3	2	2	29
## 00 20	Player Keyanna Harris Keyona Hayes	f	Total FG-FGA 1-5 7-11	3-Ptr FG-FGA 0-3 0-2	2-2 2-2	0 Off 0	3 3 7 10	1	4 16	1	3	2	2	29 34
00 20 30	Player Keyanna Harris Keyona Hayes Erykah Davenport	f f	Total FG-FGA 1-5 7-11 1-1	3-Ptr FG-FGA 0-3 0-2 0-0	2-2 2-2 2-2	0 3 2	3 3 7 10 6 8	1 3 2	4 16 4	1 0 0	2 2	2 1 0	0 2	29 34 19
00 20 30 03	Player Keyanna Harris Keyona Hayes Erykah Davenport Jessica Thomas	f f f	Total FG-FGA 1-5 7-11 1-1 3-11	3-Ptr FG-FGA 0-3 0-2 0-0 0-2	2-2 2-2 2-2 3-4	0 3 2 0	3 3 7 10 6 8 2 2	1 3 2 0	4 16 4 9	1 0 0 2	3 2 2 3	2 1 0 0	2 0 2 0	29 34 19 37
## 00 20 30 03 23	Player Keyanna Harris Keyona Hayes Erykah Davenport Jessica Thomas Adrienne Motley	f f	Total FG-FGA 1-5 7-11 1-1 3-11 1-6	3-Ptr FG-FGA 0-3 0-2 0-0 0-2 0-2	2-2 2-2 2-2 3-4 2-2	Off D 3 2 0	3 3 7 10 6 8 2 2 2 2	1 3 2 0 5	4 16 4 9 4	1 0 0 2 1	3 2 2 3 1	2 1 0 0	2 0 2 0	29 34 19 37 23
00 20 30 03 23 01	Player Keyanna Harris Keyona Hayes Erykah Davenport Jessica Thomas Adrienne Motley Laura Cornelius	f f f	Total FG-FGA 1-5 7-11 1-1 3-11 1-6 3-8	3-Ptr FG-FGA 0-3 0-2 0-0 0-2 0-2 1-5	2-2 2-2 2-2 3-4 2-2 0-0	Off D 3 2 0 0	3 3 7 10 6 8 2 2 2 2 6 7	1 3 2 0 5	4 16 4 9 4 7	1 0 0 2 1	3 2 2 3 1 4	2 1 0 0 0	2 0 2 0 0	29 34 19 37 23 28
00 20 30 03 23 01 04	Player Keyanna Harris Keyona Hayes Erykah Davenport Jessica Thomas Adrienne Motley Laura Cornelius Shaneese Bailey	f f f	Total FG-FGA 1-5 7-11 1-1 3-11 1-6 3-8 1-2	3-Ptr FG-FGA 0-3 0-2 0-0 0-2 0-2 1-5 0-0	2-2 2-2 2-2 3-4 2-2 0-0 2-2	0 3 2 0 0 1	0ef Tot 3 3 7 10 6 8 2 2 2 2 6 7 1 1	1 3 2 0 5 1	4 16 4 9 4 7 4	1 0 0 2 1 2	3 2 2 3 1 4 1	2 1 0 0 0 0	2 0 2 0 0 2	29 34 19 37 23 28 8
00 20 30 03 23 01	Player Keyanna Harris Keyona Hayes Erykah Davenport Jessica Thomas Adrienne Motley Laura Cornelius	f f f	Total FG-FGA 1-5 7-11 1-1 3-11 1-6 3-8	3-Ptr FG-FGA 0-3 0-2 0-0 0-2 0-2 1-5	2-2 2-2 2-2 3-4 2-2 0-0	Off D 3 2 0 0	3 3 7 10 6 8 2 2 2 2 6 7	1 3 2 0 5 1	4 16 4 9 4 7	1 0 0 2 1	3 2 2 3 1 4	2 1 0 0 0	2 0 2 0 0	29 34 19 37 23 28
00 20 30 03 23 01 04 12	Player Keyanna Harris Keyona Hayes Erykah Davenport Jessica Thomas Adrienne Motley Laura Cornelius Shaneese Bailey Sarah Mortensen	f f f	Total FG-FGA 1-5 7-11 1-1 3-11 1-6 3-8 1-2 0-0	3-Ptr FG-FGA 0-3 0-2 0-0 0-2 0-2 1-5 0-0 0-0	2-2 2-2 2-2 3-4 2-2 0-0 2-2 0-0	0 0 3 2 0 0 0 1 0 0 0 0	0ef Tot 3 3 7 10 6 8 2 2 2 2 6 7 1 1 0 0	1 3 2 0 5 1 1	4 16 4 9 4 7 4 0	1 0 0 2 1 2 1	3 2 2 3 1 4 1	2 1 0 0 0 0 0	2 0 2 0 0 2 0	29 34 19 37 23 28 8
	Player	_	Total FG-FGA	3-Ptr FG-FGA		Off D	Def Tot							
00 20 30 33 23	Player Keyanna Harris Keyona Hayes Erykah Davenport Jessica Thomas Adrienne Motley Laura Cornelius	f f f	Total FG-FGA 1-5 7-11 1-1 3-11 1-6 3-8	3-Ptr FG-FGA 0-3 0-2 0-0 0-2 0-2 1-5	2-2 2-2 2-2 3-4 2-2 0-0	Off D 3 2 0 0	3 3 7 10 6 8 2 2 2 2 6 7	1 3 2 0 5	4 16 4 9 4 7	1 0 0 2 1	3 2 2 3 1 4	2 1 0 0 0	2 0 2 0 0	29 34 19 37 23 28
00 20 30 03 23 01 04	Player Keyanna Harris Keyona Hayes Erykah Davenport Jessica Thomas Adrienne Motley Laura Cornelius Shaneese Bailey	f f f	Total FG-FGA 1-5 7-11 1-1 3-11 1-6 3-8 1-2	3-Ptr FG-FGA 0-3 0-2 0-0 0-2 0-2 1-5 0-0	2-2 2-2 2-2 3-4 2-2 0-0 2-2	0 3 2 0 0 1	0ef Tot 3 3 7 10 6 8 2 2 2 2 6 7 1 1	1 3 2 0 5 1	4 16 4 9 4 7 4	1 0 0 2 1 2	3 2 2 3 1 4 1	2 1 0 0 0 0	2 0 2 0 0 2	29 34 19 37 23 28 8
00 20 30 03 23 01 04 12	Player Keyanna Harris Keyona Hayes Erykah Davenport Jessica Thomas Adrienne Motley Laura Cornelius Shaneese Bailey Sarah Mortensen	f f f	Total FG-FGA 1-5 7-11 1-1 3-11 1-6 3-8 1-2 0-0	3-Ptr FG-FGA 0-3 0-2 0-0 0-2 0-2 1-5 0-0 0-0	2-2 2-2 2-2 3-4 2-2 0-0 2-2 0-0	0 0 3 2 0 0 0 1 0 0 0 0	0ef Tot 3 3 7 10 6 8 2 2 2 2 6 7 1 1 0 0	1 3 2 0 5 1 1	4 16 4 9 4 7 4 0	1 0 0 2 1 2 1	3 2 2 3 1 4 1	2 1 0 0 0 0 0	2 0 2 0 0 2 0	29 34 19 37 23 28 8
00 20 30 03 23 01 04 12	Player Keyanna Harris Keyona Hayes Erykah Davenport Jessica Thomas Adrienne Motley Laura Comelius Shaneese Bailey Sarah Mortensen Emese Hof	f f f	Total FG-FGA 1-5 7-11 1-1 3-11 1-6 3-8 1-2 0-0	3-Ptr FG-FGA 0-3 0-2 0-0 0-2 0-2 1-5 0-0 0-0	2-2 2-2 2-2 3-4 2-2 0-0 2-2 0-0	0 0 3 2 0 0 1 0 0 4	0ef Tot 3 3 7 10 6 8 2 2 2 2 6 7 1 1 0 0 1 5	1 3 2 0 5 1 1	4 16 4 9 4 7 4 0	1 0 0 2 1 2 1	3 2 2 3 1 4 1 0 2	2 1 0 0 0 0 0	2 0 2 0 0 2 0	29 34 19 37 23 28 8
00 20 30 03 23 01 04 12	Player Keyanna Harris Keyona Hayes Frykah Davenport Jessica Thomas Adrienne Motley Laura Cornelius Shaneese Bailey Sarah Mortensen Emese Hof Team	f f f	Total FG-FGA 1-5 7-11 1-1 3-11 1-6 3-8 1-2 0-0 5-8	3-Ptr FG-FGA 0-3 0-2 0-0 0-2 0-2 1-5 0-0 0-0	2-2 2-2 2-2 3-4 2-2 0-0 2-2 0-0 4-6	Off D 0 3 2 0 0 1 0 0 4 1	0ef Tot 3 3 7 10 6 8 2 2 2 2 6 7 1 1 0 0 1 5 2 3	1 3 2 0 5 1 1 0 3	4 16 4 9 4 7 4 0 14	1 0 0 2 1 2 1	3 2 2 3 1 4 1 0 2	2 1 0 0 0 0 0	2 0 2 0 0 2 0 0	29 34 19 37 23 28 8 2
00 20 30 03 23 01 04 12 21 FG 3FG FT	Player Keyanna Harris Keyona Hayes Erykah Davenport Jessica Thomas Adrienne Motley Laura Cornelius Sarah Mortensen Emese Hof Team Totals % 1st Haff: 11-3 1 35.5% % 1st Haff: 15-7 71.4% % 1st Haff: 5-7 71.4%	f f f g g q	Total FG-FGA 1-5 7-11 1-1 3-11 1-6 3-8 1-2 0-0 5-8 22-52 d half: 11 d half: 0 d half: 12	3-Ptr FG-FGA 0-3 0-2 0-0 0-2 0-2 1-5 0-0 0-0 1-14 -21 52.4 -5 0.0 -13 92.3	2-2 2-2 2-2 3-4 2-2 0-0 2-2 0+0 4-6 17-20	Off D 0 3 2 0 0 1 0 4 1 11 :	Def Tot 3 3 7 10 6 8 2 2 2 2 6 7 1 1 0 0 1 5 2 3 30 41	1 3 2 0 5 1 1 0 3 16	4 16 4 9 4 7 4 0	1 0 0 2 1 2 1 0	3 2 2 3 1 4 1 0 2	2 1 0 0 0 0 0 0	2 0 2 0 0 2 0 0 0	29 34 19 37 23 28 8 2
99 00 20 30 03 23 01 04 12 21 FG 3FG FT Office	Player Keyanna Harris Keyona Hayes Erykah Davenport Jessica Thomas Adrienne Motley Laura Comelius Sarah Mortensen Ermese Hof Team Totals % 1st Half: 11-31 35.5% % 1st Half: 19 11.1%	f f f g q q	Total FG-FGA 1-5 7-11 1-1 3-11 1-6 3-8 1-2 0-0 5-8 22-52 I half: 11 I half: 12 en, Kathle Miami-Nor	3-Ptr FG-FGA 0-3 0-2 0-0 0-2 1-5 0-0 0-0 1-14 -21 52.4 -5 0.0 -13 92.3	2-2 2-2 2-2 3-4 2-2 0-0 2-2 0+0 4-6 17-20	Off D 0 3 2 0 0 1 0 4 1 11 :	Def Tot 3 3 7 10 6 8 2 2 2 2 6 7 1 1 0 0 1 5 2 3 30 41 2-52 4 1-14	1 3 2 0 5 1 1 0 3 16	4 16 4 9 4 7 4 0 14	1 0 0 2 1 2 1 0	3 2 2 3 1 4 1 0 2	2 1 0 0 0 0 0 0	2 0 2 0 0 2 0 0 0	29 34 19 37 23 28 8 2 20 200
99 00 20 30 03 23 01 04 12 21 FG 3FG FT Office Fech Attee NCA Mian	Player Keyana Harris Keyona Hayes Erykah Davenport Jessica Thomas Adrienne Motley Laura Comelius Shanesse Bailey Sarah Mortensen Totals % 1st Helf 1-13-11 35-5% % 1st Helf 5-7 7-14% % 1st Helf 5-7 7-14% % 1st Helf 5-7 7-14% % 1st Helf 6-7	f f f g q q	Total FG-FGA 1-5 7-11 1-1 3-11 1-6 3-8 1-2 0-0 5-8 22-52 I half: 11 I half: 12 en, Kathle Miami-Nor	3-Ptr FG-FGA 0-3 0-2 0-0 0-2 1-5 0-0 0-0 1-14 21 52.4 5 0.0 13 92.3	2-2 2-2 2-2 3-4 2-2 0-0 2-2 0+0 4-6 17-20	Off C 0 3 2 0 0 1 0 0 4 1 11: :e: 2; :e: 1	Def Tot 3 3 7 10 6 8 2 2 2 2 6 7 1 1 0 0 1 5 2 3 30 41 7-20 8	1 3 2 0 5 1 1 0 3 16 2.3% 7.1% 5.0%	4 16 4 9 4 7 4 0 14 62	1 0 0 2 1 2 1 0 1	3 2 2 3 1 4 1 0 2 2 2 20	2 1 0 0 0 0 0 0 0 3	2 0 2 0 0 0 0 0 0 0 0 0 0 0 0 0 0 0 0 0	29 34 19 37 23 28 8 2 20 200 200 Deadball ebounds
99 00 20 30 03 23 01 04 12 21 FG 3FG FT Office Fech Attee NCA Mian	Player Reyanna Harris Keyona Hayes Erivkah Davenport Jessica Thomas Adrienne Mottey Jessica Thomas Adrienne Mottey Sarah Mortensen Emese Hof Team Totals % Ist Haft: 11-31 55-5% % Ist Haft: 11-31 15-5% % Ist Haft: 11-31 15-5% ist Haft: 57 71-46% ist Haft: 11-31 15-5% ist Haft: 11-31 15	f f f g q q 2nc 2nc 2nc Suffn 6/16	Total FG-FGA 1-5 7-11 1-1 3-11 1-6 3-8 1-2 0-0 5-8 22-52 I half: 11 half: 2 thalf: 12 half: No. 13	3-Ptr FG-FGA 0-3 0-2 0-0 0-2 1-5 0-0 0-0 1-14 -21 52-4 -5 0.0 -13 92.3 een Lonergee	2-2 2-2 2-2 3-4 2-2 0-0 2-2 0-0 4-6 17-20 19% Gard 38% Gard 38% Gard 389 Gard	Off C 0 3 2 0 0 0 1 0 0 4 1 11:	Def Tot 3 3 7 10 6 8 2 2 2 2 6 7 1 1 0 0 1 5 2 3 30 41 2-52 4 1-14	1 3 2 0 5 1 1 0 3 16 2.3% 7.1% 5.0%	4 16 4 9 4 7 4 0 14 62	1 0 0 2 1 2 1 0 1	3 2 2 3 1 4 1 0 2 2 2 20	2 1 0 0 0 0 0 0 0 3	2 0 2 0 0 0 0 0 0 0 0 0 0 0 0 0 0 0 0 0	29 34 19 37 23 28 8 2 20 200

										_	_	_	_							
Official Basketball Box S Duinnipiac vs #16/16 M			ne Tota	als Fi	nal	Stat	isti	cs												
03/20/17 9:00 pm at W			ar Car	al Cabl	ac E															
03/20/17 9:00 pill at 4	acs	to cent	ei, coi	ai Gabi	cs, i	ıa.														
Quinnipiac 85 • 29-6, 1	7-3	MAAC																		
		Total	3-Ptr		Rel	oune	ds													
** Plaver		FG-FGA	FG-FGA	FT-FTA	Off	Def :	Tot	PF	TP	Α	то	Blk	SH	Min						
na Paula Strautmane	r	4-8	1-2	2-2	2		11	3	11	7	3	1	2	35						
21 Jen Fav	f	3-8	1-3	2-4	0	3	3	4	9	1	0	0	2	15						
25 Arvn McClure	f	5-8	0-0	5-6	1	3	4	4	15	3	5	1	0	27						
3 Adily Martucci	g	3-8	3-4	0-0	0	1	1	4	9	2	2	0	0	30						
11 Edel Thornton	9	0-2	0-1	0-0	0	0	0	0	0	3	2	0	0	14						
o Vanessa Udoii		0-0	0-0	0-0	0	0	0	0	0	0	0	0	1	0						
s Carly Fabbri		3-8	2-2	0-0	0	0	0	3	8	4	0	0	0	31						
3 Sarah Shewan		3-9	2-6	3-4	3	3	6	3	11	1	0	2	0	18						
s Morgan Manz		7-9	6-8	2-4	1	4	5	2	22	3	1	1	1	30						
Team					2	2	4			ı	-									
Totals		28-60	15-26	14-20	9	25	34	23	85	24	13	5	6	200						
FG % 1st Half: 14-34 41.2% 2nd half: 14-26 53.8% Game: 28-60 46.7% Deadball																				
3FG % 1st Half: 9-15 60.0% 2nd half: 6-11 54.5% Game: 15-26 57.7% Rebounds																				
FT % 1st Half: 6-9 66.7% 2nd half: 8-11 72.7% Game: 14-20 70.0%																				
#16/16 Miami 78 • 24-9, 10-6 ACC																				
+10/10 MIAIIII 78 • 24-	9, I																			
		Total	3-Ptr	i		oun			1											
# Player				FT-FTA		Def '		PF	TP		TO			Min						
o Keyanna Harris	f	4-5	2-2	0-1	1	4	5	5	10	0	1	1	2	22						
o Keyona Hayes	f	8-12	0-1	5-6 1-2	4	4	8	3	21	4	2	0	1	32						
Erykah Davenport	r	2-6	0-0 3-4	6-8	0	1	8	2	5	0	1	0		19						
3 Jessica Thomas Adrienne Motley	9	8-18 2-10	0-3	5-8	1	3	1 4	1	25	3	1	2	2	34						
3 Adrienne Motley 11 Laura Cornelius	q	1-4	0-3	0-0	0	2	2	3	2	3	2	0	0	29						
Shaneese Bailey		0-4	0-1	0-0	1	1	2	0	0	0	0	0	1	10						
Fmese Hof		2-5	0-0	2-2	0	2	2	4	6	0	3	1	0	15						
2 Zada Williams		0-0	0-0	0-0	0	0	0	0	0	0	0	0	0	0+						
2 Zada Williams Team		0-0	0-0	0-0	3	4	7	U	U	U	U	U	U	0+						
Totals		27-64	5-11	19-27	13		39	20	70	14	11	5	8	200						
TOLAIS		27-04	3-11	19-27	13	20	29	20	/01	14	11	3	0	200						
FG % 1st Half: 11-29 37.9%		half: 16			ne: 2									leadball						
3FG % 1st Half: 5-7 71.4% 2nd half: 0-4 0.0% Game: 5-11 45.5% Rebounds													R							
	FT % 1st Half: 9-11 81.8% 2nd half: 10-16 62.5% Game: 19-27 70.4% 7,2																			
FT % 1st Half: 9-11 81.8%	2111	2 Hull. 10	10 02		ne. a	9-27	70	.470					Officials: Eric Brewton, Tiffany Bird, Tom Danaher							
fficials: Eric Brewton, Tiffany B	ird, T	om Danah	ier		ne. a	.9-27	70	.470												
fficials: Eric Brewton, Tiffany B echnical fouls: Quinnipiac-None	ird, T	om Danah	ier		ne. z	.9-27	70	.470												
Officials: Eric Brewton, Tiffany B echnical fouls: Quinnipiac-None attendance: 1972	ird, T	om Danah	ier		iie. z	.9-27	70	.470												
officials: Eric Brewton, Tiffany B echnical fouls: Quinnipiac-None attendance: 1972 ICAA Tournament Second Roun	ird, T c. #16	om Danah 5/16 Miam	ier ii-None.		ne. a	.9-27	70	.470												
officials: Eric Brewton, Tiffany B echnical fouls: Quinnipiac-None ttendance: 1972 ICAA Tournament Second Roun liami seeded No. 4 and Quinnip	ird, T t. #16 d iac se	om Danah 5/16 Miam seded No.	ier ii-None.		ne. a	.9-27	70	.470												
Officials: Eric Brewton, Tiffany B echnical fouls: Quinnipiac-None kttendance: 1972 ICAA Tournament Second Roun diami seeded No. 4 and Quinnip rogram record for student attes	ird, T t. #16 d iac se ndanc	om Danah 5/16 Miam seded No. e (515)	ier ii-None. 12		ne. a	.9-27	70	In	Of	,	7nd	Fa	st							
Officials: Eric Brewton, Tiffany B echnical fouls: Quinnipiac-None tttendance: 1972 ICAA Tournament Second Roun diami seeded No. 4 and Quinnip rrogram record for student atter Score by periods	ird, T t. #16 d iac se	om Danah 5/16 Miam seded No.	ier ii-None. 12	Total	ne. a	Point	s	In Paint	T/1	o c	hano	Bre	ak	Bench						
Officials: Eric Brewton, Tiffany Brechnical fouls: Quinnipiac-None tttendance: 1972 CAA Tournament Second Roun diami seeded No. 4 and Quinnip Trogram record for student attest Score by periods Quinnipiac	ird, T e. #16 d iac se ndanc	om Danah 5/16 Miam eded No. e (515)	i-None.		ne. 2	Point	s	In Paint 16	T/1	o c	hano 10	Bro	ak	41						
officials: Eric Brewton, Tiffany B echnical fouls: Quinnipiac-None titendance: 1972 ICAA Tournament Second Roun iliami seeded No. 4 and Quinnip rogram record for student atter Score by periods	ird, T e. #16 d iac se idano 1st 25	om Danah 5/16 Miam seded No. e (515) 2nd 3rd 18 17	i-None.	Total 85	iie. 2	Point	s	In Paint	T/1	o c	hano	Bre	ak							
officials: Eric Brewton, Tiffany B echnical fouls: Quinnipiac-None ttendance: 1972 CAA Tournament Second Roun liami seeded No. 4 and Quinnip rogram record for student attest Score by periods Quinnipiac	ird, T e. #16 d iac se idanc 1st 25 22 0:08.	om Danah 5/16 Miam eded No. e (515) 2nd 3rd 18 17 14 19	12 14th 25 23	Total 85	iie. 2	Point	s	In Paint 16 34	T/1	D C	thanc 10 13 2 time	Bri	iak)	41						

Miami Player High/Low Analysis (as of Mar 20, 2017) All games

Miami - INDIVIDUAL GAME HIGHS

Points 26
24
24 Jessica Thomas vs North Carolina (01/26/17)
Field Goals Made
Field Goals Made
Part
Field Goal Att.
Field Goal Att. 21 Adrienne Motley at #13/14 Duke (02/19/17) FG Pct (min 5 made) 1.000 (8-8) Laura Cornelius at Pittsburgh (01/02/17) 1.000 (5-5) Erykah Davenport vs Charlotte (11/16/16) 3-Point FG Made 6 Laura Cornelius at Pittsburgh (01/02/17) 6 Laura Cornelius vs Texas Tech (11/27/16) 3-Point FG Att. 11 Adrienne Motley at #13/14 Duke (02/19/17) 1.000 (3-3) Adrienne Motley at #19/19 Kentucky (11/11/16) 3-Pt FG Pct (min 2 made) 1.000 (6-6) Laura Cornelius at Pittsburgh (01/02/17) 1.000 (3-3) Adrienne Motley at #19/19 Kentucky (11/11/16) 1.000 (2-2) Keyanna Harris vs Quinnipiac (03/20/17) 1.000 (2-2) Keyanna Harris vs Quinnipiac (03/20/17) 1.000 (2-2) Sarah Mortensen at FIU (12/16/16) 1.000 (2-2) Sarah Mortensen at #3/14 Duke (02/19/17) 1.000 (2-2) Sarah Mortensen at #3/14 Duke (02/19/17) 1.000 (2-2) Sarah Mortensen at #5/5 Florida State (02/06/17) 1.000 (2-2) Keyanna Harris at #9/10 Ohio State (12/01/16) 4 Adrienne Motley at Virginia Tech (02/23/17) Free Throws Made 13 Jessica Thomas at St. John's (11/20/16) 4 Adrienne Motley at Virginia Tech (02/23/17) Free Throw Att. 15 Jessica Thomas at St. John's (11/20/16) 4 Adrienne Motley at Virginia Tech (02/23/17) Free Throm 3 made) 1.000 (7-7) Jessica Thomas vs North Carolina (01/26/17) 1.000 (4-4) Shaneese Bailey vs Georgia Tech (03/02/17) 1.000 (4-4) Shaneese Bailey vs Georgia Tech (03/02/17) 1.000 (4-4) Shaneese Bailey vs Boston College (01/29/17) 1.000 (4-4) Adrienne Motley vs Boston College (01/29/17) 1.000 (4-4) Jessica Thomas at RV/#24 Syracuse (01/22/17) 1.000 (4-4) Jessica Thomas at RV/#24 Syracuse (01/05/17) 1.000 (4-4) Jessica Thomas at RV/#24 Syracuse (01/05/17) 1.000 (4-4) Jessica Thomas at RV/#23 NC State (01/05/17) 1.000 (4-4) Jessica Thomas at RV/#23 NC State (01/05/17) 1.000 (4-4) Jessica Thomas at RV/#23 NC State (01/05/17) 1.000 (3-3) Jessica Thomas at RV/#23 NC State (01/05/17) 1.000 (3-3) Jessica Thomas at RV/#23 NC State (01/05/17) 1.000 (3-3) Jessica Thomas at RV/#23 NC State (01/05/17) 1.000 (3-3) Erykah Davenport vs Grambling State (11/25/16)
Sessica Thomas at Wake Forest (02/02/17)
FG Pct (min 5 made) 1.000 (8-8) Laura Cornelius at Pittsburgh (01/02/17) (5-5) Erykah Davenport vs Charlottle (11/16/16) 3-Point FG Made 6 Laura Cornelius at Pittsburgh (01/02/17) (5-5) Erykah Davenport vs Charlottle (11/16/16) 3-Point FG Att. 11 Adrienne Motley at #13/14 Duke (02/19/17) (3-3) Adrienne Motley at #19/19 Kentucky (11/11/16) 3-Pt FG Pct (min 2 made) 1.000 (6-6) Laura Cornelius at Pittsburgh (01/02/17) (3-3) Adrienne Motley vs Maine (12/20/16) (3-3) Adrienne Motley vs Maine (12/20/16) (3-3) Sarah Mortensen at FIU (12/16/16) (3-2) Sarah Mortensen at #13/14 Duke (02/19/17) (2-2) Sarah Mortensen at #13/14 Duke (02/19/17) (3-2) Sarah Mortensen at #3/14 Duke (02/19/17) (3-2) Sarah Mortensen at #3/15 Florida to (02/19/17) (3-2) Sarah Mortensen at #3/14 Duke (02/19/17) (3-2) Sarah
1.000 (5-5) Erykah Davenport vs Charlotte (11/16/16) 3-Point FG Made 6
3-Point FG Made 6
September Sept
3-Point FG Att. 11
3-Pt FG Pct (min 2 made) 1.000 (6-6) Laura Cornelius at Pittsburgh (01/02/17) 1.000 (3-3) Adrienne Motley vs Maine (12/20/16) 1.000 (3-3) Sarah Mortensen at FIU (12/16/16) 1.000 (2-2) Keyanna Harris vs Quinnipiac (03/20/17) 1.000 (2-2) Sarah Mortensen at #13/14 Duke (02/19/17) 1.000 (2-2) Sarah Mortensen at #13/14 Duke (02/19/17) 1.000 (2-2) Sarah Mortensen at #5/5 Florida State (02/06/17) 1.000 (2-2) Sarah Mortensen at #5/5 Florida State (02/06/17) 1.000 (2-2) Keyanna Harris at #9/10 Ohio State (12/01/16) 1.000 (2-2) Keyanna Harris at #9/10 Ohio State (12/01/16) 1.000 (2-2) Keyanna Harris at #9/10 Ohio State (12/01/16) 1.000 (1-2) Jessica Thomas at St. John's (11/20/16) 1.000 (1-2) Jessica Thomas at St. John's (11/20/17) 1.000 (1-2) Jessica Thomas at St. John's (11/20/17) 1.000 (1-2) Jessica Thomas at St. John's (11/20/17) 1.000 (1-2) Jessica Thomas at Flitsburgh (01/26/17) 1.000 (1-2) Jessica Thomas at Flitsburgh (01/26/17) 1.000 (1-2) Jessica Thomas at RV/#24 Syracuse (01/26/17) 1.000 (1-2) Jessica Thomas at RV/#24 Syracuse (01/26/17) 1.000 (1-2) Jessica Thomas at RV/#24 Syracuse (01/26/17) 1.000 (1-2) Jessica Thomas at RV/#23 NC State (01/08/17) 1.000 (1-2) Jessica Thomas at RV/#23 NC State (01/08/17) 1.000 (1-2) Jessica Thomas at RV/#23 NC State (01/05/17) 1.000 (1-2) Jessica Thomas at RV/#23 NC State (01/05/17) 1.000 (1-2) Jessica Thomas at RV/#23 NC State (01/05/17) 1.000 (1-2) Jessica Thomas at RV/#23 NC State (01/05/17) 1.000 (1-2) Jessica Thomas at RV/#23 NC State (01/05/17) 1.000 (1-2) Jessica Thomas at RV/#23 NC State (01/05/17) 1.000 (1-2) Jessica Thomas at RV/#23 NC State (01/05/17) 1.000 (1-2) Jessica Thomas at RV/#23 NC State (01/05/17) 1.000 (1-2) Jessica Thomas at RV/#23 NC State (01/05/17) 1.000 (1-2) Jessica Thomas at RV/#23 NC State (01/05/17) 1.000 (1-2) Jessica Thomas at RV/#23 NC Sta
3-Pt FG Pct (min 2 made) 1.000 (6-6) Laura Cornelius at Pittsburgh (01/02/17) 1.000 (3-3) Adrienne Motley vs Maine (12/20/16) 1.000 (3-3) Sarah Mortensen at FIU (12/16/16) 1.000 (2-2) Keyanna Harris vs Quinnipiac (03/20/17) 1.000 (2-2) Sarah Mortensen at #13/14 Duke (02/19/17) 1.000 (2-2) Sarah Mortensen at #5/5 Florida State (02/06/17) 1.000 (2-2) Keyanna Harris at #9/10 Ohio State (12/01/16) Free Throws Made 13 Jessica Thomas at St. John's (11/20/16) Free Throw Att. 15 Jessica Thomas at St. John's (11/20/16) Free Throw Att. 15 Jessica Thomas at St. John's (11/20/16) FT Pct (min 3 made) 1.000 (7-7) Jessica Thomas vs North Carolina (01/26/17) 1.000 (6-6) Adrienne Motley at Wirginia Tech (02/23/17) FT Pct (min 3 made) 1.000 (7-7) Jessica Thomas vs North Carolina (01/26/17) 1.000 (4-4) Shaneese Bailey vs Georgia Tech (03/02/17) 1.000 (4-4) Shaneese Bailey vs Georgia Tech (03/02/17) 1.000 (4-4) Shaneese Bailey vs Georgia Tech (02/26/17) 1.000 (4-4) Jessica Thomas at RV/#24 Syracuse (01/29/17) 1.000 (4-4) Jessica Thomas at RV/#24 Syracuse (01/22/17) 1.000 (4-4) Jessica Thomas at Pittsburgh (01/02/17) 1.000 (4-4) Jessica Thomas at Pittsburgh (01/02/17) 1.000 (4-4) Jessica Thomas at Pittsburgh (01/02/17) 1.000 (3-3) Jessica Thomas at RV/#23 NC State (01/05/17) 1.000 (3-3) Jessica Thomas at RV/#23 NC State (01/05/17) 1.000 (3-3) Erykah Davenport vs Grambling State (11/25/16) Rebounds 13 Keyona Hayes vs Virginia (02/09/17) 1.000 (4-4) Jessica Thomas at RV/#23 NC State (01/05/17) 1.000 (4-4) Keyona Hayes vs Virginia (02/09/17) 1.000 (4-4) Jessica Thomas vs North Carolina (01/26/17)
1.000 (3-3) Adrienne Motley vs Maine (12/20/16) 1.000 (3-3) Sarah Mortensen at FIU (12/16/16) 1.000 (2-2) Keyanna Harris vs Quinnipiac (03/20/17) 1.000 (2-2) Sarah Mortensen at #13/14 Duke (02/19/17) 1.000 (2-2) Sarah Mortensen at #5/5 Florida State (02/06/17) 1.000 (2-2) Keyanna Harris at #9/10 Ohio State (12/01/16) 1.000 (2-2) Keyanna Harris at #9/10 Ohio State (12/01/16) 1.000 (2-2) Keyanna Harris at #9/10 Ohio State (12/01/16) 1.000 (2-2) Keyanna Harris at #9/10 Ohio State (12/01/16) 1.000 (4-1) Lessica Thomas at St. John's (11/20/16) 1.000 (4-1) Lessica Thomas at St. John's (11/20/16) 1.000 (4-2) Lessica Thomas vs North Carolina (01/26/17) 1.000 (4-4) Laura Cornelius vs Georgia Tech (02/23/17) 1.000 (4-4) Laura Cornelius vs Georgia Tech (03/02/17) 1.000 (4-4) Shaneese Bailey vs Georgia Tech (03/02/17) 1.000 (4-4) Adrienne Motley vs Boston College (01/29/17) 1.000 (4-4) Adrienne Motley vs Boston College (01/29/17) 1.000 (4-4) Adrienne Motley vs Boston College (01/29/17) 1.000 (4-4) Jessica Thomas at RV/#24 Syracuse (01/22/17) 1.000 (4-4) Jessica Thomas at RV/#24 Syracuse (01/08/17) 1.000 (4-4) Jessica Thomas at RV/#23 NC State (01/08/17) 1.000 (4-4) Jessica Thomas at RV/#23 NC State (01/05/17) 1.000 (3-3) Jessica Thomas at RV/#23 NC State (01/05/17) 1.000 (3-3) Jessica Thomas at RV/#23 NC State (01/05/17) 1.000 (3-3) Erykah Davenport vs Grambling State (11/25/16) Keyona Hayes vs Virginia (02/09/17) 1.000 (3-3) Keyona Hayes vs Virginia (02/09/17) 1.000 (3-3) Lessica Thomas at St. John's (11/20/16) 1.000 (3-3) Lessica Thomas vs North Carolina (01/26/17) 1.000 (3-3) Lessica Thomas vs North Carolina (
1.000 (3-3) Sarah Mortensen at FIU (12/16/16) 1.000 (2-2) Keyanna Harris vs Quinnipiac (03/20/17) 1.000 (2-2) Sarah Mortensen at #13/14 Duke (02/19/17) 1.000 (2-2) Sarah Mortensen at #13/14 Duke (02/19/17) 1.000 (2-2) Sarah Mortensen at #5/5 Florida State (02/06/17) 1.000 (2-2) Keyanna Harris at #9/10 Ohio State (12/01/16) Free Throws Made 13 Jessica Thomas at St. John's (11/20/16) Adrienne Motley at Virginia Tech (02/23/17) Free Throw Att. 15 Jessica Thomas at St. John's (11/20/16) 11 Adrienne Motley at Virginia Tech (02/23/17) FT Pct (min 3 made) 1.000 (7-7) Jessica Thomas vs North Carolina (01/26/17) 1.000 (6-6) Adrienne Motley at #9/10 Ohio State (12/01/16) 1.000 (4-4) Laura Cornelius vs Georgia Tech (03/02/17) 1.000 (4-4) Shaneese Bailey vs Georgia Tech (02/26/17) 1.000 (4-4) Shaneese Bailey at #5/5 Florida State (02/06/17) 1.000 (4-4) Adrienne Motley vs Boston College (01/29/17) 1.000 (4-4) Adrienne Motley vs Boston College (01/29/17) 1.000 (4-4) Jessica Thomas at RV/#24 Syracuse (01/22/17) 1.000 (4-4) Jessica Thomas at RV/#24 Syracuse (01/08/17) 1.000 (4-4) Jessica Thomas at RV/#24 Syracuse (01/08/17) 1.000 (4-4) Jessica Thomas at RVI#24 Syracuse (01/08/17) 1.000 (4-4) Jessica Thomas at RVI#23 NC State (01/05/17) 1.000 (3-3) Jessica Thomas at RVI#23 NC State (01/05/17) 1.000 (3-3) Jessica Thomas at RVI#23 NC State (01/05/17) 1.000 (3-3) Frykah Davenport vs Grambling State (11/25/16) Rebounds 13 Keyona Hayes vs Virginia (02/09/17) 1.000 (3-3) Frykah Davenport vs Grambling State (11/25/16) Rebounds 8 Adrienne Motley at #9/10 Ohio State (12/01/16) Jessica Thomas vs North Carolina (01/26/17)
1.000 (2-2) Keyanna Harris vs Quinnipiac (03/20/17)
1.000 (2-2) Sarah Mortensen at #13/14 Duke (02/19/17)
1.000 (2-2) Sarah Mortensen at #5/5 Florida State (02/06/17) 1.000 (2-2) Keyanna Harris at #9/10 Ohio State (12/01/16) Free Throws Made 13 Jessica Thomas at St. John's (11/20/16) 8 Adrienne Motley at Virginia Tech (02/23/17) Free Throw Att. 15 Jessica Thomas at St. John's (11/20/16) 11 Adrienne Motley at Virginia Tech (02/23/17) FT Pct (min 3 made) 1.000 (7-7) Jessica Thomas vs North Carolina (01/26/17) 1.000 (6-6) Adrienne Motley at #9/10 Ohio State (12/01/16) 1.000 (4-4) Laura Cornelius vs Georgia Tech (03/02/17) 1.000 (4-4) Shaneese Bailey vs Georgia Tech (02/26/17) 1.000 (4-4) Shaneese Bailey vs Boston College (01/29/17) 1.000 (4-4) Adrienne Motley vs Boston College (01/29/17) 1.000 (4-4) Adrienne Motley vs Boston College (01/26/17) 1.000 (4-4) Jessica Thomas at RV/#24 Syracuse (01/22/17) 1.000 (4-4) Jessica Thomas at RV/#24 Syracuse (01/08/17) 1.000 (4-4) Jessica Thomas at Pittsburgh (01/02/17) 1.000 (4-4) Jessica Thomas at Pittsburgh (01/02/17) 1.000 (3-3) Jessica Thomas at RV/#23 NC State (01/05/17) 1.000 (3-3) Jessica Thomas at RV/#23 NC State (01/05/17) 1.000 (3-3) Erykah Davenport vs Grambling State (11/25/16) Rebounds 13 Keyona Hayes vs Virginia (02/09/17) 1.000 (3-3) Erykah Davenport vs Grambling State (11/25/16) Assists 8 Adrienne Motley at #9/10 Ohio State (12/01/16) Jessica Thomas vs North Carolina (01/26/17) 1.000
1.000 (2-2) Keyanna Harris at #9/10 Ohio State (12/01/16)
Free Throws Made 13
Sample S
Free Throw Att. 15 Jessica Thomas at St. John's (11/20/16) 11 Adrienne Motley at Virginia Tech (02/23/17) FT Pct (min 3 made) 1.000 (7-7) Jessica Thomas vs North Carolina (01/26/17) 1.000 (6-6) Adrienne Motley at #9/10 Ohio State (12/01/16) 1.000 (4-4) Laura Cornelius vs Georgia Tech (03/02/17) 1.000 (4-4) Shaneese Bailey vs Georgia Tech (02/26/17) 1.000 (4-4) Shaneese Bailey at #5/5 Florida State (02/06/17) 1.000 (4-4) Adrienne Motley vs Boston College (01/29/17) 1.000 (4-4) Keyanna Harris vs North Carolina (01/26/17) 1.000 (4-4) Jessica Thomas at RV/#24 Syracuse (01/22/17) 1.000 (4-4) Jessica Thomas at RV/#24 Syracuse (01/08/17) 1.000 (4-4) Jessica Thomas at Pittsburgh (01/02/17) 1.000 (4-4) Jessica Thomas at FIU (12/16/16) 1.000 (3-3) Jessica Thomas at FIU (12/16/16) 1.000 (3-3) Erykah Davenport vs Grambling State (11/25/16) Rebounds 13 Keyona Hayes vs Virginia (02/09/17) 11 Keyona Hayes at St. John's (11/20/16) Assists 8 Adrienne Motley at #9/10 Ohio State (12/01/16)
11
FT Pct (min 3 made) 1.000 (7-7) Jessica Thomas vs North Carolina (01/26/17) 1.000 (6-6) Adrienne Motley at #9/10 Ohio State (12/01/16) 1.000 (4-4) Laura Cornelius vs Georgia Tech (03/02/17) 1.000 (4-4) Shaneese Bailey vs Georgia Tech (02/26/17) 1.000 (4-4) Shaneese Bailey at #5/5 Florida State (02/06/17) 1.000 (4-4) Adrienne Motley vs Boston College (01/29/17) 1.000 (4-4) Keyanna Harris vs North Carolina (01/26/17) 1.000 (4-4) Jessica Thomas at RV/#24 Syracuse (01/22/17) 1.000 (4-4) Adrienne Motley vs #7/6 Notre Dame (01/08/17) 1.000 (4-4) Jessica Thomas at Pittsburgh (01/02/17) 1.000 (4-4) Jessica Thomas at FIU (12/16/16) 1.000 (3-3) Jessica Thomas at RV/#23 NC State (01/05/17) 1.000 (3-3) Erykah Davenport vs Grambling State (11/25/16) Rebounds 13 Keyona Hayes vs Virginia (02/09/17) 11 Keyona Hayes at St. John's (11/20/16) Assists 8 Adrienne Motley at #9/10 Ohio State (12/01/16) Jessica Thomas vs North Carolina (01/26/17)
1.000 (6-6) Adrienne Motley at #9/10 Ohio State (12/01/16) 1.000 (4-4) Laura Cornelius vs Georgia Tech (03/02/17) 1.000 (4-4) Shaneese Bailey vs Georgia Tech (02/26/17) 1.000 (4-4) Shaneese Bailey at #5/5 Florida State (02/06/17) 1.000 (4-4) Adrienne Motley vs Boston College (01/29/17) 1.000 (4-4) Keyanna Harris vs North Carolina (01/26/17) 1.000 (4-4) Jessica Thomas at RV/#24 Syracuse (01/22/17) 1.000 (4-4) Adrienne Motley vs #7/6 Notre Dame (01/08/17) 1.000 (4-4) Jessica Thomas at Pittsburgh (01/02/17) 1.000 (4-4) Jessica Thomas at FIU (12/16/16) 1.000 (3-3) Jessica Thomas at RV/#23 NC State (01/05/17) 1.000 (3-3) Erykah Davenport vs Grambling State (11/25/16) Rebounds 13 Keyona Hayes vs Virginia (02/09/17) 11 Keyona Hayes at St. John's (11/20/16) Assists 8 Adrienne Motley at #9/10 Ohio State (12/01/16) Jessica Thomas vs North Carolina (01/26/17)
1.000 (4-4) Laura Cornelius vs Georgia Tech (03/02/17) 1.000 (4-4) Shaneese Bailey vs Georgia Tech (02/26/17) 1.000 (4-4) Shaneese Bailey at #5/5 Florida State (02/06/17) 1.000 (4-4) Adrienne Motley vs Boston College (01/29/17) 1.000 (4-4) Keyanna Harris vs North Carolina (01/26/17) 1.000 (4-4) Jessica Thomas at RV/#24 Syracuse (01/22/17) 1.000 (4-4) Adrienne Motley vs #7/6 Notre Dame (01/08/17) 1.000 (4-4) Jessica Thomas at Pittsburgh (01/02/17) 1.000 (4-4) Jessica Thomas at FIU (12/16/16) 1.000 (3-3) Jessica Thomas at RV/#23 NC State (01/05/17) 1.000 (3-3) Erykah Davenport vs Grambling State (11/25/16) Rebounds 13 Keyona Hayes vs Virginia (02/09/17) 11 Keyona Hayes at St. John's (11/20/16) Assists 8 Adrienne Motley at #9/10 Ohio State (12/01/16) 7 Jessica Thomas vs North Carolina (01/26/17)
1.000 (4-4) Shaneese Bailey vs Georgia Tech (02/26/17) 1.000 (4-4) Shaneese Bailey at #5/5 Florida State (02/06/17) 1.000 (4-4) Adrienne Motley vs Boston College (01/29/17) 1.000 (4-4) Keyanna Harris vs North Carolina (01/26/17) 1.000 (4-4) Jessica Thomas at RV/#24 Syracuse (01/22/17) 1.000 (4-4) Adrienne Motley vs #7/6 Notre Dame (01/08/17) 1.000 (4-4) Jessica Thomas at Fittsburgh (01/02/17) 1.000 (4-4) Jessica Thomas at FIU (12/16/16) 1.000 (3-3) Jessica Thomas at RV/#23 NC State (01/05/17) 1.000 (3-3) Erykah Davenport vs Grambling State (11/25/16) Rebounds 13 Keyona Hayes vs Virginia (02/09/17) Keyona Hayes at St. John's (11/20/16) Assists 8 Adrienne Motley at #9/10 Ohio State (12/01/16) 7 Jessica Thomas vs North Carolina (01/26/17)
1.000 (4-4) Shaneese Bailey at #5/5 Florida State (02/06/17) 1.000 (4-4) Adrienne Motley vs Boston College (01/29/17) 1.000 (4-4) Keyanna Harris vs North Carolina (01/26/17) 1.000 (4-4) Jessica Thomas at RV/#24 Syracuse (01/22/17) 1.000 (4-4) Adrienne Motley vs #7/6 Notre Dame (01/08/17) 1.000 (4-4) Jessica Thomas at Pittsburgh (01/02/17) 1.000 (4-4) Jessica Thomas at FIU (12/16/16) 1.000 (3-3) Jessica Thomas at RV/#23 NC State (01/05/17) 1.000 (3-3) Erykah Davenport vs Grambling State (11/25/16) Rebounds 13 Keyona Hayes vs Virginia (02/09/17) 11 Keyona Hayes at St. John's (11/20/16) Assists 8 Adrienne Motley at #9/10 Ohio State (12/01/16) Jessica Thomas vs North Carolina (01/26/17)
1.000 (4-4) Adrienne Motley vs Boston College (01/29/17) 1.000 (4-4) Keyanna Harris vs North Carolina (01/26/17) 1.000 (4-4) Jessica Thomas at RV/#24 Syracuse (01/22/17) 1.000 (4-4) Adrienne Motley vs #7/6 Notre Dame (01/08/17) 1.000 (4-4) Jessica Thomas at Pittsburgh (01/02/17) 1.000 (4-4) Jessica Thomas at FIU (12/16/16) 1.000 (3-3) Jessica Thomas at RV/#23 NC State (01/05/17) 1.000 (3-3) Erykah Davenport vs Grambling State (11/25/16) Rebounds 13 Keyona Hayes vs Virginia (02/09/17) 11 Keyona Hayes at St. John's (11/20/16) Assists 8 Adrienne Motley at #9/10 Ohio State (12/01/16) 7 Jessica Thomas vs North Carolina (01/26/17)
1.000 (4-4) Keyanna Harris vs North Carolina (01/26/17) 1.000 (4-4) Jessica Thomas at RV/#24 Syracuse (01/22/17) 1.000 (4-4) Adrienne Motley vs #7/6 Notre Dame (01/08/17) 1.000 (4-4) Jessica Thomas at Pittsburgh (01/02/17) 1.000 (4-4) Jessica Thomas at FIU (12/16/16) 1.000 (3-3) Jessica Thomas at RV/#23 NC State (01/05/17) 1.000 (3-3) Erykah Davenport vs Grambling State (11/25/16) Rebounds 13 Keyona Hayes vs Virginia (02/09/17) 11 Keyona Hayes at St. John's (11/20/16) Assists 8 Adrienne Motley at #9/10 Ohio State (12/01/16) 7 Jessica Thomas vs North Carolina (01/26/17)
1.000 (4-4) Jessica Thomas at RV/#24 Syracuse (01/22/17) 1.000 (4-4) Adrienne Motley vs #7/6 Notre Dame (01/08/17) 1.000 (4-4) Jessica Thomas at Pittsburgh (01/02/17) 1.000 (4-4) Jessica Thomas at FIU (12/16/16) 1.000 (3-3) Jessica Thomas at RV/#23 NC State (01/05/17) 1.000 (3-3) Erykah Davenport vs Grambling State (11/25/16) Rebounds 13 Keyona Hayes vs Virginia (02/09/17) 11 Keyona Hayes at St. John's (11/20/16) Assists 8 Adrienne Motley at #9/10 Ohio State (12/01/16) 7 Jessica Thomas vs North Carolina (01/26/17)
1.000 (4-4) Adrienne Motley vs #7/6 Notre Dame (01/08/17) 1.000 (4-4) Jessica Thomas at Pittsburgh (01/02/17) 1.000 (4-4) Jessica Thomas at FIU (12/16/16) 1.000 (3-3) Jessica Thomas at RV/#23 NC State (01/05/17) 1.000 (3-3) Erykah Davenport vs Grambling State (11/25/16) Rebounds 13 Keyona Hayes vs Virginia (02/09/17) 11 Keyona Hayes at St. John's (11/20/16) Assists 8 Adrienne Motley at #9/10 Ohio State (12/01/16) 7 Jessica Thomas vs North Carolina (01/26/17)
1.000 (4-4) Jessica Thomas at Pittsburgh (01/02/17) 1.000 (4-4) Jessica Thomas at FIU (12/16/16) 1.000 (3-3) Jessica Thomas at RV/#23 NC State (01/05/17) 1.000 (3-3) Erykah Davenport vs Grambling State (11/25/16) Rebounds 13 Keyona Hayes vs Virginia (02/09/17) 11 Keyona Hayes at St. John's (11/20/16) Assists 8 Adrienne Motley at #9/10 Ohio State (12/01/16) 7 Jessica Thomas vs North Carolina (01/26/17)
1.000 (4-4) Jessica Thomas at FIU (12/16/16) 1.000 (3-3) Jessica Thomas at RV/#23 NC State (01/05/17) 1.000 (3-3) Erykah Davenport vs Grambling State (11/25/16) Rebounds 13 Keyona Hayes vs Virginia (02/09/17) 11 Keyona Hayes at St. John's (11/20/16) Assists 8 Adrienne Motley at #9/10 Ohio State (12/01/16) 7 Jessica Thomas vs North Carolina (01/26/17)
1.000 (3-3) Jessica Thomas at RV/#23 NC State (01/05/17) 1.000 (3-3) Erykah Davenport vs Grambling State (11/25/16) Rebounds 13 Keyona Hayes vs Virginia (02/09/17) 11 Keyona Hayes at St. John's (11/20/16) Assists 8 Adrienne Motley at #9/10 Ohio State (12/01/16) 7 Jessica Thomas vs North Carolina (01/26/17)
1.000 (3-3) Erykah Davenport vs Grambling State (11/25/16) Rebounds 13 Keyona Hayes vs Virginia (02/09/17) 11 Keyona Hayes at St. John's (11/20/16) Assists 8 Adrienne Motley at #9/10 Ohio State (12/01/16) 7 Jessica Thomas vs North Carolina (01/26/17)
Rebounds 13 Keyona Hayes vs Virginia (02/09/17) 11 Keyona Hayes at St. John's (11/20/16) Assists 8 Adrienne Motley at #9/10 Ohio State (12/01/16) 7 Jessica Thomas vs North Carolina (01/26/17)
Assists 11 Keyona Hayes at St. John's (11/20/16) 8 Adrienne Motley at #9/10 Ohio State (12/01/16) 7 Jessica Thomas vs North Carolina (01/26/17)
Assists 8 Adrienne Motley at #9/10 Ohio State (12/01/16) 7 Jessica Thomas vs North Carolina (01/26/17)
7 Jessica Thomas vs North Carolina (01/26/17)
· · · · ·
7 Jessica Thomas vs Maine (12/20/16)
7 Adrienne Motley vs Albany (11/13/16)
7 Laura Cornelius at #19/19 Kentucky (11/11/16)
Steals 5 Erykah Davenport vs Clemson (02/12/17)
5 Keyanna Harris vs Virginia (02/09/17)
5 Keyanna Harris vs Boston College (01/29/17)
5 Erykah Davenport vs Boston College (01/29/17)
5 Erykah Davenport vs Old Dominion (12/04/16)

	3	Emese Hof vs Georgia Tech (02/26/17)
	3	Emese Hof vs Loyola Chicago (12/06/16)
	3	Adrienne Motley vs Texas Tech (11/27/16)
Turnovers	6	Jessica Thomas vs Boston College (01/29/17)
	6	Laura Cornelius vs Boston College (01/29/17)
	6	Jessica Thomas vs #7/7 Florida State (12/29/16)
	6	Jessica Thomas at St. John's (11/20/16)
Fouls	5	Keyanna Harris vs Quinnipiac (03/20/17)
	5	Adrienne Motley vs FGCU (03/18/17)
	5	Erykah Davenport vs Georgia Tech (02/26/17)
	5	Adrienne Motley vs Virginia (02/09/17)
	5	Emese Hof vs Boston College (01/29/17)
	5	Laura Cornelius at RV/#24 Syracuse (01/22/17)
	5	Shaneese Bailey at RV/#24 Syracuse (01/22/17)
	5	Khaila Prather at RV/#24 Syracuse (01/22/17)
	5	Emese Hof at RV/#24 Syracuse (01/22/17)
	5	Erykah Davenport at RV/#23 NC State (01/05/17)
	5	Emese Hof at RV/#23 NC State (01/05/17)
	5	Emese Hof vs #7/7 Florida State (12/29/16)
	5	Erykah Davenport at #9/10 Ohio State (12/01/16)
Minutes	42	Jessica Thomas at #9/10 Ohio State (12/01/16)
	39	Jessica Thomas vs Quinnipiac (03/20/17)
	38	Jessica Thomas vs Virginia (02/09/17)
	38	Jessica Thomas at #5/5 Florida State (02/06/17)
	37	Jessica Thomas vs FGCU (03/18/17)
	37	Jessica Thomas vs #13/11 Duke (03/04/17)
	37	Adrienne Motley at #9/8 Louisville (01/15/17)
	37	Jessica Thomas at #9/8 Louisville (01/15/17)
	37	Jessica Thomas vs Texas Tech (11/27/16)



Miami Team High/Low Analysis (as of Mar 20, 2017) All games

Miami - TEAM GAME HIGHS

POINTS	100		NORTH CAROLINA (01/26/17)
	94		at #9/10 Ohio State (12/01/16)
	89		GRAMBLING STATE (11/25/16)
	87		vs Georgia Tech (03/02/17)
	82		#15/16 VIRGINIA TECH (01/11/17)
	82		at Pittsburgh (01/02/17)
FIELD GOALS MADE	38		NORTH CAROLINA (01/26/17)
	37		vs Georgia Tech (03/02/17)
FIELD GOAL ATTEMPTS	73		at Wake Forest (02/02/17)
	72		NORTH CAROLINA (01/26/17)
FIELD GOAL PERCENTAGE	.638	(37-58)	vs Georgia Tech (03/02/17)
	.528	(38-72)	NORTH CAROLINA (01/26/17)
3 PT FIELD GOALS MADE	12	•	vs Albany (11/13/16)
	10		LOYOLA CHICAGO (12/06/16)
	10		CHARLOTTE (11/16/16)
	10		at #19/19 Kentucky (11/11/16)
3 PT FG ATTEMPTS	31		LOYOLA CHICAGO (12/06/16)
	30		vs Albany (11/13/16)
	30		at #19/19 Kentucky (11/11/16)
3 PT FG PERCENTAGE	.526	(10-19)	CHARLOTTE (11/16/16)
	.500	(8-16)	at FIU (12/16/16)
	.500	(3-6)	vs Georgia Tech (03/02/17)
FREE THROWS MADE	26		at St. John's (11/20/16)
	25		at #9/10 Ohio State (12/01/16)
FREE THROW ATTEMPTS	39		at St. John's (11/20/16)
	35		at Virginia Tech (02/23/17)
FREE THROW PERCENTAGE	.941	(16-17)	NORTH CAROLINA (01/26/17)
	.889	(8-9)	MAINE (12/20/16)
REBOUNDS	57		at Virginia Tech (02/23/17)
	52		COPPIN STATE (12/19/16)
ASSISTS	21		CHARLOTTE (11/16/16)
	20		LOYOLA CHICAGO (12/06/16)
	20		vs Albany (11/13/16)
STEALS	19		at Wake Forest (02/02/17)
	19		BOSTON COLLEGE (01/29/17)
BLOCKED SHOTS	7		at Virginia Tech (02/23/17)
	7		BOSTON COLLEGE (01/29/17)
	7		at FIU (12/16/16)
	7		LOYOLA CHICAGO (12/06/16)
	7		at St. John's (11/20/16)
TURNOVERS	30		vs Albany (11/13/16)
	27		BOSTON COLLEGE (01/29/17)
FOULS	29		at RV/#24 Syracuse (01/22/17)
	28		at #5/5 Florida State (02/06/17)



Miami Season Schedule/Results & Leaders (as of Mar 20, 2017) All games

RECORD:	OVERALL	HOME	AWAY	NEUTRAL
ALL GAMES	24-9	14-2	7-5	3-2
CONFERENCE	10-6	6-2	4-4	0-0
NON-CONFERENCE	14-3	8-0	3-1	3-2

Date	Opponent		Score		Att.	High Points	High Rebounds
11/11/16	@at #19/19 Kentucky		66-82	L	4471	(16)Adrienne Motley	(10)Keyona Hayes
11/13/16	@vs Albany	W	77-53		150	(12)Laura Cornelius	(7)Keyona Hayes
11/16/16	CHARLOTTE	W	80-46		582	(18)Jessica Thomas	(9)Keyanna Harris
11/20/16	at St. John's	W	62-50		695	(16)Erykah Davenport	(11)Keyona Hayes
11/25/16	^GRAMBLING STATE	W	89-61		725	(14)Jessica Thomas	(8)Keyanna Harris
11/27/16	^TEXAS TECH	W	74-56		722	(22)Laura Cornelius	(10)Keyona Hayes
12/01/16	!at #9/10 Ohio State	Wot	94-89		4165	(23)Keyona Hayes	(10)Erykah Davenport
12/04/16	OLD DOMINION	W	66-56		537	(21)Jessica Thomas	(7)Keyona Hayes
12/06/16	LOYOLA CHICAGO	W	81-43		4989	(14)Nigia Greene	(9)Erykah Davenport
12/16/16	at FIU	W	69-49			(22)Adrienne Motley	(6)Laura Cornelius
12/19/16	#COPPIN STATE	W	75-35		601	(15)Adrienne Motley	(7)Sarah Mortensen
						(15)Erykah Davenport	
12/20/16	#MAINE	W	76-51		624	(21)Adrienne Motley	(10)Erykah Davenport
12/29/16	*#7/7 FLORIDA STATE		66-81	L	1780	(20)Jessica Thomas	(6)Emese Hof
01/02/17	*at Pittsburgh	W	82-50		904	(24)Laura Cornelius	(6)Keyanna Harris
							(6)Erykah Davenport
01/05/17	*at RV/#23 NC State	W	67-64			(18)Keyona Hayes	(10)Keyona Hayes
01/08/17	*#7/6 NOTRE DAME		55-67	L		(15)Jessica Thomas	(6)Emese Hof
01/11/17	*#15/16 VIRGINIA TECH	W	82-75			(18)Adrienne Motley	(7)Emese Hof
01/15/17	*at #9/8 Louisville		59-63	L	10016	(13)Adrienne Motley	(6)Adrienne Motley
							(6)Khaila Prather
01/22/17	*at RV/#24 Syracuse		48-81	L	1900	(12)Emese Hof	(6)Keyona Hayes
						(12)Adrienne Motley	
01/26/17	*NORTH CAROLINA	W	100-88			(24)Jessica Thomas	(10)Keyona Hayes
01/29/17	*BOSTON COLLEGE	W	58-51		1868	(15)Jessica Thomas	(8)Keyona Hayes
						(15)Laura Cornelius	
02/02/17	*at Wake Forest	W	79-56			(20)Jessica Thomas	(9)Emese Hof
02/06/17	*at #5/5 Florida State		71-80	L	3571	(17)Keyona Hayes	(5)Emese Hof
							(5)Erykah Davenport
02/09/17	*VIRGINIA	W	63-52		1008	(15)Jessica Thomas	(13)Keyona Hayes
			a			(15)Adrienne Motley	(=)=
02/12/17	*CLEMSON	W	81-57		2312	(18)Jessica Thomas	(5)Erykah Davenport
00/40/47	* . "42/44 D.		70.00		4450	(22) 4 1 : 44 :1	(5)Keyanna Harris
02/19/17	*at #13/14 Duke		70-83	L		(23)Adrienne Motley	(5)Emese Hof
02/23/17	*at Virginia Tech	W	79-69			(26)Adrienne Motley	(7)Adrienne Motley
02/26/17	*GEORGIA TECH	W	75-70			(24)Keyona Hayes	(8)Keyona Hayes
03/02/17	+vs Georgia Tech	W	87-71		3145	(16)Keyona Hayes	(5)Shaneese Bailey
							(5)Emese Hof
02/02/17	Luc #0/12 Florida Ctata	14/	FC F4		2000	(12) Advisors Matley	(5)Laura Cornelius
03/03/17	+vs #8/12 Florida State	W	56-54		3000	(12)Adrienne Motley	(7)Jessica Thomas
02/04/17	Lvc #12/11 Duko		52-57		2600	(12)Keyona Hayes (17)Keyona Hayes	(0) Kayana Hayas
03/04/17	+vs #13/11 Duke	147		L			(9)Keyona Hayes
03/18/17	%FGCU	W	62-60 78-85			(16)Keyona Hayes	(10)Keyona Hayes
03/20/17	%vs Quinnipiac		70-00	L	19/2	(25)Jessica Thomas	(8)Keyona Hayes
							(8)Erykah Davenport

^{* =} Conference game

^{% =} NCAA Tournament (Coral Gables, Fla.)

Attendance Summary	Games	Attend	Avg/Game
Home	16	22608	1413
Away	12	35715	2976
Neutral	5	12467	2493
Total	33	70790	2145

 ⁼ Conference game
 = Kentucky Classic (Lexington, Ky.)
 ^ = Miami Thanksgiving Tournament (Coral Gables, Fla.)
 ! = ACC/Big Ten Challenge (Columbus, Ohio)
 # = Miami Holiday Tournament (Coral Gables, Fla.)
 + = ACC Tournament (Coral Gables, Fla.)
 - NCAA Tournament (Coral Gables, Fla.)



Miami Team Game-by-Game (as of Mar 20, 2017) All games

TEAM STATISTICS

				Total	1	3-Point	ers	Free thr	ows		Rebou	ınds								
Opponent	Date	Score		fg-fga	pct	3fg-fga	pct	ft-fta	pct	off	def	tot	avg	pf	а	t/o	blk	stl	pts	avg
at #19/19 Kentucky	11/11/16	66-82	L	26-63	.413	10-30	.333	4-6	.667	10	23	33	33.0	19	16	18	1	6	66	66.0
vs Albany	11/13/16	77-53	W	29-64	.453	12-30	.400	7-12	.583	22	24	46	39.5	17	20	30	4	15	77	71.5
CHARLOTTE	11/16/16	80-46	W	31-63	.492	10-19	.526	8-11	.727	11	33	44	41.0	21	21	16	2	14	80	74.3
at St. John's	11/20/16	62-50	W	17-49	.347	2-8	.250	26-39	.667	14	34	48	42.8	20	9	22	7	8	62	71.2
GRAMBLING STATE	11/25/16	89-61	W	35-70	.500	9-25	.360	10-14	.714	14	29	43	42.8	16	18	11	4	10	89	74.8
TEXAS TECH	11/27/16	74-56	W	30-66	.455	8-25	.320	6-9	.667	15	24	39	42.2	12	12	9	6	6	74	74.7
at #9/10 Ohio State	12/01/16	94-89	Wot	31-67	.463	7-15	.467	25-32	.781	10	30	40	41.9	24	18	13	0	5	94	77.4
OLD DOMINION	12/04/16	66-56	W	22-58	.379	4-11	.364	18-25	.720	8	29	37	41.2	18	13	15	4	15	66	76.0
LOYOLA CHICAGO	12/06/16	81-43	W	33-71	.465	10-31	.323	5-10	.500	17	31	48	42.0	17	20	13	7	15	81	76.6
at FIU	12/16/16	69-49	W	23-57	.404	8-16	.500	15-22	.682	15	28	43	42.1	20	9	17	7	7	69	75.8
COPPIN STATE	12/19/16	75-35	W	30-61	.492	9-25	.360	6-12	.500	21	31	52	43.0	14	19	16	1	9	75	75.7
MAINE	12/20/16	76-51	W	31-60	.517	6-15	.400	8-9	.889	15	25	40	42.8	18	17	14	2	4	76	75.8
#7/7 FLORIDA STATE	12/29/16	66-81	L	23-49	.469	9-19	.474	11-19	.579	6	19	25	41.4	17	14	18	2	7	66	75.0
at Pittsburgh	01/02/17	82-50	W	31-59	.525	8-19	.421	12-19	.632	12	24	36	41.0	16	19	15	2	12	82	75.5
at RV/#23 NC State	01/05/17	67-64	W	27-60	.450	2-10	.200	11-19	.579	16	25	41	41.0	25	12	16	2	6	67	74.9
#7/6 NOTRE DAME	01/08/17	55-67	L	21-56	.375	5-18	.278	8-12	.667	12	16	28	40.2	16	13	18	1	12	55	73.7
#15/16 VIRGINIA TECH	01/11/17	82-75	W	31-65	.477	7-17	.412	13-22	.591	12	26	38	40.1	20	17	15	5	5	82	74.2
at #9/8 Louisville	01/15/17	59-63	L	24-58	.414	6-19	.316	5-6	.833	8	23	31	39.6	20	15	11	2	8	59	73.3
at RV/#24 Syracuse	01/22/17	48-81	L	18-59	.305	4-20	.200	8-16	.500	18	19	37	39.4	29	12	23	2	7	48	72.0
NORTH CAROLINA	01/26/17	100-88	W	38-72	.528	8-20	.400	16-17	.941	18	27	45	39.7	17	18	15	2	5	100	73.4
BOSTON COLLEGE	01/29/17	58-51	W	17-52	.327	6-13	.462	18-28	.643	14	20	34	39.4	17	7	27	7	19	58	72.7
at Wake Forest	02/02/17	79-56	W	32-73	.438	8-25	.320	7-14	.500	16	22	38	39.4	18	17	13	4	19	79	73.0
at #5/5 Florida State	02/06/17	71-80	L	26-61	.426	5-13	.385	14-20	.700	10	21	31	39.0	28	7	18	5	8	71	72.9
VIRGINIA	02/09/17	63-52	W	25-58	.431	3-15	.200	10-22	.455	13	28	41	39.1	13	9	21	4	16	63	72.5
CLEMSON	02/12/17	81-57	W	28-58	.483	6-16	.375	19-23	.826	13	17	30	38.7	16	14	10	1	12	81	72.8
at #13/14 Duke	02/19/17	70-83	L	23-67	.343	7-28	.250	17-22	.773	13	17	30	38.4	26	12	12	2	11	70	72.7
at Virginia Tech	02/23/17	79-69	W	27-68	.397	5-20	.250	20-35	.571	21	36	57	39.1	22	12	14	7	4	79	72.9
GEORGIA TECH	02/26/17	75-70	W	27-61	.443	4-12	.333	17-21	.810	11	21	32	38.8	21	16	11	6	9	75	73.0
vs Georgia Tech	03/02/17	87-71	W	37-58	.638	3-6	.500	10-13	.769	8	21	29	38.5	18	15	16	6	5	87	73.5
vs #8/12 Florida State	03/03/17	56-54	W	25-55	.455	1-11	.091	5-7	.714	9	21	30	38.2	14	12	14	2	6	56	72.9
vs #13/11 Duke	03/04/17	52-57	L	22-59	.373	2-17	.118	6-11	.545	12	19	31	38.0	16	9	12	3	8	52	72.2
FGCU	03/18/17	62-60	W	22-52	.423	1-14	.071	17-20	.850	11	30	41	38.1	16	8	20	3	6	62	71.9
vs Quinnipiac	03/20/17	78-85	L	27-64	.422	5-11	.455	19-27	.704	13	26	39	38.1	20	14	11	5	8	78	72.1
Miami		2379		889-2013	.442	200-593	.337	401-594	.675	438	819	1257	38.1	621	464	524	118	307	2379	72.1
Opponents		2085		760-1908	.398	178-599	.297	387-607	.638	414	745	1159	35.1	611	381	582	112	228	2085	63.2

Games played: 33 Points/game: 72.1 FG Pct: 44.2 3FG Pct: 33.7 FT Pct: 67.5 Rebounds/game: 38.1 Assists/game: 14.1 Turnovers/game: 15.9 Assist/turnover ratio: 0.9 Steals/game: 9.3 Blocks/game: 3.6



Miami Combined Team Statistics (as of Feb 26, 2017) Conference games

RECORD:	OVERALL	HOME	AWAY	NEUTRAL
ALL GAMES	10-6	6-2	4-4	0-0
CONFERENCE	10-6	6-2	4-4	0-0
NON-CONFERENCE	0-0	0-0	0-0	0-0

					Total		3-Poir	nt	F-Thro	W		Rebou	ınds									
##	Player	gp-gs	min	avg	fg-fga	fg%	3fg-fga	3fg%	ft-fta	ft%	off	def	tot	avg	pf	dq	а	to	blk	stl	pts	avg
23	Adrienne Motley	15-15	476	31.7	83-196	.423	29-74	.392	33-48	.688	13	30	43	2.9	35	1	36	26	4	22	228	15.2
03	Jessica Thomas	16-16	524	32.8	71-190	.374	23-82	.280	60-78	.769	1	38	39	2.4	26	0	58	49	2	28	225	14.1
20	Keyona Hayes	16-15	369	23.1	58-114	.509	2-7	.286	31-53	.585	34	49	83	5.2	35	0	17	26	11	18	149	9.3
01	Laura Cornelius	16-3	423	26.4	44-116	.379	25-64	.391	17-24	.708	11	44	55	3.4	31	1	49	39	0	18	130	8.1
21	Emese Hof	16-3	311	19.4	50-93	.538	0-1	.000	13-23	.565	22	50	72	4.5	53	4	17	23	18	12	113	7.1
30	Erykah Davenport	16-13	260	16.3	32-65	.492	0-0	.000	11-23	.478	23	36	59	3.7	40	2	6	27	9	22	75	4.7
00	Keyanna Harris	16-13	296	18.5	30-67	.448	2-13	.154	11-18	.611	20	26	46	2.9	27	0	15	23	4	22	73	4.6
04	Shaneese Bailey	16-2	149	9.3	19-44	.432	0-4	.000	20-23	.870	10	8	18	1.1	27	1	3	14	0	6	58	3.6
12	Sarah Mortensen	15-0	106	7.1	11-33	.333	8-21	.381	2-5	.400	5	18	23	1.5	13	0	5	3	2	2	32	2.1
51	Serena-Lynn Geldof	5-0	15	3.0	3-5	.600	0-0	.000	2-2	1.000	3	3	6	1.2	3	0	0	1	0	1	8	1.6
05	Nigia Greene	13-0	110	8.5	7-22	.318	4-18	.222	2-2	1.000	6	7	13	1.0	7	0	6	7	0	1	20	1.5
25	Khaila Prather	15-0	137	9.1	8-27	.296	0-0	.000	2-12	.167	25	16	41	2.7	23	1	1	9	3	7	18	1.2
22	Zada Williams	6-0	16	2.7	2-2	1.000	0-0	.000	0-0	.000	0	2	2	0.3	0	0	0	0	1	0	4	0.7
15	Neydja Petithomme	4-0	8	2.0	0-2	.000	0-0	.000	2-4	.500	0	2	2	0.5	1	0	1	0	0	1	2	0.5
	Team										40	32	72					10				
	Total	16	3200		418-976	.428	93-284	.327	206-315	.654	213	361	574	35.9	321	10	214	257	54	160	1135	70.9
	Opponents	16	3200		387-946	.409	84-290	.290	229-328	.698	231	377	608	38.0	326	-	197	294	59	117	1087	67.9

TEAM STATISTICS	UM	OPP
SCORING	1135	1087
Points per game	70.9	67.9
Scoring margin	+3.0	-
FIELD GOALS-ATT	418-976	387-946
Field goal pct	.428	.409
3 POINT FG-ATT	93-284	84-290
3-point FG pct	.327	.290
3-pt FG made per game	5.8	5.3
FREE THROWS-ATT	206-315	229-328
Free throw pct	.654	.698
F-Throws made per game	12.9	14.3
REBOUNDS	574	608
Rebounds per game	35.9	38.0
Rebounding margin	-2.1	-
ASSISTS	214	197
Assists per game	13.4	12.3
TURNOVERŠ	257	294
Turnovers per game	16.1	18.4
Turnover margin	+2.3	-
Assist/turnover ratio	8.0	0.7
STEALS	160	117
Steals per game	10.0	7.3
BLOCKS	54	59
Blocks per game	3.4	3.7
ATTENDANČE	11596	25914
Home games-Avg/Game	8-1450	8-3239
Neutral site-Avg/Game	-	0-0
-		

Score by Periods	1st	2nd	3rd	4th	Totals
Miami	267	287	275	306	1135
Opponents	271	233	275	308	1087

	Date	Opponent		Score	Att.
*	12/29/16	#7/7 FLORIDA STATE	L	66-81	1780
*	01/02/17	at Pittsburgh	W	82-50	904
*	01/05/17	at RV/#23 NC State	W	67-64	2574
*	01/08/17	#7/6 NOTRE DAME	L	55-67	1546
*	01/11/17	#15/16 VIRGINIA TECH	W	82-75	685
*	01/15/17	at #9/8 Louisville	L	59-63	10016
*	01/22/17	at RV/#24 Syracuse	L	48-81	1900
*	01/26/17	NORTH CAROLINA	W	100-88	1076
*	01/29/17	BOSTON COLLEGE	W	58-51	1868
*	02/02/17	at Wake Forest	W	79-56	419
*	02/06/17	at #5/5 Florida State	L	71-80	3571
*	02/09/17	VIRGINIA	W	63-52	1008
*	02/12/17	CLEMSON	W	81-57	2312
*	02/19/17	at #13/14 Duke	L	70-83	4153
*	02/23/17	at Virginia Tech	W	79-69	2377
*	02/26/17	GEORGIA TECH	W	75-70	1321

^{* =} Conference game



Miami Combined Team Statistics (as of Mar 20, 2017) All games

RECORD:	OVERALL	HOME	AWAY	NEUTRAL
ALL GAMES	24-9	14-2	7-5	3-2
CONFERENCE	10-6	6-2	4-4	0-0
NON-CONFERENCE	14-3	8-0	3-1	3-2

					Total		3-Poir	nt	F-Thro	īhrow		Rebounds											
##	Player	gp-gs	min	avg	fg-fga	fg%	3fg-fga	3fg%	ft-fta	ft%	off	def	tot	avg	pf	dq	а	to	blk	stl	pts	avg	
23	Adrienne Motley	32-32	963	30.1	156-374	.417	55-149	.369	58-79	.734	24	69	93	2.9	69	2	86	53	12	34	425	13.3	
03	Jessica Thomas	33-33	1063	32.2	138-374	.369	46-158	.291	107-137	.781	2	77	79	2.4	48	0	130	84	2	52	429	13.0	
20	Keyona Hayes	33-32	807	24.5	135-250	.540	6-18	.333	63-99	.636	67	135	202	6.1	75	0	40	60	22	28	339	10.3	
01	Laura Cornelius	31-6	799	25.8	87-215	.405	44-118	.373	31-41	.756	25	77	102	3.3	59	1	88	77	0	38	249	8.0	
30	Erykah Davenport	33-30	609	18.5	95-168	.565	0-0	.000	33-60	.550	65	97	162	4.9	86	3	13	50	23	45	223	6.8	
21	Emese Hof	31-3	510	16.5	87-169	.515	0-1	.000	27-45	.600	42	86	128	4.1	84	4	26	41	31	15	201	6.5	
00	Keyanna Harris	33-27	662	20.1	65-153	.425	10-37	.270	19-35	.543	48	69	117	3.5	56	1	34	49	11	48	159	4.8	
05	Nigia Greene	26-0		12.7	37-87	.425	23-62	.371	6-9	.667	12	17	29	1.1	14	0	16	17	2	12	103	4.0	
04	Shaneese Bailey	33-2		10.1	36-86	.419	0-10	.000	36-43	.837	21	36	57	1.7	50	1	14	36	1	15	108	3.3	
12	Sarah Mortensen	30-0	217	7.2		.377	16-40	.400	4-9	.444	18	32	50	1.7	28	0	13	13	2	4	72	2.4	
51	Serena-Lynn Geldof	12-0	52	4.3	7-13	.538	0-0	.000	3-3	1.000	7	9	16	1.3	11	0	0	4	4	3	17	1.4	
22	Zada Williams	14-0	47	3.4	8-10	.800	0-0	.000	3-4	.750	4	9	13	0.9	4	0	0	3	2	1	19	1.4	
25	Khaila Prather	27-0	220	8.1	12-43	.279	0-0	.000	9-26	.346	41	26	67	2.5	36	1	1	19	6	11	33	1.2	
15	Neydja Petithomme	7-0	13	1.9	0-2	.000	0-0	.000	2-4	.500	0	20	2	0.3	1	0	3	1	0	1	2	0.3	
15	• •	1-0	13	1.9	0-2	.000	0-0	.000	Z -4	.500	62	78	140	0.5		U	3	17	U	- 1	2	0.5	
	Team Total	33	6625		889-2013	442	200-593	227	401-594	.675	438			38.1	621	13	464	524	110	207 (270	72.1	
	_						178-599		387-607	.638			1159				-					63.2	
	Opponents	33	6625		760-1908	.390	170-599	.291	307-007	.030	414	745	1159	JJ. I	611	-	381	582	112	228 4	2005	03.2	
тг	ANACTATICTICS			1.15.4	0.5				Data										C			V ++	
	AM STATISTICS CORING			UM 379	OF 208			_	Date		ppone								Scor			<u>Att.</u>	
	oints per game			379 '2.1	63			_	11/11/16		#19/1		itucky				L		66-8 77-5			471 150	
_	coring margin			-8.9	00	-			11/13/16 11/16/16		s Albaı HARL						W		77-э 80-4			582	
	ELD GOALS-ATT		889-20		760-190	08			11/20/16		St. Jo						W		62-5			695	
	ield goal pct			442	.39			٨	11/25/16				STAT	F			W		89-6			725	
	POINT FG-ATT		200-	593	178-59	99			11/27/16		EXAS			_			W		74-5			722	
3-	-point FG pct			337	.29	97			12/01/16				State				Wo		94-8			165	
3-	-pt FG made per game			6.1		.4			12/04/16	0	LD DO	INIMC	ON				W		66-5	6		537	
FREE THROWS-ATT			401-		387-60				12/06/16	L	OYOL	A CHI	CAGC)			W		81-4	3	49	989	
	ree throw pct			675	.638			12/16/16	at FIU					W			69-4			470			
	-Throws made per game			2.2	11.7				12/19/16	COPPIN STATE						W			75-35			601	
	BOUNDS			257	115			#	12/20/16		AINE						W		76-5			624	
	ebounds per game			38.1 -3.0	35	. 1		*	12/29/16				A STA	ΙĿ			L		66-8			780	
	ebounding margin SISTS			464	38				01/02/17		Pittsb		. 04-4-				W		82-5			904 574	
	ssists per game			4.1	11				01/05/17 01/08/17				State DAME				W L		67-6 55-6			574 546	
	RNOVERS			524		32			01/00/17				NIA TI				W		33-0 82-7			685	
_	urnovers per game			5.9	17			*	01/15/17		#9/8			LOII			L		59-6			016	
	urnover margin		+	1.8		-		*	01/22/17				racuse)			L		48-8			900	
A	ssist/turnover ratio			0.9		.7			01/26/17				OLINA				W		100-8			076	
	EALS			307	22			*	01/29/17	В	OSTO	N CO	LLEGI	E			W		58-5	1	18	868	
	teals per game			9.3		.9		*	02/02/17	at	Wake	Fore	st				W		79-5			419	
	OCKS			118		12			02/06/17	at	#5/5	Florida	a State	9			L		71-8			571	
	locks per game			3.6		.4			02/09/17		VIRGINIA					W			800				
	TENDANCE	22608 48182				02/12/17		CLEMSON					W	81-57 231									
	lome games-Avg/Game 16-1413 12-2976 leutral site-Avg/Game - 5-2493				02/19/17	at #13/14 Duke							L	70-83			4153						
Neutral site-Avg/Game				-	5-248	3 3			02/23/17		at Virginia Tech GEORGIA TECH						W		79-69 75-70			2377 1321	
500	ore by Periods 1:	st 2nd	d 3rd	d 4t	h OT	Totals	3		02/26/17								W						
Mia						2379			03/02/17 03/03/17		Geor		ecn da Sta	ıto.			W		87-7 56-5			145 600	
	ponents 51					2085			03/03/17		5 #0/ 12 5 #13/			ii. C			VV L		50-5 52-5			600	
- [1	r	. •			-		-		03/18/17		GCU	1 1 Du	NG.				W		52-5 62-6			232	
								70	00/10/17		200						**		70.0			070	

% 03/20/17

vs Quinnipiac

78-85

1972

^{* =} Conference game
@ = Kentucky Classic (Lexington, Ky.)
^ = Miami Thanksgiving Tournament (Coral Gables, Fla.)
! = ACC/Big Ten Challenge (Columbus, Ohio)
= Miami Holiday Tournament (Coral Gables, Fla.)

^{+ =} ACC Tournament (Conway, S.C.)

^{% =} NCAA Tournament (Coral Gables, Fla.)