

2017-18 LA SALLE MEN'S BASKETBALL

Media Contact: Dan Lobacz • lobacz@lasalle.edu • Office: 915-251-1932 • Cell: 607-237-5849

2017-18 SCHEDULE/RESULTS

Overall: 3-2 • Home: 2-0 • Away: 1-0 • Neutral: 0-2

DATE		OPPONENT	TIME	/RESULT
Novemb	er			
Sat. 11		SAINT PETER'S		W, 61-40
Mon. 13	٨	at Penn (NBCS-P)	W. 75	-71 (2OT)
Thu. 16		SOUTH ALABAMA		W, 81-73
Sat. 18	@	vs. #20 Northwestern (ES	SPN3)	L, 74-82
Sun. 19	@	vs. B.C./Texas Tech (ESPI	N2)	L, 61-82
Wed. 22	%	vs. #12/11 Miami		6 pm
Sun. 26	^	TEMPLE (NBCSN)		5 pm

December

Fri. 1	#	vs. Towson (CBSSN)	2 pm
Sat. 2	#	vs. Manhattan/Holy Cross (CBSSN)	9:30am/12 pm
Thu. 7		DREXEL	7 pm
Sun. 10	٨	at #5 Villanova (FS1)	1 pm
Sun. 17		MERCER	4:30 pm
Fri. 22		at Bucknell	7 pm
Sat. 30	*	SAINT LOUIS	2 pm

lanuary

,			
Wed. 3	*	at Rhode Island	7 pm
Sat. 6	*	VCU (NBCSN)	2 pm
Wed. 10	*	at Massachusetts (NBCS-P)	7 pm
Sat. 13	*	at Duquesne (NBCSN)	12:30 pm
Wed. 17	*	FORDHAM	7 pm
Sat. 20	*	at Richmond (NBCSN)	2:30 pm
Wed. 24	*	MASSACHUSETTS	7 pm
Wed. 31	*	at Davidson (Stadium/Facebook)	7 pm

February

	_		
Sat. 3	*	SAINT JOSEPH'S (CBSSN)	4 pm
Wed. 7	*	at George Washington	7 pm
Sat. 10	*	at Saint Louis (FS-Midwest)	8 pm
Tue. 13	*	ST. BONAVENTURE	7 pm
Sat. 17	*	GEORGE MASON	2 pm
Sat. 20	*	RHODE ISLAND (CBSSN)	7 pm
Sat. 24	*	at Fordham	4 pm
Wed. 28	*	DAYTON	7 pm

March

Sat. 3	*^ at Saint Joseph's (Stadium/Facebook)	2 pm
Wed. 7-	** Atlantic 10 Tournament	
Sun 11		

Home games in CAPS.

^ Big 5 * Atlantic 10 Conference @ Basketball Hall of Fame Tournament, Mohegan Sun Arena, Uncasville, Conn. # Hoophall Belfast Classic, SSE Arena, Belfast, Northern Ireland **Atlantic 10 Championship, Capital One Arena, Washington, D.C. All Times EST and subject to change.

GAME 6 • NOVEMBER 22, 2017 • 6:00 PM

READING, PA. • SANTANDER ARENA



LA SALLE (3-2) vs. #11 MIAMI (3-0)

Video: None Audio: TuneIn Radio/Stretch Internet Kale Beers (PxP) • Kevin Casey (Analyst)



NEWS & NOTES

- •La Salle takes a short trip to Reading, Pa., for a pre-Thanksgiving matchup with No. 11 Miami at Santander Arena on Wednesday.
- •The game will be considered a neutral-site contest, with the game being played 60 miles from La Salle's campus.
- •The Explorers will face a Power 5 opponent for the third straight game, and will play a nationally-ranked team for the second time over that same span.
- •This past weekend, La Salle traveled to Uncasville, Conn., for the Basketball Hall of Fame Tip-Off Tournament at Mohegan Sun Arena.
- •Senior B.J. Johnson earned a spot on the All-Tournament Team by averaging 24.5 points and 6.0 rebounds over two games.
- •Johnson also recorded 2.5 steals per outing while shooting 17-for-31 from the field (54.8%) and an even 50.0% from three-point range.
- •On Saturday, the Explorers cut what was once a 26-point deficit to seven midway through the second half but could not muster enough energy to complete the comeback against No. 20 Northwestern
- •In addition to Johnson's 22 points, sophomore Isiah Deas added nine poitns and freshman Miles Brookins came off the bench to add eight on 3-of-3 shooting.
- •La Salle shot 67.9 percent during the entire second half against the Wildcats, outscoring them 50-36.
- •Despite not shooting the ball particularly well on Sunday against Boston College, the Explorers trailed by just 40-34 with 13:15 remaining before their offensive struggles caught up to them.
- •Johnson was once again the catalyst at the offensive end, going for 27 points in 36 minutes.
- Redshirt junior Pookie Powell added 16 points but struggled from the floor, going 6-for-18 overall and 2-for-11 from three-point range.

SCOUTING THE HURRICANES

- •No. 11 Miami is a perfect 3-0 to start the season, defeating its first three opponents by an average of 32.3 points per game.
- •Eight different players are averaging at least 18 minutes per game, with Bruce Brown leading the way at 31.3 minutes per contest.
- •Senior Ja'Quan Newton, a Philadelphia native who played his high school ball at Neumann-Goretti, paces a group of four players in double figures with 14.0 ppg.
- •Bowen is grabbing a team-high 8.3 rebounds per game and is also leading the squad in assists at 6.7 apg.
- •Miami freshman Lonnie Walker will be returning to his hometown for Wednesday's game. Walker, a 2017 McDonadl's All-American who is averaging 7.7 ppg through three contests for the Hurricanes, is a Reading native and led Reading High to its first Pennsylvania 6A State Championship.

	2017-18 LA SALLE MEN'S BASKETBALL ROSTER											
No.	Name	Pos.	Ht.	Wt.	Yr.	PPG	RPG	APG	Notes			
0	Pookie Powell	G	6-0	180	R-Jr.	13.8	4.6	3.2	Led team in scoring vs. Saint Peter's (18 pts., 6-9 FG, 4-7 3FG)			
1	Johnnie Shuler	G	5-11	175	Sr.	2.2	1.6	1.2	Connected on two 3's, scored 6 pts. vs. B.C.			
2	Amar Stukes	G	6-2	190	Gr.	7.2	2.4	3.8	Five assists, one turnover in win vs. USA			
3	Jamir Moultrie	G	6-1	170	Fr.	1.7	0.3	o.3 stl	Third Team All-Met choice at Bishop McNamara as HS jr.			
4	Miles Brookins	F	6-10	207	Fr.	5.0	1.6	0.8	Had seven points in collegiate debut vs. Saint Peter's			
5	Tony Washington	C	6-10	230	R-Sr.	5.0	4.8	o.6 blk	Grabbed 9 rebounds and had 3 blocks at Penn			
10	Isiah Deas	G	6-6	185	So.	6.4	2.0	o.6 stl	Career-high 15 pts. vs. South Alabama			
11	Kyle Cooney	G	5-10	160	Fr.	0.0	0.0	0.0	Walked on the team - Fall 2017			
13	Saul Phiri	G	6-4	210	So.	6.8	5.4	1.2	Dbl-dbls vs. Penn & S. Alabama; Career-high 14 pts. vs. USA			
14	Chris Kuhar	G	6-1	175	Fr.	0.0	1.0	0.0	Walked on the team - Fall 2017			
20	B.J. Johnson	G/F	6-7	200	R-Jr.	22.8	9.6	2.0 stl	BHOF Tip-Off All-Tournament Team; 4 straight 20+ pt. games			
23	Dajour Joseph	F/G	6-6	207	Fr.	0.0	0.0	0.0	Played prep year at Combine Academy in N.C.			
25	Traci Carter	G	6-1	175	Jr.				Sitting out 2017-18 season as transfer student (Marquette)			
31	Cian Sullivan	С	7-2	215	Fr.	0.3	0.3	o.3 blk	1 of only 8 Irish men's basketball players to sign NLI in USA			



DR. JOHN GIANNINI North Central '84 14th season at La Salle 29th season as Head Coach

Record breaking success and consistent winning. Those two phrases can sum up the career of La Salle head coach Dr. John Giannini, who enters his 14th season at the school in 2017-18. Giannini is La Salle's all-time winningest coach in Atlantic 10 play and has produced the program's only winning A-10 records since joining the league in 1995-96. He is also the winningest coach in the University of Maine's history. When he left Rowan University, Giannini was the winningest active NCAA Division III head coach.

In 2012-13, Giannini guided the Explorers to a NCAA Tournament Sweet 16 appearance with three wins in five days and a #24 national ranking in the final USA Today/Coaches Poll. La Salle's 24 wins were the seventh most in the program's rich 82-year history and the most since 1990. The Blue and Gold knocked off three nationally-ranked teams during the 2012-13 season, including #9/9 Butler, #19/16 VCU and #12/14 Kansas State. A program-record 11 Atlantic 10 wins tied for third in the nation's seventh-best conference. Giannini was named the Big 5 Coach of the Year in 2013 after leading the Explorers to a share of the Big 5 title. In 2011-12, Giannini led La Salle to its first postseason appearance in 20 years with an appearance in the NIT. The 21 wins were the most in 22 years.

The recent back-to-back 20-win seasons, however, have not been the only success for the Explorers during Giannini's tenure. After accepting what most observers believed would be a major rebuilding job, Giannini's Explorers have finished in the top half of the Atlantic 10 five of the past nine years. This established a new level of consistent success for a program that previously had experienced no winning A-10 records since joining the highly-regarded league.

Academic success is also a major emphasis of Giannini's coaching philosophy. La Salle's Yves Mekongo was a two-time Academic All-American and 2010 NACDA I-AAA Scholar Athlete of the Year. Steve Weingarten also earned Academic All-District recognition in 2009-10. Mekongo and Weingarten were also the A-10 Student-Athletes of the Year in 2010 and 2011, respectively, and this past year current redshirt junior Amar Stukes was named Big 5 Scholar-Athlete of the Year. The team's APR (Academic Progress Rate) has improved each season and is ranked in the top 10% nationally.

Giannini is involved in many leadership activities. He has served as a member of the board of trustees at his alma mater, North Central College, and served on the National Association of Basketball Coaches (NABC) Congress and on the NABC Committee for Recruiting Rules and Access. At Rowan University, he was a member of the faculty senate. He authored Court Sense: Winning Basketball's Mental Game, published by Human Kinetics in 2008 and published articles for academic research journals and practical coaching publications. He has also taught courses at the University of Maine and Rowan University.

Giannini was introduced as the 18th head coach in the history of Explorer men's basketball on August 23, 2004. "John Giannini has earned respect as a coach and as a person wherever he has been," said former La Salle President Brother Michael J. McGinniss, F.S.C, Ph.D. "He recognizes, and believes in, the prominent place that values and academics have at La Salle."

He came to Philadelphia after an impressive eight year run at the University of Maine where he built the Black Bears into a perennial force in the America East Conference. During his tenure, Giannini compiled the best record of any coach in UMaine history. His teams made five trips to the America East semifinals or better in his final six seasons and made appearances in the AEC's championship in game two of his last three seasons in Orono. Giannini's two 20-win campaigns are the only two on record in program history.

Giannini's knack for winning began much closer to the Philadelphia area, however, having spent seven seasons as head coach at Rowan University in nearby Glassboro, N.J. During his run as the Profs head coach, he amassed a 168-38 record and a Division III National Championship in 1996 with a team that went 28-4. He left Rowan with the best winning percentage in the nation (.814) among all active NCAA coaches. He was inducted into the Rowan Sports Hall of Fame in 2004.

Before becoming the head coach at Rowan, Giannini served on Lou Henson's staff at the University of Illinois from 1987-89. In his two seasons as a graduate assistant, the Illini made two trips to the NCAA Tournament including a Final Four appearance in 1989 with a team that went 31-5 in the regular season. He also assisted at Parkland Community College (Champaign, Ill.) and North Texas.

The Chicago, Ill. native (Fenwick High) earned his bachelor of arts degree in psychology from North Central College (Naperville, Ill.) in 1984 and his master of science degree in physical education with a specialization in sports psychology from North Texas in 1986. "Dr. John" also earned a Ph.D. in kinesiology with a specialization in sports psychology from Illinois in 1992. Giannini was a two-time all-conference player at North Central and remains sixth on the school's all-time rebounding list. He is the all-time leader in games played and his 21 rebounds in a game remain fifth in program history.

He resides in Mullica Hill, N.J. with his wife Donna and daughters Brianna and Jamie.

COACHING RECORD

Rowan University (168-38)

<u>Year</u>	Record	Postseason
1989-90	17-11	NJAC Tourn., ECAC Championships
1990-91	20-8	NJAC Tourn., NCAA Div. III - 2nd Rd.
1991-92	21-7	NJAC Tourn., ECAC Champions
1992-93	29-2	NJAC Tourn., NCAA Div. III Final Four
1993-94	26-2	NJAC Tourn., NCAA Div. III Sweet 16
1994-95	27-4	NJAC Tourn., NCAA Div. III Final Four
1995-96	28-4	NJAC Tourn., NCAA Div. III Champs

Maine (125-111)

<u>Year</u>	Record	Postseason
1996-97	11-20	America East Tournament
1997-98	7-20	America East Tournament
1998-99	19-9	America East Semifinals
1999-00	24-7	America East Semifinals
2000-01	18-11	America East Semifinals
2001-02	12-18	America East Final
2002-03	14-16	America East Quarterfinals
2003-04	20-10	America East Final

La Salle (202-209)

24 Julie (202 209)								
	<u>Year</u>	Record	Postseason					
	2004-05	10-19	Atlantic 10 Quarterfinals					
	2005-06	18-10	Atlantic 10 Quarterfinals					
	2006-07	10-20	Atlantic 10 Quarterfinals					
	2007-08	15-17	Atlantic 10 Quarterfinals					
	2008-09	18-13	Atlantic 10 Tournament					
	2009-10	12-18						
	2010-11	15-18	Atlantic 10 Quarterfinals					
	2011-12	21-13	NIT First Round, A-10 Quarterfinals					
	2012-13	24-10	NCAA Sweet 16, A-10 Quarterfinals					
			Big Co-Champs					
	2013-14	15-16	Atlantic 10 Tournament					
	2014-15	17-16	Atlantic 10 Quarterfinals					
	2015-16	9-22	Atlantic 10 Tournament					
	2016-17	15-15	Atlantic 10 Tournament					
	2017-18	3-2						

TOTAL 495-358 (.580)

2017-18 LA SALLE MEN'S BASKETBALL ROSTER

No.	Name	Cl.	Pos.	Ht.	Wt.	Hometown/High School (Previous School)
0	Pookie Powell	R-Jr.	G	6-0	180	Orlando, Fla. / Dr. Phillips (Memphis)
1	Johnnie Shuler	Sr.	G	5-11	175	Washington, D.C. / Theodore Roosevelt
2	Amar Stukes	R-Sr.	G	6-2	190	Philadelphia, Pa. / La Salle College HS
3	Jamir Moultrie	Fr.	G	6-1	170	Bowie, Md. / Bishop McNamara
4	Miles Brookins	Fr.	F/C	6-10	207	Santa Ana, Calif. / Mater Dei
5	Tony Washington	R-Sr.	C	6-10	230	Detroit, Mich. / The Miller School (Va.)
10	Isiah Deas	So.	G	6-6	185	Brooklyn, N.Y. / Coastal Academy (N.J.)
11	Kyle Cooney	Fr.	G	5-10	160	Sewell, N.J. / Camden Catholic
13	Saul Phiri	So.	G	6-4	210	Haverhill, Mass. / Putnam Science Academy (Conn.)
14	Chris Kuhar	Fr.	G	6-1	175	Philadelphia, Pa. / Roman Catholic
20	B.J. Johnson	R-Sr.	F	6-7	200	Philadelphia, Pa. / Lower Merion (Syracuse)
23	Dajour Joseph	Fr.	F/G	6-6	207	Fort Lauderdale, Fla. / Combine Academy (N.C.)
25	Traci Carter	Jr.	G	6-1	175	Philadelphia, Pa. / Life Center Academy (Marquette)
31	Cian Sullivan	R-Fr.	C	7-2	215	Tralee, Ireland / St. Andrew's Prep (R.I.)
						Pronunciation Guide

Head Coach: Dr. John Giannini (North Central '84) - 14th season Assistant Coach: Horace Owens (Rhode Island '83) - 14th season Assistant Coach: Sean Neal (La Salle '07) - 10th season

Assistant Coach: Donnie Carr (La Salle '00) - 1st season

Director of Basketball Operations: Andrew McGlynn (Towson '12) - 1st season

Video Coordinator: D.J. Peterson (La Salle '15) - 1st season

OFFENSE STRUGGLES AT MOHEGAN SUN

- Tournament on Nov. 18-19.
- •Against then-No. 20 Northwestern, the Salle for his senior campaign. through the first 20 minutes of play.
- half before falling, 82-74.
- •In the second game of the event against (33) and three-point percentage (36.2%). Boston College, the offensive woes continued •The 6-7 lefty was rated preseason as the No. La Salle held the Peacocks to 40 points -- the to plague the Explorers.
- •The team connected on 34.4% of its shots in a Illustrated. 82-61 loss to the Eagles.

DOUBLE TROUBLE

- •Senior B.I. Johnson and sophomore Saul Phiri were key players in La Salle's 3-o start.
- •The duo combined for five double-doubles through the first three games, with both two games. accomplishing the feat against Penn and South • Against South Alabama, he became the first Alabama.
- •Johnson has three double-doubles on the record 10 or more rebounds (11) and pilfer three •Redshirt senior Tony Washington is expected year, which matches his total over the first steals. three years of his collegiate career.

BIG 5 THRILLER

- •In a game that did not lack on drama, La Salle and Penn slugged it out for 50 minutes on BETTER CALL SAUL Monday at the famed Palestra.
- •The Explorers used a strong defensive 33.8 percent shooting, to take home a 75-71, double-overtime win.
- •La Salle also outrebounded its opponent by an impressive 53-40 margin.
- •The double-overtime game was the first for •Against the Quakers, the 6-4 guard was the Explorers at the Palestra since Dec. 4, 2011, when Oklahoma State earned a 92-87 win.
- •It was the first Big 5 game for La Salle that

JOHNSON SET FOR STRONG SENIOR YEAR

- •La Salle squared off against two Power •One of the most versatile players in the •Last season, La Salle ranked at the bottom of 5 opponents at the Basketball Tip-Off Atlantic 10, B.J. Johnson briefly tested the NBA the Atlantic 10 in scoring defense (76.6), field Draft waters before deciding to return to La goal defense (46.7%) and three-point field goal
- Explorers shot 31.3 percent from the floor •The leading scorer on the team last season •After an offseason of stressing defensive at 17.6 points per game, Johnson also led the principles, the Explorers showed the capability •La Salle did fight back and had a hot second Explorers in rebounding (6.3 rpg) and was to defend at a high level over their first two second in blocked shots (14), third in steals games.
 - 7 projected scorer in the country by Sports lowest point total for an opponent since the
 - Johnson has recorded double-doubles in Two nights later, Penn shot just 33.8 percent more points in each of his last four outings.
 - •The Philadelphia native was named to the All-Tournament Team at Mohegan Sun Arena after opponents to under 35 percent shooting was averaging 24.5 points and 6.0 rebounds over in January of 2016, which included a win over
 - collegiate player since 2010 to score 30 points, WASHINGTON MANS THE MIDDLE
 - •Johnson leads La Salle in scoring, rebounding, steals, field goal percentage and three-point offensively, Washington connected on 58.5 percentage in 2016-17.

- •Sophomore Saul Phiri has stepped up to the •Against Penn on Nov. 13, Washington grabbed challenge of a starting role thus far in 2017-18.
- performance that limited the Quakers to just •The sophomore swingman set new career marks for points two straight games, including 14 against South Alabama on Nov. 16.
 - Penn, scoring 12 points and grabbing 11 boards. weekend.
 - matched up for a large portion of the game against Penn's 6-8 forward AJ Brodeur.
- •Brodeur, who scored 35 points in Penn's 77has gone two extra periods since a 98-95 win 74 win over the Explorers last season, was held over Saint Joseph's at the Spectrum on Jan. 23, to 12 points and just seven field goal attempts this year.

Amar **Stukes** – STOOKS "D" IS THE KEY

Saul **Phiri** – PEER-ee

Cian Sullivan – KEY-in

Dajour Joseph - day-JOOR

Isiah **Deas** – DEES

Dr. John Giannini – juh-NEE-nee

Jamir Moultrie - juh-MEER MULL-tree

- defense (39.4%).
- •In the season opener against Saint Peter's, 1973-74 season (Lehigh, 37 pts.)
- three contests this year and has scored 20 or from the field and 25.0 percent from threepoint range.
 - •The last time La Salle held consecutive nationally-ranked Dayton.

- to start at center for the Explorers in 2017-18.
- •One of the most efficient players in the league percent of his field-goal attempts last season and has shot nearly 60 percent (59.7) from the floor for his career.
- nine rebounds and swatted three Penn shots in 36 minutes before fouling out in overtime.
- •The 6-10 center tallied eight points on 4-of-6 shooting against Northwestern and shot •Phiri tallied his first career double-double at 60.0 percent at Mohegan Sun Arena over the

BROOKINS IMPRESSES EARLY

- •Freshman Miles Brookins has come off the bench to provide La Salle a reliable player in the paint.
- •Brookins is averaging 12.0 minutes per outing through five games and is an efficient 10-for-14 (71.4%) from the floor.
- •The 6-10 player from California, who played his high school basketball at powerhouse Mater Dei, scored a career-high eight points in the game against No. 20 Northwestern on Nov.

DEAS PROVIDES "O" vs. USA

- Sophomore Isiah Deas showed off his scoring prowess in La Salle's 81-73 win over South Alabama on Nov. 16.
- •The 6-6 guard totaled a career-high 15 points off the bench, including a big three-pointer in the second half that helped seal the win.
- •Deas' previous career high came in the first game he ever played for La Salle, the season opener last season against Temple in which he GIANNINI HITS WIN MILESTONE had 12 points.

CANNON GIVES BLESSING TO B.J.

- •La Salle great Larry Cannon had his No. 20 jersey retired in a ceremony at the Palestra last December.
- •The number, however, is still in circulation for one final season as Cannon has given senior B.J. Johnson his blessing to wear the number.
- •A three-time First Team All-Big 5 selection, Cannon was drafted fifth overall by the Chicago Bulls in the 1969 National Basketball Association (NBA) Draft and was also a firstround selection of the Miami Floridians of the American Basketball Association.
- •He would go on to play professionally for eight seasons before injuries forced him to retire from the sport.

TOUGH NON-LEAGLE SLATE TO NAVIGATE

- •As is the case every year, the La Salle men's basketball team will test itself against a number of top teams during its non-league
- •Over the last five years, the Explorers have averaged the second-toughest non-league schedule in the A-10, with opponents averaging a 73.0 RPI (NCAA). Only VCU has faced a tougher schedule (53.6).
- •The Explorers face five teams that advanced to postseason play last year, including Northwestern, Miami (Fla.) and Villanova.
- •Bucknell also made the Big Dance last year after winning the Patriot League Tournament, while Saint Peter's -- who La Salle defeated 61-40 in the season opener -- earned the CollegeInsiders.com Tournament title and won 23 games.

LA SALLE ANNOUNCES FOUR SIGNEES

- •On Tuesday, Dr. John Giannini announced the •Five freshmen and a transfer have been added signing of four student-athletes to National to the roster for 2017-18. Letters of Intent.
- •Jack Clark is a 6-7 guard from Cheltenham, Pa., who averaged over 18 points per game as a junior at Cheltenham High School.
- •Ed Croswell is a 6-8 power forward from St. Joseph's Prep in Philadelphia.
- •Croswell plays for former Explorer head coach Speedy Morris and was a Second Team All-Catholic League pick last year.
- •Jared Kimbrough is a versatile 6-7 forward that was an All-Shore League Second Team selection last year.
- •Osun Osunniyi is a 6-10 center known for his shot blocking ability.
- •Osunnivi averaged nearly six blocks per game at Mainland Regional last year, and is currently attending prep school at Putnam Science Academy in Connecticut.

- •La Salle University head men's basketball coach Dr. John Giannini is approaching a pair of milestone wins in 2017-18.
- •In his 14th season at the helm of the Explorers, Giannini won the 200th game of his La Salle career on Saturday.
- •Including his prior stops at Rowan and Maine, Giannini has amassed 494 victories over 28 seasons - just six shy of 500.

TRUMARK DEDICATION

- •The home of the La Salle men's basketball team was officially re-named "Tom Gola Arena at TruMark Financial Center" during a halftime ceremony against Saint Peter's on Nov. 11.
- •TruMark Financial Credit Union partnered with La Salle University for naming rights of the arena, installed a new open a branch on campus and will offer financial literacy education programs to the university's students.

MOMENT OF SILENCE

- •La Salle University and the men's basketball program continues to mourn the loss of a pair of students who passed away last week.
- •Emily Hanycz, the daughter of University President Colleen Hanycz, Bienkowski, a senior nursing major were honored prior to the game against Saint Peter's.
- •Senior B.J. Johnson wore special sneakers with "Family is Forever" written on the sole, and dedicated the game to the Hanycz family following the win.

SIX NEWCOMERS ADDED TO ROSTER

- •Miles Brookins, Dajour Joseph and Jamir Moultrie enter their first season of collegiate basketball, while Traci Carter comes to the Explorers after spending two years at Marguette.
- •Brookins is a 6-10 frontcourt player from California who could see immediate action.
- •Joseph is an athletic 6-6 wing from Florida, while Moultrie was a top performer at Bishop McNamara in the Washington, D.C. area during high school.
- •Carter, who started 19 games as a freshman for the Golden Eagles, must sit out the 2017-18 season due to NCAA transfer requirements.
- •A pair of walk-ons -- Kyle Cooney and Chris Kuhar -- were also added prior to the year.

FAMILY TIES FOR JOHNSON

- •After spending two seasons in upstate N.Y. at Syracuse University, senior B.J. Johnson preps for his final season at La Salle.
- •Johnson joined a program that his father, Bobby, was a part of from 1986-90.
- •The elder Johnson scored 878 career points and helped the Explorers to three NCAA Tournament appearances.
- •B.J. Johnson played at Lower Merion School and helped the Aces to a Class AAAA state championship as a senior.
- •In his final high school game, he had 22 points and 11 rebounds to snap Chester's string of 78 consecutive wins over in-state opponents.

THERE'S A DOCTOR IN THE HOUSE

- •La Salle head men's basketball coach Dr. John Giannini is one of just two active Division I coaches who have earned a Ph.D.
- •Lehigh's Brett Reed is the other and, interestingly enough, the two teams played each other earlier this season with the Explorers coming out on top, 89-81.
- •Giannini, who is one win away from 200 for his La Salle career, earned his bachelor's from North Central in 1984, his master's from North Texas in 1986 & a Ph.D. in kinesiology with a specialization in sports psych from Illinois in '92.

WHY ARE WE THE EXPLORERS?

- •La Salle University's nickname the Explorers - was announced by the Collegian in March 1932 as the winning entry to a student contest.
- •However, in the fall of 1931, a Baltimore sportswriter covering the La Salle/St. John's (Md.) football game erroneously alluded to La Salle as being named for French explorer La Salle, not St. John Baptist de La Salle.
- •Were the two events related? We'll never know for sure.

Game 6 • Wednesday, Nov. 22, 2017 • #11 Miami (Fla.) • Reading, Pa. • Santander Arena

LAST TIME WE MET

- •La Salle and Miami squared off at the famed Palestra right before Christmas in 2015.
- •The Explorers suffered a 95-49 defeat at the hands of No. 13 Miami, with now-senior Tony Washington totaling eight points and 10 rebounds in the game.
- •Two other players that are currently on La Salle's roster started in that game senior Johnnie Shuler (9 pts., 5 asts.) and grad student Amar Stukes (4 pts., 2 asts.).
- For Miami, Ja'Quan Newton had 10 points and three assists off the bench.
- •Newton is joined by five other players that remain on the roster from that game, including Ebuka Izundu (6 pts., 4 rebs.) and Anthony Lawrence (2 pts., 3 asts.).

SERIES HISTORY (LA SALLE LEADS 9-7)

2/5/51	A	95-84
		75-77 (OT)
		88-74
		73-61
1/4/63	P	78-76
		99-121
		90-86
		102-108
		99-82
		92-84
12/11/68	P	
		96-103
		97-77
		59-76
12/22/14	A	58-71
		49-95



Official Basketball Box Score -- Game Totals -- Final Statistics #13/16 Miami vs La Salle 12/22/15 5:06 pm at Philadelphia, Pa. (The Palestra)



#13/16 Miami 95 • 10-1

			Total	3-Ptr		Rel	bour	ıds							
##	Player		FG-FGA	FG-FGA	FT-FTA	Off	Def	Tot	PF	TP	Α	TO	Blk	StI	Min
21	Kamari Murphy	f	3-6	0-0	0-0	2	8	10	2	6	1	0	1	0	25
23	Tonye Jekiri	c	4-4	0-0	2-3	3	11	14	3	10	0	2	1	0	21
05	Davon Reed	g	2-5	0-2	3-4	0	6	6	2	7	2	0	1	0	21
10	Sheldon McClellan	g	5-8	2-3	2-2	1	1	2	1	14	6	0	0	1	26
13	Angel Rodriguez	g	2-8	0-3	7-8	1	0	1	2	11	1	1	0	0	19
00	Ja'Quan Newton		5-10	0-0	0-1	0	2	2	0	10	3	1	0	1	21
03	Anthony Lawrence		1-4	0-2	0-0	1	1	2	1	2	3	0	0	0	14
12	James Palmer		1-6	1-3	3-4	1	1	2	3	6	1	2	0	1	22
15	Ebuka Izundu		3-3	0-0	0-0	2	2	4	1	6	0	1	0	0	9
20	Mike Robinson		1-2	1-2	0-0	0	0	0	0	3	0	0	0	0	2
33	Ivan CruzUceda		7-8	4-5	2-2	1	5	6	3	20	0	1	0	0	18
35	Chris Stowell		0-0	0-0	0-0	0	1	1	0	0	0	0	0	0	2
	Team					0	1	1							
	Totals		34-64	8-20	19-24	12	39	51	18	95	17	8	3	3	200

FG % 1st Half: 15-30 50.0% 2nd half: 19-34 55.9% Game: 34-64 53.1% Game: 34-64 53.1%

Deadbal Rebound

La Salle 49 • 4-5

			· IOCai	J-F U		IVEL	Journ	ius .							
##	Player		FG-FGA	FG-FGA	FT-FTA	Off	Def	Tot	PF	TP	Α	TO	Blk	Stl	Min
05	WASHINGTON, Tony	f	4-6	0-0	0-0	1	9	10	4	8	0	0	1	0	37
01	SHULER, Johnnie	g	2-15	1-8	4-5	0	5	5	3	9	5	1	0	1	40
02	STUKES, Amar	g	2-5	0-0	0-2	0	0	0	4	4	2	1	0	0	18
03	ROBERTS, Cleon	g	1-7	1-4	3-5	1	0	1	4	6	1	2	0	1	36
21	PRICE, Jordan	g	2-11	1-4	1-4	0	4	4	1	6	2	2	0	0	30
12	SAKHNIUK, Yevgen		3-5	1-2	1-3	0	0	0	1	8	1	1	0	0	15
14	HARRIS, Karl		0-1	0-1	0-0	0	0	0	0	0	0	0	0	0	4
23	MAJSTOROVIC, Dusan		0-1	0-1	0-0	0	1	1	0	0	0	0	0	0	4
35	BROWN, Rohan		3-6	2-4	0-0	0	0	0	3	8	0	0	1	0	16
	Team					2	1	3				1			
	Totals		17-57	6-24	9-19	4	20	24	20	49	11	8	2	2	200

FG % 1st Half: 7-23 30.4% 2nd half: 10-34 29.4% Game: 17-57 29.8% 3FG % 1st Half: 2-10 20.0% 2nd half: 4-14 28.6% Game: 6-24 25.0% FT% 1st Half: 6-11 54.5% 2nd half: 3-8 37.5% Game: 9-19 47.4%

Deadball Rebounds

Officials: Tim Kelly, Ray Perone, Ron Tyburski Technical fouls: #13/16 Miami-None. La Salle-None. Attendance: 3582

Score by periods	1:	st	2nd	Total
#13/16 Miami	4	0	55	95
La Callo	2	2	27	40

Last FG - UM 2nd-01:05, LAS 2nd-01:27. Largest lead - UM by 46 2nd-01:05, LAS None. UM led for 38:27. LAS led for 00:00. Game was tied for 01:33. Score tied - 0 times.

THE LAST TIME LA SALLE...

Team Scoring	
Scored 100+ points	vs. Sacred Heart, 12/22/13 (W, 100-71)
Opponent scored 100+ points	at Xavier, 2/22/11 (L, 100-62)
Scored fewer than 50 points	at Dayton, 1/30/16 (L, 59-44)
Opponent scored fewer than 50 points	vs. Saint Peter's, 11/11/17 (W, 61-40)
Won by 20+ points	21, vs. Saint Louis, 11/11/17 (W, 61-40)
Won by 30+ points	30, at Rowan, 11/28/15 (W, 81-51)

Field Goals Made

Made fewer than 20 FGs	at Saint Louis, 3/1/17 (16-56)
Opponent made fewer than 20 FGs	vs. Saint Peter's, 11/11/17 (15-49)
Shot 50% or better	
Shot 60% or better	vs. George Washington, 1/15/13 (.614)
Shot below 30%	at Saint Louis, 3/1/17 (.286)

Three-Point Field Goals

Failed to make a three-pointer	843 games (vs. Saint Peter's, 3/6/89)
Made fewer than five three-pointers	at Penn, 11/13/17 (2)
Made more than 10 three-pointers	at Massachusetts, 2/26/17 (12)
Made more than 20 three-pointers N	I/A (Closest 18, 3x, last vs. Fordham, 2/9/13)
Attempted at least 30 three-pointers.	at Massachusetts, 2/26/17 (35)
Attempted fewer than 10 three-pointe	rsvs. Richmond, 2/5/15 (7)
Shot 50% or bettervs.	George Washington, 1/15/17 (11-17, .647)

Free Throws

Attempted fewer than 10 free throws	vs. Richmond, 2/11/17 (9)
Attempted more than 40 free throws	at Rhode Island, 1/12/17 (41)
Made fewer than 5 free throws	at Dayton, 1/30/16 (4)
Shot 90% or better from free-throw line	vs. S. Alabama, 11/16/17 (17-18, 94.4%)
Shot below 50% from free-throw line	at UMass, 3/5/16 (10-24, 41.7%)

Individual Scoring

Scored more than 50 points Kareem Townes (52), vs. Loyola-Chicago, 2/4/95
Scored more than 40 points. Steve Smith (41), at Central Connecticut, 12/18/05
Scored more than 30 points B.J. Johnson (30) vs. South Alabama, 11/16/17
Scored more than 20 pointsB.J. Johnson (27) vs. Boston College, 11/19/17
Opponent scored 30+ points
Opponent scored 20+ points Jerome Robinson (25), Boston College, 11/19/17

QUICK FACTS

School: La Salle University Location: Philadelphia, Pa. Total Enrollment: 5,210 Founded: 1863

President: Colleen Hanycz, Ph.D. **Web Site:** www.lasalle.edu

Athletic Web Site: www.goexplorers.com

Athletic Phone: 215-951-1425 Nickname: Explorers Colors: Blue (540) and Gold (7406)

Home Court/Capacity:

Tom Gola Arena at TruMark Financial Center (3,400)

Athletic Director: Bill Bradshaw

Senior Associate Athletic Director: John Lyons Associate Athletic Director: Mary Ellen Wydan Assistant Athletic Director: Phil Snead

BASKETBALL INFORMATION

Head Coach (alma mater/year):Dr. John Giannini (North Central College '84)

Assistants (alma mater/years at La Salle): Horace Owens (Rhode Island '83/13th)

Sean Neal (La Salle '07/9th)
Donnie Carr (La Salle '00/1st)
Director of Operations:

Andrew McGlynn (Towson '12/1st)

Basketball Office Phone: 215-951-1518

Best Time to Reach Coach: Contact SID

2016-17 Record (Conference Record/Finish): 15-15 (9-9/T-7th)

All-Time NCAA Tournament Record:

14-11 (12 appearances)

All-Time NIT Record: 9-11 (12 appearances) Letterwinners Returning/Lost: 8/5 Starters Returning/Lost: 3/2

MEDIA INFORMATION

Assistant Athletic Director: Dan Lobacz

Office Phone: 215-951-1932 Cell Phone: 607-237-5849 E-Mail: lobacz@lasalle.edu Press Row Phone: 215-438-5858 Ticket Office: 215-951-1999

PRESS ROW

The La Salle University men's basketball press row at Tom Gola Arena is opposite the team benches. Credentialed media should enter the building through the media entrance on the east or right side (nearest to Connelly Library) entrance of the Hayman Center when facing the building.

CREDENTIALS

Requests for credentials should be made to Dan Lobacz (215-951-1932/lobacz@lasalle.edu) at least one week prior to the game. All season passes should be picked up at the Press Gate.

PHOTOGRAPHERS

Photographers must have their photo passes visible at all times on the sidelines. All photographers must shoot from the baseline behind the gold line.

PARKING

Parking is very limited. Advance notice to the Athletic Communications Office is required. Additional parking is available on the West Campus located across Wister Street on the property of the Germantown Hospital facility. To enter from Hayman Center, proceed west on Olney Avenue for 1/5 mile and turn left on Wister Street. Entrance to lot is one quarter of the way down hill on your right.

Five or more double-figure scorers	at Rhode Island, 1/12/17
Stukes (22), Johnson	(16), Powell (16), Price (10), Henry (10)
Three or more scoring 20+ points	at Mercer, 12/22/16
Jordan Price (26), B.J. Johnson (23), Pookie Powell (20)
Two or more scoring 30+ points	vs. UMass, 2/1/09
	Rodney Green (30), Darryl Partin (30)
Did not have a double-digit scorer	vs. Miami, 12/22/15

Assists

Had fewer than 10 assists	vs. Boston College, 11/19/17 (9)
Had more than 25 assists	vs. Sacred Heart, 12/22/12 (26)
Player had 10+ assists	Amar Stukes vs. Fordham, 3/4/17 (10)

Rebounding

Fewer than 20 rebounds	vs. George Washington, 1/15/17 (18)
Player had 15+ rebounds	Steve Zach vs. Davidson, 3/13/15 (15)
Had two players with 10+ rebounds	vs. South Alabama, 11/16/17

Double-Doubles

Player had double-double (ptsrebs.)	vs. South Alabama, 11/16/17
B.J. Johnson (30 pts., 11 re	bs.) & Saul Phiri (14 pts., 10 rebs.)
Player had double-double (ptsasts.)	vs. Saint Joseph's, 2/16/13
F	Ramon Galloway (16 pts., 12 asts.)

Blocks

Had 10+ blocks in a game	vs. Xavier, 1/7/10 (12)
Did not block a shot	vs. Saint Peter's, 11/11/17
Player had 5+ blocks	Aaric Murray vs. Morgan State, 11/20/10 (9)

Steals

Player had 5+ steals	. Amar Stukes at Rhode Island,	1/22/	15 (7
Team had 10+ steals	vs. Richmond,	2/11/2	17 (11

Turnovers

Fewer than 10 turnovers	at George Mason, 2/4/17 (9)
Had 25+ turnovers	at Duquesne, 2/14/10 (28)
Opponent had 25+ turnovers	vs. Delaware, 11/22/02 (26)

POST-GAME INTERVIEWS

La Salle head coach Dr. John Giannini and selected players will be available in the Media Room after a 10-minute cooling off period. Visiting coaches and players will be available in the Media Room on a game-by-game basis. Order of coaches appearance in post-game interview to be determined on a pergame basis. La Salle's locker room is closed to the media.

MEDIA ROOM

The Media Suite at Hayman Center was dedicated in honor of John Glaser '62 in 2002 and is located on the Mezzanine Level. Theater-style seating with Internet and phone line access is available for 29 people. Food and beverages will be made available to working media only approximately 90 minutes prior to tip-off. The Media Room will be locked during the first half, open at halftime and re-locked for the second half. Personal items left in the room will be done so at the owner's risk.

FOLLOW THE EXPLORERS ON SOCIAL MEDIA!

Get in-depth coverage and a behind-the-scenes look at the La Salle men's basketball program by following our social media accounts!





@LASALLEMBB

@GOEXPLORERS

70.4 69.6 +0.8 .787 .430 .430 .278 .396

36.4 35.6 +0.8 2.8 10.2 6.0 +2.2 0.9 9.6 26.8 .736

THE EXPLORERS WHEN
Scoring less than 60 points 0-0 Scoring 60-69 points 1-1 Scoring 70-79 points 1-1 Scoring 80-89 points 1-0 Scoring 90 or more points 0-0 Scoring 100 or more points 0-0
Allowing less than 50 points 1-0 Allowing 50-59 points 0-0 Allowing 60-69 points 0-0 Allowing 70-79 points 2-0 Allowing 80-89 points 0-2 Allowing 90 points or more 0-0
Field goal percentage 50% or better
Allowing field goal percentage 50% or better0-1 Allowing field goal percentage in 405%1-1 Allowing field goal percentage in 30s or lower2-0
Shooting more free throws than opponent
Leading at halftime 3-2 Trailing at halftime 0-0 Tied at halftime 0-0
Leading with 5:00 remaining
Playing single overtime 0-0 Playing double-overtime 1-0 Playing triple overtime 0-0
Outrebounding opponent
Committing fewer turnovers than opponent
Playing the Atlantic 100-0 Playing the Big 51-0
In non-conference play. 3-2
Gold uniforms 0-0 Navy uniforms 1-1 White uniforms 2-1 Monday games 1-0 Tuesday games 0-0 Wednesday games 0-0 Thursday games 1-0 Friday games 0-0 Saturday games 1-1 Sunday games 0-1
Day games 1-2 Night games 2-0
November games 3-2 December games 0-0 January games 0-0 February games 0-0 March games 0-0
Gola Arena 2-0 Palestra 1-0 Away 1-0

LEADERBOARD

Atlantic 10 Team Rankings (As of Nov. 20)				
Scoring Offense	10th			
Scoring Defense	6th			
Scoring Margin`	11th			
Free Throw %	2nd			
Field Goal %	10th			
Field Goal % Defense	7th			
3-Pt. FG %	10th			
3-Pt. FG % Defense	13th			
Rebounding Offense	7th			
Rebounding Defense	8th			
Rebounding Margin	8th			
Blocked Shots Per Game	12th			
Assists Per Game	11th			
Steals Per Game	T-9th			
Turnover Margin	6th			
Assist/Turnover Ratio	11th			
Offensive Rebounds	10th			
Defensive Rebounds	6th			
Defensive Rebound %	6th			
Offensive Rebound %	10th			
Individual Rankings				
B.J. Johnson				
Scoring	4th			
Rebounding	2nd			
Stoals	T-10th			

Scoring	4th	23.5
Rebounding	2nd	9.6
Steals	T-10th	2.0
3-Pt. FG Made/Game	T-15th	1.8
Offensive Rebounds/Game	2nd	4.0
Defensive Rebounds/Game	9th	5.6
Minutes Played/Game	5th	37.6
Pookie Powell		
Scoring	25th	13.8
3-Pt. FG Made/Game	T-15th	1.8
Minutes Played/Game	T-7th	37.4
Amar Stukes		
Free Throw %	4th	.923
Minutes Played/Game	T-7th	

CRUNCH TIME

La Salle free-throw shooting in last 5 minutes or overtime of

Amar Stukes	6-6 (100.0%)
B.I. Johnson	
l Isiah Deas	4-5 (80.0%)
Johnnie Shuler	
Saul Phiri	2-2 (100.0%)
Miles Brookins	2-2 (100.0%)
Tony Washington	1-2 (50.0%)
Tony Washington Pookie Powell Cian Sullivan	1-2 (50.0%)
Cian Sullivan	1-2 (50.0%)
Overall	23-30 (76.7%)
Opponents	18-24 (75.0%)

DUNK TRACKER

B.J. Johnson	5
Tony Washington	1 1
Overall Opponents	7
-,,	

Record When Leadin Player B.J. Johnson Pookie Powell Amar Stukes Saul Phiri	g Team In Sco Last Year 4 1 — —		Career 18 8 3	Record 12-6 2-6 2-1 0-1
Johnnie Shuler	_	_	1	0-1
Record When Leadin Player B.J. Johnson	Season	Record	Career	Record
	4	3-1	17	11-6
Tony Washington	1	0-1	21	5-16
Pookie Powell	_	_	4 5	1-3
Johnnie Shuler	_	_	_	1-4
Amar Stukes)	+ 4

Record When Leading Team In Assists					
Season	Record	Career	Record		
3	3-0 1-2	38 19	21-17 12-7 2-9		
	Season 3	Season Record 3 3-0 3 1-2	Season Record Career 3 3-0 38 3 1-2 19		

Double Digit Scoring Player	Season	Streak	Career
B.J. Johnson	5	7	35
Pookie Powell	4	1	25
Amar Stukes	1	_	20
Isiah Deas	1	_	3
Tony Washington	_	_	13
Saul Phiri	2	_	จ์
Johnnie Shuler	_	_	15

20+ point games Player	Season	Streak	Career
B.J. Johnson	4	4	13
Pookie Powell	<u>-</u>	<u>-</u>	4
Amar Stukes	_	_	1
20+ noint games			

B.J. Johnson	1	-	2
7+ Rebound games Player	Season	Streak	Career
B.J. Johnson	4	_	22
Saul Phiri	2	_	2
Tony Washington	1	_	21
Pookie Powell	_	_	6
Jordan Price	_	_	18
Amar Stukes	_	_	2
Johnnie Shuler	_	_	3

10+ Rebound Games

Player B.J. Johnson Saul Phiri Tony Washington	Season 3 2 —	Streak 	Career 6 2 10
5+ assists games Player Amar Stukes	Season 2	Streak —	Career 24
Pookie Powell Johnnie Shuler	1	_	13 5

Double-Doubles Player	Season	Streak	Career
B.J. Johnson	3	_	6
Saul Phiri	2	_	2
Tony Washington	_	_	5

	2017-18 AT	LANTIC	10 MEN'	S BASI	KETBALL	STANDI	NGS	
Team	A10	Pct.	Overall	Pct.	Streak	Home	Away	Neutral
Davidson	0-0	.000	2-0	1.000	W2	2-0	0-0	0-0
George Mason	0-0	.000	3-1	.750	W2	3-0	0-1	0-0
Saint Louis	0-0	.000	3-1	.750	L1	2-0	0-0	1-1
Duquesne	0-0	.000	2-1	.677	L1	2-1	0-0	0-0
George Washingtor	0-0	.000	2-1	.667	W1	2-0	0-1	0-0
Massachusetts	0-0	.000	2-1	.667	W1	2-0	0-1	0-0
Rhode Island	0-0	.000	2-1	.667	W1	2-0	0-1	0-0
Saint Joseph's	0-0	.000	2-1	.667	W1	1-0	1-1	0-0
VCU	0-0	.000	2-1	.667	L1	2-1	0-0	0-0
La Salle	0-0	.000	3-2	.600	L2	2-0	1-0	0-2
Dayton	0-0	.000	2-2	.500	L1	1-0	0-0	1-2
St. Bonaventure	0-0	.000	1-1	.500	W1	1-1	0-0	0-0
Fordham	0-0	.000	1-3	.250	L2	1-1	0-0	0-2
Richmond *As of 11/20/17	0-0	.000	0-2	.000	L2	0-2	0-0	0-0

UPCOMING SCHEDULE
Wednesday, Nov. 22
George Mason vs. Fresno State/Evansville (in Cancun, Mexico) - 6/8:30 p.m. (CBSSN)
La Salle vs. Miami (in Reading, Pa.) - 6 p.m.
Detroit at Saint Louis - 8 p.m. (Fox Sports Midwest)
Richmond at Cayman Islands Classic - TBA
VCU at Maui Invitational - TBA (ESPN2/ESPNU)

Thursday, Nov. 23 George Washington vs. Xavier (in Las Vegas, Nev.) - 5 p.m. (FS1) Rhode Island vs. Seton Hall (in Brooklyn, N.Y.) - 6 p.m. (ESPNU) Saint Joseph's vs. Washington State (in Fullerton, Calif.) - 6 p.m. (ESPN3)

Friday, Nov. 24
Massachusetts vs. Minnesota (in Brooklyn, N.Y.) - 12 p.m.
George Washington vs. Kansas State/Arizona State (in Las Vegas, Nev.) - 5:30/8 (FS1/Fox)
Rhode Island vs. Virginia/Vanderbilt (in Brooklyn, N.Y.) - 7:30/9:45 p.m. (ESPNU/News)
Saint Joseph's vs. Harvard/Saint Mary's (in Fullerton, Calif.) - 1BA (ESPNNews/ESPN3)
St. Bonaventure vs. Maryland (in Niceville, Fla.) - 9:30 p.m. (CBSSN)

Official Basketball Box Score -- Game Totals -- Final Statistics Saint Peter's vs La Salle 11/11/17 3:00 p.m. at Philadelphia, Pa. (Tom Gola Arena)

Official Basketball Box Score -- Game Totals -- Final Statistics La Salle vs Penn

11/13/17 7 p.m. at Philadelphia, PA (The Palestra)

Saint Peter's 40 • 0-0

			Total	3-Ptr		Rei	oour	ıds į							
##	Player		FG-FGA	FG-FGA	FT-FTA	Off	Def	Tot	PF	TP	Α	TO	Blk	Stl	Min
11	Enechionyia, Nnamdi	f	1-6	0-1	0-0	0	2	2	0	2	2	1	0	0	27
23	Idowu, Samuel	f	3-12	0-3	0-0	3	3	6	4	6	1	1	0	2	27
24	Taylor, Quinn	f	0-3	0-0	2-2	1	3	4	4	2	1	1	0	1	21
00	Griffin, Nick	g	3-7	2-4	0-0	0	1	1	2	8	1	2	0	0	32
01	Turner, Davauhnte	g	3-10	2-5	0-0	0	4	4	1	8	4	3	0	1	35
03	Gonzales, Elijah		0-1	0-0	0-1	0	0	0	0	0	0	2	0	0	5
12	Livingston, Jeremiah		0-0	0-0	0-0	0	0	0	0	0	1	2	0	1	9
15	Ndiaye, Mamadou		2-2	0-0	1-2	1	3	4	2	5	0	2	0	0	10
21	Powell, Julian		0-1	0-0	0-0	1	0	1	2	0	0	0	0	0	5
25	Jones, Cameron		3-7	3-7	0-0	0	3	3	4	9	2	0	0	2	29
	Team					0	2	2				3			
	Totals	1	15-49	7-20	3-5	6	21	27	19	40	12	17	0	7	200

FG % 1st Half: 8-25 32.0% 2nd half: 7-24 29.2% Game: 15-49 30.6% 3FG % 1st Half: 3-10 30.0% 2nd half: 4-10 40.0% Game: 7-20 35.0% FT % 1st Half: 0-0 0.0% 2nd half: 3-5 60.0% Game: 3-5 60.0%

La Salle 61 • 1-0

			Total	3-Ptr		Rel	oour	ıds							
##	Player		FG-FGA	FG-FGA	FT-FTA	Off	Def	Tot	PF	TP	Α	TO	Blk	Stl	Min
20	JOHNSON, B.J.	f	6-13	1-2	2-3	3	8	11	0	15	0	4	0	1	38
05	WASHINGTON, Tony	С	2-6	0-0	3-4	0	3	3	3	7	0	2	0	0	23
00	POWELL, Pookie	g	6-9	4-7	2-2	1	4	5	1	18	2	3	0	1	35
02	STUKES, Amar	g	2-6	1-4	0-1	0	3	3	1	5	5	2	0	2	32
13	PHIRI, Saul	g	1-4	0-2	1-1	1	2	3	1	3	1	0	0	0	19
01	SHULER, Johnnie		0-3	0-3	1-2	0	3	3	0	1	1	0	0	2	19
03	MOULTRIE, Jamir		1-1	1-1	0-0	0	1	1	0	3	0	0	0	0	2
04	BROOKINS, Miles		3-3	0-0	1-1	0	0	0	4	7	2	1	0	0	15
10	DEAS, Isiah		1-1	0-0	0-0	0	1	1	0	2	1	0	0	1	12
11	COONEY, Kyle		0-0	0-0	0-0	0	0	0	1	0	0	0	0	0	1
14	KUHAR, Chris		0-0	0-0	0-0	0	1	1	0	0	0	0	0	0	1
23	JOSEPH, Dajour		0-1	0-0	0-0	0	0	0	0	0	0	0	0	0	1
31	SULLIVAN, Cian		0-0	0-0	0-0	0	1	1	0	0	0	1	0	0	2
	Team					1	1	2							
	Totals		22-47	7-19	10-14	6	28	34	11	61	12	13	0	7	200

FG % 1st Half: 12-22 54.5% 2nd half: 10-25 40.0% Game: 22-47 46.8% 3FG % 1st Half: 3-11 27.3% 2nd half: 4-8 50.0% Game: 7-19 36.8% FT% 1st Half: 3-4 75.0% 2nd half: 7-10 70.0% Game: 10-14 71.6%

Deadball Rebounds 2,1

Officials: Brian O'Connell, Earl Walton, Evon Burroughs Technical fouls: Saint Peter's-None. La Salle-None. Attendance: 2822

Score by periods	1st	2nd	Total
Saint Peter's	19	21	40
La Salle	30	31	61

Last FG - SPUM 2nd-02:36, LAS 2nd-01:35. Largest lead - SPUM by 3 1st-12:43, LAS by 21 2nd-01:35. SPUM led for 02:11. LAS led for 33:20. Game was tied for 04:29.

	In	Off	2nd	Fast	
Points	Paint	T/O	Chance	Break	Bench
SPUM	12	10	4	0	14
LAS	26	20	8	2	13

Score tied - 4 times. Lead changed - 3 times.



La Salle 75 • 2-0

			rotai	3-Ptr		Kei	ooun	ıas							
##	Player		FG-FGA	FG-FGA	FT-FTA	Off	Def	Tot	PF	TP	Α	TO	Blk	Stl	Min
20	JOHNSON, B.J.	f	9-20	0-3	2-2	6	8	14	5	20	1	8	2	1	42
05	WASHINGTON, Tony	٥	2-3	0-0	0-2	1	8	9	5	4	0	2	3	0	36
00	POWELL, Pookie	9	7-20	0-4	3-4	1	5	6	2	17	2	2	1	1	48
02	STUKES, Amar	9	2-6	0-2	8-8	0	4	4	1	12	2	1	1	1	50
13	PHIRI, Saul	9	4-8	2-4	2-2	3	8	11	2	12	0	3	1	0	47
01	SHULER, Johnnie		0-0	0-0	2-4	0	1	1	0	2	0	0	0	0	5
04	BROOKINS, Miles		2-3	0-0	2-2	1	2	3	2	6	1	0	0	0	14
10	DEAS, Isiah		0-1	0-0	2-2	0	2	2	1	2	0	1	0	0	8
31	SULLIVAN, Cian		0-0	0-0	0-0	0	0	0	0	0	0	0	0	0	0+
	Team					0	3	3							
	Totals	1	26-61	2-13	21-26	12	41	53	18	75	6	17	8	3	250

FG % 1st Half: 12-26 46.2% 2nd half: 8-23 34.8% OT: 6-12 50.0% Game: 26-61 42.6% Deadball 3FG % 1st Half: 2-4 50.0% 2nd half: 0-6 0.0% OT: 0-3 0.0% Game: 2-13 15.4% Rebounds FT% 1st Half: 4-4 10.00 2nd half: 4-6 66.7% OT: 13-16 81.3% Game: 21-26 80.8% 2

Total 2 Dtv

Penn 71 • 0-2

						ius .							
layer	FG-FG/	FG-FGA	FT-FTA	Off	Def	Tot	PF	TP	Α	TO	Blk	Stl	Min
Brodeur, AJ	3-7	0-2	6-7	1	6	7	4	12	1	3	0	3	46
Rothschild, Max	6-19	0-0	2-2	6	5	11	2	14	1	1	0	0	38
Voods, Antonio	4-12	0-1	3-6	2	3	5	5	11	3	0	0	0	41
oreman, Darnell	3-11	0-3	5-10	1	7	8	1	11	4	1	1	3	44
Betley, Ryan	6-12	2-6	0-0	0	1	1	1	14	0	1	2	3	46
Vood, Caleb	3-5	3-5	0-0	0	0	0	2	9	0	0	0	0	11
Goodman, Devon	0-4	0-2	0-0	0	0	0	2	0	1	0	0	1	13
Scott, Eddie	0-4	0-1	0-0	0	1	1	2	0	0	1	0	0	9
ones, Sam	0-0	0-0	0-0	0	0	0	0	0	0	0	0	0	0+
Simmons, Jarrod	0-0	0-0	0-0	1	0	1	0	0	0	0	0	1	2
Dwyer, Dan	0-0	0-0	0-0	0	0	0	0	0	0	0	0	0	0+
eam				3	3	6							
otals	25-74	5-20	16-25	14	26	40	19	71	10	7	3	11	250
38 4 5 6 6 6 6 6 6 6 6 6 6 6 6 6 6 6 6 6 6	rodeur, AJ othschild, Max othschild, Max orode, Antonio oreman, Darnell etley, Ryan orode, Caleb oodman, Devon cott, Eddie ones, Sam immons, Jarrod wyer, Dan eam	rodeur, AJ f 3-7 othschild, Max c 6-19 /0ods, Antonio g 4-12 oreman, Darnell g 3-11 etley, Ryan g 6-12 /0od, Caleb 3-5 /0od, Caleb 3-5 /0od, Caleb 0-4 /0ott, Eddie 0-4 /0ots, Sam 0-0 /0 immons, Jarrod 0-0 wyer, Dan eam	rodeur, AJ r 3-7 0-2 othschild, Max c 6-19 0-0 0-0 vods, Antonio g 4-12 0-1 oreman, Darnell g 3-11 0-3 etley, Ryan c 9 6-12 2-6 vod, Caleb 3-5 3-5 3-5 voddman, Devon 0-4 0-2 cott, Eddle 0-4 0-1 ones, Sam 0-0 0-0 immons, Jarrod wyer, Dan 0-0 0-0 eam	rodeur, AJ r 3-7 0-2 6-7 othschild, Max c 6-19 0-0 2-2 (70ds, Antonio 9 4-12 0-1 3-6 oreman, Darnell 9 3-11 0-3 5-10 etley, Ryan 9 6-12 2-6 0-0 (70d, Caleb 3-5 3-5 3-5 0-0 (70d, Caleb 3-6 3-5 3-5 0-0 (70d, Caleb 3-6 3-5 3-5 0-0 (70d, Caleb 3-6 3-6 3-5 0-0 (70d, Caleb 3-6 3-6 3-6 3-6 (70d, Caleb 3-6 3-6 3-6 (70d, Caleb 3-6 3-6 (70d, Caleb 3-6 3-6 (70d, Caleb 3-6 (7	rodeur, AJ r 3-7 0-2 6-7 1 othschild, Max c 6-19 0-0 2-2 6 7 0 7 0 7 0 7 0 7 0 7 0 7 0 7 0 7 0 7	rodeur, AJ r 3-7 0-2 6-7 1 6 othschild, Max c 6-19 0-0 2-2 6 5 / 0ods, Antonio 9 4-12 0-1 3-6 2 3 oreman, Darnell 9 3-11 0-3 5-10 1 7 etley, Ryan 9 6-12 2-6 0-0 0 1 / 0od, Caleb 3-5 3-5 0-0 0 0 0 / 0od, Caleb 3-5 3-5 0-0 0 0 0 cott, Eddie 0-4 0-1 0-0 0 1 0 orems, Sam 0-0 0-0 0-0 0 0 0 immons, Jarrod 0-0 0-0 0-0 1 0 0 0 0 0 0 0 0 0 0 0 0 0	rodeur, AJ	rodeur, AJ r 3-7 0-2 6-7 1 6 7 4 othschild, Max c 6-19 0-0 2-2 6-5 11 2 7 othschild, Max c 6-19 0-0 2-2 6-5 11 2 7 othschild, Max c 6-19 0-0 1 3-6 2 3 5 5 oreman, Darnell g 3-11 0-3 5-10 1 7 8 1 etley, Ryan c 7 othschild, Max c 7 othschild,	rodeur, AJ r 3-7 0-2 6-7 1 6 7 4 12 othschild, Max c 6-19 0-0 2-2 6 5 11 2 14 (look) (rodeur, AJ r 3-7 0-2 6-7 1 6 7 4 12 1 0thschild, Max c 6-19 0-0 2-2 6-7 1 6 5 11 2 14 1 0 0dos, Antonio g 4-12 0-1 3-6 2 3 5 5 11 3 oreman, Darnell g 3-11 0-3 5-10 1 7 8 1 11 4 etley, Ryan c 6-12 2-6 0-0 0 1 1 1 14 0 0dos, Albertonio doduman, Devon 0-4 0-2 0-0 0 0 0 2 9 0 0doduman, Devon 0-4 0-2 0-0 0 0 0 2 0 1 0 0dos, Sam 0-0 0-0 0-0 0 0 0 0 0 0 0 0 0 0 0 0 0	rodeur, AJ r 3-7 0-2 6-7 1 6 7 4 12 1 3 othschild, Max c 6-19 0-0 2-2 6-6 5 11 2 14 1 1 3 othschild, Max c 6-19 0-0 2-2 6 5 11 2 14 1 1 3 oreman, Darnell g 4-12 0-1 3-6 2 3 5 5 11 3 0 oreman, Darnell g 3-11 0-3 5-10 1 7 8 1 11 4 1 1 etley, Ryan g 6-12 2-6 0-0 0 1 1 1 14 0 1 0 0 othschold g 3-5 3-5 0-0 0 0 0 0 2 9 0 0 othschold g 3-5 3-5 0-0 0 0 0 0 2 9 0 0 othschold g 3-5 3-5 0-0 0 0 0 0 2 9 0 0 othschold g 3-5 3-5 0-0 0 0 0 0 2 0 1 0 0 othschold g 3-5 3-5 0-0 0 0 0 0 0 0 0 0 0 0 0 0 0 0 0 0 0	rodeur, AJ r 3-7 0-2 6-7 1 6 7 4 12 1 3 0 0 thschild, Max c 6-19 0-0 2-2 6 5 11 2 14 1 1 0 0 0 0 0 0 0 0 0 0 0 0 0 0 0 0	rodeur, AJ r 3-7 0-2 6-7 1 6 7 4 12 1 3 0 3 0 3 0 0 0 0 0 0 0 0 0 0 0 0 0 0

FG % 1st Half: 10-32 31.3% 2nd half: 9-26 34.6% OT: 6-16 37.5% Game: 25-74 33.8% Deadball 3FG % 1st Half: 3-10 30.0% 2nd half: 1-6 16.7% OT: 1-4 25.0% Game: 5-20 25.0% Rebounds FT % 1st Half: 3-6 50.0% 2nd half: 5-7 71.4% OT: 8-12 66.7% Game: 16-25 64.0% 3

Officials: Tony Crisp, Tim Ebersole, Garrick Shannon Technical fouls: La Salle-None. Penn-None. Attendance: 2073

Score by periods	1st	2nd	ОТ	OT2	Total
La Salle	30	20	8	17	75
Penn	26	24	8	13	71

Last FG - LAS OT2-00:51, PENN OT2-00:05. Largest lead - LAS by 9 1st-02:04, PENN by 3 1st-16:46. LAS led for 32:01. PENN led for 11:56. Game was tied for 06:03.

Off 2nd Fast T/O Chance Break Bench 6 12 6 10 18 14 0 9

Score tied - 10 times. Lead changed - 12 times.

፲៤

Official Basketball Box Score -- Game Totals -- Final Statistics

South Alabama vs La Salle

11/16/17 7:00 p.m. at Philadelphia, Pa. (Gola Arena)



Official Basketball Box Score -- Game Totals -- Final Statistics **La Salle vs Northwestern**

710

South Alabama 73 ● 1-2

		Total	3-Ptr		Reb	oour	ıds							
##	Player	FG-FGA	FG-FGA	FT-FTA	Off	Def	Tot	PF	TP	Α	TO	Blk	Stl	Min
33	Ajayi, Josh f	4-5	0-0	2-2	0	1	1	1	10	0	4	0	0	27
34	Nix, Rozelle f	0-1	0-0	0-0	0	2	2	1	0	0	1	0	1	8
42	Mitchell, Trhae f	2-7	0-0	2-2	0	6	6	2	6	3	2	0	1	35
01	McGee, Herb g	4-5	3-4	1-2	0	4	4	3	12	5	1	0	0	27
25	Andrews, Jordan g	7-17	4-11	2-2	0	2	2	3	20	2	1	0	1	32
03	Morris, Kevin	0-2	0-0	0-0	2	1	3	0	0	0	0	0	0	7
05	Lee, Dederick	0-1	0-1	0-0	0	2	2	0	0	4	3	0	0	14
11	Pettway, John	0-0	0-0	0-0	0	0	0	1	0	0	0	0	0	3
14	Sikes, Rodrick	6-13	3-8	2-4	2	3	5	2	17	0	1	1	0	23
21	Davis, Nick	3-5	2-3	0-0	1	2	3	4	8	2	1	1	0	24
	Team				0	2	2				2			
	Totals	26-56	12-27	9-12	5	25	30	17	73	16	16	2	3	200

La Salle 81 • 3-0

			Lotal	3-Ptr		Rei	ooun	ıds							
##	Player		FG-FGA	FG-FGA	FT-FTA	Off	Def	Tot	PF	TP	Α	TO	Blk	Stl	Min
20	JOHNSON, B.J.	f	10-17	2-3	8-8	6	5	11	2	30	0	1	0	3	36
05	WASHINGTON, Tony	С	0-1	0-0	2-2	0	3	3	1	2	0	1	0	1	9
00	POWELL, Pookie	g	4-12	2-4	0-0	1	5	6	3	10	4	2	0	0	37
02	STUKES, Amar	g	3-7	1-2	1-1	1	2	3	0	8	5	1	0	1	37
13	PHIRI, Saul	g	5-11	0-3	4-4	3	7	10	5	14	4	3	0	2	35
01	SHULER, Johnnie		0-1	0-1	0-0	0	1	1	3	0	3	1	0	0	15
04	BROOKINS, Miles		1-2	0-0	0-0	0	1	1	0	2	0	0	1	0	6
10	DEAS, Isiah		5-13	3-10	2-3	0	0	0	2	15	0	1	0	0	25
	Team					1	2	3							
	Totals		28-64	8-23	17-18	12	26	38	16	81	16	10	1	7	200

FG % 1st Half: 17-35 48.6% 2nd half: 11-29 37.9% Game: 28-64 43.8% 3FG % 1st Half: 4-11 36.4% 2nd half: 4-12 33.3% Game: 8-23 34.8% FT % 1st Half: 9-9 100.0 2nd half: 8-9 88.9% Game: 17-18 94.4%

Officials: Raymond Styons, Jr., Tim Comer, James Breeding Technical fouls: South Alabama-None. La Salle-None. Attendance: 1488 1st 2nd Total Score by periods
 South Alabama
 27
 46
 73

 La Salle
 47
 34
 81

Last FG - USA 2nd-01:21, LAS 2nd-01:04. Largest lead - USA None, LAS by 23 2nd-19:39. USA led for 00:00. LAS led for 38:07. Game was tied for 01:53.

Off 2nd Fast T/O Chance Break Bench 10 5 9 25 18 15 4 17

Score tied - 0 times. Lead changed - 0 times.



11/18/17 2:30 at Mohegan Sun Arena, Uncasville, Conn.

La Salle 74 • 3-1

		lotai	3-Ptr		. Kei	ooun	ıas .							
##	Player	FG-FGA	FG-FGA	FT-FTA	Off	Def	Tot	PF	TP	Α	TO	Blk	Stl	Min
00	POWELL, Pookie *	3-11	1-5	1-2	0	3	3	0	8	5	1	0	0	32
02	STUKES, Amar *	3-9	0-4	3-3	0	1	1	3	9	1	1	0	2	36
05	WASHINGTON, Tony *	4-6	0-0	0-1	1	2	3	4	8	0	2	0	0	27
13	PHIRI, Saul *	2-5	1-4	0-0	1	0	1	0	5	0	1	0	2	26
20	JOHNSON, B.J. *	9-15	2-4	2-5	4	3	7	1	22	0	2	0	3	36
01	SHULER, Johnnie	1-2	0-1	0-0	0	0	0	0	2	0	0	0	0	9
03	MOULTRIE, Jamir	1-1	0-0	0-0	0	0	0	0	2	0	0	0	1	3
04	BROOKINS, Miles	3-3	0-0	2-2	0	2	2	4	8	1	0	0	0	14
10	DEAS, Isiah	3-8	1-3	2-3	1	4	5	0	9	1	1	1	1	15
23	JOSEPH, Dajour	0-0	0-0	0-0	0	0	0	0	0	0	0	0	0	1
31	SULLIVAN, Cian	0-0	0-0	1-2	0	0	0	0	1	0	0	1	0	1
	Team				3	2	5							
	Totals	29-60	5-21	11-18	10	17	27	12	74	8	8	2	9	200

FG % 1st Half: 10-32 31.3% 2nd half: 19-28 67.9% Game: 29-60 48.3% 3FG % 1st Half: 2-13 15.4% 2nd half: 3-8 37.5% Game: 5-21 23.8% FT % 1st Half: 2-4 50.0% 2nd half: 9-14 64.3% Game: 11-18 61.1%

Deadball Rebounds

Northwestern 82 • 3-1

			Total	3-Ptr		Reb	ooun	ds							
##	Player		FG-FGA	FG-FGA	FT-FTA	Off	Def	Tot	PF	TP	Α	TO	Blk	Stl	Min
04	Vic Law	*	4-11	0-3	0-0	4	4	8	2	8	5	1	2	0	33
05	Dererk Pardon	*	6-9	0-0	2-2	2	5	7	4	14	0	4	2	0	24
20	Scottie Lindsey	*	8-12	4-7	0-0	1	5	6	1	20	0	2	0	1	34
30	Bryant McIntosh	*	8-15	5-6	0-0	0	1	1	1	21	7	2	0	0	34
44	Gavin Skelly	*	2-2	0-0	2-2	1	1	2	3	6	3	2	0	0	22
11	Anthony Gaines		0-0	0-0	0-0	0	0	0	1	0	0	0	0	0	12
12	Isiah Brown		0-2	0-0	0-0	0	0	0	0	0	0	2	0	0	3
14	Rapolas Ivanauskas		0-0	0-0	0-0	0	0	0	1	0	0	0	0	0	1
23	Jordan Ash		0-0	0-0	0-0	0	1	1	0	0	0	0	0	0	5
25	Barret Benson		1-1	0-0	0-0	0	3	3	4	2	0	0	3	0	14
35	Aaron Falzon		3-5	3-5	2-2	0	1	1	1	11	0	1	0	0	18
	Team					0	4	4							
	Totals		32-57	12-21	6-6	8	25	33	18	82	15	14	7	1	200

FG % 1st Half: 18-29 62.1% 2nd half: 14-28 50.0% Game: 32-57 56.1% 3FG % 1st Half: 6-10 60.0% 2nd half: 6-11 54.5% Game: 12-21 57.1% FT% 1st Half: 4-4 10.0.0 2nd half: 2-2 10.0.0 Game 6-6 10.0.0

Officials: Brian Dorsey, Rob Riley, Bobby Daw Technical fouls: La Salle-None. Northwestern-None. Attendance:

Score by periods	1st	2nd	Total
La Salle	24	50	74
Northwestern	46	36	82

Last FG - LAS 2nd-00:07, NU 2nd-03:15. Largest lead - LAS None, NU by 26 2nd-18:34. LAS led for 00:00. NU led for 37:33. Game was tied for 02:27.

Score tied - 2 times. Lead changed - 0 times.



Official Basketball Box Score - Game Totals -- Final Statistics Boston College vs La Salle 11/19/17 3:00 PM at Mohegan Sun Arena



Boston College 82

		Total	3-Ptr		Rel	oour	nds .							
##	Player	FG-FGA	FG-FGA	FT-FTA	Off	Def	Tot	PF	TP	Α	TO	Blk	Stl	Min
00	Ky Bowman *	5-12	3-6	0-0	1	5	6	1	13	7	2	0	2	36
01	Jerome Robinson *	8-14	3-4	6-8	0	0	0	3	25	0	4	0	1	32
21	Nik Popovic *	8-12	0-1	2-2	4	3	7	2	18	1	4	1	0	25
23	Deontae Hawkins *	4-9	0-1	2-2	3	8	11	3	10	1	2	0	0	27
25	Jordan Chatman *	4-11	2-9	0-0	1	3	4	1	10	0	0	0	0	35
02	Avery Wilson	1-1	0-0	1-2	0	0	0	0	3	0	0	0	0	1
11	Vin Baker Jr	0-1	0-0	0-0	1	1	2	1	0	1	1	0	0	10
12	Johncarlos Reyes	0-0	0-0	0-0	1	1	2	2	0	0	1	0	0	9
13	Luka Kraljevic	0-1	0-1	1-2	1	1	2	1	1	0	0	0	0	3
20	Gordon Gehan	0-0	0-0	0-0	0	0	0	0	0	0	0	0	0	1
41	Steffon Mitchell	1-3	0-1	0-0	0	4	4	1	2	1	1	0	0	21
	Team				3	7	10							
	Totals	31-64	8-23	12-16	15	33	48	15	82	11	15	1	3	200

FG % 1st Half: 12-30 40.0% 2nd half: 19-34 55.9% Game: 31-64 48.4% Deadball 3FG % 1st Half: 4-14 28.6% 2nd half: 4-9 44.4% Game: 8-23 34.8% Rebounds FT% 1st Half: 2-4 50.0% 2nd half: 10-12 83.7% Game: 12-16 75.0% 0

La Salle 61

			Total	. 3-PLF		. Kei	Jour	us .							
##	Player		FG-FGA	FG-FGA	FT-FTA	Off	Def	Tot	PF	TP	Α	TO	Blk	Stl	Min
00	POWELL, Pookie	*	6-18	2-11	2-2	0	3	3	1	16	3	2	1	0	35
02	STUKES, Amar	*	1-3	0-0	0-0	0	1	1	1	2	1	1	0	1	32
05	WASHINGTON, Tony	*	2-4	0-0	0-0	0	6	6	3	4	2	1	0	0	24
13	PHIRI, Saul	*	0-5	0-4	0-0	0	2	2	2	0	1	0	1	0	19
20	JOHNSON, B.J.	*	8-16	4-8	7-9	1	4	5	1	27	0	2	0	2	36
01	SHULER, Johnnie		2-5	2-4	0-0	1	2	3	0	6	2	1	0	0	18
03	MOULTRIE, Jamir		0-2	0-2	0-0	0	0	0	2	0	0	0	0	0	8
04	BROOKINS, Miles		1-3	0-0	0-0	1	1	2	2	2	0	1	1	0	11
10	DEAS, Isiah		1-4	0-2	2-2	1	1	2	1	4	0	2	0	1	15
23	JOSEPH, Dajour		0-1	0-1	0-0	0	0	0	0	0	0	0	0	0	1
31	SULLIVAN, Cian		0-0	0-0	0-0	0	0	0	0	0	0	0	0	0	1
	Team					4	2	6							
	Totals		21-61	8-32	11-13	8	22	30	13	61	9	10	3	4	200

 FG % 1st Half:
 9-28
 32.1%
 2nd half:
 12-33
 36.4%
 Game:
 21-61
 34.4%
 Deadball

 3FG % 1st Half:
 2-12
 16.7%
 2nd half:
 6-20
 30.0%
 Game:
 8-32
 25.0%
 Rebounds

 FT % 1st Half:
 2-2
 100.0
 2nd half:
 9-11
 81.8%
 Game:
 11-13
 84.6%
 1

Officials: Technical fouls: Boston College-None. La Salle-None. Attendance:



POOKIE POWELL

R-Junior • Guard 6-0 • 180 Orlando, Fla. • Dr. Phillips (Memphis)

2017-18 (Season Notes): Matched season high in rebounds and dished out four assists in win over South Alabama... Played career-high 48 minutes and attempted 20 field goals, also a career high, in 17-point effort against Penn... Led team with 18 points on 6-of-9 shooting in season opening win over Saint Peter's... Connected on four of seven three-point attempts... Also pulled down five boards.

2016-17 (13.7 ppg/4.5 rpg/3.1 apg): Made an immediate impact for the Explorers, playing in 24 games and starting 18... Averaged 31.2 minutes per contest, fourthmost on the team... Ranked third on squad in scoring at 13.7 ppg... Second on team in rebounding (4.5 rpg) and assists (3.1 apg)... Shot impressive 84.3 percent from freethrow line to pace team and rank fifth in Atlantic 10... Scored in double figures 17 times, including four 20+ point performances... Scored 17 points and grabbed seven rebounds in La Salle debut at Temple (11/11)... Had 14 points, seven rebounds and six assists with no turnovers in home win over Delaware... Registered career-high 27 points on 10-of-17 shooting against defending national champion Villanova at the Palestra (12/6)... Backto-back 20-point games on the road at Mercer (20) and Dayton (23) on Dec. 22 & Dec. 30... Set season highs in both assists (8) and steals (4) in home win over Saint Louis (1/4)... Missed six games due to knee injury... Returned to form with 24 points including five three-pointers on the road at Massachusetts.

2015-16: Redshirt after transferring from Memphis.

2014-15 (at Memphis, 4.3 ppg/ 1.3 rpg/2.7 apg): Appeared in 27 games, starting 11...

Averaged 4.3 ppg. and a team-best 2.7 apg... Played 17 minutes in collegiate debut vs. Wichita State (11/18)...Set career-high with 13 points in 27 minutes vs. Baylor (11/27)...Had five points and five assists vs. North Carolina Central (12/15) in first start...Started next 10 games for Memphis... Set career-highs in points (18) and assists (eight) in 34 minutes vs. USC Upstate (12/17)...Followed that with 14 points and seven assists vs. Oral Roberts (12/20)...Scored 10 points vs. Western Illinois (12/23)...Set new career-high with nine assists vs. Tulane (1/3)...Had six points and eight assists vs. Central Florida (1/17)...Scored five points vs Gonzaga (1/31)...Had seven points vs. South Florida (2/14).

High School: After the 2012-13 season, ranked among nation's elite players by Scout.com (No. 77), ESPN.com (No. 95) and Rivals.com (No. 95) ... Averaged 27.8 points, 5.2 assists, 4.2 rebounds and 2.8 steals in his senior season (2012-13) ... Connected on 89 three-pointers ... Set Dr. Phillips High School season records for scoring average (27.8), points scored (811), free throws made (202-of-303) and three-pointers made (89-of-261) ... Helped lead the Panthers to a 20-8 overall record and the regional final ... Named the state of Florida's Class 8A Player of the Year ... One of eight finalists for Florida's Mr. Basketball award ... Earned All-Central Florida first team honors ... Selected to play in the Florida vs. USA Hardwood Classic ... Scored 14 points in the classic ... A top-100 recruit ... Rated nationally by Scout.com (No. 87) and ESPN.com (No. 93) ... Rivals.com ranked him the No. 101 player in the country ... A consensus top-25 point guard in the country ... Rated among the nation's top point guards by Scout.com (No. 20), Rivals.com (No. 21) and ESPN.com (No. 23) ... ESPN.com ranked him the region's No. 25 recruit and the state of Florida's No. 5 player ... As a junior in 2011-12, was a Florida Class 8A All-State second team pick ... Averaged 19.2 points, 6.7 assists, 4.7 rebounds and 2.4 assists last season ... Helped lead Dr. Phillips High School to a 24-6 overall record ... The Panthers spent part of the 2011-12 campaign as the No. 1 team in Florida's Class 8A state rankings ... Dr. Phillips won Metro Conference and district titles en route to advancing to the state regional semifinal round ... As a sophomore in 2010-11, was a member of the Dr. Phillips squad that advanced to the Florida Class 8A state championship game.

	SEASON HIGHS
	Points 18 vs. Saint Peter's (11/11/17)
	Minutes 48 at Penn (11/13/17)
	FGM 7 at Penn (11/13/17)
	FGA 20 at Penn (11/13/17)
:	3PM 4 vs. Saint Peter's (11/11/17)
	3PA 11 vs. Boston College (11/19/17)
	FTM 3 at Penn (11/13/17)
	FTA 4 at Penn (11/13/17)
	Rebounds
	Assists 5 vs. Northwestern (11/18/17)
	Steals
	Blocks: 1, 2x, last vs. Boston College (11/19/17)
	CAREER HIGHS (* AT MEMPHIS)
	CAREER HIGHS (* AT MEMPHIS) Points
	,
	Points
	Points
	Points 27 vs. No. 1 Villanova (12/6/16) Minutes 48 at Penn (11/13/17) FGM 10 vs. No. 1 Villanova (12/6/16) FGA 20 at Penn (11/13/17) 3PM 5 at Massachusetts (2/26/17)
	Points 27 vs. No. 1 Villanova (12/6/16) Minutes 48 at Penn (11/13/17) FGM 10 vs. No. 1 Villanova (12/6/16) FGA 20 at Penn (11/13/17)
	Points 27 vs. No. 1 Villanova (12/6/16) Minutes 48 at Penn (11/13/17) FGM 10 vs. No. 1 Villanova (12/6/16) FGA 20 at Penn (11/13/17) 3PM 5 at Massachusetts (2/26/17)
	Points 27 vs. No. 1 Villanova (12/6/16) Minutes 48 at Penn (11/13/17) FGM 10 vs. No. 1 Villanova (12/6/16) FGA 20 at Penn (11/13/17) 3PM 5 at Massachusetts (2/26/17) 3PA 12 at Massachusetts (2/26/17)
	Points 27 vs. No. 1 Villanova (12/6/16) Minutes 48 at Penn (11/13/17) FGM 10 vs. No. 1 Villanova (12/6/16) FGA 20 at Penn (11/13/17) 3PM 5 at Massachusetts (2/26/17) 3PA 12 at Massachusetts (2/26/17) FTM 8 vs. Duquesne (1/7/17)
	Points 27 vs. No. 1 Villanova (12/6/16) Minutes 48 at Penn (11/13/17) FGM 10 vs. No. 1 Villanova (12/6/16) FGA 20 at Penn (11/13/17) 3PM 5 at Massachusetts (2/26/17) 3PA 12 at Massachusetts (2/26/17) FTM 8 vs. Duquesne (1/7/17) FTA 8, 2x, last at Saint Louis (3/1/17)
	Points 27 vs. No. 1 Villanova (12/6/16) Minutes 48 at Penn (11/13/17) FGM 10 vs. No. 1 Villanova (12/6/16) FGA 20 at Penn (11/13/17) 3PM 5 at Massachusetts (2/26/17) 3PA 12 at Massachusetts (2/26/17) FTM 8 vs. Duquesne (1/7/17) FTA 8, 2x, last at Saint Louis (3/1/17) Rebounds 8 vs. Davidson (3/9/17)
	Points 27 vs. No. 1 Villanova (12/6/16) Minutes 48 at Penn (11/13/17) FGM 10 vs. No. 1 Villanova (12/6/16) FGA 20 at Penn (11/13/17) 3PM 5 at Massachusetts (2/26/17) 3PA 12 at Massachusetts (2/26/17) FTM 8 vs. Duquesne (1/7/17) FTA 8, 2x, last at Saint Louis (3/1/17) Rebounds 8 vs. Davidson (3/9/17) Assists 9 vs. Tulane (1/3/15)*

SEASON HIGHS

										<u> </u>	100	(IE P	OWEL	L • CA	REE	R ST	<u>ATIST</u>	<u>ICS</u>							
						Total		3	-Poin	ıt	F	-Thro	N	Re	ebour	ıds									
Year	GP	GS	Min	Avg	FG	FGA	Pct	FG	FGA	Pct	FT	FTA	Pct	Off	Def	Tot	Avg	PF	FO	Ast	TO	Blk	Stl	Pts	Avg
2014-15*	27	11	416	15.4	43	114	-377	15	52	.288	16	24	.667	4	32	36	1.3	30	0	72	54	4	20	117	4.3
2015-16										Re	edshir	ted													
2016-17	24	18	749	31.2	106	244	.434	41	113	.363	75	89	.843	8	99	107	4.5	46	1	75	35	1	31	328	13.7
2017-18	5	5	187	37.4	26	70	.371	9	31	.290	8	10	.800	3	20	23	4.6	7	0	16	10	2	2	69	13.8
OVERALL	56	34	1372	24.5	175	428	.409	65	106	.332	99	123	.805	15	151	166	3.0	83	1	163	99	7	54	514	9.2



JOHNNIE SHULER Senior • Guard

5-11 • 175 Washington, D.C. • Theodore Roosevelt 1

2017-18 (Season Notes): Dished out three assists in 15 minutes in win over South Alabama... Knocked down two critical free throws and had a clutch defensive rebound in second overtime of win over Penn... Played 19 minutes off the bench and played key role in holding Saint Peter's to 30.6 percent shooting with perimeter defense... Recorded pair of steals and did not turn the ball over during time on court.

2016-17 (2.8 ppg/1.3 rpg/1.0 apg): Saw action in 27 games including a start in second game of the season against Texas Southern (11/19)... Grabbed season-high five rebounds in road win over Drexel (11/27)... Dished out four assists against no turnovers in home triumph against Lehigh (11/30)... Season-best seven assists in triple-overtime win at Mercer (12/22)... Scored 10 points off the bench at George Mason (2/4).

2015-16 (9.6 ppg/3.7 rpg/3.0 apg): Appeared in 31 games, starting 30...Third on team in scoring at 9.6 ppg...Second on team in assists (3.0 rpg.) and third in rebounding (3.7 rpg.)...Has made a three-pointer in 36 straight games dating back to freshman campaign...Made 63 three-pointers, good for third on the team...Had career-high 15 points while playing all 40 minutes vs. Towson (11/14)...Added 14 points and eight boards vs. Lafayette (11/17)...Played all 40 minutes at Penn (11/25), scoring 10 points and grabbing eight rebounds...Scored 11 points at eventual national champion Villanova (12/13)...Played 40 minutes at Richmond (1/13) and Rhode Island (1/16)... Scored 15 points at Richmond and career-high 16 at URI...Had 15 points at home versus Rhode Island (2/6)...Scored 15 points off the bench vs. Saint Louis (3/2).


	SEASON HIGHS
	6 vs. Boston College (11/19/17)
Minutes	19 vs. Saint Peter's (11/11/17)
FGM	2 vs. Boston College (11/19/17)
FGA	5 vs. Boston College (11/19/17)
3PM	2 vs. Boston College (11/19/17)
3PA	4 vs. Boston College (11/19/17)
	2 at Penn (11/13/17)
FTA	4 at Penn (11/13/17)
Rebounds	3, 2x, last vs. Boston College (11/19/17)
Assists	3 vs. South Alabama (11/16/17)
Steals	2 vs. Saint Peter's (11/11/17)
Blocks:	
	CAREER HIGHS
Points	CAREER HIGHS16 at Rhode Island (1/16/16)
Minutes	16 at Rhode Island (1/16/16)
Minutes	
Minutes FGM FGA	
Minutes FGM FGA	
Minutes	
Minutes	
Minutes	16 at Rhode Island (1/16/16) 140, 9x, last vs. St. Bonaventure (2/17/16) 15, 4x, last vs. Saint Louis (3/2/16) 15 vs. Miami (12/22/15) 15, 2x, last at Rhode Island (1/16/16) 13 at Richmond (1/13/16) 6 vs. Dayton (1/9/16)
Minutes	16 at Rhode Island (1/16/16) 140, 9x, last vs. St. Bonaventure (2/17/16) 5, 4x, last vs. Saint Louis (3/2/16) 15 vs. Miami (12/22/15) 5, 2x, last at Rhode Island (1/16/16) 13 at Richmond (1/13/16) 6, 3x, last vs. Rhode Island (2/6/16) 8, 3x, last vs. Rhode Island (2/6/16)
Minutes	16 at Rhode Island (1/16/16)40, 9x, last vs. St. Bonaventure (2/17/16)
Minutes	16 at Rhode Island (1/16/16) 140, 9x, last vs. St. Bonaventure (2/17/16) 5, 4x, last vs. Saint Louis (3/2/16) 15 vs. Miami (12/22/15) 5, 2x, last at Rhode Island (1/16/16) 13 at Richmond (1/13/16) 6, 3x, last vs. Rhode Island (2/6/16) 8, 3x, last at Penn (11/25/15) 7 at Mercer (12/22/16)

SEASON HIGHS

2014-15 (2.3 ppg/o.7 rpg/o.3 apg): Appeared in 23 games off the bench...Averaged 2.3 ppg. and was fourth on the team in three-point field goals (12)...Scored five points in first collegiate minutes vs. Colgate (11/15)...Set career-highs in points (nine) and minutes (14) vs. Vanderbilt (11/29)... Scored five points at Towson (12/20)...Hit two three-pointers for six points vs. Duquesne (2/18) and at Fordham (2/25)...Also had six points in A-10 First Round win over UMass (3/12).

High School: D.C. Gatorade Player of the Year after averaging 15.1 ppg. and 4.5 apg. for Theodore Roosevelt High School...Led his team to a 24-6 record and the District of Columbia Interscholastic Athletic Association championship and the D.C. State Athletic Association title...First Team All-Met by the Washington Post as a senior...DMVelite D.C. and DCIAA Player of the Year...Shot 88% from the free throw line...Second Team All-Met as a junior after averaging 11.6 ppg...Played AAU for the DC Warriors.

										Je	OHN	NIE S	HULE	R • C/	AREE	ER S	TATIST	TICS.							
						Total		3	-Poin	t	F	-Throv	N	Re	ebour	nds									
Year	GP	GS	Min	Avg	FG	FGA	Pct	FG	FGA	Pct	FT	FTA	Pct	Off	Def	Tot	Avg	PF	FO	Ast	TO	Blk	Stl	Pts	Avg
2014-15	23	0	142	6.2	15	41	.366	12	33	.364	10	17	.588	6	10	16	0.7	13	0	6	12	0	2	52	2.3
2015-16	31	30	1105	35.6	93	279	-333	63	191	.330	49	62	.790	19	97	116	3.7	76	2	92	68	0	40	298	9.6
2016-17	27	1	349	12.9	24	59	.407	17	42	.405	11	16	.688	7	27	34	1.3	30	0	26	21	0	11	76	2.8
2017-18	5	0	66	13.2	3	11	.273	2	9	.222	3	6	.500	1	7	8	1.6	3	0	6	2	0	2	11	2.2
TOTAL	86	34	1662	19.3	135	390	.346	94	275	.342	73	101	.723	33	141	174	2.0	122	2	131	103	0	55	437	5.1



AMAR STUKES Graduate Student • Guard 6-2 • 190 Philadelphia, Pa. • La Salle College HS

2

2017-18 (Season Notes): Registered eight points and five assists in win over South Alabama... Scored eight of his 12 points during second overtime period against Penn... Played career-high 50 minutes against the Quakers, not coming out for a single break... Had five points, three rebounds and team-high five assists in 32 minutes against Saint Peter's.

2016-17 (8.1 ppg/2.9 rpg/4.3 apg): One of the most improved players in the Atlantic 10... Started 27 of the 30 games in which he played... Averaged 31.4 minutes per contest, third-most on the team... Led squad and eighth in league in assists per game... Led both team and A-10 in assist-to-turnover ratio (2.4)... Also ranked 47th in the country in the category... Shot 82.5 percent from free-throw line, 10th in the A-10... Set career highs in points, rebounds and assists per game while shooting an impressive 50.9 percent from the field, which would have ranked ninth in A-10 if he had attempted enough field goals... Scored career-high 22 points including 13-for-14 from free-throw line in road win at Rhode Island (1/12)... Dished out career-best 10 assists in regular-season finale against Fordham (3/4)... Pilfered four steals against Texas Southern (11/19)... Scored in double figures in four straight games from Jan. 25 through Feb. 4... Shot 23-for-35 (65.7%) from floor during that stretch.

2015-16 (5.8 ppg/2.3 rpg/3.2 apg): Big 5 Scholar-Athlete of the Year...Philadelphia Inquirer Academic All-Area team...Appeared in 31 games, starting 28...Led team in assists at 3.2 apg...Averaged 5.8 ppg...Second on team with 1.3 steals per game... Third in Atlantic 10 with 2.4 assist/turnover ratio...Over final 12 games, averaged 8.4

 3PA
 6 at Saint Joseph's (2/13/16)

 FTM
 13 at Rhode Island (1/12/17)

 FTA
 14 at Rhode Island (1/12/17)

 Rebounds
 7, 2x, last vs. Fordham (3/4/17)

 Assists
 10 vs. Fordham (3/4/17)

 Steals
 7 at Rhode Island (1/22/15)

 Blocks
 1, 5x, last at Penn (11/13/17)

 SEASON HIGHS

 Points
 12 at Penn (11/13/17)

 Minutes
 50 at Penn (11/13/17)

FGM 3 vs. South Alabama (11/16/17)

FGA.....9 vs. Northwestern (11/18/17)

3PM1, 2x, last vs. South Alabama (11/16/17) **3PA**4, 2x, last vs. Northwestern (11/18/17)

FTM......8 at Penn (11/13/17)

Assists 5, 2x, last vs. South Alabama (11/16/17)

Steals2, 2x, last vs. Northwestern (11/18/17)

Blocks:.....1 at Penn (11/13/17)

CAREER HIGHS

Points22 at Rhode Island (1/12/17)

Minutes50 at Penn (11/13/17)

FGM 6, 3x, last vs. UMass (1/7/15)

FGA12, 2x, last at Saint Joseph's (2/13/16)

ppg. and 4.0 apg...Had six assists while playing all 40 minutes in win over Rider (11/17)...Also had six assists vs. Lafayette (11/23)...Scored 11 points on 5-for-6 shooting vs. Rowan (11/28)...Tied career-high with 13 points in win over #25 Dayton (1/9)...Set new career-high with 17 points vs. VCU (2/3)...Also reached double-figures with 12 points vs. Rhode Island (2/6)...Set career-high with nine assists vs. Saint Louis (3/2)...Had 12 points in A-10 quarterfinal game vs. Davidson (3/10).

2014-15 (5.3 ppg/1.4 rpg/1.3 apg): Appeared in 33 games, starting 15...Averaged 5.3 ppg. and 1.3 apg...Shot .448 from the field (64-for-143)... Third on team with 29 steals...Had 10 points in 25 minutes in first collegiate action vs. Colgate (11/15)...Scored 11 points in 30 minutes vs. Saint Peter's (11/22)...Went 5-for-6 from the line for seven points vs. Villanova (12/3)...Had eight points at Drexel (12/13)...Set new career-high with 13 points on 6-for-7 shooting vs. Penn (12/30)...Had eight points vs. Fordham (1/17)...Dished career-high six assists vs. Duquesne (2/18).

2013-14: Redshirt.

High School: Third team All-State, Class AAAA after averaging 19.6 ppg as a senior...Also First Team All-Catholic League and Philadelphia Daily News All-City as a senior... Times Herald Player of the Year...Third team Philadelphia Inquirer All-Area...First team All-Catholic League selection as a junior, averaging 13.4 ppg. last season...Two-time team captain...Third team All-Catholic League pick as a sophomore...Played AAU basketball for the Jersey Shore Warriors.

Personal: Major is accounting...One of several high-profile players to go from La Salle College High School to La Salle University (Tom Gola, Chip Greenberg and Craig Conlin).

											AMA	R ST	UKES	• CAF	REER	STA	TISTI	CS							
						Total		3	-Poin	t	F	-Throv	N	Re	ebour	ds									
Year	GP	GS	Min	Avg	FG	FGA	Pct	FG	FGA	Pct	FT	FTA	Pct	Off	Def	Tot	Avg	PF	FO	Ast	TO	Blk	Stl	Pts	Avg
2013-14											Re	dshirt	ed												
2014-15	33	15	736	22.3	64	143	.448	1	13	.077	45	70	.643	12	33	45	1.4	57	2	42	40	0	29	174	5.3
2015-16	31	28	953	30.7	62	202	.307	20	65	.308	37	56	.661	11	59	70	2.3	86	3	100	42	3	40	181	5.8
2016-17	30	27	942	31.4	84	165	.509	8	27	.296	66	80	.825	25	61	86	2.9	84	3	129	53	1	38	242	8.1
2017-18	5	5	187	37.4	11	31	-355	2	12	.167	12	13	.923	1	11	12	2.4	6	0	14	6	1	7	36	7.2
TOTAL	99	75	2818	28.5	221	541	.409	31	117	.265	160	219	.731	49	166	215	2.2	233	8	285	141	5	114	633	6.4



JAMIR MOULTRIE Freshman • Guard 6-1 • 170 Washington, D.C. • Bishop McNamara



2017-18 (Season Notes): Connected on three-pointer in two minutes of action against Saint Peter's... Also recorded a rebound in first collegiate game.

High School: Rated a four-star recruit and 11th-best player in state of Maryland in the Class of 2017 by ESPN.com... Also a four-star player and No. 25 point guard in the country according to Scout.com... Played high school basketball at Bishop McNamara in Forestville, Md... Did not play as a senior... Helped Mustangs to a pair of State Final Four appearances... Averaged 18.6 points per game as a junior... Named First Team All-WCAC, along with Philadelphia 76ers First-Round Draft Pick Markelle Fultz, and was a Third Team All-Met choice by the Washington Post... Also knocked down 66 three-pointers... Season-high 35 points, including six three-pointers, in victory over Paul VI...

	SEASON/CAREER HIGHS
Points	3 vs. Saint Peter's (11/11/17)
Minutes	
FGM	
FGA	2 vs. Boston College (11/19/17)
3PM	1 vs. Saint Peter's (11/11/17)
3PA	2 vs. Boston College (11/19/17)
FTM	
FTA	
Rebounds	1 vs. Saint Peter's (11/11/17)
Assists	
Steals	1 vs. Northwestern (11/18/17)
Blocks:	

Registered 33 points including 14-for-15 performance from the free-throw line in win over Good Counsel... As a sophomore, averaged 17.4 points per contest... Was named to All-Met Fourth Team and All-Met Elite.

										Į	AMI	R MO	ULTRI	E • C/	ARE	ER S	TATIST	TICS							
						Total		3	-Poin	t	F	-Throv	v	Re	bou	ıds									
Year	GP	GS	Min	Avg	FG	FGA	Pct	FG	FGA	Pct	FT	FTA	Pct	Off	Def	Tot	Avg	PF	FO	Ast	TO	Blk	Stl	Pts	Avg
2017-18	3	0	13	4.3	2	4	.500	1	3	.333	0	0	.000	0	1	1	0.3	2	0	0	0	0	1	5	1.7
TOTAL	3	0	13	4.3	2	4	.500	1	3	-333	0	0	.000	0	1	1	0.3	2	0	0	0	0	1	5	1.7



MILES BROOKINS

Freshman • Center/Forward 6-10 • 207 Cypress, Calif. • Mater Dei

4

2017-18 (Season Notes): Produced six points and three rebounds in 14 minutes as a reserve against Penn... Shooting 83.3 percent from the floor (5-6) through two games... Came off the bench to provide a spark offensively, scoring seven points and recording two assists in his first collegiate game against Saint Peter's... Hit all three field goal attempts in 15 minutes of action.

High School: Played high school basketball at powerhouse Mater Dei for head coach Gary McKnight... Was a Second Team All-Trinity League selection as a senior... Helped Monarchs to 33-3 record, a No. 15 ranking in the final USA Today Top 25 Poll and a semifinal appearance in the CIF Open Division Southern Region Tournament... Named to honorable mention list of top juniors in Southern California by Fullcourt Press.

	SEASON/CAREER HIGHS
Points	8 vs. Northwestern (11/18/17)
Minutes	15 vs. Saint Peter's (11/11/17)
FGM	3, 2x, last vs. Northwestern (11/18/17)
FGA	3, 3x, last vs. Northwestern (11/18/17)
3PA	
FTA	
Rebounds	3 at Penn (11/13/17)
Assists	2 vs. Saint Peter's (11/11/17)
Steals	
	1, 2x, last vs. Boston College (11/19/17)

										N	AILES	S BR	OOKIN	S • C	ARE	ER S	TATIS	TICS							
						Total		3	-Poin	t	F	-Thro	w	Re	eboui	ıds									
Year	GP	GS	Min	Avg	FG	FGA	Pct	FG	FGA	Pct	FT	FTA	Pct	Off	Def	Tot	Avg	PF	FO	Ast	TO	Blk	Stl	Pts	Avg
2017-18	5	0	60	12.0	10	14	.714	0	0	.000	5	5	1.000	2	6	8	1.6	12	0	4	2	2	0	25	5.0
TOTAL	5	0	60	12.0	10	14	.7 1 4	0	0	.000	5	5	1.000	2	6	8	1.6	12	0	4	2	2	0	25	5.0



TONY WASHINGTON

R-Senior • Center 6-10 • 230 Detroit, Mich. • The Miller School (Va.)



2017-18 (Season Notes): Tallied three blocked shots against Penn, one shy of a career record (Drexel on 12/5/15)... Also added four points and nine rebounds against Quakers... Had seven points, including 3-of-4 from charity stripe, in season opener against Saint Peter's.

2016-17 (5.0 ppg/4.0 rpg): Played in all 30 games, starting 12, in the frontcourt... Shot 58.5 percent from the field to rank second on the team... Also pulled down 4.0 rebounds per game to stand fourth on the squad... Scored 10 points on 5-of-6 shooting against the defending national champion Villanova at the Palestra (12/6)... Had nine points and added eight boards in road win at Rhode Island (1/12)... Matched season high with 10 points in road win at Fordham (2/8)... Went 20 for his last 25 (80.0%) at free-throw line after beginning the year 5-for-15 (33.3%).

2015-16 (7.7 ppg/7.4 rpg): Appeared in 29 games, starting 25...Led team in rebounding at 7.4 rpg...Ranked ninth in A-10 in rebounding...Led team with 44 blocked shots, which was fifth in the league...Shot .605 (98-for-162), which was third in the Atlantic 10...The .605 shooting percentage is second all-time in a season at La Salle...Averaged 7.7 ppg., which was fourth on the team...Had five double-doubles...Scored 14 points and grabbed nine rebounds in debut off the bench vs. Lafayette (11/23)...Set new career-high with 11 rebounds at Rowan (11/28)...Posted first career double-double with 11 points and 10 rebounds vs. Massachusetts (1/3)...Followed that with 10-point, 10-rebound performance at Fordham (1/6)...Had 16 points and 13 rebounds on 7-for-7 shooting vs. Temple (1/20)...Had double-figure rebounding totals the next two games

Points8 vs. Northwestern (11/18/17) **Minutes**36 at Penn (11/13/17) **FGM**4 vs. Northwestern (11/18/17) FGA6, 2x, last vs. Northwestern (11/18/17) 3PM 3PA **FTM**......3 vs. Saint Peter's (11/11/17) **FTA.....** 4 vs. Saint Peter's (11/11/17) **Rebounds** 9 at Penn (11/13/17) **Assists** 2 vs. Boston College (11/19/17) **Steals**1 vs. South Alabama (11/16/17) **Blocks:**.....3 at Penn (11/13/17) **CAREER HIGHS Points**16, 2x, last vs. Davidson (3/10/16) **Minutes** 40 vs. Temple (1/20/16) **FGA** 10 vs. Davidson (3/10/16) 3PM 3PA **FTM....** 5 at Rowan (11/28/15) **FTA.....** 6 vs. St. Bonaventure (2/17/16) **Rebounds**13, 2x, last vs. Davidson (3/10/16) Steals 2 at Rowan (11/28/15)

SEASON HIGHS

vs. Saint Joseph's (1/24) and Duquesne (1/26)... Had double-double vs. St. Bonaventure with 10 points and 12 rebounds (2/17)... Finished season with 16 point, 13 rebound performance in A-10 Tournament vs. Davidson (3/10).


2014-15 (0.5 ppg/0.5 rpg): Appeared in 13 games off the bench...Shot 3-for-5 (.600) from the field...Blocked one shot...Made first appearance at Quinnipiac (11/18)...Played career-high seven minutes in win over St. Francis Brooklyn (11/25)...Scored first points in five minutes of action versus Penn (12/30)...Also had two points vs. George Washington (1/10) and Fordham (1/17)...In four minutes at Duquesne, had two points and a rebound. (2/18).

2013-14: Redshirt.

High School: Averaged 12.6 ppg. and 8.4 rebounds per game as a senior for the Miller School in Charlottesville, Va...Also blocked 2.4 shots per game...Played AAU for the Carolina Cougars...Second Team All-State Division I selection.

Major: Integrated science, business and technology.

										TO	NY V	VASH	IINGT	ON • (ARE	ER S	TATIS	STICS							
						Total		3	-Poin	t	F	-Throv	v	Re	boun	ds									
Year 2013-14	GP	GS	Min	Avg	FG	FGA	Pct	FG	FGA	Pct		FTA dshirt	Pct ed	Off	Def	Tot	Avg	PF	FO	Ast	TO	Blk	Stl	Pts	Avg
2013-14	13	0	37	2.8	2	5	.600	0	0	.000		1	.000	1	_	6	0.5	14	0	0	4	1	0	6	0.5
2015-16			٠,		98	,	.605		0	.000	27	54	.500	68	148	-	7.4	101	6	19	45	44	14	223	7.7
2016-17	30	12	478		-		-		0	.000	25	40	.625	40	81	121	4.0	83	4	15	39	10	5	149	5.0
2017-18	5	5	119	23.8	10	20	.500	0	0	.000	5	9	.556	2	22	24	4.8	16	1	2	8	3	1	25	5.0
TOTAL	77	42	1408	18.3	173	293	.590	0	0	.000	57	104	.548	111	256	367	4.8	214	11	36	96	58	20	403	5.2



ISIAH DEAS Sophomore • Guard 6-6 • 185 Brooklyn, N.Y. • Coastal Academy (N.J.)

10

2017-18 (Season Notes): Set new career high with 15 points in win over South Alabama... Hit final two free throws of game to extend lead to a two-possession margin in second overtime against Penn... Came off the bench to score two points in 12 minutes against Saint Peter's.

2016-17 (3.2 ppg/1.1 rpg): Made an appearance in 17 contests, including two starts... Started first game of collegiate career, playing season-high 29 minutes and scoring season-best 12 points in overtime loss to Temple (11/11)... Also grabbed seven boards, a season high, and went 3-for-5 from three-point range... Had six points on 3-of-5 shooting while playing 20 minutes in home win over Saint Louis (1/4)... Tallied 11 points in 11 minutes off the bench in home victory against Duquesne (1/7).

High School: Played prep ball for one season at Coastal Academy in New Jersey... Led team to 28-6 record while averaging 12.0 points, 3.0 rebounds and 3.0 assists per game... Earned MVP honors at Fourth Annual Unsigned Hype Senior Showcase in New York, scoring 23 points... Finished high school career at Thomas Jefferson in Brooklyn... Scored a game-high 24 points for the Orange Wave in Public School Athletic League (PSAL) Brooklyn Borough final win over storied Lincoln High... Named Hoop Group Elite Senior All-Star playing for Born Ready Elite AAU... Also played high school basketball at Bishop Loughlin in Brooklyn.

Major: Integrated science, business and technology

Points 15 vs. South Alabama (11/16/17) Minutes 25 vs. South Alabama (11/16/17) FGM 5 vs. South Alabama (11/16/17) FGA 13 vs. South Alabama (11/16/17) 3PM 3 vs. South Alabama (11/16/17) 3PA 10 vs. South Alabama (11/16/17) FTM 2, 4x, last vs. Boston College (11/19/17) FTA 3, 2x, last vs. Northwestern (11/18/17) Rebounds 5 vs. Northwestern (11/18/17) Assists 1, 2x, last vs. Northwestern (11/18/17)
FGM 5 vs. South Alabama (11/16/17) FGA 13 vs. South Alabama (11/16/17) 3PM 3 vs. South Alabama (11/16/17) 3PA 10 vs. South Alabama (11/16/17) FTM 2, 4x, last vs. Boston College (11/19/17) FTA 3, 2x, last vs. Northwestern (11/18/17) Rebounds 5 vs. Northwestern (11/18/17) Assists 1, 2x, last vs. Northwestern (11/18/17)
FGA 13 vs. South Alabama (11/16/17) 3PM 3 vs. South Alabama (11/16/17) 3PA 10 vs. South Alabama (11/16/17) FTM 2, 4x, last vs. Boston College (11/19/17) FTA 3, 2x, last vs. Northwestern (11/18/17) Rebounds 5 vs. Northwestern (11/18/17) Assists 1, 2x, last vs. Northwestern (11/18/17)
3PM 3 vs. South Alabama (11/16/17) 3PA 10 vs. South Alabama (11/16/17) FTM 2, 4x, last vs. Boston College (11/19/17) FTA 3, 2x, last vs. Northwestern (11/18/17) Rebounds 5 vs. Northwestern (11/18/17) Assists 1, 2x, last vs. Northwestern (11/18/17)
3PA
FTM 2, 4x, last vs. Boston College (11/19/17) FTA 3, 2x, last vs. Northwestern (11/18/17) Rebounds 5 vs. Northwestern (11/18/17) Assists 1, 2x, last vs. Northwestern (11/18/17)
FTA 3, 2x, last vs. Northwestern (11/18/17) Rebounds 5 vs. Northwestern (11/18/17) Assists 1, 2x, last vs. Northwestern (11/18/17)
Rebounds
Assists
Stools 4 by last us Poston Collage (44/46/47)
Steals
Blocks: 1 vs. Northwestern (11/18/17)
CAREER HIGHS
Points 15 vs. South Alabama (11/16/17)
Minutes 29 at Temple (11/11/16)
FGM 5 vs. South Alabama (11/16/17)
FGA 12 vs. South Alabama (11/16/17)
3PM 3, 3x, last vs. South Alabama (11/16/17)
3PA 10 vs. South Alabama (11/16/17)
FTM 3 at Saint Joseph's (1/28/17)
FTA 4 at Saint Joseph's (1/28/17)
Rebounds 7 at Temple (11/11/16)
Assists 3 vs. Penn (1/25/17)
Steals 1, 6x, last vs. Boston College (11/19/17)
Blocks: 1, 2x, last vs. Northwestern (11/18/17)

SEASON HIGHS

											ISI	AH D	EAS •	CARE	ER S	STAT	ISTIC	5							
						Total		3	-Poin	t	F	-Thro	N	Re	bour	ıds									
Year	GP	GS	Min	Avg	FG	FGA	Pct	FG	FGA	Pct	FT	FTA	Pct	Off	Def	Tot	Avg	PF	FO	Ast	TO	Blk	Stl	Pts	Avg
2016-17	17	2	168	9.9	18	49	.367	7	24	.292	11	18	.611	2	16	18	1.1	12	0	10	8	1	3	54	3.2
2017-18	5	0	75	15.0	10	27	.370	4	15	.267	8	10	.800	2	8	10	2.0	4	0	2	5	1	3	32	6.4
OVERALL	22	2	243	11.0	28	76	.368	11	39	.282	19	28	.679	4	24	28	1.3	16	0	12	13	2	6	86	3.9



KYLE COONEYFreshman • Guard 5-10 • 160 Sewell, N.J. • Camden Catholic



2017-18 (Season Notes): Came in for final minute of game against Saint Peter's.

Personal: Played high school basketball at Camden Catholic... Walked on prior to the start of the 2017-18 season... Father, Bob, was sportswriter at Philadelphia Daily News for 25 years and now co-hosts morning talk show on 97.5 FM.

	SEASON/CAREER HIGHS
Points	
Minutes	1 vs. Saint Peter's (11/11/17)
FGM	
FGA	
3PM	
3PA	
FTM	
FTA	
Rebounds	
Assists	
Steals	
Blocks:	

											KYL	E CO	ONEY	• CAR	REEF	STA	TISTIC	CS							
						Total		3	-Poin	t	F	-Throv	v	Re	ebou	nds									
Year	GP	GS	Min	Avg	FG	FGA	Pct	FG	FGA	Pct	FT	FTA	Pct	Off	Def	Tot	Avg	PF	FO	Ast	TO	Blk	Stl	Pts	Avg
2017-18	1	0	1	1.0	0	0	.000	0	0	.000	0	0	.000	0	0	0	0.0	1	0	0	0	0	0	0	0.0
TOTAL	1	0	1	1.0	0	0	.000	0	0	.000	0	0	.000	0	0	0	0.0	1	0	0	0	0	0	0	0.0



SAUL PHIRISophomore • Guard 6-4 • 210 Haverhill, Mass. • Putnam Science Academy

13

2017-18 (Season Notes): After career game vs. Penn, followed that up with another outstanding effort in win over South Alabama... Compiled second straight double-double with 14 points and 10 rebounds, setting new career highs for points, assists (4) and steals (2)... Had career night against Penn, setting new personal marks in points (12), minutes played (47), and rebounds (11), while matching career bests in three-pointers made (2) and attempted (4)... First career double-double against Quakers... Started second career game in season opener against Saint Peter's, playing 19 minutes -- one shy of career high... Converted putback layup as he was fouled in first half against Peacocks.

2016-17 (1.8 ppg/o.9 rpg): Saw action in 24 contests, including first career start in season opener at Temple (11/11)... Played season-high 20 minutes off the bench at George Mason (2/4)... Scored season-best 11 points including 2-for-4 from three-point range at VCU (1/22)... Had five points in road games at George Mason (2/4) and Massachusetts (2/26).

High School: Helped Putnam Science to a 37-4 record this season and a Final Four berth in the National Prep School tournament...Averaged 12.2 points per game and connected on 107 three-pointers...Also averaged 5.3 rebounds, second on the team, and 2.3 assists per game...Previously played two seasons for Worcester Academy and was named to the NEPSAC Class AA 1st Team....Started his career at Haverhill High School, averaging 13.3 ppg. on his way to All-Eagle Tribune honors.

Minutes47 at Penn (11/13/17) **FGM** 5 vs. South Alabama (11/16/17) **3PM**2 at Penn (11/13/17) **3PA** 4,3 x, last vs. Boston College (11/19/17) FTM...... 4 vs. South Alabama (11/16/17) **FTA.....** 4 vs. South Alabama (11/16/17) **Rebounds** 11 at Penn (11/13/17) **Assists** 4 vs. South Alabama (11/16/17) **Blocks:....**1, 2x, last vs. Boston College (11/19/17) **CAREER HIGHS Points**14 vs. South Alabama (11/16/17) **Minutes**47 at Penn (11/13/17) **FGM** 5 vs. South Alabama (11/16/17) FGA 11 vs. South Alabama (11/16/17) **3PM**2, 2x, last at Penn (11/13/17) **3PA** 4, 4x, last vs. Boston College (11/19/17) **FTM.....** 4 vs. South Alabama (11/16/17) **FTA.....** 4 vs. South Alabama (11/16/17) **Rebounds** 11 at Penn (11/13/17) **Assists** 4 vs. South Alabama (11/16/17) **Steals**2, 2x, last vs. Northwestern (11/18/17) **Blocks:.....** 1, 4x, last vs. Boston College (11/19/17)

SEASON HIGHS Points14 vs. South Alabama (11/16/17)

Personal: Native of Harare, Zimbabwe who moved with his family to America when he was three.

										SA	UL P	HIRI •	CARE	ER S	STAT	ISTICS	<u> </u>							
					Total		3	3-Poin	ıt	F	-Thro	w	Re	ebour	ıds									
GP	GS	Min	Avg	FG	FGA	Pct	FG	FGA	Pct	FT	FTA	Pct	Off	Def	Tot	Avg	PF	FO	Ast	TO	Blk	Stl	Pts	Avg
24	1	150	6.3	14	39	-359	8	27	.296	8	13	.615	7	14	21	0.9	15	0	4	7	2	5	44	1.8
5	5	146	29.2	12	33	.364	3	17	.176	7	7	1.000	8	19	27	5.4	10	1	6	7	2	4	34	6.8
29	6	296	10.2	26	72	.361	11	44	.250	15	20	.750	15	33	48	1.7	25	1	10	14	4	9	78	2.7
	24 5	24 1 5 5	24 1 150 5 5 146	24 1 150 6.3 5 5 146 29.2	GP GS Min Avg FG 24 1 150 6.3 14 5 5 146 29.2 12	24 1 150 6.3 14 39 5 5 146 29.2 12 33	GP GS Min Avg FG FGA Pct 24 1 150 6.3 14 39 .359 5 146 29.2 12 33 .364	GP GS Min Avg FG FGA PC FG 24 1 150 6.3 14 39 .359 8 5 146 29.2 12 33 .364 3	GP GS Min Avg FG FGA Pct FG FGA 24 1 150 6.3 14 39 .359 8 27 5 146 29.2 12 33 .364 3 17	GP GS Min Avg FG FGA PCt FG FGA PCt 24 1 150 6.3 14 39 .359 8 27 .296 5 146 29.2 12 33 .364 3 17 .176	FGP GS Min Avg FG FGA Pct FG FGA Pct FT 24 1 150 6.3 14 39 .359 8 27 .296 8 5 5 146 29.2 12 33 .364 3 17 .176 7	Second	Second Column Second Colum	Total Secondary Total Total Secondary Total Total	Second Column Second Colu	Total Secondary Tot	Second	GP GS Min Avg FG FGA Pct FG FGA Pct FT FTA Pct Off Def Tot Avg PF 24 1 150 6.3 14 39 .359 8 27 .296 8 13 .615 7 14 21 0.9 15 5 146 29.2 12 33 .364 3 17 .176 7 7 1.000 8 19 27 5.4 10	Total 3-Point F-Throw Rebounds Results Resul	Total 3-Point F-Throw Rebounds Red Red	Second	Total 3-Point F-Throw Rebounds Report Report	Second	F-Throw Rebounds Responsible Respons



CHRIS KUHAR Freshman • Guard 6-1 • 175 Philadelphia, Pa. • Roman Catholic



2017-18 (Season Notes): Came in for final minute of game against Saint Peter's... Registered a rebound.

Personal: Played high school basketball at Roman Catholic... Team went 20-6 and advanced to state tournament as a senior... Also played football... Son of Tom and Maureen... Uncle ran track and field for La Salle.

	SEASON/CAREER HIGHS
Points	
Minutes	1 vs. Saint Peter's (11/11/17)
FGM	
FGA	
	••••••
FTA	•••••
Rebounds	1 vs. Saint Peter's (11/11/17)
Steals	•••••

											CHR	RIS K	UHAR	• CAF	REE	R STA	TISTI	<u>cs</u>							
						Total		3	-Poin	t	F	-Throv	v	Re	ebou	nds									
Year	GP	GS	Min	Avg	FG	FGA	Pct	FG	FGA	Pct	FT	FTA	Pct	Off	Def	Tot	Avg	PF	FO	Ast	TO	Blk	Stl	Pts	Avg
2017-18	1	0	1	1.0	0	0	.000	0	0	.000	0	0	.000	0	1	1	1.0	0	0	0	0	0	0	0	0.0
TOTAL	1	0	1	1.0	0	0	.000	0	0	.000	0	0	.000	0	1	1	1.0	0	0	0	0	0	0	0	0.0



B.J. JOHNSON R-Senior • Guard/Forward 6-7 • 200 Philadelphia, Pa. • Lower Merion (Syracuse)

2017-18 (Season Notes): Three straight double-doubles to begin year, matching career total entering the season in the category... Season-best 30 points and 11 boards in win over South Alabama... Had 22 of his 30 points in first half... Also registered three steals... Put together second consecutive double-double performance, totalling 20 points and 14 rebounds in 42 minutes of action against Penn... Pulled down career-high 14 rebounds before fouling out in second overtime period... Registered fourth career double-double with 15 points and 11 rebounds in season opener against Saint Peter's... Went 6-for-13 from field and also had a steal in 38 minutes of action.

2016-17 (17.6 ppg/6.3 rpg): First Team All-Philadelphia Big 5... Second Team NABC All-District... Two-time Atlantic 10 Player of the Week... Played in 29 contests and started 28, averaging 32.6 minutes per game to rank second on team... Led Explorers in both scoring and rebounding, the totaling 23 points and 11 rebounds in triple overtime win at Mercer (12/22)... Backed that up Tournament game against Davidson (3/9).

first player to do so since 2010-11 (Aaric Murray)... Also ranked second on team in blocked shots (14) and third in steals (33)... Became 30th player in school history to score 500 or more points in a single season... Scored in double figures 26 times, including nine games of 20 or more points... Had 23 points and eight rebounds in La Salle debut at Temple (11/11)... Scored 24 points including 9-for-9 from free-throw line against Texas Southern (11/19)... Consecutive 22-point, nine rebound efforts in wins over Patriot League opponents Lehigh and Bucknell (11/30, 12/3)... Registered career-high 35 points in home win over Florida Gulf Coast (12/17)... Played career-high 52 minutes, with another double-double (14 points, 12 rebounds) at Dayton (12/30)... Scored 28 points and grabbed 11 boards for third double-double of season in win over Massachusetts (2/1)... Missed game against George Mason (2/4) due to injury... Returned in road win at Fordham (2/8), tallying 26 points... Finished season with back-to-back 19-point efforts against Fordham (3/4) and in A-10

2015-16: Redshirt after transferring from Syracuse.

4 vs. Boston College (11/19/17)
8 vs. Boston College (11/19/17)
9 vs. Boston College (11/19/17)
14 at Penn (11/13/17)
1 at Penn (11/13/17)
3, 2x, last vs. Northwestern (11/18/17)
1 at Penn (11/13/17)
ER HIGHS (* AT SYRACUSE)
35 vs. Florida Gulf Coast (12/17/16)
52 at Mercer (12/22/16)
10, 2x, last vs. South Alabama (11/16/17)
20, 2x, last at Penn (11/13/17)
5 at Massachusetts (2/26/17)
13 at Massachusetts (2/26/17)
14 vs. Florida Gulf Coast (12/17/16)
14 at Penn (11/13/17)
4 vs. Kennesaw State (11/14/14)*
4 vs. Florida Gulf Coast (12/17/16)
3 at Temple (11/11/16)

SEASON HIGHS Points 30 vs. South Alabama (11/16/17) **Minutes**42 at Penn (11/13/17) **FGM**10 vs. South Alabama (11/16/17)

FGA.....20 at Penn (11/13/17)


2014-15 (at Syracuse, 4.3 ppg./3.3 rpg.): Johnson played in 25 games for the Orange and started four contests ... Averaged 4.3 ppg. and 3.3 rpg...He tallied a career-high 19 points and nine rebounds in the season opener against Kennesaw State ... He scored eight points and recorded five rebounds in the home victory against Hampton ... Johnson recorded seven rebounds in the 2K Classic matchup with Cal ... He made his first collegiate start versus Loyola and finished with six points, nine rebounds and three assists in 31 minutes of action ... The next time out he had six points and eight rebounds in the home victory against Holy Cross ... Johnson scored eight points and hauled in six boards against Colgate ... In a victory at Boston College, Johnson accumulated 12 points and four rebounds while logging a career-high 34 minutes ... He converted a personal-best four 3-pointers versus the Eagles ... Johnson was 3-of-5 from the field, including 3-of-4 on 3-pointers and made both free throw attempts in an 11-point showing against Pittsburgh ... He equaled his career-best scoring outburst by tallying 19 at #9/8 Notre Dame ... He added six rebounds.

2013-14 (at Syracuse, 1.4 ppg./0.9 rpg.): Appeared in 10 games off the bench... Averaged 1.4 ppg. and 0.9 rpg... He scored seven points and blocked two shots in his collegiate debut against Cornell ... Johnson pulled down a season-high three rebounds against Binghamton ... He had two rebounds against Western Michigan in the first round of the NCAA tournament ... He earned a spot on Syracuse Athletic Director Honor Roll following the Fall 2013 semester.

High School: Johnson was rated the 17th small forward and 82nd overall prospect on the 2013 ESPN 100 ... Rivals.com ranked him as the 24th-best small forward and 136th overall ... Johnson was rated 20th among small forwards and 89th overall by Scout.com ... He went to Lower Merion High School, the same school that Kobe Bryant attended ... In 2011-12, Johnson helped Lower Merion to a 28-4 record under coach Gregg Downer ... Johnson averaged 15.8 points per game as a junior ... He attended the 2012 Summer Nike Skills Camp ... In 2012-13, Johnson led Lower Merion to a 30-3 record and a Pennsylvania Class AAAA state title ... He was named First Team Class AAAA All-State by the Pennsylvania Sports Writers ... In the season opener, he posted 28 points against national power Neumann-Goretti .. Johnson averaged 19.2 points in five Class AAA playoff games ... He produced another double-double with 22 points and 11 rebounds in the Aces' state-title clinching, 63-47 win over Chester, ending Chester's 78-game win streak against in-state opponents .

Personal: Major is marketing...Full name is Robert Johnson...Father, Bob, was a four-year letterwinner for La Salle from 1986-90 who scored 878 career points and helped the Explorers to three NCAA Tournaments (1988, 1989, 1990) and the NIT Finals (1987).

											B.J.	JOHI	NSON •	CAR	EER	STA	TISTIC	CS							
						Total		3	-Poin	t	F	-Thro	N	Re	ebour	nds									
Year	GP	GS	Min	Avg	FG	FGA	Pct	FG	FGA	Pct	FT	FTA	Pct	Off	Def	Tot	Avg	PF	FO	Ast	TO	Blk	Stl	Pts	Avg
2013-14*	10	0	55	5.5	6	24	.250	2	16	.125	О	0	.000	3	6	9	0.9	6	0	2	4	3	1	14	1.4
2014-15*	25	4	366	14.6	35	114	.307	16	61	.262	18	25	.720	26	53	79	3.2	26	0	12	17	5	14	104	4.2
2015-16												R	edshirted												
2016-17	29	28	945	32.6	168	374	.449	64	177	.362	109	130	.838	39	144	183	6.3	71	0	28	68	14	33	509	17.6
2017-18	5	5	186	37.6	42	81	.519	9	20	.450	21	27	.778	20	28	48	9.6	9	1	1	17	2	10	114	22.8
OVERALL	69	37	1554	22.5	251	593	.423	91	274	.332	148	182	.813	88	231	319	4.6	112	1	43	106	24	58	741	10.7
*Stats whil	e at	Syra	cuse l	Iniver	sity																				-



DAJOUR JOSEPH Freshman • Guard/Forward 6-6 • 207 Fort Lauderdale, Fla. • Combine Academy (N.C.)



2017-18 (Season Notes): Saw action in first collegiate game, recording a field goal attempt against Saint Peter's.

High School: Spent post-graduate year at Combine Academy in Charlotte, N.C... Played high school basketball at Boyd Anderson in Lauderdale Lakes, Fla., the same high school that produced NBA Hall of Famer Mitch Richmond and former Philadelphia Eagle Asante Samuel... Averaged 9.2 points and 5.0 rebounds for Boyd as a senior, and played in the South Florida All-Star Basketball Classic at conclusion of season... Earned All-Broward County Honorable Mention accolades following junior year...

	SEASON/CAREER HIGHS
Points	
FGM	
3PM	
	1 vs. Boston College (11/19/17)
FTM	
FTA	••••••
Rebounds	••••••

Named Player to Watch by Miami Herald prior to junior season... As a sophomore, helped Cobras to 25-6 record and an appearance in the Florida High School Athletic Association 7A State Semifinals.

										ļ	DAJO	UR J	OSEPI	l • CA	REE	R ST	ATIST	ICS							
						Total		3	-Poin	t	F	-Thro	N	Re	bour	ıds									
Year	GP	GS	Min	Avg	FG	FGA	Pct	FG	FGA	Pct	FT	FTA	Pct	Off	Def	Tot	Avg	PF	FO	Ast	TO	Blk	Stl	Pts	Avg
2017-18	3	0	3	1.0	0	2	.000	0	1	.000	0	0	.000	0	0	0	0.0	0	0	0	0	0	0	0	0.0
TOTAL	3	0	3	1.0	0	2	.000	0	1	.000	0	0	.000	0	0	0	0.0	0	0	0	0	0	0	0	0.0



TRACI CARTER Junior • Guard 6-1 • 175 Philadelphia, Pa. • Life Center Academy (N.J.) (Marquette)



2017-18 (Season Notes): Will sit out 2017-18 season due to NCAA transfer rules.

2016-17 (at Marquette): Played in eight games, including four starts, before announcing his decision to transfer... Scored seven points in the season opener against Vanderbilt (Nov. 11) at the Veteran's Classic and added four rebounds and five assists without a turnover... Scored nine points in 20 minutes against Houston Baptist (Nov. 26) and had six assists with zero turnovers.

2015-16 (at Marquette): Earned team's Most Assists Award... Played in 33 games, making 19 starts while averaging 23.9 minutes per outing... Made NCAA debut in the season opener against Belmont (Nov. 13), recording five points and five assists in 14 minutes... Made first career start in an 81-80 win over LSU (Nov. 23) at the Legends Classic in Brooklyn, recording nine assists... Scored 13 points over 42 minutes to help team capture the Legends Classic championship against Arizona State (Nov. 24)... Notched 10 assists against Grambling State (Dec. 2) in 26 minutes of action... Was a perfect 4-of-4 from the floor and knocked down his only 3-point attempt for 10 points against Maine (Dec. 5), and also recorded seven assists, seven rebounds and four steals... Recorded eight points, six assists and four rebounds in a win against San Jose State (Dec. 8)... Tallied six points while adding six assists and four rebounds to winning effort over Presbyterian (Dec. 27)... Netted 10 points and notched five dimes in a loss at Villanova (Jan. 13)... Scored a career-high 15 points, on 5-of-7 shooting from behind the 3-point line in win vs. Butler (Jan. 30)... Dropped 12 points and recorded five helpers in MU's double overtime victory over Providence (Feb. 10)... Recorded his second double-digit assist game of the year with 10 dimes against No. 1 Villanova (Feb. 27).

High School: Earned the 90th spot in the national rankings for the Class of 2015 by Rivals.com... Rated as the 18th best point guard in the class by FOXSports.com... Completed his prep career at Life Center Academy in Burlington, N.J. under head coach Pervis Ellison... Averaged 16.0 points, 7.0 assists, 5.0 rebounds and 4.0 steals per game in 2014-15 and was tabbed first team all-independent... Was also a McDonald's All-American Game nominee and was named the program's most valuable player... Helped Life Center Academy to over 40 victories in his two seasons and the team claimed the top ranking among independent teams within the state of New Jersey... Concluded his prep career with over 1,000 points and was tabbed the top player in the Hoop Hall Classic... Began his career at Roman Catholic High School in Philadelphia, Pa... Averaged 7.6 points per game for the Cahillites as a sophomore and competed on the AAU circuit for We-R1 and the squad claimed the Under Armour Association Championship in 2014.

Personal: Son of Ladon Carr and Tracey Carter... Has three brothers (Eric, Evan and Semaj) and three sisters (Teana, Sonya and Andrea).



CIAN SULLIVAN R-Freshman • Center 7-2 • 215 Tralee, Ireland • St. Andrew's Prep (R.I.)



2017-18 (Season Notes): Scored first point of collegiate career and also had first blocked shot against No. 20 Northwestern... Grabbed a rebound in collegiate debut against Saint Peter's.

2016-17: Redshirt.

High School: Played prep basketball at St. Andrew's in Rhode Island...Originally from Tralee, Ireland and attended Mercy Mounthawk Secondary School.

S	EASON/CAREER HIGHS
Points	1 vs. Northwestern (11/18/17)
Minutes	2 vs. Saint Peter's (11/11/17)
FGM	••••••
FGA	•••••
3PM	
	••••••
	1 vs. Saint Peter's (11/11/17)
Steals	••••••
	1 vs. Northwestern (11/18/17)

Personal: Only eighth Irish men's basketball player to sign NLI in United States, and first from County Kerry.

											CIAN	I SUL	LIVAN	• CA	REE	R ST	ATIST	<u>ICS</u>							
						Total		3	-Poin	t	F	-Throv	v	Re	ebou	nds									
Year	GP	GS	Min	Avg	FG	FGA	Pct	FG	FGA	Pct	FT	FTA	Pct	Off	Def	Tot	Avg	PF	FO	Ast	TO	Blk	Stl	Pts	Avg
2017-18	4	0	4	1.0	0	0	.000	0	0	.000	1	2	.500	0	1	1	0.3	0	0	0	1	1	0	1	0.3
TOTAL	4	0	4	1.0	0	0	.000	0	0	.000	1	2	.500	0	1	1	0.3	0	0	0	1	1	0	1	0.3



2017-18 La Salle Men's Basketball La Salle Combined Team Statistics (as of Nov 19, 2017) All games



RECORD:	OVERALL	HOME	AWAY	NEUTRAL
ALL GAMES	3-2	2-0	1-0	0-2
CONFERENCE	0-0	0-0	0-0	0-0
NON-CONFERENCE	3-2	2-0	1-0	0-2

					Total		3-Poir	nt	F-Thr	WC		Rebou	nds									
##	Player	gp-gs	min	avg	fg-fga	fg%	3fg-fga	3fg%	ft-fta	ft%	off	def	tot	avg	pf	dq	а	to	blk	stl	pts	avg
20	JOHNSON, B.J.	5-5	188	37.6	42-81	.519	9-20	.450	21-27	.778	20	28	48	9.6	9	1	1	17	2	10	114	22.8
00	POWELL, Pookie	5-5	187	37.4	26-70	.371	9-31	.290	8-10	.800	3	20	23	4.6	7	0	16	10	2	2	69	13.8
02	STUKES, Amar	5-5	187	37.4	11-31	.355	2-12	.167	12-13	.923	1	11	12	2.4	6	0	14	6	1	7	36	7.2
13	PHIRI, Saul	5-5	146	29.2	12-33	.364	3-17	.176	7-7	1.000	8	19	27	5.4	10	1	6	7	2	4	34	6.8
10	DEAS, Isiah	5-0	75	15.0	10-27	.370	4-15	.267	8-10	.800	2	8	10	2.0	4	0	2	5	1	3	32	6.4
05	WASHINGTON, Tony	5-5	119	23.8	10-20	.500	0-0	.000	5-9	.556	2	22	24	4.8	16	1	2	8	3	1	25	5.0
04	BROOKINS, Miles	5-0	60	12.0	10-14	.714	0-0	.000	5-5	1.000	2	6	8	1.6	12	0	4	2	2	0	25	5.0
01	SHULER, Johnnie	5-0	66	13.2	3-11	.273	2-9	.222	3-6	.500	1	7	8	1.6	3	0	6	2	0	2	11	2.2
03	MOULTRIE, Jamir	3-0	13	4.3	2-4	.500	1-3	.333	0-0	.000	0	1	1	0.3	2	0	0	0	0	1	5	1.7
31	SULLIVAN, Cian	4-0	4	1.0	0-0	.000	0-0	.000	1-2	.500	0	1	1	0.3	0	0	0	1	1	0	1	0.3
14	KUHAR, Chris	1-0	1	1.0	0-0	.000	0-0	.000	0-0	.000	0	1	1	1.0	0	0	0	0	0	0	0	0.0
11	COONEY, Kyle	1-0	1	1.0	0-0	.000	0-0	.000	0-0	.000	0	0	0	0.0	1	0	0	0	0	0	0	0.0
23	JOSEPH, Dajour	3-0	3	1.0	0-2	.000	0-1	.000	0-0	.000	0	0	0	0.0	0	0	0	0	0	0	0	0.0
	Team										9	10	19									
	Total	5	1050		126-293	.430	30-108	.278	70-89	.787	48	134	182	36.4	70	3	51	58	14	30	352	70.4
	Opponents	5	1050		129-300	.430	44-111	.396	46-64	.719	48	130	178	35.6	88	-	64	69	13	25	348	69.6

TEAM STATISTICS	LAS	OPP
SCORING	352	348
Points per game	70.4	69.6
Scoring margin	+0.8	-
FIELD GOALS-ATT	126-293	129-300
Field goal pct	.430	.430
3 POINT FG-ATT	30-108	44-111
3-point FG pct	.278	.396
3-pt FG made per game	6.0	8.8
FREE THROWS-ATT	70-89	46-64
Free throw pct	.787	.719
F-Throws made per game	14.0	9.2
REBOUNDS	182	178
Rebounds per game	36.4	35.6
Rebounding margin	+0.8	-
ASSISTS	51	64
Assists per game	10.2	12.8
TURNOVERS	58	69
Turnovers per game	11.6	13.8
Turnover margin	+2.2	-
Assist/turnover ratio	0.9	0.9
STEALS	30	25
Steals per game	6.0	5.0
BLOCKS	14	13
Blocks per game	2.8	2.6
ATTENDANCE	4310	2073
Home games-Avg/Game	2-2155	1-2073
Neutral site-Avg/Game	-	2-0

STEALS			•	DU .	20
Steals per game			6	.0	5.0
BLOCKS			•	14	13
Blocks per game			2	.8	2.6
ATTENDANCE			431	10	2073
Home games-Avg/Gam	ne		2-215	55	1-2073
Neutral site-Avg/Game				-	2-0
Score by Periods	1st	2nd	ОТ	OT2	Totals
La Salle	153	174	8	17	352
Opponents	148	179	8	13	348

Date	Opponent		Score	Att.
11/11/17	SAINT PETER'S	W	61-40	2822
11/13/17	at Penn	Wo2	75-71	2073
11/16/17	SOUTH ALABAMA	W	81-73	1488
11/18/17	vs Northwestern	L	74-82	0
11/19/17	vs Boston College	L	61-82	0

^{* -} Conference game





#00 POWELL, Pookie

				Tota	ıl	3-Point	ers	Free th	rows		Rebou	nds								
Opponent	Date	gs	min	fg-fga	pct	3fg-fga	pct	ft-fta	pct	off	def	tot	avg	pf	а	t/o	blk	stl	pts	avg
SAINT PETER'S	11/11/17	*	35	6-9	.667	4-7	.571	2-2	1.000	1	4	5	5.0	1	2	3	0	1	18	18.0
at Penn	11/13/17	*	48	7-20	.350	0-4	.000	3-4	.750	1	5	6	5.5	2	2	2	1	1	17	17.5
SOUTH ALABAMA	11/16/17	*	37	4-12	.333	2-4	.500	0-0	.000	1	5	6	5.7	3	4	2	0	0	10	15.0
vs Northwestern	11/18/17	*	32	3-11	.273	1-5	.200	1-2	.500	0	3	3	5.0	0	5	1	0	0	8	13.3
vs Boston College	11/19/17	*	35	6-18	.333	2-11	.182	2-2	1.000	0	3	3	4.6	1	3	2	1	0	16	13.8
Totals		5	187	26-70	.371	9-31	.290	8-10	.800	3	20	23	4.6	7	16	10	2	2	69	13.8

Games played: 5 Minutes/game: 37.4 Points/game: 13.8 FG Pct: 37.1 3FG Pct: 29.0 FT Pct: 80.0 Rebounds/game: 4.6 Assists/game: 3.2 Turnovers/game: 2.0 Assist/turnover ratio: 1.6 Steals/game: 0.4 Blocks/game: 0.4

#01 SHULER, Johnnie

			Tota	ıl	3-Point	ters	Free th	rows		Rebou	nds								
Opponent	Date g	s min	fg-fga	pct	3fg-fga	pct	ft-fta	pct	off	def	tot	avg	pf	а	t/o	blk	stl	pts	avg
SAINT PETER'S	11/11/17	19	0-3	.000	0-3	.000	1-2	.500	0	3	3	3.0	0	1	0	0	2	1	1.0
at Penn	11/13/17	5	0-0	.000	0-0	.000	2-4	.500	0	1	1	2.0	0	0	0	0	0	2	1.5
SOUTH ALABAMA	11/16/17	15	0-1	.000	0-1	.000	0-0	.000	0	1	1	1.7	3	3	1	0	0	0	1.0
vs Northwestern	11/18/17	9	1-2	.500	0-1	.000	0-0	.000	0	0	0	1.3	0	0	0	0	0	2	1.3
vs Boston College	11/19/17	18	2-5	.400	2-4	.500	0-0	.000	1	2	3	1.6	0	2	1	0	0	6	2.2
Totals	(66	3-11	.273	2-9	.222	3-6	.500	1	7	8	1.6	3	6	2	0	2	11	2.2

Games played: 5 Minutes/game: 13.2 Points/game: 2.2 FG Pct: 27.3 3FG Pct: 22.2 FT Pct: 50.0 Rebounds/game: 1.6 Assists/game: 1.2 Turnovers/game: 0.4 Assist/turnover ratio: 3.0 Steals/game: 0.4

#02 STUKES, Amar

				Tota	1	3-Point	ers	Free th	rows		Rebou	nds								
Opponent	Date	gs	min	fg-fga	pct	3fg-fga	pct	ft-fta	pct	off	def	tot	avg	pf	а	t/o	blk	stl	pts	avg
SAINT PETER'S	11/11/17	*	32	2-6	.333	1-4	.250	0-1	.000	0	3	3	3.0	1	5	2	0	2	5	5.0
at Penn	11/13/17	*	50	2-6	.333	0-2	.000	8-8	1.000	0	4	4	3.5	1	2	1	1	1	12	8.5
SOUTH ALABAMA	11/16/17	*	37	3-7	.429	1-2	.500	1-1	1.000	1	2	3	3.3	0	5	1	0	1	8	8.3
vs Northwestern	11/18/17	*	36	3-9	.333	0-4	.000	3-3	1.000	0	1	1	2.8	3	1	1	0	2	9	8.5
vs Boston College	11/19/17	*	32	1-3	.333	0-0	.000	0-0	.000	0	1	1	2.4	1	1	1	0	1	2	7.2
Totals		5	187	11-31	.355	2-12	.167	12-13	.923	1	11	12	2.4	6	14	6	1	7	36	7.2

Games played: 5 Minutes/game: 37.4 Points/game: 7.2 FG Pct: 35.5 3FG Pct: 16.7 FT Pct: 92.3 Rebounds/game: 2.4 Assists/game: 2.8 Turnovers/game: 1.2 Assist/turnover ratio: 2.3 Steals/game: 1.4 Blocks/game: 0.2





#03 MOULTRIE, Jamir

			Tot	al	3-Poin	ters	Free th	irows		Rebou	nds								
Opponent	Date g:	s min	fg-fga	pct	3fg-fga	pct	ft-fta	pct	off	def	tot	avg	pf	а	t/o	blk	stl	pts	avg
SAINT PETER'S	11/11/17	2	1-1	1.000	1-1	1.000	0-0	.000	0	1	1	1.0	0	0	0	0	0	3	3.0
at Penn	11/13/17	dnp	-	-	-	-	-	-	-	-	-	-	-	-	-	-	-	-	-
SOUTH ALABAMA	11/16/17	dnp	-	-	-	-	-	-	-	-	-	-	-	-	-	-	-	-	-
vs Northwestern	11/18/17	3	1-1	1.000	0-0	.000	0-0	.000	0	0	0	0.5	0	0	0	0	1	2	2.5
vs Boston College	11/19/17	8	0-2	.000	0-2	.000	0-0	.000	0	0	0	0.3	2	0	0	0	0	0	1.7
Totals	C	13	2-4	.500	1-3	.333	0-0	.000	0	1	1	0.3	2	0	0	0	1	5	1.7

Games played: 3 Minutes/game: 4.3 Points/game: 1.7 FG Pct: 50.0 3FG Pct: 33.3

Rebounds/game: 0.3 Steals/game: 0.3

#04 BROOKINS, Miles

			Tota	al	3-Point	ters	Free th	nrows		Rebou	nds								
Opponent	Date gs	min	fg-fga	pct	3fg-fga	pct	ft-fta	pct	off	def	tot	avg	pf	а	t/o	blk	stl	pts	avg
SAINT PETER'S	11/11/17	15	3-3	1.000	0-0	.000	1-1	1.000	0	0	0	0.0	4	2	1	0	0	7	7.0
at Penn	11/13/17	14	2-3	.667	0-0	.000	2-2	1.000	1	2	3	1.5	2	1	0	0	0	6	6.5
SOUTH ALABAMA	11/16/17	6	1-2	.500	0-0	.000	0-0	.000	0	1	1	1.3	0	0	0	1	0	2	5.0
vs Northwestern	11/18/17	14	3-3	1.000	0-0	.000	2-2	1.000	0	2	2	1.5	4	1	0	0	0	8	5.8
vs Boston College	11/19/17	11	1-3	.333	0-0	.000	0-0	.000	1	1	2	1.6	2	0	1	1	0	2	5.0
Totals	0	60	10-14	.714	0-0	.000	5-5	1.000	2	6	8	1.6	12	4	2	2	0	25	5.0

Games played: 5 Minutes/game: 12.0 Points/game: 5.0 FG Pct: 71.4 FT Pct: 100.0 Rebounds/game: 1.6 Assists/game: 0.8 Turnovers/game: 0.4 Assist/turnover ratio: 2.0 Blocks/game: 0.4

#05 WASHINGTON, Tony

				Tota	I	3-Point	ers	Free th	rows		Rebou	nds								
Opponent	Date	gs	min	fg-fga	pct	3fg-fga	pct	ft-fta	pct	off	def	tot	avg	pf	а	t/o	blk	stl	pts	avg
SAINT PETER'S	11/11/17	*	23	2-6	.333	0-0	.000	3-4	.750	0	3	3	3.0	3	0	2	0	0	7	7.0
at Penn	11/13/17	*	36	2-3	.667	0-0	.000	0-2	.000	1	8	9	6.0	5	0	2	3	0	4	5.5
SOUTH ALABAMA	11/16/17	*	9	0-1	.000	0-0	.000	2-2	1.000	0	3	3	5.0	1	0	1	0	1	2	4.3
vs Northwestern	11/18/17	*	27	4-6	.667	0-0	.000	0-1	.000	1	2	3	4.5	4	0	2	0	0	8	5.3
vs Boston College	11/19/17	*	24	2-4	.500	0-0	.000	0-0	.000	0	6	6	4.8	3	2	1	0	0	4	5.0
Totals		5	119	10-20	.500	0-0	.000	5-9	.556	2	22	24	4.8	16	2	8	3	1	25	5.0

Games played: 5 Minutes/game: 23.8 Points/game: 5.0 FG Pct: 50.0 FT Pct: 55.6 Rebounds/game: 4.8 Assists/game: 0.4 Turnovers/game: 1.6 Assist/turnover ratio: 0.3 Steals/game: 0.2 Blocks/game: 0.6





#10 DEAS, Isiah

			Tota	al	3-Point	ters	Free th	rows		Rebou	nds								
Opponent	Date gs	s min	fg-fga	pct	3fg-fga	pct	ft-fta	pct	off	def	tot	avg	pf	а	t/o	blk	stl	pts	avg
SAINT PETER'S	11/11/17	12	1-1	1.000	0-0	.000	0-0	.000	0	1	1	1.0	0	1	0	0	1	2	2.0
at Penn	11/13/17	8	0-1	.000	0-0	.000	2-2	1.000	0	2	2	1.5	1	0	1	0	0	2	2.0
SOUTH ALABAMA	11/16/17	25	5-13	.385	3-10	.300	2-3	.667	0	0	0	1.0	2	0	1	0	0	15	6.3
vs Northwestern	11/18/17	15	3-8	.375	1-3	.333	2-3	.667	1	4	5	2.0	0	1	1	1	1	9	7.0
vs Boston College	11/19/17	15	1-4	.250	0-2	.000	2-2	1.000	1	1	2	2.0	1	0	2	0	1	4	6.4
Totals	0	75	10-27	.370	4-15	.267	8-10	.800	2	8	10	2.0	4	2	5	1	3	32	6.4

Games played: 5 Minutes/game: 15.0 Points/game: 6.4 FG Pct: 37.0 3FG Pct: 26.7 FT Pct: 80.0 Rebounds/game: 2.0 Assists/game: 0.4 Turnovers/game: 1.0 Assist/turnover ratio: 0.4 Steals/game: 0.6 Blocks/game: 0.2

#11 COONEY, Kyle

			Tota	l	3-Point	ers	Free th	rows		Rebou	nds								
Opponent	Date g	gs min	fg-fga	pct	3fg-fga	pct	ft-fta	pct	off	def	tot	avg	pf	а	t/o	blk	stl	pts	avg
SAINT PETER'S	11/11/17	1	0-0	.000	0-0	.000	0-0	.000	0	0	0	0.0	1	0	0	0	0	0	0.0
at Penn	11/13/17	dnp	-	-	-	-	-	-	-	-	-	-	-	-	-	-	-	-	-
SOUTH ALABAMA	11/16/17	dnp	-	-	-	-	-	-	-	-	-	-	-	-	-	-	-	-	-
vs Northwestern	11/18/17	dnp	-	-	-	-	-	-	-	-	-	-	-	-	-	-	-	-	-
vs Boston College	11/19/17	dnp	-	-	-	-	-	-	-	-	-	-	-	-	-	-	-	-	-
Totals		0 1	0-0	.000	0-0	.000	0-0	.000	0	0	0	0.0	1	0	0	0	0	0	0.0

Games played: 1 Minutes/game: 1.0

#13 PHIRI, Saul

				Tota		3-Point	ers	Free th	rows		Rebou	nds								
Opponent	Date	gs	min	fg-fga	pct	3fg-fga	pct	ft-fta	pct	off	def	tot	avg	pf	а	t/o	blk	stl	pts	avg
SAINT PETER'S	11/11/17	*	19	1-4	.250	0-2	.000	1-1	1.000	1	2	3	3.0	1	1	0	0	0	3	3.0
at Penn	11/13/17	*	47	4-8	.500	2-4	.500	2-2	1.000	3	8	11	7.0	2	0	3	1	0	12	7.5
SOUTH ALABAMA	11/16/17	*	35	5-11	.455	0-3	.000	4-4	1.000	3	7	10	8.0	5	4	3	0	2	14	9.7
vs Northwestern	11/18/17	*	26	2-5	.400	1-4	.250	0-0	.000	1	0	1	6.3	0	0	1	0	2	5	8.5
vs Boston College	11/19/17	*	19	0-5	.000	0-4	.000	0-0	.000	0	2	2	5.4	2	1	0	1	0	0	6.8
Totals	-	5	146	12-33	.364	3-17	.176	7-7	1.000	8	19	27	5.4	10	6	7	2	4	34	6.8

Games played: 5 Minutes/game: 29.2 Points/game: 6.8 FG Pct: 36.4 3FG Pct: 17.6 FT Pct: 100.0 Rebounds/game: 5.4 Assists/game: 1.2 Turnovers/game: 1.4 Assist/turnover ratio: 0.9 Steals/game: 0.8 Blocks/game: 0.4





#14 KUHAR, Chris

			Tota		3-Point	ers	Free th	rows		Rebou	nds								
Opponent	Date gs	s min	fg-fga	pct	3fg-fga	pct	ft-fta	pct	off	def	tot	avg	pf	а	t/o	blk	stl	pts	avg
SAINT PETER'S	11/11/17	1	0-0	.000	0-0	.000	0-0	.000	0	1	1	1.0	0	0	0	0	0	0	0.0
at Penn	11/13/17	dnp	-	-	-	-	-	-	-	-	-	-	-	-	-	-	-	-	-
SOUTH ALABAMA	11/16/17	dnp	-	-	-	-	-	-	-	-	-	-	-	-	-	-	-	-	-
vs Northwestern	11/18/17	dnp	-	-	-	-	-	-	-	-	-	-	-	-	-	-	-	-	-
vs Boston College	11/19/17	dnp	-	-	-	-	-	-	-	-	-	-	-	-	-	-	-	-	-
Totals	0	1	0-0	.000	0-0	.000	0-0	.000	0	1	1	1.0	0	0	0	0	0	0	0.0

Games played: 1 Rebounds/game: 1.0

Minutes/game: 1.0

#20 JOHNSON, B.J.

				Tota		3-Point	ers	Free th	rows		Rebou	nds								
Opponent	Date	gs	min	fg-fga	pct	3fg-fga	pct	ft-fta	pct	off	def	tot	avg	pf	а	t/o	blk	stl	pts	avg
SAINT PETER'S	11/11/17	*	38	6-13	.462	1-2	.500	2-3	.667	3	8	11	11.0	0	0	4	0	1	15	15.0
at Penn	11/13/17	*	42	9-20	.450	0-3	.000	2-2	1.000	6	8	14	12.5	5	1	8	2	1	20	17.5
SOUTH ALABAMA	11/16/17	*	36	10-17	.588	2-3	.667	8-8	1.000	6	5	11	12.0	2	0	1	0	3	30	21.7
vs Northwestern	11/18/17	*	36	9-15	.600	2-4	.500	2-5	.400	4	3	7	10.8	1	0	2	0	3	22	21.8
vs Boston College	11/19/17	*	36	8-16	.500	4-8	.500	7-9	.778	1	4	5	9.6	1	0	2	0	2	27	22.8
Totals		5	188	42-81	.519	9-20	.450	21-27	.778	20	28	48	9.6	9	1	17	2	10	114	22.8

Games played: 5 Minutes/game: 37.6 Points/game: 22.8 FG Pct: 51.9 3FG Pct: 45.0 FT Pct: 77.8 Rebounds/game: 9.6 Assists/game: 0.2 Turnovers/game: 3.4 Assist/turnover ratio: 0.1 Steals/game: 2.0 Blocks/game: 0.4

#23 JOSEPH, Dajour

			Tota		3-Point	ers	Free th	rows		Rebou	nds								
Opponent	Date gs	min	fg-fga	pct	3fg-fga	pct	ft-fta	pct	off	def	tot	avg	pf	а	t/o	blk	stl	pts	avg
SAINT PETER'S	11/11/17	1	0-1	.000	0-0	.000	0-0	.000	0	0	0	0.0	0	0	0	0	0	0	0.0
at Penn	11/13/17	dnp	-	-	-	-	-	-	-	-	-	-	-	-	-	-	-	-	-
SOUTH ALABAMA	11/16/17	dnp	-	-	-	-	-	-	-	-	-	-	-	-	-	-	-	-	-
vs Northwestern	11/18/17	1	0-0	.000	0-0	.000	0-0	.000	0	0	0	0.0	0	0	0	0	0	0	0.0
vs Boston College	11/19/17	1	0-1	.000	0-1	.000	0-0	.000	0	0	0	0.0	0	0	0	0	0	0	0.0
Totals	0	3	0-2	.000	0-1	.000	0-0	.000	0	0	0	0.0	0	0	0	0	0	0	0.0

Games played: 3 Minutes/game: 1.0 FG Pct: 0.0 3FG Pct: 0.0





#31 SULLIVAN, Cian

			Tota		3-Point	ers	Free th	rows		Rebou	nds								
Opponent	Date gs	min	fg-fga	pct	3fg-fga	pct	ft-fta	pct	off	def	tot	avg	pf	а	t/o	blk	stl	pts	avg
SAINT PETER'S	11/11/17	2	0-0	.000	0-0	.000	0-0	.000	0	1	1	1.0	0	0	1	0	0	0	0.0
at Penn	11/13/17	0	0-0	.000	0-0	.000	0-0	.000	0	0	0	0.5	0	0	0	0	0	0	0.0
SOUTH ALABAMA	11/16/17	dnp	-	-	-	-	-	-	-	-	-	-	-	-	-	-	-	-	-
vs Northwestern	11/18/17	1	0-0	.000	0-0	.000	1-2	.500	0	0	0	0.3	0	0	0	1	0	1	0.3
vs Boston College	11/19/17	1	0-0	.000	0-0	.000	0-0	.000	0	0	0	0.3	0	0	0	0	0	0	0.3
Totals	0	4	0-0	.000	0-0	.000	1-2	.500	0	1	1	0.3	0	0	1	1	0	1	0.3

Games played: 4 Minutes/game: 1.0 Points/game: 0.3 FT Pct: 50.0 Rebounds/game: 0.3 Turnovers/game: 0.3 Blocks/game: 0.3

#TM TEAM

			Tota	I	3-Point	ers	Free th	rows		Rebou	nds								
Opponent	Date gs	s min	fg-fga	pct	3fg-fga	pct	ft-fta	pct	off	def	tot	avg	pf	а	t/o	blk	stl	pts	avg
SAINT PETER'S	11/11/17	0	0-0	.000	0-0	.000	0-0	.000	1	1	2	2.0	0	0	0	0	0	0	0.0
at Penn	11/13/17	0	0-0	.000	0-0	.000	0-0	.000	0	3	3	2.5	0	0	0	0	0	0	0.0
SOUTH ALABAMA	11/16/17	0	0-0	.000	0-0	.000	0-0	.000	1	2	3	2.7	0	0	0	0	0	0	0.0
vs Northwestern	11/18/17	0	0-0	.000	0-0	.000	0-0	.000	3	2	5	3.3	0	0	0	0	0	0	0.0
vs Boston College	11/19/17	0	0-0	.000	0-0	.000	0-0	.000	4	2	6	3.8	0	0	0	0	0	0	0.0
Totals	0	0	0-0	.000	0-0	.000	0-0	.000	9	10	19	3.8	0	0	0	0	0	0	0.0

Games played: 5 Rebounds/game: 3.8

