

CONTACT: Amy (Woodruff) LaBrie, Associate Communications Director 0: (305) 284-3241 | C: (813) 410-1194 LaBrie@miami.edu | @CanesHoops

#### **2015-16 SCHEDULE**

DATE	OPPONENT RA	DIO	TV	TIME
Nov. 4	Dowling (exhibition	)	ESPN3	W, 91-40
Nov. 13	UT Rio Grande Valley	, \$	ESPN3	W, 86-59
Nov. 16	Louisiana	Λ	RSN	W, 93-77
Puerto F	Rico Tip-Off			
Nov. 19	Mississippi State	Λ	ESPN2	5 p.m.
Nov. 20	Texas Tech / Utah	\$	ESPNU	5/7 p.m.
Nov. 22	Butler, Minnesota, Miss	souri S	tate, Tem	ple\$
Nov. 27	Northeastern	Λ	ESPN3	4 p.m.
Dec. 1	at Nebraska	Λ	ESPNU	9 p.m.
Dec. 5	Charlotte	\$	ESPN3	4 p.m.
Dec. 8	Florida	Λ	ESPN2	7 p.m.
Dec. 19	Charleston	\$	RSN	2 p.m.
Dec. 22	at La Salle (at Palestr	a) ^	CBSSN	5 p.m.
Dec. 29	Princeton	Λ	ESPN3	7 p.m.
Jan. 2	Syracuse	\$	ACCN	2:30 p.m.
Jan. 9	Florida State	\$	ESPN2	5 p.m.
Jan. 12	at Virginia	\$	ESPNU	7 p.m.
Jan. 16	at Clemson	\$	ACCN	2 p.m.
Jan. 20	at Boston College	\$	RSN	9 p.m.
Jan. 23	Wake Forest	\$	ACCN	12 p.m.
Jan. 25	Duke	\$	ESPN	7 p.m.
Jan. 30	at NC State	\$	ACCN	3 p.m.
Feb. 3	Notre Dame	\$	ESPN2	7 p.m.
Feb. 7	at Georgia Tech	\$	ESPNU	1 p.m.
Feb. 9	Pittsburgh	Λ	ESPNU	7 p.m.
Feb. 14	at Florida State	\$	ESPNU	6:30 p.m.
Feb. 17	Virginia Tech	\$	RSN	9 p.m.
Feb. 20	at North Carolina	\$	CBS	1 p.m.
Feb. 22	Virginia	\$	ESPN	7 p.m.
Feb. 27	Louisville	Λ	ACCN	2 p.m.
March 2	at Notre Dame	\$	ESPN2	7 p.m.
March 5	at Virginia Tech	\$	ACCN	4 p.m.
ACC Tou	rnament, Washing	ton, l	D.C.	

Game times listed in ET and subject to change. Home games played in the BankUnited Center [] Miami's AP / USA Today ranking

March 8-12

RSN - Regional Sports Network ACCN - ACC Network \$ 560 WQAM Radio ^ WHIM 1080 Radio All ACC games on ESPN will also be available on WatchESPN All ACC games on ACCN or RSN will also be available on ESPN3

ESPN/E2/ESPNU

#### **MIAMI MEDIA GUIDE**

Miami did not print media guides again this season. The Canes' stats, notes and almanac are online at: http://gocan.es/mbbnotes.





#### MIAMI **HURRICANES BULLDOGS**

(2-0)

### **LEADERS Points per Game**

Sheldon McClellan, 17.0 Davon Reed, 16.5

#### Rebounds per Game Tonye Jekiri, 8.0

**Assists per Game** Angel Rodriguez, 5.5

### MISSISSIPPI STATE

(1-1)

#### **LEADERS Points per Game** Gavin Ware, 19.5

I.J. Ready, 17.0

### Gavin Ware, 8.5

**Assists per Game** 

I.J. Ready, 5.5

#### **SETTING THE SCENE**

Nov. 19, 2015 | 5 p.m. ET Coliseo Roberto Clemente | San Juan, Puerto Rico

TV: ESPN2 Radio: WHIM 1080 Web: WatchESPN

Coach Jim Larrañaga ranks in the top 60 on the list of winningest coaches all time, and top 15 amongst active coaches vs. major schools. After leading Miami to the 2013 NCAA Sweet 16 Rebounds per Game and winning the school's first ACC regular season and tournament championships, Larrañaga was honored as the AP, Naismith, USBWA Henry Iba, Adolph Rupp Cup and ACC Coach of the Year.



#### THE GAME

Miami opens play in the Puerto Rico Tip-Off on Thursday, Nov. 19 against Mississippi State at 5 p.m. ET. The Canes will face either Texas Tech or Utah in Friday's second round.

#### THE **BROADCASTS**

Catch the game on ESPN2 with Rich Hollenberg and LaPhonso Ellis making the call. Also check out the game on 1080 WHIM Radio with Joe Zagacki, the Voice of the Hurricanes.

#### THE COACH

Head coach Jim Larrañaga has a 563-383 overall record in his 32nd season as a head coach. He is 93-49 in his fifth season at the University of Miami, with a 41-29 mark in ACC play.

THE **POLLS** (as of Nov. 16)

AP: Miami -RV (37), Mississippi State - NR KenPom.com: Miami - 23, Mississippi State - 131 USA TODAY: Miami - RV (2), Mississippi State - NR NCAA RPI: Miami - TBA, Mississippi State - TBA

Home: 0-1

#### THE WEATHER

Projected temperatures on game day: Coral Gables - 86/74; Starkville, Miss. - 68/39

#### THE SERIES

Miami is 2-2 in the all-time series against Mississippi State, which dates back to the 1957-58 season. The Canes are 0-1 at home against the Bulldogs, 1-0 on the road and 1-1 at neutral sites. Miami won the last matchup with Mississippi State, defeating the Bulldogs, 64-58, on Dec. 13, 2007 in Starkville, Miss.

#### MIAMI VS. MISSISSIPPI STATE (2-2)

Away: 1-0

Neutral: 1-	-1	Under Coach L: 0-0	
Since rebir	th in 198	5: 2-1	
12/13/57	L, 66-64	ΝΛ	
12/28/90	W, 74-67	7 N*	
12/11/06	L, 70-52	Н	
12/13/07	W, 64-58	8 A	
* Eastern Airlines Palm Beach Classic			

^Montgomery Classic

#### 2015-16 ROSTER

	NAME	YR.	POS.	HT.	WT.	HOMETOWN   PREVIOUS SCHOOL (S)
0	Ja'Quan Newton	So.	G	6-2	180	Philadelphia, Pa. / Neumann-Goretti HS
Kna	ack for getting into the land	e off the d	ribble lı	mproved d	efensively	over the summer Reserve point guard.
3	Anthony Lawrence, Jr.	Fr.	G	6-7	210	St. Petersburg, Fla. / Lakewood Senior
Ath	letic and can attack the ba	sket with	authority	Son of a	high scho	ool coach PG in high school, small forward at Miami.
5	Davon Reed	Jr.	G	6-6	210	Ewing, N.J. / Princeton Day School (N.J.)
201	5 NIT All-Tournament Tear	n Hit 47	.0% (77-1	64) FG an	d 45.7% (3	37-81) from 3 as a sophomore Guards multiple positions.
	Sheldon McClellan	RSr.	G	6-5	200	Houston, Texas / Texas / Bellaire
Jerr	ry West Award preseason w	atch list	2015 NIT <i>i</i>	All-Tournar	nent Team	2015 ACSMA All-ACC H.M 2015 adidas Nations Prospects Camp.
	James Palmer	So.	G	6-5	202	Washington, D.C. / St. John's College HS
Can	play positions 1-4 Good	d pull-up ji	umper an	d can mak	e 3-pointe	rs Knocked down 5-of-5 3-point attempts at Virginia Tech in 2015.
13	Angel Rodriguez	RSr.	G	5-11	185	Cupey, P.R. / Kansas State / Dr. Krop HS
20	15 ACSMA AII-ACC H.M	Floor gene	ral Voca	al and phy	sical leade	r Scored 20+ points four times in 2014-15.
15	Ebuka Izundu	Fr.	C	6-10	210	Charlotte, N.C. / Victory Christian Center / Nigeria
6-fo	oot-10-inches tall, with 7-3	3 wingspa	n Great	touch aro	und the ba	asket Moved to U.S. in 2013 to pursue basketball career.
20	Mike Robinson	Fr.	G	5-10	170	New Britain, Conn. / New Britain HS
Tea	m's student manager turn	ed walk or	ı Played	l basketba	ll, football	and was on track team in high school Good quickness.
21	Kamari Murphy	RJr.	F	6-8	220	Brooklyn, N.Y. / Oklahoma State / IMG / Lincoln HS
Ехр	losive athlete with pogo-s	tick type h	ops Tal	ces pride ir	n defense .	Can guard positions 1-5 Great straight-line driver.
23	Tonye Jekiri	Sr.	C	7-0	248	Hialeah, Fla. / Champagnat Catholic School / Nigeria
Led	league with 10.9 rebound	ls in ACC g	ames and	9.9 rpg in	all games	ACC All-Defensive Team 11 double-doubles, nine in ACC play.
33	Ivan Cruz Uceda	Sr.	F	6-10	217	Madrid, Spain / Harcum College (Pa.)
Trai	nsformed body losing 20 p	ounds and	dropping	body fat 1	from 24%	to 9% in summer of 2015 Inside-outside player Great shooter.
35	Chris Stowell	So.	F	6-6	190	Exeter, N.H. / Tilton School (N.H.) / Exeter HS
Wal	lk on with good athleticism	Continu	ously imp	roving his	strength	. Speaks English, Spanish, some Italian, Russian, Chinese & Hebrew.

#### **REDSHIRT** (Will sit 2015-16 season after transferring from San Jose State)

**1 Rashad Muhammad\* Jr. G 6-6 160 Las Vegas, Nev. / San Jose State / Bishop Gorman HS** Big-time scorer with deep range ... Led SJSU in scoring two-straight seasons, 13.9 ppg as a sophomore and 13.2 ppg as a rookie.

#### **LARRAÑAGA BY THE NUMBERS**

- 5 Coach Jim Larrañaga is one of five ACC coaches with a Final Four appearance to his credit. In 2006, Larrañaga became the first coach at a mid-major school to take his team to the NCAA Final Four in 27 years.
- 6 In 31 years of coaching, Jim Larrañaga has a winning record in the NCAA Tournament, a 7-5 mark in six appearances.
- 7 Larrañaga is no stranger to the ACC. In his seven seasons as an assistant coach at Virginia, the Cavaliers participated in the NCAA Final Four in 1981 and 1984, won three ACC Championships and finished in the Top 5 of the rankings.
- 10 The 2015-16 marks the 10th anniversary of Larrañaga's Cinderella run to the 2006 NCAA Final Four with George Mason. Both associate head coach Chris Caputo and director of operations James Johnson were on that GMU staff.
- 15 Larrañaga has made 15 postseason appearances in the past 26 years, including six NCAA tournaments.
- 32 Larrañaga is in his 32nd year as a head coach and has successfully transitioned three institutions into successful programs: Miami, Bowling Green and George Mason.
  - 500 Coach L is one of five ACC coaches with 500 or more wins.

#### LARRAÑAGA - WHY MIAMI?

Along with returning to the best basketball conference in the country, Coach L had a few personal reasons for accepting the head coaching job at Miami. Coach's grandfather was from Cuba, where he produced the Larrañaga [lare-en-YAH-ga] cigar. Coach's father was raised in Key West before moving to The Bronx, N.Y., getting married and raising six children. Coach L was raised in The Bronx, but vacationed to Florida as a boy. He also has owned a house in Sarasota - which he bought from Dick Vitale's daughter - and three of his siblings have retired to Florida.

#### **MIAMI IN PUERTO RICO**

Miami has played in four tournaments in Puerto Rico, posting a 9-3 overall record. In Miami's last appearance, the Canes won the 2007-08 Puerto Rico Tip-Off with victories over Marist, VCU and Providence.

#### 1986-87

Puerto Rico Tournament

1/8	vs. Puerto Rico Bayamon	W, 75-54
1/9	vs. Puerto Rico Rio Piedras	W, 111-64
1/10	vs. Radford	W, 66-62

#### 1991-92

San Juan Shootout (San Juan, Puerto Rico)

11/29	vs. Maine	W, 62-57
11/30	vs. Eastern Kentucky	L, 66-61
12/1	vs. Tennessee	W, 72-60

#### 1999-0

San Juan Shootout (San Juan, Puerto Rico)

12/20	vs. UL-Lafayette	L, 66-60
12/21	vs. Detroit-Mercy	W, 68-64
12/22	vs. Illinois State	L. 87-78

#### 2007-08

 Puerto Rico Tip-Off (San Juan, Puerto Rico)

 11/15
 vs. Marist
 W, 85-61

 11/16
 vs. VCU
 W, 69-63

 11/18
 vs. Providence
 W, 64-58

<b>PRONUNCIATIONS</b>	
Players	

33	Ivan Cruz Uceda	E-von Cruise Ew-say-duh
15	Ebuka Izundu	E-boo-kuh E-zoon-do
23	Tonye Jekiri	Tahn-yay Jah-kEEr-EE
21	Kamari Murphy	Kuh-mar-EE
5	Davon Reed	Dave-on
25	Chric Stowall	Stoll

#### Coaches

Jim Larrañaga	LARE-uh-NAY-guh
Chris Caputo	Ca-poo-toe

#### Locations

Cupey, P.R.	kew-pay
Champagnat School	schomp-un-yaht

#### **CLASS BREAKDOWN**

Seniors	Ivan Cruz Uceda, Tonye Jekiri,
	Sheldon McClellan, Angel Rodriguez
Juniors	Kamari Murphy, Davon Reed,
	Rashad Muhammad (RS)
Sophomores	Ja'Quan Newton,
	James Palmer, Chris Stowell
Freshmen	Ebuka Izundu,
	Anthony Lawrence, Mike Robinson

#### **GEOGRAPHIC BREAKDOWN**

Nigeria	Tonye Jekiri
	Ebuka Izundu
Puerto Rico	Angel Rodriguez
Spain	Ivan Cruz Uceda
United States	
Connecticut	Mike Robinson
Florida	Anthony Lawrence, Jr.
Nevada	Rashad Muhammad
New Hampshire	Chris Stowell
New Jersey	Davon Reed
New York	Kamari Murphy
Pennsylvania	Ja'Quan Newton
Texas	Sheldon McClellan
Washington, D.C.	James Palmer

#### WHAT'S BACK FROM 2014-15?

Category	Total	P/G	Pct.
Games Started	139	3.7	.732
Minutes Played	5457	28.7	.706
Points	1882	49.5	.726
Field Goals Made	636	16.7	.724
3-Point FG Made	188	4.9	.644
Free Throws Made	422	11.1	.776
Rebounds	911	24.0	.781
Assists	376	9.9	.770
Steals	162	4.3	.775
Blocks	98	2.6	.778

#### RETURNING LEADERS

Points/Game	Sheldon McClellan	14.5
Field Goals Made	Sheldon McClellan	192
Field Goal Pct.	Tonye Jekiri	50.0
3-Point FG Made	Sheldon McClellan	54
3-Point Pct.	Davon Reed	45.7
Free Throws Made	Angel Rodriguez	114
Free Throw Pct.	Sheldon McClellan	82.4
Rebounds/Game	Tonye Jekiri	9.9
Assists/Game	Angel Rodriguez	3.9
Steals/Game	Angel Rodriguez	1.8
Blocks/Game	Tonve Jekiri	1.4

#### **SERIES VS. MISSISSIPPI STATE**

Overall		2-2
Games at Miami		0-1
Games at Mississipp	oi State	1-0
Games on neutral c	ourts	1-1
Current streak	Miami w	on 1
Last meeting	Dec. 13, 2007. W, 64	4-58
Last Miami win	Dec. 13, 2007. 64	4-58
Last MSU win	Dec. 11, 2006. 70	0-52
Larrañaga at UM vs	. Mississippi State	0-0
Larrañaga all-time	vs. Mississippi State	2-1

#### DID YOU KNOW ...

Coach L became the first Miami coach to win 20+ games in his first two seasons at UM and only the third of 12 UM coaches to post three 20-win seasons.

Former Cane Rick Barry was named one of the Greatest Players in NBA History.

Miami native and former Cane James Jones won the 2010-2011 NBA All-Star Weekend 3-Point Contest and the NBA Championship in the 2011-2012 and 2012-13 seasons.

Six-time NBA All Star Amar'e Stoudemire enrolled at UM in 2013 and took classes to earn his bachelor's degree.

UM is in its 12th season in the ACC.

Coach L led the George Mason Patriots to the 2006 Final Four with big wins over some of basketball's elite teams such as Michigan State, UNC and UConn. He was the first coach to take a mid-major to a Final Four in 27 years (Penn '79) when his team advanced in 2006.

In 14 years at George Mason, Larrañaga led the Patriots to five NCAA Tournament appearances (2011, 2008, 2006, 2001, 1999), including the 2006 Final Four.

Miami basketball received APR (Academic Progress Rate) Public Recognition Awards for being among the top 10 percent in APR in its sport. Miami ranks in the top 10 percent NCAA men's basketball with a 990 APR.

The Miami Department of Athletics recorded a Graduation Success Rate (GSR) of 89 percent. Miami's department-wide GSR is 16th overall among FBS programs. UM has exceeded the NCAA average GSR in each of the last 10 years.

The Canes have averaged 20.0 wins over the last 11 seasons.

The Hurricanes have made at least one trey in 905 of 911 games since the NCAA adopted the 3-point shot in 1986. The last time Miami was held without a 3-pointer was Feb. 26, 2014 at Virginia.

Miami has held 764 of its last 765 opponents to less than 100 points. North Carolina was the last team to score 100+, defeating UM 105-64 on Jan. 31, 2007.

#### **CANES IN THE POLLS IN 2015-16**

	AP	USA TODAY	<u>RPI</u>
Preseason	RV (48)	RV (11)	
11/9	RV (37)	RV (2)	

#### THE LAST TIME OUT - MIAMI VS. LOUISIANA ...

Nov. 16 was the 50th BankUnited Center victory for Coach L (50-19 at the BUC) ... This is the first time Miami has made at least 10 3-pointers in each of the first two games of the season since 2007-08 ... Miami improved to 85-10 all-time at the BUC when scoring 75 or more points ... Miami improved to 48-3 all-time at the BUC when shooting better than 50 percent ... Miami and Louisiana each scored 50 points in the second stanza ... The last time UM notched 90+ points in back-toback outings was in 1989 when Miami defeated Davidson 90-78, then Savannah State 107-98 ... For the second-straight game, Miami's starters were Angel Rodriguez, Sheldon McClellan, Davon Reed, Ivan Cruz Uceda and Tonye Jekiri ... Six players tallied double-digit points for the Canes: Davon Reed (19), Angel Rodriguez (18), Sheldon McClellan (16), Ivan Cruz Uceda (13), Anthony Lawrence Jr., (12), Ja'Quan Newton (11). The last time six players scored in double digits was against Texas Southern on Nov. 14, 2013: James Kelly (17), Donnavan Kirk (15), Rion Brown (13), Manu Lecomte (12), Davon Reed (11), Garrius Adams (10) ... With his 13th point tonight, Angel Rodriguez reached the 500-point mark for his Miami career ... Freshman Anthony Lawrence Jr., tallied 12 points, six rebounds, four assists and two steals in only his second game in Hurricanes uniform ... Junior Davon Reed tied his career high of 19 points, total in which he has now posted five times, the last time being at Pittsburgh (3/4/15) ... Sheldon McClellan's second field goal against Louisiana was his 200th in a Miami uniform ... Ja'Quan Newton tied his career high of five assists, last dished out against Notre Dame (1/17/15).

#### **BALANCED SCORING IN FIRST TWO GAMES**

In the first two games of the 2015-16 season, Miami has had seven players score in double digits, with four players scoring 10+ in both games. Against UT Rio Grande Valley, Sheldon McClellan (18), Ivan Cruz Uceda (16), Davon Reed (14), Ja'Quan Newton (11) and James Palmer (11) notched double-digit points, while Reed (19), Angel Rodriguez (18), McClellan (16), Cruz Uceda (13), Anthony Lawrence Jr. (12) and Newton (11) did against Louisiana.

#### **ROOKIE LAWRENCE JR. LOADS THE STAT LINE**

Freshman Anthony Lawrence Jr. filled his stat line against Louisiana, posting 12 points, six rebounds, four assists, two steals and a block in 25 minutes. He was 3-6 from the field, 1-2 from three and 5-6 at the line.

#### MIAMI AT NEUTRAL SITES UNDER LARRAÑAGA

In Larranaga's first four seasons at The U, Miami is 13-9 in neutral site games.

Year	Record	PPG	FG%	3FG%
2011-12	1-1	82.0	.500 (57-114)	.533 (24-45)
2012-13	5-3	68.0	.418 (190-455)	.347 (60-173)
2013-14	2-2	59.5	.411 (79-192)	.328 (22-67)
2014-15	5-3	66.2	.430 (193-449)	.327 (52-159)
TOTALS	13-9	67.1	.429 (519-1210)	.356 (158-444)

#### **BODY CHANGES FOR CRUZ UCEDA AND JEKIRI**

Seniors Ivan Cruz Uceda and Tonye Jekiri have spent the summer in the weight room. Cruz Uceda has dropped 20 pounds from 237 to 217, and his body fat has slimmed down from 24 percent to nine percent in just a year in Miami. Jekiri has added 20 pounds to his 7-foot frame, now weighing 250 pounds.

#### MIAMI EARNING VOTES IN BOTH NATIONAL POLLS

Miami is garnering votes in both the AP (48) and the USA Today Coaches (11) preseason poll. The Canes are six places out of the Top 25 in the AP poll and 12 positions out in the USA Today poll. Miami was last listed in preseason polls in 2008-09, when the Canes were No. 17 in the AP and No. 16 in USA Today Coaches poll. The 2008-09 team went on to a 19-13 record and NIT appearance.

#### CANES BRING EXPERIENCE TO THE COURT

Miami starts four seniors and a junior, thus entering the year with 16 seasons of collegiate basketball experience. The average age of the starting five is 22.2 years old: Ivan Cruz Uceda: 24, three seasons; Angel Rodriguez: 23, four seasons; Sheldon McClellan: 23, four seasons; Tonye Jekiri: 21, three seasons; Davon Reed: 20, two seasons.

#### FOUR PLAYERS BOAST NCAA TOURNAMENT EXPERIENCE

Senior Tonye Jekiri returns from Miami's 2012-13 ACC Championship and NCAA Sweet 16 team. Sheldon McClellan (Texas), Kamari Murphy (Oklahoma State) and Angel Rodriguez (Kansas State) also have played in the NCAA Tournament, each with their previous schools.

#### McCLELLAN ON JERRY WEST AWARD WATCH LIST

Senior Sheldon McClellan is among the 20 players named to the watch list for the 2016 Jerry West Shooting Guard of the Year Award, the Naismith Memorial Basketball Hall of Fame announced.

As a junior in 2014-15, McClellan's 48.4-percent shooting was the second-best shooting percentage in the nation by a guard in the Power Five conferences, 18th-best shooting percentage by a guard in the nation, 90th-best shooting percentage in the nation among all positions, and the top shooting percentage by a guard in the ACC.

#### **UM SINCE JOINING THE ACC IN 2004-05**

		ACC	ACC	ACC	T Post
Season	<b>Overall</b>	W-L	Rank/Se	ed	Season
2004-05	16-13	7-9	t6/6	0-1	NIT 0-1
2005-06	18-16	7-9	t7/8	1-1	NIT 2-1
2006-07	12-20	4-12	12 / 12	1-1	
2007-08	23-11	8-8	t5/5	1-1	NCAA 1-1
2008-09	19-13	7-9	t7/9	0-1	NIT 1-1
2009-10	20-13	4-12	12 / 12	2-1	
2010-11	21-15	6-10	9/9	1-1	NIT 2-1
2011-12	20-13	9-7	t4/6	1-1	NIT 1-1
2012-13	29-7	15-3	1/1	3-0	NCAA 2-1
2013-14	17-16	7-11	10/10	1-1	
2014-15	25-13	10-8	6/6	1-1	NIT 4-1
2015-16	2-0				

#### SINCE THE ARRIVAL OF COACH L IN 2011-12 ...

(only includes teams while in the ACC, not with previous conference affiliations)

- Miami won ACC regular season and ACC tournament championships in 2013.
- Miami has 29 overall road wins, the most in the conference, leading 28 from North Carolina and Virginia and 26 from Duke.
- Miami has posted a 7-5 combined record against Duke (3-2) and North Carolina (4-3).
- Miami has the fourth-most ACC wins (41) in league play, behind Duke (55), Virginia (52) and North Carolina (50).
- Miami has the fourth-most ACC road wins (19) in league play, behind Duke (24), North Carolina (23) and Virginia (21).
- Miami is tied for the fourth-most ACC home wins (22), behind Duke and Virginia (31), North Carolina (27) and tied with Florida State and NC State (22).
- Miami is one of four schools with six or more wins in the ACC Tournament: North Carolina 7, NC State 7, Miami 6, Florida State 6.
- Miami is one of six ACC schools with a winning record in the NCAA tournament: Duke, Louisville, Miami, North Carolina, NC State, Notre Dame.
- Miami's seeds in the ACC Tournament have been No. 1, No. 6 (2x) and No. 10.
- Miami is one of 10 ACC teams to make an NCAA tournament appearance.
- Miami played in the championship game of the NIT in 2015.
- One ACC Coach of the Year, one ACC Player of the Year, ACC Defensive Player of the Year, one ACC Tournament MVP, four ACC All-Tournament, one first-team All-ACC, one second-team All-ACC, three third-team All-ACC, five honorable mention All-ACC, one ACC All-Rookie Team and four ACC All-Defensive Team selections
- Miami has the most lopsided win over Duke (27 points) and second-most lopsided wins over Boston College (27 points), North Carolina (26 points) and Florida State (24 points) of any ACC team.
- Miami has won eight ACC games by 20 or more points: Boston College (27, 22, 22 and 21), Duke (27), North Carolina (26), Florida State (24) and Virginia Tech (24).

### IN THE FOUR YEARS PRIOR TO THE ARRIVAL OF COACH L (2007-11) ...

- Miami posted the ninth-most ACC wins (25) in the league, ahead of NC State (20), Virginia (21) and Georgia Tech (21).
- Miami recorded 83 overall wins, tied for sixthmost in the ACC.
- Miami's seeds in the ACC Tournament were No. 5, No. 9 (2x) and No. 12.
- Miami was 1-12 combined against Duke and UNC.
- Miami had one first-team All-ACC, one third-team All-ACC, one honorable mention All-ACC, one ACC All-Rookie Team and one ACC Tournament Team selection.

#### **UNIVERSITY OF MIAMI**

### GAME 3 | vs. MISSISSIPPI STATE - Page 4

#### **UM COMMUNICATIONS**

MBB Conta	ct Amy (Wo	oodruff) LaBrie		
	Associate Director of	Communications		
Work/Cell	(305) 284-3241	/ (813) 410-1194		
E-mail	La	LaBrie@miami.edu		
Ass't AD for	Communications	Tom Symonds		
Website	www.Huri	ricaneSports.com		

#### 2015-16 UM OUICK FACTS

2013 TO OM QUICK TAC	.13
Location	Coral Gables, Fla.
Stadium	BankUnited Center
Press Row	305-284-2111
Capacity	7,972
Enrollment	16,188
Founded	1925
Colors	Orange, Green, White
Nickname	Hurricanes
Mascot	Sebastian the Ibis
Conference	Atlantic Coast
President	Julio Frenk
Director of Athletics	Blake James
Address	5821 San Amaro Drive
	Coral Gables, FL 33146

# 2014-15 Overall Record 25-13 Home/Away/Neutral 12-6 / 8-4 / 5-3 2014-15 ACC Record / Finish 10-8 / t-6th Scholarship Players Returning / Lost 7/3 Newcomers 3

Head Coach	Jim Larrañaga
Alma Mater	Providence, 1971
Record at UM	93-49 / 5th season
Overall Record	563-383 / 32nd season

Chris Caputo	Westfield (Mass.) State, '02
Jamal Brunt	Randolph-Macon, '03
Adam Fisher	Penn State, '06, '09
James Johnson	Director of Operations
Jaime Vathielil	Assoc. Director of Operations
Jason Robey	Athletic Trainer
Steve Felde	Strength & Conditioning Coach

#### HISTORY

First Season of Basketball	1926
Overall All-Time Record	965-719
Year UM Joined ACC	2004-05
NCAA Appearances	Seven (6-7)
1960, 1998, 1999, 2000, 200	2, 2008, 2013
Last NCAA Appearance	L, 71-61
Sweet 16 vs. Ma	rquette, 2013
NIT Appearances	12 (11-12)
1961, 1963, 196	4, 1995, 1997 <u>,</u>
2001, 2005, 2006, 200	9, 2011, 2015
Last NIT Appearance (2011)	L, 66-64 (ot)
Championship vs. S	tanford, 2015

#### **COMMUNICATIONS POLICIES**

All interview requests for assistant coaches or athletics department staff members must be approved and cleared by Amy (Woodruff) LaBrie in the UM Communications office. Credential requests are taken via e-mail to LaBrie (LaBrie@miami.edu). Any misuse of credentials will result in removal from the BankUnited Center and the permanent voiding of the credential. The UM locker room is closed at all times. For home games, Coach L and at least one Hurricane player will report to the media room for interviews following the opposing team's press conference.

#### **2015-16 RETURNING STARTERS**

Returnees	Year	Pos.	RPG	APG	PPG
Sheldon McClellan	R-Sr.	G	4.7	1.9	14.5
Angel Rodriguez	R-Sr.	G	2.3	3.9	11.9
Tonye Jekiri	Sr.	F	9.9	1.1	8.6
Davon Reed	Jr.	G	4.0	1.9	8.2

#### **RETURNING NUMBERS FROM 2014-15**

	Min.	Pts.	FGM	3FGM	Reb.	Α	В	S	
Pct.	.706	.726	.724	.644	.781	.770	.778	.775	
Per/G	28.7	49.5	16.7	4.9	24.0	9.9	2.6	4.3	

#### MIAMI PREDICTED TO FINISH FIFTH IN ACC

Miami was predicted to finish fifth out of 15 teams in the Atlantic Coast Conference this season, as announced by the league during Operation ACC Basketball in Charlotte, N.C., Oct. 28. North Carolina was picked to win the league, followed by Virginia, Duke and Notre Dame.

In 2012-13, the Canes were picked to finish fifth, then won the league's regular season and tournament championship. In all four of Larrañaga's seasons at Miami, the Canes have finished the season better than predicted at ACC media day.

Miami's all-time preseason poll breakdowns (votes) and finishes are as follows:

2014-15 - 10th (442) - t-6th	2008-09 - 4th (344) - t-7th
2013-14 - 12th (224) - 10th	2007-08 - 12th (153) - t-5th
2012-13 - 5th (436) - 1st	2006-07 - 11th (173) - 12th
2011-12 - 5th (455) — t-4th	2005-06 - 7th (540) - t-7th
2010-11 - 8th (305) - 9th	2004-05 - 11th (146) - t-6th
2009-10 - 10th (135) - 12th	

#### A TALE OF TWO HALVES

In Miami's first two games, the Canes' offense has improved tremendously in the

	PPG	FG%	3FG%
Second half	54.0	56.9	53.6
First half	35.5	40.7	26.9

#### KAMARI MURPHY SUSPENDED THREE GAMES

Junior forward Kamari Murphy has been suspended for the first three games of the basketball season for a violation of team rules, the school announced Friday, Nov. 13. Murphy will return to action Friday, Nov. 20 for the second-round game of the Puerto Rico Tip-Off.

#### LARRAÑAGA AMONG THE BEST IN COLLEGE BASKETBALL

Entering the 2015-16 season, Coach Larrañaga is tied for 12th on the list of Winningest Active Coaches at Major Schools and is tied for 57th on the NCAA's list of All-Time Winningest Coaches. See page 9 of the notes for a complete listing.

#### RETURNING NUMBERS FOR THE CANES

To open the 2015-16 season, Miami returns at least 70 percent of its scoring, rebounds, assists, steals and blocks from the 2014-15 team.

Returning	Scoring	Rebounds	Assists	Steals	Blocks
2015-16	72.6%	78.1%	77.0%	77.5%	77.8%
2014-15	22.2%	24.0%	28.6%	26.1%	24.2%
2013-14	13.4%	15.5%	0.98%	13.0%	11.3%
2012-13	79.8%	85.6%	82.1 %	83.3%	90.7%

	10+	20+	7+	2+	4+	3+
Player	points	points	rebounds	blocks	assists	steals
Cruz Uceda	2		1			
Izundu						
Jekiri			1			
Lawrence	1					
McClellan	2					1
Murphy						
Newton	2				1	
Palmer	1					
Reed	2					
Rodriguez	1				2	

#### FIRSTS UNDER JIM LARRAÑAGA AT MIAMI

First game: Nov. 11, 2011 vs. Tennessee Tech. W, 69-58.
First starting lineup: Malcolm Grant, Durand Scott, Garrius
Adams, Erik Swoope, Kenny Kadji.
First opening tip: Miami — Kenny Kadji.
First UM FG: 18:38, Durand Scott, 3-pointer.
First lead: 18:38, 3-0.

First halftime score: Tennessee Tech 32, Miami 27. First win: Nov. 11, 2011. Miami 69, Tennessee Tech 58. Attendance at first game: 3,600.

First loss: Nov. 25, 2011 at 0le Miss, 64-61 (OT).
First road win: Dec. 22, 2011 at Charlotte, 76-61.
First ACC game: Jan. 7, 2012 at Virginia, L, 52-51.
First ACC win: Jan. 18, 2012 vs. Clemson, 76-73.
First ACC regular season title: 2012-13.

First NIT championship game appearance: April 2, 2015.

#### JIM LARRAÑAGA = PROGRAM CHANGER In Coach L's Four Seasons at Miami ...

- ACC Regular Season and Tournament Championships
- .650 winning percentage
- Three 20-win seasons in four years
- Three postseason appearances with seven victories
- 15 ACC wins in 2013
- One All-American

#### Seven Seasons before Coach L at UM ...

- .561 winning percentage
- Best conference finish was fifth place
- One NCAA Tournament appearance
- Most ACC wins in a season was eight

#### In Coach L's 14 Seasons at George Mason ...

- .626 winning percentage
- 13-straight winning seasons
- A Final Four appearance
- Five trips to the NCAA Tournament
- Nine postseason appearances
- First national ranking
- First appearance in top 10
- First wins over top 10 teams
- Winningest coach in league history

#### Seven Seasons before Coach L at GMU...

- .340 winning percentage
- · Seven-straight losing seasons
- Zero postseason appearances
- $\bullet$  Worst team in the CAA

#### PRO CANES

James Jones	Cleveland Cavaliers (NBA)
Shane Larkin	Brooklyn Nets (NBA)
Jimmy Graham	Seattle Seahawks (NFL)
Erik Swoope	Indianapolis Colts (NFL)
Adrian Thomas	Bakersfield Jam (D-League)

Garrius Adams	STB Le Havre (France)
Brian Asbury	JL Bourg (France)
Rion Brown	Basic-Fit Brussels (Belgium)
Guillermo Diaz	Capitanes de Arecibo (Puerto Rico)
Julian Gamble	Basic-Fit Brussels (Belgium)
Lawrence Gilbert	CSU Atlassib Sibiu (Romania)
Malcolm Grant	Mississauga Power (Canada)
Gary Hamilton	Bohemios Montevideo (Uruguay)
Dequan Jones	Acqua Vitasnella Cantu (Italy)
Kenny Kadji	New Basket Enel Brindisi (Italy)
Anthony King	Royal Hali Gaziantep (Turkey)
Donnavan Kirk	Fukuoka Rising (Japan)
Trey McKinney Jones	Maccabi Kiryat-Gat (Israel)
Darius Rice	Karpos Sokoli 200 Skpoje, (Macedonia)
Durand Scott	Enel Brindisi (Italy)

#### **UNIVERSITY OF MIAMI**

### GAME 3 | vs. MISSISSIPPI STATE - Page 5

#### **SERIES VS.TEXAS TECH**

Overall		Miami leads 1-0
Games at Miami		1-0
Games at Texas Tech		0-0
Games on neutral co	urts	0-0
Current streak		Miami won 1
Last meeting	Dec. 22, 1952. Miam	i 79, Texas Tech 64
Last Miami win	Dec. 22, 1952. Miam	i 79, Texas Tech 64
Last Texas Tech win		N/A
Larrañaga at UM vs. 1	Texas Tech	0-0
Larrañaga all-time v	s. Texas Tech	0-0

#### **SERIES VS.UTAH**

Overall	Miami leads 1-0
Games at Miami	1-0
Games at Utah	0-0
Games on neutral courts	0-0
Current streak	Miami won 1
Last meeting	Jan. 3, 1966. W, 88-87
Last Miami win	Jan. 3, 1966. Miami 88, Utah 87
Last Utah win	N/A
Larrañaga at UM vs. Utah	0-0
Larrañaga all-time vs. Utah	0-0

#### **REGULAR-SEASON TOURNAMENTS UNDER COACH L**

#### 2011-12

#### Orange Bowl Classic (Sunrise, Fla.)

12/ 17 V3. HOHAA AHAHAA	12/17	vs. Florida Atlantic	W, 93-90 (20T)
-------------------------	-------	----------------------	----------------

#### 2012-13

#### Diamond Head Classic (Honolulu, Hawaii')

12/22	at Hawai'i	W, 73-58
12/23	vs. Arizona	L, 50-69
12/25	vs. Indiana State	L, 55-57 (OT)

#### 2013-14

#### Wooden Legacy (Anaheim, Calif.)

11/18	at Co. of Charleston	W, /U-34
11/28	vs. Geo. Wash.	L, 0T, 63-71
11/29	at Cal St. Fullerton	W, 48-46
12/01	vs. Arizona State	W, 60-57

141 70 54

#### 2014-15

Charlocton	Classic (Charleston	5	(1	

	on endoste (endineston) stell	
11/20	vs. Drexel	W, 66-46
11/21	vs. Akron	W, 79-51
11/23	vs. Charlotte	W, 77-58
11/25	at Charlotte	W, 77-74

#### 2015-16 LED (TIED) THE TEAM IN....

	Points	Rebounds	Assists	Steals	Blocks
Cruz Uceda					
Izundu					
Jekiri		1			
Lawrence		1			(1)
McClellan	1			1	(1)
Murphy					
Newton			1		
Palmer					
Reed	1				(1)
Rodriguez			1	1	(1)

#### MIAMI SETS SEASON TICKET RECORD

In just his fifth season in Coral Gables, Jim Larrañaga continues to set records with the University of Miami men's basketball team. Miami has nearly sold out the ticket allotment for all home games this season at the BankUnited Center. Currently only 376 seats remain for the 2015-16 campaign. If Miami sells out those remaining seats, this will be the first time in Miami athletics history a team has sold out their season. Due to the record season ticket sales, seats may not be available on a single-game basis.

Entering Coach Larrañaga's fifth season at The U, fans have bought approximately 5,100 season tickets, more than doubling the total number of season tickets sold in his first season in Coral Gables. When Coach L began his reign in Miami, fans bought 2,251 season tickets for the 2011-12 campaign. After a record-breaking season on the court in 2012-13, season tickets peaked at 3,674 for the 2013-14 year.

Season Tickets per Year

2015-16: 5,124 2014-15: 3,427 2013-14: 3,674 2012-13: 2,372 2011-12: 2,251

When he arrived at Miami, Coach L set out many goals to achieve, none of which had been accomplished in Coral Gables prior to his arrival, including: 1) win the ACC; 2) beat North Carolina and Duke; 3) draw a crowd at the BankUnited Center.

In Larrañaga's second season, Miami won the ACC Regular Season and Tournament Championships, then went on to play into the Sweet 16 of the NCAA Tournament. In his first four seasons, the Canes are 3-2 against Duke and 4-3 against North Carolina. And now, in his fifth campaign, Miami is less than 400 seats away from selling out the BankUnited Center, and accomplishing three of Larrañaga's goals.

#### IT'S ALL ABOUT LOCATION

Miami's complete 13-man roster includes players from: Three countries - Nigeria (2), Spain, U.S.; One U.S. commonwealth - Puerto Rico; Eight states - Connecticut, Florida, Nevada, New Hampshire, New Jersey, New York, Pennsylvania, Texas; and Washington, D.C.

#### **COACHING COORDINATORS FOR MIAMI**

Miami's assistant coaching staff is set up in a coordinator system, with Jamal Brunt as the offensive coordinator, Chris Caputo manning the defense and Adam Fisher handling the scout for every opponent. James Johnson is the Dean of Discipline.

#### **COACHING CHANGES FOR THE HURRICANES**

After having the same assistant coaching staff his first four years in Miami, Larrañaga has two new assistant coaches in 2015-16 in Jamal Brunt and Adam Fisher, following the departure of Eric Konkol (Louisiana Tech) and Michael Huger (Bowling Green). Konkol had been an assistant with Coach L 11 seasons and Huger was an assistant coach for eight years and player for four seasons.

Due to the lack of turnover, Coach L has only had nine assistant coaches in the last 14 seasons. Five of his assistants left for a D-l head coaching job, and two others who have worked their way into head coaching jobs. In those 14 seasons, only twice two assistants left at the same time, 1996 (Stan Heath and Steve Merfeld) and 1989 (Jeff Snyder and Ricky Stokes).

Chris Caputo, in his 14th season on Larrañaga's staff and fifth in Coral Gables, was promoted to associate head

#### COACH L REUNITED WITH JAMES JOHNSON

Larrañaga completed his 2015-16 staff with the addition of James Johnson as the team's director of basketball operations. Johnson, who was on Larrañaga's staff for two seasons at George Mason University, including the historic NCAA Final Four run in 2006, came to Miami after seven seasons on staff at fellow Atlantic Coast Conference school Virginia Tech, where he was the head coach for two seasons after five years as an assistant coach.

#### McCLELLAN LIT UP THE NET

As of 2014-15 final national stats, guard Sheldon McClellan hit 48.4 percent of his field goals, which was the ...

- Second-best shooting percentage in the nation by a guard in the Power 5 conferences
- · 18th-best shooting percentage by a guard in the nation
- 90th-best shooting percentage in the nation (all positions)
- Top shooting percentage by a guard in the ACC

McClellan was ranked in the Top 100 in four other statistical categories: Total minutes (21st), total field goals made (82nd), total points (86th) and free throw percentage (90th).

#### NIT APPEARANCES PROPEL TEAMS INTO NCAA TOURNAMENT

Of the 30 teams to play in the championship game of the NIT since 2000, 15 played in the NCAA Tournament the next season, including two runners-up (2010 North Carolina, 2009 Baylor) that made Elite Eight appearances and two NIT Champions (2013 Baylor, 2007 West Virginia) that made Sweet 16 appearances.

#### JEKIRI ONE OF THE TOP BIG MEN IN THE COUNTRY

As of 2014-15 NCAA.com final stats, Tonye Jekiri was in the Top 21 in the country in rebounds per game among all players and the Top 3 among players in the Big 5 conferences.

He was also No. 43 in double-doubles (11), and No. 91 in total blocks (51).

	Reb/g	DReb/g	Total Reb	OReb/c
Actual	9.9	6.7	366.0	3.19
Overall rank	21st	20th	5th	44th
Big 5 rank	3rd	5th	2nd	11th

#### 2015-16 STARTERS BY GAME

UTRGV	Rodriguez	McClellan	Reed	Cruz Uceda	Jekiri
Louisiana	Rodriauez	McClellan	Reed	Cruz Uceda	Jekiri

#### RECORD BY STARTING LINEUP

Rodriguez, McClellan, Reed, Cruz Uceda, Jekiri.....2-C

#### **MIAMI'S LARGEST IN 2015-16**

Lead	32, vs. UTRGV, 11/13
Deficit	3 (2x) last vs. Lafayette, 11/16
Margin of Victory	27, vs. UTRGV, 11/13
Margin of Defeat	_
Halftime Lead	16, vs. Lafayette, 11/16
Halftime Deficit	-
Deficit in Win	3 (2x) last vs. Lafayette, 11/16
Halftime Deficit in Win	<u></u>
Lead in Loss	<u></u>
Halftime Lead in Loss	

#### CANES SIGN OAK HILL'S RODNEY MILLER, JR.

Rodney Miller, Jr., has signed a National Letter of Intent to play basketball for the University of Miami.

"Rodney Miller, Jr., impressed us from the very first time we saw him play with his size, rebounding and shot-blocking ability," Larranaga said. "He has a lot of raw potential and we expect that he will improve dramatically in our program. He has learned to compete at the highest level in high school by playing for Steve Smith at Oak Hill Academy, the top ranked college prep school in the country."

Miller is a 6-foot-11-inch, 245-pound center playing prep ball at 0ak Hill Academy in Virginia. A native of Laurelton, N.Y., Miller is a consensus four-star recruit, ranked No. 90 overall by Scout.com and No. 114 by Rivals.com. As a center, he is ranked No. 17 by Scout.com and No. 15 by ESPN. Miller, with a 7-foot-1-inch wingspan, has the ability to alter shots defensively, is a blue-collar rebounder and has good offensive touch around the rim. In 2014, he participated in the Nike Elite 100, and he played AAU ball for the NY Lightning. Rodney is the son of Maria and Rodney ,Sr., and chose Miami over offers from Connecticut, Florida, Virginia, Georgia Tech, Wake Forest and Seton Hall.

#### **RODRIGUEZ RANKED NATIONALLY IN STEALS**

Senior PG Angel Rodriguez finished the season No. 58 in steals per game (1.84) and No. 63 in total steals (59), despite missing six games due to injury.

#### JEKIRI'S SEASON-BY-SEASON PROGRESSION

Senior Tonye Jekiri nearly doubled his rebounding and scoring outputs each season with the Hurricanes.

	FG%	FT%	REB	PTS
Jekiri-14-15	50.0 (123-246)	72.9	9.9	8.6
Jekiri-13-14	45.6 (57-12)	58.1	5.5	4.2
Jekiri 12-13	51.4 (18-35)	55.0	1.6	1.4
Jekiri 14-15 ACC	50.8 (65-128)	70.9	10.9	9.4
Jekiri 13-14 ACC	42.6 (29-68)	51.7	6.1	4.1
Jekiri 12-13 ACC	60.0 (12-20)	54.5	1.7	1.7

#### McCLELLAN IMPROVES SHOOTING PERCENTAGES

Senior guard Sheldon McClellan drastically improved his shooting percentages since arriving at Miami for the 2014-15 season, after spending two years at Texas.

	FG%	3FG%	FT%	REB	PTS
McClellan 2014-15	48.4	35.8	82.4	4.7	14.5
McClellan 2012-13	38.2	27.3	83.3	3.9	13.5
McClellan 2011-12	44.8	31.0	75.6	3.3	11.3

#### **UM HOSTS ESPN BIG MONDAY IN CORAL GABLES**

Miami will host a pair of ESPN Big Monday games this season, facing Duke on Jan. 25 and Virginia on Feb. 22. Both games will tip at 7 p.m. in the BankUnited Center and will be televised on ESPN. Miami is one of six ACC schools to be featured two or more times, and the only school to play host to both of their ESPN Big Monday games.

#### **CANES SUIT UP IN ADIDAS GEAR**

This season is Miami's first in a 12-year partnership with adidas and the squad has new orange, green, white and black jerseys. The new shorts are highlighted by updated stripes on the waistband, incorporating hurricane style cuts and patterns throughout.

Players will lace-up the latest adidas basketball footwear

including special team colorways of the Crazylight Boost 2015, D Lillard 1, and D Rose 6 signature shoes from NBA All-Stars Damian Lillard and Derrick Rose.

#### AMONG UNIVERSITY OF MIAMI COACHES, LARRAÑAGA ...

- has the highest winning percentage of a Miami coach in the NCAA Tournament, a .667 mark with a 2-1 record.
- is one of two Miami coaches to post three 20-win seasons. Larrañaga has recorded three 20-win seasons in four years at Miami.
- .647 winning percentage is the best mark since Bruce Hale posted a .663 mark from 1955-67, including three seasons led by Rick Barry.
- has led the Canes to 41 ACC wins in just four seasons. Miami won 43 ACC games the previous seven seasons.
- Under Coach L, Miami has posted three of the Canes' top five finishes in ACC play, including the 2013 championship, tied for fourth in 2012 and tied for sixth in 2015. In 2008, Miami tied for fifth in league play, and in 2005, tied for sixth.
- In four seasons under Coach L, Miami has tallied six wins in the ACC Tournament. In the previous seven seasons, Miami went 6-7 in the event.
- In two NIT appearances under Coach L, Miami is 5-2 for a .714 winning percentage. In Miami's other 10 NIT appearances combined, the Canes went 6-10 for a .375 winning percentage.

#### PROCANES REPORT

Former Hurricanes James Jones and Shane Larkin have taken their talents onto NBA rosters this season, as Jones is in Cleveland with the Cavaliers and Larkin joins a new team, the Brooklyn Nets, after playing across town with the Knicks last season.

Miami has 17 former players in professional basketball at this time. A complete list is on page five of the notes.

#### **BENCH POINTS KEY FOR HURRICANES**

Miami scored 25+ points from the bench in 17 games last season, and 30+ in eight contests. Miami's high was 34 against South Alabama and vs. Notre Dame in the ACC Tournament.

CANES TOP 100 NATIONA	(20	14-12 IIIIdi
Angel Rodriguez	Rank	Actual
Steals Per Game	58	1.84
Total Steals	63	59.0
Sheldon McClellan	Rank	Actual
Total Minutes	21	76680.0
Total Field Goals Made	82	192.0
Total Points	86	550.0
Field-Goal Percentage	90	48.4
Free-Throw Percentage	90	82.4
Tonye Jekiri	Rank	Actual
Total Rebounds	5	366.0
Defensive Rebounds / Game	20	6.7
Rebounds Per Game	21	9.9
Double Doubles	43	11.0
Offensive Rebounds / Game	44	3.19
Total Blocks	91	51.0

Category	Rank	Actual	Nat'l Leader	Actual
Turnovers Per Game	13	10.1	Wisconsin	7.4
3-pt Field Goal Attempts	16	816.0	VMI	1078.0
Total 3-point FGM	20	292.0	Eastern Wash.	344.0
			lona	344.0
Free-Throw Percentage	22	74.6	Illinois	79.4
Personal Fouls Per Game	22	15.6	Wisconsin	12.5
Total Rebounds	29	1317.0	North Carolina	1541.0
Free Throws Made	39	544.0	Arizona	700.0
Assist Turnover Ratio	44	1.27	Davidson	1.81
Three-Point FG Per Game	53	7.7	VMI	11.4
Total Assists	53	488.0	North Carolina	661.0
Won-Lost Percentage	71	65.8	Kentucky	97.4
Three Pt FG Defense	74	32.4	Rhode Island	26.5
Free Throw Attempts	79	729.0	Arizona	974.0
Scoring Defense	86	63.3	Virginia	51.4
Defensive Reb per Game	88	24.74	Quinnipiac	29.0
Scoring Margin	91	4.9	Kentucky	20.1
Fewest Turnovers	100	385.0	Cal Poly	255.0

UM RECORDS	GAME	ACC GAME
POINTS SCORED	59 - Rick Barry vs. Rollins, 1965	35 - Jack McClinton vs. North Carolina 02/15/09
FIELD GOAL %	1.000 (7-7) - Raymond Hicks vs. NC A&T, 2008	.900 (9-10) - Reggie Johnson at Duke 01/02/11
3-POINT FG	9 - Johnny Hemsley vs. Lafayette, 1999	7 (3x) last - Jack McClinton vs. North Carolina 02/15/09
3-POINT FG%	1.000 (5-5) (5x) last - Malcolm Grant vs. NC State, 2011	1.000 (5-5) - James Palmer at Virginia Tech 03/07/15
		1.000 (5-5) - Malcolm Grant at NC State 01/23/11
FT MADE	22 (2x) last - Rick Barry vs. Florida Southern, 1965	16 - Jack McClinton vs. NC State 03/07/09
FT %	1.000 (16-16) - Jack McClinton vs. NC State, 2009	1.000 (16-16) - Jack McClinton vs. NC State 03/07/09
REBOUNDS	29 - Rick Barry vs. Oklahoma City, 1965	17 - Tonye Jekiri vs. Clemson 02/08/15
ASSISTS	14 - Michael Gardner vs. Pittsburgh, 1993	9 (3x) last - Shane Larkin vs. North Carolina 02/09/13
STEALS	9 - Jerome Scott vs. FIU, 1991	6 - Shane Larkin at North Carolina 01/10/12
BLOCKED SHOTS	13 - Anthony King vs. Florida Atlantic, 2004	6 - Anthony King vs. Florida State 01/15/05

#### THE AWARDS OF 2014-15

**Tonye Jekiri:** ACSMA & Coaches 2015 All-ACC Defensive Team, ACSMA All-ACC Team, H.M., Gildan Charleston Classic All-Tournament Team.

**Sheldon McCiellan:** NIT All-Tournament Team, Riley Wallace Award Finalist, Midseason Watch List for Jerry West Award, ACSMA All-ACC Team, H.M., ACC Player of the Week - Dec. 1, 2014.

**Davon Reed:** NIT All-Tournament Team, All-ACC Academic Men's Basketball Team, 2015.

**Angel Rodriguez:** ACSMA All-ACC Team, H.M., 2015 Bob Cousy Collegiate PG of the Year Award Preseason Watch List, 2015 Oscar Robertson Trophy Preseason Watch List, ACC Player of the Week - Nov. 24, Gildan Charleston Classic Most Valuable Player.

#### THE HIGHLIGHTS OF 2014-15

On Jan. 13, Miami defeated eventual national champion then-No. 4 Duke, 90-74, at Cameron Indoor Stadium, ending Duke's 41game home winning streak, the longest active streak in Division I, and snapping Duke's 19-game ACC home game winning streak. UM was the only team to defeat Duke at home last season.

The Canes defeated then-No. 8/7 Florida on Nov. 17 in the O'Connell Center, led by Angel Rodriguez' 22 points in the final nine minutes, draining five 3-pointers in the last seven minutes to help Miami to the win. With the victory, the Canes snapped Florida's 33-game home winning streak and 25-game home non-conference winning streak at the Stephen C. O'Connell Center. The 33-game streak was the third-longest in the country, behind 34 from both Duke and Stephen F. Austin.

UM downed both Duke and Syracuse on the road in the same season, the second time this has ever happened, and the first time since Michael Jordan's UNC team did so during the 1983-84 season.

Miami opened the season 8-0, and on Dec. 1 was ranked No. 15 in the country by both the AP and USA TODAY.

Miami suffered 13 losses, including six games (four opponents) against nationally ranked teams. In those six games, the Canes led by at least 12 points twice: 12 points at No. 12 Notre Dame and 13 points at No. 12 Louisville.

In one season, Miami defeated 500-win coaches Mike Krzyzewski, Jim Boeheim and Billy Donovan.

Miami was one of 38 teams in the country, and one of 11 teams from a Top 8 conference, to win 10+ games away from its home arena last regular season. Gonzaga led the way with 14 road & neutral site victories

Junior Tonye Jekiri led the Atlantic Coast Conference in rebounds (10.9 ACC only, 9.9 all games) and double-doubles (9) in ACC games. He is Miami's first player to average 10+ rpg in a season in ACC play.

#### MIAMI SETS SCHOOL RECORD FOR GAMES PLAYED, SECOND-MOST WINS

Miami played a school-record 38 games last season, topping the 36 games played in 2012-13. The Canes' 25 wins were second all-time in school history, behind the 29-7 mark in 2012-13.

#### CANES POST 20+-WIN SEASON

With a victory at Virginia Tech on March 7, 2015, Miami posted its third 20-win season in four years since the arrival of Jim Larrañaga. Since 2011-12, Coach L has tallied seasons of 20-13, 29-7, 17-16 and 25-13, for an average of 22.8 wins per season. Since joining the ACC in 2004-05, Miami posted three 20-win seasons before Larrañaga, 23-11 in 2008, 20-13 in 2010 and 21-15 in 2011.

#### MIAMI'S ROAD WINS RANK TOP 11 NATIONALLY

Miami was one of 38 teams in the country, and one of 11 teams from a Top 8 conference, to win 10+ games away from its home arena last regular season. Gonzaga led the way with 14 road and neutral site victories.

The Canes have posted 10+ wins away from home in two of Coach L's four seasons at Miami. In 2012-13, Miami won 15 on the road, including five neutral-site games. Last year, Miami was 10-5 away from the BankUnited Center, with a 3-1 neutral-site record, in the regular season.

### GAME 3 | vs. MISSISSIPPI STATE - Page 7

#### **CANES IN NATIONAL STATS, VIA NCAA.COM**

Miami was 13th in the country in turnovers per game (10.1), committing less than 15 turnovers in 35 of 38 outings.

The Canes knocked down 292 shots from 3-point range, good enough for 20th in the nation. UM hit at least seven shots from long range in 23 games, and tied a school record of 15 made in a game, going 15-of-25 at Virginia Tech on March 7.

UM shot 74.6 percent from the free throw line, which was the 22nd-best mark in the country. Miami drained at least 70 percent of its free throws in 28 games last year. The Canes' 544 free throws made were No. 39 in the NCAA.

Miami averaged just 15.6 fouls per game, a mark that was 22ndbest in the nation, grabbed 1317 total rebounds (29th) and posted a 1.27 assist-to-turnover ratio (44th).

#### LAST SEASON MIAMI ...

- Played in the National Invitation Tournament Championship game
- Played a game in April for the first time in school history
- Defeated Duke and Syracuse on the road in the same season, the second time this has ever happened, and the first time since UNC did so during the 1983-84 season
- Defeated three ranked teams: at No. 8/7 Florida, vs. No. 24/25 Illinois and at No. 4 Duke
- Defeated a pair of top-7 teams in the same season, both on the road: No. 6/7 Florida and No. 4 Duke
- Won two true road games against ranked opponents No. 6/7 Florida and No. 4 Duke for the first time since 1998-99.
- Defeated Coach K. Coach Boeheim & Coach Donovan, all on the road
- Ended Duke's 41-game home winning streak, the then-longest active streak in Division I
- Snapped Duke's 19-game ACC home game winning streak
- Snapped Florida's streak of 33 consecutive home wins, which was the longest streak in school history
- Scored 90 points at Duke, the most points scored by an unranked opponent in a regulation win in Cameron Indoor Stadium since NC State's 96 points on Feb. 23, 1983.
- Dealt Duke the most lopsided loss (16 points) an unranked visitor has handed to a ranked Blue Devil team in the ACC era
- Defeated Syracuse at the Carrier Dome, in front of the largest collegiate crowd of the season to date (Jan. 24): 30,677

#### CANES FINISH SIXTH IN ACC AFTER BEING PICKED 10TH

Miami finished sixth in the 2014-15 ACC rankings after being projected to finish 10th by the media at Operation Basketball in October. In each of Coach L's four seasons at Miami, the Canes have exceeded preseason expectations. In his first season, Miami was picked fifth and finished tied for fourth. In just his second season, UM won the ACC after being projected to finish fifth. A year ago, the Canes were selected 12th, but ended 10th.

The Canes and Notre Dame both made a jump of four spots: Miami from 10th to sixth and Notre Dame from seventh to third. Wake Forest and Virginia Tech were the only schools who were slotted in the correct spots. In order of preseason projections, here are the final mis-projections of each team: Duke -1, North Carolina -3, Louisville -1, Virginia +3, Syracuse -3, Pittsburgh -4, Notre Dame +4, Florida State -3, NC State +2, Miami +4, Clemson +2, Wake Forest +0, Georgia Tech -1, Boston College +1, Virginia Tech +0.

#### LARRAÑAGA POSTS FOURTH 25-WIN SEASON

With a 25-13 mark last season at Miami, Coach Jim Larrañaga has posted four 25-win seasons as a head coach. His first was a 27-8 mark at George Mason in 2005-06, when he led the team to the NCAA Final Four and in 2010-11 he was 27-7 with a 1-1 mark in the NCAA Tournament. At Miami, Coach L led the Canes to a 29-7 mark in 2012-13, winning the ACC regular season and tournament, then taking UM to the NCAA Sweet 16.

#### **CARDIAC CANES - YEAR TWO**

Miami played 16 games last season that were decided by five points-or-less. The Canes had five losses by a total of 22 points in the month of February. Three of those games were decided by a total of five points. Miami and Georgia Tech each had 13 games decided by four points or less last season. Miami and Notre Dame led the ACC with nine wins in close games. In 2013-14, Miami led the ACC having played 13 games decided by five points-or-less or in OT.

#### **COACH L NOTCHES CAREER WIN NO. 550**

In his first victory against Syracuse, Coach Jim Larrañaga won his 550th career game. Larrañaga's 100th win came in 1991 against Kent State while at Bowling Green. While at George Mason, win No. 200 came in 1997 vs. Northeastern, No. 300 in 2003 against East Carolina and No. 400 in 2008 vs. William & Mary. In 2012, the Canes defeated Georgia Tech for Coach L's 500th.

#### MIAMI VS. RANKED OPPONENTS LAST SEASON

Miami was 3-6 against ranked teams last season, including 1-1 against top-5 teams and 2-2 against top-10 teams. Of the six losses, one was a double-overtime defeat against Virginia, and the Canes came up 6.1 ppg short in the other five outings. The Canes were 1-3 at home, 2-2 on the road and 0-1 at neutral sites vs. Top 25 opponents. See a complete list vs. ranked opponents since the arrival of Coach L on page 10.

#### MIXING UP THE STARTING LINEUP

Miami used 12 starting lineups last season, and every scholarship player started at least one game. For a complete listing, check page five of the notes.

#### SIGNATURE WINS IN THE COACH LERA

Since the arrival of Coach Jim Larrañaga, Miami has recorded numerous signature wins during the regular season, both at home and on the road.

#### Home

Feb. 26, 2012 — No. 17 Florida State, 78-62 Nov. 28, 2012 — No. 13/14 Michigan State, 67-59 Jan. 23, 2013 — No. 1 Duke, 90-63 Feb. 9, 2013 — North Carolina, 87-61 Dec. 2, 2014 — No. 24/25 Illinois, W, 70-61

#### Road

Feb. 5, 2012 — No. 7/5 Duke, 78-74 0T Feb. 2, 2013 — No. 19 NC State, 79-78 Nov. 17, 2014 — No. 8/7 Florida, W, 69-67 Jan. 13, 2015 — No. 4 Duke, W, 90-74

#### POSTSEASON AWARDS FOR FOUR HURRICANES

Junior forward Tonye Jekiri was named to the 2015 Coaches and ACSMA All-Atlantic Coast Conference Defensive Team. Jekiri also joined Sheldon McClellan and Angel Rodriguez as honorable mentions on the 2015 ACSMA All-ACC Team.

Sophomore guard Davon Reed was named to the All-ACC Academic Men's Basketball Team.

Reed and McClellan were named to the five-player NIT All-Tournament Team.

#### LARRAÑAGA RETURNS HOME, NY COACHES IN NIT

Coach Jim Larrañaga returned to his roots for the NIT, playing in his home state of New York. Larrañaga grew up in the Parkchester neighborhood of The Bronx, playing high school basketball for Jack Curran at Archbishop Molloy High School in Queens.

Since 2000, only four coaches originally from the state of New York have led their team to the championship game of the NIT. In 2015, coach Jim Larrañaga is from The Bronx. In 2014, Larry Brown (Brooklyn) was the runner up with SMU. John Beilein (Burt) won the event in 2007 with West Virginia. In 2000, Matt Doherty (East Meadow) was runner up with Notre Dame.

#### **COACH L IN MADISON SQUARE GARDEN**

In Larrañaga's 31 years of coaching, he had never been the head coach of a team playing a game in Madison Square Garden, until March 31 against Temple. He played in the World's Most Famous Arena multiple times while playing college ball for Providence, and was an assistant coach for Virginia when the Cavaliers won the NIT in 1980. Larrañaga's final collegiate game as a Friar was played against UNC in 1971, an 86-79 loss for PC in the NIT Elite 8.

#### MARCH WAS HURRICANE SEASON

Miami was 7-1 in the month of March last season, and Jim Larrañaga is 19-8 in the month of March while coaching at Miami.

#### JEKIRI'S JUNIOR SEASON NUMBERS IMPROVE

As a junior Tonye Jekiri posted 11 double-doubles, including nine in ACC play. Jekiri posted 10+ rebounds 21 times, and in 16 of his last 23 games. Last season he had 10+ points in 15 outings.

The native of Nigeria nearly doubled his output in points and rebounds each season as a Hurricane. The 7-footer averaged 8.7 points and 10.1 rebounds last season, up from 4.2 ppg and 5.5 rpg his sophomore year and 1.4 points and 1.6 rebounds his rookie campaign.

#### **CANES MAKING COMEBACKS**

In three-straight games against Alabama, Richmond and Temple, Miami trailed by at least six points in the second half, but come back to win.

Against Temple, Miami trailed by 11 in the first half and six in the second stanza. With 16:51 left in the quarterfinal game at Richmond, Miami trailed the Spiders by 18 points, 36-18. A 3-pointer made by Sheldon McClellan with 2:04 left in the game knotted the score at 55, then Miami took a 6-point lead with 26 seconds remaining and again with 14 seconds left, to take home the win. Against Alabama, Miami trailed by seven with 17:45 left in the game.

Earlier last season, Miami overcame a 15-point second-half deficit at then-No. 8/7 Florida for the Canes' first road win of the season over a Top 10 team.

Miami won nine games last season in which it trailed by six-ormore points and four games in which it trailed by at least seven in the second stanza.

#### **BALANCED ATTACK IN THE POSTSEASON**

In five NIT games Miami presented a balanced attack with  $\dots$ 

\*Six players averaging more than 7.6 points per game: McClellan (13.2 ppg), Reed (10.8), Jekiri (8.0), Lecomte (8.0), Newton (7.8), Burnett (7.6).

\*Nine guys knocking down a 3-pointer: Burnett (7), Cruz Uceda (6), McClellan (6), Reed (4), Lecomte (3), Newton (2), Sherman (1), Jekiri (1), Palmer (1).

\*Five players grabbing 3.8 or more rebounds per game: Jekiri (7.5), Reed (7.0), McClellan (5.0), Cruz Uceda (4.8) and Newton (3.8).

#### SECOND-HALF SCORING FUELS CANES

In five NIT games, Miami scored 40.4 points per game in the second stanza after just 25.6 per game in the first half. For the season, Miami averaged 30.0 points in the first and 37.0 in the second period. Miami scored 35+ in the second period in all five NIT games, led by 45 at Richmond after scoring just 18 in the first half against the Spiders.

#### **UNIVERSITY OF MIAMI**

### GAME 3 | vs. MISSISSIPPI STATE - Page 8

MIAMI'S RECORD WHEN	2015-16	COA	ACH L
RECORD	ALL ACC	AT UM	ACC
All games	2-0	93-49	41-29
Home	2-0	50-19	22-13
Away		30-21	19-16
Neutral		13-9	17 10
November	2-0	21-6	
December	2-0	15-9	0-1
		18-11	16-11
January	<del></del>		
February		20-14	19-14
March		19-8	6-3
April		0-1	0-2
Vs. Top 10 opponents		4-8	3-7
Vs. Top 25 opponents (includes Top 10)		8-20	5-15
Vs. RV opponents (either or both polls)		8-2	3-0
Vs. teams over .500 on game day	1-0	55-42	26-24
Vs. teams under .500 on game day		25-6	11-5
Vs. teams at .500 on game day	1-0	12-1	4-0
While UM is in the Top 25		20-8	12-5
While UM is RV (only)	2-0	16-4	4-1
Leading at halftime	2-0	67-12	27-9
Trailing at halftime		21-35	10-19
Tied at halftime		5-2	3-1
Single overtime		2-6	1-2
Double overtime		3-1	2-1
		5-7	3-3
In overtime games (single+double)			
Leading with 2:00 left in regulation	2-0	84-6	37-3
Trailing with 2:00 left in regulation		7-40	3-25
Tied with 2:00 left in regulation		2-1	0-1
UM shoots 50% or better from field	1-0	29-2	10-2
UM shoots 40-49% from field	1-0	53-13	28-10
UM shoots under 40% from field		11-34	3-17
Opp. shoots 50% or better from field		5-13	2-7
Opp. shoots 40-49% from field	2-0	42-23	21-14
Opp. shoots under 40% from field		47-13	18-8
UM shoots 70% or better from the line	2-0	56-24	22-15
UM shoots less than 70% from the line		37-25	19-13
UM makes more 3-point FGs	2-0	46-21	22-16
UM makes fewer 3-point FGs		30-19	14-11
3-point FGs are even		8-2	5-2
Four or more Canes in double figures	2-0	43-9	18-7
	2-0		
Three Canes score in double figures		36-21	18-8
Two or less Canes score in double figures		14-19	5-14
UM outrebounds opponent	1-0	62-17	25-11
Opp. outrebounds UM	1-0	27-32	15-18
Tied in rebounds		4-0	1-(
UM records 10 or more steals		13-4	4-1
UM records 15 or more assists	1-0	29-1	14-1
UM commits less than 15 turnovers	2-0	82-42	36-25
UM commits 15 or more turnovers		9-2	3-4
UM commits less turnovers than opp.	2-0	54-20	23-10
UM commits more turnovers than opp.		32-18	15-13
Tied in turnovers		7-10	3-6
ricu iii turilovcis		7-10	5 (
IIM scares E0 points or loss		0.25	E 16
UM scores 59 points or less	<del></del>	9-25	5-16
UM scores between 60-69 points		27-15	13-5
UM scores between 70-79 points		37-8	15-7
UM scores between 80-89 points	1-0	14-1	5-1
UM scores between 90-99 points	1-0	6-0	3-0
UM scores 100 or more points		0-0	0-0
Playing during the morning (11 a.m.)		1-0	
Playing during the afternoon		29-15	16-1
Playing in the evening (5 p.m. or later)	2-0	62-33	25-18
Games decided by three points or less		12-12	5-9
Games decided by four to 10 points		29-20	15-14
Games decided by 11-19 points	1-0	32-13	12-3
dames acciaca by 11-15 pollits			
Games decided by more than 20 points	1-0	20-4	9-3

#### UM SINCE THE ARRIVAL OF JIM LARRAÑAGA IN 2011

- 2013 ACC Regular Season Champions
- 2013 ACC Tournament Champions
- Ranked No. 2/2 Miami's program high Feb. 18, 2013
- No. 1 seed at 2013 ACC Tournament
- No. 2 seed in 2013 NCAA Tournament
- Won school record 29 games in 2013
- Won 15 ACC games in 2013
- 14-game win streak (tied 1946-47 and 2001-02) from Jan. 2 Feb. 19, 2013
- 13-0 start in 2013 conference play, topping school-best nine ACC victories, which was set in 2011-12
- Sophomore Shane Larkin selected No. 18 in the 2013 NBA Draft by Atlanta Hawks, then traded to Dallas Mavericks
- All six seniors from 2012-13 championship season earned academic degree from UM: Garrius Adams, Julian Gamble, Reggie Johnson, Kenny Kadji, Trey McKinney Jones, Durand Scott
- Defeated No. 1 Duke, 90-63, on Jan. 23, 2013 in Coral Gables
- Defeated Duke twice within 12 months, at both Cameron Indoor Stadium and the BankUnited Center
- First team to beat Duke and UNC by 20+ points in the same season since Maryland in '74-75 season
- First team to beat Duke and UNC by 25+ points since the start of ACC play in 1953
- Defeated three teams in The Triangle in the same season: UNC, Duke & NC State
- In 2012-13 defeated three teams in the Top 20 for the first time since joining the ACC the last time was in 1999-00
- Five home sellouts of 7,972 fans vs. Duke, Florida State, North Carolina, Virginia and Clemson
- Played in championship game of the NIT, against Stanford, in Madison Square Garden
- Only team to defeat 2015 National Champion Duke on their home court
- Snapped Duke's 19-game ACC home game winning streak at Cameron Indoor Stadium
- Ended Duke's 41-game home winning streak, the longest active streak in Division I
- Snapped Florida's 33-game home winning streak at the Stephen C. O'Connell Center, which was the third-longest in the country, behind 34 from both Duke and Stephen F. Austin
- Ended Florida's 25-game home non-conference winning streak at the Stephen C. O'Connell Center
- Miami's 90 points scored against Duke in 2015 were the most points scored by an unranked opponent in a regulation win in Cameron Indoor Stadium since NC State's 96 points on Feb. 23, 1983.
- Dealt Duke its last two regular-season losses by 16-or-more points: 27 (90-63) on Jan. 23, 2013 at Miami and 16 (90-74) on Jan. 13, 2015 at Duke
- Handed Duke the most lopsided loss (16 points) an unranked visitor has handed to a ranked Blue Devil team in the ACC era
- Dealt Duke two of its five overall, and three ACC, losses by 16-plus points
- Scored 90 points against Duke twice
- In 2014-15, defeated 500-win coaches Mike Krzyzewski, Jim Boeheim and Billy Donovan
- Won at Cameron Indoor Stadium twice
- Defeated a pair of top-8 teams in the same season, both on the road: No. 6/7 Florida and No. 4 Duke
- Won two true road games against ranked opponents for the first time since 1998-99: No. 6/7 Florida and No. 4 Duke
- First team to defeated Duke and Syracuse on the road in the same season since the 1983-84 season (UNC).

#### **AWARDS**

- 2013 Coach of the Year Jim Larrañaga
- 2013 Naismith Coach of the Year Jim Larrañaga
- 2013 ACC Coach of the Year Jim Larrañaga
- 2013 Henry Iba National Coach of the Year Jim Larrañaga
- 2013 Adolph Rupp Cup Coach of the Year Jim Larrañaga
- 2013 ACC Player of the Year (Coaches) Shane Larkin
- 2013 ACC Defensive Player of the Year Durand Scott
- Nine All-ACC selections: Shane Larkin 1st team, Kenny Kadji 2nd team & 3rd team, Scott H.M. (twice), Rion Brown 3rd team, Tonye Jekiri H.M., Sheldon McClellan H.M., Angel Rodriguez H.M.
- Four All-ACC Defensive Team players: Shane Larkin, Durand Scott, Julian Gamble, Tonye Jekiri
- 2012 ACC All-Rookie Team Shane Larkin
- ACC All-Academic Team Raphael Akpejiori (2013), Davon Reed (2014, 2015)
- 2013 ACC Tournament MVP Shane Larkin
- $\bullet Four ACC All-Tournament team nods: Shane Larkin (1st), Durand Scott (1st), Julian Gamble (2nd), Trey McKinney Jones (2nd)\\$
- Seven ACC Player of the Week awards: Reggie Johnson (2012), Durand Scott (2012 & 2013), Shane Larkin (2013), Angel

Rodriguez (2014) and Sheldon McClellan (2014).

- One ACC Rookie of the Week: Shane Larkin (2012)
- Two NIT All-Tournament Team selections: Sheldon McClellan, Davon Reed
- NABC Honors Court: Raphael Akpejiori
- ACC Academic Honor Roll: Raphael Akpejiori, Justin Heller, Donnavan Kirk

Victory	Date	Opponent	Score	School
50	02/10/88	Miami (Ohio)	65-59	Bowling Green
100	02/23/91	Kent State	84-57	Bowling Green
150	12/22/94	at Ohio State	59-50	Bowling Green
200	12/27/97	Northeastern	66-60	George Mason
250	12/20/00	Coastal Carolina	81-65	George Mason
300	12/02/03	East Carolina	76-65	George Mason
350	01/26/06	William & Mary	81-58	George Mason
400	02/27/08	William & Mary	68-59	George Mason
450	12/08/10	Loyola (Md.)	66-52	George Mason
500	01/05/12	at Georgia Tech	62-49	Miami
550	01/24/15	at Syracuse	66-62	Miami

### **COACH JIM LARRAÑAGA**

#### **COACHING HONORS**

2013 AP Coach of the Year

2013 Naismith Coach of the Year

2013 Henry Iba Coach of the Year

2006 Clair Bee Coach of the Year

2013 Adolph Rupp Cup Coach of the Year

2013 NABC All-District II Coach

2013 USBWA District IV Coach of the Year

2013 ACC Coach of the Year

2001 & 1999 CAA Coach of the Year

1997 MAC Coach of the Year

Six NCAA tournament appearances: 2013, 2011, 2008, 2006, 2001, 1999 Eight postseason NIT appearances: 2015, 2012, 2009, 2004, 2002, 1997, 1991, 1990

Nine 20-win seasons

#### **NOTABLE COLLEGE PLAYERS COACHED**

Shane Larkin (Miami) - ACC Player of the Year, ACC Tournament MVP, USBWA All-District, Sporting News All-American, finalist for Cousy, Naismith & Wooden awards, All-ACC First Team and All-ACC Defensive Team

Durand Scott (Miami) - ACC Defensive Player of the Year, ACC Tournament First Team, All-ACC Third Team

George Evans (George Mason) - Three-time CAA Player of the Year, CAA Rookie of the Year, three-time CAA Defensive Player of the Year, three-time CAA All-Defensive Team

Antonio Daniels (Bowling Green) - MAC Player of the Year, MAC Freshman of the Year

#### STUDENT-ATHLETE HONORS

Three All-America players

Nine All-Atlantic Coast Conference selections

Four ACC All-Tournament team selections

Four coaches and three media ACC All-Defensive Team selections

28 All-Colonial Athletic Association conference selections

Nine CAA All-Defensive Team selections

Eight CAA All-Rookie Team selections

Three Dean Ehlers Award winners - given to the CAA player who best meets the criteria of academic achievement, leadership and community service.

12 All-MAC Conference selections

Two MAC Freshman of the Year selections

Four MAC All-Freshman Team selections

Two NIT All-Tournament Team selections

One NABC Honors Court selection

Three ACC Academic Honor Roll student-athletes

#### **NBA PLAYERS COACHED**

Lance Blanks	Frank Booker	Rick Carlisle
Antonio Daniels	Jeff Jones	Andrew Kennedy
Jeff Lamp	Shane Larkin	Lewis Latimore
Jason Miskiri	Olden Polynice	Lee Raker
Ralph Sampson	Tom Sheehey	Clinton Venable
Othell Wilson	Ricky Wilson	

#### WINNINGEST ACTIVE COACHES VS. MAJOR SCHOOLS

-as of Nov. 12, 2015

Rank		vs. Major Schools
1	Mike Krzyzewski, Duke	1,018
2	Jim Boeheim, Syracuse	966
3	Roy Williams, North Carolina	750
4	Rick Pitino, Louisville	720
5	Cliff Ellis, Coastal Carolina	694
6	Bob Huggins, West Virginia	693
7	John Calipari, Kentucky	635
8	Rick Barnes, Tennessee	604
9	Lon Kruger, Oklahoma	561
10	Bill Self, Kansas	559
11	Tubby Smith, Texas Tech	538
<u> 12 Tie</u>	Jim Larrañaga, Miami	533
12 Tie	Dana Altman, Oregon	533
14	John Beilein, Michigan	459
15	Kelvin Sampson, Houston	438

#### LARRAÑAGA YEAR-BY-YEAR

		0verall	Conference Post		Post
Year	School	W-L	W-L	Fini	sh Season
1977-78	American International	14-13			
1978-79	American International	13-13			
1986-87	Bowling Green	15-14	10-6	3	
1987-88	Bowling Green	12-16	7-9	t-5	
1988-89	Bowling Green	13-15	6-10	t-6	
1989-90	Bowling Green	18-11	9-7	t-3	NIT 0-1
1990-91	Bowling Green	17-13	9-7	t-4	NIT 0-1
1991-92	Bowling Green	14-15	8-8	5	
1992-93	Bowling Green	11-16	8-10	t-6	
1993-94	Bowling Green	18-10	12-6	t-2	
1994-95	Bowling Green	16-11	10-8	t-5	
1995-96	Bowling Green	14-13	9-9	t-6	
1996-97	Bowling Green	22-10	13-5	t-1	NIT 0-1
1997-98	George Mason	9-18	6-10	6	
1998-99	George Mason	19-11	13-3	1	NCAA 0-1
1999-00	George Mason	19-11	12-4	t-1	
2000-01	George Mason	18-12	11-5	3	NCAA 0-1
2001-02	George Mason	19-10	13-5	2	NIT 0-1
2002-03	George Mason	16-12	11-7	4	
2003-04	George Mason	23-10	12-6	3	NIT 2-1
2004-05	George Mason	16-13	10-8	6	
2005-06	George Mason	27-8	15-3	t-1	NCAA 4-1
2006-07	George Mason	18-15	9-9	5	
2007-08	George Mason	23-11	12-6	2	NCAA 0-1
2008-09	George Mason	22-11	13-5	2	NIT 0-1
2009-10	George Mason	17-15	12-6	4	CIT 0-1
2010-11	George Mason	27-7	16-2	1	NCAA 1-1
2011-12	Miami	20-13	9-7	t-4	NIT 1-1
2012-13	Miami	29-7	15-3	1	NCAA 2-1
2013-14	Miami	17-16	7-11	10	
2014-15	Miami	25-13	10-8	6	NIT 4-1
2015-16	Miami	2-0			
	Overall	563-383	307-1	93	14-15

### WINNINGEST COACHES All-Time -as of Nov. 12, 2015

AII-	Name Tota	l Wins
1	Mike Krzyzewski	1018
2	Jim Boeheim	966
3	Bob Knight	902
4	Dean Smith	879
5	Adolph Rupp	876
6	Jim Calhoun	873
7	Jim Phelan	830
8	Eddie Sutton	806
9	Lefty Driesell	786
10	Lute Olson	780
11	Lou Henson	779
12	Cliff Ellis	770
13	Bob Huggins	765
14	Ed Diddle	759
15	Henry Iba	755
16	Roy Williams	750
17	Phog Allen	746
18	Rollie Massimino	745
19	John Chaney	741
20	Bo Ryan	740
21	Jerry Tarkanian	729
22	Norm Stewart	729
23	Ray Meyer	724
24	Rick Pitino	722
25	Don Haskins	719
26	Rick Byrd	711
27	Jerry Slocum	699
28	Mike Montgomery	677
29	Denny Crum	675
30	Gary Williams	668
31	John Wooden	664
32	Larry Hunter	664
33	Ralph Miller	657
34	Tom Penders	649
35	Gene Bartow	647
36	John Beilein	642
37	Billy Tubbs	641
38	Homer Drew	640
39	Marv Harshman	637
40	Hugh Durham	633
41	Norm Sloan	624
42	Stew Morrill	620
43	Ben Braun	615
44	Rick Barnes	604
45	Slats Gill Tom Davis	599 598
46 47	Abe Lemons	598 597
48	John Thompson	596
49	John Calipari	593
50	Guy Lewis	592
51	Bobby Cremins	579
52	Pat Douglass	573
53	Eldon Miller	568
54	Davey Whitney	566
55	Gale Catlett	565
56	Gary Colson	563
<u>T57</u>	Jim Larrañaga	<u>561</u>
T57	Lon Kruger	561
59	John Kresse	560
60	Bill Self	559
61	Tony Hinkle	558
62	Glenn Wilkes	551

#### **UNIVERSITY OF MIAMI**

### GAME 3 | vs. MISSISSIPPI STATE - Page 10

MIAMI HIGHS	
Points	93, vs. Louisiana 11/16
Points/Half	58 (2nd), vs. UTRGV 11/13
Field Goals Made	31, vs. Louisiana 11/16
Field Goal Att.	62, vs. UTRGV 11/13
Field Goal Pct.	56.4, vs. Louisiana 11/16
3-Point FG Made	12, vs. Louisiana 11/16
3-Point FG Att.	31, vs. UTRGV 11/13
Free Throws Made	24, vs. UTRGV 11/13
Free Throw Att.	33, vs. UTRGV 11/13
Rebounds	45, vs. UTRGV 11/13
Assists	17, vs. Louisiana 11/16
Steals	6 (2x) last , vs. Louisiana 11/16
Blocks	4, vs. Louisiana 11/16
Turnovers	10, vs. Louisiana 11/16
Bench Points	26, vs. UTRGV 11/13
Victory Margin	27, vs. UTRGV 11/13

OPPONENT HIGHS           Points         77, vs. Louisiana 11/16           Points/Half         50, vs. Louisiana 11/16           Field Goals Made         29, vs. Louisiana 11/16           Field Goal Att.         63, vs. Louisiana 11/16           Field Goal Pct.         46.0, vs. Louisiana 11/16           3-Point FG Made         7, vs. UTRGV 11/13           3-Point FG Att.         20, vs. Louisiana 11/16           Free Throws Made         14, vs. Louisiana 11/16           Free Throw Att.         24, vs. Louisiana 11/16           Rebounds         38, vs. Louisiana 11/16           Steals         7, vs. Louisiana 11/16           Blocks         3, vs. Louisiana 11/16           Turnovers         15, vs. UTRGV 11/13           Bench Points         25, vs. Louisiana 11/16           Victory Margin		
Points/Half   S0, vs. Louisiana 11/16   Field Goals Made   29, vs. Louisiana 11/16   Field Goal Made   29, vs. Louisiana 11/16   Field Goal Att.   63, vs. Louisiana 11/16   Field Goal Ptt.   46.0, vs. Louisiana 11/16   3-Point FG Made   7, vs. UTRGV 11/13   3-Point FG Att.   20, vs. Louisiana 11/16   Free Throws Made   14, vs. Louisiana 11/16   Free Throw Att.   24, vs. Louisiana 11/16   Rebounds   38, vs. Louisiana 11/16   Assists   14, vs. Louisiana 11/16   Assists   14, vs. Louisiana 11/16   Steals   7, vs. Louisiana 11/16   Blocks   3, vs. Louisiana 11/16   Steals   7, vs. Louisiana 11/16   Blocks   3, vs. Louisiana 11/16   Steals   25,	OPPONENT HIGHS	
Field Goals Made         29, vs. Louisiana 11/16           Field Goal Att.         63, vs. Louisiana 11/16           Field Goal Pct.         46.0, vs. Louisiana 11/16           3-Point FG Made         7, vs. UTR6V 11/13           3-Point FG Att.         20, vs. Louisiana 11/16           Free Throw Made         14, vs. Louisiana 11/16           Free Throw Att.         24, vs. Louisiana 11/16           Rebounds         38, vs. Louisiana 11/16           Assists         14, vs. Louisiana 11/16           Steals         7, vs. Louisiana 11/16           Blocks         3, vs. Louisiana 11/16           Turnovers         15, vs. UTR6V 11/13           Bench Points         25, vs. Louisiana 11/16	Points	77, vs. Louisiana 11/16
Field Goal Att.         63, vs. Louisiana 11/16           Field Goal Pct.         46.0, vs. Louisiana 11/16           3-Point FG Made         7, vs. UTRRV 11/13           3-Point FG Att.         20, vs. Louisiana 11/16           Free Throw Made         14, vs. Louisiana 11/16           Free Throw Att.         24, vs. Louisiana 11/16           Rebounds         38, vs. Louisiana 11/16           Assists         14, vs. Louisiana 11/16           Steals         7, vs. Louisiana 11/16           Blocks         3, vs. Louisiana 11/16           Turnovers         15, vs. UTRGV 11/13           Bench Points         25, vs. Louisiana 11/16	Points/Half	50, vs. Louisiana 11/16
Field Goal Pct.         46.0, vs. Louisiana 11/16           3-Point FG Made         7, vs. UTRGV 11/13           3-Point FG Att.         20, vs. Louisiana 11/16           Free Throws Made         14, vs. Louisiana 11/16           Free Throw Att.         24, vs. Louisiana 11/16           Rebounds         38, vs. Louisiana 11/16           Assists         14, vs. Louisiana 11/16           Steals         7, vs. Louisiana 11/16           Blocks         3, vs. Louisiana 11/16           Turnovers         15, vs. UTRGV 11/13           Bench Points         25, vs. Louisiana 11/16	Field Goals Made	29, vs. Louisiana 11/16
3-Point FG Made 7, vs. UTRGV 11/13 3-Point FG Att. 20, vs. Louisiana 11/16 Free Throws Made 14, vs. Louisiana 11/16 Free Throw Att. 24, vs. Louisiana 11/16 Rebounds 38, vs. Louisiana 11/16 Assists 14, vs. Louisiana 11/16 Steals 7, vs. Louisiana 11/16 Blocks 3, vs. Louisiana 11/16 Turnovers 15, vs. UTRGV 11/13 Bench Points 25, vs. Louisiana 11/16	Field Goal Att.	63, vs. Louisiana 11/16
3-Point FG Att. 20, vs. Louisiana 11/16 Free Throws Made 14, vs. Louisiana 11/16 Free Throw Att. 24, vs. Louisiana 11/16 Rebounds 38, vs. Louisiana 11/16 Assists 14, vs. Louisiana 11/16 Steals 7, vs. Louisiana 11/16 Blocks 3, vs. Louisiana 11/16 Turnovers 15, vs. UTRGV 11/13 Bench Points 25, vs. Louisiana 11/16	Field Goal Pct.	46.0, vs. Louisiana 11/16
Free Throws Made         14, vs. Louisiana 11/16           Free Throw Att.         24, vs. Louisiana 11/16           Rebounds         38, vs. Louisiana 11/16           Assists         14, vs. Louisiana 11/16           Steals         7, vs. Louisiana 11/16           Blocks         3, vs. Louisiana 11/16           Turnovers         15, vs. UTRGV 11/13           Bench Points         25, vs. Louisiana 11/16	3-Point FG Made	7, vs. UTRGV 11/13
Free Throw Att.         24, vs. Louisiana 11/16           Rebounds         38, vs. Louisiana 11/16           Assists         14, vs. Louisiana 11/16           Steals         7, vs. Louisiana 11/16           Blocks         3, vs. Louisiana 11/16           Turnovers         15, vs. UTRCV 11/13           Bench Points         25, vs. Louisiana 11/16	3-Point FG Att.	20, vs. Louisiana 11/16
Rebounds         38, vs. Louisiana 11/16           Assists         14, vs. Louisiana 11/16           Steals         7, vs. Louisiana 11/16           Blocks         3, vs. Louisiana 11/16           Turnovers         15, vs. UTRGV 11/13           Bench Points         25, vs. Louisiana 11/16	Free Throws Made	14, vs. Louisiana 11/16
Assists         14, vs. Louisiana 11/16           Steals         7, vs. Louisiana 11/16           Blocks         3, vs. Louisiana 11/16           Turnovers         15, vs. UTRGV 11/13           Bench Points         25, vs. Louisiana 11/16	Free Throw Att.	24, vs. Louisiana 11/16
Steals         7, vs. Louisiana 11/16           Blocks         3, vs. Louisiana 11/16           Turnovers         15, vs. UTRGV 11/13           Bench Points         25, vs. Louisiana 11/16	Rebounds	38, vs. Louisiana 11/16
Blocks         3, vs. Louisiana 11/16           Turnovers         15, vs. UTRGV 11/13           Bench Points         25, vs. Louisiana 11/16	Assists	
Turnovers 15, vs. UTRGV 11/13 Bench Points 25, vs. Louisiana 11/16	Steals	7, vs. Louisiana 11/16
Bench Points 25, vs. Louisiana 11/16	Blocks	3, vs. Louisiana 11/16
	Turnovers	
Victory Margin	Bench Points	25, vs. Louisiana 11/16
	Victory Margin	

MIAMI LOWS	
Points	86, vs. UTRGV 11/13
Points/Half	28 (1st), vs. UTRGV 11/13
Field Goals Made	26, vs. UTRGV 11/13
Field Goal Att.	55, vs. Louisiana 11/16
Field Goal Pct.	41.9, vs. UTRGV 11/13
3-Point FG Made	10, vs. UTRGV 11/13
3-Point FG Att.	23, vs. Louisiana 11/16
Free Throws Made	19, vs. Louisiana 11/16
Free Throw Att.	27, vs. Louisiana 11/16
Rebounds	31, vs. Louisiana 11/16
Assists	14, vs. UTRGV 11/13
Steals	6 (2x) last , vs. Louisiana 11/16
Blocks	0. vs UTRGV 11/13
Turnovers	8, vs. UTRGV 11/13
Bench Points	23, vs. Louisiana 11/16
Victory Margin	16, vs. Louisiana 11/16

59, vs. UTRGV 11/13
39 (2nd), vs. UTRGV 11/13
22, vs. UTRGV 11/13
55, vs. UTRGV 11/13
40.0, vs. UTRGV 11/13
5, vs. Louisiana 11/16
19, vs. UTRGV 11/13
8, vs. UTRGV 11/13
12, vs. UTRGV 11/13
34, vs. UTRGV 11/13
9, vs. UTRGV 11/13
4, vs. UTRGV 11/13
1, vs. UTRGV 11/13
13, vs. Louisiana 11/16
20, vs. UTRGV 11/13

MIAMI INDIVIDUAL HIGHS	
Points	19, Davon Reed, vs. Louisiana 11/16
Field Goals Made	6 (3x)
Field Goal Attempts	11 (2x)
3-Point FG Made	4 (2x)
3-Point FG Attempts	7, Cruz Uceda/ Rodriguez, vs. UTRGV, 11/13
Free Throws Made	8, Angel Rodriguez, vs. Louisiana, 11/16
Free Throw Attempts	11, Angel Rodriguez vs. Louisiana, 11/16
Rebounds	12, Tonye Jekiri, vs. UTRGV, 11/13
Assists	7, Angel Rodriguez, vs. UTRGV, 11/13
Blocks	1 (4x)

OPPONENT INDIVIDUAL HIGHS	
Points	21, Shawn Long, vs. Louisiana, 11/16
Field Goals Made	9, Shawn Long, vs. Louisiana, 11/16
Field Goal Attempts	17, Shawn Long, vs. Louisiana, 11/16
3-Point FG Made	3, Shaquille Hines, vs. UTRGV, 11/13
3-Point FG Attempts	5 (3x)
Free Throws Made	4, Jay Wright, vs. Louisiana, 11/16
Free Throw Attempts	8, Shawn Long, vs. Louisiana, 11/16
Rebounds	13, Shawn Long, vs. Louisiana, 11/16
Assists	8, Jay Wright, vs. Louisiana, 11/16
Blocks	2, Shawn Long, vs. Louisiana, 11/16

#### THE LAST TIME ...

#### **Player Scored 30 Points**

Miami Sheldon McClellan (31), at Charlotte, 11/25/14 Opponent Xavier Rathan-Mayes (35) Florida State, 2/25/15

#### **Player Scored 35 Points**

Miami Jack McClinton (35) vs. North Carolina, 3/15/09 Opponent Xavier Rathan-Mayes (35) Florida State, 2/25/15

#### **Player Scored 40 Points**

Miami Darius Rice (43) vs. Connecticut, 1/20/03 Opponent Sean Singletary (41), Virginia, 3/1/08

#### **Two Players Scored 20 Points**

Miami Angel Rodriguez (24), Manu Lecomte (23), at Duke, 1/13/15 Opponent T.J. Warren (24), Ralston Turner (22), NC State, 3/13/14

#### **Three Players Scored 20 Points**

Miami Dwayne Colins (23), Brian Asbury (21), Jack McClinton (20) vs. Virginia Tech, 1/25/09 Opponent Travis Mays (40), Alvin Heggs (22), Lance Blanks (21), Texas, 2/22/89

#### **Five Players Scored in Double Figures**

Miami Davon Reed (19), Angel Rodriguez (18), Sheldon McClellan (16), Ivan Cruz Uceda (13), Anthony Lawrence (12), Ja'Quan Newton (11)

Louisiana 11/16/15

Opponent Shawn Long (21), Jay Wright (13), Kasey Shepherd (12), Bryce Washington (11), Devonta Walker (11) vs. Louisiana 11/16

#### **Six Players Scored in Double Figures**

Miami Davon Reed (19), Angel Rodriguez (18), Sheldon McClellan (16), Ivan Cruz Uceda (13), Anthony Lawrence (12), Ja'Quan Newton (11)

vs. Louisiana 11/16/15

#### **Player Grabbed 15 Rebounds**

Miami Tonye Jekiri (15) at Louisville, 2/21/15 Opponent Jahlil Okafor (15), at Duke, 1/13/15

#### **Two Players Grabbed 10 Rebounds**

Miami Tonye Jekiri (10), Sheldon McClellan (10), vs. NC State, 1/22/15 Opponent Anthony Brown (12), Marcus Allen (10), Stanford, 4/2/15

#### Three Players Grabbed 10 Rebounds

Miami Mark Richardson (11), Eric Brown (10), Joe Wylie (10) vs. FIU, 3/6/89 Opponent Matt Harpring (12), Dion Glover (10), Michael Maddox (10), Georgia Tech, 12/2/7/97

#### Player Had 10 Assists

Miami Durand Scott (10) vs. North Carolina Central, 11/14/09

Opponent Kris Dunn (13), Providence, 12/22/14

#### **Player Had 10 Blocks**

Miami Opponent Anthony King (10) vs. Florida Atlantic, 11/29/04
Jarvis Varnado (10), Mississippi State, 12/13/07

#### Player Had a Double-Double

Miami Sheldon McClellan (16 pts, 11 rebs), vs. Temple, 3/31/15 Opponent Shawn Long (21 pts, 13 rebs) vs. Louisiana, 11/16/15

#### Player Had a Triple-Double

Miami Anthony King (11 pts, 10 reb, 13 blks) vs. Florida Atlantic, 11/29/04 Opponent Brendan Haywood (18 pts, 14 reb, 10 blks), North Carolina, 12/4/00

#### **Two Players Had Double-Doubles**

Miami Reggie Johnson (22 pts, 11 rebs) & Kenny Kadji (12 pts, 12 rebs), vs. Stetson, 11/9/12 Opponent Brice Johnson (22 pts, 11 rebs) & J.P. Tokoto (10 pts, 10 rebs), North Carolina, 2/28/15

#### **Team Scored 100 Points**

Miami 108 vs. Nova Southeastern, 11/16/09 Opponent 105, North Carolina, 1/31/07

#### Team Scored 50 Points in a Half

Miami 50 (2nd half) vs. Louisiana, 11/16/15 Opponent 50 (2nd half) vs. Louisiana, 11/16/15

#### **Team Shot 50 Percent in Both Halves**

Miami .533 (16-30) / .600 (15-25) vs. Louisiana, 11/16 Opponent .563 (9-16) / .520 (13-25) at Florida State, 2/1/15

#### Team Shot 60 Percent in a Half

Miami .600 (15-25), second half, vs. Louisiana, 11/16/15 Opponent .625 (15-24), first half, Notre Dame, 3/12/15

#### **Team Shot 70 Percent in a Half**

Miami .739 (17-23), first half, at Florida State, 2/13/13

#### Team Shot 60 Percent in a Game

Miami .638 (30-47), at Florida State, 2/13/13 Opponent .622 (23-37), Clemson, 12/21/08

#### Team Shot Less Than 30 Percent in a Game

Miami .293 (12-41), vs. Eastern Kentucky, 12/19/14 Opponent .296 (16-54), Charleston, 12/30/14

#### THE LAST TIME A MIAMI FRESHMAN ...

Scored 26+ Points:	Durand Scott, 29, vs. North Carolina, 3/02/10
Scored 20-25 Points:	Deandre Burnett, 21, vs. Green Bay, 12/6/14
Perfect from Field (5+ att):	Reggie Johnson (RS), 8-of-8, vs. Wake Forest, 3/11/10
Perfect from 3-Point Line:	James Palmer, 5-of-5, at Virginia Tech, 3/7/15
10+ Rebounds:	Reggie Johnson (RS), 12, vs. Virginia Tech, 03/12/10
10+ Assists:	Durand Scott, 10, vs. North Carolina Central, 11/14/09
5-9 Assists:	Ja'Quan Newton, 5, at Notre Dame, 1/17/15
5+ Steals:	Shane Larkin, 6, vs. North Carolina, 01/10/12
4+ Blocks:	Raphael Akpejiori, 4, McNeese State, 11/24/10
Double-Double:	Julian Gamble (RS), 13 points, 13 rebounds, North Florida, 12/31/08

### 2014-15 NON-CONFERENCE GAMES (10-3)

##	Player	gp-gs	min	avg	fg-fga	fg%	3fg-fga	3fg%	ft-fta	ft%	off	def	tot	avg	pf	dq	a	to	blk	stl	pts	avg
10	Sheldon McClellan	13-13	416	32.0	77-140	.550	18-44	.409	32-41	.780	15	56	71	5.5	26	0	29	21	0	12	204	15.7
13	Angel Rodriguez	13-13	398	30.6	52-144	.361	29-74	.392	44-59	.746	6	33	39	3.0	28	1	54	34	7	30	177	13.6
20	Manu Lecomte	13-13	363	27.9	47-97	.485	26-59	.441	13-15	.867	7	16	23	1.8	22	0	25	16	0	7	133	10.2
01	Deandre Burnett	9-0	172	19.1	28-77	.364	13-42	.310	15-22	.682	8	25	33	3.7	6	0	5	7	2	6	84	9.3
23	Tonye Jekiri	13-13	371	28.5	37-72	.514	0-0	.000	22-29	.759	35	86	121	9.3	41	2	25	20	23	5	96	7.4
22	Omar Sherman	13-1	223	17.2	29-65	.446	9-29	.310	8-11	.727	12	32	44	3.4	22	0	6	4	8	2	75	5.8
12	James Palmer	13-0	220	16.9	23-51	.451	11-28	.393	1-5	.200	5	12	17	1.3	11	0	13	16	5	3	58	4.5
00	Ja'Quan Newton	13-0	159	12.2	12-27	.444	0-1	.000	21-31	.677	2	8	10	8.0	11	0	15	10	1	5	45	3.5
05	Davon Reed	5-0	68	13.6	3-11	.273	1-6	.167	5-5	1.000	4	8	12	2.4	9	0	7	4	1	3	12	2.4
02	Joe Thomas	13-12	202	15.5	9-18	.500	0-0	.000	3-12	.250	16	24	40	3.1	12	0	6	5	3	5	21	1.6
11	Mike Fernandez	2-0	4	2.0	1-1	1.000	0-0	.000	0-0	.000	0	0	0	0.0	0	0	0	0	0	0	2	1.0
35	Chris Stowell	2-0	4	2.0	0-1	.000	0-0	.000	0-0	.000	0	0	0	0.0	1	0	1	0	0	0	0	0.0
	Team										21	29	50					4				
	Total	13	2600		318-704	.452	107-283	.378	164-230	.713	131	329	460	35.4	189	3	186	141	50	78	907	69.8
	Opponents	13	2600		301-751	.401	76-244	.311	98-162	.605	158	299	457	35.2	227	4	146	157	40	72	776	59.7

### 2014-15 ACC GAMES (10-8)

##	Player	gp-gs	min	avg	fg-fga	fg%	3fg-fga	3fg%	ft-fta	ft%	off	def	tot	avg	pf	dq	a	to	blk	stl	pts	avg
10	Sheldon McClellan	18-18	616	34.2	85-184	.462	28-80	.350	56-67	.836	11	60	71	3.9	22	0	37	21	5	17	254	14.1
13	Angel Rodriguez	16-15	465	29.1	51-168	.304	17-80	.213	62-81	.765	7	26	33	2.1	54	4	69	37	2	25	181	11.3
23	Tonye Jekiri	18-18	581	32.3	65-128	.508	0-0	.000	39-55	.709	65	131	196	10.9	52	2	13	26	24	14	169	9.4
05	Davon Reed	18-14	517	28.7	57-104	.548	29-55	.527	22-30	.733	12	52	64	3.6	43	1	29	16	6	18	165	9.2
20	Manu Lecomte	18-5	352	19.6	36-85	.424	23-44	.523	26-31	.839	2	17	19	1.1	23	0	29	19	0	10	121	6.7
33	Ivan CruzUceda	14-1	194	13.9	23-62	.371	13-39	.333	10-13	.769	12	31	43	3.1	12	0	3	8	1	5	69	4.9
01	Deandre Burnett	12-3	183	15.3	18-52	.346	7-28	.250	14-19	.737	3	10	13	1.1	15	0	8	12	2	2	57	4.8
22	Omar Sherman	17-8	293	17.2	29-71	.408	14-42	.333	5-9	.556	8	18	26	1.5	28	0	12	8	7	5	77	4.5
00	Ja'Quan Newton	15-2	202	13.5	22-52	.423	2-7	.286	13-23	.565	3	12	15	1.0	15	0	24	17	1	2	59	3.9
12	James Palmer	18-3	201	11.2	22-57	.386	11-30	.367	11-14	.786	5	19	24	1.3	14	0	7	6	2	1	66	3.7
02	Joe Thomas	14-3	92	6.6	5-7	.714	0-0	.000	0-1	.000	9	6	15	1.1	16	0	2	1	0	1	10	0.7
11	Mike Fernandez	2-0	2	1.0	0-1	.000	0-1	.000	0-0	.000	0	0	0	0.0	1	0	0	0	0	0	0	0.0
35	Chris Stowell	2-0	2	1.0	0-0	.000	0-0	.000	0-0	.000	0	0	0	0.0	0	0	0	0	0	0	0	0.0
	Team										31	41	72					5				
	Total	18	3700		413-971	.425	144-406	.355	258-343	.752	168	423	591	32.8	295	7	233	176	50	100	1228	68.2
	Opponents	18	3701		431-972	.443	118-331	.356	208-310	.671	171	430	601	33.4	306	5	228	201	62	86	1188	66.0

#### **2014-15 ACC TOURNAMENT (1-1)**

##	Player	gp-gs	min	avg	fg-fga	fg%	3fg-fga	3fg%	ft-fta	ft%	off	def	tot	avg	pf	dq	a	to	blk	stl	pts	avg
10	Sheldon McClellan	2-2	77	38.5	9-20	.450	2-9	.222	6-8	.750	1	10	11	5.5	4	0	1	2	1	4	26	13.0
23	Tonye Jekiri	2-2	58	29.0	7-14	.500	0-0	.000	6-8	.750	4	15	19	9.5	9	1	1	1	1	0	20	10.0
13	Angel Rodriguez	2-0	34	17.0	5-11	.455	2-3	.667	8-13	.615	1	1	2	1.0	2	0	2	2	0	3	20	10.0
05	Davon Reed	2-2	66	33.0	5-16	.313	3-6	.500	3-5	.600	4	6	10	5.0	3	0	2	3	1	2	16	8.0
01	Deandre Burnett	2-0	40	20.0	6-15	.400	1-6	.167	3-3	1.000	0	1	1	0.5	4	0	0	0	0	2	16	8.0
33	Ivan CruzUceda	2-0	38	19.0	6-10	.600	2-5	.400	0-0	.000	1	6	7	3.5	3	0	0	1	0	0	14	7.0
20	Manu Lecomte	2-2	39	19.5	0-8	.000	0-3	.000	6-6	1.000	0	2	2	1.0	1	0	6	0	0	0	6	3.0
12	James Palmer	2-2	31	15.5	2-5	.400	0-1	.000	0-0	.000	2	3	5	2.5	1	0	2	3	1	0	4	2.0
22	Omar Sherman	1-0	8	8.0	0-2	.000	0-1	.000	0-0	.000	0	1	1	1.0	0	0	0	0	0	1	0	0.0
00	Ja'Quan Newton	2-0	9	4.5	0-1	.000	0-0	.000	0-0	.000	0	3	3	1.5	1	0	0	4	0	1	0	0.0
_	Team										3	2	5									
	Total	2	400		40-102	.392	10-34	.294	32-43	.744	16	50	66	33.0	28	1	14	16	4	13	122	61.0
	Opponents	2	400		42-95	.442	12-37	.324	23-35	.657	9	48	57	28.5	36	0	23	21	8	9	119	59.5

### GAME 3 | vs. MISSISSIPPI STATE - Page 12

### **UNIVERSITY OF MIAMI**

### 2014-15 NIT GAMES (4-1)

##	Player	gp-gs	min	avg	fg-fga	fg%	3fg-fga	3fg%	ft-fta	ft%	off	def	tot	avg	pf	dq	a	to	blk	stl	pts	avg
10	Sheldon McClellan	5-5	169	33.8	21-53	.396	6-18	.333	18-20	.900	5	20	25	5.0	7	0	7	5	1	1	66	13.2
05	Davon Reed	5-5	173	34.6	12-33	.364	4-14	.286	26-37	.703	5	30	35	7.0	13	0	19	9	5	4	54	10.8
23	Tonye Jekiri	4-4	110	27.5	14-32	.438	1-1	1.000	3-4	.750	14	16	30	7.5	12	0	3	4	3	2	32	8.0
20	Manu Lecomte	5-3	99	19.8	9-24	.375	3-8	.375	19-21	.905	2	6	8	1.6	10	1	7	8	0	1	40	8.0
00	Ja'Quan Newton	4-1	89	22.3	11-31	.355	2-2	1.000	7-10	.700	3	12	15	3.8	7	0	8	8	2	0	31	7.8
01	Deandre Burnett	5-0	93	18.6	12-36	.333	7-20	.350	7-9	.778	2	7	9	1.8	7	0	5	5	0	4	38	7.6
33	Ivan CruzUceda	5-5	128	25.6	8-27	.296	6-18	.333	4-4	1.000	5	19	24	4.8	4	0	1	4	4	3	26	5.2
22	Omar Sherman	5-1	69	13.8	9-18	.500	1-7	.143	2-3	.667	2	9	11	2.2	9	0	0	0	5	0	21	4.2
13	Angel Rodriguez	1-1	9	9.0	2-3	.667	0-1	.000	0-0	.000	0	1	1	1.0	5	1	1	1	0	1	4	4.0
12	James Palmer	5-0	52	10.4	5-13	.385	1-4	.250	3-4	.750	2	6	8	1.6	2	0	3	3	1	1	14	2.8
02	Joe Thomas	4-0	34	8.5	4-6	.667	0-0	.000	1-1	1.000	7	3	10	2.5	5	1	1	1	1	1	9	2.3
	Team										15	9	24					4				
	Total	5	1025		107-276	.388	31-93	.333	90-113	.796	62	138	200	40.0	81	3	55	52	22	18	335	67.0
	Opponents	5	1025		114-293	.389	26-105	.248	67-95	.705	52	120	172	34.4	92	3	49	39	17	25	321	64.2

#### 2014-15 NEUTRAL SITE GAMES (5-3)

##	Player	gp-gs	min	avg	fg-fga	fg%	3fg-fga	3fg%	ft-fta	ft%	off	def	tot	avg	pf	dq	a	to	blk	stl	pts	avg
10	Sheldon McClellan	8-8	282	35.2	43-96	.448	9-34	.265	22-26	.846	9	40	49	6.1	15	0	14	14	2	12	117	14.6
13	Angel Rodriguez	6-4	162	27.0	26-60	.433	10-24	.417	20-27	.741	4	13	17	2.8	13	0	24	12	5	14	82	13.7
23	Tonye Jekiri	7-7	198	28.3	24-48	.500	0-0	.000	15-17	.882	20	47	67	9.6	20	1	8	8	9	1	63	9.0
05	Davon Reed	5-4	153	30.6	12-35	.343	4-15	.267	10-15	.667	5	19	24	4.8	12	0	12	8	7	5	38	7.6
22	Omar Sherman	7-2	138	19.7	19-43	.442	4-19	.211	3-6	.500	7	17	24	3.4	11	0	1	0	5	1	45	6.4
20	Manu Lecomte	8-7	173	21.6	17-43	.395	8-25	.320	7-8	.875	3	6	9	1.1	6	0	16	4	0	1	49	6.1
01	Deandre Burnett	5-0	94	18.8	11-33	.333	3-13	.231	4-8	.500	2	6	8	1.6	9	0	4	4	0	3	29	5.8
33	Ivan CruzUceda	4-2	96	24.0	9-23	.391	5-14	.357	0-0	.000	3	13	16	4.0	6	0	1	1	2	1	23	5.8
12	James Palmer	8-2	129	16.1	16-27	.593	7-13	.538	1-2	.500	5	10	15	1.9	7	0	5	11	3	2	40	5.0
00	Ja'Quan Newton	8-1	126	15.8	12-33	.364	2-2	1.000	10-16	.625	2	14	16	2.0	4	0	12	16	2	5	36	4.5
02	Joe Thomas	6-3	74	12.3	4-8	.500	0-0	.000	0-2	.000	5	9	14	2.3	10	1	4	1	1	2	8	1.3
	Team										18	13	31									
	Total	8	1625		193-449	.430	52-159	.327	92-127	.724	83	207	290	36.2	113	2	101	79	36	47	530	66.2
	Opponents	8	1625		174-443	.393	42-142	.296	83-121	.686	80	190	270	33.8	125	1	86	89	38	39	473	59.1

MIAMI	VS.	RANKED	TEAMS	UNDER	COACH L	

	i rank () Opponent rank AP/U	SA TODAY	7
2011-12 12/06/11 01/07/12 01/10/12 02/05/12 02/11/11 02/15/12 02/26/12 03/09/12	Memphis (21/20)  2 tVirginia * (21/23)  2 t Vorth Carolina * (3/3)  2 [RV/-] at Duke * (7/5)  2 tFlorida State * (15/17)  North Carolina * (8/7)  2 Florida State * (15/16)	L L W (OT) L L W	71-54 52-51 73-56 78-74 64-59 73-64 78-62 82-71
2012-13 11/28/13 12/23/13 1/23/13 2/2/13 3/28/13	2 Michigan State (13/14)	W L W W L	67-59 69-50 90-63 79-78 79-76 71-61
2013-14 01/04/14 01/22/14 01/25/14 02/05/14 2/26/14	4 at Syracuse * (2/2) 4 Duke * (18/18) 4 Syracuse * (2/2) 4 Pittsburgh * (25/22)	L L L L (OT)	49-44 67-46 49-44 59-55 65-40
2014-19 11/17/74 12/2/14 1/3/15 1/13/15 1/17/15 2/3/15 2/21/15 2/28/15 3/12/15		W W L (20T) W L L L L	69-67 70-61 80-89 90-74 70-75 55-63 53-55 64-73 63-70

#### **OVERTIME GAMES (37-44)**

Date	Opponent	W/L	Score	2/6/89	South Florida	W (20T)	106-104	1/2
12/29/48	Princeton	L (20T)	55-62	1/1/90	at George Mason	W (OT)	101-91	2/8
1/12/51	Tampa	L (0T)	75-77	1/18/90	Florida State	W (20T)	101-97	2/2
2/6/51	La Salle	W (0T)	77-75	12/19/90	at SMU	L (20T)	88-93	3/3
2/13/54	at Fla Southern	W (20T)	77-70	12/27/90	vs. Miami (Ohio)	L (20T)	99-101	3/9
12/30/58	Miami (Ohio)	L (0T)	87-89	2/11/91	Memphis State	L (0T)	82-83	1/1
1/2/60	South Carolina	W (0T)	107-106	3/4/92	Seton Hall	L (OT)	82-90	3/8
1/13/60	at Jacksonville	W (0T)	78-70	2/25/95	at Boston College	W (0T)	77-71	1/2
1/4/61	Miami (Ohio)	W (20T)	102-100	2/28/95	Pittsburgh	W (0T)	76-68	1/2
1/13/61	at Jacksonville	W (0T)	93-84	12/23/95	Clemson	L (0T)	52-66	2/7
1/6/62	Oklahoma City	L (0T)	113-118	2/20/96	at St. John's	W (20T)	96-91	
11/30/62	Florida	W (0T)	91-87	1/18/97	Georgetown	W (0T)	68-65	Cod
1/12/62	at Florida State	L (0T)	74-77	3/5/97	vs. St. John's	W (0T)	76-68	2/5
12/14/63	at Nevada	W (0T)	81-78	1/20/99	Connecticut	L (0T)	68-70	3/1
12/28/63	vs. Syracuse	L (0T)	85-86	3/5/00	St. John's	W (0T)	74-70	11/
2/15/64	at Loyola (N.O.)	W (0T)	97-90	1/15/02	Pittsburgh	W (0T)	76-69	12/
12/28/65	Louisville	L (0T)	84-85	1/19/02	Providence	W (20T)	102-96	2/1
2/1/69	Morehead State	W (0T)	92-91	3/7/02	vs. Georgetown	W (0T)	84-76	2/5
3/1/69	Florida State	L (0T)	86-89	12/3/02	at Florida Atlantic	L (0T)	73-74	12/
2/13/70	at Pepperdine	L (0T)	90-93	12/21/02	vs. Florida	L (20T)	93-94	11/
2/19/71	vs. Oklahoma City	L (0T)	91-94	1/4/03	North Carolina	W (0T)	64-61	11/
1/29/71	at Fla Southern	L (0T)	95-96	1/11/03	at Connecticut	L (0T)	80-83	11/
1/18/86	Arizona	L (0T)	74-81	2/8/03	Villanova	L (0T)	67-72	12/
12/29/86	vs. Yale	W (0T)	78-75	1/10/04	Pittsburgh	L (20T)	80-84	02/
1/24/87	Marquette	W (0T)	91-89	1/31/04	Georgetown	L (0T)	80-87	1/3
1/31/87	at San Diego St	W (0T)	83-82	2/4/04	at Rutgers	L (0T)	70-72	2/1
2/1/88	vs. Marist	W (0T)	79-76	2/11/04	Boston College	L (0T)	72-74	4/2
2/4/88	Monmouth	L (0T)	62-64	11/27/04	vs. Xavier	L (0T)	70-83	
1/3/89	at Rutgers	W (0T)	99-94	2/6/05	Maryland	W (0T)	75-73	

2/8/06	NC State	L (20T)	77-86
2/28/07	at Clemson	L (0T)	70-74
3/3/07	Florida State	L (0T)	90-98
3/9/07	vs. Boston College	L (0T)	71-74
1/19/08	at NC State	L (0T)	77-79
3/8/08	at Florida State	L (0T)	72-75
1/25/09	Virginia Tech	L (0T)	83-88
1/27/09	at NC State	L (0T)	81-84
2/7/09	at Duke	L (0T)	75-78

W (0T)

1/29/06 at Florida State

Coach L ar	rives		
2/5/11	vs. Virginia	W (0T)	70-68
3/10/11	vs. Virginia	W (0T)	69-62
11/25/11	at Ole Miss	L (0T)	61-64
12/17/11	vs. FAU	W (20T)	93-90
2/1/12	Maryland	W (20T)	90-86
2/5/12	at Duke	W (0T)	78-74
12/25/12	vs. Indiana State	L (0T)	55-57
11/08/13	St. Francis NY	L (0T)	62-66
11/11/13	Georgia Southern	W (0T)	81-80
11/28/13	vs. George Washington	L (0T)	63-71
12/08/13	Virginia Tech	L (0T)	60-61
02/05/14	Pittsburgh	L (0T)	55-59
1/3/15	Virginia	L (20T)	80-89
2/15/15	at Boston College	W (20T)	89-86
4/2/15	vs. Stanford	L (0T)	66-64

Official Basketball Box Score -- Game Totals -- Final Statistics Dowling vs Miami 11-04-15 7 p.m. at Coral Gables, Fla. | BankUnited Center

Dowling 40

		Total	3-Ptr		Re	boun	ds .							
##	Player	FG-FGA	FG-FGA	FT-FTA	Off	Def	Tot	PF	TP	Α	TO	Blk	StI	Min
02	Brown, Tristan *	2-6	1-2	0-0	1	3	4	1	5	1	1	0	2	22
15	Hickey, Ryan *	5-13	3-10	0-0	0	3	3	0	13	1	5	0	1	32
20	Abbandola, Vincent *	1-6	1-5	0-0	0	0	0	2	3	0	4	1	0	18
32	Maxwell, Evan *	2-6	0-3	0-0	0	5	5	3	4	1	1	1	0	36
50	Guzzardi, Michael *	2-9	0-0	0-2	1	1	2	4	4	0	3	0	0	27
00	Mableton, Ali	1-4	0-0	2-2	0	- 1	1	0	4	2	1	0	1	12
05	Richardson, MiKing	0-1	0-1	0-0	0	2	2	0	0	2	3	0	0	13
11	Lys, Pierre	1-4	0-1	1-3	0	1	1	1	3	0	1	0	0	17
21	Hernandez, Daniel	0-3	0-1	0-0	0	0	0	0	0	0	0	0	0	4
22	Coleman, Ramiel	0-3	0-0	0-0	0	0	0	2	0	0	1	0	0	6
42	Pierre, Tyler	2-2	0-0	0-0	2	3	5	5	4	1	0	0	0	13
	Team				2	4	6				3			
	Totals	16-57	5-23	3-7	6	23	29	18	40	8	23	2	4	200

FG % 1st Half: 6-26 3FG % 1st Half: 3-15 FT % 1st Half: 0-0

Miami 91

		rotai	. 3-Ptr		. Re	Doun	us .							
##	Player	FG-FGA	FG-FGA	FT-FTA	Off	Def	Tot	PF	TP	Α	TO	Blk	Stl	Min
05	Davon Reed *	2-7	0-2	3-3	1	4	5	1	7	1	1	0	0	20
10	Sheldon McClellan *	8-13	2-6	0-0	0	1	1	0	18	0	0	0	2	20
13	Angel Rodriguez *	2-6	2-5	0-0	1	3	4	0	6	3	1	0	3	19
23	Tonye Jekiri *	3-4	0-0	3-4	3	7	10	2	9	3	2	0	3	20
33	Ivan Cruz Uceda *	4-9	2-5	0-0	4	1	5	0	10	3	0	0	2	22
00	Ja'Quan Newton	6-8	1-1	0-0	0	0	0	0	13	2	1	0	0	21
03	Anthony Lawrence	2-8	0-4	1-4	2	3	5	4	5	1	1	0	0	17
12	James Palmer	2-7	0-1	1-1	0	4	4	0	5	2	2	0	1	22
15	Ebuka Izundu	1-4	0-0	0-0	1	3	4	3	2	0	2	2	0	11
20	Mike Robinson	1-1	0-0	0-0	1	0	1	0	2	0	0	0	0	3
21	Kamari Murphy	6-9	0-0	2-2	3	8	11	2	14	0	1	1	3	22
35	Chris Stowell	0-0	0-0	0-0	0	0	0	0	0	0	0	0	0	3
	Team				1	4	5				1			
	Totals	37-76	7-24	10-14	17	38	55	12	91	15	12	3	14	200

FG % 1st Half: 18-34 2nd half: 19-42 45.2% Game: 37-76 48.7% Deadball Rebounds 3FG % 1st Half: 6-16 FT % 1st Half: 7-8 37.5% 2nd half: 87.5% 2nd half:

Officials: Technical fouls: Dowling-None. Miami-None. Attendance: 5426

Score by periods	1st	2nd	Total
Dowling	15	25	40
Miami	49	42	91

Last FG - DOWM 2nd-02:10, UM 2nd-00:56. Largest lead - DOWM None, UM by 51 2nd-02:18. DOWM led for 00:00. UM led for 39:51. Game was tied for 00:09.

Official Basketball Box Score -- Game Totals -- Final Statistics
UTRGV vs Miami 11-13-15 7:02 p.m. at BankUnited Center | Coral Gables, Fla.

UTRGV 59 • 0-1

			Total	3-Ptr		Re	boun	ds							
##	Player		FG-FGA	FG-FGA	FT-FTA	Off	Def	Tot	PF	TP	Α	TO	Blk	Stl	Min
03	Thompson,JJ	*	1-5	1-3	2-2	0	1	1	3	5	5	4	0	1	30
20	Dixon,Nick	*	0-7	0-2	1-2	1	3	4	1	1	1	1	0	1	19
23	Kimasa,Dan	*	5-11	0-0	0-0	0	5	5	3	10	1	1	0	0	25
24	Hines, Shaquille	*	7-14	3-4	1-1	3	3	6	4	18	0	1	0	0	24
35	Slaughter, Dakota	*	2-7	1-5	0-0	1	1	2	4	5	1	3	0	0	28
01	Osborne, Everett		2-3	1-2	2-2	0	1	1	1	7	0	1	0	1	17
05	Jones,Walter		1-1	0-0	0-2	0	0	0	3	2	0	0	0	0	8
32	Rwabigwi, Adonis		0-1	0-0	0-0	0	3	3	3	0	0	2	1	0	15
44	Ikuenobe, Chistophe	er	0-0	0-0	2-3	0	1	1	1	2	0	1	0	0	4
55	Green, Antonio		4-6	1-3	0-0	0	4	4	3	9	1	0	0	1	30
	Team					1	6	7				1			
	Totals		22-55	7-19	8-12	6	28	34	26	59	9	15	1	4	200
31	FG % 1st Half: 8-27 FG % 1st Half: 3-10 FT % 1st Half: 1-2	30.0% 2	nd half: 4	1-28 50. 1-9 44. -10 70.	4% Gai	me:	22-55 7-19 8-12	3	0.0% 6.8% 6.7%						Deadbal Sebound 1

Miami 86 • 1-0

		Total	3-Ptr		Rel	boun	ds							
##	Player	FG-FGA	FG-FGA	FT-FTA	Off	Def	Tot	PF	TP	Α	TO	Blk	Stl	Min
05	Davon Reed *	4-11	0-4	6-9	1	2	3	3	14	0	0	0	1	24
10	Sheldon McClellan *	6-10	2-4	4-4	1	3	4	3	18	1	1	0	1	29
13	Angel Rodriguez *	2-10	1-7	0-1	1	1	2	1	5	7	0	0	2	32
23	Tonye Jekiri *	2-5	0-1	3-4	2	10	12	3	7	1	1	0	0	28
33	Ivan CruzUceda *	5-9	4-7	2-2	1	6	7	2	16	1	1	0	1	26
00	Ja'Quan Newton	3-6	0-1	5-7	0	2	2	0	11	1	3	0	1	23
03	Anthony Lawrence	0-1	0-0	1-2	2	0	2	1	1	0	1	0	0	6
12	James Palmer	3-7	2-4	3-4	1	5	6	0	11	3	0	0	0	23
15	Ebuka Izundu	0-0	0-0	0-0	0	0	0	2	0	0	0	0	0	4
20	Mike Robinson	1-2	1-2	0-0	0	1	1	1	3	0	0	0	0	3
35	Chris Stowell	0-1	0-1	0-0	0	0	0	0	0	0	0	0	0	2
	Team				6	0	6				1			
	Totals	26-62	10-31	24-33	15	30	45	16	86	14	8	0	6	200

FG % 1st Half: 8-29 27.6% 2nd half: 18-33 54.5% 3FG % 1st Half: 1-12 8.3% 2nd half: 9-19 47.4% FT % 1st Half: 11-12 91.7% 2nd half: 13-21 61.9%

Officials: Clarence Armstrong, Tim Eberole, Bob Testa Technical fouls: UTRGV-None. Miami-None. Attendance: 6607

Score by periods	1st	2nd	Total
UTRGV	20	39	59
Miami	28	58	86

Last FG - UTRGV 2nd-01:25, UM 2nd-02:58. Largest lead - UTRGV by 3 1st-18:22, UM by 32 2nd-02:02. UTRGV led for 04:59. UM led for 33:25. Game was tied for 01:36.

Score tied - 3 times. Lead changed - 3 times.

Official Basketball Box Score -- Game Totals -- Final Statistics Louisiana vs Miami 11-16-15 7 p.m. at BankUnited Center | Coral Gables, Fla.

Louisiana 77 • 1-1

			Total	3-Ptr		Re	boun	ds							
##	Player		FG-FGA	FG-FGA	FT-FTA	Off	Def	Tot	PF	TP	Α	TO	Blk	Stl	Min
21	Long, Shawn	f	9-17	0-2	3-8	6	7	13	4	21	1	4	2	1	33
32	Washington, Bryce	f	5-10	1-5	0-0	2	0	2	2	11	2	2	0	0	25
01	Wright, Jay	g	4-9	1-2	4-7	0	0	0	2	13	8	1	0	2	30
13	Register, Hayward	g	1-2	1-2	2-3	0	1	1	1	5	0	1	0	0	11
22	Stove, Johnathan	g	0-1	0-0	2-2	0	3	3	3	2	1	2	0	1	22
00	Walker, Devonta		5-7	0-0	1-2	3	2	5	4	11	0	1	1	0	15
03	Wooten, Tyrone		0-3	0-1	0-0	1	2	3	1	0	0	0	0	0	7
04	Wronkoski, Steven		1-3	0-2	0-0	1	1	2	2	2	0	1	0	0	17
05	Shepherd, Kasey		4-9	2-5	2-2	1	2	3	2	12	2	1	0	3	22
15	Edgman, Jay		0-2	0-1	0-0	0	1	1	1	0	0	0	0	0	14
23	Williams, Tiremone		0-0	0-0	0-0	0	0	0	1	0	0	0	0	0	4
	Team					4	1	5							
	Totals		29-63	5-20	14-24	18	20	38	23	77	14	13	3	7	200

Miami 93 • 2-0

		Total	3-Ptr		Re	boun	ds							
##	Player	FG-FGA	FG-FGA	FT-FTA	Off	Def	Tot	PF	TP	Α	TO	Blk	Stl	Min
33	Ivan CruzUceda f	5-7	3-5	0-0	0	3	3	3	13	0	0	0	0	29
23	Tonye Jekiri c	2-6	0-1	0-1	1	3	4	4	4	1	2	0	0	23
05	Davon Reed g	6-8	4-5	3-4	0	4	4	3	19	1	2	1	1	32
10	Sheldon McClellan g	6-9	2-4	2-3	2	3	5	2	16	2	1	1	3	34
13	Angel Rodriguez g	4-11	2-6	8-11	3	2	5	3	18	4	2	1	0	31
00	Ja'Quan Newton	5-6	0-0	1-2	0	0	0	1	11	5	2	0	0	15
03	Anthony Lawrence	3-6	1-2	5-6	2	4	6	3	12	4	1	1	2	25
12	James Palmer	0-2	0-0	0-0	1	1	2	1	0	0	0	0	0	11
15	Ebuka Izundu	0-0	0-0	0-0	0	0	0	0	0	0	0	0	0	0+
	Team				1	1	2							
	Totals	31-55	12-23	19-27	10	21	31	20	93	17	10	4	6	200

FG % 1st Half: 16-30 53.3% 2nd half: 15-25 60.0% Game: 31-55 56.4% 3FG % 1st Half: 6-14 42.9% 2nd half: 6-9 66.7% Game: 12-23 52.2% FT % 1st Half: 5-6 83.3% 2nd half: 14-21 66.7% Game: 19-27 70.4%

Officials: Tim Nestor, Raymond Styons, Alfred Smith Technical fouls: Louisiana-None. Miami-None. Attendance: 5965

Score by periods	1st	2nd	Total
Louisiana	27	50	77
Miami	43	50	93

Last FG - UL-L 2nd-01:17, UM 2nd-02:15. Largest lead - UL-L by 3 1st-19:35, UM by 20 1st-03:31. UL-L led for 01:21. UM led for 37:33. Game was tied for 01:06.

Score tied - 2 times. Lead changed - 1 time



# IVAN CRUZ UCEDA

Senior | Forward | 6-10 | 217

## 33

2014-15

Opposition at Notre Dame NC State

at Syracuse Georgia Tech at Florida State

Louisville Clemson at Wake Forest

Virginia Tech

at Louisville Florida State North Carolina

at Pittsburgh at Virginia Tech vs Virginia Tech vs Notre Dame NC Central

Alabama at Richmond

vs Temple vs Stanford

6 4 3 5 0 0

#### Cruz Uceda Season/Career/ACC Highs Points

Season: 16, vs. UTRGV, 11/13/15 Career: 18, at Virginia Tech, 3/7/15

ACC: 18, at Virginia Tech, 3/7/15 **Rebounds** 

Season: 7, vs. UTRGV, 11/13/15 Career: 7 (2x) last vs. UTRGV, 11/13/15 ACC: 5 (4x) last at Virginia Tech, 3/7/15

#### Assists

Season: 1, vs. UTRGV, 11/13/15 Career: 1 (5x) last vs. UTRGV, 11/13/15 ACC: 1 (3x) last at Louisville, 2/21/15

#### Steals

Season: 1, vs. UTRGV, 11/13/15 Career: 2, vs. Louisville, 2/3/15 ACC: 2, vs. Louisville, 2/3/15

#### **Blocked Shots**

Season: --

Career: 2 (2x) last vs. Stanford, 4/2/15 ACC: 1, vs. Louisville, 2/3/15

#### Field Goals

Season: 5 (2x) last vs. Louisiana, 11/16/15 Career: 7, at Virginia Tech, 3/7/15 ACC: 7, at Virginia Tech, 3/7/15

#### Field Goal Attempts

Season: 9, vs. UTRGV, 11/13/15 Career: 11, at Virginia Tech, 3/7/15 ACC: 11, at Virginia Tech, 3/7/15

#### Free Throws

Season: 2, vs. UTRGV, 11/13/15 Career: 5, vs. Florida State, 2/25/15 ACC: 5, vs. Florida State, 2/25/15

#### Free Throw Attempts

Season: 2, vs. UTRGV, 11/13/15 Career: 6, vs. Florida State, 2/25/15 ACC: 6, vs. Florida State, 2/25/15

#### 3-Point Field Goals

Season: 4, vs. UTRGV, 11/13/15 Career: 4, vs. UTRGV, 11/13/15 ACC: 3 (3x) last at Virginia Tech, 3/7/15

#### 3-Point Field Goal Attempts Season: 7, vs. UTRGV, 11/13/15 Career: 7 (2x) last vs. UTRGV, 11/13/15

### ACC: 7, vs. North Carolina, 2/28/15 Minutes

Season: 29, vs. Louisiana, 11/16/15 Career: 32, vs. Alabama, 3/21/15 ACC: 25, vs. North Carolina, 2/28/15

#### Madrid, Spain | Harcum College (Pa.)

- First name Ivan is pronounced E-von. Last name is Cruise Ew-say-duh. Born in Madrid, Spain. First language is Spanish.
- European style game; Vlade Divac type of player.
- Inside-outside threat. Great shooter for his size.
- Clever player. Will beat guys with his intelligence and skill.
- Very good passer. Good instincts for offensive situations.
- Transformed his body losing 20 pounds and gaining muscle in summer 2015. Now is much quicker and more athletic. Never consistently lifted weights before coming to Miami.
- Did not speak English before attending Harcum College.
- All-American (H.M.) and All-National Tournament Team at Harcum.
- Set school record for rebounds in game (29) and career (635) at Harcum.
- Averaged 14.6 points, 9.6 rebounds, 2.0 assists, 1.1 steals and 1.1 blocks per game at Harcum.
- Helped lead Harcum to the junior college national semifinals.
- Holds season record for 3-point percentage (45.5%).
- Favorites: Food: Cocido (chickpea-based stew from Madrid, Spain). Athlete: Drazen Petrovic. Pro Sports Team: Real Madrid. Music: 80s Music, Otis Redding, Marvin Gaye. Movie: Scarface. TV Show: Spartacus. Book: Drazen Petrovic books. Pro athlete: Larry Bird. Cuban dish: Rice and beans with fried plantains. Ice cream: Mint chip. Favorite place on campus: Weight room.
- Biggest fear: Insects. Best advice received: Believe in yourself. Why UM: Coaches and location. Started playing basketball: 12 years old.

#### As a Junior (2014-15)

Started 6 of 21 games played after missing first 16 due to NCAA transfer rules ... Averaged 5.2 points and 3.5 rebounds in 17.1 minutes per game ... Totaled 109 points and 74 rebounds in 360 minutes ... Hit 37.4 percent (37-99) from the field, 33.9 percent (21-62) from three and 82.4 percent (14-17) at the line ... Scored in double digits four times ... Hit multiple 3-pointers six times ... Notched 3-pointer in 12 outings ... Season highs: 18 points at Virginia Tech, 3/7; 7 rebounds vs. Alabama, 3/21; 1 assist four times, last vs. Stanford, 4/2; 2 steals vs. Louisville, 2/3; 2 blocked shots twice, last vs. Stanford, 4/2; 32 minutes vs. Alabama, 3/21 ... Started one of 14 ACC games played ... In ACC play averaged 4.9 points and 3.1 rebounds in 13.9 minutes ... Totaled 69 points and 43 rebounds in 194 minutes ... Connected on 37.1 percent (23-62) from the field, 33.3 percent (13-39) from three and 76.9 percent (10-13) at the line ... In two ACC Tournament games, averaged 7.0 points and 3.5 rebounds in 19.0 minutes ... Shot 60.0 percent (6-10) FG and 40.0 percent (2-5) 3FG ... In five NIT games averaged 5.2 points and 4.8 rebounds in 25.6 minutes per game ... Hit 29.6 percent (8-27) from the field, 33.3 percent (6-18) from three and 1.000 (4-4) at the line.

#### **Harcum College**

Ranked No. 55 overall by ESPN ... All-American (H.M.) ... All-National Tournament Team ... Averaged 14.6 points, 9.6 rebounds, 2.0 assists, 1.1 steals and 1.1 blocks in 23.3 minutes per game in second season ... Hit 62.5 percent from field, 45.5 percent from long range and 72.4 percent at line ... Advanced to NJCAA Division I National Semifinals in Hutchinson, Kan., marking first final four appearance in school history ... In NJCAA Region XV Championship, hit 15 of team-best 21 points from behind 3-point line, making five of 10 tries, and grabbed 12 rebounds ... Set school record for rebounds in game (29) and career (635) ... Fourth-highest scorer in Harcum history with 957 points, sixth in blocked shots (76) ... Holds season record for 3-point percentage (45.5%) ... Honors Society.

#### Personal

First name Ivan is pronounced E-von ... Last name is Cruise Ew-say-duh ... Born Oct. 24, 1991 in Madrid, Spain ... Son of Jose Gabriel Cruz and Pilar Uceda ... Brother to Maria ... Father played pro basketball for Club Deportivo Cajamadrid in Spain ... Will graduate in May 2016 with B.S. Ed. in sports administration ... Attended Giner de los Rios High School ... Played basketball for Estudiantes in Spain where he averaged 12 points and seven rebounds per game ... Also played for Club Baloncesto Alcobendas, Colegio Brains, Club Baloncesto Las Rozas ... Also recruited by Marquette, Ohio State, Penn State and Villanova.

CRU	Z UCI	EDA	CA	REER	STATI:	STICS			3-Po	int		Free	Throws	5		Rebo	unds								Scoring
Seaso	on	GP	GS	Min.	Avg.	FG	FGA	Pct.	FG	FGA	Pct.	FT	FTA	Pct.	Off.	Def.	Tot.	Avg.	PF	FO	Ast.	TO	Blk	Stl	Pts. Avg.
2014-	-15	21	6	360	17.1	37	99	.374	21	62	.339	14	17	.824	18	56	74	3.5	19	0	4	13	5	8	109 5.2
2015-	-16	2	2	55	27.5	10	16	.625	7	12	.583	2	2	1.000	1	9	10	5.0	5	0	1	1	0	1	29 14.5
TOTAL		23	8	415	18.0	47	115	.409	28	74	.378	16	19	.842	19	65	84	3.7	24	0	5	14	5	9	138 6.0

CRUZ UCEDA 20	15-16			TOTA	۱L		3-PTS	5		FRE	E THRO	OWS .	REE	BOUND:	S									
Opponent	Date	GS	Min	FG	FGA	Pct	3FG	FGA	Pct	FT	FTA	Pct	0ff	Def	Tot	Avg	PF	F0	Α	TO	Blk	Stl	Pts	Avg
UŤŘGV	11-13-15	*	26	5	9	.556	4	7	.571	2	2	1.000	1	6	7	7.0	2	0	1	1	0	1	16	16.0
LUIISIANA	11_16_15	*	20	- 5	7	714	3	5	600	Λ	Λ	000	Λ	3	3	5.0	3	Λ	Λ	Λ	Λ	0	13	14.5



### EBUKA ZUNDU Freshman | Center | 6-10 | 210

15

### Charlotte, N.C. | Victory Christian Center | Lagos, Nigeria

- First name Ebuka is pronounced E-boo-kuh. Last name is E-zoon-du.
- Born in Lagos, Nigeria. Speaks African language of Igbo.
- Moved to the United States in 2013.
- · Long and athletic body.
- Great touch around the basket.
- Potential to develop into a great ACC post scorer.
- Favorites: Food: Rice and Chicken. Athlete: Kevin Durant. Pro Sports Team: Oklahoma City Thunder. Midnight Snack: Doritos. Ice Cream: Vanilla. Cereal: Cocoa Puffs. Movie: 2 Fast 2 Furious. Musical Artist: Meek Mill. Place on Campus: Locker Room.

#### Prep

Averaged 21 points, 15 rebounds and six blocks for Victory Christian Center School as a senior ... Averaged 18 points, 12 rebounds and six blocks in junior season ... First-team All Charlotte Observer ... No. 134 player and No. 19 center in 2015 class by Rivals.com ... No. 70 player, No. 20 power forward and No. 5 North Carolina player in 2015 class by 247Sports.

#### Personal

Born June 28, 1996 in Lagos, Nigeria ... First name Ebuka is pronounced E-boo-kuh. Last name is E-zoon-du ... Moved to the United States in 2013 ... Son of Emma and Ifeoma Izundu ... One brother: Okwy; Four sisters: Chioma Ojo, Vivian, Chingo and Ifunaya ... Speaks African language of Igbo ... Majoring in business management ... Chose Miami over Arkansas, Cincinnati and Charlotte ... Played AAU for Charlotte ACES ... Originally signed with Charlotte, then was released from commitment after 49ers coach was let go.

Izundu :	Season Highs
Points	-
Season:	
ACC:	
Reboun	ds
Season:	
ACC:	
Assists	
Season:	
ACC:	
Steals	
Season:	
ACC:	
Blocked	Shots
Season:	
ACC:	
Field Go	als
Season:	
ACC:	
	al Attempts
Season:	
ACC:	
Free Th	rows
Season:	
ACC:	
	row Attempts
Season:	
ACC:	
	Field Goals
Season:	
ACC:	
	Field Goal Attempts
Season:	
ACC:	
Minutes	i
	4, vs. UTRGV, 11/13/15
ACC:	

IZUNDU CAF								3-Poi				e Thr			2.55		ounds									ring
Season GP	GS	Min.	Avg	g.	FG	FGA	Pct.	FG	FGA	Pct.	FT	i i	TA F	ct.	Off.	Def.	Tot.	Avg.	PF	F0	Ast.	TO	Blk	Stl	Pts.	Avg.
2015-16 2	0	4	2.0	(	0	0	.000	0	0	.000	0	0	ا.	000	0	0	0	0.0	2	0	0	0	0	0	0	0.0
IZUNDU 2015-16	5				TOTA	L		3-PT	S		FRE	E THRO	WS		REBOUN	IDS										
Opponent	Dat	te	GS	Min	FG	FGA	Pct	3FG	FGA	Pct	FT	FTA	Pct	0	ff De	f Tot	Avg	PF	F0	Α	TO	Blk	St		Pts	Avg
<u>Opponent</u> UTRGV	11-	13-15		4	0	0	.000	0	0	.000	0	0	.000	0	0	0	0.0	2	0	0	0	0	0		0	0.0
LOUISIANA	11-	16-15		0	0	0	.000	0	0	.000	0	0	.000	0	0	0	0.0	0	0	0	0	0	0		0	0.0



### **T**ONYE **J**EKIRI Senior | Center | 7-0 | 248

#### Hialeah, Fla. | Champagnat Catholic School (Fla.) | Port Harcourt, Nigeria

0200202012141221242200

4

2012-13

Jacksonville

at UCF at Hawai`i vs. Arizona

La Salle

Michigan State at Massachusetts Charlotte

vs. Indiana State

at Georgia Tech at North Carolina Maryland

at Boston College

Duke Florida State at Virginia Tech at NC State Boston College North Carolina

at Florida State

Virginia at Wake Forest

Virginia Tech at Duke

Georgia Tech

vs. Boston College vs. NC State

vs. North Carolina

vs. Pacific vs. Illinois vs. Marquette

Clemson

at Clemson

ACSMA & Coaches 2015 All-ACC Defensive Team 2014-15 Led ACC in rebounds - 9.9 rpg all games, 10.9 ACC games 2014-15 All-ACC Basketball Team, H.M. Gildan Charleston Classic All-Tournament Team

- Lone remaining player from the 2013 ACC Championship and NCAA
- Only played basketball for five years after moving from Nigeria to South Florida in September 2010 to begin hoops career. Previously played soccer in Africa, but height led him to hoops.
- Terrific learner who picks up concepts quickly.
- Good passer for his size.
- · Very good position defender on and off ball.
- · Rebounder and shot blocker, developing his offensive game.
- Can play with back to basket or step out for a 15-17-foot jumper.
- · Runs the floor like a guard and has unstoppable motor. Exceptionally fast and athletically gifted for a big man.
- Second Florida recruit in Larrañaga era, following Shane Larkin.
- First time he saw snow was on a road trip to UMass on Dec. 1, 2012, during freshman season.
- Acclimated himself well from Nigeria to U.S. culture.
- Chose jersey number 23 because July 23 is birthday.
- · Favorites: Food: Rice & chicken. Basketball movie: Love & Basketball. Sport besides basketball: Soccer.
- · Why UM: The coaching staff.

**JEKIRI 2015-16** 

Opponent UTRGV

TOTAL

As a Junior (2014-15): Final 2015 NCAA rankings: No. 5 total rebounds; No. 20 defensive rebounds per game; No. 21 rebounds per

game; No. 43 double doubles; No. 44 offensive rebounds per game; No. 91 total blocks. Miami Record Book Listings: Career - ACC games only: No. 3: ACC, rebounds, career (337); No. 5: ACC, blocked shots, career (46); Season: No. 2: Games started, season (37); No. 3: Personal fouls, season (114); No. 4: Rebounds, season (366); No. 9: Minutes played, season (1,120); Season - ACC games only: No.

1: ACC, rebounds per game, season (10.9); No. 4: ACC, blocked shots, season (24); No. 7: ACC, minutes played, season (581); No. 9: ACC, field goal percentage, season (.508); Game - ACC games only: No. 1: ACC, rebounds, game (17); No. 2: ACC, blocked shots, game (5); No. 3: ACC, rebounds, game (15 - 5x). Among ACC players in all games: No. 1 rebounds (9.9); No. 1 defensive rebounds (6.7); No. 4 offensive rebounds (3.2); No. 5 blocked shots (1.4) ... Among ACC players in league games only: No. 1 rebounds (10.9) ... No. 1 defensive rebounds (7.3); No. 2 offensive rebounds (3.6); No. 6 blocked shots (1.3). Season: Started all 27 games played, missing NIT championship game due to injury ... Eleven double-doubles overall, led ACC with nine in league play ... Four straight double-doubles from Feb. 16 to Feb. 25 ... Hit first career 3-point attempt vs. Alabama, 3/21 ... First Miami player to average 10+ rebounds per game in ACC play .. Led ACC with 21 10+-rebound games. Second-most was 14 ... Received second-most votes for ACC most improved player of the year and third-most votes for ACC defensive player of the year ... In ACC games from

2014-15, improved his free throw percentage 18.1 percent, field goal percentage 9.0 percent, points 5.6 per game, rebounds 5.3 per game and blocks 0.5 per game. Also improved double-doubles from one to nine ... Averaged 8.8 points, 9.9 rebounds, 1.4 blocks, 1.1 assists in 30.3 minutes per game ... Totaled 317 points, 366 rebounds, 50.0 percent (123-246) from the field, 1.000 (1-1) from three and 72.9 percent (70-96) at the line ... Led team in rebounding 28 games, and tied twice ... Double-digit reb Scored in double digits 15 times ... Blocked a shot in 24 outings, including first 10 games ... Multiple blocks in 13 games ... Šeason highs: 15 vs. Virginia Tech, 2/18; 17 reb Alabama, 11/28; 4 steals at Duke, 1/13; 5 blocked shots, twice, last vs. Clemson, 2/8; 47 minutes at Boston College, 2/16 ... One of two Miami players to start all 18 ACC gan rebounds, 1.3 blocks, 0.8 steals and 0.7 assists in 32.3 minutes per game ... Averaged a double-double of 10.1 points and 12.0 rebounds after seven league outings ... Totaled 169 points, 196 rebounds, 24 blocks, 14 steals and 13 assists in 581 minutes ... Connected on 50.8 (65-128) from the field and 70.9 percent (39-55) at the line ... In two ACCTournament games, averaged 10.0 points and 9.5 rebounds in 29.0 minutes ... Shot 50.0 percent (7-14) from the field ... In four NIT games averaged 8.0 points and 7.5 rebounds in 27.5 minutes ... Hit 43.8 percent (14-32) from the field.

As a Sophomore (2013-14): In ACC stats: No. 17 rebounding (6.1). Season: Played 33 games, starting 16 ... Averaged 4.2 points, 5.5 rebounds, 0.9 blocks, 0.7 assists and 0.6 steals in 21.4 minutes ... Totaled 139 points, 180 rebounds, 29 blocks, 22 assists, 21 steals in 705 minutes ... In ACC play averaged 4.1 points, 6.1 rebounds and 0.9 blocks in 22.5 minutes ... Totaled 73 points, 110 rebounds and 16 blocks in 405 minutes ... In two ACC Tournament games averaged 5.5 points, 10.5 rebounds and 2.0 blocks in 33.0 minutes ... Totaled 11 points, 21 rebounds and four blocks in 66 minutes ... Led team in rebounding 10 times ... Recorded first double-double with 14 points and 13 rebounds at NC State (3/1) ... Scored in double digits three times ... Grabbed 10+ rebounds three times, 7+ 12 times, including four of last five games ... Recorded multiple blocks in six outings, and three-straight to end season ... Started eight-straight games from 1/5 to 2/8 ... Season highs: 15 points at Florida State, 2/10; 13 rebounds at NC State, 3/1; 4 assists vs. Syracuse, 1/25; 2 steals, six times, last at NC State, 3/1; 3 blocked shots, two times, last vs. Wake Forest, 3/8; 37 minutes vs. Virginia Tech, 3/12.

As a Freshman (2012-13): Two blocked shots vs. Pacific tie for second-most by a Cane in an NCAA tournament game ... Averaged 3.3 points, 3.3 rebounds, 0.7 blocks and 10.3 minutes in three NCAA tournament games ... Hit 5-of-10 from the field ... Notched 1.0 points and 1.7 rebounds in 5.7 minutes in the three ACC tournament outings ... Played all 18 ACC games, posting 1.7 points, 1.7 rebounds 0.3 blocks in 6.9 minutes ... Saw time in 34 of 36 total games, averaging 1.4 points and 1.6 rebounds in 6.9 minutes ... Eleven blocks were fourth-most on the téam ... Hit 51.4 percent (18-of-35) of his shots ... Led (or tied) the Canes in blocks three times ... Season highs: 6 points vs. Pacific; 4 free throws made vs. Virginia Tech; 5 rebounds vs. Pacific; 1 assist four times; 1 steal seven times; 2 blocked shots three times; 16 minutes vs. Pacific.

High School: Rated the 17th-best center in the country by ESPN.com and No. 13 by Scout.com ... Averaged 20 points, 12 rebounds and 5 blocks per game as a senior ... Notched 45 points and 20 rebounds in regional semifinals and 18 points, 14 rebounds and six blocks in regional finals ... Led his feam to the 2A state title game ... First team 2011-12 Boys Class 2A All-State Team ... First Team All-FHSAA Tournament at state championships ... Orlando Sentinel's 2011-12 All-Florida boys basketball team ... Averaged 14 points and 10 rebounds per game as a junior with Champagnat, his first year of organized hoops ... Team MVP ... Team captain ... On the AAU circuit, played for Team Breakdown ... Dominated at the Source Hoops Elite Camp and led Team Breakdown to championships in the Breakdown Hoops Festival and the Big Shots Myrtle Beach I Can play with his back to the basket or step out for a 10-12-foot shot ... Runs the floor like a guard and has an unstoppable motor.

Personal: Born July 23, 1994 in Nigeria ... Given name is Tonye Frank Jekiri (TAHN-yay Ja-KÉER-EE) ... Son of Emilinia and Frank ... Brother to Tammie, Omiebi and Boma ... Expecting to graduate in May 2016 with B.S. Ed. in sports administration ... Chose his jersey number 23 because July 23 is his birthday ... Originally from Nigeria, Jekiri moved to South Florida in September 2010 to begin his basketball career ... Previously played soccer ... Chose Miami over considerations from Virginia Tech, Clemsón, Florida State, Áuburn, Vanderbilt and Alabama ... Jekiri was Larrañaga's second recruit from the state of Florida, joining former Canes PG Shane Larkin from Orlando Fla

	ilulic Lu	IKIII IIC	111 011	unuo, mu																						
JE	KIRI (	CARE	ER :	STATI:	STICS				3-Po	int		Free	Throws	5		Rebo	unds								Scorii	ng
Sea	ison	GP	GS	Min.	Avg.	FG	FGA	Pct.	FG	FGA	Pct.	FT	FTA	Pct.	Off.	Def.	Tot.	Avg.	PF	F0	Ast.	TO	Blk	Stl	Pts. A	Avg.
201	2-13	34	0	235	6.9	18	35	.514	0	0	.000	11	20	.550	28	27	55	1.6	35	0	4	11	11	7	47 1	1.4
201	3-14	33	16	705	21.4	57	125	.456	0	0	.000	25	43	.581	67	113	180	5.5	87	5	22	31	29	21	139 4	1.2
201	4-15	37	37	1120	30.3	123	246	.500	1	1	1.000	70	96	.729	118	248	366	9.9	114	5	42	51	51	21	317 8	3.6
201	5-16	2	2	51	25.5	4	11	.364	0	2	.000	3	5	.600	3	13	16	8.0	7	0	2	3	0	0	11 5	5.5
TOT	AL	106	55	2111	19.9	202	417	.484	1	3	.333	109	164	.665	216	401	617	5.8	243	10	70	96	91	49	514 4	1.8

<b>JEKIRI</b> (	CARE	ER:	STATI:	STICS				3-Po	int		Free	Throws	S		Rebo	unds								Sco	ring
Season	GP	GS	Min.	Avg.	FG	FGA	Pct.	FG	FGA	Pct.	FT	FTA	Pct.	Off.	Def.	Tot.	Avg.	PF	F0	Ast.	TO	Blk	Stl	Pts.	Avg.
2012-13	34	0	235	6.9	18	35	.514	0	0	.000	11	20	.550	28	27	55	1.6	35	0	4	11	11	7	47	1.4
2013-14	33	16	705	21.4	57	125	.456	0	0	.000	25	43	.581	67	113	180	5.5	87	5	22	31	29	21	139	4.2
2014-15	37	37	1120	30.3	123	246	.500	1	1	1.000	70	96	.729	118	248	366	9.9	114	5	42	51	51	21	317	8.6
2015-16	2	2	51	25.5	4	11	.364	0	2	.000	3	5	.600	3	13	16	8.0	7	0	2	3	0	0	11	5.5
TOTAL	106	55	2111	19.9	202	417	.484	1	3	.333	109	164	.665	216	401	617	5.8	243	10	70	96	91	49	514	4.8

FREE THROWS REBOUNDS

2012 1	1			2014 1	_
2013-1	4	D	٨	2014-1	יַכ

	_							ocason.	i (ZX) iast vs. Louisiaiia, i i/ i i/
2013-1	4	_		2014-	15_	_	_	Career: 8	8, vs. South Alabama, 11/28/14
Opposition	<u>P</u>	R	<u>A</u>	Opposition	P_	R	Α		4, vs. Syracuse, 1/25/14
St. Francis (NY)	6	9	1	Howard	6	11	1		T, V3. Jylacusc, 1/23/17
Ga. Southern	2	1	0	at Florida	8	8	1	Steals	
Texas Southern	4	4	0	vs Drexel	8	13	4	Season: -	
at C of Charleston	6	3	0	vs Akron	8	16	0		
UCF	2	3	0	vs Charlotte	11	7	1		4, at Duke, 1/13/15
vs Geo. Wash.	2	1	1	at Charlotte	4	13	1	ACC: 4	4, at Duke, 1/13/15
at CS Fullerton	4	4	0	South Alabama	13	8	8	Blocked	Shots
vs Arizona State	0	3	0	Illinois	6	9	2		
at Nebraska	2	7	1	Green Bay	2	3	1	Season: -	
Virginia Tech	2	7	Ó	Savannah State	8	9	3	Career: 5	5 (2x) last vs. Clemson, 2/8/15
at Savannah St.	4	1	1	Eastern Kentucky	2	6	0	ACC:	5, vs. Clemson, 2/8/15
La Salle	9	7	0	vs Providence	12	10	2	Field Go	
Loyola	10	4	2	Charleston	8	8	1		
at Syracuse	5	3	2	Virginia	8	12	3	Season: 2	2 (2x), last vs. Louisiana, 11/16/
at North Carolina	2	10	1	Boston College		15	0	Career: 6	6 (2x) last at Louisville, 2/21/15
Florida State	2	7	1	at Duke	10	10	0		6. (2x) last at Louisville, 2/21/15
at Georgia Tech	0	3	0	at Notre Dame	8	13	0		
D.d.	0	Λ	Λ.	NC C+-+-	-	10	Λ.	Field Co.	Attompte

Charleston 10 8 12 15 10 13 10 15 9 5 10 17 3 15 15 15 17 7 11 Virginia Boston College at Duke 3 10 7 3 8 10 8 6 13 13 4 10 6 at Notre Dame NC State at Syracuse at Georgia Tech Duke Syracuse at Maryland Norfolk State Georgia Tech at Florida State Pittsburgh NC State Louisville Clemson at Florida State

0 15 0 at Wake Forest at Boston College Virginia Tech at Louisville at Virginia Tech Notre Dame Boston College Florida State

13 2 9 12 9

vs Virginia Tech vs NC State

at Virginia at NC State at Clemson Wake Forest

6 12 15 13 12 6 10 North Carolina at Pittsburgh at Virginia Tech

vs Virginia Tech vs Notre Dame NC Central Alabama

at Richmond vs Temple

3 8 11 6 12 10 2 0 2 0 1

Jekiri Season / Career Highs

Season: 12, vs. UTRGV, 11/13/15

7, vs. UTRGV, 11/13/15

17, vs. Clemson, 2/8/15

17, vs. Clemson, 2/8/15

Season: 1 (2x) last vs. Louisiana, 11/16/15

14, vs. Louisville, 2/3/15

8, at Boston College, 2/16/15

Career: 14, vs. Louisville, 2/3/15

Season: 3, vs. UTRGV, 11/13/15

Free Throw Attempts

Career: 8, at Boston College, 2/16/15

Season: 2 (2x), last vs. Louisiana, 11/16/15

15 (2x) last vs. Virginia Tech, 2/18/15

15 (2x) last vs. Virginia Tech, 2/18/15

**Points** 

Season:

Career:

Career:

Assists

**Free Throws** 

**Field Goal Attempts** Season: 6, vs. Louisiana, 11/16/15

Rebounds

Season:	4, vs. UTRGV, 11/13/15
Career:	10, at Boston College, 2/16/15
ACC:	10, at Boston College, 2/16/15
3-Point	Field Goals
Season:	
Career:	1, vs. Alabama, 3/21/15
ACC:	
3-Point	Field Goal Attempts
Season:	1 (2x) last vs. Louisiana, 11/16/15
Career:	1 (2x) vs. UTRGV, 11/13/15
ACC:	<u></u>
Minute	s
Season:	28, vs. UTRGV, 11/13/15
Career:	47, at Boston College, 2/16/15
ACC:	47, at Boston College, 2/16/15
oounds ii oounds v	ks, 42 assists in 1120 minutes Hit n 21 games, 13 times in ACC play rs. Clemson, 2/8; 8 assists vs. South ACC play averaged 9.4 points, 10.9



# Anthony Lawrence, Jr.

Freshman | Guard | 6-7 | 210

3

#### St. Petersburg, Fla. | Lakewood Senior HS

- Can play multiple positions. Was point guard in high school and will play small forward at Miami.
- Athletic and can attack the basket with authority.
- Son of a high school coach.
- Favorites: Athlete: LeBron James. Sports Team: Cleveland Cavaliers. Video Game: 2K. Class at UM: Acting. Movie: Friday. TV Show: Martin. Musical Artist: Future. Place on campus: BUC.

#### Prep

Led Lakewood Senior High School team to the Class 5A state championship game as a junior ... Scored 18 points in the championship game and totaled 25 rebounds in two state tournament games ... Averaged 20 points and 13 rebounds as a junior at Lakewood, and in sophomore campaign, averaged 21 points, eight rebounds and four steals ... Listed as a three-star recruit by ESPN.

#### Personal

Born Sept. 6, 1996 in St. Petersburg, Fla. ... Son of Anthony Sr. and Zelia ... One sister, Taylor ... Majoring in sports administration ... Played AAU ball for Each 1 Teach 1 Elite ... Chose Miami over offers from USC, Clemson and Texas, among others ... Anthony's father, Anthony Lawrence Sr., was a two-year letterman at Miami from 1991-93. After college, he played overseas in Portugal, Mexico and the Dominican Republic ... Lawrence Jr.'s uncle, Patrick, also played at Miami from 1991-94.

Points	
Season:	12, vs. Louisiana, 11/16/15
ACC:	
Reboun	ıds
Season:	6, vs. Louisiana, 11/16/15
ACC:	
Assists	
Season:	4, vs. Louisiana, 11/16/15
ACC:	
Steals	
	2, vs. Louisiana, 11/16/15
ACC:	
Blocked	
	1, vs. Louisiana, 11/16/15
ACC:	
Field Go	oals
	3, vs. Louisiana, 11/16/15
ACC:	
	oal Attempts
	6, vs. Louisiana, 11/16/15
ACC:	
Free Th	
	5, vs. Louisiana, 11/16/15
ACC:	
Free Th	row Attempts

**Lawrence Season Highs** 

ACC:	
Minute	
Season:	25, vs. Louisiana, 11/16/15
ACC:	

Season: 6, vs. Louisiana, 11/16/15

3-Point Field Goals
Season: 1, vs. Louisiana, 11/16/15
ACC: -3-Point Field Goal Attempts

LAWRENC	CE C	AREI	ER ST	TAT	ISTI	CS			3-Po	int		Fre	ee Thr	ows			Rebo	unds								Sco	oring
Season C	GP (	GS 1	Min.	Av	g.	FG	FGA	Pct.	FG	FGA	Pct.	FT	F	TA I	ct.	Off.	Def.	Tot.	Avg.	PF	F0	Ast.	TO	Blk	Stl	Pts.	Avg.
2015-16 2	2 (	) 3	31	15.	.5	3	7	.429	1	2	.500	6	8		750	4	4	8	4.0	4	0	4	2	1	2	13	6.5
LAWRENCE 2	015-1	16				TOT	AL		3-PT	s		FRE	E THRO	ows	R	REBOUN	DS										
Opponent		Date	(	GS	Min	FG	FGA	Pct	3FG	FGA	Pct	FT	FTA	Pct	01	ff Def	Tot	Avg	PF	F0	Α	TO	Blk	St	1	Pts	Avg
<b>Opponent</b> UTRGV		11-13	-15		6	0	1	.000	0	0	.000	1	2	.500	2	0	2	2.0	1	0	0	1	0	0		1	1.0
LOUISIANA		11-16	-15		25	3	6	.500	1	2	.500	5	6	.833	2	4	6	4.0	3	0	4	1	1	2		12	6.5

2011-12

2536126

6

4

0 0 3

0 0 0

Opposition Boston Univ.

Rhode Island

at UCLA UT Arlington

Texas State

Nichols State

Temple at North Carolina

Rice at lowa State Oklahoma State Texas A&M at Missouri

at Kansas State Kansas Iowa State

at Baylor Missouri Texas Tech at Texas A&M

Kansas State at Oklahoma at Oklahoma St.

Baylor at Texas Tech Oklahoma

vs Iowa State vs Missouri vs Cincinnati

at Kansas

vs Oregon State vs NC State Sam Houston St. North Texas



# SHELDON McCLELLAN

2012-13

1300

Opposition Fresno State

Coppin State vs Chaminade

vs USC vs Mississippi St. Sam Houston St. UT Arlington

vs Georgetown vs UCLA

North Carolina at Michigan St.

at Baylor West Virginia at Iowa State

nansas at Oklahoma Texas Tech at Kansas State

at West Virginia Oklahoma State

Iowa State

at Kansas at TCU Kansas State

at Oklahoma St.

insas State

Oklahoma

Baylor at Texas Tech

at Houston

vs TCU vs Kans

Kansas

Texas State

Graduate | Guard | 6-5 | 200

#### Houston, Texas | Texas | Bellaire HS

**NIT All-Tournament Team** Riley Wallace Award Finalist, 2015 Jerry West Award Midseason Watch List, 2015 ACSMA All-ACC Team, H.M., 2015 adidas Nations: Top NCAA Prospects Camp, Summer 2015 ACC Player of the Week - Dec. 1, 2014 TicketCity Legends Classic All-Tournament Team, 2011

"He's an extremely gifted athlete. Running, jumping , changing directions, balance. He's as high a level an athlete as I've coached in 44 years. He has a certain way of playing that's very, very good." - Coach L

· Nickname is Mac.

- Explosive scorer that can get on a roll. High-level athlete.
- · Good in transition, making a wide assortment of layups, both left and right handed. A slasher.
- Great lateral quickness and ability to defend perimeter.
- Proficient 3-point shooter, and worked on perimeter jump shot.
- Strength numbers are at highest levels of his career.
- Ability to get fouled a lot due to his attack mentality.
- Entertaining personality with a quick wit.
- Coaches want him to be the Carmelo Anthony of the team.
- · Grew up working on his game with John Lucas.
- Tremendous redshirt year in 2013-14, making himself more of an offensive threat. A volume scorer.
- Transferred from University of Texas in fall of 2013, sitting out 2013-14 due to NCAA transfer rules.

• Favorites: Food: Sloppy Joe. Sports Team: Lakers. Movie: Straight out of Compton. Pro athlete: Kyrie Irving. Quote: Elite. Ice cream flavor: Vanilla. Class at UM: Communications. Cereal: Frosted Flakes. TV Show:

· Why UM: Coach L. Started playing basketball: Age 3.

McClellan after watching Miami play in the 2013 NCAA Tournament games in Austin, Texas: "I liked the plays they ran, the open-court stuff, and the way they all seemed to be playing for each other. They seemed to be having fun, and the coaches seemed positive on the bench. I wish I had come here as a freshman.

"At UM, everything is positive, never any negative energy. Coach L is like a father on the court. Hove him to death. Hike how positive he is, whether after a bad shot or reminding us to move on to the next play. That's how I liked to be pushed, not by negative reinforcement." - Sheldon McClellan

As a Redshirt Senior (2015-16): Participated in adidas Nations Top NCAA Prospects camp.

As a Redshirt Junior (2014-15): Career: Played 105 career games, after 68 games played at the University of Texas ... Scored 1,393 career points, including 843 at Texas. Final 2015 NCAA rankings: No. 21 total minutes, No. 82 total field goals made, No. 86 total points, No. 90 field goal percentage, No. 90 free throw percentage. Second-best shooting percentage in the nation by a quard in the Big 5 conferences, 18th-best shooting percentage by a quard in the nation, 90th-best shooting

percentage in the nation (all positions), top shooting percentage by a guard in the ACC. Miami Record Book Listings: Season: No. 1: Games started, season (38); No. 2: Minutes played, season (1,278); Season - ACC games only. No. 3. ACC, minutes played, season (616); No. 6: ACC, free throws made, season (56); No. 8: ACC, points per game, season (14.1); No. 9: ACC, free throw percentage, season (836); No. 10: ACC, field goals made, season (85); Game: No. 1: Field goal percentage, game (1.000). **Among ACC players in all games:** No. 12 in scoring (14.5), No. 6 in field goal percentage (.484), No. 6 free throw percentage (.824) ... Among ACC players in league games only: No. 16 in scoring (14.1), No. 4 free throw percentage (.836). **Season:** Only player to start all 38 games ... One of only three Canes to play all 38 games ... Only Cane to score 30+ points – 31 at Charlotte, 11/25 ... Trio of double-doubles: 31 points, 11 rebounds at Charlotte, 11/25; 16 points, 10 rebounds vs. NC State, 1/22; 16 points, 11 rebounds vs. Temple, 3/31 ... Averaged 14.5 points, 4.7 rebounds, 1.9 assists in 33.6 minutes per game ... Totaled 550 points, 178 rebounds, 74 assists in 1278 minutes ... Hit 48.4 percent (192-397) from the field, 35.8 percent (54-151) from three and 82.4 percent at the line ... Led team in scoring for the season, in ACC games, in the ACC Tournament and in the NIT ... Led team in scoring 18 times and tied once ... Scored in double digits 31 games, and 15-straight from Nov. 21 to Jan. 22. ... Hit multiple 3-pointers 16 times ... Notched 3-pointer in 29 outings ... Season highs: 31 at Charlotte, 11/25; 11 rebounds twice, last vs. Temple, 3/31; 5 assists three times, last at Virginia Tech. 3/7; 4 steals vs. Notre Dame, 3/12; 1 blocked shot, seven times, last vs. Temple, 3/31; 50 minutes vs. Virginia, 1/3 ... One of two Miami players to start all 18 ACC games ... In ACC play averaged 14.1 points, 3.9 rebounds, 2.1 assists, 0.9 steals in 34.2 minutes per game ... Totaled 254 points, 71 rebounds, 37 assists, 17 steals in 616 minutes ... Connected on 46.2 percent (85-184) from the field, 35.0 percent (28-80) from three and 83.6 percent (56-67) at the line ... In two ACC Tournament games, averaged 13.0 points, 5.5 rebounds, 2.0 steals in 38.5 minutes ... Shot 45.0 percent (9-20) from the field ... In five NIT games averaged 13.2 points, 5.0 rebounds, 1.4 assists in 33.8 minutes ... Made 39.6 percent (21-53) from the field, 33.3 percent (6-18) from three and 90.0 percent (18-20) at the line.

As a Junior at Miami (2013-14): Transferred from Texas ... Sat out season due to NCAA transfer rules.

As a Sophomore at Texas (2012-13): Played in 34 games with 15 starts ... Averaged 13.5 points, 3.9 rebounds, 0.9 assists, 0.8 steals ... Shot 38.2 percent from the field, 27.3 percent from distance and 83.3 percent at the line ... Season-high 27 points scored at Texas Tech on March 9.

As a Freshman at Texas (2011-12): Played in all 34 games with nine starts ... Second on the team in scoring (11.3 ppg) while converting 44.8 percent from the floor (129-of-288) and 75.6 percent from the free throw line (90-of-119) ... Topped the 20-point mark twice ... Double figures in scoring in 21 games ... Averaged 12.5 points in 26.1 minutes per game while hitting 54-of-118 (.458) field goals over the last 12 contests of the season.

High School: No. 47 prospect nationally in the ESPNU 100 and No. 60 prospect by Rivals.com following senior season ... Averaged a team-best 25.6 points, 7.2 rebounds, 5.0 assists and 2.0 steals per game while helping Bellaire to a 20-9 mark and the first round of the Class 5A state playoffs ... Career-high 56 points in the season-opening win against Booker T. Washington ... Averaged 20 points per game while leading Bellaire to a 35-2 record and a trip to the Class 5A regional finals in his junior season ... Coached by Bruce Glover.

Personal: Born Dec. 21, 1992 in Houston ... Full name is Sheldon Reeves McClellan ... Son of Angel Johnson (mother) ... Brother to Justin Jones ... Graduated in May 2015 with B.L.A. in liberal arts. Now pursuing second degree ... Played AAU for Houston Select ... Cousin Jawaan McClellan played basketball for Arizona and professionally overseas ... Favorite food is a homemade sloppy joe.

MCCLEL	LAN	CAI	REER S	STATIS	TICS			3-Po			Free	Throws	;		Rebo	unds								Sco	ring
Texas	GP	GS	Min.	Avg.	FG	FGA	Pct.	FG	FGA	Pct.	FT	FTA	Pct.	Off.	Def.	Tot.	Avg.	PF	F0	Ast.	TO	Blk	Stl		Avg.
2011-12	34	9	879	25.9	129	288	.448	35	113	.310	90	119	.756	39	73	112	3.3	34	0	21	30	3	35	383	11.3
2012-13	34	15	929	27.3	136	356	.382	33	121	.273	155	186	.833	36	96	132	3.9	28	0	29	57	3	28	460	13.5
TOTAL	68	24	1808	26.6	265	644	.411	68	234	.291	245	305	.803	75	169	244	3.6	62	0	50	87	6	63	843	12.4
Miami	GP	GS	Min.	Avg.	FG	FGA	Pct.	FG	FGA	Pct.	FT	FTA	Pct.	Off.	Def.	Tot.	Avg.	PF	F0	Ast.	TO	Blk	Stl		Avg.
2014-15	38	38	1278	33.6	192	397	.484	54	151	.358	112	136	.824	32	146	178	4.7	59	0	74	49	7	34	550	14.5
2015-16	2	2	63	31.5	12	19	.632	4	8	.500	6	7	.857	3	6	9	4.5	5	0	3	2	1	4	34	17.0
TOTAL	40	40	1341	33.5	204	416	.490	58	159	.365	118	143	.825	35	152	187	4.7	64	0	77	51	8	38	584	14.6

McCLELLAN 2015	-16			TOTA	L		3-P15	)		FRE	E THRO	JWS	KEE	SOUNDS	5									
Opponent	Date	GS	Min	FG	FGA	Pct	3FG	FGA	Pct	FT	FTA	Pct	0ff	Def	Tot	Avg	PF	F0	Α	TO	Blk	Stl	Pts	Avg
<b>Opponent</b> UTRGV	11-13-15	*	29	6	10	.600	2	4	.500	4	4	1.000	1	3	4	4.0	3	0	1	1	0	1	18	18.0
LOUISIANA	11-16-15	*	34	6	9	.667	2	4	.500	2	3	.667	2	3	5	4.5	2	0	2	1	1	3	16	17.0

McClellan Season / Career Highs

Season: 18, vs. UTRGV, 11/13/15 Career: 31, at Charlotte, 11/25/14 24, at Boston College, 2/16/15

Rebounds

Season: 5, vs. Louisiana, 11/16/15 Career: 11 (2x) last vs. Temple, 3/31/15 ACC: 10, vs. NC State, 1/22/15

Assists

2014-15

19 11 20

53322045010

Opposition Howard

vs Drexel vs Akron vs Charlotte

at Charlotte South Alabama Illinois

Green Bay Savannah State Eastern Kentucky vs Providence Charleston

Virginia Boston College at Duke

at Notre Dame

NC State at Syracuse Georgia Tech at Florida State

at Wake Forest

at Boston College Virginia Tech at Louisville Florida State

North Carolina at Pittsburgh at Virginia Tech

vs Virginia Tech vs Notre Dame NC Central Alabama

at Richmond

vs Temple vs Stanford

Louisville Clemson

at Florida

Season: 2, vs. Louisiana, 11/16/15 5 (3x) last at Virginia Tech, 3/7/15 Career: 5 (2x) last at Virginia Tech, 3/7/15 ACC:

Steals

Season: 3, vs. Louisiana, 11/16/15 4 (2x) last vs. Notre Dame, 3/12/15 Career: ACC: , vs. Virginia, 01/03/15

**Blocked Shots** 

Season: 1, vs. Louisiana, 11/16/15 Career: 1 (14x), last vs. Louisiana, 11/16/15 1 (6x) last vs. Louisiana, 11/16/15

Field Goals

Season: 6 (2x) last vs. Louisiana, 11/16/15 Career: 11, at Charlotte, 11/25/14 8, at Boston College, 2/16/15

Field Goal Attempts

Season: 11, vs. UTRGV, 11/13/15 Career: 20, at Oklahoma, 1/21/13 16, at Pittsburgh, 3/4/15

Free Throws

Season: 4, vs. UTRGV, 11/13/15 Career: 14, vs. Fresno State, 11/9/12 7 (2x) last at Pittsburgh, 3/4/15

**Free Throw Attempts** 

Season: 4, vs. UTRGV, 11/13/15 Career: 14, vs. Fresno State, 11/9/12 8, at Pittsburgh, 3/4/15

3-Point Field Goals

Season: 2 (2x) last vs. Louisiana, 11/16/15 Career: 5, at Charlotte, 11/25/14 4, at Boston College, 2/16/15

3-Point Field Goal Attempts Season: 4 (2x) last vs. Louisiana, 11/16/15

Career: 9, vs. Oklahoma 2/29/12 7 (2x) last at Boston College, 2/16/15

Minutes

Season: 34, vs. Louisiana, 11/16/15 50, vs. Virginia, 01/03/15 Career: 50, vs. Virginia, 01/03/15



## RASHAD MUHAMMAD

Junior | Guard | 6-6 | 160

Las Vegas, Nev. | San Jose State | Bishop Gorman HS

- · Big time scorer with deep range.
- Using redshirt season at Miami to gain strength.
- From an athletic family: Brother is Minnesota Timberwolves player Shabazz Muhammad; Mother was PG and track star at Long Beach State; Father was PG for USC; Sister is professional tennis player; Uncle played in NFL; Aunt played basketball for Cal State Fullerton.
- Favorites: Food: Surf and turf. Athlete: Kobe Bryant. Professional teams: Lakers, Timberwolves, Raiders. Midnight snack: Cereal. Ice Cream: Chocolate. Cereal: Cinnamon Toast Crunch. Movie: More than a Game. TV Show: Fresh Prince of Bel Air. Musical Artist: Lil Wayne. Place on Campus: The gym.

#### As a Junior at Miami (2015-16)

Will sit out the 2015-16 season after transferring from San Jose State in August, 2015.

#### As a Sophomore at San Jose State (2014-15)

Led Spartans in scoring for second-straight season at 13.9 points per game ... Averaged 3.3 rebounds, 1.1 assists and 32.3 minutes over 27 games ... Scored in double-figures 21 times ... Led team in scoring in 15 games ... Five 20-point performances ... Season-high 27 points versus San Diego State (1/21) ... Season-high 10 rebounds to go along with 23 points at Wyoming (2/14) ... Splashed in 59 three-point baskets moving him into third all-time at San

2013-1				2014-1			
Opposition	P	R	<u>A</u>	Opposition	P	R	Α
at Santa Clara	15	2		Bethesda	17	3	2 2 2 0
vs. Milwaukee	17	6	0	Portland	5	2	2
at Northern Illinois	11	3	1	Pepperdine at Cal State Fullerton	9	2	2
vs. James Madison	18	6 3 3	1	at Cal State Fullerton	11	2	0
at Pepperdine Cal State Fullerton	14	1	2	vs. Washington	15	2 2 2 2 2	0
Cal State Fullerton	17	4	2	vs. Western Michigan	7	2	0
at Portland	23	1 4 3 1 1	0	vs. Princeton	0	0	0
at Weber State	17	1	1	at UC Davis	20	1	1
at Houston	21	1	0	Santa Clara	15	1	0
UC Davis	28	3	0	Saint Katherine	22	6	2
Westminster	8	3 2 7	0	Wyoming	13	5	0 2 2 0
Pacifica	19		0	at Air Force	26	4	
Nevada	5	1	1	at UNLV	3	2	0
at Utah State	20	2	1	Fresno State	16	3	0
Colorado State	28	1 2 5 3 2 6 3 0 3 3 6	0	Colorado State	12	2 3 3 1	1
New Mexico	16	3	1	at Boise State	13		1
at Air Force	12	2	1	Air Force	11	1	2 0 4
at Wyoming	2	6	2	at New Mexico	15	3	0
San Diego State	5	3		at Fresno State	16	2	4
at Boise State	Ō	0	0	Nevada	10	3	1
UNLV	13	3	1	at Wyoming	23	10	0
at New Mexico	15	3	3	Utah State	12	6	5
at Fresno State	13	6	1	San Diego State at Colorado State	27	4	0
Air Force	5	2	0		18	3	1
Wyoming	0	0	0	at Nevada	6	3	1
at Nevada	11	5	1	Boise State	17	6	2
at San Diego State	14	2 0 5 2 1	0	UNLV	16	8	2
Utah State	5		2				
at Colorado State	6	1	Ō				
Fresno State	17	5	1				
vs. Boise State	13	5	1				

	nmad Career Highs
Points	20 (2 )
	28 (2x) last vs. Colorado State, 1/8/14
Reboui	
	10, at Wyoming, 2/14/15
Assists	
Career:	5, San Diego State, 2/21/15
Steals	
Career:	2 (7x) last at Wyoming, 2/14/15
Blocke	d Shots
Career:	1 (4x) last at Wyoming, 2/14/15
Field G	oals
Career:	10, at Air Force, 1/7/15
Field G	oal Attempts
Career:	21, Fresno State, 3/8/14
Free Th	rows
Career:	9, Colorado State, 1/8/14
Free Th	row Attempts
Career:	12, Colorado State, 1/8/14
3-Point	t Field Goals
Career:	6 (3x), last at Air Force, 1/7/15
3-Point	t Field Goal Attempts
Career:	13, UC Davis, 12/18/13
<b>Foul Di</b>	squalifications
Career:	Ö
Minute	is .

Career: 42, UC Davis, 12/18/13

José State with 134 ... Multiple threes in 19 games ... Scored 26 points and matched a career-high for made threes in a game with six at Air Force (1/7) ... Third in the conference during Mountain West play at 2.5 made threes per game ... Career-high five assists versus Utah State (2/14) ... Shot free throws at 79.6 percent ... 20 points at UC Davis (12/3) ... 22 points versus Saint Katherine (12/9) ... Recorded two steals in three different games.

#### As a Freshman at San Jose State (2013-14)

Played in all 31 games and started three - at Weber State and against Fresno State and Boise State ... One of first players off bench ... Averaged team-best 13.2 points per game and 2.9 rebounds per game ... Set Mountain West freshman record for three pointers made in season at 75 ... Second-highest single-season three-pointers made and fourth-high three-pointers attempted at San José State ... Scored in double figures in 22 games ... 408 points on the season ... 20+ points in five games ... Scored a season-high 28 points in three-overtime win against UC Davis and 28 points against Colorado State ... Hit season-best six three-pointers against UC Davis and at Utah State ... Added 23 points at Portland, 21 points at Houston and 20 at Utah State ... Led team in scoring in 16 games ... Attempted at least 10 shots in 20 games ... Made at least one three-pointer in 12 straight games and 28 of 31 games ... Made 75 of 190 three-point attempts ... Shot 81.3 percent from free throw line ... Grabbed seven rebounds against Pacific and six rebounds against Milwaukee and at Wyoming and Fresno State ... Dished out at least one assist in 17 games ... Three assists at New Mexico ... Two steals at Northern Illinois, against James Madison and at Utah State and Air Force.

#### **High School**

Played at Bishop Gorman High School in Las Vegas ... Averaged 19 points senior year and led team to 29-3 record ... Team finished No. 15 in USA Today and ESPN polls ... Team won back-to-back Division I state championships ... Averaged 4.2 rebounds and 2.3 assists senior year.

#### Personal

Born January 6, 1994, in Las Vegas ... Son of Faye Muhammad, former point guard and track star at Long Beach State, and Ronald Muhammad, former point guard for USC ... Younger brother of Shabazz Muhammad, former UCLA player who is currently with Minnesota Timberwolves ... Sister, Asia, is a professional tennis player ... Uncle, Stephone Paige, played nine seasons in the NFL ... Aunt, Robin Paige, was four-year starter for Cal State Fullerton ... Majoring in sociology.

MUHAN	ΛМА	D SA	N JOS	E STA	TE ST	ATIST	ICS	3-Po	int		Free	Throw	S	Reb	ounds									Scoring
Season	GP	GS	Min.	Avg.	FG	FGA	Pct.	FG	FGA	Pct.	FT	FTA	Pct.	Off.	Def.	Tot.	Avg.	PF	F0	Ast.	TO	Blk	Stl	Pts. Avg.
2013-14	31	3	873	28.2	121	332	.364	75	190	.395	91	112	.813	20	71	91	2.9	53	0	24	52	1	14	408 13.2
2014-15	27	22	871	32.3	119	312	.381	59	164	.360	78	98	.796	17	71	88	3.3	48	0	31	38	3	18	375 13.9
Totals	58	25	1744	30.1	240	644	.373	134	354	.379	169	210	.805	37	142	179	3.1	101	0	55	90	4	32	783 13.5



# KAMARI MURPHY

R-Junior | Forward | 6-8 | 220

21

#### Brooklyn, N.Y. | Oklahoma State | IMG | Lincoln HS

- Explosive athlete with pogo-stick type hops.
- Versatile defender who can guard positions 1-5.
- Excellent rebounder at both ends of the court.
- · Great straight-line driver.
- Treats practice like games, competing hard and wanting to win drills.
- Focused on increasing skill level to become a consistent perimeter shooter and gain a proficient inside-outside game.
- Transferred from Oklahoma State in fall of 2014. Sat out 2014-15 season due to NCAA transfer rules.
- Led Cowboys in total rebounds and total blocks as a sophomore.
- Spent post-graduate year at IMG Academy in Bradenton, Fla.
- Graduated from Lincoln High School in Brooklyn, N.Y., same school that produced Stephon Marbury, Sebastian Telfair and Lance Stephenson.
- Also played football for two seasons in high school.
- Favorites: Food: Soul food and baked mac & cheese. Movies: Gone in 60 Seconds. TV Show: Family Feud. Pro athlete: LeBron James. Pro Teams: Patriots, Jets, Rockets. Advice received: Life is not a sprint, it is a marathon. Ice cream flavor: Butter pecan. Midnight snack: Peanut butter sandwich. Class at UM: Sign language.
- Biggest fear: Bugs. Why UM: Coach L. Started playing basketball: Age 10.

#### As a Junior at Miami (2014-15)

Sat out due to NCAA transfer rules.

#### As a Sophomore at Oklahoma State (2013-14)

Led Cowboys in total rebounds pulling down 199 for the season, as well as blocks with total of 40, despite missing the season opener vs MVSU ... Pulled down six rebounds and blocked two shots in first game of the season vs. Utah Valley ... Grabbed six rebounds and blocked career high four shots vs. Delaware State ... Recorded first career double-double with 10 points and 10 rebounds at Texas ... Scored season high 12 points at Kansas ... Established career high with three steals and matched career high with four blocked shots vs. Texas ... Recorded second 10-point, eight-rebound effort of season against Robert Morris ... Perfect 5-of -5 from floor for 10 points vs. Louisiana Tech ... Ten points and eight rebounds vs. Butler ... Seven points, six boards and two shots vs. Arkansas-Pine Bluff ... Grabbed team-leading, season high 13 rebounds vs. Oklahoma (2/15) ... Eighth in blocks per game (1.3 bpg) and 15th in rebounding in Big 12.

2012-1: Opposition UC Davis vs Akron	<b>3</b> <b>P</b> 7	<b>R</b> 6 6	<b>A</b> 0 0	2013-14 Opposition Utah Valley Arkansas-Pine-Bluff	<b>P</b>	<b>R</b> 6 6	<b>A</b>
vs Tennessee	4	7 10	1	Memphis at USF	5	7	1 2
vs NC State Portland State	9		0	vs Purdue	0	5	0
at Virginia Tech	13	5 5 7	1	vs Butler	10	8	2
USF	8	7	2 2 1	vs Memphis South Carolina	6	6	0
Missouri State Central Arkansas	4	9	2	South Carolina vs Louisiana Tech	8	7	0
UT Arlington	9	1	0	Delaware State	5	7	il
Tennessee Tech	12	5	2	vs Colorado	4	5	ó
Gonzaga	0	1	0	Robert Morris	10	8	3
at Kansas State TCU	6	1	0	at Kansas State Texas	2	3 5 5	1
at Oklahoma			0	at West Virginia	7	5	0
Texas Tech	0 5 0	3	2	TCU	8	8	ŏ
at Baylor	0	0	0	at Kansas	12	1	1
West Virginia Iowa State	0	0	0	West Virginia at Oklahoma	0	2	0
at Kansas	0	1	0	at Okianoma Baylor	4	9 5	2
Baylor	8	4	1	lowa State	9	6	0
at Texas	4 8 5 4 2 0 2 2 1 2 0	6	1	at Texas Tech	4	6	1
at Texas Tech	4	4	0	at Texas	10	10	0
Oklahoma	2	4	0	Oklahoma	7	13 9	1
Kansas at West Virginia	2	2	1	at Baylor Texas Tech	10	6	2
at TCU	2	1	ò	at TCU	6	11	1
Texas	1	4	0	Kansas	8	4	0
at Iowa State	2	2	1	Kansas State	4	6	0
Kansas State vs Baylor	0	1	0	at Iowa State vs Texas Tech	6	9	0
vs Kansas State	2	6	0	vs Kansas	6	6	0
Oregon	4	6	ŏ	vs. Gonzaga	8	8	ŏ

Murphy	/ Season / Career Highs
Points	-
Season:	
Career:	13 at Virginia Tech, 12/1/12
Rebour	ıds
Season:	
	13 vs. Oklahoma, 2/15/14
Assists	
Season:	
	3 (2x) last vs. Robert Morris, 12/30/13
Steals	
Season:	
	3 vs. Texas, 1/8/14
Blocked	
Season:	
	4 (3x) last vs. Texas, 1/8/14
Field G	· · · · · · · · · · · · · · · · · · ·
Season:	
	6 at Virginia Tech, 12/1/12
	oal Attempts
Season:	
	11 vs. Gonzaga, 3/21/14
Free Th	
Season:	
	4 (2x) last vs. Kansas State, 3/3/14
	row Attempts
Season:	
	6 vs. Texas Tech, 1/19/13
	Field Goals
Season:	
	1 (2x) last vs. Central Ark., 12/16/12
	Field Goal Attempts
Season:	==

# Season: -Career: 1 (4x) last vs. Central Ark., 12/16/12 Foul Disqualifications Season: -Career: 12 total Minutes Season: -Career: 41 at lowa State, 3/8/14

#### As a Freshman at Oklahoma State (2012-13)

Grabbed six rebounds in semifinal game against Kansas State at Big 12 Championship ... Scored eight points, including six in first half, and grabbed four boards against Baylor ... Extremely efficient at Kansas, scoring four points, grabbing five rebounds and dishing out an assist in eight minutes ... Came off bench last 18 games after starting first 15 contests of season ... Careerhigh six trips to charity stripe vs Texas Tech ... Dished out career-best three assists vs TCU ... Scored 12 points against Tennessee Tech ... Scored career-high 13 points at Virginia Tech ... Recorded first collegiate double-figure rebounding game with career-high 10 boards vs sixth-ranked N.C. State ... Started first game as collegian in season opener against UC Davis ... Blocked four shots against the Aggies, tying for ninth-most by a Cowboy freshman in school history.


#### High School

Ranked No. 10 on HoopScoop.com's list of top fifth-year players in 2012 ... Spent post-graduate year at IMG Academy in Bradenton, Fla., and was starting forward for IMG ... Averaged 20 points, 10 rebounds and three assists for team that finished 28-2 against prep schools and was ranked among the top-five nationally ... Graduated from Lincoln High School in Brooklyn, N.Y. -- same school that produced Stephon Marbury, Sebastian Telfair and Lance Stephenson ... Team captain junior and senior seasons under head coach Dwayne Morton ... Averaged 17 points and more than 10 rebounds per game as senior ... Helped lead Railsplitters to PSAL Class-AA title game as senior and Brooklyn regular-season crown and borough title ... Ranked as No. 6 player in state of New York in 2011 according to HoopScoop ... Listed as one of four "standout players" at Super 16 Showcase in Hartford, Conn., in July of 2011 ... Also played football for two seasons in high school ... Recruited by UConn, Miami, Missouri, Louisville, Virginia Tech, St. Johns, Rutgers, Florida and Florida State.

#### Personal

Born Kamari Michael Murphy on Dec. 14, 1993 ... Son of Michael Murphy and Kemel and Kaheem Draper ... Second oldest of six boys: Jacori, Kusamae, Maalik, Mikwan and Kieron ... Will graduate in May with B.A. in sociology ... Enjoys swimming, playing volleyball and football, and playing video games in his spare time.

MUF	RPH'	Y OK	LAF	IOMA	STATE	STAT	ristic	S	3-Po	int		Free	Throw	S	Reb	ounds									Scoring
Seaso	on	GP	GS	Min.	Avg.	FG	FGA	Pct.	FG	FGA	Pct.	FT	FTA	Pct.	Off.	Def.	Tot.	Avg.	PF	F0	Ast.	TO	Blk	Stl	Pts. Avg.
2012-	-13	33	15	596	18.1	53	115	.461	2	4	.500	18	35	.514	52	78	130	3.9	73	2	21	35	20	8	126 3.8
2013-	-14	33	21	855	25.9	82	153	.536	0	0	.000	36	63	.571	63	144	207	6.3	113	10	23	38	41	17	200 6.1
Totals	5	66	36	1451	22.0	135	268	.504	2	4	.500	54	98	.551	115	222	337	5.1	186	12	44	73	61	25	326 4.9



# Ja'Quan Newton

Sophomore | Guard | 6-2 | 180

#### Philadelphia, Pa. | Neumann-Goretti HS

"One of the things about Ja'Quan, is that he played in a very competitive league in high school and is versatile, so he can play with a lot of different types of guys. He knows how to score." — Coach L

- Competitor with a real feel for the game. Fearless and relentless. Passionate and energetic.
- Knack for getting in the lane off the dribble, then makes good decisions in the lane: floater, pass, dribble.
- Improved defensively and can play multiple positions, on and off of the ball.
- Getting stronger daily.
- Tremendous ability to finish 8-feet and in. Working to become a better 3-point shooter.
- Ranked No. 58 in ESPN's Top 100.
- Ranked No. 1 in the state and is the 12th-best PG in the country by ESPN.
- Scored 1,972 career points in high school.
- Leading scorer in both the history of the Catholic School League in Philadelphia and in Neumann-Goretti history. Owns three PIAA state titles.
- Mother passed away March 2014 after three-year battle with breast cancer, one day prior to state championship game in which Newton scored 33 points.
- Played on Cherashore Playground basketball court at 10th and Olney in Philadelphia. Played in the Chosen League.
- Father, Joe Newton, was NABC Division II national player of the year out of the University of Central Oklahoma.
- Favorites: Food: Fried chicken. Movie: Friday. Pro athlete: LeBron James. Subject in school: Math. Ice cream flavor: Vanilla. Cartoon: Tom and Jerry. Player when I was a kid: Allen Iverson.
- Why UM: Style of play and city of Miami, Ideal job after hoops: Coach.

As a Freshman (2014-15): Started three games, playing in 34, as a true freshman ... Averaged 4.0 points, 1.4 assists, 1.3 rebounds, 0.2 steals in 13.5 minutes per game ... Totaled 135 points, 47 assists, 43 rebounds, 8 steals in 459 minutes ... Hit 40.5 percent (45-111) from the field, 40.0 percent (4-10) from three and 64.1 percent (41-64) at the line ... Led the team in assists once and tied for lead three times ... Tied for team lead in steals three times, blocks once and rebounds once ... Scored in double digits four times ... Dished at least three assists eight times ... Grabbed 14 rebounds in last three games after just 29 boards the first 31 outings ... Season highs: 16 points at Notre Dame, 1/17; 5 rebounds twice, last vs. Stanford, 4/2; 5 assists at Notre Dame, 1/17; 1 steal eight times, last vs. Virginia Tech, 3/11; 1 blocked shot four times, last vs. Stanford, 4/2; 33 minutes at Pittsburgh, 3/4 ... Started two ACC games ... Played 15 league games ... In ACC play averaged 3.9 points, 1.6 assists, 1.0 rebounds in 13.5 minutes per game ... Totaled 59 points, 24 assists, 15 rebounds in 202 minutes ... Hit 42.3 percent (22-52) from the field, 28.6 percent (2-7) from three and 56.5 percent (13-23)

qo-ahead bucket in overtime to win PIAA Class AAA Championship ... Consensus Top 60 player ... Averaged 18.0 points as a junior.

2014-15 Opposition Howard at Florida vs Drexel vs Akron vs Charlotte vs Charlotte at Charlotte South Alabama Illinois Green Bay Savannah State Eastern Kentucky vs Providence Charleston 0 0 3 0 1 2 0 0 2 0 0 0 3 1 0 1 0 Virginia at Duke 2 0 0 0 16 0 3 at Notre Dame NC State at Syracuse Georgia Tech at Florida State 0 ouisville Clemson at Wake Forest 2 0 1 5 0 0 10 4 at Boston College 0 0 1 3 4 3 0 Virginia Tech North Carolina at Pittsburgh at Virginia Tech vs Virginia Tech vs Notre Dame 3 0 0 2 2 2 2 1 11 9 10 Alabama 1 5 4 5 at Richmond vs Temple vs Stanford

#### Newton Season / Career Highs

Points

Season: 11 (2x) last vs. Louisiana, 11/16/15 Career: 16, at Notre Dame, 1/17/15 ACC: 16, at Notre Dame, 1/17/15

Rebounds

Season: 2, vs. UTRGV, 11/13/15 Career: 5 (2x), last vs. Stanford, 4/2/15 ACC: 4, at Virginia Tech, 3/7/15

Assists

Season: 5, vs. Louisiana, 11/16/15 Career: 5 (2x) last vs. Louisiana, 11/16/15 ACC: 5, at Notre Dame, 1/17/15

Steals

Season: 1, vs. UTRGV, 11/13/15

Career: 1 (8x), last vs. Virginia Tech 3/11/15 ACC: 1 (2x) last vs. North Carolina, 2/28/15

Blocked Shots

Season: --

Career: 1 (4x) last vs. Stanford, 4/2/15 ACC: 1, at Notre Dame, 1/17/15

Field Goals

Season: 5, vs. Louisiana, 11/16/15 Career: 6, at Notre Dame, 1/17/15 ACC: 6, at Notre Dame, 1/17/15

Field Goal Attempts

Season: 6 (2x) last vs. Louisiana, 11/16/15 Career: 12, vs. Stanford, 4/2/15 ACC: 9, at Notre Dame, 1/17/15

Free Throws

Season: 5, vs. UTRGV, 11/13/15 Career: 6, vs. Howard, 11/14/14 ACC: 4 (2x) last at Virginia Tech, 3/7/15

Free Throw Attempts

Season: 7, vs. UTRGV, 11/13/15 Career: 7, vs. Charleston, 12/30/14 ACC: 6, at Notre Dame, 1/17/15

3-Point Field Goals
Season: --

Career: 2, vs. Stanford, 4/2/15 ACC: 1 (2x) last at Wake Forest, 2/11/15

3-Point Field Goal Attempts
Season: 1, vs. UTRGV, 11/13/15
Career: 2 (3x) last vs. Stanford, 4/2/15
ACC: 2 (2x) last vs. Louisville, 2/3/15

Minutes

Season: 23, vs. UTRGV, 11/13/15 Career: 33, at Pittsburgh, 3/4/15 ACC: 33, at Pittsburgh, 3/4/15

total 3-pointers for season. **High School:** Ranked No. 58 in ESPN's Top 100 ... Ranked No. 1 in the state and is the 12th-best PG in the country by ESPN ... Catholic League MVP ... All-Catholic League First Team ... Led team with 21.7 points per game ... Scored 1,972 career points in high school ... Guided the Saints to 22-4 record and sixth-straight Catholic League Championship ... Scored 15 of his 23 points in second half to seal the victory ... Started four-straight years in Catholic League Championship game ... Leading scorer in both the history of the Catholic School League in Philadelphia and in Neumann-Goretti history ... Secured a double-double with 14 points and 10 rebounds in first round of the Pennsylvania Interscholastic Athletic Association playoffs ... Scored 33 points and

at the line ... In two ACC Tournament games, played only nine minutes ... In four NIT games, averaged 7.8 points, 3.8 rebounds, 2.0 assists in 22.3 minutes ... Missed game vs. NC Central due to injury ... Hit 35.5 percent (11-31) from the field, 1.000 percent (2-2) from three and 70.0 percent (7-10) at the line ... Against Stanford in NIT championship game, knocked down two of four

Personal: Born Ja'Quan Naasir Newton on August 23, 1995 in Philadelphia ... Son of the late Lisa Brown, and Joe Newton, the NABC Division II national player of the year out of the University of Central Oklahoma ... Brother to Cary Rudd and Miing Newton ... Mother passed away March 2014 after three-year battle with breast cancer, one day prior to state championship game in which Newton scored 33 points ... NBPA Top 100 Camp ... LeBron James Skills Academy ... Played AAU ball for Team Final, the same squad as Miami teammate Davon Reed ... Also recruited by UCLA. Texas A&M and Minnesota ... Undeclared arts and sciences major.

**NEWTON CAREER STATISTICS** 3-Point Rebounds **Scoring Free Throws** Pts. Avg. Season GP GS Min. Avg. FG FGA Pct. FG **FGA** Pct. FT FTA Pct. Off. Def. Tot. Avg. PF F0 Ast. TO. Blk 34 2014-15 459 13.5 45 .405 10 .400 41 .641 35 43 1.3 34 0 47 39 4 135 4.0 64 8 .667 2015-16 .667 38 12 1.0 19.0 .000 n 11.0 22 497 13.8 53 123 TOTAL .431 .364 73 .644 157 4.4

NEWTON 2015-1	16			TOTA	L		3-PTS	5		FRE	EE THR	OWS		BOUND	S									
Opponent	Date	GS	Min	FG	FGA	Pct	3FG	FGA	Pct	FT	FTA	Pct	Off	Def	Tot	Avg	PF	F0	Α	TO	Blk	Stl	Pts	Avg
UŤŘGV	11-13-15		23	3	6	.500	0	1	.000	5	7	.714	0	2	2	2.0	0	0	1	3	0	1	11	11.0
LOUISIANA	11-16-15		15	5	6	.833	0	0	.000	1	2	.500	0	0	0	1.0	1	0	5	2	0	0	11	11.0



### **JAMES PALMER** Sophomore | Guard | 6-5 | 202

Washington, D.C. | St. John's College HS

"During the course of his career he could be one of our best players. James has size, he has skill, can pass, dribble, shoot, can shoot threes. He's very good. As he matures he's going to be a terrific player." — Coach L

- Intelligent with a high basketball IQ after playing at a high level in high school and AAU due to good coaching.
- Good body size and is maturing physically and growing into his long limbs.
- Can play positions 1-4.
- Makes tough left- and right-handed layups.
- Good pull-up jumper and can make 3-pointers.
- Enjoys life and has a good sense of humor.
- In Spain in August 2014, shot team best 68 percent from the floor and hit 57 percent (8-15) from distance en route to 11.5 ppg.
- Ranked No. 1 player in the D.C. region, by ESPN.
- Played AAU ball for Team Takeover.
- Favorites: Food: Shrimp. Movie: Next Friday. TV Show: Martin. Pro athlete: Jamal Crawford. Pro Sports Team: Cowboys. Midnight snack: Honey Bun, fruit snacks. Class at UM: Acting. Ice cream: Cookies and cream.
- Best advice received: Stay humble, stay hungry. Why UM: Great coaches, playing style and weather. Started playing basketball: Age 7.

As a Freshman (2014-15): Miami Record Book Listings: Season - Among freshmen only: No. 3: Freshman, 3-point FG percentage, season (.365) ... Game: No. 1: 3-point FG percentage, game (1.000); Game - ACC games only: No. 1: ACC, 3-point FG made, game (5); Game - Among freshmen only: No. 1: Freshman 3-point FG percentage, game (1.000); No. 2: Freshman 3-point FG made, game (5). **Season:** Started five of 38 games played ... One of only three Canes to play all 38 games ... Averaged 3.7 points, 1.4 rebounds in 13.3 minutes per game ... Totaled 142 points, 54 rebounds in 504 minutes

... Hit 41.3 percent (52-126) from the field, 36.5 percent (23-63) from three and 65.2 percent (15-23) at the line ... Knocked down 5-of-5 from 3-point range at Virginia Tech on his way to season-high 17 points ... Scored in double digits four times ... Hit multiple 3-pointers nine times, including the first five games ... Notched 3-pointer in 11 outings ... Season highs: 17 points at Virginia Tech, 3/7; 4 rebounds three times, last vs. Temple, 3/31 .. Three assists three times, last vs. Virginia Tech, 2/18 ... 1 steal five times, last vs. Temple, 3/31; 1 blocked shot nine times, last vs. Temple, 3/31; 27 minutes twice, last at Virginia Tech, 3/7/15 ... Started three of 18 ACC games ... In ACC play averaged 3.7 points, 1.3 rebounds in 11.2 minutes ... Totaled 66 points, 24 rebounds in 201 minutes ... Connected on 38.6 percent (22-57) from the field, 36.7 percent (11-30) from three and 78.6 percent (11-14) at the line ... In two ACC Tournament games, averaged 2.0 points, 2.5 rebounds and 1.0 assists in 15.5 minutes ... Shot 40.0 FG percent (2-5) ... In five NIT games averaged 2.8 points, 1.6 rebounds in 10.4 minutes ... Hit 38.5 percent (5-13) from the field.

2014-15 Opposition 2 0 0 0 6 10 at Florida 0 vs Drexel vs Akron vs Charlotte 6 8 12 0 3 2 2 4 0 1 at Charlotte at Charlotte
South Alabama
Illinois
Green Bay
Savannah State
Eastern Kentucky
vs Providence
Charleston 0 000 Virginia Boston College at Duke 2 11 7 2 at Notre Dame NC State at Syracuse Georgia Tech at Florida State Louisville at Wake Forest at Wake Forest at Boston College Virginia Tech at Louisville Florida State North Carolina at Pittsburgh at Virginia Tech vs Virginia Tech vs Notre Dame NC Central Alabama at Richmond 8 0 0 0 0 17 2 3 0 0 0 3 2 2 0 1 at Richmond vs Temple vs Stanford

#### Palmer Season / Career Highs

Season: 11, vs. UTRGV, 11/13/15 Career: 17, at Virginia Tech, 3/7/15 17, at Virginia Tech, 3/7/15

Rebounds

Season: 6, vs. UTRGV, 11/13/15 6, vs. UTRGV, 11/13/15 Career: ACC: 4, at Virginia Tech, 3/7/15

**Assists** 

Season: 3, vs. UTRGV, 11/13/15 Career: 3 (4x) last vs. UTRGV, 11/13/15 ACC: 3, vs. Virginia Tech, 2/18/15

Steals Season:

Career: 1 (5x) last vs. Stanford, 4/2/15 , at Boston College, 2/16/15 ACC:

**Blocked Shots** 

Season:

Career: 1 (9x) last vs. Temple, 3/31/15 ACC: 1 (2x) last at Louisville, 2/21/15

Field Goals

Season: 3, vs. UTRGV, 11/13/15 Career: 5 (2x) last at Virginia Tech, 3/7/15 5, at Virginia Tech, 3/7/15

Field Goal Attempts

Season: 7, vs. UTRGV, 11/13/15 Career: 10, at Virginia Tech, 3/7/15 10, at Virginia Tech, 3/7/15

Free Throws

Season: 3, vs. UTRGV, 11/13/15 Career: 3 (2x) last vs. UTRGV, 11/13/15 3, at Notre Dame, 1/17/15

**Free Throw Attempts** 

Season: 4, vs. UTRGV, 11/13/15 Career: 4 (2x) last vs. UTRGV, 11/13/15 4, at Notre Dame, 1/17/15

3-Point Field Goals

Season: 2, vs. UTRGV, 11/13/15 Career: 5, at Virginia Tech, 3/7/15 5, at Virginia Tech, 3/7/15 3-Point Field Goal Attempts

Season: 4, vs. UTRGV, 11/13/15 Career: 5 (3x) last at Virginia Tech, 3/7/15

Season: 23, vs. UTRGV, 11/13/15

Career: 27 (2x) last at Virginia Tech, 3/7/15 27, at Virginia Tech, 3/7/15

5 (2x) last at Virginia Tech, 3/7/15

High School: Ranked No. 1 player in the D.C. region, by ESPN ... Senior year averaged team-high 15.7 points per game ... Played in D.C. State Athletic Association semifinal ... Led Cadets to 27-4 record ... Helped squad to a 20-win season by averaging 12 points, five rebounds and two assists as a junior ... First team all-conference ... Team captain ... Coached by Sean McAloon at St. John's College HS.

Personal: Born James Alfred Palmer, Jr., on July 31, 1996 in Washington, D.C. ... Son of Diane McFadden and the late James Palmer, Sr. ... Brother to Tijree and Tijisha ... Played AAU ball for Team Takeover ... Also recruited by Memphis, Wake Forest, Rutgers, Cincinnati and Maryland ... Undeclared arts and sciences major.

PALMER	R CAI	REE	R STAT	<b>ISTIC</b>	S			3-P	oint		Free	Throw	S		Rebo	unds								Scoring
Season	GP	GS	Min.	Avg.	FG	FGA	Pct.	FG	FGA	Pct.	FT	FTA	Pct.	Off.	Def.	Tot.	Avg.	PF	F0	Ast.	TO	Blk	Stl	Pts. Avg.
2014-15	38	5	504	13.3	52	126	.413	23	63	.365	15	23	.652	14	40	54	1.4	28	0	25	28	9	5	142 3.7
2015-16	2	0	34	17.0	3	9	.333	2	4	.500	3	4	.750	2	6	8	4.0	1	0	3	0	0	0	11 5.5
TOTAL	40	5	538	13.5	55	135	.407	25	67	.373	18	27	.667	16	46	62	1.6	29	0	28	28	9	5	153 3.8

PALMER 2015-	16			TOT/	۱L		3-PTS	5		FRI	E THR	ows	REE	BOUNDS	5									
Opponent	Date	GS	Min	FG	FGA	Pct	3FG	FGA	Pct	FT	FTA	Pct	Off	Def	Tot	Avg	PF	F0	Α	TO	Blk	Stl	Pts	Avg
UŤŘGV	11-13-15		23	3	7	.429	2	4	.500	3	4	.750	1	5	6	6.0	0	0	3	0	0	0	11	11.0
LOUISIANA	11-16-15		11	0	2	000	0	0	000	0	0	000	1	1	2	4.0	1	0	0	0	0	0	0	5.5



### DAVON REED Junior | Guard | 6-6 | 210

Ewing, N.J. | Princeton Day School

#### NIT All-Tournament Team, 2015 All-ACC Academic Men's Basketball Team, 2015

- Focused. Structured. Determined. Competitive. True student of the game. Will do whatever it takes
- · A 3 guard who played out of position at the point his freshman season for Miami.
- Can guard multiple positions, has long arms and a fierce tenacity.
- · Mostly a catch-and-shoot guy. Working on game off the bounce.
- Improved both his ability to attack the basket and his layup-making skills.
- · Good student. Professional approach to life and everything he does. Mature for his age
- Missed only eight games as a sophomore after quickly rehabbing knee injury that could have sidelined
- Improved bench 175 to 250 pounds in four months as a freshman.
- Four-star swingman listed as a Top 100 player (No. 97) by Rivals.com and No. 78 in the Class of 2013 by ESPN
- Third-best talent in New Jersey and 18th best nationally at the shooting guard position, according to ESPN.com.
- Kevin Durant Skills Academy. McDonald's All-American candidate.
- 2,000 point scorer. Averaged 24 points and 10 rebounds as a senior.
- Youth Role Model Award from Join-Effort Princeton for both dedication to his community and excellence in his personal life.
- Favorites: Food: Chicken marsala. Movie: I am Legend. Book: Great Gatsby. Pro athlete: LeBron James. Quote: Dreams don't work unless you do. Subject in school: Science. Class at UM: Marketing & professional selling. Ice cream flavor: Chocolate chip cookie dough. Cereal: Captain Crunch with crunch berries. TV Show: Game of Thrones. Musical Artist: J. Cole.
- Best advice received: Do what makes you happy. Why UM: ACC basketball, Coach L and sunny south Florida. Started playing basketball: Age 5

2013-14 2014-15 Opposition
Green Bay
Savannah State Opposition
St. Francis (NY) Ga. Southern Texas Southern at C of Charleston UCF Eastern Kentucky 02400242102100351 vs Providence Charleston vs Geo. Wash. at CS Fullerton vs Arizona State Virginia Boston College 6 9 19 5 10 8 at Duke at Notre Dame NC State at Nebraska Virginia Tech at Savannah State La Salle 10 11 at Syracuse Georgia Tech at Florida State Louisville Clemson 0 2 0 2 1 6 4 11 6 19 5 3 17 4 19 9 0 2 18 8 2 19 3 5 10 4 6 7 15 8 10 6 7 15 8 10 6 7 15 5 16 7 16 5 La Salle Loyola at Syracuse at North Carolina Florida State at Georgia Tech Duke at Wake Forest at Boston College Virginia Tech at Louisville 2 16 6 4 Syracuse at Maryland Norfolk State Pittsburgh 0 Florida State Florida State North Carolina at Pittsburgh at Virginia Tech vs Virginia Tech vs Notre Dame NC Central 2 3 2 1 NC State at Florida State at Virginia Tech Notre Dame 2 3 0 1 0 5 12 0 2 5 00000 1 6 3 2 4 4 Boston College Alahama at Richmond vs Temple vs Stanford at Virginia at NC State at Clemson 0 Wake Forest vs Virginia Tech vs NC State

As a Sophomore (2014-15): Miami Record Book Listings: Season: No. 5: 3-point FG percentage, season (.457); Season - ACC games only: No. 1: ACC, 3-point FG percentage, season (.527); No. 4: ACC, field goal percentage, season (.548); No. 4: ACC, 3-point FG percentage, game (.833); Game - ACC games only: No. 2: ACC, steals, game (5). Season: Started 21-straight games after missing the first eight with injury then coming off the bench his first eight outings ... Improved from 2.4 ppg and 2.4 rpg in five non-conference games to 9.2 ppg and 3.6 rpg in ACC play ... Improved shooting from 27.3 FG percent and 16.7 3FG percent in non-conference games to 54.8 FG percent and 52.7 3FG percent in ACC action ... Averaged 8.2 points, 4.0 rebounds, 1.9 assists and 0.9 steals in 27.5 minutes per game ... Totaled 247 points, 121 rebounds, 57 assists, 27 steals in 824 minutes ... Hit 47.0 percent (77-164) from the field, 45.7 percent (37-81) from three and 72.7 percent (56-77) at the line .. One double-double, at Richmond ... Led team in scoring twice ... Led team in rebounds twice and tied for lead twice ... Scored in double digits 12 times ... Hit multiple 3-pointers in 11 games ... Notched 3-pointer in 19 games, including nine-straight outings Jan. 17-Feb. 16 ... Dished out assist in last 14 games ... Three-or-more boards in last 11 games ... 19 assists (3.8apg) in last five games after 38 (1.5 apg) in the first 25 games ... Season highs: 19 points three times, last at Pittsburgh, 3/4; 12 rebounds at Richmond 3/24; 6 assists vs. NC Central 3/17; 5 steals at Wake Forest 2/11; 3 blocks vs. Temple 3/31; 45 minutes at Boston College 2/16 ... Started 14 of 18 ACC games played ... In ACC play, averaged 9.2 points, 3.6 rebounds, 1.6 assists, 1.0 steals in 28.7 minutes per game ... Totaled 165 points, 64 rebounds, 29 assists,

18 steals in 517 minutes ... In ACC play averaged 54.8 percent (57-104) from the field, 52.7 percent (29-55) from three and 73.3 percent (22-30) at the line ... In two ACC Tournament games, averaged 8.0 points, 5.0 rebounds, 1.0 assists, 1.0 steals in 33.0 minutes ... Shot 31.3 percent (5-16) from the field, 50.0 percent (3-6) from three and 60.0 percent (3-5) at the line ... In five NIT games averaged 10.8 points, 7.0 rebounds, 3.8 assists, 1.0 blocks in 34.6 minutes ... Second team in scoring in NIT outings ... Made 36.4 percent (12-33) from the field, 28.6 percent (4-14) from three and 70.3 percent (26-37) at the line ... Fall 2014 - Athletic Director's Honor Roll (3.2+ GPA), Book Buster (3.0+ GPA) ... Spring 2015- Athletic Director's Honor Roll (3.2+ GPA), Book Buster (3.0+ GPA)

As a Freshman (2013-14): Started 10 of 33 games ... Averaged 6.6 points, 1.7 rebounds, 1.2 assists in 20.7 minutes ... Totaled 217 points, 55 rebounds, 38 assists and 683 minutes ... Hit 34.3 percent (71-207) of shots from field, 35.7 percent (40-112) from three and 66.0 percent (35-53) at free throw line ... Started four of 18 ACC games ... In ACC play averaged 4.8 points and 1.5 rebounds in 15.9 minutes ... Totaled 86 points, 27 rebounds and 287 minutes ... Connected on 30.1 percent (28-93) from field, 30.4 percent (14-46) from three and 69.6 percent (16-23) at free throw line ... In two ACC Tournament games, averaged 11.5 points off bench ... Shot 50 percent (5-11) from field, 45.5 percent (5-11) from three and 100.0 percent (2-2) at free throw line ... Led team in scoring two games ... Scored in double digits seven games ... Hit multiple 3-pionters in seven games ... Notched 3-pointer in 13-straight games from 11/11 to 1/4 ... Season highs: 19 points vs. Arizona State, 12/1; 5 rebounds, twice, last vs. Virginia Tech, 12/8; 7 assists vs. Loyola, 12/30; 5 3-pointers vs. Arizona State, 12/1; 36 minutes, twice, last vs. Arizona State, 12/1 ... Book Buster (3.0 spring semester GPA) ... Athletic Director's Honor Roll (3.2 spring semester GPA) ... Dean's List (3.5 spring semester GPA) ... High School: Four-star swingman listed as a Top 100 player (No. 97) by Rivals.com and No. 78 in the Class of 2013 by ESPN ... Third-best talent in New Jersey and 18th best nationally at the shooting guard

position, according to ESPN.com ... Rivals ranked him as 24th among shooting guards ... Kevin Durant Skills Academy ... 2,000 point scorer ... Averaged 24 points and 10 rebounds as a senior ... McDonald's All-American candidate ... Prep B Player of the Year in New Jersey ... All-area player of the year twice ... Averaged 27 points and nine rebounds per game for Princeton Day School junior season ... Coached by Paris McClean ... Youth Role Model Award from Join-Effort Princeton for both dedication to his community and excellence in personal life.

Personal: Name is pronounced Day-von ... Born Davon Malcolm Reed on June 11, 1995 ... Son of David and Rose Reed ... Brother to Miles ... Majoring in sports administration ... Played AAU ball with Team Final Chose Miami over offers from Wake Forest, Cincinnati, Xavier and Memphis ... Student-Athlete Advisory Committee representative at UM ... Book Buster (3.0 spring semester GPA) ... Athletic Director's Honor Roll (3.2 spring semester GPA) ... Dean's List (3.5 spring semester GPA) ... ACC Honor Roll.

REED C	AREE	ER S	TATIS1	rics				3-Po	int		Free	Throws	S		Rebo	unds								Scoring
Season	GP	GS	Min.	Avg.	FG	FGA	Pct.	FG	FGA	Pct.	FT	FTA	Pct.	Off.	Def.	Tot.	Avg.	PF	F0	Ast.	T0	Blk	Stl	Pts. Avg.
2013-14	33	10	683	20.7	71	207	.343	40	112	.357	35	53	.660	12	43	55	1.7	55	0	38	44	4	16	217 6.6
2014-15	30	21	824	27.5	77	164	.470	37	81	.457	56	77	.727	25	96	121	4.0	68	1	57	32	13	27	247 8.2
2015-16	2	2	56	28.0	10	19	.526	4	9	.444	9	13	.692	1	6	7	3.5	6	0	1	2	1	2	33 16.5
TOTAL	65	33	1563	24.0	158	390	.405	81	202	.401	100	143	.699	38	145	183	2.8	129	1	96	78	18	45	497 7.6

KEED 2015-16 IUIAL 3-P15 FREE IMKUWS KEBUUNDS								
Opponent Date GS Min FG FGA Pct 3FG FGA Pct FT FTA Pct Off Def Tot Avg	PF	F0	Α	TO	Blk	Stl	Pts	Avg
UTRGV 11-13-15 * 24 4 11 .364 0 4 .000 6 9 .667 1 2 3 3.0	3	0	0	0	0	1	14	14.0
LOUISIANA 11-16-15 * 32 6 8 .750 4 5 .800 3 4 .750 0 4 4 3.5	3	0	1	2	1	1	19	16.5

#### Reed Season / Career Highs

Season: 19, vs. Louisiana, 11/16/15 19 (5x) last, vs. Louisiana, 11/16/15 Career: 19 (4x) last, vs. Louisiana, 11/16/15

Rebounds

Season: 4, vs. Louisiana, 11/16/15 Career: 12, at Richmond, 3/24/15 ACC: 8, vs. Florida State, 2/25/15

Assists

Season: 1, vs. Louisiana, 11/16/15 7, vs. Loyola, 12/30/13 Career: ACC: 5, vs. Virginia Tech, 2/18/15

Steals

Season: 1 (2x) last vs. Louisiana, 11/16/15 5, at Wake Forest, 2/11/15 Career: , at Wake Forest, 2/11/15 ACC:

Blocked Shots

Season: 1, vs. Louisiana, 11/16/15 Career: 3, vs. Temple, 3/31/15 2, at Virginia Tech, 3/7/15

Field Goals

Season: 6, vs. Louisiana, 11/16/15 Career: 7 (3x) last at Pittsburgh, 3/4/15 7 (2x) last at Pittsburgh, 3/4/15

Field Goal Attempts

Season: 11, vs. UTRGV, 11/13/15 Career: 13, at Wake Forest, 2/11/15 13, at Wake Forest, 2/11/15

Free Throws

Season: 6, vs. UTRGV, 11/13/15 Career: 9, vs. Alabama, 3/21/15 6, vs. Florida State, 2/25/15

Free Throw Attempts

Season: 9, vs. UTRGV, 11/13/15 Career: 14, vs. Alabama, 3/21/15 6 (2x) last vs. Florida State, 2/25/15

3-Point Field Goals

Season: 4, vs. Louisiana, 11/16/15 Career: 5 (2x) last vs. Louisville, 2/3/15 5, vs. Louisville, 2/3/15 3-Point Field Goal Attempts

Season: 5, vs. Louisiana, 11/16/15 Career: 8, vs. Arizona State, 12/1/13 8, at Wake Forest, 2/11/15

Minutes

Season: 32, vs. Louisiana, 11/16/15 45, at Boston College, 2/16/15 Career: 45, at Boston College, 2/16/15

2012-13

Opposition
North Dakota

Ala. Huntsville North Florida

vs Delaware

vs Michigan USC Upstate

at George Washington vs Gonzaga Texas Southern FLORIDA

Oklahoma State

at West Virginia at TCU Oklahoma

at Iowa State

Texas at Oklahoma

at Texas Tech Iowa State at Kansas

Baylor West Virginia at Texas Texas Tech

at Oklahoma State

vs Oklahoma State

at Baylor TCII

vs Texas

vs Kansas vs La Salle

Kansas



## ANGEL RODRIGUEZ

2014-15

4 4 0

0

0

2

Opposition Howard

at Florida vs Drexel vs Akron

vs Charlotte

at Charlotte South Alabama Illinois

Green Bay Savannah State Eastern Kentucky

vs Providence Charleston Virginia Boston College

at Notre Dame NC State

at Syracuse Georgia Tech at Florida State Louisville

at Wake Forest at Boston College Virginia Tech

at Louisville Florida State North Carolina

vs Virginia Tech vs Notre Dame

NC Central

at Duke

Clemson

0 2 4

6 10 7

13 17

Redshirt Senior | Guard | 5-11 | 185

Cupey, P.R. | Kansas State | Dr. Krop HS (Miami, Fla.)

Opposition Charleston So.

Loyola Chicago UMES

at Virginia Tech vs West Virginia North Florida Alabama

vs So. Illinois vs UTEP vs Long Beach State Howard

at Oklahoma State

at Texas Tech Oklahoma

at Iowa State Texas A&M Texas Tech

at Texas

Kansas at Baylor at Missouri

vs Baylor

lowa State at Texas A&M Oklahoma State

vs Southern Miss

at Kansas Missouri

Baylor

George Washington

2011-12

3 2 0

668552

ACSMA All-ACC Team, H.M., 2015 Bob Cousy Collegiate PG of the Year Award Preseason Watch List, Oscar Robertson Trophy Preseason Watch List, 2015 ACC Player of the Week - Nov. 24, 2014 Gildan Charleston Classic Most Valuable Player, 2014 NABC District 8 Second Team NABL DISTREE OF SECOND TEAM All-Big 12 Second Team Big 12 All-Defensive Team Phillips 66 All-Championship Team Big 12 Co-Champions Phillips 66 Co-Big 12 Player of the Week (Feb. 18)

- · Floor general. Vocal and physical leader. High energy. Quick side-to-
- Ultra competitive. A bulldog. Very physical. Will use his strength on defense and to go to the rim.
   Wants ball in hands at end of game. Big shot maker.

IOUISIANA

11-16-15

364

- Defensive mindset. Takes pride in his D.
  Makes an array of layups, floaters and pull-up jumpers.
- Gets the best out of others. Creates for teammates, scores off the
- Transferred from Kansas State in fall of 2013, sitting out 2013-14 due to NCAA transfer rules

- to NCAA transfer rules.

   As a sophomore at K-State (2012-13): NABC District 8 second team. All-Big 12 Second Team. Big 12 All-Defensive Team. Phillips 66 All-Championship Team. Big 12 Co-Champions.

   Ranked third in Big 12 in assists, fourth in steals and fifth in assist-to-turnover ratio during his sophomore season in 2012-13.

   Born in San Juan, Puerto Rico. First language is Spanish. Left Puerto Rico at age 15 to come to U.S. to play basketball. Transferred to Miami to be closer to home so his mother can watch his games.
- Despite baseball being a pastime in Puerto Rico, never played because action was too slow.

"Coming to Miami was the best decision I ever made in my life. There are just so many positive things ever since I came here. I got healthy. I met the great staff that we have, from top to bottom. I'm close to my family. I see my friends. I have a life other than basketball. So my mind is not just stuck in basketball. I kind of get my time to relax. I'm from Puerto Rico, I get to go to the beach and kind of feel like I'm at home, too. And at the same time it motivates me to get to be close to my family because it's something." I don't want to také for granted any more. I'm enjoying every single moment that I spend with them. It motivates me to do good, and make them proud, because finally they're going get to see me at the games."

As a Redshirt Junior (2014-15): Career: Scored 1,022 career points, including 640 at Kansas State University, Final 2015 NCAA rankings: No. 58 steals per game; No. 63 total steals. Among ACC players in league games only; No. 6 assists (43), No. 7 steals (1.6), No. 8 including 640 at Kansas State University. Final 2015 NCAA rankings: No. 58 steals per game; Including 640 at Kansas State University. Final 2015 NCAA rankings: No. 58 steals per game; Including 640 at Kansas State University. Final 2015 NCAA rankings: No. 58 steals per game; Including 640 at Kansas State University. Final 2015 NCAA rankings: No. 58 steals per game; Including 640 at Kansas State University. Final 2015 NCAA rankings: No. 58 steals per game; Including 640 at Kansas State University. Final 2015 NCAA rankings: No. 58 steals per game; Including 640 at Kansas State University. Final 2015 NCAA rankings: No. 58 steals per game; Including 640 at Kansas State University. Final 2015 NCAA rankings: No. 58 steals per game; Including 640 at Kansas State University. Final 2015 NCAA rankings: No. 58 steals per game; Including 640 at Kansas State University. Final 2015 NCAA rankings: No. 58 steals per game; Including 640 at Kansas State University. Final 2015 NCAA rankings: No. 58 steals per game; No. 58 steals per game; Including 640 at Kansas State University. Final 2015 NCAA rankings: No. 58 steals per game; Including 640 at Kansas State University. Final 2015 NCAA rankings: No. 58 steals per game; Including 640 at Kansas State University. Final 2015 NCAA rankings: No. 58 steals State Sta

B.S. Ed. i	n sport	ts adm	inistratio	n Enjo	ys singir	ng and w	atching re	álity TV.		,															
RODRIC K-State	GUEZ GP	CAI GS	Min.	TATIS Avg.	FG	FGA	Pct.	3-Po FG	FGA	Pct.	Free FT	Throw FTA	Pct.	Reb Off.	ounds Def.	Tot.	Avg.	PF	FO	Ast.	TO	Blk	Sco Stl		Avg.
2011-12	32	7	694	21.7	80	222	.360	32	101	.317	73	106	.689	18	61	79	2.5	89	4	101	85	1	41		8.3
2012-13	33	33	930	28.2	115	319	.361	55	160	.344	90	109	.826	18	51	69	2.1	70	1	173	78	0	50	375	11.4
Totals	65	40	1,624	25.0	195	541	.360	87	261	.333	163	215	.758	36	112	148	2.3	159	5	274	163	1	91	640	9.8
Miami	GP	GS	Min.	Avg.	FG	FGA	Pct.	FG	FGA	Pct.	FT	FTA	Pct.	Off.	Def.	Tot.	Avg.	PF	F0	Ast.	TO	Blk	Stl	Pts.	Avg.
2014-15	32	29	906	28.3	110	326	.337	48	158	.304	114	153	.745	14	61	75	2.3	89	6	126	74	9	59		11.9
2015-16	2	2	63	31.5	6	21	.286	3	13	.231	8	12	.667	4	3	7	3.5	4	0	11	2	1	2		11.5
TOTAL	34	31	969	28.5	116	347	.334	51	171	.298	122	165	.739	18	64	82	2.4	93	6	137	76	10	61	405	11.9

Miami	GP	G2	Min.	AVG.	. FG	FGA	PCT.	FG	FGA	PCT.	FI	FIA	PCT.	Uπ.	vet.	IOT.	Avg.	PF	FU	AST.	10	RIK	Sti	Pts.	Avg.
2014-15	32	29	906	28.3	110	326	.337	48	158	.304	114	153	.745	14	61	75	2.3	89	6	126	74	9	59	382	11.9
2015-16	2	2	63	31.5	6	21	.286	3	13	.231	8	12	.667	4	3	7	3.5	4	0	11	2	1	2	23	11.5
TOTAL	<del>-</del> 34	<u>3</u> 1	969	28.5	116	347	.334	<u>5</u> 1	171	.298	122	165	.739	18	64	82	2.4	93	6	137	<del>-</del> 76	10	<del>-</del> 61	405	11.9
RODRIGU	EZ 201	5-16			T	DTAL		3-P1	S		FREE 1	HROWS		REBOU	NDS .										
Opponen	t	Da	te	GS I	Min F	G FG/	\ Pct	3FG	FGA	Pct	FT F	TA Pc	t	Off De	f Tot	Ava	PF	F0	Α	TO	Blk	St	:I	Pts	Ava
UŤŘGV		11-	-13-15	*	32 2	10	.200	1	7	.143	0 1	.00	00	1 1	2	2.0	1	0	7	0	0	2		5	5.0

Rodriguez Season / Career Highs

Season: 18, vs. Louisiana, 11/16/15 Career: 25 (2x) last vs. Florida State, 2/25/15 25 (2x) last vs. Florida State, 2/25/15

Rebounds

Season: 5, vs. Louisiana, 11/16/15 8, vs. Akron, 11/21/14 Career: ACC: 4 (5x) last vs. Florida State, 2/25/15

Assists

Season: 7, vs. UTRGV, 11/13/15 Career: 10, twice ACC: 8, at Syracuse, 1/24/15

Steals

Season: 2, vs. UTRGV, 11/13/15 5 (2x) last at Duke, 1/13/15 Career: at Duke, 1/13/15 ACC:

**Blocked Shots** 

Season: 1, vs. Louisiana, 11/16/15 Career: 2 (2x) last vs. Akron, 11/21/14 1 (2x) last vs. NC State, 1/22/15

Field Goals

Season: 2, vs. UTRGV, 11/13/15

Career: 8 (3x) last vs. Florida State, 2/25/15 8 (2x) last vs. Florida State, 2/25/15

**Field Goal Attempts** 

Season: 11, vs. Louisiana, 11/16/15 Career: 22, vs. Virginia, 01/03/15 22, vs. Virginia, 01/03/15

Free Throws

Season: 8, vs. Louisiana, 11/16/15 Career: 10, vs. Virginia, 01/03/15 10, vs. Virginia, 01/03/15

**Free Throw Attempts** 

Season: 11, vs. Louisiana, 11/16/15 Career: 12 (2x) last vs. Florida State, 2/25/15 12 (2x) last vs. Florida State, 2/25/15

3-Point Field Goals

Season: 2, vs. Louisiana, 11/16/15 Career: 5, (3x) last at Florida, 11/17/14

4, at Duke, 1/13/15 3-Point Field Goal Attempts Season: 7, vs. UTRGV, 11/13/15 Career: 10, vs. TCU, 3/5/13 9, at Syracuse, 1/24/15

11.5



# MIKE ROBINSON Freshman | Guard | 5-10 | 170

20

New Britain, Conn. | New Britain HS

- · Manager turned walk on.
- Good athlete who played basketball, football and was on track team in high school.
- Nicknames are Mike Rob and Springs.
- Favorites: Meal: Chicken, candied yams, mashed potatoes. Athlete: Kobe Bryant. Pro Team: Lakers. Midnight snack: Cinnamon Toast Crunch. Ice Cream: Strawberry. Move: Love & Basketball. TV Show: Martin. Musical Artist: Styles P. Place on Campus: The BUC.

#### High Schoo

Also played wide receiver on the football team and in track participated in the high jump, long jump, triple jump and 4x100 relay team ... Mascot was the Golden Hurricanes ... William F. Burns Memorial Award and Scholarship ... Harry L. Stromquist Memorial Scholarship ... 2014 Connecticut Association of Schools Scholar-Athlete ... Academic all-conference in basketball four seasons ... Two-year varsity basketball captain ... One-year football and track captain.

#### Personal

Born May 2, 1996 in New Britain, Conn. ... Son of Eugene and Veronica Robinson ... Brother to Eugene ... Majoring in finance ... Good quickness and a high motor ... Competes hard on both ends, pressures basketball, attacks defense with his dribble.



# CHRIS STOWELL Sophomore | Forward | 6-6 | 190

35

Exeter, N.H. | Tilton School (N.H.) | Exeter HS

- Last name is pronounced stole.
- Walk on from New Hampshire who played postgraduate year at Tilton School.
- Foote Fellow at UM a program that is offered to a select number of incoming freshmen who have a record of curricular and co-curricular distinction in high school and exhibit an interest in and capacity for independent and self-motivated learning.
- Good athleticism and is improving his strength.
- Looking to expand his offensive game to shoot 3-pointers.
- Brother, Bill, played basketball at Plymouth State University.
- Speaks English, Spanish, some Italian, a little Russian, and is learning Chinese and Hebrew.
- Favorites: Food: Tacos. Movie: Oceans 11. Book: Mind Gym by Gary Mack. Pro athlete: Alex Rodriguez. Quote: Winners never quit and quitters never win. Actor: Mark Harmon. Class at UM: Chinese 101. Ice cream: Peanut butter. Cuban dish: Dulce de leche and Cuban coffee. Pro Team: New York Yankees. Midnight Snack: Orange creamsicles. TV Show: Game of Thrones.
- · Biggest fear: Clowns. Ideal profession: Entrepreneur. Why UM: Best combination of academics and athletics. Started playing basketball: Age 4.

#### As a Freshman (2014-15)

Played in four games as a true freshman ... One assist vs. Howard, in first collegiate game ... One shot attempt, vs. College of Charleston ... Totaled six minutes ... Spring 2015 - President's Honor Roll (4.0 GPA), Provost's Honor Roll (3.75 + GPA), Dean's List (3.5 + GPA), Athletic Director's Honor Roll (3.2 + GPA) and Book Buster (3.0 + GPA) ... Fall 2014 - Provost's Honor Roll (3.75 + GPA), Dean's List (3.5 + GPA), Athletic Director's Honor Roll (3.2 + GPA) and Book Buster (3.0 + GPA).

#### **Tilton School**

During post graduate year in 2013-14, won postseason coaches award ... Coached by Marcus O'Neil ... Honor roll.

#### **Eexter High School**

Helped Blue Hawks to state playoffs in both the 2011-12 and 2012-13 seasons ... Reached quarterfinals senior year ... In 2012-13 assisted team to championship game of the 50th Annual Queen City Invitational by scoring 10 points and going 6-for-6 from line in semi-final game ... Coached by Jeff Holmes at Exeter ... Twice earned scholar-athlete award ... Honor roll.

#### Personal

Born Christopher Michael Stowell on Dec. 29, 1994 in Exeter, N.H. ... Last name is pronounced stole ... Son of Bill and Maria ... Brother to Bill, Jr., who played basketball at Plymouth State University ... One of 560 students (out of 10,000 undergrads) to be named a Foote Fellow at UM - a program that is offered to select incoming freshmen who have a record of curricular and co-curricular distinction in high school and exhibit an interest in and capacity for independent and self-motivated learning ... Student-Athlete Advisory Committee representative at UM ... Majoring in entrepreneurship.

014-15

Howard Charleston



33

IVAN CRUZ UCEDA Sr. | F | 6-10 | 217 Madrid, Spain Harcum College (Pa.)




EBUKA IZUNDU Fr. | C | 6-10 | 210 Charlotte, N.C. | Nigeria Victory Christian



TONYE JEKIRI Sr. | C | 7-0 | 248 Hialeah, Fla. | Nigeria Champagnat Catholic

21



ANTHONY LAWRENCE, JR. Fr. | G | 6-7 | 210 St. Petersburg, Fla. Lakewood Senior



15

SHELDON McCLELLAN Gr. | G | 6-5 | 200 Houston, Texas Texas | Bellaire



RASHAD MUHAMMAD


Jr. | G | 6-6 | 160

Las Vegas, Nev.


San Jose State | Bishop Gorman



KAMARI MURPHY
RJr. | F | 6-8 | 220
Brooklyn, N.Y.
Oklahoma State | IMG | Lincoln



JA'QUAN NEWTON So. | G | 6-2 | 180 Philadelphia, Pa. Neumann-Goretti



JAMES PALMER So. | G | 6-5 | 202 Washington, D.C. St. John's College HS



DAVON REED
Jr. | G | 6-6 | 210
Ewing, N.J.
Princeton Day School



MIKE ROBINSON Fr. | G | 5-10 | 170 New Britain, Conn. New Britain



ANGEL RODRIGUEZ

RSr. | G | 5-11 | 185

San Juan, P.R.

Kansas State | Dr. Krop



CHRIS STOWELL
So. | F | 6-6 | 190
Exeter, N.H.
Tilton School | Exeter



JIM LARRAÑAGA Head Coach



CHRIS CAPUTO
Assistant Coach



JAMAL BRUNT Assistant Coach



ADAM FISHER
Assistant Coach



JAMES JOHNSON
Director of Operations

#### 2015-16 Miami Men's Basketball Miami Combined Team Statistics (as of Nov 16, 2015) All games

RECORD:	OVERALL	HOME	AWAY	NEUTRAL
ALL GAMES	2-0	2-0	0-0	0-0
CONFERENCE	0-0	0-0	0-0	0-0
NON-CONFERENCE	2-0	2-0	0-0	0-0

					Tota		3-Poi	nt	F-Thr	OW	ı	Rebou	nds									
##	Player	gp-gs	min	avg	fg-fga	fg%	3fg-fga	3fg%	ft-fta	ft%	off	def	tot	avg	pf	dq	a	to	blk	stl	pts	avg
10	Sheldon McClellan	2-2	63	31.5	12-19	.632	4-8	.500	6-7	.857	3	6	9	4.5	5	0	3	2	1	4	34	17.0
05	Davon Reed	2-2	56	28.0	10-19	.526	4-9	.444	9-13	.692	1	6	7	3.5	6	0	1	2	1	2	33	16.5
33	Ivan CruzUceda	2-2	55	27.5	10-16	.625	7-12	.583	2-2	1.000	1	9	10	5.0	5	0	1	1	0	1	29	14.5
13	Angel Rodriguez	2-2	63	31.5	6-21	.286	3-13	.231	8-12	.667	4	3	7	3.5	4	0	11	2	1	2	23	11.5
00	Ja'Quan Newton	2-0	38	19.0	8-12	.667	0-1	.000	6-9	.667	0	2	2	1.0	1	0	6	5	0	1	22	11.0
03	Anthony Lawrence	2-0	31	15.5	3-7	.429	1-2	.500	6-8	.750	4	4	8	4.0	4	0	4	2	1	2	13	6.5
23	Tonye Jekiri	2-2	51	25.5	4-11	.364	0-2	.000	3-5	.600	3	13	16	8.0	7	0	2	3	0	0	11	5.5
12	James Palmer	2-0	34	17.0	3-9	.333	2-4	.500	3-4	.750	2	6	8	4.0	1	0	3	0	0	0	11	5.5
20	Mike Robinson	1-0	3	3.0	1-2	.500	1-2	.500	0-0	.000	0	1	1	1.0	1	0	0	0	0	0	3	3.0
35	Chris Stowell	1-0	2	2.0	0-1	.000	0-1	.000	0-0	.000	0	0	0	0.0	0	0	0	0	0	0	0	0.0
15	Ebuka Izundu	2-0	4	2.0	0-0	.000	0-0	.000	0-0	.000	0	0	0	0.0	2	0	0	0	0	0	0	0.0
	Team										7	1	8					1				
	Total	2	400		57-117	.487	22-54	.407	43-60	.717	25	51	76	38.0	36	0	31	18	4	12	179	89.5
	Opponents	2	400		51-118	.432	12-39	.308	22-36	.611	24	48	72	36.0	49	0	23	28	4	11	136	68.0

TEAM STATISTICS	UM	OPP
SCORING	179	136
Points per game	89.5	68.0
Scoring margin	+21.5	-
FIELD GOALS-ATT	57-117	51-118
Field goal pct	.487	.432
3 POINT FG-ATT	22-54	12-39
3-point FG pct	.407	.308
3-pt FG made per game	11.0	6.0
FREE THROWS-ATT	43-60	22-36
Free throw pct	.717	.611
F-Throws made per game	21.5	11.0
REBOUNDS	76	72
Rebounds per game	38.0	36.0
Rebounding margin	+2.0	-
ASSISTS	31	23
Assists per game	15.5	11.5
TURNOVERŠ	18	28
Turnovers per game	9.0	14.0
Turnover margin	+5.0	-
Assist/turnover ratio	1.7	0.8
STEALS	12	11
Steals per game	6.0	5.5
BLOCKS	4	4
Blocks per game	2.0	2.0
ATTENDANCE	12572	0
Home games-Avg/Game	2-6286	0-0
Neutral site-Avg/Game	-	0-0

Score by Periods	1st	2nd	Totals
Miami	71	108	179
Opponents	47	89	136

Date	Opponent		Score	Att.
11-13-15 11-16-15	UTRGV LOUISIANA	W	86-59 93-77	6607
11-10-13	LUUISIANA	W	93-11	5965

<sup>\* -</sup> Conference game