

2018 MIAMI BASEBALL GAME NOTES

Contact: Camron Ghorbi • Miami Athletic Communications • 5821 San Amaro Drive • Coral Gables, FL 33146
Website: HurricaneSports.com • Facebook • Twitter • Instagram: @CanesBaseball
Home to Four National Championships (1982, 1985, 1999, 2001) and 45 NCAA Postseason Appearances

GAME INFORMATION

Date: Wednesday, February 21, 2018

Game Time (ET): 6 p.m.

Site: Coral Gables, Fla. | Mark Light Field (4,999)

TV: ACC Network Extra (all home games)

Flagship Radio: 790 The Ticket

Student Radio: WVUM 90.5 FM | WVUM.org (all games)

Twitter Updates: @CanesBaseball / @MiamiHurricanes

Live Stats: HurricaneSports.com **Postgame Recap:** HurricaneSports.com

Series History: Miami leads, 1-0 Coral Gables: Miami leads, 1-0

Columbia: N/A Neutral Site: N/A

Last Meeting: May 31, 2008 - Miami won, 6-5

Streak: Miami, one win

#24 MIAMI

2-1, 0-0 ACC

2017: 31-27, 16-13 ACC (third place, Coastal) **Last Game:** February 18, 2018 (Coral Gables, Fla.)

5-7 loss, Rutgers

Head Coach: Jim Morris (Elon, 1973)

DI Career: 1,568-691-4 (37th season)

at Miami: 1,064-447-3 (25th season)

vs. Missouri: 1-0-0

Proj. Starter: SR LHP Michael Mediavilla (0-0, 0.00 ERA)

MISSOURI

2-1, 0-0 SEC

2017: 36-23, 14-16 SEC (fourth place, SEC East) **Last Game:** February 18, 2017 (Miami, Fla.)

5-11 loss, at FIU

Head Coach: Steve Bieser (Southeast Missour, 1989)

DI Career: 176-121 (sixth season) **at Mizzou:** 38-24 (second season)

Twitter: @MizzouBaseball

Proj. Starter: JR RHP Brian Sharp (0-0, 0.00 ERA)



GAME 4

CORAL GABLES, Fla. (Alex Rodriguez Park at Mark Light Field)



#24 MIAMI HURRICANES (2-1, 0-0 ACC)

Head Coach: Jim Morris (Elon, 1973)

Career Division I Record: 1,568-691-4 (37th season) | **Record at Miami:** 1,064-447-3 (25th season)



MISSOURI TIGERS (2-1, 0-0 SEC)


Head Coach: Steve Bieser (Southeast Missouri, 1989)

Career Division I Record: 176-121 (sixth season) | Record at Mizzou: 38-24 (second season)

MIDWEEK STORY LINES & NEWS

- Miami's 25th and final season under the direction of Jim Morris continues with a midweek game vs. Missouri (Feb. 21).
- Morris, the fifth-winningest coach in the history of college baseball, has compiled 1,568 wins as a Division I head coach.
- UM opened 2018 by winning its opening series against Rutgers; the Hurricanes won Game 1 and Game 2, but lost Game 3.
- Junior Danny Reyes was named ACC Co-Player of the Week after hitting .727 vs. Rutgers with eight basehits (8-for-11).
 The Hurricanes have not played the Tigers since 2008, when they won an NCAA Regional game, 6-5, at Mark Light Field.
- The Canes were ranked No. 24 in the preseason USA TODAY coaches' poll released in late January. Miami also picked up a
- No. 9 preseason ranking from Perfect Game and a No. 20 preseason ranking from *Collegiate Baseball Newspaper*.
- UM added a recruiting class ranked as the eighth-best nationwide by Baseball America to a group of 15 returning players.
 Senior leftthander Michael Mediavilla (0-0, 0.00 ERA) will start opposite Missouri RHP Brian Sharp (0-0, 0.00 ERA).
- The Hurricanes welcomed back redshirt freshman catcher Michael Amditis, who missed all but seven games of 2017 after
- suffering a broken bone in his leg. Amditis batted .417 second-best on Miami with five hits against Rutgers (5-for-12).
- Miami has qualified for the College World Series 25 times the second-most of any program nationwide, trailing only Texas (35). The Hurricanes' four national championships (1982, 1985, 1999, 2001) are tied for fifth-most all-time.

PROJECTED STARTERS



Miami: LHP **Michael Mediavilla** 0-0, 0.00 ERA



Missouri: RHP **Brian Sharp** 0-0, 0.00 ERA

POTENTIAL STARTING LINEUP											
Pos.	#	Player	AVG	AB	R	Н	2B	3B	HR	RBI	SB-SBA
С	24	Michael Amditis	.417	12	3	5	1	0	0	2	0-0
1B	30	Alex Toral	.286	7	2	2	1	0	1	5	1-2
2B	9	Willy Escala	.167	12	1	2	0	0	0	0	0-0
SS	16	Freddy Zamora	.111	9	2	1	0	0	0	2	2-2
3B	28	Raymond Gil	.200	10	3	2	1	0	0	0	0-0
LF	4	Michael Burns	.273	11	2	3	0	0	0	2	0-0
CF	8	Tony Jenkins	.111	9	1	1	0	0	0	1	1-4
RF	10	Romy Gonzalez	.154	13	2	2	0	0	0	2	1-1
DH	2	Danny Reyes	.727	11	4	8	4	0	1	4	0-0



2018 SCHEDULE (2-1, 0-0 ACC) FEBRUARY (2-1) DATE DAY **OPPONENT** TIME / RESULT Feb. 13 Saturday FanFest & Alumni Game** W. 2-0 Feb. 16 Friday **RUTGERS %** W. 7-1 Feb. 17 Feb. 18 Saturday **RUTGERS** W, 8-5 **RUTGERS %** L, 5-7 Sunday Wednesday MISSOURI % Feb. 21 6 p.m. Feb. 23 Friday **FLORIDA** 7 p.m. Feb. 24 Saturday **FLORIDA** 7 p.m. Feb. 25 Sunday FLORIDA % 12 p.m. Feb. 28 Wednesday at FAU % 6:30 p.m. MARCH (0-0) DATE DAY **OPPONENT** TIME / RESULT March 2 Friday MAINE % 7 p.m. March 3 Saturday MAINE (doubleheader) 3 p.m. / 7 p.m. March 4 Sunday MAINE % 12 p.m. March 7 Wednesday at FIU % 7 p.m. March 9 Friday **NOTRE DAME*** % 7 p.m. March 10 **NOTRE DAME*** Saturday 7 p.m. March 11 Sunday **NOTRE DAME* %** 1 p.m. March 14 Wednesday at UCF 6:30 p.m. March 16 at Duke* Friday 6 p.m. March 17 at Duke* Saturday 1 p.m. March 18 at Duke* Sunday 1 n.m. March 21 Wednesday FAU 6 p.m. March 23 **Friday VIRGINIA*** 7 p.m. March 24 **VIRGINIA*** % Saturday 7 p.m. March 25 **VIRGINIA*** Sunday 1 p.m. 3:05 p.m. March 27 Tuesday at Miami Marlins (exhibition) March 28 Wednesday at FGCU 6:30 p.m. March 30 Friday at Georgia Tech* 6 p.m. March 31 Saturday at Georgia Tech* 4 p.m. APRIL (0-0) DATE DAY **OPPONENT** TIME / RESULT Sunday at Georgia Tech* April 1 1 n.m. Wednesday April 4 FΔII 6 p.m. April 6 **Friday NORTH CAROLINA*** 7 p.m. April 7 Saturday **NORTH CAROLINA* %** 7 p.m. April 8 Sunday **NORTH CAROLINA* %** 1 p.m. April 11 Wednesday UCF 6 p.m. April 13 Friday at Clemson* 6:30 p.m. April 14 Saturday at Clemson* 5 p.m. April 15 Sunday at Clemson* 1 p.m. April 18 Wednesday **FGCU** 6 p.m. April 20 PITTSBURGH* Friday 7 p.m. April 21 Saturday PITTSBURGH* 7 p.m. PITTSBURGH* April 22 Sunday 1 p.m. April 25 Wednesday FIU 6 p.m. at Florida State* April 27 Friday 6 p.m. April 28 at Florida State* Saturday 6 n.m. April 29 Sunday at Florida State* 1 p.m. MAY (0-0) DATE May 4 DAY OPPONENT TIME / RESULT BETHUNE-COOKMAN Friday 7 p.m. May 5 Saturday **BETHUNE-COOKMAN** 7 p.m. May 6 May 9 Sunday **BETHUNE-COOKMAN** 1 p.m. Wednesday **FGCU** 7 p.m. May 11 Friday at Virginia Tech* 6 p.m. at Virginia Tech* May 12 Saturday 3 p.m. May 13 Sunday at Virginia Tech* 1 p.m. May 15 Wednesday STETSON 7 p.m. **BOSTON COLLEGE*** May 17 Thursday 7 p.m. May 18 May 19 **Friday BOSTON COLLEGE*** 7 p.m. **BOSTON COLLEGE*** Saturday 1 p.m. Tuesday - Sunday 2018 ACC Baseball Championship (Durham, N.C.) Mav 22-27 Home games in CAPS, played at Mark Light Field in Coral Gables, Fla.

indicates Atlantic Coast Conference game

% indicates game will be carried on 790 The Ticket | all games carried on WVUM 90.5 FM All home games carried on ACC Network Extra





UNIVERSITY INFORMATION

Location	Coral Gables, Fla.
Enrollment	15,629
Founded	1925
Nickname	Hurricanes
Colors	Orange (PMS 1665), Green (PMS 3435) and White
President	Dr. Julio Frenk
Athletics Director	Blake James
Conference	Atlantic Coast Conference
Stadium / Capacity	Alex Rodriguez Park at Mark Light Field / 4,999
Ticket Office Phone	305-284-2263

BASEBALL COACHING / SUPPORT STAFF

Head Coach	Jim Morris
Record at Miami / Seasons	1,064-447-3 (.710) / 24
Career Division I Record / Seasons	1,568-691-4 (.697) / 36
Career Coaching Record / Seasons	1,699-730-4 (.702) / 40

Associate Head Coach / Recruiting Coor. / Hitting Gino DiMare (Miami, 1998)
Assistant Coach / Pitching J.D. Arteaga (Miami, 2002)
Assistant Coach / Catchers Norberto Lopez (Nova Southeastern, 1999)

Strength & Conditioning Coach
Athletic Trainer

Brian Gabriel (Incarnate Word, 1996)
H.R. Powell (Montclair State, 2013)

Director of Baseball Operations / Camps Robert "G.M." McDaniel (FIU, 2003)

PROGRAM HISTORY

First Year of Baseball	1940
All-Time Program Record	2,538-1,032-18 (.707)
College World Series Appearances / Last	25 / 2016
College World Series Record	48-42 (.533)
NCAA Regional Appearances/ Last	45 / 2016
NCAA Regional Record	125-44 (.740)
NCAA Super Regional Appearances / Last	12 / 2016
NCAA Super Regional Record	18-11 (.621)
Last Postseason Opponent	UC Santa Barbara / 2016
	College World Series (Omaha, Neb.)
Posult	Lost 3-5

POSTSEASON HISTORY

National Championships: 4 (1982, 1985, 1999, 2001)

College World Series Appearances: 25 (1974, 1978, 1979, 1980, 1981, 1982, 1984, 1985, 1986, 1988, 1989, 1992, 1994, 1995, 1996, 1997, 1998, 1999, 2001, 2003, 2004, 2006, 2008, 2015, 2016)

Super Regional Appearances: 12 (1999, 2000, 2001, 2002, 2003, 2004, 2005, 2006, 2008, 2010, 2015, 2016)

Super Regional Titles: 8 (1999, 2001, 2003, 2004, 2006, 2008, 2015, 2016)

NCAA Regional Appearances: 45 (1971, 1973, 1974, 1975, 1976, 1977, 1978, 1979, 1980, 1981, 1982, 1983, 1984, 1985, 1986, 1987, 1988, 1989, 1990, 1991, 1992, 1993, 1994, 1995, 1996, 1997, 1998, 1999, 2000, 2001, 2002, 2003, 2004, 2005, 2006, 2007, 2008, 2009, 2010, 2011, 2012, 2013, 2014, 2015, 2016)

NCAA Regional Titles: 29 (1974, 1978, 1979, 1980, 1981, 1982, 1984, 1985, 1986, 1988, 1989, 1992, 1994, 1995, 1996, 1997, 1998, 1999, 2001, 2002, 2003, 2004, 2005, 2006, 2008, 2010, 2015, 2016)



2018 UNIVERSITY O	OF MIAMI BASEBALL ROSTER
-------------------	--------------------------

No.	Name	B/T	POS.	HT.	WT.	Year	Hometown / High School / Previous School
0	Gregory Veliz	L/R	RHP	6-2	205	So.	Key West, Fla. (North Broward Prep)
2	Danny Reyes	R/R	OF	6-2	215	Jr.	Miami Springs, Fla. (Broward) (Florida) (Mater Academy)
4	Michael Burns	R/R	OF	5-9	180	RSr.	Littleton, Colo. (Cisco College) (Wichita St.) (Columbine)
7	Chris McMahon	R/R	RHP	6-2	190	Fr.	West Chester, Pa. (West Chester Bayard Rustin)
9	Willy Escala	R/R	INF	5-10	180	Fr.	Miami, Fla. (South Dade)
10	Romy Gonzalez	R/R	INF	6-2	200	Jr.	Miami, Fla. (American Senior)
13	Tyler Paige	R/R	INF	5-10	185	Fr.	Miami, Fla. (Westminster Christian)
14	Evan McKendry	R/R	RHP	6-3	210	So.	Pembroke Pines, Fla. (North Broward Prep)
16	Freddy Zamora	R/R	INF	6-1	180	Fr.	Miami, Fla. (Miami Killian Senior)
18	Michael Mediavilla	R/L	LHP	6-5	225	Sr.	Hialeah, Fla. (Mater Academy)
19	Jeb Bargfeldt	L/L	LHP	6-0	175	Sr.	Owasso, Okla. (Cisco College) (Wichita St.) (Owasso)
21	Hunter Tackett	R/R	OF	6-3	186	Sr.	Knoxville, Tenn. (NW Fla. St.) (Auburn) (Anderson County)
22	Albert Maury, Jr.	R/R	RHP	6-2	205	Sp.	Miami, Fla. (Belen Jesuit)
24	Michael Amditis	R/R	C	5-11	190	RFr	Boca Raton, Fla. (Boca Raton Community)
27	Daniel Epstein	L/L	LHP	6-0	175	RJr.	Weston, Fla. (University School)
28	Raymond Gil	R/R	3B	6-0	215	Fr.	Miami, Fla. (Gulliver Prep)
30	Alex Toral	L/L	1B	6-1	225	Fr.	Davie, Fla. (Archbishop McCarthy)
31	Isaac Quinones	R/R	C	5-9	189	Fr.	Pembroke Pines, Fla. (West Broward)
32	Alex Ruiz	R/R	RHP	6-1	195	Fr.	Miami, Fla. (Westminster Christian)
34	Daniel Rivero	R/R	RHP	6-3	200	So.	Davie, Fla. (Pembroke Pines Charter)
35	Andrew Cabezas	R/R	RHP	6-0	180	Jr.	Miami Gardens, Fla. (Coral Gables Senior)
36	Jeremy Cook	L/L	LHP	6-1	205	Fr.	Weston, Fla. (Flanagan)
37	Kam Lane	R/R	OF	6-2	195	Jr.	Eagle, Idaho (Salt Lake Community College) (Eagle)
39	Cooper Hammond	R/R	RHP	6-3	205	RSr.	Venice, Fla. (Venice Senior)
43	Gabe Rivera	R/R	OF	5-11	210	Fr.	Miami, Fla. (Miami Killian Senior)
44	Dylan Cloonan	L/L	LHP/OF	6-2	194	Fr.	Cutler Bay, Fla. (Westminster Christian)
45	Joe Sparber	R/R	C	6-1	205	Fr.	Lincroft, N.J. (Christian Brothers Academy)
47	Michael Perez	R/R	RHP	6-1	210	RSr.	Miami, Fla. (Miami Dade College) (FIU) (Killian)
51	Tony Jenkins	R/R	OF	6-0	190	Fr.	Rockledge, Fla. (Holy Trinity Episcopal)
52	Frankie Bartow	R/R	RHP	6-3	200	Jr.	Miami, Fla. (TERRA)
99	Daniel Federman	L/R	RHP	6-0	195	Fr.	Pembroke Pines, Fla. (Archbishop McCarthy)

Head Coach: Jim Morris, Elon (1973), 25th season

Assistant Coaches: Gino DiMare, Miami (1998), 19th season

J.D. Arteaga, Miami (2002), 16th season

Norberto Lopez, Nova Southeastern (1999), third season

Student Coach: Chris Diaz, Miami (first season)

Strength & Conditioning Coach: Brian Gabriel, Incarnate Word (1996), fifth season **Director of Baseball Operations & Camps:** Robert McDaniel, FIU (2003), 16th season


Athletic Trainer: H.R. Powell, Montclair State (2013), third season **Communications**: Camron Ghorbi, Miami (2011), seventh season

PRONUNCIATION GUIDE

Michael Amditis am-DEE-tiss J.D. Arteaga ar-tee-AH-gah Jeb Bargfeldt BARG-feld bar-TOE Frankie **Bartow** Andrew Cabezas kuh-BAY-suss duh-MAWR-ee Gino **DiMare** Michael Mediavilla med-EE-uh-VEE-uh Isaac Quinones keh-NOH-nyez Danny Reyes RAY-iss Gregory Veliz vuh-LEEZ









JIM MORRIS

HEAD COACH

THE HURRICANES' SKIPPER

1999 & 2001 National Coach of the Year (*CBN*) 1999 & 2001 National Coach of the year (*ABCA*) 1994 Coach of the Year (*Baseball America*) 2008 ACC Coach of the Year



It doesn't matter if his roster is full of rookies or veterans, University of Miami head coach Jim Morris continues to produce some of college baseball's most consistent and dominant teams entering his 25th and final season in Coral Gables. With a talented staff around him, Morris' Hurricanes are continually the class of collegiate baseball, having won national titles in 1999 and 2001 and the ACC Baseball Regular Season Championship in 2008, 2014 and 2016.

In his 24-season tenure at Miami, no program has qualified for the College World Series as much as Morris and his Hurricanes. Miami, which has qualified for the NCAA Tournament on 45 occasions, has made it to Omaha in 13 of Morris' 24 seasons in Coral Gables - including most recently in 2016, when Miami was awarded the No. 3 national seed for the NCAA postseason.

Morris set an NCAA record for guiding a program to the CWS in each of his first six years at UM. In addition, Morris has won 17 of 23 NCAA Regional appearances at UM, including a record 13 straight to start his tenure in Coral Gables. His teams qualified for NCAA Regionals for a streak of 32 straight years, beginning with his final nine seasons (1985-1993) at Georgia Tech and his first 23 seasons at Miami (1994-2016).

A three-time national coach of the year and 2008 Atlantic Coast Conference Coach of the Year, Morris has directed the Hurricanes to a 1,064-447-3 (.703) mark since arriving in 1994. Including his 12 seasons at Georgia Tech (1982-93), Morris has forged a 1,568-691-4 (.693) Division I record in 36 years as a head coach. Overall, Morris has been the head coach at the collegiate level for 40 seasons, spending the first four at DeKalb (Ga.) C.C. from 1976-79, and has recorded a 1,699-730-4 (.698) mark.

In addition to carrying on Miami's great baseball reputation in the last 24 years, Morris personally led the charge in the construction of Alex Rodriguez Park, and logged hundreds of hours raising funds for the stadium's renovation prior to its reopening in 2009.

Two Hurricanes were selected in the 2017 Major League Baseball First-Year Player Draft; junior outfielder Carl Chester was selected in the 12th round by Tampa Bay and junior righhander Jesse Lepore was drafted in the 24th round by Colorado. The Hurricanes finished sixth in the overall ACC standings in 2017 and advanced to the semifinals of the ACC Championship in Louisville, Ky.

Morris reached two coaching milestones in 2016, as he led the program to its 25th College World Series appearance in history, its third straight ACC Coastal Division title and the program's second ACC Regular Season Championship in a three-year span.

Morris became just the sixth coach in the history of Division I baseball to reach the 1,500-win plateau when Miami topped Louisville 8-4 in dramatic fashion on March 18, 2016. Eight days later, Miami topped Clemson 5-4 in 11 innings - also in walk-off fashion - to send Morris to his 1,000th win at the helm of the Hurricanes.

Under his direction, the Hurricanes set the program record for fielding percentage with a sparkling .983 mark in 2016, a figure that ranked best nationwide. Seven Hurricanes were selected in the 2016 Major League Baseball First-Year Player Draft, including the program's first first-round selection since 2010 in catcher Zack Collins (No. 10, Chicago



White Sox). Morris also helped guide two Hurricanes to a pair of major awards: Collins became the first Hurricane to win the Johnny Bench Award as the nation's top collegiate catcher in 2016, while Bryan Garcia set the program saves record and became the first Hurricane to win the NCBWA Stopper of the Year Award.

Morris entered 2015 as among the winningest active coaches in Division I baseball with 1,435 wins. He wasted little time in moving up the record books, moving into sole possession of eighth place in all-time wins (1,439) on Feb. 15 with a 25-4 win over Rutgers and then seventh place with a 9-5 win over Louisville on March 7 (1,445).

Miami captured the 2014 ACC Regular Season Championship under his watch, recording 24 wins in conference play for the first time in program history. Morris reached two coaching milestones in the first half of the 2014 season. He became just the eighth Division I coach to reach 1,400 wins in a 5-2 win over Boston College on March 8, and won his 900th game at Miami in a 7-1 upset of No. 3 Virginia on March 22.

Among the players Morris coached at Miami that have gone on to play in the Major Leagues are Peter O'Brien (Kansas City), Chris Hermann (Arizona), Yasmani Grandal (Los Angeles Dodgers), Jemile Weeks (Boston), Danny Valencia (Oakland), Jon Jay (Chicago), Yonder Alonso (Oakland), Ryan Braun (Milwaukee), Ryan Jackson (St. Louis), Pat Burrell (Philadelphia), Alex Cora (New York Mets), Bobby Hill (San Diego), Aubrey Huff (Detroit), Chris Perez (Cleveland), Cesar Carrillo (San Diego), Brian Barton (St. Louis), Gaby Sanchez (Florida), Charlton Jimerson (Houston), Jay Tessmer (New York Yankees), Danny Graves (Cincinnati) and Jason Michaels (Houston), among many others. From his days at Georgia Tech include Nomar Garciaparra (Los Angeles), Jay Payton (Oakland) and Jason Varitek (Boston).

FAMILY MAN

Coach Morris and his wife Nhan live in Miami with their six-year old son, James W. Morris IV (Will).







MIAMI HOSTS MISSOURI IN MIDWEEK MATCHUP

- The University of Miami will continue its 25th and final season under the direction of head coach Jim Morris on Feb. 21 with a midweek showdown against visiting Missouri at Mark Light Field.
- The Hurricanes have not played the Tigers since a 2008 NCAA Coral Gables Regional matchup at The Light, where Miami came away with a 6-5 victory. The contest was the only prior meeting between the two programs.
- Missouri (2-1) opened its 2018 season by winning two of three games in a nonconference series against FIU played in Miami.
- Senior lefthander and 2016 staff ace Michael Mediavilla (0-0, 0.00 ERA in 2018) will start opposite Missouri's junior righthander **Brian Sharp** (0-0, 0.00 ERA).

REYES NAMED ACC CO-PLAYER OF THE WEEK

- Junior OF **Danny Reves** powered Miami to a series victory over Rutgers on opening weekend, batting .727 over the course of three games and leading Miami with eight total basehits. He was named ACC Co-Player of the Week on Mon., Feb. 19.
- Reyes had the fifth-highest average of any player in Division I over the opening weekend of college baseball. His series included four doubles and one home run - a two-run shot on Opening Day. He slugged 1.364 and had a .692 on-base percentage in three games.
- The Miami Springs, Fla., native, who is in his first season at Miami after spending 2016 at Florida and 2017 with Broward College, shared the honor with Notre Dame's Eric Gilgenbach.
- Reyes hit cleanup all weekend, started the season opener in left field and started Saturday and Sunday at designated hitter.

MORRIS TO CAP LEGENDARY 25-YEAR CAREER

- Head coach **Jim Morris** the fifth-winningest coach in the history of Division I baseball and second-winningest active coach - begins his 25th and final season at the helm in Coral Gables in 2018.
- Morris has led the Hurricanes to 13 appearances in the College World Series - more than any other program since his arrival in 1994 and won national championships in 1999 and 2001.
- Morris has 181 more wins than the next active coaching wins leader, Mike Fox of North Carolina, and is one of just two coaches who ranks in the top five for career wins and is still an active coach.
- The "Jim Morris Final Season" logo will be painted behind home plate for all home games at The Light, and a jersey patch with the logo will adorn every one of the Hurricanes' uniform combos to recognize the career of Miami's 25-year skipper.

'FAB-5' FRESHMEN COMPRISE MIAMI INFIELD

- Four true freshmen and one redshirt freshman comprised the University of Miami's starting infield during the opening weekend against Rutgers, marking the first time in Jim Morris' 25 years that such a young group started in the field.
- 1B Alex Toral, 2B Willy Escala, SS Freddy Zamora, 3B Raymond **Gil** and C **Michael Amditis** all started in each of the three games against Rutgers.
- Toral crushed a three-run home run for his first collegiate hit, while Escala, Zamora and Gil each recorded the first hits of their careers. Amditis had the second-highest average vs. Rutgers (.417).

OPENING DAY RESULTS

Jim Morris Era (22-3)

2018	Rutgers	W, 7-1
2017	Rutgers	W, 3-0
2016	Rutgers	W, 4-1
2015	Rutgers	W, 5-2
2014	Maine	W, 6-3
2013	Rutgers	W, 5-4
2012	Rutgers	W, 6-2
2011	Rutgers	W, 2-1 (11)
2010	Rutgers	W, 12-1
2009	Rutgers	W, 6-1
2008	Cincinnati	W, 3-1
2007	Mercer	L, 5-6
2006	FIU	W, 17-3
2005	FIU	W, 7-0
2004	Florida	L, 0-3
2003	FIU	W, 12-7
2002	Tennessee	W, 5-4
2001	FAU	W, 9-3
2000	Lynn	W, 5-4
1999	Barry	W, 8-3
1998	Barry	W, 9-0
1997	Hawai'i	L, 2-3
1996	Barry	W, 25-0
1995	FAU	W, 5-2
1994	Barry	W, 8-0

UM IN THE POLLS: WEEK 2

- Perfect Game: #9
- Collegiate Baseball: #22
- USA Today Coaches Poll: #24

LAST 5 OPENING DAY STARTERS

2018	Jeb Bargfeldt vs. Rutgers (W)
2017	Jesse Lepore vs. Rutgers (W)
2016	Thomas Woodrey vs. Rutgers (W
2015	Andrew Suarez vs. Rutgers (ND)
2014	Chris Diaz vs. Maine (W)

WINNINGEST ACTIVE COACHES

- 1) Mike Martin (Florida State) 1.947
- 2) **JIM MORRIS (Miami) 1.568**
- 3) Mike Fox (North Carolina) 1,387
- 4) Paul Mainieri (LSU) 1,377
- 5) John Anderson (Minnesota) 1.246
- 6) Keith Guttin (Missouri St.) 1.222
- 7) Danny Hall (Georgia Tech) 1.197 8) Wayne Graham (Rice) - 1,149
- 9) Gary Gilmore (Coastal) 1,140
- 10) Mike Gillespie (UC Irvine) 1,126

USA TODAY PRESEASON POLL

- Florida* 1)
- 2) Oregon State
- 3) Texas Tech
- 4) Texas Christian
- 5) Florida State*
- 6) Arkansas
- 7) North Carolina*
- 8) Kentucky
- 9) Louisiana State
- 10) Vanderbilt
- 11) Texas A&M
- 12) Cal State Fullerton
- 13) Louisville
- 14) UCLA
- 15) Mississippi State
- 16) Stanford
- 17) **Dallas Baptist**
- 118) Virginia*
- 19) Mississippi
- 20) Texas
- 21) Clemson*
- 22) Houston
- 23) South Alabama
- 24) Miami
- 25) NC State

2018 ACC PRESEASON POLL

Atlantic Division

- 1) Florida State (13) 95
 - 2) Louisville 78
 - 3) Clemson 70
 - 4) NC State 53
- 5) Wake Forest (1) 52
- 6) Boston College 25
- 7) Notre Dame 19

Coastal Division

- 1) North Carolina (12) 96
 - 2) Virginia (2) 83
 - 3) Duke 62

 - 4) MIAMI 60
 - 5) Georgia Tech 46
 - 6) Virginia Tech 27
 - 7) Pittsburgh 18

Overall Champion:

Florida State (10)

North Carolina - 3

Wake Forest - 1







^{*} indicates 2018 opponent

TORAL JOINS ELITE COMPANY WITH HOME RUN

- Freshman 1B **Alex Toral** joined elite company when he swatted his first hit as a Hurricane over the fence for a three-run home run in a 7-5 win over Rutgers on Sat., Feb. 17.
- Toral became the first Hurricane to connect on a home run for his first collegiate hit since Chicago White Sox' first-round draft pick Zack Collins did so in 2014. Before Collins, the last Hurricane to homer for their first hit was Cleveland Indians All-Star Yonder Alonso.

JEB! SOUTHPAW PICKS UP WHERE HE LEFT OFF

- Senior lefthander **Jeb Bargfeldt**, an All-ACC Second Team selection a season ago, picked up where he left off in his first start of the season, tossing five strong innings to pick up a win against Rutgers on Opening Day.
- In 16 career starts at The U. Bargfeldt has allowed two or fewer runs in 13, including against Rutgers, when he allowed one run.
- Bargfeldt was one of the best pitchers in the conference in 2017, earning second-team All-ACC recognition and finishing with a 6-2 record and 1.63 ERA in conference play across 10 starts.

MIAMI RETURNS ACC'S TOP TWO ERA LEADERS

- The Miami Hurricanes return the top two ACC ERA leaders from the 2017 season: junior reliever **Andrew Cabezas** (2.15 ERA in 2017) and senior ace lefthander Jeb Bargfeldt (2.28 ERA in 2017).
- Of all qualifying pitchers, Cabezas' 11.49 strikeouts-per-nine innings was the second-best mark in the ACC, trailing only Louisville's Golden Spikes Award winner **Brendan McKay** (12.06).
- Cabezas, who opens the season as the team's closer, recorded three saves in 2017 and struck out 80 batters compared to 23 walks.
- Sophomore rightander **Greg Veliz**, who started Saturday's Game 2 against Rutgers, ranked 14th in the ACC in ERA (3.38) in 2017.
- Those three pitchers also ranked among the top 10 in the ACC in opponent batting average: Veliz was No. 1 (.188), Bargfeldt was No. 6 (.198) and Cabezas was No. 9 (.221).

RETURNING ARMS APLENTY

- Head coach Jim Morris and pitching coach J.D. Arteaga will enjoy the return of Miami's top nine pitchers from 2017 ranked by ERA.
- Redshirt senior Cooper Hammond (0.00), redshirt junior Daniel **Epstein** (2.08), junior **Andrew Cabezas** (2.15), senior **Jeb Bargfeldt** (2.28), sophomore **Greg Veliz** (3.38), junior **Frankie Bartow** (3.60), sophomore Albert Maury, Jr. (3.62), sophomore Evan McKendry (4.10) and senior **Michael Mediavilla** (4.45) all return for 2018.

GONZALEZ LOOKING FOR BIG JUNIOR YEAR

- After powering the Miami offense as a sophomore, **Romy Gonzalez** returns for a junior year where he will lead the UM offense.
- A Cape Cod League All-Star Game selection this past summer, Gonzalez leads all returning hitters in nearly every offensive category including at bats (223), runs (37), hits (59), doubles (nine), home runs (11), RBI (38), total bases (103), slugging percentage (.462), walks (27) and steals (13).
- Gonzalez and OF Carl Chester were the only two Miami players to start all 58 games in 2017. He started in right field vs. Rutgers.

2017 RETURNING TEAM LEADERS

OFFENSE

Average: Amditis (.357) Games Plaved: Gonzalez (58) Games Started: Gonzalez (58) At Bats: Gonzalez (223) Runs: Gonzalez (37)

> Hits: Gonzalez (59) **Doubles**: Gonzalez (9) **Triples**: Burns (3)

Home Runs: Gonzalez (11) Runs Batted In: Gonzalez (38) Total Bases: Gonzalez (103)

Slugging: Gonzalez (.462) Walks: Gonzalez (27) On-Base: Amditis (.438)

Steals: Gonzalez (13)

PITCHING

ERA: Cabezas (2.15) Wins: Bargfeldt (7) Losses: Mediavilla (5) **Appearances**: Cabezas (35) **Starts:** Bargfeldt (15) Complete Games: Bargfeldt (1) Saves: Bartow (12) **Innings**: Barqfeldt (87.0) Hits Allowed: Bargfeldt/Mediavilla (62) Runs Allowed: Mediavilla (45) Earned Runs Allowed: Mediavilla (37) Walks: Mediavilla (40) Strikeouts: Cabezas (80)

> Wild Pitches: Mediavilla (9) **B/AVG**: Veliz (.166)

Carl Chester (3/21/2015 vs. Wake Forest)

THE LAST TIME A HURRICANE...

Led Off Game with HR.... Had Six Hits in a Game... Five Hits...

Two Hits in One Inning... Hit Three HR's in a Game...

Two HR's...

Hit Two HR's in One Inning... Hit Pinch Hit HR...

Hit Inside the Park HR... Hit Grand Slam...

Hit for the Cycle...

Back-to-Back Games with Leadoff HR... Charlton Jimerson (6/09/2001, 6/11/2001) Mark Sobolewski (3/18/2008 vs. Cornell) George Iskenderian (6/12/2015 vs. FAU) Zack Collins (3/6/2016 vs. Manhattan) David Thompson (5/15/2015 vs. Georgia Tech) Romy Gonzalez (5/5/2017 vs. Bethune-Cookman) Kevin Brown (3/16/1999 vs. Ohio State) Johnny Ruiz (4/8/2017 vs. Duke) Paco Figueroa (5/8/2005 vs. Jacksonville) Michael Burns (4/22/2017 vs. Florida State) Gaby Sanchez (5/2/2003 vs. Pace)

Recorded 10 RBI in One Game... Nine RBI... Eight RBI... Seven RBI... Six RBI...

Kevin Brown (5/27/2001 vs. Stetson) David Thompson (5/15/2015 vs. Georgia Tech) Danny Valencia (4/9/2005 vs. Virginia) Michael Burns (3/12/2017 vs. Georgia Tech) Jacob Heyward (5/16/2015 vs. Georgia Tech)

Recorded Back-to-Back CG's... Recorded CG 1-Hit S/O... Recorded a Perfect Game... Recorded a No-Hitter (non-PG)...

Threw Complete Game Shutout... Thomas Woodrey (5/14/2015 vs. Georgia Tech) David Gil (5/12/2000, 5/27/2000) Thomas Woodrey (5/14/2015 vs. Georgia Tech) Javi Salas (3/4/2014 vs. Villanova) Alex Fernandez (3/18/1989 vs. Maine)

Struck Out 10 Batters... Recorded Three-Pitch Inning... Recorded Three Pickoffs in a Game...

Evan McKendry (5/16/2017 vs. FGCU) Chris Hernandez (6/2/2010 vs. Florida) Brian Walker (3/16/2001 vs. East Carolina)







YOUNG LINEUP PRODUCES IN FIRST WEEKEND

- Miami started five true freshman, one redshirt freshman and six newcomers to the roster in all three games against Rutgers, and the early results from the young lineup were impressive.
- Redshirt freshman **Michael Amditis** batted .417 (5-for-12) and scored three runs, while freshmen Alex Toral (two), Raymond Gil (two) and Willy Escala (two) each recorded multiple hits in their first weekend as Hurricanes, and junior **Danny Reves** led UM hitting .727.
- Freshman OF **Tony Jenkins** recorded a team-best five walks and reached base at a .429 clip while hitting leadoff.

FEDERMAN IMPRESSES IN MIAMI DEBUT

- Freshman righthander **Daniel Federman** delivered an impressive start to his Miam icareer, making two appearances against Rutgers and surrendering no runs in 4.2 innings of work.
- Federman, a freshman righthander from Pembroke Pines, Fla., was in the mix for Miami's fourth and final rotation spot during the spring. He struck out three batters and allowed two hits in 4.2 IP.

CABEZAS PICKS UP FIRST SAVE OF YEAR

- Junior righthander **Andrew Cabezas** assumed closer responsibilities entering the year and earned his first save of the year in an 8-5 win over Rutgers on Feb. 17.
- Cabezas totaled 3.0 innings against the Scarlet Knights and allowed just one hit. The reigning ACC ERA champion, Cabezas made two apperances on the weekend and struck out a pair.
 - Cabezas has four career saves and 136 career strikeouts.

REYES ANOTHER IMPACT NEWCOMER

- Junior outfielder **Danny Reyes** was another key addition to the Hurricanes this past offseason after transferring in from Broward College; Reyes spent his freshman season at Florida.
- A power bat from nearby Mater Academy and a native of Miami Springs, Fla., Reves was selected by the Boston Red Sox in the 39th round of the 2015 MLB Draft out of high school.
- Reves hit cleanup in the Alumni Game and projects to hit in the middle of Miami's lineup in his first season with the Hurricanes.

HIGH EXPECTATIONS

• The Hurricanes were ranked in the top 25 in three preseason **polls:** #9 by Perfect Game, #20 by Collegiate Baseball Newspaper and #24 in the USA TODAY preseason coaches poll.

THE DESTINATION IS THE SAME: OMAHA

- Miami made its second straight trip to the **College World Series** in 2016, marking the program's 25th all-time trip to Omaha, Neb.
- Miami's 25 College World Series trips are the second-most of **any program** in the country. The Hurricanes have won **48 games** in the College World Series, the **fourth-most** of any program; Miami's four national championships rank fifth-most.
- Since the NCAA began award national seeds prior to 1999, Miami has been among the top eight seven seasons: 1999 (#1), 2001 (#2), **2003** (#8), **2004** (#3), **2008** (#1), **2015** (#5) and **2016** (#3).

МО	RRIS ERA: YEAR-BY	-YEAR
2018		2-1
2017		31-27
2016	College World Series	50-14
2015	College World Series	50-17
2014	NCAA Regional	44-19
2013	NCAA Regional	37-25
2012	NCAA Regional	36-23
2011	NCAA Regional	38-23
2010	NCAA Super Regional	43-20
2009	NCAA Regional	38-22
2008	College World Series	53-11
2007	NCAA Regional	37-24
2006	College World Series	42-24
2005	NCAA Super Regional	41-19-1
2004	College World Series	50-13
2003	College World Series	45-17-
2002	NCAA Super Regional	34-29
2001	National Champions	53-12
2000	NCAA Super Regional	41-19-1
1999	National Champions	50-13
1998	College World Series	51-12
1997	College World Series	51-18
1996	College World Series	40-14
1995	College World Series	48-17

ACC YEAR-BY-YEAR RECORDS

1994 College World Series

2017	16-13	Third Place, Coastal
2016	21-7	First Place, Coastal
2015	22-8	First Place, Coastal
2014	24-6	First Place, Coastal
2013	14-16	Fifth Place, Coastal
2012	16-14	Third Place, Coastal
2011	19-10	Fourth Place, Coastal
2010	20-10	Third Place, Coastal
2009	18-12	Third Place, Coastal
2008	23-5	First Place, Coastal
2007	17-13	Third Place, Coastal
2006	17-13	Fourth Place, Coastal
2005	19-10-1	Third Place, ACC*

^{*} no Atlantic / Coastal division split

PERFECT GAME POLL (2/19)

)	Florida*
,	Tioriaa

- Oregon State
- 2) 3) Texas Christian
- Texas Tech
- Florida State*
- Arkansas
- North Carolina*
- Kentucky

Miami

- 10) Stanford
- 11) Mississippi
- 12) North Carolina State
- 13) Louisville
- 14) Texas A&M
- 15) UCI A
- 16) Louisiana State
- 17) Indiana
- 18) Southern Mississippi
- 19) Houston
- 20) Sam Houston State
- 21) Texas
- 22) Clemson*
- 23) Vanderbilt
- 24) Oklahoma
- 25) Duke*

COLLEGIATE BASEBALL POLL (2/19)

- Florida*
- 2) Oregon State
- 3) Arkansas
- 4) Florida State*
- 5) Texas Tech
- 6) Vanderbilt
- North Carolina*
- 8) Kentucky
- 9) Texas Christian
- 10) **Dallas Baptist**
- 11) **UCLA**

49-14

- 12) Clemson*
- 13) Southern Mississippi
- 14) Stanford
- 15) Louisiana State
- 16) Virginia*
- 17) South Alabama
- 18) Louisville
- 19) Texas
- 20) Louisiana-Lafayette
- 21) South Carolina
- 22) Miami
- 23) Missouri State
- 24) North Carolina State
- 25) Texas A&M



^{*} indicates 2018 opponent

^{*} indicates 2018 opponent

RECRUITING CLASS AMONG NATION'S ELITE

- The University of Miami's recruiting class was ranked among the nation's best by a number of publications heading into 2018.
- Miami's class was ranked as the eighth-best group nationwide by both Baseball America and D1Baseball in their yearly rankings.

GIL, McMAHON PICK 'THE U' OVER 'THE SHOW'

- Freshmen **Raymond Gil** (37th round, Oakland) and **Chris McMahon** (33rd round, Atlanta) both spurned professional overtures for a career at Miami after being selected in the 2017 MLB Draft.
- McMahon was ranked No. 76 overall in Baseball America's list of the top 500 MLB Draft-eligible prospects. Fellow freshmen Alex Toral (No. 199), Gabe Rivera (No. 329) and Connor Allen (No. 440) also cracked Baseball America rankings.

MIAMI IS #MLBU

 No school in the ACC has had more players drafted than Miami. which has seen 282 players picked into the professional ranks including seven in 2016. Since 1990, UM has produced 181 draft picks - 18 more than the next-highest ACC total (163, Clemson).

ONE OF THE GAME'S TOP SKIPPERS

- Jim Morris' 1,566 wins at the Division I level are fifth-most in the history of college baseball and **second-most** among active skippers.
- Morris reached two major milestones in 2016 he became the fifth coach to reach 1,500 wins on March 18 against Louisville and won his 1,000th game at Miami on March 26 vs. Clemson.

MIAMI TOPS ALUMNI, 2-0, IN ANNUAL GAME

- The Miami Hurricanes welcomed back more than 120 alumni over the course of Alumni Weekend (Feb. 8-10), including a record crowd of 94 alumni who were introduced during pregame festivities at the annual Miami Alumni Game on Sat., Feb. 10.
- Boston Red Sox manager **Alex Cora**, Seattle Mariners slugger Danny Valencia, Chicago Cubs outfielder Jon Jay and Cleveland Indians All-Star **Yonder Alonso** were among the more than 40 alumni in attendance at the First Pitch Banquet on Fri., Feb. 9.
- Facing a talented alumni roster that included the likes of former Kansas City Royals outfielder Peter O'Brien, New York Mets prospect David Thompson, former big leaguer Aubrey Huff, Tampa Bay minor leaguer **Carl Chester** and others, the Hurricanes won, 2-0.

"FROM THE CORNER OF PONCE & SAN AMARO"

- For the third consecutive season, every single one of the Miami Hurricanes' home baseball games at Mark Light Field will be broadcast and carried live on ACC Network Extra.
- 790 The Ticket (WAXY-AM) will be carrying 15 regular season games as well as all postseason baseball, including the ACC Championship and NCAA tournament. Joe Zagacki, the Voice of the Hurricanes, will be carrying those games on 790 The Ticket.
- WVUM 90.5 FM, the student radio station at Miami, carries every Hurricanes Baseball game, home and away. They are live on local airwaves and also at WVUM.org.

D1 Baseball Poll (2/19)

- Florida*
 - Oregon State
- 2) 3) Texas Tech
- 4) Arkansas
- 5) Florida State*
- 6) North Carolina*
- 7) **Texas Christian**
- 8) Kentucky
- 9) Mississippi
- 10) Texas A&M
- 11) **UCLA**
- 12) Stanford
- 13) Vanderbilt
- 14) Louisville
- 15) Southern Mississippi
- 16) **Dallas Baptist**
- 17) Virginia*
- 18) South Alabama
- 19) Texas
- 20) Indiana
- 21) Mississippi State
- 22) Cal State Fullerton
- 23) Louisiana State
- 24) Houston
- 25) Clemson*
 - * indicates 2018 opponent

BASEBALL AMERICA POLL (2/19)

- 1) Florida*
- Oregon State
- 2) 3) Florida State*
- 4) Arkansas
- 5) Texas Tech
- 6) North Carolina*
- 7) **Texas Christian**
- 8) Kentucky
- 9) Stanford
- 10) Texas A&M
- 11) Clemson*
- 12) **UCLA**
- 13) Cal State Fullerton
- 14) Texas
- 15) Virginia*
- 16) Mississippi
- 17) Southern Mississippi
- 18) Vanderbilt
- 19) Louisville
- 20) Indiana
- 21) South Alabama
- 22) Louisiana State
- 23) St John's
- 24) UCF
- 25) Connecticut

GAME-WINNING HITS / RBI

DATE	OPP.	PLAYER	HIT/RBI	INNING
2/16	Rutgers	Amditis	FC RBI	B-2
2/17	Rutgers	Burns	2-RBI 1B	B-3

HOME RUN TRACKER (2)

ATE	OPP.	PLAYER	RUNS	INNIN
/16	Rutgers	Reyes	2-R	B-3
/17	Rutgers	Toral	3-R	B-3





^{*} indicates 2018 opponent

2018 MIAMI HURRICANES BASEBALL

PITCHER PROFILES

52 • FRANKIE BARTOW

6-3 • 200 • JR • Miami, Fla. • TERRA

• Tossed 1.2 scoreless innings in 8-5 win over Rutgers in Game 2

- 4th in ACC with 12 saves in '17: will transition back to set-up role
- One of UM's most experienced arms; has 72 career appearances
- NCBWA Stopper of the Year watch list for top reliever in 2017
- Earned Louisville Slugger Freshman All-America honors in 2016
- Led nation in appearances as a freshman with 43, all in relief
- Sisters Ashley & Brittany are UM grads; sis Chelsey is UM student

	BARTOW	CAREER	STATISTICS
--	--------	--------	------------

YEAR	ERA	W-L	APP	IΡ	Н	R	ER	BB	SO	SV	B/AVG
2018	0.00	0-0	1	1.2	2	0	0	0	2	0	.286
2017	3.60	1-3	28	30.0	38	18	12	10	19	12	.306
2016	2.72	6-0	43	56.1	56	21	17	10	29	0	.268
	0.07		70	00.0	0.0	70	20			10	202

BARTOW CAREER HIGHS

Innings: 3.1, vs. Boston College, 6/12/2016 Hits: 5, vs. Duke, 4/10/2017 Runs: 4, vs. North Carolina, 5/27/2017

Earned Runs: 3, three times (last vs. Virginia Tech, 4/20/2017)

Strikeouts: 4, vs. Duke, 4/10/2017

Walks: 2, twice (last vs. Georgia Tech, 3/10/2017)

BARTOW GAME-BY-GAME

JUNIOR (2018)

DATE	OPPO.	W-L	GS	IP	Н	R	ER	BB	SO	SV	NP
2/17	Rutgers						Λ				

SOPHOMORE (2017)

D	ATE	OPPO.	W-L	GS	IP	Н_	R	ER	BB	SO	SV	NP
2,	/17	Rutgers			1.0	0	0	0	0	0	1	13
2,	/26	@Florida			1.0	1	0	0	2	1		16
3,	/1	@FAU			1.0	1	0	0	0	0	2	28
3,	/4 C	artmouth	W		1.0	0	0	0	0	0		7
3,	/8	@FIU	L		0.2	1	1	1	1	0		12
3,	/10	Ga Tech			1.0	2	1	1	2	1	3	25
3,	/15	Maine			1.1	2	0	0	0	1	4	14
	/19	@NC ST			1.0	0	0	0	0	0	5	11
	/22	FAU			0.1	1	1	1	0	0		11
3,	/26	@UNC			1.1	1	0	0	0	0	6	16
3,	/29	@FGCU			1.1	0	0	0	0	2		19
4,		Wake			1.0	2	0	0	0	0		11
	/10	Duke	L		1.2	5	3	3	0	4		41
	/12	FGCU			1.2	0	0	0	0	0		15
	/14	@Pitt (2)			1.0	0	0	0	0	0	7	16
	/15	@Pitt			2.0	3	1	1	0	0	8	20
	/25	FIU			1.0	0	0	0	0	1	9	13
	/26	FIU	L		0.2	3	2	0	1	1		25
	/28	@BC			1.0	1	0	0	0	1	10	19
5,	/5	Bethune			1.0	1	0	0	1	0	11	19
	/10	UCF			1.0	3	2	2	0	1		22
	/14	@UVA			0.1	0	0	0	1	1		8
	/16	FGCU			1.0	0	0	0	0	0		11
	/19	VT (2)			1.0	1	0	0	1	1	12	24
	/20	VT			0.2	4	3	3	0	0		15
	/23	GT%			2.0	3	0	0	0	1		25
5,	/27	UNC%			1.0	3	4	0	1	1		27

TRUE FRESHMAN (2016)

DATE	OPPO.	W-L	ĞS	IP	н	R	ER	BB	SO	SV	NP
2/19	Rutgers	W-L	43	2.0	1	0	0	1	0	34	16
· . ·					1	•	-		1		
2/20	Rutgers			1.0	- 1	0	0	0	- 1		14
2/24	STU	W		2.0	0	0	0	0	0		18
2/27	Florida			2.1	3	1	1	0	1		36
3/2	FGCU			1.1	0	0	0	0	0		11
3/6	Manhattan			1.0	4	3	3	0	0		20
3/8	Maine			1.0	1	0	0	0	1		15
3/12	@Va Tech			0.0	3	1	1	0	0		10
3/13	@Va Tech			1.0	0	0	0	0	0		6
3/16	@UCF			1.0	1	0	0	0	0		10
3/19	Louisville			0.2	2	1	1	0	1		17
3/20	Louisville			1.0	0	0	0	1	0		11
3/23	Bethune			1.0	0	0	0	0	0		9
3/25	Clemson			1.0	0	0	0	1	0		21
3/26	Clemson	W		2.0	3	0	0	0	1		30
4/2	Carolina			0.2	0	0	0	0	1		6
4/3	Carolina			1.1	2	1	1	0	1		20
4/5	@FGCU			1.0	1	0	0	0	0		15

DAIL	OPPO.	W-L	65	IP.	_ н_	K	Ŀĸ	RR	30	21	NP
4/13	UCF			0.1	4	3	3	0	0		18
4/17	@Duke			1.0	0	0	0	1	0		12
4/20	FAU			1.2	2	0	0	0	2		22
4/22	Virginia			1.0	1	1	1	0	1		19
4/23	Virginia			2.0	2	0	0	0	3		22
5/1	FAMU			1.1	1	0	0	0	2		19

TRUE	FRESHMA	N (2010	5)								
DATE	OPPO.	W-L	GS	IP	Н	R	ER	BB	SO	SV	NP
5/5	FAU			1.0	1	0	0	0	1		12
5/8	@GTech			1.0	0	0	0	0	1		9
5/9	@GTech			2.0	1	0	0	1	2		23
5/13	Pitt	W		1.0	1	0	0	0	1		7
5/14	Pitt			1.1	3	0	0	0	0		17
5/15	Pitt			1.0	0	0	0	0	1		10
5/19	@FSU			2.0	2	0	0	0	0		19
5/21	@FSU (1)			2.0	3	2	0	0	3		36
5/25	GT%			2.0	0	0	0	1	0		19
5/26	NCST%	W		1.0	2	2	2	0	0		10
5/28	FSU%			1.0	1	2	2	1	0		23
6/3	Stetson +	W		0.1	1	0	0	0	0		9
6/4	LBSU +			1.0	0	0	0	0	1		12
6/5	LBSU +			2.0	2	1	0	0	2		29
c /10	DC ¢			Λ1	Λ	Λ	Λ	Λ	Λ		7

35 • ANDREW CABEZAS

1.0

BC\$

6/18 Arizona #

6/20 UCSB #

6-0 • 180 • JR • Miami Gardens, Fla. • Coral Gables Sr.

0 0 0

- Will serve as closer this season; led ACC in ERA in 2017 (2.15)
- First save of year G2 win over Rutgers; 2 appearances vs RU
- Has multiple K's in 19 of 35 relief appearances last season
- Dominated at '17 ACC Championship, inc. 6.1 scoreless IP vs. GT
- Electric fastball and wipeout slider make him a key asset in pen
- Impressed in ACC play in '17: 2.48 ERA,38 K's, 9 BB in 32.2 IP
- Started G3 of Sup. Reg. vs. BC to help send UM to Omaha in '16
- Coaches considered him best pitcher in Dade County senior year Drafted in 34th round of 2015 MLB Draft by Cleveland Indians

CABEZAS CAREER STATISTICS

YEAR	ERA	W-L	APP	IΡ	Н	R	ER	BB	S0	SV	B/AVG
2018	0.00	0-0	2	3.0	1	0	0	2	2	1	.100
2017	2.15	5-3	35	62.2	52	24	15	23	80	3	.221
2016	5.07	3-1	28	55.0	45	31	31	24	54	0	.227
CAREER	3.43	8-4	65	120.2	98	55	46	49	136	4	.221

CABEZAS CAREER HIGHS

Innings: 6.1, vs. Georgia Tech, 5/23/2017 Hits: 4, six times (last at Virginia, 5/14/2017) Runs: 4, twice (last vs. Pittsburgh, 5/13/2016) Earned Runs: 4, twice (last vs. Pittsburgh, 5/13/2016) Strikeouts: 10, vs. Georgia Tech, 5/23/2017 Walks: 3, three times (last at Virginia, 5/10/2017-2)

CABEZAS GAME-BY-GAME

JUNIOR (2018)

DATE	OPPO.	W-L	GS	IP	Н	R	ER	BB	SO	SV	NP
2/17	Rutgers			1.2	1	0	0	1	1	1	28
2/19	Rutgers			1.1	0	0	0	1	1		26

SOPHOMORE (2017) DATE OPPO. W-L GS IP H R ER BB SO SV NP

2/17	Rutgers		2.0	1	0	0	1	2		33
2/19	Rutgers		1.1	4	3	3	1	1		26
2/25	@Florida		2.0	0	0	0	1	3		33
3/1	@FAU		2.0	0	0	0	0	1		22
	Dartmouth		1.0	1	0	0	1	1		24
3/8	@FIU		2.0	2	1	1	0	3		23
3/10	Ga Tech		1.0	1	0	0	0	3		14
3/11	Ga Tech	L	3.0	1	2	0	1	5		38
3/14	Maine		2.0	1	0	0	0	3	1	22
3/17	@NC ST	L	1.0	2	2	2	2	1		26
3/19	@NC ST		3.0	2	1	1	0	3		34
3/25	@UNC		1.0	0	0	0	0	0		7
3/26	@UNC		1.1	4	0	0	0	1		35
3/29	@FGCU		0.1	3	2	2	1	0		22
3/31	Wake		2.0	0	0	0	0	5		28
4/1	Wake		0.1	0	0	0	0	0		4
4/9	Duke		1.0	1	0	0	0	1		11
4/10	Duke		2.1	1	0	0	1	5		43
4/12	FGCU		1.0	2	3	0	2	2		35
4/15	@Pitt		1.1	4	1	1	0	1		23
4/22	FSU	W	3.1	2	1	1	0	4		43
4/25	@FIU	W	2.0	1	0	0	0	2		21
4/26	FIU		2.0	0	0	0	1	4		25
4/29	@BC	W	2.0	3	0	0	0	2		30
5/5	Bethune	W	1.0	0	0	0	0	2		14

DAT	re oppo.	W-L	GS	IP	Н	R	ER	BB	SO	SV	NP
5/7	Bethune			2.0	2	0	0	1	4		47
5/10) UCF			1.0	1	0	0	1	2		25
5/13	@UVA (2)			0.2	1	3	3	3	1		26
5/14	4 @UVA	L		2.1	4	3	1	1	1		45
5/16	5 FGCU			1.0	1	1	0	0	1		16
5/19	9 VT (1)			2.0	2	1	0	0	1	2	25
5/2	0 VT			3.0	3	0	0	1	2		41
5/2	3 GT%	W		6.1	0	0	0	2	10		90
F /2	C Malan/			1.0	2	^	^	2	1	7	20

TOLIE EDECUMAN (2016)

51

31

TRU	TRUE FRESHMAN (2016)											
DAT	E OPPO.	W-L	GS	IP	Н	R	ER	BB	SO	SV	NP	
2/21	Rutgers			1.0	0	0	0	1	0		16	
2/24	STU			3.2	4	4	4	1	2		47	
2/28	Florida			1.2	3	3	1	1	1		36	
3/5	Manhattan			1.0	2	2	2	2	2		34	
3/9	Stetson			1.1	3	2	2	1	3		35	
3/12	@Va Tech	W		3.0	1	0	0	1	5		42	
3/16	@UCF			2.0	0	0	0	1	2		36	
3/18	Louisville			2.1	1	0	0	1	3		34	
3/20	Louisville			3.0	1	0	0	0	2		31	
3/25	Clemson			0.2	2	3	3	1	1		22	
3/26	Clemson			3.0	2	0	0	0	3		42	
4/3	Carolina	W		2.1	2	0	0	0	4		38	
4/10	@ND			0.1	2	1	1	1	0		16	
4/13	UCF			1.0	1	0	0	1	2		18	
4/15	@Duke			2.0	0	0	0	0	3		23	
4/20	FAU	L		1.0	0	2	2	1	1		25	
4/22				3.1	1	0	0	0	3		43	
4/24	Virginia			1.1	3	1	1	1	1		25	
5/1	FAMU			0.1	2	0	0	0	0		9	
5/9	@Ga Tech			1.0	1	1	1	0	2		14	
5/13	Pitt		Χ	4.2	4	4	4	3	5		68	
5/19	@FSU		Χ	4.2	3	2	2	3	3		99	
5/26	NCST %			1.2	1	0	0	0	0		28	
6/4	LBSU +	W		1.2	0	0	0	0	1		23	
5/5	LBSU +			0.0	1	3	3	2	0		11	
6/11	BC \$			2.1	2	1	1	0	2		37	
6/12	BC \$		Χ	2.2	2	2	2	2	1		47	
6/18	Arizona#			2.0	0	0	0	0	2		31	

36 • JEREMY COOK

LHP

6-1• 205 • FR • Weston, Fla. • Flanagan

- Made two appearances vs. Rutgers, tossing 1.2 combined innings
- Will play role of lefthanded specialist out of the pen in first year
- Named first-team all-county during junior year by Sun Sentinel
- Second-team all-county by Miami Herald in junior & senior year
- Finished high school career with 13-3 record and 134 strikeouts

COOK CAREER STATISTICS APP ID H R FR RR SO SV R/AVG FRA W-I

2018	10.80	0-0	2	1.2	1	2	2	5	2	0	.250
CAREER	10.80	0-0	2	1.2	1	2	2	5	2	0	.250

COOK CAREER HIGHS

Innings: 1.0, vs. Rutgers, 2/17/2018 Hits: 1, vs. Rutgers, 2/17/2018 Runs: 2, vs. Rutgers, 2/17/2018 Earned Runs: 2, vs. Rutgers, 2/17/2018 Strikeouts: 1 (2x), last vs. Rutgers, 2/18/2018 Walks: 3. vs. Rutgers, 2/17/2018

COOK GAME-BY-GAME

TRUE FRESHMAN (2018)

DATE	OPPO.	W-L	GS	IP	Н	R	ER	BB	SO	SV	NP
2/17	Rutgers			1.0	1	2	2	3	1		31
2/19	Rutgers			0.2	0	0	0	2	1		15

27 • DANIEL EPSTEIN

LHP

6-0 • 175 • R-JR • Weston, Fla. • University School

- Made season debut with scoreless ninth inning on Opening Day
- Lefthanded reliever saw limited action in 2017; four appearances
- Compiled career 3.52 ERA in 9 appearances in two-year career
- Redshirted freshman season at Miami on 2015 CWS team
- Pitched scoreless inning against FIU (3/7) in 2017 season debut
- Four-year letterwinner at University School in Weston

EPSTEIN CAREER STATISTICS

YEAR	ERA	W-L	APP	IP	Н	R	ER	BB	SO	SV	B/AVG
2018	0.00	0-0	1	1.0	0	0	0	1	0	0	.000
2017	2.08	0-0	4	4.1	3	1	1	2	2	0	.176
2016	5.40	0-0	5	3.1	6	2	2	1	1	0	.400
CARFER	3 12	0-0	10	8.2	q	3	3	4	3	٥	257





PLAYER PROFILES

EPSTEIN CAREER HIGHS

Innings: 2.0, at North Carolina, 3/24/2017 Hits: 2, twice (last vs. Florida A&M, 4/30/2016) Runs: 1, three times (last vs. Wake Forest, 4/2/2017) Earned Runs: 1, three times (last vs. Wake Forest, 4/2/2017 Strikeouts: 1, three times (last at Pittsburgh, 4/14/2017 [1]) Walks: 1, four times (last vs. Rutgers, 2/16/2018)

EPSTEIN GAME-BY-GAME

REDSHIRT JUNIOR (2018)

DATE	OPPO.	W-L	GS	IP	<u>H</u>	R	ER	BB	S0_	SV	NE
2/16	Rutgers			1.0	0	0	0	1	0	0	13

REDSHIRT SOPHOMORE (2017)

DATE	OPPO.	W-L	GS	IP	Н	R	ER	BB	SO	SV	NP	
3/7	FIU			1.0	1	0	0	0	1		17	
3/24	@UNC			2.0	0	0	0	1	0		36	
4/2	Wake			0.1	1	1	1	0	0		7	
4/14	@Pitt			1.0	1	0	0	1	1		24	

REDSHIRT FRESHMAN (2016)

DATE	OPPO.	W-L	GS	IP	Н	R	ER	BB	SO	SV	NP
3/4 1	Manhattan			1.0	1	0	0	0	0		12
3/11	@Va Tech			0.1	2	1	1	1	0		17
4/16	@Duke			0.2	1	0	0	0	0		10
4/23	Virginia			0.1	0	0	0	0	0		4
4/30	Manhattan @Va Tech @Duke Virginia FAMU			1.0	2	1	1	0	1		21

39 · COOPER HAMMOND

6-3 • 205 • R-SR • Venice. Fla. • Venice

- Made 2 appearances vs. Rutgers, tossing 2.2 combined innings
- Picked up first win since 5/23/2015 with W over RU in Game 2
- Will be reliable arm in bullpen after missing most of last 2 years
- Had Tommy John surgery in May 2016, returned late May of 2017
- Deceptive delivery, true submariner makes it tough on hitters
- Did not allow a run in five appearances after returning last year
- Had served as Miami's top righthanded reliever for 1st two years
- Totaled 2.21 ERA with 10-3 record in 85.1 innings for UM career Fanned 76 batters compared to 20 walks across 84 appearances
- Named 2013 Sarasota-Herald Tribune 7A Player of the Year Registered 9-0 record with 0.13 FRA in 56 innings as HS senior

HAMMOND CAREER STATISTICS

YEAR	ERA	W-L	APP	IP	Н	R	ER	BB	SO.	SV	B/AVG
2018	0.00	1-0	2	2.2	2	1	1	0	2	0	.200
2017	0.00	0-0	5	4.1	5	0	0	0	3	0	.278
2016	3.18	0-0	7	5.2	2	2	2	0	6	0	.100
2015	2.25	5-1	37	40.0	40	12	10	9	30	2	.260
2014	2.29	5-2	35	35.1	32	14	9	11	37	2	.252
CAREER	2.25	11-3	86	88.0	81	29	22	20	78	4	.246

HAMMOND CAREER HIGHS

Innings: 2.1, vs. Texas Tech, 6/2/2014 Hits: 4, twice (last at Wake Forest, 3/21/2015)

Runs: 3, vs. Florida, 6/13/2015 Earned Runs: 2, four times (last vs. Florida, 6/13/2015)

Strikeouts: 4, at Pittsburgh, 5/3/2015 Walks: 2. vs. Florida State. 4/24/2015

HAMMOND GAME-BY-GAME

REDSHIRT SENIOR (2018)

DATE	OPPO.	W-L	GS	IP	Н	R	ER	BB	SO	SV	NP
2/17	Rutgers	W		1.2	2	1	1	0	2		28
2/18	Rutgers			1.0	0	0	0	0	0		5

REDSHIRT JUNIOR (2017)

OPPO.	W-L	GS	_IP_	_н_	K	<u>ER</u>	RR	50	SV	NP
@BC			1.0	1	0	0	0	1		16
Bethune			1.0	2	0	0	0	0		16
VT			1.0	1	0	0	0	1		19
GT%			0.2	1	0	0	0	0		22
Wake%			0.2	0	0	0	0	1		10
	@BC Bethune VT GT%	@BC Bethune VT GT%	@BC Bethune VT GT%	@BC 1.0 Bethune 1.0 VT 1.0 GT% 0.2	@BC 1.0 1 Bethune 1.0 2 VT 1.0 1 GT% 0.2 1	@BC 1.0 1 0 Bethune 1.0 2 0 VT 1.0 1 0 GT% 0.2 1 0	@BC 1.0 1 0 0 Bethune 1.0 2 0 0 VT 1.0 1 0 0 GT% 0.2 1 0 0	@BC 1.0 1 0 0 0 Bethune 1.0 2 0 0 0 VT 1.0 1 0 0 0 GT% 0.2 1 0 0	@BC 1.0 1 0 0 0 1 Bethune 1.0 2 0 0 0 0 VT 1.0 1 0 0 0 1 GT% 0.2 1 0 0 0	@BC 1.0 1 0 0 0 1 Bethune 1.0 2 0 0 0 0 1 GT% 0.2 1 0 0 0 0 0 GT%

22 • ALBERT MAURY, JR.

6-2• 205 • SO • Miami, Fla. • Belen Jesuit

- · Missed opening weekend due to injury but will be key pen arm
- Ranked third on team in appearances with 25 last season
- Struck out 16 batters in 27.1 innings, played key role in first year Last year's 7th inning go-to pitcher, joined Miami in January '17
- Finished senior year with Wolverines with 7-3 record & 2.02 ERA
- Earned All-Dade recognition from Miami Herald in final season

MAURY, JR. CAREER STATISTICS

YEAR	ERA	W-L	APP	IP	Н	R	ER	ВВ	SO	SV	B/AVG
2017	3.62	3-1	25	27.1	26	12	11	15	16	0	.274

MAURY JR. CAREER HIGHS

Innings: 2.2, vs. Georgia Tech, 3/10/2017 Hits: 4. vs. Georgia Tech. 3/11/2017 Runs: 4, vs. Georgia Tech, 3/11/2017 Earned Runs: 4, vs. Georgia Tech, 3/11/2017 Strikeouts: 2 three times (last at NC State 3/17/2017) Walks: 2. twice (last vs. Wake Forest, 4/1/2017)

MAURY IR. GAMF-BY-GAMF

TRUE FRESHMAN (2017)

LIKESIIIIA	14 (201)	,								
OPPO.	W-L	GS	IP	Н	R	ER	BB	SO	SV	NP
Rutgers			2.1	3	0	0	0	0		25
@Florida			2.0	2	0	0	1	2		36
@Florida			1.0	1	1	1	0	0		15
@FAU			1.0	0	0	0	1	0		21
artmouth			2.0	0	0	0	2	2		30
@FIU			1.0	0	1	0	1	0		18
Ga Tech	W		2.2	1	0	0	0	4		35
Ga Tech			0.2	4	4	4	1	0		24
Maine			0.0	2	0	0	0	0		11
@NC ST			1.1	0	0	0	1	2		20
@NC ST			0.2	2	1	1	0	0		10
@UNC			1.0	0	0	0	0	0		12
Wake			1.0	1	0	0	1	1		23
Wake			0.2	2	1	1	2	0		19
t. Thomas			0.2	0	0	0	1	0		12
Duke	W		2.0	0	0	0	0	2		33
Duke			0.1	1	0	0	0	0		9
FGCU	L		0.2	1	1	1	1	0		14
FAU			1.0	0	0	0	0	0		22
FSU			1.2	1	0	0	1	2		24
@FIU			1.2	2	2	2	1	0		30
FIU			1.0	2	1	1	1	1		27
@BC			0.1	0	0	0	0	0		4
@BC			0.1	1	0	0	0	0		7
VT	W		0.1	0	0	0	0	0		5
	OPPO. Rutgers @Florida @Florida @Florida @Florida @FAU Jartmouth @FIU Ga Tech Ga Tech Maine @NC ST @UNC Wake Wake t. Thomas Duke FGCU FAU FFU @FIU FIU @BC @BC	OPPO. W-L Rutgers ©Florida @Florida @FAU Jartmouth @FIU Ga Tech Maine @NC ST @NC ST @NC ST Wake Wake t.Thomas Duke FGCU FAU FSU @FIU FIU @BC @BC	Rutgers @Florida @FAU artmouth @FIU Ga Tech Maine @NC ST @NC ST @NC ST @WNC Wake Wake t. Thomas Duke FGCU FAU FSU @FIU FIU @BC @BC	Marie Mari	OPPO. W-L GS IP H Rutgers 2.1 3 2 @Florida 2.0 2 2 @Florida 1.0 0 1 @FAU 1.0 0 0 @artmould 2.0 0 0 @FIU 0.0 2 4 Maine 0.0 2 4 Maine 0.0 2 2 @NC ST 0.2 2 2 @NC ST 1.0 0 0 Wake 0.2 2 2 t. Thomas 0.2 2 2 Duke 2.0 0 0 Duke 2.0 0 0 FGU L 0.2 1 FFSU 1.2 1 1 @FIU 1.0 2 2 @FIU 1.0 2 2 @FIU 1.0 0 2 </td <td>OPPO. W-L GS IP H R Rutgers 2.0 2 0</td> <td> OPPO, W-L GS IP H R ER </td> <td> OPPO, W-L GS IP H R ER BB </td> <td>OPPO. W-L GS IP H R ER BB SO Rutgers 2.1 3 0 0 0 0 0 0 0 0 0 0 0 0 0 0 0 0 0 1 0 0 0 1 0 0 0 1 0 0 0 1 0 0 0 0 1 0 0 0 0 1 0 0 0 0 2 2 0 0 0 2 0 0 0 4 4 1 0 0 0 4 4 4 1 0</td> <td> OPPO, W-L GS IP H R ER BB SO SV </td>	OPPO. W-L GS IP H R Rutgers 2.0 2 0	OPPO, W-L GS IP H R ER	OPPO, W-L GS IP H R ER BB	OPPO. W-L GS IP H R ER BB SO Rutgers 2.1 3 0 0 0 0 0 0 0 0 0 0 0 0 0 0 0 0 0 1 0 0 0 1 0 0 0 1 0 0 0 1 0 0 0 0 1 0 0 0 0 1 0 0 0 0 2 2 0 0 0 2 0 0 0 4 4 1 0 0 0 4 4 4 1 0	OPPO, W-L GS IP H R ER BB SO SV

7 • CHRIS McMAHON

RHP

6-2 • 190 • FR • West Chester, Penn. • Bayard Rustin

- Will miss first few weeks of season due to meniscus injury
- UM's top-ranked recruit, drafted in 33rd round of '17 MLB Draft
- Big velocity and talent, will likely join rotation upon return
- Ranked #76 overall draft-eligible prospect by Baseball America
- Also played basketball and soccer during high school career

34 • DANIEL RIVERO LHP

6-3 • 200 • FR • Davie, Fla. • Pembroke Pines Charter

- Sophomore righthander should be a go-to bullpen arm for UM
- Immaculate inning vs. St. Thomas in '17; K'd the side / 9 pitches
- 1st UM immaculate inn. since Cesar Carrillo in '05 vs. Oral Roberts
- Struck out 171 batters, recorded 12 career wins on mound in HS
- All-Broward by Herald and Sun Sentinel final year: 7-3, 2.00 ERA
- Father David Rivero is Chief of Police at University of Miami

DIVEDO CADEED STATISTICS

MAFIN	CAIL	LIV 317	1112116								
YEAR	ERA	W-L	APP	IP	Н	R	ER	BB	SO	SV	B/AVG
2017	8.38	0-0	7	9.2	10	9	9	6	13	0	.263

RIVERO CAREER HIGHS

Innings: 2.0, three times (last at Virginia, 5/13/2017 [2]) Hits: 3, at Pittsburgh, 4/14/2017 [1] Runs: 3, twice (last vs. FAU, 3/22/2017) Earned Runs: 3, twice (last vs. FAU, 3/22/2017)

Strikeouts: 2, vs. FIU, 3/7/2017 Walks: 2, twice (last vs. FAU, 3/22/2017)

RIVERO GAME-BY-GAME

FRESHMAN (2017)

DATE	OPPO.	W-L	GS	ΙP	Н	R	ER	BB	SO	SV	NF
2/19 F	Rutgers			1.0	2	3	3	2	1		28
3/7	FIU			1.0	1	0	0	0	2		14
3/22	FAU			0.2	1	3	3	2	1		19
4/5 St. 1	Thomas			2.0	0	0	0	0	5		19
4/10	Duke			1.0	2	1	1	0	1		17
4/14 @	Pitt (1)			2.0	3	2	2	1	2		37
5/13 @l	JVA (2)			2.0	1	0	0	1	1		33

32 • ALEX RUIZ

RHP

6-1 • 195 • FR • Miami, Fla. • Westminster Christian

- Will miss first season at Miami due to Tommy John surgery
- Three-year varsity letterwinner at Westminster Christian
- Older brother Johnny was four-year player at Miami (2014-17)
- Helped lead team to 2015 state championship at Westminster

99 • DANIEL FEDERMAN

6-1 • 205 • FR • Pembroke Pines, Fla. • Archbishop McCarthy

- · Four-year varsity letterwinner at Archbishop McCarthy
- #348 by Perfect Game in its top-400 freshmen rankings
- Battled out for No. 4 starter spot, will play key role in first year
- Helped lead team to three state championships & national title

FEDERMAN CAREER STATISTICS

YEAR	ERA	W-L	APP	ΙP	Н	R	ER	BB	SO	SV	B/AV
2018	0.00	0-0	2	4.2	2	0	0	2	3	0	.118

FEDERMAN CAREER HIGHS

Innings: 2.2, vs. Rutgers, 2/18/2018 Hits: 2. vs. Rutgers, 2/18/2018 Strikeouts: 2, vs. Rutgers, 2/16/2018 Walks: 2, vs. Rutgers, 2/16/2018

FEDERMAN GAME-BY-GAME

TRUE FRESHMAN (2018)

DATE	OPPO.	W-L	GS	IP	Н	R	ER	BB	SO	SV	NP
2/16	Rutgers			2.0	0	0	0	2	2		34
2/17	Rutgers			2.2	2	0	0	0	1		48

HITTER PROFILES

38 • CONNOR ALLEN

1B

6-4 • 210 • FR • Merritt Island, Fla. • Merritt Island

- Four-year varsity letterwinner at Merritt Island High School
- Ranked No. 312 by Perfect Game in top-400 freshmen rankings
- Batted .458 with three HRs, 30 RBI and 14 steals in senior year
- All-Cape Coast Conference pick; also lettered three years in FB
- Intends to major in civil engineering; has one brother, one sister

24 • MICHAEL AMDITIS

5-11 • 190 • R-FR • Boca Raton, Fla.• Boca Raton

- Ranked second on UM with .417 average in opening weekend
- Had multi-hit games in final two games vs. RU; went 5-for-12
- Broke bone in left leg in 7th game and missed rest of fresh, year
- Ranked 1st on UM with .357 AVG, 2nd w/5 hits at time of injury Selected in 37th round of 2016 MLB Draft by Cleveland Indians
- Ranked No. 295 Draft-eligible player by Perfect Game
- Led Palm Beach County with 8 HR and 33 RBI junior year in 2015

AMDITIS CAREER STATISTICS

YEAR	AVG	GP-GS	AB	R	н	2B	3B	HR	KBI	SB-A
2018	.417	3-3	12	3	5	1	0	0	2	0-0
2017	.357	6-5	14	1	5	1	0	0	3	0-0
Career	.385	9-8	26	4	10	2	0	0	5	0-0

AMDITIS CAREER HIGHS

RBI: 3, vs. Rutgers, 2/19/2017

At Bats: 4, four times (last vs. Rutgers, 2/18/2018) Runs: 1, four times (last vs. Rutgers, 2/18/2018) Hits: 3, vs. Rutgers, 2/19/2017

4 • MICHAEL BURNS

5-9 • 180 • SR • Littleton, Colo. • Cisco JC • Wichita State • Columbine

- Had one hit in each of Miami's three games against Rutgers
- Saw action in 54 games with 48 starts in first season in 2017
- 32 RBI were second-most on team; added 4 HRs, 2 3Bs & 8 2Bs
- Batted .293 with 23 RBI in ACC play; veteran leader in clubhouse
- Spent freshman year at Wichita St. w/ teammate Jeb Bargfeldt Diagnosed w/sarcoma in 2016 at Cisco College, now cancer-free
- Missed Junior College World Series while undergoing treatment
- Played in 41 games freshman year at Wichita St. with 21 starts





2018 MIAMI HURRICANES BASEBALL

BURNS CAREER STATISTICS

YEAR	AVG	GP-GS	AB	R	Н	2B	3B	HR	RBI	SB-A
2018	.273	3-3	11	2	3	0	0	0	2	0-0
2017	.247	54-48	182	24	45	8	2	4	32	SB-A 0-0 3-7
Career	.249	57-51	193	26	48	8	2	4	34	3-7

BURNS CAREER HIGHS

At Bats: 5, twice (last vs. Florida State, 4/22/2017) Hits: 3, vs. Georgia Tech, 3/11/2017

RBI: 7, vs. Georgia Tech, 3/12/2017 Walks: 2, vs. Georgia Tech, 3/10/2017 eals: 1. three times (last vs. Florida, 2/24/2017)

44 • DYLAN CLOONAN

6-2 • 195 • FR • Cutler Bay, Fla. • Westminster Christian

- · Could see time both in outfield and on the mound in first year
- 4-year letterwinner at Westminster Christian; team captain SR.
- Recognized with first-team All-Dade honors senior year
- Batted .406 with .771 slugging percentage, was two-way player
- Recorded 2.59 ERA with 24 strikeouts in 24.1 innings as pitcher

9 • WILLY ESCALA

INF

5-10 • 180 • FR • Miami, Fla. • South Dade

- · Had two hits on opening weekend, hit in 2-hole for all 3 games
- Four-year varsity letterwinner at South Dade Senior HS
- Expected to start in infield as one of team's "Fab 5" freshmen
- Batted .354 in senior year at South Dade; batted .377 as junior
- Intends to major in business management; has three sisters

ESCALA CAREER STATISTICS

YEAR	AVG	GP-GS	AB	R	Н	2B	3B	HR	RBI	SB-A
2018	.167	3-3	12	1	2	0	0	0	0	0-0

ESCALA CAREER HIGHS

At Bats: 5. vs. Rutgers, 2/17/2018 uns: 1, vs. Rutgers, 2/18/2018 Hits: 1 (2x), last vs. Rutgers, 2/18/2018

28 • RAYMOND GIL

3B

6-0• 215 • FR • Miami, Fla. • Gulliver Prep

- Started all 3 games at 3B and had first two hits at UM on 2/18
- Selected in 37th round of 2017 MLB Draft by Oakland Athletics
- Ranked #60 by Perfect Game in its top-400 freshmen rankings
- 4-year letterwinner at Gulliver Prep; led team to 2 district titles
- Played w/Team USA 14U, 15U & 17U teams and won silver medal Recognized with Miami Herald All-Dade honors senior year
- Finished high school career with .350 average, 13 HRs & 80 RBI
- Batted .432 in final year at Gulliver with seven homers & 28 RBI
- GIL CAREER STATISTICS

YEAR	AVG	GP-GS	AB	R	Н	2B	3B	HR	RBI	SB-A	
2018	.200	3-3	10	3	2	1	0	0	0	0-0	

GIL CAREER HIGHS

At Bats: 4, vs. Rutgers, 2/18/2018
Runs: 1 (3x), last vs. Rutgers, 2/18/2018
Hits: 2. vs. Rutgers, 2/18/2018

10 · ROMY GONZALEZ

- 6-2 200 JR Miami, Fla. American Senior
- Hit in 3-hole all three games and had two hits, two runs vs. RU Started opening weekend in right field after spending '17 as INF
- UM's leading returning hitter in almost every offensive category
- One of just two Hurricanes to start all 58 games last season
- Had 11 home runs, 38 RBI and slugged .462 added 13 steals
- Summer ball at Orleans in Cape Cod League, named CC All-Star
- Reserve infielder on 2016 team as freshman that made it to CWS
- Full name is Roman, goes by "Romy"; played 2 seasons of HS FB All-Dade selection by Miami Herald final three years of HS
- Batted. 420 w/ four home runs, 36 RBI senior year at American

GONZALEZ CAREER STATISTICS

YEAR	AVG	GP-GS	AB	R	Н	2B	3B	HR	RBI	SB-A
2018	.154	3-3	13	2	2	0	0	0	2	1-1
2017	.265	58-58	223	37	59	9	1	11	38	13-16
2017 2016	.173	27-18	75	11	13	5	0	1	10	0-0
CAREER	.238	88-79	311	50	74	14	1	12	50	14-17

GONZALEZ CAREER HIGHS

At Bats: 6, vs. Georgia Tech, 5/23/2017 Runs: 3, vs. Manhattan, 3/5/2016 Hits: 3. twice (last vs. Wake Forest, 3/31/2017) **RBI:** 3, twice (last at Virginia, 5/13/2017 [1]) Walks: 3, vs. Georgia Tech, 3/12/2017

51 • TONY JENKINS

OF

6-0 • 190 • FR • Rockledge, Fla. • Holy Trinity Episcopal

- · Started in centerfield and hit leadoff all three games vs. Rutgers
- Led Miami with five walks and had first hit, run, RBI in Game 2 Stole 44 bases to break county record as a junior in 2016
- Batted .440 with four home runs during junior season
- Played club baseall during high school with Evoshield Canes
- Full name is Matey Antonio Jenkins, Jr. but goes by 'Tony' Intends to major in School of Business - has one brother, Yari

JENKINS CAREER STATISTICS

YEAR	AVG	GP-GS	AB	R	Н	2B	3B	HR	RBI	SB-A
2018	.111	3-3	9	1	1	0	0	0	1	1-4

JENKINS CAREER HIGHS

At Bats: 4, vs. Rutgers, 2/18/2018 Runs: 1, vs. Rutgers, 2/17/2018 Hits: 1 vs Rutgers 2/17/2018 RBI: 1, vs. Rutgers, 2/17/2018

37 • KAM LANE

- 6-2 195 JR Eagle, Idaho Salt Lake C.C. Eagle Played first two collegiate seasons at Salt Lake Community
- .304 with nine HRs, 18 2Bs and 72 RBI in two seasons w/Bruins
- Scenic West Athletic Conference all-conference pick both years
- Also lettered in football, wrestling and basketball in high school
- Has one brother, Kole, who plays baseball at College of Idaho

13 • TYLER PAIGE INF

5-10 • 185 • FR • Miami, Fla. • Westminster Christian

- · Four-year varsity letterwinner at Westminster Christian
- Batted .330 with four home runs and 25 RBI junior year
- Joined Hurricanes in January of 2018; was not member in fall

47 • MICHAEL PEREZ INF

6-1 • 210 • R-SR • Miami, Fla. • Miami Killian Senior

- Had two-out, pinch-hit single in ninth in G3 vs. Rutgers 1st AB
- Saw action in 11 games and made two starts during junior year
- Made switch from pitcher to infield during middle of season
- Spent 2016 season at Miami-Dade College and 2014 at FIU
- 3-year letterwinner at Killian named All-Dade senior year

PEREZ	CARE	ER STAT	ISTIC	S						
YEAR	AVG	GP-GS	AB	R	Н	2B	3B	HR	RBI	SB-A
2018	1.000	1-0	1	0	1	0	0	0	0	0-0
2017	.077	10-2	13	0	1	0	0	0	1	0-0
Career	.143	11-2	14	0	2	0	0	0	1	0-0

31 • ISAAC QUINONES

5-9 • 189 • FR • Pembroke Pines, Fla. • West Broward

- · Three-year varsity letterwinner at West Broward High School
- Honorable Mention all-county Sun Sentinel & Miami Herald in '17
- Batted .293 with one home run and 19 RBI in final HS season
- Sister Rosali graduated from Miami, also has a brother, Ivan

2 • DANNY REYES

6-2 • 215 • JR • Miami Springs, Fla. • Broward • Mater Academy

- Named ACC Co-Player of the Week on Feb. 19 after big weekend Led Miami and ranked fifth nationwide with .727 batting average
- Had multiple hits in all three games vs. RU, including 3 in final 2
- Finished week with four doubles, four RBI and 1.364 slugging %
- Hit monstrous two-run home run to left-center field in Game 1
- Started season opener in left field and final two games at DH Spent 2017 season at Broward College and 2016 at Florida
- Batted .269 in lone season with Gators with one homer, 11 RBI
- Selected in 39th round by Boston Red Sox in 2015 MLB Draft
- #38 OF nationally and #2 in Florida out of HS by Perfect Game

REYES CAREER STATISTICS

YEAR	AVG	GP-GS	AB	R	Н	2B	3B	HR	RBI	SB-A
2018	727	7_7	11	1	Ω	1	Λ	1	1	0-0

REVES CAREER HIGHS

At Bats: 4 (2x), last vs. Rutgers, 2/18/2018 Runs: 2, vs. Rutgers, 2/16/2018 Hits: 3 (2x), last vs. Rutgers, 2/18/2018 RBI: 3, vs. Rutgers, 2/17/2018

47 • JOE SPARBER

6-1 • 205 • FR • Lincroft, N.J. • Christian Brothers Acad

- Two-year varsity letterwinner at Christian Brothers Academy
- Helped lead team to state championship and 22-3 record in 2017
- Batted .300 in final year; missed junior season w/broken finger

21 • HUNTER TACKETT

OF

6-3 • 186 • SR • Knoxville, Tenn. • NW Fla. St. • Auburn

- · Had one pinch-hit at bat on opening weekend vs. Rutgers
- Saw action 35 games and made 30 starts in first season in 2017
- Batted .212 with three home runs and 17 RBI during junior year
- Had five multi-hit games and four multi-RBI games in 1st year
- Named 2016 Florida Junior College Player of the Year at NWFSC
- Spent 2015 at Auburn: drafted in 36th round by MIL out of HS Expected to compete for starting spot in outfield, also could DH

TACKETT CAREER STATISTICS

YEAR	AVG	GP-GS	AB	R	Н	2B	3B	HR	RBI	SB-A
2018	.000	1-0	1	0	0	0	0	0	0	0-0
2017	.212	35-30	104	15	22	3	0	3	17	1-3
Career	.210	36-30	105	15	22	3	0	3	17	1-3

TACKETT CAREER HIGHS

At Bats: 6. vs. Georgia Tech. 5/23/2017 Runs: 3, at Boston College, 4/29/2017 Hits: 4, at Boston College, 4/29/2017

RBI: 4. vs. Georgia Tech. 5/23/2017 Walks: 1. nine times (last at Boston College, 4/29/2017)

Steals: 1, vs. Rutgers, 2/18/2017

30 • ALEX TORAL

1B

6-1 • 225 • FR • Davie, Fla. • Archbishop McCarthy

- Started all three games vs. Rutgers at 1B and batted .286 First hit of UM career was HR; 1st player since Zack Collins in '14
- Reached base at 500 clip vs. Rutgers: led LIM with five RBI
- Two-time Under Armour and Perfect Game All-American pick
- #2 overall prospect among college freshmen by Perfect Game
- Ranked No. 199 MLB Draft-eligible prospect by Baseball America Ranked No. 198 MLB Draft prospect by MLB Pipeline (MLB.com)

TODAL CAREER STATISTICS

IUKAL	. CARE	EK SIAI	ISTIC	<u> </u>						
YEAR	AVG	GP-GS	AB	R	Н	2B	3B	HR	RBI	SB-A
2010	757	С Г	1.4	1	Е	1	^	0	7	0.0

TORAL CAREER HIGHS At Bats: 3, vs. Rutgers, 2/17/2018 Runs: 2, vs. Rutgers, 2/17/2018 Hits: 2, vs. Rutgers, 2/17/2018 RBI: 3, vs. Rutgers, 2/17/2018

16 • FREDDY ZAMORA

INF

6-1 • 180 • FR • Miami, Fla. • Miami Killian Senior

- · Had first hit of career in Game 3 of loss to Rutgers single to LF
- Known for slick glove in field, will serve as Miami's starting SS Four-year varsity letterwinner at Miami Killian Senior High
- Ranked #53 by Perfect Game in its top-400 freshmen rankings
- Farned 2017 and 2016 first-team All-Dade from Miami Herald
- Batted .430 during junior season and batted .400 senior year Father Freddy was a professional baseball player in Nicaragua

ZAMORA CAREER STATISTICS

YEAR	AVG	GP-GS	AB	R	Н	2B	3B	HR	RBI	SB-A
2018	.111	3-3	9	2	1	0	0	0	2	2-2

ZAMORA CAREER HIGHS

At Bats: 4, vs. Rutgers, 2/18/2018 Runs: 1 (2x), last vs. Rutgers, 2/18/2018 Hits: 1, vs. Rutgers, 2/18/2018 RBI: 1 (2x), last vs. Ruthers, 2/18/2018










19 JEB BARGFELDT SR LHP OWASSO, OKLA. 6-0, 175 LB.



The Bargfeldt Profile

B/T: L/L

Favorite Sport (non-baseball): Football

High School: Owasso

Favorite Movie: Lone Survior

Junior College: Cisco (TX)

Favorite Actor: Matt Damon

Other College: Wichita State

Favorite Music Type: Country

Career Record: 8-3

Favorite Athlete (non-baseball): Russell Wilson

Career ERA: 2.25

Favorite Baseball Player: Madison Bumgarner

Major: Criminology / Minors: Communications, History

Junior (2017)...

Served as ace of pitching staff in first season, earning second-team All-ACC honors after dominant first campaign...Finished 7-3 with 2.28 ERA...Topped rotation in almost every statistical category, including wins (seven), starts (15), ERA (2.28), innings pitched (87.0) and fewest earned runs allowed (22)...Did not miss start in ACC play, finishing with 6-2 record and eye-popping 1.63 ERA across 10 ACC starts...Totaled 60.2 innings and allowed just 11 earned runs against conference competition...Held ACC opponents to .172 batting average...At conclusion of regular season, had second-lowest ERA of any pitcher in conference (2.20) and second-lowest in ACC play (1.63)...Allowed two earned runs or fewer in 13 of 15 starts...Went at least 5.0 innings in 14 of 16 starts...Picked up win in Miami debut, tossing 5.2 innings with five strikeouts in victory over Rutgers (Feb. 18)...Charged with loss despite allowing just two runs in 6.0 innings at Florida (Feb. 25)...Struck out six batters in 6.0 innings against Georgia Tech (March 11)...Struck out career-best 10 batters in 7.0 shutout innings in win over Wake Forest (April 1)...Did not allow any runs in stretch of three starts from April 1-14...Tossed 5.0 shutout innings in win over Duke (April 9) and 5.0 shutout in back end of doubleheader at Pittsburgh (April 14)...Went 8.0 shutout innings with six strikeouts to earn win over Boston College...Tossed first complete game by Hurricane hurler since 2015 with nine innings in Game 1 of doubleheader at Virginia (May 13)...Struck out six Cavaliers and allowed just three hits...Went 7.0 innings and allowed just one run in win over Virginia Tech (May 19)...Tossed 5.0 innings and allowed two earned runs but exited with no-decision in eventual win over Wake Forest at 2017 ACC Championship in Louisville, Ky.

Before Miami...

Helped lead Cisco College to Junior College World Series in 2016...Finished only season with Wranglers with 12-1 record...Pitched at Wichita State in 2015 and finished 3-4 in 12 starts...Recorded 4.45 ERA in 58.2 innings with Shockers.

High School/Prep...

Four-year letterwinner at Owasso...Helped lead team to 2013 state championship and perfect 36-0 record...Earned 2014 Rawlings Gold Glove...Named 2013 Louisville Slugger All-American.

Personal...

Parents are John and Barbara...Has one brother and one sister...Father played professional baseball in Chicago Cubs organization and is current head softball coach at Tulsa...Mother works for Oklahoma Heart Institute

BARGFELDT CAREER STATISTICS

YEAR	ERA	W-L	APP	IP	Н	R	ER	BB	SO	SV	B/AVG
2018	1,80	1-0	1	5.0	6	1	1	1	5	0	.300
2017	2.28	7-3	15	87.0	62	24	22	29	61	0	B/AVG .300 .198
CAREE	2.25	8-3	16	92.0	68	25	23	30	66	0	.204

BARGFELDT CAREER HIGHS


Innings: 9.0, at Virginia, 5/13/2017 [1]
Hits: 7, vs. Florida State, 4/21/2017
Runs: 5, vs. Florida State, 4/21/2017
Earned Runs: 5, vs. Florida State, 4/21/2017
Strikeouts: 10, vs. Wake Forest, 4/1/2017
Walks: 5, at North Carolina, 3/25/2017

		Ba	rgfe	<u>ldt l</u>	<u>n 2(</u>	<u>)17</u>			
DATE	OPPON.	W/L	IP	н	R	ER	ВВ	K	NP
2/18	Rutgers	W	5.2	5	2	1	2	5	86
2/25	@Florida	L	6.0	3	2	2	3	3	89
3/4	Dartmouth	ND	6.0	6	2	2	2	8	95
3/11	Ga Tech	MD	6.0	6	1	1	3	6	106
3/18	@NC State	ND	2.1	3	0	0	1	0	28
3/25	@UNC	L	5.0	2	4	3	5	2	75
4/1	Wake	W	7.0	3	0	0	1	10	101
4/9	Duke	W	5.0	6	0	0	2	3	101
4/14	@Pitt (2)	W	5.0	1	0	0	2	6	83
4/21	FSU	L	7.1	7	5	5	1	3	95
4/28	@BC	W	8.0	2	0	0	2	6	109
5/5	Bethune	ND	3.2	5	4	4	2	0	68
5/12	@Virginia (1)	W	9.0	3	1	1	1	6	107
5/19	VT (1)	W	7.0	4	1	1	1	1	90
5/26	Wake %	ND	5.0	6	2	2	1	2	98





O GREG VELIZ SO RHP KEY WEST, FLA. 6-2, 205 LB.



The Veliz Profile Favorite Pitch: Fastball

B/T: L/R Favorite Sport (non-baseball): Basketball

High School: Key West / North Broward Favorite Movie: Hands of Stone

Career Record: 6-4 Favorite Actor: Will Ferrell

Career ERA: 3.50 Favorite Music: Rap

*2015 UNDER ARMOUR ALL-AMERICA Favorite Athlete (non-baseball): Johnny Manziel

Favorite Baseball Player: Yordano Ventura

Major: Pre-Medicine Track / Minors: Sports Admin

True Freshman (2017)...

Saw action in 12 games and made 11 starts on mound in first season...Started 11 games in field – six at first base and five at designated hitter before switching to pitching only for second half of season...Finished season with 6-4 record and 3.38 ERA in 61.1 innings...Struck out 66 batters and walked 33...Held opponents to .166 average, lowest mark of any pitcher on staff...Also was lowest mark in the ACC...Ranked 14th in the ACC in ERA in first season...Allowed just 23 earned runs... Batted .108 with four hits, one triple and one RBI...Had first-career hit at Florida (Feb. 26)...Went 1-for-2 with one triple and one RBI at North Carolina (March 26)...Made mound debut at FAU (March 1), striking out five batters over 4.0 innings and allowing just two runs...Struck out seven batters in 5.1 innings, but picked up loss against FIU (March 7)...Earned first win of career with 5.0 shutout innings against Maine (March 15), posting six strikeouts and four walks...Picked up second win against FAU (March 22), striking out seven batters and allowing just one run...Went 6.1 innings at FGCU (March 29)...Struck out six batters across 5.1 innings in win over St. Thomas (April 15)...Made first start of weekend at Boston College (April 30), allowing four runs in 6.0 innings...Struck out six batters over 6.0 innings against Bethune-Cookman (May 7), allowing just one run to clinch series...Delivered best outing of career in final regular season start, striking out career-high 13 batters over career-long 8.0 innings to sweep doubleheader of Virginia Tech (May 19)...13 strikeouts were most by any Miami pitcher in any game in 2017...Tossed 2.1 scoreless innings of relief in ACC Championship game against Wake Forest (May 26).

High School/Prep...

Four-year baseball letterwinner...Ranked No. 304 Draft-eligible prospect by Baseball America...Ranked No. 127 player in high school class and No. 19 player in state of Florida by Perfect Game...2015 Under Armour All-America Game selection.

Personal...

Parents are Greg and Teri...Has two brothers, Eddie and Matthew, and two sisters, Ashley and Jordan...Undecided on intended major.

VELIZ C	AREER	STATI:	<u>STICS</u>								
YEAR	ERA	W-L	APP	ΙP	Н	R	ER	BB	SO	SV	B/AVG
2018	6.00	0-0	1	3.0	2	2	2	5	5	0	.200
2017	3.38	6-4	12	61.1	36	23	23	33	66	0	.166
CAREER	₹ 3.50	6-4	13	64.1	38	25	25	38	71	0	.167

VELIZ CAREER HIGHS

Innings: 6.1, at FGCU, 3/29/2017 Hits: 6, at Virginia, 5/13/2017 [2] Runs: 7, at Virginia, 5/13/2017 [2] Earned Runs: 7, at Virginia, 5/13/2017 [2]

Strikeouts: 7, twice (last vs. FAU, 3/22/2017) **Walks**: 7, vs. Wake Forest, 5/26/2017

DATE	OPPON.	w/ı	ID.	н	R	ER	BB	K	ND
DAIL	OPPON.	W/L	IP	н		EK	ВВ	ĸ	NP
3/1	@FAU*	ND	4.0	5	2	2	2	5	79
3/7	FIU*	L	5.1	2	3	3	3	7	83
3/15	Maine*	W	5.0	1	0	0	4	6	99
3/22	FAU*	W	5.2	3	1	1	2	7	91
3/29	@FGCU*	L	6.1	3	1	1	3	4	101
4/5	St. Thomas*	W	5.1	5	2	2	1	6	93
4/12	FGCU*	ND	5.2	1	1	1	3	4	87
4/30	@BC*	L	6.0	4	4	4	3	3	107
5/7	Bethune*	W	6.0	2	1	1	2	6	96
5/13	@Virginia (2)*	L	1.2	6	7	7	3	1	52
5/19	VT (2)*	W	8.0	4	1	1	0	13	105
5/26	Wake %	W	2.1	0	0	0	7	4	64






14 EVAN McKENDRY

SO RHP

PEMBROKE PINES, FLA.

6-4, 220 LB



The McKendry Profile

B/T: R/R

High School: North Broward Prep

Career Record: 4-3
Career ERA: 4.43

Favorite Pitch: Slider

Favorite Sport (non-baseball): Football

Favorite Movie: 22 Jump Street

Favorite Actor: Kevin Hart

Favorite Band / Aritst: Drake

Favorite Athlete (non-baseball): Mike White

Favorite Baseball Player: Jose Fernandez

Major: Business / Minor: Sports Administration

True Freshman (2017)...

Made 18 appearances with seven starts in first season...Posted 4-2 record and 4.10 ERA in 63.2 innings...Compiled 64 strikeouts and held opponents to .236 average in impressive rookie campaign...63.2 innings and 64 strikeouts were third-most on team...Made career debut with 1.2 innings of relief against Rutgers (Feb. 19)...Picked up first win of career with scoreless inning of relief at FAU (March 1)...Totaled 5.0 shutout innings with six strikeouts and no walks in first start of career at FIU (March 8)...Went 7.0 innings, struck out six batters, surrendered two runs and earned second win of career in start against Maine (March 14)...Fanned six batters in 4.1 innings of relief against Wake Forest (April 2)...Threw 6.0 innings and allowed two earned runs with six strikeouts in win over FAU (April 19)...Delivered efficient outing vs. UCF (May 10), striking out seven batters in 6.0 innings, but picked up loss...Compiled career-high 10 strikeouts over career-long-tying 7.0 shutout innings vs. FGCU (May 16) in final midweek start of season...Allowed just two hits and two walks against Eagles...Started ACC Championship opener vs. Georgia Tech (May 23) in Louisville, Ky., and surrendered five runs with four strikeouts in first start against ACC competition.

High School/Prep...

Four-year varsity letterwinner...Ranked No. 236 player in high school class by Perfect Game...Finished senior season at North Broward Prep with 1.50 ERA and 74 strikeouts in 56.0 innings...Named to 2016 All-Broward First Team by Miami Herald...Recognized with first-team All-Broward 6A-2A honors by South Florida Sun Sentinel... Recorded 1.85 ERA with 66 strikeouts in 56.2 innings during junior year...2015 All-Broward second-team selection by Herald after junior season...2015 Honorable Mention All-Broward pick by Sentinel...Earned all-district recognition for final three years of high school.

Personal...

Parents are Dan and Veronica McKendry...Has one brother, Brendan, who plays baseball at Flagler College...Intends to major in School of Business...Father Dan played collegiate soccer, mother Veronica member of college swimming & diving team.

McKENDRY CAREER STATISTICS

YEAR	ERA	W-L	APP	IP	Н	R	ER	BB	SO	SV	B/AVG
2018	10.80	0-1	1	3.1	4	7	4	2	8	0	.236 .250
2017	4.10	4-2	18	63.2	57	37	29	27	64	0	.250
Career	4.43	4-3	19	67.0	61	44	33	29	72	0	.236

McKENDRY CAREER HIGHS

Innings: 7.0 twice, (last vs. FGCU, 5/16/2017)

Hits: 7, at FIU, 4/25/2017 **Runs**: 7, vs. Rutgers, 2/18/2018

Earned Runs: 5, vs. Georgia Tech, 5/23/2017 **Strikeouts**: 10. vs. FGCU. 5/16/2017


Walks: 4, vs. Georgia Tech, 5/23/2017

DATE	OPPON.	W/L	IP	Н	R	ER	BB	K	NP
2/19	Rutgers	ND	1.2	3	3	3	3	0	39
2/26	@Florida	ND	2.0	2	2	0	1	0	34
3/1	@FAU	W	1.0	1	0	0	1	0	17
3/8	@FIU*	ND	5.0	3	0	0	1	6	82
3/14	Maine*	W	7.0	5	3	2	2	6	99
3/18	@NCST	L	4.0	4	4	4	1	3	60
3/25	@UNC	ND	1.0	2	2	1	1	0	25
4/2	Wake	ND	4.1	3	3	3	0	6	63
4/8	Duke	ND	2.1	2	0	0	0	3	29
4/14	@Pitt (2)	ND	1.0	1	0	0	2	1	22
4/19	FAU*	W	6.0	4	2	2	1	6	78
4/25	@FIU*	ND	4.1	7	5	2	3	3	91
4/29	@BC	ND	2.1	1	1	0	1	3	42
5/5	Bethune	ND	3.1	2	1	1	2	3	56
5/10	UCF*	L	6.0	5	3	3	1	7	108
5/16	FGCU*	W	7.0	2	0	0	2	10	102
5/23	GT %*	ND	4.0	6	5	5	4	4	94
5/27	UNC%	ND	1.1	3	3	3	1	3	24





18 MICHAEL MEDIAVILLA SR LHP HIALEAH, FLA. 6-5, 225 LB.



The Mediavilla Profile Favorite Pitch: Fastball

B/T: R/L Favorite Sport (non-baseball): Football

High School: Mater Academy

Career Record: 18-9

Favorite Actor: The Rock

Career ERA: 3.40

Favorite Band: Zac Brown Band

*2017 PRESEASON ALL-AMERICA Favorite Athlete (non-baseball): Tom Brady

*2016 RAWLINGS ALL-AMERICA Favorite Baseball Player: Derek Jeter

*2016 ALL-ACC SECOND TEAM Major: Sports Administration / Minors: Education

Junior (2017)...

Made 16 appearances with 12 starts...Posted 4-5 record with 4.45 ERA in 60.2 innings...Struck out 56 batters and allowed 40 walks...Made first start of season against Rutgers (Feb. 19) allowing three earned runs in 3.1 innings...Surrendered two earned runs in 5.0 innings against Dartmouth (March 5)...Picked up first win of season with career-best 11 strikeouts over 6.0 innings in rubber match against Georgia Tech (March 12)...Allowed two earned runs in 5.0 innings at NC State (March 19) to pick up win...Delivered impressive start at North Carolina (March 26) to earn win for third straight outing, tossing 6.1 innings and allowing just six hits and two runs...Clinched series at Pittsburgh (April 15), surrendering just one run over 5.2 innings...Exited with no decision, but struck out 10 batters over season-long 6.2 innings against Florida State (April 22)...Made final start of season against Bethune-Cookman (May 6)...Tossed scoreless inning of relief with two strikeouts against UCF (May 10)...Made two appearances in team's series at Virginia (May 13-14)...Did not allow any runs in 1.2 innings in ACC Championship finale against North Carolina (May 27) in Louisville, Ky.

Sophomore (2016)...

Recognized with second-team All-America honors from ABCA/Rawlings after shining in first season as membe of weekend rotation...Earned third-team All-ACC honors...Recorded 11-2 record and 3.40 ERA in 18 starts...Led all pitchers with 85 strikeouts in team-high 103.1 innings...Walked 43 batters...Held opponents to .233 average, lowest among weekend starters...Became Miami's first 11-game winner since 2008...Finished home regular season schedule with 7-0 record and 1.70 ERA in regular season...Tossed at least six innings in 12 of 18 starts, and went seven innings in five starts...Earned wins over six ranked teams in regular season...Struck out career-high nine batters in start at Virginia Tech (March 12)...Helped clinch first series victory over Florida State in Tallahassee since 2008 with six innings in Game 1 of doubleheader (May 21)...Allowed just two runs in six innings in start against Seminoles at ACC Championship in Durham, N.C. (May 28)...Exited with nodecision but tossed seven strong innings with six strikeouts against Long Beach State (June 4) in NCAA Coral Gables Regional start...Struck out seven batters in career-long 7.2 innings in NCAA Super Regional start vs. Boston College (June 10)...Started College World Series opener vs. Arizona (June 18), pitched five innings

True Freshman (2015)...

Served as team's top lefthanded reliever in first season and turned in dominant campaign...Recognized with Louisville Slugger Freshman All-America honors from Collegiate Baseball Newspaper...Recorded 1.94 ERA in team-leading 37 appearances (lowest among qualifying relievers), totaling 53 strikeouts in 41.2 innings...Held opponents to paltry .182 batting average and finished with 3-2 record...53 strikeouts were most among all relievers and fifth-most on staff...Struck out more than one batter in 13 of 37 appearances...Made career debut on Opening Day vs. Rutgers (Feb. 13), tossing 0.2 innings with one strikeout...Made two relief appearances in team's series at Florida (Feb. 20-22) with three strikeouts...Set career high with four strikeouts in 2.0 clean innings of relief at North Carolina (March 28)... Tossed 2.0 innings in back-to-back NCAA Coral Gables Super Regional games vs. VCU (June 5-6) and combined to strike out five batters...Saw action in all three games of team's run at College World Series, tossing 3.2 combined innings with three combined strikeouts.

High School/Prep...

Selected by Cincinnati Reds in 40th Round of 2014 MLB First-Year Player Draft...Ranked No. 240 national high school prospect by Perfect Game...Four-year letterwinner at Mater Academy...Helped lead Mater to 2014 state championship and back-to-back district championships...Finished career with 25-4 record and 237 strikeouts.

MEDIAV	ILLA C	<u>akeek</u>	SIAII	211C2							
YEAR	ERA	W-L	APP	IP	Н	R	ER	BB	SO	SV	B/AVG
2018	0.00	0-0	1	1.0	0	0	0	0	2	0	.000
2017	4.45	4-5	16	60.2	62	45	30	40	56	0	.263
2016	3.40	11-2	18	103.1	88	42	39	43	85	0	.233
2015	1.94	3-2	37	41.2	26	13	9	19	53	0	.182
CARFFR	3.40	18-9	72	206.2	176	100	78	102	196	0	232

MEDIAVILLA CAREER HIGHS

MEDIAVILLA CADEED STATISTICS

Innings: 7.2, vs. Boston College, 6/10/2016 Hits: 9, vs. Georgia Tech, 3/12/2017 Runs: 8, at Duke, 4/16/2016 Earned Runs: 8, at Duke, 4/16/2016 Strikeouts: 11, vs. Georgia Tech, 3/12/2017 Walks: 5, twice (last vs. Duke, 4/10/2017)

DATE	OPPON.	W/L	IP	Н	R	ER	BB	K	NP
2/19	Rutgers	L	3.1	4	6	3	2	2	88
2/26	@Florida	L	4.0	5	3	3	4	6	82
3/5	Dartmouth	L	5.0+	7	5	2	2	3	90
3/12	Ga Tech	W	6.0	9	4	4	0	11	106
3/19	@NC State	W	5.0	3	4	2	4	3	86
3/26	@UNC	W	6.1	6	2	2	2	2	97
4/2	Wake	L	3.2	5	3	2	3	3	83
4/10	Duke	ND	5.2	4	2	2	5	3	97
4/15	@Pitt	W	5.2	5	1	1	2	4	76
4/22	FSU	ND	6.2	3	3	3	4	10	118
4/29	@BC	ND	3.1	5	4	3	3	2	65
5/6	Bethune	L	2.2	5	5	1	3	3	71











2018 Miami Hurricanes Baseball Overall Statistics for Miami (FL) (as of Feb 18, 2018) (All games Sorted by Batting avg)



Record: 2-1 Home: 2-1 Away: 0-0 ACC: 0-0

Player	avg	gp-gs	ab	r	h	2b	3b	hr	rbi	tb	slg%	bb	hp	so	gdp	ob%	sf	sh	sb-att	ро	а	e fld%
Danny Reyes	.727	3-3	11	4	8	4	0	1	4	15	1.364	0	1	1	0	.692	1	0	0-0	0	0	0 .000
Michael Amditis	.417	3-3	12	3	5	1	0	0	2	6	.500	0	0	2	0	.417	0	0	0-0	32	2	1 .971
Alex Toral	.286	3-3	7	2	2	1	0	1	5	6	.857	3	1	3	0	.500	1	0	1-2	24	2	2 .929
Michael Burns	.273	3-3	11	2	3	0	0	0	2	3	.273	1	0	2	0	.333	0	0	0-0	4	0	0 1.000
Raymond Gil	.200	3-3	10	3	2	1	0	0	0	3	.300	1	1	6	0	.333	0	0	0-0	2	3	0 1.000
Willy Escala	.167	3-3	12	1	2	0	0	0	0	2	.167	0	0	6	0	.167	0	0	0-0	8	9	0 1.000
Romy Gonzalez	.154	3-3	13	2	2	0	0	0	2	2	.154	1	0	4	0	.214	0	0	1-1	3	0	0 1.000
Freddy Zamora	.111	3-3	9	2	1	0	0	0	2	1	.111	2	0	0	0	.250	1	0	2-2	5	5	0 1.000
Tony Jenkins	.111	3-3	9	1	1	0	0	0	1	1	.111	5	0	3	0	.429	0	0	1-4	3	0	0 1.000
																			·			
Michael Perez	1.000	1-0	1	0	1	0	0	0	0	1	1.000	0	0	0	0	1.000	0	0	0-0	0	0	0 .000
Hunter Tackett	.000	1-0	1	0	0	0	0	0	0	0	.000	0	0	1	0	.000	0	0	0-0	0	0	0 .000
Kam Lane	.000	1-0	0	0	0	0	0	0	0	0	.000	0	0	0	0	.000	0	0	0-0	0	0	0 .000
Totals	.281	3	96	20	27	7	0	2	18	40	.417	13	3	28	0	.374	3	0	5-9	81	29	4 .965
Opponents	.200	3	100	13	20	3	1	0	8	25	.250	18	1	31	1	.325	1	0	1-3	75	19	4 .959

LOB - Team (20), Opp (26). DPs turned - Team (1), Opp (1).

(All games Sorted by Earned run avg)

Player	era	w-l	арр д	c	g sho	sv	ip	h	r	er	bb	so	2b	3b	hr l	b/avg	wp	hp	bk s	fa s	ha
Daniel Federman	0.00	0-0	2 (0/0	0	4.2	2	0	0	2	3	0	1	0	.118	0	0	0	0	0
Andrew Cabezas	0.00	0-0	2 (0/0	1	3.0	1	0	0	2	2	0	0	0	.100	0	0	0	0	0
Jeb Bargfeldt	1.80	1-0	1 1		0/0	0	5.0	6	1	1	1	5	0	0	0	.300	0	0	0	0	0
Greg Veliz	6.00	0-0	1 1		0/0	0	3.0	2	2	2	5	5	0	0	0	.200	2	1	0	0	0
Evan McKendry	10.80	0-1	1 1		0/0	0	3.1	4	7	4	2	8	1	0	0	.250	1	0	0	0	0
Frankie Bartow	0.00	0-0	1 (0/0	0	1.2	2	0	0	0	2	0	0	0	.286	0	0	0	0	0
Michael Mediavilla	0.00	0-0	1 (0/0	0	1.0	0	0	0	0	2	0	0	0	.000	0	0	0	0	0
Daniel Epstein	0.00	0-0	1 (0/0	0	1.0	0	0	0	1	0	0	0	0	.000	0	0	0	0	0
Cooper Hammond	3.38	1-0	2 (0/0	0	2.2	2	1	1	0	2	2	0	0	.200	0	0	0	0	0
Jeremy Cook	10.80	0-0	2 (0/0	0	1.2	1	2	2	5	2	0	0	0	.250	1	0	0	1_	0
Totals	3.33	2-1	3 :		0/0) 1	27.0	20	13	10	18	31	3	1	0	.200	4	1	0	1	0
Opponents	5.76	1-2	3 :		0/0) 1	25.0	27	20	16	13	28	7	0	2	.281	4	3	0	3	0

PB - Team (2), Amditis, M. 2, Opp (2). Pickoffs - Team (1), Veliz, G. 1, Opp (1).









2017 Miami Hurricanes Baseball Overall Statistics for Miami (FL) (as of May 28, 2017) (All games Sorted by Batting avg)



Record: 31-27 Home: 20-13 Away: 9-13 Neutral: 2-1 ACC: 16-13

Player	avg	gp-gs	ab	r	h	2b	3b	hr	rbi	tb	slg%	bb	hp	so	gdp	ob%	sf	sh	sb-att	ро	а	e	fld%
Carl Chester	.281	58-58	224	41	63	13	1	4	30	90	.402	24	7	21	3	.367	1	4	8-14	152	2	1	.994
Romy Gonzalez	.265	58-58	223	37	59	9	1	11	38	103	.462	27	1	58	4	.344	2	1	13-16	122	132	9	.966
Johnny Ruiz	.255	46-45	153	26	39	9	1	4	23	62	.405	41	0	59	3	.412	0	4	4-5	54	91	5	.967
Michael Burns	.247	54-48	182	24	45	8	2	4	32	69	.379	17	4	30	0	.322	2	4	3-8	90	2	4	.958
Nico Baldor	.239	34-14	67	4	16	3	0	0	3	19	.284	8	1	17	2	.325	1	2	0-0	24	1	1	.962
James Davison	.234	55-45	167	27	39	2	2	0	11	45	.269	18	9	49	2	.340	0	13	14-19	106	2	2	.982
Randy Batista	.213	35-25	94	18	20	3	0	1	15	26	.277	19	2	29	2	.357	0	4	0-2	23	21	3	.936
Hunter Tackett	.212	35-30	104	15	22	3	0	3	17	34	.327	13	6	31	1	.331	1	1	1-3	16	1	0	1.000
Christopher Barr	.210	52-45	143	18	30	7	1	0	14	39	.273	30	6	29	5	.369	0	7	0-1	370	26	4	.990
Edgar Michelangeli	.208	53-52	168	22	35	2	0	5	22	52	.310	29	3	54	2	.332	2	5	2-3	31	77	13	.893
Joe Gomez	.205	54-51	151	20	31	2	0	3	17	42	.278	20	10	36	3	.337	0	9	1-1	398	41	4	.991
											i									i			
Michael Amditis	.357	6-5	14	1	5	1	0	0	3	6	.429	2	0	2	0	.438	0	0	0-0	33	1	2	.944
Brandon Gali	.229	29-20	70	8	16	2	1	0	10	20	.286	4	1	16	1	.280	0	2	4-5	38	50	5	.946
Barry Buchowski	.121	19-9	33	3	4	1	0	0	1	5	.152	3	5	16	0	.293	0	0	1-1	8	1	0	1.000
Gregory Veliz	.108	15-11	37	1	4	0	1	0	1	6	.162	3	3	14	0	.233	0	0	0-0	39	10	4	.925
Michael Perez	.077	8-2	13	0	1	0	0	0	1	1	.077	1	0	3	0	.143	0	0	0-0	2	0	4	.333
Alex Sanchez	.000	14-4	14	3	0	0	0	0	2	0	.000	5	0	7	0	.250	1	0	1-1	24	1	0	1.000
Totals	.231	58	1857	268	429	65	10	35	240	619	.333	264	58	471	28	.343	10	56	52-79	1553	542	67	.969
Opponents	.235	58	1936	269	455	82	7	45	246	686	.354	238	48	463	30	.330	24	34	47-54	1537	614	62	.972

LOB - Team (441), Opp (459). DPs turned - Team (35), Opp (38). CI - Team (1), Gomez, J. 1, Opp (1).

(All games Sorted by Earned run avg)

Player	era	w-l	app gs	cg	sho	sv	ip	h	r	er	bb	so	2b	3b	hr l	b/avg	wp	hp	bk s	fa s	sha_
Andrew Cabezas	2.15	5-3	35 0	0	0/3	3	62.2	52	24	15	23	80	8	1	2	.221	4	6	0	0	5
Jeb Bargfeldt	2.28	7-3	15 15	1	0/3	0	87.0	62	24	22	29	61	9	1	12	.198	1	4	0	1	2
Gregory Veliz	3.38	6-4	12 11	0	0/0	0	61.1	36	23	23	33	66	7	1	2	.166	4	10	0	1	1
Evan McKendry	4.10	4-2	18 7	0	0/1	0	63.2	57	37	29	27	64	11	0	9	.236	3	6	2	3	7
Michael Mediavilla	4.45	4-5	16 12	0	0/0	0	60.2	62	45	30	40	56	13	0	6	.263	9	3	3	5	7
Jesse Lepore	4.83	1-6	15 13	0	0/1	0	69.0	64	47	37	31	56	12	2	6	.251	6	10	1	4	6
Cooper Hammond	0.00	0-0	5 0	0	0/0	0	4.1	5	0	0	0	3	2	0	0	.278	0	0	0	0	0
Daniel Epstein	2.08	0-0	4 0	0	0/0	0	4.1	3	1	1	2	2	0	0	1	.176	0	1	0	0	0
Frankie Bartow	3.60	1-3	28 0	0	0/4	12	30.0	38	18	12	10	19	6	1	2	.306	2	1	0	3	1
Albert Maury Jr.	3.62	3-1	25 0	0	0/0	0	27.1	26	12	11	15	16	3	1	0	.274	3	3	0	6	4
Ryan Guerra	4.72	0-0	10 0	0	0/0	0	13.1	13	7	7	5	5	2	0	2	.265	0	1	0	1	0
Keven Pimentel	5.40	0-0	15 0	0	0/1	0	23.1	23	15	14	14	20	5	0	1	.256	4	2	0	0	1
Daniel Rivero	8.38	0-0	7 0	0	0/0	0	9.2	10	9	9	6	13	2	0	1	.263	3	1	0	0	0
Mason Studstill	18.00	0-0	1 0	0	0/0	0	1.0	1	2	2	1	2	0	0	1	.250	0	0	0	0	0
Michael Perez	99.00	0-0	2 0	0	0/0	0	0.0	3	5	5	2	0	2	0	0	1.000	0	0	0	0	0
Totals	3.77	31-27	58 58	1	4/4	15	517.2	455	269	217	238	463	82	7	45	.235	39	48	6	24	34
Opponents	4.11	27-31	58 58	1	6/5	10	512.1	429	268	234	264	471	65	10	35	.231	46	58	5	10	56

PB - Team (10), Gomez, J. 5, Sanchez, A. 2, Buchowski, B 2, Amditis, M. 1, Opp (9). Pickoffs - Team (8), Bargfeldt, J 3, Mediavilla 2, Lepore, J. 2, Cabezas, A. 1, Opp (6).











2017 Miami Hurricanes Baseball Conference statistics for Miami (FL) (as of May 20, 2017) (ACC games only Sorted by Batting avg)



Record: 16-13 Home: 9-5 Away: 7-8 ACC: 16-13

Player	avg	gp-gs	ab	r	h	2b	3b	hr	rbi	tb	slg%	bb	hp	so	gdp	ob%	sf	sh	sb-att	ро	а	е	fld%
Carl Chester	.325	29-29	117	24	38	13	0	1	20	54	.462	9	2	10	2	.380	1	3	5-6	80	0	0	1.000
Michael Burns	.293	27-25	92	13	27	5	1	3	23	43	.467	10	2	14	0	.371	1	4	0-2	53	1	2	.964
Johnny Ruiz	.273	21-20	66	14	18	3	0	3	14	30	.455	22	0	26	2	.455	0	3	1-1	35	53	3	.967
Romy Gonzalez	.261	29-29	115	14	30	2	1	4	16	46	.400	12	0	27	1	.326	2	0	6-8	60	58	6	.952
James Davison	.253	29-24	91	19	23	2	1	0	3	27	.297	9	5	25	0	.352	0	7	7-12	57	1	2	.967
Christopher Barr	.237	26-23	76	11	18	7	1	0	8	27	.355	11	2	15	4	.348	0	5	0-1	180	18	2	.990
Edgar Michelangeli	.222	24-24	81	9	18	0	0	4	13	30	.370	11	1	25	1	.319	1	3	0-0	20	30	6	.893
Joe Gomez	.221	29-29	77	9	17	1	0	2	9	24	.312	11	8	16	1	.375	0	7	1-1	209	17	1	.996
Randy Batista	.203	18-16	59	11	12	1	0	1	7	16	.271	8	2	18	1	.319	0	2	0-0	9	6	2	.882
Hunter Tackett	.267	15-12	45	11	12	2	0	2	10	20	.444	3	3	13	0	.353	0	1	0-1	2	0	0	1.000
Nico Baldor	.257	17-7	35	2	9	1	0	0	2	10	.286	3	0	7	2	.308	1	2	0-0	17	1	1	.947
Brandon Gali	.243	15-10	37	5	9	1	1	0	5	12	.324	2	1	11	0	.300	0	1	2-2	19	28	3	.940
Gregory Veliz	.158	8-5	19	1	3	0	1	0	1	5	.263	1	2	6	0	.273	0	0	0-0	4	2	2	.750
Barry Buchowski	.056	12-5	18	1	1	0	0	0	0	1	.056	2	4	11	0	.292	0	0	1-1	0	0	0	.000
Alex Sanchez	.000	9-2	12	0	0	0	0	0	1	0	.000	1	0	5	0	.071	1	0	0-0	13	0	0	1.000
Michael Perez	.000	6-1	9	0	0	0	0	0	0	0	.000	1	0	3	0	.100	0	0	0-0	0	0	2	.000
Totals	.248	29	949	144	235	38	6	20	132	345	.364	116	32	232	14	.347	7	38	23-35	774	253	33	.969
Opponents	.242	29	984	142	238	47	3	22	132	357	.363	113	22	219	13	.330	13	16	22-26	776	311	33	.971

LOB - Team (222), Opp (233). DPs turned - Team (15), Opp (18). CI - Team (1), Gomez, J. 1.

(ACC games only Sorted by Earned run avg)

Player	era	w-l	app gs	cg	sho	sv	ip	h	r	er	bb	so	2b	3b	hr	b/avg	wp	hp	bk s	sfa s	sha_
Jeb Bargfeldt	1.63	6-2	10 10	1	0/3	0	60.2	37	12	11	19	43	7	1	4	.172	1	1	0	1	2
Andrew Cabezas	2.48	2-3	18 0	0	0/2	1	32.2	31	14	9	9	38	6	0	2	.250	2	4	0	0	4
Michael Mediavilla	4.40	4-1	10 8	0	0/0	0	43.0	40	26	21	26	38	8	0	5	.245	4	2	1	2	6
Jesse Lepore	7.53	0-3	9 8	0	0/0	0	34.2	39	37	29	22	24	10	1	3	.283	6	7	1	3	2
Cooper Hammond	0.00	0-0	2 0	0	0/0	0	2.0	2	0	0	0	2	2	0	0	.250	0	0	0	0	0
Ryan Guerra	1.86	0-0	6 0	0	0/0	0	9.2	7	2	2	3	5	1	0	1	.206	0	0	0	1	0
Daniel Epstein	2.70	0-0	3 0	0	0/0	0	3.1	2	1	1	2	1	0	0	1	.154	0	1	0	0	0
Albert Maury Jr.	4.15	3-0	13 0	0	0/0	0	13.0	13	6	6	6	11	1	1	0	.277	1	1	0	4	0
Evan McKendry	4.80	0-1	6 0	0	0/1	0	15.0	14	10	8	5	16	4	0	3	.233	1	2	0	0	1
Daniel Rivero	5.40	0-0	3 0	0	0/0	0	5.0	6	3	3	2	4	1	0	0	.300	3	1	0	0	0
Frankie Bartow	5.54	0-1	12 0	0	0/3	7	13.0	19	8	8	4	10	3	0	1	.333	1	1	0	2	0
Gregory Veliz	6.89	1-2	3 3	0	0/0	0	15.2	14	12	12	6	17	1	0	1	.237	1	0	0	0	0
Keven Pimentel	8.71	0-0	8 0	0	0/1	0	10.1	14	11	10	9	10	3	0	1	.304	3	2	0	0	1
Totals	4.19	16-13	29 29	1	3/3	8	258.0	238	142	120	113	219	47	3	22	.242	23	22	2	13	16
Opponents	4.42	13-16	29 29	1	1/0	5	258.2	235	144	127	116	232	38	6	20	.248	21	32	1	7	38

PB - Team (2), Sanchez, A. 1, Gomez, J. 1, Opp (4). Pickoffs - Team (2), Lepore, J. 1, Mediavilla 1, Opp (4).











2018 Miami Hurricanes Baseball Game Results for Miami (FL) (as of Feb 20, 2018) (All games)



Date	Opponent		Score	Inns	Overall	ACC	Pitcher of record	Attend	Time
Feb 16, 2018	RUTGERS	W	7-1	9	1-0-0	0-0-0	Bargfeldt, J (W 1-0)	3001	3:14
Feb 17, 2018	RUTGERS	W	8-5	9	2-0-0	0-0-0	Hammond, C. (W 1-0)	2750	3:56
Feb 18, 2018	RUTGERS	L	5-7	9	2-1-0	0-0-0	McKendry, E. (L 0-1)	2257	3:22

() extra inning game









2018 Miami Hurricanes Baseball Games Summary for Miami (FL) (as of Feb 20, 2018) (All games)



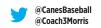
Score by innings	1	2	3	4	5	6	7	8	9	Total
Miami (FL)	1	6	10	2	1	0	0	0	0	20
Opponènts	1	2	0	7	1	2	0	0	0	13

-			_	_		_		-	•		
	Ī	Non-Co Hor Aw Ne D Nig Vs Le Vs Rig 1-Ri 2-Ri 5+Ri	when Over Over Over Over Over Over Over Over	all ce ce es es ite es er er es es es gs	2-1 0-0 2-1 2-1 0-0 0-0 0-1 2-0 0-1 2-0 0-1 1-0 0-0		Oppon	After After After Hit 0 h 1 2+ h ent 0 h	6 leadi traili 7 leadi traili traili traili tri ome ru home ru ome ru	ng ed ng ng ed ng ed ns un ns	2-0 0-1 0-0 2-0 0-1 0-0 2-0 0-1 0-0 0-1 2-0 0-0
			0-2 ru 3-5 ru 6-9 ru 10+ ru	ns ns	0-0 0-1 2-0 0-0		••	Mad	2+ H e 0 erro 1 err 2+ erro	Rs ors or	0-0 1-0 1-0 0-1
	Ор		0-2 ru 3-5 ru 6-9 ru 10+ ru	ns ns	1-0 1-0 0-1 0-0		Ор	p. mad	e 0 erro 1 erro 2+ erro	ors or	0-0 2-0 0-1
				lst rst	0-1 1-0 0-1 2-0			-hit by	oppone oppone s are ti	ent	1-1 0-0 1-0
Record Runs W-L	d when 0 0-0	team 1 0-0	scores 2 0-0	3 0-0	4 0-0	5 0-1	6 0-0	7 1-0	8 1-0	9 0-0	10+ 0-0
Runs W-L	d when 0 0-0	1 1-0	2 0-0	3 0-0	4 0-0	5 1-0	6 0-0	7 0-1	8 0-0	9 0-0	10+ 0-0
Record Inn. W-L	1 0-1	leadin 2 1-1	1g afte 3 2-1	r: 4 2-0	5 2-0	6 2-0	7 2-0	8 2-0			
Record Inn. W-L	1 1-0	trailin 2 1-0	g afte 3 0-0	r: 4 0-1	5 0-1	6 0-1	7 0-1	8 0-1			
Record Inn. W-L	1 1-0	tied a 2 0-0	fter: 3 0-0	4 0-0	5 0-0	6 0-0	7 0-0	8 0-0			

Current losing streak: 1 Longest winning streak: 2 Longest losing streak: 1

Home attendance : 8008 (3 dates avg = 2669) Away attendance : 0 (0 dates avg = 0) Total attendance: 8008 (3 dates avg = 2669)









2018 Miami Hurricanes Baseball Miscellaneous Stats for Miami (FL) (as of Feb 20, 2018) (All games)



Multiple Hit Games	2	3	4	5+	Total
Danny Reyes	1	2	-	-	3
Michael Amditis	2	-	-	-	2
Raymond Gil	1	-	-	-	1
Alex Toral	1	-	-	-	1
TEAM	5	2	0	0	7

Multiple RBI Games	2	3	4	5+	Total
Danny Reyes	-	1	-	-	1
Alex Toral	-	1	-	-	1
Michael Burns	1	-	-	-	1
TEAM	1	2	0	0	3

Hitting Streaks	Longest	Current
Danny Reyes	3	3
Michael Amditis	3	3
Michael Burns	3	3
Romy Gonzalez	2	-
Freddy Zamora	1	1
Raymond Gil	1	1
Tony Jenkins	1	-
Michael Perez	1	1
Willy Escala	1	1
Alex Toral	1	-

Reached Base Streaks	Longest	Current
Michael Amditis	3	3
Alex Toral	3	3
Michael Burns	3	3
Raymond Gil	3	3
Danny Reyes	3	3
Tony Jenkins	3	3
Freddy Zamora	2	2
Romy Gonzalez	2	-
Willy Escala	1	1
Michael Perez	1	1





2018 Miami Hurricanes Baseball Team Game-by-Game for Miami (FL) (as of Feb 20, 2018) Batting (All games)

Date	Opponent	ab	r	h	rbi	2b	3b	hr	tb	bb	ibb	sb	CS	hbp	sac	sf	gdp	k	ро	а	е	lob	avg
Feb 16	RUTGERS	27	7	6	7	1	0	1	10	6	0	1	1	1	0	2	0	9	27	9	1	5	.222
Feb 17	RUTGERS	33	8	10	8	4	0	1	17	5	0	2	1	2	0	0	0	8	27	10	0	8	.267
Feb 18	RUTGERS	36	5	11	3	2	0	0	13	2	0	2	2	0	0	1	0	11	27	10	3	7	.281
Totals		96	20	27	18	7	0	2	40	13	0	5	4	3	0	3	0	28	81	29	4	20	281

2018 Miami Hurricanes Baseball Team Game-by-Game for Miami (FL) (as of Feb 20, 2018) Pitching (All games)

Date	Opponent	ip	h	r	er	bb	SO	2b	3b	hr	wp	bk	hbp	dp	ibb	score	W-l	SV	era
Feb 16	RUTGERS	9.0	6	1	1	4	9	0	0	0	0	0	0	1	0	7-1	1-0	0	1.00
Feb 17	RUTGERS	9.0	8	5	5	9	11	2	0	0	3	0	1	0	0	8-5	2-0	1	3.00
Feb 18	RUTGERS	9.0	6	7	4	5	11	1	1	0	1	0	0	0	0	5-7	2-1	1	3.33
Totals		27.0	20	13	10	18	31	3	1	0	4	0	1	1	0	20-13	2-1	1	3.33







2018 Miami Hurricanes Baseball Rutgers at #24 Miami (FL)

Feb 16, 2018 at Coral Gables, Fla. (Alex Rodriguez Park)



Rutgers 1 (0-1)

Miami (FL) 7 (1-0)

Player	ab	r	h	rbi	bb	so	ро	а	lob	Player	ab	r	h	rbi	bb	so	ро	а	lob
Nyisztor, Mike If	5	0	1	0	0	1	2	0	1	Tony Jenkins dh	2	0	0	0	2	1	0	0	0
Harris, Jawuan cf	3	0	1	0	1	0	1	0	0	Willy Escala 2b	4	0	1	0	0	2	4	5	2
Matera, Nick c	4	0	1	0	0	1	10	1	4	Romy Gonzalez rf	3	1	1	1	1	2	1	0	0
Folinusz, Chris 1b	3	0	0	0	1	2	2	0	0	Danny Reyes If	3	2	2	3	0	0	0	0	0
Sclafani, Carmen 3b	4	1	1	0	0	2	0	1	2	Kam Lane If	0	0	0	0	0	0	0	0	0
Freeman, Milo dh	4	0	0	0	0	1	0	0	0	Michael Burns cf	3	1	1	0	1	0	1	0	2
Welsh, Kevin ss	3	0	1	0	1	0	1	2	0	Raymond Gil 3b	3	1	0	0	1	2	1	0	0
Bowerbank, Luke rf	3	0	1	1	0	0	2	0	0	Alex Toral 1b	2	0	0	1	1	1	10	0	0
Blum, Kevin ph	1	0	0	0	0	0	0	0	0	Michael Amditis c	4	1	1	1	0	1	9	0	0
DiGeorgio, Dan 2b	2	0	0	0	0	2	4	0	2	Freddy Zamora ss	3	1	0	1	0	0	1	2	1
Martinez, Mike ph	1	0	0	0	0	0	2	0	0	Jeb Bargfeldt p	0	0	0	0	0	0	0	2	0
McNamara, Tyler rf	0	0	0	0	1	0	0	0	0	Daniel Federman p	0	0	0	0	0	0	0	0	0
O'Reilly, John p	0	0	0	0	0	0	0	1	0	Michael Mediavilla p	0	0	0	0	0	0	0	0	0
Reardon, Eric p	0	0	0	0	0	0	0	1	0	Daniel Epstein p	0	0	0	0	0	0	0	0	0
Genuario, Tommy p	0	0	0	0	0	0	0	0	0	Totals	27	7	6	7	6	9	27	9	5
Totals	33	1	6	1	4	9	24	6	9										

Score by Innings	1	2	3	4	5	6	7	8	9	R	Н	E
Rutgers	0	1	0	0	0	0	0	0	0	1	6	1
Miami (FL)	0	3	2	2	Ω	0	0	Ω	Χ	7	6	1

E - O'Reilly; Amditis, M.. DP - Miami (FL) 1. LOB - Rutgers 9; Miami (FL) 5. 2B - Reyes, D.. HR - Reyes, D.. HBP - Toral, A.. SF - Reyes, D.; Zamora, F.. SB - Gonzalez, R.. CS - Jenkins, T..


Rutgers	ip	h	r	er	bb	so	ab	bf	np	Miami (FL)	ip	h	r	er	bb	so	ab	bf	np
O'Reilly, John	3.0	5	7	5	3	3	13	18	80	Jeb Bargfeldt	5.0	6	1	1	1	5	20	21	85
Reardon, Eric	3.0	1	0	0	3	3	8	12	55	Daniel Federman	2.0	0	0	0	2	2	7	9	34
Genuario, Tommy	2.0	0	0	0	0	3	6	6	27	Michael Mediavilla	1.0	0	0	0	0	2	3	3	10
										Daniel Epstein	1.0	0	0	0	1	0	3	4	13

Win - Bargfeldt, J (1-0). Loss - O'Reilly (0-1). Save - None.

WP - O'Reilly. HBP - by O'Reilly (Toral, A.). PB - Amditis, M.. Pitches/strikes: O'Reilly 80/45; Reardon 55/30; Genuario 27/18; Bargfeldt, J 85/59; Federman, D. 34/19; Mediavilla 10/9; Epstein, D. 13/7.

Umpires - HP: Damien Beal 1B: Jeff Gosney 2B: Cory Gottsegen 3B: Ryan Additon

Start: 7:00 p.m Time: 3:14 Attendance: 3001











2018 Miami Hurricanes Baseball Rutgers at #24 Miami (FL)





Rutgers 5 (0-2)

Miami (FL) 8 (2-0)

Player	ab	r	h	rbi	bb	so	ро	а	lob	Player	ab	r	h	rbi	bb	so	ро	а	lob
Nyisztor, Mike 1b	1	1	1	0	0	0	2	0	0	Tony Jenkins cf	3	1	1	1	2	1	1	0	2
Freeman, Milo 1b	2	0	1	0	1	1	4	0	0	Willy Escala 2b	5	0	0	0	0	3	3	2	2
Harris, Jawuan cf	2	0	0	1	2	0	1	0	0	Romy Gonzalez rf	5	1	1	1	0	0	2	0	0
Matera, Nick c	3	1	1	0	2	0	8	1	3	Danny Reyes dh	4	1	3	0	0	0	0	0	0
Folinusz, Chris dh	3	0	0	1	1	3	0	0	2	Michael Burns If	4	1	1	2	0	1	1	0	1
Walker, Kyle ph	1	0	0	0	0	0	0	0	0	Alex Toral 1b	3	2	2	3	1	1	7	1	0
Sclafani, Carmen 3b	5	0	1	1	0	3	0	0	0	Raymond Gil 3b	3	1	0	0	0	2	0	1	3
Martinez, Mike rf	4	0	1	0	1	2	2	0	1	Michael Amditis c	4	1	2	1	0	0	12	1	0
Welsh, Kevin ss	5	0	1	0	0	2	3	2	4	Freddy Zamora ss	2	0	0	0	2	0	1	1	0
Bowerbank, Luke If	4	1	0	0	1	0	2	0	2	Greg Veliz p	0	0	0	0	0	0	0	2	0
DiGeorgio, Dan 2b	3	2	2	0	1	0	2	1	0	Cooper Hammond p	0	0	0	0	0	0	0	1	0
Brito, Serafino p	0	0	0	0	0	0	0	1	0	Jeremy Cook p	0	0	0	0	0	0	0	0	0
Gerace, Kyle p	0	0	0	0	0	0	0	0	0	Frankie Bartow p	0	0	0	0	0	0	0	1	0
Murray, Tevin p	0	0	0	0	0	0	0	0	0	Andrew Cabezas p	0	0	0	0	0	0	0	0	0
Wares, Ryan p	0	0	0	0	0	0	0	0	0	Totals	33	8	10	8	5	8	27	10	8
Totals	33	5	8	3	9	11	24	5	12										

Score by Innings	1	2	3	4	5	6	7	8	9	R	Н	E
Rutgers	1	1	0	0	1	2	0	0	0	5	8	1
Miami (FL)	0	Ω	7	0	1	Ω	Ο	Ω	Χ	8	10	0

E - Harris(1). LOB - Rutgers 12; Miami (FL) 8. 2B - Matera(1); Sclafani(1); Reyes, D. 2(3); Toral, A.(1); Amditis, M.(1). HR - Toral, A.(1). HBP - Nyisztor; Reyes, D.; Gil, R.. SF - Harris(1). SB - DiGeorgio(1); Jenkins, T.(1); Toral, A.(1). CS - Jenkins, T.(2).

Rutgers	ip	h	r	er	bb	so	ab	bf	np	<u>)</u>	Miami (FL)	ip	h	r	er	bb	so	ab	bf	np
Brito, Serafino	2.2	6	7	7	3	2	13	18	70)	Greg Veliz	3.0	2	2	2	5	5	10	16	84
Gerace, Kyle	3.0	4	1	1	1	4	13	14	49)	Cooper Hammond	1.2	2	1	1	0	2	7	7	28
Murray, Tevin	0.0	0	0	0	1	0	0	1	6	5	Jeremy Cook	1.0	1	2	2	3	1	3	7	31
Wares, Ryan	2.1	0	0	0	0	2	7	7	31		Frankie Bartow	1.2	2	0	0	0	2	7	7	28
											Andrew Cabezas	1.2	1	0	0	1	1	6	7	28

Win - Hammond, C. (1-0). Loss - Brito (0-1). Save - Cabezas, A. (1). WP - Gerace(1); Veliz, G. 2(2); Cook, J.(1). HBP - by Veliz, G. (Nyisztor); by Brito (Reyes, D.); by Brito (Gil, R.). PB - Matera(1). Pitches/strikes: Brito 70/37; Gerace 49/30; Murray 6/2; Wares 31/20; Veliz, G. 84/50; Hammond, C. 28/18; Cook, J. 31/16; Bartow, F. 28/20; Cabezas, A. 28/14.

Umpires - HP: Jeff Gosney 1B: Cory Gottsegen 2B: Ryan Additon 3B: Damien Beal

Start: 7:02 p.m Time: 3:56 Attendance: 2750

Murray faced 1 batter in the 6th.









2018 Miami Hurricanes Baseball Rutgers at #24 Miami (FL)

Feb 18, 2018 at Coral Gables, Fla. (Alex Rodriguez Park)



Rutgers 7 (1-2)

Miami (FL) 5 (2-1)

Player	ab	r	h	rbi	bb	so	ро	а	lob
Harris, Jawuan cf	5	0	0	0	0	3	0	0	2
Welsh, Kevin ss	5	1	1	0	0	1	2	2	0
Matera, Nick dh	4	1	0	0	1	1	0	0	1
Folinusz, Chris 1b	3	1	0	0	1	0	6	0	0
Martinez, Mike rf	3	1	0	1	1	1	1	0	0
Bowerbank, Luke If	4	0	1	0	0	2	3	0	0
Walker, Kyle 3b	3	1	2	1	1	1	2	3	0
McNamara, Tyler c	3	1	0	1	1	1	11	2	0
DiGeorgio, Dan 2b	4	1	2	1	0	1	2	0	2
Rutkowski, Harry p	0	0	0	0	0	0	0	1	0
Heatter, Eric p	0	0	0	0	0	0	0	0	0
Blum, Karl p	0	0	0	0	0	0	0	0	0
Totals	34	7	6	4	5	11	27	8	5

Player	ab	r	h	rbi	bb	so	ро	а	lob
Tony Jenkins cf	4	0	0	0	1	1	2	0	0
Willy Escala 2b	3	1	1	0	0	1	1	2	1
Hunter Tackett ph/rf	1	0	0	0	0	1	0	0	0
Michael Perez ph	1	0	1	0	0	0	0	0	0
Romy Gonzalez rf/2b	5	0	0	0	0	2	0	0	1
Danny Reyes dh	4	1	3	1	0	1	0	0	0
Michael Burns If	4	0	1	0	0	1	2	0	0
Alex Toral 1b	2	0	0	1	1	1	7	1	2
Michael Amditis c	4	1	2	0	0	1	11	1	0
Raymond Gil 3b	4	1	2	0	0	2	1	2	2
Freddy Zamora ss	4	1	1	1	0	0	3	2	1
Evan McKendry p	0	0	0	0	0	0	0	0	0
Daniel Federman p	0	0	0	0	0	0	0	1	0
Cooper Hammond p	0	0	0	0	0	0	0	0	0
Jeremy Cook p	0	0	0	0	0	0	0	1	0
Andrew Cabezas p	0	0	0	0	0	0	0	0	0
Totals	36	5	11	3	2	11	27	10	7

Score by Innings	1	2	3	4	5	6	7	8	9	R	Н	E
Rutgers	0	0	0	7	0	0	0	0	0	7	6	2
Miami (FL)	1	3	1	0	0	0	0	0	0	5	11	3

E - Welsh(1); DiGeorgio(1); Toral, A. 2(2); Federman, D.(1). DP - Rutgers 1. LOB - Rutgers 5; Miami (FL) 7. 2B - DiGeorgio(1); Reyes, D.(4); Gil, R.(1). 3B - Walker(1). SF - Toral, A.(1). SB - Zamora, F. 2(2). CS - Martinez(1); Bowerbank(1); Jenkins, T.(3); Toral, A.(1).

Rutgers	ip	h	r	er	bb	so	ab	bf	np
Rutkowski, Harry	4.0	7	5	3	1	3	18	20	79
Heatter, Eric	4.0	3	0	0	1	8	14	15	65
Blum, Karl	1.0	1	0	0	0	0	4	4	20

Miami (FL)	ip	h	r	er	bb	so	ab	bf	np
Evan McKendry	3.1	4	7	4	2	8	16	18	67
Daniel Federman	2.2	2	0	0	0	1	10	10	48
Cooper Hammond	1.0	0	0	0	0	0	3	3	5
Jeremy Cook	0.2	0	0	0	2	1	1	3	15
Andrew Cabezas	1.1	0	0	0	1	1	4	5	26

Win - Heatter (1-0). Loss - McKendry, E. (0-1). Save - Blum, Ka. (1).

WP - Rutkowski 2; McKendry, E.. PB - McNamara(1); Amditis, M.(2). Pitches/strikes: Rutkowski 79/48; Heatter 65/42; Blum, Ka. 20/10; McKendry, E. 67/45; Federman, D. 48/30; Hammond, C. 5/4; Cook, J. 15/5; Cabezas, A. 26/14.

Umpires - HP: Cory Gottsegen 1B: Ryan Additon 2B: Damien Beal 3B: Jeff Gosney

Start: 1:02 p.m Time: 3:22 Attendance: 2257



