



### 2011 University of Miami Volleyball Match Notes

### Week 15 — Northern Illinois, Iowa State, UW-Milwaukee (NCAA Tournament)

25-23, 25-16, 25-19

6 p.m.

Volleyball Contact: Bryan J. Harvey 305.284.3249 (office) • 305.301.9826 (cell) • bharvey@miami.edu (e-mail) Social Media: hurricanesports.com • twitter.com/hurricanesports • facebook.com/miamihurricanes

### **2011 SCHEDULE AND RESULTS (25-4, 16-4 ACC)**

AU	IGUST		
21	Alumni Match (exhibition)	W, 5-0	25-11, 25-10, 25-9, 25-20, 15-7
	Tiger Classic		
26	vs. Jacksonville State	W. 3-0	25-19, 25-18, 25-14
27	vs. Louisiana-Lafayette	W, 3-0	25-19, 25-16, 25-16
27	at LSU	W, 3-0	27-25, 13-25, 16-25, 25-22, 15-8
٥.	DTEMPED	, -	·, · ·, · ·, · ·, · ·
9E	PTEMBER		
	Pepperdine Asics Classic		
2	vs. UC Santa Barbara	W, 3-0	25-19, 25-23, 25-22
3	vs. Georgia	W, 3-0	25-19, 25-13, 27-25
3	at Pepperdine	W, 3-1	18-25, 25-23, 25-21, 25-23
	Hurricane Invitational		
8	Florida A&M	W, 3-0	25-13, 25-18, 25-14
9	Auburn	W, 3-0	25-14, 25-22, 25-16
10	#18 Oklahoma	W, 3-1	17-25, 25-17, 26-24, 25-19
14	at Florida State*	L, 0-3	23-25, 21-25, 18-25
23	at Virginia Tech*	W, 3-0	25-23, 25-20, 25-20
25	at Virginia*	W, 3-0	25-20, 25-14, 25-22
30	Wake Forest*	W, 3-0	25-18, 25-16, 25-23
00	CTOBER		
2	Duke*	W, 3-0	25-22, 26-24, 25-20
7	at NC State*	W, 3-0	25-16, 19-25, 23-25, 27-25, 15-12
9	at North Carolina*	vv, 3-2 L, 2-3	29-31, 23-25, 25-19, 27-25, 11-15
9 14	Clemson*	L, 2-3 W, 3-0	25-13, 25-22, 25-19, 27-25, 11-16 25-13, 25-22, 25-22
16	Georgia Tech*	L, 1-3	25-13, 25-22, 25-22
21	at Boston College*	W, 3-1	26-24, 25-16, 16-25, 25-15
23	at Maryland*	w, 3-1 W, 3-1	25-20, 22-25, 25-13, 25-23
	*		
28	Virginia*	W, 3-0	25-18, 25-189, 25-16

NOVEMBER	

Virginia Tech\*

_			-
4	North Carolina*	W, 3-1	25-21, 25-21, 25-27, 25-20
6	NC State*	W, 3-0	27-25, 25-19, 25-20
10	at Duke*	W, 3-0	25-12, 25-16, 25-15
12	at Wake Forest*	W, 3-1	22-25, 25-16, 25-23, 25-17
18	at Georgia Tech*	W, 3-2	22-25, 25-20, 20-25, 25-15, 15-11
19	at Clemson*	L, 2-3	25-23, 16-25, 25-22, 23-25, 10-15
26	Florida State*	W, 3-1	25-16, 33-31, 21-25, 25-22

W, 3-0

### **DECEMBER**

### NCAA Tournament (First/Second Round - Ames, Iowa)

- vs. Northern Illinois vs. Iowa State/Milwaukee (if applicable) 7:30 p.m.
- NCAA Regional Semifinals
- NCAA Regional Championship
- 15 NCAA National Semifinals
- NCAA National Championship

Matches in BOLD are Home Competitions in James L. Knight Sports Complex All times are EASTERN

\* - Atlantic Coast Conference match

Match #30: Miami vs. Northern Illinois (Fri., Dec. 2 – 5 p.m. Central)

Where: Ames, Iowa (Hilton Coliseum)

Live Stats & Video: Live stats and video available at Cyclones.com Match #31: Miami vs. Iowa State/Milwaukee - if applicable (Sat., Dec. 3 - 6:30 p.m. Central)

Where: Ames, Iowa (Hilton Coliseum)

Live Stats & Video: Live stats and video available at Cyclones.com









#### **Hurricane Warnings**

- ♦ The Hurricanes are 25-4 on the campaign, finishing with back-to-back 20-win seasons and the third 20-win campaign in the last four years...
- ♦ All-America outside hitter Lane Carico was named 2011 ACC Player of the Year...
- ♦ Miami is making its school record third consecutive NCAA Tournament appearance...
- Miami has won nine consecutive matches on neutral sites dating back to the 2009 NCAA Tournament [Gainesville, Fla.] in a 3-2 setback to cross-town foe FIU...

### MIAMI PROBABLE STARTERS

No.	Name	Yr.	Pos.	Ht.	kpg	pct.	dps	bps	pps
1	Alex Johnson	Soph.	RS	6-0	2.57	.223	3.04	0.65	3.12
2	Lane Carico	Sr.	OH	5-11	3.70	.277	4.12	0.36	4.15
9	Katie Gallagher	R-Sr.	S	5-11	1.03	11.39^	2.64	0.34	1.31
10	Ryan Shaffer	Soph.	DS	5-7	0.01	.091	4.33	0.00	0.23
16	Emani Sims	R-Fr.	MB	5-11	2.04	.324	0.21	0.95	2.57
17	Christine Williamson	R-Sr.	OH	5-11	2.14	.203	0.76	0.45	2.39
21	Ali Becker	Sr.	MB	6-1	2.99	.398	0.50	0.88	3.51
^ - as	ssists per set								

201	2011 UNIVERSITY OF MIAMI HURRICANES ROSTER							
No.	Name	Pos.	Ht.	YrExp.	Hometown/High School			
1	Alex Johnson	RS	6-0	Soph1L	Tallahassee, Fla./Leon			
2	Lane Carico	ОН	5-11	Sr3L	Manhattan Beach, Calif./Mira Costa			
3	Taylor Hollins	OH	5-9	Soph1L	Long Beach, Calif./Lakewood			
4	Alexis Mourning	MB	6-1	FrHS	Arlington, Texas/Martin			
5	Eryn Croft	ОН	5-8	FrHS	Gainesville, Fla./Gainesville			
6	Julia Giampaolo	DS	5-7	Soph1L	Torrington, Conn./Torrington			
7	Mariel Schofield	DS	5-5	Soph1L	ljamsville, Md./Urbana			
9	Katie Gallagher	S	5-11	R-Sr3L	Winter Park, Fla./Lake Highland			
10	Ryan Shaffer	DS	5-7	Soph1L	San Jose, Calif./Archbishop Mitty			
11	Blair Fuentez	S/H	6-0	FrHS	Ridgewood, N.J./Ridgewood			
12	Lizzie Hale	DS	6-0	Jr2L	Menlo Park, Calif./Menlo			
16	Emani Sims	MB	5-11	R-FrHS	Glenview, III./Glenbrook South			
17	Christine Williamson	OH	5-11	R-Sr3L	Tampa, Fla./Plant			
21	Ali Becker	MB	6-1	Sr3L	Katy, Texas/Cinco Ranch			
23	Nrithya Sundararaman	S/H	5-10	Jr2L	Naperville, III./Naperville			

Head Coach - Nicole Lantagne Welch (Maryland, 1994), 11th Season

Asst. Coach - Felix Hou (Shanghai Physical Education Institute, 1986), Fourth Season

Asst. Coach - Ashley Woods (University of Miami, 2008), First Season

Volunteer Asst. Coach - Erin Mitchem (College of the Ozarks, 2010), First Season

Strength & Conditioning - Andrew Klich (Connecticut, 2002), Second Season

Student Assistant - Ariell Cooke

Head Athletic Trainer - Scott McGonagle

Graduate Assistant Trainer - Nancy Melnyk

2011 UNIVERSITY OF MIAMI NUMERICAL ROSTER											
No.	Name	CI.	Pos.	Ht.	SP	Pct.	KPS	APS	DPS	BPS	Notes
1	Alex Johnson	Soph.	RS	6-0	105	.223	2.57	0.98	3.04	0.65	Owns six double-doubles this year
2	Lane Carico	Sr.	ОН	5-11	103	.277	3.70	0.32	4.12	0.36	2011 ACC Player of the Year
3	Taylor Hollins	Soph.	ОН	5-9	88	.089	0.49	0.31	2.49	0.01	Career-high 13 kills at UNC
4	Alexis Mourning	Fr.	MB	6-1	18	.388	1.33	0.06	0.17	0.56	Season-high 12 kills at UNC
5	Eryn Croft	Fr.	ОН	5-8		Out wi	th Injury				Will miss the 2011 season following surgery
6	Julia Giampaolo	Soph.	DS	5-7	3	.000	0.00	0.00	0.33	0.00	Seen action in three matches this year
7	Mariel Schofield	Soph.	DS	5-5	55	.000	0.00	0.00	0.49	0.00	Serving specialist for the Hurricanes
9	Katie Gallagher	R-Sr.	S	5-11	101	.283	1.03	11.39	2.64	0.34	UMiami all-time leader in assists
10	Ryan Shaffer	Soph.	DS	5-7	105	.091	0.01	0.28	4.33	0.00	Career-high tying 32 digs at UNC
11	Blair Fuentez	Fr.	S/H	6-0	6	.000	0.33	0.50	0.00	0.00	Set all-time kills record in high school
12	Lizzie Hale	Jr.	DS	6-0	89	143	0.00	0.17	0.91	0.01	Season-high tying 13 digs at UNC
16	Emani Sims	R-Fr.	MB	5-11	100	.324	2.04	0.04	0.21	0.95	Leads the Hurricanes in blocks
17	Christine Williamson	R-Sr.	ОН	5-11	103	.203	2.14	0.02	0.76	0.45	Career-high 11 digs at LSU
21	Ali Becker	Sr.	MB	6-1	105	.398	2.99	0.05	0.50	0.88	Ranks 10th nationally in hitting percentage
23	Nrithya Sundararaman	Jr.	S/H	5-10	16	.125	0.25	4.06	0.50	0.19	Fourth all-time at UMiami in assists

## Miami Reaches NCAA Tournament for Third Consecutive Year...

The 25th-ranked University of Miami Hurricanes will participate in their third consecutive NCAA Tournament when traveling to Ames, Iowa for first and second round action of the Minneapolis [Minn.] Regional. The Hurricanes will join fourth overall seed and host Iowa State, Northern Illinois and Wisconsin-Milwaukee in the bracket.

Miami (25-4) finished the regular season with its highest finish ever since joining the Atlantic Coast Conference with a second place showing in the final standings. The Hurricanes ended the slate with a 16-4 mark in league play, and finished the year with an 11-1 record overall inside the James L. Knight Sports Complex.

In first round action, Miami will take on the Northern Illinois Huskies on Friday, Dec. 2 at 5 p.m. (CST). If the Canes advance, they would face the winner of Iowa State/Milwaukee on Saturday, Dec. 3 at 6:30 p.m. (CST).

### Scouting Northern Illinois...

Opening opponent NIU holds a record of 28-6 overall and ended the year 14-2 in the Mid-American Conference. The Huskies lost in the MAC Tournament title match against Central Michigan while the team is receiving votes in this week's AVCA Coaches Poll Top 25.

The Huskies are charged by the nation's leader in kills and points, Lauren Wicinski. The outside hitter has accumulated 639 kills (5.32) and hits at a .304 clip. As a team, the Huskies hit at a .282 clip under the guidance of MAC Coach of the Year, Ray Gooden.

#### Series against the Huskies...

This will be the first ever meeting between UMiami and UNI.

### Scouting Iowa State...

The lowa State Cyclones will host the first two rounds of the Minneapolis [Minn.] Regional as the fourth overall seed in this year's tournament. The Cyclones are making their sixth consecutive NCAA Tournament appearance. They enter having lost their last match of the regular season to future SEC member Texas A&M.

Kristen Hahn paces the defensive efforts of the team, recently tabbed Big 12 Libero of the Year while pulling in a team-best 537 digs. Teammate Carly Jenson was voted as a unanimous selection to the All-Big 12 First Team after amassing a team-high 372 kills on the

campaign.

Joining Jenson on the All-Big 12 Team were teammates Jamie Straube (236 kills, 87 blocks) and Alison Landwehr (1,103 assists).

#### Series against the Cyclones...

The Hurricanes have never played the Cyclones in volleyball. It will be the first meeting between the two schools should they advance to play each other in Saturday's bracket title match.

#### Scouting UW-Milwaukee...

Milwaukee is making its ninth NCAA Tournament appearance, though the Panthers have never won a tournament match and no team from the Horizon League has ever won a match in the tournament. Milwaukee was last in the NCAA Tournament in 2009, losing in five sets to Dayton.

The Panthers hold an overall record of 25-4 and finished their conference season unblemished at 16-0 in the Horizon League. The Panthers enter working on an 18-match winning streak, certainly entering as one of the hottest teams in the nation.

### Series against the Panthers...

Miami leads the all-time series against UW-Milwaukee by a 1-0 count, with the Canes taking a 3-0 decision over the Panthers back on Sept.

### Carico Named ACC Player of the Year...

Carico, a senior from Manhattan Beach, Calif., becomes the school's first ACC Volleyball Player of the Year after being named the school's first AVCA All-America performer in 2010. She was tabbed to the AVCA Third Team after helping the Canes to consecutive NCAA Tournament appearances.

During the 2011 campaign, Carico was named ACC Player of the Week four times – Sept. 5, Sept. 12, Oct. 3 and Nov. 28. Carico is the school's all-time leader in kills (1,727), while ranking second in digs (1,696) and fourth in service aces (120). She is also the school's leader in points with 1,948 altogether.

# Becker, Carico and Gallagher Earn All-ACC Honors...

In addition to Lane Carico being named ACC Player of the Year, she made her third consecutive appearance on the All-ACC Team, joined by teammates Ali Becker and Katie Gallagher.

Pronunciations					
(Lane) Carico	CARE-uh-COE				
(Julia) Giampaolo	Gee-om-puh-LOW				
(Mariel) Schofield	SKOW-field				
(Ryan) Shaffer	Shah-fur				
(Blair) Fuentez	Foo-when-tez				
Emani (Sims)	EE-mahn-knee				
Ali (Becker)	Alley				
Nrithya Sundararaman	Nith-EE-uh				
	Soon-dar-ar-Rahman				
(Nicole) Lantagne (Welch)	Lan-TANE				
(Felix) Hou	HOE				

### AVCA Coaches Poll Top 25

Poll #13 (Nov. 21)

<u>#</u>	School (First Place Votes)	Record	Las
1.	Southern California (53)	24-4	1
2.	Nebraska (2)	23-3	4
3.	Hawai'i (5)	26-1	6
4.	UCLA	24-5	2
5.	Texas	20-4	9
6.	Stanford	21-6	5
7.	Illinois	25-4	7
8.	Purdue	25-4	8
9.	Penn State	21-7	12
10.	California	25-6	3
11.	Washington	21-7	10
12.	Northern Iowa	30-1	11
13.	Oregon	20-8	15
14.	Iowa State	22-4	13
15.	Tennessee	26-3	14
16.	Kentucky	26-4	16
17.	Florida	23-5	17
18.	Pepperdine	21-6	18
19.	Minnesota	16-11	19
20.	San Diego	27-4	20
21.	Florida State	24-5	21
22.	Michigan	19-11	23
23.	Long Beach State	20-6	24
24.	Western Kentucky	31-3	NF
25.	Miami (Fla.)	24-4	22

Others Receiving Votes and appearing on two or more ballots: Colorado State 58; Texas A&M 52; Ohio State 42; Dayton 29; Michigan State 29; Tulsa 29; Arizona 24; Northern Illinois 15; **Duke 13**; Cincinnati 11; Kansas State 11; Oregon State 5

# Nicole Lantagne Welch

Head Coach 11th Year at Miami Maryland, 1994

Record at Miami: 217-113

Overall Record: Same



Nicole Lantagne Welch is in her 11th season as head coach of the University Miami volleyball program. Under her guidance 2001. since the team has posted winning records in eight of the last seasons.

including ending the 2010 campaign ranked No. 26 in the RPI polls and No. 28 in the Pablo rankings.

Last season, Lantagne Welch helped guide the Canes to their second 20-win season in the last three years, and the second consecutive year in which UMiami advanced to the NCAA Tournament. Miami ended the season with a 23-9 overall mark (13-7 Atlantic Coast Conference) and finished third in the conference regular season standings. Along the way, the Hurricanes defeated NCAA Tournament participants Florida State, Middle Tennessee State, Georgia Southern, Wichita State and North Carolina.

At the end of the year, Lantagne Welch saw her first-ever AVCA All-American honored in the form of Lane Carico, collecting third team accolades following a record-breaking year. Carico became the first player in school history with 1,000 kills and 1,000 digs in a career, as well as leading the ACC in double-doubles – and later being the only player in the league to amass at least 400 kills and 400 digs on the campaign.

Carico and teammate Katie Gallagher each claimed AVCA All-East Region Team honors, while freshman libero Ryan Shaffer set a new school record for digs by a freshman (539 / 4.53 per set). As for Carico, she would also earn her



third consecutive All-ACC Team nod and All-East Region honor.

In 2009, Lantagne Welch helped the Hurricanes to their second NCAA Tournament appearance, competing in the Gainesville [Fla.] Regional. UM earned an at-large bid to the NCAA Tournament after holding the 33rd toughest schedule in the nation according to the end-of-year RPI rankings. Earlier in the season, Lantagne Welch guided the Hurricanes to the Hampton Inn & Suites Northern Colorado Classic championship.

She would add to her growing list of All-Atlantic Coast Conference student-athletes, as well as All-America honorable mention performers, seeing senior libero Cassie Loessberg and sophomore outside hitter Lane Carico named to both lists. Carico and Loessberg each collected AVCA All-America Honorable Mention selections, while both were tabbed to the AVCA All-East Region Team.

During the 2008 campaign, Lantagne Welch led the Hurricanes to a tie for third place in the Atlantic Coast Conference (ACC) standings, and the team's best regular season record since 2002. During the year, Lantagne Welch collected her 150th career victory when the 'Canes defeated NC State, 3-0, on November 21, 2008. It was just two seasons ago that she posted her 100th career victory in the 2006 season-opener for UM with a 3-2 win over Alabama.

The 2008 season was special for UM as the team posted a record of 26-6 overall (14-6 ACC), finishing just one match shy of tying for an ACC Championship. Not to be overlooked was Lantagne Welch leading the 'Canes to three in-season tournament titles, including a tournament title at NCAA Tournament participant University of San Francisco as part of the Asics/Coca-Cola Invitational in San Francisco, Calif.

For those achievements and more, Lantagne Welch was tabbed ACC Coach of the Year, as well as American Volleyball Coaches Association (AVCA) East Region Coach of the Year. It was her first ACC coaching honor, while being the second AVCA Regional honor, collecting the award in 2002 during Miami's historic run to the Round of 16 in the NCAA Tournament.

Under her guidance, Lantagne Welch would later see freshman Lane Carico named ACC Freshman of the Year, as well as AVCA East Region Freshman of the Year. Carico would go on to be named to the All-ACC Second Team, as well as teammates Angelica Ellis and Genny Mayhew. Carico would represent the first-ever ACC Freshman of the Year coached by Lantagne Welch, while Ellis and Mayhew would become the seventh and eighth players in school history to be named to the All-ACC Volleyball Team.

Overall, her career at UM is highlighted in part by four seasons with at least 20 wins (2003-04, '08, '10) and a trip to the "Sweet 16" in the Hurricanes' first-ever appearance at the NCAA Tournament in 2002. In her 10 years at the helm in Coral Gables, Lantagne Welch has averaged 19.2 wins per seasons with a career record of 192-109.

A native of Encinitas, Calif., Lantagne Welch grew up in a family where volleyball had been a

major part of their livelihood. Her parents, Joe and JoAnn, owned and operated a highly regarded volleyball scouting service that evaluated high school players, covering the regions of California, Nevada and Arizona. Lantagne Welch's sister, Jenelle Duvall, was an All-American at the University of Pittsburgh and served as an assistant coach at Northern Arizona and Northern Illinois. She also served as head coach at Metro State College of Denver.

Lantagne Welch played at the University of Maryland from 1990-1993. In her role as a four-year starting setter, she guided the Terrapins to their first-ever Atlantic Coast Conference Championship (ACC) title and an automatic berth to the NCAA Tournament in 1990. As a top collegiate setter, Lantagne Welch garnered First Team All-Atlantic Coast Conference honors in 1992 and '93, and earned Second Team All-ACC accolades in 1991. She would also be named AVCA National Player of the Week (Oct. 12, 1993) following an upset victory over Florida State.

Serving as a team captain through her final two seasons, Lantagne Welch finished her outstanding collegiate career as Maryland's all-time assists, digs and matches played leader. Throughout her career in College Park, Lantagne Welch accumulated various academic honors including ACC Honor Roll and district academic All-America as a senior. She graduated in 1994 with a Bachelor of Science degree in Business Marketing. For her accomplishments as a student-athlete, Lantagne Welch was named to the Atlantic Coast Conference 50th Anniversary Volleyball Team along with five other Terrapins from teams of the 1990s.

Lantagne Welch began her coaching career in 1994 as an assistant coach on the Maryland staff before becoming a graduate assistant coach at Ohio University in 1995. At Ohio, she developed training sessions for setters and assisted in the scouting of opponents and in the development of game plans.

Lantagne Welch arrived at Miami after serving as an assistant coach at Texas A&M. During her three seasons there, the Aggies finished ranked in the top 20 and qualified for the NCAA Tournament each season (1997-99). In 1999, Texas A&M advanced to the elite eight of the NCAA Tournament, compiling a 28-6 record and a No. 9 final ranking.

In 2002, she married Wesley Paul Welch of Denver City, Texas, in her hometown of Encinitas, Calif. On Dec. 7, 2004, the couple celebrated the birth of their daughter, Riley Jaye and on April 8, 2007, son Ayden Fletcher was born. Lantagne Welch and her family reside in Coral Gables.

- 2002 AVCA/Tachikara All-District I\*/Northeast Coach of the Year
- 2008 AVCA East Region Coach of the Year
- · 2008 ACC Coach of the Year

## Lantagne Welch's Record at Miami

	O	VERAL	.L		ACC		
YEAR	W	L	PCT.	W	L	PCT.	FINISH
2001	17	7	.708	_	_	_	_
2002	27	6	.818	10	3	.769	t-2nd
2003	22	9	.710	9	3	.750	3rd
2004	17	9	.654	11	5	.688	2nd
2005	16	14	.533	11	11	.500	6th
2006	12	19	.387	9	13	.409	t-9th
2007	14	17	.452	8	14	.364	t-8th
2008	26	6	.813	14	6	.700	t-3rd
2009	18	13	.581	11	9	.550	t-5th
2010	23	9	.719	13	7	.650	3rd
2011	25	4	.862	16	4	.789	2nd
TOTAL	217	113	.658	112	75	.599	_

**Note:** Miami was independent from a conference during the 2001 campaign. UM competed in the BIG EAST Conference from 2002-2004. They started in the Atlantic Coast Conference during the 2005 season.

### **Hurricanes VB Media Policy**

### KNIGHT SPORTS COMPLEX

Press row for University of Miami volleyball matches is located on the north side of the court at the James L. Knight Sports Complex, inbetween the team benches. The media entrance to the arena is from the southwest corner of the Complex, and the southwest entrance is also used for Will Call pick-up of credentials. Parking is located in either the lot for Alex Rodriguez Park, or Cobb Stadium directly adjacent to the Knight Sports Complex.

### **MEDIA & PHOTO PASSES**

Credentials for Hurricanes home matches are issued for working media only and must be requested through the sports media relations office at least 24 hours prior to the selected home event you wish to attend. Credentials are issued on a match-by-match basis and a formal request must be issued to the Miami Office of Athletic Communications. Only photographers on assignment from an accredited media agency will be issued credentials. Photographers are required to abide by the guidelines set forth by the NCAA on shooting limitations from the sidelines. Those not complying with the guidelines may be removed.

### **MEDIA SERVICES**

Pregame media supplements including notes. statistics, media guides and gameday programs will be available prior to the start of the first set. Between-set and final statistics, plus a running play-by-play and post match notes will be provided. Final statistics will be emailed and/ or faxed via Miami's broadcast system following the conclusion of the match. In-game questions or concerns can be addressed on press row by Assistant Athletic Communications Director Bryan J. Harvey.

### **WEBSITES**

As a general rule, fan-based web sites containing at least one or more of the following: chat rooms, message boards, recruiting information, scouting reports and links to news sites, as well as other fan-based features shall not be issued credentials to Miami volleyball matches. Local and national organizations that maintain a news-based web site in connection with their regular newspaper or magazine, as well as radio or television broadcast, shall be issued credentials on a match-by-match basis. Live, real-time updates will not be permitted. Fan-based web sites wishing to discuss coverage and credential options should contact the Office of Athletic Communications at (305) 284-3244.

### **INTERVIEWS**

Following home games, Miami head coach Nicole Lantagne Welch will return to the court to handle any media questions, and players will also be available after a brief cooling-off period following the match's conclusion. Miami's locker will be closed at all times.

### **TELEPHONES**

Telephone lines at the Knight Sports Complex are limited to home radio and the visiting teams' "official" sports administrator/media relations contact. All media wishing to files stories should contact Bryan J. Harvey prior to the conclusion of the match in order to make arrangements to be escorted back to the Office of Sports Media Relations in order to work in a work-friendly environment. Any and all questions will be addressed in this designated area.

Becker leads the ACC with a .398 hitting percentage and ranks second on the Hurricanes squad with 92 blocks this season. She also ranks second on the team with 314 kills (2.99 k/s). In her career, Becker is fourth all-time at UMiami in total blocks (309), tied for fifth in block solos (38) and sits in sole possessions of fifth place in assisted blocks (271). She is also eighth all-time in points (1,008.5) and ninth in kills (828)

Redshirt senior setter Katie Gallagher became the school's all-time leader in assists in early-November, now holding 5,105 in her career. This is her second All-ACC recognition after being named to the All-Freshman Team in 2007. Gallagher sat out a majority of the 2009 season with injury, earning the Winter Park, Fla. native a medical hardship waiver to compete this season

#### Miami Seeking First NCAA Win Since 2002...

Three consecutive appearances in the NCAA Tournament for the University of Miami volleyball team was not the goal at the beginning of the year. Advancing past the opening round and beyond was the goal. The Canes have not won an NCAA match since advancing to the Sweet 16 of the 2002 tournament. UMiami has been defeated in five-set thrillers each of the past two seasons in Gainesville [Fla.] and Bloomington [Ind.].

#### 20 Wins, No Problem...

With a 25-4 overall record, the Hurricanes have won at least 20 matches in consecutive years, as well as the third time in the last four seasons.

#### Carico Sets Another School Record...

Lane Carico was named as this past week's Atlantic Coast Conference Player of the Week, giving the All-America senior her fourth of its kind this season. For Carico, the award is a record for UMiami since joining the ACC in 2004. Overall, Carico has now tallied seven ACC Player of the Week awards since 2009. She also ties Jill Robinson for the most conference weekly awards in one season after Robinson grabbed four BIG EAST Rookie of the Week awards in 2003.

### Always Bet on Becker...

Senior middle blocker Ali Becker has surged onto the scene this year for the Hurricanes. The Katy, Texas native leads the league in hitting percentage and ranks 10th nationally in that category as she hits at a .398 clip. She leads the UMiami history books in that department, and is the highest ranked Hurricane ever in the NCAA for hitting percentage.

### Miami Says Farewell to Special Quartet...

In its match against NC State on Sunday, Nov. 6, the University of Miami celebrated "Senior Day" for a special group of players that have undoubtedly been one of the best groups to ever play for the Orange and Green. The Hurricanes bid farewell to seniors Ali Becker. Lane Carico. Katie Gallagher and Christine Williamson-a group that has taken UM to three consecutive NCAA Tournaments (2009-11).

Since 2008, the Hurricanes have a record of 92-32 (.742).

### Gallagher Sets the Mark...

Redshirt senior setter Katie Gallagher is UMiami's all-time leader in assists, now holding

### **2011 DOUBLE-DOUBLES**

### Alex Johnson (6)

- 8/27 vs. La.-Lafayette (17 kills, 13 digs)
- 8/27 at LSU (14 kills, 17 digs)
- 9/3 at Pepperdine (21 kills, 14 digs)
- 10/14 vs. Clemson (10 kills, 12 digs)
- 10/23 at Maryland (11 kills, 13 digs)
- 11/12 at Wake Forest (10 kills, 11 digs)

### Lane Carico (23)

- 8/27 at LSU (11 kills, 17 digs)
- 9/3 vs. Georgia (10 kills, 15 digs)
- 9/3 at Pepperdine (13 kills, 20 digs)
- 9/9 vs. Auburn (11 kills, 12 digs)
- 9/10 vs. Oklahoma (19 kills, 16 digs)
- 9/23 at Virginia Tech (11 kills, 17 digs)
- 9/25 at Virginia (13 kills, 11 digs)
- 9/30 vs. Wake Forest (19 kills, 10 digs)
- 10/2 vs. Duke (14 kills, 12 digs)
- 10/7 at NC State (15 kills, 24 digs)
- 10/9 at North Carolina (22 kills, 23 digs)
- 10/14 vs. Clemson (11 kills, 10 digs)
- 10/21 at Boston College (12 kills, 17 digs)
- 10/23 at Maryland (20 kills, 26 digs)
- 10/28 vs. Virginia (11 kills, 14 digs)
- 10/30 vs. Virginia Tech (12 kills, 12 digs)
- 11/4 vs. North Carolina (17 kills, 12 digs)
- 11/6 vs. NC State (11 kills, 14 digs)
- 11/10 at Duke (14 kills, 13 digs)
- 11/12 at Wake Forest (16 kills, 13 digs)
- 11/18 at Georgia Tech (15 kills, 15 digs)
- 11/19 at Clemson (14 kills, 21 digs)
- 11/26 vs. Florida State (29 kills, 17 digs)

### Katie Gallagher (10)

- 9/3 at Pepperdine (51 assists, 14 digs)
- 9/10 vs. Oklahoma (48 assists, 16 digs)
- 10/9 at North Carolina (60 assists, 19 digs)
- 10/16 vs. Georgia Tech (37 assists, 14 digs)
- 10/23 at Maryland (49 assists, 19 digs)
- 11/10 at Duke (34 assists, 10 digs)
- 11/12 at Wake Forest (52 assists, 11 digs)
- 11/18 at Georgia Tech (40 assists, 10 digs)
- 11/19 at Clemson (47 assists, 14 digs)
- 11/26 vs. Florida State (56 assists, 16 digs)

Taylor Hollins (1)
• 10/9 at North Carolina (13 kills, 19 digs)

Christine Williamson (1)
• 8/27 at LSU (17 kills, 11 digs)

### Volleyball Magazine/Asics Poll Top 20

### Final Poll (Nov. 29)

<u>#</u>	School (First Place Votes)	Record	<u>Last</u>
1.	Southern California (10)	25-4	1
2.	Texas	22-4	3
3.	Hawai'i	29-1	4
4.	Nebraska	24-4	2
5.	UCLA	24-6	5
6.	Purdue	27-4	7
7.	Illinois	27-4	8
8.	Stanford	21-7	6
9.	Penn State	23-7	9
10.	California	26-6	10
11.	Northern Iowa	32-1	11
12.	Washington	23-7	12
13.	Tennessee	27-3	15
14.	Iowa State	22-5	14
15.	Oregon	21-9	13
16.	Pepperdine	22-6	15
17.	Kentucky	26-5	17
18.	Florida	24-5	18
19.	Minnesota	18-11	19
20.	San Diego	27-4	RV

#### Atlantic Coast Conference 2011 ACC STANDINGS ACC School Overall Florida State 18-2 24-6 Miami 16-4 25-4 North Carolina 15-5 23-8 21-8 Duke 15-5 Clemson 12-8 20-11 Virginia Tech 18-13 11-9 NC State 8-12 20-13 Georgia Tech 8-12 15-16 Wake Forest 6-14 9-21 Virginia 4-16 10-20 4-16 10-22 Maryland 7-24 Boston College 3-17 **UPCOMING ACC SCHEDULE** Thursday, Dec. 1 7 p.m. Duke at Tennessee North Carolina vs. California\_\_\_\_\_ 8 p.m. Friday, Dec. 2 Miami vs. Northern Illinois \_\_\_\_\_\_ 6 p.m. Albany at Florida State \_\_\_\_\_\_ 7 p.m.

### **WHAT RETURNED FOR MIAMI IN 2011**

### What Returned From 2010: The Breakdown

Team Hitting Percentage: .245 80% of kills (1.409 of 1.757) 83% of attacks (3,933 of 4,724) 94% of assists (1,529 of 1,634) 92% of service aces (133 of 145) 96% of digs (2,083 of 2,170) 64% of block solos (35 of 55) 73% of block assists (272 of 372) 80% of points (1,713 of 2,143)

### 2011 HONOR ROLL

### **LANE CARICO**

- Preseason All-ACC Team
- Pepperdine Asics Classic MVP
- Pepperdine Asics Classic All-Tournament Team
- ACC Player of the Week (Sept. 5-11)
- · Hurricane Invitational MVP
- Hurricane Invitational All-Tournament Team
- ACC Player of the Week (Sept. 12-18)
- School record for career kills (Oct. 2 vs. Duke)
- ACC Player of the Week (Oct. 3-9)
- ACC Player of the Year
- ACC Player of the Week (Nov. 28-Dec. 5)

### KATIE GALLAGHER

- Preseason All-ACC Team
- Tiger Classic All-Tournament Team
- Pepperdine Asics Classic All-Tournament Team
- Hurricane Invitational All-Tournament Team
- ACC Co-Player of the Week (Nov. 7-13)

### **ALEX JOHNSON**

- Tiger Classic MVP
- Tiger Classic All-Tournament Team
- Pepperdine Asics Classic All-Tournament Team
- Hurricane Invitational All-Tournament Team

### **RYAN SHAFFER**

- Tiger Classic All-Tournament Team
- Pepperdine Asics Classic Defensive MVP
- Pepperdine Asics Classic All-Tournament Team

Rank	School	Votes
1.	Duke (9)	117
2.	Florida State (3)	110
3.	North Carolina	98
4.	MIAMI	96
5.	Georgia Tech	73
6.	Virginia Tech	72
7.	Clemson	64
8.	Maryland	47
9.	Virginia	45
10.	Wake Forest	36
11.	NC State	22
12.	Boston College	12

### **ACC PLAYER OF THE WEEK**

8/28	Monique Mead (Jr., RS)	Georgia Tech
9/5	ember Lane Carico (Sr., OH)	Miami
9/12	Lane Carico (Sr., OH)	Miami
9/19	Elise Walch (Soph., MB)	Florida State
9/26	Christiana Gray (Jr., MB)	Duke
Octol	ber	

#### 10/11 Emily McGee (Jr., OH) \_\_\_ North Carolina Sareea Freeman (Jr., MB) \_ Florida State 10/17 10/24 Ali McCurdy (Soph., LIB) \_\_\_ \_ Duke Clemson 10/31 Sandra Adeleye (Jr., MH)\_\_\_\_

Lane Carico (Sr., OH)

### November

August

10/3

Amaniet

11/7	Katie Gallagher (R-Sr., S)	Miami
	Monique Mead (Jr., RS)	Georgia Tech
11/14	Margaret Salata (Sr., MB)	NC State
11/21	Serenat Yaz (Jr., OH)	Clemson
	Jekaterina Stepanova (Sr., OH)	Florida State
11/28	Lane Carico (Sr., OH)	Miami

### ACC FRESHMAN OF THE WEEK

8/28	Jeme Obeime (OH)	Duke
Septe	<u>ember</u>	
9/5	Ashleigh Crutcher (OH)	Maryland
9/12	Nicole Glass (OH)	NC State
9/19	Danae Rosendall (S)	Wake Forest
9/26	Adreene Elliott (MB)	Maryland
		•
Octo	<u>ber</u>	

10/3	Kellie Barnum (S)	Boston College
10/10	Nicole Glass (OH)	NC State
10/17	Courtney Castle (OH)	Boston College
10/24	Jeme Obeime (OH)	Duke
10/31	No player selected	

### November

Atlantic Coast

INOVE	IIDCI	
11/7	Danae Rosendall (S)	Wake Forest
11/7	Dariyan Hopper (OH)	NC State
11/21	Kristin Faust (OH)	Clemson
11/28	Dariyan Hopper (OH)	NC State

### **Hurricanes Record vs. Conferences**

Titiantic Coast	
Big XII	
Big West	1-0
Mid-Eastern Athletic	
Ohio Valley	
Southeastern	
Sun Belt	2-0
West Coast	1-0

MIAMI BY THE NUMBERS	5
At home	11-1 10-3
In night matches	15-2 10-2
In the Atlantic Coast Conference	. 8-1 . 8-3 . 9-2
Against ranked opponents Top 5 opponents Top 10 opponents Against unranked opponents	. 0-0 . 0-0
Leading in kills Trailing in kills Tied in kills	. 5-3
Leading in blocks	. 8-2
Leading in digs Trailing in digs Tied in digs	. 8-3
Leading in attack percentage Trailing in attack percentage	24-1 . 1-3
Leading in service aces	. 6-4
Hitting .400 or better	. 6-0 . 3-0 .11-1 . 4-3
Holding opponents below .100	15-0 . 5-1 . 2-1 . 2-1
In three games	. 7-1
When winning set one	22-0 19-2 10-1
When losing set one	. 3-4 . 6-2 . 0-2

When wearing white uniforms...... 7-1

When wearing orange uniforms...... 7-1

When wearing green uniforms.....11-2

MIAMI IN THE ACC RANKINGS										
ALL MATCHES										
Team: Hitting Percentage Opponent Hitting Perc Assists Per Set Kills Per Set Blocks Per Set Aces Per Set Digs Per Set	centage	.271 .202 13.69 14.92 2.06 1.00	1st 7th 2nd 1st 10th 9th 1st							
Individual: Hitting Percentage Kills Per Set Assists Per Set Aces Per Set Digs Per Set Points Per Set	Ali Becker Emani Sims Lane Carico Katie Gallagher Lane Carico Ryan Shaffer Lane Carico Lane Carico	.398 .324 3.70 11.39 0.26 4.33 4.12 4.15	2nd 9th 3rd 1st 9th 6th 8th 3rd							
Tooms	CONFERENCE MATO	CHES								
Team: Hitting Percentage Opponent Hitting Perc Assists Per Set Kills Per Set Blocks Per Set Aces Per Set Digs Per Set	centage	.270 .209 14.01 15.20 1.99 0.89 18.38	1st 6th 2nd 1st 10th 8th 2nd							
Individual: Hitting Percentage	Ali Becker Emani Sims Lane Carico	.427 .327 .297	2nd 5th 10th							
Kills Per Set Assists Per Set	Lane Carico Ali Becker	4.03 3.31 11.76	2nd 10th 1st							
Digs Per Set	Katie Gallagher Lane Carico Ryan Shaffer	4.11 4.05	9th 10th							
Points Per Set	Lane Carico Ali Becker	4.39 3.81	2nd 10th							

	0.		
	Si	EASON HIGHS	
		INDIVIDUAL	
Hitting Percentage:	.700	Ali Becker at Duke	Nov. 10
Kills (3 sets):	19	Lane Carico vs. Wake Forest	Sept. 30
Kills (4 sets):	29	Lane Carico vs. Florida State	Nov. 26
Kills (5 sets):	22	Ali Becker at North Carolina	Oct. 9
	22	Lane Carico at North Carolina	Oct. 9
Attempts (3 sets):	39	Lane Carico vs. Wake Forest	Sept. 30
Attempts (4 sets):	61	Lane Carico vs. Florida State	Nov. 26
Attempts (5 sets):	63	Lane Carico at North Carolina	Oct. 9
Assists (3 sets):	43	Katie Gallagher vs. NC State	Nov. 6
Assists (4 sets):	56	Katie Gallagher vs. Florida State	Nov. 26
Assists (5 sets):	60	Katie Gallagher at North Carolina	Oct. 9
Digs (3 sets):	19	Ryan Shaffer vs. Virginia	Oct. 28
	19	Ryan Shaffer vs. Auburn	Sept. 9
Digs (4 sets):	26	Lane Carico at Maryland	Oct. 23
	26	Ryan Shaffer at Pepperdine	Sept. 3
Digs (5 sets):	32	Ryan Shaffer at North Carolina	Oct. 9
Service Aces:	6	Ryan Shaffer vs. Florida A&M	Sept. 8
Total Blocks:	9	Emani Sims vs. Florida State	Nov. 26
	9	Emani Sims at LSU	Aug. 27
		<u>TEAM</u>	
Hitting Percentage:	.387	at Virginia	Sept. 25
Kills (3 sets):	55	vs. Virginia Tech	Oct. 30
Kills (4 sets):	74	vs. Florida State	Nov. 26
Kills (5 sets):	84	at North Carolina	Oct. 9
Attempts (3 sets):	136	vs. Duke	Sept. 30
Attempts (4 sets):	186	at Pepperdine	Sept. 3
Attempts (5 sets):	237	at North Carolina	Oct. 9
Assists (3 sets):	50	vs. NC State	Nov. 6
	50	vs. Virginia Tech	Oct. 30
Assists (4 sets):	68	vs. Florida State	Nov. 26
Assists (5 sets):	74	at North Carolina	Oct. 9
Digs (3 sets):	65	vs. Duke	Nov. 10
	65	vs. Virginia	Oct. 28
Digs (4 sets):	96	at Pepperdine	Sept. 3
Digs (5 sets):	129	at North Carolina	Oct. 9
Service Aces:	9	vs. Florida A&M	Sept. 8
Total Blocks:	14.5	at NC State	Oct. 7

5,105 in her career. Earlier in November, the Winter Park, Fla. native passed Jill Robinson (2003-06) on the all-time list.

### Carico Named Lowe's Senior CLASS Finalist...

Lane Carico of the University of Miami has been selected as one of 10 finalists for this year's Lowe's Senior CLASS Award for volleyball. To be eligible for the award, a student-athlete must be classified as an NCAA Division I senior and have notable achievements in four areas of excellence – community, classroom, character and competition.

Carico, an outside hitter from Manhattan Beach, Calif., became Miami's all-time leader in kills during the second set of the Hurricanes' 3-0 win over Duke on Sunday, Oct. 2. The 2010 AVCA Third Team All-America player currently has 1,532 kills throughout her career. She also ranks second all-time in points (1,733), third in kills per set (3.75), third in digs (1,505), fourth in service aces (109) and eighth in sets played (409).

On the campaign, Carico has helped the Hurricanes to their first-ever regular season ranking with the Canes getting as high as No. 20 in Week Five. Carico is fourth in the Atlantic Coast Conference (ACC) in kills with 186 (3.44 per set), fifth in digs with 233 (4.31 per set) and fourth in points with 212.5 (3.94 per set). She's also second on the team with 15 service aces.

#### Carico Sets School Record for Kills...

Senior outside hitter Lane Carico's fourth kill of the match versus Duke on October 2 allowed her to etch her name as the school's all-time leader in kills, surpassing Karla Johnson (2002-05) atop the list. Currently, Carico has 1,589 career kills.

### Coaching Milestone Achieved...

UMiami head coach Nicole Lantagne Welch collected her 200th career win following the Hurricanes 3-0 win over Auburn. Lantagne Welch is already the winningest coach in UM volleyball history, and has served as the only coach since the program was brought back in 2001.

### Miami on the National Stage...

In a pair of nationally televised games this year, UM went 1-1 against Florida State and Virginia Tech, respectively. The Canes dropped a tough decision at FSU on ESPNU, while bouncing back top sweep Virginia Tech last weekend on Fox Sports at home in Coral Gables.

### Miami Takes Hurricane Invitational Title...

With wins against FAMU, Auburn and nationally ranked Oklahoma, the Hurricanes collected their second consecutive Hurricane Invite title inside the James L. Knight Sports Complex. Overall, the Canes have won four of the last five Hurricane Invitational titles. The win over No. 18 Oklahoma was the first win for the Hurricanes over a ranked team since Dec. 7, 2002 when they defeated No. 15 Wisconsin in the Madison [Wis.] Regional of the NCAA Tournament.

### Carico, Gallagher, Johnson All-Tournament...

Lane Carico, Katie Gallagher and Alex Johnson were all named to the Hurricane Invitational All-Tournament Team after helping UMiami to the tournament title. Carico picked up Hurricane Invitational MVP honors in staking a season-high 19 kills and posting 16 digs in the championship match win over the Sooners.

### Gallagher Moves Into Record Books...

During the Hurricane Invitational, redshirt senior setter Katie Gallagher became just the second player in UMiami volleyball history to post at least 4,000 assists and 1,000 digs in a career. She joins Jill Robinson (2003-06) as the only other Hurricanes player to do so.

### Carico Takes Top Honors...

Senior All-America outside hitter Lane Carico finished as the top offensive performer at the *Pepperdine Asics Classic*. She was named the Tournament MVP after helping Miami to the tournament title.

#### Canes Take Tiger Classic Title...

UMiami took down LSU in the title match of the Tiger Classic to begin the 2011 regular season inside the Maravich Center in Baton Rouge, La. For the Canes, it marked the fourth consecutive year they have won a regular season tournament on the road.

2011 Match-by-Match Starting Lineups											
Date	Opponent	W/L	Score	Setter	Outside Hitter	Opp. Hitter	Outside Hitter	Middle Blocker	Middle Blocker	Libero	
Aug. 26	vs. Jacksonville St.	W	3-0	Gallagher	Carico	Johnson	Williamson	Sims	Becker	Shaffer	
Aug. 27	vs. LaLafayette	W	3-0	Gallagher	Carico	Johnson	Williamson	Sims	Becker	Shaffer	
Aug. 27	at LSU	W	3-2	Gallagher	Carico	Johnson	Hale	Sims	Becker	Shaffer	
Sept. 2	vs. UC Santa Barbara	W	3-0	Gallagher	Carico	Johnson	Hale	Sims	Becker	Shaffer	
Sept. 3	vs. Georgia	W	3-0	Gallagher	Carico	Johnson	Hale	Sims	Becker	Shaffer	
Sept. 3	at Pepperdine	W	3-1	Gallagher	Carico	Johnson	Hale	Sims	Becker	Shaffer	
Sept. 8	Florida A&M	W	3-0	Gallagher	Carico	Johnson	Williamson	Sims	Becker	Shaffer	
Sept. 9	Auburn	W	3-0	Gallagher	Carico	Johnson	Williamson	Sims	Becker	Shaffer	
Sept. 10	#18 Oklahoma	W	3-1	Gallagher	Carico	Johnson	Williamson	Sims	Becker	Shaffer	
Sept. 14	at Florida State*	L	0-3	Gallagher	Carico	Johnson	Williamson	Sims	Becker	Shaffer	
Sept. 23	at Virginia Tech*	W	3-0	Gallagher	Carico	Johnson	Williamson	Sims	Becker	Shaffer	
Sept. 25	at Virginia*	W	3-0	Gallagher	Carico	Johnson	Williamson	Sims	Becker	Shaffer	
Sept. 30	Wake Forest*	W	3-0	Gallagher	Carico	Johnson	Williamson	Sims	Becker	Shaffer	
Oct. 2	Duke*	W	3-0	Gallagher	Carico	Johnson	Williamson	Sims	Becker	Shaffer	
Oct. 7	at NC State*	W	3-2	Gallagher	Carico	Johnson	Williamson	Sims	Becker	Shaffer	
Oct. 9	at North Carolina*	L	2-3	Gallagher	Carico	Johnson	Hollins	Sims	Becker	Shaffer	
Oct. 14	Clemson*	W	3-0	Gallahher	Carico	Johnson	Hollins	Sims	Becker	Shaffer	
Oct. 16	Georgia Tech*	L	1-3	Gallagher	Carico	Johnson	Hollins	Sims	Becker	Shaffer	
Oct. 21	at Boston College*	W	3-1	Gallagher	Carico	Johnson	Hollins	Sims	Becker	Shaffer	
Oct. 23	at Maryland*	W	3-1	Gallagher	Carico	Johnson	Hollins	Sims	Becker	Shaffer	
Oct. 28	Virginia*	W	3-0	Sundararaman	Carico	Johnson	Hollins	Sims	Becker	Shaffer	
Oct. 30	Virginia Tech*	W	3-0	Gallagher	Carico	Johnson	Hollins	Sims	Becker	Shaffer	
Nov. 4	North Carolina*	W	3-1	Gallagher	Carico	Johnson	Hollins	Sims	Becker	Shaffer	
Nov. 6	NC State*	W	3-0	Gallagher	Carico	Johnson	Hollins	Sims	Becker	Shaffer	
Nov. 10	at Duke*	W	3-0	Gallagher	Carico	Johnson	Hollins	Sims	Becker	Shaffer	
Nov. 12	at Wake Forest*	W	3-1	Gallagher	Carico	Johnson	Hollins	Sims	Becker	Shaffer	
Nov. 18	at Georgia Tech*	W	3-2	Sundararaman	Carico	Johnson	Hollins	Sims	Becker	Shaffer	
Nov. 19	at Clemson*	L	2-3	Gallagher	Carico	Johnson	Hollins	Sims	Becker	Shaffer	
Nov. 26	Florida State*	W	3-1	Gallagher	Carico	Jonson	Williamson	Sims	Becker	Shaffer	

Carico & Gallagher Named Preseason All-ACC...

Senior outside hitter **Lane Carico** and redshirt senior **Katie Gallagher** were named to the Preseason All-ACC Team announced Tuesday by the ACC Office. Carico has been named to the All-ACC Team the last two years and the All-ACC Freshman Team in 2008.

# Last Time Out - vs. #21 Florida State (Nov. 26)...

Lane Carico staked a season-high 29 kills as the 25th-ranked University of Miami Hurricanes upset the No. 21 Florida State Seminoles, 3-1, in Atlantic Coast Conference volleyball action on Saturday inside the James L. Knight Sports Complex. The Canes won the match on scores of 25-16, 33-31, 21-25 and 25-22.

The Hurricanes dominated the opening set by a 25-16 decision.

UMiami limited FSU to just .212 hitting in the opening frame while using a match-high .481 clip themselves. Redshirt freshman middle blocker Emani Sims and outside hitter Carico each posted five kills in the opening set, while Sims went on to collect three blocks and sophomore right side Alex Johnson contributed five assists.

The second set saw 13 ties and four lead changes – three of which came with at least one team serving for set-point down the stretch. The

end result would be the longest set played inside the Knight Sports Complex since moving to the 25-point set system in 2008.

Miami raced out to an early 8-2 run behind kills from senior middle blocker Ali Becker, Johnson and Carico. The Seminoles chipped into the lead and eventually took their first lead of the match at 19-18 on the strength of a kill from Elise Walch. Teammate Visnja Djurdjevic was a spark behind the run, rallying her team with four kills during the comeback. FSU served for set-point, 24-23, before Miami sophomore outside hitter Taylor Hollins punched home a kill followed by a kill from Carico. That allowed the Canes to serve their first chance at set-point.

The Canes would serve for set-point five more times down the stretch until Sims put the Canes ahead on a block, 32-31. The match stretched to 2-0 in favor of the Canes after Carico placed a kill for the 33-31 edge.

After FSU collected a 25-21 victory in the third set, Miami appeared determined in the final frame

Player of the Year Lane Carico put down 10 kills and redshirt senior setter and All-ACC performer Katie Gallagher setup 16 assists in the final frame. Added four kills from Johnson and two more All-ACC player Ali Becker and redshirt senior outside hitter Christine Williamson, and

the Hurricanes evened the yearly series against the Seminoles, 25-22, in the final set.

Florida State was led in the match by five players reaching double figures for kills. Djurdjevic collected 16, followed by Sareea Freeman (12), Rachael Morgan (13), Jekaterina Stepanova (10) and Ashley Neff (10). Stepanova added 20 digs for a double-double performance, as well as Djurdjevic with 18 digs to collect her double-double.

Miami used blocking as the key to the match as they took a commanding 11-4 advantage at the net. Sims picked up a season-high tying nine blocks, while Carico collected five and Johnson three.

Carico's match-high and season-high 29 kills led all players while she also accounted for 17 digs and a double-double – her 11th consecutive. Carico also staked a .410 hitting percentage in the match. Sims produced 14 kills and hit .333 in the match, while Tampa native Williamson tallied 11 kills. Johnson had 10 digs and nine kills, combined with Gallagher's double-double effort of 56 assists and 16 digs.

It was sophomore libero Ryan Shaffer of the Hurricanes collecting a team-high 19 digs.

Opponent	Kills	Attacks	Assists	Match Leaders  Aces	Digs	Total Blocks	Points
Jacksonville State	Johnson, Williamson (8)	Carico (22)	Gallagher (32)	Carico (4)	Shaffer (14)	Becker, Carico (3)	Carico (12.5)
LaLafayette	Johnson (17)	Johnson (32)	Gallagher (37)	Carico (2)	Johnson (13)	Johnson (5)	Johnson (20)
LSU	Williamson (17)	Williamson (53)	Gallagher (40)	Johnson (2)	Shaffer (30)	Sims (9)	Johnson (18.5)
UC Santa Barbara	Johnson (9)	Carico (32)	Gallagher (30)	Hale (2)	Carico (15)	Becker (6)	Becker (12)
Georgia	Carico, Williamson (10)	Carico (28)	Gallagher (25)	Shaffer (2)	Carico, Shaffer (15)	Sims (4)	Carico, Williamson (11)
Pepperdine	Johnson (21)	Carico (48)	Gallagher (51)	Johnson, Schofield (1)	Shaffer (26)	Becker(6)	Johnson (23)
Florida A&M	Johnson (11)	Johnson (22)	Gallagher (30)	Shaffer (6)	Shaffer (12)	Three players with four each	Johnson (13.5)
Auburn	Johnson (13)	Carico (32)	Gallagher (34)	Carico (2)	Shaffer (19)	Three players with two each	Carico, Johnson (14)
Oklahoma	Carico (19)	Carico (59)	Gallagher (48)	Hale (2)	Johnson (19)	Sims (4)	Carico (21.5)
Florida State	Becker (12)	Carico (27)	Gallagher (29)	Johnson (1)	Carico (16)	Sims (4)	Becker (12)
Virginia Tech	Becker (13)	Carico (28)	Gallagher (35)	Hollins, Johnson (1)	Carico (17)	Sims (4)	Becker (15.5)
Virginia	Carico (13)	Carico (30)	Gallagher (39)	Hale, Hollins (2)	Carico (11)	Becker (2)	Carico (14)
Wake Forest	Carico (19)	Carico (39)	Gallagher (38)	Shaffer (2)	Shaffer (12)	Becker (4)	Carico (19)
Duke	Carico (14)	Carico (33)	Gallagher (38)	Carico, Shaffer (2)	Johnson (14)	Becker (5)	Carico (16)
NC State	Carico (15)	Carico (49)	Gallagher (51)	Johnson (3)	Carico (24)	Becker (8)	Becker, Carico (17.5
North Carolina	Becker, Carico (22)	Carico (63)	Gallagher (60)	Schofield (1)	Shaffer (32)	Mourning (4)	Becker (23.5)
Clemson	Carico (11)	Carico (25)	Gallagher (39)	Carico, Shaffer (1)	Johnson (12)	Becker, Johnson (3)	Carico (12.5)
Georgia Tech	Carico (14)	Carico (33)	Gallagher (37)	Five players with one each	Gallagher (14)	Becker (4)	Carico (15)
Boston College	Becker (16)	Carico (45)	Gallagher (44)	Gallagher (2)	Shaffer (20)	Johnson, Sims (4)	Becker (17.5)
Maryland	Carico (20)	Carico (45)	Gallagher (49)	Three players with one each	Carico (26)	Becker, Johnson (3)	Carico (21)
Virginia	Carico (11)	Carico (33)	Sundararaman (42)	Carico, Shaffer (2)	Shaffer (19)	Sundararaman (2)	Carico (13)
Virginia Tech	Becker (13)	Carico (31)	Gallagher (39)	Johnson (1)	Johnson (14)	Carico, Sims (2)	Becker, Carico (13.5
North Carolina	Carico (17)	Carico (40)	Gallagher (53)	Carico (2)	Shaffer (18)	Johnson, Sims (3)	Carico (19.5)
NC State	Johnson (12)	Carico (33)	Gallagher (43)	Gallagher, Shaffer (1)	Carico (14)	Becker (3)	Becker, Johnson (12.5
Duke	Becker (15)	Carico (30)	Gallagher (34)	Johnson (1)	Johnson (14)	Becker (3)	Becker (17)
Wake Forest	Carico (16)	Carico (35)	Gallagher (52)	Johnson (2)	Shaffer (18)	Becker, Sims (5)	Carico (17)
Georgia Tech	Becker (19)	Carico (51)	Gallagher (40)	Gallagher (2)	Carico (15)	Sims (7)	Becker (21.5)
Clemson	Carico, Williamson (13)	Carico (49)	Gallagher (47)	Carico, Hollins (1)	Shaffer (24)	Sims (5)	Carico (15)
Florida State	Carico (29)	Carico (61)	Gallagher (56)	Carico, Johnson (1)	Shaffer (19)	Sims (9)	Carico (32.5)

Boston College EAGLES



Clemson University TIGERS



Duke University BLUE DEVILS



Florida State University SEMINOLES



Georgia Tech YELLOW JACKETS



University of Maryland TERRAPINS



University of Miami HURRICANES



University of North Carolina TAR HEELS





University of Virginia CAVALIERS







Wake Forest University DEMON DEACONS









	HURRICANES CHASING HISTORY										
Car	eer Re	cord Book		5.	99	Elizabeth Tyson	2001-04	11.	166	Katie Gallagher	2007-pres.
		. (min. 800 attempts)		6.	95	Karla Johnson	2002-05	12.	163	Ariell Cooke	2007-10
1.	.340	Ali Becker	2008-pres.	7.	84	Maria Andersson	2007-09	13.	142	Lane Carico	2008-pres.
2.	.315	Valeria Tipiana	2001-04	8.	68	Jill Robinson	2003-06	14.		Elizabeth Tyson	2001-04
3.	.306	Marcela Gamarra	2001-02	9.	65	Ann Gallo	2003-06	15.	122	Christine Williamson	2007-pres.
4.	.301	Katie Gallagher	2007-pres.	10.	60	Marcela Gamarra	2001-02	16.	114	Alex Johnson	2010-pres.
5.	.275	Angelica Ellis	2005-08	11.	57	Francheska Savage	2002-06	17.	100	Genny Mayhew	2006-09
6. 7.	.265 .263	Ariell Cooke Francheska Savage	2007-10 2002-06	12. <b>13.</b>		Angelica Ellis Genny Mayhew	2005-08 2006-09	18. <b>19.</b>		Marcela Gamarra Emani Sims	2001-02
8.	.256	Ciara Michel	2002-00	13.	45	Jamie Grass	2000-09		73	Bridget Bomhack	<b>2010-pres.</b> 2005-08
9.	.256	Ashley Woods	2004-08		45	Alex Johnson	2010-pres.	20.	73	Kristi Sprinkel	2003-00
10.	.253	Karla Johnson	2002-05	16.		Ryan Shaffer	2010-pres.		, 0	Talou opinino	2001
11.	.249	Ley Santaella Sante	2003	17.		Ley Santaella Sante	2003	Tota	al Bloc	ks	
12.	.245	Lici McGee	2006-10	18.	39	Kaitlin Kozak	2002-05	1.	573	Ciara Michel	2003-07
13.	.244	Lane Carico	2008-pres.		39	Kristi Sprinkel	2001	2.	358	Karla Johnson	2002-05
14.	.243	Robin Lewullis	2002-03	20.	38	Lizzie Hale	2009-pres.	3.	348	Francheska Savage	2002-06
15.	.235	Christine Williamson	2007-pres.					4.	309	Ali Becker	2008-pres.
16.	.224	Alex Johnson	2010-pres.	Dig		Cassia Lassahara	2006.00	5.	299	Valeria Tipiana	2001-04
17. 18.	.216 .205	Jill Robinson Elizabeth Tyson	2003-06 2001-04	1. <b>2.</b>	2008 <b>1696</b>	Cassie Loessberg  Lane Carico	2006-09 <b>2008-pres.</b>	6. 7.	270 264	Jill Robinson Angelica Ellis	2003-06 2005-08
19.	.186	Bridget Bomhack	2001-04	3.	1621	Jamie Grass	2000-pres. 2001-04	8.	253	Robin Lewullis	2003-08
	.175	Genny Mayhew	2006-09	4.	1197	Katie Gallagher	2007-pres.	9.	238	Ashley Woods	2002-03
	0	Comity Mayrion	2000 00	5.	1001	Jill Robinson	2003-06	10.		Lici McGee	2006-10
Kills	5			6.	994	Ryan Shaffer	2010-pres.	11.	191	Ariell Cooke	2007-10
1.	1727	Lane Carico	2008-pres.	7.	968	Valeria Tipiana	2001-04	12.	189	Katie Gallagher	2007-pres.
2.	1484	Karla Johnson	2002-05	8.	878	Ann Gallo	2003-06	13.		Lane Carico	2008-pres.
3.	1411	Valeria Tipiana	2001-04	9.	808	Elizabeth Tyson	2001-04	14.	146	Elizabeth Tyson	2001-04
4.	1325	Francheska Savage	2002-06	10.	722	Genny Mayhew	2006-09	15.	144	Christine Williamson	2007-pres.
5.	1018	Genny Mayhew	2006-09	11.		Michelle Bruin	2004-07	16.		Genny Mayhew	2006-09
6.	1002	Elizabeth Tyson	2001-04	12.		Alex Johnson	2010-pres.	17.	121	Alex Johnson	2010-pres.
7.	962	Ciara Michel	2003-07	13.		Maria Andersson	2007-09	18.	104	Marcela Gamarra	2001-02
8.	845	Marcela Gamarra	2001-02	14.		Karla Johnson	2002-05	19.	95	Emani Sims	2010-pres.
9.	828	Ali Becker	2008-pres.	15.	544	Marcela Gamarra	2001-02	20.	88	Kristi Sprinkel	2001
<b>10.</b> 11.	<b>808</b> 689	Christine Williamson Ashley Woods	<b>2007-pres.</b> 2004-08	<b>16.</b> 17.		Taylor Hollins Bridget Bomhack	<b>2010-pres.</b> 2005-08	Poi	nte		
12.	538	Angelica Ellis	2005-08	18.		Francheska Savage	2003-06	1.	1948.	D Lane Carico	2008-pres.
13.	490	Ariell Cooke	2007-10	19.	368	Mallorey James	2002-00	2.	1795.		2000-pres. 2002-05
14.	475	Alex Johnson	2010-pres.	20.		Ashley Youngs	2001-04	3.	1703.		2001-04
15.	463	Lici McGee	2006-10			rioine) realige		4.	1591.	•	
16.	460	Katie Gallagher	2007-pres.	Blo	ck Sol	os		5.	1316.	•	2003-07
17.	433	Ley Santaella Sante	2003	1.	122	Ciara Michel	2003-07	6.	1183.	Elizabeth Tyson	2001-04
18.	429	Robin Lewullis	2002-03	2.	75	Karla Johnson	2002-05	7.	1137.0	Genny Mayhew	2006-09
19.	385	Jill Robinson	2003-06	3.	71	Francheska Savage	2002-06	8.	1008.	5 Ali Becker	2008-pres.
20.	343	Bridget Bomhack	2005-08	4.	48	Lici McGee	2006-10	9.	965.5	Marcela Gamarra	2001-02
				5.	38	Jill Robinson	2003-06	10.		Christine Williamson	2007-pres.
Ass		Katia Callanhan	2007	_	38	Ali Becker	2008-pres.	11.	825.5	Ashley Woods	2004-08
1. 2.	<b>5105</b> 4937	Katie Gallagher Jill Robinson	<b>2007-pres.</b> 2003-06	7. <b>8.</b>	37 <b>29</b>	Angelica Ellis  Lane Carico	2005-08 <b>2008-pres</b> .	13.	743.5 <b>693.0</b>	Angelica Ellis Katie Gallagher	2005-08 <b>2007-pres</b> .
3.	2025	Mallorey James	2003-00	0.	29	Ashley Woods	2004-08	14.			2007-pres. 2007-10
<b>4.</b>	1157	Nrithya Sundararaman	2009-pres.	10.		Ariell Cooke	2007-10	15.		Jill Robinson	2007-10
5.	634	Margie Young	2002-03	11.		Robin Lewullis	2002-03	16.	604.0	Lici McGee	2006-10
6.	554	Jamie Grass	2001-04	12.		Genny Mayhew	2006-09	17.		Robin Lewullis	2002-03
7.	260	Bridget Bomhack	2005-08		23	Valeria Tipiana	2001-04	18.	584.0	Alex Johnson	2010-pres.
8.	254	Valeria Tipiana	2001-04		23	Katie Gallagher	2007-pres.	19.		Ley Santaella Sante	2003
9.	217	Cassie Loessberg	2006-09	_	22	Christine Williamson	2007-pres.	20.	426.5	Bridget Bomhack	2005-08
10.	198	Alex Johnson	2010-pres.		19	Elizabeth Tyson	2001-04				
11.	155	Ashley Woods	2004-08		17	Marcela Gamarra	2001-02				
12.	139	Lane Carico	2008-pres.	18.		Kristi Sprinkel	2001				
13.	97	Michelle Bruin	2004-07		14	Bridget Bomhack	2005-08				
14. 15.	83 82	Maria Andersson	2007-09 2006-09	20.	13	Sandra Totten	2001				
	82 77	Genny Mayhew Ann Gallo	2006-09	RIA	ck Ass	ists					
17.	64	Elizabeth Tyson	2003-00	1.	451	Ciara Michel	2003-07				
18.	63	Taylor Hollins	2010-pres.	2.	283	Karla Johnson	2003-07				
19.		Ryan Shaffer	2010-pres.	3.	277	Francheska Savage	2002-06				
20.	59	Karla Johnson	2002-05	4.	276	Valeria Tipiana	2001-04				
	-			5.	271	Ali Becker	2008-pres.				
Ser	vice Ac			6.	232	Jill Robinson	2003-06				
1.	133	Cassie Loessberg	2006-09	7.	228	Robin Lewullis	2002-03				
2.	131	Valeria Tipiana	2001-04	8.	227	Angelica Ellis	2005-08				®
3.	127	Katie Gallagher	2007-pres.	9.	209	Ashley Woods	2004-08				
4.	121	Lane Carico	2008-pres.	10.	186	Lici McGee	2006-10	I			

2008-pres.

121

Lane Carico



ALEX JOHNSON RS, 6-0, Soph. Tallahassee, Fla.



2 LANE CARICO OH, 5-11, Sr. Manhattan Beach, Calif.



TAYLOR
HOLLINS
OH, 5-9, Soph.
Long Beach, Calif.



ALEXIS
MOURNING
MB, 6-1, Fr.
Arlington, Texas



ERYN CROFT OH, 5-8, Fr. Gainesville, Fla.



JULIA
GIAMPAOLO
LIB, 5-7, Soph.
Torrington, Conn.



MARIEL SCHOFIELD DS, 5-5, Soph. Ijamsville, Md.



9 KATIE GALLAGHER S, 5-11, R-Sr. Winter Park, Fla.



RYAN
SHAFFER
DS, 5-7, Soph.
San Jose, Caif.



11 BLAIR FUENTEZ S/H, 6-0, Fr. Ridgewood, N.J.



16 EMANI SIMS MB, 5-11, R-Fr. Glenview, III.



CHRISTINE WILLIAMSON OH, 5-11, R-Sr. Tampa, Fla.



21 BECKER MB, 6-1, Sr. Katy, Texas



NRITHYA SUNDARARAMAN S/H, 5-10, Jr. Naperville, III.



SCOTT MCGONAGLE Head Athletic Trainer First Season



NICOLE LANTAGNE WELCH Head Coach 11th Season



FELIX HOU Assistant Coach Fourth Season



ASHLEY WOODS Assistant Coach First Season



ERIN MITCHEM Volunteer Assistant First Season



ARIELL COOKE Student Assistant Oakland, Calif.



### #1 Alex Johnson • Right Side • 6-0 • Sophomore • Tallahassee, Fla. • Leon HS

**Awards: 2011 –** Tiger Classic MVP; Tiger Classic All-Tournament Team; Pepperdine Asics Classic All-Tournament Team; Hurricane Invitational All-Tournament Team

2011 Match Highs Career Match Highs

 Attempts:
 43, at Pepperdine (9/3)
 Same

 Kills:
 21, at Pepperdine (9/3)
 Same

 Hitting:
 .469, vs. La.-Lafayette (8/27)
 Same

 Digs:
 19, vs. Oklahoma (9/10)
 23, vs. Virginia (9/26/10)

 Aces:
 3, at NC State (10/7)
 3, four times

 Aces:
 3, at NC State (10/7)
 3, four

 Blocks:
 6, at NC State (10/7)
 Same

DATE	OPPONENT	RESULT	MS	SP	K	Е	TA	PCT	Α	SA	SE	RE	DIG	BS	ВА	TOT	BE	BHE	PTS
Aug. 26	vs. Jacksonville State	W, 3-0	*	3	8	1	14	.500	2	0	0	2	13	0	1	1	0	0	8.5
Aug. 27	vs. LaLafayette	W, 3-0	*	3	17	2	32	.469	2	0	1	1	13	1	4	5	0	0	20.0
Aug. 27	at LSU	W, 3-2	*	5	14	5	41	.220	2	2	0	11	17	0	5	5	2	0	18.5
Sept. 2	vs. UC Santa Barbara	W, 3-0	*	3	9	1	28	.286	2	0	0	11	8	0	11	11	0	0	9.5
Sept. 3	vs. Georgia	W, 3-0	*	3	8	5	25	.120	4	1	0	1	4	0	3	3	0	0	10.5
Sept. 3	at Pepperdine	W, 3-1	*	4	21	4	43	.395	2	1	1	2	14	0	2	2	1	0	23.0
Sept. 8	FLORIDA A&M	W, 3-0	*	3	11	2	22	.409	2	1	2	0	6	0	3	3	0	0	13.5
Sept. 9	AUBURN	W, 3-0	*	3	13	4	26	.346	2	11	11	0	6	0	0	0	0	0	14.0
Sept. 10	#18 OKLAHOMA	W, 3-1	*	4	9	4	25	.200	6	1	11	11	19	0	1	11	11	0	10.5
Sept. 14	at Florida State	L, 0-3	*	3	7	5	25	.080	2	1	1	0	12	0	2	2	0	0	9.0
Sept. 23	at Virginia Tech	W, 3-0	*	3	6	6	20	.000	3	1	0	0	14	0	2	2	0	1	8.0
Sept. 25	at Virginia	W, 3-0	*	3	8	1	17	.412	7	0	1	2	10	0	1	1	1	0	8.5
Sept. 30	WAKE FOREST	W, 3-0	*	3	8	0	23	.348	2	0	11	0	11	0	0	0	0	0	8.0
Oct. 2	DUKE	W, 3-0	*	3	7	1	22	.273	3	11	0	11	14	0	2	2	0	0	9.0
Oct. 7	at NC State	W, 3-2	*	5	8	4	28	.143	5	3	1	2	11	0	6	6	1	0	14.0
Oct. 9	at North Carolina	L, 2-3	*	5	5	7	28	071	11	0	0	0	10	0	2	2	0	0	6.0
Oct. 14	CLEMSON	W, 3-0	*	3	10	2	24	.333	4	0	2	0	12	1	2	3	0	0	12.0
Oct. 16	GEORGIA TECH	L, 1-3	*	4	9	7	27	.074	9	11	2	1	6	0	11	11	11	0	10.5
Oct. 21	at Boston College	W, 3-1	*	4	4	5	23	043	2	0	11	11	9	2	2	4	0	0	7.0
Oct. 23	at Maryland	W, 3-1	*	4	11	4	33	.212	6	1	1	0	13	1	2	3	0	0	14.0
Oct. 28	VIRGINIA	W, 3-0	*	3	9	3	29	.207	2	1	2	0	10	0	0	0	0	0	10.0
Oct. 30	VIRGINIA TECH	W, 3-0	*	3	6	2	18	.222	5	1	0	1	14	0	1	1	0	0	7.5
Nov. 4	NORTH CAROLINA	W, 3-1	*	4	8	3	21	.238	2	0	11	0	9	1	2	3	11	0	10.0
Nov. 6	NC STATE	W, 3-0	*	3	12	5	24	.292	3	0	1	0	4	0	11	11	11	11	12.5
Nov. 10	at Duke	W, 3-0	*	3	7	4	23	.130	5	1	0	0	14	0	2	2	0	0	9.0
Nov. 12	at Wake Forest	W, 3-1	*	4	10	4	31	.194	4	2	1	0	11	0	3	3	2	0	13.5
Nov. 18	at Georgia Tech	W, 3-2	*	5	7	4	22	.136	2	0	1	0	14	0	5	5	0	0	9.5
Nov. 19	at Clemson	L, 2-3	*	5	9	4	29	.172	3	0	2	0	11	0	3	3	0	0	10.5
Nov. 26	#21 FLORIDA STATE	W, 3-1	*	4	9	3	29	.207	9	1	2	0	10	0	3	3	0	0	11.5
2011 Tota	I			105	270	102	752	.223	103	21	26	17	319	6	62	68	11	2	328.0
2010 Tota	1			120	205	63	629	.226	95	24	37	13	273	1	52	53	4	2	256.0
CAREER				225	475	165	1381	.224	198	45	63	30	592	7	114	121	15	4	584.0





University of Miami Volleyball 2011 — Page 11



### #2 Lane Carico • Outside Hitter • 5-11 • Senior • Manhattan Beach, Calif. • Mira Costa HS

Awards: 2011 – Preseason All-ACC Team; Pepperdine Asics Classic MVP; Pepperdine Asics Classic All-Tournament Team; ACC Player of the Week (Sept. 5-10); Hurricane Invitational MVP; Hurricane Invitational All-Tournament Team; ACC Player of the Week (Sept. 12-17); ACC Player of the Week (Oct. 3-8); ACC Player of the Year; ACC Player of the Week (Nov. 28-Dec. 5)

 2011 Match Highs

 Attempts:
 63, at North Carolina (10/9)

 Kills:
 29, vs. Florida State (11/26)

 Hitting:
 .457, at Wake Forest (11/12)

 Digs:
 26, at Maryland (10/23)

 Aces:
 4, vs. Jacksonville State (8/26)

5, vs. Florida State (11/26)

Blocks:

Career Match Highs 83, vs. Clemson (10/2/10) 36, vs. Clemson (10/2/10) .464, at NC State (11/21/08) 27, at Virginia (10/24/08) 5, vs. VCU (9/6/08)

6, at North Carolina (11/20/08)

DATE	OPPONENT	RESULT	MS	SP	K	Е	TA	PCT	Α	SA	SE	RE	DIG	BS	ВА	TOT	BE	BHE	PTS
Aug. 26	vs. Jacksonville State	W, 3-0	*	3	7	3	22	.182	1	4	0	0	9	0	3	3	0	0	12.5
Aug. 27	vs. LaLafayette	W, 3-0	*	3	4	2	20	.100	2	2	3	0	12	0	0	0	0	0	6.0
Aug. 27	at LSU	W, 3-2	*	5	11	4	45	.156	1	0	0	2	17	0	1	1	0	0	11.5
Sept. 2	vs. UC Santa Barbara	W, 3-0	*	3	8	0	32	.250	0	0	0	1	15	1	3	4	1	0	10.5
Sept. 3	vs. Georgia	W, 3-0	*	3	10	11	28	.321	0	1	0	0	15	0	0	0	0	0	11.0
Sept. 3	at Pepperdine	W, 3-1	*	4	13	3	48	.208	2	0	0	1	20	0	3	3	0	0	14.5
Sept. 8	FLORIDA A&M	W, 3-0	*	1	0	0	2	.000	0	1	0	0	4	0	0	0	0	0	1.0
Sept. 9	AUBURN	W, 3-0	*	3	11	1	32	.312	1	2	0	0	12	0	2	2	1	0	14.0
Sept. 10	#18 OKLAHOMA	W, 3-1	*	4	19	5	59	.237	1	1	1	0	16	0	3	3	0	0	21.5
Sept. 14	at Florida State	L, 0-3	*	3	9	4	27	.185	11	0	1	0	16	0	0	0	0	0	9.0
Sept. 23	at Virginia Tech	W, 3-0	*	3	11	1	28	.357	0	0	1	0	17	0	1	1	0	0	11.5
Sept. 25	at Virginia	W, 3-0	*	3	13	4	30	.300	0	1	1	0	11	0	0	0	3	0	14.0
Sept. 30	WAKE FOREST	W, 3-0	*	3	19	4	39	.385	1	0	0	0	10	0	0	0	0	0	19.0
Oct. 2	DUKE	W, 3-0	*	3	14	1	33	.394	2	2	3	1	12	0	0	0	2	0	16.0
Oct. 7	at NC State	W, 3-2	*	5	15	4	49	.224	2	1	2	0	24	0	3	3	1	0	17.5
Oct. 9	at North Carolina	L, 2-3	*	5	22	6	63	.254	2	0	0	0	23	0	2	2	0	0	23.0
Oct. 14	CLEMSON	W, 3-0	*	3	11	2	25	.360	1	1	0	0	10	0	1	1	1	0	12.5
Oct. 16	GEORGIA TECH	L, 1-3	*	4	14	3	33	.333	1	1	2	0	7	0	0	0	0	0	15.0
Oct. 21	at Boston College	W, 3-1	*	4	12	3	45	.200	2	1	2	0	17	0	0	0	2	0	13.0
Oct. 23	at Maryland	W, 3-1	*	4	20	3	45	.378	1	1	0	3	26	0	0	0	0	0	21.0
Oct. 28	VIRGINIA	W, 3-0	*	3	11	2	33	.273	1	2	1	1	14	0	0	0	0	0	13.0
Oct. 30	VIRGINIA TECH	W, 3-0	*	3	12	4	31	.258	3	0	2	1	12	1	1	2	1	0	13.5
Nov. 4	NORTH CAROLINA	W, 3-1	*	4	17	3	40	.350	0	2	3	0	12	0	1	1	1	0	19.5
Nov. 6	NC STATE	W, 3-0	*	3	11	2	33	.273	2	0	2	0	14	0	0	0	0	0	11.0
Nov. 10	at Duke	W, 3-0	*	3	14	1	30	.433	0	0	1	0	13	0	2	2	0	0	15.0
Nov. 12	at Wake Forest	W, 3-1	*	4	16	0	35	.457	0	1	4	1	13	0	0	0	0	0	17.0
Nov. 18	at Georgia Tech	W, 3-2	*	5	15	7	51	.157	1	1	0	2	15	0	2	2	1	0	17.0
Nov. 19	at Clemson	L, 2-3	*	5	13	8	49	.102	2	1	1	0	21	0	2	2	0	0	15.0
Nov. 26	#21 FLORIDA STATE	W, 3-1	*	4	29	4	61	.410	1	1	1	0	17	0	5	5	0	0	32.5
2011 Tota	1			103	381	85	1068	.277	33	27	32	12	424	2	35	37	14	0	427.5
2010 Tota	a/			123	471	151	1401	.228	44	38	33	16	454	9	35	44	9	2	535.5
2009 Tota	a/			116	506	167	1320	.257	30	21	42	22	402	9	32	41	18	1	552.0
2008 Tota				116	369	136	1075	.217	32	35	38	27	416	9	40	49	18	2	433.0
Career				458	1727	539	4867	.244	139	121	145	77	1696	29	142	171	59	5	1948.0

2011 ACC PLAYER OF THE YEAR

UMIAMI ALL-TIME LEADER IN KILLS

UMIAMI ALL-TIME LEADER IN POINTS

UMIAMI ALL-TIME LEADER IN DOUBLE-DOUBLES

FIRST UMIAMI VOLLEYBALL PLAYER EVER NAMED ACC PLAYER OF THE WEEK

THREE-TIME ALL-ACC TEAM MEMBER (2009-11)

SCHOOL-RECORD SEVEN ACC PLAYER OF THE WEEK AWARDS (2009-11)

2010 AVCA ALL-AMERICAN (THIRD TEAM)

2008 AVCA EAST REGION FRESHMAN OF THE YEAR

2008 ACC FRESHMAN OF THE YEAR



### #3 Taylor Hollins • Outside Hitter • 5-9 • Sophomore • Long Beach, Calif. • Lakewood HS



2011 Match Highs Career Match Highs
Attempts: 38, at North Carolina (10/9) Same
Kills: 13, at North Carolina (10/9) Same


 Hitting:
 .237, at North Carolina (10/9)
 Same


 Digs:
 19, at North Carolina (10/9)
 Same

 Aces:
 2, twice
 3, twice

 Blocks:
 1, at Maryland (10/23)
 1, twice

DATE	OPPONENT	RESULT	MS	SP	K	Е	TA	PCT	Α	SA	SE	RE	DIG	BS	ВА	тот	BE	BHE	PTS
Aug. 26	vs. Jacksonville State	W, 3-0	DNP																
Aug. 27	vs. LaLafayette	W, 3-0	DNP																
Aug. 27	at LSU	W, 3-2	DNP																
Sept. 2	vs. UC Santa Barbara	W, 3-0	DNP																
Sept. 3	vs. Georgia	W, 3-0		1	0	0	0	.000	0	0	0	0	0	0	0	0	0	0	0.0
Sept. 3	at Pepperdine	W, 3-1		4	1	1	6	.000	2	0	0	1	10	0	0	0	0	0	1.0
Sept. 8	FLORIDA A&M	W, 3-0		2	2	11	3	.333	0	0	0	0	2	0	0	0	0	0	2.0
Sept. 9	AUBURN	W, 3-0		3	1	1	4	.000	0	0	0	1	11	0	0	0	0	1	1.0
Sept. 10	#18 OKLAHOMA	W, 3-1		4	4	1	7	.429	3	0	2	2	14	0	0	0	0	0	4.0
Sept. 14	at Florida State	L, 0-3		3	1	0	2	.500	1	0	0	0	5	0	0	0	0	0	1.0
Sept. 23	at Virginia Tech	W, 3-0		3	1	1	5	.000	1	1	0	0	7	0	0	0	0	0	2.0
Sept. 25	at Virginia	W, 3-0		3	1	0	3	.333	1	2	11	0	6	0	0	0	0	0	3.0
Sept. 30	WAKE FOREST	W, 3-0		3	0	0	4	.000	0	0	0	0	9	0	0	0	0	0	0.0
Oct. 2	DUKE	W, 3-0		3	1	2	3	333	0	0	0	0	9	0	0	0	0	0	1.0
Oct. 7	at NC State	W, 3-2		5	2	2	8	.000	0	2	1	0	11	0	0	0	0	0	4.0
Oct. 9	at North Carolina	L, 2-3	*	5	13	4	38	.237	3	0	1	1	19	0	0	0	0	0	13.0
Oct. 14	CLEMSON	W, 3-0	*	3	0	0	3	.000	1	0	0	0	3	0	0	0	0	0	0.0
Oct. 16	GEORGIA TECH	L, 1-3	*	4	3	1	10	.200	11	0	1	0	4	0	0	0	0	0	3.0
Oct. 21	at Boston College	W, 3-1	*	4	0	2	4	500	0	0	0	0	12	0	0	0	0	0	0.0
Oct. 23	at Maryland	W, 3-1	*	4	4	2	14	.143	4	0	0	2	13	0	11	11	0	0	4.5
Oct. 28	VIRGINIA	W, 3-0	*	3	0	2	3	667	1	1	1	0	12	0	0	0	0	0	1.0
Oct. 30	VIRGINIA TECH	W, 3-0	*	3	2	1	5	.200	2	0	0	0	8	0	0	0	0	0	2.0
Nov. 4	NORTH CAROLINA	W, 3-1	*	4	1	11	9	.000	0	11	0	0	7	0	0	0	0	0	2.0
Nov. 6	NC STATE	W, 3-0	*	3	0	11	11	-1.000	0	0	0	0	9	0	0	0	0	0	0.0
Nov. 10	at Duke	W, 3-0	*	3	0	2	5	400	11	0	0	0	11	0	0	0	0	0	0.0
Nov. 12	at Wake Forest	W, 3-1	*	4	1	0	6	.167	1	0	11	0	17	0	0	0	0	0	1.0
Nov. 18	at Georgia Tech	W, 3-2	*	5	2	11	10	.100	2	11	0	11	12	0	0	0	0	0	3.0
Nov. 19	at Clemson	L, 2-3	*	5	1	1	5	.000	11	11	0	0	9	0	0	0	0	0	2.0
Nov. 26	#21 FLORIDA STATE	W, 3-1		4	2	1	11	.091	2	0	1	0	9	0	0	0	0	0	2.0
2011 Tota	1			88	43	28	169	.089	27	9	9	8	219	0	1	1	0	1	<i>52.5</i>
2010 Tota	n/			109	38	22	172	.093	36	22	9	12	301	0	1	1	0	0	60.5
Career				197	81	50	341	.091	63	31	18	20	520	0	2	2	0	1	113.0





University of Miami Volleyball 2011 — Page 13

### #4 Alexis Mounring • Middle Blocker • 6-1 • Freshman • Arlington, Texas • Martin HS

Same



Blocks:

	2011 Match Highs	Career Match Highs
Attempts:	24, at North Carolina (10/9)	Same
Kills:	12, at North Carolina (10/9)	Same
Hitting:	.417, at North Carolina (10/9)	Same
Digs:	2, at North Carolina (10/9)	N/A
Aces:	N/A	N/A

4, at North Carolina (10/9)

DATE	OPPONENT	RESULT	MS	SP	K	Е	TA	PCT	Α	SA	SE	RE	DIG	BS	ВА	тот	BE	BHE	PTS
Aug. 26	vs. Jacksonville State	W, 3-0		1	1	0	1	1.000	0	0	0	0	0	1	0	1	0	0	2.0
Aug. 27	vs. LaLafayette	W, 3-0		1	2	0	2	1.000	0	0	0	0	0	0	2	2	0	0	3.0
Aug. 27	at LSU	W, 3-2	DNP																
Sept. 2	vs. UC Santa Barbara	W, 3-0	DNP																
Sept. 3	vs. Georgia	W, 3-0		1	0	0	2	.000	0	0	0	0	0	0	0	0	0	0	0.0
Sept. 3	at Pepperdine	W, 3-1		1	0	0	2	.000	0	0	0	0	0	0	0	0	0	0	0.0
Sept. 8	FLORIDA A&M	W, 3-0		3	4	2	7	.286	11	0	0	0	1	0	0	0	0	0	4.0
Sept. 9	AUBURN	W, 3-0	DNP																
Sept. 10	#18 OKLAHOMA	W, 3-1		1	2	0	2	1.000	0	0	0	0	0	0	0	0	0	0	2.0
Sept. 14	at Florida State	L, 0-3		2	0	0	2	.000	0	0	0	0	0	0	0	0	0	0	0.0
Sept. 23	at Virginia Tech	W, 3-0	DNP																
Sept. 25	at Virginia	W, 3-0	DNP																
Sept. 30	WAKE FOREST	W, 3-0	DNP																
Oct. 2	DUKE	W, 3-0		1	0	0	1	.000	0	0	0	0	0	0	0	0	0	0	0.0
Oct. 7	at NC State	W, 3-2		2	3	1	6	.333	0	0	0	0	0	0	3	3	1	0	4.5
Oct. 9	at North Carolina	L, 2-3		5	12	2	24	.417	0	0	0	0	2	1	3	4	1	0	14.5
Oct. 14	CLEMSON	W, 3-0	DNP																
Oct. 16	GEORGIA TECH	L, 1-3	DNP																
Oct. 21	at Boston College	W, 3-1	DNP																
Oct. 23	at Maryland	W, 3-1	DNP																
Oct. 28	VIRGINIA	W, 3-0	DNP																
Oct. 30	VIRGINIA TECH	W, 3-0	DNP																
Nov. 4	NORTH CAROLINA	W, 3-1	DNP																
Nov. 6	NC STATE	W, 3-0	DNP																
Nov. 10	at Duke	W, 3-0	DNP																
Nov. 12	at Wake Forest	W, 3-1	DNP																
Nov. 18	at Georgia Tech	W, 3-2	DNP																
Nov. 19	at Clemson	L, 2-3	DNP																
Nov. 26	#21 FLORIDA STATE	W, 3-1	DNP																
2011 Tota	al/Career			18	24	5	49	.388	1	0	0	0	3	2	8	10	2	0	30.0





University of Miami Volleyball 2011 — Page 14



### #5 Eryn Croft • Outside Hitter • 5-8 • Freshman • Gainesville, Fla. • Gainesville HS

	2011 Match Highs	Career Match Highs	
Attempts:	N/A	N/A	
Kills:	N/A	N/A	
Hitting:	N/A	N/A	
Digs:	N/A	N/A	
Aces:	N/A	N/A	
Blocks:	N/A	N/A	

DATE	OPPONENT	RESULT	MS	SP	K	Е	TA	PCT	Α	SA	SE	RE	DIG	BS	ВА	тот	BE	BHE	PTS
Aug. 26	vs. Jacksonville State	W, 3-0	DNP																
Aug. 27	vs. LaLafayette	W, 3-0	DNP																
Aug. 27	at LSU	W, 3-2	DNP																
Sept. 2	vs. UC Santa Barbara	W, 3-0	DNP																
Sept. 3	vs. Georgia	W, 3-0	DNP																
Sept. 3	at Pepperdine	W, 3-1	DNP																
Sept. 8	FLORIDA A&M	W, 3-0	DNP																
Sept. 9	AUBURN	W, 3-0	DNP																
Sept. 10	#18 OKLAHOMA	W, 3-1	DNP																
Sept. 14	at Florida State	L, 0-3	DNP																
Sept. 23	at Virginia Tech	W, 3-0	DNP																
Sept. 25	at Virginia	W, 3-0	DNP																
Sept. 30	WAKE FOREST	W, 3-0	DNP																
Oct. 2	DUKE	W, 3-0	DNP																
Oct. 7	at NC State	W, 3-2	DNP																
Oct. 9	at North Carolina	L, 2-3	DNP																
Oct. 14	CLEMSON	W, 3-0	DNP																
Oct. 16	GEORGIA TECH	L, 1-3	DNP																
Oct. 21	at Boston College	W, 3-1	DNP																
Oct. 23	at Maryland	W, 3-1	DNP																
Oct. 28	VIRGINIA	W, 3-0	DNP																
Oct. 30	VIRGINIA TECH	W, 3-0	DNP																
Nov. 4	NORTH CAROLINA	W, 3-1	DNP																
Nov. 6	NC STATE	W, 3-0	DNP																
Nov. 10	at Duke	W, 3-0	DNP																
Nov. 12	at Wake Forest	W, 3-1	DNP																
Nov. 18	at Georgia Tech	W, 3-2	DNP																
Nov. 19	at Clemson	L, 2-3	DNP																
Nov. 26	#21 FLORIDA STATE	W, 3-1	DNP																



University of Miami Volleyball 2011 — Page 15



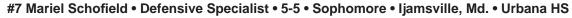


	2011 Match Highs	Career Match Highs	
Attempts:	N/A	1, vs. Auburn (9/3/10)	
Kills:	N/A	N/A	
Hitting:	N/A	N/A	
Digs:	1, at Pepperdine (9/3)	Same	
Aces:	N/A	N/A	
Blocks:	N/A	N/A	

DATE	OPPONENT	RESULT	MS	SP	K	Е	TA	PCT	Α	SA	SE	RE	DIG	BS	ВА	TOT	BE	BHE	PTS
Aug. 26	vs. Jacksonville State	W, 3-0	DNP																
Aug. 27	vs. LaLafayette	W, 3-0		1	0	0	0	.000	0	0	0	0	0	0	0	0	0	0	0.0
Aug. 27	at LSU	W, 3-2	DNP																
Sept. 2	vs. UC Santa Barbara	W, 3-0	DNP																
Sept. 3	vs. Georgia	W, 3-0	DNP																
Sept. 3	at Pepperdine	W, 3-1		1	0	0	0	.000	0	0	0	1	1	0	0	0	0	0	0.0
Sept. 8	FLORIDA A&M	W, 3-0	DNP																
Sept. 9	AUBURN	W, 3-0	DNP																
Sept. 10	#18 OKLAHOMA	W, 3-1	DNP																
Sept. 14	at Florida State	L, 0-3	DNP																
Sept. 23	at Virginia Tech	W, 3-0	DNP																
Sept. 25	at Virginia	W, 3-0	DNP																
Sept. 30	WAKE FOREST	W, 3-0	DNP																
Oct. 2	DUKE	W, 3-0	DNP																
Oct. 7	at NC State	W, 3-2	DNP																
Oct. 9	at North Carolina	L, 2-3	DNP																
Oct. 14	CLEMSON	W, 3-1	DNP																
Oct. 16	GEORGIA TECH	L, 1-3	DNP																
Oct. 21	at Boston College	W, 3-1	DNP																
Oct. 23	at Maryland	W, 3-1		1	0	0	1	.000	0	0	0	0	0	0	0	0	0	0	0.0
Oct. 28	VIRGINIA	W, 3-0	DNP																
Oct. 30	VIRGINIA TECH	W, 3-0	DNP																
Nov. 4	NORTH CAROLINA	W, 3-1	DNP																
Nov. 6	NC STATE	W, 3-0	DNP																
Nov. 10	at Duke	W, 3-0	DNP																
Nov. 12	at Wake Forest	W, 3-1	DNP																
Nov. 18	at Georgia Tech	W, 3-2	DNP																
Nov. 19	at Clemson	L, 2-3	DNP																
Nov. 26	#21 FLORIDA STATE	W, 3-1	DNP																
2011 Tota	1			3	0	0	1	.000	0	0	0	1	1	0	0	0	0	0	0.0
2010 Tota	n/			2	0	0	1	.000	0	0	0	0	0	0	0	0	0	0	0.0
Career				5	0	0	2	.000	0	0	0	1	1	0	0	0	0	0	0.0



University of Miami Volleyball 2011 — Page 16



N/A

N/A



2011 Match Highs Career Match Highs

Attempts: 1, at Maryland (10/23) 1, four times

Kills: N/A Hitting: N/A

 Digs:
 5, at Maryland (10/23)
 Same

 Aces:
 1, four times
 1, five times

 Blocks:
 N/A
 N/A

DATE	OPPONENT	RESULT	MS	SP	K	Е	TA	PCT	Α	SA	SE	RE	DIG	BS	ВА	TOT	BE	BHE	PTS
Aug. 26	vs. Jacksonville State	W, 3-0		3	0	0	0	.000	0	1	2	0	2	0	0	0	0	0	1.0
Aug. 27	vs. LaLafayette	W, 3-0		3	0	0	0	.000	0	0	0	0	0	0	0	0	0	0	0.0
Aug. 27	at LSU	W, 3-2		5	0	0	0	.000	0	0	1	0	3	0	0	0	0	0	0.0
Sept. 2	vs. UC Santa Barbara	W, 3-0		3	0	0	0	.000	0	0	0	0	1	0	0	0	0	0	0.0
Sept. 3	vs. Georgia	W, 3-0		3	0	0	0	.000	0	0	0	0	0	0	0	0	0	0	0.0
Sept. 3	at Pepperdine	W, 3-1		1	0	0	0	.000	0	11	11	0	0	0	0	0	0	0	1.0
Sept. 8	FLORIDA A&M	W, 3-0		2	0	0	0	.000	0	0	0	0	1	0	0	0	0	0	0.0
Sept. 9	AUBURN	W, 3-0	DNP																
Sept. 10	#18 OKLAHOMA	W, 3-1	DNP																
Sept. 14	at Florida State	L, 0-3	DNP																
Sept. 23	at Virginia Tech	W, 3-0	DNP																
Sept. 25	at Virginia	W, 3-0	DNP																
Sept. 30	WAKE FOREST	W, 3-0		1	0	0	0	.000	0	0	0	0	0	0	0	0	0	0	0.0
Oct. 2	DUKE	W, 3-0		3	0	0	0	.000	0	0	1	0	3	0	0	0	0	0	0.0
Oct. 7	at NC State	W, 3-2		3	0	0	0	.000	0	0	0	0	2	0	0	0	0	0	0.0
Oct. 9	at North Carolina	L, 2-3		5	0	0	0	.000	0	1	0	0	2	0	0	0	0	0	1.0
Oct. 14	CLEMSON	W, 3-0	DNP																
Oct. 16	GEORGIA TECH	L, 1-3		1	0	0	0	.000	0	1	0	0	0	0	0	0	0	0	1.0
Oct. 21	at Boston College	W, 3-1		1	0	0	0	.000	0	0	1	0	1	0	0	0	0	0	0.0
Oct. 23	at Maryland	W, 3-1		4	0	0	1	.000	0	0	1	0	5	0	0	0	0	0	0.0
Oct. 28	VIRGINIA	W, 3-0		1	0	0	0	.000	0	0	0	0	0	0	0	0	0	0	0.0
Oct. 30	VIRGINIA TECH	W, 3-0		3	0	0	0	.000	0	0	0	0	3	0	0	0	0	0	0.0
Nov. 4	NORTH CAROLINA	W, 3-1		1	0	0	0	.000	0	0	0	0	0	0	0	0	0	0	0.0
Nov. 6	NC STATE	W, 3-0		1	0	0	0	.000	0	0	0	0	0	0	0	0	0	0	0.0
Nov. 10	at Duke	W, 3-0		1	0	0	0	.000	0	0	0	0	0	0	0	0	0	0	0.0
Nov. 12	at Wake Forest	W, 3-1		1	0	0	0	.000	0	0	0	0	0	0	0	0	0	0	0.0
Nov. 18	at Georgia Tech	W, 3-2		1	0	0	0	.000	0	0	0	0	0	0	0	0	0	0	0.0
Nov. 19	at Clemson	L, 2-3		4	0	0	0	.000	0	0	0	0	2	0	0	0	0	0	0.0
Nov. 26	#21 FLORIDA STATE	w, 3-1		4	0	0	0	.000	0	0	0	0	2	0	0	0	0	0	0.0
2011 Tota	n/			55	0	0	1	.000	0	4	8	0	27	0	0	0	0	0	4.0
2010 Tota	a/			18	0	0	3	.000	1	1	2	0	6	0	0	0	0	0	1.0
Career				73	0	0	4	.000	1	5	10	0	33	0	0	0	0	0	5.0



University of Miami Volleyball 2011 — Page 17



### #9 Katie Gallagher • Setter • 5-11 • Redshirt Senior • Winter Park, Fla. • Lake Highland Prep

Awards: 2011 – Preseason All-ACC Team; Tiger Classic All-Tournament Team; Pepperdine Asics Classic All-Tournament Team; Hurricane Invitational All-Tournament Team; ACC Co-Player of the Week (Nov. 7-13); 2011 All-ACC Team; UMiami all-time assists leader

2011 Match Highs

20, at LSU (8/27) 8, vs. Oklahoma (9/10) 60, at North Carolina (10/9)

Digs: 19, twice
Aces: 2, twice
Blocks: 3, three times

Attempts: Kills:

Assists:


Career Match Highs

Same 9, twice

62, at Virginia (9/21/07) 23, at Virginia (10/24/08) 11, vs. Jacksonville (8/25/07)

5, four times

DATE	OPPONENT	RESULT	MS	SP	К	Е	TA	PCT	Α	SA	SE	RE	DIG	BS	ВА	тот	BE	BHE	PTS
Aug. 26	vs. Jacksonville State	W, 3-0	*	3	5	0	9	.556	32	0	2	0	3	0	0	0	0	0	5.0
Aug. 27	vs. LaLafayette	W, 3-0	*	3	5	1	9	.444	37	0	0	0	6	0	0	0	0	1	5.0
Aug. 27	at LSU	W, 3-2	*	5	5	2	20	.150	40	0	1	0	6	0	3	3	1	0	6.5
Sept. 2	vs. UC Santa Barbara	W, 3-0	*	3	5	0	10	.500	30	0	2	0	9	0	0	0	0	0	5.0
Sept. 3	vs. Georgia	W, 3-0	*	3	2	0	6	.333	25	1	0	0	8	0	1	1	0	0	3.5
Sept. 3	at Pepperdine	W, 3-1	*	4	6	1	13	.385	51	0	0	0	14	0	2	2	0	0	7.0
Sept. 8	FLORIDA A&M	W, 3-0	*	3	2	1	5	.200	30	0	11	0	4	0	0	0	0	0	2.0
Sept. 9	AUBURN	W, 3-0	*	3	4	1	9	.333	34	0	11	0	7	1	11	2	0	0	5.5
Sept. 10	#18 OKLAHOMA	W, 3-1	*	4	8	1	19	.368	48	0	1	0	16	0	1	1	0	0	8.5
Sept. 14	at Florida State	L, 0-3	*	3	3	1	11	.182	29	0	0	0	8	0	2	2	0	0	4.0
Sept. 23	at Virginia Tech	W, 3-0	*	3	2	1	9	.111	35	0	1	0	4	1	1	2	0	1	3.5
Sept. 25	at Virginia	W, 3-0	*	3	4	1	10	.300	39	1	0	0	8	0	1	11	1	0	5.5
Sept. 30	WAKE FOREST	W, 3-0	*	3	3	1	7	.286	38	0	11	0	5	0	2	2	0	0	4.0
Oct. 2	DUKE	W, 3-0	*	3	3	3	14	.000	38	0	0	0	9	0	3	3	0	2	4.5
Oct. 7	at NC State	W, 3-2	*	5	4	1	11	.273	51	1	0	0	7	0	3	3	0	0	6.5
Oct. 9	at North Carolina	L, 2-3	*	5	1	0	11	.091	60	0	0	0	19	1	1	2	0	2	2.5
Oct. 14	CLEMSON	W, 3-0	*	3	2	0	7	.286	39	0	0	0	8	0	0	0	0	11	2.0
Oct. 16	GEORGIA TECH	L, 1-3	*	4	4	2	8	.250	37	1	11	0	14	0	2	2	11	0	6.0
Oct. 21	at Boston College	W, 3-1	*	4	2	2	9	.000	44	2	1	0	7	0	2	2	0	0	5.0
Oct. 23	at Maryland	W, 3-1	*	4	5	2	12	.250	49	1	0	0	19	0	1	1	0	1	6.5
Oct. 28	VIRGINIA	W, 3-0	DNP																
Oct. 30	VIRGINIA TECH	W, 3-0	*	3	7	0	10	.700	39	0	0	0	8	0	0	0	0	0	7.0
Nov. 4	NORTH CAROLINA	W, 3-1	*	4	2	0	11	.182	53	0	0	0	9	0	1	1	1	0	2.5
Nov. 6	NC STATE	W, 3-0	*	3	3	1	6	.333	43	1	0	0	8	0	1	1	0	0	4.5
Nov. 10	at Duke	W, 3-0	*	3	4	11	7	.429	34	0	11	0	10	0	0	0	0	0	4.0
Nov. 12	at Wake Forest	W, 3-1	*	4	2	2	7	.000	52	0	0	0	11	0	1	1	1	0	2.5
Nov. 18	at Georgia Tech	W, 3-2		4	3	0	7	.429	40	2	11	1	10	0	1	11	0	0	5.5
Nov. 19	at Clemson	L, 2-3	*	5	6	0	14	.429	47	0	0	0	14	0	0	0	0	1	6.0
Nov. 26	#21 FLORIDA STATE	W, 3-1	*	4	2	0	8	.250	56	0	0	0	16	0	1	1	2	0	2.5
2011 Tota	1			101	104	25	279	.283	1150	10	14	1	267	3	31	34	7	9	132.5
2010 Tota	n/			113	110	22	271	.325	1211	15	31	0	298	9	44	53	15	7	156.0
2009 Tota	n/			29	28	3	70	.357	299	3	8	0	57	0	22	22	3	2	42.0
2008 Tota	al .			114	131	32	324	.306	1202	32	30	1	288	5	42	47	8	17	189.0
2007 Tota	n/			113	87	22	240	.271	1243	67	67	2	287	6	27	33	14	37	173.5
Career				470	460	104	1184	.301	5105	127	150	4	1197	23	166	189	47	72	693.0





University of Miami Volleyball 2011 — Page 18



### #10 Ryan Shaffer • Defensive Specialist • 5-7 • Sophomore • San Jose, Calif. • Archbishop Mitty HS

**Awards: 2011 –** Tiger Classic All-Tournament Team; Pepperdine Asics Classic Defensive MVP; Pepperdine Asics Classic All-Tournament Team

**Career Match Highs** 

32, twice

1, four times Same

 2011 Match Highs

 Digs:
 32, at North Carolina (10/9)

 Kills:
 1, at Virginia Tech (9/23)

 Assists
 4, at Duke (11/10)

 Aces:
 6, vs. Florida A&M (9/8)
 Same

 20+ Digs Matches:
 6
 15

 30+ Digs Matches:
 2
 2

DATE	OPPONENT	RESULT	MS	SP	ĸ	Е	TA	PCT	Α	SA	SE	RE	DIG	BS	ВА	тот	BE	вне	PTS
Aug. 26	vs. Jacksonville State	W, 3-0		3	0	0	0	.000	2	0	1	1	14	0	0	0	0	0	0.0
Aug. 27	vs. LaLafayette	W, 3-0		3	0	0	0	.000	0	1	0	0	9	0	0	0	0	0	1.0
Aug. 27	at LSU	W, 3-2		5	0	0	1	.000	0	0	2	0	30	0	0	0	0	0	0.0
Sept. 2	vs. UC Santa Barbara	W, 3-0		3	0	0	1	.000	0	1	1	0	12	0	0	0	0	0	1.0
Sept. 3	vs. Georgia	W, 3-0		3	0	0	0	.000	0	2	1	1	15	0	0	0	0	0	2.0
Sept. 3	at Pepperdine	W, 3-1		4	0	0	3	.000	0	0	2	1	26	0	0	0	0	0	0.0
Sept. 8	FLORIDA A&M	W, 3-0		3	0	0	0	.000	0	6	1	0	12	0	0	0	0	0	6.0
Sept. 9	AUBURN	W, 3-0		3	0	0	0	.000	11	11	11	0	19	0	0	0	0	0	1.0
Sept. 10	#18 OKLAHOMA	W, 3-1		4	0	0	0	.000	2	1	0	0	18	0	0	0	0	0	1.0
Sept. 14	at Florida State	L, 0-3		3	0	0	0	.000	2	0	1	2	6	0	0	0	0	0	0.0
Sept. 23	at Virginia Tech	W, 3-0		3	1	0	1	1.000	0	0	2	0	13	0	0	0	0	0	1.0
Sept. 25	at Virginia	W, 3-0		3	0	0	0	.000	2	0	0	0	10	0	0	0	0	0	0.0
Sept. 30	WAKE FOREST	W, 3-0		3	0	0	11	.000	11	2	11	2	12	0	0	0	0	0	2.0
Oct. 2	DUKE	W, 3-0		3	0	0	0	.000	3	2	1	0	11	0	0	0	0	0	2.0
Oct. 7	at NC State	W, 3-2		5	0	0	0	.000	0	0	2	2	21	0	0	0	0	0	0.0
Oct. 9	at North Carolina	L, 2-3		5	0	0	0	.000	3	0	0	2	32	0	0	0	0	0	0.0
Oct. 14	CLEMSON	W, 3-0		3	0	0	1	.000	0	11	0	0	9	0	0	0	0	0	1.0
Oct. 16	GEORGIA TECH	L, 1-3		4	0	0	11	.000	11	1	0	3	13	0	0	0	0	0	1.0
Oct. 21	at Boston College	W, 3-1		4	0	0	0	.000	1	0	0	2	20	0	0	0	0	0	0.0
Oct. 23	at Maryland	W, 3-1		4	0	0	0	.000	11	0	0	2	13	0	0	0	0	0	0.0
Oct. 28	VIRGINIA	W, 3-0		3	0	0	0	.000	0	2	11	2	19	0	0	0	0	0	2.0
Oct. 30	VIRGINIA TECH	W, 3-0		3	0	0	0	.000	0	0	0	2	8	0	0	0	0	0	0.0
Nov. 4	NORTH CAROLINA	W, 3-1		4	0	0	0	.000	2	11	3	1	18	0	0	0	0	0	1.0
Nov. 6	NC STATE	W, 3-0		3	0	0	11	.000	1	1	1	0	11	0	0	0	0	0	1.0
Nov. 10	at Duke	W, 3-0		3	0	0	0	.000	4	0	0	0	12	0	0	0	0	0	0.0
Nov. 12	at Wake Forest	W, 3-1		4	0	0	0	.000	0	1	11	3	18	0	0	0	0	0	1.0
Nov. 18	at Georgia Tech	W, 3-2		5	0	0	0	.000	2	0	3	0	11	0	0	0	0	0	0.0
Nov. 19	at Clemson	L, 2-3		5	0	0	1	.000	11	0	2	3	24	0	0	0	0	0	0.0
Nov. 26	#21 FLORIDA STATE	W, 3-1		4	0	0	0	.000	0	0	0	0	19	0	0	0	0	0	0.0
2011 Tota	1			105	1	0	11	.091	29	23	27	29	455	0	0	0	0	0	24.0
2010 Tota	1			119	3	0	16	.188	33	20	22	25	539	0	0	0	0	2	23.0
Career				224	4	0	27	.148	62	43	49	54	994	0	0	0	0	2	47.0





University of Miami Volleyball 2011 — Page 19





Kills:

 Hitting:
 .500, at North Carolina (10/9)
 Same

 Digs:
 N/A
 N/A

 Aces:
 1, vs. Wake Forest (9/30)
 Same

 Blocks:
 N/A
 N/A

1, twice

DATE	OPPONENT	RESULT	MS	SP	K	Е	TA	PCT	Α	SA	SE	RE	DIG	BS	ВА	тот	BE	BHE	PTS
Aug. 26	vs. Jacksonville State	W, 3-0	DNP																
Aug. 27	vs. LaLafayette	W, 3-0		11	0	0	0	.000	11	0	0	0	0	0	0	0	0	0	0.0
Aug. 27	at LSU	W, 3-2	DNP																
Sept. 2	vs. UC Santa Barbara	W, 3-0	DNP																
Sept. 3	vs. Georgia	W, 3-0	DNP																
Sept. 3	at Pepperdine	W, 3-1	DNP																
Sept. 8	FLORIDA A&M	W, 3-0	DNP																
Sept. 9	AUBURN	W, 3-0	DNP																
Sept. 10	#18 OKLAHOMA	W, 3-1		1	0	0	1	.000	0	0	0	0	0	0	0	0	0	0	0.0
Sept. 14	at Florida State	L, 0-3	DNP																
Sept. 23	at Virginia Tech	W, 3-0	DNP																
Sept. 25	at Virginia	W, 3-0	DNP																
Sept. 30	WAKE FOREST	W, 3-0		1	0	0	0	.000	11	11	1	0	0	0	0	0	0	0	1.0
Oct. 2	DUKE	W, 3-0	DNP																
Oct. 7	at NC State	W, 3-2		1	1	2	4	250	0	0	0	0	0	0	0	0	0	0	1.0
Oct. 9	at North Carolina	L, 2-3		11	1	0	2	.500	1	0	0	0	0	0	0	0	0	0	1.0
Oct. 14	CLEMSON	W, 3-0	DNP																
Oct. 16	GEORGIA TECH	L, 1-3	DNP																
Oct. 21	at Boston College	W, 3-1	DNP																
Oct. 23	at Maryland	W, 3-1	DNP																
Oct. 28	VIRGINIA	W, 3-0		11	0	0	0	.000	0	0	0	0	0	0	0	0	0	0	0.0
Oct. 30	VIRGINIA TECH	W, 3-0	DNP																
Nov. 4	NORTH CAROLINA	W, 3-1	DNP																
Nov. 6	NC STATE	W, 3-0	DNP																
Nov. 10	at Duke	W, 3-0	DNP																
Nov. 12	at Wake Forest	W, 3-1	DNP																
Nov. 18	at Georgia Tech	W, 3-2	DNP																
Nov. 19	at Clemson	L, 2-3	DNP																
Nov. 26	#21 FLORIDA STATE	W, 3-1	DNP																
2011 Tota	al/Career			6	2	2		.000	3	1	1	0	0	0	0	0	0	0	3.0

Same



University of Miami Volleyball 2011 — Page 20

### #12 Lizzie Hale • Defensive Specialist • 6-0 • Junior • Menlo Park, Calif. • Menlo School



2011 Match Highs

5, vs. Jacksonville State (8/26) N/A

Kills: N/A
Hitting: N/A
Digs: 13, twice
Aces: 2, four times

Attempts:

Blocks: 1, at North Carolina (10/9)

Career Match Highs

12, at Boston College (10/16/09) 3, at Boston College (10/16/09)

V/A

18, at Boston College (10/16/09)

3, twice

2, at Boston College (10/16/09)

DATE	OPPONENT	RESULT	MS	SP	K	E	TA	PCT	Α	SA	SE	RE	DIG	BS	ВА	тот	BE	BHE	PTS
Aug. 26	vs. Jacksonville State	W, 3-0		3	0	0	5	.000	2	1	1	3	6	0	0	0	0	0	1.0
Aug. 27	vs. LaLafayette	W, 3-0		3	0	0	1	.000	2	0	0	0	4	0	0	0	0	0	0.0
Aug. 27	at LSU	W, 3-2	*	5	0	0	1	.000	2	0	2	3	9	0	0	0	0	0	0.0
Sept. 2	vs. UC Santa Barbara	W, 3-0	*	3	0	2	2	-1.000	3	2	0	0	13	0	0	0	0	0	2.0
Sept. 3	vs. Georgia	W, 3-0	*	3	0	0	3	.000	2	0	0	0	6	0	0	0	0	0	0.0
Sept. 3	at Pepperdine	W, 3-1	*	4	0	0	0	.000	1	0	2	0	4	0	0	0	0	0	0.0
Sept. 8	FLORIDA A&M	W, 3-0		3	0	0	0	.000	0	1	11	1	2	0	0	0	0	0	1.0
Sept. 9	AUBURN	W, 3-0		3	0	0	0	.000	0	0	0	0	4	0	0	0	0	0	0.0
Sept. 10	#18 OKLAHOMA	W, 3-1		4	0	0	0	.000	0	2	1	0	2	0	0	0	0	0	2.0
Sept. 14	at Florida State	L, 0-3		3	0	0	0	.000	0	0	11	0	11	0	0	0	0	0	0.0
Sept. 23	at Virginia Tech	W, 3-0		3	0	0	1	.000	0	0	0	0	2	0	0	0	0	0	0.0
Sept. 25	at Virginia	W, 3-0		3	0	0	0	.000	0	2	0	0	0	0	0	0	0	0	0.0
Sept. 30	WAKE FOREST	W, 3-0		3	0	0	0	.000	0	2	0	0	0	0	0	0	0	0	2.0
Oct. 2	DUKE	W, 3-0		3	0	0	0	.000	0	1	0	0	1	0	0	0	0	0	1.0
Oct. 7	at NC State	W, 3-2		3	0	0	0	.000	11	0	11	0	0	0	0	0	0	0	0.0
Oct. 9	at North Carolina	L, 2-3		5	0	0	1	.000	2	0	0	1	13	0	1	1	0	0	0.5
Oct. 14	CLEMSON	W, 3-0		3	0	0	0	.000	0	0	11	0	3	0	0	0	0	0	0.0
Oct. 16	GEORGIA TECH	L, 1-3		4	0	0	0	.000	0	0	0	11	1	0	0	0	0	0	0.0
Oct. 21	at Boston College	W, 3-1		3	0	0	0	.000	0	0	0	0	0	0	0	0	0	0	0.0
Oct. 23	at Maryland	W, 3-1		2	0	0	0	.000	0	0	0	0	11	0	0	0	0	0	0.0
Oct. 28	VIRGINIA	W, 3-0		3	0	0	0	.000	0	0	0	0	0	0	0	0	0	0	0.0
Oct. 30	VIRGINIA TECH	W, 3-0	DNP																
Nov. 4	NORTH CAROLINA	W, 3-1		4	0	0	0	.000	0	11	0	0	1	0	0	0	0	0	1.0
Nov. 6	NC STATE	W, 3-0		3	0	0	0	.000	0	0	2	0	3	0	0	0	0	0	0.0
Nov. 10	at Duke	W, 3-0		3	0	0	0	.000	0	0	0	0	2	0	0	0	0	0	0.0
Nov. 12	at Wake Forest	W, 3-1		4	0	0	0	.000	0	0	1	0	1	0	0	0	0	0	0.0
Nov. 18	at Georgia Tech	W, 3-2		5	0	0	0	.000	0	0	2	0	11	0	0	0	0	0	0.0
Nov. 19	at Clemson	L, 2-3		4	0	0	0	.000	0	0	11	0	1	0	0	0	0	0	0.0
Nov. 26	#21 FLORIDA STATE	W, 3-1	DNP																
2011 Tota	n/			89	0	2	14	143	15	10	16	9	81	0	1	1	0	0	10.5
2010 Tota	a/			107	3	6	31	097	17	10	11	6	92	0	0	0	0	0	13.0
2009 Tota	a/			96	7	4	29	.103	13	18	12	10	119	0	4	4	0	0	27.0
Career				292	10	12	74	027	45	38	39	25	292	0	5	5	0	0	50.5





University of Miami Volleyball 2011 — Page 21

### #16 Emani Sims • Middle Blocker • 5-11 • Redshirt Freshman • Glenview, III. • Glenbrook South HS



	2011 Match Highs	Career Match Highs
Attempts:	32, at Clemson (11/19)	Same
Kills:	14, vs. Florida State (11/26)	Same
Hitting:	.476, vs. North Carolina (11/4)	Same

Hitting:.476, vs. North Carolina (11/4)SameDigs:3 vs. North Carolina (11/4)SameAces:N/AN/ABlocks:9, twiceSame

DATE	OPPONENT	RESULT	MS	SP	K	Е	TA	PCT	Α	SA	SE	RE	DIG	BS	ВА	тот	BE	BHE	PTS
Aug. 26	vs. Jacksonville State	W, 3-0	*	3	7	1	11	.545	0	0	0	0	0	0	2	2	0	0	8.0
Aug. 27	vs. LaLafayette	W, 3-0	*	3	7	1	12	.500	0	0	0	0	2	0	2	2	1	0	8.0
Aug. 27	at LSU	W, 3-2	*	5	3	11	7	.286	0	0	0	0	1	3	6	9	0	0	9.0
Sept. 2	vs. UC Santa Barbara	W, 3-0	*	3	7	2	15	.333	0	0	0	0	0	0	1	1	1	0	7.5
Sept. 3	vs. Georgia	W, 3-0	*	3	4	2	16	.125	1	0	0	0	0	0	4	4	1	0	6.0
Sept. 3	at Pepperdine	W, 3-1	*	4	4	3	15	.067	0	0	0	0	2	1	3	4	0	1	6.5
Sept. 8	FLORIDA A&M	W, 3-0	*	3	7	0	12	.583	0	0	0	0	1	0	4	4	0	0	9.0
Sept. 9	AUBURN	W, 3-0	*	3	4	11	10	.300	0	0	0	0	1	0	11	11	0	0	4.5
Sept. 10	#18 OKLAHOMA	W, 3-1	*	4	6	2	17	.235	0	0	0	0	0	0	4	4	0	1	8.0
Sept. 14	at Florida State	L, 0-3	*	3	5	0	13	.385	1	0	0	0	0	0	4	4	0	0	7.0
Sept. 23	at Virginia Tech	W, 3-0	*	3	5	1	12	.333	0	0	0	0	1	0	4	4	0	0	7.0
Sept. 25	at Virginia	W, 3-0	*	3	5	1	10	.400	0	0	0	0	0	11	0	1	0	0	6.0
Sept. 30	WAKE FOREST	W, 3-0	*	3	3	4	10	100	0	0	0	0	2	0	11	11	0	0	3.5
Oct. 2	DUKE	W, 3-0	*	3	3	2	13	.077	0	0	0	0	0	1	3	4	1	0	5.5
Oct. 7	at NC State	W, 3-2	*	4	6	3	18	.167	0	0	1	0	1	1	2	3	11	0	8.0
Oct. 9	at North Carolina	L, 2-3	*	1	1	0	3	.333	0	0	0	0	0	0	0	0	0	0	1.0
Oct. 14	CLEMSON	W, 3-0	*	3	8	0	13	.615	0	0	0	0	0	0	2	2	0	0	9.0
Oct. 16	GEORGIA TECH	L, 1-3	*	4	6	1	15	.333	0	0	0	0	0	0	3	3	11	0	7.5
Oct. 21	at Boston College	W, 3-1	*	4	13	2	24	.458	0	0	0	0	0	11	3	4	11	0	15.5
Oct. 23	at Maryland	W, 3-1	*	4	5	2	15	.200	0	0	0	0	0	1_	1	2	0	0	6.5
Oct. 28	VIRGINIA	W, 3-0	*	3	7	2	17	.294	0	0	0	0	1	0	1	1	0	0	7.5
Oct. 30	VIRGINIA TECH	W, 3-0	*	3	9	1	16	.500	0	0	0	0	0	0	2	2	0	0	10.0
Nov. 4	NORTH CAROLINA	W, 3-1	*	4	12	2	21	.476	0	0	0	0	3	0	3	3	0	0	13.5
Nov. 6	NC STATE	W, 3-0	*	3	11	4	19	.368	0	0	0	0	1	0	2	2	0	0	12.0
Nov. 10	at Duke	W, 3-0	*	3	7	1	14	.429	11	0	0	0	0	0	2	2	0	0	8.0
Nov. 12	at Wake Forest	W, 3-1	*	4	10	2	27	.296	0	0	0	0	1	0	5	5	0	0	12.5
Nov. 18	at Georgia Tech	W, 3-2	*	5	13	4	23	.391	0	0	0	0	2	0	7	7	2	0	16.5
Nov. 19	at Clemson	L, 2-3	*	5	12	6	32	.188	11	0	0	0	1	0	5	5	11	0	14.5
Nov. 26	#21 FLORIDA STATE	W, 3-1	*	4	14	5	27	.333	0	0	0	0	1	1	8	9	2	0	19.0
2011 Tota	al/Career			100	204	56	457	.324	4	0	1	0	21	10	85	95	12	2	256.5





University of Miami Volleyball 2011 — Page 22

### #17 Christine Williamson • Outside Hitter • 5-11 • Redshirt Senior • Tampa, Fla. • Plant HS



2011 Match Highs

53, at LSU (8/27) 17, at LSU (8/27)

Hitting: .692, vs. Georgia (9/2) 11, at LSU (8/27) Digs: Aces: N/A

Attempts:

Kills:

Blocks: 4, three times Career Match Highs

Same

19, three times

Same Same

1, vs. Duke (11/8/09)

7, at Wake Forest (10/8/09)

DATE	OPPONENT	RESULT	MS	SP	K	Е	TA	PCT	Α	SA	SE	RE	DIG	BS	ВА	тот	BE	BHE	PTS
Aug. 26	vs. Jacksonville State	W, 3-0	*	3	8	1	16	.438	0	0	0	0	0	0	1	1	1	0	8.5
Aug. 27	vs. LaLafayette	W, 3-0	*	3	6	2	22	.182	0	0	0	0	3	0	1	1	11	0	6.5
Aug. 27	at LSU	W, 3-2		5	17	10	53	.132	1	0	0	0	11	0	2	2	0	0	18.0
Sept. 2	vs. UC Santa Barbara	W, 3-0		3	7	4	21	.143	1	0	0	0	3	0	1	1	0	0	7.5
Sept. 3	vs. Georgia	W, 3-0		3	10	1	13	.692	0	0	0	0	3	0	2	2	0	0	11.0
Sept. 3	at Pepperdine	W, 3-1		4	9	2	31	.226	0	0	1	0	4	1	1	2	0	0	10.5
Sept. 8	FLORIDA A&M	W, 3-0	*	3	6	11	14	.357	0	0	0	0	2	0	4	4	0	0	8.0
Sept. 9	AUBURN	W, 3-0	*	3	4	2	17	.118	0	0	0	0	1	0	0	0	0	0	4.0
Sept. 10	#18 OKLAHOMA	W, 3-1	*	4	5	2	22	.136	0	0	0	0	2	0	2	2	1	0	6.0
Sept. 14	at Florida State	L, 0-3	*	3	2	3	16	062	0	0	0	0	0	0	0	0	0	0	2.0
Sept. 23	at Virginia Tech	W, 3-0	*	3	4	1	16	.188	0	0	0	0	1	0	3	3	0	0	5.5
Sept. 25	at Virginia	W, 3-0	*	3	9	0	19	.474	0	0	0	0	2	0	0	0	0	0	9.0
Sept. 30	WAKE FOREST	W, 3-0	*	3	6	3	13	.231	0	0	0	0	2	0	1	1	1	0	6.5
Oct. 2	DUKE	W, 3-0	*	3	8	6	28	.071	0	0	0	0	2	0	3	3	0	0	9.5
Oct. 7	at NC State	W, 3-2	*	5	10	5	29	.172	0	0	0	0	4	0	1	1	0	0	10.5
Oct. 9	at North Carolina	L, 2-3		3	7	5	25	.080	0	0	0	0	3	1	0	1	1	0	8.0
Oct. 14	CLEMSON	W, 3-1		3	8	2	19	.316	0	0	0	1	1	0	2	2	0	0	9.0
Oct. 16	GEORGIA TECH	L, 1-3		4	7	2	19	.263	0	0	0	1	3	1	2	3	2	0	9.0
Oct. 21	at Boston College	W, 3-1		4	6	4	22	.091	0	0	0	2	5	0	2	2	1	0	7.0
Oct. 23	at Maryland	W, 3-1		4	7	2	27	.185	0	0	1	0	1	0	0	0	0	0	7.0
Oct. 28	VIRGINIA	W, 3-0		3	9	3	15	.400	0	0	0	0	2	1	0	1	1	0	10.0
Oct. 30	VIRGINIA TECH	W, 3-0		3	6	4	15	.133	0	0	0	0	1	0	1	1	0	0	6.5
Nov. 4	NORTH CAROLINA	W, 3-1		4	8	5	25	.120	0	0	0	0	3	1	0	1	1	0	9.0
Nov. 6	NC STATE	W, 3-0		3	5	3	20	.100	0	0	0	0	6	0	1	1	0	0	5.5
Nov. 10	at Duke	W, 3-0		3	3	2	15	.067	0	0	0	1	1	0	0	0	0	0	3.0
Nov. 12	at Wake Forest	W, 3-1		4	14	5	30	.300	0	0	0	0	2	0	4	4	0	0	16.0
Nov. 18	at Georgia Tech	W, 3-2		5	5	2	17	.176	0	0	0	0	5	1	3	4	0	0	7.5
Nov. 19	at Clemson	L, 2-3		5	13	3	41	.244	0	0	0	0	3	0	2	2	0	0	14.0
Nov. 16	#21 FLORIDA STATE	W, 3-1	*	4	11	3	30	.267	0	0	0	0	2	0	1	1	0	0	11.5
2011 Tota	1	•		103	220	88	650	.203	2	0	2	5	78	6	40	46	10	0	246.0
2010 Tota	n/			122	338	113	847	.266	13	0	2	5	61	8	42	50	15	3	367.0
2009 Tota	1/			95	220	94	560	.225	9	1	5	8	40	8	30	38	8	1	244.0
2008 Tota				26	30	12	76	.237	1	0	0	0	7	0	10	10	0	0	35.0
Career				346	808	307	2133	.235	25	1	9	18	186	22	122	144	33	4	892.0
										-	-								



University of Miami Volleyball 2011 — Page 23

### #21 Ali Becker • Middle Blocker • 6-1 • Senior • Katy, Texas • Cinco Ranch HS



2011 Match Highs Career Match Highs

 Attempts:
 42, at North Carolina (10/9)
 Same

 Kills:
 22, at North Carolina (10/9)
 Same

 Hitting:
 .700, at Duke (11/10)
 Same

 Digs:
 6, at North Carolina (10/9)
 Same

 Aces:
 N/A
 2, twice

**Blocks:** 8, at NC State (10/7) 10, at Wake Forest (10/8/09)

DATE	OPPONENT	RESULT	MS	SP	K	E	TA	PCT	Α	SA	SE	RE	DIG	BS	BA	TOT	BE	BHE	PTS
Aug. 26	vs. Jacksonville State	W, 3-0	*	3	5	0	13	.385	0	0	0	0	2	0	3	3	0	0	6.5
Aug. 27	vs. LaLafayette	W, 3-0	*	3	8	0	14	.571	0	0	0	0	2	0	1	1	0	0	8.5
Aug. 27	at LSU	W, 3-2	*	5	5	4	30	.033	0	0	0	0	3	0	4	4	2	0	7.0
Sept. 2	vs. UC Santa Barbara	W, 3-0	*	3	8	2	16	.375	0	0	0	0	0	2	4	6	0	1	12.0
Sept. 3	vs. Georgia	W, 3-0	*	3	7	1	15	.400	0	0	0	0	3	0	2	2	0	0	8.0
Sept. 3	at Pepperdine	W, 3-1	*	4	8	3	25	.200	0	0	0	0	1	1	5	6	0	0	11.5
Sept. 8	FLORIDA A&M	W, 3-0	*	3	10	2	16	.500	0	0	2	0	1	1	3	4	0	0	12.5
Sept. 9	AUBURN	W, 3-0	*	3	9	3	25	.240	0	0	0	0	0	0	2	2	0	0	10.0
Sept. 10	#18 OKLAHOMA	W, 3-1	*	4	9	0	17	.529	0	0	0	0	3	0	3	3	0	0	10.5
Sept. 14	at Florida State	L, 0-3	*	3	12	1	25	.440	0	0	0	0	2	0	0	0	0	0	12.0
Sept. 23	at Virginia Tech	W, 3-0	*	3	13	2	27	.407	0	0	0	0	0	1	3	4	0	0	15.5
Sept. 25	at Virginia	W, 3-0	*	3	10	2	17	.471	0	0	0	0	2	0	2	2	0	0	11.0
Sept. 30	WAKE FOREST	W, 3-0	*	3	10	0	18	.556	0	0	0	0	3	2	2	4	0	0	13.0
Oct. 2	DUKE	W, 3-0	*	3	12	3	22	.409	0	0	0	0	0	0	5	5	1	0	14.5
Oct. 7	at NC State	W, 3-2	*	5	13	3	32	.312	0	0	0	0	1	1	7	8	1	0	17.5
Oct. 9	at North Carolina	L, 2-3	*	5	22	2	42	.476	2	0	0	0	6	1	1	2	0	1	23.5
Oct. 14	CLEMSON	W, 3-0	*	3	10	2	18	.444	0	0	0	0	1	1	2	3	0	0	12.0
Oct. 16	GEORGIA TECH	L, 1-3	*	4	8	2	15	.400	0	0	0	0	0	2	2	4	11	0	11.0
Oct. 21	at Boston College	W, 3-1	*	4	16	2	24	.583	0	0	0	0	2	0	3	3	0	0	17.5
Oct. 23	at Maryland	W, 3-1	*	4	13	3	29	.345	0	0	0	0	3	0	3	3	0	0	14.5
Oct. 28	VIRGINIA	W, 3-0	*	3	10	1	17	.529	1	0	0	0	2	0	1	1	0	0	10.5
Oct. 30	VIRGINIA TECH	W, 3-0	*	3	13	11	22	.545	1	0	0	0	3	0	1	1	0	0	13.5
Nov. 4	NORTH CAROLINA	W, 3-1	*	4	13	4	27	.333	0	0	0	0	11	0	11	11	0	0	13.5
Nov. 6	NC STATE	W, 3-0	*	3	10	1	21	.429	1	0	0	0	1	2	1	3	0	0	12.5
Nov. 10	at Duke	W, 3-0	*	3	15	1	20	.700	0	0	0	0	2	1_	2	3	0	0	17.0
Nov. 12	at Wake Forest	W, 3-1	*	4	10	2	27	.296	0	0	0	0	5	2	3	5	1	0	13.5
Nov. 18	at Georgia Tech	W, 3-2	*	5	19	3	35	.457	0	0	0	0	1	0	5	5	2	0	21.5
Nov. 19	at Clemson	L, 2-3	*	5	9	2	26	.269	0	0	0	0	1	0	2	2	0	0	10.0
Nov. 26	#21 FLORIDA STATE	W, 3-1	*	4	7	2	18	.278	0	0	0	0	2	0	2	2	0	0	8.0
2011 Tota	1			105	314	54	653	.398	5	0	2	0	53	17	75	92	8	2	368.5
2010 Tota	ıl .			111	228	59	509	.332	12	0	1	0	33	8	88	96	8	3	280.0
2009 Tota	1			112	222	69	519	.295	5	6	24	1	48	10	81	91	7	0	278.5
2008 Tota	ıl.			55	64	23	154	.266	2	1	4	1	9	3	27	30	5	0	81.5
Career				383	828	205	1835	.340	24	7	31	2	143	38	271	309	28	5	1008.5





### #23 Nrithya Sundararaman • Setter/Hitter • 5-10 • Junior • Naperville, III. • Naperville HS



2011 Match Highs

7, vs. Virginia (10/28)

3, vs. Virginia (10/28)

**Assists:** 42, vs. Virginia (10/28) **Digs:** 5, vs. Virginia (10/28)

Aces: N/A

Attempts:

Kills:

Blocks: 2, vs. Virginia (10/28)

Career Match Highs


14, vs. North Dakota State (9/5/09)

8, twice

63, vs. UT-Arlington (8/27/10) 16, at Virginia (11/1/09)

3, vs. UT-Arlington (8/27/10) 3, twice

DATE	OPPONENT	RESULT	MS	SP	K	Е	TA	PCT	Α	SA	SE	RE	DIG	BS	ВА	тот	BE	вне	PTS
Aug. 26	vs. Jacksonville State	W, 3-0	DNP																
Aug. 27	vs. LaLafayette	W, 3-0		1	0	0	11	.000	2	0	1	0	11	0	0	0	0	11	0.0
Aug. 27	at LSU	W, 3-2		2	0	0	0	.000	2	0	0	0	0	0	0	0	11	0	0.0
Sept. 2	vs. UC Santa Barbara	W, 3-0	DNP																
Sept. 3	vs. Georgia	W, 3-0		2	0	0	0	.000	3	0	0	0	0	0	0	0	1	0	0.0
Sept. 3	at Pepperdine	W, 3-1		11	0	0	0	.000	0	0	0	0	0	0	0	0	0	0	0.0
Sept. 8	FLORIDA A&M	W, 3-0		2	0	11	3	333	5	0	1	0	0	0	0	0	0	0	0.0
Sept. 9	AUBURN	W, 3-0	DNP																
Sept. 10	#18 OKLAHOMA	W, 3-1	DNP																
Sept. 14	at Florida State	L, 0-3		1	0	0	11	.000	0	0	0	0	0	0	0	0	0	0	0.0
Sept. 23	at Virginia Tech	W, 3-0	DNP																
Sept. 25	at Virginia	W, 3-0	DNP																
Sept. 30	WAKE FOREST	W, 3-0	DNP																
Oct. 2	DUKE	W, 3-0	DNP																
Oct. 7	at NC State	W, 3-2	DNP																
Oct. 9	at North Carolina	L, 2-3	DNP																
Oct. 14	CLEMSON	W, 3-0	DNP																
Oct. 16	GEORGIA TECH	L, 1-3	DNP																
Oct. 21	at Boston College	W, 3-1	DNP																
Oct. 23	at Maryland	W, 3-1	DNP																
Oct. 28	VIRGINIA	W, 3-0	*	3	3	1	7	.286	42	0	0	0	5	0	2	2	0	0	4.0
Oct. 30	VIRGINIA TECH	W, 3-0	DNP																
Nov. 4	NORTH CAROLINA	W, 3-1	DNP																
Nov. 6	NC STATE	W, 3-0	DNP																
Nov. 10	at Duke	W, 3-0	DNP																
Nov. 12	at Wake Forest	W, 3-1	DNP																
Nov. 18	at Georgia Tech	W, 3-2	*	2	0	0	1	.000	9	0	0	1	1	0	1	1	0	0	0.5
Nov. 19	at Clemson	L, 2-3		1	1	0	2	.500	2	0	0	0	1	0	0	0	0	0	1.0
Nov. 26	#21 FLORIDA STATE	W, 3-1		1	0	0	1	.000	0	0	0	0	0	0	0	0	0	0	0.0
2011 Tota	1			16	4	2	16	.125	65	0	2	1	8	0	3	3	2	1	<u>5.5</u>
2010 Tota	al .			45	13	9	50	.080	158	3	3	0	26	0	10	10	2	0	21.0
2009 Tota	n/			116	94	36	258	.225	934	9	20	1	147	5	55	60	9	17	135.5
Career				177	111	47	324	.198	1157	12	25	2	181	5	68	73	13	18	162.0







### 2011 University of Miami Volleyball Miami Overall Team Statistics (as of Nov 28, 2011) All matches



Overall record: 25-4 Conf: 16-4 Home: 11-1 Away: 10-3 Neutral: 4-0

Team Statistics				UM		OPP
ATTACK						
Kills				1567		1420
Errors				449		563
Total Attacks				4127		4250
Attack Pct				.271		.202
Kills/Set				14.9		13.5
SET						
Assists				1437		1322
Attempts				4001		4178
Assist Pct				.359		.316
Assists/Set				13.7		12.6
SERVE						
Aces				105		93
Errors				140		183
Attempts				2448		2170
Serve Pct				.943		.916
Aces/Set				1.0		0.9
SERVE RECEPTIONS						
Errors				93		105
Errors/Set				0.9		1.0
Attempts				1983		2307
Reception Pct				.953		.954
DEFENSE						
Digs				1956		1837
Digs/Set				18.6		17.5
BLOCKING						
Block Solo				46		77
Block Assist				341		253
Total Blocks			2	216.5		203.5
Blocks/Set			_	2.1		1.9
Block Errors				66		68
Ball handling errors				17		38
ATTENDANCE						
Total				7434		8256
Dates/Avg Per Date				2/620		13/635
Neutral site #/Avg				1/628		10,000
Current win streak				1		_
Home win streak				5		-
Home will streak				- 0		
Match wins by #sets	1st	2nd	3rd	4th	5th	Total
Miami	0	0	15	7	3	25
Opponents	0	0	1	1	2	4
Орронена	O	U	'		_	7
Sets won by set	1st	2nd	3rd	4th	5th	Total
Miami	23	22	21	11	3	80
Opponents	6	7	8	2	2	25
- •						
Points by set	1st	2nd	3rd	4th	5th	Total
Miami	711	695	687	323	66	2482
Opponents	589	599	608	276	61	2133



### 2011 University of Miami Volleyball Miami Overall Individual Statistics (as of Nov 28, 2011) All matches



Overall record: 25-4 Conf: 16-4 Home: 11-1 Away: 10-3 Neutral: 4-0

						Attack	(			Se	t			:	Serve		
##	Player	sp	mp-ms	k	k/s	е	ta	pct	а	a/s	ta	pct	sa	sa/s	se	ta	pct
1	Alex Johnson	105	29-29	270	2.57	102	752	.223	103	0.98	345	.299	21	0.20	26	375	.931
2	Lane Carico	103	29-29	381	3.70	85	1068	.277	33	0.32	164	.201	27	0.26	32	406	.921
3	Taylor Hollins	88	25-13	43	0.49	28	169	.089	27	0.31	92	.293	9	0.10	9	351	.974
4	Alexis Mourning	18	10-0	24	1.33	5	49	.388	1	0.06	5	.200	0	0.00	0	3	1.000
5	Eryn Croft	1	1-0	0	0.00	0	0	.000	0	0.00	1	.000	0	0.00	0	0	.000
6	Julia Giampaolo	3	3-0	0	0.00	0	1	.000	0	0.00	0	.000	0	0.00	0	2	1.000
7	Mariel Schofield	55	23-0	0	0.00	0	1	.000	0	0.00	2	.000	4	0.07	8	191	.958
9	Katie Gallagher	101	28-27	104	1.03	25	279	.283	1150	11.39	2961	.388	10	0.10	14	361	.961
10	Ryan Shaffer	105	29-0	1	0.01	0	11	.091	29	0.28	149	.195	23	0.22	27	442	.939
11	Blair Fuentez	6	6-0	2	0.33	2	7	.000	3	0.50	4	.750	1	0.17	1	3	.667
12	Lizzie Hale	89	26-4	0	0.00	2	14	143	15	0.17	32	.469	10	0.11	16	288	.944
16	Emani Sims	100	29-29	204	2.04	56	457	.324	4	0.04	27	.148	0	0.00	1	3	.667
17	Christine Williamson	103	29-12	220	2.14	88	650	.203	2	0.02	26	.077	0	0.00	2	2	.000
21	Ali Becker	105	29-29	314	2.99	54	653	.398	5	0.05	28	.179	0	0.00	2	8	.750
23	Nrithya Sundararaman	16	10-2	4	0.25	2	16	.125	65	4.06	165	.394	0	0.00	2	13	.846
	MIAMI	105	29-29	1567	14.92	449	4127	.271	1437	13.69	4001	.359	105	1.00	140	2448	.943
	Opponents	105	29-29	1420	13.52	563	4250	.202	1322	12.59	4178	.316	93	0.89	183	2170	.916

				Recept		Di	ig			Blocking				Point	s
##	Player	sp	re	ta	pct	dig	dig/s	bs	ba	total	blk/s	be	bhe	pts	pts/s
1	Alex Johnson	105	17	443	.962	319	3.04	6	62	68	0.65	11	2	328.0	3.12
2	Lane Carico	103	12	275	.956	424	4.12	2	35	37	0.36	14	0	427.5	4.15
3	Taylor Hollins	88	8	267	.970	219	2.49	0	1	1	0.01	0	1	52.5	0.60
4	Alexis Mourning	18	0	2	1.000	3	0.17	2	8	10	0.56	2	0	30.0	1.67
5	Eryn Croft	1	0	0	.000	0	0.00	0	0	0	0.00	0	0	0.0	0.00
6	Julia Giampaolo	3	1	1	.000	1	0.33	0	0	0	0.00	0	0	0.0	0.00
7	Mariel Schofield	55	0	0	.000	27	0.49	0	0	0	0.00	0	0	4.0	0.07
9	Katie Gallagher	101	1	2	.500	267	2.64	3	31	34	0.34	7	9	132.5	1.31
10	Ryan Shaffer	105	29	761	.962	455	4.33	0	0	0	0.00	0	0	24.0	0.23
11	Blair Fuentez	6	0	0	.000	0	0.00	0	0	0	0.00	0	0	3.0	0.50
12	Lizzie Hale	89	9	111	.919	81	0.91	0	1	1	0.01	0	0	10.5	0.12
16	Emani Sims	100	0	4	1.000	21	0.21	10	85	95	0.95	12	2	256.5	2.57
17	Christine Williamson	103	5	95	.947	78	0.76	6	40	46	0.45	10	0	246.0	2.39
21	Ali Becker	105	0	7	1.000	53	0.50	17	75	92	0.88	8	2	368.5	3.51
23	Nrithya Sundararaman	16	1	1	.000	8	0.50	0	3	3	0.19	2	1	5.5	0.34
-	TEAM	-	10	-	-	-	-	-	-	-	-	-	-	-	-
	MIAMI	105	93	1983	.953	1956	18.63	46	341	216.5	2.06	66	17	1888.5	17.99
	Opponents	105	105	2307	.954	1837	17.50	77	253	203.5	1.94	68	38	1716.5	16.35



### 2011 University of Miami Volleyball Miami Category Leaders (as of Nov 28, 2011) All matches



" ATT A CIV (b IV)	_	<b>1</b> /	I//C	_	Τ.	Det	"	_		,	K/C	
# ATTACK (by K) 2 Lane Carico	<b>S</b>	<u>к</u> 381	<b>K/S</b> 3.70	<u>E</u> 85	<u>TA</u> 1068	.277	# KILL (by K) 2 Lane Carico	<b>S</b> 	38	<u>{</u> 1	<u>K/S</u> 3.70	
<ul><li>2 Lane Carico</li><li>21 Ali Becker</li></ul>	105	314	2.99	54	653	.398	21 Ali Becker	105	314		3.70 2.99	
Alex Johnson	105	270	2.57	102	752	.223	1 Alex Johnson	105	270		2.57	
17 Christine Williamson	103	220	2.14	88	650	.203	17 Christine Williamson	103	220		2.14	
16 Emani Sims	100	204	2.04	56	457	.324	16 Emani Sims	100	204		2.04	
9 Katie Gallagher	101	104	1.03	25	279	.283	9 Katie Gallagher	101	104		1.03	
3 Taylor Hollins	88	43	0.49	28	169	.089	3 Taylor Hollins	88	4		0.49	
4 Alexis Mourning	18	24	1.33	5	49	.388	4 Alexis Mourning	18	2	4	1.33	
23 Nrithya Sundararaman	16	4	0.25	2	16	.125	23 Nrithya Sundararaman	16	4	4	0.25	
11 Blair Fuentez	6	2	0.33	2	7	.000	11 Blair Fuentez	6	2	2	0.33	
10 Ryan Shaffer	105	1	0.01	0	11	.091	10 Ryan Shaffer	105		1	0.01	
12 Lizzie Hale	89	0	0.00	2	14	143	7 Mariel Schofield	55	(		0.00	
7 Mariel Schofield	55	0	0.00	0	1	.000	12 Lizzie Hale	89			0.00	
6 Julia Giampaolo	3	0	0.00	0	1	.000	6 Julia Giampaolo	3	(	0	0.00	
# SET (by A)	s	Α	A/S	TA	Pct		# SERVE (by SA)	s	SA	SE	SA/S	TA Pct
9 Katie Gallagher		1150	11.39	2961	.388		2 Lane Carico	103	27			406 .921
Alex Johnson	105	103	0.98	345	.299		10 Ryan Shaffer	105	23	27	0.22	442 .939
23 Nrithya Sundararaman	16	65	4.06	165	.394		1 Alex Johnson	105	21	26	0.20	375 .931
2 Lane Carico	103	33	0.32	164	.201		12 Lizzie Hale	89	10	16	0.11	288 .944
10 Ryan Shaffer	105	29	0.28	149	.195		9 Katie Gallagher	101	10	14	0.10	361 .961
з Taylor Hollins	88	27	0.31	92	.293		з Taylor Hollins	88	9	9	0.10	351 .974
12 Lizzie Hale	89	15	0.17	32	.469		7 Mariel Schofield	55	4	8	0.07	191 .958
21 Ali Becker	105	5	0.05	28	.179		11 Blair Fuentez	6	1		0.17	3 .667
16 Emani Sims	100	4	0.04	27	.148		6 Julia Giampaolo	3	0		0.00	2 1.000
11 Blair Fuentez	6	3	0.50	4	.750		4 Alexis Mourning	18	0		0.00	3 1.000
17 Christine Williamson	103	2	0.02	26	.077		16 Emani Sims	100	0		0.00	3 .667
4 Alexis Mourning	18	1	0.06	5	.200		17 Christine Williamson	103	0		0.00	2 .000
5 Eryn Croft	1	0	0.00	1	.000		21 Ali Becker	105	0		0.00	8 .750
									0	٠,		12 8/16
7 Mariel Schofield	55	0	0.00	2	.000		23 Nrithya Sundararaman	16	U	2	0.00	13 .846
# BLOCK (by Total)	s	BS	ВА	Total	Blk/		# DEFENSE (by Dig)	s		Dig	Dig/S	BHE
# BLOCK (by Total) 16 Emani Sims	<b>s</b>	<b>BS</b>	<b>BA</b> 85	<b>Total</b> 95.0	<b>Blk/</b>	95	# DEFENSE (by Dig) 10 Ryan Shaffer	<b>S</b>	<u> </u>	<b>Dig</b> 55	<b>Dig/S</b> 4.33	<b>BHE</b> 0
# BLOCK (by Total) 16 Emani Sims 21 Ali Becker	\$ 100 105	<b>BS</b> 10 17	<b>BA</b> 85 75	<b>Total</b> 95.0 92.0	<b>Blk/</b> 0.9 0.8	95 88	# DEFENSE (by Dig) 10 Ryan Shaffer 2 Lane Carico	\$ 105 103	4: 4:	<b>Dig</b> 55 24	<b>Dig/S</b> 4.33 4.12	<b>BHE</b> 0 0
# BLOCK (by Total) 16 Emani Sims 21 Ali Becker 1 Alex Johnson	\$ 100 105 105	BS 10 17 6	<b>BA</b> 85 75 62	Total 95.0 92.0 68.0	0.9 0.8 0.6	95 88 85	# DEFENSE (by Dig) 10 Ryan Shaffer 2 Lane Carico 1 Alex Johnson	105 103 105	4: 4: 4: 3:	<b>Dig</b> 55 24 19	Dig/S 4.33 4.12 3.04	8HE 0 0 2
# BLOCK (by Total) 16 Emani Sims 21 Ali Becker 1 Alex Johnson 17 Christine Williamson	\$ 100 105 105 103	BS 10 17 6 6	85 75 62 40	Total 95.0 92.0 68.0 46.0	0.9 0.8 0.6 0.4	95 88 85 15	# DEFENSE (by Dig) 10 Ryan Shaffer 2 Lane Carico 1 Alex Johnson 9 Katie Gallagher	105 103 105 101	4: 4: 4: 3: 2:	<b>Dig</b> 55 24 19 67	Dig/S 4.33 4.12 3.04 2.64	<b>BHE</b> 0 0 2 9
# BLOCK (by Total)  16 Emani Sims  21 Ali Becker  1 Alex Johnson  17 Christine Williamson  2 Lane Carico	\$ 100 105 105 103 103	BS 10 17 6 6 2	85 75 62 40 35	7otal 95.0 92.0 68.0 46.0 37.0	0.9 0.8 0.6 0.4 0.3	95 88 85 15 86	# DEFENSE (by Dig) 10 Ryan Shaffer 2 Lane Carico 1 Alex Johnson 9 Katie Gallagher 3 Taylor Hollins	\$ 105 103 105 101 88	4: 4: 3: 2: 2:	<b>Dig</b> 55 24 19 67	Dig/S 4.33 4.12 3.04 2.64 2.49	BHE 0 0 2 9
# BLOCK (by Total)  16 Emani Sims  21 Ali Becker  1 Alex Johnson  17 Christine Williamson  2 Lane Carico  9 Katie Gallagher	\$ 100 105 105 103 103 101	BS 10 17 6 6 2 3	85 75 62 40 35 31	7otal 95.0 92.0 68.0 46.0 37.0 34.0	81k/ 0.9 0.8 0.6 0.4 0.3 0.3	95 88 85 15 86 84	# DEFENSE (by Dig) 10 Ryan Shaffer 2 Lane Carico 1 Alex Johnson 9 Katie Gallagher 3 Taylor Hollins 12 Lizzie Hale	\$ 105 103 105 101 88 89	4: 4: 3: 2: 2:	<b>Dig</b> 55 24 19 67 19 81	Dig/S 4.33 4.12 3.04 2.64 2.49 0.91	BHE 0 0 2 9 1 0
# BLOCK (by Total)  16 Emani Sims  21 Ali Becker  1 Alex Johnson  17 Christine Williamson  2 Lane Carico  9 Katie Gallagher  4 Alexis Mourning	\$ 100 105 105 103 103 101 18	8S 10 17 6 6 2 3 2	85 75 62 40 35 31 8	Total 95.0 92.0 68.0 46.0 37.0 34.0 10.0	Blk/ 0.9 0.8 0.6 0.4 0.3 0.3	95 88 65 15 86 84	# DEFENSE (by Dig)  10 Ryan Shaffer  2 Lane Carico  1 Alex Johnson  9 Katie Gallagher  3 Taylor Hollins  12 Lizzie Hale  17 Christine Williamson	\$ 105 103 105 101 88 89 103	4: 4: 4: 3: 2: 2:	<b>Dig</b> 55 24 19 67 19 81 78	Dig/S 4.33 4.12 3.04 2.64 2.49 0.91 0.76	BHE 0 0 2 9 1 0
# BLOCK (by Total)  16 Emani Sims  21 Ali Becker  1 Alex Johnson  17 Christine Williamson  2 Lane Carico  9 Katie Gallagher  4 Alexis Mourning  23 Nrithya Sundararaman	\$ 100 105 105 103 103 101 18 16	8S 10 17 6 6 2 3 2	85 75 62 40 35 31 8 3	Total 95.0 92.0 68.0 46.0 37.0 34.0 10.0	Blk/ 0.9 0.8 0.6 0.4 0.3 0.3 0.5	95 88 85 95 96 96 97 97 97 98 98 98 98	# DEFENSE (by Dig)  10 Ryan Shaffer  2 Lane Carico  1 Alex Johnson  9 Katie Gallagher  3 Taylor Hollins  12 Lizzie Hale  17 Christine Williamson  21 Ali Becker	\$ 105 103 105 101 88 89 103 105	4: 4: 3: 2: 2:	Dig 55 24 19 67 19 81 78 53	Dig/S 4.33 4.12 3.04 2.64 2.49 0.91 0.76 0.50	BHE 0 0 2 9 1 0 0
# BLOCK (by Total)  16 Emani Sims  21 Ali Becker  1 Alex Johnson  17 Christine Williamson  2 Lane Carico  9 Katie Gallagher  4 Alexis Mourning  23 Nrithya Sundararaman  3 Taylor Hollins	\$ 100 105 105 103 103 101 18 16 88	BS 10 17 6 6 2 3 2 0 0	85 75 62 40 35 31 8 3	Total 95.0 92.0 68.0 46.0 37.0 34.0 10.0 3.0	81k/ 0.9 0.8 0.6 0.4 0.3 0.3 0.5 0.1	95 88 85 85 86 84 86 9	# DEFENSE (by Dig) 10 Ryan Shaffer 2 Lane Carico 1 Alex Johnson 9 Katie Gallagher 3 Taylor Hollins 12 Lizzie Hale 17 Christine Williamson 21 Ali Becker 7 Mariel Schofield	\$ 105 103 105 101 88 89 103 105 55	4: 4: 3: 2: 2:	<b>Dig</b> 55 24 19 67 19 81 78 53	Dig/S 4.33 4.12 3.04 2.64 2.49 0.91 0.76 0.50 0.49	BHE 0 0 2 9 1 0 0 2
# BLOCK (by Total)  16 Emani Sims  21 Ali Becker  1 Alex Johnson  17 Christine Williamson  2 Lane Carico  9 Katie Gallagher  4 Alexis Mourning  23 Nrithya Sundararaman	\$ 100 105 105 103 103 101 18 16	8S 10 17 6 6 2 3 2	85 75 62 40 35 31 8 3	Total 95.0 92.0 68.0 46.0 37.0 34.0 10.0	Blk/ 0.9 0.8 0.6 0.4 0.3 0.3 0.5	95 88 85 85 86 84 86 9	# DEFENSE (by Dig)  10 Ryan Shaffer  2 Lane Carico  1 Alex Johnson  9 Katie Gallagher  3 Taylor Hollins  12 Lizzie Hale  17 Christine Williamson  21 Ali Becker  7 Mariel Schofield  16 Emani Sims	\$ 105 103 105 101 88 89 103 105 55	4: 4: 3: 2: 2:	Dig 555 24 19 67 19 81 78 53 27	Dig/S 4.33 4.12 3.04 2.64 2.49 0.91 0.76 0.50 0.49 0.21	BHE 0 0 2 9 1 0 0 2
# BLOCK (by Total)  16 Emani Sims  21 Ali Becker  1 Alex Johnson  17 Christine Williamson  2 Lane Carico  9 Katie Gallagher  4 Alexis Mourning  23 Nrithya Sundararaman  3 Taylor Hollins  12 Lizzie Hale	\$ 100 105 105 103 103 101 18 16 88 89	BS 10 17 6 6 2 3 2 0 0 0 0	85 75 62 40 35 31 8 3 1	70tal 95.0 92.0 68.0 46.0 37.0 34.0 10.0 1.0	81k/ 0.9 0.8 0.6 0.4 0.3 0.3 0.5 0.1	95 88 85 85 86 84 86 9	# DEFENSE (by Dig) 10 Ryan Shaffer 2 Lane Carico 1 Alex Johnson 9 Katie Gallagher 3 Taylor Hollins 12 Lizzie Hale 17 Christine Williamson 21 Ali Becker 7 Mariel Schofield 16 Emani Sims 23 Nrithya Sundararaman	\$ 105 103 105 101 88 89 103 105 55 100	4: 4: 3: 2: 2:	Dig 555 24 19 67 19 81 78 53 27 21	Dig/S 4.33 4.12 3.04 2.64 2.49 0.91 0.76 0.50 0.49 0.21 0.50	BHE 0 0 2 9 1 0 0 2 0 2
# BLOCK (by Total)  16 Emani Sims  21 Ali Becker  1 Alex Johnson  17 Christine Williamson  2 Lane Carico  9 Katie Gallagher  4 Alexis Mourning  23 Nrithya Sundararaman  3 Taylor Hollins  12 Lizzie Hale  # POINTS (by Points)	\$ 100 105 105 103 103 101 18 16 88 89	BS 10 17 6 6 2 3 2 0 0 0 Poin	85 75 62 40 35 31 8 3 1	Total 95.0 92.0 68.0 46.0 37.0 34.0 10.0 1.0	81k/ 0.9 0.8 0.6 0.4 0.3 0.3 0.5 0.1	95 88 85 85 86 84 86 9	# DEFENSE (by Dig)  10 Ryan Shaffer  2 Lane Carico  1 Alex Johnson  9 Katie Gallagher  3 Taylor Hollins  12 Lizzie Hale  17 Christine Williamson  21 Ali Becker  7 Mariel Schofield  16 Emani Sims  23 Nrithya Sundararaman  4 Alexis Mourning	\$ 105 103 105 101 88 89 103 105 55 100 16	4: 4: 3: 2: 2:	Dig 555 24 19 67 19 81 78 53 27 21 8	Dig/S 4.33 4.12 3.04 2.64 2.49 0.91 0.76 0.50 0.49 0.21 0.50 0.17	BHE 0 0 2 9 1 0 0 2 0 2 1
# BLOCK (by Total)  16 Emani Sims  21 Ali Becker  1 Alex Johnson  17 Christine Williamson  2 Lane Carico  9 Katie Gallagher  4 Alexis Mourning  23 Nrithya Sundararaman  3 Taylor Hollins  12 Lizzie Hale  # POINTS (by Points)  2 Lane Carico	\$ 100 105 105 103 103 101 18 16 88 89 \$ 103	BS 10 17 6 6 2 3 2 0 0 0 Point 4	85 75 62 40 35 31 8 3 1 1	Total 95.0 92.0 68.0 46.0 37.0 34.0 10.0 1.0 coints/S	81k/ 0.9 0.8 0.6 0.4 0.3 0.3 0.5 0.1	95 88 85 85 86 84 86 9	# DEFENSE (by Dig)  10 Ryan Shaffer  2 Lane Carico  1 Alex Johnson  9 Katie Gallagher  3 Taylor Hollins  12 Lizzie Hale  17 Christine Williamson  21 Ali Becker  7 Mariel Schofield  16 Emani Sims  23 Nrithya Sundararaman  4 Alexis Mourning  6 Julia Giampaolo	\$ 105 103 105 101 88 89 103 105 55 100 16 18 3	4: 4: 3: 2: 2:	Dig 555 24 19 67 19 81 78 53 27 21 8 3 1	Dig/S 4.33 4.12 3.04 2.64 2.49 0.91 0.76 0.50 0.49 0.21 0.50 0.17 0.33	BHE 0 0 2 9 1 0 0 2 0 2 1 0 0
# BLOCK (by Total)  16 Emani Sims  21 Ali Becker  1 Alex Johnson  17 Christine Williamson  2 Lane Carico  9 Katie Gallagher  4 Alexis Mourning  23 Nrithya Sundararaman  3 Taylor Hollins  12 Lizzie Hale  # POINTS (by Points)  2 Lane Carico  21 Ali Becker	\$ 100 105 105 103 103 101 18 16 88 89 \$ 103 105	BS 10 17 6 6 2 3 2 0 0 0 Point 4 3	85 75 62 40 35 31 8 3 1 1	Total  95.0  92.0  68.0  46.0  37.0  34.0  1.0  1.0  coints/S  4.15	81k/ 0.9 0.8 0.6 0.4 0.3 0.3 0.5 0.1	95 88 85 85 86 84 86 9	# DEFENSE (by Dig)  10 Ryan Shaffer  2 Lane Carico  1 Alex Johnson  9 Katie Gallagher  3 Taylor Hollins  12 Lizzie Hale  17 Christine Williamson  21 Ali Becker  7 Mariel Schofield  16 Emani Sims  23 Nrithya Sundararaman  4 Alexis Mourning	\$ 105 103 105 101 88 89 103 105 55 100 16	4: 4: 3: 2: 2:	Dig 555 24 19 67 19 81 78 53 27 21 8	Dig/S 4.33 4.12 3.04 2.64 2.49 0.91 0.76 0.50 0.49 0.21 0.50 0.17	BHE 0 0 2 9 1 0 0 2 0 2 1
# BLOCK (by Total)  16 Emani Sims  21 Ali Becker  1 Alex Johnson  17 Christine Williamson  2 Lane Carico  9 Katie Gallagher  4 Alexis Mourning  23 Nrithya Sundararaman  3 Taylor Hollins  12 Lizzie Hale  # POINTS (by Points)  2 Lane Carico  21 Ali Becker  1 Alex Johnson	\$ 100 105 105 103 103 101 18 16 88 89 \$ 103 105 105	BS 10 17 6 6 2 3 2 0 0 0 Point 4 3 3 3	85 75 62 40 35 31 8 3 1 1 1	Total  95.0  92.0  68.0  46.0  37.0  34.0  10.0  1.0  coints/S  4.15  3.51	81k/ 0.9 0.8 0.6 0.4 0.3 0.3 0.5 0.1	95 88 85 85 86 84 86 9	# DEFENSE (by Dig)  10 Ryan Shaffer  2 Lane Carico  1 Alex Johnson  9 Katie Gallagher  3 Taylor Hollins  12 Lizzie Hale  17 Christine Williamson  21 Ali Becker  7 Mariel Schofield  16 Emani Sims  23 Nrithya Sundararaman  4 Alexis Mourning  6 Julia Giampaolo  11 Blair Fuentez	\$ 105 103 105 101 88 89 103 105 55 100 16 18 3 6	4: 4: 3: 2: 2:	Dig 555 24 19 67 19 81 78 53 27 21 8 3 1	Dig/S 4.33 4.12 3.04 2.64 2.49 0.91 0.76 0.50 0.49 0.21 0.50 0.17 0.33 0.00	BHE 0 0 2 9 1 0 0 2 0 2 1 0 0
# BLOCK (by Total)  16 Emani Sims  21 Ali Becker  1 Alex Johnson  17 Christine Williamson  2 Lane Carico  9 Katie Gallagher  4 Alexis Mourning  23 Nrithya Sundararaman  3 Taylor Hollins  12 Lizzie Hale  # POINTS (by Points)  2 Lane Carico  21 Ali Becker	\$ 100 105 105 103 103 101 18 16 88 89 \$ 103 105	BS 10 17 6 6 2 3 2 0 0 0 Point 4 3 3 3 2	85 75 62 40 35 31 8 3 1 1 1 <b>nts P</b> 27 68 28 56	Total  95.0  92.0  68.0  46.0  37.0  34.0  1.0  1.0  coints/S  4.15  3.51  3.12  2.57	81k/ 0.9 0.8 0.6 0.4 0.3 0.3 0.5 0.1	95 88 85 85 86 84 86 9	# DEFENSE (by Dig)  10 Ryan Shaffer  2 Lane Carico  1 Alex Johnson  9 Katie Gallagher  3 Taylor Hollins  12 Lizzie Hale  17 Christine Williamson  21 Ali Becker  7 Mariel Schofield  16 Emani Sims  23 Nrithya Sundararaman  4 Alexis Mourning  6 Julia Giampaolo  11 Blair Fuentez  # RECEPT (by TA)	\$ 105 103 105 101 88 89 103 105 55 100 16 18 3 6	44 44 3 20 2	Dig 555 24 19 67 19 81 78 53 27 21 8 3 1 0	Dig/S 4.33 4.12 3.04 2.64 2.49 0.91 0.76 0.50 0.49 0.21 0.50 0.17 0.33 0.00	BHE 0 0 2 9 1 0 0 2 0 2 1 0 0 0 2
# BLOCK (by Total)  16 Emani Sims  21 Ali Becker  1 Alex Johnson  17 Christine Williamson  2 Lane Carico  9 Katie Gallagher  4 Alexis Mourning  23 Nrithya Sundararaman  3 Taylor Hollins  12 Lizzie Hale  # POINTS (by Points)  2 Lane Carico  21 Ali Becker  1 Alex Johnson  16 Emani Sims  17 Christine Williamson	\$ 100 105 105 103 101 18 16 88 89 \$ 103 105 105 100 103	BS 10 17 6 6 2 3 2 0 0 0 Point 4 3 3 3 2 2 2	85 75 62 40 35 31 8 3 1 1 1 <b>nts P</b> 27 68 28 56 46	Total  95.0  92.0  68.0  46.0  37.0  34.0  1.0  1.0  coints/S  4.15  3.51  3.12  2.57  2.39	81k/ 0.9 0.8 0.6 0.4 0.3 0.3 0.5 0.1	95 88 85 85 86 84 86 9	# DEFENSE (by Dig)  10 Ryan Shaffer  2 Lane Carico  1 Alex Johnson  9 Katie Gallagher  3 Taylor Hollins  12 Lizzie Hale  17 Christine Williamson  21 Ali Becker  7 Mariel Schofield  16 Emani Sims  23 Nrithya Sundararaman  4 Alexis Mourning  6 Julia Giampaolo  11 Blair Fuentez  # RECEPT (by TA)  10 Ryan Shaffer	\$ 105 103 105 101 88 89 103 105 55 100 16 18 3 6	## RE 29	55 24 19 67 19 81 78 53 27 21 8 3 1 0	0.50 0.49 0.21 0.50 0.17 0.33 0.00 0.50 0.17 0.33 0.00	BHE  0 0 2 9 1 0 0 2 0 2 1 0 0 0 2 1 0 0 0 7 A Pct 1 .962
# BLOCK (by Total)  16 Emani Sims  21 Ali Becker  1 Alex Johnson  17 Christine Williamson  2 Lane Carico  9 Katie Gallagher  4 Alexis Mourning  23 Nrithya Sundararaman  3 Taylor Hollins  12 Lizzie Hale  # POINTS (by Points)  2 Lane Carico  21 Ali Becker  1 Alex Johnson  16 Emani Sims  17 Christine Williamson	\$ 100 105 105 103 103 101 18 16 88 89 \$ 103 105 105 100	BS 10 17 6 6 2 3 2 0 0 0 Point 4 3 3 2 2 1 1	85 75 62 40 35 31 8 3 1 1 1 <b>nts P</b> 27 68 28 56	Total  95.0  92.0  68.0  46.0  37.0  34.0  1.0  1.0  coints/S  4.15  3.51  3.12  2.57	81k/ 0.9 0.8 0.6 0.4 0.3 0.3 0.5 0.1	95 88 85 85 86 84 86 9	# DEFENSE (by Dig)  10 Ryan Shaffer  2 Lane Carico  1 Alex Johnson  9 Katie Gallagher  3 Taylor Hollins  12 Lizzie Hale  17 Christine Williamson  21 Ali Becker  7 Mariel Schofield  16 Emani Sims  23 Nrithya Sundararaman  4 Alexis Mourning  6 Julia Giampaolo  11 Blair Fuentez  # RECEPT (by TA)  10 Ryan Shaffer	\$ 105 103 105 101 88 89 103 105 55 100 16 18 3 6	44 44 3 20 2	Dig 55 24 19 67 19 81 78 53 27 21 8 3 1 0 RE/S 0.28	Dig/S 4.33 4.12 3.04 2.64 2.49 0.91 0.76 0.50 0.49 0.21 0.50 0.17 0.33 0.00  TAB 3 76 6 44	BHE  0 0 2 9 1 0 0 2 0 2 1 0 0 2 1 0 0 0 4 Pct 1 .962 3 .962
# BLOCK (by Total)  16 Emani Sims  21 Ali Becker  1 Alex Johnson  17 Christine Williamson  2 Lane Carico  9 Katie Gallagher  4 Alexis Mourning  23 Nrithya Sundararaman  3 Taylor Hollins  12 Lizzie Hale  # POINTS (by Points)  2 Lane Carico  21 Ali Becker  1 Alex Johnson  16 Emani Sims  17 Christine Williamson  9 Katie Gallagher	\$ 100 105 105 103 101 18 16 88 89 \$ 103 105 105 100 103 101	BS 10 17 6 6 2 3 2 0 0 0 Point 4 3 3 2 2 1	85 75 62 40 35 31 8 3 1 1 1 mts P 27 68 28 56 46 32	Total  95.0  92.0  68.0  46.0  37.0  34.0  10.0  1.0  coints/S  4.15  3.51  3.12  2.57  2.39  1.31	81k/ 0.9 0.8 0.6 0.4 0.3 0.3 0.5 0.1	95 88 85 85 86 84 86 9	# DEFENSE (by Dig)  10 Ryan Shaffer  2 Lane Carico  1 Alex Johnson  9 Katie Gallagher  3 Taylor Hollins  12 Lizzie Hale  17 Christine Williamson  21 Ali Becker  7 Mariel Schofield  16 Emani Sims  23 Nrithya Sundararaman  4 Alexis Mourning  6 Julia Giampaolo  11 Blair Fuentez  # RECEPT (by TA)  10 Ryan Shaffer  1 Alex Johnson	\$ 105 103 105 101 88 89 103 105 55 100 16 18 3 6	REE 29	Dig 55 24 19 67 19 81 78 53 27 21 8 3 1 0 RE/S 0.28	0.50 0.49 0.21 0.50 0.17 0.33 0.00 0.50 0.49 0.21 0.50 0.17 0.33 0.00	BHE  0 0 2 9 1 0 0 2 0 2 0 2 1 0 0 0 4 Pct 1 .962 3 .962 5 .956
# BLOCK (by Total)  16 Emani Sims  21 Ali Becker  1 Alex Johnson  17 Christine Williamson  2 Lane Carico  9 Katie Gallagher  4 Alexis Mourning  23 Nrithya Sundararaman  3 Taylor Hollins  12 Lizzie Hale  # POINTS (by Points)  2 Lane Carico  21 Ali Becker  1 Alex Johnson  16 Emani Sims  17 Christine Williamson  9 Katie Gallagher  3 Taylor Hollins	\$ 100 105 105 103 101 18 16 88 89 \$ 103 105 105 100 103 101 88	BS 10 17 6 6 2 3 2 0 0 0 Point 4 3 3 2 2 1	85 75 62 40 35 31 8 3 1 1 1 <b>nts P</b> 27 68 28 56 46 32 52	Total  95.0  92.0  68.0  46.0  37.0  34.0  1.0  1.0  coints/S  4.15  3.51  3.12  2.57  2.39  1.31  0.60	81k/ 0.9 0.8 0.6 0.4 0.3 0.3 0.5 0.1	95 88 85 85 86 84 86 9	# DEFENSE (by Dig)  10 Ryan Shaffer  2 Lane Carico  1 Alex Johnson  9 Katie Gallagher  3 Taylor Hollins  12 Lizzie Hale  17 Christine Williamson  21 Ali Becker  7 Mariel Schofield  16 Emani Sims  23 Nrithya Sundararaman  4 Alexis Mourning  6 Julia Giampaolo  11 Blair Fuentez  # RECEPT (by TA)  10 Ryan Shaffer  1 Alex Johnson  2 Lane Carico	\$ 105 103 105 101 88 89 103 105 55 100 16 18 3 6 \$ \$ 105 105 105 103	RE 29 17 12	Dig 555 24 19 67 19 81 78 53 27 21 8 3 1 0 RE/S 0.16 0.12	0.50 0.49 0.21 0.50 0.17 0.33 0.00 0.50 0.17 0.33 0.00 0.50 0.17 0.33 0.00	BHE  0 0 2 9 1 0 0 2 0 2 0 2 1 0 0 0 4 Pct 1 .962 3 .962 5 .956 7 .970
# BLOCK (by Total)  16 Emani Sims  21 Ali Becker  1 Alex Johnson  17 Christine Williamson  2 Lane Carico  9 Katie Gallagher  4 Alexis Mourning  23 Nrithya Sundararaman  3 Taylor Hollins  12 Lizzie Hale  # POINTS (by Points)  2 Lane Carico  21 Ali Becker  1 Alex Johnson  16 Emani Sims  17 Christine Williamson  9 Katie Gallagher  3 Taylor Hollins  4 Alexis Mourning	\$ 100 105 105 103 101 18 16 88 89 \$ 103 105 105 100 103 101 88 18	BS 10 17 6 6 2 3 2 0 0 0 Point 4 3 3 2 2 1	85 75 62 40 35 31 8 3 1 1 1 <b>nts P</b> 27 68 28 56 46 32 52 30	Total  95.0  92.0  68.0  46.0  37.0  34.0  1.0  1.0  coints/S  4.15  3.51  3.12  2.57  2.39  1.31  0.60  1.67	81k/ 0.9 0.8 0.6 0.4 0.3 0.3 0.5 0.1	95 88 85 85 86 84 86 9	# DEFENSE (by Dig)  10 Ryan Shaffer  2 Lane Carico  1 Alex Johnson  9 Katie Gallagher  3 Taylor Hollins  12 Lizzie Hale  17 Christine Williamson  21 Ali Becker  7 Mariel Schofield  16 Emani Sims  23 Nrithya Sundararaman  4 Alexis Mourning  6 Julia Giampaolo  11 Blair Fuentez  # RECEPT (by TA)  10 Ryan Shaffer  1 Alex Johnson  2 Lane Carico  3 Taylor Hollins	\$ 105 103 105 101 88 89 103 105 55 100 16 18 3 6 \$ \$ \$ 105 105 105 103 88	RE 29 17 12 8	Dig 555 24 19 67 19 81 78 53 27 21 8 3 1 0 RE/S 0.16 0.12 0.09 0.10	0.50 0.49 0.21 0.50 0.17 0.33 0.00 0.50 0.17 0.33 0.00 0.17 0.33 0.00	BHE  0 0 2 9 1 0 0 2 0 2 0 2 1 0 0 0  A Pct 1 .962 3 .962 5 .956 7 .970 1 .919
# BLOCK (by Total)  16 Emani Sims  21 Ali Becker  1 Alex Johnson  17 Christine Williamson  2 Lane Carico  9 Katie Gallagher  4 Alexis Mourning  23 Nrithya Sundararaman  3 Taylor Hollins  12 Lizzie Hale  # POINTS (by Points)  2 Lane Carico  21 Ali Becker  1 Alex Johnson  16 Emani Sims  17 Christine Williamson  9 Katie Gallagher  3 Taylor Hollins  4 Alexis Mourning  10 Ryan Shaffer  12 Lizzie Hale  23 Nrithya Sundararaman	\$ 100 105 105 103 101 18 16 88 89  \$ 103 105 105 100 103 101 88 18 105 89 16	BS 10 17 6 6 2 3 2 0 0 0 Point 4 3 3 2 2 1	85 75 62 40 35 31 8 3 1 1 1 1 <b>nts P</b> 27 68 28 56 46 32 52 30 24 10 5	Total  95.0  92.0  68.0  46.0  37.0  34.0  1.0  1.0  coints/S  4.15  3.51  3.12  2.57  2.39  1.31  0.60  1.67  0.23  0.12  0.34	81k/ 0.9 0.8 0.6 0.4 0.3 0.3 0.5 0.1	95 88 85 85 86 84 86 9	# DEFENSE (by Dig)  10 Ryan Shaffer  2 Lane Carico  1 Alex Johnson  9 Katie Gallagher  3 Taylor Hollins  12 Lizzie Hale  17 Christine Williamson  21 Ali Becker  7 Mariel Schofield  16 Emani Sims  23 Nrithya Sundararaman  4 Alexis Mourning  6 Julia Giampaolo  11 Blair Fuentez  # RECEPT (by TA)  10 Ryan Shaffer  1 Alex Johnson  2 Lane Carico  3 Taylor Hollins  12 Lizzie Hale  17 Christine Williamson  TM TEAM	\$ 105 103 105 101 88 89 103 105 55 100 16 18 3 6 \$ \$ 105 105 103 88 89 103	REE 29 17 12 8 9	Dig 555 24 19 67 19 81 78 53 27 21 8 3 1 0 RE/S 0.16 0.12 0.09 0.10 0.05 0.10	0.50 0.49 0.21 0.50 0.17 0.33 0.00 0.5 TA 3 76 6 443 2 275 0 26 7 0 11 7 5 95 0	BHE  0 0 2 9 1 0 0 2 0 2 0 2 1 0 0 0  A Pct 1 .962 3 .962 5 .956 7 .970 1 .919 5 .947
# BLOCK (by Total)  16 Emani Sims  21 Ali Becker  1 Alex Johnson  17 Christine Williamson  2 Lane Carico  9 Katie Gallagher  4 Alexis Mourning  23 Nrithya Sundararaman  3 Taylor Hollins  12 Lizzie Hale  # POINTS (by Points)  2 Lane Carico  21 Ali Becker  1 Alex Johnson  16 Emani Sims  17 Christine Williamson  9 Katie Gallagher  3 Taylor Hollins  4 Alexis Mourning  10 Ryan Shaffer  12 Lizzie Hale  23 Nrithya Sundararaman  7 Mariel Schofield	\$ 100 105 105 103 101 18 16 88 89 \$ 103 105 105 100 103 101 88 18 105 89 16 55	BS 10 17 6 6 2 3 2 0 0 0 Point 4 3 3 2 2 1	85 75 62 40 35 31 8 3 1 1 1 1 <b>nts P</b> 27 68 28 56 46 32 52 30 24 10 5 4	Total  95.0  92.0  68.0  46.0  37.0  34.0  1.0  1.0  coints/S  4.15  3.51  3.12  2.57  2.39  1.31  0.60  1.67  0.23  0.12  0.34  0.07	81k/ 0.9 0.8 0.6 0.4 0.3 0.3 0.5 0.1	95 88 85 85 86 84 86 9	# DEFENSE (by Dig)  10 Ryan Shaffer  2 Lane Carico  1 Alex Johnson  9 Katie Gallagher  3 Taylor Hollins  12 Lizzie Hale  17 Christine Williamson  21 Ali Becker  7 Mariel Schofield  16 Emani Sims  23 Nrithya Sundararaman  4 Alexis Mourning  6 Julia Giampaolo  11 Blair Fuentez  # RECEPT (by TA)  10 Ryan Shaffer  1 Alex Johnson  2 Lane Carico  3 Taylor Hollins  12 Lizzie Hale  17 Christine Williamson  TM TEAM  21 Ali Becker	\$ 105 103 88 89 103 88 89 103 105 105 105 105 105 105 105 105 105 105	REE 29 17 12 8 9 5	Dig 55 24 19 67 19 81 78 53 27 21 8 3 1 0  RE/S 0.16 0.12 0.09 0.10 0.05 0.10	0.50 0.49 0.21 0.50 0.17 0.33 0.00 0.5 TA 0.50 0.17 0.33 0.00 0.5 TA 0.50 0.17 0.50 0.50 0.17 0.17 0.17 0.17 0.17 0.17 0.17 0.1	BHE  0 0 2 9 1 0 0 2 9 1 0 0 2 0 2 1 0 0 0  A Pct 1 .962 3 .962 5 .956 7 .970 1 .919 5 .947 - 7 1.000
# BLOCK (by Total)  16 Emani Sims  21 Ali Becker  1 Alex Johnson  17 Christine Williamson  2 Lane Carico  9 Katie Gallagher  4 Alexis Mourning  23 Nrithya Sundararaman  3 Taylor Hollins  12 Lizzie Hale  # POINTS (by Points)  2 Lane Carico  21 Ali Becker  1 Alex Johnson  16 Emani Sims  17 Christine Williamson  9 Katie Gallagher  3 Taylor Hollins  4 Alexis Mourning  10 Ryan Shaffer  12 Lizzie Hale  23 Nrithya Sundararaman  7 Mariel Schofield  11 Blair Fuentez	\$ 100 105 105 103 101 18 16 88 89  \$ 103 105 105 100 103 101 88 18 105 89 16 55 6	BS 10 17 6 6 2 3 2 0 0 0 Point 4 3 3 2 2 1	85 75 62 40 35 31 8 3 1 1 1 1 <b>nts P</b> 27 68 28 56 46 32 52 30 24 10 5 4 3	Total  95.0  92.0  68.0  46.0  37.0  34.0  10.0  1.0  coints/S  4.15  3.51  3.12  2.57  2.39  1.31  0.60  1.67  0.23  0.12  0.34  0.07  0.50	81k/ 0.9 0.8 0.6 0.4 0.3 0.3 0.5 0.1	95 88 85 85 86 84 86 9	# DEFENSE (by Dig)  10 Ryan Shaffer  2 Lane Carico  1 Alex Johnson  9 Katie Gallagher  3 Taylor Hollins  12 Lizzie Hale  17 Christine Williamson  21 Ali Becker  7 Mariel Schofield  16 Emani Sims  23 Nrithya Sundararaman  4 Alexis Mourning  6 Julia Giampaolo  11 Blair Fuentez  # RECEPT (by TA)  10 Ryan Shaffer  1 Alex Johnson  2 Lane Carico  3 Taylor Hollins  12 Lizzie Hale  17 Christine Williamson  TM TEAM  21 Ali Becker  16 Emani Sims	\$ 105 103 88 89 103 88 89 103 105 105 100 105 100	REE 29 17 12 8 9 5 10 0 0 0	Dig 55 24 19 67 19 81 78 53 27 21 8 3 1 0  RE/S 0.16 0.12 0.09 0.10 0.00 0.00	0.50 0.49 0.21 0.50 0.17 0.33 0.00 0.5 TA 0.50 0.17 0.33 0.00 0.5 TA 0.5 0.5 0.5 0.5 0.5 0.5 0.5 0.5 0.5 0.5	BHE  0 0 2 9 1 0 0 2 9 1 0 0 2 0 2 1 0 0 0 0  A Pct 1 .962 3 .962 5 .956 7 .970 1 .919 5 .947 7 1.000 4 1.000
# BLOCK (by Total)  16 Emani Sims  21 Ali Becker  1 Alex Johnson  17 Christine Williamson  2 Lane Carico  9 Katie Gallagher  4 Alexis Mourning  23 Nrithya Sundararaman  3 Taylor Hollins  12 Lizzie Hale  # POINTS (by Points)  2 Lane Carico  21 Ali Becker  1 Alex Johnson  16 Emani Sims  17 Christine Williamson  9 Katie Gallagher  3 Taylor Hollins  4 Alexis Mourning  10 Ryan Shaffer  12 Lizzie Hale  23 Nrithya Sundararaman  7 Mariel Schofield	\$ 100 105 105 103 101 18 16 88 89 \$ 103 105 105 100 103 101 88 18 105 89 16 55	BS 10 17 6 6 2 3 2 0 0 0 Point 4 3 3 2 2 1	85 75 62 40 35 31 8 3 1 1 1 1 <b>nts P</b> 27 68 28 56 46 32 52 30 24 10 5 4	Total  95.0  92.0  68.0  46.0  37.0  34.0  1.0  1.0  coints/S  4.15  3.51  3.12  2.57  2.39  1.31  0.60  1.67  0.23  0.12  0.34  0.07	81k/ 0.9 0.8 0.6 0.4 0.3 0.3 0.5 0.1	95 88 85 85 86 84 86 9	# DEFENSE (by Dig)  10 Ryan Shaffer  2 Lane Carico  1 Alex Johnson  9 Katie Gallagher  3 Taylor Hollins  12 Lizzie Hale  17 Christine Williamson  21 Ali Becker  7 Mariel Schofield  16 Emani Sims  23 Nrithya Sundararaman  4 Alexis Mourning  6 Julia Giampaolo  11 Blair Fuentez  # RECEPT (by TA)  10 Ryan Shaffer  1 Alex Johnson  2 Lane Carico  3 Taylor Hollins  12 Lizzie Hale  17 Christine Williamson  TM TEAM  21 Ali Becker  16 Emani Sims  4 Alexis Mourning	\$ 105 103 88 89 103 88 89 103 88 89 103 105 100 18	REE 29 17 12 8 9 5 10 0 0 0 0	Dig 55 24 19 67 19 81 78 53 27 21 8 3 1 0  RE/S 0.16 0.00 0.00 0.00 0.00	0.50 0.49 0.21 0.50 0.17 0.33 0.00 0.5 TA 0.50 0.17 0.33 0.00 0.5 TA 0.5 0.5 0.5 0.5 0.5 0.5 0.5 0.5 0.5 0.5	BHE  0 0 2 9 1 0 0 2 9 1 0 0 2 0 2 1 0 0 0  A Pet 1 .962 3 .962 5 .956 7 .970 1 .919 5 .947
# BLOCK (by Total)  16 Emani Sims  21 Ali Becker  1 Alex Johnson  17 Christine Williamson  2 Lane Carico  9 Katie Gallagher  4 Alexis Mourning  23 Nrithya Sundararaman  3 Taylor Hollins  12 Lizzie Hale  # POINTS (by Points)  2 Lane Carico  21 Ali Becker  1 Alex Johnson  16 Emani Sims  17 Christine Williamson  9 Katie Gallagher  3 Taylor Hollins  4 Alexis Mourning  10 Ryan Shaffer  12 Lizzie Hale  23 Nrithya Sundararaman  7 Mariel Schofield  11 Blair Fuentez	\$ 100 105 105 103 101 18 16 88 89  \$ 103 105 105 100 103 101 88 18 105 89 16 55 6	BS 10 17 6 6 2 3 2 0 0 0 Point 4 3 3 2 2 1	85 75 62 40 35 31 8 3 1 1 1 1 <b>nts P</b> 27 68 28 56 46 32 52 30 24 10 5 4 3	Total  95.0  92.0  68.0  46.0  37.0  34.0  10.0  1.0  coints/S  4.15  3.51  3.12  2.57  2.39  1.31  0.60  1.67  0.23  0.12  0.34  0.07  0.50	81k/ 0.9 0.8 0.6 0.4 0.3 0.3 0.5 0.1	95 88 85 85 86 84 86 9	# DEFENSE (by Dig)  10 Ryan Shaffer  2 Lane Carico  1 Alex Johnson  9 Katie Gallagher  3 Taylor Hollins  12 Lizzie Hale  17 Christine Williamson  21 Ali Becker  7 Mariel Schofield  16 Emani Sims  23 Nrithya Sundararaman  4 Alexis Mourning  6 Julia Giampaolo  11 Blair Fuentez  # RECEPT (by TA)  10 Ryan Shaffer  1 Alex Johnson  2 Lane Carico  3 Taylor Hollins  12 Lizzie Hale  17 Christine Williamson  TM TEAM  21 Ali Becker  16 Emani Sims  4 Alexis Mourning  9 Katie Gallagher	\$ 105 103 88 89 103 88 89 103 88 89 103 105 100 18 105 100 18 101	REE 29 17 12 8 9 5 10 0 0 0 1 1	Dig 55 24 19 67 19 81 78 53 27 21 8 3 1 0  RE/S 0.16 0.00 0.00 0.00 0.00 0.00 0.00	Dig/S 4.33 4.12 3.04 2.64 2.49 0.91 0.76 0.50 0.49 0.21 0.50 0.17 0.33 0.00  S T/S 3 76 6 44 2 27 9 26 0 11 5 9 0 12	BHE  0 0 2 9 1 0 0 2 9 1 0 0 2 0 2 1 0 0 0 0  A Pet 1 .962 3 .962 5 .956 7 .970 1 .919 5 .947 7 1.000 4 1.000 2 1.000 2 1.000 2 .500
# BLOCK (by Total)  16 Emani Sims  21 Ali Becker  1 Alex Johnson  17 Christine Williamson  2 Lane Carico  9 Katie Gallagher  4 Alexis Mourning  23 Nrithya Sundararaman  3 Taylor Hollins  12 Lizzie Hale  # POINTS (by Points)  2 Lane Carico  21 Ali Becker  1 Alex Johnson  16 Emani Sims  17 Christine Williamson  9 Katie Gallagher  3 Taylor Hollins  4 Alexis Mourning  10 Ryan Shaffer  12 Lizzie Hale  23 Nrithya Sundararaman  7 Mariel Schofield  11 Blair Fuentez	\$ 100 105 105 103 101 18 16 88 89  \$ 103 105 105 100 103 101 88 18 105 89 16 55 6	BS 10 17 6 6 2 3 2 0 0 0 Point 4 3 3 2 2 1	85 75 62 40 35 31 8 3 1 1 1 1 <b>nts P</b> 27 68 28 56 46 32 52 30 24 10 5 4 3	Total  95.0  92.0  68.0  46.0  37.0  34.0  10.0  1.0  coints/S  4.15  3.51  3.12  2.57  2.39  1.31  0.60  1.67  0.23  0.12  0.34  0.07  0.50	81k/ 0.9 0.8 0.6 0.4 0.3 0.3 0.5 0.1	95 88 85 85 86 84 86 9	# DEFENSE (by Dig)  10 Ryan Shaffer  2 Lane Carico  1 Alex Johnson  9 Katie Gallagher  3 Taylor Hollins  12 Lizzie Hale  17 Christine Williamson  21 Ali Becker  7 Mariel Schofield  16 Emani Sims  23 Nrithya Sundararaman  4 Alexis Mourning  6 Julia Giampaolo  11 Blair Fuentez  # RECEPT (by TA)  10 Ryan Shaffer  1 Alex Johnson  2 Lane Carico  3 Taylor Hollins  12 Lizzie Hale  17 Christine Williamson  TM TEAM  21 Ali Becker  16 Emani Sims  4 Alexis Mourning	\$ 105 103 88 89 103 88 89 103 88 89 103 105 100 18	REE 29 17 12 8 9 5 10 0 0 0 0	Dig 55 24 19 67 19 81 78 53 27 21 8 3 1 0  RE/S 0.16 0.00 0.00 0.00 0.00	Dig/S 4.33 4.12 3.04 2.64 0.91 0.76 0.50 0.49 0.21 0.50 0.17 0.33 0.00  S T/S 3 76 6 44 6 2 27 7 7 7 8 9 8 9 8 9 8 9 8 9 8 9 8 9 8 9 8 9 8 9	BHE  0 0 2 9 1 0 0 2 9 1 0 0 2 0 2 1 0 0 0  A Pet 1 .962 3 .962 5 .956 7 .970 1 .919 5 .947



# 2011 University of Miami Volleyball Miami Combined Team Statistics (as of Nov 28, 2011) All matches



Overall record: 25-4 Conf: 16-4 Home: 11-1 Away: 10-3 Neutral: 4-0

			Attack				S	et		Serve			D	ig ,		В	locking					
##	Player	sp	k	k/s	е	ta	pct	a	a/s	sa	se	sa/s	re	dig	dig/s	bs	ba	total	blk/s	be	bhe	points
1	Alex Johnson	105	270	2.57	102	752	.223	103	0.98	21	26	0.20	17	319	3.04	6	62	68	0.65	11	2	328.0
2	Lane Carico	103	381	3.70	85	1068	.277	33	0.32	27	32	0.26	12	424	4.12	2	35	37	0.36	14	0	427.5
3	Taylor Hollins	88	43	0.49	28	169	.089	27	0.31	9	9	0.10	8	219	2.49	0	1	1	0.01	0	1	52.5
4	Alexis Mourning	18	24	1.33	5	49	.388	1	0.06	0	0	0.00	0	3	0.17	2	8	10	0.56	2	0	30.0
5	Eryn Croft	1	0	0.00	0	0	.000	0	0.00	0	0	0.00	0	0	0.00	0	0	0	0.00	0	0	0.0
6	Julia Giampaolo	3	0	0.00	0	1	.000	0	0.00	0	0	0.00	1	1	0.33	0	0	0	0.00	0	0	0.0
7	Mariel Schofield	55	0	0.00	0	1	.000	0	0.00	4	8	0.07	0	27	0.49	0	0	0	0.00	0	0	4.0
9	Katie Gallagher	101	104	1.03	25	279	.283	1150	11.39	10	14	0.10	1	267	2.64	3	31	34	0.34	7	9	132.5
10	Ryan Shaffer	105	1	0.01	0	11	.091	29	0.28	23	27	0.22	29	455	4.33	0	0	0	0.00	0	0	24.0
11	Blair Fuentez	6	2	0.33	2	7	.000	3	0.50	1	1	0.17	0	0	0.00	0	0	0	0.00	0	0	3.0
12	Lizzie Hale	89	0	0.00	2	14	143	15	0.17	10	16	0.11	9	81	0.91	0	1	1	0.01	0	0	10.5
16	Emani Sims	100	204	2.04	56	457	.324	4	0.04	0	1	0.00	0	21	0.21	10	85	95	0.95	12	2	256.5
17	Christine Williamson	103	220	2.14	88	650	.203	2	0.02	0	2	0.00	5	78	0.76	6	40	46	0.45	10	0	246.0
21	Ali Becker	105	314	2.99	54	653	.398	5	0.05	0	2	0.00	0	53	0.50	17	75	92	0.88	8	2	368.5
23	Nrithya Sundararaman	16	4	0.25	2	16	.125	65	4.06	0	2	0.00	1	8	0.50	0	3	3	0.19	2	1	5.5
	MIAMI	105	1567	14.92	449	4127	.271	1437	13.69	105	140	1.00	93	1956	18.63	46	341	216.5	2.06	66	17	1888.5
	Opponents	105	1420	13.52	563	4250	.202	1322	12.59	93	183	0.89	105	1837	17.50	77	253	203.5	1.94	68	38	1716.5

Team Statistics	UM	OPP
ATTACK		
Kills	1567	1420
Errors	449	563
Total Attacks	4127	4250
Attack Pct	.271	.202
Kills/Set	14.9	13.5
SET		
Assists	1437	1322
Attempts	4001	4178
Assist Pct	.359	.316
Assists/Set	13.7	12.6
SERVE		
Aces	105	93
Errors	140	183
Attempts	2448	2170
Serve Pct	.943	.916
Aces/Set	1.0	0.9
SERVE RECEPTIONS		
Errors	93	105
Errors/Set	0.9	1.0
Attempts	1983	2307
Reception Pct	.953	.954
DEFENSE		
Digs	1956	1837
Digs/Set	18.6	17.5
BLOCKING		
Block Solo	46	77
Block Assist	341	253
Total Blocks	216.5	203.5
Blocks/Set	2.1	1.9
Block Errors	66	68
Ball handling errors	17	38
ATTENDANCE		
Total	7434	8256
Dates/Avg Per Date	12/620	13/635
Neutral site #/Avg	4/628	
Current win streak	1	-
Home win streak	5	-

•	' '		•	' '	
Date	Opponent		Score	Score by set	Att.
\$Aug 26	vs Jacksonvlle State	W	3-0	25-19,25-18,25-14	1209
\$Aug 27	vs Louisiana-Lafayette	W	3-0	25-19,25-21,25-16	1055
\$Aug 27	at LSU	W	3-2	27-25,13-25,16-25,25-22,15-8	1055
!Sep 02	vs UC Santa Barbara	W	3-0	25-19,25-23,25-22	138
!Sep 03	vs Georgia	W	3-0	25-19,25-13,27-25	112
:Sep 03	at Pepperdine	W	3-1	18-25,25-23,25-21,25-23	309
%Sep 08	FLORIDA A&M	W	3-0	25-13,25-18,25-14	321
%Sep 09	AUBURN	W	3-0	25-14,25-22,25-16	704
%Sep 10	#18 OKLAHOMA	W	3-1	17-25,25-17,26-24,25-19	805
*Sep 14	at Florida State	L	0-3	23-25,21-25,18-25	1159
*Sep 23	at Virginia Tech	W	3-0	25-23,25-20,25-20	511
*Sep 25	at Virginia	W	3-0	25-20,25-14,25-22	223
*Sep 30	WAKE FOREST	W	3-0	25-18,25-16,25-23	599
*Oct 02	DUKE	W	3-0	25-22,26-24,25-20	617
*Oct 07	at NC State	W	3-2	25-16,19-25,23-25,27-25,15-12	543
*Oct 09	at North Carolina	L	2-3	29-31,23-25,25-19,27-25,11-15	831
*Oct 14	CLEMSON	W	3-0	25-13,25-22,25-22	704
*Oct 16	GEORGIA TECH	L	1-3	25-11,22-25,20-25,21-25	617
*Oct 21	at Boston College	W	3-1	26-24,25-16,16-25,25-15	208
*Oct 23	at Maryland	W	3-1	25-20,22-25,25-13,25-23	332
*Oct 28	VIRGINIA	W	3-0	25-18,25-18,25-16	404
*Oct 30	VIRGINIA TECH	W	3-0	25-23,25-16,25-19	571
*Nov 04	NORTH CAROLINA	W	3-1	25-21,25-21,25-27,25-20	517
*Nov 06	NC STATE	W	3-0	27-25,25-19,25-20	504
*Nov 10	at Duke	W	3-0	25-12,25-16,25-15	904
*Nov 12	at Wake Forest	W	3-1	22-25,25-16,25-23,25-17	412
*Nov 18	at Georgia Tech	W	3-2	22-25,25-20,20-25,25-15,15-11	1012
*Nov 19	at Clemson	L	2-3	25-23,16-25,25-22,23-25,10-15	757
*Nov 26	#21 FLORIDA STATE	W	3-1	25-16,33-31,21-25,25-22	1071

Record in 3-set matches:15-1 • Record in 4-set matches:7-1 • Record in 5-set matches:3-2

<sup>\$ =</sup> Tiger Classic (Baton Rouge, La.) ! = Pepperdine Asics Classic (Malibu, Calif.)

<sup>% =</sup> Hurricane Invitational (Coral Gables, Fla.)

<sup>\* =</sup> Atlantic Coast Conference match





	Date	Opponent		Score	Score-by-set	Overall	Conf	Time	Att.
\$	Aug 26	vs Jacksonvlle State	W	3-0	25-19,25-18,25-14	1-0	0-0	1:15	1209
\$	Aug 27	vs Louisiana-Lafayette	W	3-0	25-19,25-21,25-16	2-0	0-0	1:20	1055
\$	Aug 27	at LSU	W	3-2	27-25,13-25,16-25,25-22,15-8	3-0	0-0	2:13	1055
!	Sep 02	vs UC Santa Barbara	W	3-0	25-19,25-23,25-22	4-0	0-0	1:33	138
!	Sep 03	vs Georgia	W	3-0	25-19,25-13,27-25	5-0	0-0	1:30	112
!	Sep 03	at Pepperdine	W	3-1	18-25,25-23,25-21,25-23	6-0	0-0	2:10	309
%	Sep 08	FLORIDA A&M	W	3-0	25-13,25-18,25-14	7-0	0-0	1:19	321
%	Sep 09	AUBURN	W	3-0	25-14,25-22,25-16	8-0	0-0	1:25	704
%	Sep 10	#18 OKLAHOMA	W	3-1	17-25,25-17,26-24,25-19	9-0	0-0	1:58	805
*	Sep 14	at Florida State	L	0-3	23-25,21-25,18-25	9-1	0-1	1:31	1159
*	Sep 23	at Virginia Tech	W	3-0	25-23,25-20,25-20	10-1	1-1	1:28	511
*	Sep 25	at Virginia	W	3-0	25-20,25-14,25-22	11-1	2-1	1:24	223
*	Sep 30	WAKE FOREST	W	3-0	25-18,25-16,25-23	12-1	3-1	1:27	599
*	Oct 02	DUKE	W	3-0	25-22,26-24,25-20	13-1	4-1	1:35	617
*	Oct 07	at NC State	W	3-2	25-16,19-25,23-25,27-25,15-12	14-1	5-1	2:21	543
*	Oct 09	at North Carolina	L	2-3	29-31,23-25,25-19,27-25,11-15	14-2	5-2	2:24	831
*	Oct 14	CLEMSON	W	3-0	25-13,25-22,25-22	15-2	6-2	1:22	704
*	Oct 16	GEORGIA TECH	L	1-3	25-11,22-25,20-25,21-25	15-3	6-3	1:53	617
*	Oct 21	at Boston College	W	3-1	26-24,25-16,16-25,25-15	16-3	7-3	1:55	208
*	Oct 23	at Maryland	W	3-1	25-20,22-25,25-13,25-23	17-3	8-3	1:54	332
*	Oct 28	VIRGINIA	W	3-0	25-18,25-18,25-16	18-3	9-3	1:23	404
*	Oct 30	VIRGINIA TECH	W	3-0	25-23,25-16,25-19	19-3	10-3	1:30	571
*	Nov 04	NORTH CAROLINA	W	3-1	25-21,25-21,25-27,25-20	20-3	11-3	1:59	517
*	Nov 06	NC STATE	W	3-0	27-25,25-19,25-20	21-3	12-3	1:36	504
*	Nov 10	at Duke	W	3-0	25-12,25-16,25-15	22-3	13-3	1:19	904
*	Nov 12	at Wake Forest	W	3-1	22-25,25-16,25-23,25-17	23-3	14-3	1:47	412
*	Nov 18	at Georgia Tech	W	3-2	22-25,25-20,20-25,25-15,15-11	24-3	15-3	2:05	1012
*	Nov 19	at Clemson	L	2-3	25-23,16-25,25-22,23-25,10-15	24-4	15-4	2:13	757
*	Nov 26	#21 FLORIDA STATE	W	3-1	25-16,33-31,21-25,25-22	25-4	16-4	2:10	1071

<sup>\$ =</sup> Tiger Classic (Baton Rouge, La.)

<sup>\* =</sup> Atlantic Coast Conference match

Team Record	W-L-T	Attend	Dates	Total	Avg.
Overall:	25-4	Total:	29	18204	628
Conference:	16-4	Home:	12	7434	620
Home:	11-1	Away:	13	8256	635
Away:	10-3	Neutral:	4	2514	628
Neutral:	4-0				
3 sets:	15-1				
4 sets:	7-1				
5 sets:	3-2				

<sup>! =</sup> Pepperdine Asics Classic (Malibu, Calif.)

<sup>% =</sup> Hurricane Invitational (Coral Gables, Fla.)



### 2011 University of Miami Volleyball Miami Team Match-by-Match (as of Nov 28, 2011) All matches



				atta	ack			set	1		ser	ve		r	ecept	- 1			block	king				
Date	Opponent	sp	k	е	ta	pct	a	ta	pct	sa	se	ta	pct	re	ta	pct	dig	bs	ba	be	total	bhe	points	score
Aug 26, 2011	vs Jacksonvlle State	3	41	6	91	.385	39	90	.433	6	6	73	.918	6	45	.867	49	1	10	1	6.0	0	53.0	3-0
Aug 27, 2011	vs Louisiana-Lafayette	3	49	8	113	.363	46	109	.422	3	5	73	.932	1	55	.982	52	1	10	2	6.0	2	58.0	3-0
Aug 27, 2011	at LSU	5	55	26	198	.146	48	195	.246	2	6	95	.937	9	96	.906	97	3	21	6	13.5	0	70.5	3-2
Sep 02, 2011	vs UC Santa Barbara	3	44	11	125	.264	38	120	.317	3	3	75	.960	1	53	.981	61	3	10	2	8.0	1	55.0	3-0
Sep 03, 2011	vs Georgia	3	41	10	108	.287	35	97	.361	5	1	75	.987	2	48	.958	54	0	12	2	6.0	0	52.0	3-0
Sep 03, 2011	at Pepperdine	4	62	17	186	.242	58	173	.335	2	7	92	.924	6	90	.933	96	3	16	1	11.0	1	75.0	3-1
Sep 08, 2011	FLORIDA A&M	3	42	10	84	.381	38	81	.469	9	8	73	.890	1	41	.976	36	1	14	0	8.0	0	59.0	3-0
Sep 09, 2011	AUBURN	3	46	13	123	.268	38	118	.322	4	3	73	.959	1	47	.979	61	1	6	1	4.0	1	54.0	3-0
Sep 10, 2011	OKLAHOMA	4	62	15	169	.278	60	167	.359	5	6	91	.934	5	78	.936	90	0	14	2	7.0	1	74.0	3-1
Sep 14, 2011	at Florida State	3	39	14	122	.205	36	117	.308	1	4	63	.937	2	69	.971	50	0	8	0	4.0	0	44.0	0-3
Sep 23, 2011	at Virginia Tech	3	43	13	119	.252	39	116	.336	2	4	73	.945	1	60	.983	59	2	14	0	9.0	2	54.0	3-0
Sep 25, 2011	at Virginia	3	50	9	106	.387	49	108	.454	6	3	73	.959	3	53	.943	49	1	4	5	3.0	0	59.0	3-0
Sep 30, 2011	WAKE FOREST	3	49	12	115	.322	43	107	.402	4	5	73	.932	3	56	.946	55	2	6	1	5.0	0	58.0	3-0
Oct 02, 2011	DUKE	3	48	18	136	.221	46	135	.341	5	5	74	.932	2	66	.970	60	1	16	4	9.0	2	62.0	3-0
Oct 07, 2011	at NC State	5	62	25	185	.200	59	189	.312	7	8	108	.926	4	98	.959	82	2	25	5	14.5	0	83.5	3-2
Oct 09, 2011	at North Carolina	5	84	26	237	.245	74	225	.329	1	2	115	.983	4	109	.963	129	4	10	2	9.0	3	94.0	2-3
Oct 14, 2011	CLEMSON	3	49	8	110	.373	45	107	.421	2	3	73	.959	1	55	.982	47	2	9	1	6.5	1	57.5	3-0
Oct 16, 2011	GEORGIA TECH	4	51	18	128	.258	49	123	.398	5	6	89	.933	7	74	.905	48	3	10	6	8.0	0	64.0	1-3
Oct 21, 2011	at Boston College	4	53	20	151	.219	49	145	.338	3	5	91	.945	5	73	.932	73	3	12	4	9.0	0	65.0	3-1
Oct 23, 2011	at Maryland	4	65	18	177	.266	61	174	.351	3	3	96	.969	7	75	.907	94	2	8	0	6.0	1	74.0	3-1
Oct 28, 2011	VIRGINIA	3	49	14	121	.289	47	118	.398	6	5	73	.932	3	51	.941	65	1	4	1	3.0	0	58.0	3-0
Oct 30, 2011	VIRGINIA TECH	3	55	13	117	.359	50	113	.442	1	2	73	.973	4	52	.923	57	1	6	1	4.0	0	60.0	3-0
Nov 04, 2011	NORTH CAROLINA	4	61	18	154	.279	57	153	.373	5	7	99	.929	2	80	.975	63	2	8	4	6.0	0	72.0	3-1
Nov 06, 2011	NC STATE	3	52	17	125	.280	50	125	.400	2	6	76	.921	0	58	1.000	57	2	6	1	5.0	1	59.0	3-0
Nov 10, 2011	at Duke	3	50	12	114	.333	45	108	.417	1	2	73	.973	1	41	.976	65	1	8	0	5.0	0	56.0	3-0
Nov 12, 2011	at Wake Forest	4	63	15	163	.294	57	156	.365	4	8	96	.917	4	78	.949	69	2	16	4	10.0	0	77.0	3-1
Nov 18, 2011	at Georgia Tech	5	64	21	166	.259	56	160	.350	4	7	107	.935	5	88	.943	72	1	24	5	13.0	0	81.0	3-2
Nov 19, 2011	at Clemson	5	64	24	199	.201	57	197	.289	2	6	100	.940	3	104	.971	88	0	14	1	7.0	1	73.0	2-3
Nov 26, 2011	FLORIDA STATE	4	74	18	185	.303	68	175	.389	2		103	.961	0	90	1.000	78	1	20	4	11.0	0	87.0	3-1
		105	1567	449	— .	.271		4001	.359	105	140 2		.943		1983		1956	46	341		216.5	17	1888.5	
Opponents		105	1420	563	4250	.202	1322	4178	.316	93	183 2	2170	.916	105 2	2307	.954	1837	77	253	68	203.5	38	1716.5	

Sets played: 105 Kills per set: 14.92 Assists per set: 13.69 Service aces per set: 1.00 Digs per set: 18.63 Blocks per set: 2.06 Points per set: 17.99 Ball handling errors per set: 0.16 Reception errors per set: 0.89



### 2011 University of Miami Volleyball Miami Opponent Match-by-Match (as of Nov 28, 2011) All matches



### OPPONENT STATS

		1		atta	nck	- 1		set			ser	ve	- 1	r	ecept	ĺ	1		block	king	- 1			
Date	Opponent	sp	k	е	ta	pct	a	ta	pct	sa	se	ta	pct	re	ta	pct	dig	bs	ba	be	total	bhe	points	score
Aug 26, 2011	vs Jacksonvlle State	3	32	19	106	.123	28	101	.277	6	8	53	.849	6	67	.910	39	0	5	2	2.5	1	40.5	3-0
Aug 27, 2011	vs Louisiana-Lafayette	3	40	16	111	.216	40	115	.348	1	3	58	.948	3	68	.956	48	2	6	3	5.0	1	46.0	3-0
Aug 27, 2011	at LSU	5	64	26	207	.184	58	204	.284	9	10	107	.907	2	89	.978	102	2	18	2	11.0	1	84.0	3-2
Sep 02, 2011	vs UC Santa Barbara	3	47	16	134	.231	44	132	.333	1	10	64	.844	3	71	.958	62	1	10	3	6.0	2	54.0	3-0
Sep 03, 2011	vs Georgia	3	44	20	132	.182	40	125	.320	2	11	59	.814	5	74	.932	51	1	12	5	7.0	0	53.0	3-0
Sep 03, 2011	at Pepperdine	4	61	23	196	.194	56	190	.295	6	3	93	.968	2	85	.976	90	3	8	5	7.0	2	74.0	3-1
Sep 08, 2011	FLORIDA A&M	3	25	16	90	.100	25	94	.266	1	6	48	.875	9	65	.862	31	1	6	1	4.0	2	30.0	3-0
Sep 09, 2011	AUBURN	3	34	17	122	.139	33	118	.280	1	7	54	.870	4	70	.943	54	5	10	2	10.0	1	45.0	3-0
Sep 10, 2011	OKLAHOMA	4	55	14	170	.241	51	163	.313	5	8	86	.907	5	85	.941	78	3	6	3	6.0	2	66.0	3-1
Sep 14, 2011	at Florida State	3	53	14	126	.310	48	118	.407	2	6	75	.920	1	59	.983	57	0	8	2	4.0	0	59.0	0-3
Sep 23, 2011	at Virginia Tech	3	43	21	136	.162	39	129	.302	1	5	65	.923	2	69	.971	52	3	8	1	7.0	3	51.0	3-0
Sep 25, 2011	at Virginia	3	41	12	113	.257	40	118	.339	3	5	58	.914	6	70	.914	43	0	6	2	3.0	1	47.0	3-0
Sep 30, 2011	WAKE FOREST	3	37	16	120	.175	34	123	.276	3	3	59	.949	4	68	.941	51	2	10	5	7.0	2	47.0	3-0
Oct 02, 2011	DUKE	3	38	20	126	.143	36	121	.298	2	2	69	.971	5	69	.928	55	2	4	1	4.0	1	44.0	3-0
Oct 07, 2011	at NC State	5	66	31	188	.186	60	199	.302	4	6	104	.942	7	100	.930	85	7	12	1	13.0	0	83.0	3-2
Oct 09, 2011	at North Carolina	5	80	21	249	.237	76	234	.325	4	6	115	.948	1	113	.991	108	5	22	4	16.0	3	100.0	2-3
Oct 14, 2011	CLEMSON	3	44	18	119	.218	42	118	.356	1	4	59	.932	2	70	.971	46	2	2	2	3.0	0	48.0	3-0
Oct 16, 2011	GEORGIA TECH	4	55	19	130	.277	51	128	.398	7	11	85	.871	5	83	.940	50	3	10	2	8.0	2	70.0	1-3
Oct 21, 2011	at Boston College	4	49	24	167	.150	45	161	.280	5	8	81	.901	3	86	.965	76	4	8	2	8.0	3	62.0	3-1
Oct 23, 2011	at Maryland	4	51	20	175	.177	41	174	.236	7	7	82	.915	3	93	.968	82	5	9	1	9.5	2	67.5	3-1
Oct 28, 2011	VIRGINIA	3	29	14	122	.123	26	120	.217	3	3	54	.944	6	68	.912	47	3	4	2	5.0	2	37.0	3-0
Oct 30, 2011	VIRGINIA TECH	3	39	8	111	.279	38	111	.342	4	8	60	.867	1	71	.986	43	1	8	1	5.0	1	48.0	3-0
Nov 04, 2011	NORTH CAROLINA	4	62	23	155	.252	60	153	.392	2	10	90	.889	5	92	.946	64	1	8	3	5.0	1	69.0	3-1
Nov 06, 2011	NC STATE	3	39	14	114	.219	38	115	.330	0	7	65	.892	2	70	.971	49	4	8	4	8.0	1	47.0	3-0
Nov 10, 2011	at Duke	3	28	19	121	.074	26	114	.228	1	4	45	.911	1	71	.986	46	2	9	1	6.5	0	35.5	3-0
Nov 12, 2011	at Wake Forest	4	54	26	156	.179	50	156	.321	4	4	82	.951	4	88	.955	77	4	4	2	6.0	0	64.0	3-1
Nov 18, 2011	at Georgia Tech	5	62	31	177	.175	56	174	.322	5	8	96	.917	4	100	.960	74	4	18	3	13.0	0	0.08	3-2
Nov 19, 2011	at Clemson	5	76	24	193	.269	75	195	.385	3	5	109	.954	2	94	.979	97	4	12	2	10.0	3	89.0	2-3
Nov 26, 2011	FLORIDA STATE	4	72	21	184	.277	66	175	.377	0	5	95	.947	2	99	.980	80	3	2	1	4.0	1	76.0	3-1
		105 1	1420	563	4250	-	1322		.316	93		2170	.916	105 2		.954		77	253	68	203.5	38	1716.5	
Miami		105 1	1567	449	4127	.271	1437	4001	.359	105	140	2448	.943	93 1	1983	.953	1956	46	341	66	216.5	17	1888.5	

Sets played: 105 Kills per set: 13.52 Assists per set: 12.59 Service aces per set: 0.89 Digs per set: 17.50 Blocks per set: 1.94 Points per set: 16.35 Ball handling errors per set: 0.36 Reception errors per set: 1.00



### 2011 University of Miami Volleyball Miami Team Match-by-Match Comparison (as of Nov 28, 2011) All matches



Date	Opponent	Score	Kills	Errors	TA	Hit%	Assists	SA	SE	RE	Digs	Blocks	BS	BA	BE	BHE
Aug 26, 2011	vs Jacksonvlle State	3-0	41 / 32	6 / 19	91 / 106	.385 / .123	39 / 28	6/6	6/8	6/6	49 / 39	6.0 / 2.5	1/0	10 / 5	1/2	0/1
Aug 27, 2011		3-0	49 / 40	8/16	113 / 111	.363 / .216	46 / 40	3/1	5/3	1/3	52 / 48	6.0 / 5.0	1/2	10/6	2/3	2/1
Aug 27, 2011	at LSU	3-2	55 / 64	26 / 26	198 / 207	.146 / .184	48 / 58	2/9	6 / 10	9/2	97 / 102	13.5 / 11.0	3/2	21 / 18	6/2	0/1
Sep 02, 2011	vs UC Santa Barbara	3-0	44 / 47	11 / 16	125 / 134	.264 / .231	38 / 44	3/1	3 / 10	1/3	61 / 62	8.0 / 6.0	3/1	10 / 10	2/3	1/2
Sep 03, 2011	vs Georgia	3-0	41 / 44	10 / 20	108 / 132	.287 / .182	35 / 40	5/2	1/11	2/5	54 / 51	6.0 / 7.0	0/1	12 / 12	2/5	0/0
Sep 03, 2011	at Pepperdine	3-1	62 / 61	17 / 23	186 / 196	.242 / .194	58 / 56	2/6	7/3	6/2	96 / 90	11.0 / 7.0	3/3	16/8	1/5	1/2
Sep 08, 2011	FLORIDA A&M	3-0	42 / 25	10 / 16	84 / 90	.381 / .100	38 / 25	9/1	8/6	1/9	36 / 31	8.0 / 4.0	1/1	14/6	0/1	0/2
Sep 09, 2011		3-0	46 / 34	13 / 17	123 / 122	.268 / .139	38 / 33	4/1	3/7	1/4	61 / 54	4.0 / 10.0	1/5	6/10	1/2	1/1
Sep 10, 2011	OKLAHOMA	3-1	62 / 55	15 / 14	169 / 170	.278 / .241	60 / 51	5/5	6/8	5/5	90 / 78	7.0 / 6.0	0/3	14/6	2/3	1/2
Sep 14, 2011	at Florida State	0-3	39 / 53	14 / 14	122 / 126	.205 / .310	36 / 48	1/2	4/6	2/1	50 / 57	4.0 / 4.0	0/0	8/8	0/2	0/0
Sep 23, 2011	at Virginia Tech	3-0	43 / 43	13 / 21	119 / 136	.252 / .162	39 / 39	2/1	4/5	1/2	59 / 52	9.0 / 7.0	2/3	14 / 8	0/1	2/3
Sep 25, 2011		3-0	50 / 41	9/12	106 / 113	.387 / .257	49 / 40	6/3	3/5	3/6	49 / 43	3.0 / 3.0	1/0	4/6	5/2	0/1
Sep 30, 2011	WAKÉ FOREST	3-0	49 / 37	12 / 16	115 / 120	.322 / .175	43 / 34	4/3	5/3	3 / 4	55 / 51	5.0 / 7.0	2/2	6/10	1/5	0/2
Oct 02, 2011	DUKE	3-0	48 / 38	18 / 20		.221 / .143	46 / 36	5/2	5/2	2/5	60 / 55	9.0 / 4.0	1/2	16/4	4/1	2/1
Oct 07, 2011	at NC State	3-2	62 / 66	25 / 31	185 / 188	.200 / .186	59 / 60	7/4	8/6	4/7	82 / 85	14.5 / 13.0	2/7	25 / 12	5/1	0/0
Oct 09, 2011	at North Carolina	2-3	84 / 80	26 / 21	237 / 249	.245 / .237	74 / 76	1/4	2/6	4/1	129 / 108	9.0 / 16.0	4/5	10 / 22	2/4	3/3
Oct 14, 2011	CLEMSON	3-0	49 / 44	8/18	110 / 119	.373 / .218	45 / 42	2/1	3/4	1/2	47 / 46	6.5 / 3.0	2/2	9/2	1/2	1/0
Oct 16, 2011	GEORGIA TECH	1-3	51 / 55	18 / 19	128 / 130	.258 / .277	49 / 51	5/7	6/11	7/5	48 / 50	8.0 / 8.0	3/3	10 / 10	6/2	0/2
Oct 21, 2011	at Boston College	3-1	53 / 49	20 / 24	151 / 167	.219 / .150	49 / 45	3/5	5/8	5/3	73 / 76	9.0 / 8.0	3 / 4	12/8	4/2	0/3
Oct 23, 2011	at Maryland	3-1	65 / 51	18 / 20	177 / 175	.266 / .177	61 / 41	3/7	3/7	7/3	94 / 82	6.0 / 9.5	2/5	8/9	0/1	1/2
Oct 28, 2011	VIRGINIA	3-0	49 / 29	14 / 14	121 / 122	.289 / .123	47 / 26	6/3	5/3	3/6	65 / 47	3.0 / 5.0	1/3	4/4	1/2	0/2
Oct 30, 2011	VIRGINIA TECH	3-0	55 / 39	13/8	117 / 111	.359 / .279	50 / 38	1/4	2/8	4/1	57 / 43	4.0 / 5.0	1/1	6/8	1/1	0/1
Nov 04, 2011	NORTH CAROLINA	3-1	61 / 62	18 / 23	154 / 155	.279 / .252	57 / 60	5/2	7/10	2/5	63 / 64	6.0 / 5.0	2/1	8/8	4/3	0/1
Nov 06, 2011	NC STATE	3-0	52 / 39	17/14	125 / 114	.280 / .219	50 / 38	2/0	6/7	0/2	57 / 49	5.0 / 8.0	2/4	6/8	1/4	1/1
Nov 10, 2011	at Duke	3-0	50 / 28	12 / 19	114 / 121	.333 / .074	45 / 26	1/1	2/4	1/1	65 / 46	5.0 / 6.5	1/2	8/9	0/1	0/0
Nov 12, 2011	at Wake Forest	3-1	63 / 54	15 / 26		.294 / .179	57 / 50	4/4	8/4	4/4	69 / 77	10.0 / 6.0	2/4	16/4	4/2	0/0
Nov 18, 2011	at Georgia Tech	3-2	64 / 62	21 / 31	166 / 177	.259 / .175	56 / 56	4/5	7/8	5/4	72 / 74	13.0 / 13.0	1/4	24 / 18	5/3	0/0
Nov 19, 2011	at Clemson	2-3	64 / 76	24 / 24	199 / 193	.201 / .269	57 / 75	2/3	6/5	3/2	88 / 97	7.0 / 10.0	0/4	14 / 12	1/2	1/3
Nov 26, 2011	FLORIDA STATE	3-1	74 / 72	18 / 21	185 / 184	.303 / .277	68 / 66	2/0	4/5	0/2	78 / 80	11.0 / 4.0	1/3	20 / 2	4/1	0/1

Note: Match totals are displayed in the format TEAM/OPPONENT for each category





### **INDIVIDUAL MATCH HIGHS**

	ATTACK DEDCENT (K E TA) minimum 12 killo
.700 (15- 1-20)	ATTACK PERCENT (K-E-TA) minimum 12 kills  Ali Becker at Duke (Nov 10, 2011)
.583 (16- 2-24)	Ali Becker at Boston College (Oct 21, 2011)
.545 (13- 1-22)	Ali Becker vs Virginia Tech (Oct 30, 2011)
.476 (12- 2-21)	Emani Sims vs North Carolina (Nov 04, 2011)
.476 (22- 2-42)	Ali Becker at North Carolina (Oct 09, 2011)
.469 (17- 2-32)	Alex Johnson vs Louisiana-Lafayette (Aug 27, 2011 in Baton Rouge, La.)
.458 (13- 2-24)	Emani Sims at Boston College (Oct 21, 2011)
.457 (16- 0-35)	Lane Carico at Wake Forest (Nov 12, 2011)
.457 (19- 3-35) .440 (12- 1-25)	Ali Becker at Georgia Tech (Nov 18, 2011) Ali Becker at Florida State (Sep 14, 2011)
.440 (12- 1-23)	, , ,
20 (20 4 61) 40	KILLS (K-E-TA) Lane Carico vs Florida State (Nov 26, 2011)
29 (29- 4-61) 4s 22 (22- 2-42) 5s	Ali Becker at North Carolina (Oct 09, 2011)
22 (22- 6-63) 5s	Lane Carico at North Carolina (Oct 09, 2011)
21 (21- 4-43) 4s	Alex Johnson at Pepperdine (Sep 03, 2011)
20 (20- 3-45) 4s	Lane Carico at Maryland (Oct 23, 2011)
19 (19- 4-39) 3s	Lane Carico vs Wake Forest (Sep 30, 2011)
19 (19- 5-59) 4s	Lane Carico vs Oklahoma (Sep 10, 2011)
19 (19- 3-35) 5s	Ali Becker at Georgia Tech (Nov 18, 2011)
17 (17- 3-40) 4s	Lane Carico vs North Carolina (Nov 04, 2011)
17 (17-10-53) 5s	Christine Williamson at LSU (Aug 27, 2011)
40 (40 4 00)	KILLS 3-SETS (K-E-TA)
19 (19- 4-39)	Lane Carico vs Wake Forest (Sep 30, 2011)
17 (17- 2-32)	Alex Johnson vs Louisiana-Lafayette (Aug 27, 2011 in Baton Rouge, La.)
15 (15- 1-20) 14 (14- 1-30)	Ali Becker at Duke (Nov 10, 2011) Lane Carico at Duke (Nov 10, 2011)
14 (14- 1-33)	Lane Carico vs Duke (Oct 02, 2011)
(	
29 (29- 4-61)	KILLS 4-SETS (K-E-TA) Lane Carico vs Florida State (Nov 26, 2011)
21 (21- 4-43)	Alex Johnson at Pepperdine (Sep 03, 2011)
20 (20- 3-45)	Lane Carico at Maryland (Oct 23, 2011)
19 (19- 5-59)	Lane Carico vs Oklahoma (Sep 10, 2011)
17 (17- 3-40)	Lane Carico vs North Carolina (Nov 04, 2011)
	KILLS 5-SETS (K-E-TA)
22 (22- 2-42)	Ali Becker at North Carolina (Oct 09, 2011)
22 (22- 6-63)	Lane Carico at North Carolina (Oct 09, 2011)
19 (19- 3-35)	Ali Becker at Georgia Tech (Nov 18, 2011)
17 (17-10-53)	Christine Williamson at LSU (Aug 27, 2011)
15 (15- 7-51)	Lane Carico at Georgia Tech (Nov 18, 2011)
	TOTAL ATTEMPTS (K-E-TA)
63 (22- 6-63) 5s	Lane Carico at North Carolina (Oct 09, 2011)
61 (29- 4-61) 4s	Lane Carico vs Florida State (Nov 26, 2011)
59 (19- 5-59) 4s	Lane Carico vs Oklahoma (Sep 10, 2011)
53 (17-10-53) 5s 51 (15- 7-51) 5s	Christine Williamson at LSU (Aug 27, 2011) Lane Carico at Georgia Tech (Nov 18, 2011)
49 (13- 8-49) 5s	Lane Carico at Clemson (Nov 19, 2011)
49 (15- 4-49) 5s	Lane Carico at NC State (Oct 07, 2011)
48 (13- 3-48) 4s	Lane Carico at Pepperdine (Sep 03, 2011)
45 (12- 3-45) 4s	Lane Carico at Boston College (Oct 21, 2011)
45 (11- 4-45) 5s	Lane Carico at LSU (Aug 27, 2011)
	TOTAL ATTEMPTS 3-SETS (K-E-TA)
39 (19- 4-39)	Lane Carico vs Wake Forest (Sep 30, 2011)
33 (11- 2-33)	Lane Carico vs Virginia (Oct 28, 2011)
33 (11- 2-33)	Lane Carico vs NC State (Nov 06, 2011)
33 (14- 1-33)	Lane Carico vs Duke (Oct 02, 2011)
32 (11- 1-32)	Lane Carico vs Auburn (Sep 09, 2011)
24/22 4 - 11	TOTAL ATTEMPTS 4-SETS (K-E-TA)
61 (29- 4-61)	Lane Carico vs Florida State (Nov 26, 2011)
59 (19- 5-59)	Lane Carico at Popperding (Sep 10, 2011)
48 (13- 3-48) 45 (12- 3-45)	Lane Carico at Pepperdine (Sep 03, 2011) Lane Carico at Boston College (Oct 21, 2011)
45 (12- 3-45) 45 (20- 3-45)	Lane Carico at Maryland (Oct 23, 2011)
-0 (20° 0 <del>-1</del> 0)	
62 (22 6 62)	TOTAL ATTEMPTS 5-SETS (K-E-TA) Lana Carico at North Carolina (Oct 09, 2011)
63 (22- 6-63) 53 (17-10-53)	Lane Carico at North Carolina (Oct 09, 2011) Christine Williamson at LSU (Aug 27, 2011)
55 (17-10-55)	Lane Carico at Georgia Tech (Nov 18, 2011)
49 (13- 8-49)	Lane Carico at Clemson (Nov 19, 2011)
49 (15- 4-49)	Lane Carico at NC State (Oct 07, 2011)
,	





POINTS	•

	<u>POINTS</u>
32.5 (29- 1- 2.5) 4s	Lane Carico vs Florida State (Nov 26, 2011)
23.5 (22- 0- 1.5) 5s	Ali Becker at North Carolina (Oct 09, 2011)
23.0 (22- 0- 1.0) 5s	Lane Carico at North Carolina (Oct 09, 2011)
23.0 (21- 1- 1.0) 4s	Alex Johnson at Pepperdine (Sep 03, 2011)
21.5 (19- 0- 2.5) 5s	Ali Becker at Georgia Tech (Nov 18, 2011)
	POINTS 3-SETS
20.0 (47.0.2.0)	
20.0 (17- 0- 3.0)	Alex Johnson vs Louisiana-Lafayette (Aug 27, 2011 in Baton Rouge, La.)
19.0 (19- 0- 0.0)	Lane Carico vs Wake Forest (Sep 30, 2011)
17.0 (15- 0- 2.0)	Ali Becker at Duke (Nov 10, 2011)
16.0 (14- 2- 0.0)	Lane Carico vs Duke (Oct 02, 2011)
15.5 (13- 0- 2.5)	Ali Becker at Virginia Tech (Sep 23, 2011)
	POINTS 4-SETS
32.5 (29- 1- 2.5)	Lane Carico vs Florida State (Nov 26, 2011)
23.0 (21- 1- 1.0)	Alex Johnson at Pepperdine (Sep 03, 2011)
23.0 (21- 1- 1.0) 21.5 (19- 1- 1.5)	Alex Johnson at Pepperdine (Sep 03, 2011) Lane Carico vs Oklahoma (Sep 10, 2011)
21.5 (19- 1- 1.5)	Lane Carico vs Oklahoma (Sep 10, 2011)
21.5 (19- 1- 1.5) 21.0 (20- 1- 0.0)	Lane Carico vs Oklahoma (Sep 10, 2011)  Lane Carico at Maryland (Oct 23, 2011)  Lane Carico vs North Carolina (Nov 04, 2011)
21.5 (19- 1- 1.5) 21.0 (20- 1- 0.0) 19.5 (17- 2- 0.5)	Lane Carico vs Oklahoma (Sep 10, 2011)  Lane Carico at Maryland (Oct 23, 2011)  Lane Carico vs North Carolina (Nov 04, 2011)  POINTS 5-SETS
21.5 (19- 1- 1.5) 21.0 (20- 1- 0.0) 19.5 (17- 2- 0.5) 23.5 (22- 0- 1.5)	Lane Carico vs Oklahoma (Sep 10, 2011)  Lane Carico at Maryland (Oct 23, 2011)  Lane Carico vs North Carolina (Nov 04, 2011)  POINTS 5-SETS  Ali Becker at North Carolina (Oct 09, 2011)
21.5 (19- 1- 1.5) 21.0 (20- 1- 0.0) 19.5 (17- 2- 0.5) 23.5 (22- 0- 1.5) 23.0 (22- 0- 1.0)	Lane Carico vs Oklahoma (Sep 10, 2011)  Lane Carico at Maryland (Oct 23, 2011)  Lane Carico vs North Carolina (Nov 04, 2011)  POINTS 5-SETS  Ali Becker at North Carolina (Oct 09, 2011)  Lane Carico at North Carolina (Oct 09, 2011)
21.5 (19- 1- 1.5) 21.0 (20- 1- 0.0) 19.5 (17- 2- 0.5) 23.5 (22- 0- 1.5) 23.0 (22- 0- 1.0) 21.5 (19- 0- 2.5)	Lane Carico vs Oklahoma (Sep 10, 2011) Lane Carico at Maryland (Oct 23, 2011) Lane Carico vs North Carolina (Nov 04, 2011)  POINTS 5-SETS  Ali Becker at North Carolina (Oct 09, 2011) Lane Carico at North Carolina (Oct 09, 2011) Ali Becker at Georgia Tech (Nov 18, 2011)
21.5 (19- 1- 1.5) 21.0 (20- 1- 0.0) 19.5 (17- 2- 0.5) 23.5 (22- 0- 1.5) 23.0 (22- 0- 1.0)	Lane Carico vs Oklahoma (Sep 10, 2011)  Lane Carico at Maryland (Oct 23, 2011)  Lane Carico vs North Carolina (Nov 04, 2011)  POINTS 5-SETS  Ali Becker at North Carolina (Oct 09, 2011)  Lane Carico at North Carolina (Oct 09, 2011)



**ASSISTS** 



00 (5-)	Madia Callanthar at North Carallan (2004)
60 (5s)	Katie Gallagher at North Carolina (Oct 09, 2011)
56 (4s)	Katie Gallagher vs Florida State (Nov 26, 2011)
53 (4s)	Katie Gallagher vs North Carolina (Nov 04, 2011)
52 (4s)	Katie Gallagher at Wake Forest (Nov 12, 2011)
51 (5s)	Katie Gallagher at NC State (Oct 07, 2011)
01 (00)	Traile Gallagrier at 116 State (Set 67, 2011)
	ASSISTS 3-SETS
43	Katie Gallagher vs NC State (Nov 06, 2011)
42	Nrithya Sundararaman vs Virginia (Oct 28, 2011)
39	Katie Gallagher at Virginia (Sep 25, 2011)
39	Katie Gallagher vs Virginia Tech (Oct 30, 2011)
39	Katie Gallagher vs Clemson (Oct 14, 2011)
	ASSISTS 4-SETS
50	
56	Katie Gallagher vs Florida State (Nov 26, 2011)
53	Katie Gallagher vs North Carolina (Nov 04, 2011)
52	Katie Gallagher at Wake Forest (Nov 12, 2011)
51	Katie Gallagher at Pepperdine (Sep 03, 2011)
49	Katie Gallagher at Maryland (Oct 23, 2011)
	tallo Callagilo. at marylana (Cot 20, 20 · · )
	ASSISTS 5-SETS
60	Katie Gallagher at North Carolina (Oct 09, 2011)
51	Katie Gallagher at NC State (Oct 07, 2011)
47	Katie Gallagher at Clemson (Nov 19, 2011)
40	Katie Gallagher at LSU (Aug 27, 2011)
40	Katie Gallagher at Georgia Tech (Nov 18, 2011)
	DIGS
22 (50)	
32 (5s)	Ryan Shaffer at North Carolina (Oct 09, 2011)
30 (5s)	Ryan Shaffer at LSU (Aug 27, 2011)
26 (4s)	Lane Carico at Maryland (Oct 23, 2011)
26 (4s)	Ryan Shaffer at Pepperdine (Sep 03, 2011)
24 (5s)	Lane Carico at NC State (Oct 07, 2011)
,	
	<u>DIGS 3-SETS</u>
19	Ryan Shaffer vs Virginia (Oct 28, 2011)
19	Ryan Shaffer vs Auburn (Sep 09, 2011)
17	Lane Carico at Virginia Tech (Sep 23, 2011)
16	Lane Carico at Florida State (Sep 14, 2011)
15	Ryan Shaffer vs Georgia (Sep 03, 2011 in Malibu, CA)
10	Nyan anana va adanga (aap aa, 2011 in Maiiba, 671)
	<u>DIGS 4-SETS</u>
26	Lane Carico at Maryland (Oct 23, 2011)
26	Ryan Shaffer at Pepperdine (Sep 03, 2011)
20	Ryan Shaffer at Boston College (Oct 21, 2011)
20	Lane Carico at Pepperdine (Sep 03, 2011)
19	Katie Gallagher at Maryland (Oct 23, 2011)
	DIGS 5-SETS
32	Ryan Shaffer at North Carolina (Oct 09, 2011)
	Ryan Shaffer at LSU (Aug 27, 2011)
30	, ,
24	Ryan Shaffer at Clemson (Nov 19, 2011)
24	Lane Carico at NC State (Oct 07, 2011)
23	Lane Carico at North Carolina (Oct 09, 2011)
	ACES
•	
6	Ryan Shaffer vs Florida A&M (Sep 08, 2011)
4	Lane Carico vs Jacksonvlle State (Aug 26, 2011 in Baton Rouge, La.)
3	Alex Johnson at NC State (Oct 07, 2011)
2	Taylor Hollins at NC State (Oct 07, 2011)
2	Lane Carico vs Duke (Oct 02, 2011)
_	· · · · · · · · · · · · · · · · · · ·
	BLOCKS (BS-BA)
9 ( 3- 6)	Emani Sims at LSU (Aug 27, 2011)
9 (1-8)	Emani Sims vs Florida State (Nov 26, 2011)
8 (1-7)	Ali Becker at NC State (Oct 07, 2011)
7 (0-7)	Emani Sims at Georgia Tech (Nov 18, 2011)
6 (2-4)	
	Ali Becker vs UC Santa Barbara (Sep 02, 2011 in Malibu, CA)
6 (1-5)	Ali Becker at Pepperdine (Sep 03, 2011)
6 (0-6)	Alex Johnson at NC State (Oct 07, 2011)
5 ( 2- 3)	Ali Becker at Wake Forest (Nov 12, 2011)
5 ( 1- 4)	Alex Johnson vs Louisiana-Lafayette (Aug 27, 2011 in Baton Rouge, La.)
5 ( 0- 5)	Ali Becker vs Duke (Oct 02, 2011)
- ()	,





### **TEAM MATCH HIGHS**

### ATTACK PERCENT (K-E-TA)

007 (50 0 400)	ATTACK PERCENT (K-E-TA)
.387 (50- 9-106)	at Virginia (Sep 25, 2011)
.385 (41- 6- 91)	vs Jacksonvlle State (Aug 26, 2011 in Baton Rouge, La.)
.381 (42-10- 84)	vs Florida A&M (Sep 08, 2011)
.373 (49- 8-110)	vs Clemson (Oct 14, 2011)
.363 (49- 8-113)	vs Louisiana-Lafayette (Aug 27, 2011 in Baton Rouge, La.)
.359 (55-13-117)	vs Virginia Tech (Oct 30, 2011)
.333 (50-12-114)	at Duke (Nov 10, 2011)
.322 (49-12-115)	vs Wake Forest (Sep 30, 2011)
.303 (74-18-185)	vs Florida State (Nov 26, 2011)
.294 (63-15-163)	at Wake Forest (Nov 12, 2011)
	KILLS (K-E-TA)
84 (84-26-237) 5s	at North Carolina (Oct 09, 2011)
74 (74-18-185) 4s	vs Florida State (Nov 26, 2011)
65 (65-18-177) 4s	at Maryland (Oct 23, 2011)
64 (64-21-166) 5s	at Georgia Tech (Nov 18, 2011)
64 (64-24-199) 5s	at Clemson (Nov 19, 2011)
63 (63-15-163) 4s	at Wake Forest (Nov 12, 2011)
62 (62-17-186) 4s	at Pepperdine (Sep 03, 2011)
62 (62-15-169) 4s	vs Oklahoma (Sep 10, 2011)
62 (62-25-185) 5s	at NC State (Oct 07, 2011)
61 (61-18-154) 4s	vs North Carolina (Nov 04, 2011)
0. (0. 10.10.1)	,
( 10 11-)	KILLS 3-SETS (K-E-TA)
55 (55-13-117)	vs Virginia Tech (Oct 30, 2011)
52 (52-17-125)	vs NC State (Nov 06, 2011)
50 (50-12-114)	at Duke (Nov 10, 2011)
50 (50- 9-106)	at Virginia (Sep 25, 2011)
49 (49- 8-113)	vs Louisiana-Lafayette (Aug 27, 2011 in Baton Rouge, La.)
	KILLS 4-SETS (K-E-TA)
74 (74-18-185)	vs Florida State (Nov 26, 2011)
65 (65-18-177)	at Maryland (Oct 23, 2011)
63 (63-15-163)	at Wake Forest (Nov 12, 2011)
62 (62-15-169)	vs Oklahoma (Sep 10, 2011)
62 (62-17-186)	at Pepperdine (Sep 03, 2011)
()	
04 (04 00 007)	KILLS 5-SETS (K-E-TA)
84 (84-26-237)	at North Carolina (Oct 09, 2011)
64 (64-24-199)	at Clemson (Nov 19, 2011)
64 (64-21-166)	at Georgia Tech (Nov 18, 2011)
62 (62-25-185)	at NC State (Oct 07, 2011)
55 (55-26-198)	at LSU (Aug 27, 2011)
55 (55-26-196)	at LSU (Aug 27, 2011)  TOTAL ATTEMPTS (K-E-TA)
237 (84-26-237) 5s	
,	TOTAL ATTEMPTS (K-E-TA)
237 (84-26-237) 5s	at North Carolina (Oct 09, 2011) at Clemson (Nov 19, 2011)
237 (84-26-237) 5s 199 (64-24-199) 5s	TOTAL ATTEMPTS (K-E-TA) at North Carolina (Oct 09, 2011)
237 (84-26-237) 5s 199 (64-24-199) 5s 198 (55-26-198) 5s	TOTAL ATTEMPTS (K-E-TA) at North Carolina (Oct 09, 2011) at Clemson (Nov 19, 2011) at LSU (Aug 27, 2011)
237 (84-26-237) 5s 199 (64-24-199) 5s 198 (55-26-198) 5s 186 (62-17-186) 4s	TOTAL ATTEMPTS (K-E-TA) at North Carolina (Oct 09, 2011) at Clemson (Nov 19, 2011) at LSU (Aug 27, 2011) at Pepperdine (Sep 03, 2011)
237 (84-26-237) 5s 199 (64-24-199) 5s 198 (55-26-198) 5s 186 (62-17-186) 4s 185 (62-25-185) 5s	TOTAL ATTEMPTS (K-E-TA) at North Carolina (Oct 09, 2011) at Clemson (Nov 19, 2011) at LSU (Aug 27, 2011) at Pepperdine (Sep 03, 2011) at NC State (Oct 07, 2011)
237 (84-26-237) 5s 199 (64-24-199) 5s 198 (55-26-198) 5s 186 (62-17-186) 4s 185 (62-25-185) 5s 185 (74-18-185) 4s	TOTAL ATTEMPTS (K-E-TA) at North Carolina (Oct 09, 2011) at Clemson (Nov 19, 2011) at LSU (Aug 27, 2011) at Pepperdine (Sep 03, 2011) at NC State (Oct 07, 2011) vs Florida State (Nov 26, 2011)
237 (84-26-237) 5s 199 (64-24-199) 5s 198 (55-26-198) 5s 186 (62-17-186) 4s 185 (62-25-185) 5s 185 (74-18-185) 4s 177 (65-18-177) 4s	TOTAL ATTEMPTS (K-E-TA) at North Carolina (Oct 09, 2011) at Clemson (Nov 19, 2011) at LSU (Aug 27, 2011) at Pepperdine (Sep 03, 2011) at NC State (Oct 07, 2011) vs Florida State (Nov 26, 2011) at Maryland (Oct 23, 2011)
237 (84-26-237) 5s 199 (64-24-199) 5s 198 (55-26-198) 5s 186 (62-17-186) 4s 185 (62-25-185) 5s 185 (74-18-185) 4s 177 (65-18-177) 4s 169 (62-15-169) 4s	TOTAL ATTEMPTS (K-E-TA) at North Carolina (Oct 09, 2011) at Clemson (Nov 19, 2011) at LSU (Aug 27, 2011) at Pepperdine (Sep 03, 2011) at NC State (Oct 07, 2011) vs Florida State (Nov 26, 2011) at Maryland (Oct 23, 2011) vs Oklahoma (Sep 10, 2011)
237 (84-26-237) 5s 199 (64-24-199) 5s 198 (55-26-198) 5s 186 (62-17-186) 4s 185 (62-25-185) 5s 185 (74-18-185) 4s 177 (65-18-177) 4s 169 (62-15-169) 4s 166 (64-21-166) 5s	TOTAL ATTEMPTS (K-E-TA) at North Carolina (Oct 09, 2011) at Clemson (Nov 19, 2011) at LSU (Aug 27, 2011) at Pepperdine (Sep 03, 2011) at NC State (Oct 07, 2011) vs Florida State (Nov 26, 2011) at Maryland (Oct 23, 2011) vs Oklahoma (Sep 10, 2011) at Georgia Tech (Nov 18, 2011) at Wake Forest (Nov 12, 2011)
237 (84-26-237) 5s 199 (64-24-199) 5s 198 (55-26-198) 5s 186 (62-17-186) 4s 185 (62-25-185) 5s 185 (74-18-185) 4s 177 (65-18-177) 4s 169 (62-15-169) 4s 166 (64-21-166) 5s 163 (63-15-163) 4s	TOTAL ATTEMPTS (K-E-TA)  at North Carolina (Oct 09, 2011)  at Clemson (Nov 19, 2011)  at LSU (Aug 27, 2011)  at Pepperdine (Sep 03, 2011)  at NC State (Oct 07, 2011)  vs Florida State (Nov 26, 2011)  at Maryland (Oct 23, 2011)  vs Oklahoma (Sep 10, 2011)  at Georgia Tech (Nov 18, 2011)  at Wake Forest (Nov 12, 2011)
237 (84-26-237) 5s 199 (64-24-199) 5s 198 (55-26-198) 5s 186 (62-17-186) 4s 185 (62-25-185) 5s 185 (74-18-185) 4s 177 (65-18-177) 4s 169 (62-15-169) 4s 166 (64-21-166) 5s 163 (63-15-163) 4s	TOTAL ATTEMPTS (K-E-TA)  at North Carolina (Oct 09, 2011)  at Clemson (Nov 19, 2011)  at LSU (Aug 27, 2011)  at Pepperdine (Sep 03, 2011)  at NC State (Oct 07, 2011)  vs Florida State (Nov 26, 2011)  at Maryland (Oct 23, 2011)  vs Oklahoma (Sep 10, 2011)  at Georgia Tech (Nov 18, 2011)  at Wake Forest (Nov 12, 2011)  TOTAL ATTEMPTS 3-SETS (K-E-TA)  vs Duke (Oct 02, 2011)
237 (84-26-237) 5s 199 (64-24-199) 5s 198 (55-26-198) 5s 186 (62-17-186) 4s 185 (62-25-185) 5s 185 (74-18-185) 4s 177 (65-18-177) 4s 169 (62-15-169) 4s 166 (64-21-166) 5s 163 (63-15-163) 4s 136 (48-18-136) 125 (52-17-125)	TOTAL ATTEMPTS (K-E-TA)  at North Carolina (Oct 09, 2011)  at Clemson (Nov 19, 2011)  at LSU (Aug 27, 2011)  at Pepperdine (Sep 03, 2011)  at NC State (Oct 07, 2011)  vs Florida State (Nov 26, 2011)  at Maryland (Oct 23, 2011)  vs Oklahoma (Sep 10, 2011)  at Georgia Tech (Nov 18, 2011)  at Wake Forest (Nov 12, 2011)  TOTAL ATTEMPTS 3-SETS (K-E-TA)  vs Duke (Oct 02, 2011)  vs NC State (Nov 06, 2011)
237 (84-26-237) 5s 199 (64-24-199) 5s 198 (55-26-198) 5s 186 (62-17-186) 4s 185 (62-25-185) 5s 185 (74-18-185) 4s 177 (65-18-177) 4s 169 (62-15-169) 4s 166 (64-21-166) 5s 163 (63-15-163) 4s 136 (48-18-136) 125 (52-17-125) 125 (44-11-125)	TOTAL ATTEMPTS (K-E-TA)  at North Carolina (Oct 09, 2011)  at Clemson (Nov 19, 2011)  at LSU (Aug 27, 2011)  at Pepperdine (Sep 03, 2011)  at NC State (Oct 07, 2011)  vs Florida State (Nov 26, 2011)  at Maryland (Oct 23, 2011)  vs Oklahoma (Sep 10, 2011)  at Georgia Tech (Nov 18, 2011)  at Wake Forest (Nov 12, 2011)  TOTAL ATTEMPTS 3-SETS (K-E-TA)  vs Duke (Oct 02, 2011)  vs NC State (Nov 06, 2011)  vs UC Santa Barbara (Sep 02, 2011 in Malibu, CA)
237 (84-26-237) 5s 199 (64-24-199) 5s 198 (55-26-198) 5s 186 (62-17-186) 4s 185 (62-25-185) 5s 185 (74-18-185) 4s 177 (65-18-177) 4s 169 (62-15-169) 4s 166 (64-21-166) 5s 163 (63-15-163) 4s 136 (48-18-136) 125 (52-17-125) 125 (44-11-125) 123 (46-13-123)	TOTAL ATTEMPTS (K-E-TA)  at North Carolina (Oct 09, 2011)  at Clemson (Nov 19, 2011)  at LSU (Aug 27, 2011)  at Pepperdine (Sep 03, 2011)  at NC State (Oct 07, 2011)  vs Florida State (Nov 26, 2011)  at Maryland (Oct 23, 2011)  vs Oklahoma (Sep 10, 2011)  at Georgia Tech (Nov 18, 2011)  at Wake Forest (Nov 18, 2011)  vs Duke (Oct 02, 2011)  vs Duke (Oct 02, 2011)  vs NC State (Nov 06, 2011)  vs UC Santa Barbara (Sep 02, 2011 in Malibu, CA)  vs Auburn (Sep 09, 2011)
237 (84-26-237) 5s 199 (64-24-199) 5s 198 (55-26-198) 5s 186 (62-17-186) 4s 185 (62-25-185) 5s 185 (74-18-185) 4s 177 (65-18-177) 4s 169 (62-15-169) 4s 166 (64-21-166) 5s 163 (63-15-163) 4s 136 (48-18-136) 125 (52-17-125) 125 (44-11-125)	TOTAL ATTEMPTS (K-E-TA)  at North Carolina (Oct 09, 2011)  at Clemson (Nov 19, 2011)  at LSU (Aug 27, 2011)  at Pepperdine (Sep 03, 2011)  at NC State (Oct 07, 2011)  vs Florida State (Nov 26, 2011)  at Maryland (Oct 23, 2011)  vs Oklahoma (Sep 10, 2011)  at Georgia Tech (Nov 18, 2011)  at Wake Forest (Nov 12, 2011)  TOTAL ATTEMPTS 3-SETS (K-E-TA)  vs Duke (Oct 02, 2011)  vs NC State (Nov 06, 2011)  vs UC Santa Barbara (Sep 02, 2011 in Malibu, CA)
237 (84-26-237) 5s 199 (64-24-199) 5s 198 (55-26-198) 5s 186 (62-17-186) 4s 185 (62-25-185) 5s 185 (74-18-185) 4s 177 (65-18-177) 4s 169 (62-15-169) 4s 166 (64-21-166) 5s 163 (63-15-163) 4s 136 (48-18-136) 125 (52-17-125) 125 (44-11-125) 123 (46-13-123)	TOTAL ATTEMPTS (K-E-TA)  at North Carolina (Oct 09, 2011)  at Clemson (Nov 19, 2011)  at LSU (Aug 27, 2011)  at Pepperdine (Sep 03, 2011)  at NC State (Oct 07, 2011)  vs Florida State (Nov 26, 2011)  at Maryland (Oct 23, 2011)  vs Oklahoma (Sep 10, 2011)  at Georgia Tech (Nov 18, 2011)  at Wake Forest (Nov 18, 2011)  vs Duke (Oct 02, 2011)  vs Duke (Oct 02, 2011)  vs NC State (Nov 06, 2011)  vs UC Santa Barbara (Sep 02, 2011 in Malibu, CA)  vs Auburn (Sep 09, 2011)
237 (84-26-237) 5s 199 (64-24-199) 5s 198 (55-26-198) 5s 186 (62-17-186) 4s 185 (62-25-185) 5s 185 (74-18-185) 4s 177 (65-18-177) 4s 169 (62-15-169) 4s 166 (64-21-166) 5s 163 (63-15-163) 4s 136 (48-18-136) 125 (52-17-125) 125 (44-11-125) 123 (46-13-123)	TOTAL ATTEMPTS (K-E-TA)  at North Carolina (Oct 09, 2011)  at Clemson (Nov 19, 2011)  at LSU (Aug 27, 2011)  at Pepperdine (Sep 03, 2011)  at NC State (Oct 07, 2011)  vs Florida State (Nov 26, 2011)  at Maryland (Oct 23, 2011)  vs Oklahoma (Sep 10, 2011)  at Georgia Tech (Nov 18, 2011)  at Wake Forest (Nov 12, 2011)  TOTAL ATTEMPTS 3-SETS (K-E-TA)  vs Duke (Oct 02, 2011)  vs NC State (Nov 06, 2011)  vs UC Santa Barbara (Sep 02, 2011 in Malibu, CA)  vs Auburn (Sep 09, 2011)  at Florida State (Sep 14, 2011)
237 (84-26-237) 5s 199 (64-24-199) 5s 198 (55-26-198) 5s 186 (62-17-186) 4s 185 (62-25-185) 5s 185 (74-18-185) 4s 177 (65-18-177) 4s 169 (62-15-169) 4s 166 (64-21-166) 5s 163 (63-15-163) 4s 136 (48-18-136) 125 (52-17-125) 125 (44-11-125) 123 (46-13-123) 122 (39-14-122)	TOTAL ATTEMPTS (K-E-TA)  at North Carolina (Oct 09, 2011)  at Clemson (Nov 19, 2011)  at LSU (Aug 27, 2011)  at Pepperdine (Sep 03, 2011)  at NC State (Oct 07, 2011)  vs Florida State (Nov 26, 2011)  at Maryland (Oct 23, 2011)  vs Oklahoma (Sep 10, 2011)  at Georgia Tech (Nov 18, 2011)  at Wake Forest (Nov 12, 2011)  TOTAL ATTEMPTS 3-SETS (K-E-TA)  vs Duke (Oct 02, 2011)  vs NC State (Nov 06, 2011)  vs NC State (Nov 06, 2011)  vs UC Santa Barbara (Sep 02, 2011 in Malibu, CA)  vs Auburn (Sep 09, 2011)  at Florida State (Sep 14, 2011)
237 (84-26-237) 5s 199 (64-24-199) 5s 198 (55-26-198) 5s 186 (62-17-186) 4s 185 (62-25-185) 5s 185 (74-18-185) 4s 177 (65-18-177) 4s 169 (62-15-169) 4s 166 (64-21-166) 5s 163 (63-15-163) 4s 136 (48-18-136) 125 (52-17-125) 125 (44-11-125) 123 (46-13-123) 122 (39-14-122) 186 (62-17-186)	TOTAL ATTEMPTS (K-E-TA)  at North Carolina (Oct 09, 2011)  at Clemson (Nov 19, 2011)  at LSU (Aug 27, 2011)  at Pepperdine (Sep 03, 2011)  at NC State (Oct 07, 2011)  vs Florida State (Nov 26, 2011)  at Maryland (Oct 23, 2011)  vs Oklahoma (Sep 10, 2011)  at Georgia Tech (Nov 18, 2011)  at Wake Forest (Nov 12, 2011)  TOTAL ATTEMPTS 3-SETS (K-E-TA)  vs Duke (Oct 02, 2011)  vs NC State (Nov 06, 2011)  vs UC Santa Barbara (Sep 02, 2011 in Malibu, CA)  vs Auburn (Sep 09, 2011)  at Florida State (Sep 14, 2011)  TOTAL ATTEMPTS 4-SETS (K-E-TA)  at Pepperdine (Sep 03, 2011)
237 (84-26-237) 5s 199 (64-24-199) 5s 198 (55-26-198) 5s 186 (62-17-186) 4s 185 (62-25-185) 5s 185 (74-18-185) 4s 177 (65-18-177) 4s 169 (62-15-169) 4s 166 (64-21-166) 5s 163 (63-15-163) 4s 136 (48-18-136) 125 (52-17-125) 125 (44-11-125) 123 (46-13-123) 122 (39-14-122) 186 (62-17-186) 185 (74-18-185)	TOTAL ATTEMPTS (K-E-TA)  at North Carolina (Oct 09, 2011)  at Clemson (Nov 19, 2011)  at LSU (Aug 27, 2011)  at Pepperdine (Sep 03, 2011)  at NC State (Oct 07, 2011)  vs Florida State (Nov 26, 2011)  at Maryland (Oct 23, 2011)  vs Oklahoma (Sep 10, 2011)  at Georgia Tech (Nov 18, 2011)  at Wake Forest (Nov 12, 2011)  TOTAL ATTEMPTS 3-SETS (K-E-TA)  vs Duke (Oct 02, 2011)  vs NC State (Nov 06, 2011)  vs UC Santa Barbara (Sep 02, 2011 in Malibu, CA)  vs Auburn (Sep 09, 2011)  at Florida State (Sep 14, 2011)  TOTAL ATTEMPTS 4-SETS (K-E-TA)  at Pepperdine (Sep 03, 2011)  vs Florida State (Nov 26, 2011)
237 (84-26-237) 5s 199 (64-24-199) 5s 198 (55-26-198) 5s 186 (62-17-186) 4s 185 (62-25-185) 5s 185 (74-18-185) 4s 177 (65-18-177) 4s 169 (62-15-169) 4s 166 (64-21-166) 5s 163 (63-15-163) 4s  136 (48-18-136) 125 (52-17-125) 125 (44-11-125) 123 (46-13-123) 122 (39-14-122)  186 (62-17-186) 185 (74-18-185) 177 (65-18-177)	TOTAL ATTEMPTS (K-E-TA)  at North Carolina (Oct 09, 2011)  at Clemson (Nov 19, 2011)  at LSU (Aug 27, 2011)  at Pepperdine (Sep 03, 2011)  at NC State (Oct 07, 2011)  vs Florida State (Nov 26, 2011)  at Maryland (Oct 23, 2011)  vs Oklahoma (Sep 10, 2011)  at Georgia Tech (Nov 18, 2011)  at Wake Forest (Nov 12, 2011)  TOTAL ATTEMPTS 3-SETS (K-E-TA)  vs Duke (Oct 02, 2011)  vs NC State (Nov 06, 2011)  vs UC Santa Barbara (Sep 02, 2011 in Malibu, CA)  vs Auburn (Sep 09, 2011)  at Florida State (Sep 14, 2011)  TOTAL ATTEMPTS 4-SETS (K-E-TA)  at Pepperdine (Sep 03, 2011)  vs Florida State (Nov 26, 2011)  at Maryland (Oct 23, 2011)
237 (84-26-237) 5s 199 (64-24-199) 5s 198 (55-26-198) 5s 186 (62-17-186) 4s 185 (62-25-185) 5s 185 (74-18-185) 4s 177 (65-18-177) 4s 169 (62-15-169) 4s 166 (64-21-166) 5s 163 (63-15-163) 4s  136 (48-18-136) 125 (52-17-125) 125 (44-11-125) 123 (46-13-123) 122 (39-14-122)  186 (62-17-186) 185 (74-18-185) 177 (65-18-177) 169 (62-15-169)	TOTAL ATTEMPTS (K-E-TA)  at North Carolina (Oct 09, 2011)  at Clemson (Nov 19, 2011)  at LSU (Aug 27, 2011)  at Pepperdine (Sep 03, 2011)  at NC State (Oct 07, 2011)  vs Florida State (Nov 26, 2011)  at Maryland (Oct 23, 2011)  vs Oklahoma (Sep 10, 2011)  at Georgia Tech (Nov 18, 2011)  at Wake Forest (Nov 12, 2011)  vs Duke (Oct 02, 2011)  vs NC State (Nov 06, 2011)  vs NC State (Nov 06, 2011)  vs UC Santa Barbara (Sep 02, 2011 in Malibu, CA)  vs Auburn (Sep 09, 2011)  at Florida State (Sep 14, 2011)  TOTAL ATTEMPTS 4-SETS (K-E-TA)  at Pepperdine (Sep 03, 2011)  vs Florida State (Nov 26, 2011)  vs Florida State (Nov 26, 2011)  at Maryland (Oct 23, 2011)  vs Oklahoma (Sep 10, 2011)  at Wake Forest (Nov 12, 2011)
237 (84-26-237) 5s 199 (64-24-199) 5s 198 (55-26-198) 5s 186 (62-17-186) 4s 185 (62-25-185) 5s 185 (74-18-185) 4s 177 (65-18-177) 4s 169 (62-15-169) 4s 166 (64-21-166) 5s 163 (63-15-163) 4s 136 (48-18-136) 125 (52-17-125) 125 (44-11-125) 123 (46-13-123) 122 (39-14-122) 186 (62-17-186) 185 (74-18-185) 177 (65-18-177) 169 (62-15-169) 163 (63-15-163)	TOTAL ATTEMPTS (K-E-TA)  at North Carolina (Oct 09, 2011) at Clemson (Nov 19, 2011) at LSU (Aug 27, 2011) at Pepperdine (Sep 03, 2011) at NC State (Oct 07, 2011) vs Florida State (Nov 26, 2011) at Maryland (Oct 23, 2011) vs Oklahoma (Sep 10, 2011) at Wake Forest (Nov 18, 2011)  TOTAL ATTEMPTS 3-SETS (K-E-TA) vs Duke (Oct 02, 2011) vs NC State (Nov 06, 2011) vs NC State (Nov 06, 2011) at Florida State (Sep 09, 2011) at Florida State (Sep 14, 2011)  TOTAL ATTEMPTS 4-SETS (K-E-TA) at Pepperdine (Sep 03, 2011) vs Florida State (Nov 26, 2011) vs Florida State (Nov 26, 2011) vs Oklahoma (Sep 10, 2011) vs Oklahoma (Sep 10, 2011) at Wake Forest (Nov 12, 2011)
237 (84-26-237) 5s 199 (64-24-199) 5s 198 (55-26-198) 5s 186 (62-17-186) 4s 185 (62-25-185) 5s 185 (74-18-185) 4s 177 (65-18-177) 4s 169 (62-15-169) 4s 166 (64-21-166) 5s 163 (63-15-163) 4s 136 (48-18-136) 125 (52-17-125) 125 (44-11-125) 123 (46-13-123) 122 (39-14-122) 186 (62-17-186) 185 (74-18-185) 177 (65-18-177) 169 (62-15-169) 163 (63-15-163)	TOTAL ATTEMPTS (K-E-TA) at North Carolina (Oct 09, 2011) at Clemson (Nov 19, 2011) at LSU (Aug 27, 2011) at Pepperdine (Sep 03, 2011) at NC State (Oct 07, 2011) vs Florida State (Nov 26, 2011) at Maryland (Oct 23, 2011) vs Oklahoma (Sep 10, 2011) at Wake Forest (Nov 18, 2011) at Wake Forest (Nov 12, 2011)  TOTAL ATTEMPTS 3-SETS (K-E-TA) vs Duke (Oct 02, 2011) vs UC Santa Barbara (Sep 02, 2011 in Malibu, CA) vs Auburn (Sep 09, 2011) at Florida State (Sep 14, 2011)  TOTAL ATTEMPTS 4-SETS (K-E-TA) at Pepperdine (Sep 03, 2011) vs Florida State (Nov 26, 2011) at Maryland (Oct 23, 2011) vs Oklahoma (Sep 10, 2011) at Wake Forest (Nov 12, 2011)  TOTAL ATTEMPTS 5-SETS (K-E-TA) at North Carolina (Oct 09, 2011)
237 (84-26-237) 5s 199 (64-24-199) 5s 198 (55-26-198) 5s 186 (62-17-186) 4s 185 (62-25-185) 5s 185 (74-18-185) 4s 177 (65-18-177) 4s 169 (62-15-169) 4s 166 (64-21-166) 5s 163 (63-15-163) 4s  136 (48-18-136) 125 (52-17-125) 125 (44-11-125) 123 (46-13-123) 122 (39-14-122)  186 (62-17-186) 185 (74-18-185) 177 (65-18-177) 169 (62-15-169) 163 (63-15-163)  237 (84-26-237) 199 (64-24-199)	TOTAL ATTEMPTS (K-E-TA)  at North Carolina (Oct 09, 2011)  at Clemson (Nov 19, 2011)  at LSU (Aug 27, 2011)  at Pepperdine (Sep 03, 2011)  at NC State (Oct 07, 2011)  vs Florida State (Nov 26, 2011)  at Maryland (Oct 23, 2011)  vs Oklahoma (Sep 10, 2011)  at Georgia Tech (Nov 18, 2011)  at Wake Forest (Nov 12, 2011)  TOTAL ATTEMPTS 3-SETS (K-E-TA)  vs Duke (Oct 02, 2011)  vs UC Santa Barbara (Sep 02, 2011 in Malibu, CA)  vs Auburn (Sep 09, 2011)  at Florida State (Sep 14, 2011)  TOTAL ATTEMPTS 4-SETS (K-E-TA)  at Pepperdine (Sep 03, 2011)  vs Florida State (Nov 26, 2011)  at Maryland (Oct 23, 2011)  vs Oklahoma (Sep 10, 2011)  at Wake Forest (Nov 12, 2011)
237 (84-26-237) 5s 199 (64-24-199) 5s 198 (55-26-198) 5s 186 (62-17-186) 4s 185 (62-25-185) 5s 185 (74-18-185) 4s 177 (65-18-177) 4s 169 (62-15-169) 4s 166 (64-21-166) 5s 163 (63-15-163) 4s  136 (48-18-136) 125 (52-17-125) 125 (44-11-125) 123 (46-13-123) 122 (39-14-122)  186 (62-17-186) 185 (74-18-185) 177 (65-18-177) 169 (62-15-169) 163 (63-15-163)  237 (84-26-237) 199 (64-24-199) 198 (55-26-198)	TOTAL ATTEMPTS (K-E-TA)  at North Carolina (Oct 09, 2011)  at Clemson (Nov 19, 2011)  at LSU (Aug 27, 2011)  at Pepperdine (Sep 03, 2011)  at NC State (Oct 07, 2011)  vs Florida State (Nov 26, 2011)  at Maryland (Oct 23, 2011)  vs Oklahoma (Sep 10, 2011)  at Georgia Tech (Nov 18, 2011)  at Wake Forest (Nov 12, 2011)  TOTAL ATTEMPTS 3-SETS (K-E-TA)  vs Duke (Oct 02, 2011)  vs NC State (Nov 06, 2011)  vs NC State (Nov 06, 2011)  vs UC Santa Barbara (Sep 02, 2011 in Malibu, CA)  vs Auburn (Sep 09, 2011)  at Florida State (Sep 14, 2011)  TOTAL ATTEMPTS 4-SETS (K-E-TA)  at Pepperdine (Sep 03, 2011)  vs Florida State (Nov 26, 2011)  at Maryland (Oct 23, 2011)  vs Oklahoma (Sep 10, 2011)  at Wake Forest (Nov 12, 2011)  TOTAL ATTEMPTS 5-SETS (K-E-TA)  at North Carolina (Oct 09, 2011)  at Wake Forest (Nov 19, 2011)  at Clemson (Nov 19, 2011)  at LSU (Aug 27, 2011)
237 (84-26-237) 5s 199 (64-24-199) 5s 198 (55-26-198) 5s 186 (62-17-186) 4s 185 (62-25-185) 5s 185 (74-18-185) 4s 177 (65-18-177) 4s 169 (62-15-169) 4s 166 (64-21-166) 5s 163 (63-15-163) 4s  136 (48-18-136) 125 (52-17-125) 125 (44-11-125) 123 (46-13-123) 122 (39-14-122)  186 (62-17-186) 185 (74-18-185) 177 (65-18-177) 169 (62-15-169) 163 (63-15-163)  237 (84-26-237) 199 (64-24-199)	TOTAL ATTEMPTS (K-E-TA)  at North Carolina (Oct 09, 2011)  at Clemson (Nov 19, 2011)  at LSU (Aug 27, 2011)  at Pepperdine (Sep 03, 2011)  at NC State (Oct 07, 2011)  vs Florida State (Nov 26, 2011)  at Maryland (Oct 23, 2011)  vs Oklahoma (Sep 10, 2011)  at Georgia Tech (Nov 18, 2011)  at Wake Forest (Nov 12, 2011)  TOTAL ATTEMPTS 3-SETS (K-E-TA)  vs Duke (Oct 02, 2011)  vs UC Santa Barbara (Sep 02, 2011 in Malibu, CA)  vs Auburn (Sep 09, 2011)  at Florida State (Sep 14, 2011)  TOTAL ATTEMPTS 4-SETS (K-E-TA)  at Pepperdine (Sep 03, 2011)  vs Florida State (Nov 26, 2011)  at Maryland (Oct 23, 2011)  vs Oklahoma (Sep 10, 2011)  at Wake Forest (Nov 12, 2011)





\	ASSISTS
74 (5s)	at North Carolina (Oct 09, 2011)
68 (4s)	vs Florida State (Nov 26, 2011)
61 (4s)	at Maryland (Oct 23, 2011)
60 (4s)	vs Oklahoma (Sep 10, 2011)
59 (5s)	at NC State (Oct 07, 2011)
	ASSISTS 3-SETS
50	vs Virginia Tech (Oct 30, 2011)
50	vs NC State (Nov 06, 2011)
49	at Virginia (Sep 25, 2011)
47	vs Virginia (Oct 28, 2011)
46	vs Louisiana-Lafayette (Aug 27, 2011 in Baton Rouge, La.)
00	ASSISTS 4-SETS
68	vs Florida State (Nov 26, 2011)
61	at Maryland (Oct 23, 2011)
60	vs Oklahoma (Sep 10, 2011)
58	at Pepperdine (Sep 03, 2011)
57	at Wake Forest (Nov 12, 2011)
	ASSISTS 5-SETS
74	at North Carolina (Oct 09, 2011)
59	at NC State (Oct 07, 2011)
57	at Clemson (Nov 19, 2011)
56	at Georgia Tech (Nov 18, 2011)
48	at LSU (Aug 27, 2011)
	<u>DIGS</u>
129 (5s)	at North Carolina (Oct 09, 2011)
97 (5s)	at LSU (Aug 27, 2011)
96 (4s)	at Pepperdine (Sep 03, 2011)
94 (4s)	at Maryland (Oct 23, 2011)
90 (4s)	vs Oklahoma (Sep 10, 2011)
00 (10)	
	DIGS 3-SETS
65	vs Virginia (Oct 28, 2011)
65	at Duke (Nov 10, 2011)
61	vs Auburn (Sep 09, 2011)
61	vs UC Santa Barbara (Sep 02, 2011 in Malibu, CA)
60	vs Duke (Oct 02, 2011)
	<u>DIGS 4-SETS</u>
96	at Pepperdine (Sep 03, 2011)
94	at Maryland (Oct 23, 2011)
90	vs Oklahoma (Sep 10, 2011)
78	vs Florida State (Nov 26, 2011)
73	at Boston College (Oct 21, 2011)
	DIGS 5-SETS
129	at North Carolina (Oct 09, 2011)
97	at LSU (Aug 27, 2011)
88	at Clemson (Nov 19, 2011)
82	at NC State (Oct 07, 2011)
72	at Georgia Tech (Nov 18, 2011)
. –	
2	ACES
9	vs Florida A&M (Sep 08, 2011)
7	at NC State (Oct 07, 2011)
6	at Virginia (Sep 25, 2011)
6	vs Jacksonvlle State (Aug 26, 2011 in Baton Rouge, La.)
6	vs Virginia (Oct 28, 2011)
<u>BLOCKS</u>	
14.5	at NC State (Oct 07, 2011)
13.5	at LSU (Aug 27, 2011)
13.0	at Georgia Tech (Nov 18, 2011)
11.0	vs Florida State (Nov 26, 2011)
11.0	at Pepperdine (Sep 03, 2011)
10.0	at Wake Forest (Nov 12, 2011)
9.0	at Boston College (Oct 21, 2011)
9.0	vs Duke (Oct 02, 2011)
9.0	at Virginia Tech (Sep 23, 2011)
9.0	at North Carolina (Oct 09, 2011)