

# 2015 MIAMI BASEBALL GAME NOTES

Miami Athletic Communications • 5821 San Amaro Drive • Coral Gables, FL 33146 HurricaneSports.com • Facebook: Facebook.com/TheUBaseball • Twitter: @CanesBaseball • Instagram: @TheUBaseball

HurricaneSports.com • Facebook: Facebook.com/TheUBaseball • Twitter: @CanesBaseball • Instagram: @TheUBaseball Home to Four National Championships (1982, 1985, 1999, 2001) and 42 Consecutive NCAA Postseason Appearances

# SERIES INFORMATION

Dates: March 6 - March 8, 2015 Game Times: 3 p.m. | 1 p.m. | 1 p.m. Site: Louisville, Ky. / Jim Patterson Stadium (4,000)

TV: ESPN 3 (all three games)

• Talent: Gary Fogle (PxP), Chris Burke [Friday] Paul Najjar (PxP), Chris Burke [Saturday] Gary Fogle (PxP), Jody Demling [Sunday]

UM Student Radio: WVUM 90.5 FM | WVUM.org (all games)

Live Stats: GoCards.com Twitter Updates: @CanesBaseball / @MiamiHurricanes Postgame Recap: HurricaneSports.com

Series History: Louisville leads, 3-1 Coral Gables: Miami leads, 1-0 Louisville: Louisville leads, 1-0 Neutral Site: Louisville leads, 2-0 First Meeting: February 15, 2006 - Miami won, 13-4 Last Meeting: June 1, 2013 - Miami lost, 4-6 Streak: Louisville, three wins

#11 MIA	MI 8-4, 0-0 ACC
2014: Last Game:	44-19, 24-6 ACC (first place, Coastal) March 4, 2015 7-3 win, FGCU
Head Coach: DI Career: at UM:	Jim Morris (Elon, 1973) 1,444-635-4 (34th season) 940-368-3 (22nd season)
Friday: Saturday: Sunday:	JR LHP <b>Thomas Woodrey</b> (2-0, 1.93 ERA) JR RHP <b>Enrique Sosa</b> (1-1, 2.04 ERA) SO RHP <b>Derik Beauprez</b> (1-0, 9.64 ERA)
#17 LOU	<b>ISVILLE</b> 8-4, 0-0 ACC
2014: Last Game:	43-13, 19-5 American (first place) March 3, 2015 7-6 win, Eastern Kentucky
Head Coach: DI Career: at UofL:	Dan McDonnell (The Citadel, 1992) 367-163 (ninth season) 367-163 (ninth season)
Friday: Saturday: Sunday:	JR RHP <b>Kyle Funkhouser</b> (1-2, 1.93 ERA) JR RHP <b>Anthony Kidston</b> (0-1, 4.30 ERA) SO LHP <b>Josh Rogers</b> (1-1, 8.36 ERA)

# **UM ATHLETICS COMMUNICATIONS**


Camron Ghorbi (Miami, 2011) c.ghorbi@miami.edu | @CamronGhorbi (305) 284-3230 (office) (786) 877-7329 (cell)



- George Iskenderian and Zack Collins are the only two Miami players to have reached base in all 13 games this spring.
- Miami enters the weekend as the top hitting team in the ACC · both in team batting average (.303) & total hits (136).
- Redshirt junior lefthander Andrew Suarez will not pitch after injuring his oblique during a pregame bullpen at Florida (2/20).
- A number of Hurricanes have earned 2015 Preseason All-America accolades, including Zack Collins, Bryan Garcia, Andrew Suarez & David Thompson. Collins was a unanimous first-team selection on all major Preseason All-America lists.

# **PROJECTED STARTERS**

GAME 13




Game 1:

LHP Thomas Woodrey

2-0, 1.93 ERA





LOUISVILLE, KY. (JIM PATTERSON STADIUM)

Game 2:
RHP Enrique Sosa
1-1, 2.04 ERA

<u>Game 3:</u> RHP **Derik Beauprez** 1-1, 9.64 ERA

# POTENTIAL STARTING LINEUP

#	Player	AVG	AB	R	H	2B	3B	HR	RBI	SB-SBA
0	Zack Collins	.222	45	11	10	2	2	2	12	4-4
8	David Thompson	.292	48	12	14	2	1	1	10	1-2
42	Edgar Michelangeli	.346	26	4	9	3	0	0	3	1-1
51	Brandon Lopez	.261	23	2	6	1	0	0	3	0-0
7	George Iskenderian	.348	46	11	16	3	1	0	8	4-4
45	Carl Chester	.298	57	11	17	2	1	2	7	4-7
2	Ricky Eusebio	.366	41	14	15	4	1	0	5	6-6
13	Willie Abreu	.304	46	5	14	2	0	0	8	0-0
40	Garrett Kennedy	.321	28	7	9	4	0	1	5	0-0
	# 0 8 42 51 7 45 2 13	#Player0Zack Collins8David Thompson42Edgar Michelangeli51Brandon Lopez7George Iskenderian45Carl Chester2Ricky Eusebio13Willie Abreu	#         Player         AVG           0         Zack Collins         .222           8         David Thompson         .292           42         Edgar Michelangel         .346           51         Brandon Lopez         .261           7         George Iskenderian         .348           45         Carl Chester         .298           2         Ricky Eusebio         .366           13         Willie Abreu         .304	#         Player         AVG         AB           0         Zack Collins         .222         45           8         David Thompson         .292         48           42         Edgar Michelangeli         .346         26           51         Brandon Lopez         .261         23           7         George Iskenderian         .348         46           45         Carl Chester         .298         57           2         Ricky Eusebio         .366         41           13         Willie Abreu         .304         46	#         Player         AVG         AB         R           0         Zack Collins         .222         45         11           8         David Thompson         .292         48         12           42         Edgar Michelangeli         .346         26         4           51         Brandon Lopez         .261         23         2           7         George Iskenderian         .348         46         11           45         Carl Chester         .298         57         11           2         Ricky Eusebio         .366         41         14           13         Willie Abreu         .304         46         5	#         Player         AVG         AB         R         H           0         Zack Collins         .222         45         11         10           8         David Thompson         .292         48         12         14           42         Edgar Michelangel:         .346         26         4         9           51         Brandon Lopez         .261         23         2         6           7         George Iskenderian         .348         46         11         16           45         Carl Chester         .298         57         11         17           2         Ricky Eusebio         .366         41         14         15           13         Willie Abreu         .304         46         5         14	#         Player         AVG         AB         R         H         2B           0         Zack Collins         .222         45         11         10         2           8         David Thompson         .292         48         12         14         2           42         Edgar Michelangeli         .346         26         4         9         3           51         Brandon Lopez         .261         23         2         6         1           7         George Iskenderian         .348         46         11         16         3           45         Carl Chester         .298         57         11         17         2           2         Ricky Eusebio         .366         41         14         15         4           13         Willie Abreu         .304         46         5         14         2	#         Player         AVG         AB         R         H         2B         3B           0         Zack Collins         .222         45         11         10         2         2           8         David Thompson         .292         48         12         14         2         1           42         Edgar Michelangeli         .346         26         4         9         3         0           51         Brandon Lopez         .261         23         2         66         1         0           7         George Iskenderian         .348         466         11         16         3         1           45         Carl Chester         .298         57         11         17         2         1           2         Ricky Eusebio         .366         41         14         15         4         1           13         Willie Abreu         .304         46         5         14         2         0	#         Player         AVG         AB         R         H         2B         3B         HR           0         Zack Collins         .222         45         11         10         2         2         2           8         David Thompson         .292         48         12         14         2         1         1           42         Edgar Michelangeli         .346         26         4         9         3         0         0           51         Brandon Lopez         .261         23         2         6         1         0         0           7         George Iskenderian         .348         466         11         16         3         1         0           45         Carl Chester         .298         57         11         17         2         1         2           2         Ricky Eusebio         .366         41         14         15         4         1         0           13         Willie Abreu         .304         46         5         14         2         0         0	#         Player         AVG         AB         R         H         2B         3B         HR         RBI           0         Zack Collins         .222         45         11         10         2         2         2         12           8         David Thompson         .292         48         12         14         2         1         1         10           42         Edgar Michelangeli         .346         26         4         9         3         0         0         3           51         Brandon Lopez         .261         23         2         66         1         0         0         3           7         George Iskenderian         .348         46         11         16         3         1         0         8           45         Carl Chester         .298         57         11         17         2         1         2         7           2         Ricky Eusebio         .366         41         14         15         4         1         0         5           13         Willie Abreu         .304         46         5         14         2         0         0         8 </td

# UNIVERSITY INFORMATION

Location	Coral Gables, Fla.
Enrollment	15,629
Founded	1925
Nickname	Hurricanes
Colors	Orange (PMS 1665), Green (PMS 3435) and White
President	Donna E. Shalala
Athletics Director	Blake James
Conference	Atlantic Coast Conference
Stadium / Capacity	Alex Rodriguez Park at Mark Light Field / 4,999

# **BASEBALL COACHING / SUPPORT STAFF**

Head Coach	Jim Morris
Record at Miami / Seasons	940-368-3 (.717) / 21
Career Division I Record / Seasons	1,444-635-4 (.694) / 33
Career Coaching Record / Seasons	1,575-675-4 (.698) / 37
Assistant Coach / Recruiting Coordinator / H	itting Gino DiMare (Miami, 1998)
Assistant Coach / Pitching	J.D. Arteaga (Miami, 2002)
Assistant Coach / Catchers	Michael DeLucia (Campbell, 2013)
Strength & Conditioning Coach	Brian Gabriel (Incarnate Word, 1996)
Athletic Trainer	Kenny Johnson (FIU, 2009)
Director of Baseball Operations / Camps	Robert "G.M." McDaniel (FIU, 2003)

# **PROGRAM HISTORY**

First Year of Baseball	1940
All-Time Program Record	2,414-977-18 (.708)
<b>College World Series Appearances / Last</b>	23 / 2008
College World Series Record	47-38 (.553)
NCAA Regional Appearances/ Last	43 / 2014
NCAA Regional Record	119-43 (.734)
Last Postseason Opponent	Texas Tech / 2014 Coral Gables Regional

# **TEAM INFORMATION**

2014 Overall Record 2014 ACC Record / Finish Letterwinners Returning / Lost 44-19 24 - 6 / 1st Place (Coastal Division, ACC) 21 / 12

# **POSTSEASON HISTORY**

National Championships: 4 (1982, 1985, 1999, 2001) ACC Championships: 1 (2008)

**College World Series Appearances: 23** (1974, 1978, 1979, 1980, 1981, 1982, 1984, 1985, 1986, 1988, 1989, 1992, 1994, 1995, 1996, 1997, 1998, 1999, 2001, 2003, 2004, 2006, 2008)

Super Regional Appearances: 10 (1999, 2000, 2001, 2002, 2003, 2004, 2005, 2006, 2008, 2010)

Super Regional Titles: 6 (1999, 2001, 2003, 2004, 2006, 2008)
NCAA Regional Appearances: 43 (1971, 1973, 1974, 1975, 1976, 1977, 1978, 1979, 1980, 1981, 1982, 1983, 1984, 1985, 1986, 1987, 1988, 1989, 1990, 1991, 1992, 1993, 1994, 1995, 1996, 1997, 1998, 1999, 2000, 2001, 2002, 2003, 2004, 2005, 2006, 2007, 2008, 2009, 2010, 2011, 2012, 2013, 2014)
NCAA Regional Titles: 27 (1974, 1978, 1979, 1980, 1981, 1982, 1984, 1985, 1986, 1988, 1989, 1992, 1994, 1995, 1996, 1997, 1998, 1999, 2001, 2002, 2003, 2004, 2005, 2006, 2008, 2010)

# 2015 SCHEDULE (9-4, 0-0 ACC)

DATE	DAY	OPPONENT	TIME (ET)	RESULT
Feb. 5	Thursday	First Pitch Banquet * *	6:00 p.m.	
Feb. 7	Saturday	FanFest & Alumni Game**	4:00 p.m.	W (4-1)*
Feb. 13	Friday	RUTGERS	7:00 p.m.	W (5-2)
Feb. 14	Saturday	RUTGERS (G1)	2:00 p.m.	W (9-5)
Feb. 14	Saturday	RUTGERS (G2)	7:00 p.m.	W (9-3)
Feb. 15	Sunday	RUTGERS	1:00 p.m.	W (25-4)
Feb. 18	Wednesday	at FAU	6:30 p.m.	L (3-5)
Feb. 20	Friday	at Florida	7:00 p.m.	L (3-4)
Feb. 21	Saturday	at Florida	7:30 p.m.	W (7-2)
Feb. 22	Sunday	at Florida	1:00 p.m.	L (1-2)
Feb. 25	Wednesday		6:00 p.m.	W (5-3)
Feb. 27	Friday	WRIGHT STATE	7:00 p.m.	W (8-7)
Feb. 28	Saturday	WRIGHT STATE	7:00 p.m.	W (4-3)
Maurit 4	0		1.00	L (C 10)
March 1	Sunday	WRIGHT STATE	1:00 p.m.	L (6-12)
March 3	Tuesday	at Miami Marlins ( <i>exhibition</i> )	1:05 p.m.	L (1-7)
March 4	Wednesday		6:00 p.m.	W (7-3)
March 6 March 7	Friday	at Louisville* at Louisville*	3:00 p.m.	
	Saturday	at Louisville*	1:00 p.m.	
March 8 March 10	Sunday Tuesday	at FGCU	1:00 p.m. 6:30 p.m.	
	i uesuay Wednesdav		6:30 p.m. 6:00 p.m.	
March 13		NC STATE*	7:00 p.m.	
March 14		NC STATE*	7:00 p.m. 7:00 p.m.	
March 15	,	NC STATE*	1:00 p.m.	
March 17		ARMY	6:00 p.m.	
March 20	Friday	at Wake Forest*	6:00 p.m.	
March 21	Saturday	at Wake Forest*	4:00 p.m.	
March 22	Sunday	at Wake Forest*	1:00 p.m.	
	Wednesday		6:00 p.m.	
March 27	Friday	at North Carolina*	6:30 p.m.	
March 28	Saturday	at North Carolina*	3:00 p.m.	
March 29	Sunday	at North Carolina*	1:00 p.m.	
April 1	Wednesday	BETHUNE-COOKMAN	6:00 p.m.	
April 3	Friday	DUKE*	7:00 p.m.	
April 4	Saturday	DUKE*	7:00 p.m.	
April 5	Sunday	DUKE*	1:00 p.m.	
April 8	Wednesday		6:00 p.m.	
April 10	Friday	VIRGINIA TECH*	7:00 p.m.	
April 11	Saturday	VIRGINIA TECH*	7:00 p.m.	
April 12	Sunday	VIRGINIA TECH*	1:00 p.m.	
April 15	Wednesday		6:00 p.m.	
April 17	Friday	at Virginia* at Virginia*	6:00 p.m.	
April 18 April 19		at Virginia* at Virginia*	4:00 p.m. 1:00 p.m	
April 22	Sunday Wednesday	at Virginia* FAU	1:00 p.m. <b>6:00 p.m.</b>	
April 22 April 24	Friday	FLORIDA STATE*	7:00 p.m.	
April 25	Saturday	FLORIDA STATE*	7:00 p.m.	
April 26	Sunday	FLORIDA STATE*	1:00 p.m.	
	,			
May 2	Saturday	at Pittsburgh* (G1)	1:00 p.m.	
May 2	Saturday	at Pittsburgh* (G2)	7:00 p.m.	
May 3	Sunday	at Pittsburgh	1:00 p.m.	
May 6	Wednesday	<b>BETHUNE-COOKMAN</b>	6:00 p.m.	
May 8	Friday	NEW YORK TECH	7:00 p.m.	
May 9	Saturday	NEW YORK TECH	7:00 p.m.	
May 10	Sunday	NEW YORK TECH	1:00 p.m.	
May 14	Thursday	GEORGIA TECH*	7:00 p.m.	
May 15	Friday	GEORGIA TECH*	7:00 p.m.	
May 16	Saturday	GEORGIA TECH*	1:00 p.m.	
Maciona		201E A00 Observation 11 (D	ham NO	
May 20-24		2015 ACC Championship (Dur 2015 NCAA Pasaball Champio		
May 30 - J	une 20	2015 NCAA Baseball Champio	nisilih	
1				

\* indicates Atlantic Coast Conference game





# JB35EB3U

# **2015 UNIVERSITY OF MIAMI BASEBALL ROSTER**

No.	Name	Pos.	B/T	HT.	WT.	Year	Hometown / High School / Previous School
0	Zack Collins	C	L/R	6-3	220	Soph.	Pembroke Pines, Fla. / American Heritage
2	Ricky Eusebio	OF	R/R	5-11	195	Jr.	Homestead, Fla. / Gulliver Prep
4	Johnny Ruiz	INF	L/R	5-11	195	Soph.	Coral Gables, Fla. / Westminster Christian
7	George Iskenderian	INF	R/R	6-0	190	Jr.	Englewood Cliffs, N.J. / Don Bosco Prep (Indian River CC)
8	David Thompson	3B	R/R	6-2	220	Jr.	Miami, Fla. / Westminster Christian
9	Sebastian Diaz	INF	R/R	6-0	180	Soph.	Southwest Ranches, Fla. / University
10	Justin Smith	OF	R/R	6-2	205	Fr.	St. John's, Fla. / Bartram Trail
13	Willie Abreu	OF	L/L	6-4	225	Soph.	Hialeah, Fla. / Mater Academy
14	Danny Garcia	LHP	L/L	6-1	195	Soph.	Miami, Fla. / Westwood Christian
17	Christopher Barr	1B/0F	L/L	6-1	200	Soph.	Royal Palm Beach, Fla. / Royal Palm Beach
18	Michael Mediavilla	LHP	L/L	6-5	225	Fr.	Hialeah, Fla. / Mater Academy
19	Bryan Garcia	RHP	R/R	6-1	205	Soph.	Miami, Fla. / Christopher Columbus
22	Luke Spangler	LHP	L/L	6-0	160	Fr.	Cape Coral, Fla. / Cape Coral
24	Jacob Heyward	OF	R/R	6-3	201	Soph.	McDonough, Ga. / Eagle's Landing Christian
27	Ryan Otero	RHP	R/R	6-5	205	R-Jr.	Coral Gables, Fla. / Ransom Everglades School
28	Malik Rosier	OF	R/R	6-3	213	Fr.	Mobile, Ala. / Faith Academy
30	Andrew Suarez	LHP	L/L	6-2	205	R-Jr.	Miami, Fla. / Christopher Columbus
31	Sam Abrams	RHP	R/R	5-9	175	Sr.	Miami, Fla. / Killian
32	Andy Honiotes	RHP	R/R	6-3	190	Fr.	Geneva, III. / Geneva Community
34	Derik Beauprez	RHP	L/R	6-5	233	Soph.	Cherry Hills Village, Colo. / Cherry Creek
35	Devin Meyer	RHP	L/R	6-3	180	Fr.	Coral Springs, Fla. / Coral Springs Christian Academy
37	Keven Pimentel	RHP	R/R	6-3	224	Fr.	Huntington Station, N.Y. / Montverde Academy
38	Daniel Briggi	RHP	R/R	6-0	190	Sr.	Croton, N.Y. / Hendrick Hudson
39	Cooper Hammond	RHP	R/R	6-3	205	Soph.	Venice, Fla. / Venice Senior
40	Garrett Kennedy	С	L/R	6-1	210	Sr.	Davie, Fla. / Archbishop McCarthy
42	Edgar Michelangeli	INF	R/R	6-1	210	R-Soph.	Miami, Fla. / Florida Christian
43	Thomas Woodrey	LHP	L/L	6-3	205	Jr.	Lighthouse Point, Fla. / Cardinal Gibbons
44	Peter Crocitto	1B	R/R	6-0	205	Fr.	Palm City, Fla. / South Fork
45	Carl Chester	OF	R/R	6-0	190	Fr.	Longwood, Fla. / Lake Brantley
47	Enrique Sosa	RHP	R/R	5-10	180	Jr.	Panama City, Panama / Acad. Interamericana de Panama
49	Daniel Epstein	LHP	L/L	6-0	160	Fr.	Weston, Fla. / University School
51	Brandon Lopez	SS	R/R	6-1	190	Jr.	Miramar, Fla. / American Heritage
52	Daniel Sayles	LHP	L/L	6-4	212	Sr.	Wauwatosa, Wisc / Wauwatosa E / Sac. City College
55	Jesse Lepore	RHP	R/R	6-4	210	Fr.	Beverly Hills, Fla. / Trinity Catholic

Head Coach: Jim Morris, Elon (1973), 22nd season Assistant Coaches: Gino DiMare, Miami (1998), 16th season

J.D. Arteaga, Miami (2002), 13th season

Michael DeLucia, Campbell (2013), 1st season

Strength & Conditioning Coach: Brian Gabriel, Incarnate Word (1996), 2nd season Director of Baseball Operations & Camps: Robert McDaniel, FIU (2003), 15th season Athletic Trainer: Kenny Johnson, FIU (2009), 3rd season

# **PRONUNCIATION GUIDE**

Willie Abreu Derik Beauprez Peter Crocitto Ricky Eusebio George Iskenderian Jesse Lepore Michael Mediavilla Edgar Michelangeli Keven Pimentel Malik Rosier

uh-BRAY-oo boh-PRAY cruh-SHEE-toe you-SAY-bee-oh ehsk-in-DARE-ee-an le-POOR-ee med-ee-uh-VEE-yuh my-cuh-LANJ-uh-lee pim-ehn-TELL ro-ZHEER

#### 3 **JIM MORRIS**

# HEAD COACH

# THE HURRICANES SKIPPER

1999 & 2001 National Coach of the Year (Collegiate Baseball) 1999 & 2001 National Coach of the year (ABCA) 1994 Coach of the Year (Baseball America) 2008 ACC Coach of the Year

Entering his 22nd season at Miami, few programs have qualified for the College World Series as much as Jim Morris and his Hurricanes. Miami, which has qualified for the NCAA Tournament an NCAA-record 42 consecutive years, has made it to Omaha in 11 of Morris' 21 seasons in Coral Gables. Morris set an NCAA record for guiding a program to the CWS in each of his first six years at UM. In addition, Morris won a record 13 consecutive NCAA Regionals from 1994-2006.

Morris has directed the Hurricanes to a 940-368-3 (.717) mark since arriving in 1994. Including his 12 seasons at Georgia Tech (1982-93), Morris has forged a 1,444-635-4 (.694) Division I record in 33 years as a head coach. Overall, Morris has been the head coach at the collegiate level for 36 seasons, spending the first four at DeKalb (Ga.) C.C. (now Georgia Perimeter College) from 1976-79, and has recorded a 1,575-675-4 (.698) mark.

In addition to carrying on Miami's great baseball reputation in the last 20 years, Morris personally led the charge in the construction of Alex Rodriguez Park, and logged hundreds of hours raising funds for the stadium project.

# MORRIS IS A REGIONAL REGULAR

Jim Morris earned his 30th consecutive NCAA regional bid in 2014 when he guided the Canes to one of 16 host spots in the tournament. He has led Miami to a regional in each of his 21 seasons (1994-2014), winning 15 of those appearances. The 13 consecutive regional championships (1994-2006) was an NCAA record. He also went to nine straight regionals from 1985-93 with Georgia Tech. Additionally, Miami has advanced to nine Super Regionals under Morris.

Affectionately known as "3" by those surrounding the UM program, Morris led the 2014 Hurricanes to their 42nd-straight NCAA Tournament. Despite six signees being drafted in the 2013 MLB Draft, the Hurricanes reeled in a top-fve recruiting class by national publications, with Zack Collins named Baseball America National Freshman of the Year under his direction in 2014.

# MORRIS IN 36th SEASON AS HEAD COACH

Morris entered 2015 as the fourth-winningest active coach in Division I baseball with 1,435 wins. He wasted little time in moving up the record books, moving into sole possession of eighth-place in all-time wins (1,439) on Feb. 15 with a 25-4 win over Rutgers. Morris won his 1,500th game as a head coach in Miami's 4-1 upset of No. 1 North Carolina on March 15, 2013 in Chapel Hill, N.C.

Morris reached two coaching milestones in the first half of the 2014 season. He became just the eighth Division I coach to reach 1,400 wins in a 5-2 win over Boston College on March 8, and won his 900th game at Miami in a 7-1 upset of No. 3 Virginia on March 22.

Morris notched his milestone 1,000th win against Georgia Tech, with a 16-13 victory on April 4, 2004. Thirteen days later, he notched win No. 500 at Miami with a 7-3 win against Florida State on April 17. Morris' 1,000th win as a head coach, including time at DeKalb College, came in a 5-3 win over Northeastern in March 2001.



# **MAJOR LEAGUE GUIDANCE**

Over 150 professional baseball players have played under Morris during their college careers at Miami, Georgia Tech and DeKalb.

Among the players Morris coached at Miami that went on to play in the Major Leagues were Yonder Alonso (San Diego), Ryan Braun (Milwaukee), Pat Burrell (Tampa Bay), Alex Cora (New York Mets), Yasmani Grandal (San Diego), Bobby Hill (San Diego), Aubrey Huff (Detroit), Ryan Jackson (St. Louis), Chris Perez (Cleveland), Cesar Carrillo (San Diego), Brian Barton (St. Louis), Eddy Rodriguez (San Diego), Gaby Sanchez (Florida), Blake Tekotte (Chicago White Sox), Charlton Jimerson (Houston), Jay Tessmer (New York Yankees), Danny Valencia (Minnesota Twins), Jon Jay (St. Louis), Danny Graves (Cincinnati) and Jason Michaels (Houston).

Standout players under Morris from his days at Georgia Tech were Nomar Garciaparra (Los Angeles Dodgers), Jay Payton (Oakland A's) and Jason Varitek (Boston Red Sox).

Morris has also enjoyed success on the International scene. From 1989-90. Morris served as head coach of the USA Baseball team that won a Silver Medal in the 1989 Presidential Cup (Taiwan), Bronze Medal at the Goodwill Games and the 1990 International Baseball Association (IBA) World All-Star Game in Atlanta. At the Goodwill Games, his USA squad won two of three games against Cuba, marking the first time in history a senior-level team won a series with Cuba. In 1987, Morris served as pitching coach under Ron Fraser at the Pan American Games (Silver Medal).

# **FAMILY MAN**

Coach Morris and his wife Nhan live in Miami with their three-year old son, James W. Morris IV (Will).







# **WEEKEND NEWS & NOTES**

# MIAMI WELCOMES LOUISVILLE TO ACC

• No. 11 Miami will travel to Jim Patterson Stadium for a matchup with ACC newcomer No. 17 Louisville to open its ACC schedule from March 6-8. Game times are set for 3 p.m., 1 p.m. and 1 p.m.

• The Hurricanes have faced the Cardinals only four times in history, and trail in the all-time series by a 1-3 mark. UM traveled to Louisville for the 2013 NCAA postseason, but fell 4-6 to the Cardinals in a winners' bracket matchup.

• Miami has won eight of 10 opening ACC series since joining the conference prior to the 2005 season, and holds a 23-7 record in those games. UM won the 2014 ACC Regular Season Title and won 13 of 15 road games - including four road sweeps.

• Louisville is 8-4 through its first 12 games, and won its home series (2-1) with Xavier last weekend. The Cardinals are led by Sutton Whiting (.390 AVG, .554 OBP), Corey Ray (two home runs, 10 RBI) and ace Kyle Funkhouser (1-2, 1.93 ERA).

# **HEATING UP**

· Miami captured its sixth straight home series victory dating back to 2014, taking **two of three** from reigning Horizon League regular season champions Wright State last weekend. UM has won 10 of its last 11 regular season series dating back to last year.

• Among Miami's top performers against the Raiders: Ricky Eusebio (5-for-10 at the plate), Carl Chester (.429, six hits, solo home run) and Willie Abreu (.429, six hits, walk-off single in game two).

• Willie Abreu is hitting .381 (8-for-21) over the last five games, including four RBI and just one strikeout.

• Freshman lefthander Michael Mediavilla has allowed just one run in his seven appearances this season (1.42 ERA), with nine strikeouts compared to just one walk.

# **MILESTONES FOR MORRIS**

• After leading his team to a 44-19 record in 2014, head coach Jim Morris moved into ninth place all-time in college baseball history (regardless of Division, four-year colleges) with 1,435 wins.

• Morris wasted little time in moving up that list in 2015, taking over sole possession of eighth place when Miami topped Rutgers 25-4 on Feb. 15, 2015 - his 1,439th win as head coach.

• Morris ranks as the fourth-winningest among active Division I coaches by career victories (1,444) and fifth in winning percentage (.694). He is also the second-winningest coach in ACC history.

• Morris became just the eighth coach in the history of Division I baseball to accumulate 1,400 wins when Miami beat Boston College 5-2 on March 8, 2014. Two weeks later, Morris won his 900th game at Miami in a 7-1 upset of No. 3 Virginia on March 22.

# **ONE-TWO PUNCH**

 Despite the graduation of 1-2 hitters Dale Carey and Tyler Palmer who combined in those roles in 62 of 63 games in 2014 - freshman Carl Chester and junior Ricky Eusebio haven't missed a beat.

• Chester is riding a five-game hitting streak, has two homers & a team-high 27 total bases, seven RBI and is slugging .474 at leadoff.

• Eusebio has a team high .550 on base and OPS of 1.062.

• Chester & Eusebio give UM a speedy duo at the top of the order -Eusebio is a perfect 6-for-6 on steals, while Chester is 4-for-7.

Year	Record	Finish (ACC/Div.)
2014	24-6	1st / 1st Coastal
2013	14-16	8th / 5th Coastal
2012	16-14	5th / 3rd Coastal
2011	<b>19</b> -10	4th / 4th Coastal
2010	<b>20</b> -10	3rd / 3rd Coastal
2009	18-12	5th / 3rd Coastal
2008	23-5	1st / 1st Coastal
2007	17-13	5th / 3rd Coastal
2006	17-13	5th / 4th Coastal
2005	19-10-1	3rd Place (no div.)

ACC RECORDS: YEAR-BY-YEAR

# **ACC OPENING SERIES**

Year	Series	Result
2014	Boston College	W (3-0)
2013	Duke	L (1-2)
2012	Boston College	W (3-0)
2011	Virginia Tech	W (3-0)
2010	Boston College	W (2-1)
2009	NC State	W (3-0)
2008	Boston College	W (3-0)
2007	@ North Carolina	L (0-3)
2006	Virginia Tech	W (3-0)
2005	NC State	W (2-1)

# IN THE POLLS

Perfect Game: #10 Baseball America: #11 NCBWA: #15 USA Today Coaches Poll: #16 D1Baseball.com: #19 Collegiate Baseball Newspaper: #23

# **OPENING DAY STARTERS**

- 2015 Andy Suarez vs. Rutgers (ND)
- 2014 Chris Diaz vs. Maine (W)
- 2013 Chris Diaz vs. Rutgers (W)
- 2012 Eric Erickson vs. Rutgers (W)
- 2011 Bryan Radziewski vs. Rutgers (ND)

### WINNINGEST ACTIVE COACHES (ENTERING 2015)

1) Augie Garrido (Texas) - 1,920 2) Mike Martin (Florida State) - 1,813 3) Mark Marquess (Stanford) - 1,530 4) Jim Morris (Miami) - 1,435 5) Jack Leggett (Clemson) - 1,300 6) Jim Gilligan (Lamar) - 1,297 7) Mike Fox (North Carolina) - 1,268 8) Pete Dunn (Stetson) - 1,254 9) Paul Mainieri (LSU) - 1,225

10) John Anderson (Minnesota) - 1,151

# **BASEBALL AMERICA T-25**

1) Vanderbilt (SEC) 2) Louisiana State (SEC) 3) Virginia \* (ACC) 4) Florida (SEC) 5) Texas Tech (Big 12) 6) UCLA (Pac-12) 7) Texas Christian (Big 12) 8) Houston (The American) 9) Mississippi State (SEC) 10) Oklahoma State (Big 12) 11) MIAMI (ACC) 12) South Carolina (SEC) 13) UCF (The American) 14) Texas (Big 12) 15) Rice (C-USA) 16) Maryland (B1G) 17) Louisville \* (ACC) 18) Arizona State (Pac-12) 19) Oregon (Pac-12) 20) North Carolina \* (ACC) 21) Florida State \* (ACC) 22) Texas A&M (SEC) 23) Dallas Baptist (MVC) 24) UC Santa Barbara (Big West) 25) Southern California (Pac-12)

\*bold italics indicates 2015 opponent\*

# PRESEASON **ALL-AMERICANS**

# Zack Collins

- Golden Spikes Award Watch
  - Baseball America (1st Team)
- Collegiate Baseball (1st)
- D1Baseball.com (1st)
- Perfect Game (1st)

# **Bryan Garcia**

- Stopper of the Year Watch
- NCBWA (1st Team)
- Collegiate Baseball (2nd)
- Perfect Game (3rd)

# Andrew Suarez

- Golden Spikes Award Watch
- Collegiate Baseball (2nd Team)

# **David Thompson**

- Baseball America (2nd Team)





# **WEEKEND NEWS & NOTES**

# PICKING UP WHERE HE LEFT OFF

• Then-freshman Bryan Garcia was named the team's closer just prior to the 2014 season opener and rewarded the coaching staff with an All-American campaign (NCBWA, third team).

 Garcia has three saves, six appearances, and has allowed just one run in 6.1 innings. He has five strikeouts compared to just one walk, and now has 18 career saves - tied for No. 10 in UM history.

• An All-ACC Second Team selection as a reliever, Garcia set the Miami freshman saves record and tied for 11th-most saves **nationally** with **15** in 2014. He was a consensus Freshman All American first-team selection at reliever.

• Garcia, whose 15 saves were tied for the seventh-most in a single season in UM history, was named a 2015 Preseason All American by Collegiate Baseball Newspaper and Perfect Game.

# **#CARDIACCANES**

 Miami picked up its first two walk-off wins of the 2015 season against Wright State, earning thrilling wins on back-to-back nights.

• Senior Garrett Kennedy connected on a two-run, two-out home run on Feb. 27, while Willie Abreu won the game on a bases-loaded sinale on Feb. 28.

 Miami has played four one-run games in 2015, and is 2-2 in those contests. The opening stretch continues a trend from last season for the Hurricanes, who were 16-3 in one-run games in 2014.

# HIGH EXPECTATIONS

• After capturing the 2014 ACC Regular Season Championship, the Hurricanes entered 2015 ranked in the top 15 of every major college baseball preseason poll. Miami's highest ranking was No. 8 by Baseball America.

• Miami was also ranked No. 10 by Perfect Game, No. 14 by Collegiate Baseball Newspaper, No. 14 in the USA Today Coaches Poll and No. 14 by D1Baseball.com.

• The Hurricanes feature a number of Preseason All-Americans, including reigning 2014 ACC Freshman of the Year Zack Collins (consensus), All-ACC closer Bryan Garcia and Washington Nationals' second-rounder & staff ace Andrew Suarez.

• Miami's recruiting class was ranked No. 2 nationwide by Perfect Game, and includes MLB Draft picks: George Iskenderian (34th round), OF Carl Chester (38th) and LHP Michael Mediavilla (40th).

# DEATH, TAXES & THE NCAA POSTSEASON

• The Miami Hurricanes extended their own college baseball record with their 42nd consecutive trip to the NCAA postseason in 2014. Miami has not missed the postseason since 1973.

• The Hurricanes' 42 straight trips to the NCAA postseason are the longest active postseason streak of any Division I program in any sport nationwide.

· Jim Morris has led teams to the NCAA postseason in 30 straight years - all 21 years at Miami and his final nine years at Georgia Tech.

# **2014 RETURNING STAT LEADERS**

# OFFENSE

Average: Zack Collins (.298) Games Played: Z. Collins / W. Abreu (61) Wins: Bryan Garcia (7) Games Started: Willie Abreu (59) At Bats: Willie Abreu (220) Runs: Zack Collins (32) Hits: Zack Collins / Willie Abreu (61) **Doubles:** Zack Collins (14) Triples: Zack Collins (3) Home Runs: Zack Collins (11) Runs Batted In: Zack Collins (54) Total Bases: Zack Collins (114) SLG Percent.: Zack Collins (.556) Walks: Zack Collins (42) **OB Percent.:** Zack Collins (.427) Stolen Bases: R. Eusebio / B. Lopez (6)

# PITCHING

**ERA (50 + IP)**: Bryan Garcia (1.75) Losses: Brvan Garcia (4) Appearances: Cooper Hammond (35) Games Started: Andrew Suarez (16) **Complete Games:** Andrew Suarez (1) Saves: Bryan Garcia (15) Innings Pitched: Andrew Suarez (109.2) Hits Allowed: Andrew Suarez (108) Runs Allowed: Andrew Suarez (46) Earned Runs Allowed: Andrew Suarez (36) Walks: Bryan Garcia (19) Strikeouts: Andrew Suarez (87) Wild Pitches: Andrew Suarez (11) B/AVG Against: Bryan Garcia (.220)

# THE LAST TIME A HURRICANE...

Led Off Game with HR.... Back-to-Back Games with Leadoff HR ... Had Six Hits in a Game... Five Hits... Two Hits in One Inning... Hit Three HR's in a Game... Two HR's... Hit Two HR's in One Inning... Hit Pinch Hit HR... Hit Inside the Park HR... Hit Grand Slam... Hit for the Cycle... Record 10 RBI in One Game... Nine RBI... Eight RBI... Seven RBI... Six RBI...

Threw CG Shutout... Recorded Back-to-Back CG's... Recorded CG 1-Hit S/O... Recorded a Perfect Game... Recorded a No-Hitter (non-PG)... Struck Out 10 Batters... Recorded Three-Pitch Inning...

Zeke DeVoss (4/3/2011 vs. Boston College) Charlton Jimerson (6/09/2001, 6/11/2001) Mark Sobolewski (3/18/2008 vs. Cornell) Nathan Melendres (4/23/2011 vs. North Carolina) Jason Hagerty (3/7/2008 vs. Boston College) Scott Lawson (6/5/2010 vs. Texas A&M) Zack Collins (6/1/2014 vs. Bethune-Cookman) Kevin Brown (3/16/1999 vs. Ohio State) Sebastian Diaz (5/2/2014 vs. Alabama St.) Paco Figueroa (5/8/2005 vs. Jacksonville) Dale Carey (5/10/2014 vs. Duke) Gaby Sanchez (5/2/2003 vs. Pace) Kevin Brown (5/27/2001 vs. Stetson) Chad Rupp (4/25/1998 vs. FSU) Danny Valencia (4/9/2005 vs. Virginia) Blake Tekotte (4/12/2008 vs. Georgia Tech) Zack Collins (3/30/2014 vs. NC State)

Andrew Suarez (5/30/2014 vs. Bethune-Cookman) David Gil (5/12/2000, 5/27/2000) J.D. Cockroft (5/31/2003 vs. FAU) Javi Salas (3/4/2014 vs. Villanova) Alex Fernandez (3/18/1989 vs. Maine) Enrique Sosa (2/14/2015 vs. Rutgers) Chris Hernandez (6/2/2010 vs. Florida) Recorded Three Pickoffs in a Game... Brian Walker (3/16/2001 vs. East Carolina)



@CanesBasebal @Coach3Morris





# WEEKEND NEWS & NOTES

# **SPIKES & STOPPER WATCH LISTS**

• In addition to Preseason All-America accolades, Zack Collins and Andrew Suarez were among the 50 players on the watch list for the USA Baseball Golden Spikes Award.

• Miami was one of just seven programs with multiple players on the watch list for the Golden Spikes Award. The only Spikes winner in program history is **Pat Burrell (1998)**.

• Sophomore closer **Bryan Garcia** was named to NCBWA's **Stopper** of the Year watch list, recognizing the top closer in the country.

# **A WEEKEND OF FIRSTS**

• A number of Hurricanes made their debuts in Miami's sweep of Rutgers, while two newcomers made their first career starts: **Carl Chester** (left field) and **George Iskenderian** (shortstop).

• Five Hurricanes recorded their first hits: Chester, Iskenderian, outfielder Malik Rosier, outfielder Justin Smith and catcher Peter Crocitto.

• Four Hurricanes made their first career appearances on the mound: Daniel Briggi, Andy Honiotes, Jesse Lepore and Michael Mediavilla. The four combined to allow just one earned run in six innings.

• Junior Enrique Sosa struck out 10 batters in his first career start against Rutgers, while Rosier connected on his first career home run - a solo blast - in Sunday's finale.

# **"THE LIGHT" RANKED AMONG BEST PARKS**

• In recent rankings released by Stadium Journey, Alex Rodriguez at Mark Light Field was **ranked the No. 27 overall experience** and **second-best experience** in all of college baseball.

• Miami drew over 100,000 fans to "The Light" in 2014, averaging over 2,500 fans per game. The Hurricanes finished 23-10 at home last season.

• The famous "Mark Light Milkshake" stand has begun its **30th year of operation in 2015**. In 2013, the 250,000th milkshake was sold - follow @MarkLightShake on Twitter and Instagram for more.

# **ACC TOURNEY IN DURHAM THROUGH 2018**

• The ACC Championship will be held at **Durham Bulls Athletic Park through the 2018 season**, the conference office announced. The tournament had **alternated between Greensboro and Durham** in recent years.

• The ACC Baseball Championship has been held in Durham **eight times previously**, including three of the past six years. In **2013**, **tournament records** for single-game attendance (11,329) and championship game attendance (8,697) were set.

• Miami was the **top seed** at last year's ACC Championship after finishing **No. 1 in the conference with a 24-6 record in ACC play**. The Hurricanes **have not missed the ACC Championship** since joining the conference prior to the 2005 baseball season.

# Perfect Game T-25

1) Vanderbilt (SEC)

- 2) Virginia \* (ACC)
- 3) Florida (SEC)
- 4) UCLA (Pac 12)
- 5) Texas Christian (Big 12)
- 6) Louisiana State (SEC)
- 7) Texas Tech (Big 12)
- 8) South Carolina (SEC)
- 9) Oregon (Pac 12) 10) **MIAMI (ACC)**
- 11) *Louisville* \* (ACC)
- 12) Houston (AAC)
- 13) Texas (Big 12)
- 14) Mississippi State (SEC)
- 15) Texas A&M (SEC)
- 10) ICAS AQIVI (000)
- 16) Florida State\* (ACC)
- 17) North Carolina \* (ACC)
- 18) UC-Santa Barbara (Big West)
- 19) *UCF (AAC)*
- 20) Arkansas (SEC)
- 21) Rice (C-USA)
- 22) Arizona State (Pac 12)
- 23) Oregon State (Pac 12)
- 24) Maryland (Big 10)
- 25) *FAU (C-USA)*

\*bold italics indicates 2015 opponent\*

### **Dropped Out:**

• Kennesaw State (21)

Mississippi (24)

# **MLB PLAYERS (since 1999)**

1) Louisiana State - 45 2) Stanford - 41 T-3) Arizona State - 36 T-3) Long Beach State - 36 **T-5) MIAMI - 35** T-5) Cal State Fullerton - 35 T-5) Southern California - 35 8) UCLA - 33 9) Florida State - 30 T-10) Arizona - 28 T-10) Texas - 28

# **GAMEWINNING HITS / RB**

2/13	Johnny Ruiz (1B)
2/14	Zack Collins (2B)
2/14	None (E-4)
2/15	Ricky Eusebio (2B)
2/21	Brandon Lopez (1B)
2/25	Zack Collins (groundout)
2/27	Garrett Kennedy (HR)
2/28	Willie Abreu (1B)
3/4	G. Iskenderian (groundout)
	HOME RUN TRACKER
2/15	David Thompson (3-R)
2/15	Malik Rosier (solo)
2/19	Carl Chester (solo)
2/21	Zack Collins (3-R)
2/27	Garrett Kennedy (2-R)
3/1	Carl Chester (solo)
3/4	Zack Collins (solo)
	ON THE AIRWAVES

# WQAM 560

3/15	NC State*	1 p.m.
4/3	Duke*	7 p.m.
4/10	Virginia Tech*	7 p.m.
4/12	Virginia Tech*	1 p.m.
4/24	Florida State*	7 p.m.
4/25	Florida State*	7 p.m.
4/26	Florida State*	1 p.m.
5/8	NYIT	7 p.m.
5/14	Georgia Tech*	7 p.m.
5/15	Georgia Tech*	7 p.m.
5/16	Georgia Tech*	1 p.m.

# WVUM 90.5 FM

Carries every Miami Hurricanes baseball game - both home & away

# WHERE TO WATCH

3/6	@ Louisville*	ESPN3
3/7	@ Louisville*	ESPN3
3/8	@ Louisville*	ESPN3
3/20	@ Wake Forest*	ESPN3
3/21	@ Wake Forest*	ESPN3
3/22	@ Wake Forest*	ESPN3
3/27	@ North Carolina*	ESPN3
3/28	@ North Carolina*	ESPN3
3/29	@ North Carolina*	ESPN3

4/25 Florida State\* ESPNU

TheUBaseball

Miami Hurricanes





# **2015 MIAMI HURRICANES PHOTO ROSTER / SPOTTING CHART**



#0 Zack Collins



#10 Justin Smith



#22 Luke Spangler


#32 Andy Honiotes

#40 Garrett Kennedy

TheUBaseball



#2 Ricky Eusebio



#13 Willie Abreu



#24 Jacob Heyward

#34 Derik Beauprez

#42 Edgar Michelangeli



#4 Johnny Ruiz



#14 Danny Garcia



#27 Ryan Otero









**#37 Keven Pimentel** 



#43 Thomas Woodrey



### #51 Brandon Lopez





#28 Malik Rosier






#44 Peter Crocitto









#18 Michael Mediavilla



#30 Andrew Suarez




#38 Daniel Briggi




#45 Carl Chester



**#55 Jesse Lepore** 



**#9 Sebastian Diaz** 




#19 Bryan Garcia




#31 Sam Abrams



#39 Cooper Hammond



#47 Enrique Sosa



#49 Daniel Epstein















RHP

RHP

R/AVG

.105

RHP

B/AVG

.160

.333

.267

2

# **2015 MIAMI HURRICANES BASEBALL PLAYER PROFILES**

RHP

RHP

RHP

# **PITCHER PROFILES**

# 31 • SAM ABRAMS

### 5-9 • 185 • SR • Miami, FL • Killian

- Has started grad school at Miami for final year of eligibility
- Provides different look out of bullpen with sidearm delivery
- Made season debut against Rutgers (2/14), allowing one BB
- Local product, who carried a perfect 4.0 GPA in high school

### CAREER STATISTICS

YEAR	ERA	W·L	APP	IP	н	R	ER	BB	SO	B/AVG
2015	0.00	0-0	1	0.0	0	0	0	1	0	.000
2014	6.75	0-0	4	2.2	3	2	2	0	3	.300
2013	10.80	0-0	3	1.2	1	2	2	2	2	.200
2015 2014 2013 2011	3.72	0-0	7	9.2	9	5	4	4	5	.243
CAREER	5.53	0-0	15	14.0	13	9	8	6	10	

### CAREER HIGHS

Innings: 3.2, vs. Florida, 3/26/2011 Hits: 2, four times Runs: 4, vs. Georgia Tech, 3/26/2011 Earned Runs: 4, vs. Georgia Tech, 3/26/2011 Strikeouts: 2, twice Walks: 2. twice

# 34 • DERIK BEAUPREZ

- 6-5 233 SO Cherry Hills Vill., CO Cherry Creek
- Struggled last time out vs. WSU, allowed career-high 6R in 1.1IP
- Tossed 2.1 scoreless in relief against Florida (2/21)
- Pitched two games in relief vs. Rutgers, earning win on 2/15
- 4.0 scoreless innings in '14 NCAA Regional start vs. Texas Tech
- Drafted in 25th round of 2013 MLB Draft by Boston Red Sox
- Ranked No. 128 high school senior nationwide by Perfect Game
- Back-to-back first-team All-Colorado from *Denver Post* (2012-13)

### CAREER STATISTICS

YEAR	ERA	W·L	APP	IP	Н	R	ER	BB	SO	B/AVG
2015	9.64	1.1	5	9.1	13	10	10	5	9	.325
<b>YEAR</b> 2015 2014	0.83	1.0	6	21.2	13	2	2	8	17	.167
CAREER	3.48	2.1	11	31.0	26	12	12	13	26	

### CAREER HIGHS

Innings: 5.0, vs. F6CU, 3/26/2014 Hits: 6, vs. FAU, 2/18/2015 Runs: 6, vs. Wright State, 3/1/2015 Earned Runs: 6, vs. Wright State, 3/1/2015 Strikeouts: 4, vs. F6CU, 3/26/2014 Walks: 4, vs. Bethune-Cookman, 4/2/2014

# 38 • DANIEL BRIGGI

- 6-0 190 SR Croton, N.Y. Hendrick Hudson
- Tossed career-long 3.0 IP with career-high 4 K's vs. WSU (3/1)
- Made career debut versus RU (2/15), throwing two clean innings
- Walk-on who will see action in bullpen in first college season
- Major is economics, planning for medical school after graduation

### CAREER STATISTICS

YEAR	ERA	W·L	APP	IP	Н	R	ER	BB	SO	B/AVG
2015	0.00	0.0	2	5.0	0	0	0	1	6	.000
CAREE	R HIGH	IS								
Innings:	: 3.0, vs.	Wright	t State	, 3/1/20	15					
Hits: N/	Α									

Hits: N/A Runs: N/A Earned Runs: N/A Strikeouts: 4, vs. Wright State, 3/1/2015 Walks: 1, vs. Wright State, 3/1/2015

TheUBaseball

MiamiHurricanes

# 19 • BRYAN GARCIA

- 6-1 205 SO Miami, FL Christopher Columbus
- Tagged for a run but picked up third save last time vs. FGCU (3/4)

RHP

LHP

- Earned first win of season in 8-7 walk-off victory vs. WSU (2/28)
- Picked up second save of season with clean 9th vs. Barry (2/25)
- Named to '15 NCBWA Stopper of the Year Watch List (top closer)
   UM freshman record w/15 saves NCBWA 3rd-Team All-American
- Finished with 1.75 ERA leads all 2015 returners with seven wins
- Inished with 1.75 ERA leads all 2015 returners with seven with
   10 of 15 saves in 2014 requires more than one inning of work
- Named 2013 Class 6A-8A Pitcher of the Year by *Miami Herald*

### CAREER STATISTICS

YEAR	ERA	W-L	APP	IP	Н	R	ER	BB	SO	B/AVG			
2015	1.42	1-0	6	6.1	4	1	1	1	5	.211			
2014	1.75	7-4	31	51.1	40	12	10	19	56	.220			

CAREER	1.71	8-4	37	57.2	44	13	11	20	61	

### CAREER HIGHS

Innings: 3.0, vs. FGCU, 3/19/2014 Hits: 3, seven times Runs: 2, vs. Virginia, 3/24/2014 Earned Runs: 2, vs. Virginia, 3/24/2014 Strikeouts: 4, twice Walks: 2, four times

# 14 • DANNY GARCIA

- 6 1 195 SO Miami, FL Westwood Christian
- Picked up second W of '15 with 5.0 IP, 2 R, 4 K's vs. FGCU (3/4)
- Earned first career win vs. Barry (2/25), career-best 7.2 IP, 9 K's
- Tossed 3.0 innings in start vs. Rutgers (2/15), exiting with ND
   Made career first start versus Villanova (3/5/14) striking out e
- Made career-first start versus Villanova (3/5/14), striking out eight
   Earned first-team All-Dade from *Miami Herald* last two HS seasons
- Lameu mist-team An-Daue nom *Miann Heraiu* last two his season

### CAREER STATISTICS

YEAR	ERA	W-L	APP	IP	н	R	ER	BB	SO	B/AVG
2015	2.95	2-0	4	18.1	20	7	6	7	16	.286
2014	6.30	0-1	11	20.0	22	16	14	10	18	.282
CAREER	4 86	2.1	15	38.1	33	23	20	17	34	

### CAREER HIGHS

Innings: 7.2, vs. Barry, 2/25/2015 Hits: 9, twice Runs: 4, vs. UNC, 4/16/14 Earned Runs: 3, three times Strikeouts: 8, vs. Villanova, 3/5/2014 Walks: 2, three times

# 39 • COOPER HAMMOND

### 6-2 • 195 • SO • Venice, FL • Venice

- Team's top righthanded reliever out of pen 9 APP is team-high
- Played in all three games vs. WSU, picking up W in Game 1 (2/27)
- Tossed 2.0 scoreless innings in stint vs. Florida (2/20)
- Charged w/ loss vs. FAU (2/18), allowed 3 hits & 2 runs in 1.1 IP
- Made 2 APP vs. Rutgers: earned win on 2/13, save on 2/14
- Was one of team's top relievers, team-high 35 appearances in '14
- Named 2013 *Sarasota-Herald Tribune* 7A Player of the Year
- Registered 9-0 record with 0.13 ERA in 56 innings as HS senior

### **CAREER STATISTICS**

	SAILEEIT STATISTICS												
YEAR	ERA	W·L	APP	IP	Н	R	ER	BB	SO	B/AVG			
2015	3.48	2.1	9	10.1	11	5	4	2	9	.275			
2014	2.29	5-2	35	35.1	32	14	9	11	37	.252			
CAREER	2.67	7.3	44	45.2	43	19	13	13	46				

### CAREER HIGHS

Innings: 2.1, vs. Texas Tech, 6/2/14 Hits: 4, vs. Texas Tech, 6/2/14 Runs: 2, four times Earned Runs: 2, twice Strikeouts: 3, twice Walks: 1, 12 times

@CanesBasebal

@Coach3Morris

# 32 • ANDY HONIOTES

- 6-3 190 FR Geneva, III. Geneva Community
- Made career debut on 2/15 vs. Rutgers, tossing one scoreless IP
   Earned MVP honors at 2011 *Perfect Game* National Games
- Earned WVF honors at 2011 Ferrect Game National Games

#### CAREER STATISTICS ERA W-L APP IP ER BB B/AVG YEAR н R SO 0-0 0 2015 0.00 2 1.1 0 0 2 .250

# 55 • JESSE LEPORE

6-4 • 210 • FR • Beverly Hills, Fla. • Trinity Catholic • Allowed two earned runs in 2.0 innings vs. Florida (2/20)

- Made career debut on 2/14 vs. Rutgers, allowing 1 ER in 1.1 IP
- Ranked No. 210 national high school prospect by *Perfect Game*
- Earned Pitcher of the Year from Ocala Star-Banner in 2014
- Finished final season with 8-1 record, 97 K's in 55.1 innings

### CAREER STATISTICS

YEAR ERA W-L APP IP R ER BB SO B/AVG н 5.40 0.0 2015 3 5.0 7 5 3 4 Λ 318

### **CAREER HIGHS**

Innings: 2.0, vs. Florida, 2/20/2015 Hits: 4, vs. Wright State, 3/1/2015 Runs: 3, vs. Rutgers, 2/14/2015 (G2) Earned Runs: 2, vs. Florida, 2/20/2015

Strikeouts: N/A Walks: 2, vs. Rutgers, 2/14/2015 (G2)

CAREER STATISTICS

CAREER HIGHS

ERA W-L APP

1.42 0.1

Innings: 1.2, vs. Florida, 2/20/2015 Hits: 2, vs. Florida, 2/20/2015 Runs: 1, vs. Florida, 2/20/2015

Earned Runs: 1, vs. Florida, 2/20/2015

38 • RYAN OTERO

Strikeouts: 3, vs. Florida, 2/20/2015

Walks: 1, vs. Rutgers, 2/15/2015

YFAR

2015

•

•

•

•

YFAR

2015

2014

2013

CAREER STATISTICS

5.23 0-0

0.00 0.0 1 0.1

13.50 0.0 4 3.1 4 7 5 5

CAREER HIGHS

Innings: 3.0, twice

FRA W-I APP

CAREER 6.55 0-0 10 14.0

Hits: 5, vs. Wright State, 3/1/2015 Runs: 4, vs. Virginia, 3/29/2013

Earned Runs: 3, three times Strikeouts: 2, vs. Wright State, 3/1/2015 Walks: 2, vs. Illinois State, 3/12/2013

RHP

# 18 • MICHAEL MEDIAVILLA LHP

6-5 • 225 • FR • Hialeah, Fla. • Mater Academy

- Has replaced Thomas Woodrey as team's go to lefty reliever
- · Has seven appearances out of bullpen, second-most on team
- · Charged with loss despite 1.2 strong innings vs Florida (2/20)
- Selected by Cincinnati Reds in 40th Round of 2014 MLB Draft

IP H R ER BB SO

6 6.1

- Ranked No. 240 national high school prospect by Perfect Game
- Led Mater to '14 state championship & back-to-back district titles
- Finished pitching career with 25-4 record and 237 strikeouts

2 1 1 1 9

6-5• 205 • JR • Coral Gables, FL • Ransom Everglades

· Emergency start vs. UF (2/20) when Andy Suarez was scratched

Matched career-long with 3 IP vs. Gators, allowing 2 H & 1 R

Could factor into weekend rotation in redshirt junior season Led team in strikeouts during fall ball, where he impressed

Went career-long 3 IP in win over Rutgers (2/14)

IP H R FR BR SO

5 10.1

Older brother Dan plays for Oakland Athletics

Pitched 1.1 scoreless innings in relief last time out vs. FAU (2/18)

10

TheUBaseball

Miami Hurricanes

6 6 3 4

0

15 13 11

0 0

8 7

LHP

RHP

LHP

# PLAYER PROFILES

# 52 • DANIEL SAYLES

- 6-4 212 Jr. Wauwatosa, Wisc. Sacra. City Coll.
- Made season debut on 2/14 vs. RU, tossing 0.2 scoreless innings
- Made career debut with scoreless IP in win over Villanova (3/5/14)
- Spent two seasons at Sacramento City College

### CAREER STATISTICS

YEAR	ERA	W·L	APP	IP	Н	R	ER	BB	SO	B/AVG	
2015	9.00	0-0	3	1.0	1	1	1	0	0	.250	
	7.36	0-1	5	3.2	5	4	3	2	3	.385	
CAREER	7.71	0-1	8	4.2	6	5	4	2	3		
CAREER HIGHS											

### ns 10 twice

### 47 • ENRIQUE SOSA

### 5-10 • 180 • JR • Panama City, Panama

- Among team's most improved players from 2014 to 2015
- Went 6.0 innings vs. WSU, striking out five & walking three (2/28)
- Pitched career-long 6.0 innings in quality start vs. Florida (2/22)
- Dominated in first career start w/10 K's and earning W in 5.2 IP
- Set career high in strikeouts (10) W was first of his career
- True swing & miss curveball, low 90's fastball in repertoire
- Made 11 appearances out of bullpen in 2014, totaling 15.1 IP

### CAREER STATISTICS

YEAR		W·L		IP					SO	B/AVG
2015	2.04	1.1	3	17.2	14	5	4	7	18	.219
2014	7.04	0-1	11	15.1	12	14	12	11	14	.207
2015 2014 2013	6.43	0-0	5	7.0	8	5	5	6	3	.296
CAREER	5 46	1.2	19	40 N	34	24	21	24	35	

### CAREER HIGHS

Inninas: 6.0, twice Hits: 7, vs. Florida, 2/22/2015 Runs: 4, vs. Virginia, 3/23/2014 Earned Runs: 4, vs. Virginia, 3/23/2014 Strikeouts: 10, vs. Rutgers, 2/14/2015 Walks: 3, vs. Wright Satte, 2/28/2015

# 30 • ANDREW SUAREZ

6-2 • 205 • R-JR. • Miami, FL • Christopher Columbus

- · Scratched from starts vs. Florida & WSU with oblique strain
- Made season debut 2/13 on Opening Day: 5.0 IP, 2ER, 3K's (ND)
- Returned to UM after being selected in MLB Draft 2nd Rd. (WAS)
- Named to '15 Golden Spikes Award watch list, honoring top player
- 2014 All-ACC Third Team selection with team-high 109.2 innings
- Missed almost all freshman season (2012) due to shoulder surgery

### CARFER STATISTICS

YEAR	ERA	W·L	APP	IP	Н	R	ER	BB	SO	B/AVG
2015	3.60	0-0	1	5.0	8	2	2	2	3	.381
2014	2.95	6-3	16	109.2	108	46	36	15	87	.256
2013	3.95	3-5	15	86.2	94	47	38	19	57	.282
YEAR 2015 2014 2013 2012	19.29	0-0	3	2.1	6	5	5	1	1	.462
CAREER										

### CARFER HIGHS

Innings: 9.0, four times
Hits: 11, twice
Runs: 7, twice
Earned Runs: 7, twice
Strikeouts: 10, twice
Walks: 5, vs. Wake Forest, 5/12/2013

TheUBaseball

MiamiHurricanes

# 43 • THOMAS WOODREY

- 6-3 205 JR. Lighthouse Point, FL Card. Gibbons • Has made successful transition from bullpen to rotation in 2015
- Tagged for seven runs vs. Wright State but just one earned (2/27)
- Improved career record to 10-0 with 6.2 innings vs. Florida (2/20)
- First start since freshman YR on 2/14/2015: 6.0 IP, 2ER, 2K's (W) .
- Had 31 appearances in 2014, all out of bullpen 2.54 ERA
- Has 66 strikeouts in career, career-high 5 vs FAU (2/20/2013)

### CAREER STATISTICS

YEAR	ERA	W·L	APP	IP	Н	R	ER	BB	SO	B/AVG
2015	1.93	2.0	3	18.2	19	12	4	5	8	.260
2014	2.54	4.0	31	49.2	38	14	14	11	36	.221
2013	3.12	4-0	19	40.1	35	18	14	14	30	.230

CAREER 2.81 10.0 53 108.2 94 44 32 30 74

### CAREER HIGHS

Innings: 8.0, vs. Maine, 3/5/2013 Hits: 8, vs. Wright State, 2/27/2015 Runs: 7, vs. Wright State, 2/27/2015 Earned Runs: 4, vs. Florida State, 3/1/2014 Strikeouts: 5, twice Walks: 5, vs. FAU, 2/20/2013

# **HITTER PROFILES**

# 13 • WILLIE ABREU

### 6-4 • 225 • SO • Hialeah, FL • Mater Academy

- · Riding five-game hitting streak into Friday's opener vs. UofL
- Had career-high four hits (4-for-5) in finale vs Wright State (3/1)
- Delivered walk-off single bottom nine in G2 vs. WSU (2/28) 2014 All-ACC third-team outfielder is among team's top hitters
- Hit .277 freshman year in 59 starts, most of any freshman
- 61 hits were tied for third-most among all Hurricanes
- Drafted in 14th round of 2013 MLB Draft by Cincinnati Reds
- Ranked No. 175 Draft-eligible prosect in 2013 by Perfect Game

### CARFER STATISTICS

YEAR	AVG	GP-GS	AB	R	Н	2B	3B	HR	RBI	SB-A		
2015	.310	13-13	46	5	14	2	0	0	8	0-0		
2014	.277	61-59	220	29	61	8	1	1	28	4-5		
CAREER	<b>R</b> .282	74-72	266	34	75	10	1	1	36			

### CAREER HIGHS

At Bats: 7, vs. North Carolina, 5/16/2014 Runs: 3, twice Hits: 4, vs. Wright State, 3/1/2015 RBI: 3, vs. Virginia, 3/24/2014 Walks: 2, nine times Steals: 1. four times Hitting Streak: 12 games

# **17 • CHRISTOPHER BARR**

- 6-1 200 S0 Royal Palm Beach, FL RPBeach HS
- · Started first seven games of season at 1B, excels defensively
- Finished Opening Weekend .347 (5-for-14), went 1-for-4 vs. FAU
- Missed 2014 season while recovering from surgery
- Action in 55 games in freshman season (2013), including 29 starts

### CAREER STATISTICS

YEAR	AVG	GP-GS	AB	R	Н	2B	3B	HR	RBI	SB-A
2015	.269	10-7	26	3	7	2	0	0	2	0-0
2013	.217	55-29	115	27	25	1	1	0	6	7-10
CAREER	.227	65-36	141	30	32	3	1	0	8	7-10

@CanesBasebal

@Coach3Morris

### CARFER HIGHS

At Bats: 5, twice Runs: 2, twice Hits: 2, four times RBI: 3, vs. Virginia Tech, 3/22/2013 Walks: 2. vs. Virginia Tech. 3/22/2013 Steals: 2, vs. North Carolina, 3/17/2013 Hitting Streak: 5 games

# 45 • CARL CHESTER

- 6-0 190 FR. Longwood, FL Lake Brantley
- Riding five-game hitting streak into Friday's opener vs. UofL

OF

C/DH

C/3B

SB-A

SB-A

1-1

0-0

INF

- Offers dynamic speed and hitting ability at top of the order •
- Hit second home run of season vs. Wright St. (3/1) solo shot · Has served as leadoff hitter in every game up to this point
- Selected in 38th round of 2014 MLB Draft by Milwaukee •
- Ranked No. 68 high school prospect by Perfect Game
- · Chosen by D1Baseball.com as pick for ACC Freshman of the Year

### CAREER STATISTICS

LHP

OF

YEAR	AVG	GP-GS	AB	R	Н	2B	3B	HR	RBI	SB-A
2014	.298	13-13	57	11	17	2	1	2	7	4-7

### CAREER HIGHS

At Bats: 5, five times Buns: 2 three times Hits: 3, vs. Wright State, 2/282/2015 RBI: 1, six times Walks: 1, twice Hitting Streak: 7 games

# 0 • ZACK COLLINS

6-3 • 220 • SO • Pembroke Pines, Fla. • Amer. Heritage

- Mashed second HR and finished 2-for-3 with 3B vs. FGCU (3/4)
- One of just two players to reach base in all 13 games this season
- Connected on first HR of season 3-run-shot vs. Florida (2/21)
- 6th Rasehall America National Freshman of the Year from Miami
- Named ACC Freshman of the Year and to All-ACC Third Team at C
- Ranked by Perfect Game as top 2016 Draft-eligible player in ACC .
- Drafted by Cincinnati Reds in 27th round of 2013 MLB Draft

### **CAREER STATISTICS**

YEAR	AVG	GP-GS	AB	R	Н	2B	3B	HR	RBI	SB-A			
2015	.222	13-13	45	11	10	2	2	2	12	4-4			
2014	.298	61-58	205	32	61	14	3	11	54	0-0			
CAREER	.284	74-71	250	43	71	16	5	13	66	4-4			

### CAREER HIGHS

Walks: 3. three times

Hitting Streak: 9 games

**CAREER STATISTICS** 

CARFER STATISTICS

**CAREER HIGHS** 

At Bats: 4, four times

Hits: 1, seven times RBI: 2, vs. Alabama State, 5/2/2014 Walks: 5, vs. Bethune-Cookman, 4/2/2014

AVG GP-GS AB

16-5 28

Runs: 2, vs. Bethune-Cookman, 4/2/2014

CAREER .242 20.7 33 10 8 2 0

YFAR

2015

.

YEAR

2015 .600 4.2 5 2 3 0 0 0 2

2014 .179

1B

AVG GP-GS AB .333 1.0 3

At Bats: 6, twice

Runs: 2, nine times Hits: 4, vs. Notre Dame, 4/20/2014

RBI: 6, vs. NC State, 3/30/2014

44 • PETER CROCITTO

6-0 • 205 • FR. • Palm City, FL • South Fork

R

6.0 • 180 • SO • Southwest Ranches, FL • University

• Started at second base in win over FGCU (3/4) - went 1-for-3 Made first start of season vs. Wright State (2/27)

Hit career-first home run against Alabama State (5/2/2014) Earned 2012 second-team All-Broward honors from Miami Herald

> R H 2B

8 5 2

3 0 1 0 0 0 0 0-0

9 • SEBASTIAN DIAZ

H 2B 3B HR RBI

3B HR RBI

1 5 1.1

0 1

TheUBaseball

Miami Hurricanes

3

• Recorded first career hit on single against Rutgers (2/15)

2B

OF

INF

SB-A

1.2

0-1

3-5

4.8

10

15

46

0

6

# PLAYER PROFILES

# 2 • RICKY EUSEBIO

### 5-11 • 195 • JR • Homestead, FL • Gulliver Prep

- 6 SBs are 3rd most in ACC, 14 runs are 7th, .366 AVG is 14th
- Leads team in AVG (.366), runs (14), OBP (.550), BB (14), SBs (6)
- Excels on def., staff considers him among best def. UM CFs ever
- Had five hits (5-for-10) in team's series win over Wright State
- Delivered gamewinning hit in 2/15 win over RU, bases-clearing 2B ٠ • Batted .263 with 16 runs and seven RBI sophomore year (2014)
- Named to first team All-Dade senior season by Miami Herald

### CAREER STATISTICS

YEAR	AVG	GP-GS	AB	R	Н	2B	3B	HR	RBI	SB-A			
2015								0	5	6-6			
2014 2013	.263	44-13	57	16	15	2	0	0	7	6-6			
2013	.221	47-23	95	14	21	3	0	0	8	8-9			
CAREER	.264	104-49	193	44	51	8	1	0	20	20-21			
CAREE	CAREER HIGHS												

At Bats: 5, three times Runs: 3, twice Hits: 3 twice RBI: 3, three times Walks: 2, three times Steals: 2. four times Hitting Streak: 5 games

28 • JACOB HEYWARD

- 6·3 201 SO McDonough, GA Eagle's Landing
- Made first start of season vs. Barry (2/27), had two walks
- Saw action in all four games versus Rutgers, totaling 3 R & 2 RBI
- Could see increased role in 2015 after 14 games freshman season
- Drafted in the 38th round of the 2013 MLB Draft by Atlanta
- Ranked No. 196 senior overall (No. 11 in Georgia) by Perfect Game
- Younger brother of St. Louis Cardinals' outfielder Jacob Heyward

### CAREER STATISTICS

YEAR	AVG	GP-GS	AB	R	H	2B	3B	HR	RBI	SB-A			
2015	.333	7-1	6	4	2	1	0	0	2	0-0			
2014	.160	7-1 14-6	25	5	4	1	0	0	3	0-1			
CAREER	.207	21.7	31	9	6	2	0	Ū	5	0-1			

### CAREER HIGHS

At Bats: 4, twice
Runs: 2, twice
Hits: 3, vs. Duke, 5/24/2014
RBI: 3, vs. Duke, 5/10/2014
Walks: 1, five times
Steals: N/A
Hitting Streak: 2 games

#### 7 • GEORGE ISKENDERIAN INF

### 6-0 • 190 • JR • Englewood Cliffs, NJ • IRCC

- Ramls second on team with .348 AVG 16 hits are 2nd-most
- Has reached base in every game one of just two players (Collins)
- Hit cleanup in G2 vs. Wright State, moved up to No. 3 in finale
- Made shift from SS to 3B in Game 2 of Florida series
- Picked by St. Louis (34th RD) in MLB Draft out of Indian River CC
- Played freshman season at South Carolina, hitting .250 with 6 RBI
- Rated No. 321 best prospect and No. 3 in NJ by Perfect Game
- Will start at shortstop to open season, could also play 3B

### CAREER STATISTICS

YEAR	AVG	GP-GS	AB	R	Н	2B	3B	HR	RBI	SB-A
2015	.348	13-13	46	11	16	3	1	0	8	4-4
CARE	R HIG	HS								
At Bats	: 5, twi	се								
Runs: 3	, vs. Ru	tgers, 2/1	5/201	5						
Hits: 4,	vs. Rut	gers, 2/15	i/2015							
RBI: 3,	vs. Rutę	jers, 2/14	2015							
Walks:	2, vs. R	utgers, 2/	13/20	15						
Steals:	1, vs. F	lorida, 2/2	2/201	5						
Hitting	Streak	: 7 games								

TheUBaseball

MiamiHurricanes

# 40 • GARRETT KENNEDY

- 6-1 210 SR Davie, Fla. Archbishop McCarthy
- Hit two-run walk-off home run in bottom nine vs. WSU (2/27) Finished Opening Weekend .455 (5-for-11) with 6 R, 3 2B, 3 RBI
- One of team's most experienced players, one of four seniors
- Saw action in 43 games in 2014, including 38 starts at catcher
- . Batted .231 with three doubles, two HRs and 16 RBI junior year
- Connected in homers in back-to-back games against Florida .
- Named to 2014 Coral Gables Regional All-Tournament Team
- Has seen action in 128 games since freshman year (2012)

### CARFER STATISTICS

OF

OF

YEAR	AVG	GP-GS	AB	R	Н	2B	3B	HR	RBI	SB-A
2015	.321	11-9	28	7	9	4	0	1	5	0-0
2014	.231	43-38	117	14	27	3	0	2	16	1.1
2013	.282	45-39	124	17	35	4	0	3	16	0-2
2012	.165	40-31	85	6	14	0	0	0	4	0-1
CAREE	<b>R</b> .240	139-117	354	44	85	11	0	6	41	1.4

### **CAREER HIGHS**

At Bats: 5, twice Runs: 5, vs. Rutgers, 2/15/2015 Hits: 3, twice RBI: 3, vs. Oklahoma State, 5/31/2013 Walks: 3, vs. St. John's, 3/5/2013 Steals: 1, vs. UCF, 4/9/2014 Hitting Streak: 4 games

# 51 • BRANDON LOPEZ

### 6-1 • 190 • JR • Miramar, FL • American Heritage

- Has served as starting SS since return from suspension (2/21)
- Made first start of season vs. UF 2/21, hit game-winning 1B
- One of the top defensive infielders in the conference
- Has made 114 starts at shortstop in two seasons at Miami
- Hit .233 with 29 RBI and six steals as a sophomore in 2014
- Drafted in 34th round of 2012 MLB Draft by Toronto

### CARFER STATISTICS

YEAR	AVG	GP-GS	AB	R	Н	2B	3B	HR	RBI	SB-A		
2015	.261	7.7	23	2	6	1	0	0	3	0-0		
2014	.233	56-56	189	23	44	6	1	0	29	6-11		
2013	.243	59-58	181	17	44	1	0	1	15	5-7		
CAREER	2.239	122-121	393	42	94	8	1	1	47	11-18		

### CAREER HIGHS

At Bats: 7, vs. North Carolina, 5/16/2014 Runs: 2, five times Hits: 3 four times RBI: 4, twice Walks: 3, twice Steals: 2, vs. Clemson, 4/27/2014 Hitting Streak: 7 games

#### 42 • EDGAR MICHELANGELI INF

### 6-1 • 210 • R-SO • Miami, FL • Florida Christian

- · Has started past five games four at 2B, last one at DH
- Had career high two hits in start vs. FAU (Feb. 17)
- Riding four-game hitting streak into Friday's opener vs. UofL
- Two-run 2B on 2/14/2015 in 8th helped clinch win vs. Butgers
- Made 18 appearances in first full season in '14, including 10 GS
- Made first start of career against Stetson on 3/12/14 .
- Sat out 2013 season due to NCAA transfer rules (Miami-Dade JC)

CAREE	CAREER STATISTICS												
YEAR	AVG	GP-GS	AB	R	Н	2B	3B	HR	RBI	SB-A			
2015	.346	12-7	26	4	9	3	0	0	3	1.1			
2014	.209	17-10	43	4	9	3	0	0	9	0-1			
CAREE	<b>R</b> .261	29-17	69	8	18	6	0	0	12	1-2			

@CanesBaseball @Coach3Morris

### **CAREER HIGHS**

At Bats: 4, six times Runs: 2, vs. Wright State, 2/27/2015 Hits: 2, vs. FAU, 2/17/2015 **RBI:** 2. twice Walks: 1, five times Hitting Streak: 4 games

# 4 • JOHNNY RUIZ

C

- 5-11 195 SO Coral Gables, FL Westminster Christ
- Connected on 3B and scored one run as substitute vs. FGCU (3/4)
- Made starts in 2 of 3 games in series versus Florida (2/20-22)
- Started Opening Weekend at 2B, finishing with 3 H & 5 RBI •
- Delivered GWH on Opening Day, two-RBI single in 8th inning
- Batted .229 with seven doubles and 11 RBI in 2014
- Took over 3B midway thru '14 after Thompson suffered blood clot
- Named 2013 4A-2A Player of the Year by Miami Herald Hit .564 with five home runs and 40 RBI during senior season

### CAREER STATISTICS

UNILL		110110								
YEAR	AVG	GP-GS	AB	R	Н	2B	3B	HR	RBI	SB-A
2015	.208	9-6	23	3	5	0	1	0	6	0-0
2014	.229	45-38	131	22	30	7	0	0	11	2-4
CAREE	<b>R</b> .221	54-44	154	25	35	7	0	0	17	2-4

### **CAREER HIGHS**

At Bats: 5, vs. Rutgers, 2/15/2015 Runs: 2, four times Hits: 3, twice RBI: 3, vs. Rutgers, 2/13/2015 Walks: 2, six times Steals: 1 twice Hitting Streak: 6 games

# 28 • MALIK ROSIER

- 6-3 213 FR Mobile, AL Faith Academy
  - Had first career hits two-RBI 1B & solo HR 2/15/15 vs. Rutgers
  - · Four-year letterman at Faith Academy, speedy & can hit for powe
  - Played catcher first three seasons before switching to outfield
  - Hit over .400 junior season as starting catcher for Rams
  - Also playing quarterback for football team at Miami

### **CAREER STATISTICS**

Runs: 1, vs. Rutgers, 2/15/2015

8 • DAVID THOMPSON

Hits: 2, vs. Rutgers, 2/15/2015 RBI: 3, vs. Rutgers, 2/15/2015

YEAR	AVG	GP-GS	AB	R	Н	2B	3B	HR	RBI	SB-A
2015	.500	3-0	4	1	2	0	0	1	3	0-0

6-2 • 220 • JR • Miami, FL • Westminster Christian

Shifted from third base to first base during Florida series

• Has started all 13 games of season - 6 at 3B, 1 at DH, 6 at 1B

Has reached base in five straight games entering Friday vs. UofL

Preseason All-America second-team selection by Baseball America

Developed blood clot in arm midway though '14, missed 32 games

Named to prestigious Cape Cod League All-Star Game last summer

Earned Freshman All-America honors from Perfect Game in 2013

Was the first three-time Miami Herald Athlete of the Year winner

breaking records set by Alex Rodriguez at same school/ballpark

TheUBaseball

Miami Hurricanes

2 1 1

6

1

0

2 7 71

State home run leader for single season (19) and career (55).

R H 2B 3B HR RBI

52-51 182 22 52 14

95-94 338 49 96 22

15 30

48 12 14

30-30 108

Enters 2015 fully healthy after injury-plagued 2014 season

#### **CAREER HIGHS** At Bats: 3, vs. Rutgers, 2/15/2015

Walks: N/A Steals: N/A Hitting Streak: N/A

•

•

•

YEAR

2015

2014

2013

**CAREER STATISTICS** 

.278

.286

CAREER .284

**CAREER HIGHS** 

Walks: 2, three times

Steals: 1, four times Hitting Streak: 9 games

Runs: 3, twice

Hits: 3, twice

AVG GP-GS AB

.292 13-13

At Bats: 6, vs. Rutgers, 2/15/2015

RBI: 5, vs. Georgia Tech, 5/17/2013

SS

OF

# 10 • JUSTIN SMITH

### 6-2 • 205 • FR • St. John's, FL • Bartram Trail

- Did not see any game action in series versus Florida
- Had first career hit in first career at bat vs. Rutgers (2/14/2015)
- Saw action in three games vs. Rutgers, scored two runs
- Ranked No. 51 national high school prospect by Perfect Game
- Ranked No. 43 high school prospect by Baseball America • Named Perfect Game First Team All-American from 2011-14
- All-First Coast Honorable Mention from Florida Times-Union in '13

### CAREER STATISTICS

YEAR	AVG	GP-GS	AB	R	Н	2B	3B	HR	RBI	SB-A
2015	.200	3-0	5	2	1	0	0	0	0	0-0

### CAREER HIGHS

At Bats: 3, vs. Rutgers, 2/15/2015
Runs: 1, twice
Hits: 1, vs. Rutgers, 2/14/2015
RBI: N/A
Walks: 1, vs. Rutgers, 2/14/2015
Steals: N/A
Hitting Streak: N/A

# **PITCHER PROFILES** START-BY-START

			<b>.</b>						
30	) • AN	IDY	SU	AR	17				HP
DATE	OPP.	W·L	IP	Н	R	ER	BB	SO	NP
2/13	Rutgers	ND	5.0	8	2	2	2	3	90
43	3 • TH	ION	IAS	W	00	DR	EY		HP
DATE		W-L	IP	H	R	ER	BB	SO	NP
2/14	Rutgers	W	6.0	5	3	2	2	2	89
2/21	Florida	W	6.2	5	2	1	2	1	84
2 27	WSU	ND	6.0	8	/	1	1	5	94
47	• EN	RIQ	UE S	SO	SA			R	HP
DATE	OPP.	W·L	IP	Н	R	ER	BB	SO	NP
2/14	Rutgers	W	5.2	1	0	0	2	10	94
2/22	Florida	L	6.0	7	2	2	2	3	87
2/28	WSU	ND	6.0	6	3	2	3	5	92
14	• DA	NN	Y G/	٩R	CI/	4		L	HP
DATE	OPP.	W-L	IP	н	R	ER	BB	SO	NP
2/15	Rutgers		3.0	п 3	п 3	3	1	2	58
2/15	Barry	W	7.2	6	2	1	2	9	91
3/4	FGCU	W	5.0	9	2	2	2	4	92
5,.			0.0	•	-	-	-	•	
24	• DE	עוס	DE		0.0	57		D	HP
34		n11N	DE	U	Γĥ	<b>E</b> 72		ĥ	Пľ

#### NP DATE OPP. W.L IP H R ER BB SO 2/18 FAU ND 2.0 6 3 3 1 1 44 1.1 3 6 3 46 3/1 WSU L 6 3

### 27 • RYAN OTERO RHP

DATE	OPP.	W·L	IP	Н	R	ER	BB	SO	NP
2/20	Florida	ND	3.0+	2	1	1	1	0	44









# 2015 Miami Hurricanes Baseball Overall Statistics for Miami (FL) (as of Mar 04, 2015) (All games Sorted by Batting avg)



Record: 9-4 Home: 8-1 Away: 1-3 ACC: 0-0

			I								1									1			
Player	avg	gp-gs	ab	r	h	2b	3b	hr	rbi	tb	slg%	bb	hp	SO	gdp	ob%	sf	sh	sb-att	ро	а	е	fld%
Ricky Eusebio	.366	13-13	41	14	15	4	1	0	5	21	.512	14	4	4	0	.550	1	1	6-6	31	1	0	1.000
George Iskenderian	.348	13-13	46	11	16	3	1	0	8	21	.457	10	2	10	1	.467	2	0	4-4	9	30	4	.907
Edgar Michelangeli	.346	12-7	26	4	9	3	0	0	3	12	.462	6	0	6	1	.469	0	2	1-1	15	14	2	.935
Garrett Kennedy	.321	11-9	28	7	9	4	0	1	5	16	.571	9	0	3	1	.486	0	2	0-0	32	5	0	1.000
Willie Abreu	.304	13-13	46	5	14	2	0	0	8	16	.348	5	2	6	1	.396	0	3	0-0	26	2	0	1.000
Carl Chester	.298	13-13	57	11	17	2	1	2	7	27	.474	3	2	12	1	.355	0	0	4-7	12	1	0	1.000
David Thompson	.292	13-13	48	12	14	2	1	1	10	21	.438	10	2	5	1	.426	1	1	1-2	56	24	1	.988
Zack Collins	.222	13-13	45	11	10	2	2	2	12	22	.489	11	4	13	1	.417	0	0	4-4	63	5	1	.986
Sebastian Diaz	.600	4-2	5	2	3	0	0	0	2	3	.600	1	0	1	0	.571	1	0	1-1	5	2	0	1.000
Malik Rosier	.500	3-0	4	1	2	0	0	1	3	5	1.250	0	0	0	0	.500	0	0	0-0	3	0	0	1.000
Jacob Heyward	.333	7-1	6	4	2	1	0	0	2	3	.500	4	0	0	0	.600	0	0	0-1	2	0	0	1.000
Peter Crocitto	.333	1-0	3	0	1	0	0	0	0	1	.333	0	0	1	0	.333	0	0	0-0	0	0	0	.000
Christopher Barr	.269	10-7	26	3	7	2	0	0	2	9	.346	1	2	9	1	.345	0	0	0-0	60	6	1	.985
Brandon Lopez	.261	7-7	23	2	6	1	0	0	3	7	.304	2	1	5	0	.346	0	1	0-0	11	23	3	.919
Johnny Ruiz	.208	9-6	24	3	5	0	1	0	6	7	.292	0	0	7	1	.208	0	1	0-0	10	21	2	.939
Justin Smith	.200	3-0	5	2	1	0	0	0	0	1	.200	1	0	2	0	.333	0	0	0-0	0	0	0	.000
Totals	.303	13	433	92	131	26	7	7	76	192	.443	77	19	84	9	.425	5	11	21-26	344	148	20	.961
Opponents	.256	13	430	55	110	16	3	5	43	147	.342	39	10	89	10	.328	6	6	12-19	329	128	23	.952

LOB - Team (124), Opp (92). DPs turned - Team (12), Opp (11). IBB - Team (1), Iskenderian 1, Opp (1). Picked off - Michelangeli 1, Chester, C. 1.

# (All games Sorted by Earned run avg)

1							I						I									
Player	era	w-l	app g	gs	cg	sho	sv	ip	h	r	er	bb	so	2b	3b	hr	b/avg	wp	hp	bk s	fa s	sha
Thomas Woodrey	1.93	2-0	3	3	0	0/0	0	18.2	19	12	4	5	8	3	0	3	.260	0	2	0	2	0
Enrique Sosa	2.04	1-1	3	3	0	0/0	0	17.2	14	5	4	7	18	3	0	1	.219	0	2	0	1	0
Danny Garcia	2.95	2-0	4	3	0	0/0	0	18.1	20	7	6	7	16	1	1	0	.286	1	1	0	0	0
Daniel Briggi	0.00	0-0	2	0	0	0/0	0	5.0	0	0	0	1	6	0	0	0	.000	0	0	0	0	0
Andy Honiotes	0.00	0-0	2	0	0	0/0	0	1.1	1	0	0	0	2	0	0	0	.250	0	1	0	0	0
Sam Abrams	0.00	0-0	1	0	0	0/0	0	0.0	0	0	0	1	0	0	0	0		0	0	0	0	0
Michael Mediavilla	1.42	0-1	7	0	0	0/0	0	6.1	2	1	1	1	9	1	0	0	.105	1	1	0	1	2
Bryan Garcia	1.42	1-0	6	0	0	0/0	3	6.1	4	1	1	1	5	0	0	0	.211	1	0	0	0	0
Cooper Hammond	3.48	2-1	9	0	0	0/0	1	10.1	11	5	4	2	9	1	0	0	.275	0	1	0	0	3
Andrew Suarez	3.60	0-0	1	1	0	0/0	0	5.0	8	2	2	2	3	1	0	1	.381	0	0	0	0	0
Ryan Otero	5.23	0-0	5	1	0	0/0	1	10.1	10	6	6	3	4	3	1	0	.250	1	1	0	2	0
Jesse Lepore	5.40	0-0	3	0	0	0/0	0	5.0	7	5	3	4	0	1	0	0	.318	1	0	1	0	0
Daniel Sayles	9.00	0-0	3	0	0	0/0	0	1.0	1	1	1	0	0	0	1	0	.250	0	0	0	0	0
Derik Beauprez	9.64	1-1	5	2	0	0/0	0	9.1	13	10	10	5	9	2	0	0	.325	2	1	1	0	1
Totals	3.30	9-4	13	13	0	0/0	5	114.2	110	55	42	39	89	16	3	5	.256	7	10	2	6	6
Opponents	6.32	4-9	13	13	0	0/0	1	109.2	131	92	77	77	84	26	7	7	.303	19	19	1	5	11

PB - Team (3), Collins, Z. 3, Opp (3). Pickoffs - Team (5), Garcia, D. 2, Woodrey, T. 1, Suarez, A. 1, Collins, Z. 1, Opp (2).SBA/ATT - Collins, Z. (10-13), Hammond, C. (6-6), Kennedy, G. (2-5), Beauprez, D. (4-4), Sosa, E. (1-3), Woodrey, T. (0-2). Carrie D. (0-1). Useria D. (0-1). Carrie D. (0-1).







# 2015 Miami Hurricanes Baseball Overall Statistics for Miami (FL) (as of Mar 04, 2015) (All games Sorted by Fielding pct)



Player	с	ро	а	е	fld%	dp	sba	csb	sba%	pb	ci
Garrett Kennedy	37	32	5	0	1.000	0	2	3	.400	0	0
Ricky Eusebio	32	31	1	0	1.000	1	0	0		0	0
, Willie Abreu	28	26	2	0	1.000	0	0	0		0	0
Carl Chester	13	12	1	0	1.000	0	0	0		0	0
Sebastian Diaz	7	5	2	0	1.000	2	0	0		0	0
Thomas Woodrey	5	2	3	0	1.000	0	0	2	.000	0	0
Ryan Otero	4	2	2	0	1.000	0	1	0	1.000	0	0
Malik Rosier	3	3	0	0	1.000	0	0	0		0	0
Jacob Heyward	2	2	0	0	1.000	0	0	0		0	0
Cooper Hammond	2	1	1	0	1.000	0	6	0	1.000	0	0
Michael Mediavilla	2	0	2	0	1.000	0	0	0		0	0
David Thompson	81	56	24	1	.988	7	0	0		0	0
Zack Collins	69	63	5	1	.986	0	10	3	.769	3	0
Christopher Barr	67	60	6	1	.985	4	0	0		0	0
Johnny Ruiz	33	10	21	2	.939	4	0	0		0	0
Edgar Michelangeli	31	15	14	2	.935	5	0	0		0	0
Brandon Lopez	37	11	23	3	.919	6	0	0		0	0
George Iskenderian	43	9	30	4	.907	5	0	0		0	0
Danny Garcia	5	0	4	1	.800	0	0	1	.000	0	0
Derik Beauprez	6	3	1	2	.667	0	4	0	1.000	0	0
Enrique Sosa	2	1	0	1	.500	0	1	2	.333	0	0
Andrew Suarez	2	0	1	1	.500	0	0	0		0	0
Bryan Garcia	1	0	0	1	.000	0	0	1	.000	0	0
Peter Crocitto	0	0	0	0	.000	0	0	0		0	0
Sam Abrams	0	0	0	0	.000	0	0	0		0	0
Daniel Briggi	0	0	0	0	.000	0	0	0		0	0
Justin Smith	0	0	0	0	.000	0	0	0		0	0
Daniel Sayles	0	0	0	0	.000	0	0	0		0	0
Andy Honiotes	0	0	0	0	.000	0	0	1	.000	0	0
Jesse Lepore	0	0	0	0	.000	0	0	0		0	0
Totals	512	344	148	20	.961	12	12	7	.632	3	0
Opponents	480	329	128	23	.952	11	21	5	.808	3	0

Hitting minimums - 11 Games 1 AB Pitching minimums - 1 Games 1.0 IP/Game









### 2015 Miami Hurricanes Baseball Miscellaneous Stats for Miami (FL) (as of Mar 04, 2015) (All games)



### **STARTERS SUMMARY**

			Position											Batti	ng O	rder					
Player	GS	р	с	1b	2b	3b	SS	lf	cf	rf	of	dh	1st	2nd	3rd	4th	5th	6th	7th	8th	9th
Carl Chester	13							13					13								
Ricky Eusebio	13								13					13							
Zack Collins	13		8									5			11	2					
Willie Abreu	13									13						5	8				
David Thompson	13			6		6						1				5	5	3			
George Iskenderia	13					7	6								2	1		6	4		
Garrett Kennedy	9		5									4						4	5		
Edgar Michelangel	7				6							1							3	4	
Brandon Lopez	7						7												1	2	4
Christopher Barr	7			7																1	6
Johnny Ruiz	6				6															5	1
Thomas Woodrey	3	3																			
Enrique Sosa	3	3																			
Danny Garcia	3	3																			
Derik Beauprez	2	2																			
Sebastian Diaz	2				1							1								1	1
Ryan Otero	1	1																			
Andrew Suarez	1	1																			
Jacob Heyward	1											1									1

# Starting Lineup By Position (Team W-L record when starter)

PITCHER: Danny Garcia Thomas Woodrey Enrique Sosa Derik Beauprez Andrew Suarez Ryan Otero CATCHER:	3 3 2 1 1	(3-0) (3-0) (2-1) (0-2) (1-0) (0-1)
Zack Collins Garrett Kennedy FIRST BASE:	8 5	(6-2) (3-2)
Christopher Barr David Thompson SECOND BASE:	7 6	(5-2) (4-2)
Edgar Michelangeli Johnny Ruiz Sebastian Diaz THIRD BASE:	6 6 1	(4-2) (4-2) (1-0)
George Iskenderian David Thompson SHORTSTOP:	7 6	(5-2) (4-2)
Brandon Lopez George Iskenderian	7 6	(5-2) (4-2)
Carl Chester CENTER FIELD:	13	(9-4)
Ricky Eusebio RIGHT FIELD:	13	(9-4)
Willie Abreu DESIGNATED HITTER:	13	(9-4)
Zack Collins Garrett Kennedy Sebastian Diaz Jacob Heyward David Thompson Edgar Michelangeli	5 4 1 1 1	(3-2) (2-2) (1-0) (1-0) (1-0) (1-0)

# Starting Lineup By Lineup Spot (Team W-L record when starter)

LEADOFF: Carl Chester	13	(9-4)
2ND SPOT:	15	(9-4)
Ricky Eusebio 3RD SPOT:	13	(9-4)
Zack Collins George Iskenderian CLEANUP:	11 2	(8-3) (1-1)
David Thompson Willie Abreu Zack Collins George Iskenderian	5 5 2 1	(4-1) (3-2) (1-1) (1-0)
5TH SPOT: Willie Abreu David Thompson	8 5	(6-2) (3-2)
6TH SPOT: George Iskenderian Garrett Kennedy David Thompson	6 4 3	(3-3) (4-0) (2-1)
7TH SPOT: Garrett Kennedy George Iskenderian Edgar Michelangeli Brandon Lopez 8TH SPOT:	5 4 3 1	(1-4) (4-0) (3-0) (1-0)
Johnny Ruiz Edgar Michelangeli Brandon Lopez Christopher Barr Sebastian Diaz	5 4 2 1 1	(4-1) (2-2) (1-1) (1-0) (1-0)
9TH SPOT: Christopher Barr Brandon Lopez Sebastian Diaz Johnny Ruiz Jacob Heyward	6 4 1 1	(4-2) (3-1) (1-0) (0-1) (1-0)







# 2015 Miami Hurricanes Baseball Games Summary for Miami (FL) (as of Mar 04, 2015) (All games)



<b>Score I</b> Miami ( Oppone	FL)	ngs	<b>1</b> 10 6	<b>2</b> 18 11	<b>3</b> 8 7	<b>4</b> 20 10	<b>5</b> 3 3	<b>6</b> 12 3	<b>7</b> 5 1	<b>8</b> 12 7	<b>9</b> 4 7	<b>Total</b> 92 55	
Record when Overall Conference Non-Conference Home games Away games Neutral site Day games Night games vs Left starter vs Right starter 1-Run games		9-4 0-0 9-4 8-1 1-3 0-0 2-2 7-2 5-1 4-3 2-2 1-1			After 6 leading trailing tied After 7 leading trailing tied After 8 leading trailing tied Hit 0 home runs					6-0 2-3 1-1 6-0 2-3 1-1 7-0 2-3 0-1 5-2 3-2			
2-Run games 5+Run games Extra innings Shutouts			3- 0- 0-	1 0	1 home run 2+ home runs Opponent 0 home runs 1 home run					1-0 5-3 4-1			
Scoring 0-2 runs 3-5 runs 6-9 runs 10+ runs			0- 3- 5- 1-	2 1				Mad	2+ ł e 0 err 1 er	ors ror	0-0 1-1 3-2 5-1		
Opponent 0-2 runs 3-5 runs 6-9 runs 10+ runs			2- 6- 1- 0-	2 0		Opp. made 0 errors 1 error					1-2 3-1 5-1		
Scored in 1st inning Opp. scored in 1st Scores first Opp. scores first			4- 2- 6- 3-	1 2	Out-hit by opponent					6-1 3-3 0-0			
<b>Record</b> Runs W-L	l <b>when</b> 0 0-0	team s 1 0-1	2 0-0	3 0-2		4 -0	5 2-0	6 0-		7 2-0	8 1-0	9 2-0	10+ 1-0
<b>Record</b> Runs W-L	0 0 0-0	<b>oppon</b> 1 0-0	<b>ent sc</b> 2 2-1	ores: 3 4-0		4 -1	5 1-1	6 0-		7 1-0	8 0-0	9 0-0	10+ 0-1
<b>Record</b> Inn. W-L		2	3	4 6-0	-	5 -0	6 6-0	7 6-		8 7-0			
<b>Record</b> Inn. W-L	1 2-1	2	3	4 2-4		5 -4	6 2-3	7 2-		8 2-3			
<b>Record</b> Inn. W-L	1 3-2	<b>tied af</b> 2 1-1	<b>ter:</b> 3 1-2	4 1-0		5 -0	6 1-1	7 1-		8 0-1			
Current winning streak: 1 Longest winning streak: 4 Longest losing streak: 2													
Home attendance : $22003$ ( 9 dates $avg = 2444$ ) Away attendance : $15573$ ( 4 dates $avg = 3893$ ) Total attendance : $37576$ ( $13$ dates $avg = 2890$ )													







### 2015 Miami Hurricanes Baseball Miscellaneous Stats for Miami (FL) (as of Mar 04, 2015) (All games)



Multiple Hit Games	2	3	4	5+	Total
Ricky Eusebio	4	1	-	-	5
David Thompson	3	1	-	-	4
Carl Chester	3	1	-	-	4
George Iskenderian	1	1	1	-	3
Zack Collins	3	-	-	-	3
Willie Abreu	2	-	1	-	3
Garrett Kennedy	1	1	-	-	2
Christopher Barr	2	-	-	-	2
Edgar Michelangeli	1	-	-	-	1
Malik Rosier	1	-	-	-	1
Johnny Ruiz	1	-	-	-	1
Brandon Lopez	1	-	-	-	1
TEAM	23	5	2	0	30

Multiple RBI Games	2	3	4	5+	Total
Zack Collins	-	3	-	-	3
David Thompson	1	-	1	-	2
George Iskenderian	1	1	-	-	2
Johnny Ruiz	1	1	-	-	2
Garrett Kennedy	2	-	-	-	2
Willie Abreu	2	-	-	-	2
Ricky Eusebio	-	1	-	-	1
Edgar Michelangeli	1	-	-	-	1
Jacob Heyward	1	-	-	-	1
Malik Rosier	-	1	-	-	1
TEAM	9	7	1	0	17

Longest	Current
7	-
7	5
5	5
4	1
4	-
4	-
4	4
3	1
3	2
3	-
3	3
2	-
1	1
1	-
1	1
1	1
	7 7 5 4 4 4 3 3 3 2 1 1

Reached Base Streaks	Longest	Current
George Iskenderian	13	13
Zack Collins	13	13
Ricky Eusebio	7	5
Carl Chester	7	5
David Thompson	7	5
Christopher Barr	7	-
Willie Abreu	6	6
Edgar Michelangeli	5	4
Garrett Kennedy	5	5
Brandon Lopez	4	1
Jacob Heyward	3	3
Sebastian Diaz	3	3
Justin Smith	2	-
Peter Crocitto	1	1
Johnny Ruiz	1	1
Malik Rosier	1	1



