

MIAMI BASEBALL GAME NOTES

Miami Athletic Communications • 5821 San Amaro Drive • Coral Gables, FL 33146

Web: TheUBaseball.com • Facebook: Facebook.com/TheUBaseball • Twitter: @CanesBaseball

Home to four National Championships in the last 30 years (1982, 1985, 1991, 2001)

GAME INFORMATION

Date: April 10, 2013 Game Time: 6 p.m.

Site: Coral Gables, Fla. | A-Rod Park at Mark Light Field (4,999)

TV: Canes All-Access (\$)

Radio: WVUM 90.5 FM | WVUM.org

<u>Live Stats</u>: HurricaneSports.com <u>Twitter Updates</u>: @CanesBaseball **Postgame Highlights**: HurricaneSports.com

All-Time Series:

Miami leads Stetson, 109-42

Last Meeting: Miami won, 3-2 (Coral Gables, Fla.)

* April 18, 2012

Streak: Miami, 5 wins Last Ten: Miami leads, 8-2

MIAMI 21-14, 6-9 ACC

Last Game: April 7, 2013 (Coral Gables, Fla.)

●1-5 loss, No. 5 Florida State

 Head Coach:
 Jim Morris (Elon, 1973)

 D1 Career:
 1,375-602-4 (32nd season)

at UM: 871-335-3 (20th season)

Facebook: /TheUBaseball
Blog: TheUBaseball.com

Twitter:

Stetson 15-18, 4-6 A-Sun

@CanesBaseball / @Coach3Morris

Last Game: April 8, 2013 (Daytona Beach, Fla.)
• 2-10 loss, Bethune-Cookman

 Head Coach:
 Pete Dunn (Stetson, 1972)

 Career:
 1,217-780-3 (34th season)

 at SU:
 1,217-780-3 (34th season)

Twitter: @StetsonBaseball

MIAMI COMMUNICATIONS

Camron Ghorbi Assistant Comm. Director 0: 305-284-3230

C: 786-877-7329
e: c.ghorbi@miami.ed

e: c.ghorbi@miami.edu t: @CamronGhorbi



GAME 36 CORAL GABLES, FL

MIAMI HURRICANES (21-14, 6-9 ACC)

Head Coach: Jim Morris (Elon, 1973)

Career Division I Record: 1,375-602-4 (32nd season) | at Miami: 871-335-3 (20th season)

STETSON HATTERS (15-18, 4-6 A-Sun)

Head Coach: Pete Dunn (Stetson, 1972)

Career Division I Record: 1,217-780-3 (34th season) | at SU: 1,217-780-3 (34th season)

STORY LINES

VS.

- The Miami Hurricanes will wrap up their five-game homestand Wednesday with a midweek contest against visiting Stetson.
- After a five-year hiatus in the head-to-head series, Stetson (DeLand, Fla.) will be making the trip south for the second straight season. Miami took the 2012 matchup with a 3-2 win inside Alex Rodriguez Park at Mark Light Field.
- Despite dropping two of three to fifth-ranked FSU over the weekend, the Hurricanes enter the most recent Ratings Percentage Index (RPI) at No. 17 - and with the second-toughest strength of schedule in the nation, according to WarrenNolan.com.
- Junior RHP Javi Salas will take the mound for the second straight season against the Hatters. The Coral Gables, Fla., native
 went 6.1 innings in last year's rendition, scattering seven hits while striking out five batters en route to the victory.
- Among last season's top performers against SU: Tyler Palmer (one hit, one walk) and Esteban Tresgallo (one hit, one run).
- Jim Morris and Pete Dunn rank among the winningest coaches in college baseball history. The two have combined for over 2,500 wins in 66 combined years as Division I head coaches.
- · Miami will look to end its homestand on a high note before traveling to College Park, Md., and a weekend series with Maryland.

STARTING PITCHERS



RHP Javi Salas

2-4, 4.14 ERA





LHP Adam Schaly 0-1, 4.82 ERA

Starting Pitcher Notes

- Salas will be making his fourth consecutive start in the midweek role after opening 2013 on the weekend.
- The Coral Gables, Fla., native went seven innings last time out against Bethune-Cookman (April 3), scattering eight hits and three earned runs
- Salas delivered one of the best starts of his UM career as a sophomore in a midweek win over FAU, striking out a career-best 10 batters in an April 24, 2012 win over the Owls.

PO'	POTENTIAL STARTERS										
Pos.	#	Player	AVG.	AB	R	Н	2B	3B	HR	RBI	SB
C	10	Alex San Juan	.311	106	12	33	4	1	1	13	2-3
1B	17	Christopher Barr	.269	67	21	18	1	1	0	3	6-7
2B	7	Alex Hernandez	.283	120	26	34	6	0	1	18	3-10
SS	51	Brandon Lopez	.237	93	10	22	0	0	0	3	3-4
3B	27	Brad Fieger	.289	114	8	33	9	0	0	21	2-4
LF	8	Michael Broad	.274	84	11	23	4	0	1	15	1-3
CF	36	Dale Carey	.193	83	15	16	2	2	1	4	9-11
RF	2	Chantz Mack	.277	119	26	33	7	1	0	17	2-3
DH	19	David Thompson	.271	85	5	23	7	0	2	23	0-1

MIAMI RESERVES											
Pos.	#	Player	AVG.	AB	R	Н	2B	3B	HR	RBI	SB
C	40	Garrett Kennedy	.255	51	3	13	1	0	1	7	0-1
0F	41	Ricky Eusebio	.230	74	10	17	3	0	0	6	6-7
0F	9	Tyler Palmer	.213	47	6	10	2	0	0	2	1-2
0F	24	Grant Heyman	.182	33	1	6	1	1	0	4	1-1
3B	14	Esteban Tresgallo	.000	6	1	0	0	0	0	1	0-0









2013 SCHEDULE (21-14, 6-9 ACC)

2013	JUILLUULL (21-17,	O-J AUU
DATE	OPPONENT	TIME/RESULT
2/15	Rutgers	W, 5-4
2/16	Rutgers	W, 4-1 (7 inn.)
2/17	Rutgers	W, 7-0
2/20	at Florida Atlantic	W, 5-4 (11 inn.)
2/22	Milwaukee	W, 6-1
2/23	Milwaukee	W, 6-1
2/24	Milwaukee	W, 7-6
2/26	Saint Thomas	W, 5-4
2/27	Barry	W, 5-1
3/1	at Florida	W, 3-2
3/2	at Florida	L, 4-6
3/3	at Florida	L, 3-6
3/5	Maine	W, 6-2
3/6	Central Florida	W, 5-0
3/8	Duke*	L, 2-4
3/9	Duke*	L, 2-9
		W, 5-3
3/10	Duke*	
3/12	Illinois State	L, 17-6
3/13	Illinois State	W, 9-2
3/15	at North Carolina*	W, 4-1
3/16	at North Carolina*	L, 2-14
3/17	at North Carolina*	L, 1-4
3/19	Columbia	W, 9-6
3/20	Columbia	W, 6-4
3/22	Virginia Tech*	W, 11-9
3/23	Virginia Tech*	W, 2-0
3/24	Virginia Tech*	L, 5-8 (10 inn.)
3/27	Florida Atlantic	<u>L, 1-6</u>
3/29	at Virginia*	L, 4-15
3/30	at Virginia*	L, 1-8
3/31	at Virginia*	W, 4-3
4/3	Bethune-Cookman	L, 3-5
4/5	Florida State*	L, 2-4
4/6	Florida State*	W, 6-0
4/7	Florida State*	L, 1-5
4/10	Stetson	6 p.m.
4/12	at Maryland*	6:30 p.m.
4/13	at Maryland*	TBA
4/14	at Maryland*	1 p.m.
4/17	Bethune-Cookman	6 p.m.
4/19	Clemson*	7 p.m.
4/20	Clemson*	7 p.m.
4/21	Clemson*	1 p.m.
4/24	Florida Atlantic	6 p.m.
4/26	at Boston College*	2:30 p.m.
4/27	at Boston College*	1:30 p.m.
4/28	at Boston College*	1 p.m.
5/3	St. John's	7 p.m.
5/4	St. John's	
5/5	St. John's	7 p.m.
		1 p.m.
5/10	at Wake Forest*	6 p.m.
5/11	at Wake Forest*	4 p.m.
5/12	at Wake Forest*	1 p.m.
5/16	Georgia Tech*	7 p.m.
5/17	Georgia Tech*	7 p.m.
5/18	Georgia Tech*	1 p.m.

All home games (**in bold**) played at Alex Rodriguez Park at Mark Light Field

2013 ROSTER

	Name	Yr.	Pos.	B/T.
0	Roger Gonzalez	Fr.	C	S/R
	Miami, Fla. Florida Christian			
2	Chantz Mack	Sr.	0F	L/L
	Homestead, Fla. Archbishop Carroll			
4	Alexander Fernandez	Jr.	SS	R/R
	Southwest Ranches, Fla. Archbishop			
7	Alexander Hernandez	Jr.	SS	R/R
	West Palm Beach, Fla. Palm Beach C			
В	Michael Broad	Sr.	0F	R/R
_	Fort Lauderdale, Fla. Nova			
9	Tyler Palmer	Jr.	INF	R/R
	Pembroke Pines, Fla. University			
10	Alex San Juan	Sr.	C	R/R
	Miami, Fla. Christopher Columbus		11.15	5
14	Esteban Tresgallo	Soph.	INF	R/R
	Guaynabo, Puerto Rico Colegio Mari:		1110	
16	AJ Salcines	Jr.	LHP	L/L
	Miami, Fla. Florida Christian	Г.,	10/05	1.0
17	Christopher Barr	Fr.	1B/0F	L/L
10	Royal Palm Beach, Fla. Royal Palm B		LUD	1.7
18	Chris Diaz	Soph.	LHP	L/L
10	Florida City, Fla. Gulliver Prep	Г.,	10/05	D /P
19	David Thompson	Fr.	1B/0F	R/R
,,	Miami, Fla. Westminster Christian	le .	DLID	D /D
22	Javi Salas	Jr.	RHP	R/R
	Crant Hayman		ΛΓ	L/D
24	Grant Heyman	Fr.	0F	L/R
77	Pittsford, N.Y. Pittsford-Sutherland	le .	INF	D /D
27	Brad Fieger	Jr.	INF	R/R
20	Naples, Fla. Naples Jace Herrera	R-Fr.	DUD	D/D
28		n-ΓI.	RHP	R/R
20	Apopka, Fla. Wekiva	D Er	LUD	1 /1
30	Andrew Suarez	R-Fr.	LHP	L/L
21	Miami, Fla. Christopher Columbus	D Conh	DUD	D/D
31	Sam Abrams Miami Ela Killian	R-Soph.	RHP	R/R
,,	Miami, Fla. Killian	lr.	DUD	D/D
32	Adam Sargent	Jr.	RHP	R/R
2/	Miami, Fla. Palmetto Senior	R-Fr.	DHD	D/D
34	Ryan Otero		RHP	R/R
36	Coral Gables, Fla. Ransom Everglade		0E	D/D
90	Dale Carey	Jr.	0F	R/R
	Marietta, Ga. Wheeler	C.	DUD	
37	Eric Nedeljkovic	Sr.	RHP	R/R
37	Eric Nedeljkovic Folsom, Calif. Sierra College			R/R
	Eric Nedeljkovic Folsom, Calif. Sierra College Garrett Kennedy	Sr. Soph.	RHP C	
37 40	Eric Nedeljkovic Folsom, Calif. Sierra College Garrett Kennedy Davie, Fla. Archbishop McCarthy	Soph.	C	R/R L/R
37 40	Eric Nedeljkovic Folsom, Calif. Sierra College Garrett Kennedy Davie, Fla. Archbishop McCarthy Ricky Eusebio			R/R
37 40 41	Eric Nedeljkovic Folsom, Calif. Sierra College Garrett Kennedy Davie, Fla. Archbishop McCarthy Ricky Eusebio Homestead, Fla. Gulliver Prep	Soph. Fr.	C OF	R/R L/R R/R
37 40 41	Eric Nedeljkovic Folsom, Calif. Sierra College Garrett Kennedy Davie, Fla. Archbishop McCarthy Ricky Eusebio Homestead, Fla. Gulliver Prep Edgard Michelangeli	Soph.	C	R/R L/R
37 40 41	Eric Nedeljkovic Folsom, Calif. Sierra College Garrett Kennedy Davie, Fla. Archbishop McCarthy Ricky Eusebio Homestead, Fla. Gulliver Prep Edgard Michelangeli Miami, Fla. Florida Christian	Soph. Fr. Fr.	C OF INF	R/R L/R R/R
37 40 41	Eric Nedeljkovic Folsom, Calif. Sierra College Garrett Kennedy Davie, Fla. Archbishop McCarthy Ricky Eusebio Homestead, Fla. Gulliver Prep Edgard Michelangeli Miami, Fla. Florida Christian Thomas Woodrey	Soph. Fr. Fr. Fr.	C OF	R/R L/R R/R
37 40 41 42	Eric Nedeljkovic Folsom, Calif. Sierra College Garrett Kennedy Davie, Fla. Archbishop McCarthy Ricky Eusebio Homestead, Fla. Gulliver Prep Edgard Michelangeli Miami, Fla. Florida Christian Thomas Woodrey Lighthouse Point, Fla. Cardinal Gibbo	Fr. Fr. Fr. pns	C OF INF LHP	R/R L/R R/R R/R
37 40 41 42	Eric Nedeljkovic Folsom, Calif. Sierra College Garrett Kennedy Davie, Fla. Archbishop McCarthy Ricky Eusebio Homestead, Fla. Gulliver Prep Edgard Michelangeli Miami, Fla. Florida Christian Thomas Woodrey Lighthouse Point, Fla. Cardinal Gibbo	Soph. Fr. Fr. Fr.	C OF INF	R/R L/R R/R
37 40 41 42 43	Eric Nedeljkovic Folsom, Calif. Sierra College Garrett Kennedy Davie, Fla. Archbishop McCarthy Ricky Eusebio Homestead, Fla. Gulliver Prep Edgard Michelangeli Miami, Fla. Florida Christian Thomas Woodrey Lighthouse Point, Fla. Cardinal Gibbi Vince Kossak Lake Worth, Fla. Trinity Christian	Fr. Fr. Fr. Sr.	C OF INF LHP	R/R L/R R/R R/R L/L
37 40 41 42 43	Eric Nedeljkovic Folsom, Calif. Sierra College Garrett Kennedy Davie, Fla. Archbishop McCarthy Ricky Eusebio Homestead, Fla. Gulliver Prep Edgard Michelangeli Miami, Fla. Florida Christian Thomas Woodrey Lighthouse Point, Fla. Cardinal Gibbo Vince Kossak Lake Worth, Fla. Trinity Christian John Lawroski	Fr. Fr. Fr. pns	C OF INF LHP	R/R L/R R/R R/R
37 40 41 42 43	Eric Nedeljkovic Folsom, Calif. Sierra College Garrett Kennedy Davie, Fla. Archbishop McCarthy Ricky Eusebio Homestead, Fla. Gulliver Prep Edgard Michelangeli Miami, Fla. Florida Christian Thomas Woodrey Lighthouse Point, Fla. Cardinal Gibbo Vince Kossak Lake Worth, Fla. Trinity Christian John Lawroski Ocala, Fla. Birmingham Southern	Fr. Fr. Fr. ons Sr. R-Soph.	C OF INF LHP RHP INF	R/R L/R R/R R/R L/L R/R R/R
37 40 41 42 43	Eric Nedeljkovic Folsom, Calif. Sierra College Garrett Kennedy Davie, Fla. Archbishop McCarthy Ricky Eusebio Homestead, Fla. Gulliver Prep Edgard Michelangeli Miami, Fla. Florida Christian Thomas Woodrey Lighthouse Point, Fla. Cardinal Gibbo Vince Kossak Lake Worth, Fla. Trinity Christian John Lawroski Ocala, Fla. Birmingham Southern Enrique Sosa	Fr. Fr. Fr. Sr. R-Soph. Fr.	C OF INF LHP RHP INF RHP	R/R L/R R/R R/R R/R R/R R/R R/R
37 40 41 42 43 45 46	Eric Nedeljkovic Folsom, Calif. Sierra College Garrett Kennedy Davie, Fla. Archbishop McCarthy Ricky Eusebio Homestead, Fla. Gulliver Prep Edgard Michelangeli Miami, Fla. Florida Christian Thomas Woodrey Lighthouse Point, Fla. Cardinal Gibbo Vince Kossak Lake Worth, Fla. Trinity Christian John Lawroski Ocala, Fla. Birmingham Southern Enrique Sosa Panama City, Panama Academia Inter	Fr. Fr. Fr. ons Sr. R-Soph. Fr. eramerican	C OF INF LHP RHP INF RHP a de Panan	R/R L/R R/R R/R R/R L/L R/R R/R R/R
37 40 41 42 43 45 46	Eric Nedeljkovic Folsom, Calif. Sierra College Garrett Kennedy Davie, Fla. Archbishop McCarthy Ricky Eusebio Homestead, Fla. Gulliver Prep Edgard Michelangeli Miami, Fla. Florida Christian Thomas Woodrey Lighthouse Point, Fla. Cardinal Gibbo Vince Kossak Lake Worth, Fla. Trinity Christian John Lawroski Ocala, Fla. Birmingham Southern Enrique Sosa Panama City, Panama Academia Inte	Fr. Fr. Fr. Sr. R-Soph. Fr.	C OF INF LHP RHP INF RHP	R/R L/R R/R R/R R/R R/R R/R R/R
37 40 41 42 43 45 46 47	Eric Nedeljkovic Folsom, Calif. Sierra College Garrett Kennedy Davie, Fla. Archbishop McCarthy Ricky Eusebio Homestead, Fla. Gulliver Prep Edgard Michelangeli Miami, Fla. Florida Christian Thomas Woodrey Lighthouse Point, Fla. Cardinal Gibbo Vince Kossak Lake Worth, Fla. Trinity Christian John Lawroski Ocala, Fla. Birmingham Southern Enrique Sosa Panama City, Panama Academia Intel Brandon Lopez Miramar, Fla. American Heritage	Soph. Fr. Fr. Fr. ons Sr. R-Soph. Fr. eramerican. Fr.	C OF INF LHP INF RHP a de Panara SS	R/R L/R R/R R/R L/L R/R R/R R/R R/R R/R
37 40 41 42 43 45 46 47	Eric Nedeljkovic Folsom, Calif. Sierra College Garrett Kennedy Davie, Fla. Archbishop McCarthy Ricky Eusebio Homestead, Fla. Gulliver Prep Edgard Michelangeli Miami, Fla. Florida Christian Thomas Woodrey Lighthouse Point, Fla. Cardinal Gibbo Vince Kossak Lake Worth, Fla. Trinity Christian John Lawroski Ocala, Fla. Birmingham Southern Enrique Sosa Panama City, Panama Academia Intel Brandon Lopez Miramar, Fla. American Heritage Eric Whaley	Soph. Fr. Fr. Fr. ons Sr. R-Soph. Fr. eramerican. Fr. Sr.	C OF INF LHP RHP INF RHP a de Panan	R/R L/R R/R R/R R/R L/L R/R R/R R/R
37 40 41 42 43 45 46 47 51	Eric Nedeljkovic Folsom, Calif. Sierra College Garrett Kennedy Davie, Fla. Archbishop McCarthy Ricky Eusebio Homestead, Fla. Gulliver Prep Edgard Michelangeli Miami, Fla. Florida Christian Thomas Woodrey Lighthouse Point, Fla. Cardinal Gibbo Vince Kossak Lake Worth, Fla. Trinity Christian John Lawroski Ocala, Fla. Birmingham Southern Enrique Sosa Panama City, Panama Academia Intel Brandon Lopez Miramar, Fla. American Heritage Eric Whaley Pompano Beach, Fla. Cardinal Gibbo	Soph. Fr. Fr. Fr. ons Sr. R-Soph. Fr. eramerican. Fr. Sr. ns	C OF INF LHP RHP INF RHP a de Panan SS RHP	R/R L/R R/R R/R L/L R/R R/R R/R R/R R/R
37 40 41 42 43 45 46 47 51	Eric Nedeljkovic Folsom, Calif. Sierra College Garrett Kennedy Davie, Fla. Archbishop McCarthy Ricky Eusebio Homestead, Fla. Gulliver Prep Edgard Michelangeli Miami, Fla. Florida Christian Thomas Woodrey Lighthouse Point, Fla. Cardinal Gibbo Vince Kossak Lake Worth, Fla. Trinity Christian John Lawroski Ocala, Fla. Birmingham Southern Enrique Sosa Panama City, Panama Academia Intel Brandon Lopez Miramar, Fla. American Heritage Eric Whaley Pompano Beach, Fla. Cardinal Gibbo Frank Grandinette	Soph. Fr. Fr. Fr. ons Sr. R-Soph. Fr. eramerican. Fr. Sr.	C OF INF LHP INF RHP a de Panara SS	R/R L/R R/R R/R L/L R/R R/R R/R R/R R/R
37	Eric Nedeljkovic Folsom, Calif. Sierra College Garrett Kennedy Davie, Fla. Archbishop McCarthy Ricky Eusebio Homestead, Fla. Gulliver Prep Edgard Michelangeli Miami, Fla. Florida Christian Thomas Woodrey Lighthouse Point, Fla. Cardinal Gibbo Vince Kossak Lake Worth, Fla. Trinity Christian John Lawroski Ocala, Fla. Birmingham Southern Enrique Sosa Panama City, Panama Academia Intel Brandon Lopez Miramar, Fla. American Heritage Eric Whaley Pompano Beach, Fla. Cardinal Gibbo	Soph. Fr. Fr. Fr. ons Sr. R-Soph. Fr. eramerican. Fr. Sr. ns	C OF INF LHP RHP INF RHP a de Panan SS RHP	R/R L/R R/R R/R L/L R/R R/R R/R R/R R/R

QUICK FACTS

THE UNIVERSITY

THE CHIVENSHI	
Name of School	University of Miami
City, State, Zip	Coral Gables, FL, 33146
Founded	1925
Enrollment	15,629
Nickname	Hurricanes
School Colors	Orange (1665), Green (3435) & White
Mascot	Sebastian the Ibis
Ballpark Ale	x Rodriguez Park at Mark Light Field
Capacity	4,999
Affiliation	NCAA Division I
Conference	Atlantic Coast
President	Dr. Donna E. Shalala
Director of Athleti	cs Blake James
Ticket Office	(305) 284-2263
Athletics Website	HurricaneSports.com
DDOCDAM IIICTOD	W.

PROGRAM HISTORY

First Year of Baseball	1940
All-Time Record	2,382-968-18 (.709)
Years in College World Series/Last	23/2008
College World Series Record	47-38 (.553)
National Championships	4
*1982, 1985, 1999, 2001	
Years in NCAA Regional/Last	41/2012

NCAA Regional Record
Years in NCAA Super Regional/Last
NCAA Super Regional Record
Last Postseason Opponent
Missouri State/2012
Coral Gables Regional

Coral Gables Regional
Result Lost, 12-2

TEAM INFORMATION

36-23
25-10
10-5
9-9
6-9
2-4
16-14/3rd (Coastal)
2-4
2-2
0-2

COACHING STAFF

Alma Mater

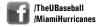
Head Coach	Jim Morris
Alma Mater	Elon, '73
Overall Record (Yrs.)	1,375-602-4 (32)
Record at UM (Yrs.)	871-335-3 (20)
Assistant Coach/Hitting	Gino DiMare
Alma Mater	Miami, '98
Assistant Coach/Pitching	J.D. Arteaga
Alma Mater	Miami, '02
Volunteer Coach	Lou Palmisano


Director of Operations Associate Athletic TrainerRobert "G.M." McDaniel
Kenny Johnson

Broward College, '03

ATHLETIC COMMUNICATIONS

Assistant Director of Communications / Baseball
Camron Ghorbi c.ghorbi@miami.edu
Office (305) 284-3230
Cell 786) 877-7329









^{*} indicates Atlantic Coast Conference game

3 JIM MORRIS 2001, 1999 & 1994 COACH OF THE YEAR • 2008 ACC COACH OF THE YEAR



In his 20th season at Miami, no other program nor head coach, has qualified for the College World Series as much as Morris and his Hurricanes. which has qualified for Miami, NCAA Tournament an NCAA-record consecutive years, has made it to Omaha in 11 of Morris' 19 seasons in Coral Gables. Morris set an NCAA record for guiding a program to the CWS in each of his first six years at UM. In addition, Morris won a record 13 consecutive NCAA Regionals from 1994-2006.

- Morris has directed the Hurricanes to a 871-335-3 (.724) mark since arriving in 1994. Including his 12 seasons at Georgia Tech (1982-93), Morris has forged a 1,375-602-4 (.696) Division I record in 31+ years as a head coach. Overall, Morris has been the head coach at the collegiate level for 34 seasons, spending the first four at DeKalb (Ga.) C.C. (now Georgia Perimeter College) from 1976-79, and has recorded a 1,506-643-4 (.701) mark
- In addition to carrying on Miami's great baseball reputation in the last 19 years, Morris personally led the charge in the construction of Alex Rodriguez Park, and logged hundreds of hours raising funds for the stadium project.

MORRIS IS A REGIONAL REGULAR

- Jim Morris earned his 28th consecutive NCAA regional bid in 2012 when he guided the Canes to one of 16 host sites for the first round of the postseason. He has led Miami to a regional in each of his 19 seasons (1994-2012), winning 15 of his last 19 appearances. The 13 consecutive regional championships (94-06) was an NCAA record. He also went to nine straight regionals from 1985-93 with Georgia Tech. Additionally, Miami has advanced to nine Super Regionals under Morris.
- Affectionately known as "3" by those surrounding the UM program, Morris led the 2012 Hurricanes to their 40th-straight NCAA Tournament. Five players from the 2012 team were selected in last year's Major League Baseball Draft: E.J. Encinosa, Eric Erickson, Steven Ewing, Peter O'Brien and Stephen Perez.

MORRIS IN 35th SEASON AS A COLLEGE COACH

- Morris currently has a 1.375-602-4 (.696) record at the Division I level. As a head coach overall, he has compiled a 1,505-641-4 (.701) record over 30-plus years.
- Jim Morris notched his milestone 1,000th win against his former school, Georgia Tech, with a 16-13 win on April 4, 2004. Thirteen days later, he notched win No. 500 at Miami with a 7-3 win against Florida State on April 17. Morris' 1,000th win as a head coach, including four years at DeKalb Junior 2004 Golden Key Honor Society College, came in a 5-3 win over Northeastern on March 23, 2001.
- Morris entered 2013 as the fifth-winningest active coach in Division I baseball history with 1.354 wins. His impressive win total ranks him No. 12 all-time for any coach, regardless of division.
- Including his time at DeKalb C.C., Morris won his 1,500th game as a head coach in Miami's 4-1 upset of No. 1 North Carolina on March 15, 2013 in Chapel Hill, N.C.



JIM MORRIS MAKING HISTORY

- · The only coach in NCAA history to take a school to the College World Series in each of his first six years at a program. Morris has gone to Omaha with Miami in 11 of 19 seasons and led the Canes to straight NCAA Regional Championships, an NCAA record.
- Named National Coach of the Year five times while at Miami by Baseball America in 1994 and by the ABCA and Collegiate Baseball in 1999 and 2001.

HONORS AND AWARDS

8 Atlantic Coast Conference Coach of the Year

2006 Federal Bureau of Investigation (FBI) Citizens Academy

2005 Recipient of the Iron Arrow - The highest honor bestowed upon a

person by the University of Miami 2005 Elected to Orange Bowl Committee Board

2003 Inducted into the University of Miami Athletics Hall of Fame

2001 College World Series Champion 2001 Collegiate Baseball National Coach of the Year

2001 ABCA National and Regional Coach of the Year

1999 College World Series Champion

1999 Collegiate Baseball National Coach of the Year

1999 ABCA National and Regional Coach of the Year 1999 Inducted into Georgia Tech Athletics Hall of Fame

1998 ABCA Atlantic Region Coach of the Year 1997 ABCA Atlantic Region Coach of the Year

1996-2001 NCAA Rules Committee Member



TAKE A STAND...

- The Hurricanes will wrap up their five-game homestand Wednesday with a midweek tilt against visiting Stetson. First pitch is set for 6 p.m.
- Miami boasts an 8-3 record (.728 winning percentage) in midweek games in 2013. 10 of those 11 games have been played inside the friendly confines of Alex Rodriguez Park at Mark Light Field.
- Two legendary head coaches will meet once again at The Light
 Jim Morris (Miami) and Pete Dunn (Stetson) have combined for over
 2,000 wins at their respective institutions

BUILDING MOMENTUM...

- In the latest Ratings Percentage Index rankings from both Boyd's World and WarrenNolan.com, Miami is ranked No. 17 in RPI. Additionally, Warren Nolan has Miami with the second-toughest schedule of any team nationwide.
- The Hurricanes have six wins against teams ranked in the Top 20 in Boyd's World RPI, and boast a 9-8 overall record against Boyd's World Top 50 RPI teams.
- Miami's recent weekend set with fifth-ranked Florida State marked the team's fourth straight series against a ranked foe.

STARTING OFF STRONG...

- Sophomore Chris Diaz has impressed as Friday night starter, delivering a team-best six quality starts in eight chances this season.
 The Florida City, Fla., native ranks eighth in the ACC with an ERA of 2.05.
- Junior Bryan Radziewski boasts a team-best ERA of 0.78 having surrendered just three earned runs all season. He has also recorded an eye-popping 49:8 strikeout-to-walk ratio through six starts.
- Radziewski (0.82, No. 1), Diaz (2.94, No. 15) and sophomore Andrew Suarez (3.18, No. 16) all rank in the top 20 in ERA among ACC starters in conference competition this season.

CLOSING IT OUT...

- Senior Eric Nedeljkovic has been Miami's most reliable reliever out of the bullpen, and has allowed just two runs in 17.2 innings of work this season.
- The Folsom, Calif., native, who ranks second in the Atlantic Coast Conference with six saves, has allowed only 12 hits in 16 appearances, and has a dominant 20:2 strikeout-to-walk ratio.

LAST YEAR'S MATCHUP...

- Miami starter Javi Salas scattered seven hits and two runs in 6.1 innings, earning the victory in a 3-2 win over the Hatters at The Light on April 18, 2012.
- Relievers Chris Diaz, Eric Nedeljkovic and AJ Salcines combined to pitch the final 2.2 scoreless innings, allowing just one hit while striking out four batters combined.
- Jarred Mederos and Stephen Perez each homered, while Tyler Palmer delivered an RBI single. Miami was outhit by Stetson 8-7, but managed to hold on, as Salcines earned his second save of the season.

WarrenNolan.com RPI Rankings April 8, 2013

	Strength of Schedule
1) Oregon State (25-5)	3
2) Vanderbilt (29-4)	13
3) Louisiana State (30-2)	59
4) North Carolina (29-2)	69
5) Virginia (30-3)	72
6) Florida State (27-5)	57
7) Indiana (25-4)	88
8) Cal State Fullerton (28-	4) 78
9) Virginia Tech (21-12)	4
10) Arizona State (19-9-1)	5
11) Oregon (23-8)	34
12) North Carolina State (24-10) 9
13) South Carolina (26-7)	39
14) Mississippi State (26-	9) 22
15) South Alabama (24-9)	52
16) Ole Miss (23-9)	33
17) Miami (19-14)	2
18) Oklahoma (27-6)	105
19) Florida (15-18)	1


The Hurricanes in 2013

20) Georgia Tech (23-9)

Overall	21-14
ACC Record	6-9
Home	17-8
Away	4-6
Neutral	0-0
Day	г л
Night	
vs. Left-hander	7-5
vs. Right-hander	14-9
In February	9-0
In March	11-11
In April	1-3
In May	
In June	
On Monday	0-0
On Tuesday	3-1
On Wednesday	5-2
On Thursday	0-0
On Friday	4-3
On Saturday	5-4
On Sunday	4-4
1-Run games	6-0
2-Run games	4-4
3-Run games	3-3
4-Run games	2-1
5 + Run games	6-6
In Extra Innings	1-1
Shutouts	4-0
Game 1 of a series	5-3
Game 2 of a series	4-4
Game 3 of a series	4-5
Scoring 0-2 runs	1-8
Scoring 3-5 runs	10-5
Scoring 6-9 runs	9-1
Scoring 10+ runs	1-0
Scores first	16-6

C	TAD	TIME	MIIN	F				
9	IAK	טאוווו	NIN	4				
P	C	1B	2B	SS	3B	LF	CF	RF
18	10	19	7	51	27	8	36	9
22	40	19	7	51	27	9	36	2
30	10	19	7	51	27	9	36	2
43	10	19	7	51	27	9	36	2
18	10	19	7	51	27	9	36	2
22	10	19	7	51	27	9	36	22 22 22 22 22 22 22 22 22 22 22 22 22
77	10	19	7	51	27	41	36	2
43	40	19	7	51	27	24	36	2
18	10	19	7	51	27	9	36	2
22	10	19	7	51	27	9	36	2
30	40	19	7	51	27	8	41	2
43	10	19	7	51	27	24	41	2
77	10	19	7	51	27	41	36	2
18	10	19	7	51	27	41	36	2
22	10	19	7	51	27	41	36	2
30	40	17	7	51	27	24	36	2
52	10	17	7	51	27	24	36	2
77	40	19	7	51	27	17	36	2
18	10	17	7	51	27	41	36	2
22	40	19	7	51	27	17	36	2
30	10	17	7	51	27	41	36	2
52	40	17	7	51	27	41	36	2
22	10	17	9	7	27	41	36	2
18	10	17	7	51	27	8	41	2
77	40	17	7	51	27	8	41	2
30	10	17	7	51	27	41	36	2
22	40	17	7	51	27	8	41	2
18	10	17	7	51	27	41	36	2
77	40	17	46	7	27	8	41	2
30	40	17	46	7	27	8	41	2
22	40	19	41	7	27	8	36	2
18	40	17	7	51	27	8	36	2 2 2 2 2 2 2 2 2 2 2 2 2 2 2 2 2 2 2
77	10	17	7	51	9	8	36	2
30	40	17	7	51	9	8	36	2
-								

,,	10	17	,	JI	9	U	30	
30	40	17	7	51	9	8	36	2
В	ATT	ING	ORDE	R				
1	2	3	4	5	6	7	8	9
9	7	2	19	36	10	27	8	51
9	7	2	19	36	10	27	51	40
9 9 9	7	2	19	36	10	27	51	24
9	7	2	19	36	10	27	8	51
9	7	2	19	27	10	36	8	51
9	7	2	19	27	10	36	8	51
41	7	2	19	27	8	36	40	51
41	7	2	19	27	8	10	36	51
36	7	2	19	27	8	24	40	51
9	7	2	19	27	8	10	36	51
9	7	2	19	27	10	8	36	51
41	7	2	19	27	10	8	51	40
41	7	2	19	27	10	8	51	24
41	7	2	19	27	10	8	51	36
41	7	2	19	27	10	8	51	36
41	7	2	27	19	10	24	51	36
17	7	2	27	10	24	36	40	51
17	7	2	27	10	19	24	36	51
17	7	2	27	10	19	40	51	36
17	7	2	27	10	19	41	51	36
17	7	2	27	10	19	40	51	36
17	7	2	27	10	19	41	51	36
17	7	2	10	27	40	41	51	36
17	7	2	10	27	41	9	8	36
17	7	2	10	27	8	41	19	51
17	7	2	10	27	8	41	40	51
17	7	2	10	27	8	41	51	36
17	7	2	10	27	8	41	40	51
41	7	2	10	27	8	17	36	51
17	7	2	10	27	8	41	40	46
17	41	2	27	8	24	7	40	46
41	7	2	10	27	8	19	40	36
17	7	2	10	8	27	40	36	51
117	7	•	10	•	10	0.0		Г 1



Opp. scores first





19

36

PITCHER PROFILES

31 • SAM ABRAMS

RHP

R/R • 5-9 • 160 • So. • Miami, Fla.

- Returned to the team in 2013 after a one-year hiatus
- · Provides a different look out of the pen with sidearm delivery
- · Local product, who carried a perfect 4.0 GPA at nearby Killian

CAREER STATISTICS

YEAR	ERA	W-L	APP	IP	Н	R	ER	BB	SO	B/AVG
2013	10.80	0.0	3	1.2	1	2	2	2	2	.200
2011	3.72	0-0	7	9.2	9	5	4	4	5	.200 .243
CAREER	4.76	0-0	10	11.1	10	7	6	6	7	

CAREER HIGHS

nings: 3.2 (March 4, 2011 vs. Florida)

Hits: 2. four times

Earned Runs: 4 (March 26, 2011 vs. Georgia Tech)

Strikeouts: 2. twice

4 • ALEX FERNANDEZ

R/R • 5-9 • 180 • So. • Southwest Ranches, Fla.

- · Makes the permanent move to the mound after serving as both a pitcher and infielder as a freshman in 2012
- Registered nine appearances on the hill in 2012, finishing with a 2-O record and a 2.84 FRA
- · Struck out four batters across 6.1 combined innings of relief, allowing two earned runs in 2012

CAREER STATISTICS

YEAR	ERA	W-L	APP	IP	Н	R	ER	BB	SO	B/AVG
2013	9.31	0.0	7	9.2	8	10	10	6	8	.229
YEAR 2013 2012	2.84	2-0	9	6.1	7	2	2	5	4	.318
CAREER	6.75	2-0	16	16.0	15	12	12	11	12	

CAREER HIGHS

Inninas: 3.0. twice

Hits: 3 (March 12, 2013 vs. Illinois State) Earned Runs: 5 (March 16, 2013 vs. North Carolina) Strikeouts: 3 (Feb. 27, 2013 vs. Barry)

55● FRANK GRANDINETTE

RHP

RHP

- R/R 5-9 160 So. Miami, Fla.
- Three year letter winner at Boone High School (2010-12)
- His senior season he was 10-1 with 53 strikeouts, to go along with a 0.74 ERA

CAREER STATISTICS

YEAR	ERA	W-L	APP	IP	Н	R	ER	BB	SO	B/AVG
2013	6.00	1-0	14	15.0	18	11	10	7	9	.321

CAREER HIGHS

Innings: 2.0, twice

Hits: 3 (March 20, 2013 vs. Columbia)

Earned Runs: 3 (March 22, 2013 vs. Virginia Tech)

Strikeouts: 2. three times

28 • JACE HERRERA

- R/R 6-4 210 R-Fr. Apopka, Fla.
- Five-year letterman at Wekiva High (2007-2011)
- Selected by the Red Sox in the 36th round of the 2011 Draft
- . Missed 2012 while recovering from Tommy John surgery

CAREER STATISTICS

YEAR	ERA	W-L	APP	ΙP	Н	R	ER	BB	SO	B/AVG
2013	0.00	0.0	3	3.2	5	0	0	2	1	B/AVG .333

CAREER HIGHS

Innings: 2.0 (March 16, 2013 vs. North Carolina) Hits: 3 (March 16, 2013 vs. North Carolina)

Farned Runs: N/A

Strikeouts: 1 (March 12, 2013 vs. Illinois State)

45 • VINCE KOSSAK

• R/R • 6-0 • 186 • Sr. • Lake Worth, Fla.

- Transferred to Miami in 2012 from Palm Beach State College
- Served as a primary long relievers in his first season at Miami
- Factors as one of the team's key right-handed relievers in 2013

VEAR-RY-VEAR STATISTICS

YEAR	ERA	W-L	APP	IP	Н	R	ER	BB	SO	B/AVG
2013	6.28	0-0	8	14.1	18	10	10	7	13	.310
2012	7.71	0-0	8	11.2	12	10	10	5	7	.255
CAREER	6.92	0-0	16	26.0	30	20	20	12	20	

CAREER HIGHS

Innings: 3.0. twice

Earned Runs: 5 (March 12, 2013 vs. Illinois State)

Strikeouts: 3. three times

37 • ERIC NEDELJKOVIC

RHP

RHP

- R/R 6-0 175 Sr. Folsom, Calif.
- Has allowed just two runs in 16 appearances this season
- Allowed only five runs in 2012, the fewest among bullpen regulars Registered the second-lowest ERA among relievers at 1.78 in '12
- Ranked second on the team with 29 appearances in 2012

YEAR-BY-YEAR STATISTICS

YEAR	ERA	W-L	APP	IP	Н	R	ER	BB	SO	B/AVG
2013	1.02	2-1	16	17.2	12	2	2	2	20	.188
2012	1.78	0-1	29	25.1	27	10	5	6	18	.284
CAREER	1.47	2-1	45	43.0	39	12	7	8	38	

CAREER HIGHS

Innings: 2.1 (Feb. 20, 2013 vs. FAU)

Hits: 3 twice

Earned Runs: 2 (April 5, 2013 vs. Florida State) Strikeouts: 4 (Feb. 24, 2013 vs. Milwaukee)

34 • RYAN OTERO

RHP

- R/R 6-3 185 R-Fr. Coral Gables, Fla.
- Attended Ransom Everglades School in nearby Coconut Grove
- . During his senior season, batted .426 with four HR's & 31 RBI

YEAR-BY-YEAR STATISTICS

YEAR	ERA	W-L	APP	IP	Н	R	ER	BB	SO	B/AVG
2013	13.50	0.0	4	3.1	4	7	5	5	2	.267

CAREER HIGHS

Innings: 1.0, three times Hits: 3 (March 29, 2013 vs. Virginia)

Earned Runs: 3 (March 12, 2013 vs. Illinois State)

Strikeouts: 1. twice

16 • AJ SALCINES

LHP

• L/L • 6-0 • 202 • Jr. • Miami, Fla

2013 Preseason All-America Third Team (NCBWA) 2013 NCBWA Stopper of the Year Watch List

- Named 2012 Team MVP after a dominant sophomore season
- Ranked second on the team with seven saves in 2012
- Tied for the Atlantic Coast Conference lead in appearances (39)
- Registered the lowest ERA on the entire pitching staff (1.40)

.....

CAREER	SIA	11511	٠٥							
YEAR	ERA	W-L	APP	IP	Н	R	ER	BB	SO	B/AVG
2013	8.53	2-3	17	18.1	25	20	17	8	19	.325
2012	1.40	3-0	39	38.2	26	10	6	11	44	.193
2011	5.27	1-0	18	27.1	33	18	16	13	27	.306
CARFER	4 16	6.3	72	84.1	84	48	30	32	qn	

CARFER HIGHS

Innings: 4.0 (March 23, 2011 vs. Florida Gulf Coast) Hits: 5 (March 30, 2013 vs. Virginia)

Earned Runs: 4 (March 30, 2013 vs. Virginia)

47 • ENRIQUE SOSA

5-9 • 180 • Fr. • Panama City, Panama

- Enrolled as a freshman before the start of the spring semester
- Attended Academia Interamericana de Panama in his native Panama City

CAREER STATISTICS

OAIIEE										
YEAR	ERA	W-L	APP	IP	Н	R	ER	BB	SO	B/AVG
2013	6.43	0-0	5	7.0	8	5	5	6	3	.296

CAREER HIGHS

Innings: 2.2 (March 12, 2013 vs. Illinois State)

Hits: 3 (March 9, 2013 vs. Duke) Earned Runs: 2, twice

Strikeouts: 2 (March 12, 2013 vs. Illinois State)

52• ERIC WHALEY

RHP

6-3 • 190 • Sr. • Pompano Beach, Fla.

2012 All-ACC Championship Team

2012 Preseason All-America Third Team (Louisville Slugger) • Served as a starter in the weekend rotation for the second

- consecutive season in 2012
- · Led all starters with a 2.68 ERA, the third-lowest figure of any member of the pitching staff
- · Delivered 12 quality starts on the year in 14 chances

CAREER STATISTICS

YEAR	ERA	W-L	GS	IP	Н	R	ER	BB	SO	B/AVG
2013	7.78	1-1	2	19.2	30	18	17	6	18	.349
2012	2.68	4-4	14	90.2	95	37	27	20	63	.270
2011	2.70	7-5	16	93.1	81	36	28	22	82	.233
2010	4.28	5-1	4	48.1	46	27	23	17	51	.258

CAREER 3.39 17-11 36 252.0 252 118 95 65 214

43 • THOMAS WOODREY LHP

6-3 • 190 • Fr. • Lighthouse Point, Fla.


- Will factor into the team's rotation in 2013 after an impressive fall campaign
- Four-year letterman at nearby Cardinal Gibbons
- Earned First-Team All-Broward recognition as a senior in 2012
- Totaled 22 wins over his four seasons of high school

CAREER STATISTICS

YEAR	ERA	W-L	APP	IP	Н	R	ER	BB	SO	B/AVG
2013	1.82	4-0	11	29.2	21	8	6	11	18	.198

CAREER HIGHS

Innings: 8.0 (March 5, 2013 vs Maine) Hits: 7 (Feb. 20, 2013 vs. FAU) Earned Runs: 3 (Feb. 20, 2013 vs. FAU) Strikeouts: 5 (Feb. 20, 2013 vs. FAU)





RHP

HITTER PROFILES

17 • CHRISTOPHER BARR 1B/0F

- L/L 6-1 180 Fr. Royal Palm Beach, Fla.
- · Earned his first career start in the series finale against Duke (March 10) and has been a key factor ever since
- · Hit .405 with 30 stolen bases his senior year of high school
- Well-known for his glove and defensive prowess, he earned First Team All-Area distinction from the Palm Beach Post in 2012

CAREER STATISTICS

		GP-GS								
2013	.269	30-18	67	18	21	1	1	0	3	

INDIVIDUAL GAME HIGHS

At-bats: 5, three times Runs: 2. three times

Hits: 3 (March 13, 2013 vs. Illinois State)

RBI: 1, three times

8 • MICHAEL BROAD

0F

- R/R 5-10 196 Sr. Fort Lauderdale, Fla.
- Moved from the infield to the outfield for his senior season, where he figures to start in left field
- Belted four homeruns in 2012, including two grand slams, while adding 30 RBI's, good for fourth-most on the team

CAREER STATISTICS

YEAR	AVG	GP-GS	AB	Н	R	2B	3B	HR	RBI
2013	.274	28-25	84			4	0	1	15
		54-48	173	42	28	10	1	4	30
2011	.248	39-32	125	31	20	8	2	3	21
2010	.343	51-39	143	49	33	7	3	7	28
CAREER	.276	172-144	525	145	92	29	6	15	94

INDIVIDUAL GAME HIGHS

At-bats: 7 (April 3, 2011 vs. Boston College) Runs: 3 two times

Hits: 3. five times RBI: 5, two times

36 • DALE CAREY

0F

0F

- R/R 6-2 184 Jr. Marietta, Ga.
- Saw action in every game but one in 2012, recording 58 starts during his sophomore season
- Recorded 214 at-bats and 58 hits as a sophomore, good for second-most on the team in both categories

CAREER STATISTICS

YEAR	AVG	GP-GS	AB	Н	R	2B	3B	HR	RBI	
2013	.193	33-28	83	16	16	2	2	1	4	
2012	.271	58-58	214	58	42	11	2	2	20	
2011	.271	GP-GS 33-28 58-58 58-44	155	42	30	8	0	1	24	
CAREER	.254	149-130	452	115	88	21	4	4	48	

INDIVIDU<u>al game highs</u>

At-bats: 6, twice Runs: 3. four times Hits: 3, five times

RBI: 3 (May 7, 2011 vs. Hofstra)

41 • RICKY EUSEBIO

- R/R 5-10 175 Fr. Homestead, Fla.
- · Recorded his first career hit in the series finale against Rutgers
- Earned Rawlings All-American Honorable Mention recognition as a senior in 2012
- . Hit .430 with 4 homeruns, 20 RBI, and 20 stolen bases his senior season

CAREER STATISTICS

YEAR		GP-GS	AB	Н	R	2B	3B	HR	RBI	
2013	.230	29-19	74	17	10	3	0	0	6	

INDIVIDUAL HIGHS

At-bats: 5, twice

Runs: 2 (March 5, 2013 vs. Maine)

Hits: 2. twice

RBI: 3 (March 22, 2013 vs. Virginia Tech)

27 • BRAD FIEGER

• R/R • 6-1 • 193 • Jr. • Naples, Fla.

- Finished as the only player to start every game of the season in 2012, ranking first on the team with 59 starts
- Hit .295 as a sonh., recording the second-highest average in 2012
- Led or tied for lead w/66 H, 224 ABs, 14 2B's and 92 total bases

CAREER STATISTICS

YEAR	AVG	GP-GS	AB	Н	R	2B	3B	HR	RBI	
2013	.289	33-33	114	33	8	9	0	0	21	
2012	.295	59-59	224	66	29	14	0	4	39	
2011	.280	61-60	225	63	28	14	0	2	29	
CAREER	.289	153-152	563	162	65	37	0	6	89	

INDIVIDUAL GAME HIGHS

Runs: 3 (April 29, 2011 vs. Florida Gulf Coast)

Hits: 4. twice

RBI: 5 (March 13, 2013 vs. Illinois State)

0 • ROGER GONZALEZ

• S/R • 5-9 • 195 • Fr. • Miami, Fla.

- Three year letterman at Florida Christian, where he helped lead the team to three district titles
- First Team All-Dade selection as a senior, batting .457 with 5 homers and 31 RBI
- Batted .456 with 5 homeruns and 35 RBI as a junior

CARFER STATISTICS

YEAR	AVG	GP-GS	AB	Н	R	2B	3B	HR	RBI	
2013	.417	11-0	12	5	1	1	0	0	1	

INDIVIDUAL GAME HIGHS

At-bats: 3 (March 12, 2013 vs. Illinois State) Runs: 1 (March 12, 2013 vs. Illinois State) Hits: 2 (March 12, 2013 vs. Illinois State) RBI: 1 (March 9, 2013 vs. Duke)

7 • ALEXANDER HERNANDEZ 2B

- R/R 5-8 170 Jr. West Palm Beach, Fla.
- · Opened his Hurricane career on a nine-game hitting streak
- Transferred to Miami after two seasons at Palm Beach State
- Will factor as a potential starter at both shortstop and second base, having impressed both defensively and offensively this fal
- Four year letterman at Palm Beach Central, where the team was district champions in three of his four years there

CARFER STATISTICS

OMILLE	UIAI	101100								
YEAR	AVG	GP-GS	AB	Н	R	2B	3B	HR	RBI	
2013	.283	35-35	120	34	26	6	0	1	18	

INDIVIDUAL GAME HIGHS

At-bats: 5, twice

Runs: 3 (March 13, 2013 vs. Illinois State) Hits: 3 (Feb. 24, 2013 vs. Milwaukee) RBI: 2 (March 19, 2013 vs. Columbia)

24 • GRANT HEYMAN

OF

- L/R 6-4 200 Fr. Pittsford, N.Y.
- · Recorded his first career hit and RBI in the team's 7-0 shutout over Rutgers in the series finale
- Selected in the 11th round of the 2012 Draft by Toronto
- · Four-year letterman in baseball, basketball and football
- · Rawlings National High School Gold Glove Award recipient

CAREER STATISTICS

YEAR	AVG	GP-GS	AB	Н	R	2B	3B	HR	RBI
2013	.182	19-7	33	6	1	21	1	0	4

INDIVIDUAL GAME HIGHS

At-bats: 4, three times Runs: 1 (Feb. 27, 2013 vs. Barry) Hits: 2 (March 9, 2013 vs. Duke)

40 • GARRETT KENNEDY

- L/R 6-1 185 So. Davie, Fla.
- Recorded a two-run walk-off single on Opening Day in the bottom of the ninth inning, his first career walk-off hit
- · Saw increased action late in 2012 due to a midseason hand injury suffered by fellow backstop Peter O'Brien

CAREER STATISTICS

3B

YEAR	AVG	GP-GS	AB	Н	R	2B	3B	HR	RBI
2013	.255	21-15	51	13	3	1	0	1	7
2012	.165	40-31	85	14	6	0	0	0	4
CARFER	199	61.46	136	27	q	1	n	1	11

INDIVIDUAL GAME HIGHS

At-bats: 5 (March 28, 2012 vs. St. Thomas)

Runs: 1, seven times Hits: 2, three times

51 • BRANDON LOPEZ

SS

C

- R/R 6-1 170 Fr. Miramar, Fla.
- Drafted in the 34th round by Toronto in the 2012 MLB Draft after a standout career at nearby American Heritage
- Has started 26 of 27 games this season at shortstop, missing just one due to an injury suffered in pregame practice
- Was rated the nation's 12th-best freshman by Baseball America

CARFER STATISTICS

YEAR	AVG	GP-GS	AB	Н	R	2B	3B	HR	RBI	
2013	.237	32-31	93	22	10	0	0	0	3	

INDIVIDUAL GAME HIGHS

At-bats: 4, eight times

Runs: 2 (March 10, 2013 vs. Duke) Hits: 3 (March 1, 2013 vs. Florida) RBI: 2 (March 5, 2013 vs. Maine)

2 • CHANTZ MACK

0F

• L/L • 6-0 • 205 • Sr. • Homestead, Fla.

2012 All-ACC Championship Team

- Saw his role dramatically increase as a junior in 2012
- Finished the year 3rd with a .289 AVG and 2nd with .399 OBP
- · Named ACC All-Championship after hitting .400 with five RBI's

CAREER STATISTICS

YEAR	AVG	GP-GS	AB	Н	R	2B	3B	HR	RBI
2013	.277	35-35	119	33	26	7	1	0	16
2012	.289	55-45	166	48	24	5	2	1	33
2011	.232	58-36	138	32	21	6	0	3	16
2010	.192	19-3	26	5	5	1	0	0	0
CAREER	.263	167-119	449	118	76	19	3	4	65

INDIVIDUAL GAME HIGHS

At-bats: 5, 11 times Runs: 3, three times Hits: 3, three times RBI: 3. six times

9 • TYLER PALMER

INF/OF

- R/R 5-11 189 Jr. Pembroke Pines, Fla.
- · Started at four different positions in his first season at Miami, including first base, third base, right field and designated hitter
- · Transferred to Miami after spending his freshmen season at the University of Florida

CAREER STATISTICS

CAREER	ISIMI	131163							
YEAR	AVG	GP-GS	AB	Н	R	2B	3B	HR	RBI
2013	.213	22-11	47	10	6	2	0	0	2
2012	.250	46-44	152	38	30	8	0	4	20
CAREER	.236	67-55	199	48	36	10	0	4	22

INDIVIDUAL GAME HIGHS

At-bats: 6 (April 7, 2012 vs. North Carolina) Runs: 3 (Feb. 26, 2012 vs. Albany) Hits: 3 (April 7, 2012 vs. North Carolina) RBI: 3 (Feb. 26, 2012 vs. Albany)









HITTER PROFILES

10 • ALEX SAN JUAN

C

- R/R 5-11• 200 Sr. Miami, Fla.
- Has served as one of the team's most important hitters in 2013
- Notched his first career RBI and multihit game vs. Rutgers (2/17)
- Cranked his first career homerun, a two-run no doubter, in Miami's 3-2 win over in-state rival Florida March 1
- · Transferred to Miami after two seasons at Miami-Dade College

CAREER STATISTICS

YEAR	AVG	GP-GS	AB	Н	R	2B	3B	HR	RBI
2013	.311	32-32	106	33	12	4	1	1	13
YEAR 2013 2012 Career	.167	9-6	24	4	1	1	0	0	0
CAREER	.285	41-38	130	37	13	5	1	1	13

INDIVIDUAL GAME HIGHS

At-bats: 5 (Feb. 20, 2013 vs. FAU) Runs: 2, twice

Runs: 2, twice Hits: 2, five times RBI: 2, twice

19 • DAVID THOMPSON

1B

- R/R 6-2 207 Fr. Miami, Fla.
- Led the team with five RBI's during opening weekend against Rutgers, starting all three games in the clean-up spot
- . Entering Wednesday, leads the team in HR's (two) and RBI's (21)
- Four year letterman in baseball and football at nearby Westminster Christian - also a quarterback on the Hurricanes' football team

CAREER STATISTICS

YEAR	AVG	GP-GS 25-24	AB	Н	R	2B	3B	HR	RBI
2013	.271	25-24	85	23	5	7	0	2	23

INDIVIDUAL GAME HIGHS

At-bats: 5 (March 1, 2013 vs. Florida)

Runs: 1, five times
Hits: 2, eight times
RBI: 3, twice

14 • ESTEBAN TRESGALLO INF

- R/R 6-1 200 So. Guaynabo, Puerto Rico
- Opened his career with a 15-game hitting streak, a season-best stretch lasting from Feb. 17 - March 13, 2012
- Hit a walkoff homerun in the bottom of the 14th inning against North Carolina, a solo shot that cleared the leftfield fence
- Drafted by the Seattle Mariners in the 50th round of the 2011 MLB Draft

CARFER STATISTICS

YEAR	AVG	GP-GS	AB	Н	R	2B	3B	HR	RBI
2013	.000	6-0	6	0	1	0	0	0	1
YEAR 2013 2012	.243	49-42	140	34	22	8	1	3	8
CAREER	23/1	54.42	1/15	3/1	23	Ω	1	3	a

INDIVIDUAL GAME HIGHS

At-bats: 5, three times Runs: 4 (Feb. 24, 2012 vs. Albany)

Hits: 2, seven times
RBI: 2, three times



ALEX RODRIGUEZ PARK at MARK LIGHT FIELD

Renovations to Alex Rodriguez Park were thanks in large part to a \$3.9 million contribution by the New York Yankees' third baseman. The official announcement of his gift was made on Oct. 10, 2002.

Alex Rodriguez Park took form in a three-phase process:

- Phase I called for seating modifications, new dugouts, new stadium lighting and utility infrastructure and new rest rooms.
- Phase II entailed renovating below the grand stand area in addition to adding new concession areas.
- The final phase included adding a new clubhouse, weight room, training room, meeting room, video room and academic area. In addition, a new press box – along with four VIP suites – have been built atop the grandstand. This past offseason, addition seating was added down both lines while a new scoreboard was constructed in left field.

MAJOR DONOR LIST

Alex Rodriguez

Paul & Swanee DiMare and Family

Huizenga Family Foundation

Nelson and Tillie Lancione

Judi and Robert Newman

Thomas Adams

James Klotz

Frank Russo

Lois Kerr

Henry Burnett


Mr. & Mrs. Gino DiMare

The Herald Family

Jeronimo Esteve

ROOM NAMING RIGHTS

The Huizenga Family Ticket Tower and Box Office Tillie and Nelson Lancione Press Box Judi and Robert Newman Computer/Academic Room Tommy Adams Baseball Coaches Locker Room FMS Bonds, Inc. UM Players Locker Room Frank M. Russo Weight Room Lois Kerr Home Team Dugout











2013 University of Miami Baseball Game Results for Miami Hurricanes (as of Apr 10, 2013) (All games)



Date	Opponent		Score	Inns	Overall	ACC	Pitcher of record	Attend	Time
Feb 16, 2013	RUTGERS UNIVERSITY-1	W	5-4	9	1-0-0	0-0-0	A Salcines (W 1-0)	2787	2:52
Feb 16, 2013	RUTGERS UNIVERSITY-2	W	4-1	7	2-0-0	0-0-0	J Salas (W 1-0)	2981	2:07
Feb 17, 2013	RUTGERS UNIVERSITY	W	7-0	9	3-0-0	0-0-0	A Suarez (W 1-0)	2795	2:28
Feb 20, 2013	at Florida Atlantic	W	5-4	(11)	4-0-0	0-0-0	Nedeljkovic (W 1-0)	1074	3:53
Feb 22, 2013	MILWAUKEE PANTHERS	W	6-1	9	5-0-0	0-0-0	C Diaz (W 1-0)	2777	2:26
Feb 23, 2013	MILWAUKEE PANTHERS	W	6-1	9	6-0-0	0-0-0	J Salas (W 2-0)	2980	2:51
Feb 24, 2013	MILWAUKEE PANTHERS	W	7-6	9	7-0-0	0-0-0	Gradinette (W 1-0)	2507	2:49
Feb 26, 2013	ST. THOMAS BOBCATS	W	5-4	9	8-0-0	0-0-0	A Salcines (W 2-0)	2391	9:18
Feb 27, 2013	BARRY UNIVERSITY	W	5-1	9	9-0-0	0-0-0	T Woodrey (W 1-0)	2422	2:35
Mar 01, 2013	at Florida Gators	W	3-2	9	10-0-0	0-0-0	Nedeljkovic (W 2-0)	3412	3:08
Mar 02, 2013	at Florida Gators	L	4-6	9	10-1-0	0-0-0	A Salcines (L 2-1)	3899	3:16
Mar 03, 2013	at Florida Gators	L	3-6	9	10-2-0	0-0-0	A Suarez (L 1-1)	3786	3:01
Mar 05, 2013	MAINE BLACK BEARS	W	6-2	9	11-2-0	0-0-0	T Woodrey (W 2-0)	2294	2:45
Mar 06, 2013	UCF KNIGHTS	W	5-0	9	12-2-0	0-0-0	Radziewski (W 1-0)	2232	2:39
* Mar 08, 2013	DUKE BLUE DEVILS	L	2-4	9	12-3-0	0-1-0	C Diaz (L 1-1)	3026	3:05
* Mar 09, 2013	DUKE BLUE DEVILS	L	2-9	9	12-4-0	0-2-0	J Salas (L 2-1)	3030	3:23
* Mar 10, 2013	DUKE BLUE DEVILS	W	5-3	9	13-4-0	1-2-0	A Suarez (W 2-1)	3019	2:55
Mar 12, 2013	ILLINOIS STATE	L	6-17	9	13-5-0	1-2-0	E Whaley (L 0-1)	2242	3:48
Mar 13, 2013	ILLINOIS STATE	W	9-2	9	14-5-0	1-2-0	Radziewski (W 2-0)	2326	2:57
* Mar 15, 2013	at #1 North Carolina	W	4-1	9	15-5-0	2-2-0	C Diaz (W 2-1)	1435	2:46
* Mar 16, 2013	at #1 North Carolina	L	2-14	9	15-6-0	2-3-0	J Salas (L 2-2)	2405	3:17
* Mar 17, 2013	at #1 North Carolina	L	1-4	9	15-7-0	2-4-0	A Salcines (L 2-2)	1225	2:37
Mar 19, 2013	COLUMBIA LIONS	W	9-6	9	16-7-0	2-4-0	E Whaley (W 1-1)	2350	2:52
Mar 20, 2013	COLUMBIA LIONS	W	6-4	9	17-7-0	2-4-0	T Woodrey (W 3-0)	2300	3:05
* Mar 22, 2013	#24 VIRGINIA TECH HOKIES	W	11-9	9	18-7-0	3-4-0	C Diaz (W 3-1)	2428	2:59
* Mar 23, 2013	#24 VIRGINIA TECH HOKIES	W	2-0	9	19-7-0	4-4-0	Radziewski (W 3-0)	3315	2:24
* Mar 24, 2013	#24 VIRGINIA TECH HOKIES	L	5-8	(10)	19-8-0	4-5-0	A Salcines (L 2-3)	2576	3:26
Mar 27, 2013	FLORIDA ATLANTIC	L	1-6	9	19-9-0	4-5-0	J Salas (L 2-3)	2603	2:50
* Mar 29, 2013	at #5 Virginia Cavaliers	L	4-15	9	19-10-0	4-6-0	C Diaz (L 3-2)	3299	3:44
* Mar 30, 2013	at #5 Virginia Cavaliers	L	1-8	9	19-11-0	4-7-0	Radziewski (L 3-1)	4258	2:52
* Mar 31, 2013	at #5 Virginia Cavaliers	W	4-3	9	20-11-0	5-7-0	T Woodrey (W 4-0)	2760	3:17
Apr 03, 2013	BETHUNE-COOKMAN	L	3-5	9	20-12-0	5-7-0	J Salas (L 2-4)	2419	2:30
* Apr 05, 2013	#5 FLORIDA STATE	L	2-4	9	20-13-0	5-8-0	Nedeljkovic (L 2-1)	2739	3:08
* Apr 06, 2013	#5 FLORIDA STATE	W	6-0	9	21-13-0	6-8-0	Radziewski (W 4-1)	3642	2:55
* Apr 07, 2013	#5 FLORIDA STATE	L	1-5	9	21-14-0	6-9-0	A Suarez (L 2-2)	2567	2:32

^{* =} Conference game









⁽⁾ extra inning game



2013 University of Miami Baseball Overall Statistics for Miami Hurricanes (as of Apr 07, 2013) (All games Sorted by Batting avg)



Record: 21-14 Home: 17-8 Away: 4-6 ACC: 6-9

Player	avg	gp-gs	ab	r	h	2b	3b	hr	rbi	tb	slg%	bb	hp	so g	gdp	ob%	sf	sh	sb-att	ро	а	е	fld%
10 Alex San Juan	.311	32-32	106	12	33	4	1	1	13	42	.396	13	2	22	3	.393	1	2	2-3	129	15	2	.986
27 Brad Fieger	.289	33-33	114	8	33	9	0	0	21	42	.368	5	2	19	2	.323	3	1	2-4	20	51	6	.922
7 Alex Hernandez	.283	35-35	120	26	34	6	0	1	18	43	.358	21	4	15	1	.404	1	4	3-10	63	102	6	.965
2 Chantz Mack	.277	35-35	119	26	33	7	1	0	17	42	.353	15	7	21	0	.385	2	2	2-3	71	0	2	.973
51 Brandon Lopez	.237	32-31	93	10	22	0	0	0	3	22	.237	11	1	24	3	.324	0	2	3-4	43	81	8	.939
																				i			
0 Roger Gonzalez	.417	11-0	12	1	5	1	0	0	1	6	.500	1	0	4	0	.429	1	0	0-0	4	0	0	1.000
8 Michael Broad	.274	28-25	84	11	23	4	0	1	15	30	.357	9	5	15	1	.378	0	1	1-3	13	0	0	1.000
19 David Thompson	.271	25-24	85	5	23	7	0	2	23	36	.424	7	2	18	2	.337	1	2	0-1	153	11	1	.994
17 Chris Barr	.269	30-18	67	21	18	1	1	0	3	21	.313	17	2	13	1	.430	0	2	6-7	151	11	3	.982
40 Garrett Kennedy	.255	21-15	51	3	13	1	0	1	7	17	.333	10	0	11	0	.377	0	0	0-1	114	14	0	1.000
41 Ricky Eusebio	.230	29-19	74	10	17	3	0	0	6	20	.270	11	1	16	1	.330	2	7	6-7	45	2	3	.940
9 Tyler Palmer	.213	22-11	47	6	10	2	0	0	2	12	.255	4	1	10	1	.288	0	6	1-2	25	12	2	.949
36 Dale Carey	.193	33-28	83	15	16	2	2	1	4	25	.301	13	3	20	1	.323	0	6	9-11	68	3	2	.973
24 Grant Heyman	.182	19-7	33	1	6	1	1	0	4	9	.273	3	4	8	1	.325	0	0	1-1	8	0	0	1.000
46 John Lawroski	.000	9-2	9	1	0	0	0	0	0	0	.000	0	0	6	0	.000	0	1	0-0	6	9	0	1.000
14 Esteban Tresgallo	.000	7-0	6	1	0	0	0	0	2	0	.000	1	2	3	0	.300	1	1	0-0	0	3	1	.750
Totals	.259	35	1103	157	286	48	6	7	139	367	.333	141	36	225	17	.358	12	37	36-57	930	379	46	.966
Opponents	.270	35	1190	165	321	57	8	13	148	433	.364	103	26	249	26	.338	13	16	20-39	896	376	44	.967

LOB - Team (277), Opp (253). DPs turned - Team (30), Opp (27). CI - Team (0), Opp (3). IBB - Team (2), A San Juan 1, B Fieger 1, Opp (3). Picked off - C Mack 1, B Lopez 1, A Hernandez 1, A San Juan 1, D Carey 1.

(All games Sorted by Earned run avg)

Player	era	w-l	app g	gs	cg	sho	sv	ip	h	r	er	bb	so	2b	3b	hr	b/avg	wp	hp	bk s	sfa s	sha_
77 Bryan Radziewski	0.78	4-1	7	6	1	1/2	0	34.2	17	7	3	8	49	3	0	0	.144	1	3	0	0	0
43 Thomas Woodrey	1.82	4-0	11	3	0	0/0	1	29.2	21	8	6	11	18	2	1	1	.198	2	1	0	0	2
18 Chris Diaz	2.05	3-2	8	8	0	0/0	0	52.2	61	17	12	9	32	7	1	0	.295	3	1	0	0	2
30 Andrew Suarez	3.51	2-2	8	8	0	0/1	0	41.0	46	23	16	10	30	11	2	2	.288	2	3	0	5	2
22 Javi Salas	4.14	2-4	8	8	0	0/0	0	41.1	47	25	19	13	25	8	1	2	.292	0	6	0	3	3
	1																					
28 Jace Herrera	0.00	0-0	3	0	0	0/0	0	3.2	5	0	0	2	1	3	0	0	.333	0	0	0	0	0
32 Adam Sargent	0.00	0-0	1	0	0	0/0	0	0.1	0	0	0	1	0	0	0	0		2	0	0	0	1
37 Eric Nedeljkovic	1.02	2-1	16	0	0	0/1	6	17.2	12	2	2	2	20	3	0	0	.188	0	1	0	0	0
55 Frank Grandinette	6.00	1-0	14	0	0	0/1	0	15.0	18	11	10	7	9	2	0	0	.321	0	1	0	1	2
45 Vince Kossak	6.28	0-0	8	0	0	0/1	0	14.1	18	10	10	7	13	2	1	1	.310	1	1	0	2	0
47 Enrique Sosa	6.43	0-0	5	0	0	0/0	0	7.0	8	5	5	6	3	0	0	0	.296	3	0	0	0	0
52 Eric Whaley	7.78	1-1	10	2	0	0/2	0	19.2	30	18	17	6	18	6	2	3	.349	1	2	0	0	2
16 Aj Salcines	8.35	2-3	17	0	0	0/1	2	18.1	25	20	17	8	19	7	0	2	.325	0	4	0	1	0
4 Alexander Fernandez	9.31	0-0	7	0	0	0/1	0	9.2	8	10	10	6	8	1	0	1	.229	1	2	0	0	2
31 Sam Abrams	10.80	0-0	3	0	0	0/0	0	1.2	1	2	2	2	2	0	0	0	.200	1	1	0	1	0
34 Ryan Otero	13.50	0-0	4	0	0	0/0	0	3.1	4	7	5	5	2	2	0	1	.267	1	0	0	0	0
Totals	3.89	21-14	35	35	1	4/3	9	310.0	321	165	134	103	249	57	8	13	.270	18	26	0	13	16
Opponents	4.03	14-21	35	35	0	0/0	3	299.1	286	157	134	141	225	48	6	7	.259	31	36	4	12	37

PB - Team (7), G Kennedy 4, A San Juan 3, Opp (4). Pickoffs - Team (12), Radziewski 3, C Diaz 3, T Woodrey 2, A Fernandez 1, J Salas 1, Nedeljkovic 1, A Salcines 1, Opp (5). SBA/ATT - A San Juan (8-16), G Kennedy (10-14), J Salas (7-10), A Suarez (3-8), C Diaz (0-4), A Salcines (2-3), E Whaley (1-3), Radziewski (1-3), T Woodrey (1-2), V Kossak (2-2), Nedeljkovic (1-1), Gradinette (0-1), A Fernandez (1-1).



Score by innings

2013 University of Miami Baseball Games Summary for Miami Hurricanes (as of Apr 10, 2013) (All games)

1 2 3 4 5 6 7 8 9 EX Total



Miami Hurricanes Opponents	24 14 15 13	19 13 33 17	3 19	23 22 15 5	14	8 1 16 3		157 165
Confo Non-Confo Home Away Neutr Day Night vs Left	Overall erence erence games games ral site games games games games starter	21-14 6-9 15-5 17-8 4-6 0-0 5-5 16-9 7-5 14-9			After 	6 leadi traili ti 7 leadi traili ti 8 leadi traili ti	ng ed ng ng ed ng	18-2 2-11 1-1 17-2 2-10 1-2 17-0 0-12 3-2
vs Right : 1-Run ; 2-Run ; 5+Run ; Extra i	games games games	6-0 4-4 6-6 1-1			1	ome ru home ru ome ru	un	16-12 5-2 0-0
	utouts 2 runs	4-0 1-8 10-5			1	ome ru home ri 2+ H	un	18-7 3-4 0-3
6- 10 Opponent 0-	9 runs + runs	9-1 1-0 12-0				e 0 erro 1 err 2+ erro	or	8-1 9-6 4-7
3- 6- 10	5 runs 9 runs	6-5 3-6 0-3		•		e 0 erro 1 err 2+ erro	or	3-6 8-4 10-4
Scored in 1st Opp. scored Score Opp. score	in 1st es first	8-5 1-8 16-6 5-8			-hit by	oppone oppone s are ti	nt	14-1 7-11 0-2
	ores: 2 3 -4 1-2	4 3-2	5 6-1	6 5-1	7 2-0	8 0-0	9 2-0	10+ 1-0
	t scores: 2 3 -0 2-0	4	5 0-2	6 2-3	7 0-0	8 0-2	9 1-1	10+ 0-3
	after: 3 4 5-0 14-0	5) 16-2	6 18-2	7 17-2	8 17-0			
	after: 3 4 -9 2-10	5) 4-11	6 2-11	7 2-10	8 0-12			
	r: 3 4 -5 5-4	5 1-1	6 1-1	7 1-2	8 3-2			
Current losing streak: 1 Longest winning streak: Longest losing streak: 4	10							

Home attendance : 66748 (25 dates avg = 2669) Away attendance : 27553 (10 dates avg = 2755) Total attendance: 94301 (35 dates avg = 2694)



2013 University of Miami Baseball Individual Season/Career Summary for Miami Hurricanes (as of Apr 10, 2013) (All games Sorted by Batting avg)



Record: 21-14 Home: 17-8 Away: 4-6 ACC: 6-9

						ښخ	S						_					CAR	EER						
Player	Avg	6-65	AB	~	I	7B	38 H			3 Hbp	S		Avg	G-GS	AB	~	I	3B	2B 3B	뚶		_			b-Att
10 Alex San Juan	.311	32-32	106	12	33	4	l			3 2	22	l	.285	41-38	130	13	37	2		<u>_</u>	l			l	3-5
27 Brad Fieger	.289	33-33	114	8	33	6				5 2	13		.288	153-152	563	9	162	37		9					6-9
7 Alex Hernandez	.283	35-35	120	76	34	9	0	1 18	8 21	1 4	15	3-10	.283	35-35	120	26	34	9		-	18	71	4	15	3-10
2 Chantz Mack	.277	35-35	119	26	33	_				5 7	21		.263	167-119	449	9/	118	19		4					6-23
51 Brandon Lopez	.237	32-31	93	10	22	0	0			_	77		.237	32-31	93	10	22	0		0					3-4
			;	,			,					,	:		,			,	•	,	,	,			
0 Roger Gonzalez	.417	11-0	12	-	2	-						0-0	.417	11-0	12		2	<u></u>	0	0	-	-			0-0
8 Michael Broad	.274	28-25	84	=	23	4						1-3	.276	172-144	525	92	145	29	9	15	94	92			8-30
19 David Thompson	.271	25-24	82	2	23	_						0-1	.271	25-24	82	2	23	_	0	7	23	_			0-1
17 Chris Barr	.269	30-18	<i>L</i> 9	21	38							2-9	.269	30-18	19	21	9	-	-	0	က	17			2-9
40 Garrett Kennedy	.255	21-15	21	က	13	-						0-1	.199	61-46	136	6	21	_	0	-	7	78			0-2
41 Ricky Eusebio	.230	29-19	74	10	17	c						1-9	.230	29-19	74	10	17	co	0	0	9	=			2-9
9 Tyler Palmer	.213	22-11	47	9	10	7						1-2	.241	68-55	199	36	48	10	0	4	22	27			1-15
36 Dale Carey	.193	33-28	83	15	16	7	7	<u></u>	4 13	3	70	9-11	.257	149-130	452	87	116	21	4	4	48	62	16 1	111 2	23-32
24 Grant Heyman	.182	19-7	33	-	9	-							.182	19-7	33	-	9	_	-	0	4	m			<u></u>
46 John Lawroski	000:	9-2	6	_	0	0						0-0	000	9-2	6	-	0	0	0	0	0	0			0-0
14 Esteban Tresgallo	000	7-0	9	_	0	0						0-0	.233	56-42	146	23	34	∞		c	10	71			3-4
Totals	.259	35-35	1103	157	286	48		•	9 141			36-57													
Opponents	270	35-35	1190	165	321	27	•	13 14				20-39													

(All games Sorted by Earned run avg)	H R FR RR SO FRA W.I Ann GS CG Sho Sv. IP H R	4-1 7 6 1 1 0 34.2 17 7 3 8 49 2.72 15-3 28 27 1 1 0 15.1 128 65	4-0 11 3 0 0 1 29.2 21 8 6 11 18 1.82 4-0 11 3 0 0 1 29.2 21 8	3-2 8 8 0 0 0 52.2 61 17 12 9 32 286 5-3 31 10 0 0 0 85.0 96 34	46 23 16 10 30 4.36 2-2 11 9 0 0 0 43.1 52 28	2-4 8 8 0 0 0 41.1 47 25 19 13 25 4.12 8-9 48 13 0 0 0 118.0 126	0-0 3 0 0 0 0 3.2 5 0 0 2 1 0.00 0-0 3 0 0 0 0 3.2 5 0	0-0 1 0 0 0 0 0.1 0 0 0 1 0 3.65 2-4 57 0 0 0 0 56.2 53 27	16 0 0 0 6 17.2 12 2 2 2 0 1.47 2.2 45 0 0 0 10 43.0 39 12	1-0 14 0 0 0 0 15.0 18 11 10 7 9 6.00 1-0 14 0 0 0 0 15.0 18 11	0-0 8 0 0 0 0 14.1 18 10 10 7 13 6.23 0-0 16 0 0 0 26.0 29 20	0-0 5 0 0 0 0 7.0 8 5 5 6 3 6.43 0-0 5 0 0 0 0 7.0 8 5	10 2 0 0 0 19.2 30 18 17 6 18 3.39 17-11 70 36 0 0 0 252.0 252 118	17 0 0 0 2 18.1 25 20 17 8 19 3.63 5-3 56 0 0 0 9 57.0 51 30	7 0 0 0 0 9.2 8 10 10 6 8 6.75 2-0 16 0 0 0 16.0 15 12	10.80 0-0 3 0 0 0 0 1.2 1 2 2 2 2 4.76 0-0 10 0 0 0 11.1 10 7 6	4 7 5 5 2 13.50 0-0 4 0 0 0 0 3.1 4 7	321 165 134 103	
by Ear																		ľ	
orted I																		134	
mes S	~	: -	∞	17	23	25	0	0	2	=	10	2	18	20	10	7	7	165	
All gar	I	17	21	61	46	47	2	0	12	18	18	∞	30	25	∞	_	4	321	
<u> </u>	_ <u>≥</u>	34.2	29.2	52.2	41.0	41.1	3.2	0.1	17.2	15.0	14.1	7.0	19.2	18.1	9.5	1.2	3.1	310.0	
	EASO Sv	50	-	0	0	0	0	0	9	0	0	0	0	7	0	0	0	6	
Ċ		1	0	0	0	0	0	0	0	0	0	0	0	0	0	0	0	4	
			0	0	0	0	0	0	0	0	0	0	0	0	0	0	0	—	
	Ş		3	∞	∞	∞	0	0	0	0	0	0	7	0	0	0	0	35	
	Ann	-	11	∞	∞	∞	3	—	16	14	∞	2	10	17	7	m	4	35	
			4-0	3-2	2-2	2-4	0-0	0-0	2-1	1-0	0-0	0-0	1-1	2-3	0-0	0-0	0-0	1-14	
		1	-												7.31 (