

2019-20 @CANESHOOPS GAME NOTES

Miami Athletics Communications • 5821 San Amaro Drive • Coral Gables, FL 33146 • HurricaneSports.com Associate Director of Communications: Alex Schwartz • Email: alexschwartz@miami.edu • Phone: 609-802-3674/305-284-3249 Twitter: @CanesHoops | Instagram: @CanesHoops | Facebook: /CanesHoops

SHARPSHOOTER

DJ Vasiljevic is one of seven Hurricanes with at least 200 made 3-pointers and one of four with 100-plus in ACC action.

FEW FAMILIAR FACES

Only three (3) Hurricanes–Chris Lykes, DJ Vasiljevic and Sam Waardenburg–played in at least 17 games for Miami last year.

ACC ACCOLADE

Chris Lykes was named a Preseason Second Team All-ACC selection, finishing No. 8 in the voting. More on page 7

Miami finished the 2018-19 season averaging 14.6 personal fouls per game, good for the eighth-fewest in the country.

DOMINANT W'S

19.1 Miami's 23 wins over the Owls have come by an average of 19.1 points per game, with 20 by 10-plus and 12 by 20-plus.

DYNAMIC DUO

At 28.0 points per game, Chris Lykes (16.2) and DJ Vasiljevic (11.8) form the ACC's top returning pair of active players.

FOND FAREWELL

Miami lost three double-digit scorers from 2018-19, as Ebuka lzundu, Zach Johnson and Anthony Lawrence II combined to average 35.3 points, good for 49.2 percent of the team's total. 35.3

ONE MORE FOR 100

Miami is **99**-31 at home under Jim Larrañaga, with 50 wins in non-conference action and 49 in ACC play. *More on page 6* 99

WINNING WAYS

With 645-432 career record, Jim Larrañaga ranks No. 10 in victories among active DI coaches and places No. 41 all-time (min. 10 years at DI school). *More on pages 8-9* 645

2019-20 SCHEDULE

DATE	OPPONENT	TIME/SCORE (TV)
OCT. 30	FLAGLER (EXHIB.)	W, 86-65 (ACCNX)
NOV. 5	#5 LOUISVILLE*	L, 87-74 (ACCN)
NOV. 8	FLORIDA ATLANTIC	7 p.m. (RSN)
Nov. 12	at UCF	9 p.m. (CBSSN)
NOV. 16	QUINNIPIAC	2 p.m. (ACCNX)
Nov. 21	vs. Missouri State [^]	11:30 a.m. (ESPN2/U)
Nov. 22	vs. Florida/St. Joseph's^	TBD (ESPN2/U)
Nov. 24	vs. TBD^	TBD (ESPN2/U/N)
Dec. 2	at Illinois+	7 p.m. (ESPN2)
DEC. 14	ALABAMA A&M	2 p.m. (ACCN)
Dec. 17	vs. Temple&	9:30 p.m. (ESPNU)
DEC. 21	COPPIN STATE	2 p.m. (ACCN)
Dec. 31	at Clemson*	4 p.m. (ACCN)
JAN. 4	DUKE*	3 p.m. / 8 p.m. (ESPN)
Jan. 7	at Louisville*	7 p.m. (ESPN/2/U/ACCN)
JAN. 12	PITTSBURGH*	6 p.m. (ACCN)
Jan. 15	at NC State*	7 p.m. (RSN)
JAN. 18	FLORIDA STATE*	12 p.m. (ACCN)
Jan. 21	at Duke*	9 p.m. (ESPN)
Jan. 25	at North Carolina*	12 p.m. (ESPN/2/U/ACCN)
JAN. 28	VIRGINIA TECH*	8 p.m. (ACCN)
Feb. 2	at Pittsburgh*	12 p.m. (ACCN)
FEB. 5	NC STATE*	8:30 p.m. (ACCN)
Feb. 8	at Florida State*	12 p.m. (ACCN)
FEB. 12	BOSTON COLLEGE*	7 p.m. (RSN)
FEB. 15	WAKE FOREST*	2 p.m. (RSN)
Feb. 19	at Virginia Tech*	9 p.m. (RSN)
Feb. 23	at Notre Dame*	6 p.m. (ACCN)
Feb. 29	at Georgia Tech*	6 p.m. / 8 p.m. (ACCN)
MARCH 4	VIRGINIA*	9 p.m. (ACCN)
MARCH 7	SYRACUSE*	2 p.m. / 4 p.m. (ACCN)
March 10-14	ACC Tournament (Greensboro, N	N.C.) TBD (ESPN/2/ACCN)

BOLD CAPS - home game, played at the Watsco Center in Coral Gables, Fla.

- ACC game
- ^ Charleston Classic (Charleston, S.C.)
- Big Ten/ACC Challenge (Champaign, III.)
- & Air Force Reserve Basketball Hall of Fame Invitational (Brooklyn, N.Y.)

All times Eastern and subject to change

GAME 2 | NOV. 8, 2019 • 7 P.M. ET • CORAL GABLES, FLA.



MIAMI HURRICANES (0-1, 0-1 ACC)

Head Coach: Jim Larrañaga (Providence, 1971)

Record at UM: 175-98 (ninth season), Career Record: 645-432 (36th season)



FLORIDA ATLANTIC OWLS (1-0, 0-0 C-USA)

Head Coach: Dusty May (Indiana, 2000)

Record at FAU: 18-16 (second season), Career Record: 18-16 (second season)

All-Time: 23-1 | Home: 15-0 | Away: 5-1 | Neutral: 3-0 | Coach L: 4-0 (3-0 at Miami) Last Meeting: 75-55 home win (Dec. 22, 2018) | First Meeting: 79-74 neutral site win (Feb. 14, 1989)

BROADCAST INFORMATION

RSN • Play-by-Play: Eric Collins • Color: Brian Oliver | FOX Sports Sun | https://es.pn/2JrKZ7S

WQAM 560 AM • Joe Zagacki | Danny Rabinowitz | WQAM.Radio.com

WVUM 90.5 FM • Danny LaRose | Arthur Shapiro | WVUM.org

NEWS & NOTES

SERIES SUCCESS

Florida Atlantic is one of 11 schools, eight of which are in-state, the Hurricanes have beat at least 20 times. Miami's 23 wins over the Owls are its ninth-most against any team, including sixth-most against a DI foe, trailing just Stetson (49), Florida State (36), Jacksonville (27), Boston College (24) and Florida (24) in the latter category. Miami's 23 victories versus the Owls are its most without multiple losses against any team.

HURRICANE HERO

Jim Larrañaga ranks second at Miami with 175 victories and third with a .641 winning percentage. His six 20-win seasons at The U are the most of any coach and a third of the program's total. Coach L has also led Miami to all three of its 25-win campaigns, two of its three Sweet 16 berths and half of its eight NCAA Tournament trips.

Miami is one of nine schools–just two are in the ACC–with at least one player selected in the NBA Draft each of the last three years, along with Duke, Kentucky, Michigan, Oregon, Purdue, Texas, UCLA and Villanova. Miami is also one of 11 schools with at least four total players picked in the NBA Draft over the past three years, joining Duke, Florida State, Gonzaga, Kentucky, Michigan, North Carolina, Oregon, UCLA, Villanova and Virginia. The Hurricanes are one of only seven teams on both of those lists. More information can be found on page five.

The Hurricanes have three scholarship freshmen on the roster in guard Harlond Beverly (No. 54 in 247Sports' Composite rankings), forward Anthony Walker (No. 225) and guard Isaiah Wong (No. 79). The group placed No. 30 nationally in 247 Sports' Composite rankings, including third among three-player classes and sixth in the ACC.

STREAK SNAPPED

Miami, Duke, North Carolina and Virginia were the only schools in the ACC to record 10-plus league victories each year from 2014-15 through 2017-18. The Hurricanes failed to reach that mark in 2018-19 after playing with just seven scholarship players-four of whom averaged over 30 minutes per game-for the final 24 outings of the year.

FLORIDA ATLANTIC

The Owls, 1-0 on the season, are led by junior forward Jailyn Ingram, who paced the team in scoring (18.9 ppg) and rebounding (8.2 rpg) last year. After a 17-16 (8-10) campaign last year, Florida Atlantic was picked ninth in the C-USA.

PROJECTED STARTERS

CHRIS LYKES Jr. | G | 5-7 | 165 Mitchellville, Md. 2018-19: 16.2 ppg, 2.7 rpg, 3.2 apg

DEJAN "DJ" VASILJEVIC Melbourne, Australia

Sr. | G | 6-3 | 190 2018-19: 11.8 ppg, 4.5 rpg, 1.2 apg

> RODNEY MILLER, JR. RJr. | C | 7-0 | 238 Laurelton, N.Y. Did not play in 2018-19

SAM WAARDENBURG RJr. | F | 6-10 | 215 Auckland, New Zealand 2018-19: 5.3 ppg, 3.5 rpg, 1.2 apg

KAMERON McGUSTY RJr. | G | 6-5 | 192 Katy, Texas Did not play in 2018-19



CAREER HIGHS Pts: 28 Stl: 3 Reb: 6 Ast: 9

NOTES ACC's second-leading returning scorer (16.2 ppg); Preseason Min: 41 Second Team All-ACC



CAREER HIGHS Pts: 22 Stl: 4 Reb: 10 Blk: 1 Ast: 5 Min: 40

Blk: 1

NOTES Led ACC in 3P% in 2017-18 (41.1%); Topeight all-time at Miami in 3PM and 3PA



Pts: 6 Stl: 0 Reb: 9 Blk: 1 Ast: 0 Min: 20

CAREER HIGHS

CAREER HIGHS

NOTES Redshirted in 2018-19; Played 109 total minutes in first two seasons at Miami



Stl: 3 Pts: 14 Reb: 9 Blk: 2 Ast: 5 Min: 37 CAREER HIGHS

Only player from New Zealand in the ACC: Career 3-point mark of 38.4%

Pts: 22 Reb: 7

Stl: 5 Blk: 2

NOTES Averaged 9.4 ppg in two seasons at



Oklahoma; Redshirted Ast: 3 Min: 44

ROSTER BREAKDOWN

NUMER	RICAL ROSTER					
NO.	NAME	POS	HT	WT	CL	HOMETOWN / LAST SCHOOL
0	Chris Lykes	G	5-7	165	Jr.	Mitchellville, Md. / Gonzaga College HS (D.C.)
1	Dejan "DJ" Vasiljevic	G	6-3	193	Sr.	Melbourne, Australia / Australian Institute of Sport
2	Isaiah Wong	G	6-3	170	Fr.	Piscataway, N.J. / Monsignor Bonner (Pa.)
3	Nysier Brooks	С	6-11	245	Sr.	Philadelphia, Pa. / Cincinnati / Advanced Prep International (Texas)
	Keith Stone	F	6-8	244	RSr.	Deerfield Beach, Fla. / Florida / Zion Lutheran
i	Harlond Beverly	G	6-4	186	Fr.	Detroit, Mich. / Montverde Academy (Fla.)
1	Anthony Walker	F	6-9	208	Fr.	Baltimore, Md. / Brewster Academy (N.H.)
3	Filippos Gkogkos	G	6-3	190	Fr.	Athens, Greece / International School of Bucharest (Romania)
4	Rodney Miller, Jr.	С	7-0	238	RJr.	Laurelton, N.Y. / Oak Hill Academy (Va.)
5	Willie Herenton	G	6-1	173	Jr.	Lincolnshire, III. / Adlai Stevenson
1	Sam Waardenburg	F	6-10	215	RJr.	Auckland, New Zealand / Rangitoto College
2	Deng Gak	F	6-10	222	RSo.	Sydney, Australia / Blair Academy (N.J.)
3	Kameron McGusty	G	6-5	192	RJr.	Katy, Texas / Oklahoma / Sunrise Christian Academy (Kan.)
ALPHAI	BETICAL ROSTER					
١٥.	NAME	POS	HT	WT	CL	HOMETOWN / LAST SCHOOL
	Harlond Beverly	G	6-4	186	Fr.	Detroit, Mich. / Montverde Academy (Fla.)
	Nysier Brooks	С	6-11	245	Sr.	Philadelphia, Pa. / Cincinnati / Advanced Prep International (Texas)
2	Deng Gak	F	6-10	222	RSo.	Sydney, Australia / Blair Academy (N.J.)
3	Filippos Gkogkos	G	6-3	193	Fr.	Athens, Greece / International School of Bucharest (Romania)
5	Willie Herenton					
		G	6-1	173	Jr.	Lincolnshire, Ill. / Adlai Stevenson
	Chris Lykes	G G	6-1 5-7	173 165	Jr. Jr.	
3						Lincolnshire, III. / Adlai Stevenson Mitchellville, Md. / Gonzaga College HS (D.C.) Katy, Texas / Oklahoma / Sunrise Christian Academy (Kan.)
3	Chris Lykes	G	5-7	165	Jr.	Mitchellville, Md. / Gonzaga College HS (D.C.)
3	Chris Lykes Kameron McGusty	G G	5-7 6-5	165 192	Jr. RJr.	Mitchellville, Md. / Gonzaga College HS (D.C.) Katy, Texas / Oklahoma / Sunrise Christian Academy (Kan.)
	Chris Lykes Kameron McGusty Rodney Miller, Jr.	G G C	5-7 6-5 7-0	165 192 238	Jr. RJr. RJr.	Mitchellville, Md. / Gonzaga College HS (D.C.) Katy, Texas / Oklahoma / Sunrise Christian Academy (Kan.) Laurelton, N.Y. / Oak Hill Academy (Va.)
3	Chris Lykes Kameron McGusty Rodney Miller, Jr. Keith Stone	G G C F	5-7 6-5 7-0 6-8	165 192 238 244	Jr. RJr. RJr. RSr.	Mitchellville, Md. / Gonzaga College HS (D.C.) Katy, Texas / Oklahoma / Sunrise Christian Academy (Kan.) Laurelton, N.Y. / Oak Hill Academy (Va.) Deerfield Beach, Fla. / Florida / Zion Lutheran
1	Chris Lykes Kameron McGusty Rodney Miller, Jr. Keith Stone Dejan "DJ" Vasiljevic	G G C F G	5-7 6-5 7-0 6-8 6-3	165 192 238 244 190	Jr. RJr. RJr. RSr. Sr.	Mitchellville, Md. / Gonzaga College HS (D.C.) Katy, Texas / Oklahoma / Sunrise Christian Academy (Kan.) Laurelton, N.Y. / Oak Hill Academy (Va.) Deerfield Beach, Fla. / Florida / Zion Lutheran Melbourne, Australia / Australian Institute of Sport
1	Chris Lykes Kameron McGusty Rodney Miller, Jr. Keith Stone Dejan "DJ" Vasiljevic Sam Waardenburg	G G C F G	5-7 6-5 7-0 6-8 6-3 6-10	165 192 238 244 190 215	Jr. RJr. RJr. RSr. Sr. RJr.	Mitchellville, Md. / Gonzaga College HS (D.C.) Katy, Texas / Oklahoma / Sunrise Christian Academy (Kan.) Laurelton, N.Y. / Oak Hill Academy (Va.) Deerfield Beach, Fla. / Florida / Zion Lutheran Melbourne, Australia / Australian Institute of Sport Auckland, New Zealand / Rangitoto College

COACHES & STAFF

Head Coach: Jim Larrañaga (Providence '71, ninth season)

Associate Head Coach: Chris Caputo (Westfield State [Mass.] '02, ninth season) Assistant Coach: Adam Fisher (Penn State '06, seventh season, fifth as AC)

Assistant Coach: Bill Courtney (Bucknell '92, first season)

Director of Basketball Operations: Lamont Franklin (UNC Wilmington '97, third season) Associate Director of Basketball Operations: Jeff Dyer (Delaware '14, third season)

Athletic Trainer: Cory Kaplan (Florida '14, first season)

Strength & Conditioning Coach: Phil Baier (Springfield [Mass.] '13, first season)

RETURNERS (7)

Chris Lykes* Dejan "DJ" Vasiljevic* No 1 Rodney Miller, Jr.+ No. 14 No 15 Willie Herenton No. 21 Sam Waardenburg No. 22 Deng Gak Kameron McGusty+ No. 23

* returning starter

+ redshirted last season

NEWCOMERS (6)

No. 2 Isaiah Wong No. 3 Nysier Brooks[^] No. 4 Keith Stone No. 5 Harlond Beverly No. 11 Anthony Walker

Filippos Gkogkos

^ redshirting in 2019-20

FRESHMEN (4)

Isaiah Wong Harlond Beverly No 5 No. 11 Anthony Walker No. 13 Filippos Gkogkos

SOPHOMORES (1)

No. 22 Deng Gak (RS)

JUNIORS (5)

Chris Lykes Rodney Miller, Jr. (RS) No. 14 Willie Herenton Sam Waardenburg (RS) No. 21 No. 23 Kameron McGusty (RS)

SENIORS (3)

Dejan "DJ" Vasiljevic No 1 No. 3 Nysier Brooks[^] No. 4 Keith Stone (RS)

PRONUNCIATION GUIDE

Jim Larrañaga: Lare-Uh-NAY-Guh Chris Caputo: Kuh-PEW-Toe Phil Baier: BUY-er

No. 13

Nysier Brooks: Nah-SEER Deng Gak: GACK

Filippos Gkogkos: Fili-EEP-Ose GO-Gose

BY STATE/COUNTRY

MARYLAND (2)

No. 0 Chris Lykes No. 11 Anthony Walker

AUSTRALIA (2) No. 1 Dejan "DJ" Vasiljevic

No. 22 Deng Gak

FLORIDA (1)

No. 4 Keith Stone

ILLINOIS (1)

No. 15 Willie Herenton

MICHIGAN (1)

No. 5 Harlond Beverly

NEW JERSEY (1)

No. 2 Isaiah Wong

NEW YORK (1)

No. 14 Rodney Miller, Jr.

PENNSYLVANIA (1)

Nysier Brooks

TEXAS (1) No. 23 Kameron McGusty

GREECE (1)

No. 13 Filippos Gkogkos

NEW ZEALAND (1)

No. 21 Sam Waardenburg

Willie Herenton: HEHR-In-Ton

Dejan Vasiljevic: DAY-On Vuh-SEE-Luh-Vitch Sam Waardenburg: WAR-Din-Berg

PLAYER SPOTLIGHTS



#0 CHRIS LYKES Jr. • G • 5-7 • 165 Mitchellville, Md.

	GP-GS	PPG	RPG	APG	MPG
2018-19	32-32	16.2	2.7	3.2	33.8
CAREER	65-43	13.0	1.9	2.8	27.8



#3 NYSIER BROOKS Sr. • C • 6-11 • 245 Philadelphia, Pa.

	GP-GS	PPG	RPG	APG	MPG
2018-19	35-35	8.1	6.3	0.4	22.9
CAREER	103-37	4.4	4.9	0.2	13.8



#11 ANTHONY WALKER
Fr. • F • 6-9 • 208
Baltimore, Md.

	GP-GS	PPG	RPG	APG	MPG
2018-19	-	-	-	-	-
CAREER	1-0	9.0	5.0	0.0	18.0



#15 WILLIE HERENTON
Jr. • G • 6-1 • 173
Lincolnshire, III.

	GP-GS	PPG	RPG	APG	MPG
2018-19	16-0	0.9	0.1	0.0	1.9
CAREER	16-0	0.9	0.1	0.0	1.9



#1 DEJAN "DJ" VASILJEVIC Sr. • G • 6-3 • 190 Melbourne, Australia

	GP-GS	PPG	RPG	APG	MPG
2018-19	32-25	11.8	4.5	1.2	32.0
CAREER	98-46	9.0	2.8	0.7	24.1




#4 KEITH STONE RSr. • F • 6-8 • 244 Deerfield Beach, Fla.

	GP-GS	PPG	RPG	APG	MPG
2018-19	17-13	6.1	3.9	0.6	19.2
CAREER	85-39	6.2	3.4	0.6	18.3



#13 FILIPPOS GKOGKOS
Fr. • G • 6-3 • 193
Athens, Greece

		GP-GS	PPG	RPG	APG	MPG
	2018-19	-	-	-	-	-
ĺ	CAREER	-	-	-	-	-



#21 SAM WAARDENBURG

RJr. • F • 6-10 • 215

Auckland, New Zealand

	GP-GS	PPG	RPG	APG	MPG
2018-19	32-11	5.3	3.5	1.2	24.9
CAREER	54-12	4.5	3.3	1.0	20.9



#22 DENG GAK RSo. • F • 6-10 • 222 Sydney, Australia

	GP-GS	PPG	RPG	APG	MPG
2018-19	8-1	2.5	4.1	0.6	14.6
CAREER	9-1	2.2	3.9	0.6	14.3



#2 ISAIAH WONG Fr. • G • 6-3 • 172 Piscataway, N.J.

	GP-GS	PPG	RPG	APG	MPG
2018-19	-	-	-	-	-
CAREER	1-0	2.0	2.0	0.0	17.0



#5 HARLOND BEVERLY Fr. • G • 6-4 • 186 Detroit, Mich.

	GP-GS	PPG	RPG	APG	MPG
2018-19	-	-	-	-	-
CAREER	1-0	9.0	1.0	2.0	22.0



#14 RODNEY MILLER, JR. RJr. • C • 7-0 • 238 Laurelton, N.Y.

	GP-GS	PPG	RPG	APG	MPG
2018-19	-	-	-	-	-
CAREER	31-1	1.2	0.8	0.0	4.2



#23 KAMERON McGUSTY

RJr. • G • 6-5 • 192

Katy, Texas

	GP-GS	PPG	RPG	APG	MPG	
2018-19	-	-	-	-	-	
CAREER	64-26	9.5	2.0	0.6	21.7	



Miami Darius Rice (43), vs. Connecticut, 1/20/03 Opponent Sean Singletary (41), vs. Virginia, 3/1/08

Player Scored 35+ Points

Jack McClinton (35), vs. North Carolina, 3/15/09 Opponent Xavier Rathan-Mayes (35), vs. Florida State, 2/25/15

Player Scored 30+ Points

Bruce Brown, Jr. (30), vs. North Carolina, 1/28/17 Miami Opponent Coby White (33), at North Carolina, 2/9/19

Two Players Scored 20 Points

DJ Vasiljevic (21), Anthony Lawrence II (20), vs. Wake Forest, 3/12/19 Miami **Opponent** Chaundee Brown (23), Brandon Childress (21), at Wake Forest, 2/26/19

Three Players Scored 20+ Points

Miami Dwayne Colins (23), Brian Asbury (21), Jack McClinton (20), vs. Virginia Tech,

1/25/09

Opponent Travis Mays (40), Alvin Heggs (22), Lance Blanks (21), Texas, 2/22/89

Five (not 5+) Players Scored in Double Figures

Miami Chris Lykes (18), DJ Vasiljevic (15), Zach Johnson (12), Ebuka Izundu (10),

Sam Waardenburg (10), vs. La Salle, 11/22/18

Opponent Jordan Nwora (23), Ryan McMahon (16), Dwayne Sutton (16), Samuell

Williamson (13), Steven Enoch (11), Louisville, 11/5/19

Six (not 6+) Players Scored in Double Figures

Chris Lykes (18), Ja'Quan Newton (15), Dewan Huell (14), Lonnie Walker (13), Miami

Ebuka Izundu (12), DJ Vasiljevic (10), at North Carolina, 2/27/18

Opponent Phil Cofer (21), Braian Angola (18), CJ Walker (17), Terance Mann (14), MJ

Walker (13), Christ Koumadje (13), at Florida State, 1/27/18

Seven+ Players Scored in Double Figures

Sheldon McClellan (18), Ja'Quan Newton (15), James Palmer (14), Ebuka

Izundu (11) Angel Rodriguez (11), Ivan Cruz Uceda (10), Anthony Lawrence II

(10), vs. Mississippi State 11/19/15

Player Grabbed 15+ Rebounds

Ebuka Izundu (19), vs. Stephen F. Austin, 11/13/18 Miami

Opponent Brice Johnson (15), vs. North Carolina, 2/20/16

Player Grabbed 20+ Rebounds

Reggie Johnson (20), vs. Florida Atlantic, 3/16/11 Miami

Opponent Kelly Wise (21), vs. Memphis, 12/21/00

Two Players Grabbed 10+ Rebounds

Ebuka Izundu (14) & Anthony Lawrence II (11), vs. Pittsburgh, 3/5/19

Opponent Steven Enoch (12) & Jordan Nwora (12), vs. Louisville, 11/5/19

Three Players Grabbed 10+ Rebounds

Mark Richardson (11), Eric Brown (10), Joe Wylie (10) vs. FIU, 3/6/89

Opponent Matt Harpring (12), Dion Glover (10), Michael Maddox (10), Georgia Tech,

12/27/97

Player Had 10+ Assists

Bruce Brown, Jr. (10), vs. Gardner-Webb, 11/10/17

Opponent John Gillon (11), at Syracuse, 1/4/17

Player Had 10+ Blocks Miami

Anthony King (10) vs. Florida Atlantic, 11/29/04 Opponent Jarvis Varnado (10), Mississippi State, 12/13/07

Player Had a Double-Double

Anthony Lawrence II (20 pts, 11 reb), vs. Wake Forest, 3/12/19 Miami

Opponent Steven Enoch (11 pts, 12 reb), vs. Louisville, 11/5/19

Jordan Nwora (23 pts, 12 reb), vs. Louisville, 11/5/19

Player Had a Triple-Double

Bruce Brown, Jr. (10 pts, 11 reb, 11 ast), vs. Gardner-Webb, 11/10/17 Miami

Opponent Brendan Haywood (18 pts, 14 reb, 10 blk), North Carolina, 12/4/00

Hit Last-Second Shot to Win

Zach Johnson, jumper with 0.4 secs remaining vs. Clemson to win, 65-64, 2/13/19 Miami

Opponent Donte Ingram, Loyola Chicago, 3-pointer at buzzer to win, 64-62, in NCAA

Tournament, 3/15/18

Two Players Had Double-Doubles

Anthony Lawrence II (27 pts, 11 reb) & Ebuka Izundu (14 pts, 14 reb), Miami

vs. Pittsburgh, 3/5/19

Opponent Steven Enoch (11 pts. 12 reb) & Jordan Nwora (23 pts. 12 reb), vs. Louisville.

11/5/19

Team Scored 100+ Points

105, vs. Mississippi State, 11/19/15 Miami Opponent 103. at Florida State. 1/27/18

Team Scored 90-99 Points

96. vs. Stephen F. Austin. 11/13/18 Miami

Opponent 90, at Louisville, 1/6/19

Team Scored 50 Points in a Half

53, first half, vs. Stephen F. Austin, 11/13/18

Opponent 50, second half, at Louisville, 1/6/19

Team Shot 50 Percent in Both Halves

.583 (14-24) / .500 (10-20), vs. Campbell, 12/29/18 Miami

Opponent .531 (17-32) / .548 (17-31), vs. Louisville, 11/5/19

Team Shot 60 Percent in a Half

.667 (16-24), first half, vs. Seton Hall, 11/25/18 Miami

Opponent .640 (16-25), second half, at North Carolina, 2/9/19

Team Shot 70 Percent in a Half

Miami .720 (18-25), second half, vs. Middle Tennessee, 12/25/17

Team Shot 60 Percent in a Game

Miami .600 (30-50), vs. Middle Tennessee, 12/25/17

Opponent .600 (33-55), at Florida State, 1/27/18

Team Shot Less Than 30 Percent in a Game

.293 (12-41), vs. Eastern Kentucky, 12/19/14 Miami

Opponent .290 (18-62), vs. South Carolina State, 12/6/16

Team Won by 50+ Points

50, vs. Nova Southeastern (108-58), 11/16/09 Miami

Opponent 53, vs. Notre Dame (126-73), 2/22/86

Team won by 40-49 Points

49, vs. Western Carolina (92-43), 11/11/16

Opponent 41, at North Carolina (105-64), 1/31/07

Team Won by 30-39 Points

36, vs. La Salle (85-49), 11/22/18 Miami

Opponent 30. at Duke (87-57), 3/2/19

Miami won in overtime 78-75 (OT), vs. Louisville, 1/24/18

Miami lost in overtime 88-85 (OT), at North Carolina, 2/9/19

Rankings

Miami defeated a ranked opponent 91-88, at No. 9 North Carolina, 2/27/18 Miami lost to a ranked opponent

Miami defeated a top-10 opponent

Miami lost to a top-10 opponent Miami defeated a top-five opponent 64-61, vs. No. 3 Virginia, 2/22/16

87-74, vs. No. 5 Louisville, 11/5/19 91-88, at No. 9 North Carolina, 2/27/18 87-57, at No. 3 Duke, 3/2/19

Miami lost to a top-five opponent 87-74, vs. No. 5 Louisville, 11/5/19

THE LAST TIME A MIAMI FRESHMAN...

Scored 30 Points: Bruce Brown, Jr., (30), vs. North Carolina, 1/28/17 Scored 20+ Points: Lonnie Walker IV (23), at Florida State, 1/27/18

Perfect from Field (5+ att): Reggie Johnson (RS), 8-of-8, vs. Wake Forest, 3/11/10 Perfect from 3-Pt (3+ att): Anthony Lawrence II, 4-of-4, vs. Notre Dame, 2/3/16

10+ Rebounds: Bruce Brown, Jr., 12, vs. George Washington, 12/22/16 10+ Assists: Bruce Brown, Jr., 10, vs. South Carolina State, 12/6/16

5-9 Assists: Chris Lykes, 5, vs. Pittsburgh, 1/31/18

5+ Steals: Shane Larkin, 6, vs. North Carolina, 1/10/12 4+ Blocks: Raphael Akpejiori, 4, McNeese State, 11/24/10

Double-Double: Bruce Brown, Jr. (14 pts, 12 reb), vs. George Washington, 12/22/16 Triple-Double: Bruce Brown, Jr. (11 pts, 11 reb, 10 ast), vs. South Carolina State, 12/6/16

UPCOMING CAREER MILESTONES

Chris Lykes is eight points away from 850 ... **Kameron McGusty** is one made 3-pointer away from 75 ... **Rodney Miller, Jr.**, is 12 points away from 50 ... **DJ Vasiljevic** is four steals steals away from 50 and 22 points from 900 ... **Sam Waardenburg** is four made free throws away from 50 and nine points from 250.

2018-19 STARTING LINEUPS (five)

- ~ Gak/Izundu/Johnson/Lawrence/Lykes: 1x, 0-1, last 12/1/8
- ~ Izundu/Lawrence/Lykes/Vasiljevic/Waardenburg: 11x, 8-3, last 1/24/19
- ~ Izundu/Lawrence/Lykes/Mack/Vasiljevic: 1x, 0-1, 2/9/19
- ~ Izundu/Johnson/Lawrence/Lykes/Mack: 6x, 2-4, 3/5/19
- ~ Izundu/Johnson/Lawrence/Lykes/Vasiljevic: 13x, 4-9, last 3/13/19

EXCEEDING EXPECTATIONS

In seven of Jim Larrañaga's eight seasons at Miami, the Hurricanes have finished higher in the final ACC standings than they were picked in the preseason poll.

Year	Pre	Final	Margin
2011-12	5th	t-4th	+1
2012-13	5th	1st	+4
2013-14	12th	10th	+2
2014-15	10th	t-6th	+4
2015-16	5th	t-2nd	+3
2016-17	9th	t-7th	+2
2017-18	4th	t-3rd	+1
2018-19	10th	t-11th	-1

BEATING THE BLUE BLOODS

During Jim Larrañaga's eight seasons at Miami, the Hurricanes have an 11-13 combined record against Duke (5-5) and North Carolina (6-8), tied for the most wins by any school against those two programs since 2011-12. They defeated at least one of those two schools in each of Coach L's first seven years, topping both in 2012-13 (four total wins) and 2016-17 (two). Prior to Jim Larrañaga's arrival, Miami was 4-31 all-time against the Blue Devils and Tar Heels. Miami is the only team in the country with five road wins against those two schools since 2011-12 (only other school school, Duke, has four). The Hurricanes are also the only school with at least five victories by double digits, posting six. In addition, Miami is the lone team with at least three triumphs by 15-plus, owning four, and the only one with two decisions by 20-plus. Duke's most lopsided loss of the last eight years is to Miami (90-63 on 1/23/13) and North Carolina's second-most lopsded loss of that stretch is to the Hurricanes (87-61 on 2/9/13).

QUITE THE COACH

Entering the 2019-20 season, Jim Larrañaga ranks No. 16 all-time in ACC victories (regular season an ACC Tournament) with 89, including fifth among active coaches. Coach L also places No. 21 all-time in total victories while serving as an ACC coach with 175. That figure is good for sixth among active coaches and fifth among active ACC coaches. In addition, Larrañaga is one of 17 coaches with 100-plus wins at three Division I schools and one of just four such active coaches, alongside Steve Alford, John Calipari and Lon Kruger.

HEART OVER HEIGHT

Chris Lykes is one of just 13 recruited scholarship players under 6'0 at a high-major program (Power Five and BIG EAST), five of whom are in the ACC. Only 10 of them are competing in 2019-20 and just nine began college at a high-major school. Standing 5'7, Lykes is the shortest of the bunch, with 5'9 Kihei Clark of Virginia the lone other one under 5'10. At 16.2 points per game, Lykes was the second-leading scorer in 2018-19 of high-major players under 6'0, trailing only 5'11 Markus Howard of Marquette (25.0), and No. 12 among all DI players under 6'0. Of the six high-major starters under 6'0 last season, Lykes and Howard are the lone returnees.

THE U TO THE LEAGUE (CONTINUED FROM PAGE 1)

Four Hurricanes have been selected in the NBA Draft over the past three years. In 2017, Davon Reed went No. 32 to Phoenix. In 2018–the third time Miami has had two players picked (1968 and 1970)–Lonnie Walker went No. 18 to San Antonio and Bruce Brown, Jr., went No. 42 to Detroit. Finally, in 2019, Dewan Hernandez went No. 59 to Toronto, the reigning NBA champion.

MIAMI'S RECORD WHEN...

	2018-1	9	Larrañ	aga
Record	All	ACC	At UM	ACC
All games	14-18	5-13	175-97	80-62
Home	11-5	5-4	99-30	49-22
Away	0-10	0-9	48-46	31-40
Neutral November	3-3 5-2	_	29-21 40-11	_
December	3-2	_	36-12	2-1
January	1-7	1-7	31-29	29-29
February	3-4	3-4	41-25	41-25
March	2-3	1-2	27-19	9-7
April	0-0	-	0-1	0-0
vs. Top-10 opponents	0-3	0-3	8-18	7-15
vs. Top-25 (includes Top-10)	0-10	0-9	19-45	13-34
vs. RV opponents (either poll)	1-2	1-2	15-8	8-4
vs. Teams over .500 on gameday	6-16	2-12	109-87	58-55
vs. Teams under .500 on gameday vs. Teams at .500 on gameday	4-1 4-1	2-1 1-0	40-8 22-2	17-7 5-0
While UM in Top 25	0-0	0-0	58-25	29-17
While UM is RV (only)	5-3	0-0	50-18	20-9
Leading at halftime Trailing at halftime	10-4 4-12	3-3 2-9	131-21 35-68	56-17 20-40
Tied at halftime	0-2	0-1	9-8	3-5
In overtime games	0-0	0-0	8-8	5-4
Single overtime	0-1	0-1	5-7	3-3
Double overtime	0-0	0-0	3-1	2-1
Leading w/2:00 left in regulation	14-1	5-1	161-11	72-6
Trailing w/2:00 left in regulation Tied w/2:00 left in regulation	0-16 0-1	0-12 0-0	11-82 3-2	6-65 1-1
ried w/2.00 left in regulation	0-1	0-0	J-Z	1-1
UM shoots 50% or better from field	6-1	0-0	72-8	24-3
UM shoots 40-49% from field	6-9	4-7	83-34	46-28
UM shoots under 40% from field Opp. shoots 50% or better from field	2-8 0-7	1-6 0-3	21-55 14-34	10-31 9-20
Opp. shoots 40-49% from field	7-9	3-8	76-43	40-28
Opp. shoots under 40% from field	7-1	2-1	87-18	32-12
UM shoots 70% or better from line	11-13	5-11	109-52	51-34
UM shoots under 70% from line	3-5	0-3	66-44	38-26
UM makes more 3-point FGs	8-6	3-3	95-38	44-29
UM makes fewer 3-point FGs 3-point FGs are even	2-10 4-2	1-8 1-2	49-43 22-9	25-27 11-6
4+ Canes in double figures	11-10	3-7	92-27	38-19
3 Canes in double figures	2-5	1-4	62-33	33-17
2 or fewer Canes in double figures	1-3	1-2	21-37	9-26
Outrebounding opponent	8-3	3-2	113-30	45-20
Opponent outrebounds UM	4-15	2-11	53-66	32-40
Tied in rebounds	1-0	0-0	7-1	3-1
UM records 10 or more steals	4-3	2-3	25-9	9-6
UM records 15 or more assists UM commits fewer than 15 turnovers	5-2 10-14	2-2 3-10	58-7 147-76	26-6 67-51
UM commits 15 or more turnovers	3-4	1-3	25-14	10-11
UM commits fewer turnovers than opp		3-6	99-38	45-23
UM commits more turnovers than opp.		2-5	58-40	26-27
Tied in turnovers	0-3	0-2	15-18	9-12
UM scores 59 points or fewer	0-6	0-4	13-44	7-28
UM scores 60-69 points	2-2	2-2	44-28	25-14
UM scores 70-79 points	7-7	2-4	69-20	30-16
UM scores 80-89 points UM scores 90-99 points	4-3 1-0	1-2 0-0	35-4 13-1	13-3 4-1
UM scores 100 or more points	0-0	0-0	1-0	0-0
Playing in morning	2-0	0-0	3-1	_
Playing in afternoon (12-4:59 p.m.)	6-5	2-4	58-34	33-25
Playing in evening (5 p.m. or later)	6-13	3-9	112-61	47-37
Games decided by 3 points or fewer	2-4	1-2	24-19	15-12
Games decided by 4-10 points Games decided by 11-19 points	3-6 5-6	0-5 4-4	53-39 58-28	28-30 26-13
Games decided by 20+ points	4-2	0-2	40-10	11-6
	_		•	. •

TRACKING VASILJEVIC

Below is DJ Vasiljevic's place on several Miami career leaderboards lists, as well as the all-time record-holder and those he is closing in on catching.

3-Pointers Made

Rank	Name	Years	Total
1.	Jack McClinton	2006-09	286
6.	Adrian Thomas	2005-11	204
7.	DJ Vasiljevic	2016-pres.	203

3-Pointers Attempted

Rank	Name	Years	Total
1.	Steven Edwards	1992-96	766
5.	Malcolm Grant	2009-12	576
6.	DJ Vasiljevic	2016-pres.	537

3-Point Percentage (min. 75 3PA)

Rank	Name	Years	Total
1.	Jack McClinton	2006-09	.440 (286-650)
11.	Guillermo Diaz	2003-06	.380 (174-458)
12.	DJ Vasiljevic	2016-pres.	.378 (203-537)
13.	Anthony Lawrence II	2015-19	.3776 (142-376)
14.	Samarr Logan	1989-92	.3774 (100-265)
15.	Kevin Presto	1985-89	.37527 (170-453)
16.	Doug Elliott	1989-91	.370 (50-135)

ACC-Only 3-Pointers Made

Rank	Name	Years	lotal
1.	Jack McClinton	2006-09	150
3.	Malcolm Grant	2009-12	104
4.	DJ Vasiljevic	2016-pres.	102

ACC-Only 3-Pointers Attempted

Rank	Name	Years	Total
1.	Jack McClinton	2006-09	357
2.	DJ Vasiljevic	2016-pres.	294

ACC-Only 3-Point Percentage (min. 100 3PA)

Rank	Name	Years	Total
1.	Kenny Kadji	2011-13	.437 (52-119)
10.	Sheldon McClellan	2014-16	.348 (55-158)
11.	DJ Vasiljevic	2016-pres.	.347 (102-294)
12.	Rion Brown	2010-14	.336 (91-271)

HAPPY AT HOME

The Hurricanes are 99-31 (.762) at the Watsco Center under Jim Larrañaga, including 49-11 (.817) over their last 60 outings. As a whole, Miami is 194-75 (.721) at the Watsco Center, which opened as the BankUnited Center Jan. 4, 2003. Prior to Coach L's arrival, the Hurricanes were 95-44 (.683) there.

Miami at the Watsco Center under Jim Larrañaga

Year	Overall	Non-Conf	ACC
2011-12	14-4	8-2	6-2
2012-13	14-1	6-0	8-1
2013-14	8-8	5-2	3-6
2014-15	12-6	7-2	5-4
2015-16	15-1	6-1	9-0
2016-17	14-2	7-0	7-2
2017-18	11-3	5-0	6-3
2018-19	11-5	6-1	5-4
2019-20	0-1	N/A	0-1
Totals	99-31	50-8	49-23

TRACKING LYKES

Below is Chris Lykes' place on several Miami career leaderboards lists, as well as the all-time record-holder and those he is closing in on catching.

ACC-Only Scoring

Rank	Name	Years	Total
1.	Jack McClinton	2006-09	888 (18.7)
10.	Robert Hite	2004-06	524 (16.4)
11.	Reggie Johnson	2009-13	521 (8.3)
12.	Chris Lykes	2017-pres.	519 (14.0)

ACC-Only Free Throws Made

Rank	Name	Years	Total
1.	Jack McClinton	2006-09	170
7.	Reggie Johnson	2009-13	135
8.	Chris Lykes	2017-pres.	118

ACC-Only Free Throws Attempted

Rank	Name	Years	Total
1.	Dwayne Collins	2006-10	249
7.	Davon Reed	2013-17	159
8.	Chris Lykes	2017-pres.	152

ACC-Only Free Throw Percentage (min. 1 FTM per game)

Rank	Name	Years	Total
1.	Jack McClinton	2006-09	.904 (170-188)
10.	Manu Lecomte	2013-15	.784 (58-74)
11.	Chris Lykes	2017-pres.	.776 (118-152)
12.	Durand Scott	2009-13	.759 (170-224)

CURRENT PRO CANES

NBA (3)

Name	Letter Years	leam
Bruce Brown, Jr.	2016-18	Detroit Pistons
Dewan Hernandez	2016-18	Toronto Raptors
Lonnie Walker IV	2017-18	San Antonio Spurs

NFL (1)

Ivaille	Letter rears	ream
Jimmy Graham	2005-09	Green Bay Packers

NBA G League (4)

Name	Letter Years	Team
Anthony Lawrence II	2015-19	Northern Arizona Suns
Sheldon Mac	2014-16	Canton Charge
Davon Reed	2015-18	Sioux Falls Skyforce
Angel Rodriguez	2014-16	Rio Grande Valley Vipers

International (14)

Name	Letter Years	Team	Country
Brian Asbury	2005-09	Naturtex-SZTE-Szedeak	Hungary
Rion Brown	2010-14	Panathinaikos BC OPAP	Greece
Ivan Cruz Uceda	2014-16	RETAbet Bilbao Basket	Spain
Guillermo Diaz	2003-06	Plateados de Fresnillo	Mexico
Julian Gamble	2008-11; 12-13	Virtus Pallacanestro Bologna	Italy
Gary Hamilton	2002-06	Saga Ballooners	Japan
Ebuka Izundu	2015-19	Real Betis	Spain
Tonye Jekiri	2012-16	ASVEL	France
DeQuan Jones	2008-12	Pallacanestro Trieste	Italy
Kenny Kadji	2011-13	Movistar Estudiantes	Spain
Anthony King	2003-08	Keravnos Strovolou B.C.	Cyprus
Shane Larkin	2011-13	Anadolu Efes	Turkey
Trey McKinney Jones	2011-13	Telekom Baskets Bonn	Germany
Kamari Murphy	2015-17	SC Rasta Vechta	Germany

10 COMMITMENTS OF MIAMI BASKETBALL

Prior to each practice, 10 poster boards are placed on the baseline, each featuring one commitment of Miami basketball. The 10 are as follows:

- ~ We will set our defense every time.
- ~ We will pressure the man with the ball.
- ~ We will pack the lane to prevent penetration.
- ~ We will contest all shots, hands high. Without fouling.
- ~ We will block out, rebound and run.
- ~ We will run for layups and open threes.
- ~ We will share the ball.
- ~ We will penetrate the defense.
- ~ We will create good shots both inside and outside.
- ~ We will attack the offensive boards.

PERFECTION

The Miami men's basketball team posted its first perfect Graduate Success Rate (GSR) in 2018 and then repeated the feat in 2019. The Hurricanes' 100 score was 12 points above the national average in 2019 (88) and 13 above it in 2018 (87). In addition, University of Miami studentathletes as a whole tallied a 92 in 2019, the top mark of any DI school in Florida and tied for No. 20 of all Football Bowl Subdivision (FBS) schools.

HURRICANES GO ABROAD

Miami went on a 10-day, eight-night foreign tour to Italy this past summer. From Aug. 9-18, the Hurricanes spent time sightseeing and exploring in Rome, Florence and Como, while also stopping in cities such as Lucca and Pisa. The team went 3-0 on the court during the trip, winning by an average of 18.0 points per game. DJ Vasiljevic led Miami in scoring (16.3), while Sam Waardenburg paced Miami in rebounding (10.0), Kameron McGusty did so in assists (4.3) and Chris Lykes did so in steals (3.0).

COACHING CONTINUITY

Miami's three assistant coaches are in the 35th combined season working for Jim Larrañaga. Associate head coach Chris Caputo is in his 18th year (nine at Miami, nine at George Mason), Bill Courtney is in his 10th (one at Miami, eight at George Mason, one at Bowling Green) and Adam Fisher is in his seventh (all at Miami). That is the second-highest total in the ACC. behind only the 40-year tally from North Carolina's three assistants. Florida State (31) is the lone other ACC school at the three-decade mark.

THE LYKES SHOW

Chris Lykes earned 2019-20 Preseason Second Team All-ACC accolades. He is the fourth ACC preseason honoree in program history, joining Jack McClinton (2008-09), Malcolm Grant (2011-12) and Bruce Brown, Jr., (2017-18) on the list.

ATTENDANCE INCREASE

Miami has sold over 5,400 season tickets at the Watsco Center in each of the past four years, fulling selling out the season ticket allotment in three of them (noted with asterisks). The 22,962 season tickets sold over the last four years (2015-19) is good for a 95.9 percent increase over the 11,724 sold in Coach L's first four seasons (2011-15).

2018-19: 5,461 **2017-18**: 5,986* **2016-17**: 5,965* **2015-16**: 5,550* **2014-15**: 3.427 **2013-14**: 3.674 **2012-13**: 2.372 **2011-12**: 2.251

COACHING COORDINATORS

Jim Larrañaga's assistant coaching staff is set up in a coordinator system. Associate head coach Chris Captuo, in his ninth year with the Hurricanes, is the defensive coordinator. Adam Fisher, in his seventh season at Miami (fifth as a coach) is the offensive coordinator. Bill Courtney, in his first year with the Hurricanes, handles the scout for every opponent.

AP PRESEASON POLL

The Hurricanes will play at least six games this year against teams in the preseason Associated Press Poll. Below is the full poll with the Hurricanes' 2019-20 opponents in bold and possible opponents underlined.

- 1. Michigan State
- 2. Kentucky
- 3. Kansas
- 4. Duke (2x)
- 5. Louisville (2x)
- <u>6.</u> Florida
- 7. Maryland
- 8. Gonzaga
- 9.
- North Carolina
- 10. Villanova 11. Virginia
- 12. Seton Hall
- 13. Texas Tech
- 14. Memphis
- 15. Oregon 16. Baylor
- 17. **Utah State**
- 18. Ohio State
- <u>19.</u> <u>Xavier</u>
- 20. St. Mary's 21. Arizona
- LSU
- 22.
- 23. Purdue
- 24. Auburn
- 25. VCU

Miami has also has seven games against teams that received votes in the preseason AP Poll: Florida State (twice), Illinois, NC State (twice), Notre Dame and Syracuse.

FAMILIAR FACES

Associate head coach Chris Caputo is in his 18th season as a member of Jim Larrañaga's coaching staff, dating back to the 2002-03 campaign at George Mason. Only three assistants in the ACC have worked for their current head coach longer: North Carolina's Steve Robinson (25), Florida State's Stan Jones (23) and Notre Dame's Rod Balanis (20). In addition, Caputo and Larrañaga are both New York natives and graduates of Archbishop Molloy High School, where they played for the legendary Jack Curran. The only other Division I coaching staffs in the country with two coaches who attended the same high school are East Tennessee, Southern Illinois and St. Mary's. The Salukis are the lone other school in which the head coach (Bryan Mullins) is a part of the high school duo.

ACC POLL

Miami was picked to finish ninth in the ACC this year, two positions above where it finished the 2018-19 season. Below is the predicted order of finish with each team's point total and number of first-place votes.

- 1. Duke (1564, 51)
- 2. North Carolina (1493, 19)
- 3. Louisville (1448, 29)
- 4. Virginia (1405, 12)
- 5. Florida State (1157)
- 6. NC State (1038)
- 7. Notre Dame (915)
- 8. Syracuse (910)
- 9. Miami (768)
- 10. Pittsburgh (577)
- 11. Clemson (564)
- 12. Georgia Tech (437)
- 13. Boston College (382)
- 14. Virginia Tech (334)
- 15. Wake Forest (328)

20-GAME SLATE

This season, 2019-20, is the first of the 20-game ACC schedule. Miami still has the same two primary rivals (Florida State and Virginia Tech) it plays twice each year, while its other repeats are Duke, Louisville, NC State and Pittsburgh. Four of those six were picked top-six in the ACC preseason poll, including two in the top three. Next year, in 2020-21, the Hurricanes' repeat foes will be Boston College, Clemson, Florida State, North Carolina, Notre Dame and Virginia Tech.

WELCOME BACK

Miami returns three players this year who missed all or most of the 2018-19 campaign. Kameron McGusty sat out last season in accordance with NCAA transfer rules, while Rodney Miller, Jr., redshirted and also did not compete. Deng Gak is back in action after missing the last 24 games of the season due to a left knee injury. Another Hurricane, Keith Stone, missed the final 17 games of the season last year at Florida and is still recovering from his right knee injury.

HALL CALL

In 2020, Johnny Hemsley (1996-00) will become the 22nd Miami men's basketball player in the UM Sports Hall of Fame, joining a group that includes standouts such as Rick Barry, James Jones and John Salmons.

QUICK FACTS

UNIVERSITY INFORMATION	
Location	Coral Gables, Fla.
Enrollment	17,840
Founded	1925
Nickname	Hurricanes
Colors	Orange (PMS 1665), Green (PMS 3435) and White
President	Dr. Julio Frenk
Director of Athletics	Blake James
Faculty Athletics Representative	Dr. Marvin Dawkins
Conference	Atlantic Coast Conference (joined in 2004)
Arena / Capacity	Watsco Center / 7,972
Ticket Office Phone	1-800-GO-CANES
Press Row Phone	305 - 284-2111
Website	HurricaneSports.com
Mailing Address	5821 San Amaro Drive, Coral Gables, FL 33146
COACHING STAFF	
Head Coach	Jim Larrañaga (Providence, 1971)
Record at Miami	157-98, 80-63 ACC (ninth season)
Career Record	645-432 (36th season)
Associate Head Coach	Chris Caputo (Westfield State [Mass.] '02, ninth season)
Assistant Coach	Bill Courtney (Bucknell '92, first season)
Assistant Coach	Adam Fisher (Penn State '06, seventh season, fifth as AC)
Director of Basketball Operations	Lamont Franklin (UNC Wilmington '97, third season)
Associate Director of Basketball Operat	
Athletic Trainer	Cory Kaplan (Florida '14, first season)
Strength & Conditioning Coach	Phil Baier (Springfield [Mass.] '13, first season)

PROGRAM INFORMATION

First Year of Basketball All-Time Record All-Time ACC Record NCAA Tournament Appearance Last NCAA Tournament Oppon NIT Appearances Last NIT Opponent), '98, '99, 2000,	, '02, '08, '13, '1 la Chicago, 201 '05, '06, '09, '11	123- 6, '17, '18 8- 8 (L, 64-62, Fir	768 (.577) 132 (.482) 10 record) rst Round) 12 record)	
2018-19 Overall Record Home / Away / Neutral ACC Record / Finish Letter Winners Returning / Los Starters Returning / Lost Newcomers	t		6		14-18 0-10 / 3-3 13 / T-11th 6 / 6 2 / 3 e transfer)
RETURNING STARTERS	CL	POS	PPG	RPG	APG
Chris Lykes	Jr.	G	16.2	2.7	3.2
Dejan "DJ" Vasiljevic	Sr.	G	11.8	4.5	1.2
KEY LOSSES (5.0+ PPG)		POS	PPG	RPG	APG
Ebuka Izundu (graduation)		С	10.9	8.3	1.0
Anthony Lawrence II (graduation)		G	12.6	6.7	3.1
Zach Johnson (graduation)		G	11.8	2.8	2.4
RETURNING NUMBERS		AVG/NUM		PCT	
Points	/- \	34.3 11.8		.478 .387	
Rebounds (excludes team rebour Assists	nas)	11.8 5.7		.387	
Blocks		0.7		.220	
Steals		2.6		.387	
Starts		69 of 160		.431	
NEWCOMERS		POS	HT	WT	CL
Harlond Beverly		G	6-4	170	Fr.
Nysier Brooks (redshirting)		С	6-11	240	Sr.
Filippos Gkogkos (walk-on)		G	6-3	190	Fr.
Kameron McGusty (redshirted last year)		G	6-5	192	RJr.
Keith Stone		F	6-8	253	RSr.
Anthony Walker		F G	6-9 6-3	210	Fr. Fr.
Isaiah Wong		G	0-3	170	rr.

ELITE EIGHT SEASONS

In his first eight seasons, Jim Larrañaga has led Miami to 20 more wins (175) than it had in any prior eight-year stretch (155 from 1958-66). The six 20-win campaigns in Coach L's tenure are over half of the program's previous total (11) and match the full prior total since the reberth (1985-86). Miami's four NCAA Tournament trips under Larrañaga are two shy of its previous total and one short of its prior postreberth total. The Hurricanes' six postseason trips under Coach L are one shy of their record for an eightyear stretch (seven from 1994-02 and 2010-18), the latter of which features Coach L's first seven years.

2011-12: 20-13 (9-7 ACC; T4th); NIT Second Round 2012-13: 29-7 (15-3 ACC; 1st), NCAA Tournament Sweet 16

2013-14: 17-16 (7-11 ACC; 10th), no postseason 2014-15: 25-13 (10-8 ACC; T6th), NIT Final

2015-16: 27-8 (13-5 ACC; T2nd), NCAA Tournament Sweet 16 2016-17: 21-12 (10-8; T7th), NCAA Tournament First Round 2017-18: 22-10 (11-7; T3rd), NCAA Tournament First Round 2018-19: 14-18 (5-13 ACC; T11th), no postseason

WINNINGEST COACHES OF ALL-TIME

		hing seasons in Division I areer victories are listed; Coaches in bold are still ac	tivo
			uve
	Name	yed through Nov. 5, 2019 Schools	Wins
1.			
		Army West Point, Duke	1,133
2.	Jim Boeheim	Syracuse	946
3.	Bob Knight	Army West Point, Indiana, Texas Tech	902
4.	Jim Calhoun	Northeastern, UConn, St. Joseph (CT)	889
5.	Dean Smith	North Carolina	879
6.	Adolph Rupp	Kentucky (2x)	876
7.	Roy Williams	Kansas, North Carolina	871
8.	Bob Huggins	Walsh (OH), Akron, Cincinnati, Kansas St., West Virginia	
9.	Jim Phelan	Mount St. Mary's	830
10.		Stony Brook, Villanova, UNLV, Cleveland St., Keiser (FL)	
11.	Eddie Sutton	Creighton, Arkansas, Kentucky, Oklahoma St., San Francisco	
12.	Rick Byrd	Maryville (TN), Lincoln Memorial, Belmont	805
13.	Lefty Driesell	Davidson, Maryland, James Madison, Georgia State	786
14.	Lute Olson	Long Beach State, Iowa, Arizona	781
15.	Lou Henson	Hardin-Simmons (TX), New Mexico St. (2x), Illinois	779
16.	Cliff Ellis	South Alabama, Clemson, Auburn, Coastal Carolina	764
17.	Bo Ryan	Wisconsin-Platteville, Milwaukee, Wisconsin	762
18.	Ed Diddle	Western Kentucky	759
19.	Henry Iba	Northwest Missouri State, Colorado, Oklahoma State	755
20.	John Beilein	six schools	753
21.	Phog Allen	Baker (KS) (2x), Kansas (3x), Haskell (KS), Central Missouri	746
22.	John Chaney	Cheyney (PA), Temple	741
23.	Jerry Tarkanian	Long Beach State, UNLV, Fresno State	729
	Norm Stewart	Northern Iowa, Missouri	729
25.	Ray Meyer	DePaul	724
26.	Jerry Slocum	Nyack (NY), Geneva (PA), Gannon (PA), Youngstown St.	723
27.	Don Haskins	UTEP	719
28.	John Calipari	UMass, Memphis, Kentucky	709
29.	Larry Hunter	Wittenberg, Ohio, Western Carolina	702
30.	Rick Barnes	George Mason, Providence, Clemson, Texas, Tennessee	693
31.	Bill Self	Oral Roberts, Tulsa, Illinois, Kansas	680
32.	Mike Montgomery	Montana, Stanford, California	677
33.	Denny Crum	Louisville	675
34.	Gary Williams	American, Boston College, Ohio State, Maryland	668
35.	John Wooden	Indiana State, UCLA	664
36.	Ralph Miller	Wichita State, Iowa, Oregon State	657
37.	Tom Penders	seven schools	649
38.	Rick Pitino	Hawai'i, Boston U., Providence, Kentucky, Louisville	
	Gene Bartow	six schools	647
40.	Dana Altman	Marshall, Kansas State, Creighton, Oregon	646
41.	Jim Larrañaga	American Int'l (MA), Bowling Green, George Mason, Miami	
42.	Billy Tubbs	Southwestern (TX), Lamar (2x), Oklahoma, TCU	641
43.	Lon Kruger	six schools (currently at Oklahoma)	640
.5.	Homer Drew	Bethel (IN), Indiana-South Bend, Valparaiso	640
45.		Pacific Lutheran (WA), Washington St., Washington	
46.	Hugh Durham	Florida State, Georgia, Jacksonville	633
47.	Norm Sloan	Presbyterian, The Citadel, Florida (2x), NC State	624
48.	Stew Morrill	Montana, Colorado State, Utah State	620
49.	Greg Kampe	Oakland	617
50.		Montana Tech, Washington St. Oklahoma, Indiana, Houston	
51.	Ben Braun		
52.		Siena Heights (MI), Eastern Michigan, California, Rice	613
53.	Tubby Smith Tom Izzo	seven schools (currently at High Point) Michigan State	606
JJ.	10111 1220	michigali Glate	000

ATHLETICS COMMUNICATIONS

Associate Director of Communications (MBB Primary) Phone Email Twitter Communications Assistant (MBB Co-Secondary)

Phone / Email

Communications Assistant (MBB Co-Secondary) Phone / Email Twitter

Instagram Facebook

Coach Larrañaga & Blake James Twitter

Alex Schwartz C: 609-802-3674 / O: 305-284-3249 alexschwartz@miami.edu @AlexJSchwartz Ashleigh Young C: 786-423-1320 / ashleigh.young@miami.edu Kevin Ivany C: 305-389-6612 / ksi9@miami.edu @CanesHoops | @MiamiHurricanes @CanesHoops | @Miami Hurricanes /CanesHoops | /MiamiHurricanes @CanesCoachL | @CanesAllAccess



HEAD COACH JIM LARRAÑAGA

NINTH SEASON AT MIAMI | 36TH SEASON OVERALL

Alma Mater: Providence, 1971 | Hometown: Bronx, N.Y.

LARRAÑAGA'S CAREER

1971-76	Davidson Assistant Coach
1977	Geronemo BC Player/Coach
1977-79	American Int'l Head Coach
1979-86	Virginia Assistant Coach
1986-97	Bowling Green Head Coach
1997-2011	George Mason Head Coach
2011-pres.	

EDUCATION

Archbishop Molloy High School, 1967 Providence College, 1971 (B.A. Economics)

NCAA APPEARANCES

1999 - George Mason - First Round 2001 - George Mason - First Round 2006 - George Mason - First Round 2008 - George Mason - First Round 2011 - George Mason - Second Round 2013 - Miami - Sweet 16 2016 - Miami - Sweet 16 2017 - Miami - First Round 2018 - Miami - First Round

NIT APPEARANCES

1990 - Bowling Green - First Round 1991 - Bowling Green - First Round 1997 - Bowling Green - First Round 2002 - George Mason - Opening Round 2004 - George Mason - Round of 16 2009 - George Mason - First Round 2012 - Miami - Round of 16 2015 - Miami - Final

CIT APPEARANCES

2010 - George Mason - First Round

PLAYING CAREER

Archbishop Molloy High School, 1963-67 Providence College, 1968-71 1971 NBA Draft sixth-round pick (Detroit) Geronemo BC (Belgium), 1976-77

NATIONAL COACHING HONORS

Associated Press - 2013 Naismith - 2013 Rupp - 2013 USBWA Henry Iba - 2013 Clair Bee - 2006

REGION COACHING HONORS

USBWA District IV - 2016, 2013 (2x) NABC All-District II - 2013

CONFERENCE COACHING HONORS

ACC - 2016, 2013 (2x) CAA - 2011, 1999 (2x) MAC - 1997

TEAM SUCCESS

18 postseason appearances (six at Miami) Nine NCAA Tournament beths (four at Miami) Eight NIT appearances (two at Miami) 12 20-win campaigns (six at Miami) 21 10-win conference seasons (six at Miami) In his eight seasons at the University of Miami, head coach Jim Larrañaga has led the Hurricanes to four NCAA Tournament appearances, including two trips to the Sweet 16, and won the 2013 ACC regular-season and tournament titles. He has been named the Associated Press, Naismith, USBWA and Henry Iba National Coach of the Year, twice was both the ACC and USBWA District Coach of the Year and was the 2013 NABC District Coach of the Year.

LARRAÑAGA'S CAREER RECORDS School Years Overall Conf.												
American International	1977-79 (2)	27-26	n/a									
Bowling Green	1986-97 (11)	170-144	101-85									
George Mason	1997-2011 (14)	273-164	165-79									
Miami	2011-pres. (9)	175-98	80-63									
Overall	36	645-432	346-227									

Larrañaga has posted three 25-win seasons at UM – the only Miami coach to do so – and five in his career. He also has recorded six 20-win campaigns at Miami and 12 in his career. In conference action, the Canes have won nine or more league games in six of eight seasons, while prior to Larrañaga's arrival, Miami had never won more than eight ACC games in a season. Larrañaga has helped the Canes to 18 postseason victories, including four in the NCAA Tournament (three appearances), nine in the ACC Tournament (eight) and five in the NIT (two).

Miami's 47 total road wins in the past seven seasons are tied for the third-most among league teams and in that time the Canes are tied for fourth in conference wins (80), fourth in ACC road victories (31) and fifth in ACC home victories (49). In the six years prior to Larrañaga's arrival, when the ACC had only 12 teams, Miami was tied for ninth in ACC victories (36) and won just 10 total ACC road games.

Miami has seen unprecedented fan interest in the program under Larrañaga. For the third straight season in 2017-18, Miami sold out its season-ticket allotment at the Watsco Center. The 2015-16 season marked the first time in Miami Hurricanes' history that any team sold out of season tickets.

Miami played in its fourth NCAA Tournament in the past six years in 2017-18, claiming a No. 6 seed in the South Region. The Hurricanes tied for third in the ACC and finished the season with a 22-10 mark, including an 11-7 record in conference play. The Canes were nationally ranked for 15 weeks, reaching as high as No. 6 in the polls.

Freshman Lonnie Walker IV was named Honorable Mention All-ACC, becoming the first freshman all-conference honoree in program history. He also was named to the ACC All-Freshman Team. Miami earned road wins over then-No. 12 Minnesota and then-No. 9 North Carolina, the fourth straight year and the sixth time in Larrañaga's seven seasons that the Canes defeated two or more top-15 teams.

The 2015-16 Hurricanes played their way into the NCAA Tournament's Sweet 16 for the second time in four seasons, and just the third time in school history.

In 2012-13, Larrañaga helped Miami to a No. 2 national ranking by both the AP and USA TODAY and a No. 2 seed in the NCAA tournament. At the time, he was the 10th coach in the last 10 years to lead two top-10 programs, as Miami was No. 2 on Feb. 18, 2013, and George Mason was No. 8 in the final Top 25 poll in 2006.

Individually, Shane Larkin earned the ACC Player of the Year and Lute Olson National Player of the Year

awards, as well as All-American status and finalist nods for the Bob Cousy, John Wooden and James Naismith player of the year honors before declaring early for the 2013 NBA Draft. Larkin was also the ACC Tournament MVP, on the ACC All-Defensive Team and a Defensive All-American. Durand Scott was the ACC Defensive Player of the Year.

Larrañaga came to Miami after serving as the head coach at George Mason for 14 seasons. He guided the program to five NCAA Tournament appearances (1999, 2001, 2006, 2008, 2011), including an unprecedented run to the 2006 Final Four that captured the nation's attention, as the Patriots defeated Michigan State, North Carolina, Wichita State and UConn along the way. Following that run, Larrañaga was selected the 2006 Clair Bee National Coach of the Year.

Larrañaga built the George Mason program into a perennial contender in the highly-regarded

WINNINGEST ACTIVE COACHES AT MAJOR SCHOOLS (600+ VICTORIES)

Rank	Name	School	Wins
1.	Mike Krzyzewski	Duke	1,133
2.	Jim Boeheim	Syracuse	946
3.	Roy Williams	North Carolina	871
4.	Bob Huggins	West Virginia	860
5.	Cliff Ellis	Coastal Carolina	764
6.	John Calipari	Kentucky	709
7.	Rick Barnes	Tennessee	693
8.	Bill Self	Kansas	680
9.	Dana Altman	Oregon	646
10.	Jim Larrañaga	Miami	645
11.	Lon Kruger	Oklahoma	640
12.	Greg Kampe	Oakland	617
13.	Kelvin Sampson	Houston	616
14.	Tubby Smith	High Point	613
15.	Tom Izzo	Michigan State	607
List inclu	ides games played th	rough Nov 5 2019	

Colonial Athletic Association, winning more games than any other coach in program and conference history (273) en route to three conference titles (1999, 2001, 2008).

In 2006, Larrañaga became the first coach at a mid-major school to take his team to the Final Four in 27 years and earned the CAA's first NCAA tournament at-large berth in 20 years. Along the way, he led Mason to a school record in wins, its first-ever national ranking, its first-ever appearance in the Top 10 and its first wins over Top 10 teams.

Larrañaga served as the head coach at Bowling Green for 11 seasons (1986-1997) and at Division II American International for two seasons (1977-79).

At Bowling Green, he made an immediate impact in his first season. In 1986-87, the Falcons were the nation's most improved team under a first-year head coach that took over a program with a losing record, posting a 15-14 record for an eight-game improvement over the previous season. Larrañaga went on to record a 170-144 mark in 11 years at Bowling Green, earning 1997 Mid-American Conference Coach of the Year honors after leading Bowling Green to a 22-10 record, a conference regular season co-championship and a berth in the NIT. The 22 victories were the most by a Bowling Green team in 47 years and the 13 conference wins were the second- highest total in BGSU history.

Larrañaga's 170 victories at Bowling Green ranked second all-time on the Falcons' coaching list and he was only the second coach to record consecutive postseason appearances. Larrañaga led his squad to NIT berths in 1990 (18-11) and again in 1991 (17-13), the first time the Falcons enjoyed back-to-back postseason appearances since the early '60s. Bowling Green won better than 60 percent of its games in Larrañaga's last four years, recording a 70-44 mark during that stretch. The Falcons finished fourth or better in the MAC in five of Larrañaga's 11 seasons and he is among the winningest coaches in MAC history.

Larrañaga received his first head coaching position in 1977 when he was named to the post at American International, a Division II program in Springfield, Mass. Taking over a team that had suffered through five consecutive losing seasons prior to his arrival, Larrañaga turned AIC into a winning program in his first year and compiled a 28-25 mark in two seasons.

Larrañaga's first coaching opportunity came at Davidson College from 1971-76, serving as an assistant coach to Terry Holland. Davidson captured three Southern Conference regular-season championships and an NIT berth in his five years there, and he compiled a 47-12 record doubling as the freshman team coach. In 1976, he left Davidson and spent one season as player-coach for the Geronemo Basketball Club in Belgium.

After his two-year stint at American International, Larrañaga was reunited with Holland at the University of Virginia in April 1979. An assistant coach under Holland at UVA for seven seasons from 1979-86, he helped the Cavaliers reach the NCAA

Final Four on two occasions (1981 and 1984), finish in the top five of the AP and UPI polls and average more than 24 victories per season. The Cavaliers were 169-62, won three regular-season Atlantic Coast Conference championships and made four NCAA Tournament appearances in that span. Virginia also made a pair of NIT

NOTABLE N	IBA PLAYERS	S COACHED

School Name Lee Blanks Virginia Frank Booker **Bowling Green** Bruce Brown, Jr. Miami Rick Carlisle Virginia Antonio Daniels **Bowling Green** Dewan Hernandez Miami DeQuan Jones Miami Jeff Jones Virginia Virginia Andrew Kennedy Jeff Lamp Virginia Shane Larkin Miami Lewis Latimore Virginia Sheldon Mac Miami Trey McKinney Jones Miami Jason Miskiri George Mason Olden Polynice Virginia Lee Raker Virginia Davon Reed Miami Ralph Sampson Virginia Tom Sheehey Virginia Clinton Venable **Bowling Green** Lonnie Walker IV Miami Othell Wilson Virginia

appearances, winning the NIT Championship in 1980. Larrañaga was on the staff during the careers of threetime National Player of the Year Ralph Sampson and NBA first-round draft choice Olden Polynice.

A 1971 graduate of Providence College with a degree in economics, Larrañaga was a four-year letterman for the Friars. As the team captain in his senior season, he led Providence to a 20-8 record and an NIT appearance. He graduated as the school's fifth all-time leading scorer with 1,258 points and was selected in the sixth round of the draft by the Detroit Pistons of the National Basketball Association. He was the team's top scorer as a sophomore and junior and was named New England's Division I Sophomore of the Year in 1969. He was inducted into the Providence College Hall of Fame in 1991.

Larrañaga and his wife, Liz, have two sons and four grandchildren. Their son, Jay, played for his father at Bowling Green, was the head coach of the NBDL's Erie Bayhawks and is now an assistant coach with the Boston Celtics. Jon was a member of his father's George Mason teams from 1999-2003, earning first team Academic All-America honors for NCAA Division I-AAA schools.

		Overall	Conf.		Post-
Year	School	W-L	W-L	Finish	Season
1977-78	American Int'l	14-13			
1978-79	American Int'l	13-13			
1986-87	Bowling Green	15-14	10-6	3	
1987-88	Bowling Green	12-16	7-9	t-5	
1988-89	Bowling Green	13-15	6-10	t-6	
1989-90	Bowling Green	18-11	9-7	t-3	NIT 0-1
1990-91	Bowling Green	17-13	9-7	t-4	NIT 0-1
1991-92	Bowling Green	14-15	8-8	5	
1992-93	Bowling Green	11-16	8-10	t-6	
1993-94	Bowling Green	18-10	12-6	t-2	
1994-95	Bowling Green	16-11	10-8	t-5	
1995-96	Bowling Green	14-13	9-9	t-6	
1996-97	Bowling Green	22-10	13-5	t-1	NIT 0-1
1997-98	George Mason	9-18	6-10	6	
1998-99	George Mason	19-11	13-3	1	NCAA 0-1
1999-2000	George Mason	19-11	12-4	t-1	
2000-01	George Mason	18-12	11-5	3	NCAA 0-1
2001-02	George Mason	19-10	13-5	2	NIT 0-1
2002-03	George Mason	16-12	11-7	4	
2003-04	George Mason	23-10	12-6	3	NIT 2-1
2004-05	George Mason	16-13	10-8	6	
2005-06	George Mason	27-8	15-3	t-1	NCAA 4-1
2006-07	George Mason	18-15	9-9	5	
2007-08	George Mason	23-11	12-6	2	NCAA 0-1
2008-09	George Mason	22-11	13-5	2	NIT 0-1
2009-10	George Mason	17-15	12-6	4	CIT 0-1
2010-11	George Mason	27-7	16-2	1	NCAA 1-1
2011-12	Miami	20-13	9-7	t-4	NIT 1-1
2012-13	Miami	29-7	15-3	1	NCAA 2-1
2013-14	Miami	17-16	7-11	10	
2014-15	Miami	25-13	10-8	t-6	NIT 4-1
2015-16	Miami	27-8	13-5	t-2	NCAA 2-1
2016-17	Miami	21-12	10-8	t-7	NCAA 0-1
2017-18	Miami	22-10	11-7	t-3	NCAA 0-1
2018-19	Miami	14-18	5-13	t-11	
2019-20	Miami	0-1	0-1		
	Overall	645-432	346-2	27	16-18

STUDENT-ATHLETE HONORS

AT MIAMI

One All-American One USBWA District IV selection One Basketball Times All-District honoree One ACC Player of the Year One ACC Defensive Player of the Year One ACC Skip Prosser Award winner One ACC Tournament MVP Two ACC All-Rookie Team selections Three NABC Honors Court designees Four Preseason All-ACC Team choices Five ACC All-Defensive Team honorees Five ACC Rookies of the Week Six ACC All-Tournament picks Seven ACC Players of the Week Eight NBA players (five drafted) 15 All-ACC Team selections

PRIOR TO MIAMI

Two All-Americans
Two MAC Freshman of the Year honorees
Three Dean Ehlers Award winners
Four MAC All-Freshman Team picks
Eight CAA All-Rookie Team choices
Nine CAA All-Defensive Team picks
12 All-MAC Team selections
28 All-CAA Team designees





HARLOND BEVERLY

#5

FRESHMAN | GUARD | 6-4 | 186

Detroit, Mich. | Montverde Academy (Fla.)

- Size, skill and versatility give Miami the flexibility to play him at multiple positions on both offense and defense
- Brings a genuine, youthful enthusiam to the team and is fun for everyone to be around and play basketball with

High School: Graduated from Montverde Academy (Fla.) ... Consensus four-star recruit ... Tabbed as the No. 42 recruit nationally by Rivals, including ninth among shooting guards ... Ranked No. 69 in the country by 247Sports and No. 55 by ESPN ... Averaged 14.0 points per game in his lone year at Montverde, aiding the team to a 22-3 record and a No. 4 spot in the USA TODAY Super 25 Expert Rankings ... Scored a team-high 23 points in the GEICO Nationals semifinals against national champion IMG Academy ... Led Southfield Christian (Mich.) to the Class D state championship during his junior season, tallying 23 points, seven rebounds, four assists, eight blocks and six steals in the title game ...

Earned Associated Press Class D Player of the Year honors after averaging 16 points, six rebounds, six assists and three steals per game ... Helped his team to the Class D semifinals as a sophomore .. Attended University of Detroit Jesuit as a freshman and scored 51 points in a junior varsity game... Former Montverde basketball players include RJ Barrett, Jordan Caroline, Joel Embiid, Dakari Johnson, Luc Richard Mbah a Moute, D'Angelo Russell and Ben Simmons.

Personal: Full name is Harlond Terrill Beverly ... Goes by "H" ... Born May 31, 2001 ... Parents are Clayton and Rebecca Holmes ... Father works for an energy company and mother works in a senior citizen community ... Has a younger sister, Madison ... Majoring in finance ... Favorite athlete is CJ McCollum ... Best sports memory is playing in the 2019 GEICO Nationals ... Committed to Miami over Georgia, Indiana, Kansas and Michigan State.

Revery Career Season Highs	
Points Career: 9, vs. Louisville, 11/5/19 Season: 9, vs. Louisville, 11/5/19 ACC: 9, vs. Louisville, 11/5/19 Rebounds Career: 1, vs. Louisville, 11/5/19 Season: 1, vs. Louisville, 11/5/19 ACC: 1, vs. Louisville, 11/5/19 ACC: 1, vs. Louisville, 11/5/19 Season: 2, vs. Louisville, 11/5/19 Season: 2, vs. Louisville, 11/5/19 ACC: 2, vs. Louisville, 11/5/19 Season: 1, vs. Louisville, 11/5/19 Season: 1, vs. Louisville, 11/5/19 Season: N/A ACC: 1, vs. Louisville, 11/5/19 Blocked Shots Career: N/A Season: N/A Field Goals Made Career: 4, vs. Louisville, 11/5/19 Season: 4, vs. Louisville, 11/5/19 Season: 1, vs. Louisville, 11/5/19 Season: 1, vs. Louisville, 11/5/19 Field Goal Attempts Career: 11, vs. Louisville, 11/5/19 Free Throws Made Career: N/A Season: N/A ACC: N/A Free Throw Attempts Career: N/A Season: N/A ACC: N/A Free Throw Attempts Career: N/A Season: N/A ACC: N/A Free Throw Attempts Career: 1, vs. Louisville, 11/5/19 Free Throw Attempts Career: N/A Season: N/A ACC: N/A Season: N/A ACC: N/A Free Throw Attempts Career: 1, vs. Louisville, 11/5/19 Season: 1, vs. Louisville, 11/5/19 Season: 4, vs. Louisville, 11/5/19 Minutes Career: 22, vs. Louisville, 11/5/19	BEVERLY CAREER / SEASON HIGHS
Season: 9, vs. Louisville, 11/5/19 ACC: 9, vs. Louisville, 11/5/19 Rebounds Career: 1, vs. Louisville, 11/5/19 Season: 1, vs. Louisville, 11/5/19 ACC: 1, vs. Louisville, 11/5/19 ASsists Career: 2, vs. Louisville, 11/5/19 Season: 2, vs. Louisville, 11/5/19 Season: 2, vs. Louisville, 11/5/19 Season: 1, vs. Louisville, 11/5/19 Season: 1, vs. Louisville, 11/5/19 Blocked Shots Career: N/A Season: N/A ACC: N/A Field Goals Made Career: 4, vs. Louisville, 11/5/19 Season: 1, vs. Louisville, 11/5/19 Field Goal Attempts Career: 11, vs. Louisville, 11/5/19 Season: 1, vs. Louisville, 11/5/19 Free Throws Made Career: N/A Season: N/A ACC: N/A Free Throw Attempts Career: N/A Season: N/A ACC: N/A Free Throw Attempts Career: N/A Season: N/A ACC: N/A 3-Point Field Goals Made Career: 1, vs. Louisville, 11/5/19 Season: 4, vs. Louisville, 11/5/19 Season: 22, vs. Louisville, 11/5/19	
Season: 9, vs. Louisville, 11/5/19 ACC: 9, vs. Louisville, 11/5/19 Rebounds Career: 1, vs. Louisville, 11/5/19 Season: 1, vs. Louisville, 11/5/19 ACC: 1, vs. Louisville, 11/5/19 ASsists Career: 2, vs. Louisville, 11/5/19 Season: 2, vs. Louisville, 11/5/19 Season: 2, vs. Louisville, 11/5/19 Season: 1, vs. Louisville, 11/5/19 Season: 1, vs. Louisville, 11/5/19 Blocked Shots Career: N/A Season: N/A ACC: N/A Field Goals Made Career: 4, vs. Louisville, 11/5/19 Season: 1, vs. Louisville, 11/5/19 Field Goal Attempts Career: 11, vs. Louisville, 11/5/19 Season: 1, vs. Louisville, 11/5/19 Free Throws Made Career: N/A Season: N/A ACC: N/A Free Throw Attempts Career: N/A Season: N/A ACC: N/A Free Throw Attempts Career: N/A Season: N/A ACC: N/A 3-Point Field Goals Made Career: 1, vs. Louisville, 11/5/19 Season: 4, vs. Louisville, 11/5/19 Season: 22, vs. Louisville, 11/5/19	Career: 9. vs. Louisville, 11/5/19
ACC: 9, vs. Louisville, 11/5/19 Rebounds Career: 1, vs. Louisville, 11/5/19 Season: 1, vs. Louisville, 11/5/19 ACC: 1, vs. Louisville, 11/5/19 Assists Career: 2, vs. Louisville, 11/5/19 Season: 2, vs. Louisville, 11/5/19 Season: 1, vs. Louisville, 11/5/19 Steals Career: 1, vs. Louisville, 11/5/19 Season: 1, vs. Louisville, 11/5/19 Blocked Shots Career: N/A Season: N/A ACC: N/A Field Goals Made Career: 4, vs. Louisville, 11/5/19 Season: 4, vs. Louisville, 11/5/19 Season: 1, vs. Louisville, 11/5/19 Season: 1, vs. Louisville, 11/5/19 Season: 11, vs. Louisville, 11/5/19 Field Goal Attempts Career: 11, vs. Louisville, 11/5/19 Season: N/A ACC: 1, vs. Louisville, 11/5/19 Free Throws Made Career: N/A Season: N/A ACC: N/A Free Throw Attempts Career: N/A Season: N/A ACC: N/A 3-Point Field Goals Made Career: 1, vs. Louisville, 11/5/19 Season: 1, vs. Louisville, 11/5/19 Season: 1, vs. Louisville, 11/5/19 Season: 4, vs. Louisville, 11/5/19 Season: 22, vs. Louisville, 11/5/19 Minutes Career: 22, vs. Louisville, 11/5/19	
Rebounds Career: 1, vs. Louisville, 11/5/19 Season: 1, vs. Louisville, 11/5/19 ACC: 1, vs. Louisville, 11/5/19 Assists Career: 2, vs. Louisville, 11/5/19 Season: 2, vs. Louisville, 11/5/19 Season: 1, vs. Louisville, 11/5/19 Steals Career: 1, vs. Louisville, 11/5/19 Season: 1, vs. Louisville, 11/5/19 ACC: 1, vs. Louisville, 11/5/19 Blocked Shots Career: N/A Season: N/A ACC: N/A Field Goals Made Career: 4, vs. Louisville, 11/5/19 Season: 4, vs. Louisville, 11/5/19 Season: 4, vs. Louisville, 11/5/19 Season: 11, vs. Louisville, 11/5/19 Season: 11, vs. Louisville, 11/5/19 Fried Goal Attempts Career: N/A Season: N/A ACC: N/A Free Throws Made Career: N/A Season: N/A ACC: N/A Free Throw Attempts Career: N/A Season: N/A ACC: N/A 3-Point Field Goals Made Career: 1, vs. Louisville, 11/5/19 Season: 4, vs. Louisville, 11/5/19 Season: 2, vs. Louisville, 11/5/19 Minutes Career: 22, vs. Louisville, 11/5/19	
Season: 1, vs. Louisville, 11/5/19 ACC: 1, vs. Louisville, 11/5/19 Assists Career: 2, vs. Louisville, 11/5/19 Season: 2, vs. Louisville, 11/5/19 Season: 2, vs. Louisville, 11/5/19 Steals Career: 1, vs. Louisville, 11/5/19 Season: 1, vs. Louisville, 11/5/19 Blocked Shots Career: N/A Season: N/A ACC: N/A Field Goals Made Career: 4, vs. Louisville, 11/5/19 Season: 4, vs. Louisville, 11/5/19 Field Goal Attempts Career: 11, vs. Louisville, 11/5/19 Season: 1, vs. Louisville, 11/5/19 Free Throws Made Career: N/A Season: N/A ACC: N/A Free Throw Attempts Career: N/A Season: N/A ACC: N/A Free Throw Attempts Career: N/A Season: N/A ACC: N/A Free Throw Attempts Career: N/A Season: N/A ACC: N/A 3-Point Field Goals Made Career: 1, vs. Louisville, 11/5/19 Season: 1, vs. Louisville, 11/5/19 Season: 1, vs. Louisville, 11/5/19 Season: 4, vs. Louisville, 11/5/19 Minutes Career: 22, vs. Louisville, 11/5/19 Minutes Career: 22, vs. Louisville, 11/5/19 Season: 22, vs. Louisville, 11/5/19	
ACC: 1, vs. Louisville, 11/5/19 Assists Career: 2, vs. Louisville, 11/5/19 Season: 2, vs. Louisville, 11/5/19 Steals Career: 1, vs. Louisville, 11/5/19 Season: 1, vs. Louisville, 11/5/19 Season: 1, vs. Louisville, 11/5/19 Blocked Shots Career: N/A Season: N/A ACC: N/A Field Goals Made Career: 4, vs. Louisville, 11/5/19 Season: 1, vs. Louisville, 11/5/19 Season: 1, vs. Louisville, 11/5/19 Season: 1, vs. Louisville, 11/5/19 Field Goal Attempts Career: 11, vs. Louisville, 11/5/19 Season: 11, vs. Louisville, 11/5/19 Free Throws Made Career: N/A Season: N/A ACC: N/A Free Throw Attempts Career: N/A Season: N/A ACC: N/A 3-Point Field Goals Made Career: 1, vs. Louisville, 11/5/19 Season: 1, vs. Louisville, 11/5/19 Season: 1, vs. Louisville, 11/5/19 Season: 4, vs. Louisville, 11/5/19 Minutes Career: 22, vs. Louisville, 11/5/19 Season: 22, vs. Louisville, 11/5/19	Career: 1, vs. Louisville, 11/5/19
ACC: 1, vs. Louisville, 11/5/19 Assists Career: 2, vs. Louisville, 11/5/19 Season: 2, vs. Louisville, 11/5/19 Steals Career: 1, vs. Louisville, 11/5/19 Season: 1, vs. Louisville, 11/5/19 Season: 1, vs. Louisville, 11/5/19 Blocked Shots Career: N/A Season: N/A ACC: N/A Field Goals Made Career: 4, vs. Louisville, 11/5/19 Season: 1, vs. Louisville, 11/5/19 Season: 1, vs. Louisville, 11/5/19 Season: 1, vs. Louisville, 11/5/19 Field Goal Attempts Career: 11, vs. Louisville, 11/5/19 Season: 11, vs. Louisville, 11/5/19 Free Throws Made Career: N/A Season: N/A ACC: N/A Free Throw Attempts Career: N/A Season: N/A ACC: N/A 3-Point Field Goals Made Career: 1, vs. Louisville, 11/5/19 Season: 1, vs. Louisville, 11/5/19 Season: 1, vs. Louisville, 11/5/19 Season: 4, vs. Louisville, 11/5/19 Minutes Career: 22, vs. Louisville, 11/5/19 Season: 22, vs. Louisville, 11/5/19	Season: 1. vs. Louisville, 11/5/19
Assists Career: 2, vs. Louisville, 11/5/19 Season: 2, vs. Louisville, 11/5/19 ACC: 2, vs. Louisville, 11/5/19 Steals Career: 1, vs. Louisville, 11/5/19 Season: 1, vs. Louisville, 11/5/19 Blocked Shots Career: N/A Season: N/A ACC: N/A Field Goals Made Career: 4, vs. Louisville, 11/5/19 Season: 4, vs. Louisville, 11/5/19 ACC: 4, vs. Louisville, 11/5/19 Field Goal Attempts Career: 11, vs. Louisville, 11/5/19 Season: 11, vs. Louisville, 11/5/19 Season: N/A ACC: N/A Free Throws Made Career: N/A Season: N/A ACC: N/A Free Throw Attempts Career: N/A Season: N/A ACC: N/A 3-Point Field Goals Made Career: 1, vs. Louisville, 11/5/19 Season: 1, vs. Louisville, 11/5/19 Season: 1, vs. Louisville, 11/5/19 Season: 4, vs. Louisville, 11/5/19 Season: 4, vs. Louisville, 11/5/19 ACC: 1, vs. Louisville, 11/5/19 ACC: 4, vs. Louisville, 11/5/19 Season: 4, vs. Louisville, 11/5/19 Season: 4, vs. Louisville, 11/5/19 Season: 4, vs. Louisville, 11/5/19 Minutes Career: 22, vs. Louisville, 11/5/19 Season: 22, vs. Louisville, 11/5/19	
Season: 2, vs. Louisville, 11/5/19 ACC: 2, vs. Louisville, 11/5/19 Steals Career: 1, vs. Louisville, 11/5/19 Season: 1, vs. Louisville, 11/5/19 Blocked Shots Career: N/A Season: N/A ACC: N/A Field Goals Made Career: 4, vs. Louisville, 11/5/19 Season: 4, vs. Louisville, 11/5/19 Field Goal Attempts Career: 11, vs. Louisville, 11/5/19 Field Goal Attempts Career: 11, vs. Louisville, 11/5/19 Free Throws Made Career: N/A Season: N/A ACC: N/A Free Throw Attempts Career: N/A Season: N/A ACC: N/A Free Throw Attempts Career: 1, vs. Louisville, 11/5/19 Free Throw Attempts Career: N/A Season: N/A ACC: N/A 3-Point Field Goals Made Career: 1, vs. Louisville, 11/5/19 Season: 1, vs. Louisville, 11/5/19 Season: 4, vs. Louisville, 11/5/19 Minutes Career: 22, vs. Louisville, 11/5/19 Season: 22, vs. Louisville, 11/5/19	
ACC: 2, vs. Louisville, 11/5/19 Steals Career: 1, vs. Louisville, 11/5/19 Season: 1, vs. Louisville, 11/5/19 Blocked Shots Career: N/A Season: N/A ACC: N/A Field Goals Made Career: 4, vs. Louisville, 11/5/19 Season: 4, vs. Louisville, 11/5/19 Field Goal Attempts Career: 11, vs. Louisville, 11/5/19 Field Goal Attempts Career: 11, vs. Louisville, 11/5/19 Free Throws Made Career: N/A Season: N/A ACC: N/A Free Throw Attempts Career: N/A Season: N/A ACC: N/A 3-Point Field Goals Made Career: 1, vs. Louisville, 11/5/19 Season: 1, vs. Louisville, 11/5/19 Season: N/A ACC: N/A 3-Point Field Goals Made Career: 1, vs. Louisville, 11/5/19 Season: 4, vs. Louisville, 11/5/19 Minutes Career: 22, vs. Louisville, 11/5/19 Minutes Career: 22, vs. Louisville, 11/5/19 Season: 22, vs. Louisville, 11/5/19	Career: 2, vs. Louisville, 11/5/19
ACC: 2, vs. Louisville, 11/5/19 Steals Career: 1, vs. Louisville, 11/5/19 Season: 1, vs. Louisville, 11/5/19 Blocked Shots Career: N/A Season: N/A ACC: N/A Field Goals Made Career: 4, vs. Louisville, 11/5/19 Season: 4, vs. Louisville, 11/5/19 Field Goal Attempts Career: 11, vs. Louisville, 11/5/19 Field Goal Attempts Career: 11, vs. Louisville, 11/5/19 Free Throws Made Career: N/A Season: N/A ACC: N/A Free Throw Attempts Career: N/A Season: N/A ACC: N/A 3-Point Field Goals Made Career: 1, vs. Louisville, 11/5/19 Season: 1, vs. Louisville, 11/5/19 Season: N/A ACC: N/A 3-Point Field Goals Made Career: 1, vs. Louisville, 11/5/19 Season: 4, vs. Louisville, 11/5/19 Minutes Career: 22, vs. Louisville, 11/5/19 Minutes Career: 22, vs. Louisville, 11/5/19 Season: 22, vs. Louisville, 11/5/19	Season: 2, vs. Louisville, 11/5/19
Career: 1, vs. Louisville, 11/5/19 Season: 1, vs. Louisville, 11/5/19 ACC: 1, vs. Louisville, 11/5/19 Blocked Shots Career: N/A Season: N/A ACC: N/A Field Goals Made Career: 4, vs. Louisville, 11/5/19 Season: 4, vs. Louisville, 11/5/19 Field Goal Attempts Career: 11, vs. Louisville, 11/5/19 Field Goal Attempts Career: N/A Season: 11, vs. Louisville, 11/5/19 Free Throws Made Career: N/A Season: N/A ACC: N/A Free Throw Attempts Career: N/A Season: N/A ACC: N/A 3-Point Field Goals Made Career: 1, vs. Louisville, 11/5/19 Season: 1, vs. Louisville, 11/5/19 Season: 1, vs. Louisville, 11/5/19 Season: 4, vs. Louisville, 11/5/19 Minutes Career: 22, vs. Louisville, 11/5/19 Minutes Career: 22, vs. Louisville, 11/5/19 Season: 22, vs. Louisville, 11/5/19	ACC: 2, vs. Louisville, 11/5/19
Season: 1, vs. Louisville, 11/5/19 ACC: 1, vs. Louisville, 11/5/19 Blocked Shots Career: N/A Season: N/A ACC: N/A Field Goals Made Career: 4, vs. Louisville, 11/5/19 Season: 4, vs. Louisville, 11/5/19 Field Goal Attempts Career: 11, vs. Louisville, 11/5/19 Field Goal Attempts Career: 11, vs. Louisville, 11/5/19 Free Throws Made Career: N/A Season: N/A ACC: N/A Free Throw Attempts Career: N/A Season: N/A ACC: N/A 3-Point Field Goals Made Career: 1, vs. Louisville, 11/5/19 Season: 1, vs. Louisville, 11/5/19 Season: 1, vs. Louisville, 11/5/19 Season: 4, vs. Louisville, 11/5/19 Minutes Career: 22, vs. Louisville, 11/5/19 Minutes Career: 22, vs. Louisville, 11/5/19 Season: 22, vs. Louisville, 11/5/19	Steals
ACC: 1, vs. Louisville, 11/5/19 Blocked Shots Career: N/A Season: N/A ACC: N/A Field Goals Made Career: 4, vs. Louisville, 11/5/19 Season: 4, vs. Louisville, 11/5/19 Field Goal Attempts Career: 11, vs. Louisville, 11/5/19 Season: 11, vs. Louisville, 11/5/19 ACC: 11, vs. Louisville, 11/5/19 Free Throws Made Career: N/A Season: N/A ACC: N/A Free Throw Attempts Career: N/A Season: N/A ACC: N/A 3-Point Field Goals Made Career: 1, vs. Louisville, 11/5/19 Season: 1, vs. Louisville, 11/5/19 Season: 1, vs. Louisville, 11/5/19 Season: 4, vs. Louisville, 11/5/19 Season: 4, vs. Louisville, 11/5/19 Season: 4, vs. Louisville, 11/5/19 Minutes Career: 22, vs. Louisville, 11/5/19 Minutes Career: 22, vs. Louisville, 11/5/19 Minutes Career: 22, vs. Louisville, 11/5/19 Season: 22, vs. Louisville, 11/5/19	Career: 1, vs. Louisville, 11/5/19
Blocked Shots Career: N/A Season: N/A ACC: N/A Field Goals Made Career: 4, vs. Louisville, 11/5/19 Season: 4, vs. Louisville, 11/5/19 ACC: 4, vs. Louisville, 11/5/19 Field Goal Attempts Career: 11, vs. Louisville, 11/5/19 Season: 11, vs. Louisville, 11/5/19 ACC: 11, vs. Louisville, 11/5/19 Free Throws Made Career: N/A Season: N/A ACC: N/A Free Throw Attempts Career: N/A Season: N/A ACC: N/A 3-Point Field Goals Made Career: 1, vs. Louisville, 11/5/19 Season: 1, vs. Louisville, 11/5/19 ACC: 1, vs. Louisville, 11/5/19 ACC: 1, vs. Louisville, 11/5/19 ACC: 4, vs. Louisville, 11/5/19 Season: 4, vs. Louisville, 11/5/19 Minutes Career: 22, vs. Louisville, 11/5/19 Minutes Career: 22, vs. Louisville, 11/5/19 Season: 22, vs. Louisville, 11/5/19	Season: 1, vs. Louisville, 11/5/19
Career: N/A Season: N/A ACC: N/A Field Goals Made Career: 4, vs. Louisville, 11/5/19 Season: 4, vs. Louisville, 11/5/19 ACC: 4, vs. Louisville, 11/5/19 Field Goal Attempts Career: 11, vs. Louisville, 11/5/19 Season: 11, vs. Louisville, 11/5/19 ACC: 11, vs. Louisville, 11/5/19 Free Throws Made Career: N/A Season: N/A ACC: N/A Free Throw Attempts Career: N/A Season: N/A ACC: N/A 3-Point Field Goals Made Career: 1, vs. Louisville, 11/5/19 Season: 1, vs. Louisville, 11/5/19 Season: 1, vs. Louisville, 11/5/19 ACC: 1, vs. Louisville, 11/5/19 Season: 4, vs. Louisville, 11/5/19 Season: 4, vs. Louisville, 11/5/19 Minutes Career: 22, vs. Louisville, 11/5/19 Minutes Career: 22, vs. Louisville, 11/5/19 Season: 22, vs. Louisville, 11/5/19	ACC: 1, vs. Louisville, 11/5/19
Season: N/A ACC: N/A Field Goals Made Career: 4, vs. Louisville, 11/5/19 Season: 4, vs. Louisville, 11/5/19 ACC: 4, vs. Louisville, 11/5/19 Field Goal Attempts Career: 11, vs. Louisville, 11/5/19 Season: 11, vs. Louisville, 11/5/19 ACC: 11, vs. Louisville, 11/5/19 Free Throws Made Career: N/A Season: N/A ACC: N/A Free Throw Attempts Career: N/A Season: N/A ACC: N/A 3-Point Field Goals Made Career: 1, vs. Louisville, 11/5/19 Season: 1, vs. Louisville, 11/5/19 Season: 1, vs. Louisville, 11/5/19 ACC: 1, vs. Louisville, 11/5/19 Season: 4, vs. Louisville, 11/5/19 Season: 4, vs. Louisville, 11/5/19 Minutes Career: 22, vs. Louisville, 11/5/19 Minutes Career: 22, vs. Louisville, 11/5/19 Season: 22, vs. Louisville, 11/5/19	Blocked Shots
ACC: N/A Field Goals Made Career: 4, vs. Louisville, 11/5/19 Season: 4, vs. Louisville, 11/5/19 ACC: 4, vs. Louisville, 11/5/19 Field Goal Attempts Career: 11, vs. Louisville, 11/5/19 Season: 11, vs. Louisville, 11/5/19 ACC: 11, vs. Louisville, 11/5/19 Free Throws Made Career: N/A Season: N/A ACC: N/A Free Throw Attempts Career: N/A Season: N/A ACC: N/A 3-Point Field Goals Made Career: 1, vs. Louisville, 11/5/19 Season: 1, vs. Louisville, 11/5/19 ACC: 1, vs. Louisville, 11/5/19 ACC: 4, vs. Louisville, 11/5/19 Season: 4, vs. Louisville, 11/5/19 Minutes Career: 22, vs. Louisville, 11/5/19 Minutes Career: 22, vs. Louisville, 11/5/19 Season: 22, vs. Louisville, 11/5/19 Season: 22, vs. Louisville, 11/5/19	Career: N/A
Field Goals Made Career: 4, vs. Louisville, 11/5/19 Season: 4, vs. Louisville, 11/5/19 ACC: 4, vs. Louisville, 11/5/19 Field Goal Attempts Career: 11, vs. Louisville, 11/5/19 Season: 11, vs. Louisville, 11/5/19 ACC: 11, vs. Louisville, 11/5/19 Free Throws Made Career: N/A Season: N/A ACC: N/A Free Throw Attempts Career: N/A Season: N/A ACC: N/A 3-Point Field Goals Made Career: 1, vs. Louisville, 11/5/19 Season: 1, vs. Louisville, 11/5/19 ACC: 1, vs. Louisville, 11/5/19 ACC: 1, vs. Louisville, 11/5/19 Season: 4, vs. Louisville, 11/5/19 Season: 4, vs. Louisville, 11/5/19 Minutes Career: 22, vs. Louisville, 11/5/19 Minutes Career: 22, vs. Louisville, 11/5/19 Season: 22, vs. Louisville, 11/5/19	Season: N/A
Career: 4, vs. Louisville, 11/5/19 Season: 4, vs. Louisville, 11/5/19 ACC: 4, vs. Louisville, 11/5/19 Field Goal Attempts Career: 11, vs. Louisville, 11/5/19 Season: 11, vs. Louisville, 11/5/19 ACC: 11, vs. Louisville, 11/5/19 Free Throws Made Career: N/A Season: N/A ACC: N/A Free Throw Attempts Career: N/A Season: N/A ACC: N/A 3-Point Field Goals Made Career: 1, vs. Louisville, 11/5/19 Season: 1, vs. Louisville, 11/5/19 ACC: 1, vs. Louisville, 11/5/19 ACC: 4, vs. Louisville, 11/5/19 Season: 4, vs. Louisville, 11/5/19 Minutes Career: 22, vs. Louisville, 11/5/19 Minutes Career: 22, vs. Louisville, 11/5/19 Season: 22, vs. Louisville, 11/5/19	
Season: 4, vs. Louisville, 11/5/19 ACC: 4, vs. Louisville, 11/5/19 Field Goal Attempts Career: 11, vs. Louisville, 11/5/19 Season: 11, vs. Louisville, 11/5/19 ACC: 11, vs. Louisville, 11/5/19 Free Throws Made Career: N/A Season: N/A ACC: N/A Free Throw Attempts Career: N/A Sason: N/A ACC: N/A 3-Point Field Goals Made Career: 1, vs. Louisville, 11/5/19 Season: 1, vs. Louisville, 11/5/19 ACC: 1, vs. Louisville, 11/5/19 ACC: 4, vs. Louisville, 11/5/19 Season: 4, vs. Louisville, 11/5/19 Career: 4, vs. Louisville, 11/5/19 Minutes Career: 22, vs. Louisville, 11/5/19 Minutes Career: 22, vs. Louisville, 11/5/19 Season: 22, vs. Louisville, 11/5/19	
ACC: 4, vs. Louisville, 11/5/19 Field Goal Attempts Career: 11, vs. Louisville, 11/5/19 Season: 11, vs. Louisville, 11/5/19 ACC: 11, vs. Louisville, 11/5/19 Free Throws Made Career: N/A Season: N/A ACC: N/A Free Throw Attempts Career: N/A 3-Point Field Goals Made Career: 1, vs. Louisville, 11/5/19 Season: 1, vs. Louisville, 11/5/19 ACC: 1, vs. Louisville, 11/5/19 3-Point Field Goal Attempts Career: 4, vs. Louisville, 11/5/19 Season: 4, vs. Louisville, 11/5/19 Season: 4, vs. Louisville, 11/5/19 Career: 22, vs. Louisville, 11/5/19 Minutes Career: 22, vs. Louisville, 11/5/19 Season: 22, vs. Louisville, 11/5/19	
Field Goal Attempts Career: 11, vs. Louisville, 11/5/19 Season: 11, vs. Louisville, 11/5/19 ACC: 11, vs. Louisville, 11/5/19 Free Throws Made Career: N/A Season: N/A ACC: N/A Free Throw Attempts Career: N/A Season: N/A ACC: N/A 3-Point Field Goals Made Career: 1, vs. Louisville, 11/5/19 Season: 1, vs. Louisville, 11/5/19 ACC: 1, vs. Louisville, 11/5/19 3-Point Field Goal Attempts Career: 4, vs. Louisville, 11/5/19 ACC: 1, vs. Louisville, 11/5/19 Season: 4, vs. Louisville, 11/5/19 Minutes Career: 22, vs. Louisville, 11/5/19 Minutes Career: 22, vs. Louisville, 11/5/19 Season: 22, vs. Louisville, 11/5/19	Season: 4, vs. Louisville, 11/5/19
Career: 11, vs. Louisville, 11/5/19 Season: 11, vs. Louisville, 11/5/19 ACC: 11, vs. Louisville, 11/5/19 Free Throws Made Career: N/A Season: N/A ACC: N/A Free Throw Attempts Career: N/A Season: N/A ACC: N/A 3-Point Field Goals Made Career: 1, vs. Louisville, 11/5/19 Season: 1, vs. Louisville, 11/5/19 ACC: 1, vs. Louisville, 11/5/19 3-Point Field Goal Attempts Career: 4, vs. Louisville, 11/5/19 Season: 4, vs. Louisville, 11/5/19 Season: 4, vs. Louisville, 11/5/19 Minutes Career: 22, vs. Louisville, 11/5/19 Minutes Career: 22, vs. Louisville, 11/5/19 Season: 22, vs. Louisville, 11/5/19	
Season: 11, vs. Louisville, 11/5/19 ACC: 11, vs. Louisville, 11/5/19 Free Throws Made Career: N/A Season: N/A ACC: N/A Free Throw Attempts Career: N/A Season: N/A ACC: N/A 3-Point Field Goals Made Career: 1, vs. Louisville, 11/5/19 Season: 1, vs. Louisville, 11/5/19 ACC: 1, vs. Louisville, 11/5/19 ACC: 4, vs. Louisville, 11/5/19 Season: 4, vs. Louisville, 11/5/19 Career: 4, vs. Louisville, 11/5/19 Minutes Career: 22, vs. Louisville, 11/5/19 Season: 22, vs. Louisville, 11/5/19	
ACC: 11, vs. Louisville, 11/5/19 Free Throws Made Career: N/A Season: N/A ACC: N/A Free Throw Attempts Career: N/A Season: N/A ACC: N/A 3-Point Field Goals Made Career: 1, vs. Louisville, 11/5/19 Season: 1, vs. Louisville, 11/5/19 ACC: 1, vs. Louisville, 11/5/19 ACC: 4, vs. Louisville, 11/5/19 Season: 4, vs. Louisville, 11/5/19 Career: 4, vs. Louisville, 11/5/19 ACC: 4, vs. Louisville, 11/5/19 ACC: 4, vs. Louisville, 11/5/19 Career: 22, vs. Louisville, 11/5/19 Minutes Career: 22, vs. Louisville, 11/5/19 Season: 22, vs. Louisville, 11/5/19	
Free Throws Made Career: N/A Season: N/A ACC: N/A Free Throw Attempts Career: N/A Season: N/A ACC: N/A 3-Point Field Goals Made Career: 1, vs. Louisville, 11/5/19 Season: 1, vs. Louisville, 11/5/19 ACC: 1, vs. Louisville, 11/5/19 3-Point Field Goal Attempts Career: 4, vs. Louisville, 11/5/19 Season: 4, vs. Louisville, 11/5/19 ACC: 4, vs. Louisville, 11/5/19 Minutes Career: 22, vs. Louisville, 11/5/19 Season: 22, vs. Louisville, 11/5/19	
Career: N/A Season: N/A ACC: N/A Free Throw Attempts Career: N/A Season: N/A ACC: N/A 3-Point Field Goals Made Career: 1, vs. Louisville, 11/5/19 Season: 1, vs. Louisville, 11/5/19 ACC: 1, vs. Louisville, 11/5/19 3-Point Field Goal Attempts Career: 4, vs. Louisville, 11/5/19 Season: 4, vs. Louisville, 11/5/19 Minutes Career: 22, vs. Louisville, 11/5/19 Minutes Career: 22, vs. Louisville, 11/5/19 Season: 22, vs. Louisville, 11/5/19	
Season: N/A ACC: N/A Free Throw Attempts Career: N/A Season: N/A ACC: N/A 3-Point Field Goals Made Career: 1, vs. Louisville, 11/5/19 Season: 1, vs. Louisville, 11/5/19 3-Point Field Goal Attempts Career: 4, vs. Louisville, 11/5/19 Season: 4, vs. Louisville, 11/5/19 ACC: 4, vs. Louisville, 11/5/19 Minutes Career: 22, vs. Louisville, 11/5/19 Season: 22, vs. Louisville, 11/5/19	
ACC: N/A Free Throw Attempts Career: N/A Season: N/A ACC: N/A 3-Point Field Goals Made Career: 1, vs. Louisville, 11/5/19 Season: 1, vs. Louisville, 11/5/19 ACC: 1, vs. Louisville, 11/5/19 3-Point Field Goal Attempts Career: 4, vs. Louisville, 11/5/19 Season: 4, vs. Louisville, 11/5/19 ACC: 4, vs. Louisville, 11/5/19 Minutes Career: 22, vs. Louisville, 11/5/19 Season: 22, vs. Louisville, 11/5/19	
Free Throw Attempts Career: N/A Season: N/A ACC: N/A 3-Point Field Goals Made Career: 1, vs. Louisville, 11/5/19 Season: 1, vs. Louisville, 11/5/19 ACC: 1, vs. Louisville, 11/5/19 3-Point Field Goal Attempts Career: 4, vs. Louisville, 11/5/19 Season: 4, vs. Louisville, 11/5/19 ACC: 4, vs. Louisville, 11/5/19 Minutes Career: 22, vs. Louisville, 11/5/19 Season: 22, vs. Louisville, 11/5/19	
Career: N/A Season: N/A ACC: N/A 3-Point Field Goals Made Career: 1, vs. Louisville, 11/5/19 Season: 1, vs. Louisville, 11/5/19 ACC: 1, vs. Louisville, 11/5/19 3-Point Field Goal Attempts Career: 4, vs. Louisville, 11/5/19 Season: 4, vs. Louisville, 11/5/19 ACC: 4, vs. Louisville, 11/5/19 Minutes Career: 22, vs. Louisville, 11/5/19 Season: 22, vs. Louisville, 11/5/19	ACC: N/A
Season: N/A ACC: N/A 3-Point Field Goals Made Career: 1, vs. Louisville, 11/5/19 Season: 1, vs. Louisville, 11/5/19 ACC: 1, vs. Louisville, 11/5/19 3-Point Field Goal Attempts Career: 4, vs. Louisville, 11/5/19 Season: 4, vs. Louisville, 11/5/19 Minutes Career: 22, vs. Louisville, 11/5/19 Season: 22, vs. Louisville, 11/5/19	
ACC: N/A 3-Point Field Goals Made Career: 1, vs. Louisville, 11/5/19 Season: 1, vs. Louisville, 11/5/19 ACC: 1, vs. Louisville, 11/5/19 3-Point Field Goal Attempts Career: 4, vs. Louisville, 11/5/19 Season: 4, vs. Louisville, 11/5/19 ACC: 4, vs. Louisville, 11/5/19 Minutes Career: 22, vs. Louisville, 11/5/19 Season: 22, vs. Louisville, 11/5/19	
3-Point Field Goals Made Career: 1, vs. Louisville, 11/5/19 Season: 1, vs. Louisville, 11/5/19 ACC: 1, vs. Louisville, 11/5/19 3-Point Field Goal Attempts Career: 4, vs. Louisville, 11/5/19 Season: 4, vs. Louisville, 11/5/19 ACC: 4, vs. Louisville, 11/5/19 Minutes Career: 22, vs. Louisville, 11/5/19 Season: 22, vs. Louisville, 11/5/19	
Career: 1, vs. Louisville, 11/5/19 Season: 1, vs. Louisville, 11/5/19 ACC: 1, vs. Louisville, 11/5/19 3-Point Field Goal Attempts Career: 4, vs. Louisville, 11/5/19 Season: 4, vs. Louisville, 11/5/19 ACC: 4, vs. Louisville, 11/5/19 Minutes Career: 22, vs. Louisville, 11/5/19 Season: 22, vs. Louisville, 11/5/19	
Season: 1, vs. Louisville, 11/5/19 ACC: 1, vs. Louisville, 11/5/19 3-Point Field Goal Attempts Career: 4, vs. Louisville, 11/5/19 Season: 4, vs. Louisville, 11/5/19 ACC: 4, vs. Louisville, 11/5/19 Minutes Career: 22, vs. Louisville, 11/5/19 Season: 22, vs. Louisville, 11/5/19	
ACC: 1, vs. Louisville, 11/5/19 3-Point Field Goal Attempts Career: 4, vs. Louisville, 11/5/19 Season: 4, vs. Louisville, 11/5/19 ACC: 4, vs. Louisville, 11/5/19 Minutes Career: 22, vs. Louisville, 11/5/19 Season: 22, vs. Louisville, 11/5/19	Career: 1, vs. Louisville, 11/5/19
3-Point Field Goal Attempts Career: 4, vs. Louisville, 11/5/19 Season: 4, vs. Louisville, 11/5/19 ACC: 4, vs. Louisville, 11/5/19 Minutes Career: 22, vs. Louisville, 11/5/19 Season: 22, vs. Louisville, 11/5/19	
Career: 4, vs. Louisville, 11/5/19 Season: 4, vs. Louisville, 11/5/19 ACC: 4, vs. Louisville, 11/5/19 Minutes Career: 22, vs. Louisville, 11/5/19 Season: 22, vs. Louisville, 11/5/19	
Season: 4, vs. Louisville, 11/5/19 ACC: 4, vs. Louisville, 11/5/19 Minutes Career: 22, vs. Louisville, 11/5/19 Season: 22, vs. Louisville, 11/5/19	
ACC: 4, vs. Louisville, 11/5/19 Minutes Career: 22, vs. Louisville, 11/5/19 Season: 22, vs. Louisville, 11/5/19	
Minutes Career: 22, vs. Louisville, 11/5/19 Season: 22, vs. Louisville, 11/5/19	
Career: 22, vs. Louisville, 11/5/19 Season: 22, vs. Louisville, 11/5/19	
Season: 22, vs. Louisville, 11/5/19	
I AGG // VS LOUISVIIIE LI/5/19	
1.00	ACC. 22, VS. LOUISVIIIE, 11/5/19

Year GP GS Min Avg FG				Tota						Free	Rebounds								Scoring						
Year	GP	GS	Min	Avg	FG	FGA	Pct	FG	FGA	Pct	FT	FTA	Pct	Off	Def	Tot	Avg	PF	FO	Ast	TO	Blk	StI	Pts	Avg
2019-20	1	0	22	22.0	4	11	.364	1	4	.250	0	0	.000	0	1	1	1.0	2	0	2	0	0	1	9	9.0
TOTAL	1	0	22	22.0	4	11	.364	1	4	.250	0	0	.000	0	1	1	1.0	2	0	2	0	0	1	9	9.0





Nysier Brooks

SENIOR | CENTER | 6-11 | 245



Philadelphia, Pa. | Cincinnati | Advanced Prep International (Texas)

- 10-Point Games: 14 (13 in 2018-19 at Cincinnati)
- 10-Rebound Games: Six (six in 2018-19 at Cincinnati)
- As big and strong as he is, his greatest attribute is his ability to communicate and make teammates/team better
- once eligible
- 12/9/18 when Brooks was at Cincinnati and Stone was at Florida

As a Junior at Cincinnati (2018-19): Started all 35 games, averaging 8.1 points, 6.3 rebounds and 1.5 blocks in 22.9 (11th at 6.3) ... Posted three double-doubles ... Led the with eight rebounds against South Carolina State (12/22) ... against UConn (1/12) ... Matched a career high with five blocks against Wichita State (2/17) ... Grabbed a careerpoints to go with a game-high nine rebounds against Wichita State (3/16) in the semifinals of the AAC Tournament ...

2018-19 (at Cinc	inna	ti)	
Opposition	Р	R	1
Ohio State	7	6	(
North Carolina Central	5	7	•
Milwaukee	12	10	(
Western Michigan	15	10	•
vs. George Mason	3	3	(
vs. Ole Miss	4	4	•
Arkansas-Pine Bluff	6	3	(
at UNLV	9	4	(
Northern Kentucky	10	2	(
Xavier	4	4	(
at Mississippi State	9	8	(
UCLA	14	6	(
South Carolina State	17	8	
Tulane	0	2	(
at East Carolina	15	5	
at Tulsa	2	4	
UConn	17	6	
USF	10	6	
at Wichita State	8	10	(
Tulsa	8	7	(
at Temple	2	6	(
SMU	10	5	
at Memphis	0	5	•
at Houston	7	10	(
Wichita State	3	6	(
UCF	9	7	(
at UConn	4	5	(
at SMU	8	12	(
Memphis	13	12	(
at UCF	2	3	(
Houston	16	6	
vs. SMU	7	8	
vs. Wichita State	13	9	(
vs. Houston	2	7	(
vs. Iowa	11	5	(

2017-18 (at Cin					2016-17 (at Cir		ii)_
Opposition	<u>P</u>	R	<u>A</u>		Opposition	<u>P</u>	F
Savannah State	3	7	0		Brown	1	1
Western Carolina	4	8			Albany	1	1
Coppin State	2	2	1		vs. Rhode Island	1	0
vs. Buffalo	2	2	0		vs. Penn State	0	1
vs. Richmond	2	1	0		Samford	10	4
vs. Wyoming	2	2	0		Lipscomb	5	(
Alabama State	9	1	0		at Iowa State	2	4
at Xavier	0	0	0		Bowling Green	6	1
vs. Florida	2	2	0		at Butler	0	(
Mississippi State	0	1	0		Texas Southern	6	2
at UCLA	2	1	0		Farleigh Dickinson	8	3
Arkansas-Pine Bluff	7	1	0		Marshall	2	(
Cleveland State	8	2	1		at Temple	0	1
Memphis	6	3	0		Tulane	5	
at Temple	2	7	0		at Houston	0	1
SMU	0	2	0		SMU	0	(
at USF	6	2	0		at East Carolina	2	4
at UCF	2	0	0		Temple	2	1
East Carolina	8	5	1		at Tulane	0	3
Temple	0	2	0		Xavier	4	3
at Memphis	0	2	0		USF	-	
Houston	6	0	0		at Tulsa	-	
at UConn	0	0	0		UConn	-	
UCF	3	6	0		UCF	8	1
at SMU	4	5	1		at SMU	0	(
at Houston	0	5	0		at USF	1	1
Wichita State	0	0	0		Tulsa	3	2
UConn	2	3	1		Memphis	4	1
Tulsa	0	0	0		at UCF	2	1
at Tulane	4	3	0		Houston	0	2
at Wichita State	0	3	0		at UConn	0	(
vs. SMU	6	1	0		vs. Tulsa	0	3
vs. Memphis	0	0	0		at UConn	3	Ę
Hamaia	0	4	0	1	··· CMII	0	,

Samford	10	4	0
Lipscomb	5	0	0
at Iowa State	2	4	0
Bowling Green	6	1	0
at Butler	0	0	0
Texas Southern	6	2	0
Farleigh Dickinson	8	3	0
Marshall	2	0	0
at Temple	0	2	0
Tulane	5	1	0
at Houston	0	1	0
SMU	0	0	0
at East Carolina	2	4	0
Temple	2	1	0
at Tulane	0	3	1
Xavier	4	3	0
USF	-	-	-
at Tulsa	-	-	-
UConn	-	-	-
UCF	8	1	0
at SMU	0	0	0
at USF	1	1	0
Tulsa	3	2	0
Memphis	4	2	0
at UCF	2	1	0
Houston	0	2	0
at UConn	0	0	0
vs. Tulsa	0	3	0
at UConn	3	5	0
vs. SMU	0	2	0
vs. Kansas State	1	1	0
vs. UCLA	2	1	0

BROOKS CAREER / SEASON HIGHS (Recorded at University of Cincinnati)

Career: 17*, vs. UConn, 1/13/19

Season: N/A N/A Rebounds

Career: 12*, vs. Memphis, 3/3/19

Season: N/A

Assists 3, vs. UCLA, 12/20/18

Career: Season: N/A ACC: N/A

Steals

Career: 3, at Tulsa, 1/10/19 Season: N/A

ACC: **Blocked Shots**

Career: 5, vs. Wichita State, 2/17/19

Season: N/A N/A ACC: Field Goals Made

Career: 6*, vs. Houston, 3/10/19

Season: N/A N/A Field Goal Attempts

Career: 12, at SMU, 2/27/19

Season: N/A ACC: N/A
Free Throws Made

Career: 7, vs. South Carolina State, 12/22/18

Season: N/A ACC: N/A

Free Throw Attempts

Career: 9, at East Carolina, 1/5/19

Season: N/A

3-Point Field Goals Made

Career: N/A Season: N/A

3-Point Field Goal Attempts

Career: N/A Season: N/A ACC: Minutes

Career: 36[^], vs. Houston, 3/17/19

Season: N/A ACC:

* Recorded more than once with most recent listed ^ AAC Tournament

- Expected to help elevate the Hurricanes on a national level - Played against current Miami teammate Keith Stone on

minutes ... Ranked among the AAC leaders in blocks (third at 1.5), offensive rebounds (fourth at 2.7) and rebounds Bearcats in rebounds in 15 games ... Recorded at least two blocks in 17 games ... Scored 17 points on 5-of-8 shooting from the field and 7-of-8 shooting from the free throw line Matched a career high, scoring 17 points on 6-of-8 shooting high 12 rebounds against SMU (2/27) and Memphis (3/2) ... Tallied 16 points on 6-of-8 shooting with six rebounds and two blocks against Houston (3/10) ... Scored a team-high 13 Aided the Bearcats to a 28-7 (14-4 AAC) finish, including

winning the AAC Tournament and reaching the NCAA Tournament.

As a Sophomore at Cincinnati (2017-18): Started two of 35 games played, averaging 2.6 points, 2.3 rebounds and 0.6 blocks in 9.7 minutes . Pulled down three or more rebounds in 11 games ... Recorded at least one block in 10 conference games ... Blocked two shots each at No. 21 Xavier (12/2), at USF (1/13) and at Wichita State (3/4) ... Scored a season-high nine points on 3-of-3 shooting from the field in 13 minutes against Alabama State (11/27) ... Netted eight points on 4-of-5 shooting with two rebounds, a block and a steal in 12 minutes against Cleveland State (12/21) ... Tallied eight points with five rebounds in 11 minutes against ECU (1/20) ... Made his first collegiate start, pulling down a season-best eight rebounds with four points and two assists in 12 minutes against Western Carolina (11/13) ... Grabbed a team-high seven rebounds at Temple (1/4) ... Helped the Bearcats go 31-5 (16-2 AAC), sweep the AAC championships and make the NCAA Tournament Round of 32.

As a Freshman at Cincinnati (2016-17): Played in 33 games as a reserve, averaging 2.4 points, 1.6 rebounds and 0.7 blocks in 8.5 minutes ... Scored 10 points on 4-of-5 shooting with four rebounds and three blocks against Samford (11/23) ... Had eight points with three rebounds against Fairleigh Dickinson (12/17) ... Recorded a season-best five blocks with four rebounds at East Carolina (1/15) ... Tallied eight points in a season-high 16 minutes against USF (1/29) ... Grabbed a season-high five rebounds at UConn (3/5) ... Earned the Legion of Excellence award for the highest GPA (3.5) on the men's basketball team ... Cincinnati finished 30-6 (16-2 AAC) and advanced to the second round of the NCAA Tournament

High School: Graduated from Advanced Prep International (API) in Dallas ... Tabbed as a three-star prospect by 247Sports. ESPN and Rivals ... Considered the No. 207 recruit nationally by 247Sports, as well as No. 213 on its composite list ... Averaged eight points, eight rebounds and two blocks in his lone year at API, helping the team go 34-7 and win the league title ... Helped the team finish No. 24 in the USA TODAY Super 25 Expert Rankings, alongside teammate Terrance Ferguson, the No. 21 pick in the 2017 NBA Draft ... Attended Life Center Academy (N.J.) as a

junior, tallying 12 points and eight rebounds per game while playing for the No. 1 pick in the 1989 NBA Draft, Pervis Ellison ... Went to Archbishop Carroll (Pa.) as a sophomore and Imhotep Charter (Pa.) as a freshman, claiming the Class AAA state title at the latter.

Personal: Full name is Nysier Ta-Jhon Brooks ... Goes by Nas ... First name is pronounced Nah-SEER... Born Dec. 5, 1996 ... Parents are John Walter Mitchell and Monique Brooks ... Guardian is James Johns ... Has 10 siblings (two older sisters, three younger sisters and five younger brothers) ... Majoring in criminology with a minor in sociology ... Career goal is to be a children's psychologist ... Enjoys giving back to the youth in his community ... Made the Dean's List in two of his three years at Cincinnati ... Favorite athlete is Russell Westbrook because of his activity on the court and determination to be the best ... Best sports memory is getting a late-game stop at Wichita State in 2018 to clinch the AAC regular season title with the Bearcats ... Chose Miami because he felt it would help him get better on and off the court, as well as allow him to build a resume and gain the tools he needs for the workplace when he is done with basketball ... Committed to Miami over Baylor, Georgia, LSU, Texas Tech, UCLA, Virginia Tech and West Virginia.

CAREER	STAT	ISTIC	cs		Total			3-Po	int		Free	Throws	s		Rebo	ounds							Scoring			
Year	GP	GS	Min	Avg	FG	FGA	Pct	FG	FGA	Pct	FT	FTA	Pct	Off	Def	Tot	Avg	PF	FO	Ast	TO	Blk	Stl	Pts	Avg	
2016-17*	33	0	279	8.5	28	53	.528	0	0	.000	23	40	.575	20	33	53	1.6	55	1	2	19	22	4	79	2.4	
2017-18*	35	2	340	9.7	38	77	.494	0	0	.000	16	29	.552	32	49	81	2.3	54	0	8	22	20	12	92	2.6	
2018-19*	35	35	802	22.9	99	185	.535	0	0	.000	84	133	.632	94	127	221	6.3	114	6	14	31	51	13	282	8.1	
2019-20																										
TOTAL	103	37	1421	13.8	165	315	.524	0	0	.000	123	202	.609	146	355	501	4.9	223	7	24	72	93	29	453	4.4	
* - at Uni	versit	y of C	Cincinn	ati																						



DENG GAK



REDSHIRT SOPHOMORE | FORWARD | 6-10 | 222

Sydney, Australia | Blair Academy (N.J.)

- Coming back from a serious left knee injury that needed surgery
- Height and length are exactly what Miami needs to protect the rim when the defense breaks down
- Offensive game is steadily improving

As a Redshirt Freshman (2018-19): Played in eight games, including making one start ... Suffered seasonending left knee injury on Dec. 1 against Yale ... Played at least 11 minutes off the bench in each of his eight games ... Recorded six rebounds and three blocks in 14 minutes of action in his Miami debut against Lehigh (11/9) ... Scored first college points in win over Stephen F. Austin (11/13) ... Made first college start against Yale (12/1), scored five points in season-high 19 minutes.

2019-20 Opposition	Р	R	Α	2018-19 Opposition P R	Α
Louisville	2	2	- 0	Lehigh 0 6	1
Florida Atlantic	-	-	U	Stephen F. Austin 2 4	1
at UCF	-	-	-	Bethune-Cookman 2 3	0
Quinnipiac	-	-	-	vs. La Salle 4 7	1
vs. Missouri State		-	-	vs. Fresno State 2 1	1
vs. TBD	-	-	-	vs. Seton Hall 4 3	0
vs. TBD	-	-	-	Rutgers 1 6	1
at Illinois	-	-	-	vs. Yale 5 3	0
Alahama A&M	-	-	-	at Penn	U
vs. Temple	-	-	-	Houston Baptist	-
Coppin State	-		-	Florida Atlantic	-
at Clemson	-	-	-	Campbell	-
Duke	-	-	-	NC State	-
ouke at Louisville	-	-	-	at Louisville	-
	-	-	-	at Louisville	-
Pittsburgh at NC State	-	-	-	Wake Forest	-
at NC State Florida State	-	-	-		-
	-	-	-	North Carolina	-
at Duke	-	-	-	at Syracuse	-
at North Carolina	-	-	-	Florida State	-
Virginia Tech	-	-	-	Virginia Tech	-
at Pittsburgh	-	-	-	at Virginia	-
NC State	-	-	-	Notre Dame	-
at Florida State	-	-	-	at North Carolina	-
Boston College	-	-	-	Clemson	-
Wake Forest	-	-	-	at Boston College	-
at Virginia Tech	-	-	-	Georgia Tech	-
at Notre Dame	-	-	-	at Wake Forest	-
at Georgia Tech	-	-	-	at Duke	-
Virginia	-	-	-	Pittsburgh	-
Syracuse	-	-	-	at Virginia Tech	-
				vs. Wake Forest	-
				vs. Virginia Tech	-

Season: 2, vs. Louisville, 11/5/19 ACC: 2, vs. Louisville, 11/5/19 Rebounds Career: 7~, vs. La Salle, 11/25/18 Season: 2, vs. Louisville, 11/5/19 2, vs. Louisville, 11/5/19 Career: 1*, vs. Rutgers, 11/28/18 Season: N/A Steals Career: 2, vs. Louisville, 11/5/19 Season: 2, vs. Louisville, 11/5/19 2, vs. Louisville, 11/5/19 Blocked Shots Career: 3, vs. Lehigh, 11/9/18 Season: 2, vs. Louisville, 11/5/19 ACC: 2, vs. Louisville, 11/5/19 Field Goals Made Career: 6*, vs. Houston, 3/10/19 Season: 6*, vs. Houston, 3/10/19 N/A ACC: Field Goal Attempts Career: 6, vs. Stephen F. Austin, 1/13/18 Season: N/A ACC: N/A Free Throws Made Career: 3~, vs. Yale, 12/1/18 Season: N/A ACC: N/A Free Throw Attempts Career: 4~, vs. Yale, 12/1/18 Season: 1, vs. Louisville, 11/5/19 1, vs. Louisville, 11/5/19 3-Point Field Goals Made Career: N/A Season: N/A

3-Point Field Goal Attempts Career: 1, vs. Lehigh, 11/9/18

Career: 19~, vs. Yale, 12/1/18 Season: 12, vs. Louisville, 11/5/19

12, vs. Louisville, 11/5/19 * Recorded more than once with most recent listed ~ Regular season game at neutral site

Season: N/A

N/A Minutes

ACC:

GAK CAREER / SEASON HIGHS

Career: 5~, vs. Yale, 12/1/18

As a Freshman (2017-18): Redshirted and did not compete.

High School: 2017 Jordan Brand Classic Regional Team ... Ranked No. 91 nationally by ESPN, including No. 16 among power forwards and first in New Jersey ... Joined current Hurricane Dejan Vasiljevic on the Australian U19 team, averaging 4.0 points, 4.1 rebounds and 0.7 blocks for the Emus at the 2015 FIBA World Championship ... Played high school basketball at Australia's Centre of Excellence before attending Blair Academy in New Jersey ... Other Blair grads include NBA players Luol Deng, Charlie Villanueva and Royal Ivey ... Played on the AAU circuit for the PSA Cardinals ... Pangos All-American Camp Top 30 Cream of the Crop Game ... A long shot blocker who protects the rim with his 7-foot-5inch wingspan ... A versatile big man who can run the floor and hit the mid-range jump shot ... Chose Miami over Connecticut, Florida and Kansas.

Personal: Born in Cairo, then moved to the South Sudan (of Dinka descent) before ultimately landing in Sydney ... Older brother, Gorjok, plays basketball at Florida ...

Moved to New Jersey in the fall of 2015 to begin his career at Blair Academy ... Majoring in sociology with a minor in sport administration.

CAREE		Tota			3-Point			Free	Throws	s		Rebo	unds						Scoring						
Year	GP	GS	Min	Avg	FG	FGA	Pct	FG	FGA	Pct	FT	FTA	Pct	Off	Def	Tot	Avg	PF	F0	Ast	TO	Blk	StI	Pts	Avg
2017-18	DN	P																							
2018-19	8	1	117	14.6	8	24	.333	0	1	.000	4	10	.400	16	17	33	4.1	15	0	5	3	9	1	20	2.5
2019-20	1	0	12	12.0	0	0	.000	0	0	.000	0	1	.000	0	2	2	2.0	0	0	0	1	2	2	0	0.0
TOTAL	9	1	129	14.3	8	24	.333	0	1	.000	4	11	.364	16	19	35	3.9	15	0	5	4	11	3	20	2.2





FILIPPOS GKOGKOS

#13

FRESHMAN | GUARD | 6-3 | 193

Athens, Greece | International School of Bucharest (Romania)

- A brilliant student who has added an energetic personality to the team
- Solid shooter and ball-handler

High School: Graduated from the International School of Bucharest in Romania ... Played for Ka Sam Basketball Club ... Aided his team to a third-place finish in the Romanian Basketball Federation tournament in 2019 ... Ranked as a top-five player in the league after averaging 23 points, 12 rebounds and four assists per game ... Helped his team finish second in 2018 after tallying 20 points, 11 boards and five assists per contest ... Finished in fourth place in Romania in 2017 and took second in 2016 ... Competed in national and international fencing tournaments, including winning the Romanian U16 title in 2017 and U17 crown in 2018, as well as the Greek U20 championship in 2018 ... High school prefect and high honors receipt for his academic success.

2019-20			
Opposition	Р	R	<u>A</u>
Louisville	-	-	-
Florida Atlantic	-	-	-
at UCF	-	-	-
Quinnipiac	-	-	-
vs. Missouri State	-	-	-
vs. TBD	-	-	-
vs. TBD	-	-	-
at Illinois	-	-	-
Alabama A&M	-	-	-
vs. Temple	-	-	-
Coppin State	-	-	-
at Clemson	-	-	-
Duke	-	-	-
at Louisville	-	-	-
Pittsburgh	-	-	-
at NC State	-	-	-
Florida State	-	-	-
at Duke	-	-	-
at North Carolina	-	-	
Virginia Tech	-	-	
at Pittsburgh	-	-	
NC State	-	-	
at Florida State	-	-	-
Boston College	_	_	
Wake Forest	_	_	
at Virginia Tech	_	_	
at Notre Dame			
at Georgia Tech			
Virginia			
Syracuse			
0,,0000			

Personal: Full name is Filippos Gkogkos ... Name is pronounced Fill-EEP-Ose GO-Gose ... Goes by Filip ... Born June 16, 2001 ... Parents are Anargyros Gkogkos and Theano Milla ... Father is a business executive and mother owns a company ... Has an older brother, Alexandros ... Intends to major in finance ... Favorite athlete is LeBron James because of his athletic ability, accomplishments, community involvement and personality ... Best sports memory is winning the Romanian national title in 2015, the year before starting high school ... Chose Miami because of its great business school, receiving an academic scholarship and the opportunities the University provides ... Also considered attending Drexel, Hofstra, North Carolina and San Diego.

Points Career: N/A
O N/A
Season: N/A
ACC: N/A
Rebounds
Career: N/A
Season: N/A
ACC: N/A
Assists
Career: N/A
Season: N/A
ACC: N/A
Steals
Career: N/A
Season: N/A
ACC: N/A
Blocked Shots
Career: N/A
Season: N/A
ACC: N/A
Field Goals Made
Career: N/A
Season: N/A
ACC: N/A
Field Goal Attempts
Career: N/A
Season: N/A
ACC: N/A
Free Throws Made
Career: N/A
Season: N/A
ACC: N/A
Free Throw Attempts
Career: N/A
Season: N/A
ACC: N/A
3-Point Field Goals Made
Career: N/A
Season: N/A
ACC: N/A
3-Point Field Goal Attempts
Career: N/A
Season: N/A
ACC: N/A
Minutes
Career: N/A
Season: N/A
ACC: N/A





WILLIE HERENTON

#15

JUNIOR | GUARD | 6-1 | 173

Lincolnshire, III. | Adlai Stevenson

- Has created a solid role within the program
- Terrific practice player who may earn some playing time because of his tenacious defense and 3-point shooting ability
- Wore No. 2 as a sophomore in 2018-19

As a Sophomore (2018-19): Joined team as walk-on, but was awarded scholarship for remainder of season on Jan. 18 ... Played in 16 games, including 11 in conference action ... Hit 3-pointers in ACC play at Syracuse (1/24), Boston College (2/17) and Duke (3/2) ... Saw his first playing time in final minute of season opener against Lehigh (11/9) ... Scored first five Miami points against La Salle (11/22) ... Played two minutes, including final minute of first half, at Louisville (1/6) ... Played season-high four minutes at Boston College (2/17).

2019-20					
Opposition	Р	R	<u>A</u>		Opp
Louisville	-	-	-		Lehig
Florida Atlantic	-	-	-		Steph
at UCF	-	-	-		Bethu
Quinnipiac	-	-	-		vs. La
vs. Missouri State	-	-	-		vs. Fr
vs. TBD	-	-	-		vs. Se
vs. TBD	-	-	-		Rutge
at Illinois	-	-	-		vs. Ya
Alabama A&M	-	-	-		at Pe
vs. Temple	-	-	-		Hous
Coppin State	-	-	-		Florid
at Clemson	-	-	-		Camp
Duke	-	-	-		NC S
at Louisville	-	-	-		at Lou
Pittsburgh	-	-	-		at Flo
at NC State	-	-	-		Wake
Florida State	-	-	-		North
at Duke	-	-	-		at Sy
at North Carolina	-	-	-		Florid
Virginia Tech	-	-	-		Virgin
at Pittsburgh	-	-	-		at Vin
NC State	-	-	-		Notre
at Florida State	-	-	-		at No
Boston College	-	-	-		Clem
Wake Forest	-	-	-		at Bo
at Virginia Tech	-	-	-		Georg
at Notre Dame	-	-	-		at Wa
at Georgia Tech	-	-	-		at Du
Virginia	-	-	-		Pittsb
Syracuse	-	-	-		at Vin
,					vs. W
				'	vs. Vi

Opposition	P		
	0	0 0	_ <u>A</u>
Lehigh Stephen F. Austin	0	0	0
Bethune-Cookman	U	U	U
vs. La Salle	5	0	0
vs. Fresno State	J	U	U
vs. Seton Hall	-	-	-
Rutgers	-	-	-
vs. Yale	-	-	-
at Penn	-	-	-
Houston Baptist	-	-	-
Florida Atlantic	0	0	0
Campbell	U	U	U
NC State	-	-	-
at Louisville	0	0	0
at Florida State	0	0	0
Wake Forest	U	U	U
North Carolina	-	-	-
at Syracuse	3	0	0
Florida State	0	0	0
Virginia Tech	U	U	U
at Virginia	-	-	-
Notre Dame	-	-	-
at North Carolina	0	0	0
Clemson	U	U	U
at Boston College	3	0	0
Georgia Tech	0	1	0
at Wake Forest	0	0	0
at Duke	3	0	0
	0	0	0
Pittsburgh at Virginia Tech	0	0	0
vs. Wake Forest	U	U	U
vs. Virginia Tech	0	1	0
vs. virginia tecn	U	- 1	U

HERENTON CAREER / SEASON HIGHS
Points
Career: 5~, vs. La Salle, 11/22/18
Season: N/A
ACC: 3, at Duke, 3/2/19
Rebounds
Career: 1+*, vs. Virginia Tech, 3/13/19
Season: N/A
ACC: 1, vs. Georgia Tech, 2/23/19
Assists
Career: N/A
Season: N/A
ACC: N/A
Steals
Career: N/A
Season: N/A
ACC: N/A
Blocked Shots
Career: N/A
Season: N/A
ACC: N/A
Field Goals Made
Career: 1*, at Duke, 3/2/19
Season: N/A
ACC: 1*, at Duke, 3/2/19
Field Goal Attempts
Career: 3+*, vs. Virginia Tech, 3/13/19
Season: N/A
ACC: 2, at Boston College, 2/17/19
Free Throws Made
Career: 2~, vs. La Salle, 11/22/18
Season: N/A
Free Throw Attempts
Career: 2~, vs. La Salle, 11/22/18
Season: N/A
ACC: N/A
3-Point Field Goals Made
Career: 1*, at Duke, 3/2/19
Season: N/A
ACC: 1*, at Duke, 3/2/19
3-Point Field Goal Attempts
Career: 1+*, vs. Virginia Tech, 3/13/19
Season: N/A
ACC: 1*, at Virginia Tech, 3/8/19
Minutes
Career: 4, at Boston College, 2/17/19
Season: N/A
ACC: 4, at Boston College, 2/17/19
* Recorded more than once with most recent listed

High School: Graduated from Adlai Stevenson High School ... Named First Team All-Area and First Team All-Conference by the *Daily Herald* in 2017 ... Finished as one of the top 10 scorers in Stevenson history despite only playing one year as a full-time starter (2016-17) ... Averaged 17.2 ppg during his senior season, including 19.8 ppg during conference play ... Also averaged 1.8 spg ... Shot 51.0 percent from the field and 80.0 percent at the charity stripe during his senior campaign ... Went to Whitney Young Magnet High School in Chicago his first two years of high school ... Once named Prep Hoops Player of the Week for Illinois ... Played in every AAU Basketball National since the second grade ... Was home schooled up until high school.

Personal: Parents are Rodney and Andrea Herenton, both of whom attended Harvard University ... Has two brothers, Rodney and Samuel ... Rodney is a senior on the Stanford basketball team ... Enjoys international travel and entrepreneurialism ... Chose the University of Miami because it is his dream school ... Majoring in economics with a minor

in marketing ... Named after his grandfather, Dr. Willie Herenton, who was a five-time Golden Glove Boxing Champion and and whose jersey is retired at Lemoyne-Owen College ... His grandfather is the longest tenured mayor in Tennessee history and the first African-American mayor in the state of Tennessee.

CAREER	STAT	ISTIC	cs		Total			3-Po	int		Free	Throws	5		Rebo	ounds							Scor	ring	
Year	GP	GS	Min	Avg	FG	FGA	Pct	FG	FGA	Pct	FT	FTA	Pct	Off	Def	Tot	Avg	PF	FO	Ast	TO	Blk	StI	Pts	Avg
2018-19	16	0	30	1.9	4	11	.364	4	8	.500	2	2	1.000	1	1	2	0.1	2	0	0	0	0	0	14	0.9
2019-20	-																								
TOTAL	16	0	30	1.9	4	11	.364	4	8	.500	2	2	1.000	1	1	2	0.1	2	0	0	0	0	0	14	0.9

+ ACC Tournament

Regular season game at neutral site



CHRIS LYKES

JUNIOR | GUARD | 5-7 | 165



Mitchellville, Md. | Gonzaga College HS (D.C.)

- 20-Point Games: 10 (10 in 2018-19)
- 10-Point Games: 44 (27 in 2018-19)
- Five-Assist Games: 13 (six in 2018-19)
- An offensive dynamo with the ability to get in the paint repeatedly against anybody
- Expected to be one of the top scorers in the ACC, but for the Hurricanes to excel, needs to distribute and make others
- Wore No. 2 as a freshman in 2017-18
- Fourth player in Miami history to garner Preseason All-ACC honors, joining Jack McClinton (2008-09), Malcolm Grant (2011-12) and Bruce Brown, Jr. (2017-18)
- Second-leading returning scorer in the ACC (16.2 ppg)
- Placed No. 12 nationally in 2018-19 among players under 6-foot, including second among players in a high-major league (ACC, BIG EAST, Big 12, Big Ten, Pac-12 and SEC)
- Shortest of the 13 recruited scholarship players at a highmajor program this season

percent (63-78) ... Racked up 10 games of 20 or more points, including six in conference

As a Junior (2019-20): Preseason Second Team All-ACC As a Sophomore (2018-19): All-ACC Academic Team Played and started in all 32 games ... Ranked ninth in ACC in overall scoring (16.2) and eighth in league play (15.9) ... was fifth in conference in free-throw shooting in ACC play at 80.8

2019-20			
Opposition	P	R	Α
Louisville	18	1	5
Florida Atlantic	-	-	-
at UCF	-	-	-
Quinnipiac	-	-	-
vs. Missouri State	-	-	-
vs. TBD	-	-	-
vs. TBD	-	-	-
at Illinois	-	-	-
Alabama A&M	-	-	-
vs. Temple	-	-	-
Coppin State	-	-	-
at Clemson	-	-	-
Duke	-	-	-
at Louisville	-	-	-
Pittsburgh	-	-	-
at NC State	-	-	-
Florida State	-	-	-
at Duke	-	-	-
at North Carolina	-	-	-
Virginia Tech	-	-	-
at Pittsburgh	-	-	-
NC State	-	-	-
at Florida State	-	-	-
Boston College	-	-	-
Wake Forest	-	-	-
at Virginia Tech	-	-	-
at Notre Dame	-	-	-
at Georgia Tech	-	-	-
Virginia	-	-	-
Syracuse	-	-	-

2018-19				2017-1		
Opposition	P	R	<u>A</u>	Opposition	P	R
Lehigh	22	5	4	Gardner-Webb	3	1
Stephen F. Austin	20	2	6	Navy	8	1
Bethune-Cookman	21	2	6	Florida A&M	13	1
vs. La Salle	18	1	0	vs. La Salle	0	1
vs. Fresno State	17	5	2	North Florida	10	0
vs. Seton Hall	18	4	2	at Minnesota	10	1
Rutgers	8	2	4	vs. Princeton	5	1
vs. Yale	12	0	3	Boston University	8	0
at Penn	16	4	5	at George Washingto		0
Houston Baptist	14	5	4	at Hawai'i	7	5
Florida Atlantic	12	1	7	vs. New Mexico Stat		1
Campbell	21	2	2	vs. Middle Tennesse		0
NC State	28	0	2	at Pittsburgh	10	1
at Louisville	18	4	4	at Georgia Tech	8	0
at Florida State	17	3	2	Florida State	18	1
Wake Forest	25	2	4	at Clemson	13	1
North Carolina	20	3	6	Duke	13	1
at Syracuse	8	3	2	at NC State	6	2
Florida State	1	2	2	Louisville	9	0
Virginia Tech	19	0	4	at Florida State	0	0
at Virginia	16	4	1	Pittsburgh	13	3
Notre Dame	11	3	1	at Virginia Tech	6	2
at North Carolina	27	2	4	Wake Forest	13	2
Clemson	21	4	2	at Boston College	16	3
at Boston College	10	2	4	Virginia	19	1
Georgia Tech	11	2	0	Syracuse	14	0
at Wake Forest	26	4	1	at Notre Dame	9	1
at Duke	4	3	2	Boston College	15	0
Pittsburgh	8	2	3	at North Carolina	18	1
at Virginia Tech	16	3	9	Virginia Tech	15	1
vs. Wake Forest	13	5	4	vs. North Carolina	6	1
vs. Virginia Tech	19	2	1	vs. Loyola Chicago	10	6

	Florida A&M	13	1	4
	vs. La Salle	0	1	0
	North Florida	10	0	4
	at Minnesota	10	1	0
	vs. Princeton	5	1	2
	Boston University	8		0
	at George Washington	3		1
	at Hawai'i	7	5	0
	vs. New Mexico State	1	1	0
	vs. Middle Tennessee	8	0	2
	at Pittsburgh	10		0
	at Georgia Tech	8	0	5
	Florida State	18	1	2
	at Clemson	13	1	1
	Duke	13	1	2
	at NC State	6	2	
	Louisville	9	0	4
	at Florida State	0		5
	Pittsburgh	13		5
	at Virginia Tech	6		0
	Wake Forest	13		5
	at Boston College	16		2
	Virginia	19		
	Syracuse	14		4
	at Notre Dame	9	1	1
	Boston College	15		3
	at North Carolina	18	1	4
	Virginia Tech	15		7
	vs. North Carolina	6		1
	vs. Loyola Chicago	10	6	2

LYKES CAREER / SEASON HIGHS

Points

Career: 28, vs. NC State, 1/3/19 Season: 18, vs. Louisville, 11/5/19 ACC: 28, vs. NC State, 1/3/19

Rebounds

Career: 6!, vs. Loyola Chicago, 3/15/18 Season: 1, vs. Louisville, 11/5/19 4*, at Wake Forest, 2/26/19

Assists

Career: 9, at Virginia Tech, 3/8/19 Season: 5, vs. Louisville, 11/5/19 9, at Virginia Tech, 3/8/19

Steals

Career: 3*, at Virginia Tech, 3/8/19 Season: 2, vs. Louisville, 11/5/19 3, at Virginia Tech, 3/8/19

Blocked Shots

Career: 1*, at Syracuse, 1/24/19 Season: 1, at Syracuse, 1/24/19 ACC: 1*, at Syracuse, 1/24/19 Field Goals Made

Career: 10*, at North Carolina, 2/9/19 Season: 7, vs. Louisville, 11/5/19 ACC: 10*, at North Carolina, 2/9/19

Field Goal Attempts

Career: 23, at North Carolina, 2/9/19 Season: 15, vs. Louisville, 11/5/19 23, at North Carolina, 2/9/19 ACC:

Free Throws Made

Career: 14, vs. Wake Forest, 1/12/19 Season: 2, vs. Louisville, 11/5/19 14, vs. Wake Forest, 1/12/19 ACC:

Free Throw Attempts

Career: 14, vs. Wake Forest, 1/12/19 Season: 2, vs. Louisville, 11/5/19 14, vs. Wake Forest, 1/12/19

3-Point Field Goals Made

Career: 6, at Wake Forest, 2/26/19 Season: 2, vs. Louisville, 11/5/19 6, at Wake Forest, 2/26/19

3-Point Field Goal Attempts Career: 11, at North Carolina, 2/9/19 Season: 4, vs. Louisville, 11/5/19 11, at North Carolina, 2/9/19

Minutes

Career: 41, at North Carolina, 2/9/19 Season: 32, vs. Louisville, 11/5/19 41, at North Carolina, 2/9/19

Recorded more than once with most recent listed ! NCAA Tournament

action ... Scored in double figures in all but five games and 16 or more points in 20 games ... Upped his scoring average by 6.6 ppg (9.6 to 16.2), which was third highest among ACC players ... Played at least 30 minutes in 26 of 32 games ... Ranked No. 14 in ACC in minutes per game (33.8) and No. 16 in league-only action (34.8) ... Ranked fifth in ACC in free-throw shooting in conference games (63-78, 80.8 percent) ... First Miami player to record three straight 20-point efforts since Shane Larkin put up 20 or more points in consecutive games in 2013 ... Scored 20 or more points in each of the first three games this season, becoming first UM player since Joe Wylie in 1989 to do so ... Scored 22 points and also played then-career-best 39 minutes in season opener against Lehigh (11/9) ... Averaged 17.7 ppg in three games at Wooden Legacy ... Scored career-high 28 points on 10-of-15 shooting in ACC opener against NC State (1/3) ... Scored 25 points against Wake Forest (1/12), including 14-of-14 from free-throw line which is second-best FT performance in program history (Jack McClinton, 16-16 vs. NC State, March 7, 2009) ... Recorded 27 points in career-high 41 minutes at North Carolina (2/9), including 19 points in second half and overtime ... Scored 21 points in win over Clemson (2/13) ... Scored 26 points and hit career-high six 3-pointers at Wake Forest (2/26) ... Had streak of 21 straight made free throws snapped against Florida State (1/27) ... Scored 16 points and dished out career-high nine assists at Virginia Tech (3/8) ... Totaled 19 points and hit 3-pointers against Virginia Tech in ACC Tournament (3/13).

As a Freshman (2017-18): All-ACC Academic Team ... ACC Rookie of the Week (1/8)

Played in all 32 games, with 10 starts ... Averaged 9.6 points and 2.3 assists per game ... Shot 72 percent (59-82) from free-throw line ... Averaged 11.9 points per game in ACC play (second on team) ... Scored in double figures in 12 ACC games, including eight of last 10 in regular season ... Averaged team-high 12.8 points per game in the 12 games after Bruce Brown Jr.'s injury ... Averaged 12.1 ppg in his 10 starts ... Hit at least one 3-pointer in 26 of 32 games, including two or more in 17 contests ... Hit a 3-pointer and played 18 minutes in college debut against Gardner-Webb (11/10) ... Scored 13 points and dished out four assists in win over Florida A&M (11/16) ... Scored 10 points and added three steals in win at No. 12 Minnesota (11/29) ... Recorded 10 points (2-3 3FG) in ACC opener at Pitt (12/30) ... Scored eight points and handed out five assists at Georgia Tech (1/3) ... Recorded 18 points on 6-of-10 shooting in 25 minutes in win over Florida State (1/7) ... Named ACC Rookie of Week on Jan. 8 after GT/FSU performances ... Scored 13 points (3-5 3FG) at Clemson (1/13) ... Made first college start at NC State (1/21) ... Started and played season-high 33 minutes against Pitt, scoring 13 points and dishing out five assists (1/31) ... Scored 16 points at Boston College (2/10) ... Scored career-high 19 points (17 in second half) against Virginia (2/13) ... Scored 15 points, including 11 in the game's final four minutes, in comeback win over Boston College (2/24) ... Recorded team-high 18 points, including four 3-pointers, in victory at UNC (2/27) ... Scored 15 points and dished out season-high seven assists against Virginia Tech (3/3); hit go-ahead free throw with three seconds remaining.

High School: 2017 Jordan Brand Classic Regional Team ... Ranked No. 45 in the ESPN Top 100, No. 12 at his position and first in Maryland ... 2017 All-Met Player of the Year ... 2017 DC State Athletic Association MVP... 2016 Washington, D.C. Gatorade Player of the Year ... 2017 American Family Insurance third team ALL-USA Boys Basketball Team ... 2017 Max Preps All-American, fifth team ... Two-time Washington Catholic Athletic Conference (WCAC) Player of the Year ... As a senior, set school's career scoring record with 2,266 points ... Won 2017 Triple Crown of WCAC Championship, DC State Athletic Association (DCSAA) Championship and Alhambra Catholic Invitational Tournament ... Also won Gonzaga D.C. Classic and took third at Les Schwab Invitational (Ore.) ... Eagles finished No. 1 in D.C. area, according to The Washington Post final rankings ... Averaged 17.6 points, 4.2 assists and 2.9 rebounds while leading Gonzaga to a 32-5 overall and 15-3 region record ... As a junior, averaged 22.0 points, 4.3 assists, 3.7 rebounds and 2.7 steals. Knocked down 47.3 percent of shots from three and hit 74.9 percent at the line ... Led Eagles (24-10) to the semifinals in both the WCAC and DCSAA ... As a sophomore won the WCAC Championship ... Skilled ball-handler with a dynamic combination of quickness and shooting ability who can finish in traffic with contact or hit long-range threes ... Played AAU ball for Team Takeover on the EYBL circuit ... Chose Miami over offers from Villanova, Georgetown, Notre Dame and Stanford.

Personal: Born July 22, 1998, in Mitchellville, Md. ... Parents are Marvin and Vanessa Lykes ... Sport administration major with a marketing minor ... Has donated his time as a youth basketball instructor, as well as volunteering both at his church and the National Foundation for Cancer Research as a peer tutor.

CAREER	STAT	ISTIC	cs		Total			3-Po	int		Free	Throw	S		Rebo	unds							Scor	ing	
Year	GP	GS	Min	Avg	FG	FGA	Pct	FG	FGA	Pct	FT	FTA	Pct	Off	Def	Tot	Avg	PF	FO	Ast	TO	Blk	Stl	Pts	Avg
2017-18	32	10	690	21.6	100	249	.402	48	139	.345	59	82	.720	3	36	39	1.2	70	0	75	58	1	25	307	9.6
2018-19	32	32	1082	33.8	171	421	.406	61	192	.318	114	146	.781	14	72	86	2.7	72	0	103	93	1	43	517	16.2
2019-20	1	1	32	32.0	7	15	.467	2	4	.500	2	2	1.000	0	1	1	1.0	3	0	5	2	0	2	18	18.0
TOTAL	65	43	1804	27.8	278	685	.406	111	335	.331	175	230	.761	17	109	126	1.9	145	0	183	153	2	70	842	13.0



KAMERON McGusty

REDSHIRT JUNIOR | GUARD | 6-5 | 192

Katy, Texas | Oklahoma | Sunrise Christian Academy (Kan.)

- 20-Point Games: Six (two in 2017-18 at Oklahoma)
- 10-Point Games: 29 (nine in 2017-18 at Oklahoma)
- Multi-dimensional offensive player adds experience to the backcourt
- Improved his strength, ball handling and 3-point shooting while redshirting in 2018-19
- A quality complement to Chris Lykes and DJ Vasiljevic who should be able to help bring out the best in them
- Wore No. 20 both years at Oklahoma
- Played against current Miami teammate Keith Stone on 1/28/17 when McGusty was at Oklahoma and Stone was at Florida

As a Junior (2018-19): Transferred from the University of Oklahoma ... Sat out season in accordance with NCAA transfer rules.

and 75.0 percent from free-throw line ... Averaged 8.1 points and shot 40.0 percent

2019-20 Opposition Louisville Florida Atlantic at UCF at UCF Quinnipiac vs. Missouri State vs. TBD vs. TBD at Illinois Alabama A&M vs. Temple Coppin State at Clemson Duke at Louisville Pittsburgh at NC State Florida State at Duke at North Carolina Virginia Tech at Pittsburgh NC State at Florida State Boston College Wake Forest at Virginia Tech at Notre Dame at Georgia Tech

2017-18 (at Okla	ahom	a)	
Opposition `	Р	R	Α
Omaha	9	3	0
Ball State	8	3	1
vs. Arkansas	7	2	1
vs. Portland	7	2	2
vs. Oregon	5	0	0
North Texas	6	2	1
UTSA	3	4	0
vs. USC	8	1	1
at Wichita State	13	1	0
Northwestern State	15	6	0
Northwestern	11	2	0
at TCU	22	2	0
Oklahoma State	15	2	1
at West Virginia	10	4	-1
Texas Tech	5	4	0
TCU	3	0	0
at Kansas State	0	1	0
at Oklahoma State	5	2	0
Kansas	5	1	0
at Alabama	3	2	0
Baylor	5	2	0
at Texas	4	1	0
West Virginia	0	0	0
at Iowa State	0	0	0
at Texas Tech	13	1	0
Texas	9	0	0
at Kansas	22	3	0
Kansas State	4	2	0
at Baylor	6	4	1
Iowa State	18	2	0
vs. Oklahoma State	6	2	0
vs. Rhode Island	9	1	2

	Northwestern State	3	-1	0
	vs. Tulane	4	2	2
	vs. Northern Iowa	3	1	0
	vs. Clemson	14	1	0
	Abilene Christian	6	2	3
	Northern Colorado	6	3	1
	at Wisconsin	11	1	0
	Oral Roberts	8	3	2
	Wichita State	0	0	0
	Memphis	0	0	1
	vs. Auburn	4	2	1
	Baylor	9	2	0
	at TCU	11	3	3
	at Kansas State	20	1	0
	Kansas	13	1	1
	Texas Tech	10		1
	at West Virginia	17	5	1
	Iowa State	19	2	0
	at Texas	21	1	1
	Florida	10		
	Oklahoma State	22	4	2
	at Texas Tech	16	3	1
	West Virginia	11	3	1
	at Iowa State	13	3	0
	Texas	11	2	1
	at Oklahoma State	10	2	1
	at Baylor	13	1	2
	Kansas State	7	4	0
	at Kansas	14	2	0
	TCU	22	1	0
	vs. TCU	9	7	1

As a Sophomore at the University of Oklahoma (2017-18): Preseason All-Big 12 Team Honorable

Played in 32 games, making eight starts ... Averaged 8.0 points per game in 18.5 minutes per game ... Shot 42.3 percent from field, 33.3 percent from 3-point range

(20-50) from 3-point range in Big 12 play ... Had nine games of double-digit scoring, including two games with 20-plus points ... Shot 4-of-6 from the field to score nine points against Omaha (11/12) ... Sunk a pair of 3-pointers and scored eight points against USC (12/8) ... Led Oklahoma reserves with a then-season-high 13 points at Wichita State (12/16), making 3-of-6 attempts from behind the arc ... Produced a career-high-tying 22 points against TCU (12/30) ... Came off bench to shoot 3-of-3 from deep and score 13 points at Texas Tech (2/13) ... Tied his career high with 22 points at Kansas (2/19) ... Scored 18 points with 4-of-7 3-point shooting against lowa State (3/2) Started and scored nine points in the NCAA Tournament Round of 64 against Rhode Island (3/15).

As a Freshman at the University of Oklahoma (2016-17): All Big-12 Team Honorable Mention ... Big 12 All-Newcomer Team ... Big 12 Newcomer of the Week (3/5)

Played in all 31 games with 17 starts ... Averaged 10.9 points and 2.2 rebounds in 24.9 minutes ... Shot 43.0 percent from the field, 35.2 percent from 3-point range and 77.8 percent from the line ... During conference play, led the Sooners with 14.4 points (No. 12 in Big 12), 2.3 rebounds and 1.0 steal in 30.7 minutes per game ... Shot 30-of-79 (38.0 percent) from 3-point range in Big 12 games (No. 11 in Big 12) ... First Oklahoma freshman to earn All-Big 12 honors and All-Newcomer status since Tommy Mason-Griffin in 2009-10 ... Finished third in conference scoring among freshmen ... Had a double-figure scoring streak of 15 consecutive outings (Jan. 3-Feb. 21), the longest streak by a Sooner freshman since Jeff Webster (22) in 1990-91 and longest by any Big 12 freshman on the season ... Shot 4-of-4 from the field to score 11 points in first true road game at Wisconsin (12/3) ... Logged 20 points, shooting 5-of-9 from the field and 2-of-3 from 3-point range while making 8-of-9 foul shots, against Kansas State (1/7) ... Made his starting debut versus Kansas (1/10), scoring a team-best 13 points ... Notched 17 points at seventh-ranked West Virginia (1/18) ... Tallied 21 points at Texas (1/23) ... Posted 19 points against lowa State (1/21) ... Recorded a career-high 22 points against Oklahoma State (1/30) ... Scored 14 points against Kansas (2/27) ... Tied a career best with 22 points versus TCU (3/4).

High School: Graduated from Sunrise Christian Academy (Kan.) ... Consensus four-star, top-55 recruit ... Ranked as the No. 46 prospect, including the No. 10 shooting guard, by ESPN ... Tabbed as the No. 47 overall player, including seventh among shooting guards, by 247Sports, which placed him No. 41 on its composite list ... Listed as the nation's No. 51 recruit by Rivals ... Attended Seven Lakes High

School (Texas) the first three years of his high school tenure ... Averaging 22 points, five rebounds and three rebounds as a junior, winning district offensive player of the year honors and helping team reach the third round of the state playoffs ... Became the first player in his district to win MVP as a sophomore after leading Seven Lakes to a perfect 14-0 mark in district play ... NBA standout Buddy Hield and former Miami basketball player Raphael Akpjeiori also attended Sunrise Christian Academy.

Personal: Full name is Kameron Alexander McGusty ... Goes by Kam ... Born Sept. 9, 1997 ... Parents are Kerol McGusty and Julie Winn ... Father played basketball at Stephen F. Austin ... Mother is a talent acquisition manager ... Has a younger half-sister, Kylie, a younger stepsister, Jayden, and a younger stepbrother, Jackson ... Majoring in sport administration with a minor in sociology ... Favorite athlete is LeBron James because of his influence ... Chose Miami because of the opportunity to play and accomplish his goals ... Committed to Miami over Houston and Virginia Tech.

CAREER	STA	TISTI	cs		Tota			3-Pc	int		Free	Throw	s		Rebo	ounds							Sco	ing	
Year	GP	GS	Min	Avg	FG	FGA	Pct	FG	FGA	Pct	FT	FTA	Pct	Off	Def	Tot	Avg	PF	F0	Ast	TO	Blk	Stl	Pts	Avg
2016-17*	31	17	771	24.9	125	291	.430	38	108	.352	49	63	.778	12	55	67	2.2	41	0	27	48	8	24	337	10.9
2017-18*	32	8	592	18.5	90	213	.423	34	102	.333	42	56	.750	12	50	62	1.9	34	0	11	26	1	11	256	8.0
2018-19	DN	ΙP																							
2019-20	1	1	24	24.0	5	13	.385	2	5	.400	0	0	.000	0	2	2	2.0	2	0	1	2	0	1	12	12.0
TOTAL	64	26	1387	21.7	220	517	.426	74	215	.344	91	119	.764	24	107	131	2.0	77	0	39	76	9	36	605	9.5
* - at Uni	versi	ty of	Oklaho	ma																					

2016-17 (at Oklahoma) osition P R

McGUSTY CAREER / SEASON HIGHS (Includes two years at University of Oklahoma)

Career: 22*, at Kansas, 2/19/18 Season: 12, vs. Louisville, 11/5/19 12, vs. Louisville, 11/5/19

Rebounds

Career: 7[^], vs. TCU, 3/8/17 Season: 2, vs. Louisville, 11/5/19 2, vs. Louisville, 11/5/19 ACC:

Assists

Career: 3*, at TCU, 1/3/17 Season: 1, vs. Louisville, 11/5/19 ACC: 1, vs. Louisville, 11/5/19

Steals

Career: 5, vs. Texas, 2/14/17 Season: 1, vs. Louisville, 11/5/19 1, vs. Louisville, 11/5/19

Blocked Shots

Career: 2, vs. Northern Colorado, 11/29/16

Season: N/A ACC: N/A Field Goals Made

Career: 9*, at Kansas, 2/9/18 Season: 5, vs. Louisville, 11/5/19 5, vs. Louisville, 11/5/19

Field Goal Attempts

Career: 17, at Kansas, 2/27/17 Season: 13, vs. Louisville, 11/5/19 13, vs. Louisville, 11/5/19

Free Throws Made

Career: 8, at Kansas State, 1/7/17 Season: N/A

ACC: Free Throw Attempts

Career: 9, at Kansas State, 1/7/17

Season: N/A

3-Point Field Goals Made

Career: 4*, vs. Iowa State, 3/2/18 Season: 2, vs. Louisville, 11/5/19 ACC: 2, vs. Louisville, 11/5/19

3-Point Field Goal Attempts

Career: 8. at Kansas, 2/9/18 Season: 5, vs. Louisville, 11/5/19 5, vs. Louisville, 11/5/19

Minutes

Career: 44. vs. Iowa State. 1/21/17 Season: 24, vs. Louisville, 11/5/19 24, vs. Louisville, 11/5/19

Recorded more than once with most recent listed

A Big 12 Tournament





RODNEY MILLER, JR.

REDSHIRT JUNIOR | CENTER | 7-0 | 238

Laurelton, N.Y. | Oak Hill Academy (Va.)

- Expected to have a strong season as one of the most improved players in the ACC
- Back-to-the-basket game is extremely fundamental
- Both left and right jump hooks are very difficult to quard
- In Miami's season opener against No. 5 Louisville (11/5), earned his first collegiate start and set career highs in points (six), rebounds (nine) and minutes (20), as well as field goals made (three) and attempted (five)

As a Junior (2018-19): Redshirted and did not compete.

2019-20	_	_
Opposition	P	R
Louisville	6	9
Florida Atlantic	-	-
at UCF	-	-
Quinnipiac	-	-
vs. Missouri State	-	-
vs. TBD	-	-
vs. TBD	-	-
at Illinois	-	-
Alabama A&M	-	-
vs. Temple	-	-
Coppin State	-	-
at Clemson	-	-
Duke	-	-
at Louisville	-	-
Pittsburgh	-	-
at NC State	-	-
Florida State	-	-
at Duke	-	-
at North Carolina	-	-
Virginia Tech	-	-
at Pittsburgh	-	-
NC State	-	-
at Florida State	-	-
Boston College	-	-
Wake Forest	-	-
at Virginia Tech	-	-
at Notre Dame	-	-
at Georgia Tech	-	-
Virginia	-	-

0047.40			
2017-18 Opposition	Р	R	A
Gardner-Webb	0	1	0
Navy	4	0	0
Florida A&M	2	1	0
vs. La Salle	0	0	0
North Florida	U	U	U
at Minnesota			
vs. Princeton	2	0	0
Boston University	-	-	
at George Washington			
at Hawai'i			
vs. New Mexico State	0	1	0
vs. Middle Tennessee	2	'n	0
at Pittsburgh	0	0	0
at Georgia Tech	0	0	0
Florida State	-	-	
at Clemson			
Duke			
at NC State			
Louisville	_	_	
at Florida State	_	_	
Pittsburgh	_	_	
at Virginia Tech	2	3	0
Wake Forest	1	0	0
at Boston College	Ó	0	0
Virginia	-	-	
Syracuse	_	_	
at Notre Dame	0	0	0
Boston College	-	-	
at North Carolina	_	_	
Virginia Tech	2	0	0
vs. North Carolina	3	1	0
vs. Loyola Chicago	-	-	-

2016-17	_		
Opposition	<i>P</i> 5	R	1
Western Carolina at North Florida	4	2	
at North Florida Penn	2	0	
. Stanford	_	U	
	-	-	
rs. Iowa State	0	- 0	
	0	0	
Rutgers	U	U	
vs. Wofford	0	2	
South Carolina State	0	0	
Florida Atlantic	U	U	
George Washington	-	-	
Columbia	0	0	
NC State	0	0	
at Syracuse	U	U	
Notre Dame	-	-	
at Pittsburgh	0	0	
at Wake Forest	1	0	
at Duke	-	-	
Boston College	-	-	
North Carolina	-	-	
Florida State	0	0	
at NC State	-	-	
Virginia Tech	-	-	
at Louisville	0	0	
Georgia Tech	-	-	
Clemson	-	-	
at Virginia	-	-	
Duke	-	-	
at Virginia Tech	-	-	
at Florida State	-	-	
vs. Syracuse	-	-	
vs. North Carolina	2	1	
vs. Michigan State	0	1	

MILLER, JR. CAREER / SEASON HIGHS	
Points	
Career: 6, vs. Louisville, 11/5/19	
Season: 6, vs. Louisville, 11/5/19	
ACC: 2*, vs. Virginia Tech, 3/3/18	
Rebounds	
Career: 9, vs. Louisville, 11/5/19	
Season: 9, vs. Louisville, 11/5/19	
ACC: 9. vs. Louisville, 11/5/19	

Assists Career: N/A Season: N/A ACC:

Steals Career: N/A Season: N/A ACC: **Blocked Shots**

Career: 1*, at Virginia Tech, 2/3/18

Season: N/A ACC: 1*, at Virginia Tech, 2/3/18 Field Goals Made

Career: 3, vs. Louisville, 11/5/19 Season: 3, vs. Louisville, 11/5/19 ACC: 3, vs. Louisville, 11/5/19

Field Goal Attempts Career: 5, vs. Louisville, 11/5/19 Season: 5, vs. Louisville, 11/5/19 ACC: 5, vs. Louisville, 11/5/19

Free Throws Made Career: 3, vs. Western Carolina, 11/11/16

Season: N/A 1, vs. Wake Forest, 2/7/18 ACC: Free Throw Attempts

Career: 6, vs. Western Carolina, 11/11/16 Season: 2, vs. Louisville, 11/5/19 2*, vs. Louisville, 11/5/19 3-Point Field Goals Made

Career: N/A Season: N/A

3-Point Field Goal Attempts

Career: N/A Season: N/A ACC: N/A Minutes

Career: 20, vs. Louisville, 11/5/19 Season: 20, vs. Louisville, 11/5/19 20, vs. Louisville, 11/5/19

* Recorded more than once with most recent listed

As a Sophomore (2017-18): Played in 15 games off bench, including seven in ACC play ... Averaged 1.1 points and 0.5 rebounds per game ... Scored four points in five minutes of action against Navy (11/12) ... Played season-high six minutes against Middle Tennessee (12/25) ... Scored two points and matched career high with three rebounds at Virginia Tech (2/3) ... Recorded three points in five minutes of action in ACC tournament against North Carolina (3/8).

As a Freshman (2016-17): Played 15 games ... Averaged 0.9 points, 0.6 rebounds, 0.1 blocks in 3.8 minutes per game ... Totaled 14 points, nine rebounds and one block in 57 minutes ... Hit 45.5 percent (5-11) from the field, and 44.4 percent (4-9) at the line ... Season highs: 5 points vs. Western Carolina, 11/11; 3 rebounds at North Florida, 11/16; 1 blocked shot vs. NC State, 12/31; 11 minutes at North Florida, 11/16 ... Played in six ACC games ... In ACC play, totaled one point in 10 minutes.

High School: Consensus four-star recruit, ranked No. 90 overall by Scout.com and No. 96 by 247.com ... As a center, was ranked No. 15 by ESPN and No. 17 by Scout.com ... Has a

7-foot-1-inch wingspan ... In 2014 participated in the Nike Elite 100 ... Played AAU ball for the NY Lightning ... Played freshman season at St. Benedict's (N.J.) ... On Oak Hill's Honor Court, a leadership committee where student members are chosen by the administration for their citizenship and sound ethical and moral judgment ... Also played baseball and water polo in school.

Personal: Born Dec. 29, 1996 ... Parents are Rodney, Sr., and Maria ... Has a sister, Sasha ... Majoring in sport administration ... Started playing basketball at age 11 and first dunk was at age 12, in the Rucker League.

CAREER	STAT	ISTIC	s		Total			3-Po	int		Free	Throws	6		Rebo	ounds							Scor	ing	
Year	GP	GS	Min	Avg	FG	FGA	Pct	FG	FGA	Pct	FT	FTA	Pct	Off	Def	Tot	Avg	PF	FO	Ast	TO	Blk	StI	Pts	Avg
2016-17	15	0	57	3.8	5	11	.455	0	0	.000	4	9	.444	4	5	9	0.6	6	0	0	1	1	0	14	0.9
2017-18	15	0	52	3.5	8	14	.571	0	0	.000	2	12	.167	3	4	7	0.5	7	0	0	3	1	0	18	1.2
2018-19	DNF)																							
2019-20	1	1	20	20.0	3	5	.600	0	0	.000	0	2	.000	3	6	9	9.0	3	0	0	1	0	0	6	6.0
TOTAL	31	1	129	4.2	16	30	.533	0	0	.000	6	23	.261	10	15	25	0.8	16	0	0	5	2	0	38	1.2



Keith Stone



REDSHIRT SENIOR | FORWARD | 6-8 | 244

Deerfield Beach, Fla. | Florida | Zion Lutheran

2018-19 (at Florida

- 20-Point Games: Three (zero in 2018-19 at Florida)
- 10-Point Games: 19 (three in 2018-19 at Florida)
- 10-Rebound Games: One (zero in 2018-19 at Florida)
- A consistent threat from
- Has the ability to switch all screens and guard smaller
- Expected to give Miami a big lift when healthy and able to
- Wore No. 25 his final three vears at Florida after wearing No. 23 during his redshirt season in 2015-16
- On 1/28/17, helped Florida to an 84-52 road win over current Miami teammate Kameron McGusty when he was at Oklahoma
- Also helped the Gators to a 66-60 victory in Newark, N.J.,

of the NCAA Tournament.

over current Miami teammate Nysier Brooks on 12/9/18 when

- Twice competed against Miami while at Florida, the first

during his redshirt year when the Gators lost, 66-55, on

Brooks was at Cincinnati

Opposition
at Florida State
Charleston Southern La Salle vs. Oklahoma
vs. Stanford
vs. Butler
North Florida
vs. West Virginia
Michigan State vs. FGCU at Arkansas at Mississippi State at Georgia Texas A&M at TCU Ole Miss at Aubum at Tennessee Vanderbilt at Alabama at LSU Missouri at Vanderbilt Georgia LSU

12/8/15 and the second in a 65-56 victory on 11/27/16 in Orlando, Fla., a game in which he logged his first double-digit point total (15)

Oppositio vs. FGCU vs. Mercer Oppositio . North Florida vs. St. Bonaventure New Hampshire vs. Stanford vs. Gonzaga vs. Duke Florida State vs. Belmont vs. Seton Hall vs. Gonzaga vs. Miami Loyola Chicago vs. Cincinnati at North Florida vs. Duke at Florida State vs. Clemson James Madison Incarnate Word Vanderbilt vs. Charlotte Arkansas-Little Rock at Arkansas at Texas A&M Ole Miss at Missouri 13 10 23 7 Mississippi State at Ole Miss Georgia at South Carolina at Kentucky at Oklahoma Missouri Kentucky at Georgia at Georgia Alabama LSU at South Carolina Texas A&M Georgia at Vanderbilt at Tennessee South Carolina at Kentucky at Alabama Kentucky Arkansas at Vanderbilt vs. Arkansas vs. Vanderbilt vs. St. Bonaventure vs. East Tenn. State . Virginia

2017-18 (at Florida

2016-17 (at Florida)

STONE CAREER / SEASON HIGHS (Recorded at University of Florida)

23, at Ole Miss, 1/13/18 Career:

Season: N/A N/A Rebounds

Career: 10!, vs. Texas Tech, 3/17/18

Season: N/A Assists

Career: 3*, vs. Gardner-Webb, 11/3/17

Season: N/A ACC: N/A Steals

Career: 3~*, vs. West Virginia, 12/4/18

Season: N/A ACC: **Blocked Shots**

Career: 3!*, vs. St. Bonaventure, 3/15/18

Season: N/A N/A ACC: Field Goals Made

Career: 8[^], vs. Arkansas, 3/9/18 Season: N/A

N/A

Field Goal Attempts Career: 14, at Texas A&M, 1/2/18

Season: N/A ACC: N/A Free Throws Made

Career: 13, at Ole Miss, 1/13/18

Season: N/A ACC: N/A

Free Throw Attempts Career: 18, at Ole Miss, 1/13/18

Season: N/A

3-Point Field Goals Made Career: 8^{*}, vs. Arkansas, 3/9/18

Season: N/A

3-Point Field Goal Attempts

Career: 6*, vs. Tennessee, 2/21/18 Season: N/A

Minutes

Career: 35, at Ole Miss, 1/13/18

Season: N/A ACC:

* Recorded more than once with most recent listed

~ Regular season game at neutral site

I NCAA Tournament

^ SEC Tournament

Opposition Florida Atlantic at UCF at UCF Quinnipiac vs. Missouri State vs. TBD vs. TBD at Illinois Alabama A&M vs. Temple Coppin State at Clemson Duke at Louisville Pittsburgh at NC State Florida State at Duke at North Carolina at Pittsburgh NC State at Florida State Boston College Wake Forest at Georgia Tech Virginia Syracuse

vs. Arkansas vs. LSU vs. Auburn vs. Nevada vs. Michigan

vs. South Carolina

in nine minutes in the aforementioned game against Georgia ... Gators went 20-16 (9-9 SEC) and advanced to the NCAA Tournament Round of 32. As a Redshirt Sophomore at Florida (2017-18): Averaged 8.8 points and 4.3 rebounds per game, starting 26 games and appearing in all 34 .. Scored 20-plus points three times ... Scored a then-career-high 18 points and set new career highs in made field goals (seven) and 3-pointers (four) in a win at No. 11 Texas A&M (1/2) ... Tallied a career-high 23 points at Ole Miss (1/13) and shot 13-of-18 from the line, good for the most attempts by a Gator since Joakim Noah (22) in 2006 ... Led the team with 22 points in the SEC Tournament game against Arkansas (3/9) ... Posted his first

As a Redshirt Junior at Florida (2018-19): Averaged 6.1 points and 3.9 rebounds in 17 games with 13 starts ... Suffered a season-ending right knee

injury at Georgia (1/19) ... Scored in double figures three times in non-conference play ... Posted nine points and eight boards in the victory over West

Virginia (12/4) in the Jimmy V Classic at Madison Square Garden ... Logged a season-high 12 points in a win at Butler (12/29) ... Scored eight points

As a Redshirt Freshman at Florida (2016-17): Averaged 3.6 points and 2.2 rebounds in 34 appearances, all off the bench ... Tallied 15 points and eight rebounds against Miami (11/27) at the AdvoCare Invitational ... Led the team with 14 points in a win at Alabama (1/10) ... Scored 17 points in a victory at Georgia (1/14), including making a go-ahead 3-pointer in overtime to give Florida the lead for good ... Helped the Gators go 27-9 (14-4 SEC) and reach the NCAA Tournament Elite Eight.

10-rebound game versus Texas Tech (3/17) in the NCAA Tournament Round of 32 ... Helped the team finish 21-13 (11-7) and make the second round

As a Freshman at Florida (2015-16): Redshirted and did not compete ... Gators finished 21-15 (9-9 SEC) and made the NIT quarterfinals.

High School: Graduated from Zion Lutheran ... Considered a four-star recruit by both ESPN and Rivals, as well as a three-star prospect by 247Sports .. Ranked No. 82 nationally, including seventh in the state and No. 13 nationally by ESPN ... Tabbed No. 94 overall by Rivals and No. 148 by 247Sports, placing No. 82 on the latter's composite list ... Named an FACA 2A All-State honoree as a senior ... Led his team to a 20-8 mark and an appearance in the 2A regional semifinals that year.

Personal: Full name is Keith Martin Stone ... Nicknames are K-Stone and K-Smooth ... Born Aug. 25, 1997 ... Parents are William Stone and Julia Nero ... Has an older brother, Jeremy, and a older sister, Kira ... Wears No. 4 because it was his number his last year of AAU basketball and as a dedication to someone close to him ... Graduated from the University of Florida in May 2018 and pursuing a master's degree in liberal arts at Miami ... Favorite athletes are Carmelo Anthony and Jamal Mashburn ... Best sports memory is hitting a game winner against Ocala High School ... Chose Miami because it is close to home and he loved both the staff and the players ... Committed to Miami over Arizona, Arkansas, Maryland, Nevada, USC and others.

CAREER	STAT	ISTIC	cs		Total			3-Po	int		Free	Throws	s		Rebo	unds							Sco	ring	
Year	GP	GS	Min	Avg	FG	FGA	Pct	FG	FGA	Pct	FT	FTA	Pct	Off	Def	Tot	Avg	PF	FO	Ast	TO	Blk	StI	Pts	Avg
2015-16*	DNF)																							
2016-17*	34	0	410	12.1	44	104	.423	15	46	.326	20	31	.645	29	45	74	2.2	46	1	18	23	7	11	123	3.6
2017-18*	34	26	817	24.0	98	224	.438	39	92	.424	65	90	.722	53	94	147	4.3	91	1	24	46	29	20	300	8.8
2018-19*	17	13	326	19.2	34	87	.391	15	37	.405	20	33	.606	21	46	67	3.9	34	0	10	24	9	14	103	6.1
2019-20																									
TOTAL	85	39	1553	18.3	176	415	.424	69	175	.394	105	154	.682	103	185	288	3.4	171	2	52	93	45	45	526	6.2
* - at Uni	versit	y of F	lorida																						



DEJAN "DJ" VASILJEVIC

Senior | Guard | 6-3 | 190

Melbourne, Australia | Rangitoto College

- 20-Point Games: Six (four in 2018-19)

- 10-Point Games: 43 (21 in 2018-19)

- 10-Rebound Games: One (one in 2018-19)

- Five-Assist Games: One (one in 2018-19)

- Double-Doubles: One (one in 2018-19)

- Considered by Jim Larrañaga to be one of the best 3-point shooters he has coached

Long-range shooting

variety of layups

ability is his most consistent asset, but

- Wore No. 4 as a freshman in 2016-17

league and the first since Malcolm Grant in 2010-11

Opposition Louisville Florida Atlantic at UCF Quinnipiac vs. Missouri State vs. TBD vs. TBD at Illinois Alabama A&M vs. Temple Coppin State at Clemson Duke at UCF at Louisville Pittsburgh at NC State Florida State at Duke at North Carolina at Pittsburgh NC State at Florida State Boston College Wake Forest at Georgia Tech

Opposition
Lehigh
Stephen F. Austin Bethune-Cookman 20 17 10 13 Houston Baptist Florida Atlantic Campbell NC State 6 19 at Louisville at Florida State Wake Forest North Carolina at Syracuse Florida State /irginia Tech at Virginia Notre Dame at North Carolina Clemson 10 7 3 at Boston College 5 6 5 4 6 13

2017-18 Opposition Gardner-Webb Navy Florida A&M 15 vs. La Salle North Florida at Minnesota vs. Princeton
Boston University
at George Washington 20 vs. New Mexico State vs. Middle Tennessee at Pittsburgh at Georgia Tech Florida State at Clemson Duke at NC State Louisville at Florida State 8 14 at Virginia Tech Wake Forest at Boston College Virginia Syracuse at Notre Dame at North Carolina 10

Penn vs. Stanford vs. Iowa State vs. Florida Rutgers vs. Wofford South Carolina State Florida Atlantic George Washington Columbia NC State at Syracuse Notre Dame at Pittsburgh at Wake Forest at Duke Boston College North Carolina Florida State at NC State Virginia Tech at Louisville Georgia Tech at Virginia Duke at Virginia Tech at Florida State vs. Syracuse vs. North Carolina vs. Michigan State

2016-17

VASILJEVIC CAREER / SEASON HIGHS

Career: 22, vs. Clemson, 2/13/19 Season: 16, vs. Louisville, 11/5/19 ACC: 22, vs. Clemson, 2/13/19

Rebounds

Career: 10, vs. Notre Dame, 2/6/19 Season: 4, vs. Louisville, 11/5/19 10, vs. Notre Dame, 2/6/19

Career: 5~, vs. Seton Hall, 11/25/18 Season: 3, vs. Louisville, 11/5/19 4*, vs. Georgia Tech, 2/23/19

Steals

Career: 4, vs. Pittsburgh, 3/5/19

Season: N/A

4, vs. Pittsburgh, 3/5/19

Blocked Shots

Career: 1*, vs. Clemson, 2/13/19

Season: N/A

1, vs. Clemson, 2/13/19

Field Goals Made

Career: 8+, vs. Wake Forest, 3/12/19 Season: 6, vs. Louisville, 11/5/19 ACC: 7*, vs. Georgia Tech, 2/23/19

Field Goal Attempts

Career: 15*, at Wake Forest, 2/26/19 Season: 10, vs. Louisville, 11/5/19 ACC: 15*, at Wake Forest, 2/26/19

Free Throws Made

Career: 6, vs. Bethune-Cookman, 11/17/18

Season: N/A

ACC: 3*, vs. Clemson, 2/13/19

Free Throw Attempts

Career: 6, vs. Bethune-Cookman, 11/17/18

Season: N/A

4, vs. NC State, 1/3/19

3-Point Field Goals Made Career: 6*, at Florida State, 1/27/18 Season: 4, vs. Louisville, 11/5/19 6*, at Florida State, 1/27/18

3-Point Field Goal Attempts Career: 12, at Syracuse, 1/4/17 Season: 7, vs. Louisville, 11/5/19 12, at Syracuse, 1/4/17

Minutes

Career: 40+*, vs. Virginia Tech, 3/13/19 Season: 32, vs. Louisville, 11/5/19 40, at North Carolina, 2/9/19

- * Recorded more than once with most recent listed
- ~ Regular season game at neutral site
- + ACC Tournament

is also very effective getting in the paint and then making runners, floaters and a

vs. La Salle
vs. Fresno State
vs. Seton Hall
Rutgers
vs. Yale
at Penn
Houston Bantist Georgia Tech at Wake Forest at Duke 0 0 Pittsburgh at Virginia Tech vs. Wake Forest vs. Virginia Tech

Opposition Western Carolina at North Florida vs. Loyola Chicago

As a Junior (2018-19): Played in all 32 games, with 25 starts ... Finished sixth in ACC in 3-point field goals made (2.53/game) ... Hit three or more 3-pointers in 16 games ... Had streak of 33 consecutive games with at least one 3-pointer made snapped on Feb. 2 at Virginia (at the time, was longest active streak in ACC, third-longest in program history and 20th-longest in ACC history) ... Placed No. 21 in the ACC in minutes per game (32.0) ... Hit four 3-pointers and scored 16 points in season opener against Lehigh (11/9) ... Averaged 11.7 ppg and 5.7 rpg in three games at Wooden Legacy ... Hit season-high five 3-pointers and scored 19 points at Louisville (1/6) ... Recorded first-career double-double with 15 points and 10 rebounds against Notre Dame (2/6) ... Scored career-high 22 points in win over Clemson (2/13) and hit his first five 3-point attempts to start the second half ... Posted 21 points, including five 3-pointers, against Georgia Tech (2/23) ... Scored 21 points against Wake Forest (3/12) and 17 versus Virginia Tech (3/13) in ACC Tournament, finishing 8-of-17 overall from 3-point range ... Played all 40 minutes for first time in career in the contest against the Hokies.

- Led the ACC with a 41.1 percent 3-point mark in 2017-18, becoming the fifth Hurricane to pace the

- Ranks seventh all-time at Miami with 203 made 3-pointers and places sixth with 537 attempts

As a Sophomore (2017-18): All-ACC Academic Team

Played in all 32 games, with 20 starts ... Averaged 9.0 points and 2.5 rebounds per game ... Led ACC in 3-point FG percentage at 41.1 percent (67-163) ... Led team in 3-point field goals (67) ... Hit at least one 3-pointer in 29 of 32 games, including 20 games with two or more ... Hit at least one 3-pointer in 13 straight games to end season ... Connected 32-of-66 3-point attempts over last 11 games of season (.485) ... Made first college start in 2017-18 season opener against Gardner-Webb after coming off bench in all 33 games his freshman year ... After tough shooting night in opener, bounced back to score 16 points against Navy and 15 against Florida A&M ... Hit 3-of-5 from 3-point range and scored 11 points in win at No. 12 Minnesota (11/29) ... Scored career-high 20 points and hit 5-of-7 3-pointers in win over Princeton (12/2) ... Recorded 15 points and hit 3-of-6 3-pointers in win over Boston U. (12/5) ... Averaged 11.3 points and 4.3 rebounds in three games at Diamond Head Classic ... Hit six 3-pointers (five in second half) and matched career high with 20 points at Florida State (1/27) ... Scored 14 points, including nine in the first 5:26, in win at Virginia Tech (2/3) ... Scored 17 points at Boston College, including 11 of Miami's first 16 points

DEJAN "DJ" VASILJEVIC



(2/10) ... Perfect from field in win at UNC: 4-4 FG, 2-2 3FG, 10 points (2/27) ... Scored team-high 16 points, including 4-6 from 3-point range, in win over Virginia Tech (3/3) ... Hit 4-of-5 field-goal attempts and scored nine points with five rebounds in NCAA Tournament against Loyola Chicago (3/15).

As a Freshman (2016-17):

Miami Record Book Listings: Freshman – Season (since 2004-05): No. 1 3-point field goals made (51), No. 1 3-point field goals attempted (146), No. 5 3-point field goal percentage (34.9% / 51-146).

Freshman – Game (since 2004-05): T-No. 1 3-point field goals made (6), T-No. 1 3-point field goal attempts (12), No. 3 3-point field goal attempts (11).

Season: Played in all 33 games ... Averaged 6.0 points, 1.3 rebounds, 0.5 assists, 0.3 steals in 17.5 minutes per game ... Totaled 197 points, 44 rebounds, 15 assists, 11 steals in 577 minutes ... Hit 35.7 percent (65-182) from the field, 34.9 percent (51-146) from three and 80.0 percent (16-20) at the line ... Led or tied for team high in scoring once and steals twice ... Scored in double digits in eight games ... Notched 3-pointer in 26 outings ... Hit multiple 3-pointers in 13 games ... Multiple assists twice ... Season highs: 18 points at Syracuse, 1/4; 4 rebounds at Virginia, 2/20; 2 assists, twice; 1 steal, 10 times; 1 blocked shot vs. Stanford, 11/24; 29 minutes at Virginia, 2/20 ... Played in all 18 ACC games ... In ACC play averaged 5.3 points, 1.4 rebounds, 0.2 assists, 0.2 steals in 16.7 minutes ... In ACC play totaled 96 points, 25 rebounds, 4 assists and 4 steals in 301 minutes ... Connected on 34.4 percent (32-93) from the field, 33.3 percent (26-78) from three and 60.0 percent (6-10) at the line ... In two ACC Tournament games, averaged 9.5 points, 1.0 rebounds, 1.0 assists and 1.0 steals in 20.5 minutes per game ... Shot 6-18 from the field, 4-14 from three and 3-3 at the line ... In one NCAA Tournament game, had two points, two rebounds, one assist and one steal in 16 minutes ... Hit 1-3 from the field.

High School: Experience of playing in FIBA World Championships ... At 2015 FIBA U19 World Championships in Greece, averaged 13.3 points, 3.1 rebounds and 1.0 assists per game ... At 2014 FIBA U18 Oceania Championships, averaged of 12.6 points, 4.6 rebounds and 4.2 assists per game ... All-tournament team at the 2014 U17s, where he averaged 17.4 points, 6.6 rebounds and 1.3 assists per game and led team to silver medal ... Leading scorer at the 2013 FIBA Oceania U16 Championships, putting up 19.3 points, 3.7 rebounds and 1.0 assists per game ... Won national title with Victorian U18s team ... Captain of the U17 Australian team ... Played in the 2015 Basketball Without Borders Camp ... Participated in adidas Nations Tournament in Los Angeles ... Played at the Australian Institute of Sport (AIS) ... Played in U20 National Championships in Ipswich, averaging 16.3 points, 3.9 rebounds and 1.9 assists, hitting 48 percent of his shots, while notching 20-plus points in three games, with a high of 25 in his first outing.

Personal: Name is pronounced Day-On Vuh-SEE-Luh-Vitch ... Goes by DJ ... Born April 26, 1997 in Calgary, Alberta, Canada, but moved to Melbourne, Australia, at age six ... Of Serbian descent ... Parents are Todor and Danijela Vasiljevic ... Both parents played semi-pro handball ... Has a younger sister, Ivana ... Started playing basketball at age 12 ... Shaping his game into the mold of Croatian scoring legend, Drazen Petrovic ... Chose to attend Miami over offers from LSU, Louisville and Stanford, among others ... Graduated in May 2019 after majoring in management and minoring in economics ... Enrolled in Miami's graduate sport administration program.

CAREER	STAT	ISTIC	s		Total			3-Po	int		Free	Throws	3		Rebo	ounds							Sco	ring	
Year	GP	GS	Min	Avg	FG	FGA	Pct	FG	FGA	Pct	FT	FTA	Pct	Off	Def	Tot	Avg	PF	FΟ	Ast	TO	Blk	StI	Pts	Avg
2016-17	33	0	577	17.5	65	182	.357	51	146	.349	16	20	.800	5	39	44	1.3	31	0	15	13	1	11	197	6.0
2017-18	32	20	731	22.8	104	231	.450	67	163	.411	14	16	.875	15	65	80	2.5	49	0	14	16	2	13	289	9.0
2018-19	32	25	1024	32.0	125	312	.401	81	221	.367	45	49	.918	33	111	144	4.5	50	0	37	27	1	22	376	11.8
2019-20	1	1	32	32.0	6	10	.600	4	7	.571	0	0	.000	0	4	4	4.0	0	0	3	0	0	0	16	16.0
TOTAL	98	46	2364	24.1	300	735	.408	203	537	.378	75	85	.882	53	219	272	2.8	130	0	69	56	4	46	878	9.0





SAM WAARDENBURG

#21

REDSHIRT JUNIOR | FORWARD | 6-10 | 215

Auckland, New Zealand | Rangitoto College

- 10-Point Games: Seven (six in 2018-19)
- Has the potential to be Miami's best defender and is both bigger and stronger than he was the past two seasons
- A quality 3-point shooter who can also drive to the rim and finish strong
- Only men's basketball player from New Zealand in the ACC

Opposition Florida Atlantic at UCF at UCF Quinnipiac vs. Missouri State vs. TBD vs. TBD at Illinois Alabama A&M vs. Temple Coppin State at Clemson Duke at Louisville Pittsburgh at NC State Florida State at Duke at North Carolina Virginia Tech at Pittsburgh NC State at Florida State Boston College Wake Forest at Virginia Tech at Notre Dame at Georgia Tech

2018-19 Opposition Lehigh Bethune-Cookman vs. La Salle
vs. Fresno State
vs. Seton Hall
Rutgers
vs. Yale
at Penn
Houston Bantist Houston Baptist Florida Atlantic Campbell NC State at Louisville at Florida State Wake Forest North Carolina at Syracuse Florida State Virginia Tech 10 at Virginia Notre Dame at North Carolina Clemson at Boston College Georgia Tech at Wake Forest at Duke Pittsburgh at Virginia Tech vs. Wake Forest vs. Virginia Tech

Opposition R Navy Florida A&M vs. La Salle North Florida at Minnesota vs. Princeton Boston University at George Washington at Hawai'i vs. New Mexico State vs. Middle Tennessee at Pittsburgh at Georgia Tech Florida State at Clemson Duke at NC State Louisville at Florida State Pittsburgh at Virginia Tech Wake Forest at Boston College Virginia Syracuse at Notre Dame Boston College at North Carolina Virginia Tech vs. North Carolina vs. Loyola Chicago

WAARDENBURG CAREER / SEASON HIGHS

14, at Penn, 12/4/18 Season: 2, vs. Louisville, 11/5/19 ACC: 13, vs. Florida State, 1/27/19

Rebounds

Career: 9, vs. Wake Forest, 1/12/19 Season: 4, vs. Louisville, 11/5/19 9, vs. Wake Forest, 1/12/19

Assists

Career: 5, vs. Stephen F. Austin, 11/13/18 Season: 1, vs. Louisville, 11/5/19 4, at North Carolina, 2/27/18

Steals

Career: 3, at Boston College, 2/10/18

Season: N/A

3, at Boston College, 2/10/18

Blocked Shots

Career: 2*, vs. Louisville, 11/5/19 Season: 2*, vs. Louisville, 11/5/19 ACC: 2*, vs. Louisville, 11/5/19

Field Goals Made

Career: 4*, at Virginia, 2/2/19 Season: 1, vs. Louisville, 11/5/19 ACC: 4*, at Virginia, 2/2/19

Field Goal Attempts

Career: 10~, vs. La Salle, 11/22/18 Season: 3, vs. Louisville, 11/5/19 ACC: 9, at Virginia, 2/2/19

Free Throws Made

Career: 4*, vs. Virginia Tech, 1/30/19 Season: N/A

ACC: 4*, vs. Virginia Tech, 1/30/19

Free Throw Attempts

Career: 5~, vs. Fresno State, 11/23/18 Season: N/A

4*, vs. Clemson, 2/13/19

3-Point Field Goals Made Career: 3, vs. Wake Forest, 2/7/18

Season: N/A

3, vs. Wake Forest, 2/7/18

3-Point Field Goal Attempts Career: 4*, vs. Georgia Tech, 2/23/19

Season: N/A

4*, vs. Georgia Tech, 2/23/19

Minutes

Career: 37, at Penn, 12/4/18 Season: 23, vs. Louisville, 11/5/19

36, at Virginia, 2/2/19

* Recorded more than once with most recent listed

~ Regular season game at neutral site

As a Redshirt Sophomore (2018-19): Played in all 32 games, with 11 starts ... Scored 10 points on perfect shooting (3-3 FG, 2-2 3FG, 2-2 FT) at Boston College (2/17) ... Scored 10 points in 36 minutes at Virginia (2/2) ... Recorded nine points in 30 minutes against Virginia Tech (1/30) ... Scored 13 points on 4-for-4 shooting against Florida State (1/27) ... Grabbed career-high nine rebounds and added six points and three assists in 26 minutes against Wake Forest (1/12) ... Recorded eight

rebounds at Louisville (1/6) ... Scored career-high 14 points in 37 minutes at Penn (12/4) ... Averaged 7.0 ppg and 4.3 rpg in three games at Wooden Legacy ... Made first-career start and scored 11 points with career-high five rebounds in career-high 28 minutes in season opener against Lehigh (11/9).

As a Redshirt Freshman (2017-18): Played in 21 games off bench, including each of last 15 contests ... Averaged 3.3 points and 2.8 rebounds per game ... Shot 43.8 percent (14-32) from 3-point range ... Averaged 16.7 minutes per game in conference play ... Did not play in first three games of season (back) ... Made solid Miami debut with seven points and two rebounds in 12 minutes of action vs. La Salle (11/22) ... Scored nine points and added six rebounds against North Florida (11/25) ... Saw first action in ACC play in final minute of first half at NC State (1/21) ... Played 13 minutes off bench against Louisville and recorded career-high seven rebounds (1/24) ... Hit three straight 3-pointers in second half and scored career-high 12 points in win over Wake Forest (2/7) ... Nailed pair of 3-pointers and racked up three steals at Boston College (2/10) ... Played season-high 23 minutes and pulled down six rebounds in comeback

win over Boston College (2/24).

As a Freshman (2016-17): Enrolled at Miami at the semester break ... Did not compete and redshirted.

High School: Won tournament MVP honors when he helped Rangitoto College win the SAS Secondary Schools National Championship. In the final game, he had 18 points, eight rebounds and four blocks ... Internationally, has represented New Zealand in the FIBA 3x3 U18 World Championship in Kazakhstan ... On the U17 team that won silver at the age-groups FIBA Oceania Championships ... Member of the U16 team that won bronze at the Australian

State Championships ... Played in adidas Nations Tournament in Los Angeles, averaging 13.4 points and 6.4 rebounds in five outings, finishing 7-of-11 from long range in the event and to be named one of the top 10 players of the camp ... Played in the National Basketball Players Association (NBPA) Top 100 High School Basketball Camp in Charlottesville, Va. ... Named the most outstanding player at both the Nike All Asia Camp in Beijing and the Basketball Without Borders Camp in Australia ... Spent time with the Supercity Rangers and the Breakers Academy, which led him to a role as a development player for the SKYCITY Breakers ... Played games in the United States with Harbour Basketball.

Personal: Joins Hurricanes DJ Vasiljevic and Deng Gak, both of Australia, as the third player from the Australasia region of the South Pacific ... Majoring in geography with a minor in sociology ... Chose Miami over from Virginia, SMU and Utah.

CAREER	STAT	ISTIC	cs		Tota	l		3-Po	int		Free	Throw	s		Rebo	unds							Sco	ring	
Year	GP	GS	Min	Avg	FG	FGA	Pct	FG	FGA	Pct	FT	FTA	Pct	Off	Def	Tot	Avg	PF	FO	Ast	TO	Blk	Stl	Pts	Avg
2016-17	DN)																							
2017-18	21	0	310	14.8	24	58	.414	14	32	.438	7	8	.875	26	33	59	2.8	31	0	17	14	9	10	69	3.3
2018-19	32	11	798	24.9	56	134	.418	19	54	.352	39	52	.750	35	78	113	3.5	71	0	38	37	11	16	170	5.3
2019-20	1	1	23	23.0	1	3	.333	0	0	.000	0	0	.000	4	0	4	4.0	1	0	1	1	2	0	2	2.0
TOTAL	54	12	1131	20.9	81	195	.415	33	86	.384	46	60	.767	65	111	176	3.3	103	0	56	52	22	26	241	4.5





ANTHONY WALKER

Freshman | Forward | 6-9 | 208

#11

Baltimore, Md. | Brewster Academy (N.H.)

- Possesses tremendous long-term potential
- Expected to make an impact as a freshman, but will improve as he gains valuable experience

High School: Graduated from Brewster Academy (N.H.) ... Listed as a four-star prospect by ESPN, as well as a three-star recruit by 247Sports and Rivals ... Tabbed as the No. 33 power forward in the country by both 247Sports and Rivals ... McDonald's All-American Game nominee ... Helped Brewster win the National Prep Championships and a region championship, as well as reach the NEPSAC AAA title game, during his lone year with the team ... Led Perry Hall (Md.) to 4A state crowns, the first two in school history, as a junior and sophomore ... Attended Hope Academy (Ga.) as a freshman and did not play basketball ... Member of multiple high schools honor rolls ... Numerous NBA players have attended Brewster, including Will Barton, Donovan Mitchell, Thomas Robinson and TJ Warren.

2019-20	Р	_	
Opposition Louisville	9	<u>R</u>	<u>A</u> 0
Florida Atlantic	9	Э	U
at UCF	-	-	-
	-	-	-
Quinnipiac	-	-	-
vs. Missouri State	-	-	-
vs. TBD	-	-	-
vs. TBD	-	-	-
at Illinois	-	-	-
Alabama A&M	-	-	-
vs. Temple	-	-	-
Coppin State	-	-	-
at Clemson	-	-	-
Duke	-	-	-
at Louisville	-	-	-
Pittsburgh	-	-	-
at NC State	-	-	-
Florida State	-	-	-
at Duke	-	-	-
at North Carolina	-	-	-
Virginia Tech	-	-	-
at Pittsburgh	-	-	-
NC State	-	-	-
at Florida State	-	-	-
Boston College	-	-	-
Wake Forest	-	-	-
at Virginia Tech	-	-	-
at Notre Dame	-	-	-
at Georgia Tech	-	-	-
Virginia	-	-	-
Syracusa			

Points Career: 9, vs. Louisville, 11/5/19 Season: 9, vs. Louisville, 11/5/19 ACC: 9, vs. Louisville, 11/5/19 Rebounds Career: 5, vs. Louisville, 11/5/19 Season: 5, vs. Louisville, 11/5/19 5, vs. Louisville, 11/5/19 Assists Career: N/A Season: N/A ACC: Steals Career: N/A Season: N/A ACC: **Blocked Shots** Career: N/A Season: N/A ACC: N/A Field Goals Made Career: 3, vs. Louisville, 11/5/19 Season: 3, vs. Louisville, 11/5/19 ACC: 3, vs. Louisville, 11/5/19 Field Goal Attempts Career: 6, vs. Louisville, 11/5/19 Season: 6, vs. Louisville, 11/5/19 ACC: 6, vs. Louisville, 11/5/19 Free Throws Made Career: 2, vs. Louisville, 11/5/19 Season: 2, vs. Louisville, 11/5/19 ACC: 2, vs. Louisville, 11/5/19 Free Throw Attempts Career: 4, vs. Louisville, 11/5/19 Season: 4, vs. Louisville, 11/5/19 ACC: 4, vs. Louisville, 11/5/19 3-Point Field Goals Made Career: 1, vs. Louisville, 11/5/19 Season: 1, vs. Louisville, 11/5/19 ACC: 1, vs. Louisville, 11/5/19
3-Point Field Goal Attempts Career: 2, vs. Louisville, 11/5/19 Season: 2, vs. Louisville, 11/5/19 2, vs. Louisville, 11/5/19 Minutes Career: 18, vs. Louisville, 11/5/19 Season: 18, vs. Louisville, 11/5/19 18, vs. Louisville, 11/5/19

WALKER CAREER / SEASON HIGHS

Personal: Full name is Anthony Edward Walker III ... Born Feb. 9, 2001 ... Parents are Anthony Walker, Jr., and Towanda Hayes ... Has a younger brother, Darius ... Majoring in sociology ... Started playing competitive basketball as a 15-year-old sophomore ... Favorite athlete is Giannis Antetokounmpo ... Best sports memory is making a game-winning shot in the state playoffs as a junior ... Chose Miami because he felt was a great fit both basketball-wise and academically ... Committed to Miami over Kansas, Maryland, Pittsburgh, Seton Hall and VCU.

CAREER	STAT	ISTIC	cs		Total			3-Po	int		Free	Throws	5		Rebo	ounds							Scor	ing	
Year	GP	GS	Min	Avg	FG	FGA	Pct	FG	FGA	Pct	FT	FTA	Pct	Off	Def	Tot	Avg	PF	FO	Ast	TO	Blk	StI	Pts	Avg
2019-20	1	0	18	18.0	3	6	.500	1	2	.500	2	4	.500	3	2	5	5.0	2	0	0	1	0	0	9	9.0
TOTAL	1	0	18	18.0	3	6	.500	1	2	.500	2	4	.500	3	2	5	5.0	2	0	0	1	0	0	9	9.0





ISAIAH WONG

Freshman | Guard | 6-3 | 172



Piscataway, N.J. | Monsignor Bonner (Pa.)

- High-octane scorer who is consistently in attack mode
- Aggressive player at both ends of the court

High School: Graduated from Monsignor Bonner (Pa.) ... Consensus top-90, four-star recruit ... Ranked No. 78 nationally, including No. 12 among point guards, by Rivals ... Tabbed No. 83 in the country and No. 16 among shooting guards by ESPN ... Listed No. 87 overall, including No. 13 among combo guards, by 247Sports, as well as No. 79 nationally in its composite rankings ... McDonald's All-American Game nominee ... Helped Bonner go 22-6 and reach the 4A state finals his senior season, logging 29 points and eight rebounds in the title game ... Averaged 22.0 points and 7.4 rebounds per game, claiming a second straight Philadelphia Catholic League MVP distinction ... Posted 22.3 points and 6.9 boards per game as a junior, winning his first PCL MVP award ... Attended Notre Dame (N.J.) the first two years of his high school tenure ... Won the

Mercer County Tournament title as a freshman ... Notable Bonner alums include former NBA general managers John Nash and Ed Stafanski, La Salle head men's basketball coach Ashley Howard, Villanova head women's basketball coach Harry Perretta, 1973 Heisman Trophy winner John Cappelletti and 12-year NFL veteran Anthony Becht.

Personal: Full name is Isaiah Robert-Johan Wong ... Nickname is Zay ... Born Jan. 28, 2001 ... Parents are Terrence and Lachelle Wong ... Has two older brothers, Brian and Tyler, and a younger brother, Elijah ... Majoring in sport administration ... Favorite athlete is Kobe Bryant ... Best sports memory is making a game-winning shot against Roman Catholic in a league game as a senior ... Chose Miami because he felt it was a great opportunity and he could have a big role ... Committed to Miami over Clemson, Connecticut, Pittsburgh and Villanova.

WONG CAREER / SEASON HIGHS
Points
Career: 2, vs. Louisville, 11/5/19
Season: 2, vs. Louisville, 11/5/19
ACC: 2, vs. Louisville, 11/5/19
Rebounds
Career: 2, vs. Louisville, 11/5/19
Season: 2, vs. Louisville, 11/5/19
ACC: 2, vs. Louisville, 11/5/19
Assists
Career: N/A
Season: N/A
ACC: N/A
Steals
Career: N/A
Season: N/A
ACC: N/A
Blocked Shots
Career: N/A
Season: N/A
ACC: N/A
Field Goals Made
Career: 1, vs. Louisville, 11/5/19
Season: 1, vs. Louisville, 11/5/19
ACC: 1, vs. Louisville, 11/5/19
Field Goal Attempts
Career: 6, vs. Louisville, 11/5/19
Season: 6, vs. Louisville, 11/5/19
ACC: 6, vs. Louisville, 11/5/19
Free Throws Made
Career: N/A
Season: N/A
ACC: N/A
Free Throw Attempts
Career: 2, vs. Louisville, 11/5/19
Season: 2, vs. Louisville, 11/5/19
ACC: 2, vs. Louisville, 11/5/19
3-Point Field Goals Made
Career: N/A
Season: N/A
ACC: N/A
3-Point Field Goal Attempts
Career: 2, vs. Louisville, 11/5/19
Season: 2, vs. Louisville, 11/5/19
ACC: 2, vs. Louisville, 11/5/19
Minutes

Career: 17, vs. Louisville, 11/5/19 Season: 17, vs. Louisville, 11/5/19 ACC: 17, vs. Louisville, 11/5/19

CAREE	R STAT	TISTI(cs		Tota	I		3-Po	int		Free	Throws	3		Rebo	ounds							Sco	ring	
Year	GP	GS	Min	Avg	FG	FGA	Pct	FG	FGA	Pct	FT	FTA	Pct	Off	Def	Tot	Avg	PF	F0	Ast	TO	Blk	StI	Pts	Avg
2019-20	1	0	17	17.0	1	6	.167	0	2	.000	0	2	.000	1	1	2	2.0	0	0	0	2	0	0	2	2.0
TOTAL	1	0	17	17.0	1	6	.167	0	2	.000	0	2	.000	1	1	2	2.0	0	0	0	2	0	0	2	2.0

Official Basketball Box Score -- Game Totals -- Final Statistics Flagler vs Miami (FL)

10/30/19 7:00 p.m. at Coral Gables, Fla. (Watsco Center)

Flagler 65 • 0-0, 0-0 PBC

			Total	3-Ptr		Rel	ooun	ds							
##	Player		FG-FGA	FG-FGA	FT-FTA	Off	Def	Tot	PF	TP	Α	TO	Blk	Stl	Min
14	Damir Hadzic	f	3-11	2-5	0-0	3	1	4	3	8	4	4	2	0	24
00	Damerit Brown	g	4-9	4-8	0-0	1	4	5	1	12	2	1	2	0	32
01	Derrick Ellis Jr.	g	3-6	0-0	2-2	0	5	5	3	8	9	5	0	0	35
02	Allante Pickens	g	3-7	1-5	0-0	0	0	0	0	7	2	2	0	1	24
13	Gedi Juozapaitis	g	5-16	4-11	0-0	2	9	11	4	14	1	4	1	1	33
03	Logan Swackhammer		1-2	0-1	1-1	0	2	2	4	3	1	3	0	0	19
04	Alex Pantelic		1-2	0-1	0-0	0	0	0	0	2	0	1	0	0	2
05	Tyler Collier		0-1	0-0	0-0	1	1	2	2	0	0	0	0	0	6
10	Lawrence Slim		1-2	1-2	0-0	0	1	1	1	3	0	0	0	0	13
15	Chris Metzger		4-6	0-0	0-0	0	4	4	0	8	0	0	0	0	10
30	Luke Magri		0-0	0-0	0-0	0	0	0	0	0	0	0	0	0	2
	Team					1	2	3							
	Totals		25-62	12-33	3-3	8	29	37	18	65	19	20	5	2	200

FG % 1st Half: 10-29 34.5% 2nd half: 15-33 45.5% Game: 25-62 40.3% 3FG % 1st Half: 6-17 35.3% 2nd half: 6-16 37.5% Game: 12-33 36.4% FT % 1st Half: 0-0 0.0% 2nd half: 3-3 100.0 Game: 3-3 100.0

Miami (FL) 86 • 0-0, 0-0 ACC

		_. Total	3-Ptr		Rel	ooun	ıds							
##	Player	FG-FGA	FG-FGA	FT-FTA	Off	Def	Tot	PF	TP	Α	TO	Blk	Stl	Min
21	Sam Waardenburg	0-5	0-4	0-0	2	6	8	1	0	2	1	1	0	23
14	Rodney Miller	8-12	0-0	0-0	1	4	5	0	16	0	1	3	0	19
00	Chris Lykes	1-2	0-0	2-2	0	2	2	0	4	1	1	0	0	12
01	DJ Vasiljevic	4-10	3-8	1-1	0	2	2	0	12	0	1	0	1	33
23	Kameron McGusty	8-13	1-2	3-4	0	2	2	1	20	2	0	0	2	31
02	Isaiah Wong	4-9	0-1	4-5	2	2	4	1	12	1	2	0	2	26
05	Harlond Beverly	5-9	0-0	0-2	1	6	7	3	10	3	0	0	1	18
11	Anthony Walker	3-6	0-1	0-2	1	0	1	0	6	0	0	1	1	17
13	Filippos Gkogkos	0-1	0-0	0-0	1	1	2	0	0	0	0	0	0	2
15	Willie Herenton	1-1	0-0	0-0	0	0	0	0	2	0	0	0	1	2
22	Deng Gak	1-2	0-0	2-4	2	4	6	2	4	1	1	0	0	17
	Team				0	0	0							
	Totals	35-70	4-16	12-20	10	29	39	8	86	10	7	5	8	200

FG % 1st Half: 20-37 54.1% 2nd half: 15-33 45.5% Game: 35-70 50.0% Deadball 3FG % 1st Half: 3-10 30.0% 2nd half: 16.7% Game: 4-16 Rebounds 1-6 25.0% FT % 1st Half: 4-5 80.0% 2nd half: 8-15 53.3% Game: 12-20 60.0%

Officials: Tom Morrissey, Jeff Pon, Lee Cassell

Technical fouls: Flagler-Damerit Brown. Miami (FL)-None.

Attendance: 4662

Score by periods	1st	2nd	Total
Flagler	26	39	65
Miami (FL)	47	39	86

Off 2nd Fast In Points **Paint** Chance Break Bench T/O FLAG 26 7 0 2 16 UM 52 29 11 34

Deadball

Rebounds

0

Official Basketball Box Score -- Game Totals -- Final Statistics #5 Louisville vs Miami

11/05/19 6:30 p.m. at Coral Gables, Fla. (Watsco Center)

#5 Louisville 87 • 1-0, 1-0 ACC

		Total	3-Ptr		Rel	ooun	ıds į							
##	Player	FG-FGA	FG-FGA	FT-FTA	Off	Def	Tot	PF	TP	Α	TO	Blk	Stl	Min
24	Dwayne Sutton f	6-7	0-0	4-6	3	2	5	0	16	1	0	0	2	28
33	Jordan Nwora f	8-16	4-6	3-3	2	10	12	0	23	2	2	1	2	31
23	Steven Enoch c	5-7	0-1	1-2	3	9	12	2	11	0	0	1	0	19
02	Darius Perry g	1-6	0-3	0-0	0	3	3	3	2	4	2	0	0	26
30	Ryan McMahon g	6-10	4-7	0-0	0	0	0	1	16	2	0	0	2	24
00	Lamarr Kimble	2-5	0-1	2-2	0	0	0	2	6	3	3	1	2	20
10	Samuell Williamson	6-9	1-1	0-1	2	3	5	4	13	1	3	0	0	24
11	Quinn Slazinski	0-2	0-0	0-0	0	1	1	2	0	1	0	0	0	7
20	Josh Nickelberry	0-0	0-0	0-0	0	0	0	0	0	0	0	0	0	9
22	Aidan Igiehon	0-1	0-0	0-0	0	0	0	3	0	0	2	1	0	12
	Team				0	2	2				1			
· ·	Totals	34-63	9-19	10-14	10	30	40	17	87	14	13	4	8	200

FG % 1st Half: 17-32 53.1% 2nd half: 17-31 54.8% Game: 34-63 54.0% Deadball 3FG % 1st Half: 4-9 44.4% 2nd half: 5-10 50.0% Game: 9-19 47.4% Rebounds FT % 1st Half: 7-10 70.0% 2nd half: 3-4 75.0% Game: 10-14 71.4%

Miami 74 • 0-1, 0-1 ACC

		Total	3-Ptr	ī	Reb	oour	ids į							
##	Player	FG-FGA	FG-FGA	FT-FTA	Off	Def	Tot	PF	TP	Α	TO	Blk	Stl	Min
21	Sam Waardenburg f	1-3	0-0	0-0	4	0	4	1	2	1	1	2	0	23
14	Rodney Miller c	3-5	0-0	0-2	3	6	9	3	6	0	1	0	0	20
00	Chris Lykes g	7-15	2-4	2-2	0	1	1	3	18	5	2	0	2	32
01	DJ Vasiljevic g	6-10	4-7	0-0	0	4	4	0	16	3	0	0	0	32
23	Kameron McGusty g	5-13	2-5	0-0	0	2	2	2	12	1	2	0	1	24
02	Isaiah Wong	1-6	0-2	0-2	1	1	2	0	2	0	2	0	0	17
05	Harlond Beverly	4-11	1-4	0-0	0	1	1	2	9	2	0	0	1	22
11	Anthony Walker	3-6	1-2	2-4	3	2	5	2	9	0	1	0	0	18
22	Deng Gak	0-0	0-0	0-1	0	2	2	0	0	0	1	2	2	12
	Team				2	3	5							
	Totals	30-69	10-24	4-11	13	22	35	13	74	12	10	4	6	200

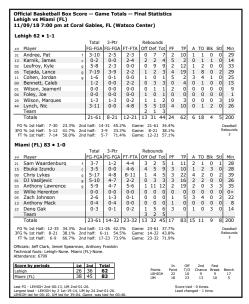
FG % 1st Half: 12-34 35.3% 2nd half: 18-35 51.4% Game: 30-69 43.5% Deadball 3FG % 1st Half: 2-8 25.0% 2nd half: 8-16 50.0% Game: 10-24 41.7% Rebounds FT % 1st Half: 0-0 0.0% 2nd half: 4-11 36.4% Game: 4-11 36.4%

Officials: Ron Groover, Ted Valentine, Mike Eades Technical fouls: #5 Louisville-None. Miami-None.

Attendance: 7576

Score by periods	1st	2nd	Total
#5 Louisville	45	42	87
Miami	26	48	74

In Off 2nd Fast **Points** Paint T/O Chance Break Bench LOU 42 20 13 19 16 UM 28 11 20 13



Ste	ephen F. Austin 58 •	2-1													
			Total	3-Ptr			ooun								
22	Player			FG-FGA						TP		TO			Mir
04	Davonte Fitzgerald	f	3-12	0-2	0-0	3	2	5	1	6	0	1	1	0	22
23	Nathan Bain	f	2-6	0-0	3-3	3	5	8	3	7	2	2	1	1	33
24	Samuli Nieminen	f	1-2	0-1	0-0	0	0	0	0	2	0	1	1	0	8
01	Kevon Harris	9	2-8	0-3	1-2	2	3	5	3	5	2	4	0	2	29
05	Shannon Bogues	9	5-10	3-5 0-0	1-1 0-0	0	0	1	2	14	2	1	1	1	30
02	Jock Hughes					0	0	0	2		1	3	0	0	14
03	Mitchell Seraille Oddyst Walker		0-2 1-3	0-0 1-2	0-0	1	3	4	1	0	0	1	0	1	11
11	Aaron Walton		0-1	0-0	0-0	0	0	0	1	0	1	0	0	0	10
20	Karl Nicholas		8-11	0-0	1-1	3	5	8	1	17	0	1	0	0	2
	Jovan Gruiic		1-3	0-0	0-0	1 0	0	ô	0	2	0	0	0	0	- 21
32	Team		1.3	0.0	0.0	1	1	2	J	- 4	U	1	0	U	
_	Totals		24-61	4-13	6-7	14	20	34	15	58	8	18	4	5	19
3FG FT	6 % 1st Half: 14-30 46.75 6 % 1st Half: 1-5 20.05 7 % 1st Half: 3-4 75.05 ami (FL) 96 • 2-0	% 2nd	f half: 3	I-8 37.5 I-3 100	% Gan		4-13 6-7	30 85	.3% .8% .7%						
3FG FT Mia	% 1st Half: 1-5 20.05 % 1st Half: 3-4 75.05 ami (FL) 96 • 2-0	% 2nd	half: 3 half: 3	1-8 37.5 1-3 100 3-Ptr	5% Gan 0.0 Gan	ne: ne:	4-13 6-7	30 85 ds	.8% .7%					R	ebou 0
3FG FT Mia	i % 1st Half: 1-5 20.05 % 1st Half: 3-4 75.05 ami (FL) 96 • 2-0	% 2nd	half: 3 half: 3 Total FG-FGA	3-Ptr	% Gan 0.0 Gan	ne: ne: Rel	4-13 6-7 ooun Def	30 85 ds Tot	.8% .7% PF	ТР		TO		Sti	ebou 0 Mi
Mia ##	% 1st Half: 1-5 20.0° % 1st Half: 3-4 75.0° ami (FL) 96 • 2-0 Player Sam Waardenburg	% 2nd	Total FG-FGA	3-Ptr FG-FGA	% Gan 0.0 Gan FT-FTA 0-1	Rel	4-13 6-7 boun Def 4	30 85 ds Tot 4	.8% .7% PF 3	2	5	2	0	Stl 1	Min 3
3FG FT Mia 21 15	% 1st Half: 1-5 20.00 % 1st Half: 3-4 75.00 ami (FL) 96 • 2-0 Player Sam Waardenburg Ebuka Izundu	% 2nd	Total FG-FGA 1-6	3-Ptr FG-FGA 0-2 0-0	FT-FTA 0-1 0-1	Rel Off 0	4-13 6-7 boun Def 4 8	30 85 ds Tot 4 19	.8% .7% PF 3	2 22	5	2	0	Stl 1	Mii 3:
3FG FT Mia 21 15 00	96 1st Half: 1-5 20.0° 96 1st Half: 3-4 75.0° ami (FL) 96 • 2-0 Player Sam Waardenburg Ebuka Izundu Chris Lykes	% 2nd % 2nd	Total FG-FGA 1-6 11-13 7-12	3-Ptr FG-FGA 0-2 0-0 2-5	FT-FTA 0-1 0-1 4-5	Rei Off 0 11	4-13 6-7 boun Def 4 8 2	30 85 ds Tot 4 19 2	.8% .7% PF 3 1	2 22 20	5 3 6	0	0 4 0	Sti 1 3	Mi 3: 3: 2:
3FG FT Mia 21 15 00 01	% 1st Half: 1-5 20.05 % 1st Half: 3-4 75.05 ami (FL) 96 • 2-0 Player Sam Waardenburg Ebuka Izundu Chris Lykes DJ Vasiljevic	% 2nd % 2nd f c	Total FG-FGA 1-6 11-13 7-12 4-9	3-Ptr FG-FGA 0-2 0-0 2-5 4-7	FT-FTA 0-1 0-1 4-5 5-5	Rel Off 0 11 0	4-13 6-7 boun Def 4 8 2	30 85 Tot 4 19 2 4	.8% .7% PF 3 1 1 3	2 22 20 17	5 3 6 0	2 0 1	0 4 0 0	Stl 1 3 3 0	Mii 3: 3: 2: 3:
3FG FT Mia 21 15 00 01 03	186 1st Half: 1-5 20.0° 186 1st Half: 3-4 75.0° 20mi (FL) 96 • 2-0 Player Sam Waardenburg Ebuka Izundu Chris Lykes DJ Vasiljevic Anthony Lawrence	% 2nd % 2nd	Total FG-FGA 1-6 11-13 7-12 4-9 8-12	3-Ptr FG-FGA 0-2 0-0 2-5 4-7 2-4	FT-FTA 0-1 0-1 4-5 5-5 0-0	Rel Off 0 11 0 1	4-13 6-7 Doun Def 4 8 2 3	30 85 Tot 4 19 2 4 3	.8% .7% PF 3 1 1 3 0	2 22 20 17 18	5 3 6 0 3	2 0 1 1	0 4 0 0	Stl 1 3 3 0 2	Min 32 32 30 31
3FG FT Mia 21 15 00 01 03 02	% 1st Half: 1-5 20.05 % 1st Half: 3-4 75.05 ami (FL) 96 • 2-0 Player Sam Waardenburg Ebuka Izundu Chris Lykes DJ Vasiljevic	% 2nd % 2nd f c	Total FG-FGA 1-6 11-13 7-12 4-9	3-Ptr FG-FGA 0-2 0-0 2-5 4-7	FT-FTA 0-1 0-1 4-5 5-5	Rel Off 0 11 0	4-13 6-7 boun Def 4 8 2	30 85 Tot 4 19 2 4	.8% .7% PF 3 1 1 3	2 22 20 17	5 3 6 0	2 0 1	0 4 0 0	Stl 1 3 3 0	Mir 33 28 30 31
3FG FT Mia 21 15 00 01 03 02 05	1 % 1st Half: 1-5 20.0° % 1st Half: 3-4 75.0° ami (FL) 96 ◆ 2-0 Player Sam Waardenburg Ebuka Izundu Chris Lykes DJ Vasiljevic Anthony Lawrence Willie Herenton	% 2nd % 2nd f c	Total FG-FGA 1-6 11-13 7-12 4-9 8-12 0-0	3-Ptr FG-FGA 0-2 0-0 2-5 4-7 2-4 0-0	FT-FTA 0-1 0-1 4-5 5-5 0-0 0-0	Rel Off 0 11 0 1 0 0	4-13 6-7 Doun Def 4 8 2 3 3	30 85 ds Tot 4 19 2 4 3 0	.8% .7% PF 3 1 1 3 0	2 22 20 17 18 0	5 3 6 0 3 0	2 0 1 1 1 0	0 4 0 0 1	Stl 1 3 3 0 2 0	Min 32 32 30 31
3FG FT Mia 21 15 00 01 03 02 05	1% ist Half: 1-5 20.0° hist Half: 3-4 2.00° hist Half: 3-4 2.00° hist Half: 3-4 2.00° hist Half: 3-4 2.00° hist Half: 3-6 2.00° hist Ha	% 2nd % 2nd f c	Total FG-FGA 1-6 11-13 7-12 4-9 8-12 0-0 5-11	3-Ptr FG-FGA 0-2 0-0 2-5 4-7 2-4 0-0 3-5	FT-FTA 0-1 0-1 4-5 5-5 0-0 0-0 2-4	Rel Off 0 11 0 1 0 1	4-13 6-7 Doun Def 4 8 2 3 0 2	30 85 Tot 4 19 2 4 3 0 3	PF 3 1 1 3 0 0 1	2 22 20 17 18 0 15	5 3 6 0 3 0 4	2 0 1 1 1 0 3	0 4 0 0 1 0	Stl 1 3 3 0 2 0 0	Min 32 32 30 31
3FG FT Mia 21 15 00 01 03 02 05	% ist Half: 1-5 20.0% hist Half: 3-4 20.0% hist Half: 3-4 75.0% hist Half: 3-5 20.0% hist Half: 3-5 20.0% hist Half: 3-5 20.0% hist Half: 1-5 20.0% hist Hal	% 2nd % 2nd f c	Total FG-FGA 1-6 11-13 7-12 4-9 8-12 0-0 5-11 1-6	3-Ptr FG-FGA 0-2 0-0 2-5 4-7 2-4 0-0 3-5	FT-FTA 0-1 0-1 4-5 5-5 0-0 0-0 2-4 0-2	Rei Off 0 11 0 1 0 1 3	4-13 6-7 Doun Def 4 8 2 3 3 0 2	30 85 ds Tot 4 19 2 4 3 0 3 4	PF 3 1 1 3 0 0 1 2	2 22 20 17 18 0 15	5 3 6 0 3 0 4 1	2 0 1 1 1 0 3	0 4 0 0 1 0 0	Stl 1 3 3 0 0 0 0 1 1	Min 33 32 28 30 31 28
3FG FT Mia 21 15 00 01 03 02 05 22	% ist half: 1-5 20,00 % ist half: 3-4 75,00 ami (FL) 96 • 2-0 Player Sam Waardenburg Ebuka Izundu Chris Lykes DJ Vasiljevic Anthony Lawrence Willie Herenton Deng Gak Team Totals % ist half: 23-41 56,15 % ist half: 23-41 56,15	% 2nd	Total FG-FGA 1-6 11-13 7-12 4-9 8-12 0-0 5-11 1-6 37-69	3-Ptr FG-FGA 0-2 0-0 2-5 4-7 2-4 0-0 3-5 0-0	FT-FTA 0-1 0-1 4-5 5-5 0-0 0-0 2-4 0-2 11-18	Rel Off 0 11 1 0 0 1 1 3 1 1 17 ne: 3	4-13 6-7 00un Def 4 8 2 3 3 0 2 1 1 1 24	30 85 ds Tot 4 19 2 4 3 0 3 4 2 41	PF 3 1 1 3 0 0 1 2 2 11 6%	2 22 20 17 18 0 15 2	5 3 6 0 3 0 4 1	2 0 1 1 1 0 3	0 4 0 0 1 0 0	Stl 1 3 3 3 0 2 0 0 1 1 10	Min 3: 32 28 30 31 22 201 201 201
3FG FT Mia 21 15 00 01 03 02 05 22 FG 3FG	% ist Half: 1-5 20,00 % ist Half: 3-4 75,00 ami (FL) 96 • 2-0 Player Sam Waardenburg Ebuka Izundu Chris Lykes DJ Vasiljevic Anthony Lawrence Willie Herenton Zach Johnson Deng Gak Team Totals % ist Half: 23-41 56,15 40,00 % ist Half: 6-15 40,00	% 2nd f c g g q	Total FG-FGA 1-6 11-13 7-12 4-9 8-12 0-0 5-11 1-6 37-69	3-Ptr FG-FGA 0-2 0-0 2-5 4-7 2-4 0-0 3-5 0-0 11-23	FT-FTA 0-1 0-1 4-5 5-5 0-0 0-0 2-4 0-2 11-18	Rel Off 0 111 0 0 1 3 1 1 17 ne: 3 ne: 11	4-13 6-7 coounn Def 4 8 2 3 3 0 2 1 1 24	30 85 ds Tot 4 19 2 4 3 0 3 4 2 41 53 47	PF 3 1 1 3 0 0 1 2 2 11 6% 8%	2 22 20 17 18 0 15 2	5 3 6 0 3 0 4 1	2 0 1 1 1 0 3	0 4 0 0 1 0 0	Stl 1 3 3 3 0 2 0 0 1 1 10	Min 3: 32 28 30 3: 28 17 20: Deadh ebour
3FG FT Mia 21 15 00 01 03 02 05 22 FG 3FG	% ist half: 1-5 20,00 % ist half: 3-4 75,00 ami (FL) 96 • 2-0 Player Sam Waardenburg Ebuka Izundu Chris Lykes DJ Vasiljevic Anthony Lawrence Willie Herenton Deng Gak Team Totals % ist half: 23-41 56,15 % ist half: 23-41 56,15	% 2nd f c g g q	Total FG-FGA 1-6 11-13 7-12 4-9 8-12 0-0 5-11 1-6 37-69	3-Ptr FG-FGA 0-2 0-0 2-5 4-7 2-4 0-0 3-5 0-0 11-23	FT-FTA 0-1 0-1 4-5 5-5 0-0 0-0 2-4 0-2 11-18	Rel Off 0 11 1 0 0 1 1 3 1 1 17 ne: 3	4-13 6-7 coounn Def 4 8 2 3 3 0 2 1 1 24	30 85 ds Tot 4 19 2 4 3 0 3 4 2 41 53 47	PF 3 1 1 3 0 0 1 2 2 11 6% 8%	2 22 20 17 18 0 15 2	5 3 6 0 3 0 4 1	2 0 1 1 1 0 3	0 4 0 0 1 0 0	Stl 1 3 3 3 0 2 0 0 1 1 10	Min 3: 32 28 30 31 22 201 201 201
3FG FT Mia 21 15 00 01 03 02 05 22 FG 3FG FT	% ist hari: 1-5 20/6 ist hari: 3-7 20/6 ist hari: 1-2 50/6 ist hari: 1	% 2nd f c g g q V C C C C C C C C C C C C C C C C C	Total FG-FGA 1-6 11-13 7-12 4-9 8-12 0-0 5-11 1-6 37-69 3 half: 14 1 half: 15 1 half: 10 Jeb Harb	3-Ptr FG-FGA 0-2 0-0 2-5 4-7 2-4 0-0 3-5 0-0 11-23 -28 50.0:8 62.5	FT-FTA 0-1 0-1 4-5 5-5 0-0 0-0 2-4 0-2 11-18 Gan 66 Gan	Rel Off 0 111 0 0 1 3 1 1 17 ne: 3 ne: 11	4-13 6-7 coounn Def 4 8 2 3 3 0 2 1 1 24	30 85 ds Tot 4 19 2 4 3 0 3 4 2 41 53 47	PF 3 1 1 3 0 0 1 2 2 11 6% 8%	2 22 20 17 18 0 15 2	5 3 6 0 3 0 4 1	2 0 1 1 1 0 3	0 4 0 0 1 0 0	Stl 1 3 3 3 0 2 0 0 1 1 10	Min 3: 32 28 30 3: 28 17 20: Deadh ebour
3FG FT Mia 21 15 00 01 03 02 05 22 FG FT Office Teach	% ist Half: 1-5 20.07 % ist Half: 1-5 20.07 % ist Half: 3-6 75.07 mmi (FL) 96 ◆ 2-0 Player Player Ebuka Izundu Chris Lykes DJ Vasiljevic Anthony Lawrence Willie Herenton Zach Johnson Deng Gak Team Totals % ist Half: 23-41 56.15 % ist Half: 6-15 40.07 % ist Half: 25 50.07 % ist Half: 25 50.07 %	% 2nd f c g g q V C C C C C C C C C C C C C C C C C	Total FG-FGA 1-6 11-13 7-12 4-9 8-12 0-0 5-11 1-6 37-69 3 half: 14 1 half: 15 1 half: 10 Jeb Harb	3-Ptr FG-FGA 0-2 0-0 2-5 4-7 2-4 0-0 3-5 0-0 11-23 -28 50.0:8 62.5	FT-FTA 0-1 0-1 4-5 5-5 0-0 0-0 2-4 0-2 11-18 Gan 66 Gan	Rel Off 0 111 0 0 1 3 1 1 17 ne: 3 ne: 11	4-13 6-7 coounn Def 4 8 2 3 3 0 2 1 1 24	30 85 ds Tot 4 19 2 4 3 0 3 4 2 41 53 47	PF 3 1 1 3 0 0 1 2 2 11 6% 8%	2 22 20 17 18 0 15 2	5 3 6 0 3 0 4 1	2 0 1 1 1 0 3	0 4 0 0 1 0 0	Stl 1 3 3 3 0 2 0 0 1 1 10	Min 33 32 28 30 31 2 28 17 201
3FG FT Mia 21 15 00 01 03 02 05 22 FG 3FG FT Office Tech	% ist wist: 1-5 200* ami (FL) 96 • 2-0 Player Ebula 1 2 2 2 2 2 2 2 2 2 2 2 2 2 2 2 2 2 2	% 2nd % 2nd f c g g q	Total FG-FGA 1-6 11-13 7-12 4-9 8-12 0-0 5-11 1-6 37-69 I half: 14 half: 5 i half: 10 Jeb Harbne. Miamin	3-Ptr FG-FGA 0-2 0-0 2-5 4-7 2-4 0-0 3-5 0-0 11-23 -28 50.0:8 62.5	FT-FTA 0-1 0-1 4-5 5-5 0-0 0-0 2-4 0-2 11-18 Gan 66 Gan	Rel Off 0 111 0 0 1 3 1 1 17 ne: 3 ne: 11	4-13 6-7 cooun Def 4 8 2 3 3 0 2 1 1 24 17-69 1-23 1-18	30 85 ds Tot 4 19 2 4 3 0 3 4 2 41 53 47 61	PF 3 1 1 3 0 0 1 1 2 11 6% 8% 1%	2 22 20 17 18 0 15 2	5 3 6 0 3 0 4 1	2 0 1 1 1 1 0 3 0	0 4 0 0 1 0 0 1	Stl 1 3 3 3 0 2 0 0 1 1 10 R	Min 3: 32 28 30 31 22 20: 20: 20: 2
3FG FT Mia 21 15 00 01 03 02 05 22 FG 3FG FT Office Technology	% ist Mari: 1-5 2007 mmi (FL) 96 • 2-0 player Ebuka Izundu Chris Lykes DI Vasiljevic Deng Gak Team Sundu Sundu Team Sundu	% 2nd % 2nd f c g g q	Total FG-FGA 1-6 11-13 7-12 4-9 8-12 0-0 5-11 1-6 37-69 1 half: 14 1 half: 5 1 half: 10 Jeb Hartne. Miamin	3-Ptr FG-FGA 0-2 0-0 2-5 4-7 0-0 3-5 0-0 11-23 1-28 50.0 1-8 62.5 1-16 62.5 ness	FT-FTA 0-1 0-1 4-5 5-5 0-0 0-0 2-4 0-2 11-18 Gan 66 Gan	Rel Off 0 111 0 0 1 3 1 1 17 ne: 3 ne: 11	4-13 6-7 coounn Def 4 8 2 3 3 0 2 1 1 24	30 85 ds Tot 4 19 2 4 3 0 3 4 2 41 53 47 61	PF 3 1 1 3 0 0 1 2 2 11 1.68% .1%	2 22 20 17 18 0 15 2	5 3 6 0 3 0 4 1	2 0 1 1 1 0 3 0	0 4 0 0 1 0 0 1	Stil 1 3 3 3 0 0 0 0 1 1 10 IR R	Min 3: 32 28 30 3: 28 17 20: Deadh ebour

Official Basketball Box Bethune-Cookman vs 11/17/18 2:00 pm at	Miami	(FL)					isti	ics						
Bethune-Cookman 70	• 2-3													
		Total	3-Ptr		Rel	ooun	ds							
## Plaver		FG-FGA	FG-FGA	FT-FTA	Off	Def	Tot	PF	TP	A	TO	Blk	Stil	Min
11 Soufivane Diakite	f	0-3	0-1	0-0	0	2	2	2	0	1	1	1	0	16
12 Shawntrez Davis	f	1-6	0-1	0-0	0	2	2	5	2	0	1	0	0	16
01 Malik Maitland	a	11-16	5-7	2-2	3	6	9	3	29	3	4	0	3	38
02 Houston Smith	9	2-6	0-1	0-0	0	2	2	ō	4	1	2	0	o	16
15 Mark Gordon	9	2-6	1-3	0-0	0	1	1	4	5	0	2	0	0	17
ns Wali Parks	,	2-4	0-1	0-0	2	1	3	4	4	2	0	1	0	21
os Leon Redd		1-5	0-4	1-2	1	2	3	4	3	ō	2	0	1	21
10 Cletrell Pope		7-10	0-0	4-4	2	8	10	2	18	1	0	3	1	31
21 Dondre Duffus		1-3	0-0	3-5	0	1	1	1	5	4	0	0	0	23
Team				-	3	4	7	1	- 1		2	-	- 1	
Totals		27-59	6-18	10-13	11	29	40	25	70	12	14	5	5	199
FG % 1st Half: 14-26 53.8 3FG % 1st Half: 3-7 42.5 FT % 1st Half: 0-0 0.0 Miami (FL) 78 • 3-0	1% 2nd	half: 3	-33 39.4 -11 27.3 -13 76.9	3% Gar	ne: I	6-18	33	5.8% 8.3% 5.9%						ebounds
(,		Total	3-Ptr		Pol	nun	de							
## Plaver				FT-FTA				PF	TP		то	Blk	c+ıl	Min
21 Sam Waardenburg	f	4-6	0-1	0-1	1	3	4	3	8	1	0	0	0	27
15 Fhuka Izundu		2-8	0-0	1-2	3	1	4	5	5	1	2	3	0	27
00 Chris Lykes	9	7-16	3-8	4-5	0	2	2	3	21	6	2	0	2	36
01 DJ Vasilievic	9	5-12	4-9	6-6	2	3	5	1	20	2	2	0	3	32
ns Anthony Lawrence	9	4-11	1-5	4-4	2	7	9	1	13	2	4	0	1	37
os Zach Johnson	q	3-10	0-3	3-6	1	2	3	2	9	0	0	1	1	29
22 Deng Gak		1-2	0-0	0-0	2	1	3	n n	2	0	1	2	ô	11
Team		1-2	0-0	0-0	3	5	8	١ ،	- 4		-	-	۳	11
Totals		26-65	8-26	18-24	14	24	38	15	78	12	11	6	7	199
FG % 1st Half: 10-35 28.6 3FG % 1st Half: 2-11 18.2 FT % 1st Half: 8-12 66.7 Officials: Mike Roberts Mark S	1% 2nd	I half: 6 I half: 10	-12 83.3	% Gar	ne: I	8-26	40	0.0%						Deadball ebounds 2
Technical fouls: Bethune-Cook (FL)-None. Attendance: 6322				trell Pope	. Mia	mi								
Score by periods	1st		otal					In	Of		2nd	Fa		
Bethune-Cookman	31		70			Point BCU	s	Paint 22	T/		hanc 10	e Bro		Bench 20
Miami (FL)	30	48	78			UM		22	7	ř	7	- 1	,	10
Last FG - BCU 2nd-01:24, UM 2nd Largest lead - BCU by 2 1st-15:5! BCU led for 01:20. UM led for 20:	. UM by	11 2nd-16 was tied	12. for 18:14.						core ti					

Official Basketball Box: La Salle vs Miami (FL) 11/22/18 11:30 am at			ne Tota	ıls Fi	nal S	itatis	tics						
La Salle 49 • 0-5		,											
La Salle 49 • 0-5		Total	3-Ptr		D - h	nunds							
				FT-FTA		ounus Def To		т тр	١.	то	nu.	CH	Min
04 BROOKINS, Miles	f	2-9	n.4	2-2	0111		4 1		0	1	1	0	25
24 KIMBROUGH, Jared	f	5-5	0-4	0-1	1		3 2		2	1	1	0	26
00 POWELL. Pookie	0	4-12	0-0	0-0	1		3 2		5	3	0	1	30
01 BEATTY, David	9	1-9	1-6	2-2	0		2 4		1	2	0	0	18
25 CARTER, Traci	9	2-3	0-1	0-0	ő		1 4		Î	3	ő	2	15
03 MOULTRIE, Jamir		0-2	0-0	0-0	0	1	1 1	. 0	1	2	0	0	15
10 DEAS, Isiah		2-7	0-4	0-1	1		1 1		2	5	0	0	28
11 CROSWELL, Ed		2-5	0-0	1-3	4		6 0		0	1	0	0	16
12 MOSELY, Cheddi		3-8	1-5	0-0	0	2	2 5		0	2	0	3	21
14 LAFOND, Andrew		0-0	0-0	0-0	0		0 0		0	0	0	0	3
31 SULLIVAN, Cian		0-0	0-0	0-0	0	1	1 1		0	0	1	0	3
Team					1		4 1		<u> </u>		_	_	
Totals		21-60	2-25	5-9	8	20 2	8 22	49	9	20	3	6	200
3FG % 1st Half: 1-13 7.79 FT % 1st Half: 1-2 50.09 Miami (FL) 85 • 4-0			-7 57.1			5-9	8.09 55.69					F	ebounds 2
		Total	3-Ptr	FT-FTA		ounds oef To		т тр	١.	TO		Stl	
## Player 21 Sam Waardenburg	f	4-10	1-3	1-2	Off I		4 C		A 2	2	1	0	Min 28
21 Sam waardenburg 15 Fhuka Izundu	f c	5-5	0-0	0-0	2		8 4		1	5	1	1	28
on Chris Lykes	c	5-7	1-1	7-8	0		1 2		0	3	0	2	29
oi DJ Vasilievic	9	5-8	3-5	2-2	0		7 6		3	2	0	0	28
03 Anthony Lawrence	9	3-8	0-4	0-0	0	5	5 2	6	3	4	2	2	32
02 Willie Herenton		1-1	1-1	2-2	0	0	0 0) 5	0	0	0	0	2
os Zach Johnson		3-8	1-3	5-7	0	4	4 0	12	5	1	0	1	27
10 Dominic Proctor		0-0	0-0	0-0	0		0 0		0	0	0	0	1
13 Anthony Mack		2-4	1-2	0-0	0		0 3		0	2	0	1	15
22 Deng Gak		2-4	0-0	0-0	3		7 3	4	1	0	0	0	15
Team					0	3	3		<u> </u>				
Totals		30-55	8-19	17-21	6	33 3	9 14	85	15	19	4	7	200
FG % 1st Half: 20-32 62.5% 3FG % 1st Half: 5-10 50.0% FT % 1st Half: 4-5 80.0% Officials: Chris Rastatter, Ed Cr Technical fouls: La Salle-TEAM. Attendance: 866	2nd	half: 13	-9 33.3 -16 81.3 Short	% Gan	ne: 3 ne: 8 ne: 1	-19	54.59 42.19 81.09	6					Deadball sebounds 3
									_		_		
Score by periods La Salle	1st 18		tal 19			Points	I Pa		nt o	2nd Chance	Fa Bre		Bench
Miami (FL)	49		35			LAS	2	6	9	7	4		16
Last FG - LAS 2nd-04:49, UM 2nd-0 Largest lead - LAS by 2 1st-19:40.	0:25.					UM	٩	Score t	ied -	2 time	s		20

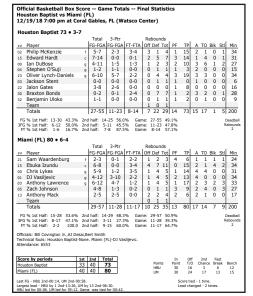
Miami (FL) 78 • 5-0													
s Player		Total	3-Ptr		Reh	nound	s						
		FG-FGA	FG-FGA	FT-FTA	Off	Dof T	ot PF	TP	Δ.	то в	all I	SH	Min
21 Sam Waardenburg	f	1-5	0-2	4-5	1	3	4 2	6	n	0	0	1	24
s Ebuka Izundu		3-3	0-0	4-5	1	5	6 5	10	1	0	1	0	21
0 Chris Lykes	с	6-16	2-8	3-4	0	5	5 3	17	2	4	0	3	35
DJ Vasilievic	9	4-10	4-7	0-0	1	4	5 2	12	1	2	0	0	38
	9	2-5	0-1	3-3	1	4	5 3	7	3	5	0	1	31
3 Anthony Lawrence 5 Zach Johnson	q	8-16	1-4	7-11	1	1	2 3	24	3	0	0	2	34
3 Anthony Mack		0-1	0-0	0-0	0	0	0 1	0	1	0	0	0	5
22 Deng Gak		1-1	0-0	0-0	1	0	1 1	2	1	0	0	0	12
Team					1	0	1		-	_	_	-	
Totals		25-57	7-22	21-28	7	22 2	29 20	78	12	11	1	7	200
resno State 76 • 2-2		Total	3-Ptr		Reb	ound	s						
# Player				FT-FTA				TP	Α.	то в	Blk :	StI	Min
BITTNER, Sam	f	2-4	0-2	0-0	3	2	5 3	4	6	0	0	0	33
2 GRIMES, Nate	f	4-9	0-0	1-2	5		15 2	9	1	1	4	0	27
WILLIAMS, New		3-7	2-4	0-0	1	4	5 4	8	0	3	1	1	30
HUGGINS, Braxton	9	10-21	5-10	3-4	1	3	4 5	28	0	2	0	ō	31
1 TAYLOR, Deshon		8-14	2-6	7-8	0	2	2 4	25	3	6	0	3	32
McWILLIAMS, Johnny	9	0-0	0-0	0-0	0	1	1 1	0	1	0	0	0	32
		0-0	0-0	2-4	0	1	1 2	2	0	1	0	0	10
		0-0	0-0	0-0	0	0		0	0	2	0	0	3
3 AGAU, Aguir IS ROJAS, Lazaro		0-0	0-0	0-0	0	0	0 1	0	0	1	0	0	3
						3		0	5			0	
s BLACKWELL, Noah		0-2	0-1	0-0	0			0	5	4	0	U	28
											_	-	
Team Totals FG % 1st Half: 15-25 60.01 3FG % 1st Half: 4-9 44.41 FT % 1st Half: 7-10 70.01	% 2nd	half: 5 half: 6	-8 75.0	% Gan	ne: 2	7-58 9-23	7 43 25 46.6% 39.1% 72.2%	76	16	20	5	D	201 eadb
Officials: Mike Greenstein, Kevi echnical fouls: Miami (FL)-Novi ttendance: 906 Score by periods	ne. Fre	sno State					In	Of		2nd	Fas		
	37		78			Points				zna nance			Bench
						LIM	34	16		7	8		26
Miami (FL) Fresno State	41	35 7	76			FRES	28	8		13	0		2

Official Basketball Box So Miami (FL) vs Seton Hall 11/25/18 7:30 pm at Tit			ne Tota	ıls Fi	nal	Stat	isti	cs						
Miami (FL) 81 • 5-1														
DI.		Total	3-Ptr	FT-FTA		ooun Def							al	
## Player									TP		TO			Min
15 Ebuka Izundu	С	3-4 7-13	1-1 2-5	4-6 2-2	1	4	5	4	11	1	2	0	2	21
00 Chris Lykes	g	7-13	2-5	0-0	0	5	5	0		5	0	0	0	34
01 DJ Vasiljevic	9	8-16		1-2	0	2	2	4	17	1	4	1	1	32
os Zach Johnson	g	5-7	0-5 2-3	6-6	0	3	3	2	18	2	2	0	0	37
os Zach Johnson 21 Sam Waardenburg	9	2-4	0-1	1-2	0	5	5	1	5	0	2	0	1	24
22 Deng Gak		2-4	0-0	0-0	2	1	3	3	4	0	1	1	0	15
Team		2"3	0-0	0-0	1	1	2	3	-4	U	1	1	U	13
Totals	_	30-55	7-20	14-18	4	25	29	18	81	11	16	4	4	200
FG % 1st Half: 16-24 66.7% 3FG % 1st Half: 3-8 37.5% FT % 1st Half: 10-12 83.3% Seton Hall 83 • 4-2	2nc		-31 45.2 12 33.3 -6 66.7	% Gan	ne:	80-55 7-20 14-18	35	.5% .0% .8%	- 1					Deadball ebounds 2,1
		Total	3-Ptr		Rel	ooun	ds							
## Player		FG-FGA	FG-FGA	FT-FTA	Off	Def	Tot	PF	TP	l a	то	Blk	Stil	Min
01 NZEI, Michael	f	8-8	0-0	5-7	1	3	4	2	21	0	0	0	0	33
23 MAMUKELASHVILI, S.	f	4-12	1-4	0-0	0	5	5	2	9	3	0	1	1	30
00 McKNIGHT, Ouincy	q	7-9	1-1	1-2	1	3	4	3	16	5	1	0	3	33
13 POWELL, Myles	q	6-15	4-12	1-1	1	2	3	2	17	2	4	0	0	37
22 CALE, Myles	g	1-4	0-2	1-2	0	5	5	3	3	1	1	0	0	14
02 NELSON, Anthony	-	0-0	0-0	0-0	0	0	0	3	0	2	4	0	0	5
14 RHODEN, Jared		4-7	0-2	0-0	2	2	4	2	8	1	- 1	0	1	24
15 THOMPSON, Taurean		3-8	0-1	1-2	1	1	2	2	7	1	1	0	0	14
33 REYNOLDS, Shavar		0-1	0-1	0-0	0	1	1	1	0	0	1	0	0	7
35 GILL, Romaro		1-1	0-0	0-0	0	0	0	1	2	0	0	0	0	3
Team					1	1	2							
Totals		34-65	6-23	9-14	7	23	30	21	83	15	13	1	5	200
FG % 1st Half: 19-33 57.6% 3FG % 1st Half: 3-11 27.3% FT % 1st Half: 4-7 57.1%	2nc 2nc	half: 5	-12 25.0 -7 71.4	1% Gan	ne:	84-65 6-23 9-14	26	.3% .1% .3%						Deadball ebounds 3
Officials: Michael Irving, Chris Ras Technical fouls: Miami (FL)-None. Attendance: 1589														
		2nd To	otal					In	0		2nd		st	
	15		31			Point	s	Paint 34	T/		hano		aak 1	Bench 9
Seton Hall 4	15	38 8	33			HALL		34 56	1		9	-		9 17
Last FG - UM 2nd-03:23, HALL 2nd-04 Largest lead - UM by 6 1st-12:18, HAL UM led for 12:29. HALL led for 20:37.	L by							s	core t ead ch	ied - I		ies.		

	/28/18 7:15 pm at Co														
Ru	tgers 57 • 5-1		Total	3-Ptr		0-1	noun								
	Pi .			JEG-EGA	l		oun Def		PF	тр		TO		اس	
22	Player													Stl	Min
05	Eugene Omoruyi	f	5-12	1-3	0-0	1	3	4	3	11	1	5	1	1	32
02	Shaquille Doorson	c	0-0	0-0	1-3	4	6	10	0	1	0	0	1	0	26
00	Geo Baker	9	7-17	2-6	0-0	0	7	7	2	16	6	4	2	0	39
32	Peter Kiss	9	5-10	2-6	0-0	0	3	3	0	12	0	1	1	3	26
35	Issa Thiam	9	2-7	1-5	2-2	0	7	7	1	7	1	1	2	2	30
11	Mamadou Doucoure		0-1	0-0	0-0	1	0	1	0	0	0	0	0	0	2
15	Myles Johnson		0-1	0-0	0-0	0	2	2	2	0	1	1	0	1	12
22	Caleb McConnell		0-0	0-0	0-0	0	0	0	0	0	0	0	0	0	1
	Montez Mathis		2-4	0-1	0-1	0	1	1	2	4	0	1	0	1	13
24	Ron Harper Jr.		3-7	0-3	0-0	2	2	4	3	6	1	1	1	0	19
	Team Totals					0	1	1							
3FC	5 % 1st Half: 13-31 41.9% 5 % 1st Half: 2-11 18.2% 7 % 1st Half: 0-0 0.0% ami (FL) 54 • 5-2	2no	d half:	1-28 39.3	3% Gan	ne: 2 ne: ne:		25	.7% .0% .0%	3/	10	14	8		200 eadba eboun 1
3FC FI Mia	5 % 1st Half: 2-11 18.2% f % 1st Half: 0-0 0.0% ami (FL) 54 • 5-2	2no	i half: 1 i half: i half:	1-28 39.3 1-13 30.8 3-6 50.0	3% Gan 3% Gan 3% Gan	ne: 2 ne: ne:	4-59 6-24 3-6	40 25 50 ds	.7% .0% .0%					R	Deadb ebour 1
3FC FI Mi:	i % 1st Half: 2-11 18.2% i % 1st Half: 0-0 0.0% ami (FL) 54 ● 5-2	2no 2no	t half: 1 t half: t half: Total	1-28 39.3 I-13 30.8 3-6 50.0 3-Ptr	3% Gan 3% Gan 3% Gan	ne: 2 ne: ne: Ret	4-59 6-24 3-6 ooun Def	40 25 50 ds	.7% .0% .0%	TP	A	то	Blk	Sti	Deadb ebour 1
3F0 F1 Mi :	5 % 1st Half: 2-11 18.2% 7 % 1st Half: 0-0 0.0% ami (FL) 54 ◆ 5-2 Player Ebuka Izundu	2no 2no c	half: 1 1 half: 1 half: Total FG-FG/	1-28 39.3 1-13 30.8 3-6 50.0 3-Ptr A FG-FGA 0-1	% Gan % Gan % Gan FT-FTA 2-2	ne: 2 ne: ne: Ret Off	4-59 6-24 3-6 ooun Def	40 25 50 ds Tot	.7% .0% .0%	TP 12	A 1	TO 2	Blk 1	Sti	Mir 26
3F0 F1 Mi:	5 % 1st Half: 2-11 18.2% 1 % 1st Half: 0-0 0.0% ami (FL) 54 ● 5-2 Player Ebuka Izundu Chris Lykes	c g	Total FG-FG/ 5-8 3-11	1-28 39.3 1-13 30.8 3-6 50.0 3-Ptr FG-FGA 0-1 2-6	8% Gan 8% Gan 9% Gan FT-FTA 2-2 0-0	ne: 2 ne: ne: Ret Off 4	4-59 5-24 3-6 ooun Def 8	40 25 50 ds Tot 12 2	.7% .0% .0%	TP 12 8	A 1 4	TO 2 5	Blk 1	Sti 0	Mir 26
3F0 F1 Mi: 22 15 00 01	9% 1st Half: 2-11 18.2% 7% 1st Half: 0-0 0.0% ami (FL) 54 ● 5-2 Player Ebuka Izundu Chris Lykes DJ Vasiljevic	2no 2no 2no 9	Total FG-FG/ 5-8 3-11 1-8	1-28 39.3 1-13 30.8 3-6 50.0 3-Ptr A FG-FGA 0-1 2-6 1-6	8% Gan 3% Gan 3% Gan 5% Gan 57-FTA 2-2 0-0 0-0	ne: 2 ne: ne: Off 4 0 2	4-59 6-24 3-6 ooun Def 8 2	40 25 50 ds Tot 12 2	.7% .0% .0%	TP 12 8 3	A 1 4 0	TO 2 5 2	Blk 1 0 0	Sti 0	Mir 26 32
3F0 F1 Mi: 22 15 00 01 03	9% 1st Half: 2-11 18.2% 7% 1st Half: 0-0 0.0% ami (FL) 54 • 5-2 Player Ebuka Izundu Chris Lykes DJ Vasiljevic Anthony Lawrence	c 9 9	Total FG-FG/ 5-8 3-11 1-8 6-13	1-28 39.3 1-13 30.8 3-6 50.0 3-Ptr A FG-FGA 0-1 2-6 1-6 4-8	5% Gan 3% Gan 3% Gan 2% Gan 2-2 0-0 0-0 0-0	ne: 2 ne: Ret Off 4 0 2 1	84-59 6-24 3-6 00un Def 8 2 1	40 25 50 ds Tot 12 2 3 8	.7% .0% .0% .0%	TP 12 8 3 16	A 1 4 0 4	TO 2 5 2 0	Blk 1 0 0 2	Sti 0 1 0 1	Mir 26 32 38 36
## 15 00 01 03 05	1% 1st Half: 2-11 18.2% 1% 1st Half: 0-0 0.0% ami (FL) 54 ● 5-2 Player Ebuka Izundu Chris Lykes DJ Vasiljevic Anthony Lawrence Zach Johnson	2no 2no 2no 9	Total FG-FG/ 5-8 3-11 1-8 6-13 6-15	1-28 39.3 1-13 30.8 3-6 50.0 3-Ptr A FG-FGA 0-1 2-6 1-6 4-8 0-4	5% Gan 3% Gan 3% Gan 2-2 0-0 0-0 0-0 0-3	Ret Off 4 0 2 1	84-59 5-24 3-6 ooun Def 8 2 1 7	40 25 50 ds Tot 12 2 3 8 4	.7% .0% .0%	TP 12 8 3 16 12	A 1 4 0 4 2	TO 2 5 2 0 2	Blk 1 0 0 2 2 2	Sti 0 1 0 1 3	Mir 26 32 38 36 37
## 15 00 01 03 05 21	% Ist Half: 2-11 Is 2.% % Ist Half: 0-0 0.0% ami (FL) 54 ◆ 5-2 Player Ebuka Izundu Chris Lykes DJ Vasiljevic Anthony Lawrence Zach Johnson Sam Waardenburg	c 9 9	Total FG-FG/ 5-8 3-11 1-8 6-13 6-15 1-7	1-28 39.3 1-13 30.8 3-6 50.0 3-Ptr FG-FGA 0-1 2-6 1-6 4-8 0-4 0-3	8% Gan 3% Gan 3% Gan 2-2 0-0 0-0 0-3 0-0	ne: 2 ne: ne: Ret Off 4 0 2 1 2 1	84-59 6-24 3-6 00un Def 8 2 1 7 2	40 25 50 ds Tot 12 2 3 8 4 3	.7% .0% .0% .0%	TP 12 8 3 16 12 2	A 1 4 0 4 2 0	TO 2 5 2 0 2 2 2	Blk 1 0 0 2 2	Sti 0 1 0 1 3 0	Mir 26 32 38 36 37
## 15 00 01 03 05 21	% ist Half: 2-11 is 2.% f % ist Half: 0-0 0.0% ami (FL) 54 ● 5-2 Player Ebuka Izundu Chris Lykes DJ Vasiljevic Anthony Lawrence Zach Johnson Sam Waardenburg Deng Gak	c 9 9	Total FG-FG/ 5-8 3-11 1-8 6-13 6-15	1-28 39.3 1-13 30.8 3-6 50.0 3-Ptr A FG-FGA 0-1 2-6 1-6 4-8 0-4	5% Gan 3% Gan 3% Gan 2-2 0-0 0-0 0-0 0-3	ne: 2 ne: ne: Ret Off 4 0 2 1 2 1 2	94-59 6-24 3-6 00un Def 8 2 1 7 2 2	40 25 50 ds Tot 12 2 3 8 4 3 6	.7% .0% .0%	TP 12 8 3 16 12	A 1 4 0 4 2	TO 2 5 2 0 2	Blk 1 0 0 2 2 2	Sti 0 1 0 1 3	Mir 26 32 38 36 37
## 15 00 01 03 05 21	% Ist Half: 2-11 Is 2.% % Ist Half: 0-0 0.0% ami (FL) 54 ◆ 5-2 Player Ebuka Izundu Chris Lykes DJ Vasiljevic Anthony Lawrence Zach Johnson Sam Waardenburg	c 9 9	Total FG-FG/ 5-8 3-11 1-8 6-13 6-15 1-7	3-Ptr FG-FGA 0-1 2-6 1-6 4-8 0-4 0-3 0-0	8% Gan 3% Gan 3% Gan 2-2 0-0 0-0 0-3 0-0	ne: 2 ne: ne: Ret Off 4 0 2 1 2 1	84-59 6-24 3-6 00un Def 8 2 1 7 2	40 25 50 ds Tot 12 2 3 8 4 3	.7% .0% .0% .0%	TP 12 8 3 16 12 2 1	A 1 4 0 4 2 0	TO 2 5 2 0 2 2 2	Blk 1 0 0 2 2	Stil 0 1 1 3 0 0	Min 26 32 38 36 37 17
## 15 00 01 03 05 21 22 FG 3FG FI	,% ist Half: 2-11 18.2% min (FL) 54 • 5-2 Player Ebuka Izundu Chris Lykes DJ Vasiljevic Anthony Lawrence Zach Johnson Sam Waardenburg Deng Gak Team	c 9 9 9 9 9 2nn 2nn 2nn 2nn 2nn 2nn 2nn 2	Total FG-FG/FG/FG/FG/FG/FG/FG/FG/FG/FG/FG/FG/FG/F	3-9tr FG-FGA 0-1 2-6 1-6 4-8 0-4 0-3 7-28 3-36 36.13 23.1 1-5 20.0	FT-FTA 2-2 0-0 0-3 0-0 1-2 3-7	Ret Off 4 0 2 1 2 2 1 14 ne: 2	8 2 1 7 2 2 4 3 29 (2-65)	40 25 50 ds Tot 12 2 3 8 4 3 6 5 43 33 25	7% 00% 00% PF 2 2 3 1 2 0 2	TP 12 8 3 16 12 2 1	A 1 4 0 4 2 0	TO 2 5 2 0 2 2 0	Blk 1 0 0 2 2 0 0 0	Stil 0 1 1 3 0 0 0 5	Mir 26 32 38 36 37 17 14 200 Deadb
## 15 00 01 03 05 21 22 FG 3FG FI Office Atternal	'% is t wit.' 2-11 . 18.2%' '% is t wit.' 0-7 . 18.2%' 's t t wit.' 0-7 . 18.2%' 's wit.'	c 9 9 9 9 9 2nn 2nn 2nn 2nn 2nn 2nn 2nn 2	Total FG-FG/ 5-8 3-11 1-8 6-13 6-15 1-7 0-3 22-65 d half: 1 half: ton Groo (FL)-Nor	3-9tr FG-FGA 0-1 2-6 1-6 4-8 0-4 0-3 7-28 3-36 36.13 23.1 1-5 20.0	FT-FTA 2-2 0-0 0-3 0-0 1-2 3-7	Ret Off 4 0 2 1 2 2 1 14 ne: 2	24-59 5-24 3-6 00un Def 8 2 1 7 2 2 4 3 29	40 25 50 ds Tot 12 2 3 8 4 3 6 5 43 33 25	7% 00% 00% PF 2 2 3 1 2 0 2	TP 12 8 3 16 12 2 1	A 1 4 0 4 2 0 1	TO 2 5 2 0 2 2 0	Blk 1 0 0 2 2 0 0 0	Stil 0 1 1 3 0 0 0 5 E R	Mir 26 32 38 36 37 17 14
## 15 00 01 03 05 21 22 FC 3FC FI Official Atte	"% is that": 2-11 18.2% ami (FL) 54 • 5-2 Player Player Player Player Player Anthony Lawrence Zach Johnson Sam Waardenburg Deng Gak Waardenburg Totals Wast Hall: 4-15 26.7% % 1st Hall: 4-15 26.7% ** 1st Hall: 4-15 26.7% ** 1st Hall: 5-20 31.0% ** 1st Hall: 5-20 31.0% ** 1st Hall: 5-20 31.0% ** 1st Hall: 6-20 31.0% ** 1st Hal	c 2nd	Total FG-FG/ 5-8 3-11 1-8 6-13 6-15 1-7 0-3 22-65 d half: 1 half: ton Groo (FL)-Nor	1-28 39.3 1-13 30.8 3-6 50.0 3-Ptr FG-FGA 0-1 2-6 1-6 4-8 0-4 0-3 0-0 7-28 3-36 36.1 3-13 23.1 1-5 20.0	FT-FTA 2-2 0-0 0-3 0-0 1-2 3-7	Ret Off 4 0 2 1 2 2 1 14 ne: 2	24-59 5-24 3-6 00un Def 8 2 1 7 2 2 4 3 29	40 25 50 ds Tot 12 2 3 8 4 3 6 5 43 25 42	7% 00% 00% PF 2 2 3 1 2 0 2 12 12 8% 00% 9%	TP 12 8 3 16 12 2 1	A 1 4 0 4 2 0 1	TO 2 5 2 0 2 2 0 0 13	Blk 1 0 0 2 2 0 0 0	Stl 0 1 1 3 0 0 0 5 E R	Mir 26 32 38 36 37 17 14

Yale vs Miami (FL)	Scor	e Gar	ne Tota	ıls Fi	nal S	Stat	isti	cs						
12/01/18 7:30 PM at M	iami	, FL (A	mericar	Airline	s Ar	ena)							
Yale 77 • 3-2														
		Total	3-Ptr		Reb	oun	ds							
** Player		FG-FGA	FG-FGA	FT-FTA	Off	Def '	Tot	PF	TP	Α	TO	Blk	Stl	Min
23 Bruner, Jordan	f	4-6	1-2	2-2	1	4	5	3	11	4	0	0	0	24
32 Reynolds, Blake	f	4-8	2-5	0-0	1	3	4	2	10	2	3	1	1	25
03 Copeland, Alex	q	3-11	0-2	1-1	0	3	3	0	7	4	1	0	2	28
13 Phills, Trey	9	0-3	0-1	1-2	0	6	6	3	1	2	1	0	1	28
25 Oni, Miye	9	10-15	1-4	8-10	0	6	6	3	29	1	2	0	1	38
os Swain, Azar		1-5	0-4	0-0	0	4	4	1	2	2	1	1	0	25
20 Atkinson, Paul		8-10	0-0	1-2	2	3	5	2	17	0	0	0	1	24
22 Williams, Austin		0-0	0-0	0-0	0	0	0	0	0	0	0	0	0	4
35 Kelly, Isaiah		0-0	0-0	0-0	0	0	0	1	0	0	2	0	1	4
Team					0	2	2				1			
Totals		30-58	4-18	13-17	4	31	35	15	77	15	11	2	7	200
FG % 1st Half: 16-28 57.1%	2 nr	half: 14	-30 46.7	M Gan	ne: 3	0-58	51	7%						leadball
3FG % 1st Half: 1-7 14.3%			11 27.3		ne: 4			.2%					R	ebound:
FT % 1st Half: 6-9 66.7%	2nd	1 half: 7	-8 87.5	5% Gan	ne: 1	3-17	76	.5%						2
Miami (FL) 73 • 5-3		Total	3-Ptr											
				ler er		oun		0.5					اسم	
		FG-FGA	FG-FGA	FT-FTA	Off	Def	Tot	PF	TP	A	то		Stl	Min
22 Deng Gak	f	FG-FGA 1-2	FG-FGA 0-0	3-4	Off 2	Def	Tot 3	1	5	0	1	2	0	19
22 Deng Gak 15 Ebuka Izundu	c	FG-FGA 1-2 8-11	0-0 0-0	3-4 3-4	Off 2 2	Def 1 7	Tot 3	1 2	5 19	0	1	2	0	19 29
22 Deng Gak 15 Ebuka Izundu 00 Chris Lykes	c 9	FG-FGA 1-2 8-11 5-13	0-0 0-0 1-5	3-4 3-4 1-2	Off 2 2 0	Def 1 7 0	Tot 3 9 0	1 2 3	5 19 12	0	1 0 5	2 0	0 0 1	19 29 34
22 Deng Gak 15 Ebuka Izundu 00 Chris Lykes 03 Anthony Lawrence	g 9	FG-FGA 1-2 8-11 5-13 4-13	0-0 0-0 1-5 1-8	3-4 3-4 1-2 0-0	Off 2 2 0 1	Def 7 0 7	Tot 3 9 0 8	1 2 3	5 19 12 9	0 3 3	1 0 5 2	2 2 0 0	0 0 1 2	19 29 34 37
22 Deng Gak 15 Ebuka Izundu 00 Chris Lykes 03 Anthony Lawrence 05 Zach Johnson	c 9	1-2 8-11 5-13 4-13 3-9	0-0 0-0 1-5 1-8 0-2	3-4 3-4 1-2 0-0 5-5	Off 2 2 0 1	Def 1 7 0 7 3	Tot 3 9 0 8 3	1 2 3 3 2	5 19 12 9	0 3 3 5	1 0 5 2	2 0 0	0 1 2	19 29 34 37 35
22 Deng Gak 15 Ebuka Izundu 00 Chris Lykes 03 Anthony Lawrence 05 Zach Johnson 01 DJ Vasiljevic	g 9	FG-FGA 1-2 8-11 5-13 4-13 3-9 5-12	FG-FGA 0-0 0-0 1-5 1-8 0-2 4-10	3-4 3-4 1-2 0-0 5-5 3-3	Off 2 2 0 1 0	Def 7 0 7 3 5	Tot 3 9 0 8 3 6	1 2 3 3 2 3	5 19 12 9 11 17	0 0 3 3 5	1 0 5 2 1	2 0 0 0	0 0 1 2 1	19 29 34 37 35 28
22 Deng Gak 15 Ebuka Izundu 00 Chris Lykes 03 Anthony Lawrence 05 Zach Johnson 01 DJ Vasiljevic 13 Anthony Mack	g 9	FG-FGA 1-2 8-11 5-13 4-13 3-9 5-12 0-3	FG-FGA 0-0 0-0 1-5 1-8 0-2 4-10 0-1	3-4 3-4 1-2 0-0 5-5 3-3 0-0	Off 2 2 0 1 0 1	Def 7 7 0 7 3 5	Tot 3 9 0 8 3 6 2	1 2 3 3 2 3 1	5 19 12 9 11 17 0	0 0 3 3 5 1 0	1 0 5 2 1 1	2 0 0 0 0	0 0 1 2 1 1 0	19 29 34 37 35 28 12
22 Deng Gak 15 Ebuka Izundu 00 Chris Lykes 03 Anthony Lawrence 05 Zach Johnson 01 DJ Vasiljevic 13 Anthony Mack	g 9	FG-FGA 1-2 8-11 5-13 4-13 3-9 5-12	FG-FGA 0-0 0-0 1-5 1-8 0-2 4-10	3-4 3-4 1-2 0-0 5-5 3-3	Off 2 2 0 1 0	Def 7 0 7 3 5	Tot 3 9 0 8 3 6	1 2 3 3 2 3	5 19 12 9 11 17	0 0 3 3 5	1 0 5 2 1	2 0 0 0	0 0 1 2 1	19 29 34 37 35 28
Deng Gak Ebuka Izundu Chris Lykes Anthony Lawrence Zach Johnson Di Vasiljevic Anthony Mack Sam Waardenburg	g 9	FG-FGA 1-2 8-11 5-13 4-13 3-9 5-12 0-3	FG-FGA 0-0 0-0 1-5 1-8 0-2 4-10 0-1	3-4 3-4 1-2 0-0 5-5 3-3 0-0	Off 2 2 0 1 0 1 0	Def 1 7 0 7 3 5 2	Tot 9 0 8 3 6 2 0 2	1 2 3 3 2 3 1	5 19 12 9 11 17 0	0 0 3 3 5 1 0	1 0 5 2 1 1	2 0 0 0 0	0 0 1 2 1 1 0	19 29 34 37 35 28 12
Deng Gak Sebuka Izundu	g 9 9	FG-FGA 1-2 8-11 5-13 4-13 3-9 5-12 0-3 0-0	FG-FGA 0-0 0-0 1-5 1-8 0-2 4-10 0-1 0-0	3-4 3-4 1-2 0-0 5-5 3-3 0-0 0-0	Off 2 2 0 1 0 1 0 0 1 7	Def 1 7 0 7 3 5 2 0 1 26	Tot 3 9 0 8 3 6 2 0 2 33	1 2 3 3 2 3 1 1	5 19 12 9 11 17 0	0 0 3 3 5 1 0	1 0 5 2 1 1 1	2 0 0 0 0 0	0 0 1 2 1 1 0 0	19 29 34 37 35 28 12 6
Deng Gak Deng Gak Debuka Izundu Chris Lykes Anthony Lawrence Zach Johnson DJ Vasiljevic Anthony Mack Sam Waardenburg Team Totals FG % 1st Half: 16-30 53.3%	g g q	FG-FGA 1-2 8-11 5-13 4-13 3-9 5-12 0-3 0-0	FG-FGA 0-0 0-0 1-5 1-8 0-2 4-10 0-1 0-0 6-26	3-4 3-4 1-2 0-0 5-5 3-3 0-0 0-0	Off 2 2 0 1 0 1 0 0	Def 1 7 0 7 3 5 2 0 1 26	Tot 3 9 0 8 3 6 2 0 2 33 41	1 2 3 3 2 3 1 1	5 19 12 9 11 17 0	0 0 3 3 5 1 0	1 0 5 2 1 1 1	2 0 0 0 0 0	0 0 1 2 1 1 0 0	19 29 34 37 35 28 12 6
22	g g q	FG-FGA 1-2 8-11 5-13 4-13 3-9 5-12 0-3 0-0 26-63	FG-FGA 0-0 0-0 1-5 1-8 0-2 4-10 0-1 0-0 6-26	3-4 3-4 1-2 0-0 5-5 3-3 0-0 0-0	Off 2 2 0 1 0 1 0 0 1 7	Def 1 7 0 7 3 5 2 0 1 26 6-63 5-26	Tot 3 9 0 8 3 6 2 0 2 33 41 23	1 2 3 3 2 3 1 1 1	5 19 12 9 11 17 0	0 0 3 3 5 1 0	1 0 5 2 1 1 1	2 0 0 0 0 0	0 0 1 2 1 1 0 0	19 29 34 37 35 28 12 6
22 Deng Gak 1	g g q 2nd 2nd 2nd 2nd	FG-FGA 1-2 8-11 5-13 4-13 3-9 5-12 0-3 0-0 26-63 I half: 10 I half: 11 I half: 3	FG-FGA 0-0 0-0 1-5 1-8 0-2 4-10 0-1 0-0 6-26 1-33 30.3 1-2 8.3 1-4 75.6	3-4 3-4 1-2 0-0 5-5 3-3 0-0 0-0	Off 2 2 0 1 0 1 0 1 7	Def 1 7 0 7 3 5 2 0 1 26 6-63 5-26	Tot 3 9 0 8 3 6 2 0 2 33 41 23	1 2 3 3 2 3 1 1 1	5 19 12 9 11 17 0	0 0 3 3 5 1 0	1 0 5 2 1 1 1	2 0 0 0 0 0	0 0 1 2 1 1 0 0	19 29 34 37 35 28 12 6 200 Readball
22 Deng Gak 15 Ebuka Izundu 00 Chris Lykes 01 Anthony Lawrence 05 Zach Johnson 01 DJ Vasiljevic 15 Anthony Mack 21 Sam Waardenburg Team Totals 18 16 11 16 14 13 15 14 18 17 17 18 18 18 11 12 14 8 18 17 12 18 18 18 18 18	g g g q	FG-FGA 1-2 8-11 5-13 4-13 3-9 5-12 0-3 0-0 26-63 d half: 10 d half: 11 d half: 3 n, Anthon	FG-FGA 0-0 0-0 1-5 1-8 0-2 4-10 0-1 0-0 6-26 1-33 30.3 1-2 8.3 1-4 75.6	3-4 3-4 1-2 0-0 5-5 3-3 0-0 0-0	Off 2 2 0 1 0 1 0 1 7	Def 1 7 0 7 3 5 2 0 1 26 6-63 5-26	Tot 3 9 0 8 3 6 2 0 2 33 41 23	1 2 3 3 2 3 1 1 1	5 19 12 9 11 17 0	0 0 3 3 5 1 0	1 0 5 2 1 1 1	2 0 0 0 0 0	0 0 1 2 1 1 0 0	19 29 34 37 35 28 12 6
22 Deng Gak 15 Ebuka Izundu 00 Chris Lykes 03 Anthony Lawrence 05 Zach Johnson 10 Jl Vasiljevic 13 Anthony Mack 12 Sam Waardenburg Team Totals FG % 1st Haif 16-30 53.37 376 % 1st Haif 15-31 53.78 Ff % 1st Haif 12-14 85.7%	g g q q 2nd	FG-FGA 1-2 8-11 5-13 4-13 3-9 5-12 0-3 0-0 26-63 1 half: 10 1 half: 11 half: 3 n, Anthon-None.	FG-FGA 0-0 0-0 1-5 1-8 0-2 4-10 0-1 0-0 6-26 1-33 30.3 1-4 75.0 y Burris	3-4 3-4 1-2 0-0 5-5 3-3 0-0 0-0 15-18	Off 2 2 0 1 0 1 0 1 7	Def 1 7 0 7 3 5 2 0 1 26 6-63 5-26	Tot 3 9 0 8 3 6 2 0 2 33 41 23	1 2 3 3 2 3 1 1 1	5 19 12 9 11 17 0	0 0 3 3 5 1 0	1 0 5 2 1 1 1	2 0 0 0 0 0	0 0 1 2 1 1 0 0	19 29 34 37 35 28 12 6
22 Deng Gak 1	g g q q 2nd	FG-FGA 1-2 8-11 5-13 4-13 3-9 5-12 0-3 0-0 26-63 1 half: 10 1 half: 11 half: 3 n, Anthon-None.	FG-FGA 0-0 0-0 1-5 1-8 0-2 4-10 0-1 0-0 6-26 1-33 30.3 1-4 75.0 y Burris	3-4 3-4 1-2 0-0 5-5 3-3 0-0 0-0 15-18	Off 2 2 0 1 0 1 0 1 7	Def 1 7 0 7 3 5 2 0 1 26 6-63 5-26	Tot 3 9 0 8 3 6 2 0 2 33 41 23	1 2 3 3 2 3 1 1 1	5 19 12 9 11 17 0	0 0 3 3 5 1 0	1 0 5 2 1 1 1	2 0 0 0 0 0	0 0 1 2 1 1 0 0	19 29 34 37 35 28 12 6
22 Deng Gak 15 Ebuka Izundu 00 Chris Lykes 00 Anthony Lawrence 05 Zach Johnson 01 JV Assiljevic 13 Sarv Waardenburg Team Totals 76 % 1st Harf: 16-30 53.3% 376 % 1st Harf: 5-14 55.7% 00Ticlais: Ray Skyons, Dwayne Carchinal Golds: 12-14 85.7% 00Ticlais: Ray Skyons, Dwayne Carchinal Golds: 12-44 80.7%	g g q q a 2nc	FG-FGA 1-2 8-11 5-13 4-13 3-9 5-12 0-3 0-0 26-63 3 half: 10 1 half: 3 n, Anthon)-None.	FG-FGA 0-0 0-0 1-5 1-8 0-2 4-10 0-1 0-0 6-26 1-33 30.3 1-4 75.0 y Burris	3-4 3-4 1-2 0-0 5-5 3-3 0-0 0-0 15-18	Off 2 2 0 1 0 1 0 1 7	Def 1 7 0 7 3 5 2 0 1 26 6-63 5-26	Tot 3 9 0 8 3 6 2 0 2 33 41 23	1 2 3 3 2 3 1 1 1	5 19 12 9 11 17 0	0 0 3 3 5 1 0 0	1 0 5 2 1 1 1 0	2 0 0 0 0 0 0 4	0 0 1 2 1 1 0 0	19 29 34 37 35 28 12 6
22 Deng Gak 15 Ebuka Izundu 00 Chris Lykes 03 Anthony Lawrence 05 Zach Johnson 10 Jl Vasiljevic 13 Anthony Mack 12 Sam Waardenburg Team Totals FG % 1st Haif 16-30 53.37 376 % 1st Haif 15-31 53.78 Ff % 1st Haif 12-14 85.7%	g g q q 2nd	FG-FGA 1-2 8-11 5-13 4-13 3-9 5-12 0-3 0-0 26-63 I half: 10 I half: 3 In, Anthon-None. tational pr	FG-FGA 0-0 0-0 1-5 1-8 0-2 4-10 0-1 0-0 6-26 1-33 30.3 1-4 75.0 y Burris	3-4 3-4 1-2 0-0 5-5 3-3 0-0 0-0 15-18	Off 2 2 0 1 0 1 0 1 7	Def 1 7 0 7 3 5 2 0 1 26 6-63 5-26 5-18	Tot 3 9 0 8 3 6 2 0 2 33 83 83	1 2 3 3 2 3 1 1 1 16 .3%	5 19 12 9 11 17 0 0	0 0 3 3 5 1 0 0	1 0 5 2 1 1 1 0 11	2 2 0 0 0 0 0 0 0 4	0 0 1 2 1 1 0 0 0	19 29 34 37 35 28 12 6 200 200 200 Bench
22 Deng Gak 15 Ebuka Izundu 00 Chris Lykes 03 Anthony Lawrence 05 Zach Johnson 05 DJ Vasiljevic 13 Anthony Mack 13 Anthony Mack 13 Anthony Mack 15 Sam Waardenburg Team 170dals 15 Haff: 16-30 53.3 176 % 1st Haff: 15-14 55.7% 17 % 1st Haff: 12-14 65.7% 17 % 15 Haff: 15-14 05.7% 17 % 15 Haff: 15-10 15.7% 17 % 15 Haff: 15-14 05.7% 18 Waterdance: 73-90 10 f Air Force Reserve Hospita Score by periods	g g g g q q	FG-FGA 1-2 8-11 5-13 4-13 3-9 5-12 0-3 0-0 26-63 1 half: 10 1 half: 11 1 half: 1-1 1 half:	FG-FGA 0-0 0-0 1-5 1-8 0-2 4-10 0-1 0-0 6-26 -33 30.3 -12 8.3 -4 75.0 y Burris	3-4 3-4 1-2 0-0 5-5 3-3 0-0 0-0 15-18	Off 2 2 0 1 0 1 0 1 7	Def 1 7 0 7 3 5 2 0 1 26 6-63 5-26 5-18	Tot 3 9 0 8 3 6 2 0 2 33 83 83	1 2 3 3 2 3 1 1 1 16 .3% .1% .3%	5 19 12 9 11 17 0 0	0 0 3 3 5 1 0 0	1 0 5 2 1 1 1 0 11	2 2 0 0 0 0 0 0 4	0 0 1 2 1 1 0 0 5	19 29 34 37 35 28 12 6 200 200 200 Bench 19
22 Deng Gak 15 Ebuka Izundu 00 Chris Lykes 01 Anthony Lawrence 05 Zach Johnson 05 Dl Vasiljevic 13 Anthony Mack 15 Sam Waardenburg 15 Christopher 16 Sam Hart 16-30 53.3% 17 Christopher 17 Christopher 17 Christopher 17 Christopher 18 Sam Hart 16-30 53.3% 18 Sam Lithari 18-34 35.7% 19 Sam Hart 16-30 53.3% 19 Christopher 18 Sam Hart 16-30 53.3% 19 Christopher 19 Christo	g g g g q q	FG-FGA 1-2 8-11 5-13 4-13 3-9 5-12 0-3 0-0 26-63 1 half: 10 1 half: 11 1 half: 1-1 1 half:	FG-FGA 0-0 0-0 1-5 1-8 0-2 4-10 0-1 0-0 6-26 1-33 30.3 1-4 75.0 y Burris	3-4 3-4 1-2 0-0 5-5 3-3 0-0 0-0 15-18	Off 2 2 0 1 0 1 0 1 7	Def 1 7 0 7 3 5 2 0 1 26 6-63 5-26 5-18	Tot 3 9 0 8 3 6 2 0 2 33 83 83	1 2 3 3 2 3 1 1 1 16 .3%	5 19 12 9 11 17 0 0	0 0 3 3 5 1 0 0	1 0 5 2 1 1 1 0 11	2 2 0 0 0 0 0 0 0 4	0 0 1 2 1 1 0 0 5	19 29 34 37 35 28 12 6 200 200 200 Bench

Mia	icial Basketball Box S mi (FL) vs Penn '04/18 7:00 pm at Ph							isti	cs						
Mia	ımi (FL) 75 • 5-4														
			Total	3-Ptr		Ret	oun	ds							
::	Player		FG-FGA	FG-FGA	FT-FTA	Off	Def	Tot	PF	TP	Α	то	Blk	StI	Min
21	Sam Waardenburg	f	5-7	2-3	2-3	2	1	3	2	14	0	1	0	0	37
15	Ebuka Izundu	с	4-8	0-0	1-1	4	3	7	5	9	2	0	0	2	26
00	Chris Lykes	9	5-15	0-4	6-8	0	4	4	4	16	5	4	0	0	31
01	DJ Vasiljevic	g	4-7	2-5	0-0	2	1	3	3	10	0	0	0	0	34
03	Anthony Lawrence	g	3-6	1-2	2-4	0	3	3	2	9	2	1	1	0	34
05	Zach Johnson		7-14	1-5	2-3	0	1	1	0	17	1	1	1	0	29
13	Anthony Mack		0-1	0-1	0-0	0	1	1	0	0	0	0	0	0	9
	Team					1	1	2		_					
	Totals		28-58	6-20	13-19	9	15	24	16	75	10	7	2	2	200
3FG	% 1st Half: 14-27 51.9% % 1st Half: 4-8 50.0% % 1st Half: 4-7 57.1%	2nc	half: 14 half: 2- half: 9-		% Gan	ne: 2 ne: 1	5-20	30	.0%						Deadball ebounds 2
Pei	nn 89 • 7-2														
			Total	3-Ptr		Ret	oun	ds .							
::	Player		FG-FGA	FG-FGA	FT-FTA	Off	Def	Tot	PF	TP	Α	TO I	Blk	Stl	Min
00	Max Rothschild	f	1-2	0-0	3-4	0	2	2	3	5	3	2	1	2	18
25	AJ Brodeur	f	9-15	0-0	0-1	1	7	8	3	18	6	3	1	2	35
02	Antonio Woods	q	2-6	0-2	3-4	0	5	5	1	7	4	0	0	0	35
12	Devon Goodman	9	6-10	3-5	1-1	1	1	2	4	16	4	2	1	0	34
20	Bryce Washington	g	3-7	1-5	0-0	2	1	3	5	7	0	0	0	0	21
03	Jake Silpe		3-4	3-4	1-2	0	6	6	2	10	5	0	0	0	25
05	Jackson Donahue		1-1	1-1	0-0	1	0	1	0	3	0	0	0	0	5
23	Michael Wang		9-12	5-6	0-0	2	2	4	0	23	1	2	0	0	27
	Team					2	1	3		_				_	
	Totals		34-57	13-23	8-12	9	25	34	18	89	23	9	3	4	200
FG	% 1st Half: 19-29 65.5%	2nc	half: 15	-28 53.6	% Gan	ne: 3	4-57	59	.6%						Deadball
	% 1st Half: 11-18 61.1%		half: 2			ne: 1								R	ebounds 3
FT	% 1st Half: 1-2 50.0%	2nc	half: 7	10 70.0	l% Gan	ne:	B-12	66	.7%						3
Offic	ials: Nathan Farrell, Alfred Sr	mith,I	amar Sin	npson											
	nical fouls: Miami (FL)-None	. Pen	n-None.												
Atte	ndance: 3019														
Sco	re by periods	1st	2nd To	otal					In	0	ff	2nd	Fa	st	
		36		75			Point	s	Paint	T/	0 0	hance	Bre	ak	Bench
Peni		50		39			UM PENN		34 42	8		9	6		17 36
							LEM	•		-	-		1	•	30
	FG - UM 2nd-01:32, PENN 2nd-0											time.			
	est lead - UM by 4 1st-18:29, PE ed for 01:47. PENN led for 37:20								Le	ad ch	ange	d - 1 ti	me.		
		and the	CORE LINE												



Fla. Atlantic 55 • 8-4 ## Player Daylen Sebree	f	Total												
00 Jaylen Sebree 01 Madiaw Niang 25 Karlis Silins 03 Anthony Adger														
Jaylen Sebree Madiaw Niang Karlis Silins Anthony Adger			3-Ptr	l		ound								
01 Madiaw Niang 25 Karlis Silins 03 Anthony Adger			FG-FGA						TP			Blk		
25 Karlis Silins 03 Anthony Adger		6-14	4-7	2-2	0	1	1	2	18	1	3	0	0	28
03 Anthony Adger	f	2-6	0-2	0-0	2	4	6	2	4	1	2	0	1	26
	f	0-0	0-0	0-0	0	0	0	0	0	0	0	0	0	
	9	7-14	5-9	0-1	0	4	4	2	19	2	4	0	2	3
23 Richardson Maitre	9	0-4	0-2	0-0	0	1	1	1	0	0	1	0	0	14
10 Kevaughn Ellis		0-1	0-1	0-0	0	0	0	2	0	0	0	0	0	14
11 Michael Forrest		2-9	0-4	1-2	0	4	4	3	5	5	4	0	0	29
12 Aleksandar Zecevic		1-4	0-0	2-2	3	2	5	0	4	1	1	0	0	14
21 Simeon Lepichev		2-5	0-1	1-2	4	3	7	2	0	1	1	0	0	3
24 Cedric Jackson		0-3	0-3	0-0				2	U	0	0	0	0	- 7
Team Totals	_	20.00	0.30	6-9	2	5	7 35					0		20
Totals		20-60	9-29	0-9	11	24 :	35	16	55	11	16	U	3	20
		Total	3-Ptr FG-FGA	ler er.		ound								١
## Player		1-5	1-4	1-2	Off O	Der i		PF	TP			Blk		Mi
21 Sam Waardenburg 15 Ebuka Izundu	f	1-5												
			0.0				2	1	4	1	2	0	0	
	с	9-11	0-0	1-2	2	11 :	13	1	19	0	1	3	2	31
00 Chris Lykes	9	5-12	0-4	2-2	2	11 :	13	1	19	0	1 2	3	2	3:
00 Chris Lykes 01 DJ Vasiljevic	9	5-12 3-7	0-4 3-7	2-2 0-0	0 0	11 :	13 1 5	1 4 0	19 12 9	7	1 2	0	2 3 1	31 29 31
00 Chris Lykes 01 DJ Vasiljevic 03 Anthony Lawrence	9	5-12 3-7 6-12	0-4 3-7 3-8	2-2 0-0 2-2	2 0 0 2	11 : 1 5 6	13 1 5 8	1 4 0 2	19 12 9	0 7 3 8	1 2 1 3	3 0 0	2 3 1	31 29 31 31
00 Chris Lykes 01 DJ Vasiljevic 03 Anthony Lawrence 02 Willie Herenton	9	5-12 3-7 6-12 0-0	0-4 3-7 3-8 0-0	2-2 0-0 2-2 0-0	2 0 0 2 0	11 : 1 5 6 0	13 1 5 8 0	1 4 0 2 0	19 12 9 17 0	0 7 3 8 0	1 2 1 3 0	3 0 0 0	2 3 1 1 0	3: 29 3: 3:
00 Chris Lykes 01 DJ Vasiljevic 03 Anthony Lawrence 02 Willie Herenton 05 Zach Johnson	9	5-12 3-7 6-12 0-0 2-6	0-4 3-7 3-8 0-0 0-2	2-2 0-0 2-2 0-0 2-2	2 0 0 2 0	11 : 5 6 0 3	13 1 5 8 0 3	1 4 0 2 0 3	19 12 9 17 0 6	0 7 3 8 0 0	1 2 1 3 0 1	3 0 0	2 3 1 1 0 2	29 31 29 31 31 31 21
Chris Lykes DJ Vasiljevic Anthony Lawrence Willie Herenton SZach Johnson Anthony Mack	9	5-12 3-7 6-12 0-0	0-4 3-7 3-8 0-0	2-2 0-0 2-2 0-0	2 0 0 2 0 0	11 : 5 6 0 3 0	13 1 5 8 0 3	1 4 0 2 0	19 12 9 17 0	0 7 3 8 0	1 2 1 3 0 1	3 0 0 0 0	2 3 1 1 0	3: 29 3: 3: 3: 2:
Chris Lykes DJ Vasiljevic Anthony Lawrence Willie Herenton Zach Johnson	9	5-12 3-7 6-12 0-0 2-6	0-4 3-7 3-8 0-0 0-2	2-2 0-0 2-2 0-0 2-2 0-0	2 0 0 2 0	11 : 5 6 0 3 0 3	13 5 8 0 3 0	1 4 0 2 0 3	19 12 9 17 0 6	0 7 3 8 0 0 2	1 2 1 3 0 1	3 0 0 0 0	2 3 1 1 0 2	3: 2: 3: 3: 3: 2: 2:
Chris Lykes Di Di Vasiljevic Anthony Lawrence Willie Herenton Sach Johnson Anthony Mack Team Totals	9	5-12 3-7 6-12 0-0 2-6 3-4	0-4 3-7 3-8 0-0 0-2 2-3	2-2 0-0 2-2 0-0 2-2 0-0 8-10	2 0 0 2 0 0 0 0	11 : 5 6 0 3 0 3 3 31 :	13 5 8 0 3 0 3	1 4 0 2 0 3 2	19 12 9 17 0 6	0 7 3 8 0 0	1 2 1 3 0 1 0 2	3 0 0 0 0 1	2 3 1 1 0 2 1	3: 3: 3: 3: 2: 2: 2:
00 Chris Lykes 01 DJ Vasiljevic 03 Anthony Lawrence 02 Willie Herenton 05 Zach Johnson 13 Anthony Mack Team Totals FG % 1st Half: 20-34 58.89	g g q	5-12 3-7 6-12 0-0 2-6 3-4 29-57	0-4 3-7 3-8 0-0 0-2 2-3 9-28	2-2 0-0 2-2 0-0 2-2 0-0 8-10	2 0 0 2 0 0 0 0 4	11 : 5 6 0 3 0 3 31 : 9-57	13 1 5 8 0 3 0 3 35	1 4 0 2 0 3 2	19 12 9 17 0 6	0 7 3 8 0 0 2	1 2 1 3 0 1 0 2	3 0 0 0 0 1	2 3 1 1 0 2 1	3 2! 3: 3: 2: 2: 2: 2: 2: 2: 2: 2: 3:
Chris Lykes Di Vasiljevic Anthony Lawrence Willie Herenton Zach Johnson Anthony Mack Team Totals FG % 1st Half: 20-34 58.89 3FG % 1st Half: 5-13 38.59	g g q	5-12 3-7 6-12 0-0 2-6 3-4 29-57 half: 9	0-4 3-7 3-8 0-0 0-2 2-3	2-2 0-0 2-2 0-0 2-2 0-0 8-10	2 0 0 2 0 0 0 0	11 : 5 6 0 3 0 3 31 : 9-57 9-28	13 1 5 8 0 3 0 3 35 50.	1 4 0 2 0 3 2	19 12 9 17 0 6	0 7 3 8 0 0 2	1 2 1 3 0 1 0 2	3 0 0 0 0 1	2 3 1 1 0 2 1	3 2! 3: 3: 2: 2: 2: 2: 2: 2: 2: 2: 3:
00 Chris Lykes 01 DJ Vasiljevic 03 Anthony Lawrence 02 Willie Herenton 05 Zach Johnson 13 Anthony Mack Team Totals FG % 1st Half: 20-34 58.89 376 % 1st Half: 3-13 38.59 FT % 1st Half: 1-1 100.4	9 9 9 9 2 0 2nd 0 2nd	5-12 3-7 6-12 0-0 2-6 3-4 29-57 shalf: 9-1 shalf: 4-1 shalf: 7-1	0-4 3-7 3-8 0-0 0-2 2-3 9-28 -23 39.1 -15 26.7 -9 77.8	2-2 0-0 2-2 0-0 2-2 0-0 8-10	2 0 0 2 0 0 0 0 4	11 : 5 6 0 3 0 3 31 : 9-57 9-28	13 1 5 8 0 3 0 3 35 50.	1 4 0 2 0 3 2	19 12 9 17 0 6	0 7 3 8 0 0 2	1 2 1 3 0 1 0 2	3 0 0 0 0 1	2 3 1 1 0 2 1	3 2! 3: 3: 2: 2: 2: 2: 2: 2: 2: 2: 3: 3: 3:
00 Chris Lykes 10 J Vasiljevic 21 Anthony Lawrence 22 Willie Herenton 23 Zach Johnson 24 Anthony Mack Team Totals 76 % 1st Half: 20-34 58.89 3FG % 1st Half: 5-13 38.59 7F % 1st Half: 1 100.00 Micals: Claerace Armstrong, The	9 9 9 9 0 2nd 0 2nd im Con	5-12 3-7 6-12 0-0 2-6 3-4 29-57 1 half: 9-1 1 half: 7 ner,Raym	0-4 3-7 3-8 0-0 0-2 2-3 9-28 -23 39.1 15 26.1 1-9 77.8 ie Styons	2-2 0-0 2-2 0-0 2-2 0-0 8-10	2 0 0 2 0 0 0 0 4	11 : 5 6 0 3 0 3 31 : 9-57 9-28	13 1 5 8 0 3 0 3 35 50.	1 4 0 2 0 3 2	19 12 9 17 0 6	0 7 3 8 0 0 2	1 2 1 3 0 1 0 2	3 0 0 0 0 1	2 3 1 1 0 2 1	3 2! 3: 3: 2: 2: 2: 2: 2: 2: 2: 2: 3: 3: 3:
00 Chris Lykes 10 Di Vasiljevic 20 Anthony Lawrence 21 Willie Herenton 22 Azchi Johnson 23 Anthony Mack Team Totals FG % 1st Half: 20-34 58.89 3FG % 1st Half: 5-13 38.59 FT % 1st Half: 1-1 100. 00Ticlais: Clarence Armstrong, IT	9 9 9 9 0 2nd 0 2nd im Con	5-12 3-7 6-12 0-0 2-6 3-4 29-57 1 half: 9-1 1 half: 7 ner,Raym	0-4 3-7 3-8 0-0 0-2 2-3 9-28 -23 39.1 15 26.1 1-9 77.8 ie Styons	2-2 0-0 2-2 0-0 2-2 0-0 8-10	2 0 0 2 0 0 0 0 4	11 : 5 6 0 3 0 3 31 : 9-57 9-28	13 1 5 8 0 3 0 3 35 50.	1 4 0 2 0 3 2	19 12 9 17 0 6	0 7 3 8 0 0 2	1 2 1 3 0 1 0 2	3 0 0 0 0 1	2 3 1 1 0 2 1	3 2! 3: 3: 2: 2: 2: 2: 2: 2: 2: 2: 3: 3: 3:
00 Chris Lykes 01 DJ Vasiljevic 03 Anthony Lawrence 02 Willie Herenton 05 Zach Johnson 13 Anthony Mack Team Totals FG % 1st Half: 20-34 58.89 376 % 1st Half: 3-13 38.59 FT % 1st Half: 1-1 100.4	g g q % 2nd % 2nd 0 2nd im Con	5-12 3-7 6-12 0-0 2-6 3-4 29-57 1 half: 9-1 1 half: 4 1 half: 7 ner,Raym ami (FL)-l	0-4 3-7 3-8 0-0 0-2 2-3 9-28 -23 39.1 15 26.1 1-9 77.8 ie Styons	2-2 0-0 2-2 0-0 2-2 0-0 8-10	2 0 0 2 0 0 0 0 4	11 : 5 6 0 3 0 3 31 : 9-57 9-28	13 1 5 8 0 3 0 3 35 50.	1 4 0 2 0 3 2	19 12 9 17 0 6	0 7 3 8 0 0 2 21	1 2 1 3 0 1 0 2	3 0 0 0 0 1	2 3 1 1 0 2 1	31 32 31 31 21 21 200 Deadb
on Chris Lykes in Di Vasiljevic 3 Anthony Lawrence 2 Willie Herenton 5 Zach Johnson 13 Anthony Mack Team Totals 36% is It Half: 20-34 S8.89 36% is It Half: 1-1 30-39 76% is It Half: 1-1 100.0 Officials: Clarence Armstrong, Ti-rechoical fosis: Fie. Atlantic-No- Attendance: 6222	g g q % 2nd % 2nd 0 2nd im Con	5-12 3-7 6-12 0-0 2-6 3-4 29-57 I half: 9-1 I half: 4 I half: 7 ner,Raym ami (FL)-1	0-4 3-7 3-8 0-0 0-2 2-3 9-28 -23 39.1 15 26.1 1-9 77.8 ie Styons None.	2-2 0-0 2-2 0-0 2-2 0-0 8-10	2 0 0 2 0 0 0 0 4	11 : 5 6 0 3 0 3 31 : 9-57 9-28	13 1 5 8 0 3 0 3 5 5 3 5 3 5 8 8 8 8 8 8 8 8 8 8 8 8 8	1 4 0 2 0 3 2 13 9%	19 12 9 17 0 6 8	0 7 3 8 0 0 2 21	1 2 1 3 0 1 0 2 12	3 0 0 0 0 0 1 0 4	2 3 1 1 0 2 1	31 32 31 31 21 21 200 Deadb

ampbell vs Miami (FL) 2/29/18 4:00 pm at Co	oral	Gables	, Fla. (\	Vatsco	Cen	ter)								
Campbell 62 • 6-7														
		Total	3-Ptr		Ret	ooun	ds							
# Player		FG-FGA	FG-FGA	FT-FTA	Off	Def	Tot	PF	TP	A	TO	Blk	StI	Min
4 Isaac Chatman	f	1-2	0-1	0-0	0	5	5	1	2	2	0	0	1	27
5 Andrew Eudy	c	5-11	0-2	4-4	5	6	11	4	14	2	3	0	2	28
o Trey Spencer	q	2-7	2-7	0-0	1	0	1	4	6	1	2	0	2	33
3 Chris Clemons	g	7-21	2-10	3-4	0	2	2	3	19	3	4	0	2	32
2 Cory Gensler	9	2-10	1-8	1-1	2	3	5	4	6	2	0	0	2	32
2 Ja'Cor Nelson		6-13	1-4	1-2	2	2	4	3	14	2	1	0	3	30
Jordan Whitfield		0-0	0-0	0-0	0	0	0	0	0	0	1	0	0	6
Brooks Cluxton		0-0	0-0	1-2	1	0	1	0	1	1	0	0	0	12
Team					2	0	2				2			
Totals		23-64	6-32	10-13	13	18	31	19	62	13	13	0	12	200
FG % 1st Half: 10-29 34.5% FG % 1st Half: 3-16 18.8% FT % 1st Half: 3-5 60.0% 4iami (FL) 73 • 8-4	2nd	i half: 13 i half: 3- i half: 7	16 18.8	3% Gar	ne: 2 ne: 1	6-32	18	.8%					R	ebounds 3
mann (1L) 73 - 0-4		Total	3-Ptr		Rot	nun	de							
# Player				FT-FTA				PF	TP	A	то	Blk	Stil	Min
1 Sam Waardenburg	f	1-4	0-1	0-0	0	4	4	4	2	1	2	1	1	27
5 Ebuka Izundu	c	2-4	0-0	0-0	2	6	8	1	4	2	1	1	1	30
n Chris Lykes	0	7-12	4-8	3-8	0	2	2	2	21	2	6	0	2	35
1 DJ Vasilievic	q	3-5	1-3	3-4	1	3	4	1	10	2	3	0	0	34
3 Anthony Lawrence	9	5-11	1-4	0-0	0	8	8	2	11	3	3	1	2	34
s Zach Johnson		5-6	5-6	7-9	0	5	5	3	22	2	3	1	2	26
3 Anthony Mack		1-2	1-2	0-0	0	0	0	0	3	1	ō	0	0	14
Team					2	0	2							
Totals		24-44	12-24	13-21	5	28	33	13	73	13	18	4	8	200
FG % 1st Half: 14-24 58.3% FFG % 1st Half: 8-13 61.5% FT % 1st Half: 1-2 50.0% fficials: Mark Schnur, Mike Robe echnical fouls: Campbell-None. ttendance: 6789	2nd 2nd erts,B		-11 36.4 -19 63.2 nnell	1% Gar	ne: 2 ne: 1 ne: 1	2-24	50	.0%						Deadball ebounds 5
Score by periods	1st	2nd To	otal					In	0	ff	2nd	Fa	et	
	26		52			Point		Paint 26	T/		hance 4	Bre		Bench 15
	37	36 7	73			UM	۲	26	1		3	1		15 25
liami (FL)														

Official Basketball Box S NC State vs Miami (FL)							stic	s						
01/03/19 7:00 pm at C		Gables	, FL (W	atsco C	ente	er)								
NC State 87 • 13-1, 1-0	•													
		Total	3-Ptr			ound								
## Player			FG-FGA						TP		TO			
33 Wyatt Walker	c	3-7	0-0	3-4	8		11	4	9	0	2	0	0	23
02 Torin Dorn	9	3-9	0-3	1-2	0	6	6	1	7	3	1	1	2	33
10 Braxton Beverly	9	4-12	3-10	0-0	2	2	4	3	11	6	4	0	0	30
13 C.J. Bryce	9	4-10	0-3	2-2	3	6	9	3	10	2	1	0	0	
24 Devon Daniels 00 Derek Funderburk	q	7-10	2-2	3-4	1	7	8	5	19	0	3	1	2	32 16
00 Derek Funderburk 04 Jericole Hellems		1-7	1-1	1-2 0-0	0	2	2	1	8	0	0	1	0	16
os Fric Lockett		0-2	0-1	0-0	2	0	2	1	0	1	0	0	0	6
11 Markell Johnson		6-8	4-6	4-4	0	4	4	2	20	5	4	0	0	23
Team		0.0	7-0	7-4	1	0	1	-	20	3	4	U	U	23
Totals		31-68	11-30	14-18				23	87	17	16	3	4	200
Minmi /EI \ 02 + 0 E A	•													
Miami (FL) 82 • 8-5, 0-	1	Total	3-Ptr			ound								
## Player		FG-FGA	FG-FGA		Off	Def T	ot	PF	ТР		то			Min
## Player 21 Sam Waardenburg	f	FG-FGA 0-2	FG-FGA 0-1	0-0	Off 0	Def T	ot 0	4	0	0	1	0	0	15
Player Sam Waardenburg Ebuka Izundu	f c	FG-FGA 0-2 4-8	FG-FGA 0-1 0-1	0-0 2-5	Off 0 7	Def T 0 4 1	0 11	4	0 10	0	1	0	0	15 36
Player Sam Waardenburg Ebuka Izundu Chris Lykes	f c g	FG-FGA 0-2 4-8 10-15	FG-FGA 0-1 0-1 3-4	0-0 2-5 5-6	Off 0 7 0	Def T 0 4 1 0	0 11 0	4 2 3	0 10 28	2 2	1 2	0 0	0 0 1	15 36 35
Player Sam Waardenburg Sebuka Izundu Chris Lykes D J Vasiljevic	f c g	0-2 4-8 10-15 1-5	FG-FGA 0-1 0-1 3-4 1-4	0-0 2-5 5-6 3-4	Off 0 7 0	Def T 0 4 1 0 3	0 11 0 3	4 2 3 1	0 10 28 6	0 2 2 1	1 1 2 0	0 0 0	0 1 1	15 36 35 27
Player Sam Waardenburg Sbuka Izundu Chris Lykes D DJ Vasiljevic Anthony Lawrence	f c g	FG-FGA 0-2 4-8 10-15 1-5 4-7	FG-FGA 0-1 0-1 3-4 1-4 3-4	0-0 2-5 5-6 3-4 1-4	Off 0 7 0 0	Def T 0 4 1 0 3 5	0 11 0 3 6	4 2 3 1	0 10 28 6 12	0 2 2 1 3	1 1 2 0 2	0 0 0 0	0 1 1 2	15 36 35 27 28
Player Sam Waardenburg Febuka Izundu Chris Lykes Di DJ Vasiljevic Anthony Lawrence Zach Johnson	f c g	0-2 4-8 10-15 1-5 4-7 7-17	0-1 0-1 3-4 1-4 3-4 2-5	0-0 2-5 5-6 3-4	Off 0 7 0 0 1 1	Def T 0 4 1 0 3	0 11 0 3 6 5	4 2 3 1	0 10 28 6 12 21	0 2 2 1	1 1 2 0	0 0 0	0 1 1	15 36 35 27 28 32
Player Sam Waardenburg Ebuka Izundu Chris Lykes D J Vasiljevic Anthony Lawrence Zach Johnson Anthony Mack	f c g	FG-FGA 0-2 4-8 10-15 1-5 4-7	FG-FGA 0-1 0-1 3-4 1-4 3-4	0-0 2-5 5-6 3-4 1-4 5-10	Off 0 7 0 0	Def T 0 4 1 0 3 5 4	0 11 0 3 6 5	4 2 3 1 1	0 10 28 6 12	0 2 2 1 3 4	1 1 2 0 2	0 0 0 0 1	0 0 1 1 2 2	15 36 35 27 28
Player Sam Waardenburg Febuka Izundu Chris Lykes Di DJ Vasiljevic Anthony Lawrence Zach Johnson	f c g	0-2 4-8 10-15 1-5 4-7 7-17	FG-FGA 0-1 0-1 3-4 1-4 3-4 2-5 1-6	0-0 2-5 5-6 3-4 1-4 5-10	Off 0 7 0 0 1 1 0	Def T 0 4 1 0 3 5 4 2	0 11 0 3 6 5 2	4 2 3 1 1	0 10 28 6 12 21	0 2 2 1 3 4 0	1 1 2 0 2	0 0 0 0 1	0 0 1 1 2 2	15 36 35 27 28 32 27
22 Player 21 Sam Waardenburg 22 Sam Waardenburg 23 Ebuka Izundu 25 Chika Lykes 26 DJ Vasiljevic 26 Zach Johnson 26 Zach Johnson 27 Totals	f c g g	FG-FGA 0-2 4-8 10-15 1-5 4-7 7-17 2-7	FG-FGA 0-1 0-1 3-4 1-4 3-4 2-5 1-6	0-0 2-5 5-6 3-4 1-4 5-10 0-0	Off 0 7 0 0 1 1 0 0	Def T 0 4 1 0 3 5 4 2 2	0 11 0 3 6 5 2 2	4 2 3 1 1 1 2	0 10 28 6 12 21 5	0 2 2 1 3 4 0	1 1 2 0 2 1	0 0 0 0 1 0	0 0 1 1 2 2 1	15 36 35 27 28 32 27
### Player 21 Sam Waardenburg 15 Ebuka Izundu 16 Chris Lykes 17 DJ Vasiljevic 18 Anthony Lawrence 19 Zach Johnson 13 Anthony Mack Team Totals FG % 1st Half: 17-34 50.0% 756 % 1st Half: 5-11 45.5%	f c g g g g 2no	FG-FGA 0-2 4-8 10-15 1-5 4-7 7-17 2-7 28-61	FG-FGA 0-1 0-1 3-4 1-4 3-4 2-5 1-6 10-25 1-27 40.: -14 35.:	0-0 2-5 5-6 3-4 1-4 5-10 0-0 16-29	Off 0 7 0 0 1 1 0 0 9	Def T 0 4 1 0 3 5 4 2 2 20 2 8-61 0-25	0 11 0 3 6 5 2 2 2 45.9	4 2 3 1 1 1 2 14	0 10 28 6 12 21 5	0 2 2 1 3 4 0	1 1 2 0 2 1	0 0 0 0 1 0	0 0 1 1 2 2 1	15 36 35 27 28 32 27 200 Deadball
22 Player 21 Sam Waardenburg 22 Sam Waardenburg 23 Ebuka Izundu 20 Chris Lykes 21 DJ Vasiljevic 20 Anthony Lawrence 25 Zach Johnson 25 Anthony Mack Team 26 Totals 27 FG % 1st Half: 17-34 50.0%	f c g g g g 2no	FG-FGA 0-2 4-8 10-15 1-5 4-7 7-17 2-7 28-61	FG-FGA 0-1 0-1 3-4 1-4 3-4 2-5 1-6 10-25 1-27 40.: -14 35.:	0-0 2-5 5-6 3-4 1-4 5-10 0-0 16-29	Off 0 7 0 0 1 1 0 0 9	Def T 0 4 1 0 3 5 4 2 2 20 2	0 11 0 3 6 5 2 2 2 45.9	4 2 3 1 1 1 2 14	0 10 28 6 12 21 5	0 2 2 1 3 4 0	1 1 2 0 2 1	0 0 0 0 1 0	0 0 1 1 2 2 1	15 36 35 27 28 32 27 200 Deadbal
### Player 22 Sam Waardenburg 15 Ebuka Izundu O Chris Lykes 10 DJ Vasiljevic 3 Anthony Lawrence 5 Zach Johnson 13 Anthony Mack Team Totals F6 % 1st Half: 17-34 Son F7 % 1st Half: 6-13 46.2%	f c g g g g g 2no	FG-FGA 0-2 4-8 10-15 1-5 4-7 7-17 2-7 28-61 1 half: 1: 1 half: 5 1 half: 10	FG-FGA 0-1 0-1 3-4 1-4 3-4 2-5 1-6 10-25 1-27 40.: 1-14 35.: 0-16 62.5	0-0 2-5 5-6 3-4 1-4 5-10 0-0 16-29	Off 0 7 0 0 1 1 0 0 9	Def T 0 4 1 0 3 5 4 2 2 20 2 8-61 0-25	0 11 0 3 6 5 2 2 2 45.9	4 2 3 1 1 1 2 14	0 10 28 6 12 21 5	0 2 2 1 3 4 0	1 1 2 0 2 1	0 0 0 0 1 0	0 0 1 1 2 2 1	15 36 35 27 28 32 27 200 Deadball
sz Player 21 Sam Waardenburg 21 Sam Waardenburg 35 Ebuka Izundu 00 Chris Lykes 01 DJ Vasiljevic 03 Anthony Lawrence 13 Anthony Mack Team Totals 76 % 1st Haif: 17-34 50.0% 376 % 1st Haif: 5-11 45.5% 07ficials: Reent Hampton, Doug 3	f c g g g g g s 2no	FG-FGA 0-2 4-8 10-15 1-5 4-7 7-17 2-7 28-61 1 half: 1: 1 half: 5 5 half: 1:	FG-FGA 0-1 0-1 3-4 1-4 3-4 2-5 1-6 10-25 1-27 40.2 1-4 35.2 1-16 62.5 1-16 62.5	0-0 2-5 5-6 3-4 1-4 5-10 0-0 16-29	Off 0 7 0 0 1 1 0 0 9	Def T 0 4 1 0 3 5 4 2 2 20 2 8-61 0-25	0 11 0 3 6 5 2 2 2 45.9	4 2 3 1 1 1 2 14	0 10 28 6 12 21 5	0 2 2 1 3 4 0	1 1 2 0 2 1	0 0 0 0 1 0	0 0 1 1 2 2 1	15 36 35 27 28 32 27 200 Deadball
sz Player 21 Sam Waardenburg 21 Sam Waardenburg 35 Ebuka Izundu 00 Chris Lykes 01 DJ Vasiljevic 03 Anthony Lawrence 13 Anthony Mack Team Totals 76 % 1st Haif: 17-34 50.0% 376 % 1st Haif: 5-11 45.5% 07ficials: Reent Hampton, Doug 3	f c g g g g g s 2no	FG-FGA 0-2 4-8 10-15 1-5 4-7 7-17 2-7 28-61 1 half: 1: 1 half: 5 5 half: 1:	FG-FGA 0-1 0-1 3-4 1-4 3-4 2-5 1-6 10-25 1-27 40.2 1-4 35.2 1-16 62.5 1-16 62.5	0-0 2-5 5-6 3-4 1-4 5-10 0-0 16-29	Off 0 7 0 0 1 1 0 0 9	Def T 0 4 1 0 3 5 4 2 2 20 2 8-61 0-25	0 11 0 3 6 5 2 2 2 45.9	4 2 3 1 1 1 2 14	0 10 28 6 12 21 5	0 2 2 1 3 4 0	1 1 2 0 2 1	0 0 0 0 1 0	0 0 1 1 2 2 1	15 36 35 27 28 32 27 200 Deadball
rs Player 21 Sam Wardenburg 21 Sam Wardenburg 31 Sam Wardenburg 32 Ebuka Izundu 30 Chris Lykes 30 DJ Vasiljevic 30 Anthony Lawrence 31 Anthony Mack Team Totals 75 % 1st Haff 5-13 45.5% 77 % 1st Haff 5-13 45.2% 37 Michaels: Brent Hampton, Doug 9 6 technical fouls: NC State-None.	f c g g g g g s 2no	FG-FGA 0-2 4-8 10-15 1-5 4-7 7-17 2-7 28-61 d half: 1: d half: 5 d half: 1: , Ted Vale i (FL)-No	FG-FGA 0-1 0-1 3-4 1-4 3-4 2-5 1-6 10-25 1-27 40.2 1-4 35.2 1-16 62.5 1-16 62.5	0-0 2-5 5-6 3-4 1-4 5-10 0-0 16-29	Off 0 7 0 0 1 1 0 0 9	Def T 0 4 1 0 3 5 4 2 2 2 20 2 8-61 0-25 6-29	ot 0 111 0 3 6 5 2 2 2 9 45.5 55.2	4 2 3 1 1 1 2 14 9% 0% 1n	0 10 28 6 12 21 5	0 2 2 1 3 4 0	1 1 2 0 2 1 0 7	0 0 0 0 0 1 0 0	0 0 1 1 2 2 1 7	15 36 35 27 28 32 27 200 Deadball sebound:
sz Player 21 Sam Wardenburg 21 Sam Wardenburg 5 Ebuka Izundu 60 Chris Lykes 60 DJ Vasiljevic 60 Anthony Lawrence 60 Zach Johnson 11 Anthony Mack Team Totals 76 % 1st Haif: 17-34 50.0% 376 % 1st Haif: 5-11 45.2% 776 % 1st Haif: 5-13 45.2% 776 ist Haif: 5-13 45.2% 7776 ist Haif: 5-13 45.2% 7777	f c g g g g g g s 2nd 2nd 2nd 2nd 2nd 2nd 2nd 37	FG-FGA 0-2 4-8 10-15 1-5 4-7 7-17 2-7 28-61 1 half: 1: 1 half: 5: 1 half: 1:	FG-FGA 0-1 0-1 3-4 1-4 3-4 2-5 1-6 10-25 1-7 14 35: 0-16 62: entine ne.	0-0 2-5 5-6 3-4 1-4 5-10 0-0 16-29	Off 0 7 0 0 1 1 0 0 9	Def T 0 4 1 0 3 5 4 2 2 20 2 8-61 0-25 6-29	ot 0 111 0 3 6 5 2 2 2 9 45.5 55.2	4 2 3 1 1 1 1 2 14 9% 0% 2%	0 10 28 6 12 21 5	0 2 2 1 3 4 0	1 1 2 0 2 1 0 7	0 0 0 0 0 1 0 0	0 0 1 1 2 2 1 7	15 36 35 27 28 32 27 200 Deadbal ebound 4
zz Player 21 Sam Wardenburg 21 Sam Wardenburg 35 Ebuka Izundu 60 Chris Iykes 60 Di Vasiljevic 60 Anthony Lawrence 65 Zach Johnson 61 Jean 67 Wack 67 Totals 67 Warden	f c g g g g s 2nn s 2nn s 2nn Miam	FG-FGA 0-2 4-8 10-15 1-5 4-7 7-17 2-7 28-61 1 half: 1: 1 half: 5: 1 half: 1:	FG-FGA 0-1 0-1 3-4 1-4 2-5 1-6 10-25 1-7 4 0.5 1-16 62.5 entine ne.	0-0 2-5 5-6 3-4 1-4 5-10 0-0 16-29	Off 0 7 0 0 1 1 0 0 9	Def T 0 4 1 0 3 5 4 2 2 2 20 2 8-61 0-25 6-29	ot 0 111 0 3 6 5 2 2 2 9 45.5 55.2	4 2 3 1 1 1 2 14 9% 0% 1n	0 10 28 6 12 21 5	0 2 2 1 3 4 0	1 1 2 0 2 1 0 7	0 0 0 0 1 0 0	0 0 1 1 2 2 1 7	15 36 35 27 28 32 27 200 Deadball sebound 4
## Player 21 Sam Wardenburg 21 Sam Wardenburg 35 Ebuka Izundu 00 Chris Lykes 01 DJ Vasiljevic 03 Anthony Lawrence 05 Zach Johnson 13 Anthony Mack Team 76 % 1st Half: 17.94 500, 75 76 % 1st Half: 6-13 46.59 77 % 1st Half: 6-13 46.59 77 % 1st Half: 6-13 46.59 78 % 1st Half: 6-13	f c g g g g g 2nn 2nn 2nn 2nn 2nn Miam	FG-FGA 0-2 4-8 10-15 1-5 4-7 7-17 2-7 28-61 1 half: 1: 1 half: 5: 1 half: 1:	FG-FGA 0-1 0-1 3-4 1-4 3-4 2-5 1-6 10-25 1-7 14 35: 0-16 62: entine ne.	0-0 2-5 5-6 3-4 1-4 5-10 0-0 16-29	Off 0 7 0 0 1 1 0 0 9	Def T 0 4 1 0 3 5 4 2 2 2 20 2 (8-61 6-29	ot 0 111 0 3 6 5 2 2 2 9 45.5 55.2	4 2 3 1 1 1 1 2 14 9% 0% 2%	0 10 28 6 12 21 5 82	0 2 2 1 3 4 0	1 1 2 0 2 1 0 7	0 0 0 0 1 0 0 0	0 0 1 1 2 2 1 7 R	15 36 35 27 28 32 27 200 Deadbal ebound 4
21 Sam Waardenburg	f c g g g g g s 2nows 2n	FG-FGA 0-2 4-8 10-15 1-5 4-7 7-17 2-7 28-61 d half: 1: d half: 1: d half: 1: f half: 50 i half: 1: s half: 1: f half: 1:	FG-FGA 0-1 0-1 3-4 1-4 3-4 2-5 1-6 10-25 1-27 40.7 1-14 35.7 0-16 62.9 notine ne.	0-0 2-5 5-6 3-4 1-4 5-10 0-0 16-29	Off 0 7 0 0 1 1 0 0 9	Def T 0 4 1 0 3 5 4 2 2 2 20 2 (8-61 6-29	ot 0 111 0 3 6 5 2 2 2 9 45.5 55.2	4 2 3 1 1 1 1 2 14 9% 0% 2%	0 10 28 6 12 21 5 82	0 2 2 1 3 4 0	1 1 2 0 2 1 0 7	0 0 0 0 1 0 0 0	0 0 1 1 2 2 1 7 1 R	15 36 35 27 28 32 27 200 Deadball ebounds 4

01/06/19 6:00 pm at Lo	uis	ville, K	Y (KFC	Yum! C	ente	r								
Miami (FL) 73 • 8-6 (0-	2)													
		Total	3-Ptr			ooun								
## Player				FT-FTA					TP		TO		Stl	Min
15 Ebuka Izundu	c	1-5	0-0	6-7	5	5	10	3	8	0	3	0	0	26
00 Chris Lykes	9	6-12	2-5	4-5	1	3	4	1	18	4	2	0	0	33
3 Anthony Lawrence	9	1-6	1-5	1-2	0	1	1	3	4	1	2	0	1	24
os Zach Johnson	9	7-14	1-4	4-6	0	4	4	1	19	0	3	0	3	37
13 Anthony Mack	q	1-3	1-2	0-0	0	3	3	3	19	1	0	0	0	21
DJ Vasiljevic		7-11	0-0	0-0	0	0	0	3	19	0	0	0	0	32
22 Willie Herenton 21 Sam Waardenburg		1-5	0-0	0-0	4	4	8	2	2	1	2	0	0	25
Team		1-5	0-2	0-0	1	0	1	- 2	- 4	1	1	U	U	23
Totals		24-56	10-26	15-20		74		16	73	7	13	Ω	4	200
FG % 1st Half: 12-25 48.0%			2-31 38.						/ 5	,	13	0	- 1	
3FG % 1st Half: 7-14 50.0% FT % 1st Half: 10-12 83.3%	2nd 2nd	half:		0% Gan	ne: 2 ne: 1 ne: 1	0-26	38	.5%						leadbal ebound 2
Louisville 90 • 10-4 (1-	υ)	Total	3-Ptr		Pal	nun	de							
# Player				FT-FTA				PF	TP	Δ	то	RIV	SH	Min
24 Dwayne Sutton	f	4-9	1-5	4-5	4	3	7	1	13	2	1	U	0	34
33 Tordan Nwora	f	8-16	3-6	1-1	1	6	7	1	20	1	1	0	1	37
3 Steven Fnoch	·	3-5	0-0	0-0	0	2	2	2	6	0	1	0	0	13
1 Christen Cunningham	9	4-8	3-5	0-1	0	4	4	2	11	5	1	0	0	35
Darius Perry	9	0-1	0-1	2-2	0	0	0	1	2	ō	2	ō	ő	4
oo Akov Agau		0-1	0-0	0-0	0	0	0	1	0	0	1	0	0	3
3 Jo Griffin		0-0	0-0	0-0	0	0	0	0	0	0	0	0	0	0+
04 Khwan Fore		1-2	1-1	0-0	0	1	1	2	3	1	0	0	0	13
os Malik Williams		8-14	2-4	1-2	6	5	11	2	19	0	0	1	0	23
13 VJ King		2-3	0-0	0-0	3	0	3	2	4	1	0	0	0	10
30 Ryan McMahon		3-10	3-9	3-4	0	3	3	2	12	9	0	0	0	28
Team					1	0	1						\rightarrow	
Totals FG % 1st Half: 13-30 43.3% 3FG % 1st Half: 5-15 33.3% FT % 1st Half: 9-13 69.2%	2nd	half: 2 half: 8	0-39 51. 3-16 50.	0% Gan	ne: 3 ne: 1 ne: 1	3-31	41	.8%	90	19	7	1		200 leadbal ebound 1
Officials: A.J. Desai, John Gaffney Fechnical fouls: Miami (FL)-None Attendance: 15050	. Lou	isville-N	one.											
			otal					In	01		2nd	Fa Bro		
	41		73			Point	S	Paint 22	T/\ 7		hanci 7			Bench 21
Louisville	40	50	90			UL		26	1	L	18	1	0	38
ast FG - UM 2nd-01:05, UL 2nd-01: argest lead - UM by 15 1st-09:28. U									core ti					

Official Basketball Box Miami (FL) vs Florida St 01/09/19 9:00 pm at T	tate							cs)						
Miami (FL) 62 • 8-7, 0-	3 AC													
		Total	3-Ptr			oun								
## Player				FT-FTA		Def		PF	TP		TO			Min
15 Ebuka Izundu	с	6-10	0-0	1-1	5	4	9	4	13	1	1	0	0	27
oo Chris Lykes	9	5-12	1-3	6-6	0	3	3	3	17	2	2	0	1	35
03 Anthony Lawrence	9	4-9	1-3	5-6	0	4	4	3	14	2	4	0	0	32
os Zach Johnson	9	2-11	0-3	2-4	1	5	6	3	6	0	5	0	2	34
13 Anthony Mack	q	1-6	0-3	0-0	0	2	2	0	2	4	0	0	0	26
01 DJ Vasiljevic		2-6	2-6	0-1	2	3	5	2	6	1	0	0	0	29
02 Willie Herenton		0-0	0-0	0-0	0	0	0	0	0	0	0	0	0	3
21 Sam Waardenburg		0-0	0-0	4-4	0	0	0	0	4	0	0	0	0	14
Team Totals		20-54	4-18	40.33	0	23	2		- 63	40	12	0	_	200
				18-22	8		31		62	10	12	U	3	200
FG % 1st Half: 7-24 29.2%		half: 13			ne: 2			.0%						eadball ebounds
3FG % 1st Half: 2-10 20.0% FT % 1st Half: 13-15 86.7%			-8 25.0 -7 71.4		ne:			.2%					×	2.4
F1 % 15t Hair: 13-15 80.7%	s zno	f half: 5	-/ /1.9	1% Gan	ne: 1	8-22	81	.8%						-,-
Florida State 68 • 13-2	, 1-1	ACC Total	3-Ptr		Ret	oun	ds							
## Player		FG-FGA	FG-FGA	FT-FTA	Off	Def	Tot	PF	TP	Α	TO	Blk	Stl	Min
oo WILLIAMS, New	f	3-8	1-4	0-0	2	4	6	1	7	2	1	0	0	29
21 TAYLOR, Deshon	c	0-6	0-0	1-2	3	2	5	3	1	2	0	0	0	14
03 McWILLIAMS, Johnny	a	2-8	0-3	2-4	1	5	6	0	6	1	2	1	2	27
14 Mann, Terance	9	3-5	1-1	0-0	2	4	6	2	7	2	2	0	1	28
23 Walker, MJ	9	2-6	0-4	2-2	0	3	3	1	6	2	1	1	2	20
01 Gray, RaiQuan		3-4	0-1	0-0	1	2	3	1	6	3	1	0	1	17
os Savov, PJ		4-10	2-8	0-0	ō	1	1	1	10	0	0	0	1	17
11 GRAY, Christian		5-8	1-3	2-3	0	1	1	3	13	3	1	0	0	22
13 AGAU, Aquir		0-0	0-0	0-0	0	0	0	2	o	0	0	0	0	2
24 Vassell, Devin		1-2	1-2	0-0	0	0	0	1	3	0	0	0	0	7
25 Kabengele, Mfjondu		4-7	0-0	1-2	2	5	7	5	9	0	1	1	0	17
Team					0	0	0							
Totals		27-64	6-26	8-13	11	27	38	20	68	15	9	3	7	200
FG % 1st Half: 13-33 39.4%	2no	half: 14	-31 45.2	% Gan	ne: 2	7-64	42	.2%						eadball
3FG % 1st Half: 3-15 20.0%	2no	half: 3-	11 27.3	% Gan	ne:	6-26	23	.1%						ebounds
FT % 1st Half: 4-5 80.0%	2no	f half: 4	-8 50.0	1% Gan	ne:	B-13	61	.5%						4,1
Officials: Mike Eades, Pat Drisco	II. Tin	Cloudhe	rtv											
Technical fouls: Miami (FL)-Non														
Attendance: 10531														
Score by periods	1st	2nd To	otal					In	Of		2nd	Fa	st	
Miami (FL)	29		52			Point	s	Paint		o c	hance			Bench
Florida State	33		58			UM FS		28	10		7 10	5		10 41
														*
Last FG - UM 2nd-00:56, FS 2nd-00	:29.								core ti					
Largest lead - UM by 3 1st-16:49, F UM led for 09:24, FS led for 27:48.								L	ead ch	angeo	- 6 t	imes.		
22 2 1.J RG 101 27.40.		man check to									_	_	_	_

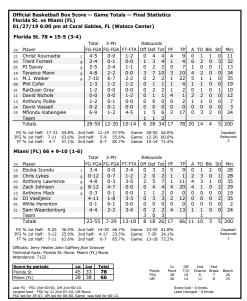
wa	ake Forest 65 • 7-8, 0	-3													
	-		Total	3-Ptr		Reh	nun	ds							
	Plaver		FG-FGA	FG-FGA	FT-FTA	Off	Daf	Tot	PE	TP	Δ	то	RIL	SH	Min
10	Javlen Hoard	f	3-12	0-0	0-0	4		11	-5	6	0	4	0	0	34
35		f	2-3	0-0	0-0	2	3	5	1	4	0	0	0	0	14
00		g	2-12	2-9	5-5	1	2	3	4	11	7	2	0	4	39
	Sharone Wright, Jr.	g	2-7	1-5	0-0	1	1	2	2	5	1		0	0	
23		9	9-15	2-5	2-3	2	1	3	4	22	Ô	2	0	1	26
01		9	2-5	0-3	0-0	1	2		1	4	0			0	
	Torry Johnson		0-5	0-3	0-0	0	1	1	Ô	ó	2	Ô	0	0	14
	Michael Wynn		4-9	2-7	1-1	1	0	1	2	11	0	0	0	2	12
30	Olivier Sarr		1-5	0-1	0-0	2	2	4	1	2	1	2	0	0	14
50	Team		1 3	V 1		4	2	6	-		-	-		Ŭ	- 1
	Totals		25-73	7-33	8-9	18	21	39	20	65	11	12	0	7	200
	T % 1st Half: 1-1 100.0 ami (FL) 76 • 9-7, 1-3				170 Gall	ne: Reh			.9%						0
Mi	ami (FL) 76 • 9-7, 1-3		Total	3-Ptr		Reb	oun	ds		теІ	A	то	Blk	SH	
Mi	ami (FL) 76 • 9-7, 1-3		Total			Reb	oun Def	ds		TP	A 3	TO 4	Blk 1	Stl	
Mi:	ami (FL) 76 • 9-7, 1-3	3	Total FG-FGA	3-Ptr FG-FGA	FT-FTA	Reb	oun Def	ds Tot 11 2	PF	11 25		4	1		Min 28
## 15 00	ami (FL) 76 • 9-7, 1-3 Player Ebuka Izundu Chris Lykes	c 9	Total FG-FGA 5-7 5-11 1-3	3-Ptr FG-FGA 0-0 1-4 1-2	FT-FTA 1-2	Reb Off	Def 8 2	ds Tot 11 2	PF 4 1	11 25 3	3 4 2	4 2 6	1	1 0 1	Min 28 35 24
## 15 00 03	ami (FL) 76 • 9-7, 1-3 Player Ebuka Izundu Chris Lykes	c 9	Total FG-FGA 5-7 5-11	3-Ptr FG-FGA 0-0 1-4 1-2	FT-FTA 1-2 14-14	Reb Off 3	Def 8 2 2	ds Tot 11 2 2	PF 4 1	11 25 3 8	3	4 2 6 0	1 0 2 1	1 0 1 2	Min 28 35 24 34
## 15 00 03	ami (FL) 76 • 9-7, 1-3 Player Ebuka Izundu Chris Lykes Anthony Lawrence Zach Johnson	c 9	Total FG-FGA 5-7 5-11 1-3 2-7 3-7	3-Ptr FG-FGA 0-0 1-4 1-2 2-5 2-5	FT-FTA 1-2 14-14 0-1 2-2 1-2	Reb Off 3 0 0 0	8 2 2 5	ds Tot 11 2 2 5 3	PF 4 1 4 1 1 1	11 25 3 8 9	3 4 2 3 1	4 2 6 0 3	1 0 2 1	1 0 1 2	Min 28 35 24 34 27
## 15 00 03 05 13	ami (FL) 76 • 9-7, 1-3 Player Ebuka Izundu Chris Lykes Anthony Lawrence Zach Johnson Anthony Mack DJ Vasiljevic	c 9 9	Total FG-FGA 5-7 5-11 1-3 2-7 3-7 5-9	3-Ptr FG-FGA 0-0 1-4 1-2 2-5 2-5 4-8	FT-FTA 1-2 14-14 0-1 2-2 1-2 0-0	Reb Off 3 0 0 0 0	0un 8 2 2 5 3	ds Tot 11 2 2 5 3 4	PF 4 1 4 1 1 1 1	11 25 3 8 9 14	3 4 2 3 1 0	4 2 6 0 3 0	1 0 2 1 1	1 0 1 2 1 0	Min 28 35 24 34 27 26
## 15 00 03 05 13	ami (FL) 76 • 9-7, 1-3 Player Ebuka Izundu Chris Lykes Anthony Lawrence Zach Johnson Anthony Mack DJ Vasiljevic Sam Waardenburg	c 9 9	Total FG-FGA 5-7 5-11 1-3 2-7 3-7	3-Ptr FG-FGA 0-0 1-4 1-2 2-5 2-5	FT-FTA 1-2 14-14 0-1 2-2 1-2	Reb 0 0 0 0 0 0 0 3	0un 8 2 2 5 3 4	ds Tot 11 2 2 5 3 4 9	PF 4 1 4 1 1 1	11 25 3 8 9	3 4 2 3 1	4 2 6 0 3 0	1 0 2 1	1 0 1 2	Min 28 35 24 34 27
## 15 00 03 05 13	ami (FL) 76 • 9-7, 1-3 Player Ebuka Izundu Chris Lykes Anthony Lawrence Zach Johnson Anthony Mack DJ Vasiljevic	c 9 9	Total FG-FGA 5-7 5-11 1-3 2-7 3-7 5-9	3-Ptr FG-FGA 0-0 1-4 1-2 2-5 2-5 4-8	FT-FTA 1-2 14-14 0-1 2-2 1-2 0-0	Reb Off 3 0 0 0 0	0un 8 2 2 5 3	ds Tot 11 2 2 5 3 4	PF 4 1 4 1 1 1 1	11 25 3 8 9 14	3 4 2 3 1 0	4 2 6 0 3 0	1 0 2 1 1	1 0 1 2 1 0	Min 28 35 24 34 27 26
## 15 00 03 05 13 01 21 FG	ami (FL) 76 • 9-7, 1-3 Player Ebuka Izundu Chris Lykes Anthony Lawrence Zach Johnson Anthony Mack DJ Vasiljevic Sam Waardenburg Team Totals 3% 1st Half: 12-27 44.4%	c 9 9 9	Total FG-FGA 5-7 5-11 1-3 2-7 3-7 5-9 2-4 23-48	3-Ptr FG-FGA 0-0 1-4 1-2 2-5 2-5 4-8 1-1 11-25	FT-FTA 1-2 14-14 0-1 2-2 1-2 0-0 1-2 19-23	Reb Off 3 0 0 0 0 0 0 0 0 0	Def 8 2 2 5 3 4 6 1 31	ds Tot 11 2 2 5 3 4 9 1 37	PF 4 1 4 1 1 1 0 12 .9%	11 25 3 8 9 14 6	3 4 2 3 1 0	4 2 6 0 3 0	1 0 2 1 1	1 0 1 2 1 0 0	Min 28 35 24 34 27 26 26 200
## 15 00 03 05 13 01 21	ami (FL) 76 • 9-7, 1-3 Player Ebuka Izundu Chris Lykes Anthony Lawrence 2ach Johnson Anthony Mack DJ Vasiljevic Sam Waardenburg Team Totals 5% 1st Half: 12-27 44-4% 5% 1st Half: 15 40.0%	c 9 9 9 9	Total FG-FGA 5-7 5-11 1-3 2-7 3-7 5-9 2-4 23-48 I half: 11 I half: 5-	3-Ptr FG-FGA 0-0 1-4 1-2 2-5 2-5 4-8 1-1	FT-FTA 1-2 14-14 0-1 2-2 1-2 0-0 1-2 19-23	Reb Off 3 0 0 0 0 0 0 0 6	Def 8 2 2 5 3 4 6 1 31 3-48 1-25	ds Tot 11 2 2 5 3 4 9 1 37	PF 4 1 4 1 1 1 0 12 .9% .0%	11 25 3 8 9 14 6	3 4 2 3 1 0 3	4 2 6 0 3 0	1 0 2 1 1 0 0	1 0 1 2 1 0 0	Min 28 35 24 34 27 26 26 200
## 15 00 03 05 13 01 21 FC 3FC	ami (FL) 76 • 9-7, 1-3 Player Ebuka Izundu Chris Lykes Anthony Lawrence 2ach Johnson Anthony Mack DJ Vasiljevic Sam Waardenburg Team Totals 5% 1st Half: 12-27 44-4% 5% 1st Half: 15 40.0%	c 9 9 9 9 9 200 200 200 200 200 200 200 2	Total FG-FGA 5-7 5-11 1-3 2-7 3-7 5-9 2-4 23-48 I half: 11 I half: 5-1	3-Ptr FG-FGA 0-0 1-4 1-2 2-5 2-5 4-8 1-1 11-25 -21 52.4 10 50.0 -18 94.4	FT-FTA 1-2 14-14 0-1 2-2 1-2 0-0 1-2 19-23	Reb Off 3 0 0 0 0 0 3 0 0 6 ne: 2 ne: 1	Def 8 2 2 5 3 4 6 1 31 3-48 1-25	ds Tot 11 2 2 5 3 4 9 1 37	PF 4 1 4 1 1 1 0 12 .9% .0%	11 25 3 8 9 14 6	3 4 2 3 1 0 3	4 2 6 0 3 0	1 0 2 1 1 0 0	1 0 1 2 1 0 0	Min 28 35 24 34 27 26 26 200
## 15 00 03 05 13 01 21 FC 3FC FC	ami (FL) 76 • 9-7, 1-3 Player Ebuka Izundu Chris Lykes Anthony Lawrence Zach Johnson Anthony Mack DJ Vasiljevic Sam Waardenburg Team Totals % 1st Half: 12-27 44.4% % 1st Half: 2-5 40.0% % 1st Half: 2-5 40.0%	c g g g g g g 2ncc 2ncc 2ncc 2ss,Ra	Total FG-FGA 5-7 5-11 1-3 2-7 3-7 5-9 2-4 23-48 I half: 11 I half: 5-5 I half: 17 yymie Stycy	3-Ptr FG-FGA 0-0 1-4 1-2 2-5 2-5 4-8 1-1 11-25 -21 52.4 10 50.0 -18 94.4	FT-FTA 1-2 14-14 0-1 2-2 1-2 0-0 1-2 19-23	Reb Off 3 0 0 0 0 0 3 0 0 6 ne: 2 ne: 1	Def 8 2 2 5 3 4 6 1 31 3-48 1-25	ds Tot 11 2 2 5 3 4 9 1 37	PF 4 1 4 1 1 1 0 12 .9% .0%	11 25 3 8 9 14 6	3 4 2 3 1 0 3	4 2 6 0 3 0	1 0 2 1 1 0 0	1 0 1 2 1 0 0	Min 28 35 24 34 27 26 26 200
## 15 00 03 05 13 01 21 FG 3FG FT Atte	ami (FL) 76 • 9-7, 1-2 Player Ebuka Eundu Chris Lykes Anthony Lawrence Anthony Lawrence Zach Johnson Anthony Mack DJ Vasiljevic DJ Vasiljevic Team Totals 70 141 141: 12-27 44-4% % 141 141: 6-15 40,0% state 141: 6-15 40,0% calab: De tindsay Jeb Harmenical foliak: Waster 149 70-149 France Include 12: 149 France Include 1	c g g g g g g	Total FG-FGA 5-7 5-11 1-3 2-7 3-7 5-9 2-4 23-48 I half: 11 I half: 5-1 half: 17 ymie Styciami (FL)-	3-Ptr FG-FGA 0-0 1-4 1-2 2-5 2-5 4-8 1-1 11-25 -21 52.4 10 50.0 -18 94.4	FT-FTA 1-2 14-14 0-1 2-2 1-2 0-0 1-2 19-23	Reb Off 3 0 0 0 0 0 3 0 0 6 ne: 2 ne: 1	Def 8 2 2 5 3 4 6 1 31 3-48 1-25 9-23	ds Tot 11 2 2 5 3 4 9 1 37 4 44 82	PF 4 1 4 1 1 1 1 0 0 12 .9% .6%	11 25 3 8 9 14 6	3 4 2 3 1 0 3	4 2 6 0 3 0 0 15	1 0 2 1 1 0 0	1 0 1 2 1 0 0	Min 28 35 24 34 27 26 26 200 Deadbal ebounc 2
## 15 00 03 05 13 01 21 FG 3FG FT Atte	ami (FL) 76 * 9-7, 1-3 Player Ebuka Izundu Chris Lykes Anthony Lawrence Zach Johnson Chris Lykes Sach Johnson Chris Lykes Sach Johnson Chris Lykes Sach Johnson Chris Lykes Sam Waardenburg Team Todals % 18 1481 1-27 44.4% % 18 1481 1-27 44.4% % 18 1481 1-27 44.4% % 18 1481 1-27 44.4% % 18 1481 1-27 44.4% % 18 1481 1-27 44.4% % 18 1481 1-27 44.4% % 18 1481 1-27 44.4% % 18 1481 1-27 44.4% % 18 1481 1-27 44.4% % 18 1481 1-27 44.4% % 18 1481 1-27 44.4% % 18 1481 1-27 44.4% % 18 1481 1-27 44.4% % 18 1481 1-27 44.4% % 18 1481 1-27 44.4% % 18 1481 1-27 44.4% % 18 1481 1-27 44.4% % 18 1481 1-27 44.4% % 18 1481 1-27 44.4% % 18 1481 1-27 44.4% % 18 1481 1-27 44.4% % 18 1481 1-27 44.4% % 18 1481 1-27 44.4% % 18 1481 1-27 44.4% % 18 1481 1-27 44.4% % 18 1481 1-27 44.4% % 18 1481 1-27 44.4% % 18 1481 1-27 44.4% % 18 1481 1-27 44.4% % 18 1481 1-27 44.4% % 18 1481 1-27 44.4% % 18 1481 1-27 44.4% % 18 1481 1-27 44.4% % 18 1481 1-27 44.4% % 18 1481 1-27 44.4% % 18 1481 1-27 44.4% % 18 1481 1-27 44.4% % 18 1481 1-27 44.4% % 18 1481 1-27 44.4% % 18 1481 1-27 44.4% % 18 1481 1-27 44.4% % 18 1481 1-27 44.4% % 18 1481 1-27 44.4% % 18 1481 1-27 44.4% % 18 1481 1-27 44.4% % 18 1481 1-27 44.4% % 18 1481 1-27 44.4% % 18 1481 1-27 44.4% % 18 1481 1-27 44.4% % 18 1481 1-27 44.4% % 18 1481 1-27 44.4% % 18 1481 1-27 44.4% % 18 1481 1-27 44.4% % 18 1481 1-27 44.4% % 18 1481 1-27 44.4% % 18 1481 1-27 44.4% % 18 1481 1-27 44.4% % 18 1481 1-27 44.4% % 18 1481 1-27 44.4% % 18 1481 1-27 44.4% % 18 1481 1-27 44.4% % 18 1481 1-27 44.4% % 18 1481 1-27 44.4% % 18 1481 1-27 44.4% % 18 1481 1-27 44.4% % 18 1481 1-27 44.4% % 18 1481 1-27 44.4% % 18 1481 1-27 44.4% % 18 1481 1-27 44.4% % 18 1481 1-27 44.4% % 18 1481 1-27 44.4% % 18 1481 1-27 44.4% % 18 1481 1-27 44.4% % 18 1481 1-27 44.4% % 18 1481 1-27 44.4% % 18 1481 1-27 44.4% % 18 1481 1-27 44.4% % 18 1481 1-27 44.4% % 18 1481 1-27 44.4% % 18 1481 1-27 44.4% % 18 1481 1-27 44.4% % 18 1481 1-27 44.4% % 18 1481 1-27 44.4% % 18 1481 1-27 44.4% % 18 1481 1-27 44.4% % 18 1481 1-27 44.4% % 18 1481 1-27 44.4	c g g g g g g	Total FG-FGA 5-7 5-11 1-3 2-7 5-9 2-4 23-48 I half: 11 I half: 5-1 I half: 17 I ymie Styclami (FL)- 2nd Te 32 Te	3-Ptr FG-FGA 0-0 1-4 1-2 2-5 2-5 4-8 1-1 11-25 -21 52.4 10 50.0 -18 94.4 ons None.	FT-FTA 1-2 14-14 0-1 2-2 1-2 0-0 1-2 19-23	Reb Off 3 0 0 0 0 0 3 0 0 6 ne: 2 ne: 1	Def 8 2 2 5 3 4 6 1 31 3-48 1-25	ds Tot 11 2 2 5 3 4 9 1 37 4 44 82	PF 4 1 1 1 1 1 0 0 12 .9% .6%	11 25 3 8 9 14 6	3 4 2 3 1 0 3 1 16	4 2 6 0 3 0 0	1 0 2 1 1 0 0	1 0 1 2 1 0 0	Min 28 35 24 34 27 26 26 20 200

	icial Basketball Box ! rth Carolina vs Miam			ne Tota	ls Fi	nal	Stat	isti	cs						
	rth Carolina vs Miam /19/19 12:00 pm at			s, FL (V	Vatsco	Cen	ter)								
No	rth Carolina 85 • 14-	4 (4	-1)												
1	rui caronna 55 - 14	٠,٠	Total	3-Ptr		D of	noun	de							
	Player			FG-FGA	CT.CTA				PF	TP	Α	то	Blk	CHI	Min
15	Garrison Brooks	f	2-5	0-0	0-0	2	5	7	3	4	0	2	O IK	0	28
15	Luke Mave	f	7-13	0-0	0-0	2	7	9	4	14	4	2	0	2	28
02	Coby White		6-12	1-5	2-2	0	5	5	0	15	8	3	0	3	33
13	Cameron Johnson	9	8-14	5-7	1-1	4	3	7	2	22	2	3	0	0	35
24	Kenny Williams	9	6-9	3-5	1-1	2	2	4	2	16	7	0	0	0	35
00	Seventh Woods	9	0-0	0-0	0-0	0	0	0	1	10	0	2	0	0	4
00	Leaky Black		0-0	0-0	0-0	0	2	2	1	0	0	1	0	0	6
01	Andrew Platek		1-1	0-0	0-0	0	0	0	0	2	0	0	0	0	3
	Brandon Robinson		0-1	0-0	0-0	0	0	0	2	0	4	1	0	0	16
04	Nassir Little		3-4	0-1	6-8	1	1	2	4	12	1	1	1	2	16
42	Brandon Huffman		0-0	0-0	0-0	0	0	0	0	12	U	U.	0	0	0+
42			0-0	0-0	0-0	2	0	2	U	U	U	U	U	U	0+
_	Team Totals		33-60	9-20	10-14		25	38	19	85	26	15	1	7	200
			33.00	9-20	10-14	12	23	20	13	00	20	10	1	' I	200
	6 % 1st Half: 15-30 50.0%		half: 18			ne: 3			.0%						Deadball
3FC	% 1st Half: 4-10 40.0%	2nd	half: 5-	-10 50.0	% Gan	ne:	9-20	45	.0%						ebounds
3FC		2nd		-10 50.0	% Gan		9-20	45	.0%						
3FC	6 % 1st Half: 4-10 40.0% Γ % 1st Half: 3-4 75.0%	2nd 2nd	half: 5-	-10 50.0	% Gan	ne:	9-20	45	.0%						ebounds
3FC	% 1st Half: 4-10 40.0%	2nd 2nd	1 half: 5- 1 half: 7-	-10 50.0 -10 70.0	% Gan	ne: 1	9-20 .0-14	45 71	.0%						ebounds
3FC F	6 % 1st Half: 4-10 40.0% 6 % 1st Half: 3-4 75.0% 6 ami (FL) 76 • 9-8 (1-	2nd 2nd	half: 5- half: 7- Total	-10 50.0 -10 70.0 3-Ptr	% Gan % Gan	ne: 1 Rel	9-20 .0-14	45 71 ds	.4%	то		TO	DIII	R	ebounds 1,1
Mi ##	5 % 1st Half: 4-10 40.0% 6 % 1st Half: 3-4 75.0% ami (FL) 76 ● 9-8 (1- Player	2nd 2nd -4)	half: 5- half: 7- Total FG-FGA	-10 50.0 -10 70.0 3-Ptr FG-FGA	% Gan % Gan	ne: 1 Rel	9-20 .0-14 ooun Def	ds Tot	.0% .4%	TP 12			Blk	Sti	ebounds 1,1 Min
3F0 F1 Mi	5 % 1st Half: 4-10 40.0% 7 % 1st Half: 3-4 75.0% ami (FL) 76 ● 9-8 (1- Player Ebuka Izundu	2nd 2nd -4)	half: 5- half: 7- Total FG-FGA 6-10	3-Ptr FG-FGA	% Gan % Gan FT-FTA 1-1	Rel Off	9-20 .0-14 boun Def	ds Tot	.0% .4%	13	1	1	1	Sti 1	ebounds 1,1 Min 32
3F0 F Mi ## 15 00	5 % 1st Half: 4-10 40.0% 7 % 1st Half: 3-4 75.0% ami (FL) 76 ● 9-8 (1- Player Ebuka Izundu Chris Lykes	2nd 2nd -4)	Total FG-FGA 6-10 8-16	3-Ptr FG-FGA 0-0 4-8	% Gan % Gan FT-FTA 1-1 0-0	Rei Off	9-20 .0-14 boun Def 5	45 71 ds Tot 8	.0% .4% PF 3	13 20	1	1	1	Stl 1 2	Min 32 36
3F0 F Mi 15 00 03	5 % 1st Half: 4-10 40.0% F % 1st Half: 3-4 75.0% ami (FL) 76 ● 9-8 (1- Player Ebuka Izundu Chris Lykes Anthony Lawrence	2nd 2nd -4)	Total FG-FGA 6-10 8-16 5-7	3-Ptr FG-FGA 0-0 4-8 3-4	% Gan % Gan FT-FTA 1-1 0-0 5-6	Rel Off 3 1	9-20 .0-14 boun Def 5 2	45 71 ds Tot 8 3	.0% .4% PF 3 2 4	13 20 18	1 6 0	1 3 1	1 0 1	Stl 1 2 1	Min 32 36 30
3F0 F Mi 15 00 03 05	5 % 1st Half: 4-10 40.0% 1st Half: 3-4 75.0% ami (FL) 76 • 9-8 (1- Player Ebuka Izundu Chris Lykes Anthony Lawrence Zach Johnson	2nd 2nd -4)	Total FG-FGA 6-10 8-16 5-7 5-12	3-Ptr FG-FGA 0-0 4-8 3-4 0-3	% Gan % Gan FT-FTA 1-1 0-0 5-6 7-10	Rel Off 3 1 0	9-20 .0-14 boun Def 5 2 0 5	ds Tot 8 3 0 5	.0% .4% PF 3 2 4 2	13 20 18 17	1 6 0 3	1 3 1 3	1 0 1 0	Stl 1 2 1 2	Min 32 36 30 36
3F0 F Mi 15 00 03 05 13	5 % 1st Half: 4-10 40.0% 7 % 1st Half: 3-4 75.0% ami (FL) 76 ● 9-8 (1- Player Ebuka Izundu Chris Lykes Anthony Lawrence Zach Johnson Anthony Mack	2nd 2nd -4)	Total FG-FGA 6-10 8-16 5-7 5-12 0-2	3-Ptr FG-FGA 0-0 4-8 3-4 0-3 0-2	% Gan % Gan FT-FTA 1-1 0-0 5-6 7-10 0-0	Rel Off 3 1 0 0	9-20 0-14 0oun Def 5 2 0 5	ds Tot 8 3 0 5	.0% .4% PF 3 2 4 2 2	13 20 18 17 0	1 6 0 3 0	1 3 1 3	1 0 1 0 0	Stl 1 2 1 2 0	Min 32 36 30 36 18
3FC F Mi. 15 00 03 05 13 01	5 % 154 Half: 4-10 40.0% F% 154 Half: 3-4 75.0% ami (FL) 76 ● 9-8 (1- Player Ebuka Izundu Chris Lykes Anthony Lawrence Zach Johnson Anthony Mack DJ Vasiljevic	2nd 2nd -4)	Total FG-FGA 6-10 8-16 5-7 5-12 0-2 1-5	3-Ptr FG-FGA 0-0 4-8 3-4 0-3 0-2 1-2	% Gan % Gan FT-FTA 1-1 0-0 5-6 7-10 0-0 0-0	Rel Off 3 1 0 0 1	9-20 0-14 0oun Def 5 2 0 5	ds Tot 8 3 0 5	.0% .4% PF 3 2 4 2 2 1	13 20 18 17 0 3	1 6 0 3 0	1 3 1 3 1 1	1 0 1 0 0	Stl 1 2 1 2 0 1	Min 32 36 30 36 18 22
3F0 F Mi 15 00 03 05 13	s % 1st Half: 4-10 40.0% f % 1st Half: 3-4 75.0% ami (FL) 76 ● 9-8 (1- Player Ebuka Izundu Chris Lykes Anthony Lawrence Zach Johnson Anthony Mack DJ Vasiljevic Sam Waardenburg	2nd 2nd -4)	Total FG-FGA 6-10 8-16 5-7 5-12 0-2	3-Ptr FG-FGA 0-0 4-8 3-4 0-3 0-2	% Gan % Gan FT-FTA 1-1 0-0 5-6 7-10 0-0	Rel Off 3 1 0 0 1	9-20 0-14 5 2 0 5 1 2	ds Tot 8 3 0 5 1 3 3	.0% .4% PF 3 2 4 2 2	13 20 18 17 0	1 6 0 3 0	1 3 1 3	1 0 1 0 0	Stl 1 2 1 2 0	Min 32 36 30 36 18
3FC F Mi. 15 00 03 05 13 01	, % 1st Half: 4-10 40.0% ns 1st Half: 3-4 75.0% nami (FL) 76 • 9-8 (1- Player Ebuka Izundu Chris Lykes Anthony Lawrence Zach Johnson Anthony Mack DI Vasiljevic Sam Waardenburg Team	2nd 2nd -4)	Total FG-FGA 6-10 8-16 5-7 5-12 0-2 1-5 2-3	3-Ptr FG-FGA 0-0 4-8 3-4 0-3 0-2 1-2	% Gan % Gan 1-1 0-0 5-6 7-10 0-0 0-0 0-1	Rei Off 3 1 0 0 0 1 1	9-20 0-14 00un Def 5 2 0 5 1 2 2	ds Tot 8 3 0 5 1 3 3	PF 3 2 4 2 2 1 1	13 20 18 17 0 3 5	1 6 0 3 0 0 3	1 3 1 3 1 1 1	1 0 1 0 0 0	Stl 1 2 1 2 0 1 0	Min 32 36 30 36 18 22 26
3FC F Mi. 15 00 03 05 13 01	s % 1st Half: 4-10 40.0% f % 1st Half: 3-4 75.0% ami (FL) 76 ● 9-8 (1- Player Ebuka Izundu Chris Lykes Anthony Lawrence Zach Johnson Anthony Mack DJ Vasiljevic Sam Waardenburg	2nd 2nd -4)	Total FG-FGA 6-10 8-16 5-7 5-12 0-2 1-5	3-Ptr FG-FGA 0-0 4-8 3-4 0-3 0-2 1-2	% Gan % Gan FT-FTA 1-1 0-0 5-6 7-10 0-0 0-0	Rel Off 3 1 0 0 1	9-20 0-14 5 2 0 5 1 2	ds Tot 8 3 0 5 1 3 3	.0% .4% PF 3 2 4 2 2 1	13 20 18 17 0 3	1 6 0 3 0 0 3	1 3 1 3 1 1	1 0 1 0 0	Stl 1 2 1 2 0 1	Min 32 36 30 36 18 22
## 15 00 03 05 13 01 21	, % 1st Half: 4-10 40.0% ns 1st Half: 3-4 75.0% nami (FL) 76 • 9-8 (1- Player Ebuka Izundu Chris Lykes Anthony Lawrence Zach Johnson Anthony Mack DI Vasiljevic Sam Waardenburg Team	2nd	Total FG-FGA 6-10 8-16 5-7 5-12 0-2 1-5 2-3	3-Ptr FG-FGA 0-0 4-8 3-4 0-3 0-2 1-2 1-2 9-21	% Gan FT-FTA 1-1 0-0 5-6 7-10 0-0 0-1 13-18	Rei Off 3 1 0 0 0 1 1	9-20 0-14 5 2 0 5 1 2 2 0	ds Tot 8 3 0 5 1 3 0 23	PF 3 2 4 2 2 1 1 15	13 20 18 17 0 3 5	1 6 0 3 0 0 3	1 3 1 3 1 1 1	1 0 1 0 0 0	Stl 1 2 1 2 0 1 1 0 7	Min 32 36 30 36 18 22 26
## 15 00 03 05 13 01 21 FG 3FG	5% ist Half: 4-10 40.0% ist Half: 3-4 75.0% ami (FL) 76 • 9-8 (1- Player Ebuka Izundu Chris Lykes Anthony Lawrence Zach Johnson Anthony Mack DJ Wasijewic Sam Waardenburg Team Totals % ist Half: 12-29 41.4% % ist Half: 12-14 50.0%	2nd	Total FG-FGA 6-10 8-16 5-7 5-12 0-2 1-5 2-3 27-55 I half: 15	3-Ptr FG-FGA 0-0 4-8 3-4 0-3 0-2 1-2 1-2 9-21	% Gan FT-FTA 1-1 0-0 5-6 7-10 0-0 0-1 13-18 % Gan	Rel Off 3 1 0 0 0 1 1 0 6 6 ne: 2	9-20 0-14 00un Def 5 2 0 5 1 2 2 0 17	ds Tot 8 3 0 5 1 3 0 23	PF 3 2 4 2 2 1 1 1 15 .1% .9%	13 20 18 17 0 3 5	1 6 0 3 0 0 3	1 3 1 3 1 1 1	1 0 1 0 0 0	Stl 1 2 1 2 0 1 1 0 7	Min 32 36 30 36 18 22 26 200 Deadball ebounds
## 15 00 03 05 13 01 21 FG 3FG	5% ist Half: 4-10 40.0% ist Half: 3-4 75.0% ami (FL) 76 • 9-8 (1-Player Ebuka Izundu Chris Lykes Anthony Lawrence Zach Johnson Anthony Mack DJ Vasiljevic Sam Waardenburg Team Team 5 % ist Half: 12-29 41.4%	2nd	Total FG-FGA 6-10 8-16 5-7 5-12 0-2 1-5 2-3 27-55 I half: 15	3-Ptr FG-FGA 0-0 4-8 3-4 0-3 0-2 1-2 1-2 9-21	% Gan FT-FTA 1-1 0-0 5-6 7-10 0-0 0-1 13-18 % Gan	Rel Off 3 1 0 0 0 1 1 1 0 6 6 ne: 2	9-20 0-14 00un Def 5 2 0 5 1 2 2 0 17	ds Tot 8 3 0 5 1 3 0 23	PF 3 2 4 2 2 1 1 1 15 .1% .9%	13 20 18 17 0 3 5	1 6 0 3 0 0 3	1 3 1 3 1 1 1	1 0 1 0 0 0	Stl 1 2 1 2 0 1 1 0 7	Min 32 36 30 36 18 22 26 200 Deadball
## 15 00 03 05 13 01 21 FC 3FC F	, % ist half: 4-10 40.0% is ist half: 3-40 40.0% ami (FL) 76 • 9-8 (1- Player Ebuka Izundu Chris Lykes Anthony Lawrence Zach Johnson Anthony Mack DJ Wasiljevic Sam Waardenburg Team Totals Totals % ist half: 7-14 50.0% ist half: 7-14 50.0%	2nce-4) c 9 9 9 9 2nce-2nce-2nce-2nce-2nce-2nce-2nce-2nce-	Total FG-FGA 6-10 8-16 5-7 5-12 0-2 1-5 2-3 27-55 d half: 15 d half: 2 d half: 7	3-Ptr FG-FGA 0-0 4-8 3-4 0-3 0-2 1-2 1-2 9-21 -26 57.7 -7 28.6 -9 77.8	% Gan FT-FTA 1-1 0-0 5-6 7-10 0-0 0-1 13-18 % Gan	Rel Off 3 1 0 0 0 1 1 0 6 6 ne: 2	9-20 0-14 00un Def 5 2 0 5 1 2 2 0 17	ds Tot 8 3 0 5 1 3 0 23	PF 3 2 4 2 2 1 1 1 15 .1% .9%	13 20 18 17 0 3 5	1 6 0 3 0 0 3	1 3 1 3 1 1 1	1 0 1 0 0 0	Stl 1 2 1 2 0 1 1 0 7	Min 32 36 30 36 18 22 26 200 Deadball ebounds
## 15 00 03 05 13 01 21 FC 3FC F	; % 1st Half: 4-10 40.0% ami (FL) 76 • 9-8 (1- Player Ebuka Izundu Chris Lykes Anthony Lawrence Zach Johnson Anthony Mack DJ Vasiljevic Sam Waardenburg Team % 1st Half: 12-29 41.4% % 1st Half: 12-36 41.6% % 1st Half: 6-9 66.7%	2nd-4) c 2nd-4) c 39 9 9 9 9 Ande 2nd-2nd-2nd-2nd-2nd-2nd-2nd-2nd-2nd-2nd-	Total FG-FGA 6-10 8-16 5-7 5-12 0-2 1-5 2-3 27-55 d half: 12 d half: 2 d half: 2 description, Bretzen,	3-Ptr FG-FGA 0-0 4-8 3-4 0-3 0-2 1-2 1-2 9-21 9-21 5-7 28.6 5-7 78.6	% Gan FT-FTA 1-1 0-0 5-6 7-10 0-0 0-1 13-18 % Gan	Rel Off 3 1 0 0 0 1 1 0 6 6 ne: 2	9-20 0-14 00un Def 5 2 0 5 1 2 2 0 17	ds Tot 8 3 0 5 1 3 0 23	PF 3 2 4 2 2 1 1 1 15 .1% .9%	13 20 18 17 0 3 5	1 6 0 3 0 0 3	1 3 1 3 1 1 1	1 0 1 0 0 0	Stl 1 2 1 2 0 1 1 0 7	Min 32 36 30 36 18 22 26 200 Deadball ebounds
## 15 00 03 05 13 01 21 FC 3FC F	, % ist half: 4-10 40.0% is ist half: 3-40 40.0% ami (FL) 76 • 9-8 (1- Player Ebuka Izundu Chris Lykes Anthony Lawrence Zach Johnson Anthony Mack DJ Wasiljevic Sam Waardenburg Team Totals Totals % ist half: 7-14 50.0% ist half: 7-14 50.0%	2nd-4) c 2nd-4) c 39 9 9 9 9 Ande 2nd-2nd-2nd-2nd-2nd-2nd-2nd-2nd-2nd-2nd-	Total FG-FGA 6-10 8-16 5-7 5-12 0-2 1-5 2-3 27-55 d half: 12 d half: 2 d half: 2 description, Bretzen,	3-Ptr FG-FGA 0-0 4-8 3-4 0-3 0-2 1-2 1-2 9-21 9-21 5-7 28.6 5-7 78.6	% Gan FT-FTA 1-1 0-0 5-6 7-10 0-0 0-1 13-18 % Gan	Rel Off 3 1 0 0 0 1 1 1 0 6 6 ne: 2	9-20 0-14 00un Def 5 2 0 5 1 2 2 0 17	ds Tot 8 3 0 5 1 3 0 23	PF 3 2 4 2 2 1 1 1 15 .1% .9%	13 20 18 17 0 3 5	1 6 0 3 0 0 3	1 3 1 3 1 1 1	1 0 1 0 0 0	Stl 1 2 1 2 0 1 1 0 7	Min 32 36 30 36 18 22 26 200 Deadball ebounds
## 15 00 03 05 13 01 21 FC 3FC F COffin Tech	"% is I mir. 4-10 do.) amii (FL) 76 • 9-8 (1- Player Ebuka Izundu Chris Lykes Anthony Lawrence Zach Johnson Anthony Mack DI Vasiljevic Sam Waardenburg Team Totals % is I mir. 12-29 41-4% % is I mir. 12-29 41-4% % is I mir. 12-29 41-4% % is Mari. 12-29	c 2nd -4) c g g g g And Ande	Total FG-FGA 6-10 8-16 5-7 5-12 0-2 1-5 2-3 27-55 d half: 15 dhalf: 2 f half: 15 dhalf: 2 f half: 15 f half: 2 f hal	3-Ptr FG-FGA 0-0 4-8 3-4 0-2 1-2 1-2 1-2 9-21 3-26 57.7 57.8 57.8 5.5mith	% Gan FT-FTA 1-1 0-0 5-6 7-10 0-0 0-1 13-18 % Gan	Rel Off 3 1 0 0 0 1 1 1 0 6 6 ne: 2	9-20 0-14 00un Def 5 2 0 5 1 2 2 0 17	ds Tot 8 3 0 5 1 3 0 23	PF 3 2 4 2 2 1 1 1 15 .1% .9%	13 20 18 17 0 3 5	1 6 0 3 0 0 3 3 13	1 3 1 3 1 1 1 1	1 0 1 0 0 0 0	Stl 1 2 1 2 0 1 0 7 R	Min 32 36 30 36 18 22 26 200 Deadball ebounds
## 15 00 03 05 13 01 21 FC 3FC F COffice Control of the Control of	"% is in it." 4-10 do.00 ami (FL) 76 • 9-8 (1- Player Ebuka Izundu Chris Lykes Anthony Lawnoce Zach Johnson Anthony Lawnoce Zach Johnson Anthony Mack Di Vasiljevic Toam Totals Wilst Half: 7-14 5000 % is it Half: 7-14 5000 is it. Share The Third Carolina- indica: 7-311 c	c 2nd -4) c g g g g q Ande None.	Total FG-FGA 6-10 8-16 5-7 5-12 0-2 1-5 2-3 27-55 Inalf: 15 Inalf: 2 Inalf: 7 erson, Bret Miami (FL 2nd Technology Techno	3-Ptr FG-FGA 0-0 4-8 3-4 0-2 1-2 1-2 1-2 9-21 2-7 28.6 9-77.8 5-9 77.8	% Gan FT-FTA 1-1 0-0 5-6 7-10 0-0 0-1 13-18 % Gan	Rel Off 3 1 0 0 0 1 1 1 0 6 6 ne: 2	9-20 0-14 bound Def 5 2 0 17 17-55 9-21 3-18	ds Tot 8 3 0 5 1 3 3 0 23 42 72	PF 3 2 4 2 2 1 1 1 15 .1% .9% .2%	13 20 18 17 0 3 5	1 6 0 3 0 0 3 3	1 3 1 3 1 1 1 1	1 0 1 0 0 0 0	Stl 1 2 1 2 0 1 1 0 7 R	Min 32 36 30 36 18 22 26 200 Deadball ebounds 1
## 15 00 03 05 13 01 21 FC 3FC F CAtte	"% is it mis" 4-10 do.90 amii (FL) 76 • 9-8 (1- Player Ebuka Izundu Chris Lykes Anthony Lawrecce Anthony Mack DJ Vasiljevic Sam Waardenburg Team Totals William 12-29 45-89 Wi	2200 200 200 200 200 200 200 200 200 20	Total FG-FGA 6-10 8-16 5-7 5-12 0-2 1-5 2-3 27-55 d half: 12 d half: 2 d half: 15 derson, Bret Miami (FL	3-Ptr FG-FGA 0-0 4-8 3-4 0-3 0-2 1-2 1-2 1-2 9-21 1-28.6 9-77.8 5 Smith)-None.	% Gan FT-FTA 1-1 0-0 5-6 7-10 0-0 0-1 13-18 % Gan	Rel Off 3 1 0 0 0 1 1 1 0 6 6 ne: 2	9-20 0-14 00un Def 5 2 0 5 1 2 2 0 17	ds Tot 8 3 0 5 1 3 3 0 23 42 72	PF 3 2 4 2 2 1 1 1 15 .1% .9%	13 20 18 17 0 3 5	1 6 0 3 0 0 3 3 13	1 3 1 3 1 1 1 1	1 0 1 0 0 0 0	Stil 1 2 1 2 0 1 1 0 7 7 R	Min 32 36 30 36 18 22 26 200 Deadball ebounds
## 15 00 03 05 13 01 21 FC 3FC F CAtte	"% is in it." 4-10 do.00 ami (FL) 76 • 9-8 (1- Player Ebuka Izundu Chris Lykes Anthony Lawnoce Zach Johnson Anthony Lawnoce Zach Johnson Anthony Mack Di Vasiljevic Toam Totals Wilst Half: 7-14 5000 % is it Half: 7-14 5000 is it. Share The Third Carolina- indica: 7-311 c	c 2nd -4) c g g g g q Ande None.	Total FG-FGA 6-10 8-16 5-7 5-12 0-2 1-5 2-3 27-55 d half: 12 d half: 2 d half: 15 derson, Bret Miami (FL	3-Ptr FG-FGA 0-0 4-8 3-4 0-2 1-2 1-2 1-2 9-21 2-7 28.6 9-77.8 5-9 77.8	% Gan FT-FTA 1-1 0-0 5-6 7-10 0-0 0-1 13-18 % Gan	Rel Off 3 1 0 0 0 1 1 1 0 6 6 ne: 2	9-20 0-14 Dound Def 5 2 0 17 17-55 9-21 3-18	ds Tot 8 3 0 5 1 3 3 0 23 42 72	PF 3 2 4 2 2 1 1 1 15 1.1%	13 20 18 17 0 3 5	1 6 0 3 0 0 3 13	1 3 1 3 1 1 1 1 1 1	1 0 1 0 0 0 0 0	Stil 1 2 1 2 0 1 1 0 1 R	Min 32 36 30 36 18 22 26 200 Deadball ebounds 1

Score tied - 6 times. Lead changed - 18 times

Last FG - NC 2nd-00:47, UM 2nd-00:13. Largest lead - NC by 12 2nd-00:28, UM by 4 1st-14:08.

	icial Basketball Box S	Scor	e Gai	ne Tota	als Fi	nal s	Stat	isti	cs		_	_	_	_	
	mi (FL) vs Syracuse														
/-	24/19 8:05 p.m. at C	arrie	er Dome	e, Syrac	use, N	Υ.									
1ia	mi (FL) 53 • (9-9) (1-5)												
	(, , (, (,	Total	3-Ptr		Ret	nun	ds							
	Player		FG-FGA	FG-FGA	FT-FTA	Off	Def	Tot	PF	TP	Α	TO	Blk	StI	Min
1	Sam Waardenburg	f	0-2	0-1	0-0	1	2	3	3	0	1	- 5	0	0	22
5	Fhuka Izundu	c	3-7	0-0	2-2	4	6	10	2	8	2	1	0	0	37
0	Chris Lykes	9	4-15	0-8	0-0	1	2	3	1	8	2	3	1	2	32
1	DJ Vasilievic	9	4-9	3-8	0-0	3	5	8	1	11	1	0	0	0	33
3	Anthony Lawrence	9	2-8	1-4	3-4	1	6	7	0	8	3	2	0	2	34
2	Willie Herenton		1-1	1-1	0-0	0	0	0	0	3	0	0	0	0	2
5	Zach Johnson		4-13	1-5	0-0	0	1	1	0	9	1	1	0	0	26
3	Anthony Mack		2-4	2-2	0-0	0	0	0	0	6	1	0	0	0	14
	Team					5	2	7	1			1			
	Totals		20-59	8-29	5-6	15	24	39	8	53	11	13	1	4	200
FT	% 1st Half: 5-17 29.4% % 1st Half: 4-4 100.0 racuse 73 • (14-5) (2 n		-12 25.0 :-2 50.0		ne:	8-29 5-6		.6% .3%						ebounds 1
			Total	3-Ptr		Ret	ooun	ds							
	Player		FG-FGA	FG-FGA	FT-FTA	Off	Def	Tot	PF	TP	Α	то	Blk	StI	Min
1	Oshae Brissett	f	2-8	0-2	3-3	1	2	3	1	7	2	1	1	0	26
3	Elijah Hughes	f	8-13	6-9	0-0	0	3	3	0	22	3	0	3	3	37
3	Paschal Chukwu	c	3-3	0-0	0-0	0	4	4	3	6	0	0	5	0	21
3	Frank Howard	9	3-7	3-6	0-0	1	1	2	1	9	1	1	1	1	27
5	Tyus Battle	9	3-8	1-5	3-3	1	5	6	0	10	9	0	0	0	36
5	Jalen Carey		0-1	0-0	0-0	0	0	0	0	0	0	0	1	0	3
0	Robert Braswell		0-1	0-0	0-0	0	0	0	0	0	0	0	0	0	2
1	Marek Dolezaj		2-3	1-2	0-0	1	4	5	0	5	5	2	0	0	23
	Bourama Sidibe		1-2	0-0	0-0	0	1	1	2	2	0	2	0	3	10
5	Buddy Boeheim		4-7	3-6	1-2	0	3	3	1	12	2	0	0	0	15
_	Team					0	1	1				_			
FC	Totals % 1st Half: 11-27 40.7% % 1st Half: 8-16 50.0%	2n	26-53 d half: 15 d half: 6 d half: 5		9% Gar	ne: 2 ne: 1		46		73	22	6	11		200 Deadball ebounds 0
FG	% 1st Half: 2-3 66.7%														
FT ffic ech tte	% 1st Half: 2-3 66.7% ials: Roger Ayers, Tim Clou nical fouls: Miami (FL)-TEAI ndance: 21058	ghert M. Sy	y, Bill Cov racuse-No	ne.											
FI ffic ech tte	% 1st Half: 2-3 66.7% ials: Roger Ayers, Tim Clounical fouls: Miami (FL)-TEAI ndance: 21058 re by periods	ghert M. Sy	y, Bill Cov racuse-No	ne.					In	01	r	2nd	Fa		
FG FT ffic ech tte	% 1st Half: 2-3 66.7% ials: Roger Ayers, Tim Clounical fouls: Miami (FL)-TEAI ndance: 21058 re by periods ni (FL)	ghert M. Sy 1st 29	y, Bill Cov racuse-No	ne. otal			Point	s	In Paint	Ot T/	0 0		Fa Bri	ak	Bench 18
FG FT ffic ech te	% 1st Half: 2-3 66.7% ials: Roger Ayers, Tim Clounical fouls: Miami (FL)-TEAI ndance: 21058 re by periods	ghert M. Sy	y, Bill Cov racuse-No	ne.				s	Paint	T/	0 0	hanc	e Bre	aak 2	



	/30/19 7:00 pm at Co														
Vir	ginia Tech 82 • 17-3	(6-	Z) Total	3-Ptr		Dak	oun								
	Di			3-Ptr FG-FGA					DE	TP		то	DII.	cul	Min
22		_						Tot 9	PF			TO			Min
24	Kerry Blackshear	f	0-5 3-3	0-1	1-2 0-1	0	7	1	5	7	2	3	0	0	17
03	Wabissa Bede Nickeil Alexander-Wa	9	11-17	1-1 3-7	0-0	0	4	4	1	25	5	4	1	6	39
	lustin Robinson	9	6-11	1-4	4-4	0	2	2	1	17	3	1	1	2	19
	Ahmed Hill	9	6-9	1-4	6-6	0	5	5	1	19	1	3	0	0	40
	Isaiah Wilkins	9	1-1	0-0	0-0	0	2	2	0	2	0	0	0	1	16
	Tv Outlaw		3-5	3-4	2-2	0	3	3	4	11	0	0	0	1	32
42	Team		3.3	3.4	2.7	1	1	2	~	11	0	0	0	-	32
	Totals	_	30-51	9-19	13-15			28	14	82	13	15	3	11	200
										021	10	15	-		
	6 % 1st Half: 13-26 50.0% 6 % 1st Half: 3-10 30.0%			7-25 68.0 5-9 66.7		ne: 3									Peadb
				-10 80.0		ne: : ne: 1								**	0.2
Mia	ami (FL) 70 • 9-11 (1	l- 7	Total	3-Ptr			ooun								
	Player		FG-FGA	FG-FGA		Off	Def	Tot		TP		то			
## 15	Player Ebuka Izundu	c	FG-FGA 2-2	FG-FGA 0-0	0-0	Off 1	Def	Tot 2	3	4	0	4	0	2	Mir 22
## 15 00	Player Ebuka Izundu Chris Lykes	c g	FG-FGA 2-2 6-10	FG-FGA 0-0 3-7	0-0 4-6	Off 1 0	Def 1 0	Tot 2 0	3 2	4 19	0	4	0	2	22
## 15 00 01	Player Ebuka Izundu Chris Lykes DJ Vasiljevic	c 9	2-2 6-10 3-9	FG-FGA 0-0 3-7 2-7	0-0 4-6 0-0	Off 1 0 0	Def 1 0 1	Tot 2 0 1	3 2 3	4 19 8	0 4 2	4 5 0	0	2 2 0	37
## 15 00 01 03	Player Ebuka Izundu Chris Lykes DJ Vasiljevic Anthony Lawrence	c 9 9	2-2 6-10 3-9 5-8	0-0 3-7 2-7 3-5	0-0 4-6 0-0 2-2	Off 1 0 0 0	Def 1 0 1 9	Tot 2 0 1	3 2 3 0	4 19 8 15	0 4 2 2	4 5 0 3	0 0 0	2 2 0	22 37 31 29
## 15 00 01 03 05	Player Ebuka Izundu Chris Lykes DJ Vasiljevic Anthony Lawrence Zach Johnson	c 9	FG-FGA 2-2 6-10 3-9 5-8 3-13	FG-FGA 0-0 3-7 2-7 3-5 2-7	0-0 4-6 0-0 2-2 2-2	Off 1 0 0 0	Def 1 0 1 9 4	Tot 2 0 1 9	3 2 3 0 1	4 19 8 15 10	0 4 2 2	4 5 0 3 3	0 0 0 0	2 0 0 3	22 31 31 29 32
15 00 01 03 05 13	Player Ebuka Izundu Chris Lykes DJ Vasiljevic Anthony Lawrence Zach Johnson Anthony Mack	c 9 9	FG-FGA 2-2 6-10 3-9 5-8 3-13 2-7	FG-FGA 0-0 3-7 2-7 3-5 2-7 1-5	0-0 4-6 0-0 2-2 2-2 0-0	Off 1 0 0 0 0	Def 1 0 1 9 4	Tot 2 0 1 9 4 0	3 2 3 0 1	4 19 8 15 10 5	0 4 2 2 1 2	4 5 0 3 3	0 0 0 0 1	2 0 0 3 2	22 37 31 29 33 18
## 15 00 01 03 05 13	Player Ebuka Izundu Chris Lykes DJ Vasiljevic Anthony Lawrence Zach Johnson Anthony Mack Sam Waardenburg	c 9 9	FG-FGA 2-2 6-10 3-9 5-8 3-13	FG-FGA 0-0 3-7 2-7 3-5 2-7	0-0 4-6 0-0 2-2 2-2	Off 1 0 0 0	Def 1 0 1 9 4	Tot 2 0 1 9	3 2 3 0 1	4 19 8 15 10	0 4 2 2	4 5 0 3 3	0 0 0 0	2 0 0 3	22 31 31 29 31 18
15 00 01 03 05 13	Player Ebuka Izundu Chris Lykes DJ Vasiljevic Anthony Lawrence Zach Johnson Anthony Mack	c 9 9	FG-FGA 2-2 6-10 3-9 5-8 3-13 2-7 2-7	FG-FGA 0-0 3-7 2-7 3-5 2-7 1-5	0-0 4-6 0-0 2-2 2-2 0-0 4-4	Off 1 0 0 0 0 0 3 3	Def 1 0 1 9 4 0 3 2	Tot 2 0 1 9 4 0 6	3 2 3 0 1 1 2	4 19 8 15 10 5 9	0 4 2 2 1 2	4 5 0 3 3 1 0	0 0 0 0 1 0 0	2 0 0 3 2 2	22 31 31 29 32 18 30
15 00 01 03 05 13 21 FG 3FG	Player Ebuka Izundu Chris Lykes DJ Vasiljevic Anthony Lawrence Zach Johnson Anthony Mack Sam Waardenburg Team Totals % 1st Half: 9-26 34.6% % 1st Half: 3-13 23.1%	g g g g	FG-FGA 2-2 6-10 3-9 5-8 3-13 2-7 2-7 23-56 d half: 14	FG-FGA 0-0 3-7 2-7 3-5 2-7 1-5 1-2	0-0 4-6 0-0 2-2 2-2 0-0 4-4 12-14	Off 1 0 0 0 0 0 3 3	Def 1 0 1 9 4 0 3 2 20	Tot 2 0 1 9 4 0 6 5 27 41 36	3 2 3 0 1 1 2 12 .1%	4 19 8 15 10 5 9	0 4 2 2 1 2 3	4 5 0 3 3 1 0	0 0 0 0 1 0 0	2 0 0 3 2 2	22 37 31 29 33
## 15 00 01 03 05 13 21 FG 3FG FT Office Tech	Player Ebuka Izundu Chris Lykes DJ Vasiljevic Anthony Lawrence Zach Johnson Anthony Mack Sam Waardenburg Team Totals (%) Ist Half: 9-26: 34.6% %) Ist Half: 3-13: 23.1% %) Ist Half: 3-6.8 5.7% citals: Jeffrey Anderson, Kipp Innical fooks: Wriginia Tech-Mendiance: 8690	g g g g g	FG-FGA 2-2 6-10 3-9 5-8 3-13 2-7 2-7 23-56 d half: 14 d half: 9 d half: 6 ger, Bert 5 liami (FL)	FG-FGA 0-0 3-7 2-7 3-5 2-7 1-5 1-2 12-33 1-30 46.7 -20 45.0 5-7 85.7 Smith -None.	0-0 4-6 0-0 2-2 2-2 0-0 4-4 12-14	Off 1 0 0 0 0 0 3 3 7 ne: 2	Def 1 0 1 9 4 0 3 2 20	Tot 2 0 1 9 4 0 6 5 27 41 36	3 2 3 0 1 1 1 2 12 .1% .4%	4 19 8 15 10 5 9	0 4 2 2 1 2 3	4 5 0 3 3 1 0	0 0 0 0 1 0 0	2 2 0 0 3 2 2 2	22 31 31 29 31 18 30 200 Deadb
## 15 00 01 03 05 13 21 FG 3FG FT Office Tech Atte	Player Ebuka Izundu Chris Lykes DI Vasiljewic Anthony Lawrence Zach Johnson Anthony Mack Sam Waardenburg Team Totals % 1st Half': 9-26 34.6% % 1st Half': 9-126 34.6% % 1st Half': 9-126 34.6% % 1st Half': 9-126 34.6% List H	c 9 9 9 9 9 1 2ncc 1 2n	FG-FGA 2-2 6-10 3-9 5-8 3-13 2-7 2-7 23-56 d half: 14 d half: 9 d half: 6 ger, Bert S liami (FL)	FG-FGA 0-0 3-7 2-7 3-5 2-7 1-5 1-2 12-33 1-30 46.7 -20 45.0 5-7 85.7 Smith	0-0 4-6 0-0 2-2 2-2 0-0 4-4 12-14	Off 1 0 0 0 0 0 3 3 7 ne: 2	Def 1 0 1 9 4 0 3 2 20	Tot 2 0 1 9 4 0 6 5 27 41 36 85	3 2 3 0 1 1 2 12 .1%	4 19 8 15 10 5 9	0 4 2 2 1 2 3	4 5 0 3 3 1 0	0 0 0 0 1 0 0	2 2 0 0 3 2 2 11	22 37 31 29 33 18 30 200 200 200 200

Official Basketball Box Scor Miami (FL) vs Virginia												
02/02/19 2:00 pm at Charl Miami (FL) 46 • 9-12 (1-8)	ottesvii	ie, va (Paul Jo	nes	Are	ena)					
Main (12) 40 0 3-12 (1-0)	Total	3-Ptr		Dak	ooun	4.						
PI		FG-FGA			Def		PF	TP		O Blk	Sti	Min
## Player	4-7						4	8				
15 Ebuka Izundu c	5-13	0-0 2-7	0-2 4-7	3	8	11 4	3	16		1 0	1	34 35
00 Chris Lykes 9	0-3	0-3	0-0	0	2	2	0	16		10	1	16
01 DJ Vasiljevic g												
03 Anthony Lawrence 9	0-7	0-5	2-2	0	0	0	1	2		1 0	1	34
os Zach Johnson g	4-10	1-2	1-2	0	3	3	3	10		2 1	1	39
13 Anthony Mack	0-1	0-1	0-0	0	0	0	0	0		1 0	0	6
21 Sam Waardenburg	4-9	1-3	1-2	1	2	3	3	10	0	1 1	1	36
Team				0	1	1		_				
Totals	17-50	4-21	8-15	5	19	24	14	46	6	7 2	6	200
3FG % 1st Half: 3-12 25.0% 2n		1-25 40.0 1-9 11.1 1-8 50.0	% Gan	ne: 1 ne: i	4-21	19	.0% .0% .3%					Deadbal ebound 5
Virginia 56 • 20-1 (8-1)	Total	3-Ptr		Ret	ooun	ds						
## Player	FG-FGA	FG-FGA	FT-FTA	Off	Def	Tot	PF	TP	A T	O Blk	StI	Min
25 Mamadi Diakite f	4-7	0-0	3-4	5	1	6	4	11	0	2 3	0	31
33 Tack Salt c	3-5	0-0	1-1	2	7	9	1	7	0	1 0	0	18
00 Kihei Clark a	3-5	2-3	1-3	0	5	5	1	9	6	6 0	0	37
os Kyle Guy g	4-15	2-8	0-0	0	4	4	1	10	3	0 0	1	38
12 De'Andre Hunter o	6-13	1-2	1-2	1	5	6	2	14		2 1	2	39
02 Braxton Key	2-5	1-3	0-0	1	7	8	1	5	4	2 2	2	27
24 Marco Anthony	0-0	0-0	0-0	0	0	0	0	0	0	0 0	0	1
30 Jay Huff	0-2	0-1	0-0	1	1	2	0	0		1 0	0	9
Team	0.2	0.1	0 0	2	Ô	2		۳,	-		-	
Totals	22-52	6-17	6-10	12	30	42	10	56	16 1	4 6	5	200
3FG % 1st Half: 3-9 33.3% 2n		-24 45.8 I-8 37.5 I-6 50.0	% Gan	ne: 2 ne: i	6-17	35	.3% .3% .0%					Deadbal ebound 3
Officials: Lamar Simpson, Jeff Clark, M Technical fouls: Miami (FL)-None. Vin Attendance: 13978												
Score by periods 1st	2nd To	otal					In	Off			ist	
Miami (FL) 21		16			Point	s	Paint 24	T/0	Cha		eak 3	Bench 10
Virginia 28	28 !	56			UVA		26	8	1		6	5
Last FG - UM 2nd-00:28, UVA 2nd-02:37. Largest lead - UM by 2 1st-11:08, UVA by UM led for 01:12. UVA led for 35:12. Gam									d - 3 ti nged -	mes. 2 times		

Official Basketball B	au Caar		ua Tak	do Ei		Chak	inti			_	_	_	_	
Notre Dame vs Miam	ni (FL)						isti	cs						
02/06/19 7:00 pm a		Gables,	, FL (W	atsco C	ente	er)								
Notre Dame 47 • 14	-19													
		Total	3-Ptr			ooun								
## Player				FT-FTA				PF	TP		TO			
33 John Mooney	f	4-9	1-5	2-2	0	6	6	3	11	2	3	0	0	26
03 Prentiss Hubb	9	1-7	1-6	0-0	2	1	3	1	3	2	6	0	3	32
os D.J. Harvey	g	4-8	2-5	4-4	0	2	2	0	14	0	2	0	1	29
10 T.J. Gibbs	9	1-9	0-6	0-0	0	2	2	2	2	2	1	0	0	35
13 Nikola Djogo	9	2-6	0-3	0-0	1	6	7	1	4	1	0	0	1	23
11 Juwan Durham 14 Nate Laszewski		4-6 2-6	0-0	0-0	2	2	4	2	8	0	1	1	1	12
		0-0	0-2	0-0	0	0	0	0	0	0	0	0	0	2
15 Chris Doherty 23 Dane Goodwin		0-0	0-0	0-0	0	3	3	1	0	0	0	0	0	22
		0-5	0-0	0-0	0	0	0	0	0	0	0	0	0	0+
25 Liam Nelligan Team		0-0	0-0	0-0	2	0	2	U	١	U	U	U	U	UT
Totals		18-56	4-28	7-7	9	24	33	10	47	7	14	1	6	200
Miami (FL) 62 • 14-	18	Total	3-Ptr		Ret	ooun	ds							
	18			FT-FTA				PF	тр	А	то	Blk	StI	Min
## Player	18			FT-FTA				PF 2	TP 14	A 1	TO 0	Blk 0	1	Min 30
## Player 15 Ebuka Izundu		FG-FGA	FG-FGA		Off	Def	Tot						1 2	
## Player 15 Ebuka Izundu 00 Chris Lykes 01 DJ Vasiljevic	c 9	7-7 5-10 5-14	FG-FGA 0-0 0-4 3-9	0-0 1-1 2-2	Off 3 1 2	Def 4 2 8	Tot 7 3 10	2 2 2	14 11 15	1 1 1	2 2	0	2 2	30 31 34
## Player 15 Ebuka Izundu 00 Chris Lykes 01 DJ Vasiljevic 03 Anthony Lawrence	c 9	7-7 5-10 5-14 5-13	FG-FGA 0-0 0-4 3-9 1-4	0-0 1-1 2-2 0-0	Off 3 1 2 3	Def 4 2 8 9	7 3 10 12	2 2 2 3	14 11 15 11	1 1 2	0 2 2 1	0 0 0	1 2 2	30 31 34 37
## Player 15 Ebuka Izundu 16 Chris Lykes 17 DJ Vasiljevic 18 Anthony Lawrence 18 Zach Johnson	c 9	7-7 5-10 5-14 5-13 4-12	FG-FGA 0-0 0-4 3-9 1-4 0-2	0-0 1-1 2-2 0-0 1-2	Off 3 1 2 3 0	Def 4 2 8 9	Tot 7 3 10 12 0	2 2 2 3 1	14 11 15 11 9	1 1 2 3	0 2 2 1 2	0 0 0	1 2 2 2 3	30 31 34 37 33
### Player Is Ebuka Izundu O Chris Lykes D J Vasiljevic Anthony Lawrence Zach Johnson Anthony Mack	c 9 9 9	FG-FGA 7-7 5-10 5-14 5-13 4-12 0-2	FG-FGA 0-0 0-4 3-9 1-4 0-2 0-2	0-0 1-1 2-2 0-0 1-2 0-0	Off 3 1 2 3 0	Def 4 2 8 9 0	Tot 7 3 10 12 0	2 2 2 3 1	14 11 15 11 9	1 1 2 3 0	0 2 2 1 2	0 0 0 0 0	1 2 2 2 3 0	30 31 34 37 33 8
Player Sebuka Izundu Chris Lykes DI Vasiljevic Anthony Lawrence Zach Johnson Anthony Mack Sam Waardenburg Sam Waardenburg	c 9 9 9	7-7 5-10 5-14 5-13 4-12	FG-FGA 0-0 0-4 3-9 1-4 0-2	0-0 1-1 2-2 0-0 1-2	Off 3 1 2 3 0 0	Def 4 2 8 9 0 1 3	Tot 7 3 10 12 0 1	2 2 2 3 1	14 11 15 11 9	1 1 2 3	0 2 2 1 2	0 0 0	1 2 2 2 3	30 31 34 37 33
Player Description Player Chris Lykes Did Did Vasiljevic Anthony Lawrence Zach Johnson Anthony Mack Sam Waardenburg Team	c 9 9 9	FG-FGA 7-7 5-10 5-14 5-13 4-12 0-2 1-4	FG-FGA 0-0 0-4 3-9 1-4 0-2 0-2 0-1	0-0 1-1 2-2 0-0 1-2 0-0 0-0	Off 3 1 2 3 0 0 2 0	Def 4 2 8 9 0 1 3	Tot 7 3 10 12 0 1 5	2 2 2 3 1 0 3	14 11 15 11 9 0 2	1 1 2 3 0	0 2 2 1 2 1 2	0 0 0 0 0 0	1 2 2 2 3 0	30 31 34 37 33 8 27
Player Fibuka Izundu Chris Lykes Di Vasiljevic Anthony Lawrence Zach Johnson Anthony Mack Sam Waardenburg Sam Waardenburg	c 9 9 9	FG-FGA 7-7 5-10 5-14 5-13 4-12 0-2	FG-FGA 0-0 0-4 3-9 1-4 0-2 0-2	0-0 1-1 2-2 0-0 1-2 0-0	Off 3 1 2 3 0 0	Def 4 2 8 9 0 1 3	Tot 7 3 10 12 0 1	2 2 2 3 1	14 11 15 11 9	1 1 2 3 0	0 2 2 1 2	0 0 0 0 0	1 2 2 2 3 0	30 31 34 37 33 8
## Player 15 Ebuka Izundu 16 Chris Lykes 17 Di Vasiljevic 18 Anthony Lawrence 18 Anthony Mack 21 Sam Waardenburg Team Totals FG % 15t Half: 12-29 4 17 G% 15t Half: 19 1	c 9 9 9 9 9	FG-FGA 7-7 5-10 5-14 5-13 4-12 0-2 1-4	FG-FGA 0-0 0-4 3-9 1-4 0-2 0-2 0-1 4-22 -33 45.5 13 23.1	0-0 1-1 2-2 0-0 1-2 0-0 0-0 4-5 5% Gan	Off 3 1 2 3 0 0 2 0 11	Def 4 2 8 9 0 1 3 1 28	Tot 7 3 10 12 0 1 5 1 39	2 2 2 3 1 0 3	14 11 15 11 9 0 2	1 1 2 3 0	0 2 2 1 2 1 2	0 0 0 0 0 0	1 2 2 2 3 0 0	30 31 34 37 33 8 27
## Player 15 Ebuka Izundu 16 Chris Lykes 17 Di Vasiljevic 28 Anthony Lawrence 29 Zach Johnson 18 Anthony Mack 21 Sam Waardenburg Team Totals 76 % 15t Halff 12-29 4 376 % 15t Halff 13-9 1 17 % 15t Halff 15 1-9 1	g 9 9 9 9 9 9 9 9 9 9 9 9 9 9 9 9 9 9 9	FG-FGA 7-7 5-10 5-14 5-13 4-12 0-2 1-4 27-62 I half: 15 I half: 3-1 I half: 1	FG-FGA 0-0 0-4 3-9 1-4 0-2 0-2 0-1 4-22 -33 45.5 -3 -2 50.0	0-0 1-1 2-2 0-0 1-2 0-0 0-0 4-5 5% Gan	Off 3 1 2 3 0 0 2 0 11	Def 4 2 8 9 0 1 3 1 28 27-62 4-22	Tot 7 3 10 12 0 1 5 1 39	2 2 2 3 1 0 3	14 11 15 11 9 0 2	1 1 2 3 0	0 2 2 1 2 1 2	0 0 0 0 0 0	1 2 2 2 3 0 0	30 31 34 37 33 8 27 200 Deadball ebounds
Player Ebuka Izundu Chris Lykes Di Vasiljevic Anthony Lawrence Zach Johnson Anthony Mack Sam Waardenburg Team Totals FG % 1st Half: 12-29 Agr Wash Fif % 1st Half: 13-3 Fif % 1st Half: 19 Fif % 1st Half: 10-9 Fif % 1st Half: 10-9 Frechnical fouls: Notre Dam Matendance: 637	g g g g g g g g g g g g g g g g g g g	FG-FGA 7-7 5-10 5-14 5-13 4-12 0-2 1-4 27-62 I half: 15 I half: 3 I half: 1 AJ Desai ami (FL)-	FG-FGA 0-0 0-4 3-9 1-4 0-2 0-2 0-1 4-22 -33 45.9 13 23.1 -2 50.0	0-0 1-1 2-2 0-0 1-2 0-0 0-0 4-5 4-5 6-6 Gan	Off 3 1 2 3 0 0 2 0 11 ne: 2	Def 4 2 8 9 0 1 3 1 28 27-62 4-22 4-5	Tot 7 3 10 12 0 1 5 1 39	2 2 2 3 1 0 3	14 11 15 11 9 0 2	1 1 2 3 0	0 2 2 1 2 1 2	0 0 0 0 0 0	1 2 2 2 3 0 0	30 31 34 37 33 8 27 200 Deadball ebounds
15 Ebuka Izundu o Chris Lykes 10 DJ Vasiljevic 10 Anthony Lawrence 11 Anthony Lawrence 12 Zach Johnson 13 Anthony Mack 12 Sam Waardenburg Team Totals 16 Kist Half: 12-29 17 Kist Half: 12-29 17 Kist Half: 3-3 17 Fif % 15 Half: 3-3 19 Cinclinical fools: Notre Dam	c 9 9 9 9 9 9 9 9 9 9 9 9 9 9 9 9 9 9 9	FG-FGA 7-7 5-10 5-14 5-13 4-12 0-2 1-4 27-62 I half: 15 I half: 3-1 I half: 3-1 I half: 3-1 Miami (FL) Miami (FL)	FG-FGA 0-0 0-4 3-9 1-4 0-2 0-1 4-22 -33 45.5 13 23.1 -2 50.0 None.	0-0 1-1 2-2 0-0 1-2 0-0 0-0 4-5 4-5 6-6 Gan	Off 3 1 2 3 0 0 2 0 11 ne: 2	Def 4 2 8 9 0 1 3 1 28 27-62 4-22 4-5	Tot 7 3 10 12 0 1 5 1 39	2 2 2 3 1 0 3	14 11 15 11 9 0 2	1 1 1 2 3 0 0	0 2 2 1 2 1 2	0 0 0 0 0 0	1 2 2 2 3 0 0	30 31 34 37 33 8 27 200 Deadball ebounds
## Player Ebuka Izundu Chris Lykes	c g g g g g g g g g g g g g g g g g g g	FG-FGA 7-7 5-10 5-14 5-13 4-12 0-2 1-4 27-62 I half: 15 I half: 3 I half: 1 AJ Desai ami (FL)- Miami (FL)	FG-FGA 0-0 0-4 3-9 1-4 0-2 0-2 0-1 4-22 -33 45.9 13 23.1 -2 50.0	0-0 1-1 2-2 0-0 1-2 0-0 0-0 4-5 4-5 6-6 Gan	Off 3 1 2 3 0 0 2 0 11 ne: 2	Def 4 2 8 9 0 1 3 1 28 27-62 4-5	Tot 7 3 10 12 0 1 5 1 39 43 18 80	2 2 2 3 1 0 3 13 55% 22% 00%	14 11 15 11 9 0 2	1 1 1 2 3 0 0	0 2 2 1 2 1 2 1 2	0 0 0 0 0 0 0 1	1 2 2 2 3 0 0 10	30 31 34 37 33 8 27 200 Deadball ebounds 1,1
## Player 15 Ebuka Zundu 16 Chris Lykes 10 J Vasilijevic 20 Anthony Lawrence 20 Anthony Lawrence 20 Anthony Mack 21 Sam Waardenburg Team Totals F6 % 15t Half: 12-29 4 Totals Tota	c g g g g g g g g g g g g g g g g g g g	FG-FGA 7-7 5-10 5-14 5-13 4-12 0-2 1-4 27-62 I half: 13 I half: 13 I half: 1 AJ Desai ami (FL)- Miami (FL) Miami (FL)	FG-FGA 0-0 0-4 3-9 1-4 0-2 0-2 0-1 4-22 -33 45.5 13 23.1 -2 50.0 None.	0-0 1-1 2-2 0-0 1-2 0-0 0-0 4-5 4-5 6-6 Gan	Off 3 1 2 3 0 0 2 0 11 ne: 2	Def 4 2 8 9 0 1 3 1 28 27-62 4-5	Tot 7 3 10 12 0 1 5 1 39 43 18 80	2 2 2 3 1 0 3 1 13 55% 2%	14 11 15 11 9 0 2	1 1 1 2 3 0 0	0 2 2 1 2 1 2 1 2	0 0 0 0 0 0 1	1 2 2 2 3 0 0 10	30 31 34 37 33 8 27 200 Deadball sebounds 1,1

Miami (FL) vs North Car 02/09/19 12:00 PM at S			er									
Miami (FL) 85 • 10-13,	2-9	ACC										
		Total	3-Ptr			ounds						
## Player		FG-FGA	FG-FGA	FT-FTA	Off I	Def To	t PF	TP	Α	TO E	3lk S	tl Mir
ıs Ebuka İzundu	с	4-6	0-0	1-1	5	5 1		9	0	0		1 39
o Chris Lykes	9	10-23	5-11	2-2	0		2 1	27	4	6		1 4:
1 DJ Vasiljevic	g	5-9	1-5	0-0	0		7 2	11	2	2		0 40
3 Anthony Lawrence	g	6-13	3-8	2-2	0		9 4	17	5	3		1 39
13 Anthony Mack	g	0-1	0-0	0-0	1		1 0	0	0	0		1 12
2 Herenton, Willie		0-0	0-0	0-0	0		0 0	0	0	0		0 :
5 Zach Johnson		4-13	3-5	2-2	2		3 2	13	2	3		2 34
21 Sam Waardenburg		3-3	2-2	0-0	1		3 3	8	1	1	1	0 19
Team Totals		22.60	44.74		9		4	0.5		1	3	
lotais		32-68	14-31	7-7	9	30 3	9 16	85	14	16	5	6 225
FG % 1st Half: 12-32 37.5% 3FG % 1st Half: 2-11 18.2% FT % 1st Half: 4-4 100.0 North Carolina 88 • 19-	2nd		-17 58.8	% OT:	3-6 2-3 0-0	66.	7% (Same: Same: Same:	14-3	31 45		Deadb Rebour 1
	, -	Total	3-Ptr		Reb	ounds						
## Plaver		FG-FGA	FG-FGA	FT-FTA	Off	Def To	nt PF	TP	А	TO F	3lk S	til Mir
s Garrison Brooks	f	3-6	0-0	0-0	1	5	6 1	6	2	0		1 37
2 Luke Mave		7-15	2-4	4-6	1		6 2	20	2	2		1 39
2 Coby White		11-16	7-10	4-5	0		3 2	33	6	3		2 32
3 Cameron Johnson	9	3-11	2-7	4-4	1		4 2	12	1	1		1 37
24 Kenny Williams	9	2-5	1-4	0-0	0		3 2	5	1	2		2 34
o Seventh Woods		0-2	0-0	0-0	0	0	0 1	0	2	1	0	0 13
3 Andrew Platek		0-0	0-0	0-0	0	0	0 0	0	0	0		0 3
4 Brandon Robinson		0-2	0-0	0-0	0		0 1	0	1	0		2 6
s Nassir Little		4-8	1-1	1-2	0		6 1	10	0	1		0 26
2 Brandon Huffman		1-1	0-0	0-0	0		1 1	2	0	0	0	0 3
Team					3		3			_		1
Totals FG % 1st Half: 12-33 36.4% 3FG % 1st Half: 3-11 27.3% FT % 1st Half: 4-5 80.0%	2nd	half: 16 half: 9	13-26 i-25 64.0 -12 75.0 i-8 62.5	% OT: % OT:	3-8 1-3 4-4	33.	5% C	88 Same: Same:	31-6	26 50	7.0%	Deadb Rebour
Officials: Roger Ayers, Bill Coving echnical fouls: Miami (FL)-None uttendance: 21383 uttendance based on tickets dist	gton, . Nor ribute	Tony Her th Carolin	derson a-None.		4-4	10						
	1st	2nd OT		4		Points	In Pain	t T/		2nd hance	Fast Break	Bend
Miami (FL)	30	47 8	85	4		UM	32	9		10	6	21
North Carolina	31	46 11	88			NC	30	1	9	11	12	12
	D.							Score ti	ied - 7	times		

Official Baskethall Box Score - Game Totals Final Statistics Clemson vs Mamini (EL) 02/13/19 7:00 pm at Coral Gables, Ft. (Watsco Center) Clemson 64 • 15-9 (5-6) Total 3-Ptr Rebounds ### Player Fig-FGA Ft-FTA Official Ptr Ft Tr A TO Bit Sti Min. 12 Elijah Thomas 7-11 0-0 2-2 2-7 9 3 16 12 1 0 35 24 Baved Skara 7-12 0-0 0-1 3-4 1 0-1 2-1 0 0 3-4 25 Baved Skara 7-12 0-0 0-0 1 3-4 1 0-1 2-1 0 0 0 3-4 26 Baved Skara 7-12 0-3 0-4 0-0 1 3-4 1 0-1 2-1 0 0 0 0 3-4 27 Baved Skara 7-12 0-3 0-4 0-0 0-1 0-1 0-1 0 0 0 0 0 0 28 Baved Skara 7-12 0-3 0-4 0-0 0-1 0-1 0-1 0 0 0 0 0 0 29 Baved Skara 7-12 0-3 0-3 0-4 0-0 0-1 0-1 0-1 0 0 0 0 0 0 20 Marcquise Reed 9-5-11 0-3 0-9 0-4 4 2-9 0-1 0-1 0-1 2-8 20 Shelton Mitchell 0-5-11 1-5 4-4 2-3 5 0-15 2-2 0-1 3-8 20 Shelton Mitchell 0-5-11 1-5 4-4 0-0 0-0 0-1 0-1 0-0 0-1 0-1 20 Shelton Mitchell 0-5-11 0-5 0-0 0-0 0-0 0-0 0-0 0-0 0-0 0-0 0-0 0-0 0-0 0-0 0-0 0-0 0-0 0-0 0-0 0-0 0-0 0-0 0-0 0-0 0-0 0-0 0-0 0-0 0-0 0-0 0-0 0-0 0-0 0-0 0-0 0-0 0-0 0-0 0-0 0-0 0-0 0-0 0-0 0-0 0-0 0-0 0-0 0-0 0-0 0-0 0-0 0-0 0-0 0-0 0-0 0-0 0-0 0-0 0-0 0-0 0-0 0-0 0-0 0-0 0-0 0-0 0-0 0-0 0-0 0-0 0-0 0-0 0-0 0-0 0-0 0-0 0-0 0-0 0-0 0-0 0-0 0-0 0-0 0-0 0-0 0-0 0-0 0-0 0-0 0-0 0-0 0-0 0-0 0-0 0-0 0-0 0-0 0-0 0-0 0-0 0-0 0-0 0-0 0-0 0-0 0-0 0-0 0-0 0-0 0-0 0-0 0-0 0-0 0-0 0-0 0-0 0-0 0-0 0-0 0-0 0-0 0-0 0-0 0-0 0-0 0-0 0-0 0-0 0-0 0-0 0-0 0-0 0-0 0-0 0-0 0-0 0-0 0-0 0-0 0-0 0-0 0-0 0-0 0-0 0-0 0-0 0-0 0-0 0-0 0-0 0-0 0-0 0-0 0-0 0-0 0-0																
Player	Cle	mson vs Miami (FL)							isti	cs						
22 Payer	Cle	emson 64 • 15-9 (5-6)														
14 Elijah Thomas		P4	-											D.II		
32 David Skara F 0-3 0-2 0-0 1 3 4 1 0 1 2 0 0 5																
25 Aamri Simms																
22 Marquise Reed 5 5-17 0-3 9-9 0 4 4 2 19 0 1 0 1 28 Shelton Mitchell 5 1-11 1-5 4-4 2 3 5 0 15 2 2 0 1 38 Clyde Trapp 4-4 1-1 0-0 0-4 4 4 9 12 0 1 24 Clyde Trapp 4-4 1-1 0-0 0-4 4 4 9 12 0 1 24 Shelton Mitchell 0-1 0-1 0-1 0-1 0-1 0-1 Shelton Mitchell 0-1 0-1 0-1 0-1 0-1 Shelton Mitchell 0-1 0-1 0-1 0-1 0-1 Shelton Mitchell 0-1 0-1 0-1 Shelton Mitch																
os Shetton Mitchell 0			- 1													
00 Clyde Trapp																
os Hunter Tvson 15 John Newman III 16 John Newman III 17 John Newman III 17 John Newman III 18 John			q													
13 John Newman III																
Second S																
Totals																
Totals 23-55 3-19 15-15 10 28 38 17 64 8 11 2 5 200	33			0-0	0-0	0-0				1	U	U	U	U	U	3
PG 1st Helf: 11-30 3r, 7m 3rhalf: 12-35 48.0m Game: 12-35 41.5m Game: 12-35 41.5m Beachard Beachard 10.0m 3rhalf: 11-11 100.0 Game: 15-15 Game: 15-1				23-55	3-10	15-15				17	64	Ω	11	2	- 5	200
22 Player	3FC FT	5 % 1st Half: 0-11 0.0% : Γ % 1st Half: 4-4 100.0	2nd 2nd	half: 3 half: 11	-8 37.5	% Gan	ne:	3-19	15	.8%						ebounds
15 Ebuka Tzundu				Total	3-Ptr		Rel	ooun	ds .							
00 Christ Lykes 9 8-17 3-5 2-3 0 4 4 2 21 2 0 0 0 37 0 0 1 V saligievic 9 7-13 5-10 3 3 1 2 3 2 22 2 0 1 1 3 37 0 3 1 1 2 3 1 2 3 2 0 0 1 3 2 1 3 6 1 2 3 1 2 3 1 2 3 1 2 3 1 2 3 1 2 3 1 2 3 1 2 3 1 2 3 1 2 3 1 2 3 1 2 3 1 2 3 1 2 3 1 2 3 1 2 3 1 2 3 1 2 3 1 2 3 1 2 3 1 2 3 1 2 3 1 2 3 1 2 3 1 2 3 1 2 3 1 2 3 1 2 3 1 1 3 3 1 2 3 1 2 3 1 2 3 1 2 3 1 2 3 1 2 3 1 2 3 1 2 3 1 2 3 1 2 3 1 2 3 1 2 3 1 2 3 1 2 3 1 2 3 1 2 3 1 2 3 1 2 3 1 2 3 1 2 3 1 2 3 1 2 3 1 2 3 1 2 3 1 2 3 1 2 3 1 2 3 1 2 3 1 2 3 1 2 3 1 2 3 1 2 3 1 2 3 1 2 3 1 2 3 1 2 3 1 2 3 1 2 3 1 2 3 1 2 3 1 2 3 1 2 3 1 2 3 1 2 3 1 2 3 1 2 3 1 2 3 1 2 3 1 2 3 1 2 3 1 2 3 1 2 3 1 2 3 1 2 3 1 2 3 1 2 3 1 2 3 1 2 3 1 2 3 1 2 3 1 2 3 1 2 3 1 2 3 1 2 3 1 2 3 1 2 3 1 2 3 1 2 3 1 2 3 1 2 3 1 2 3 1 2 3 1 2 3 1 2 3 1 2 3 1 2 3 1 2 3 1 2 3 1 2 3 1 2 3 1 2 3 1 2 3 1 2 3 1 2 3 1 2 3 1 2 3 1 2 3 1 2 3 1 2 3 1 2 3 1 2 3 1 2 3 1 2 3 1 2 3 1 2 3 1 2 3 1 2 3 1 2 3 1 2 3 1 2 3 1 2 3 1 2 3 1 2 3 1 2 3 1 2 3 1 2 3 1 2 3 1 2 3 1 2 3 1 2 3 1 2 3 1 2 3 1 2 3 1 2 3 1 2 3 1 2 3 1 2 3 1 2 3 1 2 3 1 2 3 1 2 3 1 2 3 1 2 3 1 2 3 1 2 3 1 2 3 1 2 3 1 2 3 1 2 3 1 2 3 1 2 3 1 2 3 1 2 3 1 2 3 1 2 3 1 2 3 1 2 3 1 2 3 1 2 3 1 2 3 1 2 3 1 2 3 1 2 3 1 2 3 1 2 3 1 2 3 1 2 3 1 2 3 1 2 3 1 2 3 1 2 3 1 2 3 1 2 3 1 2 3 1 2 3 1 2 3 1 2 3 1 2 3 1 2 3 1 2 3 1 2 3 1 2 3 1 2 3 1 2 3 1 2 3 1 2 3 1 2 3 1 2 3 1 2 3 1 2 3 1 2 3 1 2 3 1 2 3 1 2 3 1 2 3 1 2 3 1 2 3 1 2 3 1 2 3 1 2 3 1 2 3 1 2 3 1 2 3 1 2 3 1 2 3 1 2 3 1 2 3 1 2 3 1 2 3 1 2 3 1 2 3 1 2 3 1 2 3 1 2 3 1 2 3 1 2 3 1 2 3 1 2 3 1 2 3 1 2 3 1 2 3 1 2 3 1 2 3 1 2 3 1 2 3 1 2 3 1 2 3 1 2 3 1 2 3 1 2 3 1 2 3 1 2 3 1 2 3 1 2 3 1 2 3 1 2 3 1 2 3 1 2 3 1 2 3 1 2 3 1 2 3 1 2 3 1 2 3 1 2 3 1 2 3 1 2 3 1 2 3 1 2 3 1 2 3 1 2 3 1 2 3 1 2 3 1 2 3 1 2 3 1 2 3 1 2 3 1 2 3 1 2 3 1 2 3 1 2 3 1 2 3 1 2 3 1 2 3 1 2 3 1 2 3 1 2 3 1 2 3 1 2 3 1 2 3 1 2 3 1 2 3 1 2 3 1 2 3 1 2 3 1 2 3 1 2 3 1 2 3 1 2 3 1 2 3 1 2 3 1 2 3 1 2 3 1 2 3 1 2 3 1 2 3 1 2 3 1 2 3 1 2 3 1 2 3 1 2 3 1 2 3 1 2 3 1 2 3 1 2 3 1 2 3 1 2 3 1 2 3 1 2 3 1 2 3 1 2 3 1 2 3 1 2 3 1 2 3 1 2 3 1 2 3 1 2 3 1 2 3	**	Player		FG-FGA	FG-FGA	FT-FTA	Off	Def	Tot	PF		Α	TO	Blk	Stl	Min
0. D V sasifevic g 7-13 5-10 3-3 1 2 3 2 2 2 0 1 1 3 3 1 2 2 2 1 1 1 3 7 0 3 2 1 3 1 3 1 3 1 3 1 3 1 3 1 3 1 3 1 3 1 0 1 1 0 0 0 0 0 0 0 0 0 0 0 0 0 0 0 0 0 0 0 0 0 0 0 0 0 0 0 0 0 0 0 0 0 0 0 0 0 0 0 0 0 0 0 0 0 0 0 0 0 0 0 0 0 0 0 0 0 </td <td>15</td> <td>Ebuka Izundu</td> <td>С</td> <td>0-2</td> <td>0-0</td> <td>3-4</td> <td>3</td> <td>4</td> <td>7</td> <td></td> <td>3</td> <td></td> <td></td> <td>0</td> <td>0</td> <td>21</td>	15	Ebuka Izundu	С	0-2	0-0	3-4	3	4	7		3			0	0	21
as Anthony Lawrence 3-11 1-4 0-0 0 8 8 3 7 0 3 2 1 36 5 Zach Johnson 2 29 0-5 2-3 0 1 1 4 6 3 1 0 1 33 3 Anthony Mack 0-0 0-0 0-0 0 1 0 0 0 0 0 0 0	00	Chris Lykes	9	8-17	3-5	2-3	0						2	0	0	
65 Zach Johnson 9 2-9 0-5 2-3 0 1 1 4 6 3 1 0 1 0 0 0 0 0 0 0 0 0 0 0 0 0 0 0 0 0 0 0 0 0 0 0 0 0 0 0 0 0 0 0 0 0 0 0 0 0 0 0 0 0 0 0 0 0 0 0 0 0 0 0 0 0 0 0 0 0 0 0 0 0 0 0 0 0 0 0 0 0 0 0 0 0 0 0 0 0 0 0 0 0 0 0 0 0 0 0 0 0 0 0	01	DJ Vasiljevic	9	7-13	5-10	3-3	1	2							1	37
13 Anthony Mack 0-0 0-0 0-0 0 1 1 0 0 0 0 0 0	03		g													
22 Sam Waardenburq 1-2 1-1 3-4 1 1 2 2 6 0 0 1 1 0 30 Team Team 2 1 3 3 1 3 2 1 3 3 1 3 3 1 3 3 1 3 3 1 3 3 1 3 3 1 3 3 1 3 3 1 3 3 1 3 3 1 3 3 1 3 3 1 3 3 1 3 3 1 3 3 1 3 3 1 3 3 1 3 3 1 3 3 1 3 3 1 3 3 1 3 3 1 3 3 1 3 3 1 3 3 1 3 3 1 3 3 1 3 3 1 3 3 1 3 3 1 3 3 1 3 3 1 3 3 1 3 3 1 3 3 1 3 3 1 3 3 1 3 3 1 3 3 1 3 3 1 3 3 1 3 3 1 3 3 1 3 3 1 3 3 1 3 3 1 3 3 1 3 3 1 3 3 1 3 3 1 3 3 1 3 3 1 3 3 1 3 3 1 3 3 1 3 3 1 3 3 1 3 3 1 3 3 1 3 3 1 3 3 1 3 3 1 3 3 1 3 3 1 3 3 1 3 3 1 3 3 1 3 3 1 3 3 1 3 3 1 3 3 1 3 3 1 3 3 1 3 3 1 3 3 1 3 3 1 3 3 1 3 3 1 3 3 1 3 3 1 3 3 1 3 3 1 3 3 1 3 3 1 3 3 1 3 3 1 3 3 1 3 3 1 3 3 1 3 3 1 3 3 1 3 3 1 3 3 1 3 3 1 3 3 1 3 3 1 3 3 1 3 3 1 3 3 1 3 3 1 3 3 1 3 3 1 3 3 1 3 3 1 3 3 1 3 3 1 3 3 1 3 3 1 3 3 1 3 3 1 3 3 1 3 3 1 3 3 1 3 3 1 3 3 1 3 3 1 3 3 1 3 3 1 3 3 1 3 3 1 3 3 1 3 3 1 3 3 1 3 3 1 3 3 1 3 3 1 3 3 1 3 3 1 3 3 1 3 3 1 3 3 1 3 3 1 3 3 1 3 3 1 3 3 1 3 3 1 3 3 1 3 3 1 3 3 1 3 3 1 3 3 1 3 3 1 3 3 1 3 3 1 3 3 1 3 3 1 3 3 1 3 3 1 3 3 1 3 3 1 3 3 1 3 3 1 3 3 1 3 3 1 3 3 1 3 3 1 3 3 1 3 3 1 3 3 1 3 3 1 3 3 1 3 3 1 3 3 1 3 3 1 3 3 1 3 3 1 3 3 1 3 3 1 3 3 1 3 3 1 3 3 1 3 3 1 3 3 1 3 3 1 3 3 1 3 3 1 3 3 1 3 3 1 3 3 1 3 3 1 3 3 1 3 3 1 3 3 1 3 3 1 3 3 1 3 3 1 3 3 1 3 3 1 3 3 1 3 3 1 3 3 1 3 3 1 3 3 1 3 3 1 3 3 1 3 3 1 3 3 1 3 3 1 3 3 1 3 3 1 3 3 1 3 3 1 3 3 1 3 3 1 3 3 1 3 3 1 3 3 1 3 3 1 3 3 1 3 3 1 3 3 1 3 3 1 3 3 1 3 3 1 3 3 1 3 3 1 3 3 1 3 3 1 3 3 1 3 3 1 3 3 1 3 3 1 3 3 1 3 3 1 3 3 1 3 3 1 3 3 1 3 3 1 3 3 1 3 3 1 3 3 1 3 3 1 3 3 1 3 3 1 3 3 1 3 3 1 3 3 1 3 3 1 3 3 1 3 3 1 3 3 1 3 3 1 3 3 1 3 3	05		g			2-3				4	6	3	- 1			
Team	13															
Totals 21-54 10-25 13-17 7 22 29 16 65 9 7 4 3 200	21	Allulotty Mack			0-0	0-0			1	0						
Fig. 9 is 1 tabl. 7-28 25.0 hp. 3od half: 14-76 53.2 hp. Camer: 21-55 33.9 hp. Deubsde 3 fp. 15 33.9 hp. Camer: 21-55 33.9 hp. Camer		Sam Waardenburg					0	1	1 2	0	0	0	0	0	0	6
Attendance 6338 Score by periods	_	Sam Waardenburg Team		1-2	1-1	3-4	0	1 1 1	1 2 3	0	6	0	0	0	0	6 30
Clemsion 26 38 64 Pinits Pinit 7/0 Chance Break Breich Clu 26 9 14 12 9 14 12 7 2 6	FG 3FG	Sam Waardenburg Team Totals 5 % 1st Half: 7-28 25.0% 3 % 1st Half: 2-10 20.0% 5 % 1st Half: 8-12 66.7%	2nd 2nd	1-2 21-54 half: 14 half: 8- half: 5	1-1 10-25 -26 53.8 -15 53.3 -5 100	3-4 13-17 % Gan % Gan	0 1 2 7 ne: 2	1 1 22 21-54	1 2 3 29 38 40	0 2 16 .9%	6	0	0	0	0	6 30 200 Deadball ebounds
Meami (FL) 24 41 65	FG 3FG FT Office Tech	Sam Waardenburg Team Totals 5 % 1st Half: 7-28 25.0% 5 % 1st Half: 2-10 20.0% 1 % 1st Half: 8-12 66.7% 1 dals: Tim Clougherty, Ron Groonical fouls: Clemson-None. Minical fouls: Clemson-None. Minical fouls: Clemson-None.	2nd 2nd ver ami	1-2 21-54 half: 14 half: 8- half: 5 Bert Smi (FL)-Non	1-1 10-25 -26 53.8 -15 53.3 -5 100 th e.	3-4 13-17 % Gan % Gan	0 1 2 7 ne: 2	1 1 22 21-54	1 2 3 29 38 40	0 2 16 .9%	65	9	7	0	0	6 30 200 Deadball ebounds
Largest lead - CU by 3 2nd-17:13, UM by 10 2nd-14:36. Lead changed - 11 times.	FG 3FG FT Offic Tech Atte	Sam Waardenburg Team Totals 5 % 1st Half: 7-28 25.0% : 5 % 1st Half: 2-10 20.0% : 7 % 1st Half: 8-12 66.7% : dals: Tim Clougherty,Ron Groonical fouls: Clemson-None. Micriandrace: 6338 sere by periods	2nd 2nd ver ami	1-2 21-54 half: 14 half: 8- half: 5 Bert Smi (FL)-Non	1-1 10-25 -26 53.8 -15 53.3 -5 100 th e.	3-4 13-17 % Gan % Gan	0 1 2 7 ne: 2	1 1 22 21-54 10-25 13-17	1 2 3 29 38 40 76	0 2 16 .9% .0% .5%	0 6 65	9 9	0 0 7	0 1 4	0 0 3 I R	6 30 200 Deadball ebounds 2
	FG 3FG FT Office Tech Atte	Sam Waardenburg Team Totals 7-028 25.0% 5% 1st Half: 7-28 25.0% 5% 1st Half: 2-10 20.0% 5% 1st Half: 8-12 66.7% 53 55 55 55 55 55 55 55 55 55 55 55 55	2nd 2nd ver ami	1-2 21-54 half: 14 half: 8- half: 5 Bert Smi (FL)-Non	1-1 10-25 -26 53.8 -15 53.3 -5 100 th e.	3-4 13-17 % Gan % Gan	0 1 2 7 ne: 2	1 1 22 21-54 10-25 13-17	1 2 3 29 38 40 76	0 2 16 .9% .0% .5%	0 6 65	9	0 0 7	0 1 4	0 0 0 1 R	6 30 200 Deadball ebounds 2

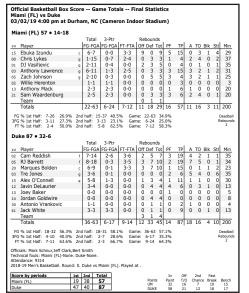
Miami	(FL) 57 • 14-18														
			Total	3-Ptr			oun								
## Play	/er		FG-FGA	FG-FGA	FT-FTA	Off	Def	Tot	PF	TP	A	TO	Blk	StI	Min
15 Ebu	ıka Izundu	c	7-12	0-0	0-0	3	6	9	4	14	0	1	1	0	29
oo Chr	is Lykes	9	3-15	0-8	4-4	0	2	2	3	10	4	2	0	1	38
01 DJ	Vasiljevic	9	1-6	0-3	0-0	0	1	1	1	2	0	0	0	0	25
	thony Lawrence	9	4-9	1-5	1-2	2	3	5	0	10	3	3	0	0	31
	ch Johnson	9	3-10	0-4	2-4	1	3	4	2	8	2	2	0	3	34
	lie Herenton		1-2	1-1	0-0	0	0	0	1	3	0	0	0	0	4
	thony Mack		0-3	0-3	0-0	0	0	0	0	0	0	0	0	0	11
	m Waardenburg		3-3	2-2	2-2	2	3	5	4	10	2	1	1	1	28
Tea						1	4	5				1	_	_	
Tot	als		22-60	4-26	9-12	9	22	31	15	57	11	10	2	5	200
	st Half: 0-0 0.0% 1 College 64 • 14-		I half: 9-		0% Gan	ne: 9			.0%						2
			Total	3-Ptr		Rob	nun	de							
			FG-FGA	FG-FGA		Off	Def	Tot		TP		то			Min
21 Nik	Popovic	f	FG-FGA 6-10	FG-FGA 1-2	2-2		Def 8	Tot 14	5	15	0	3	0	1	Min 37
21 Nik 41 Ste	Popovic ffon Mitchell		FG-FGA 6-10 2-5	FG-FGA 1-2 0-0	2-2 5-5	Off 6	Def 8 5	Tot 14 6	5	15 9	0	3	0	1	37 24
21 Nik 41 Ste 00 Ky	Popovic ffon Mitchell Bowman	f	FG-FGA 6-10 2-5 3-11	1-2 0-0 0-1	2-2 5-5 0-1	Off 6 1 0	Def 8 5 8	Tot 14 6 8	5 1 2	15 9 6	0 2 8	3 0 4	0 1	1 0 1	37 24 39
Nik Ste Ky Jar	Popovic ffon Mitchell Bowman ed Hamilton	f f	FG-FGA 6-10 2-5 3-11 3-8	1-2 0-0 0-1 0-1	2-2 5-5 0-1 0-1	0 0 2	Def 8 5 8 3	Tot 14 6 8 5	5 1 2	15 9 6 6	0 2 8 0	3 0 4 2	0 1 1 0	1 0 1	37 24 39 30
21 Nik 41 Ste 00 Ky 03 Jan 25 Jor	Popovic Iffon Mitchell Bowman ed Hamilton dan Chatman	f f g	FG-FGA 6-10 2-5 3-11 3-8 6-11	1-2 0-0 0-1 0-1 3-7	2-2 5-5 0-1 0-1 2-2	Off 6 1 0 2	Def 8 5 8 3	Tot 14 6 8 5	5 1 2 1	15 9 6 6	0 2 8 0	3 0 4 2 2	0 1 1 0 0	1 0 1 1	37 24 39 30 36
Nik 41 Ste 00 Ky 03 Jar 25 Jor 01 Jair	Popovic Iffon Mitchell Bowman ed Hamilton dan Chatman rus Hamilton	f f g	FG-FGA 6-10 2-5 3-11 3-8 6-11 2-5	FG-FGA 1-2 0-0 0-1 0-1 3-7 1-2	2-2 5-5 0-1 0-1 2-2 0-0	Off 6 1 0 2 0	Def 8 5 8 3 1	Tot 14 6 8 5 1	5 1 2 1 1	15 9 6 6 17 5	0 2 8 0 1	3 0 4 2 2	0 1 1 0 0	1 0 1 1 1 0	37 24 39 30 36 16
21 Nik 41 Ste 00 Ky 03 Jan 25 Jor 01 Jain 04 Chr	Popovic Iffon Mitchell Bowman ed Hamilton dan Chatman rus Hamilton ris Herren Jr.	f f g	FG-FGA 6-10 2-5 3-11 3-8 6-11 2-5 2-3	FG-FGA 1-2 0-0 0-1 0-1 3-7 1-2 1-2	2-2 5-5 0-1 0-1 2-2 0-0 1-1	Off 6 1 0 2 0 0	Def 8 5 8 3 1 1	Tot 14 6 8 5 1 1	5 1 2 1 1 0	15 9 6 6 17 5 6	0 2 8 0 1 0	3 0 4 2 2 1	0 1 1 0 0 0	1 0 1 1 1 0 1	37 24 39 30 36 16 15
21 Nik 41 Ste 00 Ky 03 Jan 25 Jor 01 Jain 04 Chr	Popovic Iffon Mitchell Bowman ed Hamilton dan Chatman rus Hamilton is Herren Jr. Incarlos Reyes	f f g	FG-FGA 6-10 2-5 3-11 3-8 6-11 2-5	FG-FGA 1-2 0-0 0-1 0-1 3-7 1-2	2-2 5-5 0-1 0-1 2-2 0-0	Off 6 1 0 2 0	Def 8 5 8 3 1	Tot 14 6 8 5 1	5 1 2 1 1	15 9 6 6 17 5	0 2 8 0 1	3 0 4 2 2	0 1 1 0 0	1 0 1 1 1 0	37 24 39 30 36 16
21 Nik 41 Ste 00 Ky 03 Jan 25 Jor 01 Jain 04 Chi 12 Joh	Popovic Iffon Mitchell Bowman ed Hamilton dan Chatman rus Hamilton ris Herren Jr. incarlos Reyes im	f f g	FG-FGA 6-10 2-5 3-11 3-8 6-11 2-5 2-3	FG-FGA 1-2 0-0 0-1 0-1 3-7 1-2 1-2 0-0	2-2 5-5 0-1 0-1 2-2 0-0 1-1	Off 6 1 0 2 0 0 1	Def 8 5 8 3 1 1 4	Tot 14 6 8 5 1 1 5	5 1 2 1 1 0	15 9 6 6 17 5 6	0 2 8 0 1 0 0	3 0 4 2 2 1 1	0 1 1 0 0 0	1 0 1 1 1 0 1	37 24 39 30 36 16 15
21 Nik 41 Ste 00 Ky 03 Jan 25 Jor 01 Jain 04 Chi 12 Joh Tez Tot FG % 1 3FG % 1 FT % 1	Popovic Iffon Mitchell Bowman ed Hamilton dan Chatman rus Hamilton is Herren Jr. nncarlos Reyes sm als st Half: 11-22 50.0% st Half: 3-7 42.9% st Half: 0-0 0.0%	f f g g g	FG-FGA 6-10 2-5 3-11 3-8 6-11 2-5 2-3 0-1 24-54 half: 13 half: 3	FG-FGA 1-2 0-0 0-1 0-1 3-7 1-2 1-2 0-0 6-15 -32 40.6 -8 37.9 -12 83.3	2-2 5-5 0-1 0-1 2-2 0-0 1-1 0-0 10-12	Off 6 1 0 2 0 0 1 0 0	Def 8 5 8 3 1 1 4 0 0 30 4-54 5-15	Tot 14 6 8 5 1 1 5 0 0 40 40 44 46	5 1 2 1 1 0 1 1 1 1 1 2 .0 .0 .0 .0 .0 .0 .0 .0 .0 .0 .0 .0 .0	15 9 6 6 17 5 6	0 2 8 0 1 0 0	3 0 4 2 2 1 1 1	0 1 1 0 0 0 0	1 0 1 1 1 0 1 0	37 24 39 30 36 16 15 3
21 Nik 41 Ste 00 Ky 03 Jan 25 Jor 01 Jai 04 Chr 12 Joh Tez Tot FG % 1 3FG % 1 FT % 1	Popovic Iffon Mitchell Bowman ed Hamilton dan Chatman us Hamilton is Herren Jr. incarlos Reyes im als st Half: 11-22 50.0% st Half: 3-7 42.9%	f f g g g g	FG-FGA 6-10 2-5 3-11 3-8 6-11 2-5 2-3 0-1 24-54 Half: 13 Half: 13 Half: 10 ike Eades	FG-FGA 1-2 0-0 0-1 0-1 3-7 1-2 0-0 6-15 -32 40.6 -8 37.5 -12 83.3 ge-None.	2-2 5-5 0-1 0-1 2-2 0-0 1-1 0-0 10-12	Off 6 1 0 2 0 0 1 0 0 10 nee: 2 nee: 6 nee: 1	Def 8 5 8 3 1 1 4 0 0 30 4-54 5-15 0-12	Tot 14 6 8 5 1 1 5 0 0 40 40 40 8 8	5 1 2 1 1 0 1 1 1 1 1 2 .0 .0 .0 .0 .0 .0 .0 .0 .0 .0 .0 .0 .0	15 9 6 6 17 5 6	0 2 8 0 1 0 0	3 0 4 2 2 1 1 1	0 1 1 0 0 0 0	1 0 1 1 1 0 1 0	37 24 39 30 36 16 15 3
21 Nik 41 Ste 00 Ky 03 Jan 25 Jor 01 Jain 04 Chr 12 Joh Tez Tot FG % 1 3FG % 1 FT % 1 Officials: Fechnical Attendan 2018-19	Popovic Iffon Mitchell Bowman ed Hamilton dan Chatman us Hamilton is Herren Jr. ncarlos Reyes im als st Half: 11-22 50.0% st Half: 3-7 42.9% st Half: 0-0 0.0% kelth Kimble, Jamie Luc Ifouls: Miami (FL)-Nonce: 7251	f f g g g g g g s 2ncc 2ncc 2ncc 2ncc 2ncc 2ncc 2ncc 2n	FG-FGA 6-10 2-5 3-11 3-8 6-11 2-5 2-3 0-1 24-54 I half: 13 I half: 10 ike Eades ton Collect Boston Cc 2nd Te	FG-FGA 1-2 0-0 0-1 0-1 3-7 1-2 1-2 0-0 6-15 -32 40.6 -8 37.9 -12 83.3 ge-None.	2-2 5-5 0-1 0-1 2-2 0-0 1-1 0-0 10-12	Off 6 1 0 2 0 0 1 0 0 10 nee: 2 nee: 6 nee: 1	Def 8 5 8 3 1 1 4 0 0 30 4-54 5-15 0-12	Tot 14 6 8 5 1 1 5 0 0 40 40 8 8 8 8 8 8 9 1 1 1 1 1 1 1 1 1 1 1 1 1	5 1 2 1 1 0 1 1 1 1 1 1 1 1 1 1 1 1 1 1 1	15 9 6 6 17 5 6 0	0 2 8 0 1 0 0 0	3 0 4 2 2 1 1 1 1 1 15	0 1 1 0 0 0 0 0 0	1 0 1 1 1 0 1 0 5	37 24 39 30 36 16 15 3 200 deadball ebounds 0
21 Nik 41 Ste 00 Ky 03 Jan 25 Jor 01 Jain 04 Chr 12 Joh Tez Tot FG % 1 3FG % 1 FT % 1 Officials: Fechnical Attendan 2018-19	Popovic Iffon Mitchell Bowman ded Hamilton dan Chatman us Hamilton is Herren Jr. nicarlos Reyes st Half: 11-22 50.0% st Half: 3-7 42.9% st Half: 3-7 42.9% Kath Kombe, Jamie Lut foods: Marris (FL)-Non ce: 7251	f f g g g g g	FG-FGA 6-10 2-5 3-11 3-8 6-11 2-5 2-3 0-1 24-54 I half: 13 half: 3 i half: 10 ike Eades ton College Boston Co	FG-FGA 1-2 0-0 0-1 0-1 3-7 1-2 1-2 0-0 6-15 -32 40.6 -8 37.5 -12 83.3 ge-None.	2-2 5-5 0-1 0-1 2-2 0-0 1-1 0-0 10-12	Off 6 1 0 2 0 0 1 0 0 10 nee: 2 nee: 6 nee: 1	Def 8 5 8 3 1 1 4 0 0 30 4-54 5-15 0-12	Tot 14 6 8 5 1 1 5 0 0 40 40 8 8 8 8 8 8 9 1 1 1 1 1 1 1 1 1 1 1 1 1	5 1 2 1 1 0 1 1 1 1 1 1 1 1 1 1 1 1 1 1 1	15 9 6 6 17 5 6 0	0 2 8 0 1 0 0 0	3 0 4 2 2 1 1 1 1 1 15	0 1 1 0 0 0 0 0 0	1 0 1 1 1 0 1 0 5	37 24 39 30 36 16 15 3

Official Basketball Box Sco Georgia Tech vs Miami (FL 02/23/19 2:00 pm at Cora)					stics						
Georgia Tech 65 • 12-16 (vatsco c	ente	.,							
deorgia recii 65 • 12-16 (
					bound			١.				l
## Player		FGA FG-FG					TP		TO			
os Moses Wright		13 1-1	0-0	2	3	5 2	19	0	2	1	0	27
		-7 0-4	0-0	0	1	1 1	4	1	0	0	2	22
		-1 0-0	0-0	0	4	4 1	0	1	3	2	0	30
		12 3-7	2-3	0	0	0 1	13	3	1	0	0	38
		14 2-6	6-9	2	5	7 4	20	4	2	0	2	40
03 Evan Cole	0	-3 0-0	0-0	2	0	2 1	0	1	1	0	1	4
04 Brandon Alston	1	-1 1-1	0-0	0	1	1 3	3	0	2	0	0	11
12 Khalid Moore	0	-0 0-0	0-0	0	0	0 0	0	0	0	0	0	1
13 Curtis Haywood II		-2 0-2	0-0	0	4	4 2	0	0	2	0	0	10
34 Abdoulaye Gueye	3	-5 0-0	0-0	1	2	3 3	6	3	1	0	1	17
Team				6	0	6			2			
Totals	25	-58 7-21	8-12	13	20 :	33 18	65	13	16	3	6	200
FT % 1st Half: 3-3 100.0 2 Miami (FL) 80 • 12-14 (4-	10)	tal 3-Ptr			8-12 bound	66.7% s						2
** Player	IFG-	FGA FG-FG	A FT-FTA	Off	Def T	ot PF	TP	A	TO	Blk	Stl	Min
15 Ebuka Izundu	c 8	-9 0-0	2-2	4	5	9 4	18	0	2	- 1	- 1	21
		10 1-5	4-5	1	1	2 2	11	0	0	0	2	34
		15 5-11	2-2	2	3	5 3	21	4	2	0	1	32
03 Anthony Lawrence	9 5	9 1-3	5-5	2	8 :	10 2	16	9	4	0	1	39
		7 0-0	0-0	1	1	2 3	2	5	0	0	3	32
02 Willie Herenton	0	-1 0-1	0-0	0	1	1 1	0	0	0	0	0	2
13 Anthony Mack	2	-2 1-1	0-0	1	0	1 1	5	1	2	1	0	14
21 Sam Waardenburg	1	-5 1-4	4-5	1	1	2 0	7	1	0	2	2	26
Team				1	2	3			1			
Totals	27	-58 9-25	17-19	13	22 :	35 16	80	20	11	4	10	200
3FG % 1st Half: 5-11 45.5% 2	nd half nd half ian Do	: 9-10 90 rsey	1.6% Gar	ne:	9-25	46.6% 36.0% 89.5%						Deadball Rebounds 0
	2nd					In			2nd		ist	
Georgia Tech 23		65			Points	Pair 34			Thanc 9		eak 3	Bench 9
Miami (FL) 39	41	80			UM	32	1		22		.0	12

Score tied - 0 times. Lead changed - 0 times.

Last FG - GT 2nd-00:56, UM 2nd-00:27. Largest lead - GT None, UM by 20 2nd-04:10.

Official Basketball Box 5		e Gai	ne Tota	ıls Fi	nal :	Sta	tisti	ics	_					
Miami (FL) vs Wake For 02/26/19 7:00 pm at W		on-Sale	em. NC	(LJVM	Coli	sue	m)							
Miami (FL) 75 • 14-18			,	(,							
Filaliii (12) 73 • 14-10		Total	3-Ptr		Do!	oour	de							
## Plaver				FT-FTA				PF	TP		то	DIIL	c+1	Min
s Fhuka Izundu	c	1-5	0-0	0-0	1	2	3	2	2	0	0	2 2	2	16
o Chris Lykes		7-12	6-10	6-8	1	3	4	2	26	1	1	0	0	35
DJ Vasiljevic	9	4-15	2-10	2-2	1	5	6	5	12	0	0	0	1	36
3 Anthony Lawrence	9	4-8	2-10	4-4	3	9	12	1	14	6	3	1	2	36
s Zach Johnson	9	2-7	0-1	10-13	0	2	2	3	14	3	4	1	2	31
Willie Herenton	9	0-0	0-0	0-0	0	0	0	0	0	0	0	0	0	0+
3 Anthony Mack		1-4	1-3	0-0	1	2	3	2	3	2	0	0	1	17
21 Sam Waardenburg		1-3	0-2	2-2	1	0	1	3	4	3	1	1	2	29
Team		1-3	0-2	2.2	0	3	3	'	-	,	1	-	-	23
Totals		20-54	11-31	24-29	8	26	34	15	75	15	10	5	10	200
Wake Forest 76 • 11-20)													
		Total	3-Ptr	FT-FTA		oour	lds Tot	l pe	TP	٠.	TO		Stil	
# Player		7-9		R-11	OIT 3			4						Min
10 Jaylen Hoard 15 Ikenna Smart	f	1-2	0-2	0-0	0	7	10	2	12	5	3	1	0	36 13
n Brandon Childress	f q	7-17	4-12	3-3	1	4	5	3	21	5	4	0	2	38
2 Sharone Wright, Jr.	9	3-7	1-1	0-0	1	0	1	2	7	1	0	0	0	17
23 Chaundee Brown	9	7-14	4-9	3-3	3	11	14	5	21	ô	0	0	0	35
1 Isaiah Mucius	9	1-4	0-1	3-4	2	2	4	2	5	0	1	0	1	16
13 Torry Johnson		2-6	0-1	2-2	1	2	3	5	6	1	2	0	ô	28
20 Michael Wynn		0-0	0-0	0-0	Ô	0	0	ő	0	0	0	0	n	5
34 Sunday Okeke		1-2	0-0	0-0	3	0	3	2	2	0	2	0	0	12
Team			0.0	0.0	1	0	1	-	- ~		1		~	
Totals		24-61	9-26	19-23	15	26	41	22	76	12	14	1	4	200
FG % 1st Half: 8-31 25.8%	2n	half: 16	i-30 53.3	3% Gar	ne: 2	24-6:	1 39	9.3%						eadball
3FG % 1st Half: 2-12 16.7%		half: 7			ne:			1.6%					R	ebounds
FT % 1st Half: 10-11 90.9%	2n	1 half: 9	-12 75.0	J% Gar	ne: 1	19-23	82	.6%						0,1
Officials: Brent Hampton, Mike S														
echnical fouls: Miami (FL)-None	. Wa	ke Forest	None.											
ittendance: 5283 !018-19 Men's Basketball, Roun	4· 0	Miami (El) we Wake	a Forest 6	Have	1 0+								
			,	uresc. I	aye	at.								
Score by periods	1st		otal					In	0		2nd	Fa		
Miami (FL)	35		75			Poin	ts	Paint 18	T/ 1		hance	Bre 1		Bench 7
Wake Forest	28	48	76			WAR	Œ	26	1		11	2		13
ast FG - UM 2nd-10:39, WAKE 2nd argest lead - UM by 14 2nd-10:39, JM led for 27:39, WAKE led for 08:1	WAKE	by 9 1st-1									time d - 4 t			



Official Basketball Box Scor Pittsburgh vs Miami (FL) 03/05/19 8:00 pm at Coral	_						isti	cs						
Pittsburgh 63 • 12-18 (2-1	(5))												
-		Total	3-Ptr			oun								
## Player	F		FG-FGA						TP		TO			
21 Terrell Brown c		0-4	0-1	1-2	1	0	1	1	1	0	0	0	0	14
01 Xavier Johnson g	1	3-8	0-2	4-8	0	6	6	4	10	5	7	0	1	37
02 Trey McGowens q		2-5	1-3	1-3	1	2	3	0	6	0	0	0	1	16
04 Jared Wilson-Frame 9	'	6-12	6-11	0-2	1	3	4	3	18	1	1	0	0	40
os Au'diese Toney	4	1-2	1-2	1-2	2	6	6	5	4	0	2	0	0	17
03 Malik Ellison	1	2-5	1-2	0-0	0		6	2	5	1	2	0	0	20
11 Sidy N'Dir	Н	3-8	0-4	3-4	1	2	3	1	9		3	0	2	30
15 Kene Chukwuka Team		4-4	0-0	2-2	1 2	1	3	_	10	1	0	1	-	26
Totals	٦:	21-48	9-25	12-23	9	26	35	19	63	13	15	1	4	200
Miami (FL) 76 • 13-16 (5-1		Total	3-Ptr			oun							اسم	
## Player	ĮF.	Total FG-FGA	FG-FGA		Off	Def	Tot		TP		то			
## Player 15 Ebuka Izundu c	F	Total FG-FGA 5-10	FG-FGA 0-0	4-7	Off 7	Def 7	Tot 14	3	14	1	1	0	0	27
## Player 15 Ebuka Izundu co 00 Chris Lykes g	F	Total FG-FGA 5-10 3-8	FG-FGA 0-0 2-4	4-7 0-1	Off 7 0	Def 7 2	Tot 14 2	3 4	14	1 3	1 2	0	0	27 29
## Player 15 Ebuka Izundu co 00 Chris Lykes 9 3 Anthony Lawrence 9	F	Total FG-FGA 5-10 3-8 10-16	FG-FGA 0-0 2-4 3-5	4-7 0-1 4-4	Off 7 0 2	Def 7 2 9	Tot 14 2 11	3 4 1	14 8 27	1 3 4	1 2 1	0	0	27 29 39
## Player 15 Ebuka Izundu c 00 Chris Lykes g 03 Anthony Lawrence g 05 Zach Johnson g	F	Total FG-FGA 5-10 3-8 10-16 4-11	FG-FGA 0-0 2-4 3-5 0-3	4-7 0-1 4-4 4-4	Off 7 0 2	7 2 9 0	Tot 14 2 11	3 4 1 2	14 8 27 12	1 3 4 4	1 2 1 2	0 0 0	0 0 0 2	27 29 39 33
## Player 15 Ebuka Izundu co 00 Chris Lykes go 03 Anthony Lawrence go	F	Total FG-FGA 5-10 3-8 10-16	FG-FGA 0-0 2-4 3-5	4-7 0-1 4-4	Off 7 0 2	Def 7 2 9	Tot 14 2 11	3 4 1	14 8 27	1 3 4	1 2 1	0	0	27 29 39
## Player 15 Ebuka Izundu co 00 Chris Lykes go 03 Anthony Lawrence go 5 Zach Johnson go 13 Anthony Mack go	F	Total FG-FGA 5-10 3-8 10-16 4-11 0-2	FG-FGA 0-0 2-4 3-5 0-3 0-2	4-7 0-1 4-4 4-4 2-2	Off 7 0 2 1	Def 7 2 9 0	Tot 14 2 11 1	3 4 1 2 0	14 8 27 12 2	1 3 4 4 0	1 2 1 2	0 0 0 0	0 0 0 2 2	27 29 39 33 13
## Player 15 Ebuka Izundu composition of Chris Lykes 03 Anthony Lawrence composition of Chris Lykes 05 Zach Johnson composition of Chris Lykes 13 Anthony Mack composition of Chris Lykes 14 Player 15 Player 16 Player 17 Player 18 Player 18 Player 19 Player 19 Player 19 Player 10 Player 11 Player 12 Player 13 Player 14 Player 15 Player 16 Player 16 Player 16 Player 17 Player 18 Player 18 Player 19 Player 19 Player 19 Player 19 Player 10 Player	F	Total FG-FGA 5-10 3-8 10-16 4-11 0-2 5-14	FG-FGA 0-0 2-4 3-5 0-3 0-2 3-9	4-7 0-1 4-4 4-4 2-2 0-0	Off 7 0 2 1 0	Def 7 2 9 0 1 3	Tot 14 2 11 1 1 4	3 4 1 2 0 2	14 8 27 12 2 13	1 3 4 4 0 0	1 2 1 2 1 0	0 0 0 0	0 0 0 2 2 4	27 29 39 33 13 36
## Player 15 Ebuka Izundu co 15 Chris Lykes 9 16 Anthony Lawrence 9 17 Anthony Mack 9 18 DJ Vasiljevic 9 28 Willie Herenton	F	Total FG-FGA 5-10 3-8 10-16 4-11 0-2 5-14 0-0	FG-FGA 0-0 2-4 3-5 0-3 0-2 3-9 0-0	4-7 0-1 4-4 4-4 2-2 0-0 0-0	Off 7 0 2 1 0 1	Def 7 2 9 0 1 3	Tot 14 2 11 1 1 4 0 1	3 4 1 2 0 2 0 4	14 8 27 12 2 13 0	1 3 4 4 0 0	1 2 1 2 1 0 0	0 0 0 0 0	0 0 0 2 2 4 0	27 29 39 33 13 36 0+
## Player 15 Ebuka Izundu cc 16 Chris Lykes g 17 Anthony Lawrence g 18 Anthony Mack g 19 D Vasiljevic g 20 Willie Herenton g 18 Sam Waardenburg	F	Total FG-FGA 5-10 3-8 10-16 4-11 0-2 5-14 0-0	FG-FGA 0-0 2-4 3-5 0-3 0-2 3-9 0-0	4-7 0-1 4-4 4-4 2-2 0-0 0-0	Off 7 0 2 1 0 1 0 0 3	Def 7 2 9 0 1 3 0	Tot 14 2 11 1 1 4 0 1	3 4 1 2 0 2	14 8 27 12 2 13 0	1 3 4 4 0 0 0 2	1 2 1 2 1 0 0	0 0 0 0 0	0 0 0 2 2 4 0	27 29 39 33 13 36 0+
## Player 15 Ebuka Izundu c 0 Chris Lykes 03 Anthony Lawrence 9 05 Zach Johnson 9 13 Anthony Mack 0 Di Vasiljevic 02 Willie Herenton 12 Sam Waardenburg Team Totals FG % 1st Half: 14-36 38.9% 2n 376 % 1st Half: 3-9 33.3% 05	and I	Total FG-FGA 5-10 3-8 10-16 4-11 0-2 5-14 0-0 0-2 27-63 half: 13 half: 5- half: 9-	FG-FGA 0-0 2-4 3-5 0-3 0-2 3-9 0-0 0-1 8-24 -27 48.1 15 33.3 11 81.8 ton Jr.	4-7 0-1 4-4 4-4 2-2 0-0 0-0 0-0 14-18 % Gan	Off 7 0 2 1 0 1 0 0 3	Def 7 2 9 0 1 3 0 1 1 1 24 7-63 3-24	Tot 14 2 11 1 1 4 4 0 1 4 38 33 33 33 33 33 33 34 33 34 35 35 35 35 35 35 35 35 35 35 35 35 35	3 4 1 2 0 2 0 4 16 .9%	14 8 27 12 2 13 0	1 3 4 4 0 0 0 2	1 2 1 2 1 0 0 1 1	0 0 0 0 0 0	0 0 0 2 2 4 0 0	27 29 39 33 13 36 0+ 23
## Player 15 Ebuka Izundu c 15 Chris Lykes 16 Anthony Lawrence 0 17 Anthony Mack 17 Anthony Mack 18 Anthony Mack 19 Di Vasiljevic 20 Willie Herenton 21 Sam Waardenburg 21 Sam Waardenburg 22 Ff % 12 Half: 14-35 38-0%, 29 23 Ff % 12 Half: 3-9 31.3% 29 Ff % 12 Half: 3-9 31.3% 20 Ff % 12 Half: 3-9 31.3% 20 Ff % 12 Half: 1-3 51.3% 20 Ff % 12 Half: 1-3 5	and I	Total FG-FGA 5-10 3-8 10-16 4-11 0-2 5-14 0-0 0-2 27-63 half: 13 half: 5- half: 9- ill Coving ii (FL)-No	FG-FGA 0-0 2-4 3-5 0-2 3-9 0-0 0-1 8-24 15 33.3 11 81.8 ton Jr.	4-7 0-1 4-4 4-4 2-2 0-0 0-0 0-0 14-18 % Gan	Off 7 0 2 1 0 1 0 3 14	Def 7 2 9 0 1 3 0 1 1 1 24 7-63 3-24	Tot 14 2 11 1 1 4 4 0 1 4 38 33 33 33 33 33 33 34 33 34 35 35 35 35 35 35 35 35 35 35 35 35 35	3 4 1 2 0 2 0 4 16 .9% .3%	14 8 27 12 2 13 0 0	1 3 4 4 0 0 0 0 2	1 2 1 2 1 0 0 1 1 1	0 0 0 0 0 0 0	0 0 0 2 2 4 0 0	27 29 39 33 13 36 0+ 23 200 Deadball ebounds
## Player 15 Ebuka Zundu 15 Chis Lykes 16 Chris Lykes 17 Anthony Lawrence 18 Zeh Johnson 18 Anthony Mack 19 Willie Herenton 12 Sam Waardenburg Team Totals T6 % 1st Half: 14-9 33.9% 28 76 % 1st Half: 3-9 33.3% 29 T6 % 1st Half: 3-7 71.4% 20 Officials: 15-7 71.4% 20 Officials: 15-7 71.4% 21 Attendance: 6373 Attendance: 6373	and I	Total FG-FGA 5-10 3-8 10-16 4-11 0-2 5-14 0-0 0-2 27-63 half: 5- half: 9- ill Coving ii (FL)-No	FG-FGA 0-0 2-4 3-5 0-3 0-2 3-9 0-0 0-1 8-24 -27 48.1 15 33.3 11 81.8 ston Jr. one.	4-7 0-1 4-4 4-4 2-2 0-0 0-0 0-0 14-18 % Gan	Off 7 0 2 1 0 1 0 3 14	Def 7 2 9 0 1 3 0 1 1 24 7-63 3-24 4-18	Tot 14 2 11 1 4 0 0 1 4 38 33 77	3 4 1 2 0 2 0 4 16 .9% .3%	14 8 27 12 2 13 0 0	1 3 4 4 0 0 0 2 14	1 2 1 2 1 0 0 1 1 1 9	0 0 0 0 0 0 0	0 0 0 2 2 4 0 0	27 29 39 33 13 36 0+ 23 200 Deadball ebounds 0
## Player 15 Ebuka Zundu 15 Chris Lykes 10 Arthony Lawrence 10 Arthony Mack 10 Di Vasiljevic 20 Willie Herenton 21 Sam Waardenburg 10 Team 11 Hart Haff: 14-35 30-96, 29 17 High List Haff: 14-35 30-96, 29 17 High List Haff: 14-36 30-96, 29 18 High List Haff: 16-36 30-96,	and I	Total FG-FGA 5-10 3-8 10-16 4-11 0-2 5-14 0-0 0-2 27-63 half: 13 half: 5- half: 9- ill Coving ii (FL)-No	FG-FGA 0-0 2-4 3-5 0-2 3-9 0-0 0-1 8-24 15 33.3 11 81.8 ton Jr.	4-7 0-1 4-4 4-4 2-2 0-0 0-0 0-0 14-18 % Gan	Off 7 0 2 1 0 1 0 3 14	Def 7 2 9 0 1 3 0 1 1 1 24 7-63 3-24	Tot 14 2 11 1 4 0 0 1 4 38 33 77	3 4 1 2 0 2 0 4 16 .9% .3%	14 8 27 12 2 13 0 0	1 3 4 4 0 0 0 0 2 14	1 2 1 2 1 0 0 1 1 1	0 0 0 0 0 0 0	0 0 0 2 2 4 0 0 8 R	27 29 39 33 13 36 0+ 23 200 Deadball ebounds

Last FG - UP 2nd-01:08, UM 2nd-01:14. Largest lead - UP by 1 1st-18:18, UM by 13 2nd-00:57. UP led for 00:42. UM led for 37:36. Game was tied for 01:42.

Official Basketball Box S Miami (FL) vs Virginia T 03/08/19 7:00 pm at B	ech							cs						
Miami (FL) 70 • 14-18			,			,								
()		Total	3-Ptr		Pol	nun	de							
DI			FG-FGA	l				PF	TP	١.		Blk	cul	Min
## Player														
15 Ebuka Izundu	с	8-8	0-0	0-0	2	2	4	3	16	3	2	2	0	25
00 Chris Lykes	9	5-15	2-10	4-4	0				16	9		0		38
01 DJ Vasiljevic	q	4-14	0-8	1-1	3	3	6	0	9	0	0	0	1	32
03 Anthony Lawrence	9	5-12	2-5	3-4	0	11	11	1	15	3	1	0	0	32
os Zach Johnson	9	5-7	2-3	2-5	0	0	0	2	14	2	2	1	0	29
02 Willie Herenton		0-1	0-1	0-0	0	0	0	0	0	0	0	0	0	3
13 Anthony Mack		0-1	0-1	0-0	0	0	0	2	0	0	0	1	1	18
21 Sam Waardenburg Team		0-1	0-1	0-0	1 0	4	5	3	0	0	1	0	0	23
Totals		27-59	6-29	10-14	6	24	30	13	70	17	8	4	5	200
3FG % 1st Half: 2-13 15.4% FT % 1st Half: 3-5 60.0% Virginia Tech 84 • 26-9	2n		-16 25.0 7-9 77.8		ne: ne: 1			.7% .4%					R	ebounds 2
=		Total	3-Ptr		Rel	ooun	ds							
## Plaver		FG-FGA	FG-FGA	FT-FTA	Off	Def	Tot	PF	TP	A	TO	Blk	Stil	Min
24 Kerry Blackshear	f	4-15	0-3	0-0	2	6	8	1	8	7	1	0	0	31
42 Tv Outlaw	f	5-10	5-9	4-5	0	4	4	3	19	2	0	0	0	31
04 Nickeil Alexander-Wa	q	6-14	3-5	6-6	1	9	10	2	21	8	3	0	ō	39
os Tustin Robinson	q	0-0	0-0	0-0	0	0	0	0	0	0	0	0	0	0+
13 Ahmed Hill	9	6-8	5-5	0-0	0	5	5	2	17	0	1	0	ō	39
n Isaiah Wilkins	_	5-7	1-3	0-0	2	0	2	1	11	0	2	0	0	20
na Wahissa Bede		3-4	0-1	0-0	0	0	0	2	6	2	0	0	2	25
10 Jonathan Kabongo		0-0	0-0	0-0	0	0	0	0	0	0	0	0	0	5
11 Brendan Palmer		0-0	0-0	0-0	0	0	0	0	0	0	0	0	ō	1
14 P.J. Horne		0-1	0-0	2-2	0	1	1	2	2	0	1	0	0	9
Team					1	2	3							
Totals		29-59	14-26	12-13	6	27	33	13	84	19	8	0	2	200
FG % 1st Half: 17-34 50.0% 3FG % 1st Half: 9-15 60.0% FT % 1st Half: 2-2 100.0 Officials: Tony Henderson,Ted V Technical fouls: Miami (EL)-Non Attendance: 9275 2018-19 Men's Basketball. Roun	2n 2n alenti e. Vin	d half: 5 d half: 10 ne,Brian i ginia Tech	0-11 90.9 Dorsey I-None.	5% Gar 9% Gar	ne: 1 ne: 1	14-26 12-13	53 92	.8%						Deadball ebounds 1,1
					· iuye	_ uc								
Score by periods	1st 31		otal			Poin		In Paint	. T/		2nd	Fa e Bra	st	Rench
			70											
Miami (FL) Virginia Tech	45		84			UM		40	1		5		1	0

Wake Forest 71 • 11-2	0 (4-													
		Total	3-Ptr			oun								
## Player		FG-FGA	FG-FGA	FT-FTA	Off		Tot	PF	TP			Blk	Stl	
10 Jaylen Hoard	f	7-11	1-1	1-2	1	6	7	3	16	2	5	1	1	35
35 Ikenna Smart	f	0-1	0-0	0-0	2	3	5	1	0	0	2	0	0	14
00 Brandon Childress	g	4-12	3-6	5-7	1	4	5	4	16	5	3	1	2	39
02 Sharone Wright, Jr.	9	2-4	0-1	0-0	0	0	0	3	4	0	0	0	0	15
23 Chaundee Brown		6-13	1-4	0-0	2	1	3	2	13	0	1	0	0	37
01 Isaiah Mucius		4-9	1-3	1-2	0	7	7	3	10	1	2	0	1	26
04 Torry Johnson		4-6	1-1	1-2	0	1	1	2	10	2	1	0	0	26
20 Michael Wynn		0-0	0-0	0-0	0	0	0	0	0	0	0	0	0	5
34 Sunday Okeke		0-1	0-0	2-3	3	0	3	1	2	0	0	0	0	3
Team					1	0	1				1			
Totals		27-57	7-16	10-16	10	22	32	19	71	10	15	2	4	200
Miami (FL) 79 • 14-17	(5-1	3)												
	(5-1	Total	3-Ptr			oun								
## Player	(5-1	Total FG-FGA	FG-FGA		Off	Def	Tot		TP			Blk		
## Player 15 Ebuka Izundu	(5-1	Total FG-FGA 2-3	FG-FGA 0-0	1-2	Off 0	Def 3	Tot 3	5	5	1	1	1	0	21
## Player 15 Ebuka Izundu 00 Chris Lykes	c g	Total FG-FGA 2-3 3-10	FG-FGA 0-0 1-3	1-2 6-6	Off 0 2	Def 3	Tot 3 5	5 4	5 13	1 4	1 5	1	0	21 28
## Player 15 Ebuka Izundu 00 Chris Lykes 01 DJ Vasiljevic	c g	Total FG-FGA 2-3 3-10 8-12	FG-FGA 0-0 1-3 4-7	1-2 6-6 1-2	0 2 2	3 3 4	Tot 3 5 6	5 4 1	5 13 21	1 4 0	1 5 1	1 0 0	0 0 1	21 28 37
## Player 15 Ebuka Izundu 00 Chris Lykes 10 J Vasiljevic 03 Anthony Lawrence	c 9 9	Total FG-FGA 2-3 3-10 8-12 6-12	FG-FGA 0-0 1-3 4-7 2-4	1-2 6-6 1-2 6-8	Off 0 2 2 2	3 3 4 8	3 5 6	5 4 1 0	5 13 21 20	1 4 0 2	1 5 1 2	1 0 0	0 1 3	21 28 37 38
## Player 15 Ebuka Izundu 16 Chris Lykes 17 DJ Vasiljevic 28 Anthony Lawrence 27 Johnson	c g	Total FG-FGA 2-3 3-10 8-12 6-12 4-10	FG-FGA 0-0 1-3 4-7 2-4 0-2	1-2 6-6 1-2 6-8 4-7	Off 0 2 2 2 2	3 3 4 8 2	Tot 3 5 6 10 2	5 4 1 0 4	5 13 21 20 12	1 4 0 2 4	1 5 1 2 2	1 0 0 1	0 1 3 2	21 28 37 38 38
### Player 15 Ebuka Izundu 0 Chris Lykes 10 DJ Vasiljevic 13 Anthony Lawrence 15 Zach Johnson 16 Anthony Mack	c 9 9	Total FG-FGA 2-3 3-10 8-12 6-12 4-10 1-1	FG-FGA 0-0 1-3 4-7 2-4 0-2 0-0	1-2 6-6 1-2 6-8 4-7 0-0	Off 0 2 2 2 2 0 0	3 3 4 8 2 0	3 5 6 10 2	5 4 1 0 4 2	5 13 21 20 12 2	1 4 0 2 4	1 5 1 2 2	1 0 0 1 0	0 0 1 3 2	21 28 37 38 38 14
Player Se Player Ebuka Izundu Chris Lykes Di Vasiljevic Anthony Lawrence Azch Johnson Anthony Mack Sam Waardenburg	c 9 9	Total FG-FGA 2-3 3-10 8-12 6-12 4-10	FG-FGA 0-0 1-3 4-7 2-4 0-2	1-2 6-6 1-2 6-8 4-7	Off 0 2 2 2 0 0 2	Def 3 3 4 8 2 0 3	Tot 3 5 6 10 2 0 5	5 4 1 0 4	5 13 21 20 12	1 4 0 2 4	1 5 1 2 2 0 0	1 0 0 1	0 1 3 2	21 28 37 38 38 14
Player Ebuka Izundu Chris Lykes Di Vasiljevic Anthony Lawrence Zach Johnson Anthony Mack Sam Waardenburg Team	c 9 9	Total FG-FGA 2-3 3-10 8-12 6-12 4-10 1-1 3-5	FG-FGA 0-0 1-3 4-7 2-4 0-2 0-0 0-0	1-2 6-6 1-2 6-8 4-7 0-0	Off 0 2 2 2 0 0 2	3 3 4 8 2 0 3	Tot 3 5 6 10 2 0 5	5 4 1 0 4 2	5 13 21 20 12 2 6	1 4 0 2 4 0	1 5 1 2 2 0 0	1 0 0 1 0 1 0	0 0 1 3 2 0	21 28 37 38 38 14 24
### Player 15 Ebuka Izundu 16 Chris Lykes 17 Di Vasiljevic 18 Anthony Lawrence 19 Zach Johnson 19 Anthony Mack 21 Sam Waardenburg Team Totals	c 9 9	Total FG-FGA 2-3 3-10 8-12 6-12 4-10 1-1 3-5	FG-FGA 0-0 1-3 4-7 2-4 0-2 0-0 0-0	1-2 6-6 1-2 6-8 4-7 0-0 0-0	Off 0 2 2 2 0 0 2 0 8	Def 3 3 4 8 2 0 3 0 23	Tot 3 5 6 10 2 0 5 0	5 4 1 0 4 2 3	5 13 21 20 12 2 6	1 4 0 2 4	1 5 1 2 2 0 0	1 0 0 1 0	0 0 1 3 2 0 1	21 28 37 38 38 14 24
## Player 15 Ebuka Izundu 16 Chris Lykes 17 Di Vasiljevic 18 Anthony Lawrence 19 Zach Johnson 19 Anthony Mack 21 Sam Waardenburg Team Totals 76 % 1st Half: 11-25 44.0°	c 9 9 9	Total FG-FGA 2-3 3-10 8-12 6-12 4-10 1-1 3-5 27-53	FG-FGA 0-0 1-3 4-7 2-4 0-2 0-0 0-0 7-16 5-28 57.1	1-2 6-6 1-2 6-8 4-7 0-0 0-0 18-25	Off 0 2 2 2 0 0 2 0 8	Def 3 3 4 8 2 0 3 0 23 7-53	Tot 3 5 6 10 2 0 5 0 31	5 4 1 0 4 2 3	5 13 21 20 12 2 6	1 4 0 2 4 0	1 5 1 2 2 0 0	1 0 0 1 0 1 0	0 0 1 3 2 0 1	21 28 37 38 38 14 24
### Player 15 Ebuka Izundu 16 Chris Lykes 17 Di Vasiljevic 18 Anthony Lawrence 19 Zach Johnson 19 Anthony Mack 21 Sam Waardenburg Team Totals	c 9 9 9 9 9	Total FG-FGA 2-3 3-10 8-12 6-12 4-10 1-1 3-5 27-53 half: 16 half: 3	FG-FGA 0-0 1-3 4-7 2-4 0-2 0-0 0-0 7-16 5-28 57.13 5-5 60.0	1-2 6-6 1-2 6-8 4-7 0-0 0-0 18-25	Off 0 2 2 2 0 0 2 0 8	Def 3 3 4 8 2 0 3 0 23 7-53 7-16	Tot 3 5 6 10 2 0 5 0 31	5 4 1 0 4 2 3 19	5 13 21 20 12 2 6	1 4 0 2 4 0	1 5 1 2 2 0 0	1 0 0 1 0 1 0	0 0 1 3 2 0 1	21 28 37 38 38 14 24
### Player 15 Ebuka Izundu 16 Chris Lykes 17 Di Vasiljevic 18 Anthony Lawrence 18 Zach Johnson 18 Anthony Mack 28 Sam Waardenburd Team Totals 18 Sist Half: 11-25 440 17 % Ist Half: 8-11 72.77	c g g g g	Total FG-FGA 2-3 3-10 8-12 6-12 4-10 1-1 3-5 27-53 thaif: 16 thaif: 17 thaif: 18 thaif	FG-FGA 0-0 1-3 4-7 2-4 0-2 0-0 7-16 5-28 57.1 5-5 60.0 0-14 71.4	1-2 6-6 1-2 6-8 4-7 0-0 0-0 18-25	Off 0 2 2 2 0 0 2 0 8	Def 3 3 4 8 2 0 3 0 23 7-53 7-16	Tot 3 5 6 10 2 0 5 0 31	5 4 1 0 4 2 3 19	5 13 21 20 12 2 6	1 4 0 2 4 0	1 5 1 2 2 0 0	1 0 0 1 0 1 0	0 0 1 3 2 0 1	21 28 37 38 38 14 24 200 Deadboon
zz Player 15 Ebuka Izundu 16 Christ Vikes 17 J Vasiljevic 30 Anthony Lawrence 5 Zach Johnson 13 Anthony Marchenburq Team Totals F6 % last Half: 1-1-25 44.0 F7 % last Half: 4-11 36.4 F7 % last Half: 4-11 36.4	c 9 9 9 9 9 20 86 2nd	Total FG-FGA 2-3 3-10 8-12 6-12 4-10 1-1 3-5 27-53 d half: 16 d half: 3 d half: 16 d half: 3 d half: 16 d half: 17 d half: 17 d half: 18 d half	FG-FGA 0-0 1-3 4-7 2-4 0-2 0-0 0-0 7-16 5-28 57.1 3-5 60.0 1-14 71.4	1-2 6-6 1-2 6-8 4-7 0-0 0-0 18-25	Off 0 2 2 2 0 0 2 0 8	Def 3 3 4 8 2 0 3 0 23 7-53 7-16	Tot 3 5 6 10 2 0 5 0 31	5 4 1 0 4 2 3 19	5 13 21 20 12 2 6	1 4 0 2 4 0	1 5 1 2 2 0 0	1 0 0 1 0 1 0	0 0 1 3 2 0 1	21 28 37 38 38 14 24 200 Deadboun
### Player 15 Ebuka Izundu 16 Chris Lykes 17 Di Vasiljevic 18 Anthony Lawrence 18 Zach Johnson 18 Anthony Mack 28 Sam Waardenburd Team Totals 18 Sist Half: 11-25 440 17 % Ist Half: 8-11 72.77	c 9 9 9 9 9 20 86 2nd	Total FG-FGA 2-3 3-10 8-12 6-12 4-10 1-1 3-5 27-53 d half: 16 d half: 3 d half: 16 d half: 3 d half: 16 d half: 17 d half: 17 d half: 18 d half	FG-FGA 0-0 1-3 4-7 2-4 0-2 0-0 0-0 7-16 5-28 57.1 3-5 60.0 1-14 71.4	1-2 6-6 1-2 6-8 4-7 0-0 0-0 18-25	Off 0 2 2 2 0 0 2 0 8	Def 3 3 4 8 2 0 3 0 23 7-53 7-16	Tot 3 5 6 10 2 0 5 0 31	5 4 1 0 4 2 3 19	5 13 21 20 12 2 6	1 4 0 2 4 0	1 5 1 2 2 0 0	1 0 0 1 0 1 0	0 0 1 3 2 0 1	21 28 37 38 38 14 24 200 Deadboun
sz Player 15 Ebuka Izundu Ochris Lykes 10 Di Vasiljevic Anthony Lawrence 5 Zach Johnson 1 Anthony Mark Team Totals To	c g g g g g g g g g 6 2nn 6 2n	Total FG-FGA 2-3 3-10 8-12 6-12 4-10 1-1 3-5 27-53 d half: 16 d half: 16 in half: 16 in half: 16 in half: 16 in half: 17 in half: 18 in ha	FG-FGA 0-0 1-3 4-7 2-4 0-2 0-0 0-0 7-16 5-28 57.1 8-5 60.0 1-3 1-3 1-3 1-3 1-3 1-3 1-3 1-3	1-2 6-6 1-2 6-8 4-7 0-0 0-0 18-25	Off 0 2 2 2 0 0 2 0 8	Def 3 3 4 8 2 0 3 0 23 7-53 7-16 8-25	Tot 3 5 6 10 2 0 5 0 31 5 6 43 72	5 4 1 0 4 2 3 19 .9% .8% .0%	5 13 21 20 12 2 6	1 4 0 2 4 0 1	1 5 1 2 2 0 0 1 1 12	1 0 0 1 0 1 0 3	0 0 1 3 2 0 1	21 28 37 38 38 14 24 200 Deadles leboun 3,1
### Player 15 Ebuka Izundu Chris Lykes 10 Di Vasiljevic 3 Anthory Lawence 5 Zach Johnson 3 Anthory Lawence 5 Zach Johnson 7 Anthory Mack 21 Sam Waardenburg Team Totals FG % 1st Half: 1-12.7 FG % 1st Half: 1-13.6 FG % 1st Half: 1-13.7 FG	c g g g g g % 2nd % 2nd water,Ja	Total FG-FGA 2-3 3-10 8-12 6-12 4-10 1-1 3-5 27-53 d half: 16 d half: 16 half: 17 ha	FG-FGA 0-0 1-3 4-7 2-4 0-2 0-0 7-16 3-28 57.1 3-5 60.0 1-4 71.4 ie	1-2 6-6 1-2 6-8 4-7 0-0 0-0 18-25	Off 0 2 2 2 0 0 2 0 8	Def 3 3 4 8 2 0 3 0 23 7-53 7-16	Tot 3 5 6 10 2 0 5 0 31 5 6 43 72	5 4 1 0 4 2 3 19 .9% .8%	5 13 21 20 12 2 6	1 4 0 2 4 0 1	1 5 1 2 2 0 0 1 1 12	1 0 0 1 0 1 0 3	0 0 1 3 2 0 1 7	21 28 37 38 38 14 24 200 Deadboun

Official Basketball Box Score -- Game Totals -- Final Statistics

Official Basketball Box Scor Miami (FL) vs Virginia Tech 03/13/19 2:00 pm at Charle						isti	cs						
Miami (FL) 56 • 14-18 (5-1	٠.												
Midilii (FL) 50 • 14-18 (5-1	Total	3-Ptr		Dok	onun	de							
## Player			FT-FTA		Def :		PF	TP	A	то	DII.	Sti	Min
15 Ebuka Izundu c	4-7	0-0	1-3	2	3	5	2	9	1	0	0	1	27
00 Chris Lykes q	7-17	3-8	2-2	1	1	2	0	19	1	2	0	1	32
01 DJ Vasiljevic g	4-13	4-10	5-5	2	1	3	0	17	0	1	0	0	40
03 Anthony Lawrence q	1-6	0-3	2-2	2		11	4	4	7	3	0	0	38
os Zach Johnson	1-4	0-2	0-2	0	0	0	1	2	0	2	0	0	12
02 Willie Herenton	0-3	0-1	0-0	1	0	1	0	0	0	0	0	0	3
13 Anthony Mack	1-5	1-5	0-0	0	1	1	1	3	0	0	0	1	21
21 Sam Waardenburg	1-1	0-0	0-0	1	5	6	2	2	1	0	0	0	27
Team	1-1	0.0	0.0	1	0	1	-	- 4	-	0	0	0	21
Totals	19-56	8-29	10-14		20	30	10	56	10	8	0	3	200
3FG % 1st Half: 5-15 33.3% 2ni	i half: 11 i half: 3- i half: 10	14 21.4	% Gan	ne: 1 ne: 1 ne: 1	8-29	27	.9% '.6% .4%						Deadball ebounds 2
	Total	3-Ptr		Roh	onun	de							
## Plaver			FT-FTA				PF	TP	A	то	DII.	CHI	Min
24 Kerry Blackshear f	8-12	1-2	2-3	3		10	3	19	4	1	0	0	28
42 Tv Outlaw f	5-9	4-8	0-0	1	7	8	4	14	0	0	0	1	34
03 Wabissa Bede g	3-4	0-0	0-0	1	1	2	2	6	5	1	1	1	32
04 Nickeil Alexander-Wa g	4-8	2-5	2-2	0	3	3	0	12	6	2	0	1	35
13 Ahmed Hill g	2-7	1-4	0-0	0	3	3	0	5	2	0	1	0	29
01 Isaiah Wilkins	3-6	2-4	2-2	0	3	3	2	10	0	1	0	1	22
10 Jonathan Kabongo	1-3	1-3	0-0	0	2	2	1	3	0	1	1	0	8
14 P.1. Horne	1-5	0-1	0-0	2	1	3	3	2	0	3	0	0	12
Team		0 1		1	1	2	-	-		1			
Totals	27-54	11-27	6-7	8	28	36	15	71	17	10	3	4	200
3FG % 1st Half: 7-13 53.8% 2n: FT % 1st Half: 3-4 75.0% 2n: Officials: Clarence Armstrong, AJ Desa Technical fouls: Miami (FL)-None. Vin	i,Ron Gro	14 28.6 -3 100 over	5% Gan	ne: 2 ne: 1 ne:		40							Deadball ebounds 0,1
Attendance: 19691													
Score by periods 1st	2nd To	otal					In	0	ff	2nd	Fa	ıst	
Miami (FL) 21		6			Point	s	Paint	T/	0 0	hance	Bre	sak	Bench
Virginia Tech 38		71			UM		20	1		14	- 3		5 15
Last FG - UM 2nd-02:38, VT 2nd-01:29. Largest lead - UM None, VT by 22 2nd-08: UM led for 00:00. VT led for 38:20. Game	20.				*1		s	ore t	ied - I	0 time d - 0 t	s.		13

Score tied - 0 times. Lead changed - 1 time.

Miami (FL) Player High/Low Analysis (Final) All games

Miami (FL) - INDIVIDUAL GAME HIGHS

Doints	20		Chris Lykes vs NC State (01/03/10)
Points	28 27		Chris Lykes vs NC State (01/03/19) Anthony Lawrence vs Pittsburgh (03/05/19)
	27		Chris Lykes at North Carolina (02/09/19)
	26		Chris Lykes at Wake Forest (02/26/19)
	25		Chris Lykes vs Wake Forest (02/20/19)
Field Goals Made	11		Ebuka Izundu vs Stephen F. Austin (11/13/18)
Field Goals Made			• • • • • •
	10		Anthony Lawrence vs Pittsburgh (03/05/19)
	10		Chris Lykes at North Carolina (02/09/19)
Field Goal Att.	10		Chris Lykes vs NC State (01/03/19)
rield Godi Att.	23		Chris Lykes at North Carolina (02/09/19)
	17		Chris Lykes vs Virginia Tech (03/13/19)
	17		Chris Lykes vs Clemson (02/13/19)
	17		Zach Johnson vs NC State (01/03/19)
FC Date (main Francis)	17	(0, 0)	Chris Lykes vs Lehigh (11/09/18)
FG Pct (min 5 made)	1.000	(8-8)	Ebuka Izundu at Virginia Tech (03/08/19)
	1.000	(7-7)	Ebuka Izundu vs Notre Dame (02/06/19)
	1.000	(5-5)	Ebuka Izundu vs La Salle (11/22/18)
3-Point FG Made	6		Chris Lykes at Wake Forest (02/26/19)
	5		DJ Vasiljevic vs Georgia Tech (02/23/19)
	5		DJ Vasiljevic vs Clemson (02/13/19)
	5		Chris Lykes at North Carolina (02/09/19)
	5		DJ Vasiljevic at Louisville (01/06/19)
	5		Zach Johnson vs Campbell (12/29/18)
3-Point FG Att.	11		DJ Vasiljevic vs Georgia Tech (02/23/19)
	11		Chris Lykes at North Carolina (02/09/19)
3-Pt FG Pct (min 2 made)	1.000	(2-2)	Sam Waardenburg at Boston College (02/17/19)
	1.000	(2-2)	Sam Waardenburg at North Carolina (02/09/19)
	1.000	(2-2)	Sam Waardenburg vs Florida St. (01/27/19)
	1.000	(2-2)	Anthony Mack at Syracuse (1/24/19)
Free Throws Made	14		Chris Lykes vs Wake Forest (01/12/19)
	10		Zach Johnson at Wake Forest (02/26/19)
Free Throw Att.	14		Chris Lykes vs Wake Forest (01/12/19)
	13		Zach Johnson at Wake Forest (02/26/19)
FT Pct (min 3 made)	1.000	(14-14)	Chris Lykes vs Wake Forest (01/12/19)
	1.000	(6-6)	Chris Lykes vs Wake Forest (03/12/19)
	1.000	(6-6)	Chris Lykes at Florida State (01/09/19)
	1.000	(6-6)	Zach Johnson vs Seton Hall (11/25/18)
	1.000	(6-6)	DJ Vasiljevic vs Bethune-Cookman (11/17/18)
	1.000	(5-5)	DJ Vasiljevic vs Virginia Tech (03/13/19)
	1.000	(5-5)	Anthony Lawrence vs Georgia Tech (02/23/19)
	1.000	(5-5)	Zach Johnson vs Yale (12/01/18)
	1.000	(5-5)	DJ Vasiljevic vs Stephen F. Austin (11/13/18)
	1.000	(4-4)	Chris Lykes at Virginia Tech (03/08/19)
	1.000	(4-4)	Zach Johnson vs Pittsburgh (03/05/19)
	1.000	(4-4)	Anthony Lawrence vs Pittsburgh (03/05/19)
	1.000	(4-4)	Anthony Lawrence at Wake Forest (02/26/19)
	1.000	(4-4)	Chris Lykes at Boston College (02/17/19)
	1.000	(4-4)	Sam Waardenburg vs Virginia Tech (01/30/19)
	1.000	(4-4)	Sam Waardenburg at Florida State (01/09/19)
	1.000	(4-4)	Anthony Lawrence vs Bethune-Cookman (11/17/18)
	1.000	(4-4)	Sam Waardenburg vs Lehigh (11/09/18)
	1.000	(3-3)	Ebuka Izundu at Duke (03/02/19)
	1.000	(3-3)	DJ Vasiljevic vs Clemson (02/13/19)
		` ,	- , , , ,

	1.000	(3-3)	DJ Vasiljevic vs Florida St. (01/27/19)
	1.000	(3-3)	DJ Vasiljevic vs Yale (12/01/18)
	1.000	(3-3)	Anthony Lawrence vs Fresno State (11/23/18)
Rebounds	19		Ebuka Izundu vs Stephen F. Austin (11/13/18)
	14		Ebuka Izundu vs Pittsburgh (03/05/19)
Assists	9		Chris Lykes at Virginia Tech (03/08/19)
	9		Anthony Lawrence vs Georgia Tech (02/23/19)
Steals	4		DJ Vasiljevic vs Pittsburgh (03/05/19)
	4		Ebuka Izundu at Duke (03/02/19)
Blocked Shots	4		Ebuka Izundu vs Houston Baptist (12/19/18)
	4		Ebuka Izundu vs Stephen F. Austin (11/13/18)
Turnovers	6		Chris Lykes at North Carolina (02/09/19)
	6		Anthony Lawrence vs Wake Forest (01/12/19)
	6		Chris Lykes vs Campbell (12/29/18)
Fouls	5		Ebuka Izundu vs Wake Forest (03/12/19)
	5		Ebuka Izundu at Duke (03/02/19)
	5		Ebuka Izundu vs Florida St. (01/27/19)
	5		Ebuka Izundu at Penn (12/04/18)
	5		Ebuka Izundu vs Fresno State (11/23/18)
	5		Ebuka Izundu vs Bethune-Cookman (11/17/18)
Minutes	41		Chris Lykes at North Carolina (02/09/19)
	40		DJ Vasiljevic vs Virginia Tech (03/13/19)
	40		DJ Vasiljevic at North Carolina (02/09/19)
	39		Anthony Lawrence vs Pittsburgh (03/05/19)
	39		Anthony Lawrence vs Georgia Tech (02/23/19)
	39		Ebuka Izundu at North Carolina (02/09/19)
	39		Anthony Lawrence at North Carolina (02/09/19)
	39		Zach Johnson at Virginia (02/02/19)
	39		Chris Lykes vs Lehigh (11/09/18)

Miami (FL) Individual Double-Doubles (Final) All games

Ebuka Izundu	22 pts, 19 reb; STEPHEN F. AUSTIN, 11/13/18
Ebuka Izundu	12 pts, 12 reb; RUTGERS, 11/28/18
Ebuka Izundu	15 pts, 11 reb; HOUSTON BAPTIST, 12/19/18
Ebuka Izundu	19 pts, 13 reb; FLA. ATLANTIC, 12/22/18
Ebuka Izundu	10 pts, 11 reb; NC STATE, 01/03/19
Ebuka Izundu	11 pts, 11 reb; WAKE FOREST, 01/12/19
Ebuka Izundu	14 pts, 14 reb; PITTSBURGH, 03/05/19
Anthony Lawrence	19 pts, 12 reb; LEHIGH, 11/09/18
Anthony Lawrence	11 pts, 12 reb; NOTRE DAME, 02/06/19
Anthony Lawrence	16 pts, 10 reb; GEORGIA TECH, 02/23/19
Anthony Lawrence	14 pts, 12 reb; at Wake Forest, 02/26/19
Anthony Lawrence	27 pts, 11 reb; PITTSBURGH, 03/05/19
Anthony Lawrence	15 pts, 11 reb; at Virginia Tech, 03/08/19
Anthony Lawrence	20 pts, 10 reb; vs Wake Forest, 03/12/19
DJ Vasiljevic	15 pts, 10 reb; NOTRE DAME, 02/06/19



Miami (FL) Team High/Low Analysis (Final) All games

Miami (FL) - TEAM GAME HIGHS

POINTS	96		STEPHEN F. AUSTIN (11/13/18)
	85		at North Carolina (02/09/19)
	85		vs La Salle (11/22/18)
	83		LEHIGH (11/09/18)
	82		NC STATE (01/03/19)
FIELD GOALS MADE	37		STEPHEN F. AUSTIN (11/13/18)
	32		at North Carolina (02/09/19)
FIELD GOAL ATTEMPTS	69		STEPHEN F. AUSTIN (11/13/18)
	68		at North Carolina (02/09/19)
FIELD GOAL PERCENTAGE	.545	(30-55)	vs Seton Hall (11/25/18)
	.545	(30-55)	vs La Salle (11/22/18)
	.545	(24-44)	CAMPBELL (12/29/18)
3 PT FIELD GOALS MADE	14		at North Carolina (02/09/19)
	14		LEHIGH (11/09/18)
3 PT FG ATTEMPTS	33		VIRGINIA TECH (01/30/19)
	32		LEHIGH (11/09/18)
3 PT FG PERCENTAGE	.500	(12-24)	CAMPBELL (12/29/18)
	.478	(11-23)	STEPHEN F. AUSTIN (11/13/18)
FREE THROWS MADE	24		at Wake Forest (02/26/19)
	23		LEHIGH (11/09/18)
FREE THROW ATTEMPTS	32		LEHIGH (11/09/18)
	29		at Wake Forest (02/26/19)
	29		NC STATE (01/03/19)
FREE THROW PERCENTAGE	1.000	(7-7)	at North Carolina (02/09/19)
	.895	(17-19)	GEORGIA TECH (02/23/19)
REBOUNDS	45		LEHIGH (11/09/18)
	43		RUTGERS (11/28/18)
ASSISTS	22		STEPHEN F. AUSTIN (11/13/18)
	21		FLA. ATLANTIC (12/22/18)
STEALS	11		at Duke (03/02/19)
	11		VIRGINIA TECH (01/30/19)
BLOCKED SHOTS	9		LEHIGH (11/09/18)
	7		HOUSTON BAPTIST (12/19/18)
TURNOVERS	19		vs La Salle (11/22/18)
	18		CAMPBELL (12/29/18)
FOULS	20		vs Fresno State (11/23/18)
	19		vs Wake Forest (03/12/19)



Miami (FL) Season Schedule/Results & Leaders (Final) All games

RECORD:	OVERALL	HOME	AWAY	NEUTRAL
ALL GAMES	14-18	11-5	0-10	3-3
CONFERENCE	5-13	5-4	0-9	0-0
NON-CONFERENCE	9-5	6-1	0-1	3-3

Date	Opponent		Score		Att.	High Points	High Rebounds
11/09/18	LEHIGH	W	83-62		6799	(22)Chris Lykes	(12)Anthony Lawrence
11/13/18	STEPHEN F. AUSTIN	W	96-58		6066	(22)Ebuka Izundu	(19)Ebuka Izundu
11/17/18	BETHUNE-COOKMAN	W	78-70		6322	(21)Chris Lykes	(9)Anthony Lawrence
11/22/18	1vs La Salle	W	85-49		866	(18)Chris Lykes	(8)Ebuka Izundu
11/23/18	1vs Fresno State	W	78-76		906	(24)Zach Johnson	(6)Ebuka Izundu
11/25/18	1vs Seton Hall		81-83	L	1589	(18)Zach Johnson	(5)DJ Vasiljevic
						(18)Chris Lykes	(5)Sam Waardenburg
							(5)Ebuka Izundu
11/28/18	2RUTGERS		54-57	L		(16)Anthony Lawrence	(12)Ebuka Izundu
12/01/18	3vs Yale		73-77	L	5749	(19)Ebuka Izundu	(9)Ebuka Izundu
12/04/18	at Penn		75-89	L	3019	(17)Zach Johnson	(7)Ebuka Izundu
12/19/18	HOUSTON BAPTIST	W	80-73			(17)Anthony Lawrence	(11)Ebuka Izundu
12/22/18	FLA. ATLANTIC	W	75-55		6222	(19)Ebuka Izundu	(13)Ebuka Izundu
12/29/18	CAMPBELL	W	73-62		6789	(22)Zach Johnson	(8)Anthony Lawrence
							(8)Ebuka Izundu
01/03/19	*NC STATE		82-87	L		(28)Chris Lykes	(11)Ebuka Izundu
01/06/19	*at Louisville		73-90	L	15050	(19)DJ Vasiljevic	(10)Ebuka Izundu
						(19)Zach Johnson	
01/09/19	*at Florida State		62-68	L	10531	(17)Chris Lykes	(9)Ebuka Izundu
01/12/19	*WAKE FOREST	W	76-65			(25)Chris Lykes	(11)Ebuka Izundu
01/19/19	*NORTH CAROLINA		76-85	L		(20)Chris Lykes	(8)Ebuka Izundu
1/24/19	*at Syracuse		53-73	L		(11)DJ Vasiljevic	(10)Ebuka Izundu
01/27/19	*FLORIDA ST.		66-78	L		(20)Zach Johnson	(7)Anthony Lawrence
01/30/19	*VIRGINIA TECH		70-82	L		(19)Chris Lykes	(9)Anthony Lawrence
02/02/19	*at Virginia		46-56	L		(16)Chris Lykes	(11)Ebuka Izundu
02/06/19	*NOTRE DAME	W	62-47			(15)DJ Vasiljevic	(12)Anthony Lawrence
02/09/19	*at North Carolina		85-88	Lot		(27)Chris Lykes	(10)Ebuka Izundu
02/13/19	*CLEMSON	W	65-64			(22)DJ Vasiljevic	(8)Anthony Lawrence
02/17/19	*at Boston College		57-64	L		(14)Ebuka Izundu	(9)Ebuka Izundu
02/23/19	*GEORGIA TECH	W	80-65			(21)DJ Vasiljevic	(10)Anthony Lawrence
02/26/19	*at Wake Forest		75-76	L		(26)Chris Lykes	(12)Anthony Lawrence
03/02/19	*at Duke		57-87	L	9314	(15)Anthony Lawrence	(9)Ebuka Izundu
						(15)Ebuka Izundu	
03/05/19	*PITTSBURGH	W	76-63			(27)Anthony Lawrence	(14)Ebuka Izundu
03/08/19	*at Virginia Tech		70-84	L	9275	(16)Ebuka Izundu	(11)Anthony Lawrence
						(16)Chris Lykes	
03/12/19	4vs Wake Forest	W	79-71			(21)DJ Vasiljevic	(10)Anthony Lawrence
03/13/19	4vs Virginia Tech		56-71	L	19691	(19)Chris Lykes	(11)Anthony Lawrence

Attendance Summary	Games	Attend	Avg/Game
Home	16	106316	6645
Away	10	116142	11614
Neutral	6	28801	4800
Total	32	251259	7852

^{* =} Conference game

1 = Wooden Legacy (Fullerton, Calif.)

2 = ACC/Big Ten Challenge (Coral Gables, Fla.)

3 = Hoophall Miami Invitational (Miami, Fla.)

4 = ACC Tournament (Charlotte, N.C.)



Miami (FL) Team Game-by-Game (Final) All games

TEAM STATISTICS

				Total	1	3-Point	ers	Free thi	rows		Rebou	ınds								
Opponent	Date	Score		fg-fga	pct	3fg-fga	pct	ft-fta	pct	off	def	tot	avg	pf	а	t/o	blk	stl	pts	avg
LEHIGH	11/09/18	83-62	W	23-61	.377	14-32	.438	23-32	.719	13	32	45	45.0	17	15	11	9	8	83	83.0
STEPHEN F. AUSTIN	11/13/18	96-58	W	37-69	.536	11-23	.478	11-18	.611	17	24	41	43.0	11	22	8	6	10	96	89.5
BETHUNE-COOKMAN	11/17/18	78-70	W	26-65	.400	8-26	.308	18-24	.750	14	24	38	41.3	15	12	11	6	7	78	85.7
vs La Salle	11/22/18	85-49	W	30-55	.545	8-19	.421	17-21	.810	6	33	39	40.8	14	15	19	4	7	85	85.5
vs Fresno State	11/23/18	78-76	W	25-57	.439	7-22	.318	21-28	.750	7	22	29	38.4	20	12	11	1	7	78	84.0
vs Seton Hall	11/25/18	81-83	L	30-55	.545	7-20	.350	14-18	.778	4	25	29	36.8	18	11	16	4	4	81	83.5
RUTGERS	11/28/18	54-57	L	22-65	.338	7-28	.250	3-7	.429	14	29	43	37.7	12	12	13	5	5	54	79.3
vs Yale	12/01/18	73-77	L	26-63	.413	6-26	.231	15-18	.833	7	26	33	37.1	16	12	11	4	5	73	78.5
at Penn	12/04/18	75-89	L	28-58	.483	6-20	.300	13-19	.684	9	15	24	35.7	16	10	7	2	2	75	78.1
HOUSTON BAPTIST	12/19/18	80-73	W	29-57	.509	11-28	.393	11-17	.647	10	25	35	35.6	13	17	14	7	9	80	78.3
FLA. ATLANTIC	12/22/18	75-55	W	29-57	.509	9-28	.321	8-10	.800	4	31	35	35.5	13	21	12	4	10	75	78.0
CAMPBELL	12/29/18	73-62	W	24-44	.545	12-24	.500	13-21	.619	5	28	33	35.3	13	13	18	4	8	73	77.6
NC STATE	01/03/19	82-87	L	28-61	.459	10-25	.400	16-29	.552	9	20	29	34.8	14	12	7	1	7	82	77.9
at Louisville	01/06/19	73-90	L	24-56	.429	10-26	.385	15-20	.750	11	24	35	34.9	16	7	13	0	4	73	77.6
at Florida State	01/09/19	62-68	L	20-54	.370	4-18	.222	18-22	.818	8	23	31	34.6	15	10	12	0	3	62	76.5
WAKE FOREST	01/12/19	76-65	W	23-48	.479	11-25	.440	19-23	.826	6	31	37	34.8	12	16	15	5	5	76	76.5
NORTH CAROLINA	01/19/19	76-85	L	27-55	.491	9-21	.429	13-18	.722	6	17	23	34.1	15	13	11	2	7	76	76.5
at Syracuse	1/24/19	53-73	L	20-59	.339	8-29	.276	5-6	.833	15	24	39	34.3	8	11	13	1	4	53	75.2
FLORIDA ST.	01/27/19	66-78	L	23-55	.418	7-29	.241	13-18	.722	8	18	26	33.9	17	11	10	3	5	66	74.7
VIRGINIA TECH	01/30/19	70-82	L	23-56	.411	12-33	.364	12-14	.857	7	20	27	33.5	12	14	16	1	11	70	74.4
at Virginia	02/02/19	46-56	L	17-50	.340	4-21	.190	8-15	.533	5	19	24	33.1	14	6	7	2	6	46	73.1
NOTRE DAME	02/06/19	62-47	W	27-62	.435	4-22	.182	4-5	.800	11	28	39	33.4	13	8	10	1	10	62	72.6
at North Carolina	02/09/19	85-88	Lot	32-68	.471	14-31	.452	7-7	1.000	9	30	39	33.6	16	14	16	3	6	85	73.1
CLEMSON	02/13/19	65-64	W	21-54	.389	10-25	.400	13-17	.765	7	22	29	33.4	16	9	7	4	3	65	72.8
at Boston College	02/17/19	57-64	L	22-60	.367	4-26	.154	9-12	.750	9	22	31	33.3	15	11	10	2	5	57	72.2
GEORGIA TECH	02/23/19	80-65	W	27-58	.466	9-25	.360	17-19	.895	13	22	35	33.4	16	20	11	4	10	80	72.5
at Wake Forest	02/26/19	75-76	L	20-54	.370	11-31	.355	24-29	.828	8	26	34	33.4	15	15	10	5	10	75	72.6
at Duke	03/02/19	57-87	L	22-63	.349	6-24	.250	7-12	.583	11	18	29	33.2	16	11	16	3	11	57	72.0
PITTSBURGH	03/05/19	76-63	W	27-63	.429	8-24	.333	14-18	.778	14	24	38	33.4	16	14	9	0	8	76	72.1
at Virginia Tech	03/08/19	70-84	L	27-59	.458	6-29	.207	10-14	.714	6	24	30	33.3	13	17	8	4	5	70	72.1
vs Wake Forest	03/12/19	79-71	W	27-53	.509	7-16	.438	18-25	.720	8	23	31	33.2	19	12	12	3	7	79	72.3
vs Virginia Tech	03/13/19	56-71	L	19-56	.339	8-29	.276	10-14	.714	10	20	30	33.1	10	10	8	0	3	56	71.8
Miami (FL)		2297		805-1850	.435	268-805	.333	419-570	.735	291	769	1060	33.1	466	413	372	100	212	2297	71.8
Opponents		2275		852-1888	.451	260-744	.349	311-428	.727	326	832	1158	36.2	546	455	435	91	182	2275	71.1

Games played: 32 Points/game: 71.8 FG Pct: 43.5 3FG Pct: 33.3 FT Pct: 73.5 Rebounds/game: 33.1 Assists/game: 12.9 Turnovers/game: 11.6 Assist/turnover ratio: 1.1 Steals/game: 6.6 Blocks/game: 3.1



Miami (FL) Combined Team Statistics (Final) Conference games only

RECORD:	OVERALL	HOME	AWAY	NEUTRAL
ALL GAMES	5-13	5-4	0-9	0-0
CONFERENCE	5-13	5-4	0-9	0-0
NON-CONFERENCE	0-0	0-0	0-0	0-0

					Tota		3-Poir	nt	F-Thro	W		Rebou	ınds									
##	Player	gp-gs	min	avg	fg-fga	fg%	3fg-fga	3fg%	ft-fta	ft%	off	def	tot	avg	pf	dq	а	to	blk	stl	pts	avg
00	Chris Lykes	18-18	626	34.8	94-241	.390	35-117	.299	63-78	.808	9	37	46	2.6	36	0	53	43	1	21	286	15.9
03	Anthony Lawrence	18-18	590	32.8	74-165	.448	28-77	.364	43-58	.741	16	101	117	6.5	35	0	55	45	9	17	219	12.2
05	Zach Johnson	18-15	584	32.4	69-195	.354	18-67	.269	46-69	.667	7	48	55	3.1	38	0	45	37	6	34	202	11.2
15	Ebuka Izundu	18-18	507	28.2	80-126	.635	0-1	.000	29-41	.707	68	79	147	8.2	60	2	16	27	13	14	189	10.5
01	DJ Vasiljevic	18-12	558	31.0	67-179	.374	38-123	.309	16-18	.889	18	62	80	4.4	28	0	14	9	1	16	188	10.4
21	Sam Waardenburg	18-2	443	24.6	27-64	.422	14-31	.452	24-30	.800	22	39	61	3.4	44	0	23	22	8	9	92	5.1
13	Anthony Mack	18-7	295	16.4	16-58	.276	11-42	.262	3-4	.750	4	17	21	1.2	15	0	13	10	3	9	46	2.6
02	Willie Herenton	11-0	22	2.0	3-7	.429	3-6	.500	0-0	.000	0	1	1	0.1	2	0	0	0	0	0	9	0.8
	Team										19	28	47		1			8				
	Total	18	3625		430-1035	.415	147-464	.317	224-298	.752	163	412	575	31.9	259	2	219	201	41	120	1231	68.4
	Opponents	18	3625		486-1060	.458	158-429	.368	192-252	.762	190	477	667	37.1	285	-	275	227	50	105	1322	73.4

UM	OPP
1231	1322
68.4	73.4
-5.1	-
430-1035	486-1060
.415	.458
147-464	158-429
.317	.368
8.2	8.8
224-298	192-252
.752	.762
12.4	10.7
575	667
31.9	37.1
-5.1	-
219	275
12.2	15.3
201	227
11.2	12.6
+1.4	-
1.1	1.2
120	105
6.7	5.8
41	50
2.3	2.8
61189	113123
9-6799	9-12569
-	0-0
	1231 68.4 -5.1 430-1035 .415 147-464 .317 8.2 224-298 .752 12.4 575 31.9 -5.1 219 12.2 201 11.2 +1.4 1.1 120 6.7 41 2.3 61189

Score by Periods	1st	2nd	OT	Totals
Miami (FL)	552	671	8	1231
Opponents	598	713	11	1322

		_		_	
_	Date	Opponent		Score	Att.
*	01/03/19	NC STATE	L	82-87	6983
*	01/06/19	at Louisville	L	73-90	15050
*	01/09/19	at Florida State	L	62-68	10531
*	01/12/19	WAKE FOREST	W	76-65	7197
*	01/19/19	NORTH CAROLINA	L	76-85	7131
*	1/24/19	at Syracuse	L	53-73	21058
*	01/27/19	FLORIDA ST.	L	66-78	7122
*	01/30/19	VIRGINIA TECH	L	70-82	6860
*	02/02/19	at Virginia	L	46-56	13978
*	02/06/19	NOTRE DAME	W	62-47	6372
*	02/09/19	at North Carolina	Lot	85-88	21383
*	02/13/19	CLEMSON	W	65-64	6338
*	02/17/19	at Boston College	L	57-64	7251
*	02/23/19	GEORGIA TECH	W	80-65	6813
*	02/26/19	at Wake Forest	L	75-76	5283
*	03/02/19	at Duke	L	57-87	9314
*	03/05/19	PITTSBURGH	W	76-63	6373
*	03/08/19	at Virginia Tech	L	70-84	9275

^{* =} Conference game

^{1 =} Wooden Legacy (Fullerton, Calif.)

^{2 =} ACC/Big Ten Challenge (Coral Gables, Fla.) 3 = Hoophall Miami Invitational (Miami, Fla.)

^{4 =} ACC Tournament (Charlotte, N.C.)



Miami (FL) Combined Team Statistics (Final) All games

RECORD:	OVERALL	HOME	AWAY	NEUTRAL
ALL GAMES	14-18	11-5	0-10	3-3
CONFERENCE	5-13	5-4	0-9	0-0
NON-CONFERENCE	9-5	6-1	0-1	3-3

					Total		3-Poir	nt	F-Thro	W		Rebou	ınds									
##	Player	gp-gs	min	avg	fg-fga	fg%	3fg-fga	3fg%	ft-fta	ft%	off	def	tot	avg	pf	dq	а	to	blk	stl	pts	avg
00	Chris Lykes	32-32	1082	33.8	171-421	.406	61-192	.318	114-146	.781	14	72	86	2.7	72	0	103	93	1	43	517	16.2
03	Anthony Lawrence	32-32	1071	33.5	141-311	.453	51-147	.347	69-91	.758	29	185	214	6.7	62	0	100	80	23	39	402	12.6
05	Zach Johnson	32-20	988	30.9	127-325	.391	33-114	.289	89-137	.650	12	77	89	2.8	65	0	78	63	12	53	376	11.8
01	DJ Vasiljevic	32-25	1024	32.0	125-312	.401	81-221	.367	45-49	.918	33	111	144	4.5	50	0	37	27	1	22	376	11.8
15	Ebuka Izundu	32-32	883	27.6	147-224	.656	1-3	.333	54-79	.684	110	156	266	8.3	100	6	33	44	39	26	349	10.9
21	Sam Waardenburg	32-11	798	24.9	56-134	.418	19-54	.352	39-52	.750	35	78	113	3.5	71	0	38	37	11	16	170	5.3
13	Anthony Mack	28-7	431	15.4	26-88	.295	18-65	.277	3-4	.750	6	23	29	1.0	28	0	19	14	4	12	73	2.6
22	Deng Gak	8-1	117	14.6	8-24	.333	0-1	.000	4-10	.400	16	17	33	4.1	15	0	5	3	9	1	20	2.5
02	Willie Herenton	16-0	30	1.9	4-11	.364	4-8	.500	2-2	1.000	1	1	2	0.1	2	0	0	0	0	0	14	0.9
10	Dominic Proctor	1-0	1	1.0	0-0	.000	0-0	.000	0-0	.000	0	0	0	0.0	0	0	0	0	0	0	0	0.0
	Team										35	49	84		1			11				
	Total	32	6425		805-1850	.435	268-805	.333	419-570	.735	291	769	1060	33.1	466	6	413	372	100	212	2297	71.8
	Opponents	32	6422		852-1888	.451	260-744	.349	311-428	.727	326	832	1158	36.2	546	-	455	435	91	182	2275	71.1

TEAM STATISTICS	UM	OPP
SCORING	2297	2275
Points per game	71.8	71.1
Scoring margin	+0.7	-
FIELD GOALS-ATT	805-1850	852-1888
Field goal pct	.435	.451
3 POINT FG-ATT	268-805	260-744
3-point FG pct	.333	.349
3-pt FG made per game	8.4	8.1
FREE THROWS-ATT	419-570	311-428
Free throw pct	.735	.727
F-Throws made per game	13.1	9.7
REBOUNDS	1060	1158
Rebounds per game	33.1	36.2
Rebounding margin	-3.1	-
ASSISTS	413	455
Assists per game	12.9	14.2
TURNOVERS	372	435
Turnovers per game	11.6	13.6
Turnover margin	+2.0	-
Assist/turnover ratio	1.1	1.0
STEALS	212	182
Steals per game	6.6	5.7
BLOCKS	100	91
Blocks per game	3.1	2.8
ATTENDANCE	106316	144943
Home games-Avg/Game	16-6645	10-11614
Neutral site-Avg/Game	-	6-4800

Score by Periods	1st	2nd	OT	Totals
Miami (FL)	1091	1198	8	2297
Opponents	1059	1205	11	2275

	Date	Opponent		Score	Att.
	11/09/18	LEHIGH	W	83-62	6799
	11/13/18	STEPHEN F. AUSTIN	W	96-58	6066
	11/17/18	BETHUNE-COOKMAN	W	78-70	6322
1	11/22/18	vs La Salle	W	85-49	866
1	11/23/18	vs Fresno State	W	78-76	906
1	11/25/18	vs Seton Hall	L	81-83	1589
2	11/28/18	RUTGERS	L	54-57	6376
3	12/01/18	vs Yale	L	73-77	5749
	12/04/18	at Penn	L	75-89	3019
	12/19/18	HOUSTON BAPTIST	W	80-73	6553
	12/22/18	FLA. ATLANTIC	W	75-55	6222
	12/29/18	CAMPBELL	W	73-62	6789
*	01/03/19	NC STATE	L	82-87	6983
*	01/06/19	at Louisville	L	73-90	15050
*	01/09/19	at Florida State	L	62-68	10531
*	01/12/19	WAKE FOREST	W	76-65	7197
*	01/19/19	NORTH CAROLINA	L	76-85	7131
*	1/24/19	at Syracuse	L	53-73	21058
*	01/27/19	FLORIDA ST.	L	66-78	7122
*	01/30/19	VIRGINIA TECH	L	70-82	6860
*	02/02/19	at Virginia	L	46-56	13978
*	02/06/19	NOTRE DAME	W	62-47	6372
*	02/09/19	at North Carolina	Lot	85-88	21383
*	02/13/19	CLEMSON	W	65-64	6338
*	02/17/19	at Boston College	L	57-64	7251
*	02/23/19	GEORGIA TECH	W	80-65	6813
*	02/26/19	at Wake Forest	L	75-76	5283
*	03/02/19	at Duke	L	57-87	9314
*	03/05/19	PITTSBURGH	W	76-63	6373
*	03/08/19	at Virginia Tech	L	70-84	9275
4	03/12/19	vs Wake Forest	W	79-71	0
4	03/13/19	vs Virginia Tech	L	56-71	19691

^{* =} Conference game 1 = Wooden Legacy (Fullerton, Calif.)

^{2 =} ACC/Big Ten Challenge (Coral Gables, Fla.)

^{3 =} Hoophall Miami Invitational (Miami, Fla.)

^{4 =} ACC Tournament (Charlotte, N.C.)