

2018 MIAMI BASEBALL GAME NOTES

Contact: Camron Ghorbi • Miami Athletic Communications • 5821 San Amaro Drive • Coral Gables, FL 33146 Website: HurricaneSports.com • Facebook • Twitter • Instagram: @CanesBaseball

Home to Four National Championships (1982, 1985, 1999, 2001) and 45 NCAA Postseason Appearances

SERIES INFORMATION

Dates: Friday, February 16, 2018 - Sunday, February 18, 2018 Game Times (ET): 7:00 p.m. | 7:00 p.m. | 1:00 p.m. Site: Coral Gables, Fla. | Mark Light Field (4,999)

TV: ACC Network Extra (all home games)

Flagship Radio: 790 The Ticket (Friday, Sunday)

Student Radio: WVUM 90.5 FM | WVUM.org (all games)

Twitter Updates: @CanesBaseball / @MiamiHurricanes Live Stats: HurricaneSports.com Postgame Recap: HurricaneSports.com

Series History: Miami leads, 61-13 Coral Gables: Miami leads, 61-13 Piscataway: N/A Neutral Site: N/A First Meeting: March 18, 1967 - Miami won, 3-2 Last Meeting: February 19, 2017 - Rutgers won, 17-6 Streak: Rutgers, one win

0-0, 0-0 ACC

2017:	31-27, 16-13 ACC (third place, Coastal)
Last Game:	May 27, 2017 (Louisville, Ky.)
	4-12 loss, North Carolina
Head Coach:	Jim Morris (Elon, 1973)
DI Career:	1,566-690-4 (37th season)
at Miami:	1,062-446-3 (25th season)
vs. Rutgers:	42-10-0
	UD Job Doverfoldt (7.7. 2.20 EDA) [2017

MIAMI

 Friday:
 SR LHP Jeb Bargfeldt (7-3, 2.28 ERA) [2017]

 Saturday:
 SO RHP Greg Veliz (6-4, 3.38 ERA) [2017]

 Sunday:
 SO RHP Evan McKendry (4-2, 4.10 ERA) [2017]


RUTGE	RS 0-0, 0-0 B1G
2017: Last Game:	19-34, 7-16 B1G (12th place, B1G) May 19, 2017 (Evanston, III.) 4-5 loss, at Northwestern
Head Coach DI Caree at Rutge	r: 335-488-1 (17th season)
Twitter:	@RutgersBaseball
Friday: Saturday: Sunday:	SR RHP John O'Reilly (4-7, 5.87 ERA) [<i>2017</i>] JR RHP Serafino Brito (3-9, 4.84 ERA) [<i>2017</i>] TBA



GAMES 1-3 CORAL GABLES, Fla. (Alex Rodriguez Park at Mark Light Field) #24 MIAMI HURRICANES (0-0, 0-0 ACC) Head Coach: Jim Morris (Elon, 1973) Career Division I Record: 1,566-690-4 (37th season) | Record at Miami: 1,062-446-3 (25th season) VS. RUTGERS SCARLET KNIGHTS (0-0, 0-0 B1G) Head Coach: Joe Litterio (Rutgers, 1994) Career Division I Record: 335-488-1 (17th season) | Record at Rutgers: 95-118-1 (fifth season)


OPENING WEEKEND STORY LINES & NEWS

- Miami will open its 25th and final season under the direction of Jim Morris with a home series vs. Rutgers (Feb. 16-18).
- Morris, the fifth-winningest coach in the history of college baseball, has compiled 1,566 wins as a Division I head coach.
- The Hurricanes will be opening their season against Rutgers for the ninth time in history and for the fourth straight year.
 The Canes were ranked No. 24 in the preseason USA TODAY coaches' poll released in late January. Miami also picked up a
- Ine Canes were ranked No. 24 in the preseason USA TODAY coaches poil released in fate January. Miami also picked up No. 9 preseason ranking from Perfect Game and a No. 20 preseason ranking from Collegiate Baseball Newspaper.
- UM added a recruiting class ranked as the eighth-best nationwide by Baseball America to a group of 15 returning players.
- Senior leftthander and 2017 staff ace Jeb Bargfeldt earned the Opening Day nod opposite Rutgers RHP John O'Reilly.
- Bargfeldt was named to the All-ACC Second Team last year after finishing with a 7-3 record and a sparkling 2.28 ERA.
- Junior Romy Gonzalez leads all returning hitters in home runs (11). RBI (38), steals (13) and slugging percentage (.462).
- The Hurricanes welcome back redshirt freshman catcher Michael Amditis, who missed all but seven games of 2017 after
- suffering a broken bone in his leg. Amditis had earned the starting catcher role before his season was cut short to injury.
 Miami has gualified for the College World Series 25 times the second-most of any program nationwide, trailing only
- Texas (35). The Hurricanes' **four national championships** (1982, 1985, 1999, 2001) are tied for fifth-most all-time.



<u>Game 1</u>: LHP **Jeb Bargfeldt** 7-3, 2.28 ERA (2017)

PROJECTED STARTERS



Game 2: RHP **Greg Veliz** 6-4, 3.38 ERA (2017)



<u>Game 3:</u> RHP **Evan McKendry** 4-2, 4.10 ERA (2017)

	POTENTIAL STARTING LINEUP (2017 statistics)											
Pos.	#	Player	AVG	AB	R	Н	2B	3B	HR	RBI	SB-SBA	
С	24	Michael Amditis	.357	14	1	5	1	0	0	3	0-0	
1B	30	Alex Toral										
2B	9	Willy Escala										
SS	16	Freddy Zamora										
3B	28	Raymond Gil										
LF	2	Danny Reyes										
CF	4	Michael Burns	.247	182	24	45	8	2	4	32	3-8	
RF	10	Romy Gonzalez	.265	223	37	59	9	1	11	38	13-16	
DH	21	Hunter Tackett	.212	104	15	22	3	0	3	17	1-3	

2018 SCHEDULE (0-0, 0-0 ACC)

	′ (0-0)		
DATE	DAY	OPPONENT	TIME / RESULT
eb. 13	Saturday	FanFest & Alumni Game**	W, 2-0
eb. 16	Friday	RUTGERS %	7 p.m
eb. 17	Saturday	RUTGERS	7 p.m
eb. 18	Sunday	RUTGERS %	1 p.m
eb. 21	Wednesday	MISSOURI %	6 p.m
eb. 23	Friday	FLORIDA	7 p.m
eb. 24	Saturday	FLORIDA	7 p.m.
eb. 25	Sunday	FLORIDA %	12 p.m
eb. 28	Wednesday	at FAU %	6:30 p.m
1ARCH (0-	-0)		
DATE	DAY	OPPONENT	TIME / RESULT
1arch 2	Friday	MAINE %	7 p.m
1arch 3	Saturday	MAINE (doubleheader)	3 p.m. / 7 p.m.
1arch 4	Sunday	MAINE %	12 p.m.
1arch 7	Wednesday	at FIU %	7 p.m
1arch 9	Friday	NOTRE DAME* %	7 p.m
farch 10	Saturday	NOTRE DAME*	7 p.m
1arch 11	Sunday	NOTRE DAME* %	1 p.m
1arch 14	Wednesday	at UCF	6:30 p.m
1arch 16	Friday	at Duke*	6 p.m
1arch 17	Saturday	at Duke*	1 p.m
1arch 18	Sunday	at Duke*	1 p.m
farch 21	Wednesday	FAU	6 p.m
farch 23	Friday	VIRGINIA*	7 p.m
harch 23	Saturday	VIRGINIA*	7 p.m. 7 p.m.
1arch 24 1arch 25	Saturday Sundav	VIRGINIA* % VIRGINIA*	•
1arch 25 1arch 27		at Miami Marlins (exhibitio	1 p.m.
	Tuesday		,
1arch 28	Wednesday	at FGCU	6:30 p.m
1arch 30	Friday	at Georgia Tech*	6 p.m
1arch 31	Saturday	at Georgia Tech*	4 p.m
APRIL (0-0))		
DATE	DAY	OPPONENT	TIME / RESULT
April 1	Sunday	at Georgia Tech*	1 p.m
April 4	Wednesday	FAU	6 p.m
April 6	Friday	NORTH CAROLINA*	7 p.m
•	•		6 p.m 7 p.m 7 p.m
April 6	Friday	NORTH CAROLINA*	7 p.m
April 6 April 7	Friday Saturday	NORTH CAROLINA* NORTH CAROLINA* %	7 p.m 7 p.m 1 p.m
April 6 April 7 April 8	Friday Saturday Sunday	NORTH CAROLINA* NORTH CAROLINA* % NORTH CAROLINA* %	7 p.m 7 p.m 1 p.m 6 p.m
April 6 April 7 April 8 April 11	Friday Saturday Sunday Wednesday	NORTH CAROLINA* NORTH CAROLINA* % NORTH CAROLINA* % UCF	7 p.m 7 p.m 1 p.m 6 p.m 6:30 p.m
April 6 April 7 April 8 April 11 April 13	Friday Saturday Sunday Wednesday Friday	NORTH CAROLINA* NORTH CAROLINA* % NORTH CAROLINA* % UCF at Clemson*	7 p.m 7 p.m 1 p.m 6 p.m 6:30 p.m 5 p.m
April 6 April 7 April 8 April 11 April 13 April 14 April 15	Friday Saturday Sunday Wednesday Friday Saturday Sunday	NORTH CAROLINA* NORTH CAROLINA* % NORTH CAROLINA* % UCF at Clemson* at Clemson* at Clemson*	7 p.m 7 p.m 1 p.m 6 p.m 6:30 p.m 5 p.m 1 p.m
April 6 April 7 April 8 April 11 April 13 April 14 April 15 April 18	Friday Saturday Sunday Wednesday Friday Saturday Sunday Wednesday	NORTH CAROLINA* NORTH CAROLINA* % NORTH CAROLINA* % UCF at Clemson* at Clemson* at Clemson* FGCU	7 p.m 7 p.m 1 p.m 6 p.m 6:30 p.m 5 p.m 1 p.m 6 p.m
April 6 April 7 April 8 April 11 April 13 April 14 April 15 April 18 April 20	Friday Saturday Sunday Wednesday Friday Saturday Sunday Wednesday Friday	NORTH CAROLINA* NORTH CAROLINA* % NORTH CAROLINA* % UCF at Clemson* at Clemson* at Clemson* FGCU PITTSBURGH*	7 p.m 7 p.m 1 p.m 6 y.m 6:30 p.m 5 p.m 1 p.m 6 p.m 7 p.m
April 6 April 7 April 8 April 11 April 13 April 14 April 15 April 18 April 20 April 21	Friday Saturday Sunday Wednesday Friday Saturday Wednesday Friday Saturday	NORTH CAROLINA* NORTH CAROLINA* % NORTH CAROLINA* % UCF at Clemson* at Clemson* at Clemson* FGCU PITTSBURGH* PITTSBURGH*	7 p.m 7 p.m 1 p.m 6 p.m 6:30 p.m 5 p.m 1 p.m 6 p.m 7 p.m 7 p.m
April 6 April 7 April 8 April 11 April 13 April 14 April 15 April 15 April 18 April 20 April 21 April 22	Friday Saturday Sunday Wednesday Friday Sunday Wednesday Friday Saturday Sunday	NORTH CAROLINA* NORTH CAROLINA* % NORTH CAROLINA* % UCF at Clemson* at Clemson* at Clemson* FGCU PITTSBURGH* PITTSBURGH* PITTSBURGH*	7 p.m 7 p.m 1 p.m 6 p.m 6:30 p.m 5 p.m 1 p.m 6 p.m 7 p.m 7 p.m 1 p.m
April 6 April 7 April 8 April 13 April 13 April 14 April 15 April 15 April 20 April 20 April 21 April 22 April 25	Friday Saturday Sunday Wednesday Friday Sunday Wednesday Friday Saturday Sunday Wednesday	NORTH CAROLINA* NORTH CAROLINA* % NORTH CAROLINA* % UCF at Clemson* at Clemson* FGCU PITTSBURGH* PITTSBURGH* PITTSBURGH* FIU	7 p.m 7 p.m 7 p.m 6 p.m 6:30 p.m 5 p.m 7 p.m 7 p.m 7 p.m 7 p.m 6 p.m
April 6 April 7 April 8 April 11 April 13 April 13 April 15 April 20 April 21 April 22 April 25 April 27	Friday Saturday Sunday Wednesday Friday Sunday Wednesday Friday Saturday Sunday Wednesday Friday	NORTH CAROLINA* NORTH CAROLINA* % NORTH CAROLINA* % UCF at Clemson* at Clemson* at Clemson* FGCU PITTSBURGH* PITTSBURGH* PITTSBURGH* FIU at Florida State*	7 p.m 7 p.m 7 p.m 6 p.m 6:30 p.m 5 p.m 1 p.m 7 p.m 7 p.m 1 p.m 6 p.m 6 p.m
April 6 April 7 April 8 April 11 April 13 April 14 April 15 April 21 April 22 April 25 April 27 April 28	Friday Saturday Sunday Wednesday Friday Saturday Wednesday Friday Saturday Sunday Wednesday Friday Saturday	NORTH CAROLINA* NORTH CAROLINA* % NORTH CAROLINA* % UCF at Clemson* at Clemson* at Clemson* FGCU PITTSBURGH* PITTSBURGH* PITTSBURGH* FIU at Florida State* at Florida State*	7 p.m 7 p.m 7 p.m 6 p.m 6:30 p.m 5 p.m 1 p.m 7 p.m 7 p.m 6 p.m 6 p.m 6 p.m 6 p.m
April 6 April 7 April 8 April 11 April 13 April 13 April 15 April 20 April 21 April 22 April 25 April 27	Friday Saturday Sunday Wednesday Friday Sunday Wednesday Friday Saturday Sunday Wednesday Friday	NORTH CAROLINA* NORTH CAROLINA* % NORTH CAROLINA* % UCF at Clemson* at Clemson* at Clemson* FGCU PITTSBURGH* PITTSBURGH* PITTSBURGH* FIU at Florida State*	7 p.m 7 p.m 7 p.m 6 p.m 6:30 p.m 5 p.m 1 p.m 7 p.m 7 p.m 1 p.m 6 p.m 6 p.m
April 6 April 7 April 8 April 11 April 13 April 14 April 15 April 20 April 21 April 22 April 25 April 27 April 28 April 29 April 29 April 29	Friday Saturday Sunday Wednesday Friday Sunday Wednesday Friday Saturday Sunday Wednesday Friday Saturday Saturday Saturday	NORTH CAROLINA* NORTH CAROLINA* % NORTH CAROLINA* % UCF at Clemson* at Clemson* at Clemson* FGCU PITTSBURGH* PITTSBURGH* PITTSBURGH* FIU at Florida State* at Florida State* at Florida State*	7 p.m 7 p.m 7 p.m 6 p.m 6:30 p.m 5 p.m 7 p.m 7 p.m 7 p.m 6 p.m 6 p.m 6 p.m 1 p.m
April 6 April 7 April 8 April 11 April 13 April 14 April 15 April 20 April 21 April 22 April 25 April 27 April 28 April 29 April 20 April 27 April 28 April 29 April 20 April 28 April 29 April 20	Friday Saturday Sunday Wednesday Friday Sunday Wednesday Friday Saturday Sunday Wednesday Friday Sunday Wednesday Friday Saturday Sunday	NORTH CAROLINA* NORTH CAROLINA* % NORTH CAROLINA* % UCF at Clemson* at Clemson* at Clemson* FGCU PITTSBURGH* PITTSBURGH* PITTSBURGH* FIU at Florida State* at Florida State* at Florida State*	7 p.m 7 p.m 7 p.m 1 p.m 6:30 p.m 5 p.m 7 p.m 7 p.m 7 p.m 7 p.m 6 p.m 6 p.m 6 p.m 1 p.m
April 6 April 7 April 8 April 11 April 13 April 15 April 20 April 21 April 22 April 23 April 24 April 25 April 27 April 28 April 29 MAY (0-0) DATE Hay 4	Friday Saturday Sunday Wednesday Friday Sunday Wednesday Friday Saturday Sunday Wednesday Friday Sunday Friday Saturday Sunday Friday Saturday Sunday	NORTH CAROLINA* NORTH CAROLINA* % NORTH CAROLINA* % UCF at Clemson* at Clemson* FGCU PITTSBURGH* PITTSBURGH* PITTSBURGH* FIU at Florida State* at Florida State* at Florida State* BETHUNE-COOKMAN	7 p.m 7 p.m 7 p.m 1 p.m 6 30 p.m 5 p.m 1 p.m 7 p.m 7 p.m 7 p.m 6 p.m 6 p.m 6 p.m 1 p.m 7 p.m 7 p.m 7 p.m 7 p.m
April 6 April 7 April 8 April 11 April 13 April 15 April 20 April 21 April 22 April 23 April 24 April 25 April 28 April 29 MAY (0-0) DATE May 5	Friday Saturday Sunday Wednesday Friday Sunday Wednesday Friday Saturday Sunday Wednesday Friday Sunday DAY Friday Saturday Sunday	NORTH CAROLINA* NORTH CAROLINA* % NORTH CAROLINA* % UCF at Clemson* at Clemson* at Clemson* FGCU PITTSBURGH* PITTSBURGH* PITTSBURGH* FIU at Florida State* at Florida State* at Florida State* BETHUNE-COOKMAN BETHUNE-COOKMAN	7 p.m 7 p.m 7 p.m 1 p.m 6 j.m 5 p.m 1 p.m 7 p.m 7 p.m 7 p.m 6 p.m 6 p.m 6 p.m 1 p.m 7 p.m 7 p.m 7 p.m 7 p.m 7 p.m 7 p.m 7 p.m 7 p.m
April 6 April 7 April 8 April 11 April 13 April 15 April 20 April 21 April 22 April 23 April 24 April 25 April 27 April 28 April 29 MAY (0-0) DATE Hay 4	Friday Saturday Sunday Wednesday Friday Sunday Wednesday Friday Saturday Sunday Wednesday Friday Saturday Sunday Friday Saturday Sunday	NORTH CAROLINA* NORTH CAROLINA* % NORTH CAROLINA* % UCF at Clemson* at Clemson* FGCU PITTSBURGH* PITTSBURGH* PITTSBURGH* FIU at Florida State* at Florida State* at Florida State* BETHUNE-COOKMAN	7 p.m 7 p.m 7 p.m 1 p.m 6 j.m 5 p.m 1 p.m 7 p.m 7 p.m 7 p.m 6 p.m 6 p.m 6 p.m 1 p.m 7 p.m 7 p.m 7 p.m 7 p.m 7 p.m 7 p.m 7 p.m 7 p.m
April 6 April 7 April 8 April 11 April 13 April 15 April 20 April 21 April 22 April 23 April 24 April 25 April 28 April 29 MAY (0-0) DATE May 5	Friday Saturday Sunday Wednesday Friday Sunday Wednesday Friday Saturday Sunday Wednesday Friday Sunday DAY Friday Saturday Sunday	NORTH CAROLINA* NORTH CAROLINA* % NORTH CAROLINA* % UCF at Clemson* at Clemson* at Clemson* FGCU PITTSBURGH* PITTSBURGH* PITTSBURGH* FIU at Florida State* at Florida State* at Florida State* BETHUNE-COOKMAN BETHUNE-COOKMAN	7 p.m 7 p.m 7 p.m 6 p.m 6:30 p.m 5 p.m 7 p.m 7 p.m 7 p.m 7 p.m 6 p.m 6 p.m 6 p.m 6 p.m 7 p.m 7 p.m 7 p.m 7 p.m 7 p.m 7 p.m 7 p.m
April 6 April 7 April 8 April 11 April 13 April 15 April 20 April 21 April 22 April 23 April 24 April 25 April 29 MAY (0-0) APATE May 5 May 6	Friday Saturday Sunday Wednesday Friday Sunday Wednesday Friday Saturday Sunday Wednesday Friday Saturday Sunday Friday Saturday Sunday	NORTH CAROLINA* NORTH CAROLINA* % NORTH CAROLINA* % UCF at Clemson* at Clemson* FGCU PITTSBURGH* PITTSBURGH* PITTSBURGH* FIU at Florida State* at Florida State* at Florida State* BETHUNE-COOKMAN BETHUNE-COOKMAN	7 p.m 7 p.m 7 p.m 6 p.m 6:30 p.m 5 p.m 7 p.m 7 p.m 7 p.m 7 p.m 6 p.m 6 p.m 6 p.m 6 p.m 7 p.m 7 p.m 7 p.m 7 p.m 7 p.m 7 p.m 7 p.m
April 6 April 7 April 8 April 11 April 13 April 15 April 20 April 20 April 21 April 22 April 23 April 24 April 25 April 29 MAY (0-0) April 29 MAY (0-0) April 24 Apay 5 Apay 6 Apay 9	Friday Saturday Sunday Wednesday Friday Saturday Wednesday Friday Saturday Sunday Wednesday Friday Saturday Sunday DAY Friday Saturday Sunday Wednesday Friday Saturday Sunday	NORTH CAROLINA* NORTH CAROLINA* % NORTH CAROLINA* % UCF at Clemson* at Clemson* FGCU PITTSBURGH* PITTSBURGH* PITTSBURGH* FIU at Florida State* at Florida State* at Florida State* BETHUNE-COOKMAN BETHUNE-COOKMAN BETHUNE-COOKMAN BETHUNE-COOKMAN FGCU at Virginia Tech*	7 p.m 7 p.m 7 p.m 6 p.m 6:30 p.m 5 p.m 1 p.m 7 p.m 7 p.m 6 p.m 6 p.m 6 p.m 6 p.m
April 6 April 7 April 8 April 11 April 13 April 14 April 15 April 20 April 21 April 22 April 23 April 24 April 25 April 29 MAY (0-0) April 29 MAY (0-0) April 29 April 20 April 20	Friday Saturday Sunday Wednesday Friday Sunday Wednesday Friday Saturday Sunday Wednesday Friday Saturday Sunday DAY Friday Saturday Sunday Mednesday Friday Saturday Sunday Mednesday Friday Saturday Sunday	NORTH CAROLINA* NORTH CAROLINA* % NORTH CAROLINA* % UCF at Clemson* at Clemson* FGCU PITTSBURGH* PITTSBURGH* PITTSBURGH* FIU at Florida State* at Florida State*	7 p.m 7 p.m 7 p.m 9 p.m 6:30 p.m 5 p.m 7 p.m 7 p.m 7 p.m 6 p.m 6 p.m 1 p.m 7 p.m 7 p.m 7 p.m 7 p.m 7 p.m 7 p.m 9 p.m 7 p.m 7 p.m 3 p.m
April 6 April 7 April 8 April 11 April 12 April 15 April 20 April 21 April 22 April 25 April 25 April 29 MAY (0-0) DATE May 4 May 5 May 9 May 11 May 12 May 13	Friday Saturday Sunday Wednesday Friday Sunday Wednesday Friday Saturday Sunday Wednesday Friday Saturday Sunday DAY Friday Saturday Sunday Friday Saturday Sunday Friday Sunday Friday Sunday Kednesday Friday Sunday Sunday Sunday	NORTH CAROLINA* NORTH CAROLINA* % NORTH CAROLINA* % UCF at Clemson* at Clemson* FGCU PITTSBURGH* PITTSBURGH* PITTSBURGH* FIU at Florida State* at Virginia Tech* at Virginia Tech* at Virginia Tech* at Virginia Tech*	7 p.m 7 p.m 7 p.m 6 p.m 6:30 p.m 5 p.m 7 p.m 7 p.m 7 p.m 6 p.m 6 p.m 6 p.m 1 p.m 7 p.m 7 p.m 7 p.m 1 p.m 7 p.m 7 p.m 1 p.m 3 p.m 1 p.m
April 6 April 7 April 8 April 11 April 11 April 11 April 11 April 12 April 20 April 21 April 22 April 25 April 27 April 28 April 29 May 60-00 DATE May 4 May 5 May 9 May 10 May 12 May 13 May 15	Friday Saturday Sunday Wednesday Friday Sunday Wednesday Friday Saturday Sunday Wednesday Friday Saturday Sunday DAY Friday Saturday Sunday Friday Saturday Sunday Friday Sunday Wednesday Friday Sunday Wednesday Friday Sunday Wednesday	NORTH CAROLINA* NORTH CAROLINA* % NORTH CAROLINA* % UCF at Clemson* at Clemson* FGCU PITTSBURGH* PITTSBURGH* PITTSBURGH* FIU at Florida State* at Florida State* at Florida State* OPPONENT BETHUNE-COOKMAN BETHUNE-COOKMAN BETHUNE-COOKMAN BETHUNE-COOKMAN BETHUNE-COOKMAN BETHUNE-COOKMAN BETHUNE-COOKMAN BETHUNE-COOKMAN BETHUNE-COOKMAN BETHUNE-COOKMAN SETHUNE-COOKMAN BETHUNE-COOKMAN BETHUNE-COOKMAN SETHUNE-COOKMAN SETHUNE-COOKMAN SETHUNE-COOKMAN	7 p.m 7 p.m 7 p.m 9 p.m 6:30 p.m 5 p.m 7 p.m 7 p.m 7 p.m 6 p.m 6 p.m 6 p.m 1 p.m 7 p.m
April 6 April 7 April 8 April 11 April 13 April 14 April 15 April 20 April 21 April 22 April 23 April 24 April 25 April 27 April 28 April 29 MAY (0-0) DATE May 4 May 5 May 6 May 11 May 12 May 13 May 15 May 17	Friday Saturday Sunday Wednesday Friday Sunday Wednesday Friday Saturday Sunday Wednesday Friday Saturday Sunday DAY Friday Saturday Sunday Friday Saturday Sunday Wednesday Friday Sunday Wednesday Friday Sunday Wednesday Friday Saturday Sunday	NORTH CAROLINA* NORTH CAROLINA* % NORTH CAROLINA* % UCF at Clemson* at Clemson* FGCU PITTSBURGH* PITTSBURGH* PITTSBURGH* FIU at Florida State* at Florida State* at Florida State* DPPONENT BETHUNE-COOKMAN BETHUNE-COOKMAN BETHUNE-COOKMAN BETHUNE-COOKMAN BETHUNE-COOKMAN BETHUNE-COOKMAN STUTIA TECH* at Virginia TECH* at Virginia TECH* at Virginia TECH* at Virginia TECH*	7 p.m 7 p.m 7 p.m 6 p.m 6 30 p.m 5 p.m 7 p.m 7 p.m 7 p.m 6 p.m 6 p.m 6 p.m 6 p.m 7 p.m 7 p.m 7 p.m 7 p.m 7 p.m 7 p.m 9 p.m 7 p.m
April 6 April 7 April 8 April 11 April 11 April 11 April 11 April 12 April 20 April 21 April 22 April 25 April 27 April 28 April 29 May 60-00 DATE May 4 May 5 May 9 May 10 May 12 May 13 May 15	Friday Saturday Sunday Wednesday Friday Sunday Wednesday Friday Saturday Sunday Wednesday Friday Saturday Sunday DAY Friday Saturday Sunday Friday Saturday Sunday Friday Sunday Wednesday Friday Sunday Wednesday Friday Sunday Wednesday	NORTH CAROLINA* NORTH CAROLINA* % NORTH CAROLINA* % UCF at Clemson* at Clemson* FGCU PITTSBURGH* PITTSBURGH* PITTSBURGH* FIU at Florida State* at Florida State* at Florida State* OPPONENT BETHUNE-COOKMAN BETHUNE-COOKMAN BETHUNE-COOKMAN BETHUNE-COOKMAN BETHUNE-COOKMAN BETHUNE-COOKMAN BETHUNE-COOKMAN BETHUNE-COOKMAN BETHUNE-COOKMAN BETHUNE-COOKMAN SETHUNE-COOKMAN BETHUNE-COOKMAN BETHUNE-COOKMAN SETHUNE-COOKMAN SETHUNE-COOKMAN SETHUNE-COOKMAN	7 p.m 7 p.m 7 p.m 9 p.m 6:30 p.m 5 p.m 7 p.m 7 p.m 7 p.m 6 p.m 6 p.m 6 p.m 1 p.m 7 p.m

Home games in CAPS, played at Mark Light Field in Coral Gables, Fla.

* indicates Atlantic Coast Conference game

% indicates game will be carried on 790 The Ticket | all games carried on WVUM 90.5 FM All home games carried on ACC Network Extra

UNIVERSITY INFORMATION

Location	Coral Gables, Fla.
Enrollment	15,629
Founded	1925
Nickname	Hurricanes
Colors	Orange (PMS 1665), Green (PMS 3435) and White
President	Dr. Julio Frenk
Athletics Director	Blake James
Conference	Atlantic Coast Conference
Stadium / Capacity	Alex Rodriguez Park at Mark Light Field / 4,999
Ticket Office Phone	305-284-2263

BASEBALL COACHING / SUPPORT STAFF

DAJEDALE COACHING / 50	
Head Coach Record at Miami / Seasons Career Division I Record / Seasons Career Coaching Record / Seasons	Jim Morris 1,062-446-3 (.710) / 24 1,566-690-4 (.697) / 36 1,697-729-4 (.702) / 40
Associate Head Coach / Recruiting Coor. / H Assistant Coach / Pitching Assistant Coach / Catchers Norb	Hitting Gino DiMare (Miami, 1998) J.D. Arteaga (Miami, 2002) erto Lopez (Nova Southeastern, 1999)
Strength & Conditioning Coach Athletic Trainer	Brian Gabriel (Incarnate Word, 1996) H.R. Powell (Montclair State, 2013)
Director of Baseball Operations / Camps	Robert "G.M." McDaniel (FIU, 2003)
PROGRAM HISTORY	
First Year of Baseball All-Time Program Record College World Series Appearances / Last College World Series Record NCAA Regional Appearances/ Last NCAA Regional Record NCAA Super Regional Appearances / Last NCAA Super Regional Record Last Postseason Opponent	1940 2,536-1,031-18 (.707) 25 / 2016 48-42 (.533) 45 / 2016 125-44 (.740) 12 / 2016 18-11 (.621) UC Santa Barbara / 2016 College World Series (Omaha, Neb.)
	conege work series (Ornalia, Neb.)

Result

POSTSEASON HISTORY

National Championships: 4 (1982, 1985, 1999, 2001)

College World Series Appearances: 25 (1974, 1978, 1979, 1980, 1981, 1982, 1984, 1985, 1986, 1988, 1989, 1992, 1994, 1995, 1996, 1997, 1998, 1999, 2001, 2003, 2004, 2006, 2008, 2015, 2016)

Super Regional Appearances: 12 (1999, 2000, 2001, 2002, 2003, 2004, 2005, 2006, 2008, 2010, 2015, 2016)

Super Regional Titles: 8 (1999, 2001, 2003, 2004, 2006, 2008, 2015, 2016)

NCAA Regional Appearances: 45 (1971, 1973, 1974, 1975, 1976, 1977, 1978, 1979, 1980, 1981, 1982, 1983, 1984, 1985, 1986, 1987, 1988, 1989, 1990, 1991, 1992, 1993, 1994, 1995, 1996, 1997, 1998, 1999, 2000, 2001, 2002, 2003, 2004, 2005, 2006, 2007, 2008, 2009, 2010, 2011, 2012, 2013, 2014, 2015, 2016)

NCAA Regional Titles: 29 (1974, 1978, 1979, 1980, 1981, 1982, 1984, 1985, 1986, 1988, 1989, 1992, 1994, 1995, 1996, 1997, 1998, 1999, 2001, 2002, 2003, 2004, 2005, 2006, 2008, 2010, 2015, 2016)







Lost, 3-5

Raseral

2018 UNIVERSITY OF MIAMI BASEBALL ROSTER

No.	Name	B/T	POS.	HT.	WT.	Year	Hometown / High School / Previous School
0	Gregory Veliz	L/R	RHP	6-2	205	So.	Key West, Fla. (North Broward Prep)
2	Danny Reyes	R/R	OF	6-2	215	Jr.	Miami Springs, Fla. (Broward) (Florida) (Mater Academy)
4	Michael Burns	R/R	OF	5-9	180	RSr.	Littleton, Colo. (Cisco College) (Wichita St.) (Columbine)
7	Chris McMahon	R/R	RHP	6-2	190	Fr.	West Chester, Pa. (West Chester Bayard Rustin)
9	Willy Escala	R/R	INF	5-10	180	Fr.	Miami, Fla. (South Dade)
10	Romy Gonzalez	R/R	INF	6-2	200	Jr.	Miami, Fla. (American Senior)
13	Tyler Paige	R/R	INF	5-10	185	Fr.	Miami, Fla. (Westminster Christian)
14	Evan McKendry	R/R	RHP	6-3	210	So.	Pembroke Pines, Fla. (North Broward Prep)
16	Freddy Zamora	R/R	INF	6-1	180	Fr.	Miami, Fla. (Miami Killian Senior)
18	Michael Mediavilla	R/L	LHP	6-5	225	Sr.	Hialeah, Fla. (Mater Academy)
19	Jeb Bargfeldt	L/L	LHP	6-0	175	Sr.	Owasso, Okla. (Cisco College) (Wichita St.) (Owasso)
21	Hunter Tackett	R/R	OF	6-3	186	Sr.	Knoxville, Tenn. (NW Fla. St.) (Auburn) (Anderson County)
22	Albert Maury, Jr.	R/R	RHP	6-2	205	Sp.	Miami, Fla. (Belen Jesuit)
24	Michael Amditis	R/R	С	5-11	190	RFr	Boca Raton, Fla. (Boca Raton Community)
27	Daniel Epstein	L/L	LHP	6-0	175	RJr.	Weston, Fla. (University School)
28	Raymond Gil	R/R	3B	6-0	215	Fr.	Miami, Fla. (Gulliver Prep)
30	Alex Toral	L/L	1B	6-1	225	Fr.	Davie, Fla. (Archbishop McCarthy)
31	Isaac Quinones	R/R	С	5-9	189	Fr.	Pembroke Pines, Fla. (West Broward)
32	Alex Ruiz	R/R	RHP	6-1	195	Fr.	Miami, Fla. (Westminster Christian)
34	Daniel Rivero	R/R	RHP	6-3	200	So.	Davie, Fla. (Pembroke Pines Charter)
35	Andrew Cabezas	R/R	RHP	6-0	180	Jr.	Miami Gardens, Fla. (Coral Gables Senior)
36	Jeremy Cook	L/L	LHP	6-1	205	Fr.	Weston, Fla. (Flanagan)
37	Kam Lane	R/R	OF	6-2	195	Jr.	Eagle, Idaho (Salt Lake Community College) (Eagle)
39	Cooper Hammond	R/R	RHP	6-3	205	RSr.	Venice, Fla. (Venice Senior)
43	Gabe Rivera	R/R	OF	5-11	210	Fr.	Miami, Fla. (Miami Killian Senior)
44	Dylan Cloonan	L/L	LHP/OF	6-2	194	Fr.	Cutler Bay, Fla. (Westminster Christian)
45	Joe Sparber	R/R	С	6-1	205	Fr.	Lincroft, N.J. (Christian Brothers Academy)
47	Michael Perez	R/R	RHP	6-1	210	RSr.	Miami, Fla. (Miami Dade College) (FIU) (Killian)
51	Tony Jenkins	R/R	OF	6-0	190	Fr.	Rockledge, Fla. (Holy Trinity Episcopal)
52	Frankie Bartow	R/R	RHP	6-3	200	Jr.	Miami, Fla. (TERRA)
99	Daniel Federman	L/R	RHP	6-0	195	Fr.	Pembroke Pines, Fla. (Archbishop McCarthy)

Head Coach: Jim Morris, Elon (1973), 25th season Assistant Coaches: Gino DiMare, Miami (1998), 19th season J.D. Arteaga, Miami (2002), 16th season Norberto Lopez, Nova Southeastern (1999), third season **Student Coach**: Chris Diaz, Miami (first season) Strength & Conditioning Coach: Brian Gabriel, Incarnate Word (1996), fifth season Director of Baseball Operations & Camps: Robert McDaniel, FIU (2003), 16th season Athletic Trainer: H.R. Powell, Montclair State (2013), third season Communications: Camron Ghorbi, Miami (2011), seventh season

PRONUNCIATION GUIDE

Michael Amditis J.D. Arteaga Jeb Bargfeldt Frankie **Bartow** Andrew Cabezas Gino **DiMare** Michael Mediavilla Isaac Quinones Danny **Reyes** Gregory Veliz

am-DEE-tiss ar-tee-AH-gah BARG-feld bar-TOE kuh-BAY-suss duh-MAWR-ee med-EE-uh-VEE-uh keh-NOH-nyez **RAY-iss** vuh-LEEZ

CanesBaseball





3 JIM MORRIS

HEAD COACH

THE HURRICANES' SKIPPER

1999 & 2001 National Coach of the Year (*CBN*) 1999 & 2001 National Coach of the year (*ABCA*) 1994 Coach of the Year (*Baseball America*) 2008 ACC Coach of the Year



It doesn't matter if his roster is full of rookies or veterans, University of Miami head coach Jim Morris continues to produce some of college baseball's most consistent and dominant teams entering his 25th and final season in Coral Gables. With a talented staff around him, Morris' Hurricanes are continually the class of collegiate baseball, having won national titles in 1999 and 2001 and the ACC Baseball Regular Season Championship in 2008, 2014 and 2016.

In his 24-season tenure at Miami, no program has qualified for the College World Series as much as Morris and his Hurricanes. Miami, which has qualified for the NCAA Tournament on 45 occasions, has made it to Omaha in 13 of Morris' 24 seasons in Coral Gables - including most recently in 2016, when Miami was awarded the No. 3 national seed for the NCAA postseason.

Morris set an NCAA record for guiding a program to the CWS in each of his first six years at UM. In addition, Morris has won 17 of 23 NCAA Regional appearances at UM, including a record 13 straight to start his tenure in Coral Gables. His teams qualified for NCAA Regionals for a streak of 32 straight years, beginning with his final nine seasons (1985-1993) at Georgia Tech and his first 23 seasons at Miami (1994-2016).

A three-time national coach of the year and 2008 Atlantic Coast Conference Coach of the Year, Morris has directed the Hurricanes to a 1,062-446-3 (.703) mark since arriving in 1994. Including his 12 seasons at Georgia Tech (1982-93), Morris has forged a 1,566-690-4 (.693) Division I record in 36 years as a head coach. Overall, Morris has been the head coach at the collegiate level for 40 seasons, spending the first four at DeKalb (Ga.) C.C. from 1976-79, and has recorded a 1,697-729-4 (.698) mark.

In addition to carrying on Miami's great baseball reputation in the last 24 years, Morris personally led the charge in the construction of Alex Rodriguez Park, and logged hundreds of hours raising funds for the stadium's renovation prior to its reopening in 2009.

Two Hurricanes were selected in the 2017 Major League Baseball First-Year Player Draft; junior outfielder Carl Chester was selected in the 12th round by Tampa Bay and junior righhander Jesse Lepore was drafted in the 24th round by Colorado. The Hurricanes finished sixth in the overall ACC standings in 2017 and advanced to the semifinals of the ACC Championship in Louisville, Ky.

Morris reached two coaching milestones in 2016, as he led the program to its 25th College World Series appearance in history, its third straight ACC Coastal Division title and the program's second ACC Regular Season Championship in a three-year span.

Morris became just the sixth coach in the history of Division I baseball to reach the 1,500-win plateau when Miami topped Louisville 8-4 in dramatic fashion on March 18, 2016. Eight days later, Miami topped Clemson 5-4 in 11 innings - also in walk-off fashion - to send Morris to his 1,000th win at the helm of the Hurricanes.

Under his direction, the Hurricanes set the program record for fielding percentage with a sparkling .983 mark in 2016, a figure that ranked best nationwide. Seven Hurricanes were selected in the 2016 Major League Baseball First-Year Player Draft, including the program's first first-round selection since 2010 in catcher Zack Collins (No. 10, Chicago



White Sox). Morris also helped guide two Hurricanes to a pair of major awards: Collins became the first Hurricane to win the Johnny Bench Award as the nation's top collegiate catcher in 2016, while Bryan Garcia set the program saves record and became the first Hurricane to win the NCBWA Stopper of the Year Award.

Morris entered 2015 as among the winningest active coaches in Division I baseball with 1,435 wins. He wasted little time in moving up the record books, moving into sole possession of eighth place in all-time wins (1,439) on Feb. 15 with a 25-4 win over Rutgers and then seventh place with a 9-5 win over Louisville on March 7 (1,445).

Miami captured the 2014 ACC Regular Season Championship under his watch, recording 24 wins in conference play for the first time in program history. Morris reached two coaching milestones in the first half of the 2014 season. He became just the eighth Division I coach to reach 1,400 wins in a 5-2 win over Boston College on March 8, and won his 900th game at Miami in a 7-1 upset of No. 3 Virginia on March 22.

Among the players Morris coached at Miami that have gone on to play in the Major Leagues are Peter O'Brien (Kansas City), Chris Hermann (Arizona), Yasmani Grandal (Los Angeles Dodgers), Jemile Weeks (Boston), Danny Valencia (Oakland), Jon Jay (Chicago), Yonder Alonso (Oakland), Ryan Braun (Milwaukee), Ryan Jackson (St. Louis), Pat Burrell (Philadelphia), Alex Cora (New York Mets), Bobby Hill (San Diego), Aubrey Huff (Detroit), Chris Perez (Cleveland), Cesar Carrillo (San Diego), Brian Barton (St. Louis), Gaby Sanchez (Florida), Charlton Jimerson (Houston), Jay Tessmer (New York Yankees), Danny Graves (Cincinnati) and Jason Michaels (Houston), among many others. From his days at Georgia Tech include Nomar Garciaparra (Los Angeles), Jay Payton (Oakland) and Jason Varitek (Boston).

FAMILY MAN

Coach Morris and his wife Nhan live in Miami with their six-year old son, James W. Morris IV (Will).









USA TODAY PRESEASON POLL

Florida*

1)

OPENING WEEKEND NEWS & NOTES

CANES OPEN FINAL SEASON UNDER MORRIS

• The University of Miami will begin its 25th and final season under the direction of head coach **Jim Morris** on Feb. 16 with an Opening Day showdown against visiting Rutgers at Mark Light Field.

• Miami is **21-3** on **Opening Day** in Morris' 24 seasons at The U, and has won 10 straight Opening Day contests, including three straight against Rutgers. The Hurricanes are opening the season against the Scarlet Knights for the fourth straight year and ninth time overall.

• UM has not lost on Opening Day since 2007, a 6-5 loss to Mercer.

• Senior lefthander and 2017 staff ace **Jeb Bargfeldt** (7-3, 2.28 ERA in 2017) earns the Opening Day nod opposite Rutgers' senior righthander **John O'Reilly** (4-7, 5.87 ERA in 2017).

MORRIS TO CAP LEGENDARY 25-YEAR CAREER

• Head coach **Jim Morris** - the fifth-winningest coach in the history of Division I baseball and second-winningest active coach - begins his 25th and final season at the helm in Coral Gables in 2018.

• Morris has led the Hurricanes to 13 appearances in the College World Series - more than any other program since his arrival in 1994 and won national championships in 1999 and 2001.

• Morris has 181 more wins than the next active coaching wins leader, **Mike Fox** of North Carolina, and is one of just two coaches who ranks in the top five for career wins and is still an active coach.

 As part of Opening Day festivities, the first 1,000 fans through the gates will receive a **Jim Morris** "final season" bobblehead and there will be a postgame fireworks show at Mark Light Field.

• The "Jim Morris Final Season" logo will be painted behind home plate for all home games at The Light, and a jersey patch with the logo will adorn every one of the Hurricanes' uniform combos to recognize the career of Miami's 25-year skipper.

MIAMI RETURNS ACC'S TOP TWO ERA LEADERS

• The Miami Hurricanes return the top two ACC ERA leaders from the 2017 season: junior reliever **Andrew Cabezas** (2.15 ERA in 2017) and senior ace lefthander **Jeb Bargfeldt** (2.28 ERA in 2017).

• Of all qualifying pitchers, Cabezas' 11.49 strikeouts-per-nine innings was the second-best mark in the ACC, trailing only Louisville's Golden Spikes Award winner **Brendan McKay** (12.06).

• Cabezas, who will open the season as the team's closer, recorded three saves in 2017 and struck out 80 batters compared to 23 walks.

• Bargfeldt was one of the best pitchers in the conference, earning second-team All-ACC recognition and finishing with a 6-2 record and 1.63 ERA in conference play across 10 starts.

• Sophomore rightander **Greg Veliz**, who is slated to start Saturday's Game 2 vs. Rutgers, ranked 14th in the ACC in ERA (3.38).

• Those three pitchers also ranked among the top 10 in the ACC in opponent batting average: Veliz was No. 1 (.188), Bargfeldt was No. 6 (.198) and Cabezas was No. 9 (.221).

'FAB-5' FRESHMEN COULD COMPRISE INFIELD

• Four true freshmen and one redshirt freshman could comprise the University of Miami's starting infield, marking the first time in Jim Morris' 25 years that such a young group starts in the field.

• 1B Alex Toral, 2B Willy Escala, SS Freddy Zamora, 3B Raymond Gil and C Michael Amditis all started in a 2-0 Alumni Game victory.



Jim Morris Era (21-3)

Rutgers	W, 3-0
Rutgers	W, 4-1
Rutgers	W, 5-2
Maine	W, 6-3
Rutgers	W, 5-4
Rutgers	W, 6-2
Rutgers	W, 2-1 (11)
Rutgers	W, 12-1
	W, 6-1
Cincinnati	W, 3-1
Mercer	L, 5-6
FIU	W, 17-3
FIU	W, 7-0
Florida	L, 0-3
FIU	W, 12-7
Tennessee	W, 5-4
FAU	W, 9-3
Lynn	W, 5-4
Barry	W, 8-3
Barry	W, 9-0
Hawai'i	L, 2-3
Barry	W, 25-0
FAU	W, 5-2
Barry	W, 8-0
	Rutgers Rutgers Maine Rutgers Rutgers Rutgers Rutgers Cincinnati Mercer FIU FIU FIO FIO FIO FIO FIO FIO FIO Sarry Barry Hawai'i Barry FAU

UM IN THE POLLS: PRESEASON

- Perfect Game: #9
- Collegiate Baseball: #20
- USA Today Coaches Poll: #24

LAST 5 OPENING DAY STARTERS

2017 Jesse Lepore vs. Rutgers (W)

- 2016 Thomas Woodrey vs. Rutgers (W)
- 2015 Andrew Suarez vs. Rutgers (ND)
- 2014 Chris Diaz vs. Maine (W)
- **2013** Chris Diaz vs. Rutgers (ND)

WINNINGEST ACTIVE COACHES

1) Mike Martin (Florida State) - 1,944 2) **JIM MORRIS (Miami) - 1,566**

- 3) Mike Fox (North Carolina) 1,385
- 4) Paul Mainieri (LSU) 1,376
- 5) John Anderson (Minnesota) 1,244
- 6) Keith Guttin (Missouri St.) 1,219
- 7) Danny Hall (Georgia Tech) 1,196
- 8) Wayne Graham (Rice) 1,147
- 9) Gary Gilmore (Coastal) 1,137
- 10) Mike Gillespie (UC Irvine) -1,124

- 2) Oregon State 3) Texas Tech 4) **Texas Christian** 5) Florida State* 6) Arkansas 7) North Carolina* 8) Kentuckv 9) Louisiana State 10) Vanderbilt 11) Texas A&M 12) Cal State Fullerton 13) Louisville 14) UCLA 15) Mississippi State 16) Stanford 17) Dallas Baptist 18) Virginia* 19) Mississippi 20) Texas 21) Clemson* 22) Houston 23) South Alabama 24) Miami
- 25) NC State

* indicates 2018 opponent

2018 ACC PRESEASON POLL

<u>Atlantic Division</u> 1) Florida State (13) - 95 2) Louisville - 78 3) Clemson - 70 4) NC State - 53 5) Wake Forest (1) - 52 6) Boston College - 25 7) Notre Dame - 19

<u>Coastal Division</u>

North Carolina (12) - 96
 Virginia (2) - 83
 Duke - 62
 MIAMI - 60
 Georgia Tech - 46
 Virginia Tech - 27

7) Pittsburgh - 18

Overall Champion:

Florida State (10) North Carolina - 3 Wake Forest - 1



@CanesBaseball @Coach3Morris



OPENING WEEKEND NEWS & NOTES

RETURNING ARMS APLENTY

• Head coach Jim Morris and pitching coach J.D. Arteaga will enjoy the return of Miami's top nine pitchers from 2017 ranked by ERA.

• Redshirt senior Cooper Hammond (0.00), redshirt junior Daniel **Epstein** (2.08), junior **Andrew Cabezas** (2.15), senior **Jeb Bargfeldt** (2.28), sophomore Greg Veliz (3.38), junior Frankie Bartow (3.60), sophomore Albert Maury, Jr. (3.62), sophomore Evan McKendry (4.10) and senior Michael Mediavilla (4.45) all return for 2018.

GONZALEZ LOOKING FOR BIG JUNIOR YEAR

• After powering the Miami offense as a sophomore, **Romy Gonzalez** returns for a junior year where he could see time in both the outfield and infield.

• A Cape Cod League All-Star Game selection this past summer. Gonzalez leads all returning hitters in nearly every offensive category, including at bats (223), runs (37), hits (59), doubles (nine), home runs (11), RBI (38), total bases (103), slugging percentage (.462), walks (27) and steals (13).

 Gonzalez and OF Carl Chester were the only two Miami players to start all 58 games in 2017; Gonzalez started the 2018 Alumni Game in right field and could make the start in the same spot on Opening Day.

REYES ANOTHER IMPACT NEWCOMER

• Junior outfielder **Danny Reyes** is another key addition to the Hurricanes this past offseason after transferring in from Broward College; Reyes spent his freshman season at Florida.

• A power bat from nearby Mater Academy and a native of Miami Springs, Fla., Reves was selected by the Boston Red Sox in the 39th round of the 2015 MLB Draft out of high school.

• Reyes hit cleanup in the Alumni Game and projects to hit in the middle of Miami's lineup in his first season with the Hurricanes.

HIGH EXPECTATIONS

• The Hurricanes were ranked in the top 25 in three preseason polls: #9 by Perfect Game, #20 by Collegiate Baseball Newspaper and **#24** in the USA TODAY preseason coaches poll.

THE DESTINATION IS THE SAME: OMAHA

 Miami made its second straight trip to the College World Series in 2016, marking the program's 25th all-time trip to Omaha, Neb.

 Miami's 25 College World Series trips are the second-most of any program in the country. The Hurricanes have won 48 games in the College World Series, the **fourth-most** of any program; Miami's four national championships rank fifth-most.

 Since the NCAA began award national seeds prior to 1999, Miami has been among the top eight seven seasons: 1999 (#1), 2001 (#2), 2003 (#8), 2004 (#3), 2008 (#1), 2015 (#5) and 2016 (#3).

RECRUITING CLASS AMONG NATION'S ELITE

 The University of Miami's recruiting class was ranked among the nation's best by a number of publications heading into 2018.

 Miami's class was ranked as the eighth-best group nationwide by both Baseball America and D1Baseball in their yearly rankings.

2017 RETURNING TEAM LEADERS

OFFENSE

Average: Amditis (.357) Games Played: Gonzalez (58) Games Started: Gonzalez (58) At Bats: Gonzalez (223) Runs: Gonzalez (37) Hits: Gonzalez (59) **Doubles**: Gonzalez (9) **Triples**: Burns (3) Home Runs: Gonzalez (11) Runs Batted In: Gonzalez (38) Total Bases: Gonzalez (103) Slugging: Gonzalez (.462) Walks: Gonzalez (27) **On-Base**: Amditis (.438) Steals: Gonzalez (13)

PITCHING

ERA: Cabezas (2.15) Wins: Bargfeldt (7) Losses: Mediavilla (5) Appearances: Cabezas (35) Starts: Bargfeldt (15) **Complete Games**: Bargfeldt (1) Saves: Bartow (12) Innings: Bargfeldt (87.0) Hits Allowed: Bargfeldt/Mediavilla (62) Runs Allowed: Mediavilla (45) Earned Runs Allowed: Mediavilla (37) Walks: Mediavilla (40) Strikeouts: Cabezas (80) **Wild Pitches**: Mediavilla (9) B/AVG: Veliz (.166)

THE LAST TIME A HURRICANE...

Led Off Game with HR.... Had Six Hits in a Game...

Five Hits... Two Hits in One Inning... Hit Three HR's in a Game... Two HR's... Hit Two HR's in One Inning... Hit Pinch Hit HR... Hit Inside the Park HR... Hit Grand Slam... Hit for the Cycle...

Recorded 10 RBI in One Game... Nine RBI... Eight RBI... Seven RBI... Six RBI...

Recorded Back-to-Back CG's... Recorded CG 1-Hit S/O.... Recorded a Perfect Game... Recorded a No-Hitter (non-PG)...

Struck Out 10 Batters... Recorded Three-Pitch Inning... Recorded Three Pickoffs in a Game...

Carl Chester (3/21/2015 vs. Wake Forest) Back-to-Back Games with Leadoff HR ... Charlton Jimerson (6/09/2001, 6/11/2001) Mark Sobolewski (3/18/2008 vs. Cornell) George Iskenderian (6/12/2015 vs. FAU) Zack Collins (3/6/2016 vs. Manhattan) David Thompson (5/15/2015 vs. Georgia Tech) Romy Gonzalez (5/5/2017 vs. Bethune-Cookman) Kevin Brown (3/16/1999 vs. Ohio State) Johnny Ruiz (4/8/2017 vs. Duke) Paco Figueroa (5/8/2005 vs. Jacksonville) Michael Burns (4/22/2017 vs. Florida State) Gaby Sanchez (5/2/2003 vs. Pace)

> Kevin Brown (5/27/2001 vs. Stetson) David Thompson (5/15/2015 vs. Georgia Tech) Danny Valencia (4/9/2005 vs. Virginia) Michael Burns (3/12/2017 vs. Georgia Tech) Jacob Heyward (5/16/2015 vs. Georgia Tech)

Threw Complete Game Shutout... Thomas Woodrey (5/14/2015 vs. Georgia Tech) David Gil (5/12/2000, 5/27/2000) Thomas Woodrey (5/14/2015 vs. Georgia Tech) Javi Salas (3/4/2014 vs. Villanova) Alex Fernandez (3/18/1989 vs. Maine)

> Evan McKendry (5/16/2017 vs. FGCU) Chris Hernandez (6/2/2010 vs. Florida) Brian Walker (3/16/2001 vs. East Carolina)





@CANESBASEBALL

PERFECT GAME PRESEASON

OPENING WEEKEND NEWS & NOTES

GIL, MCMAHON PICK 'THE U' OVER 'THE SHOW'

• Freshmen Raymond Gil (37th round, Oakland) and Chris McMahon (33rd round, Atlanta) both spurned professional overtures for a career at Miami after being selected in the 2017 MLB Draft.

• McMahon was ranked No. 76 overall in Baseball America's list of the top 500 MLB Draft-eligible prospects. Fellow freshmen Alex Toral (No. 199), Gabe Rivera (No. 329) and Connor Allen (No. 440) also cracked Baseball America rankings.

MIAMI IS #MLBU

• No school in the ACC has had more players drafted than Miami, which has seen 282 players picked into the professional ranks including seven in 2016. Since 1990, UM has produced 181 draft picks - 18 more than the next-highest ACC total (163, Clemson).

ONE OF THE GAME'S TOP SKIPPERS

 Jim Morris' 1,566 wins at the Division I level are fifth-most in the history of college baseball and **second-most** among active skippers. • Morris reached two major milestones in 2016 - he became the fifth coach to reach 1,500 wins on March 18 against Louisville and won his 1,000th game at Miami on March 26 vs. Clemson.

MIAMI TOPS ALUMNI, 2-0, IN ANNUAL GAME

• The Miami Hurricanes welcomed back more than 120 alumni over the course of Alumni Weekend (Feb. 8-10), including a record crowd of 94 alumni who were introduced during pregame festivities at the annual Miami Alumni Game on Sat., Feb. 10.

• Boston Red Sox manager Alex Cora, Seattle Mariners slugger Danny Valencia, Chicago Cubs outfielder Jon Jay and Cleveland Indians All-Star Yonder Alonso were among the more than 40 alumni in attendance at the First Pitch Banguet on Fri., Feb. 9.

 Facing a talented alumni roster that included the likes of former Kansas City Royals outfielder Peter O'Brien, New York Mets prospect David Thompson, former big leaguer Aubrey Huff, Tampa Bay minor leaguer Carl Chester and others, the Hurricanes emerged with a 2-0 victory at Mark Light Field on Sat., Feb. 10.

• Sophomore righthander **Evan McKendry** tossed five shutout innings in the win. He did not walk a batter, allowed five hits and struck out six over the impressive outing.

• Junior slugger **Romy Gonzalez** and freshman outfielder **Tony** Jenkins both and RBI doubles to help guide the Canes to victory.

"FROM THE CORNER OF PONCE & SAN AMARO"

• For the third consecutive season, every single one of the Miami Hurricanes' home baseball games at Mark Light Field will be broadcast and carried live on ACC Network Extra.

 790 The Ticket (WAXY-AM) will be carrying 15 regular season games as well as all postseason baseball, including the ACC Championship and NCAA tournament. Joe Zagacki, the Voice of the Hurricanes, will be carrying those games on 790 The Ticket.

• WVUM 90.5 FM, the student radio station at Miami, carries every Hurricanes Baseball game, home and away. They are live on local airwaves and also at WVUM.org.

2017		31-27	
2016	College World Series	50-14	
2015	College World Series	50-17	
2014	NCAA Regional	44-19	
2013	NCAA Regional	37-25	
2012	NCAA Regional	36-23	
2011	NCAA Regional	38-23	
2010	NCAA Super Regional	43-20	
2009	NCAA Regional	38-22	
2008	College World Series	53-11	
2007	NCAA Regional	37-24	
2006	College World Series	42-24	
2005	NCAA Super Regional	41-19-1	
2004	College World Series	50-13	
2003	College World Series	45-17-1	
2002	NCAA Super Regional	34-29	
2001	National Champions	53-12	
2000	NCAA Super Regional	41-19-1	
1999	National Champions	50-13	
1998	College World Series	51-12	
1997	College World Series	51-18	
1996	College World Series	40-14	
1995	College World Series	48-17	
1994	College World Series	49-14	

MORRIS ERA: YEAR-BY-YEAR

ACC YEAR-BY-YEAR RECORDS

2017	16-13	Third Place, Coastal
2016	21-7	First Place, Coastal
2015	22-8	First Place, Coastal
2014	24-6	First Place, Coastal
2013	14-16	Fifth Place, Coastal
2012	16-14	Third Place, Coastal
2011	19-10	Fourth Place, Coastal
2010	20-10	Third Place, Coastal
2009	18-12	Third Place, Coastal
2008	23-5	First Place, Coastal
2007	17-13	Third Place, Coastal
2006	17-13	Fourth Place, Coastal
2005	19-10-1	Third Place, ACC*

* no Atlantic / Coastal division split

	NI LCI OANL PREJEAJO
1)	Florida*
2)	Oregon State Texas Christian Texas Tech Florida State* Arkansas North Carolina*
3)	Texas Christian
4)	Texas Tech
5)	Florida State*
6)	Arkansas
7)	North Carolina*
8)	кептиску
	Miami
	Stanford
	Mississippi
12)	Louisiana State
	North Carolina State
	Louisville
15)	Texas A&M
	UCLA
	Indiana
18)	Oklahoma
19)	Cal State Fullerton Duke [*]
20)	Duke*
21)	Houston
22)	Sam Houston State
23)	Texas Clemson*
24)	Clemson*
25)	Mississippi State
	* indicates 2018 opponent
CO	LLEGIATE BASEBALL PO
1)	Florida*

Florida* 2) Oregon State 3) Arkansas 4) Florida State* 5) Texas Tech 6) Vanderbilt 7) North Carolina* 8) Kentuckv 9) Texas Christian 10) Louisiana State 11) **Dallas Baptist** 12) Cal State Fullerton Mississippi State 13) 14) UCI A 15) Clemson* Virginia* 16) 17) South Alabama 18) Louisiana-Lafayette 19) South Carolina 20) Miami Louisville 21) 22) Missouri State 23) North Carolina State 24) Stanford 25) Southern Mississippi * indicates 2018 opponent





2018 MIAMI HURRICANES BASEBALL

RHP

PITCHER PROFILES

52 • FRANKIE BARTOW

6-3 • 200 • JR • Miami, Fla. • TERRA

- 4th in ACC with 12 saves in '17; will transition back to set-up role
- One of UM's most experienced arms; has 71 career appearances
- NCBWA Stopper of the Year watch list for top reliever in 2017
- · Earned Louisville Slugger Freshman All-America honors in 2016 .
- Led nation in appearances as a freshman with 43, all in relief
- Sisters Ashley & Brittany are UM grads; sis Chelsey is UM student

BARTOW CAREER STATISTICS

ERA	W-L	APP	IP	Н	R	ER	BB	SO	SV	B/AVG
3.60	1-3	28	30.0	38	18	12	10	19	12	.306
3.02	7-3	71	86.1	94	39	29	20	48	12	.282
										BRA W-L APP IP H R ER BB SO SV 3.60 1-3 28 30.0 38 18 12 10 19 12 2.72 6-0 43 56.1 56 21 17 10 29 0 3.02 7-3 71 86.1 94 39 29 20 48 12

BARTOW CAREER HIGHS

nnings: 3.1, vs. Boston College, 6/12/2016 Hits: 5. vs. Duke. 4/10/2017

Runs: 4, vs. North Carolina, 5/27/2017 Earned Runs: 3, three times (last vs. Virginia Tech, 4/20/2017) Strikeouts: 4, vs. Duke, 4/10/2017 Walks: 2, twice (last vs. Georgia Tech, 3/10/2017)

BARTOW GAME-BY-GAME

SOPHOMORE (2017)

	IOMORE (2					_					
DATE		W-L	GS	IP	H	R	ER	BB	SO	SV	NP
2/17	Rutgers			1.0	0	0	0	0	0	1	13
2/26	@Florida			1.0	1	0	0	2	1		16
3/1	@FAU			1.0	1	0	0	0	0	2	28
	Dartmouth	W		1.0	0	0	0	0	0		7
3/8	@FIU	L		0.2	1	1	1	1	0	7	12
3/10	Ga Tech			1.0	2 2	1	1 0	2 0	1	3 4	25
3/15	Maine			1.1	-	0	-	-		4	14
3/19	@NC ST			1.0	0 1	0	0	0 0	0	5	11
3/22 3/26	FAU @UNC			0.1 1.1	1	1 0	0	0	0 0	6	11 16
3/20	@FGCU			1.1	0	0	0	0	2	0	19
3/29 4/1	Wake			1.0	2	0	0	0	0		19
4/10	Duke	L		1.0	5	3	3	0	4		41
4/12	FGCU	L		1.2	0	0	0	0	0		15
4/12	@Pitt (2)			1.0	0	0	Ő	Ő	0	7	16
4/15	@Pitt			2.0	3	1	1	0	0	8	20
4/25	FIU			1.0	0	0 0	0	õ	1	9	13
4/26	FIU	L		0.2	3	2	Ő	1	1	5	25
4/28	@BC	-		1.0	1	0	Ő	0 0	1	10	19
5/5	Bethune			1.0	1	Ő	Ő	1	0	11	19
5/10	UCF			1.0	3	2	2	0	1		22
5/14	@UVA			0.1	0	0	0	1	1		8
5/16	FGCU			1.0	0	0	0	0	0		11
5/19	VT (2)			1.0	1	0	0	1	1	12	24
5/20	VT			0.2	4	3	3	0	0		15
5/23	GT%			2.0	3	0	0	0	1		25
5/27	UNC%			1.0	3	4	0	1	1		27
TRUF	FRESHMA	N (2016	5)								
DATE		W-L	GS	IP	н	R	ER	BB	SO	SV	NP
2/19	Rutgers			2.0	1	0	0	1	0		16
2/20	Rutgers			1.0	1	0	0	0	1		14
2/24	STU	W		2.0	0	0	0	0	0		18
2/27	Florida			2.1	3	1	1	0	1		36
3/2	FGCU			1.1	0	0	0	0	0		11
3/6	Manhattan			1.0	4	3	3	0	0		20
3/8	Maine			1.0	1	0	0	0	1		15
3/12	@Va Tech			0.0	3	1	1	0	0		10
3/13	@Va Tech			1.0	0	0	0	0	0		6
3/16	@UCF			1.0	1	0	0	0	0		10
3/19	Louisville			0.2	2	1	1	0	1		17
3/20	Louisville			1.0	0	0	0	1	0		11
3/23	Bethune			1.0	0	0	0	0	0		9
3/25	Clemson			1.0	0	0	0	1	0		21
3/26	Clemson	W		2.0	3	0	0	0	1		30
4/2	Carolina			0.2	0	0	0	0	1		6
4/3	Carolina			1.1	2	1	1	0	1		20
4/5	@FGCU			1.0	1	0	0	0	0		15
4/10	@ND			1.2	0	0	0	1	0		23
4/13 4/17	UCF			0.1 1.0	4 0	3 0	3 0	0 1	0 0		18
				1.0							12
	@Duke			1 2	2	0	∩	0			22
4/20	FAU			1.2	2	0	0	0	2		22
4/20 4/22	FAU Virginia			1.0	1	1	1	0	1		19
4/20	FAU										

BARTOW GAME-BY-GAME

TRUE FRESHMAN (2016)													
DATE	OPPO.	W-L	GS	IP	Н	R	ER	BB	SO	SV	NP		
5/5	FAU			1.0	1	0	0	0	1		12		
5/8	@GTech			1.0	0	0	0	0	1		9		
5/9	@GTech			2.0	1	0	0	1	2		23		
5/13	Pitt	W		1.0	1	0	0	0	1		7		
5/14	Pitt			1.1	3	0	0	0	0		17		
5/15	Pitt			1.0	0	0	0	0	1		10		
5/19	@FSU			2.0	2	0	0	0	0		19		
5/21	@FSU (1)			2.0	3	2	0	0	3		36		
5/25	GT%			2.0	0	0	0	1	0		19		
5/26	NCST%	W		1.0	2	2	2	0	0		10		
5/28	FSU%			1.0	1	2	2	1	0		23		
6/3	Stetson +	W		0.1	1	0	0	0	0		9		
6/4	LBSU +			1.0	0	0	0	0	1		12		
6/5	LBSU +			2.0	2	1	0	0	2		29		
6/10	BC \$			0.1	0	0	0	0	0		3		
6/12	BC \$	W		3.1	4	1	1	1	1		51		
6/18	Arizona #			1.0	1	0	0	0	1		16		
6/20	UCSB #			2.2	2	2	1	1	0		31		

35 • ANDREW CABEZAS

6-0 • 180 • JR • Miami Gardens, Fla. • Coral Gables Sr.

RHP

- Will serve as closer to start season; led ACC in ERA in 2017 (2.15)
- Has multiple K's in 19 of 35 relief appearances last season
- Dominated at '17 ACC Championship, inc. 6.1 scoreless IP vs. GT
- Electric fastball and wipeout slider make him a key asset in pen
- Impressed in ACC play in '17: 2.48 ERA,38 K's, 9 BB in 32.2 IP .
- . Started G3 of Sup. Reg. vs. BC to help send UM to Omaha in '16
- Coaches considered him best pitcher in Dade County senior year .
- Drafted in 34th round of 2015 MLB Draft by Cleveland Indians

CABEZAS CAREER STATISTICS

YEAR	ERA	W-L	APP	IP	н	R	ER	BB	S0	SV	B/AVG
2017	2.15	5-3	35	62.2	52	24	15	23	80	3	.221
2016	5.07	3-1	28	55.0	45	31	31	24	54	0	.227

CAREER 3.52 8-4 63 117.2 97 55 46 47 134 3 .224

CABEZAS CAREER HIGHS

Innings: 6.1, vs. Georgia Tech, 5/23/2017 Hits: 4, six times (last at Virginia, 5/14/2017) Runs: 4, twice (last vs. Pittsburgh, 5/13/2016) Earned Runs: 4, twice (last vs. Pittsburgh, 5/13/2016) Strikeouts: 10, vs. Georgia Tech, 5/23/2017 Walks: 3, three times (last at Virginia, 5/10/2017-2)

CABEZAS GAME-BY-GAME

SOPHOMORE (2017) DA'

SUPHUMURE (2				_					
DATE OPPO.	W-L (GS IP	H	R	ER	BB	SO	SV	NP
2/17 Rutgers		2.0	1	0	0	1	2		33
2/19 Rutgers		1.1	4	3	3	1	1		26
2/25 @Florida		2.0	0	0	0	1	3		33
3/1 @FAU		2.0	0	0	0	0	1		22
3/3 Dartmouth		1.0	1	0	0	1	1		24
3/8 @FIU		2.0	2	1	1	0	3		23
3/10 Ga Tech		1.0	1	0	0	0	3		14
3/11 Ga Tech	L	3.0	1	2	0	1	5		38
3/14 Maine		2.0	1	0	0	0	3	1	22
3/17 @NC ST	L	1.0	2	2	2	2	1		26
3/19 @NC ST		3.0	2	1	1	0	3		34
3/25 @UNC		1.0	0	0	0	0	0		7
3/26 @UNC		1.1	4	0	0	0	1		35
3/29 @FGCU		0.1	3	2	2	1	0		22
3/31 Wake		2.0	0	0	0	0	5		28
4/1 Wake		0.1	0	0	0	0	0		4
4/9 Duke		1.0	1	0	0	0	1		11
4/10 Duke		2.1	1	0	0	1	5		43
4/12 FGCU		1.0	2	3	0	2	2		35
4/15 @Pitt		1.1	4	1	1	0	1		23
4/22 FSU	W	3.1	2	1	1	0	4		43
4/25 @FIU	W	2.0	1	0	0	0	2		21
4/26 FIU		2.0	0	0	0	1	4		25
4/29 @BC	W	2.0	3	0	0	0	2		30
5/5 Bethune	W	1.0	0	0	0	0	2		14
5/7 Bethune		2.0	2	0	0	1	4		47
5/10 UCF		1.0	1	0	0	1	2		25
5/13 @UVA (2)		0.2	1	3	3	3	1		26
5/14 @UVA	L	2.1	4	3	1	1	1		45
5/16 FGCU		1.0	1	1	0	0	1		16
5/19 VT (1)		2.0	2	1	0	0	1	2	25
5/20 VT		3.0	3	0	0	1	2		41
5/23 GT%	W	6.1	0	Ő	Ő	2	10		90
5/26 Wake%		1.0	2	0	0	2	1	3	26
5, 20 Hune/0		1.0	-	v	~	4		5	20

CABEZAS GAME-BY-GAME

TRUE FRESHMAN (2016)												
DATE	OPPO.	W-L	GS	IP	Н	R	ER	BB	SO	SV	NP	
2/21	Rutgers			1.0	0	0	0	1	0		16	
2/24	STU			3.2	4	4	4	1	2		47	
2/28	Florida			1.2	3	3	1	1	1		36	
3/5	Manhattan			1.0	2	2	2	2	2		34	
3/9	Stetson			1.1	3	2	2	1	3		35	
3/12	@Va Tech	W		3.0	1	0	0	1	5		42	
3/16	@UCF			2.0	0	0	0	1	2		36	
3/18	Louisville			2.1	1	0	0	1	3		34	
3/20	Louisville			3.0	1	0	0	0	2		31	
3/25	Clemson			0.2	2	3	3	1	1		22	
3/26	Clemson			3.0	2	0	0	0	3		42	
4/3	Carolina	W		2.1	2	0	0	0	4		38	
4/10	@ND			0.1	2	1	1	1	0		16	
4/13	UCF			1.0	1	0	0	1	2		18	
4/15	@Duke			2.0	0	0	0	0	3		23	
4/20	FAU	L		1.0	0	2	2	1	1		25	
4/22	Virginia			3.1	1	0	0	0	3		43	
4/24	Virginia			1.1	3	1	1	1	1		25	
5/1	FAMU			0.1	2	0	0	0	0		9	
5/9	@Ga Tech			1.0	1	1	1	0	2		14	
5/13	Pitt		Х	4.2	4	4	4	3	5		68	
5/19	@FSU		Х	4.2	3	2	2	3	3		99	
5/26	NCST %			1.2	1	0	0	0	0		28	
6/4	LBSU +	W		1.2	0	0	0	0	1		23	
5/5	LBSU +			0.0	1	3	3	2	0		11	
6/11	BC \$			2.1	2	1	1	0	2		37	
6/12	BC \$		Х	2.2	2	2	2	2	1		47	
6/18	Arizona #			2.0	0	0	0	0	2		31	

36 · JEREMY COOK

6-1• 205 • FR • Weston, Fla. • Flanagan

Will play role of lefthanded specialist out of the pen in first year

LHP

LHP

- Four-year varsity letterwinner at Flanagan, impressive HS career
- Named first-team all-county during junior year by Sun Sentinel
 - Second-team all-county by Miami Herald in junior & senior year . .
 - Finished high school career with 13-3 record and 134 strikeouts

27 • DANIEL EPSTEIN

6-0 • 175 • R-JR • Weston, Fla. • University School

- · Lefthanded reliever saw limited action in 2017; four appearances
- Compiled career 3.52 ERA in 9 appearances in two-year career
- Redshirted freshman season at Miami on 2015 CWS team Went career-long 2.0 scoreless innings at North Carolina in 2017
- Pitched scoreless inning against FIU (3/7) in 2017 season debut Four-year letterwinner at University School in Weston

EDSTEIN CADEED STATISTICS

EPSIEIN	PSTEIN CAREER STATISTICS														
YEAR	ERA	W-L	APP	IP	н	R	ER	BB	SO	SV	B/AVG				
2017	2.08	0-0	4	4.1	3	1	1	2	2	0	.176				
2016	5.40	0-0	5	3.1	6	2	2	1	1	0	.400				
CAREER	3.52	0-0	9	7.2	9	3	3	3	3	0	.281				

EPSTEIN CAREER HIGHS

Innings: 2.0, at North Carolina, 3/24/2017 Hits: 2, twice (last vs. Florida A&M, 4/30/2016) Runs: 1, three times (last vs. Wake Forest, 4/2/2017 Earned Runs: 1, three times (last vs. Wake Forest, 4/2/2017 Strikeouts: 1, three times (last at Pittsburgh, 4/14/2017 [1]) Walks: 1, three times (last at Pittsburgh, 4/14/2017 [1])

EPSTEIN GAME-BY-GAME

DATE	OPPO.	W-L	GS	IP	Н	R	ER	BB	SO	SV	N
3/7	FIU			1.0	1	0	0	0	1		17
3/24	@UNC			2.0	0	0	0	1	0		3
4/2	Wake			0.1	1	1	1	0	0		7
4/14	@Pitt			1.0	1	0	0	1	1		2

DATE OPPO.	W-L	GS	IP	н	R	ER	BB	SO	SV	N
3/4 Manhattan			1.0	1	0	0	0	0		12
3/11 @Va Tech			0.1	2	1	1	1	0		1
4/16 @Duke			0.2	1	0	0	0	0		1
4/23 Virginia			0.1	0	0	0	0	0		
4/30 FAMU			1.0	2	1	1	0	1		2



CanesBaseball MiamiHurricanes RHP

PLAYER PROFILES

39 • COOPER HAMMOND

6-3 • 205 • R-SR • Venice, Fla. • Venice

- Will be reliable arm in bullpen after missing most of last 2 years
- Had Tommy John surgery in May 2016, returned late May of 2017
- Deceptive delivery, true submariner makes it tough on hitters
- Did not allow a run in five appearances after returning last year
- Had served as Miami's top righthanded reliever for 1st two years
- Tied for team lead with 37 total appearances in 2015
- Totaled 2.21 ERA with 10-3 record in 85.1 innings for UM career
- Fanned 76 batters compared to 20 walks across 84 appearances
- Named 2013 Sarasota-Herald Tribune 7A Player of the Year
- Registered 9-0 record with 0.13 ERA in 56 innings as HS senior

HAMMOND CAREER STATISTICS

YEAR 2017 2016 2015 2014	ERA	W-L	APP	IP	Н	R	ER	BB	SO	SV	B/AVG
2017	0.00	0-0	5	4.1	5	0	0	0	3	0	.278
2016	3.18	0-0	7	5.2	2	2	2	0	6	0	.100
2015	2.25	5-1	37	40.0	40	12	10	9	30	2	.260
2014	2.29	5-2	35	35.1	32	14	9	11	37	2	.252
CAREER	2 21	10-3	84	851	79	28	21	20	76	Δ	248

HAMMOND CAREER HIGHS

Innings: 2.1, vs. Texas Tech, 6/2/2014 Hits: 4, twice (last at Wake Forest, 3/21/2015) Runs: 3, vs. Florida, 6/13/2015 Earned Runs: 2, four times (last vs. Florida, 6/13/2015) Strikeouts: 4, at Pittsburgh, 5/3/2015 Walks: 2, vs. Florida State, 4/24/2015

HAMMOND GAME-BY-GAME

REDSHIRT JUNIOR (2017)

DATE	OPPO.	W-L	GS	IP	Н	R	ER	BB	S0	SV	NP	
4/29	@BC			1.0	1	0	0	0	1		16	
5/7	Bethune			1.0	2	0	0	0	0		16	
5/20	VT			1.0	1	0	0	0	1		19	
5/23	GT%			0.2	1	0	0	0	0		22	
5/26	Wake%			0.2	0	0	0	0	1		10	

22 • ALBERT MAURY, JR. RHP

6-2• 205 • SO • Miami, Fla. • Belen Jesuit

- · Will miss opening weekend due to injury but will be key in pen
- Ranked third on team in appearances with 25 last season
- Struck out 16 batters in 27.1 innings, played key role in first year
- Last year's 7th inning go-to pitcher, joined Miami in January '17
- Finished senior year with Wolverines with 7-3 record & 2.02 ERA
- Earned All-Dade recognition from *Miami Herald* in final season

MAURY, JR. CAREER STATISTICS

PIAONI,	311. 0		JIAI	51105								
YEAR	ERA	W-L	APP	IP	н	R	ER	BB	SO	SV	B/AVG	
2017	3.62	3-1	25	27.1	26	12	11	15	16	0	.274	

MAURY JR. CAREER HIGHS

Innings: 2.2, vs. Georgia Tech, 3/10/2017 Htts: 4, vs. Georgia Tech, 3/11/2017 Runs: 4, vs. Georgia Tech, 3/11/2017 Earned Runs: 4, vs. Georgia Tech, 3/11/2017 Strikeouts: 2, three times (dast at NC State, 3/17/2017) Walks: 2, twice (last vs. Wake Forest, 4/1/2017)

MAURY JR. GAME-BY-GAME

CanesBaseball

MiamiHurricanes

TRUE FRESHMAN (2017)

DATE	OPPO.	W-L	GS	IP	Н	R	ER	BB	SO	SV	NP
2/19	Rutgers			2.1	3	0	0	0	0		25
2/24	@Florida			2.0	2	0	0	1	2		36
2/26	@Florida			1.0	1	1	1	0	0		15
3/1	@FAU			1.0	0	0	0	1	0		21
3/4 C	Dartmouth			2.0	0	0	0	2	2		30
3/8	@FIU			1.0	0	1	0	1	0		18
3/10	Ga Tech	W		2.2	1	0	0	0	4		35
3/11	Ga Tech			0.2	4	4	4	1	0		24
3/14	Maine			0.0	2	0	0	0	0		11
3/17	@NC ST			1.1	0	0	0	1	2		20
3/17	@NC ST			0.2	2	1	1	0	0		10
3/25	@UNC			1.0	0	0	0	0	0		12
3/31	Wake			1.0	1	0	0	1	1		23
4/1	Wake			0.2	2	1	1	2	0		19
4/5 S	t. Thomas			0.2	0	0	0	1	0		12
4/8	Duke	W		2.0	0	0	0	0	2		33
4/10	Duke			0.1	1	0	0	0	0		9
4/12	FGCU	L		0.2	1	1	1	1	0		14
4/20	FAU			1.0	0	0	0	0	0		22
4/21	FSU			1.2	1	0	0	1	2		24
4/25	@FIU			1.2	2	2	2	1	0		30

MAURY, JR. GAME-BY-GAME

TRUE FRESHMAN (2017)

DATE	OPPO.	W-L	GS	IP	Н	R	ER	BB	SO	SV	NP
4/25	FIU			1.0	2	1	1	1	1		27
4/29	@BC			0.1	0	0	0	0	0		4
4/30	@BC			0.1	1	0	0	0	0		7
5/20	VT	W		0.1	0	0	0	0	0		5

7 • CHRIS McMAHON

6-2•190 • FR • West Chester, Penn. • Bayard Rustin

RHP

LHP

- Will miss first few weeks of season due to meniscus injury
- UM's top-ranked recruit, drafted in 33rd round of '17 MLB Draft
- Big velocity and talent, will likely join rotation upon return
- · Ranked #76 overall draft-eligible prospect by Baseball America
- Also played basketball and soccer during high school career

34 • DANIEL RIVERO

6-3• 200 • FR • Davie, Fla. • Pembroke Pines Charter

- Tossed 2 scoreless innings (1 H, 1 BB), last time out at UVA (5/13)
- Allowed 3 H, 2 R in relief outing in Game 1 at Pittsburgh (4/14)
- Immaculate inning vs. St. Thomas (8th): K'd the side / 9 pitches
- 1st UM immaculate inn. since Cesar Carrillo in '05 vs. Oral Roberts
- · Totaled five strikeouts vs. Bobcats, has nine strikeouts this year
- Allowed 3 ER in 0.2 innings in appearance against FAU (3/22)
- Struck out 171 batters and recorded 12 career wins on the mound
- All-Broward by Herald and Sun Sentinel final year: 7-3, 2.00 ERA
- Father David Rivero is Chief of Police at University of Miami

RIVERO CAREER STATISTICS

YEAR	ERA	W-L	APP	IP	Н	R	ER	BB	S0	SV	B/AVG	
2017	8.38	0-0	7	9.2	10	9	9	6	13	0	.263	

RIVERO CAREER HIGHS

Innings: 2.0, three times (last at Virginia, 5/13/2017 [2]) Hits: 3, at Pittsburgh, 4/14/2017 [1] Runs: 3, twice (last vs. FAU, 3/22/2017) Earned Runs: 3, twice (last vs. FAU, 3/22/2017) Strikeouts: 2, vs. FIU, 3/7/2017 Walks: 2, twice (last vs. FAU, 3/22/2017)

RIVERO GAME-BY-GAME

FRESHMAN (2017)

DATE	OPPO.	W-L	GS	IP	Н	R	ER	BB	SO	SV	NP	
2/19	Rutgers			1.0	2	3	3	2	1		28	
3/7	FIU			1.0	1	0	0	0	2		14	
3/22	FAU			0.2	1	3	3	2	1		19	
4/5 S	t. Thomas			2.0	0	0	0	0	5		19	
4/10	Duke			1.0	2	1	1	0	1		17	
4/14	@Pitt (1)			2.0	3	2	2	1	2		37	
5/13	@UVA (2)			2.0	1	0	0	1	1		33	

32 • ALEX RUIZ

6-1•195 • FR • Miami, Fla. • Westminster Christian

- Will miss first 2018 season due to Tommy John surgery
- Three-year varsity letterwinner at Westminster Christian
- Older brother Johnny was four-year player at Miami (2014-17)
- Helped lead team to 2015 state championship at Westminster

99 • DANIEL FEDERMAN

6-1• 205 • FR • Pembroke Pines, Fla. • Archbishop McCarthy

- Four-year varsity letterwinner at Archbishop McCarthy
- #348 by Perfect Game in its top-400 freshmen rankings

@CanesBaseball

@Coach3Morris

- Battled out for No. 4 starter spot, will play key role in first year
- Helped lead team to three state championships & national title

HITTER PROFILES

@CANESBASEBALL

1B

ſ

0F

SB-A

3-7

OF/LHP

INF

38 · CONNOR ALLEN

6-4 • 210 • FR • Merritt Island, Fla. • Merritt Island

- Four-year varsity letterwinner at Merritt Island HS
- Ranked No. 312 by Perfect Game in top-400 freshmen rankings
 Dathed 450 with three URs 70 DRI and 14 three is an investor
- Batted .458 with three HRs, 30 RBI and 14 steals in senior year
 All-Cape Coast Conference pick; also lettered three years in FB
- Intends to major in civil engineering; has one brother, one sister

24 • MICHAEL AMDITIS

5-11 • 190 • R-FR • Boca Raton, Fla.• Boca Raton

- Broke bone in left leg in 7th game and missed rest of fresh. year
- Will be part of "Fab 5" freshmen who comprise starting infield
- + Ranked 1st on UM with .357 AVG, 2nd w/5 hits at time of injury
- Selected in 37th round of 2016 MLB Draft by Cleveland Indians
- Ranked No. 295 Draft-eligible player by Perfect Game
- Under Armour All-America Game selection during junior season
- Led Palm Beach County with 8 HR and 33 RBI junior year in 2015

AMDITIS CAREER STATISTICS

YEAR	AVG	GP-GS	AB	R	Н	2B	3B	HR	RBI	SB-A
2017	.357	6-5	14	1	5	1	0	0	3	0-0

AMDITIS CAREER HIGHS

At Bats: 4, vs. Rutgers, 2/19/2017

Runs: 1, vs. Rutgers, 2/19/2017 Hits: 3, vs. Rutgers, 2/19/2017

RBI: 3, vs. Rutgers, 2/19/2017

BURNS CAREER STATISTICS

Hits: 3. vs. Georgia Tech. 3/11/2017

RBI: 7, vs. Georgia Tech, 3/12/2017

Walks: 2, vs. Georgia Tech. 3/10/2017

BURNS CAREER HIGHS

AVG GP-GS AB

.247 54-48 182 24 45

At Bats: 5, twice (last vs. Florida State, 4/22/2017)

Steals: 1, three times (last vs. Florida, 2/24/2017)

44 · DYLAN CLOONAN

9 • WILLY ESCALA

5-10 • 180 • FR • Miami, Fla. • South Dade
Four-year varsity letterwinner at South Dade Senior HS
Expected to start in infield as one of team's "Fab 5" freshmen
Batted .354 in senior year at South Dade; batted .377 as junior
Helped lead team to district championships in final three years
Intends to major in business management: has three sisters

YEAR

2017

.

RHP

RHP

4 • MICHAEL BURNS

5-9 • 180 • SR • Littleton, Colo. • Cisco JC • Wichita State • Columbine
 Saw action in 54 games with 48 starts in first season in 201

32 RBI were second-most on team; added 4 HRs, 2 3Bs & 8 2Bs

Batted .293 with 23 RBI in ACC play; veteran leader in clubhouse

Finished season on high note; four hits, four runs scored at ACC

Championship in Louisville, Ky - included solo HR and a triple

Spent freshman year at Wichita St. w/ teammate Jeb Bargfeldt

Diagnosed w/sarcoma in 2016 at Cisco College, now cancer-free Missed Junior College World Series while undergoing treatment

Played in 41 games freshman year at Wichita St. with 21 starts

6-2 • 195 • FR • Cutler Bay, Fla. • Westminster Christian

Could see time both in outfield and on the mound in first year Four-year letterwinner at Westminster Christian.

Helped lead team to 2015 state championship sophomore year

Served as team captain in 2017 and won team's slugger award

Batted .406 with .771 slugging percentage, was two-way player

Recorded 2.59 ERA with 24 strikeouts in 24.1 innings as pitcher

CanesBaseball

MiamiHurricanes

Recognized with first-team All-Dade honors senior year

H 2B 3B HR RBI

8 2 4 32

R

2018 MIAMI HURRICANES BASEBALL

3B

OF/INF

OF

OF

INF

28 • RAYMOND GIL

- 6-0• 215 FR Miami, Fla. Gulliver Prep
- Selected in 37th round of 2017 MLB Draft by Oakland
- Ranked #60 by Perfect Game in its top-400 freshmen rankings
- 4-year letterwinner at Gulliver Prep; led team to 2 district titles
- Played w/Team USA 14U, 15U & 17U teams and won silver medal
 Recognized with *Miami Herald* All-Dade honors senior year
- Finished high school career with .350 average, 13 HRs & 80 RBI
- Batted .432 in final year at Gulliver with seven homers & 28 RBI

10 • ROMY GONZALEZ

6-2 • 200 • JR • Miami, Fla. • American Senior

- Could start Opening Day in right field after spending '17 as INF
- UM's leading returning hitter in almost every offensive category
- One of just two Hurricanes to start all 58 games last season
- Had 11 home runs, 38 RBI and slugged .462 added 13 steals
 Summar hall at Orleans in Case Cod Learning ramed CC All Steal
- Summer ball at Orleans in Cape Cod League, named CC All-Star
 Reserve infielder on 2016 team as freshman that made it to CWS
- Reserve innerver on 2010 team as resiftman that made it to CWS
 Full name is Roman, goes by "Romy"; played 2 seasons of HS FB
- All-Dade selection by *Miami Herald* final three years of HS
- Batted. 420 w/ four home runs, 36 RBI senior year at American

GONZALEZ CAREER STATISTICS

YEAR	AVG	GP-GS	AB	R	Н	2B	3B	HR	RBI	SB-A
2017	.265	58-58	223	37	59	9	1	11	38	13-16
YEAR 2017 2016	.173	27-18	75	11	13	5	0	1	10	0-0
CAREER	.242	85-76	298	48	72	14	1	12	48	13-16

GONZALEZ CAREER HIGHS

At Bats: 6, vs. Georgia Tech, 5/23/2017 Runs: 3, vs. Manhattan, 3/5/2016 Hits: 3, twice (last vs. Wake Forest, 3/31/2017) RB: 3, twice (last at Virginia, 5/13/2017 [[]) Walks: 3, vs. Georgia Tech, 3/12/2017

51 • TONY JENKINS

- 6-0 190 FR Rockledge, Fla. Holy Trinity Episcopal
- Could start in OF on Opening Day; had RBI 2B in Alumni Game
- Stole 44 bases to break county record as a junior in 2016
- Batted .440 with four home runs during junior season
- Played club baseall during high school with Evoshield Canes
- Full name is Matey Antonio Jenkins, Jr. but goes by 'Tony'
- · Intends to major in School of Business has one brother, Yari

37 • KAM LANE

- 6-2 195 JR Eagle, Idaho Salt Lake C.C. Eagle
- Played first two collegiate seasons at Salt Lake Community
 304 with pipe HPc 19 2Pc and 72 PPI in two seasons w/Prui
- .304 with nine HRs, 18 2Bs and 72 RBI in two seasons w/Bruins
 Samia Wast Athlatic Conference all conference nick both waster
- Scenic West Athletic Conference all-conference pick both years
 Also lattered in featball wractling and backetball in high school
- Also lettered in football, wrestling and basketball in high school
 Has one brother, Kole, who plays baseball at College of Idaho
- наs one protner, које, who plays baseball at College of Idaho

13 • TYLER PAIGE

5-10 • 185 • FR • Miami, Fla. • Westminster Christian

- Four-year varsity letterwinner at Westminster Christian
- Batted .330 with four home runs and 25 RBI junior year
- Joined Hurrican

47 • MICHAEL PEREZ

- 6-1 210 R-SR Miami, Fla. Miami Killian Senior
- Saw action in 11 games and made two starts during junior year
- Made switch from pitcher to infield during middle of season
- Spent 2016 season at Miami-Dade College and 2014 at FIU
 3-year letterwinner at Killian named All-Dade senior year
- 3-year letterwinner at Killian named All-Dade senior year

PEREZ CAREER STATISTICS

 YEAR
 AVG
 GP-GS
 AB
 R
 H
 2B
 3B
 HR
 RBI
 SB-A

 2017
 .077
 10-2
 13
 0
 1
 0
 0
 1
 0-0

31 • ISAAC QUINONES

5-9 • 189 • FR • Pembroke Pines, Fla. • West Broward

- Three-year varsity letterwinner at West Broward High School
 - Honorable Mention all-county Sun Sentinel & Miami Herald in '17
 Batted .293 with one home run and 19 RBI in final HS season
- Batted .293 with one nome run and 19 RBI in final HS seaso
 Sister Decali graduated from Miami, also has a brother luor
- Sister Rosali graduated from Miami, also has a brother, Ivan

2 • DANNY REYES

- 6-2• 215 JR Miami Springs, Fla. Broward Mater Academy
- Expected to play in outfield and hit cleanup in middle of order
- Spent 2017 season at Broward College and 2016 at Florida
- Batted .269 in lone season with Gators with one homer, 11 RBI
- Selected in 39th round by Boston Red Sox in 2015 MLB Draft
 #20.05 matiently and #3 in Florida act of US hu Darfa at Care
- #38 OF nationally and #2 in Florida out of HS by Perfect Game

47 • JOE SPARBER

- 6-1 205 FR Lincroft, N.J. Christian Brothers Acad.
- Two-year varsity letterwinner at Christian Brothers Academy
- Helped lead team to state championship and 22-3 record in 2017
- Batted .300 in final year; missed juniro season w/broken finger
- Four-year varsity basketball letterwinner; intends to major in bio

21 • HUNTER TACKETT

- 6-3 186 SR Knoxville, Tenn. NW Fla. St. Auburn
- Saw action 35 games and made 30 starts in first season in 2017
- Batted .212 with three home runs and 17 RBI during junior year
- Had five multi-hit games and four multi-RBI games in 1st year
 Named 2016 Elorida, Junior College Player of the Year at NWESC
- Named 2016 Florida Junior College Player of the Year at NWFSC
- .434 with 10 home runs, 59 RBI and 21 stolen bases in 2016 Spent 2015 at Auburn: drafted in 36th round by MIL out of HS
- Spend 2015 at Augurn; drafted in Solin round by MIL out of HS
 Expected to compate for starting spat is suffield, also could DU
- Expected to compete for starting spot in outfield, also could DH

TACKETT CAREER STATISTICS

YEAR	AVG	GP-GS	AB	R	н	2B	3B	HR	RBI	SB-A
2017	.212	35-30	104	15	22	3	0	3	17	1-3

TACKETT CAREER HIGHS

At Bats: 6, vs. Georgia Tech, 5/23/2017 Runs: 3, at Boston College, 4/29/2017 Hits: 4, at Boston College, 4/29/2017 RBI: 4, vs. Georgia Tech, 5/23/2017 Walks: 1, nine times (last at Boston College, 4/29/2017) Steals: 1, vs. Rutgers, 2/18/2017

30 • ALEX TORAL

- 6-1 225 FR Davie, Fla. Archbishop McCarthy
- Four-year varsity letterwinner at Archbishop McCarthy
 Two-time Under Armour and Perfect Game All-American pick
- IWO-time Under Armour and Perfect Game All-American pick
 #2 overall prospect among college freshmen by Derfect Cam
- #2 overall prospect among college freshmen by Perfect Game
 Dapled No. 100 MLP Droft aligible programst by Pageball Amoria
- Ranked No. 199 MLB Draft-eligible prospect by *Baseball America* Ranked No. 198 MLB Draft prospect by MLB Pipeline (MLB.com)
- Honor roll student all four years of high school business major

16 • FREDDY ZAMORA

INF

OF

0F

1B

- 6-1 180 FR Miami, Fla. Miami Killian Senior
- Four-year varsity letterwinner at Miami Killian Senior
- Ranked #53 by Perfect Game in its top-400 freshmen rankings

INF

- Helped lead team to district title and GMAC title senior year
- Earned 2017 and 2016 first-team All-Dade from *Miami Herald* Batted .430 during junior season and batted .400 senior year
 - Father Freddy was a professional baseball player in Nicaragua

CanesBaseball

MiamiHurricanes



19	JEB BAR	GFELDT	SR	LHP	OWASSO, OKLA.	6-0, 175 LB.
		The Bargfeldt Profile		Favorite Pitch: Changeu	D	
		B/T: L/L		Favorite Sport (non-bas	eball): Football	
50		High School: Owasso		Favorite Movie: Lone Su	rvior	
19	4	Junior College: Cisco (TX)		Favorite Actor: Matt Dar	non	
	6	Other College: Wichita State		Favorite Music Type: Co	untry	
10		Career Record: 7-3		Favorite Athlete (non-b	aseball): Russell Wilson	
		Career ERA: 2.28		Favorite Baseball Playe	: Madison Bumgarner	
	7/			Major: Criminology / Mi	nors: Communications, History	

Junior (2017)...

Served as ace of pitching staff in first season, earning second-team All-ACC honors after dominant first campaign...Finished 7-3 with 2.28 ERA...Topped rotation in almost every statistical category, including wins (seven), starts (15), ERA (2.28), innings pitched (87.0) and fewest earned runs allowed (22)...Did not miss start in ACC play, finishing with 6-2 record and eye-popping 1.63 ERA across 10 ACC starts...Totaled 60.2 innings and allowed just 11 earned runs against conference competition...Held ACC opponents to .172 batting average...At conclusion of regular season, had second-lowest ERA of any pitcher in conference (2.20) and second-lowest in ACC play (1.63)...Allowed two earned runs or fewer in 13 of 15 starts...Went at least 5.0 innings in 14 of 16 starts...Picked up win in Miami debut, tossing 5.2 innings with five strikeouts in victory over Rutgers (Feb. 18)...Charged with loss despite allowing just two runs in 6.0 innings at Florida (Feb. 25)...Struck out six batters in 6.0 innings against Georgia Tech (March 11)...Struck out career-best 10 batters in 7.0 shutout innings in win over Wake Forest (April 1)...Did not allow any runs in stretch of three starts from April 1-14...Tossed 5.0 shutout innings in win over Duke (April 9) and 5.0 shutout in back end of doubleheader at Pittsburgh (April 14)...Went 8.0 shutout innings with six strikeouts to earn win over Boston College...Tossed first complete game by Hurricane hurler since 2015 with nine innings in Game 1 of doubleheader at Virginia (May 13)...Struck out six Cavaliers and allowed just three hits...Went 7.0 innings and allowed just one run in win over Virginia Tech (May 19)...Tossed 5.0 innings and allowed two earned runs but exited with no-decision in eventual win over Wake Forest at 2017 ACC Championship in Louisville, Ky.

Before Miami...

Helped lead Cisco College to Junior College World Series in 2016...Finished only season with Wranglers with 12-1 record...Pitched at Wichita State in 2015 and finished 3-4 in 12 starts...Recorded 4.45 ERA in 58.2 innings with Shockers.

High School/Prep...

Four-year letterwinner at Owasso...Helped lead team to 2013 state championship and perfect 36-0 record...Earned 2014 Rawlings Gold Glove...Named 2013 Louisville Slugger All-American.

Personal...

Parents are John and Barbara...Has one brother and one sister...Father played professional baseball in Chicago Cubs organization and is current head softball coach at Tulsa...Mother works for Oklahoma Heart Institute

YEAR	ERA	W-L	APP	IP	Н	R	ER	BB	SO	SV	B/AVG
2017	2.28	7-3	15	87.0	62	24	22	29	61	0	.198
CAREER	2.28	7-3	15	87.0	62	24	22	29	61	0	.198
RARGE			HIGHS								
				-	[1]						
Innings	: 9.0, at	Virgin	ia, 5/13	3/2017	[1]						
BARGFI Innings Hits: 7, \ Runs: 5,	: 9.0, at /s. Flori	Virgin da Stai	ia, 5/13 te, 4/2	3/2017 1/2017							
Innings Hits: 7, \	: 9.0, at /s. Flori , vs. Flo	Virgin da Stat rida St	ia, 5/13 te, 4/2 ate, 4/	3/2017 1/2017 21/2017	7	017					
Innings Hits: 7, \ Runs: 5,	: 9.0, at /s. Flori , vs. Flo Runs : 5	Virgin da Stat rida St i, vs. Fl	ia, 5/13 te, 4/2 ate, 4/ orida S	3/2017 1/2017 21/2013 State, 4	 7 /21/2						

		Ba	rgfe	<u>ldt l</u>	<u>n 2(</u>	<u>)17</u>			
DATE	OPPON.	W/L	IP	н	R	ER	BB	к	NP
2/18	Rutgers	W	5.2	5	2	1	2	5	86
2/25	@Florida	L	6.0	3	2	2	3	3	89
3/4	Dartmouth	ND	6.0	6	2	2	2	8	95
3/11	Ga Tech	MD	6.0	6	1	1	3	6	106
3/18	@NC State	ND	2.1	3	0	0	1	0	28
3/25	@UNC	L	5.0	2	4	3	5	2	75
4/1	Wake	W	7.0	3	0	0	1	10	101
4/9	Duke	W	5.0	6	0	0	2	3	101
4/14	@Pitt (2)	W	5.0	1	0	0	2	6	83
4/21	FSU	L	7.1	7	5	5	1	3	95
4/28	@BC	W	8.0	2	0	0	2	6	109
5/5	Bethune	ND	3.2	5	4	4	2	0	68
5/12	@Virginia (1)	W	9.0	3	1	1	1	6	107
5/19	VT (1)	W	7.0	4	1	1	1	1	90
5/26	Wake %	ND	5.0	6	2	2	1	2	98







0	GREG VEL	IZ SO	RHP	KEY WEST, FLA.	6-2, 205 LB.
	L	The Veliz Profile B/T: L/R		e Pitch: Fastball e Sport (non-baseball): Basketball	
F		High School: Key West / North Bro	ward Favorit	e Movie: Hands of Stone	
No.	And B	Career Record: 6-4	Favorite	e Actor: Will Ferrell	
	7	Career ERA: 3.38	Favorite	e Music: Rap	
1		*2015 UNDER ARMOUR ALL-AMER	RICA Favorite	e Athlete (non-baseball): Johnny Manziel	
			Favorite	e Baseball Player: Yordano Ventura	
	~ /		Major:	Pre-Medicine Track / Minors: Sports Admin	

True Freshman (2017)...

Saw action in 12 games and made 11 starts on mound in first season....Started 11 games in field – six at first base and five at designated hitter before switching to pitching only for second half of season...Finished season with 6-4 record and 3.38 ERA in 61.1 innings...Struck out 66 batters and walked 33...Held opponents to .166 average, lowest mark of any pitcher on staff...Also was lowest mark in the ACC...Ranked 14th in the ACC in ERA in first season...Allowed just 23 earned runs... Batted .108 with four hits, one triple and one RBI...Had first-career hit at Florida (Feb. 26)...Went 1-for-2 with one triple and one RBI at North Carolina (March 26)...Made mound debut at FAU (March 1), striking out five batters over 4.0 innings and allowing just two runs...Struck out seven batters in 5.1 innings, but picked up loss against FIU (March 7)...Earned first win of career with 5.0 shutout innings against Maine (March 15), posting six strikeouts and four walks...Picked up second win against FAU (March 22), striking out seven batters and allowing just one run...Went 6.1 innings at FGCU (March 29)...Struck out six batters across 5.1 innings in win over St. Thomas (April 15)...Made first start of weekend at Boston College (April 30), allowing four runs in 6.0 innings...Struck out six batters over 6.0 innings against Bethune-Cookman (May 7), allowing just one run to clinch series...Delivered best outing of career in final regular season start, striking out career-high 13 batters over career-long 8.0 innings to sweep doubleheader of Virginia Tech (May 19)...13 strikeouts were most by any Miami pitcher in any game in 2017...Tossed 2.1 scoreless innings of relief in ACC Championship game against Wake Forest (May 26).

High School/Prep...

Four-year baseball letterwinner...Ranked No. 304 Draft-eligible prospect by Baseball America...Ranked No. 127 player in high school class and No. 19 player in state of Florida by Perfect Game...2015 Under Armour All-America Game selection.

Personal...

Parents are Greg and Teri...Has two brothers, Eddie and Matthew, and two sisters, Ashley and Jordan...Undecided on intended major.

VELIZ CAREER STATISTICS

YEAR	ERA	W-L	APP	IP	Н	R	ER	BB	SO	SV	B/AVG .166
2017	3.38	6-4	12	61.1	36	23	23	33	66	0	.166
CAREE	R 3.38	6-4	12	61.1	36	23	23	33	66	0	.166

VELIZ CAREER HIGHS


Innings: 6.1, at FGCU, 3/29/2017 Hits: 6, at Virginia, 5/13/2017 [2] **Runs**: 7, at Virginia, 5/13/2017 [2] **Earned Runs**: 7, at Virginia, 5/13/2017 [2] Strikeouts: 7, twice (last vs. FAU, 3/22/2017) Walks: 7, vs. Wake Forest, 5/26/2017

			Veliz	: In 2	2017	2			
DATE	OPPON.	W/L	IP	н	R	ER	BB	к	NP
3/1	@FAU*	ND	4.0	5	2	2	2	5	79
3/7	FIU*	L	5.1	2	3	3	3	7	83
3/15	Maine*	W	5.0	1	0	0	4	6	99
3/22	FAU*	W	5.2	3	1	1	2	7	91
8/29	@FGCU*	L	6.1	3	1	1	3	4	101
1/5	St. Thomas*	W	5.1	5	2	2	1	6	93
1/12	FGCU*	ND	5.2	1	1	1	3	4	87
4/30	@BC*	L	6.0	4	4	4	3	3	107
5/7	Bethune*	W	6.0	2	1	1	2	6	96
5/13	@Virginia (2)*	L	1.2	6	7	7	3	1	52
5/19	VT (2)*	W	8.0	4	1	1	0	13	105
5/26	Wake %	W	2.1	0	0	0	7	4	64





14 **EVAN McKENDRY** SO RHP PEMBROKE PINES, FLA. 6-4. 220 LB



			• • • • • • • • • • • • • • • • • • • •
The McKendry Profile	Favorite Pitch: Slider		
B/T: R/R	Favorite Sport (non-baseball): Fo	otball	
High School: North Broward Prep	Favorite Movie: 22 Jump Street		
Career Record: 4-2	Favorite Actor: Kevin Hart		
Career ERA: 3.24	Favorite Band / Aritst: Drake		
	Favorite Athlete (non-baseball):	Mike White	
	Favorite Baseball Player: Jose Fer	nandez	
	Major: Business / Minor: Sports Ad	dministration	

True Freshman (2017)...

Made 18 appearances with seven starts in first season... Posted 4-2 record and 4.10 ERA in 63.2 innings... Compiled 64 strikeouts and held opponents to .236 average in impressive rookie campaign...63.2 innings and 64 strikeouts were third-most on team...Made career debut with 1.2 innings of relief against Rutgers (Feb. 19)...Picked up first win of career with scoreless inning of relief at FAU (March 1)...Totaled 5.0 shutout innings with six strikeouts and no walks in first start of career at FIU (March 8)...Went 7.0 innings, struck out six batters, surrendered two runs and earned second win of career in start against Maine (March 14)...Fanned six batters in 4.1 innings of relief against Wake Forest (April 2)...Threw 6.0 innings and allowed two earned runs with six strikeouts in win over FAU (April 19)...Delivered efficient outing vs. UCF (May 10), striking out seven batters in 6.0 innings, but picked up loss...Compiled career-high 10 strikeouts over career-long-tying 7.0 shutout innings vs. FGCU (May 16) in final midweek start of season...Allowed just two hits and two walks against Eagles...Started ACC Championship opener vs. Georgia Tech (May 23) in Louisville, Ky., and surrendered five runs with four strikeouts in first start against ACC competition.

High School/Prep...

Four-year varsity letterwinner...Ranked No. 236 player in high school class by Perfect Game...Finished senior season at North Broward Prep with 1.50 ERA and 74 strikeouts in 56.0 innings...Named to 2016 All-Broward First Team by Miami Herald...Recognized with first-team All-Broward 6A-2A honors by South Florida Sun Sentinel... Recorded 1.85 ERA with 66 strikeouts in 56.2 innings during junior year...2015 All-Broward second-team selection by Herald after junior season...2015 Honorable Mention All-Broward pick by Sentinel...Earned all-district recognition for final three years of high school.

Personal...

Parents are Dan and Veronica McKendry...Has one brother, Brendan, who plays baseball at Flagler College...Intends to major in School of Business...Father Dan played collegiate soccer, mother Veronica member of college swimming & diving team.

McKENDRY CAREER STATISTICS

YEAR	ERA	W-L	APP	IP	Н	R	ER	BB	SO	SV	B/AVG
2017	4.10	4-2	18	63.2	57	37	29	27	64	0	.236
Career	4.10	4-2	18	63.2	57	37	29	27	64	0	.236

McKENDRY CAREER HIGHS

Innings: 7.0 twice, (last vs. FGCU, 5/16/2017) Hits: 7, at FIU, 4/25/2017 Runs: 5 (2x), last vs. Georgia Tech, 5/23/2017 Earned Runs: 5, vs. Georgia Tech, 5/23/2017 Strikeouts: 10, vs. FGCU, 5/16/2017 Walks: 4, vs. Georgia Tech, 5/23/2017


		Mc	Kend	dry I	n 20	<u>017</u>			
DATE	OPPON.	W/L	IP	н	R	ER	BB	K	NP
2/19	Rutgers	ND	1.2	3	3	3	3	0	39
2/26	@Florida	ND	2.0	2	2	0	1	0	34
3/1	@FAU	W	1.0	1	0	0	1	0	17
3/8	@FIU*	ND	5.0	3	0	0	1	6	82
3/14	Maine*	W	7.0	5	3	2	2	6	99
3/18	@NCST	L	4.0	4	4	4	1	3	60
3/25	@UNC	ND	1.0	2	2	1	1	0	25
4/2	Wake	ND	4.1	3	3	3	0	6	63
4/8	Duke	ND	2.1	2	0	0	0	3	29
4/14	@Pitt (2)	ND	1.0	1	0	0	2	1	22
4/19	FAU*	W	6.0	4	2	2	1	6	78
4/25	@FIU*	ND	4.1	7	5	2	3	3	91
4/29	@BC	ND	2.1	1	1	0	1	3	42
5/5	Bethune	ND	3.1	2	1	1	2	3	56
5/10	UCF*	L	6.0	5	3	3	1	7	108
5/16	FGCU*	W	7.0	2	0	0	2	10	102
5/23	GT %*	ND	4.0	6	5	5	4	4	94
5/27	UNC%	ND	1.1	3	3	3	1	3	24







18 MICHAEL MEDIAVILLA SR LHP HIALEAH, FLA. 6-5, 225 LB.



The Mediavilla Profile	Favorite Pitch: Fastball
B/T: R/L	Favorite Sport (non-baseball): Football
High School: Mater Academy	Favorite Movie: Benchwarmers
Career Record: 18-9	Favorite Actor: The Rock
Career ERA: 3.41	Favorite Band: Zac Brown Band
*2017 PRESEASON ALL-AMERICA	Favorite Athlete (non-baseball): Tom Brady
*2016 RAWLINGS ALL-AMERICA	Favorite Baseball Player: Derek Jeter
*2016 ALL-ACC SECOND TEAM	Major: Sports Administration / Minors: Education

Junior (2017)...

Made 16 appearances with 12 starts...Posted 4-5 record with 4.45 ERA in 60.2 innings...Struck out 56 batters and allowed 40 walks...Made first start of season against Rutgers (Feb. 19) allowing three earned runs in 3.1 innings...Surrendered two earned runs in 5.0 innings against Dartmouth (March 5)...Picked up first win of season with career-best 11 strikeouts over 6.0 innings in rubber match against Georgia Tech (March 12)...Allowed two earned runs in 5.0 innings at NC State (March 19) to pick up win...Delivered impressive start at North Carolina (March 26) to earn win for third straight outing, tossing 6.1 innings and allowing just six hits and two runs...Clinched series at Pittsburgh (April 15), surrendering just one run over 5.2 innings...Exited with no decision, but struck out 10 batters over season-long 6.2 innings against Florida State (April 22)...Made final start of season against Bethune-Cookman (May 6)...Tossed scoreless inning of relief with two strikeouts against UCF (May 10)...Made two appearances in team's series at Virginia (May 13-14)...Did not allow any runs in 1.2 innings in ACC Championship finale against North Carolina (May 27) in Louisville, Ky.

Sophomore (2016)...

Recognized with second-team All-America honors from ABCA/Rawlings after shining in first season as membe of weekend rotation...Earned third-team All-ACC honors...Recorded 11-2 record and 3.40 ERA in 18 starts...Led all pitchers with 85 strikeouts in team-high 103.1 innings...Walked 43 batters...Held opponents to .233 average, lowest among weekend starters...Became Miami's first 11-game winner since 2008...Finished home regular season schedule with 7-0 record and 1.70 ERA in regular season...Tossed at least six innings in 12 of 18 starts, and went seven innings in five starts...Earned wins over six ranked teams in regular season...Struck out career-high nine batters in start at Virginia Tech (March 12)...Helped clinch first series victory over Florida State in Tallahassee since 2008 with six innings in Game 1 of doubleheader (May 21)...Allowed just two runs in six innings in start against Seminoles at ACC Championship in Durham, N.C. (May 28)...Exited with nodecision but tossed seven strong innings with six strikeouts against Long Beach State (June 4) in NCAA Coral Gables Regional start...Struck out seven batters in career-long 7.2 innings in NCAA Super Regional start vs. Boston College (June 10)...Started College World Series opener vs. Arizona (June 18), pitched five innings

True Freshman (2015)...

Served as team's top lefthanded reliever in first season and turned in dominant campaign...Recognized with Louisville Slugger Freshman All-America honors from Collegiate Baseball Newspaper...Recorded 1.94 ERA in team-leading 37 appearances (lowest among qualifying relievers), totaling 53 strikeouts in 41.2 innings...Held opponents to paltry .182 batting average and finished with 3-2 record...53 strikeouts were most among all relievers and fifth-most on staff...Struck out more than one batter in 13 of 37 appearances...Made career debut on Opening Day vs. Rutgers (Feb. 13), tossing 0.2 innings with one strikeout...Made two relief appearances in team's series at Florida (Feb. 20-22) with three strikeouts...Set career high with four strikeouts in 2.0 clean innings of relief at North Carolina (March 28)... Tossed 2.0 innings in back-to-back NCAA Coral Gables Super Regional games vs. VCU (June 5-6) and combined to strike out five batters...Saw action in all three games of team's run at College World Series, tossing 3.2 combined innings with three combined strikeouts.

High School/Prep...

Selected by Cincinnati Reds in 40th Round of 2014 MLB First-Year Player Draft...Ranked No. 240 national high school prospect by Perfect Game...Four-year letterwinner at Mater Academy...Helped lead Mater to 2014 state championship and back-to-back district championships...Finished career with 25-4 record and 237 strikeouts.

MEDIAVILLA CAREER STATISTICS

YEAR	ERA	W-L	APP	IP	Η	R	ER	BB	SO	SV	B/AVG
2017	4.45	4-5	16	60.2	62	45	30	40	56	0	.263
2016	3.40	11-2	18	103.1	88	42	39	43	85	0	.203 .233 .182
2015	1.94	3-2	37	41.2	26	13	9	19	53	0	.182
CAREE	R 3.41	18-9	71	205.2	176	100	78	102	194	0	.232

MEDIAVILLA CAREER HIGHS

Innings: 7.2, vs. Boston College, 6/10/2016 Hits: 9, vs. Georgia Tech, 3/12/2017 Runs: 8, at Duke, 4/16/2016 Earned Runs: 8, at Duke, 4/16/2016 Strikeouts: 11, vs. Georgia Tech, 3/12/2017 Walks: 5, twice (last vs. Duke, 4/10/2017)

	Mad			01			1.		
	Mea	lavili	<u>a In 2</u>	201	/ (St	arts	oniy	<u>D</u>	
DATE	OPPON.	W/L	IP	н	R	ER	BB	K	NP
2/19	Rutgers	L	3.1	4	6	3	2	2	88
2/26	@Florida	L	4.0	5	3	3	4	6	82
3/5	Dartmouth	L	5.0+	7	5	2	2	3	90
3/12	Ga Tech	W	6.0	9	4	4	0	11	106
3/19	@NC State	W	5.0	3	4	2	4	3	86
3/26	@UNC	W	6.1	6	2	2	2	2	97
4/2	Wake	L	3.2	5	3	2	3	3	83
4/10	Duke	ND	5.2	4	2	2	5	3	97
4/15	@Pitt	W	5.2	5	1	1	2	4	76
4/22	FSU	ND	6.2	3	3	3	4	10	118
4/29	@BC	ND	3.1	5	4	3	3	2	65
5/6	Bethune	L	2.2	5	5	1	3	3	71









2017 Miami Hurricanes Baseball Overall Statistics for Miami (FL) (as of May 28, 2017) (All games Sorted by Batting avg)



Record: 31-27 Home: 20-13 Away: 9-13 Neutral: 2-1 ACC: 16-13

	1		I								1									I I			
Player	avg	gp-gs	ab	r	h	2b	3b	hr	rbi	tb	slg%	bb	hp	SO	gdp	ob%	sf	sh	sb-att	ро	а	е	fld%
Carl Chester	.281	58-58	224	41	63	13	1	4	30	90	.402	24	7	21	3	.367	1	4	8-14	152	2	1	.994
Romy Gonzalez	.265	58-58	223	37	59	9	1	11	38	103	.462	27	1	58	4	.344	2	1	13-16	122	132	9	.966
Johnny Ruiz	.255	46-45	153	26	39	9	1	4	23	62	.405	41	0	59	3	.412	0	4	4-5	54	91	5	.967
Michael Burns	.247	54-48	182	24	45	8	2	4	32	69	.379	17	4	30	0	.322	2	4	3-8	90	2	4	.958
Nico Baldor	.239	34-14	67	4	16	3	0	0	3	19	.284	8	1	17	2	.325	1	2	0-0	24	1	1	.962
James Davison	.234	55-45	167	27	39	2	2	0	11	45	.269	18	9	49	2	.340	0	13	14-19	106	2	2	.982
Randy Batista	.213	35-25	94	18	20	3	0	1	15	26	.277	19	2	29	2	.357	0	4	0-2	23	21	3	.936
Hunter Tackett	.212	35-30	104	15	22	3	0	3	17	34	.327	13	6	31	1	.331	1	1	1-3	16	1	0	1.000
Christopher Barr	.210	52-45	143	18	30	7	1	0	14	39	.273	30	6	29	5	.369	0	7	0-1	370	26	4	.990
Edgar Michelangeli	.208	53-52	168	22	35	2	0	5	22	52	.310	29	3	54	2	.332	2	5	2-3	31	77	13	.893
Joe Gomez	.205	54-51	151	20	31	2	0	3	17	42	.278	20	10	36	3	.337	0	9	1-1	398	41	4	.991
Michael Amditis	.357	6-5	14	1	5	1	0	0	3	6	.429	2	0	2	0	.438	0	0	0-0	33	1	2	.944
Brandon Gali	.229	29-20	70	8	16	2	1	0	10	20	.286	4	1	16	1	.280	0	2	4-5	38	50	5	.946
Barry Buchowski	.121	19-9	33	3	4	1	0	0	1	5	.152	3	5	16	0	.293	0	0	1-1	8	1	0	1.000
Gregory Veliz	.108	15-11	37	1	4	0	1	0	1	6	.162	3	3	14	0	.233	0	0	0-0	39	10	4	.925
Michael Perez	.077	8-2	13	0	1	0	0	0	1	1	.077	1	0	3	0	.143	0	0	0-0	2	0	4	.333
Alex Sanchez	.000	14-4	14	3	0	0	0	0	2	0	.000	5	0	7	0	.250	1	0	1-1	24	1	0	1.000
Totals	.231	58	1857	268	429	65	10	35	240	619	.333	264	58	471	28	.343	10	56	52-79	1553	542	67	.969
Opponents	.235	58	1936	269	455	82	7	45	246	686	.354	238	48	463	30	.330	24	34	47-54	1537	614	62	.972

LOB - Team (441), Opp (459). DPs turned - Team (35), Opp (38). CI - Team (1), Gomez, J. 1, Opp (1).

(All games Sorted by Earned run avg)

Player	era	w-l	app gs	cg	sho	sv	ip	h	r	er	bb	so	2b	3b	hr l	b/avg	wp	hp	bk s	fa s	sha
Andrew Cabezas	2.15	5-3	35 0	0	0/3	3	62.2	52	24	15	23	80	8	1	2	.221	4	6	0	0	5
Jeb Bargfeldt	2.28	7-3	15 15	1	0/3	0	87.0	62	24	22	29	61	9	1	12	.198	1	4	0	1	2
Gregory Veliz	3.38	6-4	12 11	0	0/0	0	61.1	36	23	23	33	66	7	1	2	.166	4	10	0	1	1
Evan McKendry	4.10	4-2	18 7	0	0/1	0	63.2	57	37	29	27	64	11	0	9	.236	3	6	2	3	7
Michael Mediavilla	4.45	4-5	16 12	0	0/0	0	60.2	62	45	30	40	56	13	0	6	.263	9	3	3	5	7
Jesse Lepore	4.83	1-6	15 13	0	0/1	0	69.0	64	47	37	31	56	12	2	6	.251	6	10	1	4	6
						_															
Cooper Hammond	0.00	0-0	5 0	0	0/0	0	4.1	5	0	0	0	3	2	0	0	.278	0	0	0	0	0
Daniel Epstein	2.08	0-0	4 0	0	0/0	0	4.1	3	1	1	2	2	0	0	1	.176	0	1	0	0	0
Frankie Bartow	3.60	1-3	28 0	0	0/4	12	30.0	38	18	12	10	19	6	1	2	.306	2	1	0	3	1
Albert Maury Jr.	3.62	3-1	25 0	0	0/0	0	27.1	26	12	11	15	16	3	1	0	.274	3	3	0	6	4
Ryan Guerra	4.72	0-0	10 0	0	0/0	0	13.1	13	7	7	5	5	2	0	2	.265	0	1	0	1	0
Keven Pimentel	5.40	0-0	15 0	0	0/1	0	23.1	23	15	14	14	20	5	0	1	.256	4	2	0	0	1
Daniel Rivero	8.38	0-0	70	0	0/0	0	9.2	10	9	9	6	13	2	0	1	.263	3	1	0	0	0
Mason Studstill	18.00	0-0	1 0	0	0/0	0	1.0	1	2	2	1	2	0	0	1	.250	0	0	0	0	0
Michael Perez	99.00	0-0	20	0	0/0	0	0.0	3	5	5	2	0	2	0	0	1.000	0	0	0	0	0
Totals	3.77	31-27	58 58	1	4/4	15	517.2	455	269	217	238	463	82	7	45	.235	39	48	6	24	34
Opponents	4.11	27-31	58 58	1	6/5	10	512.1	429	268	234	264	471	65	10	35	.231	46	58	5	10	56

PB - Team (10), Gomez, J. 5, Sanchez, A. 2, Buchowski, B 2, Amditis, M. 1, Opp (9). Pickoffs - Team (8), Bargfeldt, J 3, Mediavilla 2, Lepore, J. 2, Cabezas, A. 1, Opp (6).







2017 Miami Hurricanes Baseball Conference statistics for Miami (FL) (as of May 20, 2017) (ACC games only Sorted by Batting avg)



Record: 16-13 Home: 9-5 Away: 7-8 ACC: 16-13

Player	avg	gp-gs	ab	r	h	2b	3b	hr	rbi	tb	slg%	bb	hp	so	gdp	ob%	sf	sh	sb-att	ро	а	е	fld%
Carl Chester	.325	29-29	117	24	38	13	0	1	20	54	.462	9	2	10	2	.380	1	3	5-6	80	0	0	1.000
Michael Burns	.293	27-25	92	13	27	5	1	3	23	43	.467	10	2	14	0	.371	1	4	0-2	53	1	2	.964
Johnny Ruiz	.273	21-20	66	14	18	3	0	3	14	30	.455	22	0	26	2	.455	0	3	1-1	35	53	3	.967
Romy Gonzalez	.261	29-29	115	14	30	2	1	4	16	46	.400	12	0	27	1	.326	2	0	6-8	60	58	6	.952
James Davison	.253	29-24	91	19	23	2	1	0	3	27	.297	9	5	25	0	.352	0	7	7-12	57	1	2	.967
Christopher Barr	.237	26-23	76	11	18	7	1	0	8	27	.355	11	2	15	4	.348	0	5	0-1	180	18	2	.990
Edgar Michelangeli	.222	24-24	81	9	18	0	0	4	13	30	.370	11	1	25	1	.319	1	3	0-0	20	30	6	.893
Joe Gomez	.221	29-29	77	9	17	1	0	2	9	24	.312	11	8	16	1	.375	0	7	1-1	209	17	1	.996
Randy Batista	.203	18-16	59	11	12	1	0	1	7	16	.271	8	2	18	1	.319	0	2	0-0	9	6	2	.882
Hunter Tackett	.267	15-12	45	11	12	2	0	2	10	20	.444	3	3	13	0	.353	0	1	0-1	2	0	0	1.000
Nico Baldor	.257	17-7	35	2	9	1	0	0	2	10	.286	3	0	7	2	.308	1	2	0-0	17	1	1	.947
Brandon Gali	.243	15-10	37	5	9	1	1	0	5	12	.324	2	1	11	0	.300	0	1	2-2	19	28	3	.940
Gregory Veliz	.158	8-5	19	1	3	0	1	0	1	5	.263	1	2	6	0	.273	0	0	0-0	4	2	2	.750
Barry Buchowski	.056	12-5	18	1	1	0	0	0	0	1	.056	2	4	11	0	.292	0	0	1-1	0	0	0	.000
Alex Sanchez	.000	9-2	12	0	0	0	0	0	1	0	.000	1	0	5	0	.071	1	0	0-0	13	0	0	1.000
Michael Perez	.000	6-1	9	0	0	0	0	0	0	0	.000	1	0	3	0	.100	0	0	0-0	0	0	2	.000
Totals	.248	29	949	144	235	38	6	20	132	345	.364	116	32	232	14	.347	7	38	23-35	774	253	33	.969
Opponents	.242	29	984	142	238	47	3	22	132	357	.363	113	22	219	13	.330	13	16	22-26	776	311	33	.971

LOB - Team (222), Opp (233). DPs turned - Team (15), Opp (18). CI - Team (1), Gomez, J. 1.

(ACC games only Sorted by Earned run avg)

Player	era	w-l	app gs	cg	sho	sv	ip	h	r	er	bb	so	2b	3b	hr	b/avg	wp	hp	bk s	fa :	sha
Jeb Bargfeldt	1.63	6-2	10 10	1	0/3	0	60.2	37	12	11	19	43	7	1	4	.172	1	1	0	1	2
Andrew Cabezas	2.48	2-3	18 0	0	0/2	1	32.2	31	14	9	9	38	6	0	2	.250	2	4	0	0	4
Michael Mediavilla	4.40	4-1	10 8	0	0/0	0	43.0	40	26	21	26	38	8	0	5	.245	4	2	1	2	6
Jesse Lepore	7.53	0-3	98	0	0/0	0	34.2	39	37	29	22	24	10	1	3	.283	6	7	1	3	2
Cooper Hammond	0.00	0-0	2 0	0	0/0	0	2.0	2	0	0	0	2	2	0	0	.250	0	0	0	0	0
Ryan Guerra	1.86	0-0	60	0	0/0	0	9.2	7	2	2	3	5	1	0	1	.206	0	0	0	1	0
Daniel Epstein	2.70	0-0	3 0	0	0/0	0	3.1	2	1	1	2	1	0	0	1	.154	0	1	0	0	0
Albert Maury Jr.	4.15	3-0	13 0	0	0/0	0	13.0	13	6	6	6	11	1	1	0	.277	1	1	0	4	0
Evan McKendry	4.80	0-1	60	0	0/1	0	15.0	14	10	8	5	16	4	0	3	.233	1	2	0	0	1
Daniel Rivero	5.40	0-0	3 0	0	0/0	0	5.0	6	3	3	2	4	1	0	0	.300	3	1	0	0	0
Frankie Bartow	5.54	0-1	12 0	0	0/3	7	13.0	19	8	8	4	10	3	0	1	.333	1	1	0	2	0
Gregory Veliz	6.89	1-2	33	0	0/0	0	15.2	14	12	12	6	17	1	0	1	.237	1	0	0	0	0
Keven Pimentel	8.71	0-0	8 0	0	0/1	0	10.1	14	11	10	9	10	3	0	1	.304	3	2	0	0	1
Totals	4.19	16-13	29 29	1	3/3	8	258.0	238	142	120	113	219	47	3	22	.242	23	22	2	13	16
Opponents	4.42	13-16	29 29	1	1/0	5	258.2	235	144	127	116	232	38	6	20	.248	21	32	1	7	38

PB - Team (2), Sanchez, A. 1, Gomez, J. 1, Opp (4). Pickoffs - Team (2), Lepore, J. 1, Mediavilla 1, Opp (4).









2017 Miami Hurricanes Baseball Game Results for Miami (FL) (as of Feb 15, 2018) (All games)



Date	Opponent		Score	Inns	Overall	ACC	Pitcher of record	Attend	Time
Feb 17, 2017	RUTGERS	W	3-0	9	1-0-0	0-0-0	Lepore, J. (W 1-0)	3135	2:29
Feb 18, 2017	RUTGERS	W	8-4	9	2-0-0	0-0-0	Bargfeldt, J (W 1-0)	3109	3:01
Feb 19, 2017	RUTGERS	L	6-17	9	2-1-0	0-0-0	Mediavilla (L 0-1)	2614	4:00
Feb 24, 2017	at #2 Florida	L	0-1	9	2-2-0	0-0-0	Lepore, J. (L 1-1)	5385	2:36
Feb 25, 2017	at #2 Florida	L	0-2	9	2-3-0	0-0-0	Bargfeldt, J (L 1-1)	6160	2:28
Feb 26, 2017	at #2 Florida	L	2-6	9	2-4-0	0-0-0	Mediavilla (L 0-2)	5262	2:43
03/01/17	at Florida Atlantic	w	5-2	9	3-4-0	0-0-0	McKendry, E. (W 1-0)	1729	3:31
Mar 03, 2017	DARTMOUTH	L	0-1	9	3-5-0	0-0-0	Lepore, J. (L 1-2)	2113	2:14
Mar 04, 2017	DARTMOUTH	w	3-2	9	4-5-0	0-0-0	Bartow, F. (W 1-0)	3088	2:50
Mar 05, 2017	DARTMOUTH	L	0-5	9	4-6-0	0-0-0	Mediavilla (L 0-3)	2627	2:41
Mar 07, 2017	FIU	L	1-12	9	4-7-0	0-0-0	Veliz, G. (L 0-1)	2440	2:58
Mar 08, 2017	at FIU	L	2-3	9	4-8-0	0-0-0	Bartow, F. (L 1-1)	1564	2:50
* Mar 10, 2017	#23 GEORGIA TECH	W	10-8	9	5-8-0	1-0-0	Maury Jr., A (W 1-0)	2546	3:18
* Mar 11, 2017	#23 GEORGIA TECH	L	5-7	(11)	5-9-0	1-1-0	Cabezas, A. (L 0-1)	2577	4:17
* Mar 12, 2017	#23 GEORGIA TECH	W	17-7	9	6-9-0	2-1-0	Mediavilla (W 1-3)	2957	3:23
Mar 14, 2017	MAINE	W	4-3	9	7-9-0	2-1-0	McKendry, E. (W 2-0)	2327	2:16
Mar 15, 2017	MAINE	W	7-2	9	8-9-0	2-1-0	Veliz, G. (W 1-1)	2431	3:02
	at NC State		3-5	9	8-10-0	2-1-0		2451	2:47
* Mar 17, 2017		L	2-5				Cabezas, A. (L 0-2)		
* Mar 18, 2017	at NC State	L		9	8-11-0	2-3-0	McKendry, E. (L 2-1)	2511	4:24
* Mar 19, 2017		W	7-5	9	9-11-0	3-3-0	Mediavilla (W 2-3)	2897	2:50
Mar 22, 2017	FLORIDA ATLANTIC	W	7-5	9	10-11-0	3-3-0	Veliz, G. (W 2-1)	2375	2:50
* Mar 24, 2017	at #8 North Carolina	L	2-7	9	10-12-0	3-4-0	Lepore, J. (L 1-3)	1063	3:08
* Mar 25, 2017	at #8 North Carolina	L	3-6	9	10-13-0	3-5-0	Bargfeldt, J (L 1-2)	2476	3:05
* Mar 26, 2017	at #8 North Carolina	W	6-2	9	11-13-0	4-5-0	Mediavilla (W 3-3)	1110	3:05
Mar 29, 2017	at #9 FGCU	L	0-3	9	11-14-0	4-5-0	Veliz, G. (L 2-2)	2074	2:26
* Mar 31, 2017	WAKE FOREST	L	1-2	9	11-15-0	4-6-0	Lepore, J. (L 1-4)	2844	2:56
* Apr 01, 2017	WAKE FOREST	W	5-1	9	12-15-0	5-6-0	Bargfeldt, J (W 2-2)	2880	2:52
* Apr 02, 2017	WAKE FOREST	L	0-9	9	12-16-0	5-7-0	Mediavilla (L 3-4)	2431	2:31
Apr 05, 2017	ST. THOMAS	W	14-2	9	13-16-0	5-7-0	Veliz, G. (W 3-2)	2446	3:24
* Apr 08, 2017	DUKE	W	9-7	9	14-16-0	6-7-0	Maury Jr., A (W 2-0)	2839	2:53
* Apr 09, 2017	DUKE	W	7-0	9	15-16-0	7-7-0	Bargfeldt, J (W 3-2)	2772	3:20
* Apr 10, 2017	DUKE	L	2-5	(10)	15-17-0	7-8-0	Bartow, F. (L 1-2)	2458	3:19
Apr 12, 2017	FGCU	L	4-5	9	15-18-0	7-8-0	Maury Jr., A (L 2-1)	2474	4:35
* Apr 14, 2017	at Pittsburgh-1	L	3-10	9	15-19-0	7-9-0	Lepore, J. (L 1-5)	338	3:21
* Apr 14, 2017	at Pittsburgh-2	W	1-0	9	16-19-0	8-9-0	Bargfeldt, J (W 4-2)	737	2:50
* Apr 15, 2017	at Pittsburgh	W	5-3	9	17-19-0	9-9-0	Mediavilla (W 4-4)	817	2:57
Apr 19, 2017	FLORIDA ATLANTIC	W	8-2	9	18-19-0	9-9-0	McKendry, E. (W 3-1)	2335	2:46
* Apr 21, 2017	FLORIDA STATE	L	3-6	9	18-20-0	9-10-0	Bargfeldt, J (L 4-3)	3523	3:20
* Apr 22, 2017	FLORIDA STATE	W	5-4	(10)	19-20-0	10-10-0	Cabezas, A. (W 1-2)	4999	3:19
Apr 25, 2017	at FIU	W	8-7	9	20-20-0	10-10-0	Cabezas, A. (W 2-2)	1658	3:47
Apr 26, 2017	FIU	L	4-5	9	20-21-0	10-10-0	Bartow, F. (L 1-3)	2493	3:27
* Apr 28, 2017	at Boston College	W	3-0	9	21-21-0	11-10-0	Bargfeldt, J (W 5-3)	652	2:40
* Apr 29, 2017	at Boston College	W	14-5	9	22-21-0	12-10-0	Cabezas, A. (W 3-2)	1061	3:31
* Apr 30, 2017	at Boston College	L	2-9	9	22-22-0		Veliz, G. (L 3-3)	527	2:49
May 05, 2017	BETHUNE-COOKMAN	W	6-5	9	23-22-0		Cabezas, A. (W 4-2)	2372	3:05
May 06, 2017	BETHUNE-COOKMAN	L	3-7	9	23-23-0		Mediavilla (L 4-5)	2587	3:15
May 07, 2017	BETHUNE-COOKMAN	W	7-1	9	24-23-0		Veliz, G. (W 4-3)	2433	3:23
May 10, 2017	UCF	L	2-5	9	24-24-0	12-11-0		2416	3:24
* May 13, 2017	at #10 Virginia-1	w	5-1	9	25-24-0		Bargfeldt, J (W 6-3)	3669	2:39
* May 13, 2017	at #10 Virginia-2	L	6-13	9	25-25-0		Veliz, G. (L 4-4)	4129	3:52
* May 14, 2017	at #10 Virginia	L	4-7	9	25-26-0		Cabezas, A. (L 4-3)	4211	3:27
May 16, 2017	FGCU	W	5-1	9	26-26-0		McKendry, E. (W 4-2)	2215	2:24
* May 19, 2017	VIRGINIA TECH-1	W	4-2	9	27-26-0	14-13-0		-	2:44
* May 19, 2017	VIRGINIA TECH-2	W	3-1	9	28-26-0		Veliz, G. (W 5-4)	2737	2:26
* May 20, 2017	VIRGINIA TECH	W	7-5	(10)	29-26-0	16-13-0		3039	3:40
May 23, 2017	vs Georgia Tech		6-5	(13)	30-26-0	16-13-0	, , , ,	2739	4:19
May 26, 2017	vs #12 Wake Forest	w	5-2	9	31-26-0		Veliz, G. (W 6-4)	2739	3:25
May 20, 2017 May 27, 2017	vs #2 North Carolina		4-12	9	31-20-0	16-13-0		4926	3:23
may 27, 2017		L	7-12	2	51-21-0	10-13-0	Lepore, J. (L 1-0)	7720	5.24

* = Conference game

() extra inning game









2017 Miami Hurricanes Baseball Games Summary for Miami (FL) (as of Feb 15, 2018) (All games)



Score by innings Miami (FL) Opponents	1 29 17	2 27 37	3 47 24	4 22 37	5 29 28	6 19 37	7 31 33	8 34 27	9 23 21	EX 7 8	т	otal 268 269
Confi Non-Confi Home Away Neuti	Overal erence game game ral site game game starte	ll e e s s e s s r	31-2 16-1 15-1 20-1 9-1 2- 14-1 17-1 9- 22-2	3 4 3 1 2 5 3				 Afte Afte	t t t t t	eadin railin tie eadin railin railin railin tie		22-4 6-22 3-1 23-1 3-24 5-2 24-1 1-23 6-3
1-Run 2-Run 5+Run Extra i	game game game nning	s s s s	7- 8- 7- 3-	6 3 9 2				. 2+	hon hom	ne ru e rur	in IS	10-23 15-2 6-2
Scoring 0-	utout: 2 run:	s	4- 1-1	5		Ор		ent 0 1	hon		n	16-13 8-9 7-5
3- 6- 10	9 run: + run:	S S	13-1 13- 4-	2					1	erroi erroi erroi	or	14-9 12-3 5-15
Opponent 0- 3- 6- 10	-5 run: -9 run:	s s	17- 10- 4- 0-	9 9				o. mao	1	. erro	or	10-13 8-7 13-7
Scored in 1st Opp. scored Score Opp. score	l in 1s es firs	t	11- 4- 21- 10-1	8 9				ut-hii hit by Hi	opp		nt	20-6 7-19 4-2
	ores: 2)-7	3 4-5	2 2-	1 -4	5 7-1	6 3-	5 •2	7 6-0		3 -0	9 1-0	10+ 4-0
	it sco 2 3-2	res: 3 2-2	2 2-	↓ •0	5 6-7	6 0-	5 -3	7 3-4		3 -0	9 0-2	10+ 0-5
	after: 3 1-5	4	22 22		6 22-4	7 23		8 24-1				
Record when trailing a Inn. 1 2 W-L 3-7 5-15 4-	3	4 4-19	5-1		6 6-22	7 3-2	, 24	8 1-23				
Record when tied afte Inn. 1 2 W-L 17-15 11-7 6	3	4 4-3		5 •2	6 3-1		, ·2	8 6-3				
Current losing streak: 1 Longest winning streak: Longest losing streak: 4												
Home attendance : 866 Away attendance : 6019 Total attendance: 14679	58(2	25 da	ites a	avg =	- 24	'07) 06) 75)						







2018 Miami Hurricanes Baseball Miscellaneous Stats for Miami (FL) (as of Feb 15, 2018) (All games)



Multiple Hit Games	2	3	4	5+	Total
Carl Chester	15	1	1	-	17
Romy Gonzalez	14	1	-	-	15
James Davison	8	3	-	-	11
Michael Burns	9	2	-	-	11
Johnny Ruiz	8	1	-	-	9
Edgar Michelangeli	9	-	-	-	9
Joe Gomez	7	-	-	-	7
Christopher Barr	5	-	-	-	5
Hunter Tackett	4	-	1	-	5
Brandon Gali	3	-	-	-	3
Randy Batista	3	-	-	-	3
Nico Baldor	2	-	-	-	2
Michael Amditis	-	1	-	-	1
TEAM	87	9	2	0	98

Multiple RBI Games	2	3	4	5+	Total
Romy Gonzalez	8	3	-	-	11
Carl Chester	6	1	1	-	8
Johnny Ruiz	4	1	1	-	6
Randy Batista	4	1	-	-	5
Edgar Michelangeli	3	2	-	-	5
Michael Burns	1	2	1	1	5
Hunter Tackett	2	1	1	-	4
Joe Gomez	2	1	-	-	3
Christopher Barr	-	2	-	-	2
Michael Amditis	-	1	-	-	1
James Davison	1	-	-	-	1
Brandon Gali	1	-	-	-	1
TEAM	32	15	4	1	52

Hitting Streaks	Longest	Current
Carl Chester	10	1
Christopher Barr	8	-
Romy Gonzalez	8	7
Randy Batista	7	-
Johnny Ruiz	6	4
Joe Gomez	6	-
Edgar Michelangeli	5	4
Michael Burns	4	3
Brandon Gali	4	1
James Davison	4	-
Nico Baldor	3	-
Hunter Tackett	2	-
Michael Amditis	2	2
Gregory Veliz	1	-
Barry Buchowski	1	-
Michael Perez	1	-

Reached Base Streaks	Longest	Current
Joe Gomez	21	-
Christopher Barr	21	7
Johnny Ruiz	21	4
Randy Batista	20	1
Carl Chester	17	17
Romy Gonzalez	14	14
Michael Burns	10	6
Hunter Tackett	8	-
James Davison	8	-
Nico Baldor	7	-
Edgar Michelangeli	6	4
Brandon Gali	6	1
Barry Buchowski	5	-
Gregory Veliz	5	-
Michael Perez	2	-
Alex Sanchez	2	-
Michael Amditis	2	2





Date ibb Opponent rhi hr th bb hbp sac gdp lob sb nc Feb 17 RUTGERS Δ RUTGERS .197 Feb 18 Feb 19 RUTGERS .211 .176 Feb 24 at Florida Feb 25 at Florida Feb 26 at Florida .173 03/01/17 at Florida Atlantic .181 Mar 03 DARTMOUTH .168 DARTMOUTH Mar 04 .179 Mar 05 DARTMOUTH Mar 07 FIU .178 Mar 08 at FIU .172 *Mar 10 GEORGIA TECH .184 *Mar 11 **GEORGIA TECH** .194 *Mar 12 GEORGIA TECH Λ Q Λ Δ Mar 14 MAINE MAINE Mar 15 *Mar 17 at NC State at NC State *Mar 18 at NC State *Mar 19 FLORIDA ATLANTIC Mar 22 .210 .208 *Mar 24 at North Carolina *Mar 25 at North Carolina .212 *Mar 26 at North Carolina Mar 29 at FGCU *Mar 31 WAKE FOREST *Apr 01 WAKE FOREST *Apr 02 WAKE FOREST ST. THOMAS Apr 05 *Apr 08 DUKE *Apr 09 DUKE .210 DUKF *Apr 10 Apr 12 FGCU .211 *Apr 14 at Pittsburgh .213 at Pittsburgh .211 *Apr 14 Λ at Pittsburgh .214 *Apr 15 FLORIDA ATLANTIC Apr 19 *Apr 21 FLORIDA STATE .212 *Apr 22 FLORIDA STATE Apr 25 at FIU .214 Apr 26 FIU at Boston College .215 *Apr 28 *Apr 29 at Boston College .221 *Apr 30 at Boston College BETHUNE-COŎKMAN May 05 Λ a **BETHUNE-COOKMAN** May 06 **BETHUNE-COOKMAN** May 07 May 10 UCF .223 at Virginia *May 13 .224 *May 13 at Virginia *May 14 at Virginia FGCU May 16 **VIRGINIA TECH** *May 19 .227 **VIRGINIA TECH** *May 19 .229 *May 20 VIRGINIA TECH a May 23 vs Georgia Tech .230 May 26 .230 vs Wake Forest Δ May 27 vs North Carolina .231 Totals

2017 Miami Hurricanes Baseball Team Game-by-Game for Miami (FL) (as of Feb 15, 2018) **Batting (All games)**

CanesBaseball MiamiHurricanes



2017 Miami Hurricanes Baseball Team Game-by-Game for Miami (FL) (as of Feb 15, 2018) Pitching (All games)

Date	Opponent	ai	h	r	er	bb	SO	2b	3b	hr	wp	bk	hbp	dp	ibb	score	W-l	SV	era
Feb 17	RUTGERS	9.0	3	0	0	1	9	0	0	0	1	0	0	1	0	3-0	1-0	1	0.00
Feb 18	RUTGERS	9.0	9	4	3	3	7	Ŏ	Õ	2	Ó	Õ	1	2	Õ	8-4	2-0	1	1.50
Feb 19	RUTGERS	9.0	16	17	14	9	4	5	Õ	1	Õ	1	Ó	2	1	6-17	2-1	1	5.67
Feb 24	at Florida	8.0	8	1	1	3	8	Ő	1	Ó	Ő	Ó	1	1	Ó	0-1	2-2	1	4.63
Feb 25		8.0	3	2	2	4	6	1	Ó		0	0	0	1	0	0-1	2-2	1	4.03
	at Florida									2					-				
Feb 26	at Florida	8.0	9	6	4	7	7	3	0	0	1	0	0	1	0	2-6	2-4	1	4.24
03/01/17	at Florida Atlantic	9.0	7	2	2	4	6	2	0	0	0	0	2	1	0	5-2	3-4	2	3.90
Mar 03	DARTMOUTH	9.0	5	1	1	4	7	2	1	0	0	0	1	2	1	0-1	3-5	2	3.52
Mar 04	DARTMOUTH	9.0	6	2	2	4	10	0	0	2	0	0	1	2	0	3-2	4-5	2	3.35
Mar 05	DARTMOUTH	9.0	7	5	2	4	6	0	0	1	2	1	0	0	0	0-5	4-6	2	3.21
Mar 07	FIU	9.0	12	12	12	6	11	3	0	2	0	0	3	0	0	1-12	4-7	2	4.03
Mar 08	at FIU	8.2	6	3	2	3	9	1	0	0	0	0	0	0	1	2-3	4-8	2	3.87
*Mar 10	GEORGIA TECH	9.0	12	8	8	3	10	3	0	1	1	1	1	0	0	10-8	5-8	3	4.20
*Mar 11	GEORGIA TECH	11.0	12	7	5	5	12	4	Ő	Ó	Ó	Ó	1	Õ	1	5-7	5-9	3	4.19
*Mar 12	GEORGIA TECH	9.0	12	7	7	2	15	4	Õ	4	1	Õ	Ó	Õ	0	17-7	6-9	3	4.38
Mar 14	MAINE	9.0	8	3	2	2	9	1	ŏ	1	Ó	ŏ	2	ŏ	ŏ	4-3	7-9	4	4.23
Mar 15	MAINE	9.0	7	2	2	4	10	1	0	Ó	1	0	2	0	0	7-2	8-9	5	4.09
								1	0				0	0	-				
*Mar 17	at NC State	8.0	9	5	5	4	9	4		0	3	0			0	3-5	8-10	5	4.17
*Mar 18	at NC State	8.0	10	5	5	2	4	2	1	0	1	0	0	1	0	2-5	8-11	5	4.24
*Mar 19	at NC State	9.0	5	5	3	4	6	1	0	1	0	0	1	1	0	7-5	9-11	6	4.18
Mar 22	FLORIDA ATLANTIC	9.0	6	5	5	4	9	1	0	2	0	0	3	0	0	7-5	10-11	6	4.22
*Mar 24	at North Carolina	8.0	10	7	6	8	2	0	0	0	0	0	2	0	0	2-7	10-12	6	4.32
*Mar 25	at North Carolina	8.0	4	6	4	6	2	1	1	2	0	0	1	0	0	3-6	10-13	6	4.33
*Mar 26	at North Carolina	9.0	11	2	2	2	3	0	0	0	0	0	1	1	0	6-2	11-13	7	4.23
Mar 29	at FGCU	8.0	6	3	3	4	6	1	0	0	0	0	0	0	0	0-3	11-14	7	4.20
*Mar 31	WAKE FOREST	9.0	2	2	2	6	10	0	0	0	1	0	1	2	0	1-2	11-15	7	4.11
*Apr 01	WAKE FOREST	9.0	7	1	1	3	10	1	0	0	1	0	0	1	Ó	5-1	12-15	7	3.99
*Apr 02	WAKE FOREST	9.0	11	9	8	4	9	1	Õ	4	2	Õ	1	Ó	Õ	0-9	12-16	7	4.14
Apr 05	ST. THOMAS	9.0	5	2	2	2	12	2	1	Ö	0	Õ	0	Õ	Õ	14-2	13-16	7	4.06
*Apr 08	DUKE	9.0	8	7	7	2	8	4	Ó	1	4	ŏ	2	ŏ	ŏ	9-7	14-16	7	4.16
*Apr 09	DUKE	9.0	8	0	0	4	7	0	0	Ó	0	0	0	1	0	7-0	15-16	7	4.03
*Apr 10	DUKE	10.0	11	5		6	12	2	0	0	0	0	1	Ó	0	2-5	15-17	7	4.03
Apr 10					5								1	1					
Apr 12	FGCU	9.0	4	5	2	6	6	0	0	0	1	0			0	4-5	15-18	7	3.98
*Apr 14	at Pittsburgh	8.0	12	10	5	6	7	2	1	0	2	0	1	1	0	3-10	15-19	7	4.02
*Apr 14	at Pittsburgh	9.0	2	0	0	4	9	0	0	0	1	0	0	0	0	1-0	16-19	8	3.91
*Apr 15	at Pittsburgh	9.0	12	3	3	2	5	2	0	0	0	1	1	2	0	5-3	17-19	9	3.88
Apr 19	FLORIDA ATLANTIC	9.0	5	2	2	3	7	0	0	1	1	0	0	1	0	8-2	18-19	9	3.83
*Apr 21	FLORIDA STATE	9.0	10	6	6	2	6	2	0	1	0	0	2	1	0	3-6	18-20	9	3.89
*Apr 22	FLORIDA STATE	10.0	5	4	4	4	14	0	0	2	1	0	0	1	0	5-4	19-20	9	3.88
Apr 25	at FIU	9.0	10	7	4	4	6	2	0	0	0	1	2	0	0	8-7	20-20	10	3.88
Apr 26	FIU	9.0	8	5	2	4	10	1	0	1	1	0	1	1	0	4-5	20-21	10	3.84
*Apr 28	at Boston College	9.0	3	0	0	2	7	0	0	0	0	0	0	0	0	3-0	21-21	11	3.74
*Apr 29	at Boston College	9.0	11	5	3	4	8	3	0	0	1	0	0	0	0	14-5	22-21	11	3.73
*Apr 30	at Boston College	8.0	9	9	8	4	3	1	0	1	1	Ó	1	1	0	2-9	22-22	11	3.83
May 05	BETHUNE-COOKMAN	9.0	8	5	5	5	5	1	Õ	2	0	Õ	Ó	O	Õ	6-5	23-22	12	3.86
May 06	BETHUNE-COOKMAN	9.0	12	7	3	4	9	1	Ő	1	1	ŏ	Ő	1	Ő	3-7	23-23	12	3.84
May 07	BETHUNE-COOKMAN	9.0	6	1	1	3	10	1	ŏ	Ö	2	ŏ	2	2	Õ	7-1	24-23	12	3.78
May 10	UCF	9.0		5	5	2	12	2	0	2	1	Ő	1	Ő	Ő	2-5	24-23	12	3.81
*May 13	at Virginia	9.0	9 3	1	1	1	6	1	0	1	0	0	0	0	0	2-3 5-1	25-24	12	3.75
			10	10				0		1		0	1	1		6-13	25-24	12	3.94
*May 13	at Virginia	8.0	10	13	13	12	5		0		2		1		0				
*May 14	at Virginia	8.0	8	7	2	6	4	0	0	1	0	0	1	0	0	4-7	25-26	12	3.91
May 16	FGCU	9.0	3	1	0	2	11	0	0	0	0	0	1	0	0	5-1	26-26	12	3.84
*May 19	VIRGINIA TECH	9.0	6	2	1	1	2	1	0	1	0	0	1	1	0	4-2	27-26	13	3.78
*May 19	VIRGINIA TECH	9.0	5	1	1	1	14	2	0	0	1	0	0	0	0	3-1	28-26	14	3.73
*May 20	VIRGINIA TECH	10.0	10	5	5	3	10	6	0	1	0	0	2	0	1	7-5	29-26	14	3.75
May 23	vs Georgia Tech	13.0	10	5	5	6	15	1	0	0	1	1	0	0	0	6-5	30-26	14	3.74
May 26	vs Wake Forest	9.0	8	2	2	10	8	0	0	2	0	0	1	0	0	5-2	31-26	15	3.71
May 27	vs North Carolina	8.0	11	12	7	8	9	3	1	1	3	0	1	1	1	4-12	31-27	15	3.77
Totals		517.2	455	269	217	238	463	82	7	45	39	6	48	35	6	268-269	31-27	15	3.77







2017 Miami Hurricanes Baseball Rutgers at #17 Miami (FL)

Feb 17, 2017 at Coral Gables, Fla. (Mark Light Field)



Rutgers 0 (0-1)

Miami (FL) 3 (1-0)

Player	ab	r	h	rbi	bb	so	ро	а	lob
Carter, Mike 1b	4	0	1	0	0	0	8	0	0
Harris, Jawuan cf	2	0	0	0	1	0	1	0	0
Marcinczyk, Tom rf	3	0	0	0	0	1	2	0	0
Matera, Nick c	3	0	0	0	0	3	10	0	1
Freeman, Milo 3b	3	0	1	0	0	0	0	3	1
Bowerbank, Luke If	3	0	1	0	0	0	0	0	0
Sclafani, Carmen dh	3	0	0	0	0	1	0	0	0
Rosa, Gaby ss	2	0	0	0	0	2	1	3	0
Campbell, Christian ph/2b	1	0	0	0	0	1	0	1	0
Welsh, Kevin 2b/ss	3	0	0	0	0	1	2	2	0
O'Reilly, John p	0	0	0	0	0	0	0	0	0
Herrmann, Max p	0	0	0	0	0	0	0	0	0
Totals	27	0	3	0	1	9	24	9	2

Player	ab	r	h	rbi	bb	so	ро	а	lob
Carl Chester cf	4	0	0	0	0	1	2	0	3
Michael Burns rf	3	0	0	0	1	1	1	0	0
Johnny Ruiz dh	4	1	1	0	0	0	0	0	0
Edgar Michelangeli 3b	3	1	0	0	1	2	0	1	0
Romy Gonzalez 2b	4	1	1	2	0	2	2	4	1
Gregory Veliz 1b	3	0	0	0	0	1	5	0	0
Christopher Barr 1b	1	0	0	0	0	0	4	0	1
Michael Amditis c	3	0	0	0	0	1	9	0	0
Hunter Tackett If	2	0	0	0	1	1	2	0	0
James Davison If	0	0	0	0	0	0	0	0	0
Brandon Gali ss	3	0	2	0	0	0	2	1	1
Jesse Lepore p	0	0	0	0	0	0	0	1	0
Andrew Cabezas p	0	0	0	0	0	0	0	1	0
Frankie Bartow p	0	0	0	0	0	0	0	0	0
Totals	30	3	4	2	3	9	27	8	6

Score by Innings	1	2	3	4	5	6	7	8	9	R	Н	E
Rutgers	0	0	0	0	0	0	0	0	0	0	3	3
Miami (FL)	0	2	0	0	0	0	0	1	Х	3	4	0

E - Rosa 2; Campbell. DP - Rutgers 1; Miami 1. LOB - Rutgers 2; Miami 6. 2B - Gali, B.. HR - Gonzalez, R.. SH - Harris. SB - Harris.

Rutgers	ip	h	r	er	bb	so	ab	bf	n	<u>p</u>	Miami (FL)	ip	h	r	er	bb	so	ab	bf	ı
O'Reilly, John	7.0	3	2	2	3	7	25	28	10	2	Jesse Lepore	6.0	2	0	0	0	7	18	19	8
Herrmann, Max	1.0	1	1	0	0	2	5	5	2	5	Andrew Cabezas	2.0	1	0	0	1	2	6	7	3
											Frankie Bartow	1.0	0	0	0	0	0	3	3	1

Win - Lepore, J. (1-0). Loss - O'Reilly (0-1). Save - Bartow, F. (1). WP - O'Reilly 2; Cabezas, A.. Pitches/strikes: O'Reilly 102/61; Herrmann 25/15; Lepore, J. 84/56; Cabezas, A. 33/18; Bartow, F. 14/9.

Umpires - HP: Rob Healey 1B: Travis Carlson 2B: Adam Beck 3B: Ryan Additon Start: 7:00 p.m Time: 2:29 Attendance: 3135







2017 Miami Hurricanes Baseball Rutgers at #17 Miami (FL)

Feb 18, 2017 at Coral Gables, Fla. (Alex Rodriguez Park)



Rutgers 4 (0-2)

Miami (FL) 8 (2-0)

Player	i	ab	r	h	rbi	b	b	so	ро	а	lob		Playe	er				
Harris, Jawuan cf		5	2	3	3		0	2	3	0	0		Carl	Che	ster cf			
Carter, Mike If		5	1	1	0		0	0	1	0	1		Nico	Nico Baldor r				
Campbell, Christian 1b		4	0	2	1		0	2	13	0	0		Micha	ael E	Burns rf,			
Marcinczyk, Tom rf		4	0	1	0		0	1	1	1	0		John	ny R	luiz dh			
Folinusz, Chris c		2	0	0	0		2	0	4	1	0		Edga	r Mi	chelang			
Walker, Kyle 3b		4	0	1	0		0	0	2	1	3		Rom	y Go	nzalez i			
Sclafani, Carmen dh		2	0	1	0		0	0	0	0	1		Greg	ory	Veliz 1b			
Bowerbank, Luke ph		0	1	0	0		1	0	0	0	0		Chr	isto	pher Ba			
Rosa, Gaby ss		3	0	0	0		0	0	0	1	2		Hunt	er T	ackett lf			
Freeman, Milo ph		1	0	0	0		0	1	0	0	0		Jam	nes l	Davison			
Welsh, Kevin 2b		4	0	0	0		0	1	0	6	0		Joe G	Som	ez c			
Brito, Serafino p		0	0	0	0		0	0	0	3	0		Bran	don	Gali ss			
Scafidi, Dante p		0	0	0	0		0	0	0	1	0		Jeb E	Barg	feldt p			
Fleming, Ryan p		0	0	0	0		0	0	0	0	0		Albe	ert N	laury Jr			
Gerace, Kyle p		0	0	0	0		0	0	0	0	0		Mas	son :	Studstill			
Totals	3	34	4	9	4		3	7	24	14	7		Total	s				
Score by Innings	1	2	3		4	5	6		7	8	9	R	н	Ε				
Rutgers	0	0	2		0	0	0		0	0	2	4	9	0				
Miami (FL)	0	0	3		0	0	1		2	2	Х	8	8	1				

Player	ab	r	h	rbi	bb	so	ро	а	lob
Carl Chester cf	3	2	1	0	1	0	1	0	0
Nico Baldor rf	0	0	0	0	0	0	0	0	0
Michael Burns rf/lf	4	0	2	3	0	0	3	0	0
Johnny Ruiz dh	3	1	0	1	1	0	0	0	0
Edgar Michelangeli 3b	4	1	1	0	0	0	0	0	1
Romy Gonzalez 2b	4	1	2	2	0	1	5	4	0
Gregory Veliz 1b	3	0	0	0	0	2	4	0	1
Christopher Barr 1b	1	0	0	1	0	0	3	0	0
Hunter Tackett If	3	1	1	0	0	0	1	0	0
James Davison lf/cf	0	0	0	0	1	0	1	0	0
Joe Gomez c	4	0	0	0	0	2	7	0	1
Brandon Gali ss	2	2	1	1	1	0	2	5	0
Jeb Bargfeldt p	0	0	0	0	0	0	0	0	0
Albert Maury Jr. p	0	0	0	0	0	0	0	1	0
Mason Studstill p	0	0	0	0	0	0	0	0	0
Totals	31	8	8	8	4	5	27	10	3

E - Gomez, J.. DP - Miami 2. LOB - Rutgers 7; Miami 3. 2B - Burns, M.; Gonzalez, R. 2. HR - Harris 2. HBP -Sclafani. SB - Gonzalez, R.; Tackett, H.; Gali, B..

Rutgers	ip	h	r	er	bb	so	ab	bf	np	Miami (FL)	ip	h	r	er	bb	so	ab	bf	np
Brito, Serafino	6.0	6	4	4	0	4	24	24	104	Jeb Bargfeldt	5.2	5	2	1	2	5	21	24	86
Scafidi, Dante	1.0	1	2	2	2	0	3	5	22	Albert Maury Jr.	2.1	3	0	0	0	0	9	9	25
Fleming, Ryan	0.2	1	2	2	2	0	3	5	22	Mason Studstill	1.0	1	2	2	1	2	4	5	17
Gerace, Kyle	0.1	0	0	0	0	1	1	1	5										

Win - Bargfeldt, J (1-0). Loss - Brito (0-1). Save - None. HBP - by Bargfeldt, J (Sclafani). Pitches/strikes: Brito 104/68; Scafidi 22/8; Fleming 22/11; Gerace 5/4; Bargfeldt, J 86/59; Maury Jr., A 25/17; Studstill, M 17/10.

Umpires - HP: Travis Carlson 1B: Adam Beck 2B: Ryan Additon 3B: Rob Healey Start: 7:00 p.m Time: 3:01 Attendance: 3109







2017 Miami Hurricanes Baseball Rutgers at #17 Miami (FL)

Feb 19, 2017 at Coral Gables, Fla. (Alex Rodriguez Park)



Rutgers 17 (1-2)

Miami (FL) 6 (2-1)

Player	ab	r	h	rbi	bb	sc) p	00	а	lot	<u>2</u>	Play	er
Harris, Jawuan cf	3	4	2	0	3	C)	5	0	C)	Carl	Ches
Carter, Mike dh/1b	5	2	3	4	1	. C)	2	1	1	L	Hu	nter ⁻
Campbell, Christian 1b/p	5	1	2	2	0) 1	_	3	0	C)	Mich	ael B
Matera, Nick ph	1	0	0	0	0) 1	_	0	0	0)	John	ny R
Neglia, Joe p	0	0	0	0	0) ()	0	0	0)	Nic	o Ba
Marcinczyk, Tom rf	5	0	0	0	0	2	2	2	0	1	L	Rom	y Go
Genuario, Tommy ph/rf	1	0	0	1	0) ()	1	0	C)	Rai	ndy E
Freeman, Milo 3b	5	2	2	2	1	. C)	0	1	1	L	Edga	ar Mio
Folinusz, Chris c	4	2	2	2	1	. C)	8	1	1	L	Chris	stoph
McNamara, Tyler ph/c	1	0	0	0	0) ()	1	0	1	L	Mich	ael A
Bowerbank, Luke If	4	3	1	1	1	. C)	1	0	0)	Bran	don
Rosa, Gaby ss	5	2	3	3	0) ()	2	2	1	L	Jame	es Da
Welsh, Kevin 2b	2	1	1	0	2	. C)	2	0	1	L	Mich	ael №
Torres, James p	0	0	0	0	0) ()	0	1	0)	Eva	an Mo
Reardon, Eric p	0	0	0	0	0) ()	0	0	0)	Mic	hael
Wares, Ryan p	0	0	0	0	0) ()	0	0	0)	And	drew
Romero, Kevin p	0	0	0	0	0) ()	0	0	0)	Rya	an Gi
Totals	41	17	16	15	9) 4	1 2	27	6	7	7	Da	niel F
												Tota	ls
Score by Innings	L 2	3		4	5	6	7	7	8	9	R	н	Е
Rutgers	LO	0		5	3	2	3	3	0	3	17	16	1
Miami (FL)	0 0	0		3	3	0	C)	0	0	6	8	6

Player	ab	r	h	rbi	bb	so	ро	а	lob
Carl Chester cf	4	0	1	2	1	1	4	0	0
Hunter Tackett ph	0	0	0	0	1	0	0	0	0
Michael Burns rf	5	0	1	0	0	0	2	0	7
Johnny Ruiz dh	3	0	0	0	1	3	0	0	1
Nico Baldor ph	1	0	1	0	0	0	0	0	0
Romy Gonzalez 2b	3	1	1	0	1	0	2	4	0
Randy Batista ph/2b	1	0	0	0	0	1	0	1	0
Edgar Michelangeli 3b	3	2	0	0	1	0	0	2	0
Christopher Barr 1b	2	2	0	0	3	0	13	1	1
Michael Amditis c	4	1	3	3	0	0	3	0	2
Brandon Gali ss	5	0	0	0	0	2	2	5	1
James Davison If	3	0	1	1	2	2	0	0	0
Michael Mediavilla p	0	0	0	0	0	0	0	1	0
Evan McKendry p	0	0	0	0	0	0	0	0	0
Michael Perez p	0	0	0	0	0	0	0	0	0
Andrew Cabezas p	0	0	0	0	0	0	0	0	0
Ryan Guerra p	0	0	0	0	0	0	1	0	0
Daniel Rivero p	0	0	0	0	0	0	0	0	0
Totals	34	6	8	6	10	9	27	14	13

E - Folinusz(1); Burns, M. 2(2); Amditis, M. 2(2); Mediavilla; Perez, M.. DP - Miami 2. LOB - Rutgers 7; Miami 13. 2B - Harris 2(2); Carter 2(2); Rosa(1); Gonzalez, R.(3); Amditis, M.(1). HR - Folinusz(1). HBP - Burns, M.; Michelangeli. SH - Welsh(1). SB - Harris(2); Rosa(1); Welsh(1); Burns, M.(1); Gonzalez, R.(2); Davison, J.(1). CS - Ruiz, J.(1).

Rutgers	ip	h	r	er	bb	so	ab	bf	np
Torres, James	3.2	4	3	3	3	4	14	19	79
Reardon, Eric	1.0	3	3	3	3	2	6	9	44
Wares, Ryan	0.1	0	0	0	0	0	1	1	6
Romero, Kevin	1.0	0	0	0	2	1	3	5	27
Campbell, Christian	2.0	1	0	0	1	1	7	8	39
Neglia, Joe	1.0	0	0	0	1	1	3	4	18

Miami (FL)	ip	h	r	er	bb	so	ab	bf	np
Michael Mediavilla	3.1	4	6	3	2	2	15	17	88
Evan McKendry	1.2	3	3	3	3	0	7	10	39
Michael Perez	0.0	1	2	2	1	0	1	2	10
Andrew Cabezas	1.1	4	3	3	1	1	7	9	26
Ryan Guerra	1.2	2	0	0	0	0	6	6	13
Daniel Rivero	1.0	2	3	3	2	1	5	7	28

Win - Reardon (1-0). Loss - Mediavilla (0-1). Save - None.

WP - Reardon. HBP - by Torres (Burns, M.); by Torres (Michelangeli). BK - Torres; Mediavilla. Pitches/strikes: Torres 79/41; Reardon 44/23; Wares 6/3; Romero 27/10; Campbell 39/24; Neglia 18/9; Mediavilla 88/53; McKendry, E. 39/21; Perez, M. 10/4; Cabezas, A. 26/15; Guerra, R. 13/10; Rivero, D. 28/14.

Umpires - HP: Adam Beck 1B: Ryan Additon 2B: Rob Healey 3B: Travis Carlson Start: 1:01 pm Time: 4:00 Attendance: 2614 Perez, M. faced 2 batters in the 6th.





