UNIVERSITY OF MIAMI SPORTS MEDIA RELATIONS DEPARTMENT OF INTERCOLLEGIATE ATHLETICS CORAL GABLES, FLORIDA • TELEPHONE (305) 284-3244 • FAX (305) 284-2807 ASST. SID/VOLLEYBALL CONTACT: Bryan J. Harvey OFFICE (305) 284-3249 • CELL (305) 301-9826 • E-MAIL: bharvey@miami.edu

	2009 Schedule & Results	
Ove	erall: 9-6 ACC: 2-	3
Hurricane Inv	<i>vitational</i> - Coral Gables, Fla.	
Aug. 28	FLORIDA GULF COAST	W, 3-0
Aug. 29	PRAIRIE VIEW A&M	W, 3-0
	USF	L, 1-3
Hampton Inn & S	Suites Northern Colorado Classic - Greele	y, Colo.
Sept. 4	vs. Eastern Michigan	W, 3-0
Sept. 5	vs. North Dakota State	W, 3-2
	at Northern Colorado	W, 3-0
Miami/FIU In	vitational - Coral Gables, Fla.	
Sept. 10	at FIU	L, 0-3
Sept. 11	MIDDLE TENNESSEE STATE	W, 3-1
Sept. 12	ALBANY (N.Y.)	W, 3-0
Seminole Tri-	Match - Tallahassee, Fla.	
Sept. 18	at #19 Florida State*	L, 0-3
Sept. 19	vs. Notre Dame	L, 2-3
Sept. 25	VIRGINIA*	W, 3-1
Sept. 27	VIRGINIA TECH*	L, 2-3
Oct. 2	CLEMSON*	L, 2-3
Oct. 4	GEORGIA TECH*	W, 3-2
Oct. 8	at Wake Forest*	7 p.m.
Oct. 9	at Duke*	7 p.m.
Oct. 16	at Boston College*	7 p.m.
Oct. 18	at Maryland*	1 p.m.
Oct. 23	NORTH CAROLINA*	7 p.m.
Oct. 25	NC STATE*	1:30 p.m.
Oct. 30	at Virginia Tech*	7 p.m.
Nov. 1	at Virginia*	Noon
Nov. 6	WAKE FOREST*	7 p.m.
Nov. 8	DUKE*	1 p.m.
Nov. 13	at Georgia Tech*	7 p.m.
Nov. 14	at Clemson*	6 p.m.
Nov. 20	MARYLAND*	7 p.m.
Nov. 22	BOSTON COLLEGE*	1 p.m.
Nov. 25	FLORIDA STATE*	1 p.m.
NCAA Cham	pionships	
Dec. 3-6	NCAA First/Second Rounds	
Dec. 11-12	NCAA Regionals	
Dec. 17	NCAA Semifinals	

Dec. 19 NCAA Final

* - Atlantic Coast Conference match

All times are Eastern Standard Time (EST)

BOLD indicates home matches

Rankings according to AVCA/CBS poll at time of match

For Release: Oct. 7, 2009

Hurricanes Prepare for Stops at Wake Forest and Duke in Critical North Carolina Road Swing

UPCOMING MATCHES

Oct. 8	at Wake Forest7 p.m.
Oct. 9	at Duke 7 p.m.
Oct. 16	at Boston College7 p.m.



All UM results will be posted following each match on Hurricanesports.com. You will also find up-to-date stats and releases regarding all University of Miami athletics, as well as UM volleyball.



Live stats for the match against Wake Forest will be available through Game Tracker on the UM athletic website at www.hurricanesports.com. Live stats for the Duke vs. Miami match can be accessed by visiting the Duke University athletic website at www.goduke.com

MIAMI PROBABLE STARTERS

s pps
4.66
1.05
29 1.50
95 2.56
1.27
05 2.65
0.17
1 2 9 4 0

Hurricanes Travel to Wake Forest and Duke for ACC Matches...

The University of Miami travels to the state of North Carolina this week, set for matches with Wake Forest and Duke in a critical ACC road stretch for the Hurricanes. Miami is seeking to get above the .500 mark in the ACC this week, and will need a sweep of Wake Forest and ACC-unbeaten Duke to do so.

Last year, Miami knocked off Duke for the first time in Durham before then falling at Wake Forest in a stunning loss. Wake Forest was the only team to sweep the Hurricanes in league play last season.

UM is currently led by Lane Carico leads the conference in both kills (243) and kills per set (4.19). Her 36 kills against Clemson and 30 against Georgia Tech are the top-two performances in the ACC this season, and her 83 attacks against Clemson and 72 against Georgia Tech are also the two best marks in the league.

www.hurricanesports.com

National Poll

National I on						
	AVCA Division I Coaches Top 25					
(October 5, 2009)						
<u>#</u>	School	Record	Last			
1.	Penn State (48)	16-0	1			
2.	Texas (9)	11-0	2			
3.	Washington (3)	14-0	3			
4.	Hawai'i	13-2	4			
5.	Minnesota	13-3	8			
6.	Florida	11-2	5			
7.	Stanford	9-4	11			
8.	Michigan	15-2	6			
9.	Nebraska	10-4	10			
10.	Kentucky	15-1	15			
11.	Oregon	11-2	7			
12.	Illinois	10-3	12			
13.	Southern California	13-3	13			
14.	Iowa State	12-3	14			
15.	California	8-5	9			
16.	UCLA	12-5	16			
17.	Baylor	16-1	19			
18.	Michigan State	14-2	23			
19.	Florida State	12-2	17			
20.	Long Beach State	10-3	22			
21.	Saint Louis	10-5	21			
22.	Arizona	12-3	18			
23.	UC Irvine	13-3	24			
24.	San Diego	9-4	20			
25.	Washington State	14-1	NR			

No.	Name	Pos.	Ht.	Cl.	Hometown/Previous School
2	Lane Carico	OH	5-11	So1L	Manhattan Beach, Calif./Mira Costa HS
4	Ariell Cooke	MB	6-0	Jr2L	Oakland, Calif./Bishop O'Dowd HS
5	Jenna Berkley	MB	6-2	FrHS	Wildwood, Mo./Eureka HS
6	Maria Andersson	OH	5-10	Sr2L	Ängelholm, Sweden/Allebergsgymnasiet
9	Katie Gallagher	S	5-11	Jr2L	Winter Park, Fla./Lake Highland Prep
11	Genny Mayhew	OH	5-11	Sr3L	Clovis, Calif./Clovis HS
12	Lizzie Hale	OH/RS	6-0	FrHS	Menlo Park, Calif./Menlo School
16	Griffin Udelson	DS	5-7	Sr3L	Attleboro, Mass./Bishop Feehan HS
17	Christine Williamson	OH/RS	5-11	So1L	Tampa, Fla./Plant HS
21	Ali Becker	MB	6-1	So1L	Katy, Texas/Cinco Ranch HS
23	Nrithya Sundararaman	RS/S	5-10	FrHS	Naperville, Ill./Naperville HS
32	Lici McGee	MB	6-3	Jr2L	Warr Acres, Okla./Putnam City Original HS
36	Cassie Loessberg	LIB	5-7	Sr3L	Sacramento, Calif./St. Francis HS

Head Coach - Nicole Lantagne Welch (Maryland, 1994), Ninth Season

Asst. Coach - Felix Hou (Shanghai Physical Education Institute, 1986), Second Season

Asst. Coach – Laura Kuhn (Georgia Tech, 2005), Second Season

PRONUNCIATION GUIDE...

Ali Beckeralley	Cassie LoessbergLOSS-burg
Lane CaricoCARE-uh-coe	Laura Kuhn Koon
Ariell Cooke ARE-ee-uhl	NrithyaNITH-ee-a
Katie Gallagher GAL-uh-GUR	Sundararaman Sun-dar-rah-RUH-man
Felix HouHO	Griffin Udelson You-DELL-son
Nicole Lantagne WelchLan-TANE	

The Hurricanes bounced back from tough consecutive five-set losses to take down previously ACC-unbeaten Georgia Tech at home last weekend. The 'Canes are hoping to keep that momentum alive when they travel north this weekend.

Quick Hits on Wake Forest

The Wake Forest Demon Deacons come into Thursday night's match sporting just a 6-10 overall record, but holding a 4-1 record in ACC play. After starting the season 0-10, the Demon Deacons are surging, winning six consecutive matches—including four conference matches. Those ACC wins include 3-1 wins over Virginia, Virginia Tech and Maryland, respectively.

WFU is led by five players who have topped 100 kills on the year, most notably Kadijah Fornah (145) and Carlin Salmon (134). Setter Kelsey Jones is leading the way in assists with 497, and libero Abby Miller leads the defensive charge with 218 digs. Salmon is the leader in blocks, collecting 60 (50 assisted) on the campaign.

Series Against Wake Forest

Miami leads the all-time series between these two schools by the narrowest of margins, 5-4. Wake Forest swept the Hurricanes last season, both coming by 3-0 decisions. The last UM win was a 3-0 victory back on Nov. 3, 2007.

Quick Hits on Duke ...

Duke is currently 14-2 on the year, and a perfect 5-0 in ACC (the only remaining unbeaten team in

league play). Of the Blue Devils two losses, one came at the hands of top-ranked and defending national champion Penn State. Since that loss, Duke has rolled off six consecutive wins.

The Blue Devils are led by Becci Burling and Sophia Dunworth, each with 143 kills on the year. Burling also has a team-leading 56 total blocks (49 assisted). Behind them is Rachael Moss with 125 kills. The assists are handled by Kellie Catanach, currently leading the ACC with 569. The libero for the Blue Devils is Claire Smalzer, topping the team with 152 digs.

Series Against Duke

Duke leads the all-time series against the Hurricanes by a count of 7-3. Last season, Miami swept the Blue Devils for the first time, and collected their first win over Duke since Dec. 6, 2002 as part of the NCAA Tournament. UM swept the Blue Devils at home, while taking a 3-1 win in Durham.

<u>Carico Named ACC & CVU.com</u> <u>Player of the Week...</u>

Lane Carico was named this week's ACC Volleyball Player of the Week (Oct. 5-11), as well as CVU.com National Player of the Week announced this week. In two matches last weekend, Carico totaled 66 kills for a 6.60 kills per set average, a .303 hitting percentage, 33 digs for a 3.30 digs per set average, one service ace, and two total blocks.

Carico Sets School Records...

Sophomore Lane Carico shattered two school records in two matches for the Hurricanes last weekend. She eclipsed the UM school record for kills in a match with 36 coming against Clemson on Friday, Oct. 2. Carico bested the old mark of 31 previously set by Karla Johnson (vs. Wake Forest – 10/22/05). She also set a new record at UM for points in a match, posting 37.5 against Clemson, adding a service ace and a block assists to go along with her 36 kills. Carico would also break the school record for attacks in a match with 83 against the Clemson Tigers. Two days later, Carico set yet another school record in becoming the first player in UM history to register back-to-back 30-kill performances, picking up an even 30 in a 3-2 victory over Georgia Tech.

Loessberg Takes the Top Spot ...

With 20 kills in her last match versus Notre Dame,

UM Muscle Milk Student-Athlete of the Week			
Student-Athlete	Sport	Date	
Brittney Macdonald	Women's Soccer	Aug. 24	
Kate Howarth	Women's Soccer	Aug. 31	
Cassie Loessberg	Volleyball	Sept. 7	
Jacory Harris	Football	Sept. 14	
Jacory Harris	Football	Sept. 21	
Vikki Alonzo	Women's Soccer	Sept. 28	
Javarris James	Football	Oct. 5	



Head Coach Ninth Year at Miami Maryland, 1994 Record at Miami: 160-93 Overall Record: Same



marks Nicole Lantagne Welch's ninth year at the helm of the University Miami of women's volleyball program. Under guidance her since 2001, the team has posted winning records in six

season

of the last eight seasons, including a secondplace finish in the team's first year in ACC play in 2004.

Last season, Lantagne Welch led the Hurricanes to a tie for third place in the Atlantic Coast Conference (ACC) standings, and the team's best regular season record since 2002. During the year, Lantagne Welch collected her 150th career victory when the 'Canes defeated NC State, 3-0, on November 21, 2008. It was just two seasons ago that she posted her 100th career victory in the 2006 season-opener for UM with a 3-2 win over Alabama.

The 2008 season was special for UM as the team posted a record of 26-6 overall (14-6 ACC), finishing just one match shy of tying for an ACC Championship. Not to be overlooked was Lantagne Welch leading the 'Canes to three inseason tournament titles, including a tournament title at NCAA Tournament participant University of San Francisco as part of the Asics/Coca-Cola Invitational in San Francisco, Calif.

For those achievements and more, Lantagne Welch was tabbed ACC Coach of the Year, as well as American Volleyball Coaches Association (AVCA) East Region Coach of the Year. It was her first ACC coaching honor, while being the second AVCA Regional honor, collecting the award in 2002 during Miami's historic run to the Round of 16 in the NCAA Tournament.



Under her guidance, Lantagne Welch would later see freshman Lane Carico named ACC Freshman of the Year, as well as AVCA East Region Freshman of the Year. Carico would go on to be named to the All-ACC Second Team, as well as teammates Angelica Ellis and Genny Mayhew. Carico would represent the first-ever ACC Freshman of the Year coached by Lantagne Welch, while Ellis and Mayhew would become the seventh and eighth players in school history to be named t the All-ACC Volleyball Team.

Overall, her career at UM is highlighted in part by three seasons with at least 20 wins (2003-04, '08) and a trip to the "Sweet 16" in the Hurricanes' first-ever appearance at the NCAA Tournament in 2002. In her eight years at the helm in Coral Gables, Lantagne Welch has averaged 18.9 wins per seasons with a career record of 151-87.

While new records were set during the 2007 campaign, the 2008 season saw even those records fall as Lantagne Welch and her staff assembled one of the best records in school history. Lantagne Welch led Miami to its best ACC record in school history. It was also the second-best record in school history on the Division I level of athletics.

Katie Gallagher moved in sole possession of second place all-time at UM for assists in a career during the 2008 season, while Cassie Loessberg placed herself in second place for digs in a career. In addition, Loessberg broke her own school record from a year ago for digs in a single-season, upping the new record to 554—besting her old school-record mark by two.

As for Gallagher, she etched her name once again as one of the Top 10 single-season assists leaders in school history. Already sitting at third place in school history from the 2007 season where she collected 1,243 assists, Gallagher added to that total with 1,202 in 2008—good enough for sixth place all-time in school history.

Freshman Lane Carico broke the freshman record for kills in a single-season for UM with 369, adding her name to 10th all-time for single-season kills. Meanwhile, Miami tied a school-record for hitting percentage in a five-set match, collecting a .329 percentage at Florida State on Nov. 26, 2008. The 'Canes would also collect the second-best single-set hitting mark in school history with a .615 clip against Boston College in the third set on Oct. 10, 2008.

Lantagne Welch would see two more 2 student-athletes graduate following the 2008 season. Angelica Ellis and Bridget Bomhack both earned their Bachelor's Degree, while 2 Ashley Woods completed her Master's 2 Degree. 2

Woods placed her name eighth all-time in sets played (367), as well as eighth place alltime in total attacks (1,764). Ellis now ranks ninth in attacks (1,209), while also collecting the third-highest individual single-season hitting percentage (.350) from the 2008 campaign. Overall, Ellis is third in school history in career hitting percentage with a .275 clip through 318 sets and 1,209 attacks. Woods is tied for fifth in career hitting percentage, holding a .256 clip, sitting alongside Ciara Michel (2004-07).

The eighth-year head coach also coached three All-ACC Second Team members with

Lane Carico, Angelica Ellis and Genny Mayhew. In addition, Carico and Ellis were each named as AVCA All-America honorable mention, while Carico was selected the 2008 AVCA East Region Freshman of the Year. Carico was also the true definition of "student-athlete" as she was named to the All-ACC Academic Team.

A native of Encinitas, Calif., Lantagne Welch grew up in a family where volleyball had been a major part of their livelihood. Her parents, Joe and JoAnn, owned and operated a highly regarded volleyball scouting service that evaluated high school players, covering the regions of California, Nevada and Arizona. Lantagne Welch's sister, Jenelle Duvall, was an All-American at the University of Pittsburgh and served as an assistant coach at Northern Arizona and Northern Illinois. She also served as head coach at Metro State College of Denver.

Lantagne Welch played at the University of Maryland from 1990-1993. In her role as a four-year starting setter, she guided the Terrapins to their first-ever Atlantic Coast Conference Championship (ACC) title and an automatic berth to the NCAA Tournament in 1990. As a top collegiate setter, Lantagne Welch garnered First Team All-Atlantic Coast Conference honors in 1992 and '93, and earned Second Team All-ACC accolades in 1991. She would also be named AVCA National Player of the Week (Oct. 12, 1993) following an upset victory over Florida State.

Serving as a team captain through her final two seasons, Lantagne Welch finished her outstanding collegiate career as Maryland's all-time assists, digs and matches played leader. Throughout her career in College Park, Lantagne Welch accumulated various academic honors including ACC Honor Roll and district academic All-America as a senior. She graduated in 1994 with a Bachelor of Science degree in Business Marketing. For her accomplishments as a student-athlete, Lantagne Welch was named to the Atlantic Coast Conference 50th Anniversary Volleyball Team along with five other Terrapins from teams of the 1990s.

Lantagne Welch arrived at Miami after serving as an assistant coach at Texas A&M. During her three seasons there, the Aggies finished ranked in the top 20 and qualified for the NCAA Tournament each season (1997-99). In 1999, Texas A&M advanced to the elite eight of the NCAA Tournament, compiling a 28-6 record and a No. 9 final ranking.

In 2002, she married Wesley Paul Welch of Denver City, Texas, in her hometown of Encinitas, Calif. On Dec. 7, 2004, the couple celebrated the birth of their daughter, Riley Jaye and on April 8, 2007, son Ayden Fletcher was born. Lantagne Welch and her family reside in Miami.

2002 AVCA/Tachikara All-District I*/Northeast Coach of the Year

2008 AVCA East Region Coach of the Year

2008 ACC Coach of the Year

Nicole Lantagne Welch's Record at UM

	OV	ERA	LL		ACC		
YEAR	W	L	PCT.	\mathbf{W}	L	PCT.	FINISH
2001	17	7	.708	_	_		—
2002	27	6	.818	10	3	.769	t-2nd
2003	22	9	.710	9	3	.750	3rd
2004	17	9	.654	11	5	.688	2nd
2005	16	14	.533	11	11	.500	6th
2006	12	19	.387	9	13	.409	t-9th
2007	14	17	.452	8	14	.364	t-8th
2008	26	6	.813	14	6	.700	t-3rd
2009	9	6	.600	2	3	.333	_
FOTAL	160	93	.632	74	58	.561	

Note: Miami was independent from a conference during the 2001 campaign. UM competed in the BIG EAST Conference from 2002-2004. They started in the Atlantic Coast Conference during the 2005 season.

Atlantic Coast Conference

School	ACC	Overall
Duke	5-0	15-2
Florida State	4-1	13-2
Georgia Tech	4-1	10-5
Wake Forest	4-1	6-10
North Carolina	3-1	7-8
Clemson	2-3	11-4
Miami	2-3	9-6
Maryland	2-3	10-8
Boston College	1-4	11-5
Virginia Tech	1-4	11-5
Virginia	1-4	6-10
NC State	0-4	7-12

UPCOMING ACC SCHEDULE

Thursday, October 8

Miami at Wake Forest	7 p.m.
NC State at Virginia Tech	7 p.m.

Friday, October 9

Boston College at Clemson	7 p.m.
Miami at Duke	7 p.m.
Florida State at Wake Forest	7 p.m.
Maryland at Georgia Tech	7 p.m.
North Carolina at Virginia Tech	7 p.m.
NC State at Virginia	7 p.m.
Saturday, October 10	
Maryland at Clemson	6 p.m.
Boston College at Georgia Tech	7 p.m.
Florida State at Duke	7 p.m.
Sunday, October 11	
North Carolina at Virginia	Noon
Friday, October 16	
Duke at North Carolina	6 p.m.
Miami at Boston College	7 p.m.

Miami at Boston College	_ / p.m.
Clemson at Virginia	_7 p.m.
Florida State at Maryland	_7 p.m.
Georgia Tech at Virginia Tech	_7 p.m.
Wake Forest at NC State	_7 p.m.

1. Karla Johnson (2002-05)..... 1,484 Valeria Tipiana (2001-04)1,411 Francheska Savage (2002-06)1,325

Updated Career Records

3.	Francheska Savage (2002-06) 1,325	
4.	Elizabeth Tyson (2001-04) 1,002	
5.	Genny Mayhew (2006-pres.) 997	
6.	Ciara Michel (2003-07)	
7.	Marcela Gamarra (2001-02) 845	
8.	Ashley Woods (2004-08) 689	
9.	Lane Carico (2008-pres.) 612	
10.	Angelica Ellis (2005-08) 538	
Assi	sts	
1.	Jill Robinson (2003-06) 4,937	
2.	Katie Gallagher (2007-pres.) 2,744	
2. 3.	Katie Gallagher (2007-pres.)	
3.	Mallorey James (2001-04) 2,025	
3. 4.	Mallorey James (2001-04) 2,025 Margie Young (2002-03)	
3. 4. 5.	Mallorey James (2001-04) 2,025 Margie Young (2002-03) 634 Jamie Grass (2001-04) 554	
3. 4. 5. 6.	Mallorey James (2001-04) 2,025 Margie Young (2002-03) 634 Jamie Grass (2001-04) 554 Nrithya Sundararaman (2009-pres.) 307	
3. 4. 5. 6. 7.	Mallorey James (2001-04) 2,025 Margie Young (2002-03) 634 Jamie Grass (2001-04) 554 Nrithya Sundararaman (2009-pres.) 307 Bridget Bomhack (2005-08) 260	
3. 4. 5. 6. 7. 8.	Mallorey James (2001-04) 2,025 Margie Young (2002-03) 634 Jamie Grass (2001-04) 554 Nrithya Sundararaman (2009-pres.) 307 Bridget Bomhack (2005-08) 260 Valeria Tipiana (2001-04) 254	

Digs

Kills

1.	Cassie Loessberg (2006-pres.)	1,740
2.	Jamie Grass (2001-04)	1,621
3.	Jill Robinson (2003-06)	1,001
4.	Valeria Tipiana (2001-04)	
5.	Ann Gallo (2003-06)	878
6.	Elizabeth Tyson (2001-04)	808
7.	Genny Mayhew (2006-pres.)	674
8.	Michelle Bruin (2004-07)	633
9.	Katie Gallagher (2007-pres.)	
10.	Lane Carico (2008-pres.)	601

Total Blocks

1.	Ciara Michel (2003-07)	73
2.	Karla Johnson (2002-05)	58
3.	Francheska Savage (2002-06)	48
4.	Valeria Tipiana (2001-04)	99
5.	Jill Robinson (2003-06)	70
6.	Angelica Ellis (2005-08)	64
7.	Robin Lewullis (2002-03)	53
8.	Ashley Woods (2004-08) 22	38
9.	Elizabeth Tyson (2001-04)14	
10.	Lici McGee (2007-pres.)14	
	= .	

Hurricanes Record vs. Conferences · .

America East 1-0)
Atlantic Coast2-3	5
Atlantic Sun 1-0)
Big East 0-2	
Big Sky 1-0)
Mid-American1-0)
Southwestern Athletic 1-0)
The Summit League 1-0)
Sun Belt1-1	

Miami's Record When	
When Playing at Home	6-3
When Playing on the Road	
On a Neutral Floor	
In night matches	6-4
In day matches	
In Tournament Play	
in fournament Fug	
In the Atlantic Coast Conference	2-3
ACC Home Record	
ACC Away Record	
ACC Night Record	
ACC Day Basard	
ACC Day Record	
CDC Crarte (AVCA Tar 25	0.1
vs. CBS Sports/AVCA Top 25	
vs. Top 25 at Home	0-0
vs. Top 25 on the Road	0-1
	1.0
When Recording Less than 40 Kills	1-2
When Recording 40-49 Kills	
When Recording 50-59 Kills	
When Recording 60-69 Kills	
When Recording 70-79 Kills	0-0
When Recording More than 80 Kills	0-0
When Recording 1-3 Aces	
When Recording 4-6 Aces	
When Recording 7-9 Aces	0-1
When Recording 10 or more Aces	
When Recording 0-5 Blocks	1-0
When Recording 6-10 Blocks	
When Recording 11-15 Blocks	4_2
When Recording 11-15 Dioeks	·····
When Recording 16-20 Blocks	0.0
When Recording 21-25 Blocks	
When Recording More than 25 Blocks	s0-0
When Recording Less than 30 Digs	1.0
When Recording 21-50 Digs	1-0
When Recording 51-50 Digs	1-5
when Recording 51-70 Digs	
When Recording 71-90 Digs	2.2
When Decending 71-90 Digs	
When Recording 91-110 Digs	0-0
When Recording More than 110 Digs	1-0
When No Hurricanes Reach 10+ Kills	
When One 'Cane Reaches 10+ Kills	
When Multiple 'Canes Reach 10+ Kill	ls 6-3
When No Opponents Reach 10+ Kills	
When One Opponent Reaches 10+ Ki	lls 1-0
When Multiple Opponents Reach 10+ Kill	s6-5
When No Hurricanes Reach 10+ Digs	
When One 'Cane Reaches 10+ Digs	
When Multiple 'Canes Reach 10+ Dig	
When No Opponents Reach 10+ Digs	
When One Opponent Reaches 10+ Di	gs 2-2
When Multiple Opponents Reach 10+ Dig	s 6-4
When Miami has more Total Attempts	
When Opponent has more Total Atten	
When Total Attempts are tied	
r	
When Miami has more Assists	6-1
When Opponent has more Assists	
When Assists are Tied	
When wearing White Jerseys	
When wearing Green Jerseys	
When wearing Black Jerseys	

Hurricanes VB Media Policy

KNIGHT SPORTS COMPLEX

Press row for University of Miami volleyball matches is located on the north side of the court at the James L Knight Sports Complex, across from the team benches The media entrance to the arena is from the southwest corner of the Complex, and the southwest entrance is also used for Will Call pick-up of credentials. Parking is located in either the lot for Mark Light Field, or Cobb Stadium directly adjacent to the Knight Sports Complex.

MEDIA & PHOTO PASSES

Credentials for Hurricanes home matches are issued for working media only and must be requested through the sports media relations office at least 24 hours prior to the selected home event you wish to attend Credentials are issued on a match-by-match basis and a formal request must be issued to the Miami Sports Media Relations Office. Only photographers on assignment from an accredited media agency will be issued credentials. Photographers are required to abide by the guidelines set forth by the NCAA on shooting limitations from the sidelines. Those not complying with the guidelines may be removed.

MEDIA SERVICES

Pregame media supplements including notes, statistics media guides and gameday programs will be available prior to the start of the first set. Between-game and final statistics, plus a running play-by-play and post game notes will be provided. Final statistics will be emailed and/or faxed via Miami's broadcast system following the conclusion of the match. In-game questions or concerns can be addressed on press row by Assistant Sports Media Relations Director Bryan J. Harvey.

WEBSITES

As a general rule, fan-based web sites containing at least one or more of the following: chat rooms, message boards, recruiting information, scouting reports and links to news sites, as well as other fanbased features shall not be issued credentials to Miami volleyball matches. Local and national organizations that maintain a news-based Web site in connection with their regular newspaper or magazine, as well as radio or television broadcast, shall be issued credentials on a match-by-match basis. Live, real-time updates will not be permitted. Fan-based web sites wishing to discuss coverage and credential options should contact the Miami Sports Media Relations office at (305) 284-3244.

INTERVIEWS

Following home games, Miami head coach Nicole Lantagne Welch will return to the court to handle any media questions, and players will also be available after a brief cooling-off period following the match's conclusion. Miami's locker will be closed at all times.

TELEPHONES

Telephone lines at the Knight Sports Complex are limited to home radio and the visiting teams' "official" sports administrator/media relations contact. All media wishing to files stories should contact Bryan J. Harvey prior to the conclusion of the game in order to make arrangements to be escorted back to the Sports Media Relations Office in order to work in a work-friendly environment. Any and all questions will be addressed in this designated area.

senior libero Cassie Loessberg became Miami's all-time leader in digs with 1,640. In the process, she passed Jamie Grass (2001-04) for the all-time lead in the digs category.

Williamson Makes a Career Out of It ...

Sophomore outside hitter Christine Williamson set careerhighs in back-to-back matches last weekend against Clemson and Georgia Tech. Williamson recorded 10 kills against the Tigers, then bested that mark with 14 smashes against the Yellow Jackets.

Sundararaman Already Moving Up...

Freshman setter/right side hitter Nrithya Sundararaman has quickly made a move on the all-time assists charts at UM, placing herself sixth with 307 assists. She has shared time with Katie Gallagher to quickly vault her way near the middle of the UM all-time list.

On These Dates in History...

On the dates for Oct. 8 and 9 throughout UM volleyball history, the Hurricanes hold a combined record of 6-3 overall. For matches played on Oct. 8, Miami is 4-1, with -9/5 vs. North Dakota State (50 assists, 15 digs) the last match being a 3-0 defeat to North Carolina in 2005 in Coral Gables. For Oct. 9 matches, UM is an even 2-2, with the last match played being a 3-2 setback at Maryland | - 9/19 vs. Notre Dame (15 kills, 15 digs) in 2004.

ACC Double Trouble ...

ACC teams have combined for 121 doubledoubles this season. NC State leads with 19 double-doubles, and is followed by Clemson with 17, and Miami with 13. Miami sophomore outside hitter Lane Carico has recorded a double-double in five straight matches, the longest streak in the ACC this season.

Mayhew Shooting for 1,000...

Senior outside hitter Genny Mayhew is closing in on 1,000 kills as she now has 997 kills in her career. If she cracks the 1,000-kill plateau, she will be just the fifth UM player all-time to have eclipsed that mark. Currently, she ranks fifth alltime at UM in career kills.

UM Present on All-ACC Preseason Team ...

Three student-athletes from Miami are on this year's Preseason All-ACC Team for head coach Nicole Lantagne Welch. Seniors Genny Mavhew and Cassie Loessberg headline the list for UM, while sophomore Lane Carico earns her first Preseason nod as well. For Mayhew, this is her second consecutive ACC Preseason accolade.

Duke Predicted to Win ACC Regular Season...

The Duke University volleyball team is predicted to win the 2009 Atlantic Coast Conference championship and headlines a list of 18 student-athletes selected to the 2009 Preseason All-ACC volleyball team, as announced today by Commissioner John D. Swofford.

Duke takes in 116 of a possible 121 points, including seven of 12 first place votes. Coaches' votes for the predicted order of finish were tallied with 11 points being applied to a firstplace vote, 10 points for a second-place vote, etc. Coaches were not permitted to predict their own team's order of finish.

Individual Marks

MIAMI DOUBLE-DOUBLES Lane Carico (7)

- 8/28 vs. Florida Gulf Coast (11 kills, 13 digs)
- 9/5 vs. North Dakota State (19 kills, 22 digs)
- 9/19 vs. Notre Dame (16 kills, 23 digs)
- 9/25 vs. Virginia (21 kills, 17 digs)
- 9/27 vs. Virginia Tech (18 kills, 16 digs)
- 10/2 vs. Clemson (36 kills, 17 digs)
- 10/4 vs. Georgia Tech (30 kills, 16 digs)

Nrithya Sundararaman (3)

- 8/29 vs. USF (39 assists, 10 digs)
- 9/25 vs. Virginia (49 assists, 14 digs)
- 9/27 vs. Virginia Tech (44 assists, 11 digs)

Maria Andersson (1) - 9/25 vs. Virginia (13 kills, 10 digs)

Katie Gallagher (1)

Genny Mayhew (1)

Sports Imports/AVCA Player of the Week September

1 - Kari Pestolesi (Jr., OH) - UC Irvine

- 8 Ashley Engle (Sr., S) Texas
- 14 Lauren Cook (Fr., S) UCLA
- 21 Megan Hodge (Sr., OH) Penn State
- 28 Rebecca Saraceno (Sr., OH) UC Santa Barbara

October

6 - Alix Klineman (Jr., OH) - Stanford

ACC PLAYER OF THE WEEK

August

31 - Monique Mead (Fr., OH) - Georgia Tech September

- 7 Kelsey Murphy (Sr., S) Clemson
- 14 Brittany Roderick (Sr., MB) Georgia Tech
- 21 Kellie Catanach (So., S) Duke
- 28 Rachael Moss (Sr., OH) Duke

October

5 - Lane Carico (So., OH) - Miami








Duke University BLUE DEVILS




Florida State University SEMINOLES




















Just 17 points separate the top-four teams as Florida State, Miami, and North Carolina also take in first-place votes. Florida State follows Duke in second place with 104 points and three first-place votes, while Miami is tabbed to finish in third with 101 points and one first-place vote. North Carolina lands in fourth with 99 points and one first-place vote.

Clemson is tabbed fifth with 75 points, and is followed by Virginia Tech (71), Virginia (62), Georgia Tech (49), Wake Forest (47), Maryland (33), NC State (21), and Boston College (14).

'Canes on the Net

All Miami home matches this year will feature live stats through Game Tracker on www.hurricanesports.com. All UM home matches will feature radio broadcast through WVUM...the official student radio station for the University of Miami.

Last Time Out - vs. Georgia Tech (10/4/09)...

Sophomore Lane Carico tallied a match-high 30 kills to help lead the University of Miami past visiting Georgia Tech, 3-2 (25-22, 24-26, 31-29, 25-27, 15-9), Sunday afternoon in an ACC volleyball matchup held at the James L. Knight Sports Complex in Coral Gables, Fla.

Two days after suffering its third heartbreaking five-set defeat of the season, Miami (9-6, 2-3 ACC) had to try and bounce back against ACC-unbeaten Georgia Tech on Sunday. The outcome was yet another five-set thriller—this time going in the direction of the Hurricanes.

UM jumped out to a quick 10-4 advantage in the opening set behind the play of Christine Williamson and Lici McGee. A kill from McGee, one of five for the Warr Acres, Okla. native in the opening set, provided the 'Canes with the six-point edge early-on. Williamson's kill seven points later gave the 'Canes a 13-8 advantage.

Georgia Tech (10-5, 4-1 ACC) came roaring back behind three of Miami's 10 attack errors in the opener, earning a 13-13 tie. The Yellow Jackets took their second lead of the set with a kill from Monique Mead, giving Georgia Tech the 14-13 lead.

Following five more ties and three lead changes, McGee stamped back-to-back kills to push Miami ahead, 20-18. With UM serving at 23-22, Georgia Tech collected blocks from Asia Stawicka and Mary Ashley Tippins to cut the Hurricanes lead at 23-22. The 'Canes earned the 25-22 win with an attack error charged to GT, as well as a kill from senior outside hitter Maria Andersson.

In the second, UM led late, 20-18, following an attack error charged to the Yellow Jackets. Lane Carico registered 11 kills in the set, including one that broke a 20-all tie to give UM the one-point edge. UM served for set-point at 24-22 after a kill from Williamson.

However, Georgia Tech stormed back with a kill from Chrissy DeMichelis and Mead, tying the match at 24-24. The Yellow Jackets earned the win, 26-24, on kills from Bailey Hunter and Brittany Roderick.

Georgia Tech went up 3-0 in the third set before Miami

used a 4-0 run to take the lead, assisted by blocks from Andersson and Ali Becker. Miami later used a kill from Ariell Cooke to vault to a 16-10 advantage. However, Georgia Tech would fight back to tie the set, 21-21 with a kill from Susan Carlson and strong play from Mead.

There would be 13 ties and seven lead changes in the set.

With UM trailing 28-27, Georgia Tech was charged with a service error that tied the set, before once again serving for set-point, 29-28. A kill from Williamson put UM back in a tie at 29-all, while blocks from Becker and setter Nrithya Sundararaman gave the 'Canes the lead, 30-29.

An attack error charged to GT was how the set ended, giving UM the 31-29 edge, and the 2-1 lead in the match.

In the fourth set, Georgia Tech's Mead posted one of her four kills in the set to tie the score at 24-24 as UM's Lizzie Hale served for set-point moments prior. A kill from Carico, and an attack error on the 'Canes, tied the set again at 25-25.

GT took the lead and the set-point, 27-25, courtesy consecutive attack errors on Miami.

With Miami playing its third-straight Sunday of fiveset volleyball, and the fourth in the last five matches, McGee and Carico put the 'Canes on their back to try and end the five-set jinx that had previously haunted the Hurricanes.

Carico broke open a 3-3 tie with consecutive kills, while later combining with McGee for a block to stretch the UM lead at 8-4 when the two teams traded sides of the court.

McGee recorded two kills to widen the UM lead, 10-4, before the Yellow Jackets' DeMichelis posted a kill to decrease the UM lead, 12-7. An attack error called on UM would bring GT to within 12-8 before UM head coach Nicole Lantagne Welch called timeout.

Two costly errors on Georgia Tech pushed Miami's lead to 14-8, and a kill from Ali Becker sealed the win for the Hurricanes, 15-9.

Miami was paced by Carico's 30 kills, now giving her back-to-back matches with at least 30 kills. She becomes just the second player in UM history to eclipse 30 kills in two or more matches in her career, joining Karla Johnson in that feat. Carico also had 16 digs for her seventh double-double of the year—and her fifth consecutive. Sophomore Christine Williamson registered a careerhigh 14 kills and one solo block. Also hitting doubledigits in kills was McGee with 12. McGee would add six blocks (five assists) in the process.

Libero Cassie Loessberg picked up a match-high 32 digs, giving her five matches in her career with 30-or more digs. That's tops in school history for that category. Setter Sundararaman led the offense with 54 assists and nine digs, adding five blocks (four assists).



2 LANE CARICO OH, 5-11, So. Manhattan Beach, Calif.



COOKE MB, 6-0, Jr. Oakland, Calif.



JENNA BERKLEY MB, 6-2, Fr. Wildwood, Mo.



ANDERSSON OH, 5-10, Sr. Ängelholm, Sweden



KATIE GALLAGHER S, 5-11, Jr. Winter Park, Fla.



11

GENNY MAYHEW OH, 5-11, Sr. Clovis, Calif.



12 LIZZIE HALE OH/RS, 6-0, Fr. Menio Park, Calif.



16 GRIFFIN UDELSON DS, 5-7, Sr. Attleboro, Mass.



7 CHRISTINE WILLIAMSON OH/RS, 5-11, So. Tampa, Fla.



ALI BECKER MB, 6-1, So. Katy, Texas



23 NRITHYA SUNDARARAMAN RS/S, 5-10, Fr. Naperville, III.



McGEE MB, 6-3, Jr. Warr Acres, Okla.



36 CASSIE LOESSBERG LIB, 5-7, Sr. Sacramento, Calif.



PRISCILLA DOBBS Athletic Trainer First Season



LAUREN REYNOLDS Student Trainer First Season





NICOLE LANTAGNE WELCH Head Coach Ninth Season

FELIX HOU Asst. Coach Second Season



KUHN Asst. Coach Second Season



#2 Lane Carico • Outside Hitter • 5-11 • Sophomore • Manhattan Beach, Calif. • Mira Costa HS

Awards: 2009 - Preseason All-ACC Team; Hurricane Invitational All-Tournament Team; Hampton Inn & Suites Northern Colorado Classic - MVP

		2	009 Ma	itch H	ighs				Car	eer M	atch I	<u> Iighs</u>							
Contraction of the second	Attempts	: 8	3, vs. C	lemso	n (10/2	2)			San	ne									
	Kills:	3	6, vs. C	lemsor	n (10/2	2)			San	ne									
Alla	Hitting:	.4	429, vs.	Prairie	e View	A&N	1 (8/29))	.464	4, at N0	C State	e (11/2	21/08)						
1.124.624	Digs:	2	3, vs. N	lotre D	ame (9/19)			27,	at Virg	inia (1	0/24/0	08)						
	Aces:	3	, vs. Flo	orida C	hulf Co	oast (8	/28)		5, v	s. VCU	J (9/6/	(80							
ALC: NO	Blocks:	3	, vs. No	orth Da	kota S	tate (9	9/5)		6, a	t North	Carol	ina (1	1/20/08	3)					
DATE	OPPONENT	RESULT	MS	SP	К	Е	TA	РСТ	Α	SA	SE	RE	DIG	BS	BA	тот	BE	BHE	PTS
Aug. 28	Florida Gulf Coast	W, 3-0	*	3	11	3	31	.258	0	3	0	1	13	0	0	0	0	0	14.0
Aug. 29	Prairie View A&M	W, 3-0	*	3	7	1	14	.429	0	1	2	0	8	1	0	1	1	0	9.0
Aug. 29	USF	L, 1-3	*	4	22	7	45	.333	1	0	1	1	7	0	2	2	1	0	23.0
Sept. 4	vs. Eastern Michigan	W, 3-0	*	3	16	7	40	.225	1	1	3	0	6	1	1	2	0	0	18.5
Sept. 5	vs. North Dakota State	W, 3-2	*	5	19	10	51	.176	2	2	1	0	22	1	2	3	0	0	23.0
Sept. 5	at Northern Colorado	W, 3-0	*	3	9	6	27	.111	0	0	4	1	8	0	0	0	0	0	9.0
Sept. 10	at FIU	L, 0-3	*	3	7	5	28	.071	0	0	0	0	9	1	1	2	1	0	8.5
Sept. 11	Middle Tennessee State	W, 3-1	*	4	14	5	32	.281	0	0	6	1	6	1	0	1	1	0	15.0
Sept. 12	Albany (N.Y.)	W, 3-0	*	3	10	4	34	.176	2	0	3	0	9	0	2	2	2	0	11.0
Sept. 18	at #19 Florida State	L, 0-3	*	3	7	5	24	.083	1	1	1	0	8	1	1	2	0	0	9.5
Sept. 19	vs. Notre Dame	L, 2-3	*	5	16	6	36	.278	2	2	0	4	23	0	2	2	0	0	19.0
Sept. 25	Virginia	W, 3-1	*	4	21	7	56	.250	0	0	1	1	17	1	1	2	2	0	22.5
Sept. 27	Virginia Tech	L, 2-3	*	5	18	7	56	.196	3	1	1	0	16	0	2	2	0	0	20.0
Oct. 2	Clemson	L, 2-3	*	5	36	11	83	.301	0	1	3	0	17	0	1	1	0	0	37.5
Oct. 4	Georgia Tech	W, 3-2	*	5	30	8	72	.306	0	0	1	0	16	0	1	1	1	0	30.5

#4 Ariell Cooke • Middle Blocker • 6-0 • Junior • Oakland, Calif. • Bishop O'Dowd HS

#4 Arien
Attempts: Kills: Hitting: Assists: Blocks:

2009 Match Highs	Career Match Highs
9, vs. Virginia Tech (9/27)	29, twice
3, vs. Virginia (9/25)	13, vs. UT-Arlington (9/1/07)
.429, vs. Clemson (10/2)	Same
3, vs. Clemson (10/2)	Same
4, vs. Clemson (10/2)	5, three times

DATE	OPPONENT	RESULT	MS	SP	K	Е	TA	PCT	Α	SA	SE	RE	DIG	BS	BA	TOT	BE	BHE	PTS
Aug. 28	Florida Gulf Coast	W, 3-0		2	0	1	3	333	0	0	0	0	0	0	0	0	0	0	0.0
Aug. 29	Prairie View A&M	W, 3-0		3	0	2	6	333	0	0	0	0	1	0	0	0	0	0	0.0
Aug. 29	USF	L, 1-3		0	0	0	0	.000	0	0	0	0	0	0	0	0	0	0	0.0
Sept. 4	vs. Eastern Michigan	W, 3-0	DNP																
Sept. 5	vs. North Dakota State	W, 3-2		2	1	0	1	1.000	0	0	0	0	0	0	0	0	0	0	1.0
Sept. 5	at Northern Colorado	W, 3-0	DNP																
Sept. 10	at FIU	L, 0-3		2	1	1	3	.000	0	0	0	0	0	0	0	0	0	0	1.0
Sept. 11	Middle Tennessee State	W, 3-1		1	0	0	0	.000	0	0	1	0	0	0	0	0	0	0	0.0
Sept. 12	Albany (N.Y.)	W, 3-0	DNP																
Sept. 18	at #19 Florida State	L, 0-3	DNP																
Sept. 19	vs. Notre Dame	L, 2-3		1	0	0	1	.000	0	0	0	0	0	0	0	0	0	0	0.0
Sept. 25	Virginia	W, 3-1		3	3	0	4	.750	2	0	0	0	1	0	1	1	1	0	3.5
Sept. 27	Virginia Tech	L, 2-3		4	2	4	9	222	1	0	0	0	0	0	3	3	1	1	3.5
Oct. 2	Clemson	L, 2-3		5	6	0	14	.429	0	0	0	0	4	3	1	4	1	0	9.5
Oct. 4	Georgia Tech	W, 3-2		5	3	2	10	.100	3	0	0	0	1	1	1	2	0	0	4.5

#5 Jenna Berkley • Middle Blocker • 6-2 • Freshman • Wildwood, Mo. • Eureka HS



	2009 Match Highs	Career Match Highs
mpts:	2, vs. Prairie View A&M (8/29)	Same
3:	N/A	N/A
ng:	N/A	N/A
	N/A	N/A
5:	N/A	N/A
ks:	1, vs. Prairie View A&M (8/29)	Same

DATE	OPPONENT	RESULT	MS	SP	Κ	Е	ТА	РСТ	Α	SA	SE	RE	DIG	BS	BA	тот	BE	BHE	PTS
Aug. 28	Florida Gulf Coast	W, 3-0	DNP																
Aug. 29	Prairie View A&M	W, 3-0		3	0	1	2	500	0	0	0	0	0	0	1	1	0	0	0.5
Aug. 29	USF	L, 1-3	DNP																
Sept. 4	vs. Eastern Michigan	W, 3-0	DNP																
Sept. 5	vs. North Dakota State	W, 3-2		1	0	0	1	.000	0	0	0	0	0	0	0	0	0	0	0.0
Sept. 5	at Northern Colorado	W, 3-0	DNP																
Sept. 10	at FIU	L, 0-3	DNP																
Sept. 11	Middle Tennessee State	W, 3-1	DNP																
Sept. 12	Albany (N.Y.)	W, 3-0	DNP																
Sept. 18	at #19 Florida State	L, 0-3	DNP																
Sept. 19	vs. Notre Dame	L, 2-3	DNP																
Sept. 25	Virginia	W, 3-1	DNP																
Sept. 27	Virginia Tech	L, 2-3	DNP																
Oct. 2	Clemson	L, 2-3	DNP																
Oct. 4	Georgia Tech	W, 3-2	DNP																

L, 2-3

W, 3-2

Oct. 2

Oct. 4

Clemson

Georgia Tech

#6 Maria And Outside Hitt 5 10 . Soni Ä alhalm Swada Alloh int

- 285	#6 Mar	ia Anderss	son • O	utside	e Hitte	er • 5	-10 •	Senior •	Ang	gelhol	m, Sv	veden	• Alle	eberg	sgym	nasiet	•	
1	and the second s	2	2009 Ma	ntch H	ighs				Ca	reer N	Aatch	Highs	5					
1	Assists:		2, vs. Ea			an (9/-	4)		4,	vs. No	rth Ca	rolina	(10/18)	(08)				
	Attempts		1, vs. V		0	`	,		40	, twice				,				
	Kills:		3, vs. V	0	· · ·					·		Tech	(10/27/	(07)				
	Hitting:		267, vs.	0	· · ·					·	0		ge (10/)			
	Digs:		4, vs. N	0	· · ·		(0/5)			, vs. B				12/07	/			
	Aces:		, vs. Pra				· /			me		5/25/0	')					
	Blocks:		, vs. 112 5, vs. Vii			`	5/2)			me								
VIC	BIOCKS.	2	, vs. vn	ginia	recii (s	9/21)			Sa	me								
15																		
DATE	OPPONENT	RESULT	MS	SP	К	Е	ТА	РСТ	А	SA	SE	RE	DIG	BS	BA	тот	BE	BHE
Aug. 28	Florida Gulf Coast	W, 3-0	*	3	1	0	1	1.000	1	0	2	0	9	0	0	0	0	0
Aug. 29	Prairie View A&M	W, 3-0	*	3	1	0	1	1.000	1	7	1	1	1	0	0	0	0	0
Aug. 29	USF	L, 1-3	*	3	0	0	1	.000	0	1	0	0	3	0	0	0	0	0
Sept. 4	vs. Eastern Michigan	W, 3-0	*	3	1	0	1	1.000	2	0	3	0	3	0	0	0	0	0
Sept. 5	vs. North Dakota State	W, 3-2	*	5	3	0	5	.600	1	0	2	0	14	0	0	0	0	0
Sept. 5	at Northern Colorado	W, 3-0	*	3	0	1	2	500	1	0	2	1	4	0	0	0	0	0
Sept. 10	at FIU	L, 0-3	*	3	0	0	1	.000	1	1	0	2	10	0	0	0	0	0
Sept. 11	Middle Tennessee State	W, 3-1	*	4	0	0	0	.000	0	2	2	0	4	0	1	1	0	0
Sept. 12	Albany (N.Y.)	W, 3-0	*	3	1	0	1	1.000	1	0	0	1	7	0	0	0	0	0
Sept. 18	at #19 Florida State	L, 0-3	*	3	0	0	2	.000	0	0	2	1	2	0	0	0	0	0
Sept. 19	vs. Notre Dame	L, 2-3	*	5	0	0	0	.000	1	0	0	1	5	0	0	0	0	0
Sept. 25	Virginia	W, 3-1	*	4	13	5	30	.267	1	3	1	1	10	0	1	1	0	0
Sept. 27	Virginia Tech	L, 2-3	*	5	7	1	31	.194	1	2	0	0	11	2	3	5	1	0
Oct. 2	Clemson	L. 2-3	*	5	5	5	25	.000	1	3	3	1	12	0	2	2	0	0

5 5

*

*

5 2

5

4

25

18

.000

-.111

1

0

3

2

3 1

3

1

12

7

0

0

2

1

2

1

0 0

0 0 PTS 1.08.0 1.0 1.03.0 0.0 1.02.5 1.0 0.0 0.0 16.5

12.5

9.0

4.5

#9 Katie Gallagher • Setter • 5-11 • Junior • Winter Park, Fla. • Lake Highland Preparatory School

1000	#9 Katte	Ganagne	· · Seu		-11 -	Jum	01 - 11	inter 1	ai ĸ,	ria. •	Lake	: Ing	manu	riep	ai atu	iy Su	1001		
1		2	009 Ma	tch H	ighs					Caree	r Mate	h Hig	<u>ghs</u>						
4	Assists:	5	0, vs. N	orth D	akota	State	(9/5)			62, at '	Virgini	a (9/2	1/07)						
	Attempts	: 1	3, vs. N	orth D	akota	State	(9/5)			19, twi	0								
	Kills:		, vs. No							,		ncisco	(9/13/	(80					
(A))	Hitting:		556, vs.		· ·		State ((9/11)		· ·			to State		3/08)				
	Digs:		5, vs. N					(,,)					(24/08)	·	,				
18 AN	Aces:		, vs. Mi				· ·	1)		· ·	0		e (8/25/						
	Blocks:		, twice	aare r	ennest			1)		5, twic		,,,,,,,,,,,,,,,,,,,,,,,,,,,,,,,,,,,,,,,	0/20/	07)					
MACHA	Blocks.	5	, twice							<i>5</i> , twie	C								
1000																			
DATE	OPPONENT	RESULT	MS	SP	K	Е	ТА	РСТ	Α	SA	SE	RE	DIG	BS	BA	TOT	BE	BHE	PTS
Aug. 28	Florida Gulf Coast	W, 3-0	DNP																
Aug. 29	Prairie View A&M	W, 3-0	DNP																
Aug. 29	USF	L, 1-3	DNP																
Sept. 4	vs. Eastern Michigan	W, 3-0	*	3	1	2	5	200	44	0	0	0	5	0	2	2	0	0	2.0
Sept. 5	vs. North Dakota State	W, 3-2	*	5	4	0	13	.308	50	1	3	0	15	0	3	3	0	0	6.5
Sept. 5	at Northern Colorado	W, 3-0	*	3	3	0	8	.375	29	0	2	0	6	0	3	3	0	0	4.5
Sept. 10	at FIU	L, 0-3	*	3	3	0	7	.429	27	0	1	0	7	0	3	3	0	0	4.5
Sept. 11	Middle Tennessee State	W, 3-1	*	4	5	0	9	.556	47	2	0	0	4	0	5	5	0	1	9.5
Sept. 12	Albany (N.Y.)	W, 3-0	*	3	5	1	9	.444	35	0	1	0	8	0	5	5	2	1	7.5
Sept. 18	at #19 Florida State	L, 0-3	*	3	1	0	7	.143	25	0	0	0	5	0	0	0	0	0	1.0
Sept. 19	vs. Notre Dame	L, 2-3	*	5	6	0	12	.500	42	0	1	0	7	0	1	1	1	0	6.5
Sept. 25	Virginia	W, 3-1	DNP																
Sept. 27	Virginia Tech	L, 2-3	DNP																
Oct. 2	Clemson	L, 2-3	DNP																

Oct. 2ClemsonL, 2-3DNPOct. 4Georgia TechW, 3-2DNP



#11 Genny Mayhew • Outside Hitter • 5-11 • Senior • Clovis, Calif. • Clovis HS

Awards: 2009 – Miami/FIU Invitational All-Tournament Team

-			
		2009 Match Highs	Career Match Highs
111	Attempts:	41, vs. Middle Tennessee State (9/11)	68, at North Carolina (11/20/08)
AK	Kills:	15, vs. Notre Dame (9/19)	26, at Virginia Tech (9/20/07)
1 me	Hitting:	.571, vs. Prairie View A&M (8/29)	.632, at Wake Forest (11/3/07)
17	Digs:	16, vs. North Dakota State (9/5)	20, at Virginia (9/21/07)
	Aces:	2, vs. Prairie View A&M (8/29)	4, at Virginia Tech (10/14/06)
	Blocks:	6, vs. USF (8/29)	Same

DATE	OPPONENT	RESULT	MS	SP	Κ	E	TA	PCT	Α	SA	SE	RE	DIG	BS	BA	TOT	BE	BHE	PTS
Aug. 28	Florida Gulf Coast	W, 3-0	*	3	13	5	32	.250	1	0	0	0	9	0	1	1	0	0	13.5
Aug. 29	Prairie View A&M	W, 3-0	*	2	4	0	7	.571	2	2	0	0	3	0	2	2	0	0	7.0
Aug. 29	USF	L, 1-3	*	4	9	7	33	.061	1	0	0	1	3	1	5	6	1	1	12.5
Sept. 4	vs. Eastern Michigan	W, 3-0	*	3	9	2	24	.292	1	0	0	1	9	0	0	0	0	0	9.0
Sept. 5	vs. North Dakota State	W, 3-2	*	5	9	4	38	.132	1	0	0	1	16	0	2	2	0	0	2.0
Sept. 6	at Northern Colorado	W, 3-0	*	3	9	6	26	.115	2	0	0	0	3	1	1	2	0	0	10.5
Sept. 10	at FIU	L, 0-3	*	3	8	1	23	.304	1	1	0	1	6	0	0	0	0	0	9.0
Sept. 11	Middle Tennessee State	W, 3-1	*	4	13	4	41	.220	1	0	0	1	4	1	1	2	0	0	14.5
Sept. 12	Albany (N.Y.)	W, 3-0	*	3	8	1	32	.219	0	1	0	0	8	0	1	1	0	0	9.5
Sept. 18	at #19 Florida State	L, 0-3	*	3	4	7	18	167	0	0	0	2	10	0	0	0	1	0	4.0
Sept. 19	vs. Notre Dame	L, 2-3	*	5	15	6	38	.237	2	1	1	2	15	1	2	3	0	0	18.0
Sept. 25	Virginia	W, 3-1	DNP																
Sept. 27	Virginia Tech	L, 2-3	DNP																
Oct. 2	Clemson	L, 2-3	DNP																
Oct. 4	Georgia Tech	W, 3-2	DNP																

C.

#12 Lizzie Hale • Outside Hitter/Right Side • 6-0 • Freshman • Menlo Park, Calif. • Menlo HS

		2009 Match Highs	Career Match Highs
	Attempts:	2, vs. Prairie View A&M (8/29)	Same
25-14	Kills:	1, twice	Same
	Hitting:	1.000, at Northern Colorado (9/5)	Same
- AUX	Digs:	9, vs. Georgia Tech (10/4)	Same
1	Aces:	2, vs. Virginia Tech (9/27)	Same
- CONNES	Blocks:	1, vs. Prairie View A&M (8/29)	Same

DATE	OPPONENT	RESULT	MS	SP	K	Е	ТА	РСТ	A	SA	SE	RE	DIG	BS	BA	тот	BE	BHE	PTS
Aug. 28	Florida Gulf Coast	W, 3-0	DNP																
Aug. 29	Prairie View A&M	W, 3-0		2	1	0	2	.500	0	0	0	0	0	0	1	1	0	0	1.5
Aug. 29	USF	L, 1-3	DNP																
Sept. 4	vs. Eastern Michigan	W, 3-0		2	0	0	0	.000	0	0	1	0	1	0	0	0	0	0	0.0
Sept. 5	vs. North Dakota State	W, 3-2		4	0	0	0	.000	0	1	0	0	1	0	0	0	0	0	1.0
Sept. 5	at Northern Colorado	W, 3-0		3	1	0	1	1.000	0	1	1	0	1	0	0	0	0	0	2.0
Sept. 10	at FIU	L, 0-3		3	0	0	0	.000	0	0	0	0	1	0	0	0	0	0	0.0
Sept. 11	Middle Tennessee State	W, 3-1		3	0	0	0	.000	0	0	1	0	0	0	0	0	0	0	0.0
Sept. 12	Albany (N.Y.)	W, 3-0		3	0	0	0	.000	0	0	0	0	1	0	0	0	0	0	0.0
Sept. 18	at #19 Florida State	L, 0-3		3	0	0	0	.000	0	0	0	0	1	0	0	0	0	0	0.0
Sept. 19	vs. Notre Dame	L, 2-3		5	0	0	0	.000	0	0	0	0	2	0	0	0	0	0	0.0
Sept. 25	Virginia	W, 3-1		4	0	0	0	.000	1	1	0	1	1	0	0	0	0	0	1.0
Sept. 27	Virginia Tech	L, 2-3		5	0	0	0	.000	0	2	2	0	6	0	0	0	0	0	2.0
Oct. 2	Clemson	L, 2-3		5	0	0	1	.000	0	0	0	0	8	0	0	0	0	0	0.0
Oct. 4	Georgia Tech	W, 3-2		5	0	0	1	.000	2	1	1	0	9	0	0	0	0	0	1.0

#16 Griffin Udelson • Defensive Specialist • 5-7 • Senior • Attleboro, Mass. • Bishop Feehan HS

		2009 Match Highs	Career Match Highs
At	tempts:	N/A	N/A
Ki	lls:	N/A	N/A
Hi	tting:	N/A	N/A
Di	gs:	2, vs. Virginia Tech (9/27) Same
Ad	ces:	1, vs. Albany (9/12)	Same
BI	ocks:	N/A	N/A

DATE	OPPONENT	RESULT	MS	SP	K	Е	TA	РСТ	Α	SA	SE	RE	DIG	BS	BA	TOT	BE	BHE	PTS
Aug. 28	Florida Gulf Coast	W, 3-0	DNP																
Aug. 29	Prairie View A&M	W, 3-0		2	0	0	0	.000	0	0	0	0	0	0	0	0	0	0	0.0
Aug. 29	USF	L, 1-3	DNP																
Sept. 4	vs. Eastern Michigan	W, 3-0	DNP																
Sept. 5	vs. North Dakota State	W, 3-2	DNP																
Sept. 5	at Northern Colorado	W, 3-0		1	0	0	0	.000	0	0	0	0	0	0	0	0	0	0	0.0
Sept. 10	at FIU	L, 0-3	DNP																
Sept. 11	Middle Tennessee State	W, 3-1		1	0	0	0	.000	0	0	0	0	0	0	0	0	0	0	0.0
Sept. 12	Albany (N.Y.)	W, 3-0		2	0	0	0	.000	0	1	0	0	0	0	0	0	0	0	1.0
Sept. 18	at #19 Florida State	L, 0-3	DNP																
Sept. 19	vs. Notre Dame	L, 2-3	DNP																
Sept. 25	Virginia	W, 3-1		3	0	0	0	.000	0	0	0	0	0	0	0	0	0	0	0.0
Sept. 27	Virginia Tech	L, 2-3		5	0	0	0	.000	0	0	0	2	2	0	0	0	0	0	0.0
Oct. 2	Clemson	L, 2-3		2	0	0	0	.000	1	0	1	0	0	0	0	0	0	0	0.0
Oct. 4	Georgia Tech	W, 3-2		1	0	0	0	.000	0	0	0	0	0	0	0	0	0	0	0.0

#17 Christine Williamson • Outside Hitter/Right Side • 5-11 • Sophomore • Tampa, Fla. • Plant HS

PTS 2.5

BHE

BE

0 0

BA

1

TOT

2

T	Attempts Kills: Hitting: Digs: Aces: Blocks:	: 35 14 .3 2, N	009 Ma 5, vs. G 4, vs. G 33, at F twice /A vs. US	eorgia eorgia Florida	Tech Tech State	(10/4)		San San .36 3, 1 N/2	me me 64, at twice		-	-	1/9/08)	
DATE	OPPONENT	RESULT	MS	SP	K	Е	ТА	РСТ	Α	SA	SE	RE	DIG	BS
Aug. 28	Florida Gulf Coast	W, 3-0		2	1	0	3	.333	0	0	0	0	1	1
Aug. 29	Prairie View A&M	W, 3-0		1	1	0	2	.500	0	0	1	0	1	0
Aug. 29	USF	L, 1-3		4	5	3	10	.200	0	0	0	0	2	1

0		,																		
Aug. 29	Prairie View A&M	W, 3-0		1	1	0	2	.500	0	0	1	0	1	0	0	0	0	0	1.0	
Aug. 29	USF	L, 1-3		4	5	3	10	.200	0	0	0	0	2	1	2	3	0	0	7.0	
Sept. 4	vs. Eastern Michigan	W, 3-0	DNP																	
Sept. 5	vs. North Dakota State	W, 3-2		2	3	1	9	.222	1	0	0	0	2	0	1	1	0	0	1.0	
Sept. 5	at Northern Colorado	W, 3-0	DNP																	
Sept. 10	at FIU	L, 0-3		2	3	1	7	.286	0	0	0	0	0	0	1	1	0	0	3.5	
Sept. 11	Middle Tennessee State	W, 3-1		1	0	3	3	-1.000	1	0	0	0	1	0	0	0	0	0	0.0	
Sept. 12	Albany (N.Y.)	W, 3-0	DNP																	
Sept. 18	at #19 Florida State	L, 0-3		3	5	1	12	.333	0	0	0	0	1	0	1	1	0	0	5.5	
Sept. 19	vs. Notre Dame	L, 2-3		4	1	1	5	.000	0	0	0	1	1	0	1	1	1	0	1.5	
Sept. 25	Virginia	W, 3-1	*	4	2	2	8	.000	3	0	2	0	1	0	0	0	0	0	2.0	
Sept. 27	Virginia Tech	L, 2-3	*	5	5	3	11	.182	0	0	0	1	0	0	1	1	1	0	5.5	
Oct. 2	Clemson	L, 2-3	*	5	10	8	21	.095	2	0	0	0	2	0	0	0	0	0	10.0	
Oct. 4	Georgia Tech	W, 3-2	*	5	14	6	35	.229	1	0	0	0	1	1	0	1	2	0	15.0	



#21 Ali Becker • Middle Blocker • 6-1 • Sophomore • Katy, Texas • Cinco Ranch HS

Awards: 2009 - Hampton Inn & Suites Northern Colorado All-Tournament Team


	2009 Match Highs	Career Match Highs
mpts:	33, vs. Clemson (10/2)	Same
5:	14, at Notre Dame (9/19)	Same
ng:	.500, vs. Eastern Michigan (9/4)	.500, twice
:	5, vs. Middle Tennessee State (9/11)	Same
3:	N/A	1, vs. Alabama (9/6/08)
ks:	8, vs. USF (8/29)	Same

DATE	OPPONENT	RESULT	MS	SP	K	Е	TA	PCT	Α	SA	SE	RE	DIG	BS	BA	TOT	BE	BHE	PTS
Aug. 28	Florida Gulf Coast	W, 3-0	*	3	6	2	10	.400	0	0	1	0	1	0	0	0	0	0	6.0
Aug. 29	Prairie View A&M	W, 3-0	*	3	3	0	3	1.000	0	0	1	0	0	1	0	1	0	0	4.0
Aug. 29	USF	L, 1-3	*	4	5	1	12	.333	0	0	0	0	2	0	8	8	2	0	9.0
Sept. 4	vs. Eastern Michigan	W, 3-0	*	3	12	1	22	.500	0	0	2	0	0	0	3	3	0	0	13.5
Sept. 5	vs. North Dakota State	W, 3-2	*	5	11	3	29	.276	1	0	1	0	2	1	2	3	0	0	13.0
Sept. 5	at Northern Colorado	W, 3-0	*	3	6	2	15	.267	0	0	0	0	0	0	6	6	0	0	9.0
Sept. 10	at FIU	L, 0-3	*	3	4	1	9	.333	0	0	0	0	1	0	2	2	0	0	5.0
Sept. 11	Middle Tennessee State	W, 3-1	*	4	8	2	19	.316	1	0	1	1	5	0	5	5	0	0	10.5
Sept. 12	Albany (N.Y.)	W, 3-0	*	3	8	1	19	.368	0	0	1	0	1	0	4	4	1	0	10.0
Sept. 18	at #19 Florida State	L, 0-3	*	3	5	5	13	.000	0	0	1	0	0	1	2	3	0	0	7.0
Sept. 19	vs. Notre Dame	L, 2-3	*	5	14	3	26	.423	0	0	0	0	0	0	4	4	0	0	16.0
Sept. 25	Virginia	W, 3-1	*	4	8	2	20	.300	0	0	3	0	2	1	2	3	0	0	10.0
Sept. 27	Virginia Tech	L, 2-3	*	5	13	6	27	.259	0	0	0	0	4	0	6	6	0	0	16.0
Oct. 2	Clemson	L, 2-3	*	5	10	5	33	.152	0	0	1	0	0	1	3	4	0	0	12.5
Oct. 4	Georgia Tech	W, 3-2	*	5	5	4	12	.083	1	0	2	0	0	1	2	3	0	0	7.0

#23 Nrithya Sundararaman • Right Side/Setter • 5-10 • Freshman • Naperville, Ill. • Naperville HS

	2009 Match Highs	Career Match Highs
Assists:	58, vs. Clemson (10/2)	Same
Attempts:	14, vs. North Dakota State (9/5)	Same
Kills:	8, twice	Same
Hitting:	.778, vs. Middle Tennessee State (9/11)	Same
Digs:	14, vs. Virginia (9/25)	Same
Aces:	1, four times	Same
Blocks:	5, vs. Georgia Tech (10/4)	Same

DATE	OPPONENT	RESULT	MS	SP	K	E	TA	РСТ	Α	SA	SE	RE	DIG	BS	BA	TOT	BE	BHE	PTS
Aug. 28	Florida Gulf Coast	W, 3-0	*	3	2	0	8	.250	34	0	2	0	2	0	2	2	0	2	3.0
Aug. 29	Prairie View A&M	W, 3-0	*	3	5	1	6	.667	19	1	1	0	1	0	2	2	0	0	7.0
Aug. 29	USF	L, 1-3	*	4	2	2	8	.000	39	1	2	0	10	0	1	1	0	0	3.5
Sept. 4	vs. Eastern Michigan	W, 3-0		3	8	1	13	.538	0	0	0	0	0	0	0	0	0	1	8.0
Sept. 5	vs. North Dakota State	W, 3-2		5	8	3	14	.357	2	0	0	0	1	0	1	1	0	0	8.5
Sept. 5	at Northern Colorado	W, 3-0		3	5	2	12	.250	2	0	0	0	0	0	4	4	0	0	7.0
Sept. 10	at FIU	L, 0-3		3	1	1	9	.000	3	0	0	0	0	0	1	1	0	0	1.5
Sept. 11	Middle Tennessee State	W, 3-1		4	7	0	9	.778	0	0	0	0	1	0	4	4	0	0	9.0
Sept. 12	Albany (N.Y.)	W, 3-0		3	5	2	12	.250	2	0	0	0	0	0	1	1	0	0	5.5
Sept. 18	at #19 Florida State	L, 0-3		3	1	3	4	500	0	0	0	0	0	0	1	1	0	0	1.5
Sept. 19	vs. Notre Dame	L, 2-3		5	2	1	10	.100	1	0	0	0	1	0	1	1	0	1	2.5
Sept. 25	Virginia	W, 3-1	*	4	2	0	7	.286	49	1	2	0	14	1	0	1	2	0	4.0
Sept. 27	Virginia Tech	L, 2-3	*	5	3	2	8	.125	44	0	0	0	11	0	2	2	0	0	4.0
Oct. 2	Clemson	L, 2-3	*	5	2	0	7	.286	58	1	1	0	7	0	1	1	1	2	3.5
Oct. 4	Georgia Tech	W, 3-2	*	5	2	2	12	.000	54	0	0	0	9	1	4	5	0	1	5.0



#32 Lici McGee • Middle Blocker • 6-3 • Junior • Warr Acres, Okla. • Putnam City HS

Awards: 2009 - Hurricane Invitational All-Tournament Team; Miami/FIU Invitational All-Tournament Team


2009 Match Highs
1, twice
27, vs. Virginia (9/25)
12, vs. Georgia Tech (10/4)
.500, vs. Prairie View A&M (8/29)
3, vs. Virginia Tech (9/27)
9, vs. North Dakota State (9/5)

<u>Career Match Highs</u> 2, vs. UL-Monroe (8/30/08) Same 14, at San Francisco (9/13/08) .778, vs. UT-Pan American (8/30/08) 3, four times 11, vs. Florida State (9/19/08)

DATE	OPPONENT	RESULT	MS	SP	K	Е	TA	РСТ	Α	SA	SE	RE	DIG	BS	BA	TOT	BE	BHE	PTS
Aug. 28	Florida Gulf Coast	W, 3-0	*	3	10	3	19	.368	0	0	0	0	1	1	4	5	1	0	13.0
Aug. 29	Prairie View A&M	W, 3-0	*	3	8	1	14	.500	0	0	0	0	0	0	4	4	1	0	10.0
Aug. 29	USF	L, 1-3	*	4	9	6	21	.143	0	0	0	0	1	0	2	2	1	0	10.0
Sept. 4	vs. Eastern Michigan	W, 3-0	*	3	5	0	13	.385	0	0	0	0	1	0	0	0	0	0	5.0
Sept. 5	vs. North Dakota State	W, 3-2	*	5	9	5	23	.174	0	0	0	0	1	2	7	9	0	0	14.5
Sept. 5	at Northern Colorado	W, 3-0	*	3	9	3	18	.333	1	0	0	0	0	0	2	2	0	0	10.0
Sept. 10	at FIU	L, 0-3	*	3	7	3	15	.267	0	0	0	0	2	0	4	4	1	0	9.0
Sept. 11	Middle Tennessee State	W, 3-1	*	4	9	3	20	.300	0	0	0	0	0	1	3	4	0	0	11.5
Sept. 12	Albany (N.Y.)	W, 3-0	*	3	7	3	18	.222	0	0	0	0	1	2	5	7	1	0	11.5
Sept. 18	at #19 Florida State	L, 0-3	*	3	5	2	10	.300	0	0	0	0	1	1	1	2	0	0	6.5
Sept. 19	vs. Notre Dame	L, 2-3	*	5	3	4	15	067	0	0	0	0	0	0	3	3	1	1	4.5
Sept. 25	Virginia	W, 3-1	*	4	11	3	21	.381	1	0	0	0	1	2	1	3	2	0	13.5
Sept. 27	Virginia Tech	L, 2-3	*	5	6	5	27	.037	0	0	0	0	3	3	4	7	3	0	11.0
Oct. 2	Clemson	L, 2-3	*	2	0	1	4	250	0	0	0	0	0	0	0	0	0	0	0.0
Oct. 4	Georgia Tech	W, 3-2	*	5	12	6	25	.240	0	0	0	0	0	1	5	6	0	0	15.5

#36 Cassie Loessberg • Libero/Defensive Specialist • 5-7 • Senior • Sacramento, Calif. • St. Francis HS

Awards: 2009 - Hampton Inn & Suites Northern Colorado All-Tournament Team



	2009 Match Highs	Career Match Highs
	.500, vs. Virginia (9/25)	.364, vs. Virginia (11/11/06)
	1, vs. Virginia (9/25)	10 vs. Virginia (11/11/06)
:	2, twice	22 vs. Virginia (11/11/06)
	2, twice	6, vs. North Carolina (10/18/08)
	39, vs. North Dakota State (9/5)	49 vs. UT-Arlington (8/25/07)
	6, vs. USF (8/29)	6, three times
	N/A	2, twice

DATE	OPPONENT	RESULT	MS	SP	K	Е	TA	PCT	Α	SA	SE	RE	DIG	BS	BA	TOT	BE	BHE	PTS
Aug. 28	Florida Gulf Coast	W, 3-0	*	3	0	0	1	.000	2	1	1	1	22	0	0	0	0	0	1.0
Aug. 29	Prairie View A&M	W, 3-0	*	3	0	0	0	.000	1	1	1	2	2	0	0	0	0	0	1.0
Aug. 29	USF	L, 1-3	*	4	0	0	0	.000	6	1	1	2	16	0	0	0	0	0	1.0
Sept. 4	vs. Eastern Michigan	W, 3-0	*	3	0	0	0	.000	0	0	0	1	30	0	0	0	0	0	0.0
Sept. 5	vs. North Dakota State	W, 3-2	*	5	0	1	2	500	4	0	1	0	39	0	0	0	0	0	0.0
Sept. 5	at Northern Colorado	W, 3-0	*	3	0	0	0	.000	0	0	0	1	17	0	0	0	0	0	0.0
Sept. 10	at FIU	L, 0-3	*	3	0	0	0	.000	0	0	1	0	12	0	0	0	0	0	0.0
Sept. 11	Middle Tennessee State	W, 3-1	*	4	0	0	0	.000	4	1	0	1	32	0	0	0	0	0	1.0
Sept. 12	Albany (N.Y.)	W, 3-0	*	3	0	0	0	.000	3	1	1	0	17	0	0	0	0	0	1.0
Sept. 18	at #19 Florida State	L, 0-3	*	3	0	1	1	-1.000	2	0	1	0	9	0	0	0	0	0	0.0
Sept. 19	vs. Notre Dame	L, 2-3	*	5	0	0	1	.000	6	2	1	3	20	0	0	0	0	0	2.0
Sept. 25	Virginia	W, 3-1	*	4	1	0	2	.500	2	0	0	2	27	0	0	0	0	0	1.0
Sept. 27	Virginia Tech	L, 2-3	*	5	0	0	1	.000	1	0	1	1	13	0	0	0	0	0	0.0
Oct. 2	Clemson	L, 2-3	*	5	0	0	1	.000	2	2	1	1	28	0	0	0	0	0	2.0
Oct. 4	Georgia Tech	W, 3-2	*	5	0	0	1	.000	2	0	1	0	32	0	0	0	0	0	0.0

Last Four Miami Box Scores...

Volleyball Box Score 2009 University of Miami Volleyball Virginia vs Miami (Sep 25, 2009 at Coral Gables, Fla.)	Volleyball Box Score 2009 University of Miami Volleyball Virginia Tech vs Miami (Sep 27, 2009 at Coral Gables, Fla.)
## Virginia S K E TA Pct Ast Sa Preve RE Dig BS BLOCK Pts 2 Rachel Gray 4 1 1 3 .000 0 1 0 9 1 2 0 0 0 1 1 0 9 1 2 0 0 0 1 1 16 0 0 1 1 16 0 0 1 1 16 0	$ \begin{array}{c c c c c c c c c c c c c c c c c c c $
## Miami S K E TA Ped Ast SA SE RE Dig Biock pets Pets 2 Lane Carico 4 21 7 56 .250 0 0 1 1 1 1 1 1 1 1 1 1 1 0 0 0 2 2 1 3 1 1 1 0 0 0 0 1 1 1 0 0 0 2 2 1 3 0 2 0 1 0	## Miami s K E TA Pct Asi Serve Dig Biock Biock Bit R Pis 2 Lane Carico 5 18 7 6 19 1 0 16 0 2 0 0 2.0 0 0 0 0 0 0 0 1 0 16 0 2 0 0 1 0 12 0 0 1 1 0 1 0 0 1 0 0 1 0 0 1 0 0 1 0 0 1 0 0 1 0 0 0 1 0 0 0 1 0 <td< th=""></td<>
Volleyball Box Score 2009 University of Miami Volleyball Clemson vs Miami (Oct 02, 2009 at Coral Gables, Fla.)	Volleyball Box Score 2009 University of Miami Volleyball Georgia Tech vs Miami (Oct 04, 2009 at Coral Gables, Fla.)
Image: Sandra 5 K Attack Pc Ast Serve Block Block BH Pts 2 Adeleye, Sandra 5 K E TA Pc Ast Serve k block BH Pts 2 Adeleye, Sandra 5 K E TA Pc Ast Serve k block BH Pts 2 Adeleye, Sandra 5 10 1 2 -500 1 0	2009 University of Miami Volleyball Georgia Tech vs Miami (Oct 04, 2009 at Coral Gables, Fla.) $\frac{v}{2}$ Georgia Tech $\frac{s}{k}$ $\frac{e}{2}$ $\frac{7}{15}$ $\frac{810ck}{10}$
$\begin{array}{ c c c c c c c c c c c c c c c c c c c$	2009 University of Miami Volleyball Georgia Tech 's Hami (Oct 04, 2009 at Coral Gables, Fla.) $\frac{v}{2}$ Georgia Tech 's Hami (Oct 04, 2009 at Coral Gables, Fla.) $\frac{v}{2}$ Asia Stawicka 's - s + t + t + t + t + t + t + t + t + t +
Image: Second condition of the	2090 University of Miami Volleyball Georgia Tech vs Miami (Oct 04, 2009 at Coral Gables, Fla.) $\frac{\pi}{2}$ Georgia Tech $\frac{\pi}{2}$ <th< td=""></th<>



2009 University of Miami Volleyball Miami Overall Team Statistics (as of Oct 05, 2009) All matches



Overall record: 9-6 Conf: 2-3 Home: 6-3 Away: 1-2 Neutral: 2-1

Team Statistics				UM		OPP
ATTACK						
Kills				758		750
Errors				302		334
Total Attacks				1996		2120
Attack Pct				.228		.196
Kills/Set				13.1		12.9
SET						
Assists				700		689
Attempts				1974		2064
Assist Pct				.355		.334
Assists/Set				12.1		11.9
SERVE						
Aces				61		54
Errors				102		124
Attempts				1319		1251
Serve Pct				.923		.901
Aces/Set				1.1		0.9
SERVE RECEPTIONS						
Errors				54		61
Errors/Set				0.9		1.1
Attempts				1125		1214
Reception Pct				.952		.950
DEFENSE						
Digs				887		819
Digs/Set				15.3		14.1
BLOCKING						
Block Solo				41		36
Block Assist				196		151
Total Blocks			1	39.0		111.5
Blocks/Set				2.4		1.9
Block Errors				39		30
Ball handling errors				12		17
ATTENDANCE						
Total				4241		2377
Dates/Avg Per Date			ç)/471		3/792
Neutral site #/Avg			З	8/101		
Current win streak				1		-
Home win streak				1		-
Match wins by #sets	1st	2nd	3rd	4th	5th	Total
Miami	0	0	5	2	2	9
Opponents	0	0	2	1	3	6
Sata wan hu sat						Total
<u>Sets won by set</u> Miami	<u>1st</u> 11	2nd	3rd	4th	5th	Total
	4	8 7	10	3	2 3	34
Opponents	4	1	5	5	3	24
Points by set	1st	2nd	3rd	4th	5th	Total
Miami	364	350	353	186	67	1320
Opponents	322	347	330	181	60	1240



2009 University of Miami Volleyball Miami Overall Individual Statistics (as of Oct 05, 2009) All matches



Overall record: 9-6 Conf: 2-3 Home: 6-3 Away: 1-2 Neutral: 2-1

				Attack						Se	t			Serve						
##	Player	sp	mp-ms	k	k/s	е	ta	pct	а	a/s	ta	pct	sa	sa/s	se	ta	pct			
2	Lane Carico	58	15-15	243	4.19	92	629	.240	12	0.21	76	.158	12	0.21	27	217	.876			
4	Ariell Cooke	29	11-0	16	0.55	10	51	.118	6	0.21	15	.400	0	0.00	1	13	.923			
5	Jenna Berkley	4	2-0	0	0.00	1	3	333	0	0.00	0	.000	0	0.00	0	0	.000			
6	Maria Andersson	58	15-15	34	0.59	16	119	.151	12	0.21	80	.150	21	0.36	21	235	.911			
9	Katie Gallagher	29	8-8	28	0.97	3	70	.357	299	10.31	698	.428	3	0.10	8	100	.920			
11	Genny Mayhew	38	11-11	101	2.66	43	312	.186	12	0.32	52	.231	5	0.13	1	163	.994			
12	Lizzie Hale	47	13-0	2	0.04	0	5	.400	3	0.06	14	.214	6	0.13	6	153	.961			
16	Griffin Udelson	17	8-0	0	0.00	0	0	.000	1	0.06	2	.500	1	0.06	3	38	.921			
17	Christine Williamson	38	12-4	50	1.32	29	126	.167	8	0.21	24	.333	0	0.00	3	8	.625			
21	Ali Becker	58	15-15	118	2.03	38	269	.297	3	0.05	13	.231	0	0.00	13	65	.800			
23	Nrithya Sundararaman	58	15-7	55	0.95	20	139	.252	307	5.29	828	.371	4	0.07	8	82	.902			
32	Lici McGee	55	15-15	110	2.00	48	263	.236	2	0.04	12	.167	0	0.00	0	0	.000			
36	Cassie Loessberg	58	15-0	1	0.02	2	10	100	35	0.60	159	.220	9	0.16	11	245	.955			
	MIAMI	58	15-15	758	13.07	302	1996	.228	700	12.07	1974	.355	61	1.05	102	1319	.923			
	Opponents	58	15-15	750	12.93	334	2120	.196	689	11.88	2064	.334	54	0.93	124	1251	.901			

			Recept			Dig				Blocking				Point	S
##	Player	sp	re	ta	pct	dig	dig/s	bs	ba	total	blk/s	be	bhe	pts	pts/s
2	Lane Carico	58	9	258	.965	185	3.19	7	16	23	0.40	9	0	270.0	4.66
4	Ariell Cooke	29	0	3	1.000	7	0.24	4	6	10	0.34	3	1	23.0	0.79
5	Jenna Berkley	4	0	0	.000	0	0.00	0	1	1	0.25	0	0	0.5	0.12
6	Maria Andersson	58	10	241	.959	102	1.76	2	8	10	0.17	1	0	61.0	1.05
9	Katie Gallagher	29	0	0	.000	57	1.97	0	22	22	0.76	3	2	42.0	1.45
11	Genny Mayhew	38	9	202	.955	86	2.26	4	15	19	0.50	2	1	117.5	3.09
12	Lizzie Hale	47	1	51	.980	32	0.68	0	1	1	0.02	0	0	8.5	0.18
16	Griffin Udelson	17	0	0	.000	2	0.12	0	0	0	0.00	0	0	1.0	0.06
17	Christine Williamson	38	2	12	.833	13	0.34	3	8	11	0.29	4	0	57.0	1.50
21	Ali Becker	58	1	2	.500	18	0.31	6	49	55	0.95	3	0	148.5	2.56
23	Nrithya Sundararaman	58	0	1	1.000	57	0.98	2	25	27	0.47	3	7	73.5	1.27
32	Lici McGee	55	0	3	1.000	12	0.22	13	45	58	1.05	11	1	145.5	2.65
36	Cassie Loessberg	58	15	344	.956	316	5.45	0	0	0	0.00	0	0	10.0	0.17
-	TEAM	-	7	-	-	-	-	-	-	-	-	-	-	-	-
	MIAMI	58	54	1125	.952	887	15.29	41	196	139.0	2.40	39	12	958.0	16.52
	Opponents	58	61	1214	.950	819	14.12	36	151	111.5	1.92	30	17	915.5	15.78



2009 University of Miami Volleyball Miami Combined Team Statistics (as of Oct 05, 2009) All matches



RECORD:	OVERALL	HOME	AWAY	NEUTRAL
ALL GAMES	9-6	6-3	1-2	2-1
CONFERENCE	2-3	2-2	0-1	0-0
NON-CONFERENCE	7-3	4-1	1-1	2-1

					Attack			S	et		Serve			D	ig ,		E	Blocking				
##	Player	sp	k	k/s	е	ta	pct	а	a/s	sa	se	sa/s	re	dig	dig/s	bs	ba	total	blk/s	be	bhe	points
2	Lane Carico	58	243	4.19	92	629	.240	12	0.21	12	27	0.21	9	185	3.19	7	16	23	0.40	9	0	270.0
4	Ariell Cooke	29	16	0.55	10	51	.118	6	0.21	0	1	0.00	0	7	0.24	4	6	10	0.34	3	1	23.0
5	Jenna Berkley	4	0	0.00	1	3	333	0	0.00	0	0	0.00	0	0	0.00	0	1	1	0.25	0	0	0.5
6	Maria Andersson	58	34	0.59	16	119	.151	12	0.21	21	21	0.36	10	102	1.76	2	8	10	0.17	1	0	61.0
9	Katie Gallagher	29	28	0.97	3	70	.357	299	10.31	3	8	0.10	0	57	1.97	0	22	22	0.76	3	2	42.0
11	Genny Mayhew	38	101	2.66	43	312	.186	12	0.32	5	1	0.13	9	86	2.26	4	15	19	0.50	2	1	117.5
12	Lizzie Hale	47	2	0.04	0	5	.400	3	0.06	6	6	0.13	1	32	0.68	0	1	1	0.02	0	0	8.5
16	Griffin Udelson	17	0	0.00	0	0	.000	1	0.06	1	3	0.06	0	2	0.12	0	0	0	0.00	0	0	1.0
17	Christine Williamson	38	50	1.32	29	126	.167	8	0.21	0	3	0.00	2	13	0.34	3	8	11	0.29	4	0	57.0
21	Ali Becker	58	118	2.03	38	269	.297	3	0.05	0	13	0.00	1	18	0.31	6	49	55	0.95	3	0	148.5
23	Nrithya Sundararaman	58	55	0.95	20	139	.252	307	5.29	4	8	0.07	0	57	0.98	2	25	27	0.47	3	7	73.5
32	Lici McGee	55	110	2.00	48	263	.236	2	0.04	0	0	0.00	0	12	0.22	13	45	58	1.05	11	1	145.5
36	Cassie Loessberg	58	1	0.02	2	10	100	35	0.60	9	11	0.16	15	316	5.45	0	0	0	0.00	0	0	10.0
	TEAM	-	-	-	-	-	-	-	-	-	-	-	7	-	-	-	-	-	-	-	-	-
	MIAMI	58	758	13.07	302	1996	.228	700	12.07	61	102	1.05	54	887	15.29	41	196	139.0	2.40	39	12	958.0
	Opponents	58	750	12.93	334	2120	.196	689	11.88	54	124	0.93	61	819	14.12	36	151	111.5	1.92	30	17	915.5

Team Statistics	UM	OPP	Date	Opponent		Score	Score by set	Att.
ATTACK			!Aug 28	FLORIDA GULF COAST	W	3-0	25-20,25-17,25-17	471
Kills	758	750	!Aug 29	PRAIRIE VIEW A&M	W	3-0	25-8,25-17,25-16	329
Errors	302	334	!Aug 29	USF	L	1-3	18-25,24-26,25-18,22-25	504
Total Attacks	1996	2120	\$Sep 04	vs Eastern Michigan	W	3-0	25-19,25-21,25-21	102
Attack Pct	.228	.196	\$Sep 05	vs North Dakota State	W	3-2	25-18,22-25,20-25,25-10,15-6	116
Kills/Set	13.1	12.9	\$Sep 05	at Northern Colorado	W	3-0	25-23,26-24,26-24	408
SET			%Sep 10	at FIU	L	0-3	24-26,24-26,17-25	857
Assists	700	689	%Sep 11	MIDDLE TENNESSEE ST.	W	3-1	23-25,26-24,25-17,25-19	521
Attempts	1974	2064	%Sep 12	ALBANY	W	3-0	25-22,25-21,25-20	419
Assist Pct	.355	.334	*Sep 18	at #19 Florida State	L	0-3	20-25,15-25,17-25	1112
Assists/Set	12.1	11.9	Sep 19	vs Notre Dame	L	2-3	25-17,25-23,21-25,15-25,13-15	86
SERVE			*Sep 25	VIRGINIA	W	3-1	25-22,18-25,25-21,25-21	571
Aces	61	54	*Sep 27	VIRGINIA TECH	L	2-3	29-27,21-25,25-22,27-29,11-15	304
Errors	102	124	*Oct 02	CLEMSON	L	2-3	25-23,25-22,21-25,22-25,13-15	831
Attempts	1319	1251	*Oct 04	GEORGIA TECH	W	3-2	25-22,24-26,31-29,25-27,15-9	291
Serve Pct	.923	.901						
Aces/Set	1.1	0.9	* = Atlantic (Coast Conference match				
SERVE RECEPTIONS			! = Hurrican	e Invitational (Coral Gables, Fla.))			
Errors	54	61	\$ = Hamptor	n Inn & Suites Tournament (Gree	eley, Col	o.)		
Errors/Set	0.9	1.1	% = Miami/F	IU Invitational (Coral Gables, Fla	a.)			
Attempts	1125	1214						
Reception Pct	.952	.950	Record in 3-	set matches: 5-2				
DEFENSE			Record in 4-	set matches: 2-1				
Digs	887	819	Record in 5-	set matches: 2-3				
Digs/Set	15.3	14.1						
BLOCKING								
Plack Sala	/1	24						

41

196

2.4

39

12

4241

9/471

3/101

1

1

139.0

Block Solo

Block Assist

Total Blocks

Blocks/Set

Block Errors

ATTENDANCE

Total

Ball handling errors

Dates/Avg Per Date

Neutral site #/Avg Current win streak

Home win streak

36

151

1.9

30

17

2377

3/792

-

-

111.5

2009 University of Miami Volleyball Miami Team Match-by-Match (as of Oct 05, 2009) All matches



		1		- 11	1.	1			1				1			1	L I		h. 1 1		I			
	_			atta	ack			set			ser	ve		r	ecept				block	5				
Date	Opponent	sp	k	е	ta	pct	а	ta	pct	sa	se	ta	pct	re	ta	pct	dig	bs	ba	be	total	bhe	points	score
Aug 28, 2009	FLORIDA GULF COAST	3	44	14	108	.278	38	108	.352	4	6	74	.919	2	51	.961	58	2	8	1	6.0	2	54.0	3-0
Aug 29, 2009	PRAIRIE VIEW A&M	3	30	6	57	.421	23	51	.451	12	6	75	.920	4	33	.879	17	2	10	2	7.0	0	49.0	3-0
Aug 29, 2009	USF	4	52	26	130	.200	47	128	.367	3	4	91	.956	5	87	.943	44	2	20	5	12.0	1	67.0	1-3
Sep 04, 2009	vs Eastern Michigan	3	52	13	118	.331	48	120	.400	1	9	74	.878	2	64	.969	55	1	6	0	4.0	1	57.0	3-0
Sep 05, 2009	vs North Dakota State	5	67	27	186	.215	62	193	.321	4	8	108	.926	1	78	.987	113	4	18	0	13.0	0	84.0	3-2
Sep 05, 2009	at Northern Colorado	3	42	20	109	.202	35	105	.333	1	9	76	.882	3	70	.957	39	1	16	0	9.0	0	52.0	3-0
Sep 10, 2009	at FIU	3	34	13	102	.206	32	91	.352	2	2	66	.970	3	67	.955	48	1	12	2	7.0	0	43.0	0-3
Sep 11, 2009	MIDDLE TENNESSEE ST.	4	56	17	133	.293	54	124	.435	5	11	98	.888	5	70	.929	57	3	19	1	12.5	1	73.5	3-1
Sep 12, 2009	ALBANY	3	44	12	125	.256	43	109	.394	3	6	73	.918	3	62	.952	52	2	18	6	11.0	1	58.0	3-0
Sep 18, 2009	at Florida State	3	28	24	91	.044	28	101	.277	1	5	53	.906	3	68	.956	37	3	6	1	6.0	0	35.0	0-3
Sep 19, 2009	vs Notre Dame	5	57	21	144	.250	54	152	.355	5	3	99	.970	11	93	.882	74	1	14	3	8.0	2	70.0	2-3
Sep 25, 2009	VIRGINIA	4	61	19	148	.284	59	149	.396	5	9	92	.902	5	84	.940	74	5	6	7	8.0	0	74.0	3-1
Sep 27, 2009	VIRGINIA TECH	5	54	28	170	.153	50	169	.296	5	6	113	.947	3	99	.970	66	5	21	6	15.5	1	74.5	2-3
Oct 02, 2009	CLEMSON	5	69	30	189	.206	64	188	.340	7	10	107	.907	2	101	.980	78	4	8	2	8.0	2	84.0	2-3
Oct 04, 2009	GEORGIA TECH	5	68	32	186	.194	63	186	.339	3	8	120	.933	2	98	.980	75	5	14	3	12.0	1	83.0	3-2
		58	758	302	1996	.228	700	1974	.355	61	102	1319	.923	54 1	125	.952	887	41	196	39	139.0	12	958.0	
Opponents		58	750	334	2120	.196	689	2064	.334	54	124	1251	.901	61 1	214	.950	819	36	151	30	111.5	17	915.5	

Sets played: 58 Kills per set: 13.07 Assists per set: 12.07 Service aces per set: 1.05 Digs per set: 15.29 Blocks per set: 2.40 Points per set: 16.52 Ball handling errors per set: 0.21 Reception errors per set: 0.93

2009 University of Miami Volleyball Miami Opponent Match-by-Match (as of Oct 05, 2009) All matches



OPPONENT STATS

		I				I			I				1			I	I				1			
				atta	ack			set			ser	ve		r	ecept				block	king				
Date	Opponent	sp	k	е	ta	pct	а	ta	pct	sa	se	ta	pct	re	ta	pct	dig	bs	ba	be	total	bhe	points	score
Aug 28, 2009	FLORIDA GULF COAST	3	29	19	113	.088	27	111	.243	2	4	55	.927	4	68	.941	44	2	6	1	5.0	2	36.0	3-0
Aug 29, 2009	PRAIRIE VIEW A&M	3	24	21	66	.045	23	72	.319	4	9	42	.786	12	68	.824	20	1	4	0	3.0	2	31.0	3-0
Aug 29, 2009	USF	4	58	25	140	.236	52	137	.380	5	6	94	.936	3	87	.966	45	4	17	4	12.5	2	75.5	1-3
Sep 04, 2009	vs Eastern Michigan	3	35	17	113	.159	33	113	.292	2	2	66	.970	1	64	.984	46	0	4	0	2.0	2	39.0	3-0
Sep 05, 2009	vs North Dakota State	5	44	26	191	.094	41	192	.214	1	5	83	.940	4	100	.960	82	1	8	0	5.0	0	50.0	3-2
Sep 05, 2009	at Northern Colorado	3	37	25	116	.103	35	122	.287	3	3	74	.959	1	67	.985	40	1	10	0	6.0	0	46.0	3-0
Sep 10, 2009	at FIU	3	58	18	132	.303	53	113	.469	3	9	76	.882	2	64	.969	50	1	8	0	5.0	0	66.0	0-3
Sep 11, 2009	MIDDLE TENNESSEE ST.	4	51	18	138	.239	47	133	.353	5	16	86	.814	5	87	.943	50	0	8	0	4.0	2	60.0	3-1
Sep 12, 2009	ALBANY	3	40	23	122	.139	39	113	.345	3	4	66	.939	3	67	.955	62	1	6	1	4.0	1	47.0	3-0
Sep 18, 2009	at Florida State	3	40	17	106	.217	32	99	.323	3	6	74	.919	1	47	.979	34	3	20	1	13.0	0	56.0	0-3
Sep 19, 2009	vs Notre Dame	5	67	22	174	.259	59	169	.349	11	12	105	.886	5	96	.948	59	4	15	1	11.5	0	89.5	2-3
Sep 25, 2009	VIRGINIA	4	56	20	160	.225	48	152	.316	5	6	90	.933	5	83	.940	64	2	13	4	8.5	0	69.5	3-1
Sep 27, 2009	VIRGINIA TECH	5	78	31	190	.247	70	187	.374	3	19	118	.839	5	107	.953	72	8	4	7	10.0	4	91.0	2-3
Oct 02, 2009	CLEMSON	5	64	20	169	.260	61	163	.374	2	8	109	.927	7	97	.928	80	3	20	5	13.0	1	79.0	2-3
Oct 04, 2009	GEORGIA TECH	5	69	32	190	.195	69	188	.367	2	15	113	.867	3	112	.973	71	5	8	6	9.0	1	80.0	3-2
		58	750	334	2120	.196	689	2064	.334	54	124	1251	.901	61 1	1214	.950	819	36	151	30	111.5	17	915.5	
Miami		58	758	302	1996	.228	700	1974	.355	61	102	1319	.923	54 1	1125	.952	887	41	196	39	139.0	12	958.0	

Sets played: 58 Kills per set: 12.93 Assists per set: 11.88 Service aces per set: 0.93 Digs per set: 14.12 Blocks per set: 1.92

Points per set: 15.78 Ball handling errors per set: 0.29 Reception errors per set: 1.05





INDIVIDUAL MATCH HIGHS

ATTACK PERCENT (K-E-TA) minimum 12 kills

	ATTACK PERCENT (K-E-TA) minimum 12 kills
.500 (12- 1-22)	Ali Becker vs Eastern Michigan (Sep 04, 2009 in Greeley, Colo.)
.423 (14- 3-26) .333 (22- 7-45)	Ali Becker vs Notre Dame (Sep 19, 2009 in Tallahassee, Fla.)
.335 (22-7-45) .306 (30- 8-72)	Lane Carico vs USF (Aug 29, 2009) Lane Carico vs Georgia Tech (Oct 04, 2009)
.301 (36-11-83)	Lane Carico vs Clemson (Oct 02, 2009)
.281 (14- 5-32)	Lane Carico vs Middle Tennessee St. (Sep 11, 2009)
.278 (16- 6-36)	Lane Carico vs Notre Dame (Sep 19, 2009 in Tallahassee, Fla.)
.267 (13- 5-30)	Maria Andersson vs Virginia (Sep 25, 2009)
.259 (13- 6-27)	Ali Becker vs Virginia Tech (Sep 27, 2009)
.250 (21- 7-56)	Lane Carico vs Virginia (Sep 25, 2009)
	KILLS (K-E-TA)
36 (36-11-83) 5s	Lane Carico vs Clemson (Oct 02, 2009)
30 (30- 8-72) 5s	Lane Carico vs Georgia Tech (Oct 04, 2009)
22 (22- 7-45) 4s	Lane Carico vs USF (Aug 29, 2009)
21 (21- 7-56) 4s	Lane Carico vs Virginia (Sep 25, 2009)
19 (Ì9-10-51)́ 5s	Lane Carico vs North Dakota State (Sep 05, 2009 in Greeley, Colo.)
18 (18- 7-56) 5s	Lane Carico vs Virginia Tech (Sep 27, 2009)
16 (16- 7-40) 3s	Lane Carico vs Eastern Michigan (Sep 04, 2009 in Greeley, Colo.)
16 (16- 6-36) 5s	Lane Carico vs Notre Dame (Sep 19, 2009 in Tallahassee, Fla.)
15 (15- 6-38) 5s	Genny Mayhew vs Notre Dame (Sep 19, 2009 in Tallahassee, Fla.)
14 (14- 5-32) 4s	Lane Carico vs Middle Tennessee St. (Sep 11, 2009)
	<u>KILLS 3-SETS (K-E-TA)</u>
16 (16- 7-40)	Lane Carico vs Eastern Michigan (Sep 04, 2009 in Greeley, Colo.)
13 (13- 5-32)	Genny Mayhew vs Florida Gulf Coast (Aug 28, 2009)
12 (12- 1-22)	Ali Becker vs Eastern Michigan (Sep 04, 2009 in Greeley, Colo.)
11 (11- 3-31)	Lane Carico vs Florida Gulf Coast (Aug 28, 2009)
10 (10- 4-34)	Lane Carico vs Albany (Sep 12, 2009)
	KILLS 4-SETS (K-E-TA)
22 (22- 7-45)	Lane Carico vs USF (Aug 29, 2009)
21 (21- 7-56)	Lane Carico vs Virginia (Šep 25, 2009)
14 (14- 5-32)	Lane Carico vs Middle Tennessee St. (Sep 11, 2009)
13 (13- 5-30)	Maria Andersson vs Virginia (Sep 25, 2009)
13 (13- 4-41)	Genny Mayhew vs Middle Tennessee St. (Sep 11, 2009)
	KILLS 5-SETS (K-E-TA)
36 (36-11-83)	Lane Carico vs Clemson (Oct 02, 2009)
30 (30- 8-72)	Lane Carico vs Georgia Tech (Oct 04, 2009)
19 (19-10-51)	Lane Carico vs North Dakota State (Sep 05, 2009 in Greeley, Colo.)
18 (18- 7-56)	Lane Carico vs Virginia Tech (Sep 27, 2009)
16 (16- 6-36)	Lane Carico vs Notre Dame (Sep 19, 2009 in Tallahassee, Fla.)
	TOTAL ATTEMPTS (K-E-TA)
83 (36-11-83) 5s	Lane Carico vs Clemson (Oct 02, 2009)
72 (30- 8-72) 5s	Lane Carico vs Georgia Tech (Oct 04, 2009)
56 (18- 7-56) 5s	Lane Carico vs Virginia Tech (Sep 27, 2009)
56 (21- 7-56) 4s	Lane Carico vs Virginia (Sep 25, 2009)
51 (19-10-51) 5s	Lane Carico vs North Dakota State (Sep 05, 2009 in Greeley, Colo.)
45 (22- 7-45) 4s	Lane Carico vs USF (Aug 29, 2009)
41 (13- 4-41) 4s	Genny Mayhew vs Middle Tennessee St. (Sep 11, 2009)
40 (16- 7-40) 3s	Lane Carico vs Eastern Michigan (Sep 04, 2009 in Greeley, Colo.) Genny Mayhew vs North Dakota State (Sep 05, 2009 in Greeley, Colo.)
38 (9- 4-38) 5s 38 (15- 6-38) 5s	Genny Maynew vs Notre Dame (Sep 19, 2009 in Tallahassee, Fla.)
38 (13- 0-36) 38	
	TOTAL ATTEMPTS 3-SETS (K-E-TA)
40 (16- 7-40)	Lane Carico vs Eastern Michigan (Sep 04, 2009 in Greeley, Colo.)
34 (10- 4-34)	Lane Carico vs Albany (Sep 12, 2009)
32 (8-1-32)	Genny Mayhew vs Albany (Sep 12, 2009)
32 (13- 5-32)	Genny Mayhew vs Florida Gulf Coast (Aug 28, 2009)
31 (11- 3-31)	Lane Carico vs Florida Gulf Coast (Aug 28, 2009)
	TOTAL ATTEMPTS 4-SETS (K-E-TA)
56 (21- 7-56)	Lane Carico vs Virginia (Sep 25, 2009)
45 (22- 7-45)	Lane Carico vs USF (Aug 29, 2009)
41 (13- 4-41)	Genny Mayhew vs Middle Tennessee St. (Sep 11, 2009)
33 (9-7-33)	Genny Mayhew vs USF (Aug 29, 2009)
32 (14- 5-32)	Lane Carico vs Middle Tennessee St. (Sep 11, 2009)
	TOTAL ATTEMPTS 5-SETS (K-E-TA)
83 (36-11-83)	Lane Carico vs Clemson (Oct 02, 2009)
72 (30- 8-72)	Lane Carico vs Georgia Tech (Oct 04, 2009)
56 (18- 7-56)	Lane Carico vs Virginia Tech (Sep 27, 2009)
51 (19-10-51) .38 (9- 4-38)	Lane Carico vs North Dakota State (Sep 05, 2009 in Greeley, Colo.) Genny Maybew vs North Dakota State (Sep 05, 2009 in Greeley, Colo.)
.30 (9- 4- 38)	GENUV WAVDEW VS NUTH DAKUTA STATE (SED US, ZUUS ID GTEELEV, LOID)

38 (9-4-38) Genny Mayhew vs North Dakota State (Sep 05, 2009 in Greeley, Colo.)





POINTS

		FOINTS
37.5 (36-	1- 0.5) 5s	Lane Carico vs Clemson (Oct 02, 2009)
30.5 (30-	0- 0.5) 5s	Lane Carico vs Georgia Tech (Oct 04, 2009)
23.0 (22-	0-1.0) 4s	Lane Carico vs USF (Aug 29, 2009)
23.0 (19-	2-2.0) 5s	Lane Carico vs North Dakota State (Sep 05, 2009 in Greeley, Colo.)
22.5 (21-	0-1.5) 4s	Lane Carico vs Virginia (Sep 25, 2009)
		POINTS 3-SETS
18 5 (1	16- 1- 1.5)	Lane Carico vs Eastern Michigan (Sep 04, 2009 in Greeley, Colo.)
		Lane Carico vs Florida Gulf Coast (Aug 28, 2009)
(,	Genny Mayhew vs Florida Gulf Coast (Aug 28, 2009)
,		Ali Becker vs Eastern Michigan (Sep 04, 2009 in Greeley, Colo.)
		Lici McGee vs Florida Gulf Coast (Aug 28, 2009)
10.0 (10 0 0.0)	
		POINTS 4-SETS
,	,	Lane Carico vs USF (Aug 29, 2009)
(Lane Carico vs Virginia (Sep 25, 2009)
16.5 (1	13- 3- 0.5)	Maria Andersson vs Virginia (Sep 25, 2009)
15.0 (1		Lane Carico vs Middle Tennessee St. (Sep 11, 2009)
14.5 (1	13- 0- 1.5)	Genny Mayhew vs Middle Tennessee St. (Sep 11, 2009)
		POINTS 5-SETS
37 5 (3	36- 1- 0.5)	Lane Carico vs Clemson (Oct 02, 2009)
		Lane Carico vs Georgia Tech (Oct 04, 2009)
		Lane Carico vs North Dakota State (Sep 05, 2009) in Greeley, Colo.)
,		Lane Carico vs Virginia Tech (Sep 27, 2009)
		Lane Carico vs Virginia Tech (Sep 27, 2009) Lane Carico vs Notre Dame (Sep 19, 2009 in Tallahassee, Fla.)
19.0 (10-2-1.0)	Lane Ganeto vs notre Dame (Gep 19, 2009 in Tallandssee, 11d.)





- ASSISTS 58 (5s) Nrithya Sundararaman vs Clemson (Oct 02, 2009) 54 (5s) Nrithya Sundararaman vs Georgia Tech (Oct 04, 2009) 50 (5s) Katie Gallagher vs North Dakota State (Sep 05, 2009 in Greeley, Colo.) 49 (4s) Nrithya Sundararaman vs Virginia (Sep 25, 2009) Katie Gallagher vs Middle Tennessee St. (Sep 11, 2009) 47 (4s) ASSISTS 3-SETS Katie Gallagher vs Eastern Michigan (Sep 04, 2009 in Greeley, Colo.) 44 Katie Gallagher vs Albany (Sep 12, 2009) 35 34 Nrithya Sundararaman vs Florida Gulf Coast (Aug 28, 2009) 29 Katie Gallagher at Northern Colorado (Sep 05, 2009) Katie Gallagher at FIU (Sep 10, 2009) 27 ASSISTS 4-SETS 49 Nrithya Sundararaman vs Virginia (Sep 25, 2009) Katie Gallagher vs Middle Tennessee St. (Sep 11, 2009) 47 39 Nrithya Sundararaman vs USF (Aug 29, 2009) Cassie Loessberg vs USF (Aug 29, 2009) 6 4 Cassie Loessberg vs Middle Tennessee St. (Sep 11, 2009)

ASSISTS 5-SETS

- Nrithya Sundararaman vs Clemson (Oct 02, 2009) 58
- 54 Nrithya Sundararaman vs Georgia Tech (Oct 04, 2009) 50
- Katie Gallagher vs North Dakota State (Sep 05, 2009 in Greeley, Colo.)
- 44 Nrithya Sundararaman vs Virginia Tech (Sep 27, 2009)
- 42 Katie Gallagher vs Notre Dame (Sep 19, 2009 in Tallahassee, Fla.)

DIGS

- Cassie Loessberg vs North Dakota State (Sep 05, 2009 in Greeley, Colo.) 39 (5s) 32 (5s)
 - Cassie Loessberg vs Georgia Tech (Oct 04, 2009)
- 32 (4s) Cassie Loessberg vs Middle Tennessee St. (Sep 11, 2009)
- 30 (3s) Cassie Loessberg vs Eastern Michigan (Sep 04, 2009 in Greeley, Colo.)
- 28 (5s) Cassie Loessberg vs Clemson (Oct 02, 2009)

DIGS 3-SETS

- Cassie Loessberg vs Eastern Michigan (Sep 04, 2009 in Greeley, Colo.) 30
- Cassie Loessberg vs Florida Gulf Coast (Aug 28, 2009) 22
- Cassie Loessberg at Northern Colorado (Sep 05, 2009) 17
- 17 Cassie Loessberg vs Albany (Sep 12, 2009)
- Lane Carico vs Florida Gulf Coast (Aug 28, 2009) 13

DIGS 4-SETS

- Cassie Loessberg vs Middle Tennessee St. (Sep 11, 2009) 32
- Cassie Loessberg vs Virginia (Sep 25, 2009) 27
- 17 Lane Carico vs Virginia (Sep 25, 2009)
- 16 Cassie Loessberg vs USF (Aug 29, 2009)
- 14 Nrithya Sundararaman vs Virginia (Sep 25, 2009)

DIGS 5-SETS

- 39 Cassie Loessberg vs North Dakota State (Sep 05, 2009 in Greeley, Colo.)
- Cassie Loessberg vs Georgia Tech (Oct 04, 2009) 32
- 28 Cassie Loessberg vs Clemson (Oct 02, 2009)
- 23 Lane Carico vs Notre Dame (Sep 19, 2009 in Tallahassee, Fla.)
- 22 Lane Carico vs North Dakota State (Sep 05, 2009 in Greeley, Colo.)

ACES

- Maria Andersson vs Prairie View A&M (Aug 29, 2009) 7
- Lane Carico vs Florida Gulf Coast (Aug 28, 2009) 3
 - Maria Andersson vs Clemson (Oct 02, 2009)
- 3 Maria Andersson vs Virginia (Sep 25, 2009) 3
- 2 Maria Andersson vs Georgia Tech (Oct 04, 2009)

BLOCKS (BS-BA)

- Lici McGee vs North Dakota State (Sep 05, 2009 in Greeley, Colo.)
- 9 (2-7) 8 (0-8) Ali Becker vs USF (Aug 29, 2009)
- 7 (3-4) Lici McGee vs Virginia Tech (Sep 27, 2009)
- Lici McGee vs Albany (Sep 12, 2009) 7 (2-5)
- 6 (1-5) Lici McGee vs Georgia Tech (Oct 04, 2009)
- Genny Mayhew vs USF (Aug 29, 2009) 6 (1-5)
- 6 (0-6) Ali Becker at Northern Colorado (Sep 05, 2009)
- 6 (0-6) Ali Becker vs Virginia Tech (Sep 27, 2009)
- 5 (2-3) Maria Andersson vs Virginia Tech (Sep 27, 2009)
- 5 (1-4) Nrithya Sundararaman vs Georgia Tech (Oct 04, 2009)





TEAM MATCH HIGHS

ATTACK PERCENT (K-E-TA)

	<u>ATTACK PERCENT (K-E-TA)</u>	
.421 (30- 6- 57)	vs Prairie View A&M (Aug 29, 2009)	
.331 (52-13-118)	vs Eastern Michigan (Sep 04, 2009 in Greeley, Colo.)	
.293 (56-17-133)	vs Middle Tennessee St. (Sep 11, 2009)	
.284 (61-19-148)	vs Virginia (Sep 25, 2009)	
.278 (44-14-108)	vs Florida Gulf Coast (Aug 28, 2009)	
.256 (44-12-125)	vs Albany (Sep 12, 2009)	
.250 (57-21-144)	vs Notre Dame (Sep 19, 2009 in Tallahassee, Fla.)	
.215 (67-27-186) .206 (69-30-189)	vs North Dakota State (Sep 05, 2009 in Greeley, Colo.) vs Clemson (Oct 02, 2009)	
.206 (34-13-102)	at FIU (Sep 10, 2009)	
.200 (34 13 102)		
	<u>KILLS (K-E-TA)</u>	
69 (69-30-189) 5s	vs Clemson (Oct 02, 2009)	
68 (68-32-186) 5s	vs Georgia Tech (Oct 04, 2009)	
67 (67-27-186) 5s 61 (61-19-148) 4s	vs North Dakota State (Sep 05, 2009 in Greeley, Colo.) vs Virginia (Sep 25, 2009)	
57 (57-21-144) 5s	vs Notre Dame (Sep 19, 2009) in Tallahassee, Fla.)	
56 (56-17-133) 4s	vs Middle Tennessee St. (Sep 11, 2009)	
54 (54-28-170) 5s	vs Virginia Tech (Sep 27, 2009)	
52 (52-13-118) 3s	vs Eastern Michigan (Sep 04, 2009 in Greeley, Colo.)	
52 (52-26-130) 4s	vs USF (Aug 29, 2009)	
44 (44-14-108) 3s	vs Florida Gulf Coast (Aug 28, 2009)	
· · · · · · · · · · · · · · · · · · ·		
EQ (EQ 40 410)	KILLS 3-SETS (K-E-TA)	
52 (52-13-118)	vs Eastern Michigan (Sep 04, 2009 in Greeley, Colo.)	
44 (44-12-125) 44 (44-14-108)	vs Albany (Sep 12, 2009) vs Florida Gulf Coast (Aug 28, 2009)	
42 (42-20-109)	at Northern Colorado (Sep 05, 2009)	
34 (34-13-102)	at FIU (Sep 10, 2009)	
04 (04 40 440)	KILLS 4-SETS (K-E-TA)	
61 (61-19-148)	vs Virginia (Sep 25, 2009)	
56 (56-17-133) 52 (52-26-130)	vs Middle Tennessee St. (Sep 11, 2009)	
52 (52-20-150)	vs USF (Aug 29, 2009)	
	<u>KILLS 5-SETS (K-E-TA)</u>	
69 (69-30-189)	vs Clemson (Oct 02, 2009)	
68 (68-32-186)	vs Georgia Tech (Oct 04, 2009)	
67 (67-27-186)	vs North Dakota State (Sep 05, 2009 in Greeley, Colo.)	
57 (57-21-144)	vs Notre Dame (Sep 19, 2009 in Tallahassee, Fla.)	
54 (54-28-170)	vs Virginia Tech (Sep 27, 2009)	
	<u>TOTAL ATTEMPTS (K-E-TA)</u>	
189 (69-30-189) 5s	vs Clemson (Oct 02, 2009)	
186 (68-32-186) 5s	vs Georgia Tech (Oct 04, 2009)	
186 (67-27-186) 5s	vs North Dakota State (Sep 05, 2009 in Greeley, Colo.)	
170 (54-28-170) 5s	vs Virginia Tech (Sep 27, 2009)	
148 (61-19-148) 4s	vs Virginia (Sep 25, 2009)	
144 (57-21-144) 5s	vs Notre Dame (Sep 19, 2009 in Tallahassee, Fla.)	
133 (56-17-133) 4s 130 (52-26-130) 4s	vs Middle Tennessee St. (Sep 11, 2009) vs USF (Aug 29, 2009)	
125 (44-12-125) 3s	vs Albany (Sep 12, 2009)	
118 (52-13-118) 3s	vs Eastern Michigan (Sep 04, 2009 in Greeley, Colo.)	
	TOTAL ATTEMPTS 3-SETS (K-E-TA)	
125 (44-12-125)	vs Albany (Sep 12, 2009)	
118 (52-13-118)	vs Eastern Michigan (Sep 04, 2009 in Greeley, Colo.) at Northern Colorado (Sep 05, 2009)	
109 (42-20-109)	vs Florida Gulf Coast (Aug 28, 2009)	
108 (44-14-108) 102 (34-13-102)	at FIU (Sep 10, 2009)	
102 (34-13-102)		
	TOTAL ATTEMPTS 4-SETS (K-E-TA)	
148 (61-19-148)	vs Virginia (Sep 25, 2009)	
133 (56-17-133)	vs Middle Tennessee St. (Sep 11, 2009)	
130 (52-26-130)	vs USF (Aug 29, 2009)	
	TOTAL ATTEMPTS 5-SETS (K-E-TA)	
189 (69-30-189)	vs Clemson (Oct 02, 2009)	
186 (68-32-186)	vs Georgia Tech (Oct 04, 2009)	
186 (67-27-186)	vs North Dakota State (Sep 05, 2009 in Greeley, Colo.)	
170 (54-28-170)	vs Virginia Tech (Sep 27, 2009)	
144 (57-21-144)	vs Notre Dame (Sep 19, 2009 in Tallahassee, Fla.)	





ASSISTS

64 (5s)	vs Clemson (Oct 02, 2009)
63 (5s)	vs Georgia Tech (Oct 04, 2009)
62 (5s)	vs North Dakota State (Sep 05, 2009 in Greeley, Colo.)
59 (4s)	vs Virginia (Sep 25, 2009)
54 (4s)	vs Middle Tennessee St. (Sep 11, 2009)
40	ASSISTS 3-SETS
48	vs Eastern Michigan (Sep 04, 2009 in Greeley, Colo.)
43	vs Albany (Sep 12, 2009)
38	vs Florida Gulf Coast (Aug 28, 2009)
35	at Northern Colorado (Sep 05, 2009)
32	at FIU (Sep 10, 2009)
	ASSISTS 4-SETS
59	vs Virginia (Sep 25, 2009)
54	vs Middle Tennessee St. (Sep 11, 2009)
47	vs USF (Aug 29, 2009)
	ASSISTS 5-SETS
64	vs Clemson (Oct 02, 2009)
63	vs Georgia Tech (Oct 04, 2009)
62	vs North Dakota State (Sep 05, 2009 in Greeley, Colo.)
54	vs Notre Dame (Sep 19, 2009 in Tallahassee, Fla.)
50	vs Virginia Tech (Sep 27, 2009)
50	vs virginia rech (Sep 27, 2009)
	<u>DIGS</u>
113 (5s)	vs North Dakota State (Sep 05, 2009 in Greeley, Colo.)
78 (5s)	vs Clemson (Oct 02, 2009)
75 (5s)	vs Georgia Tech (Oct 04, 2009)
74 (4s)	vs Virginia (Sep 25, 2009)
74 (5s)	vs Notre Dame (Sep 19, 2009 in Tallahassee, Fla.)
	DIGS 3-SETS
58	vs Florida Gulf Coast (Aug 28, 2009)
55	vs Eastern Michigan (Sep 04, 2009 in Greeley, Colo.)
52	vs Albany (Sep 12, 2009)
48	at FIU (Sep 10, 2009)
39	at Northern Colorado (Sep 05, 2009)
	DIGS 4-SETS
74	vs Virginia (Sep 25, 2009)
57	vs Middle Tennessee St. (Sep 11, 2009)
44	vs USF (Aug 29, 2009)
	DIGS 5-SETS
113	vs North Dakota State (Sep 05, 2009 in Greeley, Colo.)
78	vs Clemson (Oct 02, 2009)
75	vs Georgia Tech (Oct 04, 2009)
74	vs Notre Dame (Sep 19, 2009 in Tallahassee, Fla.)
66	vs Virginia Tech (Sep 27, 2009)
10	ACES
12	vs Prairie View A&M (Aug 29, 2009)
7	vs Clemson (Oct 02, 2009)
5	vs Virginia (Sep 25, 2009)
5	vs Virginia Tech (Sep 27, 2009)
5	vs Notre Dame (Sep 19, 2009 in Tallahassee, Fla.)
	BLOCKS
15.5	vs Virginia Tech (Sep 27, 2009)
13.0	vs North Dakota State (Sep 05, 2009 in Greeley, Colo.)
12.5	vs Middle Tennessee St. (Sep 11, 2009)
12.0	vs Georgia Tech (Oct 04, 2009)
12.0	vs USF (Aug 29, 2009)
11.0	vs Albany (Sep 12, 2009)
9.0	at Northern Colorado (Sep 05, 2009)
8.0	vs Clemson (Oct 02, 2009)
8.0	vs Virginia (Sep 25, 2009)
8.0	vs Notre Dame (Sep 19, 2009 in Tallahassee, Fla.)