

2017 MIAMI BASEBALL GAME NOTES

Contact: Camron Ghorbi • Miami Athletic Communications • 5821 San Amaro Drive • Coral Gables, FL 33146

HurricaneSports.com • Facebook • Twitter • Instagram: @CanesBaseball

Home to Four National Championships (1982, 1985, 1999, 2001) and 44 Consecutive NCAA Postseason Appearances

SERIES INFORMATION

Dates: Friday, February 17th - Sunday, February 19th

Game Times: 7 p.m. | 7 p.m. | 1 p.m.

Site: Coral Gables, Fla. / Alex Rodriguez Park (4,999)

TV: ACC Network Extra (all three games)

• Talent: • Joe Zagacki, Wicho Hernandez (Friday)

• Joe Zagacki, Kyle Sielaff (Saturday)

• Kyle Sielaff, Wicho Hernandez (Sunday)

Flagship Radio: 560 WQAM | WQAM.com (Sunday only)

• Talent: Kevin Rodgers (pxp)

Student Radio: WVUM 90.5 FM | WVUM.org (all games)

Live Stats: HurricaneSports.com

Twitter Updates: @CanesBaseball / @MiamiHurricanes

Postgame Recap: HurricaneSports.com

Series History: Miami leads, 59-12 Coral Gables: Miami leads. 59-12

First Meeting: March 18, 1967 - Miami won, 3-2 Last Meeting: February 21, 2016 - Miami won, 8-1

Streak: Miami, 14 wins

#17 MIAMI 0-0, 0-0 ACC

2016: 50-14, 21-7 ACC (first place, Coastal) **Last Game:** June 20, 2016 (Omaha, Neb.)

3-5 loss, UC Santa Barbara

Head Coach: Jim Morris (Elon, 1973)
DI Career: 1,535-663-4 (36th season)
at UM: 1.031-419-3 (24th season)

vs Rutgers: 40-9-0

Friday: JR RHP Jesse Lepore (0-0, 0.00 ERA)
Saturday: JR LHP Jeb Bargfeldt (0-0, 0.00 ERA)
Sunday: JR LHP Michael Mediavilla (0-0, 0.00 ERA)

RUTGERS

0-0, 0-0 B1G

2016: 27-28, 9-15 B1G

Last Game: May 21st, 2016 (Piscataway, N.J.)

10-7 win, Northwestern

Head Coach: Joe Litterio (Rutgers, 1994)
Career: 316-454-1 (15th season)
76-84-1 (fourth season)

Twitter: @BaseballRU

Friday: JR RHP John O'Reilly (0-0, 0.00 ERA)

Saturday: SO RHP Serafino Brito (0-0, 0.00 ERA)

Sunday: R-SO RHP James Torres (0-0, 0.00 ERA)





GAMES 1-3

CORAL GABLES, FLA. (Alex Rodriguez Park at Mark Light Field)

U,

#17 **MIAMI** HURRICANES (0-0, 0-0 ACC)

Head Coach: Jim Morris (Elon, 1973)

Career Division I Record: 1,535-663-4 (36th season) | **Record at Miami:** 1,031-419-3 (24th season)

Vs.

RUTGERS SCARLET KNIGHTS (0-0, 0-0 B1G)


Head Coach: Joe Litterio (Rutgers, 1994)

Career Division I Record: 316-454-1 (15th season) | Record at Rutgers: 76-84-1 (fourth season)


OPENING WEEKEND STORY LINES & NEWS

- The Miami Hurricanes open their 2017 regular season with a series against Rutgers at Mark Light Field beginning Feb. 17.
- Miami is ranked in the top 25 of three major college baseball preseason polls; the Hurricanes check in at No. 8 in Collegiate Baseball Newspaper's rankings, No. 17 in the USA TODAY Coaches Poll and No. 21 by D1Baseball.com.
- The Hurricanes made their 25th trip to the College World Series in 2016, finishing with a 50-14 record and a 21-9 mark in ACC play. Miami was the No. 3 national seed for the postseason, and won the ACC Regular Season Championship.
- Head coach Jim Morris enters 2017 with the fifth-most wins in Division I history (1,535), the third-most wins among
 active coaches, a .698 winning percentage (sixth among active coaches), and 199 more wins than the next active coach.
- Miami leads the all-time series with Rutgers by a 59-12 margin; UM swept three-game series with the Scarlet Knights in 2012 & 2013, a four-game series in 2015, and three more in 2016. UM is riding a 14-game winning streak over Rutgers.
- Miami has won **nine straight Opening Day games** dating back to 2008. Jim Morris is **20-3 on Opening Day** at Miami.
- The Hurricanes had four different players earn Preseason All-America recognition; Michael Mediavilla, Jesse Lepore and Johnny Ruiz were recognized by Collegiate Baseball Newspaper while Carl Chester was honored by Baseball America.
- The Canes had seven players selected in the 2016 MLB Draft, including Chicago White Sox' first-round pick Zack Collins.


PROJECTED STARTERS



<u>Game 1</u>: RHP **Jesse Lepore** 9-0, 2.20 ERA (2016)



Game 2: LHP **Jeb Bargfeldt**



<u>Game 3:</u> LHP **Michael Mediavilla** 11-2, 3.40 ERA (2016)

	POTENTIAL STARTING LINEUP (2016 Statistics)										
Pos.	#	Player	AVG	AB	R	Н	2B	3B	HR	RBI	SB-SBA
С	24	Michael Amditis									
1B	17	Christopher Barr	.256	234	44	60	6	3	0	225	14-15
2B	10	Romy Gonzalez	.173	75	11	13	5	0	1	10	0-0
SS	7	Brandon Gali									
3B	16	Edgar Michelangeli	.269	219	35	59	8	1	5	40	1-3
LF	21	Hunter Tackett									
CF	9	Carl Chester	.336	253	56	85	9	0	2	29	16-26
RF	44	Michael Burns									
DH	4	Johnny Ruiz	.342	234	46	80	17	3	4	57	3-7



2017 SCHEDULE (0-0, 0-0 ACC) DATE OPPONENT TIME / RESULT DAY Feb. 13 Saturday FanFest & Alumni Game** W. 9-2 Feb. 17 Friday **RUTGERS** 7:00 p.m. Feb. 18 Saturday RUTGERS 7:00 p.m. Feb. 19 Sunday **RUTGERS** 1:00 p.m. Feb. 22 Wednesday at FIU 7:00 p.m. Feb. 24 at Florida 6:30 p.m. Friday Feb. 25 at Florida 6:30 p.m. Saturday 1:00 p.m. Feb. 26 Sunday at Florida March 1 Wednesday at FAU 6:30 p.m. 7:00 p.m. March 3 DARTMOUTH **Friday** March 4 Saturday DARTMOUTH 7:00 p.m. March 5 Sunday DARTMOUTH 12:00 p.m. March 7 FILL 6:00 p.m. Tuesday March 8 at FIU 7:00 p.m. Wednesday March 10 Friday **GEORGIA TECH*** 7:00 p.m. March 11 Saturday **GEORGIA TECH*** 7:00 p.m. March 12 **GEORGIA TECH*** 7:00 p.m. Sunday March 14 Tuesday MAINE 6:00 p.m. March 15 6:00 p.m. Wednesday MAINE March 17 at NC State* 6:30 p.m. Friday at NC State* March 18 6:30 p.m. Saturday March 19 Sunday at NC State* 1:00 p.m. March 22 Wednesday FAU 6:00 p.m. March 24 at North Carolina* 6:30 p.m. Friday 4:00 p.m. March 25 Saturday at North Carolina* March 26 Sunday at North Carolina* 12:00 p.m. March 29 Wednesday at FGCU 6:30 p.m. March 31 **WAKE FOREST*** 7:00 p.m. Friday April 1 Saturday **WAKE FOREST*** 7:00 p.m. April 2 Sunday **WAKE FOREST*** 1:00 p.m. ST. THOMAS (FL) April 5 Wednesday 6:00 p.m. April 8 **Friday DUKE*** 7:00 p.m. April 9 Saturday **DUKE*** 2:00 p.m. April 10 7:00 p.m. **DUKE*** Sunday April 12 Wednesday **FGCU** 6:00 p.m. April 14 Friday at Pittsburgh* 6:00 p.m. 3:00 p.m. April 15 Saturday at Pittsburgh* April 16 at Pittsburgh* 1:00 p.m. Sunday April 19 FAU 6:00 p.m. Wednesday April 21 FLORIDA STATE* 7:00 p.m. Friday April 22 Saturday FLORIDA STATE* 7:00 p.m. FLORIDA STATE* April 23 Sunday 1:00 p.m. April 26 6:00 p.m. Wednesday FIU April 28 Friday at Boston College* 2:30 p.m. April 29 1:30 p.m. Saturday at Boston College* at Boston College* 1:00 p.m. April 30 Sunday May 5 Friday BETHUNE-COOKMAN 7:00 p.m. May 6 Saturday **BETHUNE-COOKMAN** 7:00 p.m. **BETHUNE-COOKMAN** 1:00 p.m. May 7 Sunday May 10 Wednesday UCF 7:00 p.m. May 12 at Virginia* 6:00 p.m. Friday May 13 Saturday at Virginia* 4:00 p.m. May 14 Sunday at Virginia* 1:00 p.m. May 16 Tuesday **FGCU** 7:00 p.m. May 18 **VIRGINIA TECH*** 7:00 p.m. Thursday May 19 **Friday VIRGINIA TECH*** 7:00 p.m. May 20 Saturday **VIRGINIA TECH*** 1:00 p.m.

May 23-28 Tues.-Sun. 2017 ACC Championship (Louisville, Ky.)

Home games in CAPS, played at Mark Light Field in Coral Gables, Fla. * indicates Atlantic Coast Conference game

indicates Atlantic Coast Conference game

CanesBaseball

MiamiHurricanes



UNIVERSITY INFORMATION

Location	Coral Gables, Fla.
Enrollment	15,629
Founded	1925
Nickname	Hurricanes
Colors	Orange (PMS 1665), Green (PMS 3435) and White
President	Dr. Julio Frenk
Athletics Director	Blake James
Conference	Atlantic Coast Conference
Stadium / Capacity	Alex Rodriguez Park at Mark Light Field / 4,999
Ticket Office Phone	305-284-2263

BASEBALL COACHING / SUPPORT STAFF

Head Coach	Jim Morris
Record at Miami / Seasons	1,031-419-3 (.710) / 23
Career Division I Record / Seasons	1,535-663-4 (.697) / 35
Career Coaching Record / Seasons	1,666-702-4 (.702) / 39

Associate Head Coach / Recruiting Coor. / Hitting Gino DiMare (Miami, 1998)
Assistant Coach / Pitching J.D. Arteaga (Miami, 2002)
Assistant Coach / Catchers Norberto Lopez (Nova Southeastern, 1999)

Strength & Conditioning Coach
Athletic Trainer

Brian Gabriel (Incarnate Word, 1996)
H.R. Powell (Montclair State, 2013)

Director of Baseball Operations / Camps Robert "G.M." McDaniel (FIU, 2003)

PROGRAM HISTORY

First Year of Baseball	1940
All-Time Program Record	2,505-1,004-18 (.710)
College World Series Appearances / Last	25 / 2016
College World Series Record	48-42 (.533)
NCAA Regional Appearances/ Last	45 / 2016
NCAA Regional Record	125-44 (.740)
NCAA Super Regional Appearances / Last	12 / 2016
NCAA Super Regional Record	18-11 (.621)
Last Postseason Opponent	UC Santa Barbara / 2016
	College World Series (Omaha, Neb.)
Result	Lost 3-5

POSTSEASON HISTORY

National Championships: 4 (1982, 1985, 1999, 2001)

College World Series Appearances: 25 (1974, 1978, 1979, 1980, 1981, 1982, 1984, 1985, 1986, 1988, 1989, 1992, 1994, 1995, 1996, 1997, 1998, 1999, 2001, 2003, 2004, 2006, 2008, 2015, 2016)

Super Regional Appearances: 12 (1999, 2000, 2001, 2002, 2003, 2004, 2005, 2006, 2008, 2010, 2015, 2016)

Super Regional Titles: 8 (1999, 2001, 2003, 2004, 2006, 2008, 2015, 2016)

NCAA Regional Appearances: 45 (1971, 1973, 1974, 1975, 1976, 1977, 1978, 1979, 1980, 1981, 1982, 1983, 1984, 1985, 1986, 1987, 1988, 1989, 1990, 1991, 1992, 1993, 1994, 1995, 1996, 1997, 1998, 1999, 2000, 2001, 2002, 2003, 2004, 2005, 2006, 2007, 2008, 2009, 2010, 2011, 2012, 2013, 2014, 2015, 2016)

NCAA Regional Titles: 29 (1974, 1978, 1979, 1980, 1981, 1982, 1984, 1985, 1986, 1988, 1989, 1992, 1994, 1995, 1996, 1997, 1998, 1999, 2001, 2002, 2003, 2004, 2005, 2006, 2008, 2010, 2015, 2016)



2017 UNIVERSITY OF MIAMI BASEBALL ROSTER

No.	Name	B/T	POS.	HT.	WT.	Year	Hometown / High School / Previous School
0	Gregory Veliz	L/R	RHP / INF	6-2	205	Fr.	Key West, Fla. (North Broward Prep)
2	Randy Batista	S/R	INF	5-11	195	Sr.	Kissimmee, Fla. (Indian River) (Gateway)
4	Johnny Ruiz	L/R	INF	5-11	195	Sr.	Coral Gables, Fla. (Westminster Christian)
7	Brandon Gali	R/R	INF	5-11	170	Jr.	Louisville, Ky. (Polk State) (Eastern)
9	Carl Chester	R/R	OF	6-0	205	Jr.	Longwood, Fla. (Lake Brantley)
10	Romy Gonzalez	R/R	3B	6-2	200	So.	Miami, Fla. (American Senior)
14	Mason Studstill	R/R	RHP	6-2	205	Fr.	Titusville, Fla. (Rockledge Senior)
16	Edgar Michelangeli	R/R	INF	6-1	210	RSr.	Miami, Fla. (Florida Christian)
17	Christopher Barr	L/L	1B	6-1	200	RSr.	Royal Palm Beach, Fla. (Royal Palm Beach)
18	Michael Mediavilla	R/L	LHP	6-5	225	Jr.	Hialeah, Fla. (Mater Academy)
19	Jeb Bargfeldt	L/L	LHP	6-0	175	Jr.	Owasso, Okla. (Cisco College) (Wichita St.) (Owasso)
21	Hunter Tackett	R/R	OF	6-3	186	Jr.	Knoxville, Tenn. (NW Fla. St.) (Auburn) (Anderson County)
22	Albert Maury, Jr.	R/R	RHP	6-2	205	Fr.	Miami, Fla. (Belen Jesuit)
24	Michael Amditis	R/R	C	5-11	190	Fr.	Boca Raton, Fla. (Boca Raton Community)
27	Daniel Epstein	L/L	LHP	6-0	175	RSo.	Weston, Fla. (University School)
28	Alex Sanchez	R/R	C	5-9	198	RSo.	Harlem, N.Y. (Galveston) (MCSM)
30	Michael Perez	R/R	RHP	6-1	210	RJr.	Miami, Fla. (Miami Dade College) (FIU) (Killian)
31	Barry Buchowski	R/R	OF	6-3	230	Sr.	Moorestown, N.J. (Indian River) (St. Augustine Prep)
32	Evan McKendry	R/R	RHP	6-3	210	Fr.	Pembroke Pines, Fla. (North Broward Prep)
34	Daniel Rivero	R/R	RHP	6-3	200	Fr.	Davie, Fla. (Pembroke Pines Charter)
35	Andrew Cabezas	R/R	RHP	6-0	180	So.	Miami Gardens, Fla. (Coral Gables Senior)
37	Keven Pimentel	R/R	RHP	6-3	225	So.	Huntington Station, N.Y. (Montverde Academy)
39	Cooper Hammond	R/R	RHP	6-3	205	RJr.	Venice, Fla. (Venice Senior)
40	Joe Gomez	S/R	С	6-0	190	Sr.	Wellington, Fla. (Indian River) (King Academy)
43	Nico Baldor	L/R	OF	6-1	190	Fr.	Tampa, Fla. (Jesuit)
44	Michael Burns	R/R	OF	5-9	180	RJr.	Littleton, Colo. (Cisco College) (Wichita St.) (Columbine)
45	Ryan Guerra	R/R	RHP	6-1	220	Sr.	Miami, Fla. (Broward) (Christopher Columbus)
47	Enrique Sosa	R/R	RHP	5-10	180	RSr.	Panama City, Panama (Academia Interamericana)
51	James Davison	L/R	OF	5-7	150	Jr.	Dolton, III. (Howard College) (Morgan Park)
52	Frankie Bartow	R/R	RHP	6-3	200	So.	Miami, Fla. (TERRA)
53	Anthony Masiello	L/L	LHP	6-2	180	Fr.	Parkland, Fla. (North Broward Prep)
55	Jesse Lepore	R/R	RHP	6-4	215	Jr.	Beverly Hills, Fla. (Trinity Catholic)

Head Coach: Jim Morris, Elon (1973), 24th season

Assistant Coaches: Gino DiMare, Miami (1998), 18th season

J.D. Arteaga, Miami (2002), 15th season

Norberto Lopez, Nova Southeastern (1999), second season

Strength & Conditioning Coach: Brian Gabriel, Incarnate Word (1996), fourth season **Director of Baseball Operations & Camps:** Robert McDaniel, FIU (2003), 15th season

Athletic Trainer: H.R. Powell, Montclair State (2013), second season Communications: Camron Ghorbi, Miami (2011), sixth season

PRONUNCIATION GUIDE Michael **Amditis** am-DEE-tiss J.D. Arteaga are-tee-AH-gah Jeb Bargfeldt barg-feld Barry **Buchowski** buh-KOW-skee Frankie **Bartow** bar-TOE Andrew Cabezas kuh-BAY-suss duh-MAWR-ee Gino **DiMare** Brandon Gali GAL-ee Jesse Lepore leh-POR-ee Michael **Mediavilla** med-EE-uh-VEE-uh my-cuh-LANJ-uh-lee Edgar Michelangeli Keven Pimentel PIM-in-tell Gregory Veliz vuh-LEEZ









JIM MORRIS

HEAD COACH

THE HURRICANES SKIPPER

1999 & 2001 National Coach of the Year (*Collegiate Baseball*)
1999 & 2001 National Coach of the year (*ABCA*)
1994 Coach of the Year (*Baseball America*)
2008 ACC Coach of the Year

It doesn't matter if his roster is full of rookies or veterans, University of Miami head coach Jim Morris continues to produce some of college baseball's most consistent and dominant teams entering his 24th season in Coral Gables. With a talented staff around him, Morris' Hurricanes are continually the class of collegiate baseball, having won national titles in 1999 and 2001 and the ACC Baseball Regular Season Championship in 2008, 2014 and 2016.

In his 23-season tenure at Miami, no program has qualified for the College World Series as much as Morris and his Hurricanes. Miami, which has qualified for the NCAA Tournament a college baseball-record 44 consecutive years, has made it to Omaha in 13 of Morris' 23 seasons in Coral Gables - including most recently in 2016, when Miami was awarded the No. 3 national seed for the NCAA postseason.

Morris set an NCAA record for guiding a program to the CWS in each of his first six years at UM. In addition, Morris has won 17 of 23 NCAA Regional appearances at UM, including a record 13 straight to start his tenure in Coral Gables. His teams have qualified for NCAA Regionals for the last 32 years - all 23 at Miami and his final nine at Georgia Tech.

A three-time national coach of the year and 2008 Atlantic Coast Conference Coach of the Year, Morris has directed the Hurricanes to a 1,031-419-3 (.710) mark since arriving in 1994. Including his 12 seasons at Georgia Tech (1982-93), Morris has forged a 1,535-663-4 (.697) Division I record in 35 years as a head coach. Overall, Morris has been the head coach at the collegiate level for 39 seasons, spending the first four at DeKalb (Ga.) C.C. from 1976-79, and has recorded a 1,666-704-4 (.702) mark.

In addition to carrying on Miami's great baseball reputation in the last 23 years, Morris personally led the charge in the construction of Alex Rodriguez Park, and logged hundreds of hours raising funds for the stadium's renovation prior to its reopening in 2009.

Morris reached two coaching milestones in 2016, as he led the program to its 25th College World Series appearance in history, its third straight ACC Coastal Division title and the program's second ACC Regular Season Championship in a three-year span.

Morris became just the sixth coach in the history of Division I baseball to reach the 1,500-win plateau when Miami topped Louisville 8-4 in dramatic fashion on March 18, 2016. Eight days later, Miami topped Clemson 5-4 in 11 innings - also in walk-off fashion - to send Morris to his 1,000th win at the helm of the Hurricanes.

Under his direction, the Hurricanes set the program record for fielding percentage with a sparkling .983 mark in 2016, a figure that ranked best nationwide. Seven Hurricanes were selected in the first round in 2016 Major League Baseball First-Year Player Draft, including the program's first first-round selection since 2010 in catcher Zack Collins (No. 10, Chicago White Sox). Morris also helped guide two Hurricanes to a pair of major awards: Collins became the first Hurricane to win the Johnny Bench Award as the nation's top collegiate catcher in 2016, while Bryan Garcia set the program saves record and became the first Hurricane to win the NCBWA Stopper of the Year Award.

Morris entered 2015 as among the winningest active coaches in Division I baseball with 1,435 wins. He wasted little time in moving up the record books, moving into sole



possession of eighth place in all-time wins (1,439) on Feb. 15 with a 25-4 win over Rutgers and then seventh place with a 9-5 win over Louisville on March 7 (1,445).

Miami captured the 2014 ACC Regular Season Championship under his watch, recording 24 wins in conference play for the first time in program history.

Morris reached two coaching milestones in the first half of the 2014 season. He became just the eighth Division I coach to reach 1,400 wins in a 5-2 win over Boston College on March 8, and won his 900th game at Miami in a 7-1 upset of No. 3 Virginia on March 22.

Among the players Morris coached at Miami that went on to play in the Major Leagues were Ryan Braun (Milwaukee), Pat Burrell (Tampa Bay), Alex Cora (New York Mets), Bobby Hill (San Diego), Aubrey Huff (Detroit), Chris Perez (Cleveland), Cesar Carrillo (San Diego), Brian Barton (St. Louis), Gaby Sanchez (Florida), Charlton Jimerson (Houston), Jay Tessmer (New York Yankees), and Danny Graves (Cincinnati) and Jason Michaels (Houston). Several more Hurricanes during the Morris tenure are right on the cusp of making the show, including Mike Rodriguez (Houston), David Gil (Cincinnati) and Jon Jay (St. Louis). Standout players under Morris from his days at Georgia Tech were Nomar Garciaparra (Los Angeles Dodgers), Jay Payton (Oakland A's) and Jason Varitek (Boston Red Sox).

Morris has also enjoyed success on the International scene. From 1989-90, Morris served as head coach of the USA Baseball team that won a Silver Medal in the 1989 Presidential Cup (Taiwan), Bronze Medal at the Goodwill Games and the 1990 International Baseball Association (IBA) World All-Star Game in Atlanta.

FAMILY MAN

Coach Morris and his wife Nhan live in Miami with their five-year old son. James W. Morris IV (Will).







L U

OPENING WEEKEND NEWS & NOTES

PLAY BALL!

- The Miami Hurricanes open their 2017 season Friday night against visiting **Rutgers** at Alex Rodriguez Park at Mark Light Field at 7 p.m.
- Miami has welcomed Rutgers to open its season seven of the last eight years dating to 2009. Miami has a 20-2 advantage across those seven weekend series against the Scarlet Knights, and is riding a 14-game winning streak over Rutgers heading into Friday.
- Miami has not lost on Opening Day since falling 6-5 to Mercer in 2007; Jim Morris has a 20-3 record on Opening Day in his 23 seasons as head coach at Miami.

HIGH EXPECTATIONS

- Miami was ranked in the **top 25 in preseason polls** from three major college baseball outlets, including a **No. 8** ranking from *Collegiate Baseball Newspaper*, **No. 17** the *USA Today* **Coaches Poll** and a **No. 21** ranking from **D1Baseball**.
- The Hurricanes have won **three straight ACC Coastal Division titles** and have won the **ACC Regular Season Championship** in two of the past three seasons (2014, 2016).
- Miami had four players earn Preseason All-America distinction:
 Carl Chester (Baseball America), Jesse Lepore (Collegiate Baseball Newspaper, NCBWA), Michael Mediavilla (Collegiate Baseball, NCBWA) and Johnny Ruiz (Collegiate Baseball, NCBWA).

DESTINATION: OMAHA

- Miami made its second straight trip to the **College World Series** in **2016**, marking the program's 25th all-time trip to Omaha, Neb.
- Miami's **25** College World Series trips are the **second-most of any program** in the country.
- The Hurricanes have won **48 games** in the College World Series, the **fourth-most** of any program nationwide; Miami's **four national championships** (1982, 1985, 1999, 2001) rank **fifth-most.**
- Since the NCAA began award national seeds prior to the 1999 season, Miami has been **among the top eight seven seasons: 1999** (#1), **2001** (#2), **2003** (#8), **2004** (#3), **2008** (#1), **2015** (#5) and **2016** (#3).

LOOKING FOR A FOUR-PEAT

- Miami won its **third straight ACC Coastal Division title** in 2016, posting a **21-7 record in ACC play** to earn the division crown.
- The Hurricanes, who were picked to finish third in the ACC Coastal Division in 2017, have won 67 ACC games over the past three seasons - the most wins in a three-year stretch by any program since ACC expanded to a 30-game conference schedule in 2005.
- Miami has won the ACC Regular Season Championship three times, most recently in **2016** when the Canes finished **21-7**; UM **won the ACC regular season crown & ACC Tournament in 2008**.

ONE OF THE GAME'S TOP SKIPPERS

- Jim Morris' **1,535** wins at the Division I level are **fifth-most** in the history of college baseball and **third-most** among active skippers.
- Morris reached two major milestones in 2016 he became the **fifth coach** to reach **1,500** wins on March 18 against Louisville and won his **1,000th game at Miami** on March 26 vs. Clemson.

OPENING DAY RESULTS

Jim Morris Era (20-3)

2016	Rutgers	W, 4-1
2015	Rutgers	W, 5-2
2014	Maine	W, 6-3
2013	Rutgers	W, 5-4
2012	Rutgers	W, 6-2
2011	Rutgers	W, 2-1 (11)
2010	Rutgers	W, 12-1
2009	Rutgers	W, 6-1
2008	Cincinnati	W, 3-1
2007	Mercer	L, 5-6
2006	FIU	W, 17-3
2005	FIU	W, 7-0
2004	Florida	L, 0-3
2003	FIU	W, 12-7
2002	Tennessee	W, 5-4
2001	FAU	W, 9-3
2000	Lynn	W, 5-4
1999	Barry	W, 8-3
1998	Barry	W, 9-0
1997	Hawai'i	L, 2-3
1996	Barry	W, 25-0
1995	FAU	W, 5-2
1994	Barry	W, 8-0
I		

IN THE POLLS: PRESEASON

- Collegiate Baseball: #8
- USA Today Coaches Poll: #17
- D1Baseball.com: #21

LAST 5 OPENING DAY STARTERS

2016	Thomas Woodrey vs. Rutgers (W)
2015	Thomas Woodrey vs. Rutgers (W) Andrew Suarez vs. Rutgers (ND) Chris Diaz vs. Maine (W) Chris Diaz vs. Rutgers (ND) Eric Erickson vs. Rutgers (W)
2014	Chris Diaz vs. Maine (W)
2013	Chris Diaz vs. Rutgers (ND)
2012	Eric Erickson vs. Rutgers (W)

WINNINGEST ACTIVE COACHES

- 1) Mike Martin (Florida State) 1,898
- 2) Mark Marguess (Stanford) 1,585
- 3) **JIM MORRIS (Miami) 1.535**
- 4) Mike Fox (North Carolina) 1,336
- 5) Paul Mainieri (LSU) 1.324
- 6) John Anderson (Minnesota) 1,208
- 7) Pete Dunn (Stetson) 1,283
- 8) Keith Guttin (Missouri St.) 1.176
- 9) Danny Hall (Gerogia Tech) 1,169
- 10) Mike Gillespie (UC Irvine) 1.101

USA TODAY COACHES POLL

- 1) TCU
- 2) Florida*
- 3) Louisiana State
- 4) South Carolina
- 5) Florida State*
- 6) Vanderbilt
- 7) Oregon State
- 8) Louisville
- 9) Coastal Carolina
- 10) East Carolina
- 11) Cal State Fullerton
- 12) Clemson
- 13) North Carolina*
- 14) North Carolina State*
- 15) Arizona
- 16) Louisiana Lafayette
- 17) **MIAMI**
- 18) Virginia*
- 19) Texas Tech
- 20) Texas A&M
- 21) Stanford
- 22) Oklahoma State
- 23) UC Santa Barbara
- 24) Mississippi
- 25) Rice

ACC PRESEASON POLL

Atlantic Division

- 1) Florida State (10) 93
 - 2) Louisville (2) 79
 - 3) Clemson (1) 66
 - 4) NC State (1) 64 5) Wake Forest - 38
- T C) Danton Callana
- T-6) Boston College 26 T-6) Notre Dame - 26

Coastal Division

- 1) North Carolina (6) 86
 - 2) Virginia (4) 84
 - 3) **MIAMI (3) 77**
- 4) Georgia Tech (1) 59
 - 5) Duke 40
 - 6) Virginia Tech 26
 - 7) Pittsburgh 20

Overall Champion: Florida State (10)

Tie - four teams (1)







^{*} indicates 2017 opponent

OPENING WEEKEND NEWS & NOTES

FOUR TO WATCH

- Four Hurricanes have picked up 2017 Preseason All-America honors: junior outfielder **Carl Chester**. junior righthander **Jesse Lepore**, junior lefthander **Michael Mediavilla** and senior infielder Johnny Ruiz.
- Chester, a Baseball America Preseason All-America third-team selection, was among 55 players named to the initial watch list for the 2017 Golden Spikes Award by USA Baseball on Feb. 15.
- Sophomore reliever **Frankie Bartow**, who was recognized as a Louisville Slugger Freshman All America last season, was named to the watch list for the **2017 Stopper of the Year Award** by NCBWA; former closer Bryan Garcia won the prestigious award in 2016.
- UM had three All-Americans in 2016: Zack Collins (several publications), **Garcia** (NCBWA) & **Mediavilla** (ABCA/Rawlings).

IT'S BEEN A WHILE...

- The Miami Hurricanes extended their own college baseball record with a **44th consecutive trip to the NCAA postseason** in 2016. Miami has made the postseason each year since 1973.
 - The last time Miami missed the NCAA postseason was June 1972:
 - Richard Nixon was President of the United States of America.
 - Sammy Davis Jr.'s "The Candy Man" was the #1 song in America.
 - The Godfather was the #1 movie in America.
 - The median income of American families was \$11.120.
 - The cost of a gallon of gas was 55 cents.
 - The average monthly rent in America was \$165.00.
 - The average cost of a new house in America was \$27,550.
 - A new Ford Pinto cost an average of \$2.078.

HURRICANES TOP ALUMNI IN EXHIBITION

- In its annual exhibition against the program's alumni, the 2017 Hurricanes won 9-2 on Saturday, Feb 11.
- Over **1,000 fans** made their way thorugh the gates for Fan Fest and the Alumni Game, which featured a number of Hurricane greats taking part in pregame ceremonies.
- Former MLB outfielder **Blake Tekotte.** former Marlins first-round Draft pick and retired number honoree **Charles "CJ" Johnson** and 2015 Miami staff ace **Andy Suarez** joined more than 60 other alumni.
- Alumni taking part in the game included "Downtown" **Kevin** Brown, All-American third baseman and Mets prospect David **Thompson** as well as Mariners prospects **Chantz Mack** and **Ricky** Eusebio. who both hit solo home runs.
- Redshirt senior **Edgar Michelangeli** finished the Alumni game 3-for-4 with four RBI, including a two-run home run, while junior lefthander **Michael Mediavilla** tossed five strong innings.

ACC NETWORK EXTRA TO CARRY HOME SLATE

- All 34 of Miami's home games will be carried on ESPN Networks in 2017; 33 games will be broadcast on ACC Network Extra, while one game is slated for broadcast on **ESPNU**.
- In total, **49 of Miami's 56 games** are tentatively slated for television broadcast in 2017. **560 WQAM**, the flagship station of Miami Athletics, is scheduled to carry 15 regular season games on radio. WVUM 90.5 FM, UM's student radio station, carries all 56 games.

2016 TEAM LEADERS: RETURNERS

OFFENSE

PITCHING

Average: J. Ruiz (.342) **ERA**: J. Lepore (2.20) **Games Played**: J. Ruiz / C. Chester (64) **Wins**: M. Mediavilla (11) Games Started: J. Ruiz / C. Chester (64) Losses: M. Mediavilla (2) At Bats: C. Chester (253) **Appearances**: F. Bartow (43) Runs: C. Chester (56) Starts: M. Mediavilla (18) Hits: C. Chester (85) Complete Games: N/A (0) **Doubles**: J. Ruiz (17) Saves: K. Pimentel (2) **Triples**: J. Ruiz / C. Barr (3) Innings: M. Mediavilla (103.1) Home Runs: E. Michelangeli (5) Hits Allowed: M. Mediavilla (88) Runs Batted In: J. Ruiz (57) Runs Allowed: M. Mediavilla (42) Total Bases: J. Ruiz (115) Earned Runs Allowed: M. Mediavilla (39) **SLG Percent:** J. Ruiz (.491) Walks: M. Mediavilla (43)

Walks: J. Ruiz (38) Strikeouts: M. Mediavilla (85) On Base Percentage: J. Ruiz (.431) Wild Pitches: A. Cabezas (5) Stolen Bases: C. Chester (16) **B/AVG**: J. Lepore (.221)


THE LAST TIME A HURRICANE...

Led Off Game with HR.... Carl Chester (3/21/2015 vs. Wake Forest) **Back-to-Back Games with Leadoff HR...** Charlton Jimerson (6/09/2001, 6/11/2001) Had Six Hits in a Game... Mark Sobolewski (3/18/2008 vs. Cornell) Five Hits... George Iskenderian (6/12/2015 vs. FAU) Two Hits in One Inning... Zack Collins (3/6/2016 vs. Manhattan) Hit Three HR's in a Game... David Thompson (5/15/2015 vs. Georgia Tech) Two HR's... Willie Abreu (5/8/2016 vs. Georgia Tech) Hit Two HR's in One Inning... Kevin Brown (3/16/1999 vs. Ohio State) Hit Pinch Hit HR... Sebastian Diaz (5/2/2014 vs. Alabama St.) Hit Inside the Park HR... Paco Figueroa (5/8/2005 vs. Jacksonville) Hit Grand Slam... Randy Batista (5/1/2016 vs. Florida A&M)

Recorded 10 RBI in One Game... Kevin Brown (5/27/2001 vs. Stetson) Nine RBI... Dvid Thompson (5/15/2015 vs. Georgia Tech) Eight RBI... Danny Valencia (4/9/2005 vs. Virginia) Seven RBI... David Thompson (3/20/2015 vs. Wake Forest) Six RBI... Jacob Heyward (5/16/2015 vs. Georgia Tech)

Threw Complete Game Shutout... Thomas Woodrey (5/14/2015 vs. Georgia Tech) Recorded Back-to-Back CG's... David Gil (5/12/2000, 5/27/2000) Recorded CG 1-Hit S/O... Thomas Woodrey (5/14/2015 vs. Georgia Tech) Recorded a Perfect Game... Javi Salas (3/4/2014 vs. Villanova) Recorded a No-Hitter (non-PG)... Alex Fernandez (3/18/1989 vs. Maine)

Struck Out 10 Batters... Thomas Woodrey (3/4/2016 vs. Manhattan) Recorded Three-Pitch Inning... Chris Hernandez (6/2/2010 vs. Florida) Recorded Three Pickoffs in a Game... Brian Walker (3/16/2001 vs. East Carolina)





Hit for the Cycle...



Gaby Sanchez (5/2/2003 vs. Pace)

2017 MIAMI HURRICANES BASEBALL

PITCHER PROFILES

52 • FRANKIE BARTOW

6-3 • 200 • SO • Miami, Fla. • TERRA

- NCBWA Stopper of the Year watch list for nation's top reliever
- Earned Louisville Slugger Freshman All-America honors in 2016
- Led nation in appearances as a freshman with 43, all in relief
- One of just two relief pitchers named to ACC All-Freshman team
- Finished 1st year with six wins (6-0), fourth-most of any pitcher
- Will be given first opportunity to serve as team's closer in 2017
- Described by staff as being fearless on mound, largely unfazed
- Was second-team All-Dade honoree by Miami Herald in 2015
- Sisters Ashley & Brittany are UM grads; sis Chelsey is UM student

BARTOW CAREER STATISTICS

YEAR	ERA	W-L	APP	IP	Н	R	ER	BB	SO.	SV	B/AVG	
YEAR 2016	2.72	6-0	43	56.1	56	21	17	10	29	0	.268	
CADEED	2 72	6-0	17	561	56	21	17	10	20	٥	260	

BARTOW CAREER HIGHS

Innings: 2.2, vs. UC-Santa Barbara, 6/6/2016 Hits: 4, twice (last vs. UCF, 4/13/2016) uns: 3, twice (last vs. UCF, 4/13/2016) Earned Runs: 3, twice (last vs. UCF, 4/13/2016) Strikeouts: 3 twice (last at Florida State 5/21/2016 [1]) Walks: 1, seven times (last vs. UC-Santa Barbara, 6/6/2016)

35 • ANDREW CABEZAS RHP

6-0 • 180 • SO • Miami Gardens. Fla. • Coral Gables Sr.

- Will begin season in bullpen but started for Miami at end of 2016
- Electric fastball and wipeout slider make him a key asset in pen
- Finished first year with 3-1 record, 54 strikeouts in 55.0 innings
- Could serve as set-up man in eighth inning, has closer potential
- Started GM 3 of Super Regional vs. BC: relief appearance in GM 2
- Appearance in 2016 CWS vs. Arizona: 2.0 IP. 0 H. 0 R. 0 BB. 2 K
- Coaches considered him best pitcher in Dade County senior year
- Drafted in 34th round of 2015 MLB Draft by Cleveland Indians
- Earned All-Dade recognition from Miami Herald in final 3 years

CABEZAS CAREER STATISTICS

YEAR	ERA	W-L	APP	IP	Н	R	ER	BB	SO	SV	B/AVG
YEAR 2016											
CAREER	5.07	3-1	28	55.0	45	31	31	24	54	0	.227

CABEZAS CAREER HIGHS

Innings: 4.2, twice (last vs. Florida State, 5/19/2016) Hits: 4, twice (last vs. Pittsburgh, 5/13/2016) uns: 4, twice (last vs. Pittsburgh, 5/13/2016) Earned Runs: 4, twice (last vs. Pittsburgh, 5/13/2016) Strikeouts: 5. twice (last vs. Pittsburgh, 5/13/2016) Walks: 3, twice (last vs. Florida State, 5/19/2016)

27 • DANIEL EPSTEIN

6-0 • 175 • R-SO • Weston, Fla. • University School

- Saw action in five games last season, totaling 3.1 relief innings
- Did not see any game action in first season, redshirted
- Four-year letterwinner at University School in Weston
- Could see action as lefthanded reliever out of bullpen
- Finished senior season with 1.40 ERA and .321 batting average

EPSIEIN	EFSTEIN CAREER STATISTICS										
YEAR	ERA	W-L	APP	IP	Н	R	ER	BB	SO	SV	B/AVG
YEAR 2016	5.40	0-0	5	3.1	6	2	2	1	1	0	.400
CARFER	5.40	0-0	5	31	6	2	2	1	1	0	400

EPSTEIN CAREER HIGHS

Innings: 1.0, twice (last vs. Florida A&M, 4/30/2016) Hits: 2, twice (last vs. Florida A&M, 4/30/2016) Runs: 1, twice (last vs. Florida A&M, 4/30/2016) Earned Runs: 1, twice (last vs. Florida A&M, 4/30/2016)

45 • RYAN GUERRA

RHP

6-1 • 220 • SR • Miami, Fla. • Broward • Columbus

- Totaled 11.0 innings across 10 appearances in first season at UM
- NCAA Regional Champ, vs. Long Beach; struck out side, got W
- Needed just one pitch to earn first career win vs. Pitt (May 2016)
- Played at Broward College in 2014-15, led team to state tourney Finished 12th in nation with 1.55 ERA in 40.2 innings at Broward
- Older brother Rene played at Miami in 2008-2009

-	Described by stair as naving	great makeup	locker room guy

GUERRA CAREER STATISTICS

YEAR	ERA	W-L	APP	IΡ	Н	R	ER	BB	S0	SV	B/AVG	
2016	7.36	2-1	10	11.0	12	9	9	6	9	0	.267	
CAREER	7.36	2-1	10	11.0	12	9	9	6	9	0	.267	

GUERRA CAREER HIGHS

Innings: 3.2, at Virginia Tech, 3/11/2016

Hits: 3, vs. Florida A&M, 4/30/2016 **Runs:** 1, four times (last at Florida State, 5/21/2016 [2]) Earned Runs: 1, four times (last at Florida State, 5/21/2016 [2])

Strikeouts: 3, at Virginia Tech, 3/11/2016 Walks: 2, at Virginia Tech. 3/11/2016

39 · COOPER HAMMOND RHP

6-3 • 205 • JR • Venice, Fla. • Venice

- Had Tommy John surgery in May 2016 should return April 2017
- Had served as Miami's top righthanded reliever for 1st two years
- Tied for team lead with 37 total appearances in 2015

HAMMOND CAREER STATISTICS

YEAR	ERA	W-L	APP	IΡ	Н	R	ER	BB	S0	SV	B/AVG
2016	3.18	0-0	7	5.2	2	2	2	0	6	0	
2015	2.25	5-1	37	40.0	40	12	10	9	30	2	
2014	2.29	5-2	35	35.1	32	14	9	11	37	2	
CAREER	2.33	10-3	79	81.0	74	28	21	20	73	4	

HAMMOND CAREER HIGHS

Innings: 2.1, vs. Texas Tech, 6/2/2014 Hits: 4, twice (last at Wake Forest, 3/21/2015) Runs: 3. vs. Florida, 6/13/2015

Earned Runs: 2, four times (last vs. Florida, 6/13/2015)

Strikeouts: 4, at Pittsburgh, 5/3/2015 Walks: 2, vs. Florida State, 4/24/2015

53 • ANTHONY MASIELLO

6-2 • 180 • FR • Parkland, Fla. • North Broward Prep

- North Broward Prep teammates with two other UM freshmen
- Four-year letterwinner; third-team All-Broward senior year
- Was second-team All-Broward selection after junior year

22 • ALBERT MAURY, JR. RHP

6-2 • 205 • FR • Miami, Fla. • Belen Jesuit

- Three-year letterwinner at Belen; joined team in January 2017
- Led Belen to state tourney senior year; missed junior year to inj.
- Could see time in bullpen early in career; coaches like his arm
- Finished senior year with Wolverines with 7-3 record & 2.02 ERA
- Earned All-Dade recognition from Miami Herald in final season

32 • EVAN McKENDRY

6-3• 210 • FR • Pembroke Pines, Fla. • North Broward Prep

RHP

RHP

- Talented freshman should be immediate contributor on mound
- Ranked No. 236 high school player in class by Perfect Game
- Finished senior year at NBP with 1.50 ERA and 74 strikeouts
- Named to 2016 All-Broward First Team by Herald & Sun Sentinel
- Finished junior year with 1.85 ERA, 66 strikeouts in 56.2 Innings

30 • MICHAEL PEREZ

6-1 • 210 • R-JR • Miami, Fla. • Miami-Dade • Killian

- Spent 2016 season at Miami-Dade had 2.70 ERA in 53.1 innings
- Could see early action as righthanded reliever out of bullpen
- Spent 2014 season at FIU and redshirted, did not see any action
- Earned All-Dade First Team recognition from Herald senior year
- Two-way HS player in final year: 5-0, 1.21 ERA, .496 AVG, 8 HR

37 • KEVEN PIMENTEL

6-3 • 225 • R-SO • Huntington Station, N.Y. • Montverde

- Served as team's primary long relief pitcher in first year in 2016
- Finished with 2-0 record, 3.67 ERA, two saves as redshirt frosh
- Had impressive first career start vs. Stetson in '16: 5.2 IP, 2 H, 0 R
- Started vs. Miami Marlins in exhibition, held own: 4 IP, 6 H, 3 ER
- Broke arm junior yr of high school; ranked #105 by Perfect Game

PIMENTEL CAREER STATISTICS

YEAR	ERA	W-L	APP	IP	Н	R	ER	BB	SO	SV	B/AVG
2016	3.67	2-0	18	34.1	45	18	14	13	20	2	.315
CADEED	3 67	2-0	18	7/1	45	10	1/	17	20	2	715

PIMENTEL CAREER HIGHS

Innings: 5.2, vs. Stetson, 3/9/2016 Hits: 5, three times (last at Georgia Tech, 5/7/2016)

Runs: 5. vs. Georgia Tech. 5/7/2016 Earned Runs: 4, vs. Georgia Tech, 5/7/2016 Strikeouts: 3, vs. North Carolina, 4/1/2016 Walks: 2, three times (last at Duke. 4/16/2016)

34 • DANIEL RIVERO

LHP

RHP

6-3 • 200 • FR • Davie, Fla. • Pembroke Pines Charter

- Ended high school career as all-time strikeout & wins leader
- Struck out 171 batters and recorded 12 career wins on the mound
- All-Broward by Herald and Sun Sentinel final year: 7-3, 2.00 ERA
- Father David Rivero is Chief of Police at University of Miami

47 • ENRIQUE SOSA

RHP

RHP

5-10 • 180 • R-SR • Panama City, Panama • Acad. Interamericana

- Had season-ending shoulder surgery in January 2016, missed vi
- Served as Sunday starter on 2015 team that made it to Omaha Has 7-6 record with 88 career strikeouts in 103.0 career innings
- Coaches hope to have him back on mound early in season

SOSA CAREER STATISTICS

YEAR	ERA	W-L	APP	IP	Н	R	ER	BB	SO	SV	B/AV0
2015	4.35	7-5	17	80.2	79	43	39	31	71	0	.256
2014	7.04	0-1	11	15.1	12	14	12	11	14	0	.207
2013	6.43	0-0	5	7.0	8	5	5	6	3	0	.296

CAREER 4.89 7-6 33 103.0 99 62 56 48 88 0

SOSA CAREER HIGHS

Innings: 2.1, vs. Texas Tech, 6/2/2014 Hits: 4, twice (last at Wake Forest, 3/21/2015)

Runs: 3. vs. Florida, 6/13/2015

Earned Runs: 2, four times (last vs. Florida, 6/13/2015) Strikeouts: 4, at Pittsburgh, 5/3/2015

Walks: 2, vs. Florida State, 4/24/2015

14 • MASON STUDSTILL

6-2 • 205 • FR • Titusville, Fla. • Rockledge Senior

- Selected in 22nd round of 2016 MLB Draft by Cleveland Indians
- Ranked No. 455 Draft-eligible prospect by Baseball America
- Named to 2016 Louisville Slugger All-America First Team
- Ranked No. 234 player in high school class by Perfect Game Took at bats in the fall but will start career as strictly pitcher









PLAYER PROFILES

HITTER PROFILES

24 • MICHAEL AMDITIS

5-11 • 190 • FR • Boca Raton, Fla.• Boca Raton

- · Expected to start at catcher, where he is dominant defensively
- Selected in 37th round of 2016 MLB Draft by Cleveland Indians
- Ranked No. 295 Draft-eligible player by Perfect Game
- Under Armour All-America Game selection during junior season
- Missed senior season while recovering from labrum surgery
- Led Palm Beach County with 8 HR and 33 RBI junior year in 2015

43 • NICO BALDOR

OF

6-1 • 190 • FR • Tampa, Fla.• Jesuit

- · Four-year letterwinner at Jesuit; known for big arm & good bat
- Helped lead team to regional finals and district title in last year
- Batted .350 with 25 RBI in final year at Jesuit in Tampa

17 • CHRISTOPHER BARR

1B

- 6-1 200 R-SR Royal Palm Beach, Fla.• Royal Palm Beach
- Standout defensive player at first has been starter since 2013
- Had offseason back surgery; expected to return to lineup early
- Career .267 hitter with 14 doubles, nine triples, 63 RBI, 35-39 SB
- Among team's most veteran contributors & key team leaders
- Father Jim Barr won college title w/Florida Southern in 1985
- Returned in 2015 after one-year hiatus due to shoulder injury

CAREER STATIST	ICS
----------------	-----

YEAR	AVG	GP-GS	AB	R	Н	2B	3B	HR	RBI	SB-A
2016	.256	61-61	234	44	60	6	3	0	25	14-15
2015	.306	61-58	206	44	63	7	5	1	32	14-14
2014	.217	55-29	115	27	25	1	1	0	6	7-10
CARFER	267	177-148	555	115	148	14	9	1	63	SB-A 14-15 14-14 7-10

BARR CAREER HIGHS

At Bats: 6, vs. Florida State, 4/24/2015

Runs: 3, three times (last vs. Florida A&M, 4/30/2016) **Hits:** 3, four times (last vs. Florida A&M, 4/30/2016) RBI: 3, four times (last vs. Pittsburgh, 5/15/2016) Walks: 2, four times (last at Georgia Tech, 5/8/2016)

Steals: 2, three times (last vs. FGCU, 5/17/2016)

litting Streak: 11 (2015-2016)

2 • RANDY BATISTA

INF

- 5-11 195 SR Kissimmee, Fla. Indian River Gateway
- Served as team's primary designated hitter for majority of 2016
- Will challenge for starting spot in infield; can play second or SS Made 42 starts in first season at Mlami, including 39 at DH
- Hit .300 during ACC play and recorded a .403 on-base percent.
- First Cane since Frank Fleizach ('98) w/1st HR to be a grand slam
- Batted .333 at College World Series (3-for-9) with 12B, 1 RBI

BATISTA CAREER STATISTICS

YEAR	AVG	GP-GS	AB	R	Н	2B	3B	HR	RBI	SB-A 7-10
2016	.272	54-42	147	29	40	3	2	2	26	7-10

RATISTA CARFFR HIGHS

At Bats: 6, at Georgia Tech, 5/9/2016

Runs: 2, eight times (last vs. Bethune-Cookman, 5/10/2016)

Hits: 4, twice (last at Georgia Tech, 5/9/2016) RBI: 4. vs. Florida A&M. 5/1/2016

Walks: 3, vs. Bethune-Cookman, 5/10/2016 Steals: 1, seven times (last at Florida State, 5/21/2016 [1])

litting Streak: 4 games (current)

31 • BARRY BUCHOWSKI

6-3 • 230 • SR • Moorestown, NJ • Indian River • Tulane • St. Augustine

- Saw action in 11 games in first season and totaled nine at bats
- Totaled two hits and three RBI and scored one run
- Has as much raw player as any player on team; puts on BP show
- Earned all-state honors and All-South Jersey in 2013
- Father Barry played football at Rutgers; has one sister, Francesca

BUCHOWSKI CAREER STATISTICS

YEAR	AVG	GP-GS	AB	R	Н	2B	3B	HR	RBI	SB-A
2016	.222	11-0	9	1	2	1	0	0	3	0-0

BUCHOWSKI CAREER HIGHS

At Bats: 2, vs. Manhattan, 3/5/2016

Runs: 1, at Duke, 4/15/2016

Hits: 1, three times (last vs. Florida A&M, 5/1/2016) RRI: 1 at Duke 4/15/2016

9 · CARL CHESTER

OF

0F

6-0 • 205 • JR • Longwood, Fla. • Lake Brantley

- Named Preseason All-America Third Team by Baseball America
 - 1 of 55 players on 2017 Golden Spikes watch list by USA Baseball
- Took big leap from Year 1 to Year 2; started all 64 games in CF
- Led team with 15 sacrifice hits, 16 steals, 19 HBPs as sophomore
- Dealt with nagging foot injury during fall, early parts of spring
- Game-winning run as pinch runner vs. Arkansas at 2015 CWS
- Fastest player on team will start in CF, hit leadoff for Miami
- Selected in 38th round of 2014 MLB Draft by Milwaukee Brewers

CHESTER CAREER STATISTICS

YEAR	AVG	GP-GS	AB	R	Н	2B	3B	HR	RBI	SB-A
2016	.336	64-64	253	56	85	9	0	2	29	16-26
2015	.267	64-47	191	37	51	10	1	5	25	11-14

CHESTER CAREER HIGHS

At Bats: 6, vs. Wake Forest, 3/21/2015 Runs: 3, at Notre Dame, 4/10/2016

Hits: 3, seven times (last vs. Pittsburgh, 5/15/2016)

CAREER .306 128-111 444 93 136 19

RBI: 3, seven times (last vs. Pittsburgh, 5/13/2016) Walks: 3, vs. Clemson, 3/26/2016 Steals: 3, vs. Pittsburgh, 5/15/2016 Hitting Streak: 7, twice (last in 2016)

51 • JAMES DAVISON

0F

5-7 • 150 • JR • Chicago, III. • Howard Coll.• Morgan Park

- Spent two seasons at Howard College in Big Spring, Texas
- Led team to conference title in 2015; all-conference both years
- Ended career at Howard w/.419 AVG, 14 HR, 36 SB, 69 RBI, 86 RS
- Named Chicago Public Schools' Player of the Year senior year
- Selected in 39th round of 2014 MLB Draft by Chicago White Sox

7 • BRANDON GALI

5-11 • 170 • JR • Louisville, Ky. • Polk State • Eastern

- Spent two seasons at Polk State before joining UM this past fall
- Will challenge for starting infield spot; can play short or second
- Started at short and had one hit, one run scored in Alumni Game
- Helped lead Eagles to conference championships in 2015/2016

40 • JOE GOMEZ

6-0 • 190 • SR • Wellington, Fla. • Indian River • King's

- Saw action in 16 games with five starts in first season at Miami
- Batted .308 with 12 runs scored, four doubles, one triple, six RBI
- Was team's primary backup catcher behind Zack Collins in '16
- Helped lead high school to back-to-back district titles in '12/'13

GOMEZ CAREER STATISTICS

YEAR	AVG	GP-GS	AB	R	Н	2B	3B	HR	RBI	SB-A	
2016	.308	16-5	26	12	8	4	1	0	6	0-0	

GOMEZ CAREER HIGHS

At Bats: 4, twice (last vs. Florida State, 5/21/2016 [2]) Runs: 2, three times (last vs. Florida A&M, 5/1/2016)

Hits: 2, vs. Manhattan, 3/4/2016

RBI: 1, four times (last vs. Florida A&M, 4/29/2016) Walks: 1, twice (last vs. Florida A&M, 4/30/2016)

10 • ROMY GONZALEZ

6-2 • 200 • SO • Miami, Fla. • American Senior

- Started Alumni Game at second; can play either third or second
- Expected to see increased role in 2017; made 18 starts in '16
- Known for power bat, had 5 doubles, one HR, 10 RBI in 2016
- Full name is Roman, goes by "Romy"; played 2 seasons of HS FB

GONZALEZ CAREER STATISTICS

R 11 H 2B 3B HR RBI SB-A AVG GP-GS AB 27-18 75 13

GONZALEZ CAREER HIGHS

At Bats: 5, at Georgia Tech, 5/9/2016 Runs: 3, vs. Manhattan, 3/5/2016 Hits: 3, vs. Bethune-Cookman, 5/10/2016

RBI: 2, four times (last vs. Bethune-Cookman, 5/10/2016)

Walks: 2, vs. St. Thomas, 2/24/2016 Hitting Streak: 4 games (2016)

16 • EDGAR MICHELANGELI

6-1 • 210 • R-SR • Miami, Fla • Florida Christian

- Will start at third base against Rutgers; made 61 starts in 2016
- Key member of nation's #1 defense in 2016; just 3 errors at 3B
- .269 w/5 HR & 40 RBI in '16: epic 2-HR, 7 RBI G3 vs. BC in Supers
- Team-best 3-for-4 with 2-R home run, 4 RBI in Alumni Game

MICHEL ANGELL CADEED STATISTICS

PILCHE	LANG	ELI CAR	EEK 3	IAII	<u>311C</u>	<u> </u>				
YEAR	AVG	GP-GS	AB	R	Н	2B	3B	HR	RBI	SB-A
2016	.269	62-61	219	35	59	8	1	5	40	1-3
2015	.231	36-10	65	10	15	4	0	0	6	1-1
2014	.196	18-10	46	4	9	3	0	0	9	0-1
CAREER	.252	116-81	330	49	83	15	1	5	55	2-5

MICHELANGELI CAREER HIGHS

At Bats: 6, vs. Clemson, 3/26/2016 Runs: 3, vs. Manhattan, 3/5/2016 Hits: 4, vs. Clemson, 3/26/2016 RBI: 3. twice (last vs. NC State, 5/26/2016) Walks: 2, vs. Wright State, 2/26/2015 Hitting Streak: 5 games (2016)

4 • JOHNNY RUIZ

INF

INF

INF

5-11 • 195 • JR • Coral Gables, FL • Westminster Chr.

- · 28th round pick in MLB Draft by Houston, returned for senior yr
- Second-team All-ACC 2B batted .342 with 4 HR, 57 RBI in 2016 Will be starting shortstop but could start at DH with elbow nag
- Senior leader will be relied upon as Miami's top returning player

RIJIZ CARFFR STATISTICS

KLLI	Valvii	71163							
AVG	GP-GS	AB	R	Н	2B	3B	HR	RBI	SB-A
.342	64-64	234	46	80	17	3	4	57	3-7
.315	47-21	108	16	34	3	1	0	19	0-0
.229	45-38	131	22	30	7	0	0	11	2-4
	AVG .342 .315	AVG GP-GS .342 64-64 .315 47-21	.342 64-64 234 .315 47-21 108	AVG GP-GS AB R .342 64-64 234 46 .315 47-21 108 16	AVG GP-GS AB R H .342 64-64 234 46 80 .315 47-21 108 16 34	AVG GP-GS AB R H 2B .342 64-64 234 46 80 17 .315 47-21 108 16 34 3	AVG GP-GS AB R H 2B 3B .342 64-64 234 46 80 17 3 .315 47-21 108 16 34 3 1	AVG GP-GS AB R H 2B 3B HR .342 64-64 234 46 80 17 3 4 .315 47-21 108 16 34 3 1 0	

CAREER .304 156-123 473 84 144 27 4 4 87

RUIZ CAREER HIGHS At Bats: 5, seven times (last at Duke, 4/17/2016)

Runs: 3. at Duke. 4/15/2016 Hits: 4, vs. Rutgers, 2/21/2016 RBI: 4, at Virginia Tech, 3/12/2016 Walks: 4, at Duke, 4/15/2016

Steals: 1. five times Hitting Streak: 10 games (2016)

0F

5-11

28 • ALEX SANCHEZ

- 5-9 198 JR Harlem, N.Y. Galveston MCSM
- Spent two seasons at Galveston College in Galveston, Texas
- Four-year player at Manhattan Center for Science & Mathematics 2014 batting champ as senior in Public Schools Athletic League

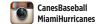
21 • HUNTER TACKETT

6-3 • 186 • JR • Knoxville, Tenn. • NW Fla. St. • Auburr

- Named 2016 Florida Junior College Player of the Year at NWFSC
- Batted .434 with 10 home runs, 59 RBI and 21 stolen bases in '16 Spent 2015 at Auburn; drafted in 36th round by MIL out of HS
- Expected to compete for starting spot in outfield; big-time bat







STARTING PITCHER PROFILES



Sophomore (2016)...

Served as team's midweek starter and finished with 9-0 record and 2.20 ERA...Made 14 appearances, including 13 starts...Struck out 57 batters in 73.2 innings and held opponents to .221 average...Earned first win of career with seven-strikeout performance in 5.2 innings against FGCU (March 2)...Struck out six batters in win over Maine (March 8)...Earned back-to-back road wins at UCF (March 16) and at FGCU (April 5), combining for 10 strikeouts and two earned runs over 12 innings...Struck out career-high eight batters in win over FGCU (May 17) in final regular season start...Earned first win over ACC opponent with six innings against Georgia Tech (May 25) at ACC Championship in Durham, N.C...Started Coral Gables Regional finale vs. Long Beach State (June 5) but was removed after three innings due to injury...Did not pitch in NCAA Super Regional or College World Series.

True Freshman (2015)...

Made 10 relief appearances in first season and had 1.93 ERA...Struck out 10 batters in 14.0 innings...Made career debut vs. Rutgers (Feb. 14)...Tossed 2.0 innings at UF (Feb. 20)...Recorded first career strikeout at FGCU (March 10).

High School/Prep...

Ranked No. 210 national high school prospect by Perfect Game...Four-year letterwinner at Trinity Catholic...Led team to state championship in final season...Named 2014 FACA 4A Player of the Year and 2014 Florida Dairy Farmers 4A Player of the Year..Earned Pitcher of the Year recognition from Ocala Star-Banner in 2014.

LEPORE CAREER HIGHS

Innings: 7.0, at FGCU, 4/5/2016

Hits Allowed: 6, four times (last at UCF, 3/16/2016)

Runs Allowed: 3, twice (last vs. FGCU, 5/17/2016)


Earned Runs Allowed: 3, vs. FGCU, 5/17/2016

Strikeouts: 8, vs. FGCU, 5/17/2016

Walks: 4, three times (last vs. FAU, 4/20/2016)

CAREER STATISTICS

YEAR	ERA	W-L	APP	ΙP	Н	R	ER	BB	SO	B/AVG
2015	2.20	9-0	14	73.2	59	21	18	28	57	.221
2014	1.93	0-0	10	14.0	13	5	3	7	10	.236
CAREER	2.16	9-0	24	87.2	72	26	21	35	67	.224



Before Miami...

Helped lead Cisco College to Junior College World Series in 2016...Finished only season with Wranglers with 12-1 record... Pitched at Wichita State in 2015 and finished 3-4 in 12 starts... Recorded 4.45 ERA in 58.2 innings with Shockers...Teammate of fellow Hurricane Michael Burns at Wichita State and at Cisco Junior College.

High School/Prep...

Four-year letterwinner at Owasso...Helped lead team to 2013 state championship and perfect 36-0 record...Earned 2014 Rawlings Gold Glove...Named 2013 Louisville Slugger All-American.

Personal...

Parents are John and Barbara...Has one brother and one sister... Father played professional baseball in Chicago Cubs organization and is current head softball coach at Tulsa...Mother works for Oklahoma Heart Institute.





U

STARTING PITCHER PROFILES



Sophomore (2016)...

Recognized with second-team All-America honors from ABCA / Rawlings... Named to All-ACC Third Team after shining in first season as member of weekend rotation...Recorded 11-2 record and 3.40 ERA in 18 starts...Led all pitchers with 85 strikeouts in team-high 103.1 innings...Walked 43 batters... Held opponents to .233 average, lowest among weekend starters...Became Miami's first 11-game winner since 2008...Finished home regular season schedule with 7-0 record and 1.70 ERA in regular season...Tossed at least six innings in 12 of 18 starts, and went seven innings in five starts...Earned wins over six ranked teams in regular season.

True Freshman (2015)...

Served as team's top lefthanded reliever in first season and turned in dominant campaign...Recognized with Louisville Slugger Freshman All-America honors from Collegiate Baseball Newspaper...Recorded 1.94 ERA in team-leading 37 appearances (lowest among qualifying relievers), totaling 53 strikeouts in 41.2 innings...Held opponents to paltry .182 batting average and finished with 3-2 record...53 strikeouts were most among all relievers and fifth-most on staff...Struck out more than one batter in 13 of 37 appearances...

High School/Prep...

Selected by Cincinnati Reds in 40th Round of 2014 MLB First-Year Player Draft...Ranked No. 240 national high school prospect by Perfect Game... Four-year letterwinner at Mater Academy...Helped lead Mater to 2014 state championship and back-to-back district championships... Finished pitching career with 25-4 record and 237 strikeouts

MEDIAVILLA CAREER HIGHS

Innings: 7.2, vs. Boston College, 6/10/2016

Hits Allowed: 8, twice (last at Georgia Tech, 5/8/2016)

Runs Allowed: 8, at Duke, 4/16/2016

Earned Runs Allowed: 8, at Duke, 4/16/2016

Strikeouts: 9, at Virginia Tech, 3/12/2016

Walks: 5, vs. Virginia, 4/23/2016

CAREER STATISTICS

YEAR	ERA	W-L	APP	IP	Н	R	ER	BB	SO	B/AVG
2015	3.40	11-2	18	103.1	88	42	39	43	85	.233
YEAR 2015 2014 CAREER	1.94	3-2	37	41.2	26	13	9	19	53	.182
CAREER	2.98	14-4	55	145.0	114	55	48	62	138	.219



High School/Prep...

Four-year baseball letterwinner...Ranked No. 304 Draft-eligible prospect by *Baseball America*...Ranked No. 127 player in high school class and No. 19 player in state of Florida by Perfect Game...2015 Under Armour All-America Game selection.

Personal...

Parents are Greg and Teri...Has two brothers, Eddie and Matthew, and two sisters, Ashley and Jordan...Undecided on intended major.







2016 Miami Hurricanes Baseball Overall Statistics for Miami (FL) (as of Jun 20, 2016) (All games Sorted by Batting avg)



Record: 50-14 Home: 34-6 Away: 11-5 Neutral: 5-3 ACC: 21-7

Player	avg	gp-gs	ab	r	h	2b	3b	hr	rbi	tb	slg%	bb	hp	so	gdp	ob%	sf	sh	sb-att	ро	а	е	fld%
Brandon Lopez	.376	58-58	213	50	80	14	0	2	42	100	.469	23	8	34	8	.449	3	12	5-7	80	149	5	.979
Zack Collins	.363	62-62	190	54	69	10	0	16	59	127	.668	78	2	53	2	.544	4	0	1-4	381	27	4	.990
Johnny Ruiz	.342	64-64	234	46	80	17	3	4	57	115	.491	38	3	53	3	.431	6	6	3-7	134	164	8	.974
Carl Chester	.336	64-64	253	56	85	9	0	2	29	100	.395	22	19	35	3	.426	2	15	16-26	176	2	2	.989
Willie Abreu	.285	64-64	239	47	68	14	2	12	56	122	.510	17	9	59	6	.353	1	6	5-7	160	7	3	.982
Randy Batista	.272	54-42	147	29	40	3	2	2	26	53	.361	27	6	41	2	.403	1	10	7-10	8	19	2	.931
Edgar Michelangeli	.269	62-61	219	35	59	8	1	5	40	84	.384	17	2	60	5	.322	4	6	1-3	43	107	3	.980
Christopher Barr	.256	61-61	234	44	60	6	3	0	25	72	.308	21	9	44	4	.336	4	14	14-15	514	34	3	.995
Jacob Heyward	.242	64-64	215	43	52	10	0	6	39	80	.372	48	12	52	3	.403	3	2	7-10	117	2	1	.992
			i								i												
Ryan Alvarez	.400	16-0	15	1	6	1	0	0	1	7	.467	1	1	5	0	.471	0	0	0-0	3	0	0	1.000
Joe Gomez	.308	16-5	26	12	8	4	1	0	6	14	.538	2	3	5	0	.406	1	1	0-0	49	3	0	1.000
Barry Buchowski	.222	11-0	9	1	2	1	0	0	3	3	.333	0	1	4	0	.273	1	0	0-0	4	0	0	1.000
Peter Crocitto	.218	25-13	55	8	12	2	0	0	2	14	.255	2	2	10	3	.271	0	1	0-0	34	2	0	1.000
Romy Gonzalez	.173	27-18	75	11	13	5	0	1	10	21	.280	3	1	21	2	.215	0	4	0-0	6	22	5	.848
Totals	.298	64	2124	437	634	104	12	50	395	912	.429	299	78	476	41	.399	30	77	59-89	1732	655	42	.983
Opponents	.252	64	2163	264	544	86	10	50	250	800	.370	229	42	427	41	.332	19	34	32-50	1650	659	92	.962

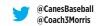
LOB - Team (524), Opp (491). DPs turned - Team (46), Opp (53). CI - Team (0), Opp (3).

(All games Sorted by Earned run avg)

Player	era	w-l	app gs	cg	sho	sv	ip	h	r	er	bb	so	2b	3b	hr	b/avg	wp	hp	bk:	sfa	sha
Jesse Lepore	2.20	9-0	14 13	0	0/2	0	73.2	59	21	18	28	57	9	1	5	.221	3	3	0	3	2
Michael Mediavilla	3.40	11-2	18 18	0	0/1	0	103.1	88	42	39	43	85	20	0	8	.233	3	9	0	6	4
Danny Garcia	3.57	9-5	18 18	0	0/1	0	98.1	101	46	39	35	52	14	1	12	.271	1	3	2	2	9
Thomas Woodrey	4.98	5-4	18 11	0	0/1	0	68.2	82	44	38	30	40	6	0	9	.305	2	5	0	1	10
Bryan Garcia	1.89	2-0	35 0	0	0/4	18	38.0	25	11	8	18	55	4	0	3	.180	3	0	0	0	1
Frankie Bartow	2.72	6-0	43 0	0	0/4	0	56.1	56	21	17	10	29	14	1	2	.268	0	4	1	3	3
Cooper Hammond	3.18	0-0	7 0	0	0/1	0	5.2	2	2	2	0	6	1	0	0	.100	0	0	0	0	0
Devin Meyer	3.26	1-1	13 0	0	0/0	0	19.1	15	8	7	10	11	3	2	2	.217	2	3	0	0	0
Keven Pimentel	3.67	2-0	18 1	0	0/0	2	34.1	45	18	14	13	20	8	3	4	.315	2	3	1	2	2
Andrew Cabezas	5.07	3-1	28 3	0	0/0	0	55.0	45	31	31	24	54	3	2	2	.227	5	9	2	1	3
Daniel Epstein	5.40	0-0	5 0	0	0/1	0	3.1	6	2	2	1	1	1	0	0	.400	1	0	0	1	0
Ryan Guerra	7.36	2-1	10 0	0	0/0	0	11.0	12	9	9	6	9	2	0	3	.267	1	1	0	0	0
Isaiah Musa	7.84	0-0	11 0	0	0/0	0	10.1	8	9	9	11	8	1	0	0	.211	0	2	0	0	0
Totals	3.63	50-14	64 64	0	5/5	20	577.1	544	264	233	229	427	86	10	50	.252	23	42	6	19	34
Opponents	5.91	14-50	64 64	1	1/0	6	550.0	634	437	361	299	476	104	12	50	.298	60	78	5	30	77

PB - Team (4), Collins, Z. 3, Gomez, J. 1, Opp (10). Pickoffs - Team (18), Garcia, D. 7, Mediavilla 5, Lepore, J. 3, Woodrey, T. 2, Cabezas, A. 1, Opp (13).











2016 Miami Hurricanes Baseball Overall Statistics for Miami (FL) (as of Jun 20, 2016) (All games Sorted by Fielding pct)



Player	С	ро	а	е	fld%	dp	sba	csb	sba%	pb	ci
Joe Gomez	52	49	3	0	1.000	0	1	0	1.000	1	0
Peter Crocitto	36	34	2	0	1.000	4	0	0		0	0
Thomas Woodrey	25	7	18	0	1.000	1	0	4	.000	0	0
Jesse Lepore	13	2	11	0	1.000	2	5	3	.625	0	0
Keven Pimentel	7	2	5	0	1.000	0	2	0	1.000	0	0
Barry Buchowski	4	4	0	0	1.000	0	0	0		0	0
Ryan Alvarez	3	3	0	0	1.000	0	0	0		0	0
Bryan Garcia	2	1	1	0	1.000	0	3	0	1.000	0	0
Isaiah Musa	2	1	1	0	1.000	0	1	0	1.000	0	0
Cooper Hammond	2	0	2	0	1.000	0	1	0	1.000	0	0
Ryan Guerra	1	0	1	0	1.000	0	0	0		0	0
Christopher Barr	551	514	34	3	.995	40	0	0		0	0
Jacob Heyward	120	117	2	1	.992	0	0	0		0	0
Zack Collins	412	381	27	4	.990	0	27	9	.750	3	0
Carl Chester	180	176	2	2	.989	0	0	0		0	0
Willie Abreu	170	160	7	3	.982	1	0	0		0	0
Edgar Michelangeli	153	43	107	3	.980	11	0	0		0	0
Brandon Lopez	234	80	149	5	.979	25	0	0		0	0
Johnny Ruiz	306	134	164	8	.974	32	0	0		0	0
Michael Mediavilla	27	4	22	1	.963	0	6	4	.600	0	0
Andrew Cabezas	20	3	16	1	.950	1	7	3	.700	0	0
Danny Garcia	31	2	27	2	.935	2	3	2	.600	0	0
Randy Batista	29	8	19	2	.931	4	0	0		0	0
Frankie Bartow	14	1	12	1	.929	2	1	2	.333	0	0
Romy Gonzalez	33	6	22	5	.848	1	0	0		0	0
Devin Meyer	2	0	1	1	.500	0	0	0		0	0
Daniel Epstein	0	0	0	0	.000	0	0	0		0	0
Totals	2429	1732	655	42	.983	46	32	18	.640	4	0
Opponents	2401	1650	659	92	.962	53	59	30	.663	10	3

Hitting minimums - 30 Games 3 AB Pitching minimums - 1 Games 1.0 IP/Game







2016 Miami Hurricanes Baseball Conference statistics for Miami (FL) (as of May 21, 2016) (ACC games only Sorted by Batting avg)



Record: 21-7 Home: 12-3 Away: 9-4 ACC: 21-7

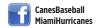
Player	avg	gp-gs	ab	r	h	2b	3b	hr	rbi	tb	slg%	bb	hp	so	gdp	ob%	sf	sh	sb-att	ро	а	е	fld%
Zack Collins	.386	28-28	88	26	34	7	0	7	31	62	.705	36	0	21	0	.547	4	0	0-2	175	9	1	.995
Brandon Lopez	.339	28-28	112	20	38	7	0	0	21	45	.402	10	3	13	6	.405	1	5	1-1	32	64	3	.970
Johnny Ruiz	.327	28-28	107	24	35	7	1	2	22	50	.467	19	1	27	3	.426	2	2	1-3	59	72	5	.963
Carl Chester	.316	28-28	114	24	36	3	0	1	13	42	.368	10	10	17	2	.415	1	5	7-10	83	2	2	.977
Randy Batista	.300	23-19	60	14	18	1	1	1	9	24	.400	10	1	20	0	.403	1	6	5-5	0	1	0	1.000
Willie Abreu	.295	28-28	112	26	33	8	1	9	33	70	.625	6	4	26	2	.352	0	2	3-3	75	2	2	.975
Edgar Michelangeli	.267	27-27	101	15	27	3	1	2	13	38	.376	6	1	32	0	.309	2	2	0-1	20	55	3	.962
Christopher Barr	.248	26-26	105	20	26	4	2	0	12	34	.324	10	2	23	3	.319	2	6	5-5	212	14	2	.991
Jacob Heyward	.208	28-28	101	22	21	7	0	6	22	46	.455	19	6	24	2	.362	1	0	1-2	52	1	0	1.000
	•		ı								i												
Ryan Alvarez	.429	8-0	7	1	3	0	0	0	1	3	.429	0	1	3	0	.500	0	0	0-0	0	0	0	.000
Barry Buchowski	.400	5-0	5	1	2	1	0	0	2	3	.600	0	0	2	0	.400	0	0	0-0	2	0	0	1.000
Peter Crocitto	.250	11-7	28	6	7	1	0	0	1	8	.286	1	1	4	1	.300	0	0	0-0	18	2	0	1.000
Joe Gomez	.222	7-2	9	3	2	0	1	0	2	4	.444	1	0	1	0	.300	0	1	0-0	19	1	0	1.000
Romy Gonzalez	.167	9-3	18	2	3	0	0	1	4	6	.333	0	0	4	0	.167	0	1	0-0	0	2	0	1.000
Totals	.295	28	967	204	285	49	7	29	186	435	.450	128	30	217	19	.389	14	30	23-32	759	273	21	.980
Opponents	.269	28	970	135	261	47	6	28	127	404	.416	113	20	193	19	.354	11	14	14-21	740	302	47	.957

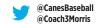
LOB - Team (227), Opp (234). DPs turned - Team (22), Opp (21). CI - Team (0), Opp (2).

(ACC games only Sorted by Earned run avg)

Player	era	w-l	app gs	cg	sho	sv	ip	h	r	er	bb	so	2b	3b	hr	b/avg	wp	hp	bk s	sfa :	sha
Andrew Cabezas	3.41	2-0	13 2	0	0/0	0	31.2	24	12	12	11	35	2	0	1	.216	3	5	2	1	2
Danny Garcia	3.88	5-2	9 9	0	0/1	0	48.2	51	25	21	22	28	9	1	8	.271	1	2	1	2	5
Michael Mediavilla	4.20	6-1	10 10	0	0/0	0	55.2	52	27	26	23	43	13	0	6	.249	1	4	0	5	2
Thomas Woodrey	5.62	2-3	10 7	0	0/0	0	41.2	56	31	26	20	19	5	0	5	.329	1	3	0	1	5
Frankie Bartow	1.52	2-0	19 0	0	0/1	0	23.2	23	6	4	5	16	6	1	1	.267	0	1	1	2	0
Devin Meyer	3.12	1-0	5 0	0	0/0	0	8.2	7	3	3	5	6	3	1	1	.226	2	0	0	0	0
Bryan Garcia	3.18	2-0	14 0	0	0/1	6	17.0	14	9	6	9	27	4	0	1	.212	2	0	0	0	0
Ryan Guerra	4.70	1-1	6 0	0	0/0	0	7.2	5	4	4	2	5	1	0	2	.179	0	1	0	0	0
Daniel Epstein	6.75	0-0	3 0	0	0/0	0	1.1	3	1	1	1	0	0	0	0	.429	0	0	0	0	0
Keven Pimentel	8.03	0-0	8 0	0	0/0	0	12.1	22	12	11	8	10	4	3	3	.386	0	3	1	0	0
Isaiah Musa	9.64	0-0	6 0	0	0/0	0	4.2	4	5	5	7	4	0	0	0	.235	0	1	0	0	0
Totals	4.23	21-7	28 28	0	1/1	6	253.0	261	135	119	113	193	47	6	28	.269	10	20	5	11	14
Opponents	6.24	7-21	28 28	0	0/0	3	246.2	285	204	171	128	217	49	7	29	.295	22	30	2	14	30

PB - Team (3), Collins, Z. 2, Gomez, J. 1, Opp (5). Pickoffs - Team (8), Mediavilla 3, Garcia, D. 3, Woodrey, T. 1, Cabezas, A. 1, Opp (6).















Player	c	ро	а	е	fld%	dр	sba	csb	sba%	pb	ci
Jacob Heyward	53	52	1	0	1.000	0	0	0		0	0
Joe Gomez	20	19	1	0	1.000	0	1	0	1.000	1	0
Peter Crocitto	20	18	2	0	1.000	2	0	0		0	0
Thomas Woodrey	17	5	12	0	1.000	1	0	0		0	0
Michael Mediavilla	8	1	7	0	1.000	0	2	3	.400	0	0
Frankie Bartow	4	0	4	0	1.000	1	1	1	.500	0	0
Keven Pimentel	3	2	1	0	1.000	0	2	0	1.000	0	0
Barry Buchowski	2	2	0	0	1.000	0	0	0		0	0
Romy Gonzalez	2	0	2	0	1.000	0	0	0		0	0
Randy Batista	1	0	1	0	1.000	0	0	0		0	0
Ryan Guerra	1	0	1	0	1.000	0	0	0		0	0
Zack Collins	185	175	9	1	.995	0	10	2	.833	2	0
Christopher Barr	228	212	14	2	.991	19	0	0		0	0
Carl Chester	87	83	2	2	.977	0	0	0		0	0
Willie Abreu	79	75	2	2	.975	1	0	0		0	0
Brandon Lopez	99	32	64	3	.970	12	0	0		0	0
Johnny Ruiz	136	59	72	5	.963	15	0	0		0	0
Edgar Michelangeli	78	20	55	3	.962	5	0	0		0	0
Danny Garcia	15	2	12	1	.933	1	1	1	.500	0	0
Andrew Cabezas	13	2	10	1	.923	1	4	2	.667	0	0
Devin Meyer	2	0	1	1	.500	0	0	0		0	0
Bryan Garcia	0	0	0	0	.000	0	1	0	1.000	0	0
Isaiah Musa	0	0	0	0	.000	0	0	0		0	0
Ryan Alvarez	0	0	0	0	.000	0	0	0		0	0
Daniel Epstein	0	0	0	0	.000	0	0	0		0	0
Totals	1053	759	273	21	.980	22	14	7	.667	3	0
Opponents	1089	740	302	47	.957	21	23	9	.719	5	2

Hitting minimums - 17 Games 3 AB
Pitching minimums - 1 Games 1.0 IP/Game







2016 Miami Hurricanes Baseball Rutgers at #6 Miami (FL)



Feb 19, 2016 at Coral Gables, Fla. (Alex Rodriguez Park)

Rutgers 1 (0-1)

Miami (FL) 4 (1-0)

Player	ab	r	h	rbi	bb	so	ро	а	lob	Player	ab	r	h	rbi	bb	so	ро	а	lob
Devish, R.J. c	2	0	0	0	1	0	9	0	0	Carl Chester cf	2	0	0	0	1	1	4	0	0
Carter, Mike cf	2	0	1	0	0	0	1	0	0	Christopher Barr 1b	2	1	1	1	0	0	9	2	0
Harris, Jawuan cf	1	0	0	0	0	1	1	0	2	Zack Collins c	4	0	0	0	0	2	5	0	1
Martinez, Mike ph/cf	1	0	0	0	0	0	1	0	0	Jacob Heyward If	3	1	1	0	1	1	2	0	0
Marcinczyk, Tom rf	4	0	0	0	0	0	0	0	2	Willie Abreu rf	3	1	2	2	0	1	3	0	0
Freeman, Milo 3b	4	0	1	0	0	1	0	0	1	Edgar Michelangeli 2b	3	0	2	0	0	0	1	5	2
Suseck, Chris 1b	4	0	1	0	0	0	3	1	0	Johnny Ruiz ss	2	0	0	1	1	0	2	2	0
Matera, Nick dh	3	0	0	0	0	1	0	0	1	Peter Crocitto dh	4	0	2	0	0	1	0	0	1
Walker, Kyle ph	1	0	0	0	0	0	0	0	0	Romy Gonzalez 3b	3	1	1	0	0	2	0	2	0
Jennings, John 2b	2	1	2	1	2	0	3	1	0	Thomas Woodrey p	0	0	0	0	0	0	0	2	0
Rosa, Gaby ss	3	0	0	0	0	2	2	2	1	Frankie Bartow p	0	0	0	0	0	0	1	0	0
Bowerbank, Luke If	3	0	0	0	0	0	3	1	0	Cooper Hammond p	0	0	0	0	0	0	0	0	0
Brey, Howie p	0	0	0	0	0	0	1	2	0	Bryan Garcia p	0	0	0	0	0	0	0	0	0
Herrmann, Max p	0	0	0	0	0	0	0	0	0	Totals	26	4	9	4	3	8	27	13	7
Brito, Serafino p	0	0	0	0	0	0	0	1	0										
Totals	30	1	5	1	3	5	24	8	7										

Score by Innings	1	2	3	4	5	6	7	8	9	R	Н	<u> </u>
Rutgers	0	0	1	0	0	0	0	0	0	1	5	2
Miami (FL)	1	0	0	1	1	0	0	1	Χ	4	9	1

E - Marcinczyk(1); Herrmann(1); Heyward, J.(1). DP - Rutgers 1; Miami (FL) 1. LOB - Rutgers 7; Miami (FL) 7. 2B - Freeman(1); Jennings(1); Gonzalez, R.(1). HR - Jennings(1); Abreu, W.(1). HBP - Devish; Barr, C.. SH - Rosa(1); Chester, C.(1); Abreu, W.(1); Michelangeli(1). SF - Barr, C.(1); Ruiz, J.(1). CS - Suseck(1).

Rutgers	ip	h	r	er	bb	so	ab	bf	np	Miami (FL)	ip	h	r	er	bb	so	ab	bf	np
Brey, Howie	6.0	8	3	3	1	7	23	26	97	Thomas Woodrey	5.0	4	1	1	1	4	17	20	91
Herrmann, Max	1.0	0	1	0	2	1	2	6	23	Frankie Bartow	2.0	1	0	0	1	0	6	7	16
Brito, Serafino	1.0	1	0	0	0	0	1	3	7	Cooper Hammond	1.0	0	0	0	0	0	4	4	14
·										Bryan Garcia	1.0	0	0	0	1	1	3	4	22

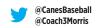
Win - Woodrey, T. (1-0). Loss - Brey (0-1). Save - Garcia, B. (1). HBP - by Woodrey, T. (Devish); by Herrmann (Barr, C.). Pitches/strikes: Brey 97/65; Herrmann 23/11; Brito 7/6; Woodrey, T. 91/54; Bartow, F. 16/9; Hammond, C. 14/10; Garcia, B. 22/14.

Umpires - HP: Matthew Hensel 1B: Ryan Additon 3B: Arthur Thigpen

Start: 7:05 p.m Time: 2:28 Attendance: 3299

Herrmann faced 2 batters in the 8th.











2016 Miami Hurricanes Baseball Rutgers at #6 Miami (FL)



Feb 20, 2016 at Coral Gables, Fla. (Alex Rodriguez Park)

Rutgers 0 (0-2)

Miami (FL) 2 (2-0)

Player	ab	r	h	rbi	bb	so	ро	а	lob	Player	ab	r	h	rbi	bb	so	ро	а	lob
Devish, R.J. c	3	0	1	0	0	2	9	2	0	Carl Chester cf	4	0	1	1	0	1	2	0	0
Marcinczyk, Tom rf	4	0	0	0	0	2	3	0	0	Christopher Barr 1b	4	0	1	0	0	2	8	1	0
Freeman, Milo dh	3	0	1	0	0	1	0	0	0	Zack Collins c	1	1	1	0	3	0	11	2	0
Martinez, Mike pr/dh	1	0	0	0	0	0	0	0	0	Jacob Heyward If	3	0	0	0	1	1	1	0	3
Suseck, Chris 3b	2	0	0	0	0	0	0	2	1	Willie Abreu rf	3	0	0	0	1	1	2	0	2
Jennings, John 2b	3	0	0	0	0	1	3	3	0	Johnny Ruiz ss	3	0	2	1	1	0	1	1	0
Harris, Jawuan cf	3	0	0	0	0	2	1	0	1	Edgar Michelangeli dh	4	0	0	0	0	2	0	0	0
Rosa, Gaby ss	3	0	2	0	0	0	1	1	0	Romy Gonzalez 3b	4	1	1	0	0	0	0	1	3
Walker, Kyle 1b	3	0	0	0	0	2	6	1	1	Randy Batista 2b	1	0	0	0	0	1	2	2	1
Bowerbank, Luke If	3	0	0	0	0	2	1	1	0	Michael Mediavilla p	0	0	0	0	0	0	0	2	0
Driscoll, Kyle p	0	0	0	0	0	0	0	0	0	Frankie Bartow p	0	0	0	0	0	0	0	1	0
Scafidi, Dante p	0	0	0	0	0	0	0	0	0	Cooper Hammond p	0	0	0	0	0	0	0	0	0
Shuttle, Reed p	0	0	0	0	0	0	0	0	0	Bryan Garcia p	0	0	0	0	0	0	0	0	0
Totals	28	0	4	0	0	12	24	10	3	Totals	27	2	6	2	6	8	27	10	9

Score by Innings	1	2	3	4	5	6	7	8	9	R	Н	<u> </u>
Rutgers	0	0	0	0	0	0	0	0	0	0	4	1
Miami (FL)	0	0	0	0	1	0	0	1	Χ	2	6	0

E - Harris(1). DP - Rutgers 1. LOB - Rutgers 3; Miami (FL) 9. 2B - Gonzalez, R.(2). HBP - Devish; Batista, R.. SH - Suseck(1); Batista, R.(1). SB - Devish(1); Barr, C.(1); Ruiz, J.(1). CS - Batista, R.(1).

Rutgers	ip	h	r	er	bb	so	ab	bf	np	Miami (FL)	ip	h	r	er	bb	so	ab	bf	np
Driscoll, Kyle	5.0	5	1	1	4	4	17	22	88	Michael Mediavilla	6.0	3	0	0	0	7	19	20	88
Scafidi, Dante	2.1	1	1	0	2	3	8	11	39	Frankie Bartow	1.0	1	0	0	0	1	3	4	14
Shuttle, Reed	0.2	0	0	0	0	1	2	2	9	Cooper Hammond	1.0	0	0	0	0	2	3	3	17
										Brvan Garcia	1.0	0	0	0	0	2	3	3	11

Win - Mediavilla (1-0). Loss - Driscoll (0-1). Save - Garcia, B. (2).

HBP - by Mediavilla (Devish); by Scafidi (Batista, R.). Pitches/strikes: Driscoll 88/47; Scafidi 39/22; Shuttle

9/5; Mediavilla 88/56; Bartow, F. 14/8; Hammond, C. 17/12; Garcia, B. 11/7.

Umpires - HP: Ryan Additon 1B: Arthur Thigpen 3B: Matthew Hensel

Start: 7:02 p.m Time: 2:23 Attendance: 3047









2016 Miami Hurricanes Baseball Rutgers at #6 Miami (FL)



Feb 21, 2016 at Coral Gables, Fla. (Alex Rodriguez Park)

Rutgers 1 (0-3)

Miami (FL) 8 (3-0)

Player	ab	r	h	rbi	bb	so	ро	а	lob	avg	Player	ab	r	h	rbi	bb	so	ро	a	ob	avg
Suseck, Chris 1b	4	0	0	0	0	2	6	1	2	.100	Carl Chester cf	5	2	2	0	0	1	5	0	0	.273
Marcinczyk, Tom rf	3	1	0	0	1	0	2	0	0	.000	Christopher Barr 1b	5	0	2	2	0	0	5	1	0	.364
Freeman, Milo 3b	3	0	0	0	1	2	1	1	0	.200	Zack Collins c	2	1	1	0	2	0	4	0	0	.286
Matera, Nick c	4	0	1	0	0	0	8	0	0	.143	Joe Gomez ph/c	1	0	0	0	0	1	3	0	1	-
Martinez, Mike cf	4	0	1	0	0	1	3	0	0	.167	Jacob Heyward If	2	2	0	1	2	1	2	0	1	.125
Jennings, John 2b	3	0	0	0	1	1	0	1	1	.250	Barry Buchowski If	0	0	0	0	0	0	0	0	0	-
Rosa, Gaby ss	4	0	0	0	0	1	2	3	2	.200	Willie Abreu rf	3	1	1	1	1	1	2	0	3	.333
Sclafani, Carmen dh	3	0	0	0	0	0	0	0	1	-	Ryan Alvarez rf	0	0	0	0	0	0	0	0	0	-
Harris, Jawuan If	2	0	1	0	0	0	1	1	0	.167	Johnny Ruiz ss	4	1	4	3	0	0	2	1	0	.667
Bowerbank, Luke ph/lf	0	0	0	0	1	0	0	0	0	.000	Edgar Michelangeli dh	4	1	0	0	0	2	0	0	1	.182
O'Reilly, John p	0	0	0	0	0	0	1	1	0	-	Romy Gonzalez 3b	4	0	1	0	0	1	1	2	0	.273
Fleming, Ryan p	0	0	0	0	0	0	0	0	0	-	Randy Batista 2b	4	0	0	0	0	1	2	1	0	.000
Brito, Serafino p	0	0	0	0	0	0	0	0	0	-	Danny Garcia p	0	0	0	0	0	0	0	1	0	-
Romero, Kevin p	0	0	0	0	0	0	0	0	0	-	Andrew Cabezas p	0	0	0	0	0	0	1	0	0	-
Baxter, Kevin p	0	0	0	0	0	0	0	0	0		Keven Pimentel p	0	0	0	0	0	0	0	0	0	
Totals	30	1	3	0	4	7	24	8	6		Totals	34	8	11	7	5	8	27	6	7	

Score by Innings	1	2	3	4	5	6	7	8	9	R	Н	E
Rutgers	0	0	0	0	0	0	0	0	1	1	3	2
Miami (FL)	2	0	Ο	0	Ο	2	1	3	Χ	8	11	2

E - Freeman(1); Jennings(1); Collins, Z.(1); Gonzalez, R.(1). DP - Rutgers 2. LOB - Rutgers 6; Miami (FL) 7. 2B - Abreu, W.(1); Ruiz, J.(1). 3B - Barr, C.(1).

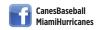
Rutgers	ip	h	r	er	bb	so	ab	bf	np	era	Miami (FL)	ip	h	r	er	bb	so	ab	bf	np	era
O'Reilly, John	5.1	4	2	0	2	3	18	20	80	-	Danny Garcia	7.0	2	0	0	1	4	23	24	92	-
Fleming, Ryan	0.1	2	2	2	1	0	3	4	16	-	Andrew Cabezas	1.0	0	0	0	1	0	3	4	16	-
Brito, Serafino	1.1	2	1	1	2	3	6	8	34	3.86	Keven Pimentel	1.0	1	1	1	2	3	4	6	28	-
Romero, Kevin	0.2	3	3	0	0	1	6	6	29	-											
Baxter, Kevin	0.1	0	0	0	0	1	1	1	6	-											

Win - Garcia, D. (1-0). Loss - O'Reilly (0-1). Save - None.

WP - Pimentel, K.. Pitches/strikes: O'Reilly 80/49; Fleming 16/9; Brito 34/20; Romero 29/16; Baxter 6/3; Garcia, D. 92/57; Cabezas, A. 16/10; Pimentel, K. 28/13.

Umpires - HP: Arthur Thigpen 1B: Matthew Hensel 3B: Ryan Additon

Start: 12:02 pm Time: 2:52 Attendance: 2888











2016 Miami Hurricanes Baseball Overall Statistics for Miami (FL) (as of Feb 16, 2017) (2016 Series vs. Rutgers Sorted by Batting avg)



Record: 3-0 Home: 3-0 Away: 0-0 ACC: 0-0

Player	avg	gp-gs	ab	r	h	2b	3b	hr	rbi	tb	slg%	bb	hp	so	gdp	ob%	sf	sh	sb-att	ро	а	e fld%
Johnny Ruiz	.667	3-3	9	1	6	1	0	0	5	7	.778	2	0	0	0	.667	1	0	1-1	5	4	0 1.000
Christopher Barr	.364	3-3	11	1	4	0	1	0	3	6	.545	0	1	2	0	.385	1	0	1-1	22	4	0 1.000
Willie Abreu	.333	3-3	9	2	3	1	0	1	3	7	.778	2	0	3	0	.455	0	1	0-0	7	0	0 1.000
Zack Collins	.286	3-3	7	2	2	0	0	0	0	2	.286	5	0	2	1	.583	0	0	0-0	20	2	1 .957
Romy Gonzalez	.273	3-3	11	2	3	2	0	0	0	5	.455	0	0	3	0	.273	0	0	0-0	1	5	1 .857
Carl Chester	.273	3-3	11	2	3	0	0	0	1	3	.273	1	0	3	0	.333	0	1	0-0	11	0	0 1.000
Edgar Michelangeli	.182	3-3	11	1	2	0	0	0	0	2	.182	0	0	4	2	.182	0	1	0-0	1	5	0 1.000
Jacob Heyward	.125	3-3	8	3	1	0	0	0	1	1	.125	4	0	3	0	.417	0	0	0-0	5	0	1 .833
Randy Batista	.000	2-2	5	0	0	0	0	0	0	0	.000	0	1	2	1	.167	0	1	0-1	4	3	0 1.000
Peter Crocitto	.500	1-1	4	0	2	0	0	0	0	2	.500	0	0	1	0	.500	0	0	0-0	0	0	0 .000
Joe Gomez	.000	1-0	1	0	0	0	0	0	0	0	.000	0	0	1	0	.000	0	0	0-0	3	0	0 1.000
Barry Buchowski	.000	1-0	0	0	0	0	0	0	0	0	.000	0	0	0	0	.000	0	0	0-0	0	0	0 .000
Ryan Alvarez	.000	1-0	0	0	0	0	0	0	0	0	.000	0	0	0	0	.000	0	0	0-0	0	0	0 .000
Totals	.299	3	87	14	26	4	1	1	13	35	.402	14	2	24	4	.400	2	4	2-3	81	29	3 .973
Opponents	.136	3	88	2	12	2	0	1	1	17	.193	7	2	24	1	.216	0	2	1-2	72	26	5 .951

LOB - Team (23), Opp (16). DPs turned - Team (1), Opp (4).

(2016 Series vs. Rutgers Sorted by Earned run avg)

Player	era	w-I	app gs	cq	sho	sv	ip	h	r	er	bb	so	2b	3b	hr	b/avg	wp	hp	bk s	sfa s	sha
Danny Garcia	0.00	1-0	1 1	0	0/0	0	7.0	2	0	0	1	4	0	0	0	.087	0	0	0	0	0
Michael Mediavilla	0.00	1-0	1 1	0	0/1	0	6.0	3	0	0	0	7	0	0	0	.158	0	1	0	0	0
Frankie Bartow	0.00	0-0	2 0	0	0/1	0	3.0	2	0	0	1	1	1	0	0	.222	0	0	0	0	1
Thomas Woodrey	1.80	1-0	1 1	0	0/0	0	5.0	4	1	1	1	4	1	0	1	.235	0	1	0	0	1
Bryan Garcia	0.00	0-0	2 0	0	0/1	2	2.0	0	0	0	1	3	0	0	0	.000	0	0	0	0	0
Cooper Hammond	0.00	0-0	2 0	0	0/1	0	2.0	0	0	0	0	2	0	0	0	.000	0	0	0	0	0
Andrew Cabezas	0.00	0-0	1 0	0	0/0	0	1.0	0	0	0	1	o	0	0	0	.000	0	0	0	0	0
Keven Pimentel	9.00	0-0	1 0	0	0/0	0	1.0	1	1	1	2	3	0	0	0	.250	1	0	0	0	0
Totals	0.67	3-0	3 3	0	1/1	2	27.0	12	2	2	7	24	2	0	1	.136	1	2	0	0	2
Opponents	2.62	0-3	3 3	0	0/0	0	24.0	26	14	7	14	24	4	1	1	.299	0	2	0	2	4

Pickoffs - Team (2), Mediavilla 1, Woodrey, T. 1.





