

2014 MIAMI BASEBALL GAME NOTES

Miami Athletic Communications • 5821 San Amaro Drive • Coral Gables, FL 33146

HurricaneSports.com • Facebook: Facebook.com/TheUBaseball • Twitter: @CanesBaseball • Instagram: @TheUBaseball Home to Four National Championships (1982, 1985, 1999, 2001) and 41 Consecutive NCAA Postseason Appearances

GAME INFORMATION

Dates: Wed., March 26, 2014 Game Time: 6:00 p.m.

Site: Coral Gables, Fla. / Alex Rodriguez Park (4,999)

TV - Canes All-Access (HurricaneSports.com) (\$)

Student Radio: WVUM 90.5 FM | WVUM.org Talent: Harry Kroll, Alex Green, Tom Selenow

Live Stats: HurricaneSports.com

Twitter Updates: @CanesBaseball / @HurricaneSports

Postgame Recap: HurricaneSports.com

Series: Miami leads, 9-1-0 Coral Gables: Miami leads, 5-1 Fort Myers: Miami leads, 4-0

Neutral Site: N/A

First Meeting: 2008 - Miami won, 4-2 (11 innings) Last Meeting: 2014 - Miami won, 5-2 (10 innings)

Streak: Miami, one win

MIAMI 13-12, 5-4 ACC

2013: 37-25, 14-16 ACC (fifth, Coastal) **Last Game:** March 24, 2014 (Coral Gables, Fla.)

3-5 loss, #3 Virginia

Head Coach: Jim Morris (Elon, 1973)

DI Career: 1,404-624-4 (33rd season)

at UM: 900-357-3 (21st season)

vs FGCU: 9-1-0

Starting Pitcher: FR RHP Derik Beauprez (0-0, 1.69 ERA)

FLORIDA GULF COAST 16-8, 3-0 A-Sun

2013: 50-12, 22-8 ACC (second, Coastal) **Last Game:** March 20, 2014 (Charlottesville, Va)

14-4 win, Princeton

 Head Coach:
 Dave Tollett (Tusculum, 1988)

 Career:
 410-224-2 (12th season)

 at FGCU:
 410-224-2 (12th season)

Twitter: @FGCU Baseball

Starting Pitcher: JR RHP Zack Tillery (1-1, 2.40 ERA)

ATHLETICS COMMUNICATIONS

Camron Ghorbi Assistant Communications Director

0: 305-284-3230 **C**: 786-877-7329 **E**: c.ghorbi@miami.edu



GAME 26

CORAL GABLES, FLA. (Alex Rodriguez Park at Mark Light Field)



MIAMI HURRICANES (13-12, 5-4 ACC)

Head Coach: Jim Morris (Elon, 1973)

Career Record: 1.404-624-4 (33rd season) | Record at Miami: 900-357-3 (21st season)



FLORIDA GULF COAST EAGLES (16-8, 3-0 A-Sun)


Head Coach: Dave Tollett (Tusculum, 1988)

Career Record: 410-224-2 (12th season) | Record at FGCU: 410-224-2 (12th season)

MIDWEEK STORY LINES

- After hosting a weekend ACC series with No. 3 Virginia, Miami finishes a brief homestand with a midweek matchup against
 visiting FGCU at Alex Rodriguez Park. Miami took down FGCU 5-2 last Wednesday (March 19) in Fort Myers.
- Miami needed extra innings to topple the Eagles at Hammond Stadium in the last matchup between the two teams. RBI singles from Willie Abreu and Garrett Kennedy in the tenth helped propel Miami to a victory at Hammond Stadium.
- The Hurricanes lead the all-time series over Florida Gulf Coast by a commanding 9-1-0 margin.
- Head coach Jim Morris won his 900th game as Hurricanes skipper in the team's series-opening victory over No. 3 Virginia (March 22). He won his 1,400th game as Division I coach during Miami's sweep of Boston College (March 8).
- After struggling to hit for power in 2013, Miami leads the ACC with 14 home runs. Dale Carey and Zack Collins are
 tied for fourth in the ACC with four home runs, and Tyler Palmer & Garrett Kennedy each have two homers.
- Miami's recent set against No. 3 Virginia continued a challenging start to the spring slate. Miami has played weekend series with then-No. 23 Florida, No. 1 Florida State, and travels to No. 25 NC State this coming weekend (March 28-30).
- After undergoing successful surgery to address swelling in his right arm, third baseman David Thompson did not
 participate in this past weekend's series against Virginia. A timetable for Thompson's return is uncertain.

PROJECTED STARTERS



Miami: **Derik Beauprez** 0-0, 1.69 ERA



FGCU: Zack Tillery
1-1, 2.40 ERA

POTENTIAL STARTING LINEUP # **Player** AVG AB R Н **2B** 3B HR **RBI** SB-SBA Pos. 40 **Garrett Kennedy** .200 65 9 13 2 0 2 9 0-0 1B 27 **Brad Fieger** .236 89 11 21 7 0 1 17 0-1 2B 7 Alex Hernandez .236 89 10 21 1-3 6 3B 4 .172 29 6 5 0 0 3 1-2 **Johnny Ruiz** 1 SS 51 9 2 0 **Brandon Lopez** .233 60 14 11 0-1 LF 9 **Tyler Palmer** .270 89 14 24 3 2 14 7-10 CF 36 27 7 **Dale Carey** .278 97 22 4 10 7-11 RF 13 Willie Abreu .299 87 26 3 1 17 1 13 1-1 DH 0 **Zack Collins** .191 68 10 13 4 0 11 0-0









2014 SCHEDULE (13-12, 5-4 ACC)

2017	OUIIEDUI	LE (13°12, 3°T AUU)	
DATE	DAY	OPPONENT	TIME (ET)
Feb. 14	Friday	MAINE (W, 6-1)	7:00 p.m.
Feb. 15	Saturday	MAINE (L, 1-3)	7:00 p.m.
Feb. 16	Sunday	MAINE (W, 11-2)	12:00 p.m.
Feb. 19	Wednesday	FLORIDA ATLANTIC (L, 2-5)	6:00 p.m.
Feb. 21	Friday	FLORIDA (W, 6-4)	7:00 p.m.
Feb. 22	,		7:00 p.m. 7:00 p.m.
Feb. 23	Saturday	FLORIDA (W, 5-2)	
	Sunday	FLORIDA (L, 4-6)	1:00 p.m.
Feb. 26	Wednesday	at Miami Marlins (exhibition) (L, 2-5)	1:05 p.m.
Feb. 28	Friday	at Florida State (W, 3-1)	4:00 p.m.
March 1	Saturday	at Florida State (L, 2-10)	2:00 p.m.
March 2	Sunday	at Florida State (L, 6-13)	1:00 p.m.
March 4	Tuesday	VILLANOVA (W, 17-0)	6:00 p.m.
March 5	Wednesday	VILLANOVA (W, 7-2)	6:00 p.m.
March 7	Friday	BOSTON COLLEGE* (W, 6-2)	7:00 p.m.
March 8	Saturday	BOSTON COLLEGE* (W, 5-2)	7:00 p.m.
March 9	Sunday	BOSTON COLLEGE* (W, 4-3)	1:00 p.m.
March 11	Tuesday	BETHUNE-COOKMAN (L, 3-7)	6:00 p.m.
March 12	Wednesday	at Stetson (L, 3-7)	6:00 p.m.
March 14	Friday	at Georgia Tech* (W, 10-8)	7:00 p.m.
March 15*	Saturday	at Georgia Tech* (L, 7-13)	3:00 p.m.
March 15*	Saturday	at Georgia Tech* (L, 2-3) (10 inn.)	7:30 p.m.
March 18	Tuesday	UCF (L, 2-9)	6:00 p.m.
March 19	Wednesday	at Florida Gulf Coast (W, 5-2) (10 inn.)	6:30 p.m.
March 22	,	VIRGINIA* (W, 7-1)	7:00 p.m.
March 23	,	VIRGINIA* (L. 3-8) (11 inn.)	7:00 p.m.
March 24	,	VIRGINIA* (L, 5-3)	7:00 p.m.
March 26	,	FLORIDA GULF COAST	6:00 p.m.
March 28	Friday	at North Carolina State*	6:30 p.m.
March 29	Saturday	at North Carolina State*	1:00 p.m.
March 30	Sunday	at North Carolina State*	1:00 p.m.
I III GO	Junuay	at North Saronna State	1.00 p.iii.
April 2	Wednesday	BETHUNE-COOKMAN	6:00 p.m.
April 4	Friday	at Virginia Tech*	5:30 p.m.
April 5	Saturday	at Virginia Tech*	2:00 p.m.
April 6	Sunday	at Virginia Tech*	1:00 p.m.
April 9	Wednesday	at UCF	6:30 p.m.
April 11	Friday	PITTSBURGH*	7:00 p.m.
April 12	Saturday	PITTSBURGH*	7:00 p.m. 7:00 p.m.
April 13	Sunday	PITTSBURGH*	1:00 p.m.
April 16	Wednesday	FLORIDA ATLANTIC	6:00 p.m.
April 19	Saturday	NOTRE DAME*	7:00 p.m.
April 20	Sunday	NOTRE DAME*	7:00 p.m.
1 .	,	NOTRE DAME*	-
April 21	Monday		7:00 p.m.
April 23	Wednesday	at Florida Atlantic	6:00 p.m.
April 25 April 26	Friday	at Clemson*	6:30 p.m.
1 '	Saturday	at Clemson*	7:00 p.m.
April 27	Sunday	at Clemson*	1:00 p.m.
Man 2	Friday	ALADAMA CTATE	7.00
May 2	Friday	ALABAMA STATE	7:00 p.m.
May 3	Saturday	ALABAMA STATE	7:00 p.m.
May 4	Sunday	ALABAMA STATE	1:00 p.m.
May 7	Wednesday	FLORIDA GULF COAST	7:00 p.m.
May 9	Friday	at Duke*	6:00 p.m.
May 10	Saturday	at Duke*	1:00 p.m.
May 11	Sunday	at Duke*	12:00 p.m.
May 15	Thursday	NORTH CAROLINA*	7:30 p.m.
May 16	Friday	NORTH CAROLINA*	7:30 p.m.
May 17	Saturday	NORTH CAROLINA*	12:00 p.m.

May 20-25 2014 ACC Championship (Greensboro, N.C)
May 30 - June 25 2014 NCAA Baseball Championship

Home games in BOLD CAPS, played at Mark Light Field in Coral Gables, Fla.





UNIVERSITY INFORMATION

Location	Coral Gables, Fla.
Enrollment	15,629
Founded	1925
Nickname	Hurricanes
Colors	Orange (PMS 1665), Green (PMS 3435) and White
President	Donna E. Shalala
Athletics Director	Blake James
Conference	Atlantic Coast Conference
Stadium / Capacity	Alex Rodriguez Park at Mark Light Field / 4,999
Ticket Office Phone	305-284-2263

BASEBALL COACHING / SUPPORT STAFF

Head Coach	Jim Morris
Record at Miami / Seasons	900-357-3 (.717) / 20
Career Division I Record / Seasons	1,404-624-4 (.693) / 32
Career Coaching Record / Seasons	1,535-664-4 (.698) / 36

Assistant Coach / Recruiting Coordinator / Hitting Gino DiMare (Miami, 1998)
Assistant Coach / Pitching J.D. Arteaga (Miami, 2002)
Assistant Coach / Catchers Rich Witten (Coastal Carolina, 2011)

Strength & Conditioning Coach
Athletic Trainer

Brian Gabriel (Incarnate Word, 1996)
Kenny Johnson (FIU, 2009)

Director of Baseball Operations / Camps Robert "G.M." McDaniel (FIU, 2003)

PROGRAM HISTORY

First Year of Baseball	1940
All-Time Program Record	2,374-965-18 (.708)
College World Series Appearances / Last	23 / 2008
College World Series Record	47-38 (.553)
NCAA Regional Appearances/ Last	42 / 2013
NCAA Regional Record	116-41 (.739)
NCAA Super Regional Appearances / Last	10 / 2010
NCAA Super Regional Record	14-10 (.583)
Last Postseason Opponent	Oklahoma State / 2013
	Louisville (Ky.) Regional
Pocult	Loct 1.7

POSTSEASON HISTORY

National Championships: 4 (1982, 1985, 1999, 2001)

College World Series Appearances: 23 (1974, 1978, 1979, 1980, 1981, 1982, 1984, 1985, 1986, 1988, 1989, 1992, 1994, 1995, 1996, 1997, 1998, 1999, 2001, 2003, 2004, 2006, 2008)

Super Regional Appearances: 10 (1999, 2000, 2001, 2002, 2003, 2004, 2005, 2006, 2008, 2010)

Super Regional Titles: 6 (1999, 2001, 2003, 2004, 2006, 2008)

NCAA Regional Appearances: 42 (1971, 1973, 1974, 1975, 1976, 1977, 1978, 1979, 1980, 1981, 1982, 1983, 1984, 1985, 1986, 1987, 1988, 1989, 1990, 1991, 1992, 1993, 1994, 1995, 1996, 1997, 1998, 1999, 2000, 2001, 2002, 2003, 2004, 2005, 2006, 2007, 2008, 2009, 2010, 2011, 2012, 2013)

NCAA Regional Titles: 27 (1974, 1978, 1979, 1980, 1981, 1982, 1984, 1985, 1986, 1988, 1989, 1992, 1994, 1995, 1996, 1997, 1998, 1999, 2001, 2002, 2003, 2004, 2005, 2006, 2008, 2010)





^{*} indicates Atlantic Coast Conference game



2014 UNIVERSITY OF MIAMI BASEBALL ROSTER

No.	Name	Pos.	B/T	HT.	WT.	Year	Hometown / High School / Previous School
0	Zack Collins	C	L/R	6-3	220	Fr.	Pembroke Pines, Fla. / American Heritage
2	Laz Rivera	INF	R/R	6-0	180	Fr.	Miami, Fla. / Christopher Columbus
4	Johnny Ruiz	INF	L/R	5-11	195	Fr.	Coral Gables, Fla. / Westminster Christian
7	Alexander Hernandez	2B	R/R	5-8	170	Sr.	West Palm Beach, Fla. / Palm Beach Central / PBSC
8	David Thompson	3B	R/R	6-2	207	Soph.	Miami, Fla. / Westminster Christian
9	Tyler Palmer	OF	R/R	5-11	189	Sr.	Pembroke Pines, Fla. / University /Florida
10	John Lawroski	OF	R/R	5-10	180	Sr.	Ocala, Fla. / Trinity Catholic / Birmingham Southern
13	Willie Abreu	OF	L/L	6-3	225	Fr.	Hialeah, Fla. / Mater Academy
14	Danny Garcia	LHP	L/L	6-1	195	Fr.	Miami, Fla. / Westwood Christian
16	AJ Salcines	LHP	L/L	6-0	202	Sr.	Miami, Fla. / Florida Christian School
18	Chris Diaz	LHP	L/L	6-0	195	Jr.	Florida City, Fla. / Gulliver Prep
19	Bryan Garcia	RHP	R/R	6-1	195	Fr.	Miami, Fla. / Christopher Columbus
22	Javi Salas	RHP	R/R	6-4	227	Sr.	Coral Gables, Fla. / Christopher Columbus
24	Brad Zunica	1B/RHP	L/R	6-6	254	Fr.	Bradenton, Fla. / Lakewood Ranch
27	Brad Fieger	1B	R/R	6-1	193	Sr.	Naples, Fla. / Naples
28	Jacob Heyward	OF	R/R	6-1	201	Fr.	McDonough, Ga. / Eagle's Landing Christian
30	Andrew Suarez	LHP	L/L	6-0	205	R-Soph.	Miami, Fla. / Christopher Columbus
31	Sam Abrams	RHP	R/R	5-9	175	R-Jr.	Miami, Fla. / Killian
32	Adam Sargent	RHP	R/R	5-11	195	Sr.	Miami, Fla. / Miami Palmetto Senior
34	Derik Beauprez	RHP	L/R	6-5	233	Fr.	Cherry Hills Village, Colo. / Cherry Creek
36	Dale Carey	OF	R/R	6-2	207	Sr.	Marietta, Ga. / Wheeler
38	Ryan Otero	RHP	R/R	6-3	195	R-Soph.	Coral Gables, Fla. / Ransom Everglades School
39	Cooper Hammond	RHP	R/R	6-2	195	Fr.	Venice, Fla. / Venice Senior
40	Garrett Kennedy	C	L/R	6-1	205	Jr.	Davie, Fla. / Archbishop McCarthy
41	Ricky Eusebio	OF	R/R	5-10	175	Soph.	Homestead, Fla. / Gulliver Prep
42	Edgar Michelangeli	INF	R/R	6-0	205	R-Fr.	Miami, Fla. / Florida Christian
43	Thomas Woodrey	LHP	L/L	6-3	205	Soph.	Lighthouse Point, Fla. / Cardinal Gibbons
44	Sebastian Diaz	INF	R/R	6-1	170	Fr.	Southwest Ranches, Fla. / University
45	Chase Hodson	RHP	R/R	6-1	200	Jr.	Richmond, Texas / Travis / Alvin Community College
47	Enrique Sosa	RHP	R/R	5-8	180	Soph.	Panama City, Panama / Acad. Interamericana de Panama
48	Dylan White	LHP	L/L	6-5	230	Fr.	Sarasota, Fla. / Sarasota
49	Carlos Diaz	C	R/R	5-10	185	Fr.	Bayamon, Puerto Rico / Grandview Preparatory
51	Brandon Lopez	SS	R/R	6-1	170	Soph.	Miramar, Fla. / American Heritage
52	Daniel Sayles	LHP	L/L	6-4	212	Jr.	Wauwatosa, Wisc / Wauwatosa E / Sac. City College
77	Bryan Radziewski	LHP	L/L	5-9	195	R-Jr.	Miami, Fla. / Florida Christian School

Head Coach: Jim Morris, Elon (1973), 21st season

Assistant Coaches: Gino DiMare, Miami (1998), 15th season

J.D. Arteaga, Miami (2002), 12th season

Rich Witten, Coastal Carolina (2011), first season

Strength & Conditioning Coach: Brian Gabriel, Incarnate Word (1996), first season **Director of Baseball Operations & Camps:** Robert McDaniel, FIU (2003), 14th season

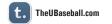
Athletic Trainer: Kenny Johnson, FIU (2009), second season Communications: Camron Ghorbi, Miami (2011), third season

PRONUNCIATION GUIDE

John Lawroski Luh-RAW-skee uh-BRAY-oo Willie Abreu **AJ Salcines** sal-SEE-ness Brad Zunica Z00-nick-uh FEE-ger Brad Fieger boh-PRAY Derik **Beauprez** you-SAY-bee-oh Ricky Eusebio Edgar Michelangeli my-cuh-LANG-uh-lee Bryan Radziewski rad-Z00-skee J.D. Arteaga are-tee-AH-gah











JIM MORRIS

HEAD COACH

THE HURRICANES SKIPPER

1999 & 2001 National Coach of the Year (*Collegiate Baseball*)
1999 & 2001 National Coach of the year (*ABCA*)
1994 Coach of the Year (*Baseball America*)
2008 ACC Coach of the Year

In his 21st season at Miami, few programs have qualified for the College World Series as much as Jim Morris and his Hurricanes. Miami, which has qualified for the NCAA Tournament an NCAA-record 41 consecutive years, has made it to Omaha in 11 of Morris' 20 seasons in Coral Gables. Morris set an NCAA record for guiding a program to the CWS in each of his first six years at UM. In addition, Morris won a record 13 consecutive NCAA Regionals from 1994-2006.

Morris has directed the Hurricanes to a 900-357-3 (.717) mark since arriving in 1994. Including his 12 seasons at Georgia Tech (1982-93), Morris has forged a 1,404-624-4 (.693) Division I record in 32 years as a head coach. Overall, Morris has been the head coach at the collegiate level for 36 seasons, spending the first four at DeKalb (Ga.) C.C. (now Georgia Perimeter College) from 1976-79, and has recorded a 1,535-664-4 (.698) mark.

In addition to carrying on Miami's great baseball reputation in the last 20 years, Morris personally led the charge in the construction of Alex Rodriguez Park, and logged hundreds of hours raising funds for the stadium project.

MORRIS IS A REGIONAL REGULAR

Jim Morris earned his 29th consecutive NCAA regional bid in 2013 when he guided the Canes to a No. 2 seed in the Louisville [Ky.] Regional. He has led Miami to a regional in each of his 20 seasons (1994-2013), winning 15 of those appearances. The 13 consecutive regional championships (94-06) was an NCAA record. He also went to nine straight regionals from 1985-93 with Georgia Tech. Additionally, Miami has advanced to nine Super Regionals under Morris.

Affectionately known as "3" by those surrounding the UM program, Morris led the 2013 Hurricanes to their 41st-straight NCAA Tournament. Despite six signees being drafted in the 2013 MLB Draft, the Hurricanes reeled in a top 5 recruiting class by national publications.

MORRIS IN 36th SEASON AS HEAD COACH

Morris entered 2014 as the fifth-winningest active coach in Division I baseball with 1,391 wins. His impressive win total ranks him No. 12 all-time for any coach, regardless of division. Including his time at DeKalb C.C., Morris won his 1,500th game as a head coach in Miami's 4-1 upset of No. 1 North Carolina on March 15, 2013 in Chapel Hill, N.C.

Morris reached two coaching milestones in the first half of the 2014 season. He became just the eighth Division I coach to reach 1,400 wins in a 5-2 win over Boston College on March 8, and won his 900th game at Miami in a 7-1 upset of No. 3 Virginia on March 22.

Morris notched his milestone 1,000th win against his former school, Georgia Tech, with a 16-13 win on April 4, 2004. Thirteen days later, he notched win No. 500 at Miami with a 7-3 win against Florida State on April 17. Morris' 1,000th win as a head coach, including four years at DeKalb Junior College, came in a 5-3 win over Northeastern in March 2001



MAJOR LEAGUE GUIDANCE

Over 150 professional baseball players have played under Morris during their college careers at Miami, Georgia Tech and DeKalb.

Among the players Morris coached at Miami that went on to play in the Major Leagues were Yonder Alonso (San Diego), Ryan Braun (Milwaukee), Pat Burrell (Tampa Bay), Alex Cora (New York Mets), Yasmani Grandal (San Diego), Bobby Hill (San Diego), Aubrey Huff (Detroit), Ryan Jackson (St. Louis), Chris Perez (Cleveland), Cesar Carrillo (San Diego), Brian Barton (St. Louis), Eddy Rodriguez (San Diego), Gaby Sanchez (Florida), Blake Tekotte (Chicago White Sox), Charlton Jimerson (Houston), Jay Tessmer (New York Yankees), Danny Valencia (Minnesota Twins), Jon Jay (St. Louis), Danny Graves (Cincinnati) and Jason Michaels (Houston).

Standout players under Morris from his days at Georgia Tech were Nomar Garciaparra (Los Angeles Dodgers), Jay Payton (Oakland A's) and Jason Varitek (Boston Red Sox).

Morris has also enjoyed success on the International scene. From 1989-90, Morris served as head coach of the USA Baseball team that won a Silver Medal in the 1989 Presidential Cup (Taiwan), Bronze Medal at the Goodwill Games and the 1990 International Baseball Association (IBA) World All-Star Game in Atlanta. At the Goodwill Games, his USA squad won two of three games against Cuba, marking the first time in history a senior-level team won a series with Cuba. In 1987, Morris served as pitching coach under Ron Fraser at the Pan American Games (Silver Medal).

FAMILY MAN

Coach Morris and his wife Nhan live in Miami with their two-year old son, Will.











WEEKEND NEWS & NOTES

FAMILIAR FOE...

- After capturing a 5-2 win over Florida Gulf Coast last Wednesday on the road in Fort Myers (March 19), the Hurricanes will take on the Eagles at Mark Light Field Wednesday at 6 p.m. Miami will start Derik Beauprez (0-0), and FGCU will start Zack Tillery (1-1).
- With last Wednesday's game tied up 2-2 in the top of the tenth, freshman Willie Abreu delivered a go-ahead RBI single. Brad Fieger and Garrett Kennedy helped Miami pad its lead to 5-2, and Bryan Garcia pitched three scoreless innings of relief.
- Miami leads the all-time series between the two schools by a commanding 9-1 margin. The Hurricanes lead the all-time series 5-1 at Mark Light Field and are a perfect 4-0 in Fort Myers.

MILESTONES FOR MORRIS...

- Head coach Jim Morris became just the eighth coach in the history of Division I baseball to accumulate 1,400 wins when Miami beat Boston College 5-2 on March 8.
- Two weeks later, **Morris won his 900th game** with the Hurricanes in a 7-1 upset of No. 3 Virginia on March 22. Morris ranks second in wins in Miami history **behind the late Ron Fraser (1,267)**.
- Morris ranks fourth among active Division I coaches in career victories (1,404) and eighth all-time in the category.

POWER SURGE...

- Miami leads the ACC with 14 home runs through its first 25 games of the regular season. Dale Carey and Zack Collins are tied for fourth in the ACC with four homers, while Garrett Kennedy and Tyler Palmer have two each.
- The offense already has **three multi-homerun games** this season after recording **just two in all of 2013**: games one and two against **Florida** (Feb. 21 & 22) and game one against **Georgia Tech** (March 14). **Miami is 3-0** in 2014 when hitting **more than one home run**.
- Miami did not record its 14th home run in 2013 until a 7-0 win over Oklahoma State in the NCAA postseason on May 31 - the team's 60th game of the season. Miami only hit 14 home runs as a team last year.
- The Hurricane offense exploded for six home runs in its series with Florida (Feb. 21-23), the most for a Miami team in a single series since an April 2010 weekend set at Virginia Tech.

DIAZ DOMINATING...

- Junior LHP Chris Diaz picked up his third win over a ranked opponent this season in a 7-1 victory over No. 3 Virginia (March 22). Diaz has earned a win in five of his six starts and is tied for first in the ACC with five wins. He ranks 17th in the ACC with a 2.58 ERA.
- Diaz, who ranked second in the ACC in ERA in 2013 (1.64), did not pick up his fifth win of the 2013 season until May 10 against Wake Forest. He finished 2013 with a 7-5 record.
- The Hurricanes have won every single one of Diaz' starts in 2014, including victories over then-No. 23 Florida (2/14), No. 1 FSU (2/28) and No. 3 Virginia (3/22). Miami has not lost a game started by Diaz since the 2013 ACC Tournament in a 7-1 loss to NC State (May 24).

ACTIVE WINS LEADERS - Division I

1) Augie Garrido (Texas) - 1,893 2) Mike Martin (Florida State) - 1,789 3) Mark Marquess (Stanford) - 1,503 4) **Jim Morris (Miami) - 1,404** 5) Jim Gilligan (Lamar) - 1,280

NCAA PERFECT GAMES

Division I (since 1957)

2014	Javi Salas (Miami)
2011	Will Roberts (Virginia)
2003	Greg Prenger (Ohio State)
2002	Eric Brandon (Auburn)
2000	Chad Blackwell (lowa)
1997	John Stewart (West. Mich.)
1996	Chris McConnell (St. Francis)
1991	Jason Johnson (Auburn)
1987	Mark Bowlan (Memphis)
1987	Kevin Sheary (Miami)
1980	Cliff Faust (Nebraska)
1980	Joe Housey (New Orleans)
1973	Joe McIntosh (Wash. State)
1972	Jim Jacobsen (Okla. State)
1971	Bill Balfoort (Buffalo)
1971	Larry Angell (Wash. State)
1968	Rick Austin (Wash. State)
1967	Bruce Baudier (LSU)
1967	Larry Gonsalves (Fresno St)
1965	Bob Schauenberg (Iowa)
1965	George Dugan (Murray St.)
1963	Don Woeltjen (Georgia)

HOME RUN TRACKER Game 1 Tyler Palmer (solo, Maine)

Dick Reitz (Maryland)

1959

Game 5	Dale Carey (solo, Florida)
Game 5	Willie Abreu (solo, Florida)
Game 5	Garrett Kennedy (solo, Florida)
Game 6	Garrett Kennedy (solo, Florida)
Game 6	Zack Collins (3-R, Florida)
Game 7	Dale Carey (solo, Florida)
Game 10	Zack Collins (2-R, FSU)
Game 11	Brad Fieger (2-R, Villanova)

Game 12 **Dale Carey** (solo, Villanova)

Game 18 **Dale Carey** (solo, GTech) Game 18 **Tyler Palmer** (2-R, GTech)

Game 21 **Zack Collins** (solo, UCF) Game 23 **Zack Collins** (2-R, Virginia)

GAMEWINNING HITS / RBI

2/14	David Thompson (BB)
2/16	N/A (error by pitcher)
2/21	Willie Abreu (HR)
2/22	Zack Collins (HR)
2/28	N/A (error by shortstop)
3/4	David Thompson (1B)
3/5	Brad Fieger (1B)
3/7	Brandon Lopez (3B)
3/8	Brandon Lopez (f-choice)
3/9	Alex Hernandez (<i>E-4</i>)
3/14	Tyler Palmer (1B)
3/19	Willie Abreu (1B)

ON THE AIRWAVES

3/22 Zack Collins (HR)

<u>WQAM 560</u>								
4/11	Pittsburgh*	7 p.m.						
4/11 4/13 4/19 4/20 4/21 5/15	Pittsburgh*	1 p.m.						
4/19	Notre Dame*	7 p.m.						
4/20	Notre Dame*	7 p.m.						
4/21	Notre Dame*	7 p.m.						
5/15	UNC*	7:30 p.m.						
5/16	UNC*	7:30 p.m.						
5/17	UNC*	Noon						

WVUM 90.5 FM | WVUM.org Carries every Miami baseball game (H&A)

WHERE TO WATCH

3/28	@NC State*	ESPN3
3/29	@NC State*	RSN
3/30	@NC State*	ESPN3
4/4	@Va Tech*	ESPN3
4/6	@Va Tech*	ESPN3
4/19	Notre Dame*	ESPN3
4/20	Notre Dame*	ESPN3
4/21	Notre Dame*	ESPNU
4/25	@Clemson*	CSS/ESPN3
4/26	@Clemson*	CSS/ESPN3
4/27	@Clemson*	CSS/ESPN3
5/11	@Duke*	RSN
5/15	North Carolina*	ESPN3
5/16	North Carolina*	ESPN3
5/17	North Carolina*	ESPNU
I		











WEEKEND NEWS & NOTES

HEATING UP...

- After struggling through the first month of the season, freshman slugger Zack Collins has turned it up a notch. Collins is hitting at a .412 clip over his past five games with two doubles, two homers and three RBI. He has recorded a .882 slugging percentage over that span.
- Over his last three starts, redshirt sophomore Andrew Suarez has allowed three earned runs in 22.2 innings (1.69 ERA). He went 9.0 innings against Georgia Tech (March 15) but earned a nodecision.
- Freshman Willie Abreu is hitting over .300 in ACC play (.313), and drove in a career-high three runs last time out against No. 3 Virginia (March 24). He is hitting .315 over his last 15 games with 17 hits and 21 RBI.

FRESHMEN PHENOMS...

- Five freshmen were in head coach Jim Morris' lineup against FGCU last Wednesday: Zack Collins (catcher), Willie Abreu (right field), Brad Zunica (designated hitter), Johnny Ruiz (second base) and Derik Beauprez (starting pitcher).
- The four field players combined for six of Miami's 10 hits in the 5-2 win over FGCU, while Beauprez allowed just one run in his career-first start. Abreu drove in the gamewinning run in the 10th.
- Freshman closer Bryan Garcia recorded the win with three scoreless innings of relief. He is tied for second in the ACC with six saves this season.
- Ruiz has started the past five games at third base, while Collins has made five consecutive starts at designated hitter. Abreu leads all freshmen with 23 starts this season.

SIMPLY PERFECT...

- Senior RHP Javi Salas hurled just the second perfect game in program history and the 23rd in modern NCAA Division I history (since 1957) in a 17-0 shutout of Villanova on March 4.
- Salas needed just 113 pitches to get through his outing, scattering six strikeouts across his night of perfection. His perfect game was the first for a Miami pitcher since Kevin Sheary accomplished the feat on March 4, 1987.
- Miami's two perfect games are tied with Auburn and lowa for the second-most of any program all-time behind Washington State's three. Salas' perfect game was the first for any Division I pitcher since Will Roberts (Virginia) in 2011.
- Salas, a Coral Gables native and graduate of nearby Christopher Columbus High School, was selected in the 38th round of the 2013 MLB Draft but elected to return for his senior season.

SALCINES SENIOR AWARD CANDIDATE...

- . Senior relief pitcher AJ Salcines was among the thirty NCAA baseball student-athletes selected as candidates for the 2014 Senior **CLASS Award** in collegiate baseball
- To be eligible for the award, a student-athlete must be classified as an NCAA Division I senior and have notable achievements in four areas - community, classroom, character and competition.

2013 TEAM LEADERS: RETURNERS

OFFENSE

PITCHING

ERA: Chris Diaz (1.64)

Wins: Bryan Radziewski (9)

Average: David Thompson (.286) Games Played: Alex Hernandez (62) Games Started: Alex Hernandez (62) At Bats: Alex Hernandez (225) Runs: Alex Hernandez (42) Hits: Alex Hernandez (60) **Doubles:** Alex Hernandez (16) Triples: Dale Carey (2) Home Runs: David Thompson (6)

Runs Batted In: David Thompson (46) Total Bases: David Thompson (84) **SLG Percent.**: David Thompson (.462) Walks: Garrett Kennedy (27) **OB Percent.:** Garrett Kennedy (.417)

Stolen Bases: Dale Carey (12)

Losses: Andrew Suarez (6) **Appearances**: AJ Salcines (28) Games Started: Chris Diaz (16) Complete Games: Bryan Radziewski (2) Saves: AJ Salcines (2)

Innings Pitched: Chris Diaz (109.2) Hits Allowed: Chris Diaz (101) Runs Allowed: Andrew Suarez (47) Earned Runs Allowed: Andrew Suarez (38)

Walks: Bryan Radziewski (30) Strikeouts: Bryan Radziewski (109) Wild Pitches: C. Diaz/T. Woodrev (4) B/AVG Against: Bryan Radziewski (.175)

THE LAST TIME A HURRICANE...

Led Off Game with HR.... Had Six Hits in a Game... Five Hits... Two Hits in One Inning... Hit Three HR's in a Game... Two HR's... Hit Two HR's in One Inning... Hit Pinch Hit HR... Hit Inside the Park HR... Hit Grand Slam... Hit for the Cycle... Record 10 RBI in One Game... Nine RBI... Eight RBI... Seven RBI...

Zeke DeVoss (4/3/2011 vs. Boston College) Back-to-Back Games with Leadoff HR ... Charlton Jimerson (6/09/2001, 6/11/2001) Mark Sobolewski (3/18/2008 vs. Cornell) Nathan Melendres (4/23/2011 vs. North Carolina) Jason Hagerty (3/7/2008 vs. Boston College) Scott Lawson (6/5/2010 vs. Texas A&M) Peter O'Brien (3/13/12 vs. Illinois State) Kevin Brown (3/16/1999 vs. Ohio State) Cade Kreuter (4/3/2011 vs. Boston College) Paco Figueroa (5/8/2005 vs. Jacksonville) Michael Broad (4/22/2012 vs. Florida) Gaby Sanchez (5/2/2003 vs. Pace) Kevin Brown (5/27/2001 vs. Stetson) Chad Rupp (4/25/1998 vs. FSU) Danny Valencia (4/9/2005 vs. Virginia) Blake Tekotte (4/12/2008 vs. Georgia Tech)

Threw Complete Game Shutout... Bryan Radziewski (4/27/2013 vs. Virginia Tech) Recorded Back-to-Back CG's... Recorded CG 1-Hit S/O... Recorded a Perfect Game... Recorded a No-Hitter... Struck Out 10 Batters... Recorded Three-Pitch Inning... Recorded Three Pickoffs in a Game... Threw Four Wild Pitches... Hit Four Batters... Balked Twice...

David Gil (5/12/2000, 5/27/2000) J.D. Cockroft (5/31/2003 vs. FAU) Javi Salas (3/4/2014 vs. Villanova) Alex Fernandez (3/18/1989 vs. Maine) Chris Diaz (5/31/2013 vs. Oklahoma State) Chris Hernandez (6/2/2010 vs. Florida) Brian Walker (3/16/2001 vs. East Carolina) Chris Sheffield (5/5/2011 vs. Jacksonville) Iden Nazario (3/15/2009 vs. Duke) Enrique Garcia (6/8/2008 vs. Arizona)







RHP

2014 MIAMI HURRICANES BASEBALL

PITCHER PROFILES

31 • SAM ABRAMS

RHP

5-9 • 185 • JR • Miami, FL • Killian

- Made season debut against UCF (March 18)
- · Provides different look out of bullpen with sidearm delivery
- Saw action in three games in 2013, totaling 1.2 innings
- Local product, who carried a perfect 4.0 GPA in high school

CAREER STATISTICS

YEAR	ERA	W-L	APP	ΙP	Н	R	ER	BB	SO	B/AVG
2014	6.75	0-0	2	1.1	1	1	1	0	1	.200
2013	10.80	0.0	3	1.2	1	2	2	2	2	.200
YEAR 2014 2013 2011	3.72	0-0	7	9.2	9	5	4	4	5	.243
CARFEE	1 07	0.0	12	122	11	Ω	7	6	Q	

CARFER HIGHS

Innings: 3.2, vs. Florida, 3/26/2011

Hits: 2. four times

Runs: 4, vs. Georgia Tech, 3/26/2011

Earned Runs: 4, vs. Georgia Tech, 3/26/2011

Strikeouts: 2, twice Walks: 2, twice

34 • DERIK BEAUPREZ

RHP

6-5 • 233 • FR • Cherry Hills Vill., CO • Cherry Creek

- Made career-first start against FGCU (March 19), throwing 3.0 IP
- Made career debut against Bethune-Cookman (March 11)
- Drafted in 25th round of 2013 MLB Draft by Boston Red Sox
- Ranked No. 128 high school senior nationwide by Perfect Game
- Hit .468 with five home runs and 26 RBI senior season
- Back-to-back first-team All-Colorado from Denver Post (2012-13)

CAREER STATISTICS

YEAR	ERA	W-L	APP	IP	Н	R	ER	BB	SO	.211
2014	1.69	0-0	2	5.1	4	1	1	0	2	.211

CAREER HIGHS

Innings: 3.0, vs. FGCU, 3/19/2014 Hits: 4, vs. FGCU, 3/19/2014 Runs: 1, vs. FGCU, 3/19/2014 Earned Runs: 1, vs. FGCU, 3/19/2014

Strikeouts: 1, twice Walks: N/A

19 • BRYAN GARCIA

RHP

- 6-1 195 FR Miami, FL Christopher Columbus
- Tied for 2nd in ACC with six saves, including five of 1 + IP
- Threw 3.0 clean innings of relief in win over FGCU (March 19) • Recorded back-to-back saves against Florida and Boston College
- Notched two-inning save in upset of No. 2 FSU (Feb. 28)
- Named 2013 Class 6A-8A Pitcher of the Year by Miami Herald
- Finished senior season with 8-1 record, 82 strikeouts, 1.23 ERA

CAREER STATISTICS

YEAR	ERA	W-L	APP	IP	Н	R	ER	BB	SO	B/AVG
2014	2.14	2-2	12	21.0	17	6	5	10	21	.230

CAREER HIGHS

Innings: 3.0, vs. FGCU, 3/19/2014 Hits: 3, three times Runs: 2, vs. Virginia, 3/24/2014

Earned Runs: 3, vs. Virginia, 3/24/2014 Strikeouts: 3, four times

Walks: 2, three times

14 • DANNY GARCIA

LHP

6-1 • 195 • FR • Miami, FL • Westwood Christian

- Made career-first start versus Villanova (3/5), striking out eight
- Has served as team's midweek starter through first two months
- Earned first-team All-Dade from *Miami Herald* last two seasons

CARFER STATISTICS

YEAR	ERA	W-L	APP	IP	Н	R	ER	BB	SO	B/AVG
2014	4.96	0-1	7	16.1	17	10	9	8	15	.266

CAREER HIGHS

Innings: 4.2. vs. Stetson, 3/12/2014 Hits: 9, vs. UCF, 3/18/2014 Farned Runs: 3 vs. IICE 3/18/2014

Strikeouts: 8, vs. Villanova, 3/5/2014

Walks: 2, twice

39 • COOPER HAMMOND RHP

6-2 • 196 • FR • Venice, FL • Venice

- Earned second win of his career in 7-2 victory over Villanova (3/5)
- Tied for third on team with 11 appearances out of bullpen
- Named 2013 Sarasota-Herald Tribune 7A Player of the Year
- · Registered 9-0 record with 0.13 ERA in 56 innings as HS senior

CAREER STATISTICS

YEAR	ERA	W-L	APP	IP	Н	R	ER	BB	SO	B/AVG
2014	3.27	2-0	11	11.0	12	7	4	4	14	.273

CAREER HIGHS

Innings: 2.0, vs. Bethune-Cookman, 3/11/2014

Hits: 3, vs. Stetson, 3/12/2014

Runs: 2, twice

Earned Runs: 1, four times

Strikeouts: 3, vs. Georgia Tech, 3/14/2014

Walks: 1, four times

38 • RYAN OTERO

RHP

6-3 • 195 • SO • Coral Gables, FL • Ransom Everglades

- Made season debut against UCF (March 18)
- Redshirt freshman season (2012) and made career debut in 2013

CAREER STATISTICS

YEAR	ERA	W-L	APP	ΙP	Н	R	ER	BB	SO	B/AVG	
2014	0.00	0-0	1	0.1	1	0	0	0	1	.333	
2013	13.50	0-0	4	3.1	4	7	5	5	2	.267	
CAREER	12.27	0-0	5	3.2	5	7	5	5	2		

CAREER HIGHS

Innings: 1.0, three times Hits: 3. vs. Virginia, 3/29/2013 Runs: 4, vs. Virginia, 3/29/2013 Earned Runs: 3, twice Strikeouts: 1, three times Walks: 2, vs. Illinois State, 3/12/2013

16 • AJ SALCINES

LHP

6-0 • 202 • SR • Miami, FL • Christopher Columbus

- Named one of 30 Senior CLASS Award Candidates in March
- Finished 2013 first in appearances (28), second in wins (three), first in strikeouts (30) and first in innings (29.2) among relievers
- Named 2012 Team MVP after dominant sophomore season

CAREER STATISTICS

YEAR	ERA	W-L	APP	IΡ	Н	R	ER	BB	SO	B/AVG
2014	13.50	0-1	8	5.1	10	9	8	6	8	.417
2013	7.28	3-3	28	29.2	35	27	24	14	30	.292
2012	1.40	3-0	39	38.2	26	10	6	11	44	.193
2011	5.27	1-0	18	27.1	33	18	16	13	27	.306
CAREER	4.81	7-4	92	101.0	104	64	54	44	109	

CAREER HIGHS

Walks: 2, four times

Innings: 4.0. vs. FGCU, 3/23/2011 Hits: 5, vs. Virginia, 3/30/2013 Runs: 7, vs. Florida State, 3/2/2014 Earned Runs: 6, vs. Florida State, 3/2/2014 Strikeouts: 4, twice

32 • ADAM SARGENT

5-11 • 195 • SR • Miami, Fla. • Palmetto Senior

- · Tied for second on team with nine appearances out of bullpen
- Missed first half of 2013 with arm tightness
- Served as one of team's most reliable relievers in 2012
- Allowed just eight runs in 25.2 innings as sophomore, striking out 24 batters and allowing just 13 walks

CARFER STATISTICS

YEAR	ERA	W-L	APP	IP	Н	R	ER	BB	SO	B/AVG
2014	5.68	0-0	9	6.1	11	4	4	5	7	.379
2013	4.50	0-0	4	2.0	2	4	1	4	2	.250
2012	2.81	0-2	27	25.2	28	11	8	13	24	.267
2011	4.40	2-2	29	30.2	25	16	15	15	25	.227

CAREER 3.90 2-4 68 64.2 66 35 28 37

CARFER HIGHS

Innings: 3.0, vs. Appalachian State, 2/24/2011 Hits: 5, vs. Virginia, 4/30/2012

Runs: 4, twice Earned Runs: 4, twice

Strikeouts: 3, four times Walks: 2. twice

52 • DANIEL SAYLES

LHP

6-4 • 212 • Jr. • Wauwatosa, Wisc. • Sacra. City Coll.

- Made career debut with scoreless inning in win over Villanova (3/5)
- · Spent two seasons at Sacramento City College
- Named 2012-13 Male Scholar-Athlete of the Year in final season
- Threw 76.1 innings with 49 strikeouts and 3.77 ERA in 2013

CAREER STATISTICS

YEAR	ERA	W-L	APP	ΙP	Н	R	ER	BB	SO	B/AVG
2014	7.36	0-1	5	3.2	5	4	3	2	3	.385

47 • ENRIQUE SOSA

RHP

LHP

5-10 • 180 • SO • Panama City, Panama

- Made five appearances freshman year in 2013, all out of bullpen
- Allowed five earned runs in 7.0 innings (6.40 ERA)
- Went career-high 2.2 innings against Illinois State (March 12)

CAREER STATISTICS

YEAR	ERA	W-L	APP	IP	Н	R	ER	BB	SO	B/AVG
2014	8.53	0-1	4	6.1	6	8	6	6	7	.240
2013	6.43	0-0	5	7.0	8	5	5	6	3	.296

CAREER 7.42 0-1 9 13.1 14 13 11 12 10

CAREER HIGHS

Innings: 2.2. twice Hits: 3, vs. Duke, 3/9/2013 Runs: 4, vs. Virginia, 3/23/2014 Earned Runs: 23, vs. Virginia, 3/23/2014 Strikeouts: 4, vs. Bethune-Cookman, 3/11/2014

43 • THOMAS WOODREY

6-3 • 205 • SO. • Lighthouse Point, FL • Card. Gibbons

- Leads team with 10 appearances out of bullpen
- Saw action in 19 games with three starts in 2013
- Totaled 40.1 innings, fifth-most of any pitcher on staff Ended season with 4-0 record and 3.12 ERA
- Finished with 30 strikeouts compared to just 14 walks

CAREER STATISTICS

		••							
ERA	W-L	APP	IP	Н	R	ER	BB	SO	B/AVG
4.80	0-0	12	15.0	14	8	8	4	14	.250
3.12	4-0	19	40.1	35	18	14	14	30	.230
	ERA 4.80	ERA W-L 4.80 0-0	4.80 0-0 12	ERA W-L APP IP 4.80 0-0 12 15.0	ERA W-L APP IP H 4.80 0-0 12 15.0 14	ERA W-L APP IP H R 4.80 0.0 12 15.0 14 8	ERA W-L APP IP H R ER 4.80 0-0 12 15.0 14 8 8	ERA W-L APP IP H R ER BB 4.80 0-0 12 15.0 14 8 8 4	ERA W-L APP IP H R ER BB SO 4.80 0.0 12 15.0 14 8 8 4 14 3.12 4.0 19 40.1 35 18 14 14 30


CAREER 3.58 4-0 31 55.1 49 26 22 18 44

CAREER HIGHS Innings: 8.0. vs. Maine, 3/5/2013 Hits: 7, vs. FAU, 2/20/2013 Runs: 4, vs. Florida State, 3/1/2014 Farned Runs: 4 vs. Florida State, 3/1/2014 Strikeouts: 5, vs. FAU, 2/20/2013

Walks: 5, vs. FAU, 2/20/2013

The UB as eball.com







PLAYER PROFILES

HITTER PROFILES

13 • WILLIE ABREU

0F

6-4 • 225 • FR • Hialeah, FL • Mater Academy

- Ranks second on team with 17 runs scored in 25 games
- Drove in career high three runs last time out vs. Virginia (3/24)
- Registered career-first homer solo shot against Florida (2/21)
- Ranked No. 66 high school senior nationwide by Perfect Game
- Earned Miami Herald first-team All-Dade recognition in 2013
- Ranked No. 175 Draft-eligible prosect in 2013 by Perfect Game

CAREER STATISTICS

YEAR	AVG	GP-GS	AB	R	Н	2B	3B	HR	RBI	SB-A
2014	.299	25-23	87	17	26	3	1	1	13	1-1

CAREER HIGHS

At Bats: 5, vs. Maine, 2/16/2014

Runs: 3, twice Hits: 3. vs. Florida State, 3/2/2014

RBI: 3, vs. Virginia, 3/24/2014 **Walks**: 2, vs. Florida, 2/22/2014 Steals: 1, vs. Villanova, 3/4/2014

Hitting Streak: 5 games

0 • ZACK COLLINS

1B/C

0F

6-3 • 220 • FR • Pembroke Pines, Fla. • Amer Heritage

- . Hitting team-best .412 over the last five games
- Ranks fourth in the ACC with four home runs this season
- . Became first Hurricane since Yonder Alonso (2006) to record home run as career-first hit - three-run blast against UF (2/22)
- Drafted by Cincinnati Reds in 27th round of 2013 MLB Draft
- · Selected to All-Broward first team by Sun-Sentinel final two years
- Named to All-Broward first team by Miami Herald in 2012 & 2013

CARFER STATISTICS

YEAR	AVG	GP-GS	AB	R	Н	2B	3B	HR	RBI	SB-A
2014	.191	GP-GS 23-20	68	10	13	4	0	4	11	0-0

CAREER HIGHS

At Bats: 4, nine times

Runs: 2, vs. Virginia, 3/22/2014

Hits: 3, vs. Virginia, 3/24/2014 RBI: 3, twice

Walks: 2, twice Steals: N/A

Hitting Streak: 3 games

36 • DALE CAREY

6-2 • 207 • SR • Marietta, Ga. • Wheeler

- · Tied for team lead and ranks fourth in ACC with four home runs
- Career-best 10-game hitting streak snapped vs. FGCU (March 19)
- Hit two home runs in team's series with Florida (Feb. 21 Feb. 23)
- Rated No. 8 senior in nation by Baseball America prior to 2014
- · Serves as one of team's most veteran players, having made 173 appearances and 151 starts in three seasons (2011-13)

CAREER STATISTICS

YEAR	AVG	GP-GS	AB	R	Н	2B	3B	HR	RBI	SB-A
2014	.278	25-25	97	22	27	7	1	4	10	7-11
2013	.192	57-49	146	22	28	5	2	1	12	7-11 12-17
2012	.271	58-58	214	42	58	11	2	2	20	9-14
2011	.271	58-44	155	30	42	8	0	1	24	9·14 5·7
CAREER	.253	198-176	612	116	155	31	5	8	67	33-49

CAREER HIGHS

At Bats: 6, twice

Runs: 3, four times Hits: 3, five times

RBI: 3, three times Walks: 3, vs. Maryland, 3/23/2012

Steals: 2 three times Hitting Streak: 10 games

49 • CARLOS DIAZ

5-10 • 185 • FR • Bayamon, Puerto Rico

- Played at Grandview Preparatory School
- Selected to Rawlings Preseason All-America (Canada/Puerto Rico) Region Team in 2013
- Earned 2012 Perfect Game Underclass All-America honorable mention honors after junior season

CAREER STATISTICS

YEAR	AVG	GP-GS	AB	R	Н	2B	3B	HR	RBI	SB-A
2014	.000	5-0	2	1	0	0	0	0	0	0-0

44 • SEBASTIAN DIAZ

0F

C

6-1 • 170 • FR • Southwest Ranches, FL • University

- · Made diving catch in 8th to preserve Javi Salas' perfect game
- Earned 2012 second-team All-Broward honors from Miami Herald
- Named All-Broward honorable mention by Miami Herald in 2011
- All-Broward honorable mention from Sun-Sentinel in 2011-12

CAREER STATISTICS

YEAR	AVG	GP-GS	AB	R	Н	2B	3B	HR	RBI	SB-A
2014	.000	4-0	4	1	0	0	0	0	0	0-0

41 • RICKY EUSEBIO

0F

5-10 • 175 • SO • Homestead, FL • Gulliver Prep

- Considered among team's best defensive outfielders
- Saw action in 47 games in his first season, including 23 starts
- . Finished 2013 with 21 hits in 95 AB's (.221 average) and 14 runs
- Drove in career-high three runs in win over Va Tech on March 22
- Named to first team All-Dade senior season by Miami Herald

CANEI	En 31 <i>1</i>	1113116	J							
YEAR	AVG	GP-GS	AB	R	Н	2B	3B	HR	RBI	SB-A
2014	.150	19-5	20	3	3	0	0	0	2	2-2
2013	.221	47-23	95	14	21	3	0	0	8	8-9
CAREE	R .208	66-28	115	17	24	3	0	0	10	10-11

CAREER HIGHS

At Bats: 5, twice Runs: 2, twice Hits: 2, twice

RBI: 3, vs. Virginia Tech, 3/22/2013 Walks: 2, vs. Virginia Tech, 3/22/2013 Steals: 2, vs. North Carolina, 3/17/2013

Hitting Streak: 5 games

27 • BRAD FIEGER

1B

- 6-1 193 SR Naples, FL Naples
- Ranks third among ACC's active all-time leaders in hits with 201 · Also ranks among ACC all-time active leaders in games started (200, third), doubles (48, fourth) and RBI (119, fourth)
- Led team with five hits and five RBI in sweep of Nova (3/4-3/5) Ranked among team's offensive leaders in 2013, including hits
- (50, fifth), batting average (.279, fourth), doubles (13, third) and RBI (34, second).

CAREER STATISTICS

YEAR	AVG	GP-GS	AB	R	Н	2B	3B	HR	RBI	SB-A
2014	.238	24-23	89	11	21	7	0	1	17	0-1
2013	.279	56-55	179	14	50	13	0	0	34	2-4
2012	.295	59-59	224	29	66	14	0	4	39	3-4
2011	.280	61-60	225	28	63	14	0	2	29	1-1
CAREER	.280	200-197	717	82	201	48	0	7	119	6-10

CAREER HIGHS

At Bats: 7, twice Runs: 4, vs. FGCU, 4/29/2011 Hits: 4. twice RBI: 5, vs. Illinois State, 3/13/2013 Steals: 1, six times

Hitting Streak: 14 games

7 • ALEX HERNANDEZ

INF

5-8 • 170 • SR • West Palm Beach, FL • PB Central

- Ranks third among all Hurricanes with six doubles this season
- · Has started all 85 games during his two-year career
- Moved from shortstop back to second base ahead of FSU series
- Led team with .455 average in series against UF (5-for-11)
- Ranked as the leader in multiple offensive categories in 2013. including at bats (225), hits (60) & runs (42)

CAREER STATISTICS

YEAR	AVG	GP-GS	AB	R	Н	2B	3B	HR	RBI	SB-A
2014	.236	25-25	89	10	21	6	0	0	9	1-3
2013	.267	62-62	225	42	60	16	0	1	31	4-11

CAREER .258 87-87 314 52 81 22 0 1 40 5-14

CAREER HIGHS

At Bats: 5, seven times

Runs: 3, twice Hits: 3. three times

RBI: 3, vs. St. John's, 5/3/2013 Steals: 1. four times Hitting Streak: 9 games

28 • JACOB HEYWARD

OF

6-3 • 201 • FR • McDonough, GA • Eagle's Landing

- Recorded career-first hit in team's win over Villanova (3/4)
- Drafted in the 38th round of the 2013 MLB Draft by Atlanta Ranked No. 196 senior overall (No. 11 in Georgia) by Perfect Game
- . Batted .331 with nine homers and 42 RBI senior year, guiding Eagle's Landing Christian Academy to Class A championship

CAREER STATISTICS

YEAR	AVG	GP-GS	AB	R	Н	2B	3B	HR	RBI	SB-A
2014	111	7.2	q	1	1	1	Π	Π	Π	0.0

40 • GARRETT KENNEDY

C

6-1 • 205 • JR • Davie, Fla. • Archbishop McCarthy

- Connected for two home runs in series against Florida (2/21-2/23)
- Will serve as primary catcher, where he impresses defensively
- · Finished with .282 average in 2013 third-best among starters
- 417 on-base percentage and 27 walks ranked second on team.
- Named to 2013 Louisville Regional All-Tournament Team · Led team with seven hits in 20 postseason at bats (.350 AVG)

CAREER STATISTICS

YEAR	AVG	GP-GS	AB	R	Н	2B	3B	HR	RBI	SB-A
2014	.200	23-21	65	9	13	2	0	2	9	0-0
2013	.282	45-39	124	17	35	4	0	3	16	0-2
2012	.165	40-31	85	6	14	0	0	0	4	0-1

CAREER HIGHS

At Bats: 5, vs. St. Thomas, 3/28/2012 Runs: 3, twice Hits: 3, vs. Oklahoma State, 5/31/2013

RBI: 3, vs. Oklahoma State, 5/31/2013

Walks: 3, vs. St. John's, 3/5/2013 Hitting Streak: 4 games

10 • JOHN LAWROSKI

CAREER .226 108-91 274 32 62 6 0

INF/OF

0.3

5 29

5-10 • 180 • SR • Ocala, FL • Trinity Catholic


- · Saw action in 16 games, including two starts, in 2013 . Serves as one of team's primary pinch-runners
- Made career-first start at Virginia (March 30, 2013)
- Dual-sport athlete (baseball/football) at Birmingham Southern

CAREER STATISTICS

YEAR	AVG	GP-GS	AB	R	Н	2B	3B	HR	RBI	SB-A
2014	.000	7-0	2	0	0	0	0	0	0	0-0
2013	.000	16-2	12	2	0	0	0	0	0	4-4
CAREER	R .000	23-2	14	2	0	0	0	0	0	4-4









@CANESBASEBALL

IHP

PLAYER PROFILES

51 • BRANDON LOPEZ

SS

6-1 • 170 • SO • Miramar, FL • American Heritage

- Made spring debut in exhibition against Miami Marlins (2/26)
- Has started past 18 games at shortstop since injury to knee
- Tied career high with four RBI in team's series opener with BC
- Registered 10 multi-hit games in 2013 fifth-most on team
- Hit career-first home run at Wake Forest (May 10, 2013)
- Drafted in 34th round of 2012 MLB Draft by Toronto
- Selected to All-Broward first team by Miami Herald in 2012

CAREER STATISTICS

OWNER										
YEAR	AVG	GP-GS	AB	R	Н	2B	3B	HR	RBI	SB-A
2014	.233	18-18	60	9	14	2	1	0	11	0-1
2013	.243	59-58	181	17	44	1	0	1	15	SB-A 0-1 5-7
CAREE	R .243	77-76	241	26	58	3	1	1	26	5-8

CAREER HIGHS

At Bats: 5, vs. St. John's, 5/5/2013

Runs: 2. twice Hits: 3. four times RBI: 4, twice

Walks: 2, vs. Duke, 3/10/2013 Steals: 1, five times

litting Streak: 7 games

42 • EDGAR MICHELANGELI

6-2 • 205 • SO • Miami, FL • Florida Christian

- Earned career-first start against Stetson (3/12)
- · Recorded career-first hit in 11-1 win over Maine (2/16)
- Sat out 2013 season due to NCAA transfer regulations
- Named second-team All-Dade by Miami Herald after junior season (2011) and senior season (2012)
- . Hit .413 with six homeruns and 32 RBI as junior

CAREER STATISTICS

YEAR	AVG	GP-GS	AB	R	Н	2B	3B	HR	RBI	SB-A
2014	.250	7-4	20	2	5	3	0	0	4	SB-A 0-0

9 • TYLER PALMER

OF

INF

5-11 • 189 • SR • Pembroke Pines, FL • University

- Knocked in two-RBI single in ninth to clinch win over GT (3/14)
- Connected on career-first triple in win over Villanova (3/5)
- Named team captain prior to 2014 season
- Six-game hitting streak snapped in series finale vs. FSU (3/2)
- Saw action in 48 games in 2013, including starts in 36 games
- Named to 2013 Louisville Regional All-Tournament Team

CAREER STATISTICS

ĮΥ	EAR	AVG	GP-GS	AB	R	н	2B	3B	HR	RBI	SB-A	
2	014	.270	24-24	89	14	24	3	1	2	14	7-10	
2	013	.268	48-36	142	24	38	4	0	0	6	11-15	
2	012	.250	46-44	152	30	38	8	0	4	20	7-10 11-15 10-13	
c	AREER	.261	118-104	383	68	100	15	1	6	40	28-38	

CAREER HIGHS

At Bats: 6, vs North Carolina, 4/17/2012

Hits: 3, four times

RBI: 4, vs. Georgia Tech, 3/14/2014

Walks: 3, vs. Boston College, 3/10/2012

Steals: 2, three times litting Streak: 7 games

2 • LAZ RIVERA

6-0 • 180 • FR • Miami, FL • Christopher Columbus

- Named to 2013 All-Dade second team by Miami Herald
- . Hit .373 with one home run, 13 RBI and 10 steals senior year
- Selected to compete for 6A-8A at 2013 All-Dade All-Star Game
- Earned 2012 All-Dade honorable mention from Miami Herald

ARFER STATISTICS

OMILL			•							
YEAR	AVG	GP-GS	AB	R	Н	2B	3B	HR	RBI	SB-A
2014	.200	4-2	5	1	1	0	0	0	1	1-1

4 • JOHNNY RUIZ

INF

5-11 • 195 • FR • Coral Gables, FL • Westminster Chr.

- · Has started past five games at third base
- Named 2013 4A-2A Player of the Year by Miami Herald
- Earned 2013 first-team All-Dade recognition from Miami Herald
- . Hit .564 with five home runs and 40 RBI during senior season
- Selected first-team All-Dade as junior by Miami Herald, hitting .505 with five home runs and 21 RBI

CADEED STATISTICS

OAILELI OTATIOTIOO												
YEAR	AVG	GP-GS	AB	R	Н	2B	3B	HR	RBI	SB-A		
2014	.172	16-10	20	3	3	0	0	0	2	2-2		

CARFER HIGHS

At Bats: 4. twice

Runs: 2, vs. Villanova, 3/4/2014 Hits: 2, vs. FGCU, 3/19/2014 RBI: 2, vs. Virginia, 3/23/2014 Walks: 2, four times

Steals: 1, vs. Florida, 2/21/2014 Hitting Streak: 2 games

8 • DAVID THOMPSON

3B

6-2 • 207 • SO • Miami, FL • Westminster Christian

- · Underwent surgery for arm swelling on March 24 timetable for
- return is uncertain, missed past five games due to swelling
- Hitting an impressive .579 in conference play this season
- Earned Freshman All-America honors from Perfect Game in 2013 · Led team in several offensive categories, including home runs (six),
- RBI (46), total bases (84) and multi-RBI games (14)
- Was the first three-time Miami Herald Athlete of the Year winner
- State home run leader for single season (19) and career (55)

CAREER STATISTICS

YEAR	AVG	GP-GS	AB	R	Н	2B	3B	HR	RBI	SB-A
2014	.328	19-19	64	10	21	5	1	0	10	0-1
2013	.286	52-51	182	22	52	14	0	6	46	3-5
		71 70								

CAREER HIGHS

At Bats: 5, five times

Runs: 3, vs. Georgia Tech, 5/17/2013 Hits: 3, vs. Georgia Tech, 3/14/2014 RBI: 5, vs. Georgia Tech, 5/17/2013

Walks: 2 three times Steals: 1, three times Hitting Streak: 9 games

24 • BRAD ZUNICA

6-6 • 254 • FR • Brandeneton, FL • Lakewood Ranch

- Career-first start against FSU (3/2): went 2-for-4, 2B and 2 RBI
- Skipped senior year of high school to enroll full year early
- Named 2013 Bradenton Herald All-Area Player of the Year Batted .468 with eight home runs, 29 RBI and 27 runs in 2013
- Finished year 4-4 as pitcher with 2.60 ERA and 44 strikeouts

CAREER STATISTICS

YEAR	AVG	GP-GS	AB	R	Н	2B	3B	HR	RBI	SB-A
2014	.211	9-4	19	3	4	1	0	0	2	0.0

CAREER HIGHS

At Bats: 4, three times Runs: 1 three times

Hits: 2, vs. Florida State, 3/2/2014 RBI: 2, vs. Florida State, 3/2/2014 Walks: 1, vs. Villanova, 3/4/2014

Steals: N/A Hitting Streak: N/A

PITCHER PROFILES START-BY-START

18 • CHRIS DIAZ LHI													
DATE	OPP.	W-L	IP	Н	R	ER	ВВ	SO	NP				
2/14	Maine	W	5.0	6	1	1	3	7	94				
2/21	Florida	W	7.0	8	3	3	0	3	99				
2/28	FSU	W	7.0	4	1	0	2	6	99				
3/7	BC	W	7.1	5	2	2	1	7	100				
3/14	GT	ND	4.2	9	5	4	4	4	99				
3/22	UVa	W	7.1	5	1	1	3	3	103				

77 • BRYAN RADZIEWSKI											
	DATE	OPP.	W-L	IP	Н	R	ER	BB	SO	NP	
	2/15	Maine	L	5.0	4	2	1	2	10	86	
	2/22	Florida	ND	5.2	6	2	2	2	6	92	
	3/1	FSU	L	4.1	3	5	5	5	5	103	
	3/8	BC	W	7.0	3	2	0	3	8	114	
	3/15	GT	ND	5.0	7	6	4	4	3	95	
	3/24	UVa	ND	7.0	4	3	3	6	7	123	

00 · ANDILLY COANEZ													
DATE	OPP.	W-L	IP	Н	R	ER	ВВ	SO	NP				
2/16	Maine	W	5.0	4	2	1	0	10	87				
2/23	Florida	L	7.0	11	6	4	1	5	100				
3/2	FSU	ND	5.0	7	6	6	3	5	103				
3/9	BC	W	7.0	4	1	0	2	3	107				
3/15	GT	ND	9.0	4	2	2	2	7	109				
3/23	UVa	ND	6.2	9	2	2	0	3	95				

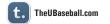
30 • ANDREW SHAREZ

22 •	RHP									
DATE	OPP.	W-L	IP	Н	R	ER	BB	SO	NP	
2/19	FAU	L	6.0	6	3	3	0	7	81	
3/4	NOVA	W	9.0	0	0	0	0	6	113	
3/11	B-CU	L	1.0	6	6	5	1	0	35	

14	14 • DANNY GARCIA													
DATE	OPP.	W-L	IP	Н	R	ER	BB	SO	NP					
3/5	NOVA	ND	4.0	2	2	2	2	8	66					
3/12	STET	ND	4.2	4	3	2	2	1	67					
3/18	UCF	L	4.0	9	3	3	1	2	90					

DATE OPP. W.L IP H R ER BB SO 3/19 FGCU ND 3.0 4 1 1 Ω







STARTING PITCHER PROFILES



Sophomore (2013)...

Ranked among ACC leaders in several statistical categories after dominant campaign...Selected semifinalist for inaugural Gregg Olson Award honoring college baseball's breakout player... Earned 2013 All-ABCA second team recognition...Named Opening Day starter prior to team's series with Rutgers... Ended regular season ranked second in conference in ERA and innings pitched... Finished year with lowest ERA (1.64) and most innings (109.2) of any pitcher on staff... Delivered 14 quality starts (at least six innings, three earned runs or less) in 16 chances, including nine straight to end season...Held hitters to .250 average with 78 strikeouts, allowing just 20 earned runs... Allowed just two earned runs over six starts (44.1 innings) from April 5 through May 10, combining for 0.41 ERA...Recorded career-first double-digit strikeout game (10) in 7-0 win over Oklahoma State (May 31) at Louisville Regional.

Freshman (2012)...

Served as one of team's key arms out of bullpen in first year as a Hurricane, registering 23 appearances...Made two starts on year, finishing with 4.18 ERA and 2-1 record...Struck out 20 batters in 32.1 innings of work while walking 13 batters...Allowed only four extra-base hits (all doubles) all season... Registered then-career best six-inning scoreless streak stretching across six appearances from March 30 to April 18...Went three innings in first career start against Florida Atlantic, striking out two bat- ters in three scoreless frames...


CAREER HIGHS

Innings: 8.0, four times
Hits Allowed: 11, vs. Duke, 3/8/2013
Runs Allowed: 6, vs. Virginia, 3/29/2013
Earned Runs Allowed: 5, vs. Virginia, 3/29/2013
Strikeouts: 10, vs. Oklahoma State, 5/31/2013

Walks: 5, vs. Oklahoma State, 5/31/2013

CAREER STATISTICS

YEAR	ERA	W-L	APP	IP	Н	R	ER	BB	SO	B/AVG
2014										
2013	1.64	7-5	16	109.2	101	29	20	27	78	.250
2012										
CAREER	2.30	14-6	44	180.1	173	59	46	53	128	



Redshirt Sophomore (2013)...

Recovered from 2012 season-ending shoulder surgery to deliver one of most dominant campaigns nationwide...Became program's first All-American since 2010, earning second-team Louisville Slugger honors (Collegiate Baseball)... Recognized as All-ACC first-team selection...Named to 2013 Golden Spikes Award Midseason Watch List by USA Baseball...Captured one of four nods on ABCA All-Atlantic Region first team...Earned third-team Rawlings All-America honors...Finished with a 9-3 record and 1.78 ERA in 14 starts...Struck out career-high 109 batters in 91.0 innings... Marked return to weekend rotation with complete game shutout of Virginia Tech (March 23), striking out career-best 16 batters - three shy of conference single-game record...

Sophomore (2012)...

Recorded five starts before missing rest of year to season-ending surgery... Finished with 2-0 record and 3.08 ERA in limited action...Struck out 21 batters in 26.1 innings of work...

Freshman (2011)...

Named to the 2011 Baseball America Freshman All-America Second Team... Finished the 2011 campaign with a team-leading nine wins, amassing a 9-2 record with a team third-lowest 3.35 earned run average... The Florida Christian School product started a team-high matching 16 games for the Hurricanes, and was the first freshman in over 20 years to start a season-opener on the hill.

CAREER HIGHS

Innings: 9.0, twice
Hits Allowed: 9, twice
Runs Allowed: 8, vs. Florida, 3/4/2011
Earned Runs Allowed: 5, twice
Strikeouts: 16, vs. Virginia Tech, 3/23/2013

Walks: 6, twice

CAREER STATISTICS

YEAR	ERA	W-L	APP	IP	Н	R	ER	BB	SO	B/AVG
2014	3.71	1-2	6	34.0	27	20	14	22	39	.221
2013	1.78	9-3	15	91.0	53	24	18	30	109	.175
2012	3.08	2-0	5	26.1	24	10	9	14	21	.250
2014 2013 2012 2011	3.35	9-2	16	91.1	87	48	34	37	92	.252
CAREER	2.78	21-7	47	242.2	191	102	75	103	261	
1										









RHP

SR

STARTING PITCHER PROFILES



Sophomore (2013)...

Recovered from shoulder surgery and made 15 starts as member of weekend rotation...Finished with 3-5 record and 3.95 ERA...Threw 86.2 innings, third-most of any pitcher on staff...Struck out 57 batters and issued 19 walks... Went 5.0 shutout innings in first career start against Rutgers (Feb. 17)... Allowed one earned run in 7.0 innings in 5-3 win over Duke (March 10)... Struck out career-high seven in 6.2 innings at North Carolina (March 17)... Named ACC Pitcher of the Week for complete-game shutout of Clemson (April 22)...Matched career high with seven strikeouts in 8.0 innings against Boston College (April 28)...Yielded one earned in 6.2 innings in 6-4 win over St. John's (May 5)...Totaled 12.0 innings in two postseason starts against North Carolina (May 23) and Oklahoma State (June 2) with eight strikeouts and one walk.

Freshman (2012)...

Missed nearly entire season rehabbing from surgery...Started and pitched thre impressive innings against the Miami Marlins in the team's stadium-opening exhibition at Marlins Park...

High School/Prep...

Played at Christopher Columbus High School under head coach Joe Weber...
Played club league for the Florida Legends and coaches Angel Herrera and
Carlos Marts... As a senior, helped Columbus to an 18-7 record... Tossed 34
complete innings, striking out 58 and collecting an ERA of 1.65 and a record of
5-3 on the campaign...

CAREER HIGHS

Innings: 9.0, twice
Hits Allowed: 11, twice

Runs Allowed: 7, vs. North Carolina, 5/23/2013

Earned Runs Allowed: 7, vs. North Carolina, 5/23/2013

Strikeouts: 10, vs. Maine, 2/16/2014 **Walks:** 5, vs. Wake Forest, 5/12/2013

•	A 4	п	FF	n	S.	ГΛ	TI	CT	ГΙ	CC

YEAR	ERA	W-L	APP	IP	Н	R	ER	BB	SO	B/AVG
2014	3.40	2-1	6	39.2	39	19	15	8	33	.248
2013	3.95	3-6	15	86.2	94	47	38	19	57	.282
2012	19.29	0-0	3	2.1	6	5	5	1	1	.462
CAREER	4.06	4-7	24	128.2	139	72	58	28	91	



JAVI SALAS

Drafted by Minnesota Twins in 38th round of 2013 Major League Baseball First-Year Player Draft (No. 1130 overall)...Named team captain...Opened season in weekend rotation before shifting to bullpen late in year...Made 11 starts in 17 total appearances, finishing season with 5-5 record and 3.18 ERA... Delivered three straight quality starts (six innings or more, three earned runs or less) to open season...Threw six shutout innings in season debut against Rutgers (Feb. 16)...Yielded just one earned run in six innings at Florida (March 2)...Twirled career-first complete game against Stetson (April 10), scattering seven hits...

Sophomore (2012)...

Served as the team's fourth starter for the final four midweek match-ups of the regular season...Made 19 appearances on the year, including five starts...Tied for second on the team with six wins, finishing with a 6-3 record...Recorded a 3.21 ERA in 47.2 innings pitched, allowing 17 earned runs...Ranked fourth on the team with 48 strikeouts..Registered the only double-digit strikeout performance of the year for Miami

Freshman (2011)...

Saw action in 21 games out of the bullpen as a freshman for the Hurricanes... Picked up a 0-2 record on the year with an ERA of 5.59... Combined for one shutout... Tossed 29 complete innings, allowing 22 runs (18 earned)...

CAREER HIGHS

Innings: 9.0, vs. Stetson, 4/10/2013 Hits Allowed: 8, twice

Runs Allowed: 7, vs. North Carolina, 3/16/2013

Earned Runs Allowed: 7, vs. North Carolina, 3/16/2013


Strikeouts: 10, vs. FAU, 4/24/2012 **Walks:** 3, twice

CAREER	STAT	ISTICS
--------	------	--------

YEAR	ERA	W-L	APP	IP	Н	R	ER	BB	SO	B/AVG
2014	4.43	1-3	5	20.1	17	11	10	4	17	.227
2013	3.18	5-5	17	70.2	68	36	25	19	44	.256
2012	3.21	6-3	19	47.2	48	26	17	16	48	.261
2014 2013 2012 2011	5.59	0-2	21	29.0	31	22	18	8	13	.279
CAREER	3.78	12-13	63	167.2	164	95	70	47	122	









2014 Miami Hurricanes Baseball

Overall Statistics for Miami Hurricanes (as of Mar 24, 2014)
(All games Sorted by Batting avg)



Record: 13-12 Home: 10-7 Away: 2-5 Neutral: 1-0 ACC: 5-4

Player	avg	gp-gs	ab	r	h	2b	3b	hr	rbi	tb	slg%	bb	hp	so 9	gdp	ob%	sf	sh	sb-att	ро	а	е	fld%
David Thompson	.328	19-19	64	10	21	5	1	0	10	28	.438	8	1	9	1	.405	1	3	0-1	125	21	5	.967
Willie Abreu	.299	25-23	87	17	26	3	1	1	13	34	.391	11	0	22	0	.374	1	0	1-1	26	1	1	.964
Dale Carey	.278	25-25	97	22	27	7	1	4	10	48	.495	10	4	16	0	.369	0	4	7-11	46	0	0	1.000
Tyler Palmer	.270	24-24	89	14	24	3	1	2	14	35	.393	8	2	9	0	.343	0	7	7-10	38	2	1	.976
Alex Hernandez	.236	25-25	89	10	21	6	0	0	9	27	.303	9	2	15	1	.317	1	0	1-3	46	82	1	.992
Brad Fieger	.236	24-23	89	11	21	7	0	1	17	31	.348	5	1	3	2	.284	0	0	0-1	95	25	3	.976
Brandon Lopez	.233	18-18	60	9	14	2	1	0	11	18	.300	4	0	9	2	.281	0	2	0-1	22	56	6	.929
Garrett Kennedy	.200	23-21	65	9	13	2	0	2	9	21	.323	7	3	10	0	.303	1	0	0-0	170	15	3	.984
Zack Collins	.191	23-20	68	10	13	4	0	4	11	29	.426	12	2	24	1	.329	0	0	0-0	64	7	1	.986
Johnny Ruiz	.172	16-10	29	6	5	1	0	0	3	6	.207	10	0	8	1	.385	0	4	1-2	2	28	4	.882
Ricky Eusebio	.150	19-5	20	3	3	0	0	0	2	3	.150	1	0	6	0	.190	0	1	2-2	8	0	0	1.000
Edgar Michelangeli	.250	7-4	20	2	5	3	0	0	4	8	.400	1	0	3	1	.286	0	0	0-0	1	10	3	.,
Brad Zunica	.211	9-4	19	3	4	1	0	0	2	5	.263	1	0	6	2	.250	0	0	0-0	0	0	0	.000
Laz Rivera	.200	5-2	5	1	1	0	0	0	1	1	.200	1	1	2	0	.429	0	0	1-1	2	5	2	.778
Jacob Heyward	.111	7-2	9	1	1	1	0	0	0	2	.222	2	0	4	0	.273	0	0	0-0	1	0	0	1.000
Sebastian Diaz	.000	4-0	4	1	0	0	0	0	0	0	.000	1	0	3	0	.200	0	0	0-0	1	0	0	1.000
Carlos Diaz	.000	5-0	2	1	0	0	0	0	0	0	.000	0	1	0	0	.333	0	0	0-0	12	1	0	1.000
John Lawroski	.000	7-0	2	0	0	0	0	0	0	0	.000	0	0	2	0	.000	0	0	0-0	0	0	1	.000
Totals	.243	25	818	130	199	45	5	14	116	296	.362	91	17	151	11	.330	4	21	20-33	673	300	38	.962
Opponents	.256	25	852	121	218	43	4	4	112	281	.330	92	21	212	15	.340	8	24	17-26	657	258	32	.966

LOB - Team (164), Opp (203). DPs turned - Team (18), Opp (12). IBB - Team (4), Abreu, W. 2, Thompson, D. 1, Collins, Z. 1, Opp (6). Picked off - Carey, D. 2, Fieger, B. 2, Palmer, T. 2, Thompson, D. 1, Hernandez, A 1.

(All games Sorted by Earned run avg)

Player	era	w-l	app gs	cq	sho	sv	ip	h	r	er	bb	so	2b	3b	hr	b/avg	wp	hp	bk s	fa :	sha
Chris Diaz	2.58	5-0	6 6	0	0/0	0	38.1	37	13	11	13	30	5	0	1	.261	1	3	0	1	5
Andrew Suarez	3.40	2-1	6 6	0	0/0	0	39.2	39	19	15	8	33	4	3	1	.248	7	1	0	2	4
Bryan Radziewski	3.71	1-2	6 6	0	0/0	0	34.0	27	20	14	22	39	6	0	0	.221	1	1	0	3	4
Ryan Otero	0.00	0-0	1 0	0	0/0	o	0.1	1	0	0	0	1	0	0	0	.333	0	0	0	0	0
Derik Beauprez	1.69	0-0	2 1	0	0/0	0	5.1	4	1	1	0	2	2	0	0	.211	0	0	0	0	0
Bryan Garcia	2.14	2-2	12 0	0	0/0	6	21.0	17	6	5	10	21	3	0	0	.230	2	1	0	1	2
Cooper Hammond	3.27	2-0	11 0	0	0/0	0	11.0	12	7	4	4	14	2	1	0	.273	0	4	0	0	1
Javi Salas	4.43	1-3	5 3	1	1/0	0	20.1	17	11	10	4	17	4	0	1	.227	1	2	0	0	2
Thomas Woodrey	4.80	0-0	12 0	0	0/0	0	15.0	14	8	8	4	14	3	0	0	.250	1	2	0	0	2
Danny Garcia	4.96	0-1	7 3	0	0/0	0	16.1	17	10	9	8	15	2	0	1	.266	1	3	0	1	1
Adam Sargent	5.68	0-0	9 0	0	0/0	0	6.1	11	4	4	5	7	5	0	0	.379	0	1	0	0	0
Sam Abrams	6.75	0-0	2 0	0	0/0	0	1.1	1	1	1	0	1	1	0	0	.200	0	1	0	0	0
Daniel Sayles	7.36	0-1	5 0	0	0/0	0	3.2	5	4	3	2	3	2	0	0	.385	2	0	0	0	0
Enrique Sosa	8.53	0-1	4 0	0	0/0	0	6.1	6	8	6	6	7	2	0	0	.240	1	1	0	0	1
AJ Salcines	13.50	0-1	8 0	0	0/0	1	5.1	10	9	8	6	8	2	0	0	.417	0	1	0	0	2
Totals	3.97	13-12	25 25	1	1/0	7	224.1	218	121	99	92	212	43	4	4	.256	17	21	0	8	24
Opponents	4.52	12-13	25 25	0	0/0	6	219.0	199	130	110	91	151	45	5	14	.243	16	17	4	4	21

PB - Team (3), Kennedy, G. 3, Opp (10). Pickoffs - Team (7), Radziewski 4, Hammond, C. 1, Woodrey, T. 1, Diaz, C. 1, Opp (8). SBA/ATT - Kennedy, G. (10-14), Collins, Z. (4-5), Hammond, C. (4-4), Garcia, B. (3-4), Salas, J. (0-3), Diaz, C. (1-3), Suarez, A. (3-3), Radziewski (2-3), Woodrey, T. (1-2), Diaz, Ca. (2-2), Sosa, E. (1-2), Sargent, A. (1-1), Otero, R. (1-1).











2014 Miami Hurricanes Baseball

Conference statistics for Miami Hurricanes (as of Mar 24, 2014)



(ACC games only Sorted by Batting avg)

Record: 5-4 Home: 4-2 Away: 1-2 ACC: 5-4

Player	avg	gp-gs	ab	r	h	2b	3b	hr	rbi	tb	slg%	bb	hp	so	gdp	ob%	sf	sh	sb-att	ро	а	е	fld%
David Thompson	.579	6-6	19	5	11	0	1	0	3	13	.684	4	1	2	1	.667	0	2	0-1	68	4	0	1.000
Willie Abreu	.313	9-9	32	4	10	2	1	0	7	14	.438	6	0	11	0	.410	1	0	0-0	14	0	1	.933
Dale Carey	.286	9-9	35	9	10	3	1	1	4	18	.514	2	2	7	0	.359	0	2	3-4	19	0	0	1.000
Zack Collins	.227	7-7	22	5	5	1	0	1	2	9	.409	5	0	12	0	.370	0	0	0-0	4	1	0	1.000
Brandon Lopez	.219	9-9	32	4	7	1	1	0	9	10	.313	2	0	5	1	.265	0	1	0-0	11	37	2	.960
Tyler Palmer	.176	9-9	34	3	6	0	0	1	4	9	.265	3	1	5	0	.263	0	2	2-3	9	1	0	1.000
Garrett Kennedy	.160	9-8	25	4	4	1	0	0	3	5	.200	4	1	2	0	.290	1	0	0-0	62	8	0	1.000
Brad Fieger	.152	9-9	33	5	5	1	0	0	4	6	.182	4	1	0	1	.263	0	0	0-1	39	9	0	1.000
Alex Hernandez	.147	9-9	34	5	5	1	0	0	1	6	.176	5	0	7	1	.256	0	0	0-1	14	34	0	1.000
Ricky Eusebio	.000	8-0	2	1	0	0	0	0	0	0	.000	0	0	2	0	.000	0	0	0-0	1	0	0	1.000
Edgar Michelangeli	.250	3-3	12	1	3	1	0	0	3	4	.333	1	0	1	1	.308	0	0	0-0	1	4	3	.625
Johnny Ruiz	.091	3-3	11	1	1	1	0	0	3	2	.182	1	0	3	1	.167	0	0	0-0	0	9	1	.900
Jacob Heyward	.000	1-0	0	0	0	0	0	0	0	0	.000	1	0	0	0	1.000	0	0	0-0	0	0	0	.000
John Lawroski	.000	2-0	0	0	0	0	0	0	0	0	.000	0	0	0	0	.000	0	0	0-0	0	0	0	.000
Totals	.230	9	291	47	67	12	4	3	43	96	.330	38	6	57	6	.329	2	7	5-10	247	122	10	.974
Opponents	.260	9	308	45	80	17	1	2	43	105	.341	40	9	70	6	.355	6	11	5-6	240	113	12	.967

LOB - Team (57), Opp (82). DPs turned - Team (7), Opp (6). IBB - Team (3), Abreu, W. 2, Collins, Z. 1, Opp (3). Picked off - Thompson, D. 1, Palmer, T. 1, Carey, D. 1.

(ACC games only Sorted by Earned run avg)

Player	era	w-l	app gs	cg	sho	sv	ip	h	r	er	bb	so	2b	3b	hr	b/avg	wp	hp	bk s	sfa	sha_
Andrew Suarez	1.59	1-0	3 3	0	0/0	0	22.2	17	5	4	4	13	2	1	1	.205	1	0	0	2	2
Bryan Garcia	2.79	1-2	6 0	0	0/0	3	9.2	9	4	3	6	11	1	0	0	.257	0	1	0	1	1
Chris Diaz	3.26	2-0	3 3	0	0/0	0	19.1	19	8	7	8	14	2	0	1	.271	1	2	0	1	3
Bryan Radziewski	3.32	1-0	3 3	0	0/0	0	19.0	14	11	7	13	18	4	0	0	.209	0	0	0	2	2
Cooper Hammond	0.00	0-0	2 0	0	0/0	0	2.0	1	0	0	1	4	0	0	0	.143	0	2	0	0	0
Daniel Sayles	0.00	0-0	1 0	0	0/0	0	0.2	1	0	0	1	0	0	0	0	.500	0	0	0	0	0
Sam Abrams	0.00	0-0	1 0	0	0/0	0	0.1	1	0	0	0	0	1	0	0	.500	0	0	0	0	0
AJ Salcines	7.71	0-0	3 0	0	0/0	0	2.1	3	2	2	1	4	1	0	0	.375	0	1	0	0	2
Javi Salas	7.71	0-1	1 0	0	0/0	0	2.1	2	2	2	2	1	1	0	0	.222	1	1	0	0	0
Adam Sargent	21.60	0-0	4 0	0	0/0	0	1.2	6	4	4	1	3	4	0	0	.545	0	1	0	0	0
Thomas Woodrey	27.00	0-0	3 0	0	0/0	0	1.0	4	3	3	2	0	1	0	0	.571	0	0	0	0	0
Danny Garcia	27.00	0-0	1 0	0	0/0	0	0.2	1	2	2	1	1	0	0	0	.333	0	0	0	0	0
Enrique Sosa	40.50	0-1	1 0	0	0/0	0	0.2	2	4	3	0	1	0	0	0	.500	0	1	0	0	1
Totals	4.04	5-4	9 9	0	0/0	3	82.1	80	45	37	40	70	17	1	2	.260	3	9	0	6	11
Opponents	4.72	4-5	9 9	0	0/0	2	80.0	67	47	42	38	57	12	4	3	.230	7	6	1	2	7

PB - Team (2), Kennedy, G. 2, Opp (2). Pickoffs - Team (2), Radziewski 2, Opp (3). SBA/ATT - Kennedy, G. (3-4), Collins, Z. (2-2), Suarez, A. (2-2), Diaz, C. (0-1), Garcia, B. (1-1), Woodrey, T. (1-1), Hammond, C. (1-1).













2014 Miami Hurricanes Baseball Miami Hurricanes vs FGCU



Mar 19, 2014 at Fort Myers, Fla. (Hammond Stadium)

Miami Hurricanes 5 (12-10)

FGCU 2 (13-8)

Player	ab	r	h	rbi	bb	so	ро	а	lob	Player	ab	r	h	rbi	bb	so	ро	а	lob
Dale Carey cf/rf	5	1	0	0	0	1	4	0	0	NOLL 2b	5	0	1	0	0	0	1	1	1
Tyler Palmer If	4	1	2	2	1	0	1	0	0	MOREY cf/lf	5	0	3	0	0	0	2	0	0
Willie Abreu rf	4	0	1	1	1	1	2	0	0	RIVERA, N 1b	5	0	0	0	0	1	10	1	0
Ricky Eusebio pr/cf	0	1	0	0	0	0	0	0	0	YOUNG dh	4	0	0	0	0	2	0	0	2
Brad Fieger 1b	5	0	0	1	0	0	10	1	2	SUCHY rf	4	1	2	0	0	1	3	1	0
Zack Collins c	4	0	2	0	0	0	7	0	0	SELESKY 3b	2	0	0	0	0	0	0	1	0
John Lawroski pr	0	0	0	0	0	0	0	0	0	EGGNATZ pr/cf	1	1	0	0	0	0	1	0	0
Garrett Kennedy c	1	0	1	1	0	0	2	1	0	VALENCIA c	4	0	2	2	0	1	5	3	0
Alex Hernandez 2b	4	0	1	0	0	0	3	3	0	BOTTOMLEY If	3	0	1	0	0	1	2	0	0
Brad Zunica dh	4	0	1	0	0	2	0	0	1	O'MALLEY 3b	0	0	0	0	1	0	2	1	0
Johnny Ruiz 3b	2	1	2	0	1	0	0	3	0	DIAZ ss	3	0	0	0	0	3	3	4	4
Brandon Lopez ss	2	1	0	0	1	0	0	2	2	TILLERY p	0	0	0	0	0	0	0	2	0
Derik Beauprez p	0	0	0	0	0	0	1	0	0	KOERNER p	0	0	0	0	0	0	1	0	0
Thomas Woodrey p	0	0	0	0	0	0	0	1	0	GONZALEZ p	0	0	0	0	0	0	0	0	0
Cooper Hammond p	0	0	0	0	0	0	0	0	0	ANDERSON p	0	0	0	0	0	0	0	1	0
Bryan Garcia p	0	0	0	0	0	0	0	1	0	LEON p	0	0	0	0	0	0	0	0	0
Totals	35	5	10	5	4	4	30	12	6	Totals	36	2	9	2	1	9	30	15	7

Score by Innings	1	2	3	4	5	6	7	8	9	10	R	Н	<u>E</u>
Miami Hurricanes	0	0	2	0	0	0	0	0	0	3	5	10	0
FGCU	0	1	Ω	Ω	Ω	Ω	1	Ω	Ω	0	2	9	1

E - O'MALLEY(2). DP - UM 1. LOB - UM 6; FGCU 7. 2B - Collins, Z.(3); SUCHY(5); VALENCIA(3). HBP - SELESKY. SH - Ruiz, J.(4); Lopez, B.(2); DIAZ(5). SB - Palmer, T.(7); MOREY(9); SUCHY(5); EGGNATZ(2). CS - Ruiz, J.(1); MOREY(2).

Miami Hurricanes	ip	h	r	er	bb	so	ab	bf	np	FGCU	ip	h	r	er	bb	so	<u>ab</u>	bf	np
Derik Beauprez	3.0	4	1	1	0	1	12	12	51	TILLERY	4.0	4	2	2	3	0	14	18	74
Thomas Woodrey	3.1	1	1	1	0	3	10	12	46	KOERNER	3.1	2	0	0	0	3	11	11	48
Cooper Hammond	0.2	1	0	0	0	2	3	3	9	GONZALEZ	0.2	0	0	0	0	0	1	1	5
Bryan Garcia	3.0	3	0	0	1	3	11	12	48	ANDERSON	1.2	3	3	1	1	1	8	10	40
										LEON	0.1	1	0	0	0	0	1	1	3

Win - Garcia, B. (2-1). Loss - ANDERSON (1-1). Save - None.

WP - Garcia, B.(2). HBP - by Woodrey, T. (SELESKY). Pitches/strikes: Beauprez, D. 51/29; Woodrey, T. 46/31; Hammond, C. 9/6; Garcia, B. 48/29; TILLERY 74/39; KOERNER 48/29; GONZALEZ 5/3; ANDERSON 40/23; LEON 3/2.

Umpires - HP: Arthur Thigpen 1B: AJ Lostaglio 3B: Rob Healey

Start: 6:30 PM Time: 3:15 Attendance: 2136

Weather: 79^ Sunny, Wind E, 5 mph







