

2016-17 @CANESWBB GAME NOTES

Miami Athletics Communications • 5821 San Amaro Drive • Coral Gables, FL 33146 • HurricaneSports.com

Assistant Director of Communications: Alex Schwartz • Email: alexschwartz@miami.edu • Phone: 609-802-3674/305-284-3249

Twitter: @CanesWBB | Instagram: @CanesWBB | Facebook: /CanesWBB

CENTURY MARK

Miami is one of two (2) ACC teams to score 100 points in a conference game this year, its most ever in an ACC contest.

CONSISTENT CANES

To the teams in the ACC since 2010-11, Miami is one of three (3) with a .700 winning percentage in that timespan.

1K Tpin

Miami, Florida State and Syracuse are the only teams in the ACC with three (3) active 1,000-point scorers.

QUITE THE QUINTET

Five (5) Hurricanes scored double-digit points in the win over Virginia Tech on 1/11/17, a first in ACC play since 2/9/14.

DOUBLE-DIGIT W's

Miami is one of just four teams with 10-plus ACC wins at least four times in the past seven years (including 2016-17).

ELITE COMPANY

Just 12 teams have an AP top-10 road win this year: Miami, Baylor, Connecticut, Maryland, NC State, Oregon State, South Carolina, Stanford, Tennessee, Texas, UCLA and USC.

VICTORIES

The Hurricanes have tallied **20**-plus wins in six of the past seven seasons after doing so once in the prior 16.

MAJOR MARGIN

In its first meeting with Virginia Tech this year, Miami's +37 margin (39-2) in bench scoring tied its top mark of 2016-17.

STELLAR SHOOTING

Erykah Davenport is 78-of-130 from the floor thus far in 2016-17 and her **60.0** field goal percentage is the third-best mark in the ACC.

2016-17 SCHEDULE

	2010 17 3011	
DATE	OPPONENT	TIME/SCORE (TV)
Nov. 11	[14/20] at 19/19 Kentucky@	L, 82-66 (SECN +)
Nov. 13	[14/20] vs. Albany@	W, 77-53
NOV. 16	[22/22] CHARLOTTE	W, 80-46 (ACCN Extra)
Nov. 20	[22/22] at/RV St. John's	W, 62-50 (ESPN3)
	[21/22] GRAMBLING STATE [^]	W, 89-61 (ACCN Extra)
	[21/22] TEXAS TECH [^]	W, 74-56 (ACCN Extra)
Dec. 1	[18/16] at 9/10 Ohio State!	W, 94-89 (OT) (<i>BTN</i>)
DEC. 4	[18/16] OLD DOMINION	W, 66-56 (ACCN Extra)
DEC. 6	L,	W, 81-43 (ACCN Extra)
Dec. 16	[13/12] at FIU	W, 69-49 (CUSA.tv)
DEC. 19	L.,,	W, 75-35 (ACCN Extra)
	[11/11] MAINE#	W, 76-51 (ACCN Extra)
	[11/11] 7/7 FLORIDA STATE*	L, 81-66 (ACCN Extra)
Jan. 2	[14/11] at Pittsburgh*	W, 82-50 (ACCN Extra)
Jan. 5	[14/14] at RV/23 NC State*	W, 67-64 (ACCN Extra)
JAN. 8	[14/14] 7/6 NOTRE DAME*	L, 67-55 (ESPN2)
JAN. 11	[14/14] 15/16 VIRGINIA TECH*	
Jan. 15	[14/14] at 9/8 Louisville*	L, 63-59 (ESPN2)
Jan. 22	[14/14] at RV/24 Syracuse*	L, 81-48 (RSN/ACCN Extra)
	[17/17] NORTH CAROLINA* W,	
	[17/17] BOSTON COLLEGE*	W, 58-51 (ACCN Extra)
Feb. 2	[16/16] at/RV Wake Forest*	W, 79-56 (ACCN Extra)
Feb. 6	[16/16] at 5/5 Florida State*	L, 80-71 (RSN/ACCN Extra)
FEB. 9	[16/17] VIRGINIA*	W, 63-52 (ACCN Extra)
	[16/17] CLEMSON*	W, 81-57 (ACCN Extra)
Feb. 19	[16/17] at 13/14 Duke*	L, 83-70 (RSN/ACCN Extra)
Feb. 23	[17/17] at Virginia Tech*	7 p.m. (ACCN Extra)
	[17/17] GEORGIA TECH*	1 p.m. (RSN/ACCN Extra)
Mar. 1-5	ACC Tournament (Conway, S.C.) TBA
		6 1 : 6 16 11 51

BOLD CAPS - home game, played at the Watsco Center in Coral Gables, Fla. [#/#] - Miami's Associated Press Poll/USA TODAY Coaches Poll rankings

- * ACC game
- @ Kentucky Classic (Lexington, Ky.)
- ^ Miami Thanksgiving Tournament (Coral Gables, Fla.)
- ! ACC/Big Ten Challenge (Columbus, Ohio)
- # Miami Holiday Tournament (Coral Gables, Fla.)

All times Eastern and subject to change

GAME 27 | FEB. 23, 2017 • 7 P.M. ET • BLACKSBURG, VA.



17/17 **MIAMI HURRICANES** (19-7, 8-6 ACC)

Head Coach: Katie Meier (Duke, 1989 [B.A.], 1990 [M.A.])
Record at UM: 226-150 (12th season), Career Record: 302-195 (16th season)



VIRGINIA TECH HOKIES (16-11, 3-11 ACC)

Head Coach: Kenny Brooks (James Madison, 1992)

Record at VT: 16-11 (first season), Career Record: 353-133 (15th season)

SERIES HISTORY

Miami is 17-6 all-time versus Virginia Tech, winning each of the past 11 matchups, its longest active winning streak against any ACC team. Most recently, earlier this year, Miami notched an 82-75 home victory on Jan. 11.

BROADCAST INFORMATION

ACCN Extra • Andrew Allegretta | http://es.pn/2kobKLI

WVUM 90.5 FM • Josh White | WVUM.org

NEWS & NOTES

VICTORIES VS. VIRGINIA SCHOOLS

Adrienne Motley is 12-2 in her career against teams from her home state of Virginia, including 5-1 on the road and 10-1 when facing the Old Dominion State's two ACC programs. Against the Hokies, Motley is averaging 16.0 points per game, scoring double digits in each outing, with 16-plus four times, en route to a perfect 6-0 record.

MIAMI I FADERROARDS

With 348 assists, Jessica Thomas is three shy of Della Wilson (1990-93) for No. 10 on the Hurricanes' career list. Adrienne Motley's 119 starts put her one back of Loretta Harvey (1980-84) for second place all-time at Miami. Also, Keyona Hayes' 1,017 points place her eight behind Renee Taylor (2005-07) for No. 25 among Hurricanes.

BIG-TIME BENCH

In 22 of 26 games, the Hurricanes have led their opponent in bench scoring, posting a differential of plus-10 or better 15 times, including at least plus-28 four times. On the season, Miami has registered 626 bench points and allowed just 319, good for a margin of plus-307 (11.8 per game). In total, 33.1 percent of the Hurricanes' points have come from the bench, while opponents have recorded only 19.7 percent of points from the bench.

Top-25 TRIUMPHS

This is the first time since the 2011-12 campaign the Hurricanes have registered at least three top-25 victories in a season and the first time since 2003-04 they have won multiple top-25 road games in a year.

CHALLENGE ACCEPTED

Miami posted a 94-89 overtime win at No. 9/10 Ohio State in the ACC/Big Ten Challenge on 12/1/16. It was the Hurricanes' first top-10 road win since 2/2/14 (83-80 at No. 6 North Carolina). It was also their first time scoring 90-plus points against a ranked team since 12/5/11 (92-81 in 20T vs. No. 11/12 Rutgers). Keyona Hayes had a career-high 23 points and Erykah Davenport notched her first double-double (10 points, 10 rebounds).

Postseason Play

Miami has made the postseason in seven straight seasons, more than doubling the previous program record (2002-04) and surpassing its total (six) from the prior 16 years. Additionally, the Hurricanes have reached the NCAA Tournament five times in the last six years after making three appearances in the previous 17 seasons.

VIRGNIA TECH

The Hokies, 16-11 (3-11 ACC), are led by sophomore guard Chanette Hicks in scoring (15.8 ppg), assists (5.1 apg) and steals (3.7 spg). Virginia Tech was picked No. 12 in the ACC preseason poll after going 18-14 (5-11) last year.

PROJECTED STARTERS

)	Keyanna Harris 6-0 F Jr. Riviera Beach, Fla.	
3	Jessica Thomas 5-6 G Sr. Gainesville, Fla.	39

Rebounds: 9 Assists: 4

CAREER HIGHS Points: 17

Points: 24 Rebounds: 9 Assists: 7

Steals: 5 Blocks: 2

Steals: 5

Blocks: 2

Minutes: 27

Keyona Hayes 6-1 | F | RSr. Marietta, Ga.

Poi Rel

CAREER HIGHS
Points: 23
Rebounds: 15
Assists: 5

Steals: 3 Blocks: 4 Minutes: 36

Minutes: 42

Newpo

Adrienne Motley 5-9 | G | Sr. Newport News, Va.



Points: 32 Rehounds: 8

Rebounds: 8 Assists: 8

Steals: 5 Blocks: 3 Minutes: 43

CAREER HIGHS Points: 16

Points: 16 Rebounds: 15 Assists: 2

Steals: 5 s: 15 Blocks: 5 Minutes: 34

30

20

Erykah Davenport 6-2 | F/C | Jr. Decatur, Ga.

Roster Breakdown

NUMERI	ICAL ROSTER				
NO.	NAME	POS	HT	CL	HOMETOWN / LAST SCHOOL
0	Keyanna Harris	F	6-0	Jr.	Riviera Beach, Fla. / William T. Dwyer
1	Laura Cornelius	G	5-8	So.	Groningen, Netherlands / Caland Lyceum
3	Jessica Thomas	G	5-6	Sr.	Gainesville, Fla. / Buchholz
4	Shaneese Bailey	G/F	5-9	RJr.	Callahan, Fla. / Florida Atlantic / University Christian School
5	Nigia Greene	G	5-10	Sr.	Atlanta, Ga. / St. Francis
12	Sarah Mortensen	G/F	6-1	Fr.	Copenhagen, Denmark / Long Island Luthern (N.Y.)
15	Neydja Petithomme	G	5-8	Jr.	Boca Raton, Fla. / Auburn / Grandview Prep
20	Keyona Hayes	F	6-1	RSr.	Marietta, Ga. / St. Francis
21	Emese Hof	F/C	6-3	So.	Utrecht, Netherlands / Caland Lyceum
22	Zada Williams	F/C	6-2	So.	Babson Park, Fla. / Lake Wales
23 25	Adrienne Motley	G	5-9	Sr.	Newport News, Va. / Woodside
25	Khaila Prather	F	6-1	Jr.	Upper Marlboro, Md. / Riverdale Baptist
30	Erykah Davenport	F/C	6-2	Jr.	Decatur, Ga. / Tucker
51	Serena-Lynn Geldof	С	6-6	Fr.	Ostend, Belgium / KA Redingenhof Leuven
	ACTION DOCTED				
	BETICAL ROSTER	200			UONETOWN / LACT COURS
NO.	NAME	POS	HT	<u>CL</u>	HOMETOWN / LAST SCHOOL
4	Shaneese Bailey	G/F	5-9	RJr.	Callahan, Fla. / Florida Atlantic / University Christian School
	Laura Cornelius	G	5-8	So	Groningen, Netherlands / Caland Lycecum
30	Erykah Davenport	F/C	6-2	Jr.	Decatur, Ga. / Tucker
51	Serena-Lynn Geldof	C	6-6	Fr.	Ostend, Belgium / KA Redingenhof Leuven
5	Nigia Greene	G	5-10	Sr.	Atlanta, Ga. / St. Francis
0	Keyanna Harris	<u> </u>	6-0	Jr.	Riviera Beach, Fla. / William T. Dwyer
20	Keyona Hayes	F F	6-1	RSr.	Marietta, Ga. / St. Francis
21	Emese Hof	F/C	6-3	So.	Utrecht, Netherlands / Caland Lyceum
12	Sarah Mortensen	G/F	6-1	Fr.	Copenhagen, Denmark / Long Island Luthern (N.Y.)

Head Coach: Katie Meier (Duke '89 [B.A] & '90 [M.A.], 12th season)

Assistant Coach: Octavia Blue (Miami '98, fifth season) Assistant Coach: Tia Jackson (Iowa '95, second season)

Adrienne Motley

Khaila Prather

Jessica Thomas

Zada Williams

Neydja Petithomme

Assistant Coach: Fitzroy Anthony (Palm Beach Atlantic '08, second season)

Director of Basketball Operations & Special Projects: Margie Gill (Florida '03, third season) **Director of Basketball Operations / Coordinator of Recruiting:** Lonnette Hall (Cal State Northridge '94, 10th season)

5-9

5-8

Special Assistant: Sarah Smoak (Lynchburg '06, second season)

Coordinator of Video Services: Michael Whalen (Ohio State '16, first season)

Coordinator of Program & Player Development: Michaela Mabrey (Notre Dame' 16, first season)

Athletic Trainer: Natalie Fontela (Miami '13, second season)

Strength & Conditioning Coach: Tyler Farwell (Illinois State '10, second season)

Newport News, Va. / Woodside

Gainesville, Fla. / Buchholz

Babson Park, Fla. / Lake Wales

Boca Raton, Fla. / Auburn / Grandview Prep

Upper Marlboro, Md. / Riverdale Baptist

RETURNEES

No. 0	Keyanna Harris
No. 1	Laura Cornelius
No. 3	Jessica Thomas
No. 5	Nigia Greene
No. 20	Keyona Hayes
No. 21	Emese Hof
No. 22	Zada Williams
No. 23	Adrienne Motley
No. 25	Khaila Prather
No. 30	Erykah Davenport

23

25

22

NEWCOMERS

Shaneese Bailey (sat 2015-16 as a transfer) No. 4

No. 12 Sarah Mortensen

No. 15 Neydja Petithomme (sat 2015-16 as a transfer)

No. 51 Serena-Lynn Geldof

FRESHMEN

No. 12 Sarah Mortensen No. 51 Serena-Lynn Geldof

Jr.

Sr.

SOPHOMORES

Laura Cornelius No. 1 No. 21 Emese Hof Zada Williams

JUNIORS

No. 0 Keyanna Harris Shaneese Bailey (redshirt) No. 15 Neydja Petithomme No. 25 Khaila Prather Erykah Davenport

SENIORS

No. 3 Jessica Thomas No. 5 Nigia Greene No. 20 Keyona Hayes (redshirt) Adrienne Motley

GEOGRAPHIC BREAKDOWN

FLORIDA

Keyanna Harris No. 0 No. 3 Jessica Thomas Shaneese Bailey No. 4 No. 15 Neydja Petithomme No. 22 Zada Williams

GEORGIA

No. 5 Nigia Greene No. 20 Keyona Hayes No. 30 Erykah Davenport

NETHERLANDS

No. 1 Laura Cornelius Emese Hof

BELGIUM

No. 51 Serena-Lynn Geldof

DENMARK

Sarah Mortensen No. 12

MARYLAND

No. 25 Khaila Prather

VIRGINIA

No. 23 Adrienne Motley

PRONUNCIATION GUIDE

Katie Meier: MY-Urr Shaneese Bailey: Shuh-NEESE Erykah Davenport: Erica Nigia Greene: Nye-ZHEE-Uh **Keyona** Hayes: Key-AH-Nuh

Keyanna Harris: Key-AH-Nuh Emese Hof: Uh-MASE-Uh HOFF

Neydja Petithomme: NEE-Zhuh PET-Ee-Home

Khaila Prather: KAY-Luh PRAY-Thur

Zada Williams: ZAY-Duh

PLAYER SPOTLIGHTS



#O KEYANNA HARRIS
JR • F • 6-0 • Riviera Beach, Fla.

	GP-GS	PPG	RPG	APG	MPG
2016-17	26-20	5.0	3.7	1.2	19.6
CAREER	81-20	3.1	2.1	0.7	12.6



#1 LAURA CORNELIUS SO • G • 5-8 • Groningen, Netherlands

· · · · · · · · · · · · · · · · · · ·					
	GP-GS	PPG	RPG	APG	MPG
2016-17	24-6	8.8	3.3	2.8	25.0
CAREER	57-6	7.0	2.6	2.6	23.5



#3 JESSICA THOMAS SR • G • 5-6 • Gainesville, Fla.

	GP-GS	PPG	RPG	APG	MPG
2016-17	26-26	13.6	2.2	4.0	31.7
CAREER	123-93	9.8	2.6	2.8	26.6



#4 SHANEESE BAILEY RJR • G/F • 5-9 • Callahan, Fla.

	GP-GS	PPG	RPG	APG	MPG
2016-17	26-2	3.3	1.8	0.4	10.2
CAREER	85-35	8.7	3.6	0.6	16.7



#5 NIGIA GREENE SR • G • 5-10 • Atlanta, Ga.

	GP-GS	PPG	RPG	APG	MPG
2016-17	24-0	4.3	1.1	0.7	13.5
CAREER	73-4	4.3	1.1	0.5	13.5



#12 SARAH MORTENSEN
FR • G/F • 6-1 • Copenhagen, Denmark

	GP-GS	PPG	RPG	APG	MPG
2016-17	24-0	2.7	1.8	0.5	8.0
CAREER	24-0	2.7	1.8	0.5	8.0



#15 NEYDJA PETITHOMME JR • G • 5-8 • Boca Raton, Fla.

	GP-GS	PPG	RPG	APG	MPG
2016-17	7-0	0.3	0.3	0.4	1.9
CAREER	38-16	4.6	1.8	2.7	18.3



#20 KEYONA HAYES RSR • F • 6-1 • Marietta, Ga.

	GP-GS	PPG	RPG	APG	MPG
2016-17	26-25	8.3	6.0	1.3	23.0
CAREER	122-79	8.3	5.8	1.1	21.2



#21 EMESE HOF SO • F/C • 6-3 • Utrecht, Netherlands

JO 1/C 0 J Otreent, netherianas					
	GP-GS	PPG	RPG	APG	MPG
2016-17	24-3	5.8	4.0	0.9	15.8
CAREER	57-15	7.4	4.8	0.8	17.7



#22 ZADA WILLIAMS SO • F/C • 6-2 • Babson Park, Fla.

	GP-GS	PPG	RPG	APG	MPG
2016-17	11-0	1.7	1.2	0.0	4.0
CAREER	32-0	1.8	1.5	0.2	4.7



#23 ADRIENNE MOTLEY SR • G • 5-9 • Newport News, Va.

	GP-GS	PPG	RPG	APG	MPG	ı
2016-17	25-25	13.3	2.8	2.9	29.7	I
CAREER	122-119	14.4	3.7	2.5	30.2	



#25 KHAILA PRATHER
JR • F • 6-1 • Upper Marlboro, Md.

	GP-GS	PPG	RPG	APG	MPG
2016-17	25-0	1.3	2.4	0.0	8.3
CAREER	91-2	1.7	2.8	0.1	10.5



#30 ERYKAH DAVENPORT JR • F/C • 6-2 • Decatur, Ga.

	GP-GS	PPG	RPG	APG	MPG
2016-17	26-23	7.1	4.9	0.3	18.3
CAREER	92-44	5.5	4.6	0.3	16.0



#51 SERENA-LYNN GELDOF FR • C • 6-6 • Ostend, Belgium

		GP-GS	PPG	RPG	APG	MPG
	2016-17	11-0	1.5	1.5	0.0	4.7
	CAREER	11-0	1.5	1.5	0.0	4.7



UPCOMING CAREER MILESTONES

Shaneese Bailey is 14 points away from 750 ... Laura Cornelius is two points away from 400 and three rebounds from 150 ... Erykah Davenport is 25 minutes played away from 1,500 ... Nigia Greene is 15 minutes played away from 1,000 ... Keyanna Harris is one made free throw away from 50, two points from 250 and five made field goals from 100 ... Emese Hof is five assists away from 50 ... Jessica Thomas is two assists away from 350 ... Zada Williams is three rebounds away from 50.

POLL RANKINGS

Below are Miami's rankings (points received in parenthesis) by week this season, with the AP Poll listed first and the Coaches Poll second. **Preseason:** 14 (328) / 20 (179) ... **Week 2:** 22 (163) / 22 (107) ... **Week 3:** 21 (155) / 22 (143) ... **Week 4:** 18 (245) / 16 (255) ... **Week 5:** 14 (398) / 13 (400) ... **Week 6:** 13 (415) / 12 (416) ... **Week 7:** 11 (459) / 11 (452) ... **Week 8:** 11 (473) / 11 (468) ... **Week 9:** 14 (405) / 14 (387) ... **Week 10:** 14 (388) / 14 (337) ... **Week 11:** 14 (401) / 14 (368) ... **Week 12:** 17 (254) / 17 (238) ... **Week 13:** 16 (320) / 16 (311) ... **Week 14:** 16 (331) / 17 (262) ... **Week 15:** 16 (313) / 17 (289) ... **Week 16:** 17 (274) / 17 (255).

STARTING LINEUPS

- ~ Cornelius/Davenport/Hayes/Motley/Thomas: 2-1 (most recent: 11/16/16)
- ~ Davenport/Harris/Hayes/Motley/Thomas: 15-5 (most recent: 2/19/17)
- ~ Cornelius/Hayes/Hof/Motley/Thomas: 0-1 (most recent: 1/22/17)
- ~ Bailey/Cornelius/Hayes/Hof/Thomas: 1-0 (most recent: 1/26/17)
- ~ Bailey/Cornelius/Hof/Motley/Thomas: 1-0 (most recent: 1/29/17)

1K CLUB

Adrienne Motley ranks seventh all-time at Miami with 1,752 points, Jessica Thomas is No. 16 with 1,206 and Keyona Hayes checks in at No. 26 with 1,017. This is the second time in program history, joining the 1998-99 season, Miami has three active 1,000-point scorers on the same team.

ACC ACTIVE LEADERBOARD

- ~ Points: 2. Motley (1,752), 16. Thomas (1,206) and 20. Hayes (1,017)
- ~ Rebounds: 4. Hayes (707)
- ~ Assists: 7. Thomas (348) and 9. Motley (306)

SENIOR CLASS & GOOD WORKS LISTS

Two Hurricanes have been selected for lists for achievements not just limited to athletics. Adrienne Motley is one of 10 players, including one of three from the ACC, among the finalsts for the 2016-17 Senior CLASS Award. Khaila Prather was one of 64 DI players, seven of whom were in the ACC, nominated for the 2017 Allstate WBCA Good Works Team.

TV TIME

For the second straight year, all of Miami's home games are on TV. In total, 27 of Miami's 28 contests will be broadcast live–including all 16 ACC matchups–with two on ESPN2, five on RSN and one on Big Ten Network.

FROM OVERSEAS TO THE U

Miami has five players born outside the United States: Laura Cornelius (Netherlands), Serena-Lynn Geldof (Belgium), Emese Hof (Netherlands), Sarah Mortensen (Denmark) and Adrienne Motley (Netherlands).

MAYOR JAMES

Miami's all-time leading scorer, Tamara James, was elected mayor of Dania Beach, Fla. A three-time conference scoring leader, an ACC Legend and a four-time all-conference pick, James scored 2,406 points from 2002-06.

RECORDS AGAINST 2016-17 OPPONENTS

OPPONENT	RECORD	STREAK	LAST MEETING
Kentucky	1-5	L1	12/1/01, L, 60-57, away
Albany	n/a	n/a	n/a
Charlotte	1-1	W1	11/23/15, W, 77-70, away
St. John's	18-6	W8	2/10/04, W, 85-74, home
Grambling State	2-2	W1	12/21/08, W, 83-65, home
Texas Tech	0-2	L2	12/6/04, L, 109-49, away
Ohio State	0-2	L2	12/27/86, L, 79-75, away
Old Dominion	1-3	W1	11/17/15, W, 61-35, away
Loyola Chicago	1-0	W1	11/21/16, W, 77-50, away
FIU	34-22	W2	12/22/15, W, 83-55, home
Coppin State	3-0	W3	12/4/15, W, 78-59, home
Maine	1-2	L1	12/29/07, L, 54-53, home
Florida State	13-39	W1	3/4/16, W, 75-56, neutral (ACCT)
Pittsburgh	19-9	W2	3/3/16, W, 77-55, neutral (ACCT)
NC State	9-10	W1	12/30/15, W, 73-44, home
Notre Dame	4-17	L3	3/5/16, L, 78-67, neutral (ACCT)
Virginia Tech	16-6	W10	2/21/16, W, 67-56 (OT), home
Louisville	1-2	L2	2/25/16, L, 79-51, home
Syracuse	18-7	L1	2/1/16, L, 57-51, home
North Carolina	7-13	W1	1/17/16, W, 76-61, away
Boston College	25-17	W2	2/4/16, W, 67-62, away
Wake Forest	9-8	W1	1/14/16, W, 71-60, home
Virginia	7-9	L1	1/3/16, L, 76-56, away
Clemson	9-6	W2	1/10/16, W, 83-49, away
Duke	2-12	W1	2/7/16, W, 61-53, home
Georgia Tech	13-13	W2	2/11/16, W, 58-55, away
All information is as of	the start of the 20	116-17 season	· · · · · · ·

as of the start of the 2016-17 season

300 WINS AND GOING STRONG

With a 79-56 win at Wake Forest on Feb. 2, Katie Meier earned career victory No. 300. One of two coaches with over 200 wins at Miami, she has led the Hurricanes to a 176-80 (.688) mark since 2009-10, including 154-66 (.700) since 2010-11.

HEADED TO THE HALL

Katie Meier has been named a part of the University of Miami Sports Hall of Fame's Class of 2017. Meier, who will be the third head coach in program history inducted, is joined by Ryan Braun, Jeremy Shockey and six others in the class.

MEIER'S PROCANES

Seventeen of Katie Meier's players at Miami have played professionally: Diane Barnes, Maria Brown, Charmaine Clark, LaToya Drake, Tamara James (WNBA), Shenise Johnson (WNBA), Suriya McGuire, Laura Quevedo, Maurita Reid, Necole Sterling, Morgan Stroman, Renee Taylor, Carla Williams, Jassany Williams, Riquna Williams (WNBA), Shawnice Wilson and Stefanie Yderstrom.

MIAMI IN THE PRESEASON POLLS

At No. 14 in the AP Poll and No. 20 in the Coaches Poll, Miami received its highest preseason national rankings since checking in at No. 7 in both polls in 2011. The Hurricanes were voted as high as No. 11 in the AP Poll and were in the top 19 on 31 of the 33 ballots. The last time Miami was nationally ranked entering a season was in 2012, when it was No. 24 in the AP Poll and No. 23 in the Coaches Poll.

MOTLEY'S EARLY ACCOLADES

Adrienne Motley was tabbed as a Preseason First Team All-ACC pick by both the Blue Ribbon Panel and the ACC Coaches for the second year in a row. She was also chosen as a College Sports Madness Preseason Fourth Team All-American and was named to the Naismith Trophy and the Nancy Lieberman Award preseason watch lists, as well as the Wooden Award Preseason Top 30.

IN THE RECORD BOOKS

In 2015-16, three Hurricanes combined to post four top-10 single-season marks in the Miami record books across three statistical categories. Emese Hof's 54.2 field goal percentage placed fourth on Miami's list, while Keyona Hayes' 53.5 percent clip ranked eighth. Those marks were also fifth and eighth, respectively, in the ACC last year. Laura Cornelius registered a 42.3 3-point percentage, good for the third-best mark by a Hurricane and the third-best figure in the ACC in 2015-16. Also, Hof's 42 blocks put her No. 10 on Miami's single-season leaderboard, while her 1.3 blocks per game ranked No. 11 in the conference last season.

A YEAR TO REMEMBER

The 2015-16 season was the top combined season ever between Miami's men's and women's basketball programs. Together, they went 51-17, setting a school record for combined victories and winning percentage (.750). It was the third time, joining 1997-98 and 2012-13, both reached the NCAA Tournament the same year. Miami was one of 10 schools to have both teams conclude 2015-16 ranked in the USA TODAY Coaches Poll, checking in at No. 8 and No. 24, respectively. The men had the second-most wins in a season in program history, while the women tied for the fifth-most.

WATSCO CENTER

After 13-plus years as the BankUnited Center, Miami's on-campus arena is now the Watsco Center. Watsco, Inc., based in Miami, is traded on the NYSE and is the largest distributor of air conditioning, heating and refrigeration products with annual sales of more than \$4 billion, 5,000 employees and 563 locations in North America. Watsco has provided funding to Miami since the 1990s through its "Watsco's Kids" program, giving kids in the community free access to performance arts, sports and other events at UM.

FACILITY UPGRADES

The Miami basketball facility is undergoing a \$1.7 million renovation. The project features upgrades to the locker rooms, student-athlete lounges, office spaces, weight room and practice facility hallways. It is being split into two phases, with the second part to begin following the season. The coaches' offices and hallways of the facility will feature highlights from great moments in program history, plus photos of select stars from both the men's and women's teams. Also on display will be large-scale images of UM's ProCanes, as well as the newest Miami adidas gear. The players' lounge will have a gaming center with couches and televisions. The walls of the practice facility will show photos of celebrity Canes fans throwing up the U. Student-athletes will have custom lockers and the sound system in the locker room, lounges and coaches' offices will be upgraded, too.

EXTENSION, DONATION, CHALLENGE

On Oct. 13, 2014, Katie Meier received a contract extension from Miami that runs through 2020-21. Upon signing the deal, Meier announced plans to contribute \$75,000 back to the school towards women's athletics and she challenged the UM and South Florida communities to donate, too.

AP PRESEASON POLL

The Hurricanes are scheduled to play seven games this season against teams ranked in the top 20 of the preseason Associated Press Poll, with five of them on the road. Below is the preseason AP Poll, with Miami's 2016-17 opponents listed in hold

listed	listed in bold.				
1.	Notre Dame				
2.	Baylor				
3.	Connecticut				
4.	South Carolina				
5.	Louisville				
6.	Maryland				
7.	Ohio State				
8.	Texas				
9.	UCLA				
10.	Mississippi State				
11.	Stanford				
12.	Florida State (two meetings)				
13.	Tennessee				
T-14.	Miami				
T-14.	Syracuse				
16.	Oklahoma				
17.	Washington				
18.	Arizona State				
19.	Kentucky				

22. West Virginia23. Indiana24. Missouri25. Oregon State

Florida

DePaul

20.

21.

In addition, the Hurricanes will play four games, including three on the road, against teams that received votes in the preseason USA TODAY Coaches Poll and/or preseason AP Poll: Duke, Georgia Tech, NC State and St. John's.

NEW AT THE U

After having six new staff members last year, including two assistant coaches, Miami has just two newcomers in 2016-17. Michael Whalen joins the Hurricanes as the coordinator of video services, while former Notre Dame standout Michaela Mabrey is now the coordinator of program & player development.

2015-16 STANDINGS

Miami finished in fifth place in the ACC last season, one spot above where it was picked in the preseason poll by both the Blue Ribbon Panel and the ACC Coaches. It marked the sixth straight year the Hurricanes went at least .500 in ACC play and ended the season top eight of the standings.

1.	Notre Dame	16-0
2.	Louisville	15-1
3.	Syracuse	13-3
4.	Florida State	13-3
5.	Miami	10-6
6.	NC State	10-6
7.	Georgia Tech	8-8
8.	Duke	8-8
9.	Virginia	6-10
10.	Wake Forest	6-10
11.	Virginia Tech	5-11
12.	Pittsburgh	4-12
13.	North Carolina	4-12
14.	Boston College	2-14
15.	Clemson	0-16

ACC PRESEASON POLL

Miami was picked to finish fifth in the ACC this year by the Blue Ribbon Panel and the ACC Coaches. It is the highest the team has been tabbed since 2011-12, when it was chosen in the top spot and went on to finish second. Below are the preseason polls from both outlets, with the number of points and first place votes received.

#	BRP	COACH
1.	ND (795, 44)	ND (221, 13)
2.	UL (758, 8)	UL (209, 1)
3.	FS (674, 2)	FS (194, 1)
4.	SU (646)	SU (178)
5.	UM (584)	UM (162)
6.	DU (516)	DU (144)
7.	ST (479)	ST (132)
8.	NC (415)	GT (110)
9.	GT (376)	NC (108)
10.	VA (296)	VA (85)
11.	WF (264)	WF (74)
12.	VT (224)	VT (72)
13.	UP (209)	BC (48)
14.	BC (176)	UP (47)
15.	CU (68)	CU (16)

MONEY MOT

Adrienne Motley was one of three players to finish 2015-16 in the top 10 in the ACC in PPG (15.7, sixth), 3P% (36.5, ninth) and FT% (76.7, 10th). In 2014-15, she was the lone player in the ACC top 15 in PPG, 3P%, FT% and FG%.

WELCOME TO THE U

Miami's 2017 signing class is one of the best in program history and includes five highly-touted prospects. The group is ranked as a top-17 class by both ProspectsNation.com and espnW HoopGurlz. Three of Miami's signees are four-star, top-90 recruits according to both outlets, while all of them are four-star, top-125 players on at least one site.

- ~ Endia Banks, 5-9, Guard, Duluth, Ga. ProspectsNation: 4 stars, No. 53 . . . espnW: 3 stars, unranked
- ~ Mykea Gray, 5-6, Guard, Upper Marlboro, Md. ProspectsNation: 4 stars, No. 60 . . . espnW: 4 stars, No. 70
- ~ Kelsey Marshall, 5-9, Guard, Davie, Fla. ProspectsNation: 4 stars, No. 90 . . . espnW: 4 stars, No. 81
- ~ Taylor Mason, 5-9, Guard, Decatur, Ga. ProspectsNation: 4 stars, No. 82 . . . espnW: 4 stars, No. 66
- ~ Rebecca Ripley, 6-0, Wing/Forward, Stratham, N.H. ProspectsNation: 4 stars, No. 125 . . . espnW: 3 stars, unranked ACC top 15 in PPG, 3P%, FT% and FG%.

QUICK FACTS

UNIVERSITY INFORMATION Coral Gables, Fla. Location **Enrollment** 16.818 Founded 1925 Nickname Hurricanes Colors Orange (PMS 1665), Green (PMS 3435) and White President Dr. Julio Frenk **Director of Athletics** Blake James Conference Atlantic Coast Conference Arena / Capacity Watsco Center / 7,972 **Ticket Office Phone** 1-800-GO-CANES

COACHING STAFF

Press Row

Katie Meier (Duke, 1989 [B.A.], 1990 [M.A.]) **Head Coach** Record at Miami 226-150 (12th season) **Career Record** 302-195 (16th season) **Assistant Coach** Octavia Blue (Miami '98, fifth season) **Assistant Coach** Tia Jackson (Iowa '95, second season) **Assistant Coach** Fitzroy Anthony (Palm Beach Atlantic '08, second season) **Director of Ops / Coordinator of Recruiting** Lonnette Hall (Cal State Northridge '94, 10th season) **Director of Ops & Special Projects** Margie Gill (Florida '03, third season) **Special Assistant** Sarah Smoak (Lynchburg '06, second season) **Coordinator of Video Services** Michael Whalen (Ohio State '16, first season) Coordinator of Program & Player Development Michaela Mabrey (Notre Dame '16, first season) Natalie Fontela (Miami '13, second season) **Athletic Trainer Strength & Conditioning Coach** Tyler Farwell (Illinois State '10, second season)

PROGRAM INFORMATION

First Year of Basketball	1972-73				
All-Time Record	732-524 (.583)				
All-Time ACC Record				91-10	03 (.469)
NCAA Tournament Appeara	nces	11 (1989, '92, '9	93, '98, 2003,	, '04, '11, '12, '13	3, '15, '16)
Last NCAA Tournament Opp	onent	South Dakot	ta State, 2016	(L, 74-71, Firs	t Round)
WNIT Appearances			Six (1990,	'99, 2002, '06	5, '10, '14)
Last WNIT Opponent			Stetson, 2014	(L, 70-63, Firs	t Round)
2015-16 Overall Record					24-9
Home / Away / Neutral				13-3 /	8-3 / 3-3
ACC Record / Finish				1	0-6 / 5th
Letter Winners Returning / I	Lost				10 / 1
Starters Returning / Lost					4 /1
Newcomers					4
RETURNING STARTERS	CL	POS	PPG	RPG	APG
Erykah Davenport	Jr.	F/C	6.2	5.2	0.4
Keyona Hayes	RSr.	F	9.1	5.5	1.5
Adrienne Motley	Sr.	G	15.7	3.6	2.5
Jessica Thomas	Sr.	G	11.7	3.7	3.6
KEY LOSSES		POS	PPG	RPG	APG
Michelle Woods (graduation)		G	6.5	3.6	3.1
RETURNING NUMBERS		AVG		PCT	
Points		64.2		.908	
Rebounds		36.1		.908	
Assists		12.5		.804	
Blocks		3.1		.904	
Steals		8.4		.866	
Starts		132 of 165	,	.800	
NEWCOMERS		POS	HT	CL	
Shaneese Bailey		G/F	5-9	RJr.	
Serena-Lynn Geldof		C	6-6	Fr.	
Sarah Mortensen		G/F	6-1	Fr.	
Neydja Petithomme		G	5-8	Jr.	

SEVEN STRAIGHT POSTSEASON BERTHS

Miami has now made the postseason in each of the last seven years, more than doubling the program's prior top streak of three. Below are the results from each of those tournaments, as well as the team's final record each season.

2009-10: WNIT Finals (22-14, 4-10 ACC)

2010-11: NCAA Tournament Second Round (28-5, 12-2 ACC) **2011-12:** NCAA Tournament Second Round (26-6, 14-2 ACC)

2012-13: NCAA Tournament First Round (21-11, 11-7 ACC)

2013-14: WNIT First Round (16-15, 8-8 ACC)

2014-15: NCAA Tournament Second Round (20-13, 8-8 ACC) **2015-16:** NCAA Tournament First Round (24-9, 10-6 ACC)

THE LAST TIME IT HAPPENED...

TEAM SCORING

 Miami scored 100+ points
 100 vs. North Carolina (1/26/17)

 An opponent scored 100+ points
 111 by [1/1] Maryland (1/10/07)

 Miami scored 90-99 points
 94 at [9/10] Ohio State (12/1/16)

 An opponent scored 90-99 points
 90 by [3/3] Notre Dame (2/14/16)

 Miami scored 80-89 points
 81 vs. Clemson (2/12/17)

 An opponent scored 80-89 points
 83 by [13/14] Duke (2/19/17)

MARGIN OF VICTORY

 Miami won by 50+ points
 51 vs. Illinois State (11/28/14)

 An opponent won by 50+ points
 58 by [1/1] Maryland (1/10/07)

 Miami won by 40-49 points
 40 vs. Coppin State (12/19/16)

 An opponent won by 40-49 points
 40 by [5/5] Maryland (1/31/08)

 Miami won by 30-39 points
 32 at Pittsburgh (1/2/17)

 An opponent won by 30-39 points
 33 by [RV/24] Syracuse (1/22/17)

OVERTIME

305-284-2111

Miami won in overtime 94-89 (OT) at [9/10] Ohio State (12/1/16)

Miami lost in overtime 72-67 (OT) vs. Florida State (3/6/14)

RANKINGS

Miami defeated a ranked opponent 82-75 vs. [15/16] Virginia Tech (1/11/17) Miami lost to a ranked opponent 83-70 at [13/14] Duke (2/19/17) 82-75 vs. [15/16] Virginia Tech (1/11/17) Miami defeated a top 11-15 opponent Miami lost to a top 11-15 opponent 83-70 at [13/14] Duke (2/19/17) Miami defeated a top 6-10 opponent 94-89 (OT) at [9/10] Ohio State (12/1/16) 63-59 at [9/8] Louisville (1/15/17) Miami lost to a top 6-10 opponent 78-63 vs. [4/4] Notre Dame (1/8/15) Miami defeated a top 5 opponent Miami lost to a top 5 opponent 80-71 at [5/5] Florida State (2/6/17)

POINT:

A UM player scored 40+ points
An opponent scored 40+ points
A UM player scored 30-39 points
A UM player scored 30-39 points
An opponent scored 30-39 points
An opponent scored 30-39 points
Ty Marshall of Georgia Tech (2/24/13)

REBOUNDS

A UM player had 20+ rebounds
An opponent had 20+ rebounds
A UM player had 15-19 rebounds
An opponent 15-19 rebounds

Assists

A UM player had 10+ assists 10 by Riquna Williams at Cornell (12/21/09) An opponent had 10+ assists 11 by Emily Pollock of Austin Peay (11/28/08)

Steals

Facebook

Mailing Address

A UM player had 5+ steals 5 by Erykah Davenport vs. Clemson (2/12/17) An opponent had 5+ steals 5 by Kyley Simmons of Illinois (12/2/15)

BLOCKED SHOTS

A UM player had 5+ blocks 5 by Erykah Davenport at Loyola Chicago (11/21/15) An opponent had 5+ blocks 6 by Brianna Turner of Notre Dame (2/14/16)

ATHLETICS COMMUNICATIONS

Assistant Director of Communications (Women's Basketball Primary) Alex Schwartz Phone C: 609-802-3674 / O: 305-284-3249 **Fmail** alexschwartz@miami.edu Twitter @AlexJSchwartz Communications Assistant (Women's Basketball Secondary) Kevin Ivany Phone / Email C: 848-480-3783 / ksi9@miami.edu Athletics Website HurricaneSports.com Twitter @CanesWBB | @MiamiHurricanes **Coach Meier Twitter** @CoachKatieMeier Instagram @CanesWBB | @Miami Hurricanes

@CANESWBB GAME 27

/CanesWBB | /MiamiHurricanes

5821 San Amaro Drive, Coral Gables, FL 3314



Miami Combined Team Statistics (2015-16 Final) All games

RECORD:	OVERALL	HOME	AWAY	NEUTRAL
ALL GAMES	24-9	13-3	8-3	3-3
CONFERENCE	10-6	5-3	5-3	0-0
NON-CONFERENCE	14-3	8-0	3-0	3-3

					Total		3-Poir	nt	F-Thro	W		Rebou	ınds									
##	Player	gp-gs	min	avg	fg-fga	fg%	3fg-fga	3fg%	ft-fta	ft%	off	def	tot	avg	pf	dq	а	to	blk	stl	pts	avg
23	Adrienne Motley	33-33	1001	30.3	191-440	.434	58-159	.365	79-103	.767	56	63	119	3.6	53	0	84	51	2	53	519	15.7
03	Jessica Thomas	33-33	1044	31.6	139-363	.383	64-181	.354	45-73	.616	12	110	122	3.7	54	1	120	62	6	50	387	11.7
20	Keyona Hayes	33-31	792	24.0	130-243	.535	6-18	.333	35-52	.673	65	118	183	5.5	67	0	51	57	10	42	301	9.1
21	Emese Hof	33-12	631	19.1	117-216	.542	0-1	.000	50-81	.617	73	107	180	5.5	88	1	24	57	42	25	284	8.6
10	Michelle Woods	33-33	847	25.7	75-233	.322	30-117	.256	34-43	.791	22	98	120	3.6	78	1	101	76	11	43	214	6.5
30	Erykah Davenport	33-21	591	17.9	83-162	.512	0-1	.000	37-72	.514	53	119	172	5.2	80	3	14	53	25	31	203	6.2
01	Laura Cornelius	33-0	738	22.4	66-167	.395	47-111	.423	8-10	.800	14	53	67	2.0	55	1	84	56	1	23	187	5.7
00	Keyanna Harris	32-0	361	11.3	33-87	.379	1-18	.056	26-39	.667	25	37	62	1.9	45	0	19	27	7	22	93	2.9
05	Nigia Greene	16-0	164	10.3	16-56	.286	11-38	.289	3-6	.500	1	9	10	0.6	3	0	6	7	0	9	46	2.9
25	Khaila Prather	33-2	351	10.6	24-67	.358	0-0	.000	14-35	.400	38	50	88	2.7	48	0	5	40	9	16	62	1.9
22	Zada Williams	21-0	105	5.0	16-33	.485	0-0	.000	6-16	.375	16	18	34	1.6	14	0	6	5	1	7	38	1.8
	Team										85	68	153					23				
	Total	33	6625		890-2067	.431	217-644	.337	337-530	.636	460	850	1310	39.7	585	7	514	514	114	321	2334	70.7
	Opponents	33	6625		734-1910	.384	159-503	.316	376-572	.657	416	819	1235	37.4	540	-	381	624	110	239	2003	60.7

TEAM STATISTICS	UM	OPP	Date	Opponent		Score	Att.
SCORING	2334	2003	11/13/15	WRIGHT STATE	W	80-67	4034
Points per game	70.7	60.7	11/15/15	BETHUNE-COOKMAN	W	55-47	718
Scoring margin	+10.0	-	11/17/15	at Old Dominion	W	61-35	2576
FIELD GOALS-ATT	890-2067	734-1910	11/21/15	at Loyola Chicago	W	77-50	221
Field goal pct	.431	.384	11/23/15	at Charlotte	W	77-70	720
3 POINT FG-ATT	217-644	159-503	% 11/27/15	MILWAUKEE	W	77-38	631
3-point FG pct	.337	.316	% 11/29/15	LA SALLE	W	86-58	570
3-pt FG made per game	6.6	4.8	^ 12/02/15	ILLINOIS	W	73-64	910
FREE THROWS-ATT	337-530	376-572	12/04/15	COPPIN STATE	W	78-59	616
Free throw pct	.636	.657	12/06/15	UMASS LOWELL	W	84-53	556
F-Throws made per game	10.2	11.4	@ 12/19/15	vs #4/4 Baylor	L	81-88	1789
REBOUNDS	1310	1235	@ 12/20/15	vs Indiana	W	89-75	1367
Rebounds per game	39.7	37.4	12/22/15	FIU	W	83-55	650
Rebounding margin	+2.3	-	* 12/30/15	NC STATE	W	73-44	857
ASSISTS	514	381	* 01/03/16	at Virginia	L	56-76	3656
Assists per game	15.6	11.5	* 01/07/16	PITTSBURGH	W	79-55	629
TURNOVERS	514	624	* 01/10/16	at Clemson	W	83-49	733
Turnovers per game	15.6	18.9	* 01/14/16	WAKE FOREST	W	71-60	606
Turnover margin	+3.3	-	* 01/17/16	at North Carolina	W	76-61	2761
Assist/turnover ratio	1.0	0.6	* 01/24/16	#14/13 FLORIDA STATE	L	58-69	2313
STEALS	321	239	* 01/28/16	at Virginia Tech	W	57-45	1447
Steals per game	9.7	7.2	* 02/01/16	SYRACUSE	L	51-57	745
BLOCKS	114	110	* 02/04/16	at Boston College	W	67-62	406
Blocks per game	3.5	3.3	* 02/07/16	DUKE	W	61-53	1293
ATTENDANCE	18686	56550	* 02/11/16	at Georgia Tech	W	58-55	975
Home games-Avg/Game	16-1168	11-2417	* 02/14/16	at #3/3 Notre Dame	L	69-90	9149
Neutral site-Avg/Game	-	6-4994	* 02/21/16	VIRGINIA TECH	Wot	67-56	2180
			* 02/25/16	#10/10 LOUISVILLE	L	51-79	1378
Score by Periods 1st	2nd 3rd 4t		* 02/28/16	at #12/12 Florida State	L	67-70	3945
Miami 552	582 587 59		+ 03/03/16	vs Pittsburgh	W	77-55	8790
Opponents 496	473 527 50	1 6 2003	+ 03/04/16	vs #14/10 Florida State	W	74-56	8548
			+ 03/05/16	vs #2/3 Notre Dame	L	67-78	6361
			00110110	0 " 5 " 4 " 4 "		_, _,	0.400

^{* =} Conference game

! 03/19/16

vs South Dakota State

71-74

3106

^{% =} Miami Thanksgiving Classic (Coral Gables, Fla.)
^ = Big Ten/ACC Challenge
@ = Florida Sunshine Classic (Winter Park, Fla.)

^{+ =} ACC Tournament (Greensboro, N.C.)

^{! =} NCAA Tournament (Stanford, Calif.)



HEAD COACH KATIE MEIER

12TH SEASON | DUKE, 1989 (B.A.) | DUKE, 1990 (M.A.)

Hometown: Wheaton, III. | Head Coach: Charlotte, 2001-05 | Miami, 2005-present

MEIER'S CAREER

Assistant Coach

1993-94 UNC Asheville 1994-99 Tulane Associate Head Coach

1999-2001 Tulane

Head Coach

2001-05 Charlotte 2005-pres. Miami

EDUCATION

Wheaton Central High School, 1985 Duke University, 1989 B.A. English (Literature) Duke University, 1990 M.A. English (Teaching English)

NCAA APPEARANCES

2003 - Charlotte

2011 - Miami

2012 - Miami

2013 - Miami

2015 - Miami

2016 - Miami

WNIT APPEARANCES

2004 - Charlotte

2005 - Charlotte 2006 - Miami

2010 - Miami

2014 - Miami

PLAYING CAREER

Wheaton Central High School, 1981-85 Duke University, 1985-90 BBC Mini-Flat Waregem (Belgium), 1990-93

MISCELLANEOUS

ACC Rookie of the Year, 1986
GTE Academic All-American, 1988
First Team All-ACC, 1990
Kodak/WBCA District All-American, 1990
Duke Hall of Honor Inductee, 2002
C-USA Coach of the Year, 2003
WBCA Region 4 Coach of the Year, 2003
ACC Tournament Legend, 2006
ACC Coach of the Year, 2011
WBCA Region 2 Coach of the Year, 2011
AP National Coach of the Year, 2011
USA Basketball Coach of the Year, 2013

PERSONAL

Hometown: Wheaton, III.

Katie Meier completed her 11th season as the head coach of the Hurricanes' women's basketball program in 2015-16. A well-known and respected figure in women's basketball, Meier has worked tirelessly to put her mark on Miami's program and to build a winning tradition.

In 2015-16, Meier guided her team to a seventh consecutive postseason, a fifth trip to the NCAA Tournament in the last six years, and a sixth 20-plus win season in the last seven years, all extending program records. The Hurricanes finished with a 24-9 record to tie for the fifth-most wins in a single campaign in program history.

In January 2014, Meier was named a co-recipient of the 2013 USA Basketball National Coach of the Year award after leading the USA U19 team to a gold medal and perfect 9-0 record at the 2013 FIBA U19 World Championship.

All of her hard work was rewarded after the 2010-11 season when she was named the Associated Press National Coach of the Year - sharing the award with Connecticut's Geno Auriemma and Stanford's Tara VanDerveer.

That season, Meier led the Hurricanes into the NCAA tournament for the first time since 2004 and their win over Gardner-Webb in the first round was the first tournament win for Miami since 1993. The Canes entered the 2010-11 season with high internal expectations, but were picked eighth in the Preseason ACC Poll after a season in which they were the No. 12 seed in the ACC Tournament.

However, the Hurricanes exceeded all of the outside expectations and, at one point, won 17 straight games. They were a perfect 20-0 inside the BankUnited Center and finished 12-2 in ACC play - earning their first regular season conference title since joining the league in 2004. As a reward, Meier was named the ACC Coach of the Year and later would be selected as the WBCA/RUSSELL ATHLETIC Region 2 Coach of the Year, as voted on by her peers.

Meier continued that success into the 2011-12 season, a year in which the Canes accomplished many firsts for the program. Miami defeated Maryland - the eventual ACC Tournament champ - twice during the regular season, the first when the Terrapins were ranked fifth in the nation. It was the first time in program history that the Hurricanes had defeated a top-five team. Later in the year, UM ascended to its highest ranking ever, also at No. 5.

The Hurricanes have proved to be formidable on the court in the BankUnited Center, as the 2011-12 season saw Miami go undefeated at home for the second consecutive season. Their 16-0 mark on the year pushed the Canes record home win streak to 40 straight games. Only Stanford ended the season with a longer active streak.

For her dedication to the University of Miami and the athletic department, Meier was signed to a two-year contract extension, securing the Wheaton, Ill., native through the 2017-18 season. Prior to the 2014-15 season, Meier received another extension, through the 2020-21 campaign, and donated \$75,000 back to the school to go towards women's athletics as well as challenged to community to contribute too.

Five people who have been assistants for Meier during her head coaching career have gone on to earn Division I head coaching positions: Lynn Bria (Stetson), Amanda Butler (Florida), Darrick Gibbs (North Florida), Carolyn Kieger (Marquette) and Stephanie McCormick (Western Carolina). Additionally, 17 of Meier's players at Miami have signed professional contracts after their college careers.

Through the 2015-16 season, Meier has a career record of 283-188, including a 207-143 mark at Miami.

A New Era

Hired April 19, 2005, Meier was appointed by then-Miami AD Paul Dee in front of national and local media, fans, alumni and support staff, signifying the beginning of a new era.

Following an unprecedented career as one of the greatest athletes to ever play in the Atlantic Coast Conference, Meier quickly established herself in the coaching ranks. Following an impressive four-year tenure as the head coach at Charlotte where she helped bring the 49er program into national prominence, Meier made it clear

School	Years	Overall	Conference
Charlotte	2001-05	76-45	36-20
Miami	2005-pres.	226-150	87-93
Overall	16	302-195	123-113

that her goal was to make Miami one of the premier women's basketball programs in the country.

Creating a Winning Program

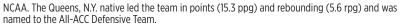
In her first season, Meier wasted little time in making the first steps towards those goals. After receiving little attention in the ACC preseason polls, the Hurricanes posted an impressive overall record of 17-13. They fought through a conference that would send nine teams to the postseason, including three to the NCAA Final Four. Miami finished with a sixth-place, 6-8 record in ACC play en route to earning a berth into the second round of the 2006 Women's National Invitation Tournament.

During the season, Miami posted wins over ranked teams such as No. 25 Mississippi, No. 21 Boston College and No. 25 Virginia Tech, and nearly knocked off then-No. 1 Duke in double overtime. The Hurricanes also recorded wins over two eventual conference champions in Hartford (America East) and Oakland (Mid-Continent). Under Meier's direction, in 2005-06, standout Tamara James produced one of the greatest seasons ever seen by a UM player, becoming the Miami's all-time leading scorer. James was selected with the eighth overall pick in the 2006 WNBA Draft by the Washington Mystics.

In Meier's second season in 2006-07, the Hurricanes got off to a strong start, winning seven of their first eight games-including a 79-70 win over Indiana to claim the UM Thanksgiving Tournament title. On Dec. 1, Meier picked up her 100th career victory as the Hurricanes defeated Jackson State, 77-50. However, with only eight healthy players to call upon by the start of the ACC schedule, Miami faced challenge after challenge competing in a league that ranked among the top-three strongest women's basketball conferences nationally and produced two of the NCAA Tournament's four No. 1 seeds in 2006-07.

Renee Taylor emerged as the ACC's leading scorer--upholding Miami's streak of producing the league's leading scorer in all three years it had been a member. The All-ACC Second Team selection set school records in single-game scoring with 42 points at Houston and becoming the 19th Hurricane to score at least 1,000 points--and just the sixth to do so in her first two seasons. In addition, transfer Maurita Reid emerged as a defensive threat, tying the school record with 10 steals versus Wake Forest and finishing among the ACC's leaders and NCAA's top 10 in steals per game.

The 2007-08 season, Meier's third with the Hurricanes, saw Maurita Reid continue her rise among the ACC elite. The senior was nothing short of impressive shooting beyond the arc and picking opponent's pockets. She hit four or more 3-pointers on 10 different occasions and finished the season with 110 steals, good for second in the conference and fifth in the



With the No. 21-ranked incoming recruiting class, Meier and the Hurricanes saw significant improvement during the 2008-09 season. The freshman class was highlighted by McDonald's All-American Shenise Johnson - out of Henrietta, N.Y. - and Riquna Williams - from nearby Pahokee, Fla.

Johnson lived up to the hype, as she was the team leader on the season in points, rebounds, assists and steals. Under Meier's guidance, Johnson was named the ACC Rookie of the Week on three occasions and was named to the ACC All-Freshmen team as well as ACC Honorable Mention. The versatile guard/forward also led the U19 USA team to a gold medal finish in the 2009 World Championships in Bangkok. Thailand.

The 2009-10 season was one of the most successful in program history. Under Meier's vision, the Hurricanes advanced to the WNIT Championship game. Miami posted a 22-14 overall record - the first 20-win campaign since the 2002-03 season and just the eighth all-time in history.

In her sophomore season, Johnson was joined by a healthy Riquna Williams and the duo racked up accolades throughout the season. Johnson was named first team All-ACC, while Williams garnered second-team honors. The tandem led Miami to a 5-1 WNIT record - the deepest postseason run in team history - with both earning all-tournament honors along the way.

Following the 2009-10 campaign, then-Miami AD Kirby Hocutt announced that Meier signed a contract extension through 2015.

"We are excited about the tremendous progress our women's basketball team achieved this past season," said Hocutt. "Coach Meier continues to assemble a special group of talented young women at the University of Miami and we look forward to the future success of our program."

Miami's success proved to be immediate, as it earned a conference regular season title in 2010-11 and returned to the NCAA Tournament for the first time in seven seasons.

Johnson and Williams proved to be the All-America candidates that they were expect to come. In fact, Johnson was named to four different All-America squads, including the prestigious WBCA/ State Farm Coaches' All-America Team. She also earned AP, USBWA and Full Court Press honors and became the second player in program history to be named the conference player of the year

(Frances Savage - BIG EAST - 1992). Johnson also garnered All-ACC Defensive Team honors for the second straight season and was named to the ACC Tournament Team. Williams, along with Johnson, was named first team All-ACC and was the conference scoring champion, pouring in 21.7 points per game.

The duo combined for seven ACC Player of the Week accolades on the season as Williams took home the award on four occasions. No other team in the league was recognized more than twice for the weekly honor.

The season also saw the emergence of sophomore forward Morgan Stroman. The 6-foot-1, 2009 McDonald's All-American matched Johnson for the team lead with 11 double-doubles on the season, as she scored 13.6 points and grabbed 8.2 rebounds per game. For her efforts she was named third team All-ACC.

Miami's success continued into the 2011-12 season. The Canes finished second in the conference standings with a record of 14-2 and were 26-6 overall. UM also defeated the eventual conference tournament champion - Maryland - both times they played in the regular season.

Seniors Shenise Johnson and Riquna Williams continued to live up to the hype of being the nation's top backcourt duo as they were second and third in the league in scoring and each were again named first team All-ACC. The accolade was the third straight honor for Johnson and the second for Williams. Johnson was also named to the All-ACC Defensive Team for the third consecutive season. Johnson earned a place on five different All-America teams, including the WBCA squad for the second straight year. Williams earned AP All-America third team recognition in her final collegiate campaign as well.

Unfortunately, Morgan Stroman suffered a season-ending injury midway through the conference schedule, leaving a seemingly insurmountable void in the lineup. However, junior guard Stefanie Yderstrom stepped up to the occasion. The native of Sweden ended the season with more 3-pointers than any other player in the league as was rewarded with a Third Team All-ACC selection.

Miami once again advanced to the NCAA Tournament as a No. 3 seed. The Canes traveled to Spokane, Wash., and defeated the No. 14 seed, Idaho State in the first round, but fell to host Gonzaga in the second.

The Hurricanes went to a school record third straight NCAA Tournament in 2012-13, earning a No. 8 seed. Miami dropped its first round contest to ninth-seeded lowa, the host school, but picked up two top-10 wins during the season. Meier's Hurricanes defeated No. 6/7 Penn State and knocked off No. 5/4 Duke on senior day, marking the first win over a team in the top four of either poll in program history and the school's first win over the Blue Devils, who went 20-1 against ACC opponents that season, including winning the ACC Tournament. Stroman averaged 12.9 points and 8.8 rebounds, while Yderstrom posted 11.7 points per game, and both received First Team All-ACC honors.

After reaching the WNIT in 2014, Meier guided the Hurricanes back to the NCAA Tournament in 2015 and the 11th-seeded Hurricanes defeated No. 6 seed Washington in the first round, before dropping their second round matchup against third-seeded lowa, the host school. The victory over the Huskies made Meier the first coach in program history to win an NCAA Tournament game in three different years.

Earlier in the 2014-15 season, Meier also led the Hurricanes to the program's first win over a team in the top four of the AP Poll. They defeated No. 4/4 Notre Dame, 78-63, the Fighting Irish's only loss in their first two years in the ACC. Sophomore guard Adrienne Motley scored 32 points in the game and went on to be named First Team All-ACC by both the Blue Ribbon Panel and the ACC Coaches after averaging 16.9 points on 49.2 percent shooting. Meier also earned her 250th career win during the season.

In 2015-16, Meier led Miami to a 24-9 record to tie for the fifth most wins in a season in program history. The Hurricanes defeated No. 14/10 Florida State, 74-56, to reach the ACC Tournament semifinals for the second time. Miami received a No. 5 seed the NCAA Tournament and made its fifth appearance in the field in the past six years.

The 2015-16 campaign also saw the Hurricanes beat both Duke and North Carolina in the same year for the first time. The victory at North Carolina was good for the 200th of Meier's tenure at Miami. Adrienne Motley was also tabbed as a consensus First Team All-ACC honoree for the second straight year, in addition to garnering WBCA All-America Team Honorable Mention recognition.

Establishing Her Legacy as a Player

Meier's success as a coach is a direct reflection of her playing career as a standout at Duke University. A four-year letter winner for the Blue Devils under head coach Debbie Leonard from 1986-90, Meier's name is scattered throughout the Duke record books.

She currently ranks among the school's all-time career leaders in scoring average (16.2 points per game), steals (232), free throws made (447) and free throws attempted (624). She is also listed among Duke's leaders in career points (1,761), field goals made (653), field goals attempted (1,283), assists (409) and rebounding average (6.1 rebounds per game). Meier wasted no time making her mark at Duke, earning ACC Rookie of the Year and Basketball Yearbook Freshman All-America honors in 1986. Meier injured her knee in 1988

during her junior season and ultimately missed the entire 1988-89 campaign while recovering.

Meier returned to Duke for her senior season in 1990 without missing a beat, earning Kodak/WBCA District 2 All-America and All-ACC first team accolades while being named the Blue Devils' most valuable player.

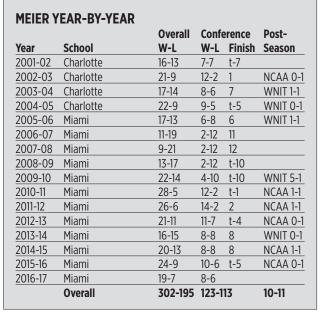
In 2002, Meier was honored by Duke for her efforts as a player when she was named to the inaugural induction class in the Blue Devils' Hall of Honor. That same year Meier was named to the Atlantic Coast Conference's 50th Anniversary Team. In 2006, she was once again honored by the conference when she was named one of 12 ACC Tournament Legends at the 2006 ACC Women's Basketball Tournament.

Meier's success on the court was only outdone by her accomplishments in the classroom. She was named to the Dean's List from 1986-88. In 1988 she also earned GTE Academic All-America Second Team honors.

After receiving a bachelor's degree in English literature with cum laude honors in 1989, Meier went on to earn a master's degree in teaching English from Duke in 1990.

Following her career at Duke, Meier moved overseas to play three seasons with BBC Mini-Flat Waregem in Belgium from 1990-93. There, she helped lead her team to three First Division regular season titles and one Belgian Cup Championship. While in Belgium, Meier also spent time teaching classes of conversational English while coaching teams of 15- to 17-year-olds.

A native of Wheaton, Ill., Meier graduated from Wheaton Central High School in 1985 and in October 2009 was inducted into her high school's athletic hall of fame.





SHANEESE BAILEY

REDSHIRT JUNIOR | GUARD/FORWARD | 5-9

Callahan, Fla. | Florida Atlantic | University Christian School

- Earned the first start of her Miami career against North Carolina (1/26/17) and set a new season high in points (17), matching her total from the prior 12 games, as well as in rebounds (six), field goals made (seven) and minutes (24)
- One of four Floridians from the Orlando area and above to play for Katie Meier at Miami
- Had the highest single-game rebounding total at Florida Atlantic in of both her seasons there (15 as a freshman, 17 as a sophomore)
- Listed by Katie Meier as possibly the most athletic player she has ever coached
- Explosive, can make plays in the air and a versatile defender

As a Junior (2015-16): Transferred from Florida Atlantic University Sat out season due to NCAA transfer rules

As a Sophomore at Florida Atlantic (2014-15): First Team All-C-USA ... C-USA Co-Player of the Week (12/1/14)

Played in 29 of 30 games with 28 starts and scored in double figures 25 times, including 16 games in a row . Posted 15-plus points on 16 occasions and had a stretch of three straight games with 27-plus points ... Led the team in points per game (16.2), steals (34), field goal percentage (51.3), field goals made (175), free throws made (107) and

2016-17 Opposition at Kentucky vs. Albany Charlotte at St. John's Grambling State Texas Tech at Ohio State Old Dominion Loyola Chicago at FIU Coppin State Maine Florida State at Pittsburgh at NC State Notre Dame Virginia Tech at Louisville Boston College at Wake Forest at Florida State Virginia Clemson at Duke at Virginia Tech Georgia Tech

2014-15 (at Florida	Atlar	ntic)		
Opposition		R	<u>A</u>	0
at UCF	10	5	1	а
at Bethune-Cookman		7	0	а
Cleveland State	9	4	1	F
Western Illinois	6	1	0	a
NJIT	26	17	3	a
Northeastern	21	6	3	G
Webber International	17	3	2	R
at Colorado State	11	5	1	U
at Long Beach State	16	1	1	٧
vs. New Mexico State	12	12	0	a
UNC-Wilmington	12	3	2	ν
at FIU	29	4	1	а
UAB	29	11	0	E
Middle Tennessee	27	7	0	a
at Western Kentucky	14	9	1	R
at Marshall	16	5	1	F
FIU	25	4	0	a
Charlotte	10	6	1	a
Old Dominion	15	7	1	Ν
at UTEP	12	5	0	a
at UTSA	9	2	0	U
Louisiana Tech	24	3	2	a
Southern Miss	11	3	0	T
at North Texas	17	5	1	Ν
at Rice	-	-	-	a
Western Kentucky	19	4	3	S
Marshall	19	7	1	a
at UAB	13	3	2	a
at Middle Tennessee	5	2	0	U
vs. Louisiana Tech	19	3	1	ν

	at Offic State	4	- 1		
	Florida Memorial	15		1	
	at Western Illinois	0	1	0	
	at Cleveland State	6	4	0	
	Georgia Southern	6	6	1	
	Rhode Island	4	0	0	
	UCF	9	9	2	
	vs. Abilene Christian	5	1	1	
	at Texas Tech	0	4	0	
	vs. Jacksonville	0	0	0	
	at UNC-Wilmington	3	3	0	
	Bethune-Cookman	8	4	0	
	at East Carolina	0	1	0	
	Rice	11	5	0	
	FIU	5	3	2	
	at Old Dominion	9	4	0	
	at Louisiana Tech	0	0	0	
	North Texas	11	4	0	
	at FIU	14	10	1	
	UAB	4	2	0	
	at Tulsa	9	4	1	
	Tulane	2	0	0	
	Middle Tennessee	0	0	0	
	at Charlotte	4	1	0	
	Southern Miss	18	4	0	
	at Marshall	13	15	0	
	at UTSA	7	8	1	
	UTEP	2	2	1	
	vs. Marshall	11	7	2	
1					

2013-14 (at Florida Atlantic)

free throws attempted (138) ... Ranked second on Florida Atlantic in rebounds per game (5.3), 3-point field goal percentage (min. 13PA per game, 35.3) and free throw percentage (77.5), as well as third in offensive rebounds (42) ...

Finished fifth in Conference USA in field goal percentage, seventh in scoring and seventh in free throw percentage, one of just two players in the top seven of all three categories ... Set a career high with 37 minutes played in the season opener at UCF (11/14) and scored 10 points ... Tallied 16 points and seven rebounds in a victory at Bethune-Cookman (11/16) ... Posted a double-double with 26 points on 11-of-21 shooting and a career-high 17 rebounds, the most by an Owl all season, against NJIT (11/28), while setting a career high with three assists ... Scored 21 points and tied her career high with three assists in a win over Northeastern (11/29) ... Logged 17 points on 7-of-11 shooting in only 15 minutes in a victory over Webber International (12/6) ... Netted 16 points on 7-of-9 shooting against Long Beach State (12/19) and set a career high with five steals ... Recorded a double-double against New Mexico State (12/20) with 12 points and 12 rebounds ... Poured in a career-high 29 points on a career-best 12 made field goals (12-of-18) in a victory at FIU (1/4) ... Matched her career highs in minutes (37) and points (29) on 11-of-21 shooting in a win against UAB (1/8) and also had 11 rebounds for a double-double ... Tallied 27 points and seven rebounds against Middle Tennessee State (1/10) ... Logged 14 points and nine rebounds at Western Kentucky (1/15) ... Scored 16 points and shot 10-of-13 at the free throw line at Marshall (1/17) ... Had 25 points on 11-of-16 shooting to go along with four steals in only 18 minutes in a win over FIU (1/24) ... Netted 15 points on 7-of-11 shooting and had seven rebounds in just 18 minutes against Old Dominion (1/31) ... Recorded 24 points on 9-of-17 shooting against Louisiana Tech (2/12) ... Posted 17 points and shot 7-of-10 at the free throw line at North Texas (2/19) ... Tallied 19 points, seven rebounds and a career-high-tying three assists against Western Kentucky (2/26), while shooting 7-of-9 at the free throw line ... Had 19 points and seven rebounds in 34 minutes in a victory over Marshall (2/28) ... Scored 19 points in the C-USA Tournament opener against Louisiana Tech (3/11).

As a Freshman at Florida Atlantic (2013-14): C-USA Freshman of the Week (3/3/14)

Played in all 30 games with five starts and scored double digits seven times, including in three of the final five games of the season ... Finished second on the team in field goal percentage (48.6), third in offensive rebounds (50), fourth in rebounds per game (3.6), fourth in free throws attempted (64) and fifth in free throws made (41) ... Made her college debut at Akron (11/8), scoring two points in five minutes ... Poured in 15 points on 6-of-9 shooting in just 15 minutes in a win over Florida Memorial (11/16), also recording her first career blocked shot ... Logged nine points, nine rebounds and a season-high four steals in a double overtime victory against UCF (12/13) ... Scored eight points in her first career start, a win over Bethune-Cookman (1/2) ... Started and posted 11 points in a win against Rice (1/11) ... Tallied 11 points in only 13 minutes in a victory over North Texas (1/25) ... Recorded her first career double-double with 14 points on 7-of-13 shooting and 10 rebounds at FIU (2/1) ... Scored a season-high 18 points on 6-of-9 shooting in just 20 minutes against Southern Miss (2/22), while also tying her season high with four steals and making the first 3-pointer of her career ... Played a season-high 24 minutes and logged a double-double with 13 points and a season-best 15 rebounds, the highest total by an Owl all season, in a win at Marshall (2/26), while also shooting 7-of-10 at the free throw line, both season highs ... Netted 11 points and pulled down seven rebounds in the first round of the C-USA Tournament against Marshall (3/11).

Bailey Season / Career Highs

(Career includes two years at Florida Atlantic)

Season: 17, vs. North Carolina, 1/26/17 Career: 29, vs. UAB, 1/8/15

17, vs. North Carolina, 1/26/17

Rebounds

Season: 6, vs. North Carolina, 1/26/17 Career: 17, vs. NJIT, 11/28/14 6, vs. North Carolina, 1/26/17

Assists

Season: 2*, vs. North Carolina, 1/26/17 Career: 3*, vs. Western Kentucky, 2/26/15 2, vs. North Carolina, 1/26/17

Season: 2*, at Duke, 2/19/17

Career: 5, at Long Beach State, 12/19/14

2, at Duke, 2/19/17

Blocked Shots

Season: 1, at St. John's, 11/20/16 Career: 1*, at St. John's, 11/20/16

ACC: N/A
Field Goals Made

Season: 7. vs. North Carolina, 1/26/17

Career: 12, at FIU, 1/4/15

7, vs. North Carolina, 1/26/17

Field Goal Attempts

Season: 10, vs. North Carolina, 1/26/17 Career: 21*, vs. UAB, 1/8/15 10, vs. North Carolina, 1/26/17

Free Throws Made

Season: 4. at Florida State. 2/6/17 Career: 10, at Marshall, 1/17/15 4, at Florida State, 2/6/17

Free Throw Attempts

Season: 4*, vs. Virginia, 2/9/17 Career: 13, at Marshall, 1/17/15 4*, vs. Virginia, 2/9/17

3-Point Field Goals Made

Season: N/A

Career: 2, vs. UAB, 1/8/15

ACC: N/A
3-Point Field Goal Attempts

Season: 1*, vs. North Carolina, 1/26/17 Career: 4, vs. UAB, 1/8/15 ACC: 1*, vs. Clemson, 2/12/17

Minutes

Season: 24, vs. North Carolina, 1/26/17 Career: 37*, vs. UAB, 1/8/15 24, vs. North Carolina, 1/26/17

*Recorded more than once with most recent listed

High School: Graduated from University Christian School ... Ranked among the top 250 prospects in her class by Collegiate Girls Basketball Report ... Listed as a three-star recruit by espnW HoopGurlz ... Scored over 1,000 points in her career ... Selected to the FABC/Source Hoops 3A All-State Team as a senior ... Named to the Florida Times-Union All-First Coast First Team as a senior, the second team as a junior and the third team as a sophomore and freshman ... Helped team to a 44-8 record over her final two seasons and won the district title both years ... Attended West Nassau High School as a freshman and led the 3A state classification in scoring ... Lettered in track and field all four years of high school and finished fourth in the 2A state high jump finals as a sophomore ... Earned a letter in volleyball as a freshman ... Member of the National Honor Society.

Personal: Full name is Shaneese Renae Bailey ... First name is pronounced Shuh-NEESE ... Born Sept. 15, 1994 ... Parents are Ken and Alma Bailey ... Mother is a physical education teacher ... Has an older sister, Shayla, and an older brother, Shannon ... Cousin of former NFL players Champ Bailey, a 12-time Pro Bowl selection, and Boss Bailey ... Majoring in communication studies ... Favorite athlete is Kobe Bryant because he will do whatever it takes to win ... Best sports memory is signing with Miami ... Chose Miami because of its atmosphere of both family and competition on the court and in the classroom ... Committed to Miami over Auburn, St. John's, USF and Temple.

CAREE	R ST	ATIS	TICS		Tota			3-Pc	oint		Free	Throw	s		Rebo	unds								Scor	ing
Year	GP	GS	Min	Avg	FG	FGA	Pct	FG	FGA	Pct	FT	FTA	Pct	Off	Def	Tot	Avg	PF	FO	Ast	TO	Blk	Stl	Pts	Avg
2013-14*	30	5	421	14.0	70	144	.486	1	12	.083	41	64	.640	50	59	109	3.6	72	2	15	27	2	37	182	6.1
2014-15*	29	28	730	25.2	175	341	.513	12	34	.353	107	138	.775	42	112	154	5.3	80	2	29	59	1	34	469	16.2
2015-16	DNI)																							
2016-17	26	2	265	10.2	29	69	.420	0	9	.000	27	33	.818	18	29	47	1.8	43	1	10	31	1	14	85	3.3
TOTAL	85	35	1416	16.7	274	554	.495	13	55	.236	175	235	.745	110	201	310	3.6	135	5	54	117	4	85	736	8.7
* - at Flo	rida A	tlant	ic Univ	ersity																					



LAURA CORNELIUS

SOPHOMORE | GUARD | 5-8

Groningen, Netherlands | Caland Lyceum

- In her first 45 games at Miami, recorded three of the 18 occurrences in program history of a player making at least six 3-pointers
- Has twice shot 6-of-6 from 3-point range, something no other Hurricane has done even once, doing so against NC State (12/30/15) in her firstcareer ACC game and at Pittsburgh (1/2/17)
- Missed Miami's game at St. John's (11/20/16) due her to participation in the 2017 FIBA EuroBasket Qualifiers with the Dutch National Team and then did not play in the next game versus Grambling State (11/25/16) as a coach's decision
- Upon returning to the court after not playing in back-to-back games, scored a then-career-high 22 points versus Texas Tech and shot 6-of-10 from 3-point range, marking her second-career outing with six made
- Verbally committed to Gonzaga as a class of 2014 prospect, but reopened her recruitment after a right knee injury
- True court leader who excels in the pick and roll game and possesses both elite court vision and basketball IQ

As a Sophomore (2016-17): Miami Thanksgiving Tournament All-Tournament Team

As a Freshman (2015-16): Played in all 33 games, logging double-digit points in six of them ... Led the team in 3-point percentage (42.3) and finished third in 3-pointers made (47) ... Also tied for third on the team in assists (2.5) and ranked fifth in minutes (22.4) ... Posted the third-best 3-point percentage in a single season in program history ... Tied the school

record with four 3-pointers made in an NCAA Tournament game ... Became the first Hurricane to make six 3-pointers in a game without a miss and was the eighth (16th occurrence) with at least a half-dozen 3-pointers in a contest ... Finished third in the ACC in 3-point percentage and also ranked third in conference-only games with a 43.6 percent clip ... Ranked fourth among ACC freshmen in assists ... One of two ACC players to make six 3-pointers in game without a miss and the only one to do so in an ACC contest ... Made her Hurricane debut against Wright State (11/13), finishing with six points and four assists in 24 minutes ... Scored eight points and dished out a game-high five assists at Old Dominion (11/17) ... Logged her first double-digit scoring game with 10 points against Milwaukee (11/27), shooting 4-of-4 from the floor and 2-of-2 at the stripe ... Tallied a co-game-high five assists to go along with two assists, her first-career multi-steal game, versus UMass Lowell (12/6) ... Scored 12 points in win over Indiana (12/20) ... In the first ACC game of her career, shot 6-of-6 from 3-point range and 2-of-2 at the line to tally a season-high 20 points in the victory against NC State (12/30) ... Posted five assists and a season-high three steals versus Pittsburgh (1/7) ... Poured in 17 points and shot 5-of-8 from 3-point range at Clemson (1/10) ... Filled the stat sheet in Miami's win at North Carolina (1/17), tallying 13 points, a team-best eight rebounds and a season- and game-high seven assists in a season-high 34 minutes ... Registered co-game-high five assists versus No. 10/10 Louisville (2/25) ... Scored 18 points on 7-of-11 shooting from the floor, including 4-of-6 from beyond the arc, in the NCAA Tournament against South Dakota State (3/19).

High School/Prior to Miami: Graduated from Caland Lyceum ... Played for CTO Amsterdam in Women's First Division in the Netherlands ... Averaged 15.8 points, 6.1 rebounds, 3.3 assists and 2.7 steals per game in 2013-14 ... Listed by ProspectsNation.com as a five-star prospect and the third-best international prospect in her class, including the top point guard ... Named to the Women's First Division All-Star Team in 2014 and helped her team reach the playoff semifinals ... Set the CTO Amsterdam career records for points, assists and steals, as well as ranked third in rebounds ... Named the Rookie of the Year in the Dutch Eredivisie in 2012-13 after posting 12.0 points, 4.3 rebounds, 4.0 assists and 1.6 steals per game ...

Helped her team advance to the playoff semifinals that season ... Recorded 6.7 points, 3.3 rebounds, 2.8 assists and 1.0 steal per game in 2011-12 ... In July 2015, led the FIBA U19 World Championship in assists (6.7) and ranked fifth in average efficiency rating (18.1) ... Part of the first Dutch team regardless of age or gender to win a top-flight medal at a European Championship, earning bronze at the FIBA U20 European Championship in July 2015 ... Ranked eighth in the tournament in 3-point percentage (42.9) and ninth in assists (2.9) ... Averaged 11.4 points per game at the FIBA U19 World Championship in July 2013 ... Selected to the All-Star Five at the FIBA U18 European Championship Division A in July 2013 after finishing first in free throw percentage (85.2), seventh in 3-point percentage (40.0), eighth in field goal percentage (42.7) and ninth in assists (3.0) ... Also played in four other FIBA competitions from 2010-15, for a total of eight.

Personal: Full name is Laura Cornelius ... Born Feb. 8, 1996 ... Parents are Ernst-Jan Cornelius and Marie-Louise Cornelius-DeJonge ... Father is an agriculture official and mother works at a law firm ... Has a younger brother, Stefan ... Intends to major in public health ... Favorite athletes are Stephen Curry because of his shooting ability and great skills, and LeBron James because of his strong mentality and athleticism ... Best sports memory is winning the bronze medal at the 2015 U20 FIBA European Championship Division A ... Chose Miami because of its basketball program and high-level academics ... Committed to Miami over Duke, Gonzaga, Iowa State and Kansas State.

CAREE	R ST	ATIS	STICS		Tota	ıl		3-P	oint		Free	Throw	S		Rebo	ounds								Scor	ring
Year	GP	GS	Min	Avg	FG	FGA	Pct	FG	FGA	Pct	FT	FTA	Pct	Off	Def	Tot	Avg	PF	F0	Ast	TO	Blk	Stl	Pts	Avg
2015-16	33	0	738	22.4	66	167	.395	47	111	.423	8	10	.800	14	53	67	2.0	55	1	84	56	1	23	187	5.7
2016-17	24	6	601	25.0	73	172	.424	39	95	.411	26	35	.743	20	60	80	3.3	46	1	67	56	0	30	211	8.8
TOTAL	57	6	1339	23.5	139	339	.410	86	206	.417	34	45	.756	34	113	147	2.6	101	2	151	112	1	53	398	7.0

2016-17				2015-16			
Opposition	Ρ	R	A	Opposition	Р	R	Α
at Kentucky	5	5	7	Wright State	6	4	4
vs. Albany	12	4	2	Bethune-Cookman	6	1	2
Charlotte	6	4	4	at Old Dominion	8	4	5
at St. John's	-	-	-	at Loyola Chicago	5	0	4
Grambling State	-	-	-	at Charlotte	2	1	2
Texas Tech	22	1	0	Milwaukee	10	3	2
at Ohio State	11	5	3	La Salle	2	1	3
Old Dominion	3	0	0	Illinois	0	2	2
Loyola Chicago	13	0	2	Coppin State	3	2	3
at FIU	4	6	1	UMass Lowell	3	4	5
Coppin State	5	4	3	vs. Baylor	7	1	2
Maine	6	2	2	vs. Indiana	12	1	3
Florida State	2	5	2	FIU	6	1	-1
at Pittsburgh	24	2	3	NC State	20	1	0
at NC State	9	4	5	at Virginia	7	4	2
Notre Dame	2	3	6	Pittsburgh	4	2	5
Virginia Tech	13	6	2	at Clemson	17	1	
at Louisville	8	3	1	Wake Forest	0	3	5
at Syracuse	0	0	2	at North Carolina	13	8	7
North Carolina	19	6	4	Florida State	0	2	-1
Boston College	15	3	1	at Virginia Tech	3	2	2
at Wake Forest	8	4	5	Syracuse	8	2	2
at Florida State	0	3	2	at Boston College	6	0	-1
Virginia	0	2	2	Duke	3	5	3
Clemson	14	4	3	at Georgia Tech	3	1	2
at Duke	10	4	5	at Notre Dame	0	2	0
at Virginia Tech	-	-	-	Virginia Tech	3	2	-1
Georgia Tech	-	-	-	Louisville	3	1	5
				at Florida State	3	1	2
				vs. Pittsburgh	4	2	3
				vs. Florida State	0	2	-1
ed third in 3-	nni	inte	٥rc	vs. Notre Dame	2	1	-1
				vs. South Dakota State	18	0	-1
in minutes (ZZ	.4)	٠				

Cornelius Season / Career Highs Points Season: 24, at Pittsburgh, 1/2/17

Career: 24, at Pittsburgh, 1/2/17 24, at Pittsburgh, 1/2/17

Rebounds

Season: 6*, vs. North Carolina, 1/26/17 Career: 8, at North Carolina, 1/17/16 8, at North Carolina, 1/17/16

Assists

Season: 7, at Kentucky, 11/11/16 Career: 7*, at Kentucky, 11/11/16 ACC: 7, at North Carolina, 1/17/16

Steals

Season: 3*, at Wake Forest, 2/2/17 Career: 3*, at Wake Forest, 2/2/17 ACC: 3*, at Wake Forest, 2/2/17

Blocked Shots Season: N/A

Career: 1, at Georgia Tech, 2/11/16 ACC: 1, at Georgia Tech, 2/11/16

Field Goals Made

Season: 8*, at Pittsburgh, 1/2/17 Career: 8*, at Pittsburgh, 1/2/17 8, at Pittsburgh, 1/2/17

Field Goal Attempts

Season: 14, vs. North Carolina, 1/26/17 Career: 14, vs. North Carolina, 1/26/17 14. vs. North Carolina, 1/26/17

Free Throws Made

Season: 4, at Ohio State, 12/1/16 Career: 4, at Ohio State, 12/1/16 ACC: 3*, at Duke, 2/19/17

Free Throw Attempts

Season: 6, at Ohio State, 12/1/16 Career: 6, at Ohio State, 12/1/16 ACC: 4*, at Duke, 2/19/17

3-Point Field Goals Made

Season: 6*, at Pittsburgh, 1/2/17 Career: 6*, at Pittsburgh, 1/2/17 ACC: 6*, at Pittsburgh, 1/2/17

3-Point Field Goal Attempts

Season: 10, vs. Texas Tech, 11/27/16 Career: 10, vs. Texas Tech, 11/27/16 8*, vs. North Carolina, 1/26/17

Minutes

Season: 36, vs. North Carolina, 1/26/17 Career: 36, vs. North Carolina, 1/26/17 36, vs. North Carolina, 1/26/17



ERYKAH DAVENPORT

JUNIOR | FORWARD/CENTER | 6-2

2016-17

Opposition

at Kentucky

vs. Albany Charlotte

at St. John's

Grambling State
Texas Tech
at Ohio State

Old Dominion

Loyola Chicago at FIU

Coppin State

Florida State

at Pittsburgh at NC State

Virginia Tech

North Carolina Boston College

at Wake Forest

at Florida State

at Virginia Tech Georgia Tech

at Duke

at Louisville at Syracuse

Decatur, Ga. | Tucker

- Has two double-doubles in her career, logging the first in Miami's overtime win at No. 9/10 Ohio State (12/1/16), as she finished with 10 points and 10 rebounds
- First Hurricane freshman in the Meier era to record 13 rebounds in a game away from home, with Shenise Johnson (12 at FIU, 11/25/08) the only prior one with
- One of three Hurricanes from the Atlanta area, along with Nigia Greene (Atlanta) and Keyona Hayes (Marietta)
- Possesses tremendous athleticism, as well as quality composure and leadership
- Runs the floor well and has great speed

As a Junior (2016-17): Miami Holiday Tournament All-Tournament Team

As a Sophomore (2015-16): Played in all 33 games, starting the first 11 contests and the final 10 for a total of 21 . Scored in double figures seven times ... Lone Hurricane to tally five blocked shots in a game and tied for the most rebounds (15) and steals (five) on the team in a game all season ... Led Miami in defensive rebounds (3.6) and finished second in blocked shots (25) ... Ranked third on the team in field goal percentage (51.2) and rebounding (5.2) ... Fourth among Hurricanes in offensive rebounding

(1.6) and free throws attempted (72), as well as fifth in steals (31) ... Averaged 6.2 points, scoring a total of 203 points on the season ... Made her first-career start in the season opener against Wright State (11/13) ... Nearly recorded a double-double

with 10 points on 5-of-6 shooting and a co-game-high nine rebounds at Old Dominion (11/17) ... Led the Hurricanes in rebounding for the second game in a row with nine at Loyola Chicago (11/21) ... Scored 12 points, recorded four steals and blocked two shots versus La Salle (11/29) ... Recorded double-digit points in back-to-back games for the first time in her career with 10 against both Coppin State (12/4) and UMass Lowell (12/6) ... Posted 11 points in Miami's victory over FIU (12/22) ... Tallied 12 points at Clemson (1/10) ... Finished with nine points and a co-team-high seven boards at Virginia Tech (1/28) ... Led all players with eight rebounds against eventual NCAA runner-up Syracuse (2/1) ... Scored eight points and grabbed a game-high nine rebounds versus Boston College (2/4) ... Set a career best with a game-high 15 rebounds in the Hurricanes' victory over Duke (2/7), marking her fourth straight game with at least seven boards ... Logged 12 points on 5-of-7 shooting blocked a pair of shots in her first-career game in her home state when Miami won at Georgia Tech (2/11) ... Tied for the team lead with seven rebounds against Virginia Tech (2/21) ... Registered nine points, seven rebounds, a game- and career-high five steals and two blocks at No. 12/12 Florida State (2/28).

As a Freshman (2014-15): Played in all 33 games, twice scored double figures and finished second on Miami with 18 blocks ... Ranked fifth on the team with 121 rebounds on the season and had the most boards of any Hurricane in a single game with 13 in the first round of the NCAA Tournament ... Had six points, two rebounds and one block in her Hurricane debut against Oakland (11/14) ... Recorded a block in each of the first five games of her career ... Set then-career bests in points (nine), rebounds (five), field goals (four) and field goal attempts (six) in the win over Jacksonville (12/6), with her five boards tying for the team lead ... Recorded multiple blocks for the first time in her career in Miami's win over Boston College (1/4) ... Set a season high with three steals at Virginia Tech (1/11) and also had five rebounds ... Set a then-career best with a team-high seven rebounds and also played a season-high 24 minutes at No. 16/14 Duke (1/18) ... Set a new career high in rebounds for the second consecutive game, this time grabbing nine to tie for the game's top mark in the win over Virginia (1/21). Recorded a season-high 13 points and pulled down eight rebounds, including a career-high six on the offensive end, at Pittsburgh (2/1), while also equaling her career best with two blocks ... Had seven rebounds in the win over Virginia Tech (2/5), the fourth time in a five-game stretch she had seven-plus boards ... Posted eight points and a season-high-tying three steals in the victory at No. 23/22 Syracuse (2/12) ... Scored in double figures for the second time in her career with 10 points against No. 17/14 North Carolina (2/22), giving her 100 points as a Hurricane ... Led all players with a season-high 13 rebounds in the win over No. 6 seed Washington (3/20) in the first round of the NCAA Tournament, with the 13 boards placing her tied for seventh in program history in NCAA Tournament action, her five offensive rebounds tied

for eighth and eight defensive boards tied for sixth ... Became the eighth player in program history with a block in multiple NCAA Tournament games when she recorded one in the second round against third-seeded lowa (3/22).

High School: Graduated from Tucker High School ... Averaged 15.0 points, 10.0 rebounds, 6.0 assists and 4.0 steals per game as a senior, leading her team in scoring, rebounding and steals ... Ranked as a three-star prospect and top-25 forward recruit by ESPN HoopGurlz ... Selected as the 5A Georgia Player of the Year as a senior ... Team captain and team MVP as both a junior and senior ... Won the first state title in school history as a senior, finishing the season with a 27-4 record ... Averaged 16 points and nine rebounds as a junior ... Named all-state as a sophomore and junior ... Received a varsity letter in basketball all four years of high school ... Played on the volleyball team as a junior and senior ... Junior class president ... Graduated with honors distinction ... Member of the Beta Club ... Part of the Cupcake Kids, a volunteer organization ... High school prom queen ... Notable Tucker alumni in athletics include Dwayne Harris of the New York Giants and former NBA player MarShon Brooks, who now plays in China.

Personal: Full name is Erykah Joyn'e Davenport ... First name is pronounced like Erica ... Nickname is "E" ... Born July 24, 1996 ... Mother is Quovadis Davenport ... Has an older brother. Erus

Majoring																			, raun	, , , , , , , , , , , , , , , , , , , ,	.,,,,,,,,,,,,,,,,,,,,,,,,,,,,,,,,,,,,,,				0., 2. 00
CAREEI Year			STICS Min	Avg	Tota FG		Pct	3-Po FG	oint FGA	Pct		Throw FTA	s Pct	Off		ounds Tot	Avg	PF	F0	Ast	TO	Blk	Stl	Scorir Pts /	_
2014-15	33	0	409	12.4	50	114	.439	0	0	.000	16	37	.432	47	74	121	3.7	76	2	4	48	18	21	116	3.5
2015-16	33	21	591	17.9	83	162	.512	0	1	.000	37	72	.514	53	119	172	5.2	80	3	14	53	25	31	203 6	6.2
2016-17	26	23	475	18.3	78	130	.600	0	0	.000	28	52	.538	53	74	127	4.9	68	2	9	40	18	39	184	7.1
TOTAL	92	44	1475	16.0	211	406	.520	0	1	.000	81	161	.503	153	267	420	4.6	224	7	27	141	61	91	503	5.5

Opposition Wright State Bethune-Cookman at Old Dominion at Middle Tenn 0 2 0 0 1 0 0 0 North Florida at Lovola Chicago Arizona State at Charlotte Milwaukee La Salle Illinois State Tulsa Wisconsin Illinois Jacksonville Coppin State UMass Lowell vs. Baylor Coppin State vs. UCLA at Tulane vs. Indiana Florida A&M LSII NC State at Virginia Boston College Notre Dame Pittsburgh at Clemson Wake Forest at Virginia Tech Clemson at Duke at North Carolina Virginia at Louisville at Pittsburgh Florida State at Virginia Tech Virginia Tech at Boston College 9 15 4 2 7 2 7 at Florida State at Syracuse Georgia Tech at NC State at Georgia Tech at Notre Dame Virginia Tech Louisville at Florida State North Carolina at Wake Forest Florida State vs. Pittsburgh vs. Virginia vs. Florida State vs. Notre Dame vs. Notre Dame vs. South Dakota State

vs. Washington

at Iowa

Davenport Season / Career Highs

Season: 16, at St. John's, 11/20/16 Career: 16, at St. John's, 11/20/16 13, at Pittsburgh, 2/1/15

Rebounds

Season: 10*. vs. Maine. 12/20/16 Career: 15, vs. Duke, 2/7/16 15, vs. Duke, 2/7/16

Assists

Season: 2, vs. Charlotte, 11/16/16 Career: 2*, vs. Charlotte, 11/16/16 2*, vs. Virginia Tech, 2/21/16

Steals

Season: 5*, vs. Clemson, 2/12/17 Career: 5*, vs. Clemson, 2/12/17 ACC: 5*, vs. Clemson, 2/12/17

Blocked Shots

Season: 2*, vs. Virginia, 2/9/17 Career: 5, at Loyola Chicago, 11/21/15 ACC: 2*, vs. Virginia, 2/9/17

Field Goals Made

Season: 6*, vs. Coppin State, 12/19/16 Career: 6*, vs. Coppin State, 12/19/16 6, at Pittsburgh, 2/1/15

Field Goal Attempts

Season: 10, at St. John's, 11/20/16 Career: 10*, at St. John's, 11/20/16 10, at Pittsburgh, 2/1/15

Free Throws Made

Season: 4*, at Duke, 2/19/17 Career: 6, vs. Pittsburgh, 1/7/16 6, vs. Pittsburgh, 1/7/16

Free Throw Attempts

Season: 8, at St. John's, 11/20/16 Career: 8*, at St. John's, 11/20/16 8, vs. Pittsburgh, 1/7/16

3-Point Field Goals Made

Season: N/A Career: N/A

3-Point Field Goal Attempts

Season: N/A

Career: 1, vs. Virginia Tech, 2/21/16 1, vs. Virginia Tech, 2/21/16

Minutes

Season: 34, at St. John's, 11/20/16 Career: 34, at St. John's, 11/20/16 30. at Florida State. 2/28/16





SERENA-LYNN GELDOF

#51

Freshman | Center | 6-6

Ostend, Belgium | KA Redingenhof Leuven

- Tallest player Miami has signed out of high school under Katie Meier
- Joins fellow 6-foot-6 center Shawnice "Pepper" Wilson as the two tallest Hurricanes to play for Meier
- Highly-skilled post player with great fluidity and dexterity for her size, allowing her to play in Miami's system
- A player whose potential and development the staff is excited about

High School/Prior to Miami: Graduated from KA Redingenhof Leuven ... Ranked by ProspectsNation.com as a four-star recruit and the No. 18 international player in her class, including fifth among post players ... Averaged 8.1 points and 8.3 rebounds per game at the U20 FIBA European Championship Division A in July 2016 ... Tallied 10.2 points, 8.1 rebounds and 2.1 blocks per contest at the FIBA U18 European Championship Division A in August 2015 ... Led all players in the event in blocks per game and singlegame blocks (five), plus ranked ninth in defensive rebounds per contest (5.9) ... Notched 8.7 points and 6.1 rebounds a game at the FIBA U19 World Championship in July 2015 ... Averaged 10.8 points, 6.8 rebounds and 3.8

blocks an outing at the FIBA U16 European Championship Division A in July 2013 ... Logged two double-doubles in the tournament, led all players in blocks per game and single-game blocks (10), as well as finished fourth in field goal percentage (45.7) ... Also played in three other FIBA tournaments with Belgium from 2012-16 for a total of seven ... Participated in the EuroCup with the Lotto Young Cats in both 2014 and 2015 ... Soccer player Dries Mertens of the Belgian Men's National Team and former Alabama men's basketball player Retin Obasohan also attended KA Redingenhof Leuven.

Personal: Full name is Serena-Lynn Petra G Geldof ... The "G" in her middle name is for her godfather, whose name is Guy ... Goes by Serena ... Born March 2, 1997 ... Parents are Paul Covemaecker and Sandra Geldof ... Father is a mechanist and mother is a physiotherapist ... Has an older stepbrother, Vic ... Intends to major in forensic science ... Career goal is to be a forensic scientist for the police ... Enjoys swimming, lifeguarding and reading ... Favorite athletes are Ann Wauters and Emma Meesseman because they are Belgian centers who played in the WNBA ... Best sports memory is winning a tournament in Vienna ... Chose Miami because of the coaching staff, the vibe of the team and Katie Meier's familiarity with playing overseas ... Committed to Miami over Illinois.

2016-17			
Opposition	Р	R	_A
at Kentucky	-	-	-
vs. Albany	0	3	0
Charlotte	0	1	0
at St. John's	3	2	0
Grambling State	-	-	-
Texas Tech	-	-	-
at Ohio State	-	-	-
Old Dominion	-	-	-
Loyola Chicago	2	0	0
at FIU	2	2	0
Coppin State	2	1	0
Maine	0	1	0
Florida State	-	-	-
at Pittsburgh	2	1	0
at NC State	-	-	-
Notre Dame	-	-	-
Virginia Tech	-	-	-
at Louisville	-	-	-
at Syracuse	4	2	0
North Carolina	-	-	-
Boston College	-	-	-
at Wake Forest	0	0	0
at Florida State	-	-	-
Virginia	-	-	-
Clemson	2	3	0
at Duke	-	-	-
at Virginia Tech	-	-	-
Georgia Tech	-	-	-

Geldof	Season,	/ Care	er Highs

Points

Season: 4, at Syracuse, 1/22/17 Career: 4, at Syracuse, 1/22/17 ACC: 4, at Syracuse, 1/22/17

Rebounds

Season: 3*, vs. Clemson, 2/12/17 Career: 3*, vs. Clemson, 2/12/17 ACC: 3, vs. Clemson, 2/12/17

Assists

Season: N/A Career: N/A

ACC: Steals

Season: 1*, at Syracuse, 1/22/17 Career: 1*, at Syracuse, 1/22/17 ACC: 1, at Syracuse, 1/22/17

Blocked Shots

Season: 1*, at FIU, 12/16/16 Career: 1*, at FIU, 12/16/16

CC: N/A

Field Goals Made

Season: 2, at Syracuse, 1/22/17 Career: 2, at Syracuse, 1/22/17 ACC: 2, at Syracuse, 1/22/17

Field Goal Attempts

Season: 2*, vs. Clemson, 2/12/17 Career: 2*, vs. Clemson, 2/12/17 ACC: 2*, vs. Clemson, 2/12/17

Free Throws Made

Season: 2, vs. Clemson, 2/12/17 Career: 2, vs. Clemson, 2/12/17 ACC: 2, vs. Clemson, 2/12/17

Free Throw Attempts

Season: 2, vs. Clemson, 2/12/17 Career: 2, vs. Clemson, 2/12/17 ACC: 2, vs. Clemson, 2/12/17

3-Point Field Goals Made

Season: N/A Career: N/A

ACC: N/A

3-Point Field Goal Attempts

Season: N/A

Career: N/A

Minutes

Season: 8, vs. Coppin State, 12/19/16 Career: 8, vs. Coppin State, 12/19/16 ACC: 6. at Pittsburgh. 1/2/17

CAREE	R ST	ATIS	STICS		Tota	1		3-P	oint		Free	Throw	s		Rebo	ounds								Scor	ring
Year	GP	GS	Min	Avg	FG	FGA	Pct	FG	FGA	Pct	FT	FTA	Pct	Off	Def	Tot	Avg	PF	F0	Ast	TO	Blk	Stl	Pts	Avg
2016-17	11	0	52	4.7	7	13	.538	0	0	.000	3	3	1.000	7	9	16	1.5	11	0	0	4	4	3	17	1.5
TOTAL	11	0	52	4.7	7	13	.538	0	0	.000	3	3	1.000	7	9	16	1.5	11	0	0	4	4	3	17	1.5



NIGIA GREENE

SENIOR | GUARD | 5-10

Opposition

at Kentucky

vs. Albany Charlotte at St. John's

Grambling State Texas Tech at Ohio State Old Dominion

Loyola Chicago at FIU

Coppin State

Florida State at Pittsburgh

at NC State Notre Dame

Virginia Tech at Louisville

at Syracuse

North Carolina Boston College

at Wake Forest

at Florida State

at Virginia Tech Georgia Tech

Virginia Clemson at Duke

0

2 2

Maine



Atlanta, Ga. | St. Francis

- Spent one year, 2011-12, as a high school teammate of fellow Hurricane Keyona Haves
- As a freshman, one of her two ACC contests with double-digit points and three of her season highs came in her first-career game against her hometown school, Georgia Tech
- Taken on the role as a tough on-ball defender
- Combo guard with a good 3-point shot

As a Junior (2015-16): Played in 16 games, missing 14 contests due to a right knee injury ... Averaged 10.3 minutes and 2.9 points per game ... Turned the ball over only seven times ... Made both of her free throw attempts in the B1G/ACC Challenge win over Illinois (12/2) ... Scored a season-

high 10 points in a co-season-high 17 minutes against UMass vs. South Dakota State 0 0 0 0 Lowell (12/6), connecting on two 3-pointers and tallying two

steals in the victory ... Tallied eight points, including connecting on a pair of 3-pointers, and two steals in her return from injury at third-ranked Notre Dame (2/14) ... Made two 3-pointers versus Virginia Tech (2/21) ... Tied her season best with 17 minutes of court time against No. 10/10 Louisville (2/25) ... Dished out a career-high-tying two assists in Miami's ACC Tournament win over Pittsburgh (3/3).

As a Sophomore (2014-15): Played in all 33 games with four starts and scored in double digits seven times ... Shot 81.8 percent (18-of-22) from the free throw line, the best mark of any Hurricane, and also finished third on the team in total steals (35) ... Scored eight points and shot 2-of-3 from 3-point range in her Miami debut against Oakland (11/14) ... Scored 10 points in her first-career road game at Middle Tennessee (11/17) ... Posted seven points in the first start of her career in Miami's win over North Florida (11/21) ... Tied for the team lead with a career-high 16 points against Illinois State (11/28) and also posted multiple steals for third straight game, leading or sharing the team lead each time ... Had 12 points in the Hurricanes' win over Jacksonville (12/6) ... Scored a game-high 11 points against Coppin State (12/13), giving her double digits for the fourth time in her first nine career games ... Had eight points and hit two 3-pointers in Miami's win over UCLA (12/18) ... Posted 14 points and set career highs in made 3-pointers (three) and minutes played (27) against Florida A&M (12/28) ... Recorded 12 points, the second-most on the team, in a victory at Virginia Tech (1/11) ... Scored 11 points, tied a career best with a team-high three steals and set career highs in free throws made (three) and attempted (four) against Georgia Tech (2/15).

2015-16				2014-15			
Opposition	Р	R	_A	Opposition	Р	R	<u>A</u>
Wright State	-	-	-	Oakland	8	1	0
Bethune-Cookman	-	-	-	at Middle Tennessee	10	3	0
at Old Dominion	-	-	-	North Florida	7	2	2
at Loyola Chicago	3	1	0	Arizona State	0	1	0
at Charlotte	3	0	1	Illinois State	16	2	0
Milwaukee	3	1	0	Tulsa	3	2	0
La Salle	5	1	0	Wisconsin	3	0	0
Illinois	2	1	1	Jacksonville	12	1	1
Coppin State	3	2	0	Coppin State	11	3	0
UMass Lowell	10	1	1	vs. UCLA	8	1	1
vs. Baylor	0	2	0	at Tulane	0	0	0
vs. Indiana	-	-	-	Florida A&M	14	3	2
FIU	-	-	-	LSU	7	1	0
NC State	-	-	-	Boston College	2	3	0
at Virginia	-	-	-	Notre Dame	2	0	0
Pittsburgh	-	-	-	at Virginia Tech	12	2	0
at Clemson	-	-	-	Clemson	4	3	1
Wake Forest	-	-	-	at Duke	6	0	0
at North Carolina	-	-	-	Virginia	7	0	1
Florida State	-	-	-	at Louisville	0	1	1
at Virginia Tech	-	-	-	at Pittsburgh	0	0	0
Syracuse	-	-	-	Virginia Tech	0	1	0
at Boston College	-	-	-	at Florida State	2	0	0
Duke	-	-	-	at Syracuse	5	4	1
at Georgia Tech	-	-	-	Georgia Tech	11	2	1
at Notre Dame	8	0	1	at NC State	0	0	0
Virginia Tech	6	1	0	North Carolina	0	0	1
Louisville	0	0	0	at Wake Forest	4	1	0
at Florida State	3	0	0	Florida State	4	2	0
vs. Pittsburgh	0	0	2	vs. Virginia	4	3	0
vs. Florida State	0	0	0	vs. Notre Dame	2	2	1
vs. Notre Dame	0	0	0	vs. Washington	0	0	1
Caush Daliata Chata	0	0	0		7	2	

Greene Season / Career Highs

Points

Season: 14, vs. Loyola Chicago, 12/6/16 Career: 16, vs. Illinois State, 11/28/14 12, at Virginia Tech, 1/11/15

Rebounds

Season: 4. vs. Lovola Chicago, 12/6/16 Career: 4*, vs. Loyola Chicago, 12/6/16 4, at Syracuse, 2/12/15

Assists

Season: 3*, vs. Grambling State, 11/25/16 Career: 3*, vs. Grambling State, 11/25/16 ACC: 2*, vs. Clemson, 2/12/17

Steals

Season: 3, vs. Loyola Chicago, 12/6/16 Career: 3*, vs. Loyola Chicago, 12/6/16 , vs. Georgia Tech, 2/15/15

ACC: 3, vs. G Blocked Shots

Season: 1*, at FIU, 12/16/16 Career: 1*, at FIU, 12/16/16 N/A

Field Goals Made

Season: 5, vs. Loyola Chicago, 12/6/16 Career: 6, vs. Illinois State, 11/28/14 ACC: 4, at Virginia Tech, 1/11/15

Field Goal Attempts

Season: 9, vs. Loyola Chicago, 12/6/16 Career: 15, vs. Illinois State, 11/28/14 8, vs. Boston College, 1/4/15

Free Throws Made

Season: 2*, at Pittsburgh, 1/2/17 Career: 3, vs. Georgia Tech, 2/15/15 ACC: 3, vs. Georgia Tech, 2/15/15

Free Throw Attempts

Season: 3, at St. John's, 11/20/16 Career: 4*, vs. Milwaukee, 11/27/15 ACC: 4, vs. Georgia Tech, 2/15/15

3-Point Field Goals Made

Season: 4, vs. Loyola Chicago, 12/6/16 Career: 4, vs. Loyola Chicago, 12/6/16 vs. Virginia Tech, 2/21/16

3-Point Field Goal Attempts

Season: 8, vs. Loyola Chicago, 12/6/16 Career: 8*, vs. Loyola Chicago, 12/6/16 6, at Duke, 1/18/15

Minutes

Season: 33, at St. John's, 11/20/16 Career: 33, at St. John's, 11/20/16 23, at Virginia Tech, 1/11/15

* Recorded more than once with most recent listed

As a Freshman (2013-14): Missed season due to right knee injury.

High School: Graduated from St. Francis High School ... Ranked No. 41 overall in the nation and eighth at position according to ESPN HoopGurlz ... Averaged 18.0 points per game while leading St. Francis to a 25-6 record ... Played for Peak Performance National ... Named to North Fulton All-Metro Honorable Mention ... As a sophomore was named Georgia All-State Class A Second Team.

Personal: Full name is Nigia Greene ... First name is pronounced Nye-ZHEE-Uh ... Goes by Gia ... Born on Oct. 5, 1994, in Chesapeake, Va. ... Majoring in electronic media ... Hobbies include shopping and listening to music ... Daughter of Shikena Greene.

CAREE Year			STICS Min	Avg	Tota FG	l FGA	Pct	3-Po FG		Pct	Free FT	Throw FTA	s Pct	Off	Rebo Def	ounds Tot	Avg	PF	FO	Ast	то	Blk	Stl	Sco Pts	ring Avg
2013-14	DNI	P																							
2014-15	33	4	497	15.1	60	155	.387	29	103	.282	18	22	.818	12	34	46	1.4	24	0	14	27	0	35	167	5.1
2015-16	16	0	164	10.3	16	56	.286	11	38	.289	3	6	.500	1	9	10	0.6	3	0	6	7	0	9	46	2.9
2016-17	24	0	324	13.5	37	87	.425	23	62	.371	6	9	.667	11	16	27	1.1	13	0	16	16	2	12	103	4.3
TOTAL	73	4	985	13.5	113	298	.379	63	203	.310	27	37	.730	24	59	83	1.1	40	0	36	50	2	56	316	4.3



KEYANNA HARRIS

Junior | Forward | 6-0



Riviera Beach, Fla. | William T. Dwyer

- Recorded the first start of her career in Miami's win at St. John's (11/20/16)
- Went to high school with Gage Batten, a fullback on the Miami football team in 2015 and 2016
- High energy player who excels in pressing situations
- Really active and makes hustle plays

As a Sophomore (2015-16): Played in 32 of 33 games ... Averaged 2.9 points and 1.9 rebounds ... Tallied 22 steals ... Shot 26-of-39 at the free throw line ... Ranked fourth on the team in free throw percentage (min. 1 FTA per game, 66.7) ... Recorded her first double-digit scoring game with 10 points on a career-high five made field goals at Charlotte (11/23) ... Set a career best with

five rebounds against Milwaukee (11/27) ...

Posted 10 points for the second time in her career a win against Coppin State (12/4), while also matching her career best with five rebounds and shooting 4-of-5 at the stripe... Scored eight

points against UMass Lowell (12/6) ... Logged a career-high and co-game-high four assists in a career-best 21 minutes the Hurricanes' victory over FIU (12/22) and also shot 4-of-4 at the line ... Posted three steals in a game for the first time against No. 10/10 Louisville (2/25), while also setting a career high with six free throws attempted ... Scored six points in Miami's NCAA Tournament game versus South Dakota State (3/19).

As a Freshman (2014-15): Played in 23 games and finished the season with 25 points, 15 rebounds, 14 steals and eight assists ... Connected on 8-of-11 free throws in her first season at Miami ... Made her Hurricane debut against Oakland (11/14), recording two steals ... Posted the first points, rebound and assist of her career in the win over North Florida (11/21) ... Set several season highs against Illinois State (11/28), including minutes (17), points (nine), assists (three), field goals made (four) and field goal attempts (five), as well recorded her first block and made 3-pointer ... Scored her first career points in ACC play at No. 9/8 Florida State (2/8) ... Scored five points, the second-most of her season, to help Miami to a win at No. 23/22 Syracuse (2/12) ... Had three assists at Wake Forest (2/26), tying for the team lead and matching her season high, while also setting season bests in free throws made (three) and attempted (three).

High School: Graduated from William T. Dwyer High School ... Averaged 20.4 points, 9.3 rebounds, 4.1 assists and 5.3 steals as a senior ... Ranked as a three-star prospect and a top-25 forward recruit by ESPN HoopGurlz ... McDonald's All-American Game nominee ... Named the Palm Beach Post Large Schools Player of the Year as a junior, as well as the Sun Sentinel 8A Player of the Year ... Palm Beach County Athletic Association First Team selection as a junior ... Won a district title and finished as the state runner-up her

junior year ... First team all-conference as a sophomore ... Second team all-county and Outstanding Rookie of the Year as a freshman ... Member of the track and field team ... Set the school record in the high jump and made regionals ... Named to the honor roll ... Notable William T. Dwyer alumni in athletics include Alonzo Gee of the Denver Nuggets and Matt Elam of the Baltimore Ravens.

Personal: Full name is Keyanna Renika Harris ... Nickname is Keke ... Born Feb. 14, 1995 ... Parents are Lamar and Beverly Harris ... Has an older sister, Shamar, and an older brother, Chris ... Sister played basketball at Lynn University ... Cousin of former NBA player Jumaine Jones ... Majoring in criminology ... Loves to dance ... Lists former Miami All-American Shenise Johnson, a current standout with the Indiana Fever, as her role model and favorite athlete.

CAREE	R ST	ATIS	STICS		Tota	n i		3-Pc	oint		Free	Throw	S		Rebo	ounds								Scor	ing
Year	GP	GS	Min	Avg	FG	FGA	Pct	FG	FGA	Pct	FT	FTA	Pct	Off	Def	Tot	Avg	PF	FO	Ast	TO	Blk	Stl	Pts	Avg
2014-15	23	0	148	6.4	8	23	.348	1	5	.200	8	11	.727	6	9	15	0.7	24	0	8	14	2	14	25	1.1
2015-16	32	0	361	11.3	33	87	.379	1	18	.056	26	39	.667	25	37	62	1.9	45	0	19	27	7	22	93	2.9
2016-17	26	20	509	19.6	54	129	.419	7	28	.250	15	28	.536	38	57	95	3.7	42	0	30	41	3	39	130	5.0
TOTAL	81	20	1018	12.6	95	239	.397	9	51	.176	49	78	.628	69	103	172	2.1	111	0	57	82	12	75	248	3.1

2016-17 Opposition	Р	R	4
t Kentucky	4	3	<u>A</u> 0
s. Albany	11	4	0
Charlotte	2	9	3
it St. John's	2	5	0
Grambling State	7	8	7
exas Tech	4	5	1
t Ohio State	8	6	i
Old Dominion	2	3	3
oyola Chicago	4	3	1
it FIU	6	5	1
Coppin State	6	4	2
1aine	9	2	0
lorida State	5	4	0 3 1 1 3 1 1 2 0 3
t Pittsburgh	2	6	1
t NC State	6	3	1 0 3 1 0
lotre Dame	2	2	3
/irginia Tech	3	2	1
it Louisville	0	0	0
t Syracuse	0	0	0
Vorth Carolina	17	1	0 2 2 1 0 1
Roston College	0	4	2
it Wake Forest	10	3	1
t Florida State	0	1	0
/irginia	8	5	1
lemson	6	5	1
it Duke	6	2	0
t Virginia Tech	-	-	-
Georgia Tech	-	-	-

2015-16 Opposition	Р	R	<u>A</u>
Wright State	4	1	0
Bethune-Cookman	0	1	2
at Old Dominion	2	1	1
at Lovola Chicago	2	2	0
at Charlotte	10	3	0
Milwaukee	4	5	0
La Salle	3	2	0
Illinois	0	0	0
Coppin State	10	5	1
UMass Lowell	8	2	2
vs. Baylor	0	0	0
vs. Indiana	2	0	0
FIU	4	4	4
NC State	2	2	1
at Virginia	0	2	1
Pittsburgh	5	4	0
at Clemson	0	3	2
Wake Forest	0	1	0
at North Carolina	5	2	0
Florida State	1	0	2
at Virginia Tech	3	0	0
Syracuse	2	3	0
at Boston College	2	2	-1
Duke	0	3	0
at Georgia Tech	2	1	-1
at Notre Dame	3	1	0
Virginia Tech	2	1	0
Louisville	5	4	0
at Florida State		-	-
vs. Pittsburgh	2	1	0
vs. Florida State	0	2	0
vs. Notre Dame	4	1	0
vs. South Dakota State	6	3	1

2014-15			
<u>Opposition</u>	Р	R	A
Oakland	0	0	0
at Middle Tennessee	0	0	C
North Florida	2	1	1
Arizona State	-	-	-
Illinois State	9	2	3
Tulsa	0	1	C
Wisconsin	0	0	C
Jacksonville	2	2	C
Coppin State	2	1	1
vs. UCLA	-	-	-
at Tulane	0	0	C
Florida A&M	0	2	C
LSU	-	-	-
Boston College	0	0	C
Notre Dame	-	-	-
at Virginia Tech	0	0	C
Clemson	0	1	C
at Duke	0	1	C
Virginia	0	0	C
at Louisville	-	-	-
at Pittsburgh	0	1	C
Virginia Tech	0	1	C
at Florida State	2	1	C
at Syracuse	5	0	C
Georgia Tech	0	0	C
at NC State	0	1	C
North Carolina	-	-	-
at Wake Forest	3	0	3
Florida State	0	0	C
vs. Virginia	-	-	-
vs. Notre Dame	-	-	-
vs. Washington	-	-	-
at Iowa	-	-	

Harris Season / Career Highs

Season: 17, vs. North Carolina, 1/26/17 Career: 17, vs. North Carolina, 1/26/17 17, vs. North Carolina, 1/26/17

Rebounds

Season: 9, vs. Charlotte, 11/16/16 Career: 9, vs. Charlotte, 11/16/16 6, at Pittsburgh, 1/2/17

Assists

Season: 3*, vs. Notre Dame, 1/8/17 Career: 4, vs. FIU, 12/22/15

3*, vs. Notre Dame, 1/8/17

Steals

Season: 5*, vs. Virginia, 2/9/17 Career: 5*, vs. Virginia, 2/9/17 ACC: 5*, vs. Virginia, 2/9/17

Blocked Shots

Season: 1*, at Florida State, 2/6/17 Career: 2!, vs. Notre Dame, 3/5/16 ACC: 1*, at Florida State, 2/6/17

Field Goals Made

Season: 6, vs. North Carolina, 1/26/17 Career: 6, vs. North Carolina, 1/26/17 ACC: 6, vs. North Carolina, 1/26/17 Field Goal Attempts

Season: 10, vs. Albany, 11/13/16 Career: 10, vs. Albany, 11/13/16 9, vs. North Carolina, 1/26/17

Free Throws Made

Season: 4, vs. North Carolina, 1/26/17 Career: 4*, vs. North Carolina, 1/26/17 ACC: 4, vs. North Carolina, 1/26/17

Free Throw Attempts

Season: 4*, vs. North Carolina, 1/26/17 Career: 6, vs. Louisville, 2/25/16 6, vs. Louisville, 2/25/16

3-Point Field Goals Made

Season: 2, at Ohio State, 12/1/16 Career: 2, at Ohio State, 12/1/16 ACC: 1*, vs. North Carolina, 1/26/17

3-Point Field Goal Attempts

Season: 4, vs. Albany, 11/13/16 Career: 4, vs. Albany, 11/13/16 ACC: 2*, at Duke, 2/19/17

Minutes

Season: 27*, vs. North Carolina, 1/26/17 Career: 27*, vs. North Carolina, 1/26/17 27. vs. North Carolina, 1/26/17

* Recorded more than once with most recent listed ! ACC Tournament game



KEYONA HAYES

REDSHIRT SENIOR | FORWARD | 6-1

Marietta, Ga. | St. Francis

at Kentucky

vs. Albany

at St. John's

Texas Tech at Ohio State

Old Dominion

Loyola Chicago

Coppin State

Florida State

at NC State

Notre Dame Virginia Tech at Louisville

North Carolina Boston College at Wake Forest

at Florida State

at Virginia Tech Georgia Tech

Virginia Clemson at Duke

Grambling State

Write Bett at C at L at C at L at C at L L at C C at L L at C C At L C A

13 1 3

- In the win against Virginia (2/9/17), became the 26th Hurricane to eclipse 1,000 points and the ninth to surpass 700 rebounds
- Led all players at the 2016 ACC Tournament in field goal percentage (76.2)
- Has recorded 13 doubledoubles in her career, including eight in her first two seasons
- One of five Miami players to ever be named ACC Rookie of the Week
- Possesses the best hands on the team and loves to finish with contact
- One of the toughest matchups on the Miami roster

As a Redshirt Senior (2016-17): NCAA.com Starting Five (12/7) ... Miami Thanksgiving Tournament MVP

As a Redshirt Junior (2015-16): Played in all 33 games,

earning 31 starting nods ... Logged double-digit points 13

times, including three games in a row on two occasions, and had one double-double ... Led Miami in rebounding (5.5) and ranked second in field goal percentage (53.5), offensive rebounding (2.0) and defensive rebounding (3.6) ... Third on the team in scoring (9.1), field goals made (131) and free throw percentage (min. 1 FTA per

game, 67.3) ... Was fourth among Hurricanes in minutes (24.0), steals (42) and blocks (10), as well as fifth in assists (1.5), free throws made (35) and free throws attempted (52) ... Registered the eighth-best field goal percentage in a single season in Miami history ... Ranked eighth in the ACC in field goal percentage and had the second-best clip (56.3) in conference-only games ... One of two players in the ACC to make nine field goals in a game without a miss ... Had the best field goal percentage at the 2016 ACC Tournament (76.2, 16-of-21) ... Opened the season with 14 points and a team-high nine rebounds against Wright State (11/3) ... Tallied a double-double with 12 points and a game-high 11 points versus Bethune-Cookman (11/15) ... Had eight points, eight rebounds and a season-high three blocks at Loyola Chicago (11/21)... Posted 10 points and nine rebounds at Charlotte (11/23)... Tallied eight points, a team-high nine rebounds and a game-high three steals versus Coppin State (12/4)... Recorded a career-high and co-game-high five assists in the win over UMass Lowell (12/6)... Scored 10 points and grabbed nine rebounds against Indiana (12/20)... Shot 7-of-7 and totaled 15 points versus Pittsburgh (1/7) ... Scored a season-high 22 points against Wake Forest, shooting 8-of-10 from the field and 6-of-7 at the stripe, in the win over Wake Forest (1/14), while blocking a co-game-high two shots and tallying season-high-tying three steals ... Had 18 points and a co-season-high three steals against No. 14/13 Florida State, shooting 7-of-11 from the floor and 4-of-5 from the line ... Totaled 11 points at Boston College (2/4) ... Scored 13 points in the win over Duke (2/7) ... Registered 16 points in her home state when Miami won at Georgia Tech (2/11) ... Fell just shy of a double-double win 10 points and a game-high nine boards in a season-best 34 minutes at No. 12/12 Florida State (2/28) ... Recorded 18 points and a team-high seven rebounds in the ACC Tournament victory over Pittsburgh (3/3), shooting 9-of-9 from the floor, her second perfect mark of the season against the Panthers ... Notched 13 points in Miami's ACC Tournament quarterfinal win versus No. 14/10 Florida State (3/4).

As a Junior (2014-15): Redshirted due to right ankle injury.

As a Sophomore (2013-14): Started 28 of 31 games ... Averaged 10.5 points, 6.5 rebounds, 1.1 assists in 23.7 minutes per game ... Totaled 327 points, 203 rebounds, 34 assists and 734 minutes ... Hit 50.6 percent (127-251) shots from field, 27.3 (38-115) shots from three and 67.3 (70-104) of shots at free throw line ... Started 11 of 16 ACC games ... In ACC play averaged 9.7 points and 6.1 rebounds in 22.1 minutes ... Totaled 155 points, 12 assists and 97 rebounds ... Connected on 51.7 percent (60-116) from field, 33.3 percent (33-46) from three and 71.7 percent (33-46) at free throw line ... Scored in double-figures in 19 games ... Led Canes in scoring in seven games ... Averaged team-high 14 ppg over last three games while shooting team-best 58 percent ... Finished season with team-high three double-doubles (12/28/13 vs Morgan State, 1/16/14 at Boston College, 3/20/14 vs. Stetson) ... Season highs: 22 points at Virginia, 02/27/14; 13 rebounds at Boston College, 01/16/14; 4 assists vs. Morgan State, 12/28/13; 32 minutes vs. Wake Forest, 02/23/14.

As a Freshman (2012-13): ACC Rookie of the Week (1/11/13) ... Miami Holiday Tournament All-Tournament Team

Scored four points and grabbed two rebounds in collegiate debut vs. North Florida (11/9) ... Recorded first double-double of collegiate career with 10 points and 11 rebounds at Richmond (11/12) ... Second double-double came vs. Florida Atlantic, scored new career-high 14 points and grabbed 14 boards (11/23) ... Pulled down six rebounds in win over No. 6 Penn State (11/29) ... Scored 12 points to go with four rebounds and a season-best four block vs. Davidson (12/8) ... Poured in 10 points in ACC opener against NC State (12/20) ... Third double-double came with 11 points and 15 rebounds vs. Central Connecticut State (12/28) ... Scored seven points at Florida State (1/13) ... Led Miami with 11 rebounds vs. Virginia Tech (2/3), also scored eight points ... Netted fourth double-double of season with 12 points and 10 rebounds at Clemson (2/7) ... Pulled down nine rebounds and scored seven points vs. Boston College (2/17) ... Recorded her fifth double-double of the season with 14 points and 11 rebounds at Georgia Tech (2/24).

High School: Graduated from St. Francis High School ... Ranked as high as No. 31 overall prospect by Blue Star Basketball ... ESPN HoopGurlz ranked her as the No. 11 forward in nation ... Named to 2012 GSWA Class A All-State First Team and 2012 Atlanta Journal-Constitution Class A All-State First Team averaging 16.0 points and 6.0 rebounds per game as a senior ... Averaged 18.0 points, 12.0 rebounds, 6.0 assists and 5.0 blocks a game as junior ... Posted 19.0 points and 13.0 rebounds per game as sophomore.

CAREE	R ST	ATIS	STICS		Tota			3-Pc	oint		Free	Throw	s		Rebo	ounds								Scor	ing
Year	GP	GS	Min	Avg	FG	FGA	Pct	FG	FGA	Pct	FT	FTA	Pct	Off	Def	Tot	Avg	PF	FO	Ast	TO	Blk	Stl	Pts	Avg
2012-13	32	0	458	14.3	67	154	.435	0	1	.000	40	59	.678	65	101	166	5.2	45	0	12	41	18	25	174	5.4
2013-14	31	23	734	23.7	127	251	.506	3	11	.273	70	104	.673	72	131	203	6.5	86	3	34	68	18	39	327	10.5
2014-15	DNF)																							
2015-16	33	31	792	24.0	130	243	.535	6	18	.333	35	52	.673	65	118	183	5.5	67	0	51	57	10	42	301	9.1
2016-17	26	25	597	23.0	85	172	.494	6	14	.429	39	65	.600	52	103	155	6.0	54	0	33	47	19	24	215	8.3
TOTAL	122	79	2581	21.2	409	820	.499	15	44	.341	184	280	.657	254	453	707	5.8	252	3	130	213	65	130	1017	8.3

2015-16	Р				2013-14	l P	R			2012
position right State	14	<u>R</u>	<u>A</u>		Opposition North Florida	13	9	<u>A</u>		n Florida
igni State thune-Cookman	12	11	2		Richmond	2	6	0		rhmond
Old Dominion	6	4	0		Middle Tennessee	12	1	0		essee
	8	8	3		at Oakland	15	5	2		da Atlantic
Loyola Chicago Charlotte	10	9	0		Yale	17	7	0	Radf	
waukee	8	7	0		St. Francis Brooklyn	15	5	0		oru ı State
Salle	6	4	1		Missouri	0	8	2		n State
nois	6	5	3		at Minnesota	20	6	2	Davi	
ppin State	8	9	1		Coppin State	8	12	0		uson itgers
ppiri state fass Lowell	8	1	5		at Arizona State	15	6	2	NC S	
	7	5	2		Morgan State	17	10	4		iale ral Conn. State
Baylor Indiana	10	9	2		New Mexico	17	8	2		rai Coriri. State onsin
IIIUIdIId	4	4	4		Penn	3	1	1	Clem	
State	8	7	1		at Wake Forest	8	4	0	Virgi	
	9	5	2		Florida State	2	3	1		riid arvland
Virginia	15	5	0		at Virginia Tech	6	12	0		orida State
tsburgh Clemson	8	3	2		at Boston College	11	13	1		gia Tech
ciemson ake Forest	22	6	1		NC State	4	3	1		gia recri rginia
North Carolina	7	7	1		at Notre Dame	0	7	0		rginia ake Forest
North Carolina Irida State	18	7	2			11	7	0		ake Forest h Carolina
	18 7	7	1		at Clemson	2	2	0		
Virginia Tech	4	2	2		at North Carolina	14	3	0	at Du	
racuse	11	2	1			14	7	2		nia Tech emson
Boston College	13	7	2		Georgia Tech	14	1	0		emson da State
ke	16	5	1		Maryland at Florida State	22	8	3		
Georgia Tech Notre Dame	1b 2	2	1			6	7	5		on College State
	6	2	2		Syracuse	-	4	0		
ginia Tech	0	2	0		Wake Forest	12	9	2		eorgia Tech
uisville	•	9	3		at Virginia	22			Duke	
Florida State	10	7			Pittsburgh	19	7	1		rginia Tech
Pittsburgh	18		2		vs. Florida State	10	7			irginia Tech
Florida State	13	5	2		Stetson	13	15	1		lorida State
Notre Dame	5	5	0						at lo	Na
South Dakota State	2	3	0	1						

		2012-13			
<u>A</u>		<u>Opposition</u>	Р	R	<u>A</u>
2 0 0 2		North Florida	4	2	0
0		at Richmond	10	11	2
0		Tennessee	7	6	1
2		Florida Atlantic	14	11	0
0		Radford	0	5	0
0 2 2 0 2 4		Penn State	4	6	0
2		Alcorn State	3	0	0
2		Davidson	12	4	0
0		at Rutgers	0	3	1
2		NC State	10	4	0
4		Central Conn. State	11	15	0
2		Wisconsin	6	9	0
1		Clemson	5	1	0
0		Virginia	4	1	0
- 1		at Maryland	2	3	0
0		at Florida State	7	3	2
- 1		Georgia Tech	2	1	0
- 1		at Virginia	8	5	0
0		at Wake Forest	3	2	0
0		North Carolina	0	1	0
0		at Duke	2	8	0
0		Virginia Tech	8	11	0
2 0 3		at Clemson	12	10	0
0		Florida State	8	10	1
3		Boston College	7	9	1
1		at NC State	4	6	1
0		at Georgia Tech	14	11	1
2		Duke	2	2	1
		at Virginia Tech	2	3	0
4		vs. Virginia Tech	2	1	0
	1	EL 11 AL.			

Hayes Season / Career Highs Season: 23, at Ohio State, 12/1/16 Career: 23, at Ohio State, 12/1/16 22*, vs. Wake Forest, 1/14/16

Rebounds Season: 13. vs. Virginia, 2/9/17 Career: 15#*, vs. Stetson, 3/20/14 ACC: 13*, vs. Virginia, 2/9/17

Assists

Season: 4*, at St. John's, 11/20/16 Career: 5, vs. UMass Lowell, 12/6/15 3*, at Florida State, 2/28/16

Steals

Season: 3*, vs. Virginia, 2/9/17 Career: 3*, vs. Virginia, 2/9/17 ACC: 3*, vs. Virginia, 2/9/17

Blocked Shots

Season: 2*, at Duke, 2/19/17 Career: 4, vs. Davidson, 12/8/12 ACC: 2*, at Duke, 2/19/17

Field Goals Made

Season: 9, at Ohio State, 12/1/16 Career: 10, at Virginia, 2/27/14 10, at Virginia, 2/27/14

Field Goal Attempts Season: 14, at Ohio State, 12/1/16

Career: 16*, at Florida State, 2/16/14 16, at Florida State, 2/16/14 Free Throws Made

Season: 6, vs. Old Dominion, 12/4/16 Career: 10, vs. Georgia Tech, 2/9/14 10, vs. Georgia Tech, 2/9/14

Free Throw Attempts

Season: 8, vs. Boston College, 1/29/17 Career: 10, vs. Georgia Tech, 2/9/14 10, vs. Georgia Tech, 2/9/14

3-Point Field Goals Made Season: 2, at St. John's, 11/20/16

Career: 2, at St. John's, 11/20/16 ACC: 1*, at Florida State, 2/6/17 3-Point Field Goal Attempts

Season: 3, at St. John's, 11/20/16 Career: 3, at St. John's, 11/20/16 ACC: 2*, at North Carolina, 1/17/16

Minutes

Season: 35*, at NC State, 1/5/17 Career: 36!, vs. Florida State, 3/6/14 35*, at NC State, 1/5/17

* Recorded more than once with most recent listed ! ACC Tournament game # WNIT game



EMESE HOF

SOPHOMORE | FORWARD/CENTER | 6-3



Utrecht, Netherlands | Caland Lyceum

- Did not play in Miami's game at St. John's due her to participation in the 2017 FIBA EuroBasket Qualifiers with the Dutch National Team and then missed the following game against Grambling State due to injury
- Tied for the third-best field goal percentage at the 2016 ACC Tournament (71.4 percent, 15-of-21)
- Logged 15 rebounds in the fifth game of her career, the most by a Miami freshman in a game away from home during the Meier era
- Played with fellow Hurricane freshman Laura Cornelius in the Netherlands. but the two made independent decisions to attend Miami
- Has tremendous touch for a post player, shares the ball as well as anyone on the team and plays with great flow to her game

As a Freshman (2015-16): All-ACC Academic Team

Played in 33 games, starting 12 of them \dots Scored in double figures 12 times and tallied a pair of double-doubles ... Led the Hurricanes in field goal percentage (54.2), offensive rebounding (2.2) blocked shots (42) ... Ranked second on the team in rebounding (5.5), free throws made (50) and free throws attempted (81) ... Fourth on Miami in scoring (8.6) and field goals made (117) ... Scored the most points (26) and tied for the most rebounds (15) by a Hurricane all season ... Recorded the fourth-best single-season field goal percentage in program history, as well as the No. 10 single-season blocks total ... Tied the program record with four blocked shots in an NCAA Tournament game ... Became the first Hurricane in the

Katie Meier era to log 15 rebounds in a game away from home ... Ranked fifth in the ACC in field goal percentage ... Also finished No. 11 in the ACC in blocked shots (1.3) and tied for No. 12 in conferenceonly games (1.1) ... Ranked second among ACC freshmen in both field goal percentage and blocked

shots ... Also finished sixth among ACC freshmen in rebounding and No. 12 (min. 10 games played) in scoring ... Tied for the third-best field goal percentage at the 2016 ACC Tournament (71.4, 15-of-21) ... Made her Miami debut with six points and eight rebounds versus Wright State (11/13) ... Recorded eight points, the first three steals of her career and her first multi-block game at Old Dominion (11/17) ... Tallied her first double-digit scoring game with 14 points at Loyola Chicago (11/21), shooting 6-of-6 from the floor and 2-of-2 at the line, to go along with seven rebounds ... Registered her first double-double with 11 points and a season- and game-high 15 rebounds at Charlotte (11/23) ... Against La Salle (11/29), scored 12 points, shot 4-of-4 at the stripe and set season highs in assists (four) and steals (four) ... Logged 13 points on 6-of-10 shooting in the win over Illinois (12/2) ... Posted 11 points versus UMass Lowell (12/6) ... In the first start of her career, against Indiana (12/20), poured in a team-high 26 points and a game-high 14 rebounds for her second-career double-double, while shooting 10-of-13 from the floor and 6-of-7 from the line ... Recorded eight points, eight rebounds and a game-high four steals against Pittsburgh (1/7) ... Shot 5-of-5 in the victory at North Carolina (1/17) to finish with 10 points ... Tallied 12 points at third-ranked Notre Dame (2/14) ... Scored 15 points, pulled down a co-team-high seven boards and set season bests in free throws made (nine) and attempted (11) ... Registered 11 points in the ACC Tournament against Pittsburgh (3/3) ... Scored 15 points on 7-of-10 shooting in a season-best 32 minutes played in the ACC Tournament guarterfinal win versus No. 14/10 Florida State (3/4) ... Scored 17 points and tied her season high with four blocks in the NCAA Tournament against South Dakota State (3/19).

High School/Prior to Miami: Graduated from Caland Lyceum ... Played for CTO Amsterdam in the Women's First Division in the Netherlands ... Listed by ProspectsNation.com as a four-star recruit and the No. 14 international prospect in her class, including fifth among post players ... Named to the Women's First Division All-Star Team in 2015 and helped lead the team to the playoff semifinals ... Set the CTO Amsterdam career records for rebound and blocks, while ranking second in points and steals, as well as fourth in assists ... At the FIBA U19 World Championship in July 2015, ranked in the top five of the tournament in six different categories, finishing second in average efficiency rating (24.4) and free throw percentage (83.3), third in field goal percentage (51.8), fourth in both scoring (16.9) and rebounding (10.0) and fifth in blocks (2.1) ... Selected to the All-Star Five at the FIBA Ù20 Éuropean Championship Division A in July 2015 after helping the Netherlands win the bronze medal, the nation's first top-

flight medal at the European Championship, regardless of age or gender ... Led all players in the tournament in field goal percentage (55.0), tied for third in double-doubles (three), ranked fourth in scoring (14.8) and finished fifth in both rebounding (7.9) and blocks (1.4) ... Finished fifth in blocks (1.1) and sixth in rebounding (7.9) at the FIBA U18 European Championship Division A in July 2014 ... Ranked fourth in field goal percentage (43.2), sixth in blocks (1.2) and seventh in offensive rebounds (3.0) at the FIBA U18 European Championship Division A in July 2013 ... Averaged a double-double with 13.7 points and 11.7 rebounds in the FIBA U16 European Championship in July 2012 ... Also participated in four other FIBA competitions from 2011-15, for a total of nine.

Personal: Full name is Emese Eva Hof ... Name is pronounced Uh-MASE-Uh HOFF ... Nickname is Mese ... Born May 29, 1996 ... Parents are Ed Hof and Lia Mourits ... Father is an ICT system analyst and mother runs a physiotherapy practice ... Has an older sister, Roos, and a younger brother, Rik ... Both parents played basketball and sister plays professionally in Europe ... Major is undecided ... Favorite athlete is Elena Delle Donne of the Chicago Sky ... Best sports memory is winning the bronze medal at the 2015 U20

Committee								ni beca	ause sne	e teit it v	would	neip ne	er grow	on and	off th	e cour	t, as we	ell as i	ts aca	ademi	c quai	ity ar	ia sce	nic can	ıpus
CAREE Year			STICS Min	Ava	Tota FG	l FGA	Pct	3-Po	oint FGA	Pct	Free FT	Throw FTA		Off		ounds Tot	Ava	PF	FO	Ast	TO	Blk	Stl	Scorii Pts	
				19.1	117		.542	0	1	.000		81	.617	73	107	180		88			57			284 8	
2016-17	24	3	378	15.8	61	121	.504	0	1	.000	17	30	.567	30	65	95	4.0	66	4	21	31	21	15	139	5.8
TOTAL	57	15	1009	17.7	178	337	.528	0	2	.000	67	111	.604	103	172	275	4.8	154	5	45	88	63	40	423	7.4

2016-17 Opposition	Р	R	A
at Kentucky	2	0	(
vs. Albany	4	5	1
Charlotte	8	5	1
at St. John's	-	-	
Grambling State	-	-	
Texas Tech	2	2	(
at Ohio State	5	3	(
Old Dominion	3	6	1
Loyola Chicago	2	3	1
at FIU	1	3	(
Coppin State	8	6	
Maine	6	2	
Florida State	12	6	- 2
at Pittsburgh	8	1	4
at NC State	6	2	(
Notre Dame	11	6	(
Virginia Tech	14	7	
at Louisville	10	5	
at Syracuse	12	4	2
North Carolina	8	5	2
Boston College	0	3	(
at Wake Forest	4	9	(
at Florida State	4	5	(
Virginia	0	1	(
Clemson	5	1	(
at Duke	4	5	1
at Virginia Tech	-	-	
Georgia Tech	-	-	

2015-16			
Opposition	Р	R	_A
Wright State	6	8	1
Bethune-Cookman	0	1	0
at Old Dominion	8	8	1
at Loyola Chicago	14	7	2
at Charlotte	11	15	2
Milwaukee	6	7	0
La Salle	12	6	4
Illinois	13	6	0
Coppin State	9	5	1
UMass Lowell	11	3	1
vs. Baylor	9	4	0
vs. Indiana	26	14	1
FIU	4	2	0
NC State	8	6	1
at Virginia	8	3	1
Pittsburgh	8	8	0
at Clemson	7	5	1
Wake Forest	4	5	0
at North Carolina	10	4	2
Florida State	6	4	0
at Virginia Tech	0	2	1
Syracuse	6	7	0
at Boston College	6	2	0
Duke	3	6	2
at Georgia Tech	2	3	1
at Notre Dame	12	5	0
Virginia Tech	15	7	0
Louisville	4	3	0
at Florida State	5	3	0
vs. Pittsburgh	11	5	1
vs. Florida State	15	4	0
vs. Notre Dame	8	3	0
vs. South Dakota State	17	9	1

Hof Season / Career Highs Season: 14, vs. Virginia Tech, 1/11/17

Career: 26, vs. Indiana, 12/20/15 15, vs. Virginia Tech, 2/21/16

Rebounds

Season: 9, at Wake Forest, 2/2/17 Career: 15, at Charlotte, 11/23/15 9, at Wake Forest, 2/2/17

Assists

Season: 4, at Pittsburgh, 1/2/17 Career: 4*, at Pittsburgh, 1/2/17 4, at Pittsburgh, 1/2/17

Season: 3, at Duke, 2/19/17 Career: 4, vs. La Salle, 11/29/15 ACC: 3, at Do at Duke, 2/19/17

Season: 3, vs. Loyola Chicago, 12/6/16 Career: 4*, vs. South Dakota State, 3/19/16 ACC: 4, vs. Pittsburgh, 1/7/16

Field Goals Made

Season: 7, vs. Virginia Tech, 1/11/17 Career: 10, vs. Indiana, 12/20/15 ACC: 7, vs. Virginia Tech, 1/11/17

Field Goal Attempts

Season: 13, vs. Virginia Tech, 1/11/17 Career: 14+, vs. South Dakota State, 3/19/16

ACC: 13, vs. Virginia Tech, 1/11/17 Free Throws Made

Season: 3*, vs. Clemson, 2/12/17 Career: 9, vs. Virginia Tech, 2/21/16 ACC: 9, vs. Virginia Tech, 2/21/16

Free Throw Attempts

Season: 5, vs. Clemson, 2/12/17 Career: 11, vs. Virginia Tech, 2/21/16 11, vs. Virginia Tech, 2/21/16

3-Point Field Goals Made

Season: N/A Career: N/A

ACC: N/A
3-Point Field Goal Attempts

Season: N/A

Career: 1+, vs. South Dakota State, 3/19/16

ACC: N/A Minutes

Season: 26*, at Louisville, 1/15/17 Career: 32!, vs. Florida State, 3/4/16 31, vs. Virginia Tech, 2/21/16

Recorded more than once with most recent listed

! ACC Tournament game + NCAA Tournament game





SARAH MORTENSEN

Freshman | Guard/Forward | 6-1

Copenhagen, Denmark | Long Island Lutheran (N.Y.)

- The Denmark native and Belgian freshman Serena-Lynn Geldof represent the eighth and ninth different nations Katie Meier has had a player from at Miami (Belgium, Canada, Denmark, England, Jamaica, Lithuania, the Netherlands, Sweden and the USA)
- Swing player with deep 3-point range and a great nose for the ball
- Highly coachable, has great fundamentals and does things the right way on the court

High School/Prior to Miami: Attended Long Island Lutheran (N.Y.) High School as a senior ... Went to Falkonergården in Denmark prior to coming to the United States ... Ranked by ProspectsNation.com as a four-star recruit and the No. 15 international player in her class, including third among wings ... Led Long Island Lutheran to the AA state title game as a senior in 2015-16, as the team finished 19-5 and ranked third in the MSG Varsity tri-state (CT/ NJ/NY) rankings ... Named by MSG Varsity as the Long Island Player of the Year and an All-Metro First Team pick as a senior ... Also selected as the team MVP after averaging 22.5 points, 9.5 rebounds and 3.0 assists, while

shooting 57.0 percent from the field ... Averaged 14.0 points, 8.4 rebounds and 2.6 assists at the U18 European Championship Division B in July 2015 ... Recorded two double-doubles in the tournament, including posting 26 points and 13 rebounds against the host nation of Romania ... Led all players in the tournament in free throw percentage (85.7), while ranking fourth in free throws made per game (3.6), eighth in scoring and ninth in rebounding ... Tallied 14.3 points and 8.9 rebounds per game at the U16 European Championship Division B in July 2013 ... Averaged 13.7 points and 11.1 rebounds at the U16 European Championship Division B in July 2012 ... Led Denmark to the U-18 Nordic Championship title in May 2015 and was selected as the tournament MVP ... Played club basketball with BMS at both the senior and U-19 level in 2014-15 ... Named tournament MVP after the U-19 team won the Nordic Championship ... In the senior age group, averaged 18.1 points, 9.3 rebounds, 2.3 assists and shot 45.8 percent from the field, en route to earning the Talent of the Year award, given to the top young player ... Played in the Eastern European Basketball League with BMS at the U-18 level in 2013-14 and the U-17 level in 2012-13 ... Selected as an all-star both years after leading the league in scoring ... Named to the honor roll her senior year ... Three-time NBA champion Bill Wennington also attended Long Island Lutheran.

Personal: Full name is Sarah Sofie Mortensen ... Nickname is Sosa ... Born May 5, 1997 ... Parents are René and Pia Mortensen ... Father is an appraiser and mother is a secretary ... Both parents

at Kentucky	0	0	-1
vs. Albany	0	4	0
Charlotte	2	1	0
at St. John's	1	1	0
Grambling State	6	4	2
Texas Tech	0	0	0
at Ohio State	-	-	-
Old Dominion	0	0	0
Loyola Chicago	6	6	3
at FIU	12	3	0
Coppin State	6	7	-1
Maine	0	0	-1
Florida State	0	1	3
at Pittsburgh	3	1	0
at NC State	-	-	-
Notre Dame	0	0	0
Virginia Tech	10	3	0
at Louisville	0	2	0
at Syracuse	0	4	0
North Carolina	3	1	0
Boston College	1	2	0
at Wake Forest	3	1	-1
at Florida State	6	2	0
Virginia	0	0	0
Clemson	0	1	0
at Duke	6	0	0
at Virginia Tech	-		-
Georgia Tech	-	-	-

2016-17			
Opposition	Р	R	A
at Kentucky	0	0	1
vs. Albany	0	4	0
Charlotte	2	1	0
at St. John's	1	1	0
Grambling State	6	4	2
Texas Tech	0	0	0
at Ohio State	-	-	-
Old Dominion	0	0	0
Loyola Chicago	6	6	3
at FIU	12	3	0
Coppin State	6	7	1
Maine	0	0	1
Florida State	0	1	3
at Pittsburgh	3	1	0
at NC State	-	-	-
Notre Dame	0	0	0
Virginia Tech	10	3	0
at Louisville	0	2	0
at Syracuse	0	4	0
North Carolina	3	1	0
Boston College	1	2	0
at Wake Forest	3	1	1
at Florida State	6	2	0
Virginia	0	0	0
Clemson	0	1	0
at Duke	6	0	0

Mortensen Season / Career Highs **Points**

Season: 12, at FIU, 12/16/16 Career: 12, at FIU, 12/16/16 10, vs. Virginia Tech, 1/11/17

Rebounds

Season: 7, vs. Coppin State, 12/19/16 Career: 7, vs. Coppin State, 12/19/16 4, at Syracuse, 1/22/17

Assists

Season: 3*, vs. Florida State, 12/29/16 Career: 3*, vs. Florida State, 12/29/16 3, vs. Florida State, 12/29/16

Season: 1*, at Louisville, 1/15/17 Career: 1*, at Louisville, 1/15/17 ACC: 1*, at Louisville, 1/15/17

Blocked Shots

Season: 1, vs. Virginia Tech, 1/11/17 Career: 1, vs. Virginia Tech, 1/11/17 1, vs. Virginia Tech, 1/11/17

Field Goals Made

Season: 4*, vs. Virginia Tech, 1/11/17 Career: 4*, vs. Virginia Tech, 1/11/17 ACC: 4, vs. Virginia Tech, 1/11/17

Field Goal Attempts

Season: 7*, vs. Virginia Tech, 1/11/17 Career: 7*, vs. Virginia Tech, 1/11/17 7, vs. Virginia Tech, 1/11/17

Free Throws Made

Season: 1*, vs. Boston College, 1/29/17 Career: 1*, vs. Boston College, 1/29/17 1*, vs. Boston College, 1/29/17

Free Throw Attempts

Season: 2*, at Syracuse, 1/22/17 Career: 2*, at Syracuse, 1/22/17 , at Syracuse, 1/22/17

3-Point Field Goals Made Season: 3, at FIU, 12/16/16 Career: 3, at FIU, 12/16/16 ACC: 2*, at Duke, 2/19/17

3-Point Field Goal Attempts

Season: 4*, vs. Virginia Tech, 1/11/17 Career: 4*, vs. Virginia Tech, 1/11/17 4, vs. Virginia Tech, 1/11/17

Minutes

Season: 20, vs. Grambling State, 11/25/16 Career: 20, vs. Grambling State, 11/25/16 15, vs. Virginia Tech, 1/11/17

* Recorded more than once with most recent listed

played basketball growing up ... Has an older brother, Daniel, and a younger sister, Josefine ... Brother plays basketball at Barry ... Intends to major within the arts and sciences department ... Enjoys cooking and baking ... Favorite athlete is Maya Moore because of how she plays the game and how humble and likeable she is ... Best sports memories are winning Nordic Championships with both her club team and national team ... Chose Miami because of the coaching staff, family atmosphere and the hard competition in the ACC ... Committed to Miami over Boston College, George Washington and Virginia Tech.

CAREE	R ST	ATIS	STICS		Tota	ı		3-Pc	oint		Free	Throw	s		Rebo	ounds								Scoi	ring
Year	GP	GS	Min	Avg	FG	FGA	Pct	FG	FGA	Pct	FT	FTA	Pct	Off	Def	Tot	Avg	PF	FO	Ast	TO	Blk	Stl	Pts	Avg
2016-17	24	0	192	8.0	23	61	.377	15	36	.417	4	9	.444	15	29	44	1.8	24	0	12	11	1	4	65	2.7
TOTAL	24	0	192	8.0	23	61	.377	15	36	.417	4	9	.444	15	29	44	1.8	24	0	12	11	1	4	65	2.7



ADRIENNE MOTLEY

2015-16

Opposition
Wright State
Bethune-Cookman

at Old Dominion

at Loyola Chicago at Charlotte

Milwaukee La Salle

Illinois Coppin State

UMass Lowel

vs. Baylor vs. Indiana FIU NC State

at Virginia Pittsburgh at Clemson

Wake Forest

at North Carolina Florida State at Virginia Tech

at Boston College

Duke at Georgia Tech

at Notre Dame

Virginia Tech

at Florida State

vs. Pittsburgh vs. Florida State vs. Notre Dame

vs. South Dakota State 19 5

23

SENIOR | GUARD | 5-9

Newport News, Va. | Woodside

2016-17

Opposition at Kentucky vs. Albany Charlotte

at St. John's Grambling State Texas Tech

at Ohio State

Old Dominion

Loyola Chicago at FIU

Coppin State

Florida State at Pittsburgh

at NC State

Notre Dame Virginia Tech

at Louisville

at Syracuse North Carolina Boston College

at Wake Fores

at Florida State

at Virginia Tech Georgia Tech

Virginia

at Duke

Clemson

- Second-year team cocaptain
- Ranks second on the ACC's active scoring list and sits seventh on Miami's career leaderboard
- Moved into the top 10 on Miami's all-time scoring list against Grambling State (11/25/16) and became the eighth Hurricane to eclipse 1,700 points versus Virginia (2/9/17)
- Had her streak of 116 straight games played and 105 consecutive games started snapped against North Carolina (1/26/17) due to a family matter
- In the seventh game of 2015-16, became the 24th Hurricane to reach 1,000

points and the 13th to do so in under four years

- One of three Hurricanes born in the Netherlands, as her parents were both stationed there with the U.S. Military (father with Air the Force, mother with
- Katie Meier's first recruit at Miami from Virginia
- Consistently hits the difficult midrange jump shot and has improved her 3-point shooting, passing and defensive effort
- Steadying force on the team who shines in big-time moments

As a Senior (2016-17): College Sports Madness Preseason Fourth Team All-American ... Blue Ribbon Panel Preseason All-ACC Team & ACC Coaches Preseason All-ACC Team ... John R. Wooden Award Preseason Top 30 ... Naismith Trophy Player of the Year Preseason Watch List ... The Dawn Staley Award Mid-Season Watch List ... Nancy Lieberman Award Pre-Season Watch List ... Senior CLASS Award Finalist ... Miami Holiday Tournament MVP ... Miami Thanksgiving Tournament All-Tournament Team

As a Junior (2015-16): WBCA Coaches' All-America Team Honorable Mention & Regional Finalist ... Blue Ribbon Panel First Team All-ACC & ACC Coaches First Team All-ACC ... Wade Watch List ... Naismith Trophy Player of the Year Early Season Watch List ... The Dawn Staley Award Mid-Season Watch List ... Blue Ribbon Panel Preseason All-ACC Team & ACC Coaches Preseason All-ACC Team ... College Sports Madness Preseason First Team All-ACC ... Florida Sunshine Classic All-Tournament Team

Team co-captain was one of three Hurricanes to start all 33 contests ... Scored in double digits on 28 occasions, including 17 of the final 18 games, with 10 in a row to start the stretch ... Tallied 15-plus points 20 times and 20-plus eight times, the latter mark tied for fifth-most in the ACC ... Led Miami in scoring (15.7), field goals made (191), free throws made (79), free throws attempted (103), free throw percentage (min 1.5 FTA per game, 76.7) and steals (1.6) ... Ranked second among Hurricanes in 3-point percentage (36.5), 3-pointers made (58) and minutes (30.2) ... Tied for third on the team in assists (2.5) and finished fourth in field goal percentage (min. 1 FGM per game, 43.4) ... Tied for the most steals in a game (five) by a Hurricane all year ... Led or co-led Miami in scoring 19 times ... Became the 24th Hurricane to reach 1,000 career points and the 13th to do so

Р	0		Opposition 2014-15	P	0			2013-1 Opposition	4	0		
13	<i>R</i>	_ <u>A</u>	Oakland	21	R 6	<u>A</u>		North Florida	9	<i>R</i> 8	_ <u>A</u>	
7	3	4	at Middle Tennessee	0	3	0		Richmond	0	3	3	
22	4	2	North Florida	21	4	1		Middle Tennessee	2	3	4	
17	3	4	Arizona State	21	3	0		at Oakland	8	3	3	
22	5	4	Illinois State	16	5 4	2		Yale	8	5 4	2	
17	5	4		16 17	5	0			9	4	2	
14	7	5	Tulsa		7	6		St. Francis Brooklyn		4	3	
		5 4	Wisconsin	21		3		Missouri	12	0		
24	6		Jacksonville	17	1			at Minnesota	2		1	
7	2	3	Coppin State	10	3	5		Coppin State	8	1	5	
18	5	2	vs. UCLA	23	3	3		at Arizona State	6	1	2	
24	1	2	at Tulane	17	3	1		Morgan State	10	4	2	
18	5	4	Florida A&M	12	4	5		New Mexico	18	3	2	
19	3	1	LSU	16	5	1		Penn	17	6	2	
5	4	2	Boston College	16	4	3		at Wake Forest	10	6	1	
5	3	1	Notre Dame	32	7	4		Florida State	8	4	5	
20	2	1	at Virginia Tech	22	8	0		at Virginia Tech	11	3	3	
18	4	4	Clemson	15	4	0		at Boston College	11	5	0	
18	5	2	at Duke	8	3	1		NC State	14	2	3	
20	2	3	Virginia	8	3	2		at Notre Dame	10	5	1	
20	3	1	at Louisville	18	4	2		at Clemson	14	3	1	
17	6	1	at Pittsburgh	17	7	2		Duke	15	7	6	
16	4	4	Virginia Tech	16	5	1		at North Carolina	27	8	2	
13	0	1	at Florida State	14	3	4		Georgia Tech	26	3	8	
21	1	1	at Syracuse	14	3	3		Maryland	12	2	0	
13	4	1	Georgia Tech	18	6	1		at Florida State	10	3	0	
8	0	3	at NC State	27	8	2		Syracuse	5	1	3	
12	5	3	North Carolina	13	2	1		Wake Forest	15	3	4	
12	3	1	at Wake Forest	19	3	3		at Virginia	21	7	4	
18	7	2	Florida State	20	5	2		Pittsburgh	2	6	2	
19	2	3	vs. Virginia	15	5	3		vs. Florida State	11	5	3	
13	5	2	vs. Notre Dame	5	2	2		Stetson	16	5	3	
10	2	7	us Washington	70	4	1	1					

Motley Season / Career Highs Points Season: 23, at Duke, 2/19/17 Career: 32, vs. Notre Dame, 1/8/15 ACC: 32, vs. Notre Dame, 1/8/15

Rebounds

Season: 6*, vs. Virginia, 2/9/17 Career: 8*, at NC State, 2/19/15 8*, at NC State, 2/19/15

Assists

Season: 8, at Ohio State, 12/1/16 Career: 8*, at Ohio State, 12/1/16 8, vs. Georgia Tech, 2/9/14

Steals

Season: 3, vs. Notre Dame, 1/8/17 Career: 5!*, vs. Florida State, 3/4/16 ACC: 5, vs. Boston College, 1/4/15

Blocked Shots

Season: 3, vs. Texas Tech, 11/27/16 Career: 3, vs. Texas Tech, 11/27/16 vs. Boston College, 1/29/17

Field Goals Made

Season: 9, at Duke, 2/19/17 Career: 13. vs. Notre Dame, 1/8/15 13, vs. Notre Dame, 1/8/15

Field Goal Attempts

Season: 21, at Duke, 2/19/17 Career: 21, at Duke, 2/19/17 ACC: 21, at Duke, 2/19/17

Free Throws Made

Season: 6, at Ohio State, 12/1/16 Career: 8+*, vs. Washington, 3/20/15 ACC: 8, at Virginia Tech, 1/11/15

Free Throw Attempts

Season: 6, at Ohio State, 12/1/16 Career: 10+*, vs. Washington, 3/20/15 10, vs. Notre Dame, 1/8/15

3-Point Field Goals Made

Season: 4*, at Duke, 2/19/17 Career: 5, vs. Baylor, 12/19/15 ACC: 4*, at Duke, 2/19/17

3-Point Field Goal Attempts

Season: 11*, at Duke, 2/19/17 Career: 11*, at Duke, 2/19/17 11, at Duke, 2/19/17

Minutes

Season: 37, at Louisville, 1/15/17 Career: 43!, vs. Florida State, 3/6/14 38, at Georgia Tech, 2/11/16

Recorded more than once with most recent listed

! ACC Tournament game

+ NCAA Tournament game

in fewer than four years ... Finished sixth in the ACC in scoring and No. 13 in conference-only games (14.8) ... Ranked ninth in the ACC in 3-point percentage and No. 11 in conference-only action (37.0) ... Ended the season No. 10 in the ACC in free throw percentage and No. 12 in conference-only contests (78.3) ... Was No. 15 in the ACC in 3-pointers made per game (1.8) and tied for No. 11 in conference-only matchups (1.9) ... Finished No. 15 in the ACC in steals ... One of three players in the ACC to rank top 10 (or top 15) in the conference in scoring, 3-point percentage and free throw percentage and one of just two players in the top 15 of all three categories in conference-only games ... Had 13 points in the first game of the season versus Wright State (11/13) ... Scored a game-high 22 points on 10-of-17 shooting at Old Dominion (11/17) ... Tallied a co-game-high 17 points, a co-game-high four assists and a game-high three steals at Loyola Chicago (11/21) ... Registered a team-high 22 points and co-game-highs in assists (four) and steals (three) in the win at Charlotte (11/23) ... Recorded a game-high 17 points versus Milwaukee (11/27) ... Finished with 14 points and a team-high five assists against La Salle (11/29), as well as a co-team-high and co-season-high seven rebounds, while eclipsing 1,000 career points in the victory ... Scored a game- and season-high 24 points and grabbed six rebounds while shooting 11-of-18 against Illinois (12/2) ... Posted a game-high 18 points on 7-of-10 shooting versus UMass Lowell (12/6) ... Facing fourth-ranked Baylor, scored 18 points on 9-of-16 shooting from the floor, connecting on a career-high five 3-pointers on only seven attempts ... Had 18 points, shot 8-of-14 from the field and tied for the game lead with four assists in the win over Indiana (12/20) ... Shot 9-of-14 from the floor against FIU (12/22) and scored a team-high 19 points ... Poured in 20 points versus Pittsburgh (1/7), shooting 8-of-11 from the field and 4-of-4 at the line, becoming the fifth Hurricane to make at least four 3-pointers in a game without a miss ... Went 4-of-6 from 3-point range at Clemson to finish with a game-high 18 points ... Totaled 18 point against Wake Forest (1/14) ... Recorded a game-high 20 points and shot 7-of-8 at the stripe in the victory at North Carolina (1/17) ... Logged a game-best 20 points versus No. 14/13 Florida State (1/24) ... Registered a game-high 17 points and pulled down six boards at Virginia Tech (1/28) ... Posted a co-game-high 16 points and a game-high four assists against eventual

Continued on next page

ADRIENNE MOTLEY

NCAA runner-up Syracuse (2/1) ... Had 13 points at Boston College (2/4) ... Tallied a game-high 21 points in the victory over Duke (2/7) ... Scored 13 points in a season-high 38 minutes at Georgia Tech (2/11), her 10th game in a row with over a dozen points ... Logged 12 points against Virginia Tech (2/21) ... Registered a team-best 12 points versus No. 10/10 Louisville (12/25) ... Scored 18 points at No. 12/12 Florida State (2/28) ... Shot 8-of-14 in the Hurricanes' ACC Tournament against Pittsburgh (3/3) to finish with a game-high 19 points ... Scored 13 points and came away with a game-high five steals to tie her career best in the ACC Tournament quarterfinal win over No. 14/10 Florida State (3/4) ... Notched 10 points versus Notre Dame (3/5) in the ACC Tournament semifinals ... Recorded a co-game-high 19 points in the NCAA Tournament against South Dakota State (3/19).

As a Sophomore (2014-15): Blue Ribbon Panel First Team All-ACC & ACC Coaches First Team All-ACC ... College Sports Madness First Team All-ACC ... espnW National Player of the Week (1/12/15) ... ACC Player of the Week (1/12/15) ... Miami Thanksgiving Tournament MVP ... Tulane/DoubleTree Classic MVP ... Miami Holiday Tournament MVP

One of two Hurricanes to start all 33 games and posted double figures 29 times, with 15-plus on 24 occasions, 20-plus 10 times and 30-plus twice ... Led the team in field goals made (214), field goal percentage (49.2), free throws made (94), free throw percentage (min. 1 FTA per game, 76.4) and steals (47) ... Ranked first on Miami in points (16.9) and minutes (31.4) per game, as well as second in 3-point percentage (35.4), plus third in rebounds (4.2) and assists (2.1) ... Finished fifth in the ACC in scoring, No. 11 in free throw percentage. No. 11 in field goal percentage and No. 15 in 3-point percentage, as the only player in the conference top 12 in the first three categories or top 15 in all four ... Ranked eighth in the NCAA among guards in field goal percentage and No. 11 among players under six-foot ... Scored a team-high 21 points, grabbed six rebounds and tied for a game-best three steals in the season-opening win over Oakland (11/14) ... Led all players with 21 points in just 22 minutes on 8-of-10 shooting against North Florida (11/21) ... Scored a game-high 21 points against Arizona State (11/25) ... Tied for the game lead with 16 points in only 18 minutes on 7-of-9 shooting in Miami's victory over Illinois State (11/28) ... Tied for a game-high 17 points in the Miami Thanksgiving Tournament championship game win against Tulsa (11/29) ... Led all players in points (21), rebounds (seven) and assists (six) in the win over Wisconsin (12/4) ... Posted game highs in points (17) and assists (three) against Jacksonville (12/6) ... In the victory over Coppin State (12/13), tied for game highs with five assists and three steals ... Scored 23 points and shot 7-of-7 at the free throw line in Miami's victory against UCLA (12/18) ... Posted 17 points at Tulane (12/19), scoring in double digits for the 10th straight game ... Recorded five assists in the win over Florida A&M (12/28) ... Posted a team-high 16 points in the Miami Holiday Tournament championship game win over LSU (12/29) ... Recorded 16 points and a career-high five steals against Boston College (1/4) ... Set career highs in points (32), field goals made (13), field goals attempted (19) and free throws attempted (10) in Miami's win over fourthranked Notre Dame (1/8), and also matched her then-career high in minutes (36) and then-season high in rebounds (seven) as well as led the team with four assists ... Scored a game-high 22 points and equaled a career high with eight rebounds at Virginia Tech (1/11) ... Scored 15 points in Miami's win over Clemson (1/15), her fifth consecutive game with 15-plus points ... Led the team with 18 points on 8-of-12 shooting at fourth-ranked Louisville (1/25) ... Netted 17 points and grabbed seven rebounds at Pittsburgh (2/1) ... Scored a game-high 16 points in the win over Virginia Tech (2/5) ... Had a team-high four assists and a game-high three steals at No. 9/8 Florida State (2/8) ... Posted 14 points in the victory at No. 23/22 Syracuse (2/12) ... Led all players with 18 points against Georgia Tech (2/15) and tied for the team high with six rebounds ... Scored a game-high 27 points, including 17 in the first half, on 11-of-16 shooting at NC State (2/19) and equaled her career bests with three made 3-pointers, 37 minutes played and a team-high-tying eight rebounds ... Scored 13 points against No. 17/14 North Carolina (2/22) and also played a career-high-tying 37 minutes for the third game in a row ... Poured in a game-high 19 points at Wake Forest (2/26), plus set a career high with four made 3-pointers and tied for the team lead with three assists ... Led all scorers with 20 points against No. 9/8 Florida State (3/1), her 10th game with 20-plus points on the season ... Scored a game-high 15 points, her 28th straight outing with eight-plus points, and tied for the game lead with three assists in the victory over Virginia (3/5) in the ACC Tournament ... Garnered "Performance of the Day" honors from espnW on the first day of the NCAA Tournament after scoring a school NCAA Tournament record 30 points in Miami's first round victory against sixth-seeded Washington (3/20) to lead all scorers across all games on the day, and also shot 8-of-10 at the free throw line, both marks tying season highs ... Made her mark in Miami's NCAA Tournament record books against Washington, finishing tied for second in field goals made with 10 and free throws made, tied for fifth in free throws attempted, seventh in field goal percentage (min. 10 FGA) at 55.6 percent (10-of-18), ninth in free throw percentage (min. 6 FTA), and becoming one of three players to make multiple 3-pointers without a miss ... Scored 18 points, including 14 in a stretch of six-and-a-half minutes in the second half, in the second round of the NCAA Tournament at No. 3 seed lowa (3/22) and her eight made field goals tied for the ninth-most in NCAA Tournament play in program history.

As a Freshman (2013-14): Blue Ribbon Panel ACC All-Freshman Team & ACC Coaches ACC All-Freshman Team ... All-ACC Academic Team ... ACC Rookie of the Week (2/3/14)

Started 28 of 31 games played ... Averaged team-leading 11.1 points, 3.9 rebounds, 2.6 assists in 29.3 minutes per game ... Totaled 343 points, 122 rebounds, 82 assists and 908 minutes ... Hit 44.4 percent of shots (128-288) from field, 30.0 percent (21-70) of shots from three and 72.5 percent (66-91) of shots at free throw line ... Started all 16 ACC games ... In ACC play averaged team-best 13.2 points and 4.3 rebounds in 31.1 minutes ... Totaled 211 points, team-high 43 assists and 68 rebounds ... Connected on 48.5 percent (79-of-163) from field, 38.9 percent (14-of-36) from three and 70.9 percent (39-of-55) at free throw line ... Reached double-figures in 10 straight ACC games from 1/9/14 to 1/16/14 ... Reached double-figures scoring in all but three ACC games ... Led the team in scoring in nine games ... Finished fifth among freshman in ACC play with 13.2 ppg ... Averaged impressive 15.8 ppg against top-10 opponents (Notre Dame, Duke, North Carolina, Maryland) ... Season highs: 26 points at No. 6 North Carolina, 2/2/14; 8 rebounds at No. 6 North Carolina, 2/2/14; 4 steals vs. Wake Forest 2/23/14; 36 minutes vs. Georgia Tech, 2/9/14.

High School: Graduated from Woodside High School ... Ranked as the No. 27 overall player in the nation and seventh at her position by ESPN HoopGurlz ... TCIS Player of the Year ... Named TCIS First Team All-Conference ... Named 2011, 2012 and 2013 Peninsula District Player of the Year ... 2012 and 2013 Gatorade Player of the Year Finalist ... 2012 and 2013 first team all-state ... Nominee for 2013 McDonald's All-American Game ... Rated No. 27 overall and No. 7 guard in 2013 ESPN HoopGurlz rankings ... Recipient of 2013 Peninsula Sports Club Award, Outstanding High School Female Athlete of the Year ... 2012 Virginia Co-Player of the Year ... 2011-12 Eastern Region Player of the Year.

Personal: Born Sept. 27, 1995, in Amsterdam, Netherlands ... Moved to the United States at age two ... Hobbies include listening to music ... Majoring in electronic media ... Held summer jobs at Hampton University communications program and as youth league coach ... Names Rajon Rondo as athletic role model ... Her uncle, Kenny Harris, played basketball at VCU ... Daughter of Adrian and Norma Motley ... Has two sisters, Nikesha Williams and Dominique Mason.

CAREE Year			STICS Min	Avg	Tota FG	FGA	Pct	3-Po FG	oint FGA	Pct	Free FT	Throw FTA	s Pct	Off		ounds Tot	Avg	PF	FO	Ast	то	Blk	Sti	Scoring Pts Avg
2013-14	31	28	908	29.3	128	288	.444	21	70	.300	66	91	.725	49	73	122	3.9	69	1	82	64	5	39	343 11.1
2014-15	33	33	1035	31.4	214	435	.492	35	99	.354	94	123	.764	43	96	139	4.2	56	0	68	55	3	47	557 16.9
2015-16	33	33	1001	30.3	191	440	.434	58	159	.365	79	103	.767	56	63	119	3.6	53	0	84	51	2	53	519 15.7
2016-17	25	25	743	29.7	122	294	.415	49	124	.395	40	55	.727	17	53	70	2.8	54	1	72	41	9	24	333 13.3
TOTAL	122	119	3687	30.2	655	1457	.450	163	452	.361	279	372	.750	165	265	450	3.7	232	2	306	211	19	163	1752 14.4



NEYDJA **P**ETITHOMME

JUNIOR | GUARD | 5-8

Boca Raton, Fla. | Auburn | Grandview Prep

- Joined Miami for the 2016 spring semester and, in accordance with NCAA transfer rules, was eligible to begin playing for the Hurricanes following the 2016 fall semester when they played at FIU (12/16/16)
- Most local player on the Miami roster, hailing from Palm **Beach County**
- Speedy guard who plays the game at a great pace
- Defends with toughness and effort

As a Sophomore (2015-16): Transferred from Auburn University after the fall semester ... Sat out season due to NCAA transfer rules.

As a Freshman at Auburn (2014-15): Played in all 31 games, starting the final 16 ... Scored in double digits five times ... Led the Tigers in assists per game (3.2) and finished third in steals (38) ... Also ranked fifth on the team in points per game (5.5) ... Made her college debut against Troy (11/14). tallying six points, five assists and four rebounds in 21 minutes

... Recorded 11 points and connected on a season-high three 3-pointers against

Southeastern Louisiana (12/4) ... Scored 10 points and tallied a season-best eight assists at FIU (12/29) ... Posted 10 points her first-career conference game at top-ranked South Carolina (1/2) ... Logged five assists in the first start of her career at No. 10/11 Kentucky (1/8) ... Scored 11 points against No. 18/20 Mississippi State (1/26) ... Posted eight points and pulled down a season-high nine rebounds at Missouri (2/8) ... Tallied nine points in a season-high-tying 30 minutes of action at Vanderbilt (2/26) ... Notched a season-high 12 points at Alabama (3/1).

High School: Graduated from Grandview Preparatory School ... Played varsity basketball at American Heritage (Delray Beach) School in eighth and ninth grade ... Rated as a three-star prospect and a top-20 guard recruit by ESPN HoopGurlz ... McDonald's All-American Game nominee ... Grandview Prep's all-time leader in points, assists and steals ... Scored over 1,800 points in her career ... Four-time team captain and four-time district champion ... As a senior year, helped team to the class 2A state title, the first in school history ... Named MVP of the state final ... Tabbed as an FABC First Team All-State selection as a senior ... Chosen as the Palm Beach Post Small Schools Player of the Year as a junior ... Selected as the Sun Sentinel 5A-2A Player of the Year as a sophomore after leading the team to the first of three consecutive 2A state semifinal trips ... Four-time Sun Sentinel All-County selection, including as an eighth grader ... Participated in the 2011 USA U16 National Team Trials in Colorado Springs, Colo. ... Member of the Spanish National Honor Society, chess club and debate club.

Personal: Full name is Neydja D'Jenay Petithomme ... Name is pronounced NEE-Zhuh PET-Ee-Home ... Parents are Dr. Yveny Petithomme II and Junette Petithomme ... Father is a doctor and mother is a nurse

... Has a younger brother, Yveny III ... Majoring in broadcast journalism ... Career goal is to be a television anchor or broadcaster ... Enjoys playing the piano and volunteering at her church ... Favorite athlete is Chris Paul because of his finesse, smooth style of play ... Best sports memory is winning the state championship as a high school senior ... Chose Miami because of its great academics, quality of its conference and the coaching staff.

2016 17			
2016-17 Opposition	Р	R	Α
at Kentucky		-	
vs. Albany		-	
Charlotte		-	
at St. John's		-	
Grambling State		-	
Texas Tech			
at Ohio State	-	-	
Old Dominion	-	-	
Lovola Chicago	-	-	
at FIU	0	0	0
Coppin State	0	0	2
Maine	0	0	0
Florida State	-	-	-
at Pittsburgh	1	1	0
at NC State	-	-	-
Notre Dame	-	-	-
Virginia Tech	-	-	-
at Louisville	-	-	-
at Syracuse	1	0	1
North Carolina	0	1	0
Boston College	-	-	-
at Wake Forest	-	-	-
at Florida State	-	-	-
Virginia	-	-	-
Clemson	0	0	0
at Duke	-	-	-
at Virginia Tech	-	-	-
Georgia Tech	-	-	-

2014-15 (at Auburn) Opposition P R A Troy 6 4 5 Grambling State 4 3 5 FGCU 7 0 1 at Virginia 5 1 2													
FGCU													
at Winthrop	0	2	4										
Marquette	8	1	3										
Southeastern Louisiana	11	3	6										
Samford	9	1	1										
Savannah State	4	1	1										
at St. John's	0	0	0										
at SMU	0	0	4										
at FIU	10	4	8										
vs. Hampton	0	1	1										
at South Carolina	10	4	3										
Florida	7	1	3										
at Kentucky	4	3	5										
Georgia	9	2	4										
Tennessee	0	1	3										
at Alabama	5	3	3										
Mississippi State	11	0	3										
at Arkansas	1	0	3										
at Texas A&M	6	1	2										
LSU	0	2	0										
at Missouri	8	9	5										
Arkansas	7	2	1										
Ole Miss	2	4	2										
at Georgia	4	5	6										
at Vanderbilt	9	3	3										
Alabama	12	3	5										
vs. Florida	8	1	4										
vs. Texas A&M	4	1	2										

2014-15 (at Au	ourn)	
Opposition	Р	R	_A
Troy	6	4	5
Grambling State	4	3	5
FGCU	7	0	1
at Virginia	5	1	2
at Winthrop	0	2	4
Marquette	8	1	3
Southeastern Louisiana	11	3	6
Samford	9	1	1
Savannah State	4	1	1
at St. John's	0	0	0
at SMU	0	0	4
at FIU	10	4	8
vs. Hampton	0	1	1
at South Carolina	10	4	3
Florida	7	1	3
at Kentucky	4	3	5
Georgia	9	2	4
Tennessee	0	1	3
at Alabama	5	3	3
Mississippi State	11	0	3
at Arkansas	1	0	3
at Texas A&M	6	1	2
LSU	0	2	0
at Missouri	8	9	5
Arkansas	7	2	1
Ole Miss	2	4	2
at Georgia	4	5	6
at Vanderbilt	9	3	3
Alahama	12	3	5

Petithomme Season / Career Highs (Career includes one year at Auburn) Season: 1*, at Syracuse, 1/22/17 Career: 12, vs. Alabama, 3/1/15 1*, at Syracuse, 1/22/17 Rebounds Season: 1*, at Wake Forest, 2/2/17

Career: 9, at Missouri, 2/8/15 1*, at Wake Forest, 2/2/17 **Assists**

Season: 2, vs. Coppin State, 12/19/16 Career: 8, at FIU, 12/29/14

1, at Syracuse, 1/22/17 Steals Season: 1, at Pittsburgh, 1/2/17 Career: 4, vs. Grambling State, 11/17/14

1, at Pittsburgh, 1/2/17 Blocked Shots Season: N/A Career: 1*, at Missouri, 2/8/15

N/A **Field Goals Made**

Season: N/A Career: 5, vs. Mississippi State, 1/26/15

Field Goal Attempts Season: 1*, vs. Clemson, 2/12/17

Career: 13, vs. Mississippi State, 1/26/15 1*, vs. Clemson, 2/12/17 Free Throws Made

Season: 1*, at Syracuse, 1/22/17 Career: 4=, vs. Florida, 3/4/15 1*, at Syracuse, 1/22/17

Free Throw Attempts Season: 2*, at Syracuse, 1/22/17 Career: 7, vs. Alabama, 3/1/15

ACC: 2*, at Syracuse, 1/22/17 **3-Point Field Goals Made** Season: N/A

Career: 3, vs. SE Lousiana, 12/4/14

3-Point Field Goal Attempts Season: N/A Career: 5*, vs. Arkansas, 2/15/15

ACCN/A

Minutes Season: 5, at Pittsburgh, 1/2/17 Career: 30*, at Vanderbilt, 2/26/15 5, at Pittsburgh, 1/2/17

* Recorded more than once with most recent listed = SEC Tournament game

CAREE Year	GF	GS	Min	Avg	Tota FG	FGA		3-Po FG	oint FGA	Pct	Free FT		Pct	Off	Def	ounds Tot	Avg			Ast	то	Blk	Stl	Sco Pts	ring Avg
2014-15*	31	16	683	22.0	67	206	.325	19	66	.288	18	39	.462	13	53	66	2.1	40	0	98	87	3	38	171	5.5
2015-16	D١	۱P																							
2016-17	7	0	13	1.9	0	2	.000	0	0	.000	2	4	.500	0	2	2	0.3	1	0	3	1	0	1	2	0.3
TOTAL	38	16	696	18.3	67	208	.322	19	66	.288	20	43	.465	13	55	68	1.8	41	0	101	88	3	39	173	4.6
* - at Auk	burn	Unive	ersity																						



KHAILA PRATHER

Junior | Forward | 6-1



Upper Marlboro, Md. | Riverdale Baptist

- Member of the UM Student-Athlete Advisory Committee (SAAC) Executive Board
- Katie Meier's first recruit at Miami from Maryland
- Possesses the length and energy typically seen on successful Miami teams
- A tremendous leader who is incredibly intelligent, plays with high mental energy and can defend anywhere on the floor

As a Junior (2016-17): Allstate WBCA Good Works Team Nominee

As a Sophomore (2015-16): Played in all 33 games and earned a pair of starts ... Averaged 1.9 points and 2.7 rebounds ... Finished fifth on the team in both blocked shots (nine) and offensive rebounds (38) ... Scored four points and grabbed six rebounds in 20 minutes against Bethune-Cookman (11/15) ... Tallied six points and made both of her free throw attempts versus Milwaukee (11/27) ... Led all players with eight

rebounds in Miami's win over UMass Lowell (12/6) ... Recorded six boards and attempted a career-high six free throws against FIU (12/22) ... Pulled

down seven rebounds in a co-season-high 21 minutes in the Hurricanes'

victory at North Carolina (1/17) ... Blocked two shots at Boston College (2/4) ... Logged six points on 3-of-4 shooting to go along with a team-best six rebounds, a game- and career-high three blocked shots and a co-game-high, career-high-tying three steals at third-ranked Notre Dame (3/5) ... Made the first start of her career in an overtime win versus Virginia Tech

(2/21) and scored Miami's first basket of the game ... Also received the starting nod against No. 10/10 Louisville (2/25).

As a Freshman (2014-15): Played in all 33 games and ranked third on the team with 15 blocked shots ... Grabbed 105 rebounds on the season ... Made her Miami debut against Oakland (11/14), scoring four points in the game ... Had a thencareer-best six rebounds in 13 minutes in the win over North Florida (11/21) to tie for the game high ... Grabbed five rebounds against Illinois State (11/28) ... Her five rebounds in 11 minutes against Jacksonville (12/6) tied for the game high ... Set career highs with six points and three made field goals against Florida A&M (12/28), also grabbing five rebounds in the game ... Matched career highs with six points, a team-high six rebounds, three made field goals and two steals in the Miami Holiday Tournament championship game against LSU (12/29) ... Blocked multiple shots for the first time in her career in the win over Boston College (1/4) ... Matched a then-career high with six rebounds in 20 minutes of action at Virginia Tech (1/11) ... Set a then-career high with 23 minutes played against Virginia (1/21) and also equaled her thencareer best with six rebounds ... Blocked two shots at fourth-ranked Louisville (1/25), tying her season best ... Recorded multiple assists for the first time in her career against Virginia Tech (2/5) and also equaled her season high with two blocks ... Grabbed a team-leading, career-high 10 rebounds at No. 9/8 Florida State (2/8) and also played a career-high 27 minutes in the game.

High School: Graduated from Riverdale Baptist School ... Averaged 12 points, 12 rebounds and 2.5 blocks as a senior, and her team was ranked No. 10 by ESPN ... Won the Dick's Sporting Goods High School National Tournament at Madison

Square Garden as a senior and the National Association of Christian Athletes championship ... McDonald's All-American Game nominee and MVP of the 2014 Roundball Classic ... Selected to the All-Gazette Second Team as a senior ... As a junior at North Point High School, helped the team to a 4A state title and the first undefeated season in school history at 27-0, finishing No. 25 in the ESPN rankings ... Started every game of her high school basketball career ... Received two varsity letters in cross country and two in track and field ... Won the Minds in Motion Scholar Award and the Scholar Athlete Award at North Point ... Riverdale Baptist Distinguished Honor Roll as a senior, North Point Highest Honors and Honor Roll the prior three years ... Member of the National Honor Society ... Three-year WNBA veteran Tianna Hawkins also attended Riverdale Baptist.

Personal: Full name is Khaila Alese Prather ... Name is pronounced KAY-Luh PRAY-Thur ... Nicknames are "KP" and "KK" ... Born June 21, 1996 ... Parents are Craig and Susan Prather ... Has an older brother, Craig, Jr. ... Father is a captain in the U.S. Navy and played basketball at the U.S. Naval Academy, where he was a teammate of eventual NBA Hall of Famer David Robinson on the 1986-87 team that went 30-5 ... Career goal is to be a pediatrician ... Enjoys writing poetry and reading ... Athletic role models are Flana Della Donna of the Chicago Sky and Candaca Parker of the Los Angeles Snarks

Tote models are cierta belle bornie of the chicago sky and candace Parker of the Los Angeles Sparks.																									
CAREE	R ST	ATIS	STICS		Tota	ıl		3-P	oint		Free	Throw	S		Rebo	ounds								Scor	ing
Year	GP	GS	Min	Avg	FG	FGA	Pct	FG	FGA	Pct	FT	FTA	Pct	Off	Def	Tot	Avg	PF	FO	Ast	TO	Blk	Stl	Pts	Avg
2014-15	33	0	393	11.9	22	69	.319	0	0	.000	17	36	.472	41	64	105	3.2	61	0	7	30	15	11	61	1.8
2015-16	33	2	351	10.6	24	67	.358	0	0	.000	14	35	.400	38	50	88	2.7	48	0	5	40	9	16	62	1.9
2016-17	25	0	207	8.3	12	41	.293	0	0	.000	9	22	.409	38	23	61	2.4	33	1	1	18	5	11	33	1.3
TOTAL	91	2	951	10.5	58	177	.328	0	0	.000	40	93	.430	117	137	254	2.8	142	1	13	88	29	38	156	1.7

2016-17	Р	R	
Opposition at Kentucky	0	0	_ <u>A</u>
vs. Albany	2	1	0
Charlotte	5	4	0
at St. John's	1	4	0
Grambling State	5	5	0
Texas Tech	0	0	0
at Ohio State	0	0	0
Old Dominion	0	0	0
Lovola Chicago	2	5	0
	0	2	0
at FIU		5	
Coppin State	0		0
Maine	0	0	0
Florida State	-	-	-
at Pittsburgh	0	2	0
at NC State	0	0	0
Notre Dame	2	2	0
Virginia Tech	2	4	1
at Louisville	0	6	0
at Syracuse	0	1	0
North Carolina	0	4	0
Boston College	2	2	0
at Wake Forest	2	5	0
at Florida State	4	2	0
Virginia	0	2	0
Clemson	2	1	0
at Duke	4	4	0
at Virginia Tech	-	-	-
Georgia Tech	-	-	-

2015-16 Opposition	Р	0		2014-15 Opposition	Р	0	
Wright State	Δ	1 1	<u>A</u>	Oakland	<u>Ρ</u>	1 1	
Bethune-Cookman	4	6	0	at Middle Tennessee	0	3	
at Old Dominion	2	5	0	North Florida	3	6	
at Lovola Chicago	0	3	0	Arizona State	0	0	
at Charlotte	0	3	0	Illinois State	2	5	
Milwaukee	6	2	1	Tulsa	2	4	
La Salle	1	3	0	Wisconsin	0	2	
Illinois	0	2	0	Jacksonville	2	5	
Coppin State	5	2	0	Coppin State	5	4	
UMass Lowell	3	8	0	vs. UCLA	0	0	
vs. Baylor	4	2	0	at Tulane	0	0	
vs. Indiana	0	2	0	Florida A&M	6	5	
FILI	3	6	1	I SU	6	6	
NC State	3	5	0	Boston College	4	2	
at Virginia	4	4	0	Notre Dame	2	3	
Pittsburgh	1	2	0	at Virginia Tech	4	6	
at Clemson	0	1	0	Clemson	2	5	
Wake Forest	4	2	0	at Duke	2	3	
at North Carolina	2	7	1	Virginia	2	6	
Florida State	0	0	1	at Louisville	2	3	
at Virginia Tech	Δ	2	'n	at Pittsburgh	0	6	
Syracuse	0	1	0	Virginia Tech	0	2	
at Boston College	2	2	0	at Florida State	2	10	
Duke	2	0	0	at Syracuse	2	3	
at Georgia Tech	0	2	0	Georgia Tech	1	1	
at Notre Dame	6	6	1	at NC State	0	1	
Virginia Tech	2	1	0	North Carolina	1	2	
Louisville	0	5	0	at Wake Forest	0	2	
at Florida State	0	0	0	Florida State	2	2	
vs. Pittsburgh	0	1	0	vs. Virginia	0	0	
vs. Florida State	0	1	0	vs. Notre Dame	2	3	
vs. Notre Dame	0	1	0	vs. Washington	1	1	
vs. South Dakota State	0	0	0	at Iowa	2	3	

	2014-15				
	Opposition	Р	R	<u>A</u>	
	Oakland	4	1	0	
	at Middle Tennessee	0	3	0	
	North Florida	3	6	0	
	Arizona State	0	0	0	
	Illinois State	2	5	0	
	Tulsa	2	4	1	
	Wisconsin	0	2	0	
	Jacksonville	2	5	0	
	Coppin State	5	4	1	
	vs. UCLA	0	0	0	
	at Tulane	0	0	0	
	Florida A&M	6	5	1	
	LSU	6	6	0	
	Boston College	4	2	0	
	Notre Dame	2	3	0	
	at Virginia Tech	4	6	1	
	Clemson	2	5	0	
	at Duke	2	3	0	
	Virginia	2	6	1	
	at Louisville	2	3	0	
	at Pittsburgh	0	6	0	
	Virginia Tech	0	2	2	
	at Florida State	2	10	0	
	at Syracuse	2	3	0	
	Georgia Tech	1	1	0	
	at NC State	0	1	0	
	North Carolina	1	2	0	
	at Wake Forest	0	2	0	
	Florida State	2	2	0	
	vs. Virginia	0	0	0	
	vs. Notre Dame	2	3	0	
	vs. Washington	1	1	0	
	at Iowa	2	3	0	

Prather Season / Career Highs

Season: 5*, vs. Grambling State, 11/25/16 Career: 6*, at Notre Dame, 2/14/16 6, at Notre Dame, 2/14/16

Rebounds

Season: 6, at Louisville, 1/15/17 Career: 10, at Florida State, 2/8/15 10, at Florida State, 2/8/15

Season: 1, vs. Virginia Tech, 1/11/17 Career: 2, vs. Virginia Tech, 2/5/15 2, vs. Virginia Tech, 2/5/15

Steals

Season: 2, at Florida State, 2/6/17 Career: 3, at Notre Dame, 2/14/16 at Notre Dame, 2/14/16

Blocked Shots

Season: 2, at FIU, 12/16/16 Career: 3, at Notre Dame, 2/14/16 ACC: 3, at Notre Dame, 2/14/16

Field Goals Made

Season: 2, vs. Charlotte, 11/16/16 Career: 3*, at Notre Dame, 2/14/16 ACC: 3, at Notre Dame, 2/14/16

Field Goal Attempts

Season: 6, vs. Charlotte, 11/16/16 Career: 7, at Old Dominion, 11/17/15 5, at North Carolina, 1/17/16

Free Throws Made

Season: 3, vs. Grambling State, 11/25/16 Career: 3*, vs. Grambling State, 11/25/16 ACC: 3, vs. NC State, 12/30/15

Free Throw Attempts

Season: 6, vs. Loyola Chicago, 12/6/16 Career: 6, vs. Loyola Chicago, 12/6/16 4*, vs. Boston College, 1/29/17

3-Point Field Goals Made

Season: N/A Career: N/A

3-Point Field Goal Attempts

Season: N/A Career: N/A N/A

Minutes

Season: 17, at Duke, 2/19/17 Career: 27, at Florida State, 2/8/15 27. at Florida State, 2/8/15



Jessica Thomas

SENIOR | GUARD | 5-6



Gainesville, Fla. | Buchholz

- Second-year team co-captain
- Became the 25th member of Miami's 1,000 points club when she scored 12 points versus Maine (12/20/16)
- Against Clemson (2/12/17), scored 18 points to become the 17th Hurricane with 1,200 points
- Tied for second in assists per game (5.0), tied for second in 3-pointers made (11) and tied for fourth in 3-point percentage (61.1 percent, 11-of-18)

at the 2016 ACC Tournament

Classic All-Tournament Team

- Motor of the team who provides the fuel

and the spark, and challenges her teammates vocally - Has developed into a triple-threat point guard

2016-17			
Opposition	Р	R	Α
at Kentucky	10	0	-1
vs. Albany	11	0	5
Charlotte	18	1	5
at St. John's	15	5	4
Grambling State	14	0	5
Texas Tech	10	3	4
at Ohio State	16	3	5
Old Dominion	21	3	5
Loyola Chicago	4	4	5
at FIU	12	1	5
Coppin State	5	2	5
Maine	12	5	7
Florida State	20	3	-1
at Pittsburgh	10	3	3
at NC State	9	2	5
Notre Dame	15	1	3
Virginia Tech	17	4	6
at Louisville	11	2	5
at Syracuse	10	2	3 7
North Carolina	24	2	
Boston College	15	2	3
at Wake Forest	20	2	4
at Florida State	16	1	2
Virginia	15	5	3
Clemson	18	1	0
at Duke	6	0	3
at Virginia Tech	-	-	-
Georgia Tech	-	-	-

2015-16			
Opposition	P 17	R	
Wright State	17	3	
Bethune-Cookman		4	
at Old Dominion	1	3	
at Loyola Chicago	17	5	
at Charlotte	11	3	
Milwaukee	9	3	
La Salle	12	0	
Illinois	15	4	
Coppin State	16	0	
UMass Lowell	8	1	
vs. Baylor	18	4	
vs. Indiana	14	2	
FIU	15	6	
NC State	14	5	
at Virginia	12	2	
Pittsburgh	9	4	
at Clemson	13	4	
Wake Forest	12	2	
at North Carolina	13	5	
Florida State	9	3	
at Virginia Tech	14	7	
Syracuse	5	5	
at Boston College	14	6	
Duke	13	5	
at Georgia Tech	10	4	
at Notre Dame	12	4	
Virginia Tech	7	5	
Louisville	9	4	
at Florida State	14	2	
vs. Pittsburgh	6	4	
vs. Florida State	21	5	
vs. Notre Dame	17	3	
vs. South Dakota State	7	5	

2014-15			
<u>Opposition</u>	P	R	
Oakland at Middle Tennessee	7 17	2	4
North Florida	17	3	(
Arizona State	5	0	
Illinois State	5 14	1	2
	10	4	1
Tulsa	5	1	
Wisconsin Jacksonville	13	5	1
	8	2	1
Coppin State	0		
vs. UCLA	5	2	1
at Tulane	5 11	0	
Florida A&M		1	3
LSU	9 12		2
Boston College		4	3
Notre Dame	2	2	(
at Virginia Tech		1	1
Clemson	9	2	2
at Duke	8	2	3
Virginia	18	0	2
at Louisville	8	4	3
at Pittsburgh	7	3	(
Virginia Tech	2	3	(
at Florida State	14	3	1
at Syracuse	8	4	7
Georgia Tech	5	3	2
at NC State	0	2	-
North Carolina	12	9	1
at Wake Forest	4	5	3
Florida State	3	0	(
vs. Virginia	8	5	3
vs. Notre Dame	24	3	1
vs. Washington	19	6	1
vs. Iowa	20	1	3

2013-14			
Opposition	Р	R	A
North Florida	13	2	_ <u>A</u>
Richmond	10	4	-1
Middle Tennessee	11	4	2
at Oakland	15	5	6
Yale	10	2	3
St. Francis Brooklyn	7	2	
Missouri	3	1	0
at Minnesota	0	1	0
Coppin State	4	2	0
at Arizona State	10	2	-1
Morgan State	2	4	3
New Mexico	2	1	-1
Penn	3	1	2
at Wake Forest	4	4	0
Florida State	0	1	- 1
at Virginia Tech	9	3	2
at Boston College	4	0	- 1
NC State	5	0	- 1
at Notre Dame	7	2	3
at Clemson	11	3	2
Duke	0	2	2 5
at North Carolina	4	3	5
Georgia Tech	11	3	4
Maryland	0	0	0
at Florida State	0	1	0
Syracuse	2	0	0
Wake Forest	0	0	0
at Virginia	3	2	0
Pittsburgh	0	0	- 1
vs. Florida State	6	1 2	2
vs. Fiorida State	2		

Thomas Season / Career Highs

Points
Season: 24, vs. North Carolina, 1/26/17
Career: 24*, vs. North Carolina, 1/26/17
ACC: 24, vs. North Carolina, 1/26/17

Rebounds

Season: 5*, vs. Virginia, 2/9/17 Career: 9, vs. North Carolina, 2/22/15 ACC: 9, vs. North Carolina, 2/22/15

Assists

Season: 7*, vs. North Carolina, 1/26/17 Career: 7*, vs. North Carolina, 1/26/17 ACC: 7*, vs. North Carolina, 1/26/17

Steals

Season: 4, at Wake Forest, 2/2/17 Career: 5*, vs. Illinois, 12/2/15 ACC: 4*, at Wake Forest, 2/2/17

Blocked Shots

Season: 1, vs. Virginia Tech, 1/11/17 Career: 2*, vs. Florida State, 3/4/16 ACC: 1*, vs. Virginia Tech, 1/11/17

Field Goals Made

Season: 8, vs. North Carolina, 1/26/17 Career: 9!, vs. Notre Dame, 3/6/15 ACC: 8, vs. North Carolina, 1/26/17

Field Goal Attempts

Season: 20, at Wake Forest, 2/2/17 Career: 22+, at Iowa, 3/22/15 ACC: 20, at Wake Forest, 2/2/17

Free Throws Made

Season: 13, at St. John's, 11/20/16 Career: 13, at St. John's, 11/20/16 ACC: 8, at Boston College, 2/4/16

Free Throw Attempts

Season: 15, at St. John's, 11/20/16 Career: 15, at St. John's, 11/20/16 ACC: 10, vs. Virginia Tech, 1/11/17

3-Point Field Goals Made

Season: 4*, at Wake Forest, 2/2/17 Career: 5!*, vs. Notre Dame, 3/5/16 ACC: 4*, at Wake Forest, 2/2/17 **3-Point Field Goal Attempts**

Season: 9, at Wake Forest, 2/2/17 Career: 11+~, at Iowa, 3/22/15 ACC: 10, at North Carolina, 1/17/16

Minutes

Season: 42, at Ohio State, 12/1/16 Career: 42, at Ohio State, 12/1/16 ACC: 38*. vs. Virginia, 2/9/17

* Recorded more than once with most recent listed ! ACC Tournament game

+ NCAA Tournament game

~ Program NCAA Tournament record

with 15-plus points on eight occasions, and had five-plus assists 11 times ... Led the Hurricanes in assists (3.6), 3-pointers made (64) and minutes (31.6) ... Ranked second on the team in scoring (11.7), steals (1.5) and field goals made (139) ... Finished third on Miami in 3-point percentage (35.4), free throws made (45) and defensive rebounding (3.3), plus fourth in rebounding (3.7) ... Tied for the most steals in a game (five) by a Hurricane all season ... Logged the ninth-most 3-point field goal attempts (181) in a single season in program history ... Finished second in the ACC and No. 56 in Division I in assist/turnover ratio (1.94:1) and was also second in conference-only games (1.81:1) ... Ranked No. 11 in the ACC in assists, both overall and in conference-only contests (3.6) ... Ended the season tied for No. 11 in the ACC in 3-pointers made per game (1.9) both overall and in conference-only action ... Was No. 12 in the ACC in 3-point percentage ... Finished No. 24 in the ACC in scoring and tied for No. 27 in conference-only games (11.3) ... At the 2016 ACC Tournament, ranked second in assists (5.0), tied for second in 3-pointers made (11) and tied for fourth in 3-point percentage (61.1, 11-of-18) ... Scored 17 points in the first game of the season against Wright State (11/13) ... Shot 7-of-11 and posted a gamehigh 17 points at Loyola Chicago (11/21) ... Tallied 11 points and a co-team-high four assists at Charlotte (11/23) ... Recorded nine points, a game-high six assists and a game-high four steals versus Milwaukee (11/27) ... Had 12 points against La Salle (11/29) ... In the win over Illinois (12/2), logged 15 points, a co-game high five assists and a season-high and co-game-high five steals, plus had a her first-career multi-block game with a game-

As a Junior (2015-16): ACC All-Tournament Second Team ... All-ACC Academic Team ... Florida Sunshine

Team co-captain was one of three Miami players to start all 33 games ... Scored in double figures 22 times,

high two ... Posted a game-high 16 points and a co-game-high five assists versus Coppin State (12/4) ... Registered 18 points, a co-game-high six assists and zero turnovers against fourth-ranked Baylor (12/19) ... Scored 14 points versus Indiana (12/20) ... Logged 15 points and six rebounds against FIU (12/22) ... Recorded 14 points and five boards versus NC State (12/30) ... Had a team-high 12 points at Virginia (1/3), her fifth straight outing with at least a dozen points ... Totaled 13 points to go along with a game- and career-high seven assists at Clemson (1/10) ... Finished with 12 points and a co-game-high five assists against Wake Forest (1/14) ... Posted 13 points in the win at North Carolina (1/17) ... Notched 14 points and a co-team-high seven boards at Virginia Tech (1/28) ... Scored 14 points, shooting 8-of-9 from the line, and grabbed six rebounds at Boston College (2/4) ... Had 13 points and shot 4-of-7 from 3-point range in 38 minutes in the victory over Duke (2/7) ... Posted 10 points at Georgia Tech (2/11) ... Registered 12 points and a game-high five assists at third-ranked Notre Dame (2/14) ... Scored 14 points at No. 12/12 Florida State (2/28) ... Poured in a season-high 21 points in 38 minutes and made a career-best five 3-pointers on just six attempts in the ACC Tournament quarterfinal win over No. 14/10 Florida State (3/4), also tallying five assists and tying for the game lead with a career-high-tying two blocked shots ... In a career-high 39 minutes against No. 2/3 Notre Dame (3/5) in the ACC Tournament semifinals, finished with 17 points, a team-high five assists and made five 3-pointers for the second game in a row after having never previously done so.

Continued on next page

Jessica Thomas



As a Sophomore (2014-15): Started 32 of 33 games and led Miami in total assists (74) and made 3-pointers (45) ... Finished second on the team in points (9.3), steals (1.2) and minutes (26.3) per game ... Posted double figures 13 times, ending the season with the three highest points totals of her career in the final three games ... Pulled down five-plus rebounds four times in the final seven games of the year after doing so just twice in the first 57 games of her career ... Recorded a game-high four assists in the season opener against Oakland (11/14) ... Led the team with a then-career-high 17 points and three made 3-pointers at Middle Tennessee (11/17) ... Scored 11 points and had a game-high five assists in the win over North Florida (11/21) ... Had 14 points and a game-high five assists against Illinois State (11/28) ... Posted 10 points and tied for a game-high three assists in the Miami Thanksgiving Tournament championship win over Tulsa (11/29) ... Scored 13 points, hit three shots from 3-point range and tied for a game-high five rebounds against Jacksonville (12/6) ... Tied game highs with five assists, matching her season best, and three steals, equaling her then-career high, in the win over Coppin State (12/13) ... Scored 11 points in the victory against Florida A&M (12/28) and set a new career high in steals with five ... Finished with 12 points, four rebounds and three assists against Boston College (1/4) ... Netted a then-career-high 18 points and matched her then-career best with six made field goals in the victory over Virginia (1/21), while also committing just one turnover in 25 minutes and making all four of her free throw attempts ... Had zero turnovers in a then-career-high 35 minutes at fourth-ranked Louisville (1/25), while tying for the team lead in assists and steals with three each ... Posted 14 points at No. 9/8 Florida State (2/8) to tie for the team lead ... Had a career-high seven assists and just two turnovers in a then-career-high-tying 35 minutes of play in the win at No. 23/22 Syracuse (2/12) ... Dished out a game-high-tying five assists at NC State (2/19), her fifth game of the season with five-plus assists ... Scored 12 points and tied for the team lead with a career-high nine rebounds against No. 17/14 North Carolina (2/22) ... Scored a career-high 24 points on 9-of-14 shooting to lead all players in scoring against second-ranked Notre Dame (3/6) in the ACC Tournament quarterfinals, while also setting career bests in field goals made (nine) and minutes played (36) ... Posted 19 points and six rebounds in Miami's win over No. 6 seed Washington (3/20) in the first round of the NCAA Tournament and also set season highs in free throws made (six) and attempted (10), with the six makes tied for ninth in an NCAA Tournament game in program history and the 10 attempts tied for fifth ... Scored a team-high 20 points to become the 16th Hurricane to reach 20 in an NCAA Tournament game, tied for the team lead with three assists and played a career-high 37 minutes in the second round against third-seeded lowa (3/22), with her 11 3-point attempts the most in an NCAA Tournament contest in program history, her 22 field goal attempts tied for fourth and her three made 3-pointers tied for third.

As a Freshman (2013-14): Played in all 31 games, starting two ... Averaged 5.1 points, 1.9 rebounds and 1.6 assists in 17.2 minutes per game ... Totaled 158 points, 58 rebounds and 50 assists in 533 minutes ... Hit 34.2 percent (52-of-152) of shots from field, 26.1 percent (24-of-92) from 3-point range and 73.2 percent (30-of-41) at free throw line ... Appeared in every ACC game where she averaged 3.8 points and 1.5 rebounds in 14.7 minutes ... Totaled 60 points, 22 assists and 24 rebounds... Hit 29.9 percent (20-67) shots from field, 17.5 percent (7-of-40) from three and 92.9 percent (13-of-14) at free throw line ... Scored in double figures in first five games of career ... Finished the year with eight double-digit scoring games ... Season highs: 15 points at Oakland, 11/19/13; 5 rebounds at Oakland, 11/19/13; 6 assists at Oakland, 11/19/13; 3 steals vs. Yale, 11/25/13; 29 minutes played vs. North Florida, 11/8/13.

High School: Graduated from Buchholz High School ... Named 2013 Florida Miss Basketball ... Named all-state, first team all-area, 7A MVP and Father Lopez Christmas Tournament MVP ... Named team captain and Queen of the Court ... Averaged 32.0 points, 6.0 assists and 3.0 steals in senior season ... Team won class 7A State Championship ... Also member of the golf team ... Member of National Honor Society and was named Scholar-Athlete of the Year.

Personal: Full name is Jessica Lauren Thomas ... Goes by "JT" ... Born Oct. 27, 1994, in Gainesville, Fla. ... Majoring in sport administration ... Daughter of Tara and Larone Thomas ... Has three older brothers, Eric, Daren and Lamar, who played football at Miami and in the NFL.

CAREE	R ST	ATIS	STICS		Tota			3-Pc	oint		Free	Throw	S		Rebo	ounds								Scoring
Year	GP	GS	Min	Avg	FG	FGA	Pct	FG	FGA	Pct	FT	FTA	Pct	Off	Def	Tot	Avg	PF	FO	Ast	TO	Blk	Stl	Pts Avg
2013-14	31	2	533	17.2	52	152	.342	24	92	.261	30	41	.732	11	47	58	1.9	50	1	50	57	3	27	158 5.1
2014-15	33	32	868	26.3	106	309	.343	45	155	.290	50	68	.735	9	79	88	2.7	64	0	74	67	2	41	307 9.3
2015-16	33	33	1044	31.6	139	363	.383	64	181	.354	45	73	.616	12	110	122	3.7	54	1	120	62	6	50	387 11.7
2016-17	26	26	825	32.0	113	295	.383	40	133	.301	88	111	.793	2	55	57	2.2	36	0	104	73	1	44	354 13.6
TOTAL	123	93	3270	26.6	410	1119	.366	173	561	.308	213	293	.727	34	291	325	2.6	204	2	348	259	12	162	1206 9.8





ZADA WILLIAMS

Sophomore | Forward/Center | 6-2



Babson Park, Fla. | Lake Wales

- Lone first-year player to go with the Hurricanes on their European tour in the summer of 2015
- Great defensive rebounder who will put a body on someone
- Solid high post player

As a Freshman (2015-16): Played in 21 games and finished the year with 38 points and 34 rebounds ... Shot 48.5 percent from the floor, good for the eighth-best mark among ACC freshmen with at least 30 field goal attempts and the fourth-best clip on the team ... Committed just five turnovers ... Made her Miami debut at Old Dominion (11/17), grabbing one rebound ... Posted three boards and scored the first points of her career against Milwaukee (11/27) ... Pulled down five rebounds versus UMass Lowell (12/6) ... Set season highs in points (seven) and rebounds (six) in Miami's victory over FIU (12/22) ... Played a season-high 12 minutes at Clemson (1/10) and attempted a season-best eight free throws ... Scored five points in just eight minutes on the road at third-ranked Notre Dame (2/14) ... Posted six points in eight minutes of play against No. 10/10 Louisville (2/25).

2016-17		0	
Opposition	Р	R	_
at Kentucky	0	-	
vs. Albany Charlotte	4	3	
at St. John's	4	- 1	
	-		
Grambling State	8	4	
Texas Tech	-	-	
at Ohio State	-	-	
Old Dominion	-	-	
Loyola Chicago	- :	-	
at FIU	1	0	
Coppin State	2	3	
Maine	0	0	
Florida State	4	0	
at Pittsburgh	0	0	
at NC State	-	-	
Notre Dame	-	-	
Virginia Tech	-	-	
at Louisville	-	-	
at Syracuse	0	1	
North Carolina	-	-	
Boston College	-	-	
at Wake Forest	0	1	
at Florida State	-	-	
Virginia	-	-	
Clemson	0	0	
at Duke	-	-	
at Virginia Tech	-	-	
Georgia Tech	-	-	

2015-16			
Opposition	Р	R	_A
Wright State	-	-	-
Bethune-Cookman	-	-	-
at Old Dominion	0	1	0
at Loyola Chicago	0	0	0
at Charlotte	-	-	-
Milwaukee	2	3	1
La Salle	2	0	0
Illinois	-	-	-
Coppin State	4	2	0
UMass Lowell	3	5	1
vs. Baylor	0	0	0
vs. Indiana	-	-	-
FIU	7	6	2
NC State	2	3	0
at Virginia	2	1	0
Pittsburgh	0	0	0
at Clemson	3	2	0
Wake Forest	2	3	0
at North Carolina	0	1	0
Florida State	-	-	-
at Virginia Tech	0	0	0
Syracuse	-	-	-
at Boston College	0	2	0
Duke	-	-	-
at Georgia Tech	-	-	-
at Notre Dame	5	1	2
Virginia Tech	0	1	0
Louisville	6	1	0
at Florida State	-	-	-
vs. Pittsburgh	0	2	0
vs. Florida State	-	-	-
vs. Notre Dame	0	0	0
vs. South Dakota State	-	-	-

Williams Season / Career Highs

Season: 8, vs. Grambling State, 11/25/16 Career: 8, vs. Grambling State, 11/25/16 6, vs. Louisville, 2/26/16

Rebounds

Season: 4. vs. Grambling State, 11/25/16 Career: 6, vs. FIU, 12/22/15

3*, vs. Wake Forest, 1/14/16

Assists

Season: N/A Career: 2*, at Notre Dame, 2/14/16 ACC: 2, at Notre Dame, 2/14/16

Steals Season: 1, vs. Albany, 11/13/16 Career: 2*, at Notre Dame, 2/14/16

2, at Notre Dame, 2/14/16 Blocked Shots

Season: 1*, at Wake Forest, 2/2/17 Career: 1*, at Wake Forest, 2/2/17 ACC: 1*, at Wake Forest, 2/2/17

Field Goals Made

Season: 4, vs. Grambling State, 11/25/16 Career: 4, vs. Grambling State, 11/25/16 ACC: 3, vs. Louisville, 2/26/16

Field Goal Attempts Season: 4, vs. Grambling State, 11/25/16 Career: 6, vs. FIU, 12/22/15

5, vs. Louisville, 2/26/16

Free Throws Made Season: 2, vs. Charlotte, 11/16/16 Career: 3, at Clemson, 1/10/16 ACC: 3, at Clemson, 1/10/16

Free Throw Attempts

Season: 2. vs. Charlotte, 11/16/16 Career: 8, at Clemson, 1/10/16 8, at Clemson, 1/10/16

3-Point Field Goals Made

Season: N/A Career: N/A

3-Point Field Goal Attempts

Season: N/A Career: N/A N/A

Minutes

Season: 12, vs. Grambling State, 11/25/16 Career: 12*, vs. Grambling State, 11/25/16 12. at Clemson, 1/10/16

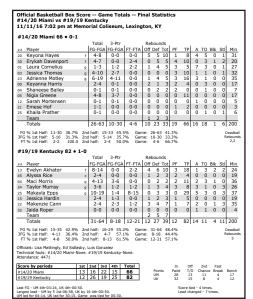
* Recorded more than once with most recent listed

High School: Graduated from Lake Wales High School Ranked as a three-star recruit by espnW
HoopGurlz FABC/Source Hoops 6A Second Team All-State and PolkPreps.com First Team All-County
as a senior McDonald's All-American Game nominee As a team captain, led her team to a 19-4 record
as a senior, including 9-3 in conference play Named First Team All-County by PolkPreps.com as a junior
after averaging 16.2 points, 10.0 rebounds and 4.0 assists per game and was selected to the second team
as a sophomore Helped her team to a regional championship game appearance as a sophomore
Tabbed as the Region 13 5A Player of the Year as a freshman Earned one varsity letter in volleyball and
one in track and field Named to the honor roll.

Personal: Full name is Zada Keandre Williams ... First name is pronounced ZAY-Duh ... Born Dec. 12, 1996 ... Parents are Kindreek and Andrea Williams ... Father is a teacher and mother is a guidance counselor ... Has a younger sister, Zaria ... Intends to major in chemistry on a pre-med track ... Career goal is to work in forensic science ... Favorite athlete is LeBron James ... Best sports memory is making the regional finals as a sophomore ... Chose Miami because of its blend of great academics and a great basketball experience ... Committed to Miami over Auburn, LIU, Southern Miss and Virginia Tech.

CAREE	R ST	ATIS	STICS		Tota	ıl		3-P	oint		Free	: Throw	S		Rebo	ounds								Sco	ring
Year	GP	GS	Min	Avg	FG	FGA	Pct	FG	FGA	Pct	FT	FTA	Pct	Off	Def	Tot	Avg	PF	FO	Ast	TO	Blk	Stl	Pts	Avg
2015-16	21	0	105	5.0	16	33	.485	0	0	.000	6	16	.375	16	18	34	1.6	14	0	6	5	1	7	38	1.8
2016-17	11	0	44	4.0	8	10	.800	0	0	.000	3	4	.750	4	9	13	1.2	3	0	0	3	2	1	19	1.7
TOTAL	32	0	149	4.7	24	43	.558	0	0	.000	9	20	.450	20	27	47	1.5	17	0	6	8	3	8	57	1.8

BOX SCORES



#14/20 Miami 77 • 1-1		Total	3-Ptr		Dah	oun	de							
** Player			FG-FGA	let et a				PF	TP	Α	то	DII	StI	Min
20 Kevona Haves	- 1	3-4	0-0	0-0	1	6	7	0	6	1	2	2	0	20
30 Erykah Davenport		3-4	0-0	4-5	2	2	4	3	10	1	2	1	3	16
n Laura Cornelius		5-7	2-4	0-0	2	2	4	1	12	2	4	ô	3	27
na lessica Thomas	q	4-11	3-7	0-0	0	0	0	1	11	5	3	0	2	26
23 Adrienne Motley	9	3-9	3-7	0-0	1	3	4	1	9	7	5	0	î	20
oo Kevanna Harris	,	5-10	1-4	0-1	3	1	4	1	11	0	1	0	2	17
04 Shaneese Bailey		0-2	0-1	3-4	1	î	- 2	4	3	0	3	0	2	12
os Nigia Greene		3-4	3-4	0-0	1	0	1	1	9	3	3	0	0	18
12 Sarah Mortensen		0-5	0-3	0-0	3	1	4	î	ő	ő	2	ŏ	ŏ	- 3
21 Emese Hof		2-4	0-0	0-2	3	2	5	2	4	1	3	0	1	-
22 Zada Williams		0-1	0-0	0-0	2	1	3	0	0	0	0	0	1	- 5
25 Khaila Prather		1-1	0-0	0-0	1	0	1	2	2	0	1	0	0	9
51 Serena-Lynn Geldof		0-2	0-0	0-0	1	2	3	0	0	0	0	1	0	7
Team					1	3	4				1			
Totals		29-64	12-30	7-12	22	24	46	17	77	20	30	4	15	200
FT % 1st Half: 4-5 80.0%	2nd		-14 42.9 I-7 42.9	9% Gan	ne: 2 ne: 1 ne: 1	9-64 2-30 7-12	45 40 58	.3% .0% .3%	***	20	30	•		
3FG % 1st Half: 6-16 37.5% FT % 1st Half: 4-5 80.0% Albany 53 • 0-2	2nd	half: 6- half: 3	14 42.9	9% Gan 9% Gan	ne: 2 ne: 1 ne: 1	9-64 2-30 7-12	45 40 58	.0%	тр	Α Α	TO			ebour 4,1
3FG % 1st Half: 6-16 37.5% FT % 1st Half: 4-5 80.0% Albany 53 ● 0-2	2nd	half: 6- half: 3 Total FG-FGA 2-6	-14 42.9 -7 42.9 3-Ptr FG-FGA 1-4	9% Gan 9% Gan FT-FTA 0-0	ne: 2 ne: 1 ne: 1	9-64 2-30 7-12 nouni Def	45 40 58 ds Tot	.0% .3% PF 0	TP 5	A 0	TO 3	Blk 0	Sti 0	Mir 21
3FG % 1st Half: 6-16 37.5% FT % 1st Half: 4-5 80.0% Albany 53 ◆ 0-2 Player 10 Bailey Hixson	2nd 2nd	Total FG-FGA 2-6 2-8	-14 42.9 I-7 42.9 3-Ptr FG-FGA	6% Gan 6% Gan FT-FTA 0-0 0-0	Reb Off	9-64 2-30 7-12 sound Def	45 40 58 ds Tot 0	.0% .3% PF 0 2	TP 5	A 0 1	TO 3 1	Blk 0	Sti O	Mir 21
3FG % 1st Half: 6-16 37.5% FT % 1st Half: 4-5 80.0% Albany 53 • 0-2	2nd 2nd	Total FG-FGA 2-6 2-8 1-2	3-Ptr FG-FGA 1-4 1-4 0-0	FT-FTA 0-0 0-0 1-2	Reti Off 0	9-64 2-30 7-12 sound Def 0 1	45 40 58 ds Tot 0 3	.0% .3% PF 0 2 4	TP 5 5 3	A 0 1	TO 3 1 1 1	Blk 0 0 0 0	Sti 0 0 2	Mir 21 32
3FG % 1st Half: 6-16 37.5% FT % 1st Half: 4-5 80.0% Albany 53 • 0-2 ** Player 10 Bailey Hixson 15 Jessica Fequiere 22 Heather Forster	2nd 2nd	Total FG-FGA 2-6 2-8	3-Ptr FG-FGA 1-4	FT-FTA 0-0 0-0 1-2 0-0	Ret: 0 0 2 0 2	9-64 2-30 7-12 sound Def 0 1 0	45 40 58 ds Tot 0 3 0 4	.0% .3% PF 0 2 4	TP 5 5 3 3 3	A 0 1 0 5	TO 3 1	0 0 0	Stl 0 0 2 0	Mir 21 32 13 27
376 % 1st Half: 6-16 37.5% FT % 1st Half: 4-5 80.0% Albany 53 ● 0-2 Player 10 Bailey Hixson 15 Jessica Fequiere 22 Heather Forster 10 Mackenzie Trpcic 22 Imanii Tate	r f	Total FG-FGA 2-6 2-8 1-2 1-5 10-17	3-Ptr FG-FGA 1-4 1-4 0-0 1-4 0-1	FT-FTA 0-0 0-0 1-2 0-0 3-3	Ret Off 0 2 0 2 3	9-64 2-30 7-12 sound Def 0 1 0 2	45 40 58 ds Tot 0 3 0 4 6	.0% .3% PF 0 2 4 1 2	TP 5 5 3 3 23	A 0 1 0 5 2	TO 3 1 1 4 4 4	Blk 0 0 0 0	Stl 0 0 2 0 3	Mir 21 32 13 27 35
3RG % 1st Half: 6-16 37.5% FT % 1st Half: 4-5 80.0% Albany 53 • 0-2 ## Player 10 Bailey Hixson 15 Jessica Fequiere 22 Heather Forster 10 Mackenzie Trpcic 12 Imani Tate 20 Khepera Stokes	f f g	Total FG-FGA 2-6 2-8 1-2 1-5 10-17 1-5	3-Ptr FG-FGA 1-4 0-0 1-4 0-1 0-1	FT-FTA 0-0 0-0 1-2 0-0 3-3 0-0	Ret: 0 0 2 0 2 3 0	9-64 2-30 7-12 sound Def 0 1 0 2 3	45 40 58 ds Tot 0 3 0 4 6 2	.0% .3% PF 0 2 4 1 2 0	TP 5 5 3 3 23 23 2	0 1 0 5 2	TO 3 1 1 4 4 4	0 0 0 0 0	Stl 0 0 2 0 3 2	Mir 21 32 13 27 35
3RG % 1st Half: 6-16 37.5% FT % 1st Half: 4-5 80.0% Albany 53 • 0-2	f f g	Total FG-FGA 2-6 2-8 1-2 1-5 10-17 1-5 2-6	3-Ptr FG-FGA 1-4 0-0 1-4 0-1 0-1 0-0	FT-FTA 0-0 0-0 1-2 0-0 3-3 0-0 0-0	Ret: 0 0 2 0 2 3 0 2	9-64 2-30 7-12 sound Def 0 1 0 2 3 2 4	45 40 58 ds Tot 0 3 0 4 6 2 6	.0% .3% PF 0 2 4 1 2 0 2	TP 5 5 3 23 23 4	A 0 1 0 5 2 1 0	TO 3 1 1 4 4 4 5	Blk 0 0 0 0 0	Stl 0 0 2 0 3 2 1	Mir 21 32 13 27 35 16
376 % 1st half: 6-16 37.5% FT % 1st half: 4-5 80.0% Albany 53 • 0-2 ** Player 10 Balley Hixson 15 Jessica Fequiere 22 Heather Forster 00 Mackenzie Trpcic 12 Imani Tate 00 Khepera Stokes 13 Bose Alyalogbe 14 Alexi Schecter	f f g	Total FG-FGA 2-6 2-8 1-2 1-5 10-17 1-5 2-6 1-2	3-Ptr FG-FGA 1-4 0-0 1-4 0-1 0-1 0-0 0-0	FT-FTA 0-0 0-0 1-2 0-0 3-3 0-0 0-0 2-4	Reb Off 0 2 0 2 3 0 2	9-64 2-30 7-12 sounn Def 0 1 0 2 3 2 4 1	45 40 58 ds Tot 0 3 0 4 6 2 6	.0% .3% PF 0 2 4 1 2 0 2 3	TP 5 5 3 3 23 2 4 4	A 0 1 0 5 2 1 0 0	TO 3 1 1 4 4 4 5 3	Blk 0 0 0 0 0 0 0 0 3	Stil 0 0 2 2 0 3 2 1 0	Mir 21 32 13 27 35 16 23
37.5% 1st half: 6-16 37.5% Albany 53 • 0-2 Albany 53 • 0-2 ***Player** 15 Balley Hixson 15 Jessica Fequiere 22 Heather Forster 10 Mackenzie Trpcic 12 Imani Tate 13 Bose Alyalogbe 14 Alexi Schecter 14 Cassandra Edwards	f f g	Total FG-FGA 2-6 2-8 1-2 1-5 10-17 1-5 2-6	3-Ptr FG-FGA 1-4 0-0 1-4 0-1 0-1 0-0	FT-FTA 0-0 0-0 1-2 0-0 3-3 0-0 0-0	Reti Off 0 2 0 2 3 0 2 0	9-64 2-30 7-12 sound Def 0 1 0 2 3 2 4 1	45 40 58 ds Tot 0 3 0 4 6 2 6 1 2	.0% .3% PF 0 2 4 1 2 0 2	TP 5 5 3 23 23 4	A 0 1 0 5 2 1 0	TO 3 1 1 4 4 4 5 3 0	Blk 0 0 0 0 0	Stl 0 0 2 0 3 2 1	Mir 21 32 13 27 35 16 23
Albany 53 • 0-2 **Player 10 Balley Hixson 10 Balley Hixson 21 Hixson 22 Heaver 23 Heaver 24 Heaver 25 Heaver 26 Heaver 26 Heaver 27 Heaver 27 Heaver 28 Heaver 28 Heaver 28 Heaver 29 Heaver 29 Heaver 20 Hea	f f g	Total FG-FGA 2-6 2-8 1-2 1-5 10-17 1-5 2-6 1-2	3-Ptr FG-FGA 1-4 0-0 1-4 0-1 0-1 0-0 0-0	FT-FTA 0-0 0-0 1-2 0-0 3-3 0-0 2-4 2-2	Ret: 0 0 2 0 2 3 0 2 0 1 0 0	9-64 2-30 7-12 nounn Def 0 1 0 2 3 2 4 1 1 0	45 40 58 ds Tot 0 3 0 4 6 2 6 1 2 0	.0% .3% PF 0 2 4 1 2 0 2 3	TP 5 5 3 23 23 4 4 4	A 0 1 0 5 2 1 0 0 0	TO 3 1 1 4 4 4 5 3 0 1	Blk 0 0 0 0 0 0 0	Stil 0 0 2 0 3 2 1 0 0	Mir 21 32 13 27 35 16 23
176 % 1st Half: 6-16 37.5%	f f g q	Total FG-FGA 2-6 2-8 1-2 1-5 10-17 1-5 2-6 1-2 1-4 21-55	3-Ptr FG-FGA 1-4 0-0 1-4 0-1 0-1 0-0 0-0 3-14	FT-FTA 0-0 0-0 1-2 0-0 3-3 0-0 0-0 2-4 2-2	Reb Off 0 2 0 2 3 0 2 0 1 10	9-64 2-30 7-12 sound Def 0 1 0 2 3 2 4 1 1 0	45 40 58 ds Tot 0 3 0 4 6 2 6 1 2 0 24	.0% .3% PF 0 2 4 1 2 0 2 3 1	TP 5 5 3 23 23 4 4 4	A 0 1 0 5 2 1 0 0	TO 3 1 1 4 4 4 5 3 0	Blk 0 0 0 0 0 0 0 0 3	Stil 0 0 2 2 0 3 2 1 0	Mir 21 32 13 27 35 16 23
Alban 53 • 0-2 Alban 54 • 0-2 Alban 55 • 0-2 Alban 55 • 0-2 Alban 55 • 0-2 Alban 56 • 0-2 Team Totals Totals Totals Totals Totals Totals	f f g q	Total FG-FGA 2-6 2-8 1-2 1-5 10-17 1-5 2-6 1-2 1-4	3-Ptr FG-FGA 1-4 0-0 1-4 0-1 0-0 0-0 0-0 3-14	FT-FTA 0-0 0-0 1-2 0-0 3-3 0-0 0-0 2-4 2-2 8-11	Reb Off 0 2 0 2 0 10 ne: 2	9-64 2-30 7-12 sounn Def 0 1 0 2 3 2 4 1 1 0 14 1-55	45 40 58 ds Tot 0 3 0 4 6 2 6 1 2 0 24	PF 0 2 4 1 2 0 2 3 1 1 15 .2%	TP 5 5 3 23 23 4 4 4	A 0 1 0 5 2 1 0 0 0	TO 3 1 1 4 4 4 5 3 0 1	Blk 0 0 0 0 0 0 0	Stil 0 0 2 2 0 3 2 1 0 0 0 8	Mir 21 32 27 35 16 23 18 15
176 % 1st Half: 6-16 37.5%	f f g q	Total FG-FGA 2-6 2-8 1-2 1-5 10-17 1-5 2-6 1-2 1-4 21-55 half: 9	3-Ptr FG-FGA 1-4 0-0 1-4 0-1 0-1 0-0 0-0 3-14	FT-FTA 0-0 0-0 1-2 0-0 3-3 0-0 0-0 2-4 2-2 8-11	Reb Off 0 2 0 2 3 0 10 10	9-64 2-30 7-12 sound Def 0 1 0 2 3 2 4 1 1 0 14 1-55 3-14	45 40 58 Tot 0 3 0 4 6 2 6 1 2 0 24	.0% .3% PF 0 2 4 1 2 0 2 3 1	TP 5 5 3 23 23 4 4 4	A 0 1 0 5 2 1 0 0 0	TO 3 1 1 4 4 4 5 3 0 1	Blk 0 0 0 0 0 0 0	Stil 0 0 2 2 0 3 2 1 0 0 0 8	Mir 21 32 27 35 16 23 18 15
## A ##	f f f g q 2nci	Total FG-FGA 2-6 2-8 1-2 1-5 10-17 1-5 2-6 1-2 1-4 21-55 half: 9 half: 9 half: 5	3-Ptr FG-FGA 1-4 1-4 0-0 1-4 0-1 0-0 0-0 3-14 2-3 3-9.1 1-4 1-4 0-1 0-1 0-0 0-0 0-0 0-0 0-0 0-0	FT-FTA 0-0 0-0 1-2 0-0 3-3 0-0 0-0 2-4 2-2 8-11	Reb Off 0 2 0 2 0 10 ne: 2	9-64 2-30 7-12 sound Def 0 1 0 2 3 2 4 1 1 0 14 1-55 3-14	45 40 58 Tot 0 3 0 4 6 2 6 1 2 0 24	PF 0 2 4 1 2 0 2 3 1 15 .2% .4%	TP 5 5 3 23 23 4 4 4	A 0 1 0 5 2 1 0 0 0	TO 3 1 1 4 4 4 5 3 0 1	Blk 0 0 0 0 0 0 0	Stil 0 0 2 2 0 3 2 1 0 0 0 8	Mir 21 32 35 16 23 18 15 200 Deadb
### Albany 53 • 0-2 ### Albany 54 • 0-2 ####	f f f g q 2ncos 5 2n	Total FG-FGA 2-6 2-8 1-2 1-5 10-17 1-5 2-6 1-2 1-4 21-55 half: 9 half: 9 thalf: 9	3-Ptr FG-FGA 1-4 1-4 0-1 0-1 0-0 0-0 3-14 -23 39.1 -3 0.0.	FT-FTA 0-0 0-0 1-2 0-0 3-3 0-0 0-0 2-4 2-2 8-11	Reb Off 0 2 0 2 3 0 10 10	9-64 2-30 7-12 sound Def 0 1 0 2 3 2 4 1 1 0 14 1-55 3-14	45 40 58 Tot 0 3 0 4 6 2 6 1 2 0 24	PF 0 2 4 1 2 0 2 3 1 15 .2% .4%	TP 5 5 3 23 23 4 4 4	A 0 1 0 5 2 1 0 0 0	TO 3 1 1 4 4 4 5 3 0 1	Blk 0 0 0 0 0 0 0	Stil 0 0 2 2 0 3 2 1 0 0 0 8	Min 21 32 13 27 35 16 23 18 15 200 0eadb
### Albany 53 • 0-2 #### Albany 54 • 0-2 #### Alba	f f f g q 2ncos 5 2n	Total FG-FGA 2-6 2-8 1-2 1-5 10-17 1-5 2-6 1-2 1-4 21-55 half: 9 half: 9 thalf: 9	3-Ptr FG-FGA 1-4 1-4 0-1 0-1 0-0 0-0 3-14 -23 39.1 -3 0.0.	FT-FTA 0-0 0-0 1-2 0-0 3-3 0-0 0-0 2-4 2-2 8-11	Reb Off 0 2 0 2 3 0 10 10	9-64 2-30 7-12 sound Def 0 1 0 2 3 2 4 1 1 0 14 1-55 3-14	45 40 58 Tot 0 3 0 4 6 2 6 1 2 0 24	PF 0 2 4 1 2 0 2 3 1 15 .2% .4%	TP 5 5 3 23 23 4 4 4	A 0 1 0 5 2 1 0 0 0	TO 3 1 1 4 4 4 5 3 0 1	Blk 0 0 0 0 0 0 0	Stil 0 0 2 2 0 3 2 1 0 0 0 8	Mir 21 32 35 16 23 18 15 200 Deadb
## Albany 53 • 0-2 ## Albany 54 • 0-2 ## Alb	f f f g q q	Total FG-FGA 2-6 2-8 1-2 1-5 10-17 1-5 1-4 21-55 thalf: 9 thalf: 5	3-Ptr FG-FGA 1-4 1-4 0-1 0-1 0-1 0-0 0-0 3-14 23 39.1 1-3 0.0 1-8 62.5 surlock	FT-FTA 0-0 0-0 1-2 0-0 3-3 0-0 0-0 2-4 2-2 8-11	Reb Off 0 2 0 2 3 0 10 10	9-64 2-30 7-12 0 0 1 1 0 2 3 2 4 1 1 0 14 1-55 3-14	45 40 58 40 3 0 4 6 2 6 1 2 0 24	0% 3% PF 0 2 4 1 2 0 0 2 3 1	TP 5 5 3 3 2 2 4 4 4 4 5 5 3	A 0 1 0 5 2 1 0 0 1	TO 3 1 1 4 4 4 4 5 3 0 1 1 26	Blk 0 0 0 0 0 0 0 0 3 0 0 3	Sti 0 0 2 0 3 2 1 0 0 0 8 R	Min 21 32 13 27 35 16 23 18 15 200 Deadb shour 2
### A ### ### ### ### ### ### ### ### #	f f g q 2ncos, F None.	Total FG-FGA 2-6 2-8 1-2 1-5 2-6 1-2 1-4 21-55 1half: 9-half: 9-half: 5-2-4 1-4 21-55 2-4 1-4 1-5 21-5 2-4 1-4 1-5 21-5 2-4 1-4 1-5 21-5 2-4 1-4 1-5 21-5 2-4 1-4 1-5 21-5 2-4 1-5 21-5 2-4 1-5 21-5 21-5 21-5 21-5 21-5 21-5 21-5	3-Ptr FG-FGA 1-4 0-0 1-4 0-1 0-1 0-1 0-0 0-0 3-14 23 39.1 3-9.1 6-2.5 9-2 9-2 9-2 9-2 9-2 9-2 9-2 9-2 9-2 9-2	9% Gar 9% Gar 0-0 0-0 1-2 0-0 3-3 0-0 2-4 2-2 8-11	Reb Off 0 2 0 2 3 0 2 0 1 10 ne: 2	9-64 2-30 7-12 sound Def 0 1 0 2 3 2 4 1 1 0 14 1-55 3-14	45 40 58 40 3 0 4 6 2 6 1 2 0 24	PF 0 2 4 1 2 0 2 3 1 1 15 .2% .4% .7%	TP 5 5 3 3 2 2 4 4 4 4 5 5 3	A 0 1 0 5 2 1 0 0 1 1	TO 3 1 1 4 4 4 5 3 0 1 1 26	Blk 0 0 0 0 0 0 0 0 3 0 0 3	Stil 0 0 2 0 3 2 1 0 0 0 8 IR	Min 21 32 13 27 35 16 23 18 15 200 Deadb

	arlotte 46 • 2-1														
Cn	iariotte 40 • 2-1		Total	3-Ptr		Reh	nun	16							
	Player		FG-FGA	FG-FGA	FT-FTA	Off	Def :	Tot	PF	TP	Ι Δ	то	Blk	SH	Min
01	Ciara Gregory	×	2-12	1-8	0-0	2	0	2	3	5	3	2	0	1	25
04	Laia Raventos	×	1-6	0-1	1-2	1	2	3	2	3	4	8	0	3	34
21	Lefty Webster		2-11	0-4	3-4	1	3	4	3	7	2	3	0	2	32
23	Kenya Ollev	×	2-2	0-0	0-0	0	1	1	2	4	0	0	0	0	9
44	Amaya Ransom		3-6	2-4	0-0	1	4	- 5	1	8	0	0	0	0	26
15	Nvilah Jamison-Myers		2-9	0-0	4-10	3	0	3	2	8	0	0	2	1	19
22	Lauren Harley		0-2	0-0	2-4	4	1	5	0	2	2	1	0	1	18
30	Jaida Robinson		1-4	0-2	1-4	0	5	5	0	3	0	2	1	0	18
34	Dara Pearson		3-5	0-0	0-0	1	3	4	1	6	0	0	1	2	19
	Team					3	4	7				2			
	Totals		16-57	3-19	11-24	16	23	39	14	46	11	18	4	10	200
F	S % 1st Half: 2-11 18.2% T % 1st Half: 4-10 40.0% 22/22 Miami 80 • 2-1	2ne	I half: 1 I half: 7-	-8 12.5 -14 50.0		ne: 1		45							sebound 5
					FT-FTA		ouni Def		PF	TP	١.	то		Sti	
**	Player	_													Min
01	Laura Cornelius Jessica Thomas		2-5 7-9	2-4	0-0	0	4	4	0	18	4	1	0	2	21
03					1-1		6	6		18	1	2		1	24
20	Keyona Hayes Adrienne Motley	×	1-1	0-0 3-4	0-0	0	2	2	1	12	2	1	0	0	16 25
23	Frykah Davennort		5-5	0-0	1-2	2	2	4	4	11	2	1	0	4	13
30	Kevanna Harris	- 1	1-6	0-0	0-0	4	5	9	2	2	3	2	0	1	27
04	Shaneese Bailey		2-3	0-0	0-0	0	3	3	1	4	2	2	0	0	13
05	Nigia Greene		2-8	2-5	0-0	0	0	0	0	6	1	1	0	2	19
12	Sarah Mortensen		1-4	0-1	0-0	0	1	1	2	2	0	1	0	0	10
21	Emese Hof		3-6	0-0	2-2	0	5	5	1	8	1	0	1	1	11
22	Zada Williams		1-1	0-0	2-2	0	1	1	ô	4	Ô	0	Ô	Ô	4
	Khaila Prather		2-6	0-0	1-2	1	3	4	3	5	0	0	0	1	14
25	Serena-Lynn Geldof		0-0	0-0	0-0	1	ő	1	3	ő	0	0	1	1	3
						3	0	3				2		, i	
	Team										21	16	2	14	200
51	Totals			10-19		11		44		80	21	10	-		
51 F0 3F0	Totals 3 % 1st Half: 18-31 58.1% 3 % 1st Half: 9-17 52.9%	2no	half: 13	-32 40.6 -2 50.0	5% Gan	ne: 3	1-63 0-19	49	.2%	80	21	10	_		Deadbal sebound
3F0	Totals G % 1st Half: 18-31 58.1% G % 1st Half: 9-17 52.9% T % 1st Half: 2-4 50.0%	2nd 2nd	half: 13 half: 1 half: 6	-32 40.6 -2 50.0 -7 85.7	5% Gan 1% Gan 1% Gan	ne: 3	1-63 0-19	49	.2%	80	21	10	_		ebound
FO 3FO F	Totals 3 % 1st Half: 18-31 58.1% 3 % 1st Half: 9-17 52.9% T % 1st Half: 2-4 50.0% cials: Dee Kanter, Jennifer R.	2ni 2ni ezac,	i half: 13 i half: 1 i half: 6 Erika Hen	-32 40.6 -2 50.0 -7 85.7 riman-Car	5% Gan 1% Gan 1% Gan	ne: 3	1-63 0-19	49	.2%	80	21	10	_		ebound
FC 3FC Offi- Tect Atte	Totals G % 1st Half: 18-31 58.1% G % 1st Half: 9-17 52.9% T % 1st Half: 2-4 50.0%	2ni 2ni ezac,	i half: 13 i half: 1 i half: 6 Erika Hen	-32 40.6 -2 50.0 -7 85.7 riman-Car	5% Gan 1% Gan 1% Gan	ne: 3	1-63 0-19	49	.2%	80	21	10	2		ebound
FC 3FC F Offi Ted Atte	Totals 3 % 1st Half: 18-31 58.1% 3 % 1st Half: 9-17 52.9% 7 % 1st Half: 2-4 50.0% clals: Dee Kanter, Jennifer R. hnical fouls: Charlotte-None.	2ni 2ni zac, #22/	i half: 13 i half: 1 i half: 6 Erika Hen 22 Miami-	-32 40.6 -2 50.0 -7 85.7 riman-Car None.	5% Gan 1% Gan 7% Gan marota	ne: 3	1-63 0-19 3-11	49 52 72	.2% .6% .7%	0	r	2nd	R	I R	ebound 1
FO 3FO FO Ted Atte Mian Sco	Totals 3 % 1st Half: 18-31 58.1% 3 % 1st Half: 9-17 52.9% 5 % 1st Half: 9-17 52.9% 7 % 1st Half: 2-4 50.0% clais: Dee Kanter, Jennifer R hincal fouls: Charlotte-None. inclain cuis: Charlotte-None. ore by periods ariotte	2ne 2ne 2ac, #22/ 1st 10	half: 13 half: 1 half: 6 Erika Hen 22 Miami-	-32 40.6 -2 50.0 -7 85.7 riman-Car None.	5% Gan 1% Gan 7% Gan marota	ne: 3	1-63 0-19 3-11	49 52 72	.2% .6% .7%	0 1/		2nd	Fig. Brit	I R	ebound 1
FO 3FO FO Ted Atte Mian Sco	Totals 3 % 1st Half: 18-31 58.1% 3 % 1st Half: 9-17 52.9% 7 % 1st Half: 9-4 50.0% cials: Dee Kanter, Jennifer & hnical fouls: Charlotte-None. ndance: 582 mi (Fla.) ranked No. 22/22 pre by periods	2ni 2ni zac, #22/	i half: 13 i half: 1 i half: 6 Erika Hen 22 Miami-	-32 40.6 -2 50.0 -7 85.7 riman-Car None.	5% Gan 1% Gan 7% Gan marota	ne: 3	1-63 0-19 3-11	49 52 72	.2% .6% .7%	0	ff O co	2nd	Fa Bri	I R	ebound 1

Official Basketball Box Sco		ne Tota	als Fi	nal S	Statis	tics						
#22/22 Miami vs St. John': 11/20/16 7:00 p.m. at Que		Y. (Carı	nesecca	Are	na)							
#22/22 Miami 62 • 3-1		-										
,	Total	3-Ptr		Dah	ounds							
ee Player		FG-FGA	ET ETA				TP		то	Blk	cul	Min
00 Kevanna Harris r		0-0	0-2	2		5 3	2	0	2	0	2	20
20 Keyona Hayes r		2-3	1-1		11 1		13	4	2	2	1	33
30 Erykah Davenport		0-0	4-8	4		9 2	16	1	3	2	1	34
33 Jessica Thomas		0-0	13-15	1		5 3	15	4	6	0	1	35
23 Adrienne Motlev		0-2	3-4	0		3 4	5	0	5	1	1	24
o4 Shaneese Bailey	1-3	0-0	2-2	2		2 4	4	0	2	1	0	10
os Nigia Greene	2-3	0-0	1-3	2		2 1	5	0	1	1	2	33
12 Sarah Mortensen	0-0	0-0	1-2	0		1 0	1	0	0	0	0	2
25 Khaila Prather	0-0	0-0	1-2	3		4 1	1	0	1	0	0	9
Team	0-0	0-0	1-2	0		6	-				۰	,
Totals	17-49	2-8	26-39			8 20	62	9	22	7	8	200
	d half: 1 d half: 17	-7 14.3 -24 70.8				25.0% 66.7%						ebound 8
	Total	3-Ptr		Reb	ounds							
ee Player			FT-FTA				те	А	то	Blk	Stil	Min
	FG-FGA	3-Ptr FG-FGA 5-7	FT-FTA		Def To	ot PF	TP	A 1	TO 6	Blk 1		Min 31
20 Akina Wellere r	FG-FGA 7-12	FG-FGA		Off E	Def To						Stl 2	
20 Akina Wellere r 24 Jade Walker r	FG-FGA 7-12 0-2	FG-FGA 5-7	0-0	0 110	1 4	ot PF 1 5	19	1	6	1	2	31
20 Akina Wellere r 24 Jade Walker r 35 Imani Littleton r	7-12 0-2 1-2	5-7 0-0 0-0 0-2	0-0 2-2 1-4 1-2	0 1 3	1 4 5 0	ot PF 1 5 5 5 8 3 1 4	19 2 3 1	1 0 2 0	6 3 1	1 0 2 0	0 0 1	31 10 22 10
20 Akina Wellere r 24 Jade Walker r 35 Imani Littleton r 00 Alisha Kebbe g	7-12 0-2 1-2 0-5 2-13	5-7 0-0 0-0 0-2 0-6	0-0 2-2 1-4 1-2 0-0	0 1 3 1 0 0	1 4 5 0 7	1 5 5 5 8 3 1 4 7 5	19 2 3 1 4	1 0 2 0 4	6 3 1 1 3	1 0 2 0 0	2 0 0 1	31 10 22 10 36
20 Akina Wellere r 24 Jade Walker r 35 Imani Littleton r 00 Alisha Kebbe 9 04 Aaliyah Lewis 9	7-12 0-2 1-2 0-5	5-7 0-0 0-0 0-2	0-0 2-2 1-4 1-2	0 1 3	0ef To 1 4 5 0 7	ot PF 1 5 5 5 8 3 1 4 7 5 1 0	19 2 3 1	1 0 2 0	6 3 1 1 3 3	1 0 2 0	2 0 0 1 0	31 10 22 10
Akina Wellere r Jade Walker r Jamani Littleton r Alisha Kebbe g Aaliyah Lewis g Tamesha Alexander	7-12 0-2 1-2 0-5 2-13	5-7 0-0 0-0 0-2 0-6	0-0 2-2 1-4 1-2 0-0	0 0 1 3 1 0 0 0 1 1	0ef To 1 4 5 0 7 1	ot PF 1 5 5 5 8 3 1 4 7 5 1 0 1 0	19 2 3 1 4 0 0	1 0 2 0 4 0	6 3 1 1 3	1 0 2 0 0	2 0 0 1 0 0	31 10 22 10 36 3
Akina Wellere Adade Walker Ada Sade Sade Sade Sade Sade Sade Sade Sa	FG-FGA 7-12 0-2 1-2 0-5 2-13 0-0 0-0 2-3	FG-FGA 5-7 0-0 0-0 0-2 0-6 0-0 0-0	0-0 2-2 1-4 1-2 0-0 0-2 0-0 1-4	0 1 3 1 0 0 0 1 1 1 1 1	0ef To 1 4 5 0 7 1 0 0	ot PF 1 5 5 5 8 3 1 4 7 5 1 0 1 0 1 2	19 2 3 1 4 0 0 5	1 0 2 0 4 0 0	6 3 1 1 3 3 0 1	1 0 2 0 0 0 0	2 0 0 1 0 0 0	31 10 22 10 36 3 1
20 Akina Wellere r 24 Jade Walker r 35 Imani Littleton r 00 Alisha Kebbe g 04 Aaliyah Lewis g 01 Tamesha Alexander 02 Kendyl Nunn 13 Crystal Simmons 15 Andrayah Adams	FG-FGA 7-12 0-2 1-2 0-5 2-13 0-0 0-0 2-3 1-8	FG-FGA 5-7 0-0 0-0 0-2 0-6 0-0 0-0 0-0 0-0	0-0 2-2 1-4 1-2 0-0 0-2 0-0 1-4 3-4	0 1 1 3 1 0 0 0 1 1 1 0 0	Def To 1 4 5 0 7 1 0 0	ot PF 1 5 5 5 8 3 1 4 7 5 1 0 1 0 1 2 1 2	19 2 3 1 4 0 0 5	1 0 2 0 4 0 0 2	6 3 1 1 3 3 0 1 0	1 0 2 0 0 0 0	2 0 0 1 0 0 0 1	31 10 22 10 36 3 1 32 13
Akina Wellere Akina Wellere Alade Walker Imani Littleton Alisha Kebbe Aliyah Lewis Tamesha Alexander Kendyl Nunn Crystal Simmons Andrayah Adams Jordan Agustus	FG-FGA 7-12 0-2 1-2 0-5 2-13 0-0 0-0 2-3 1-8 0-3	FG-FGA 5-7 0-0 0-2 0-6 0-0 0-0 0-0 0-4 0-0	0-0 2-2 1-4 1-2 0-0 0-2 0-0 1-4 3-4 1-2	Off 0 1 3 1 0 0 1 1 1 0	Def To 1 4 5 0 7 1 0 0 0 1	ot PF 1 5 5 5 8 3 1 4 7 5 1 0 1 0 1 2 1 2 1 0	19 2 3 1 4 0 0 5 5	1 0 2 0 4 0 0 2 0	6 3 1 1 3 3 0 1 0 2	1 0 2 0 0 0 0 0	2 0 0 1 0 0 0 1 0	31 10 22 10 36 3 1 32 13 9
200	FG-FGA 7-12 0-2 1-2 0-5 2-13 0-0 0-0 2-3 1-8 0-3 1-3	FG-FGA 5-7 0-0 0-0 0-2 0-6 0-0 0-0 0-0 0-4 0-0 0-0	0-0 2-2 1-4 1-2 0-0 0-2 0-0 1-4 3-4 1-2 0-0	Off 0 1 3 1 0 0 1 1 1 0	Def To 1 4 5 0 7 1 0 0 0 1 0	ot PF 1 5 5 5 8 3 1 4 7 5 1 0 1 0 1 2 1 2 1 0 0 2	19 2 3 1 4 0 0 5 5 1 2	1 0 2 0 4 0 0 2 0 0	6 3 1 1 3 3 0 1 0 2	1 0 2 0 0 0 0 0 0	2 0 0 1 0 0 0 1 0 0	31 10 22 10 36 3 1 32 13 9
200 Akina Wellere 1	FG-FGA 7-12 0-2 1-2 0-5 2-13 0-0 0-0 2-3 1-8 0-3	FG-FGA 5-7 0-0 0-2 0-6 0-0 0-0 0-0 0-4 0-0	0-0 2-2 1-4 1-2 0-0 0-2 0-0 1-4 3-4 1-2	Off I	Def To 1 4 5 0 7 1 0 0 1 0 0 2	ot PF 1 5 5 5 8 3 1 4 7 5 1 0 1 0 1 2 1 2 1 0 0 2 4 4	19 2 3 1 4 0 0 5 5	1 0 2 0 4 0 0 2 0	6 3 1 1 3 3 0 1 0 2	1 0 2 0 0 0 0 0	2 0 0 1 0 0 0 1 0	31 10 22 10 36 3 1 32 13 9
20 Akina Wellere 24 Jade Walker 25 Imani Littleton 26 Alisha Kebbe 26 Aaliyah Lewis 27 Kendy Nunn 28 Kendy Nunn 29 Cystal Simmons 27 Jordan Agustus 28 Jordan Agustus 28 Jordan Agustus 38 Sandra Udobi 28 Maya Singleton Team	FG-FGA 7-12 0-2 1-2 0-5 2-13 0-0 0-0 2-3 1-8 0-3 1-3 4-9	FG-FGA 5-7 0-0 0-0 0-2 0-6 0-0 0-0 0-0 0-4 0-0 0-0	0-0 2-2 1-4 1-2 0-0 0-2 0-0 1-4 3-4 1-2 0-0	Off 0 1 3 1 0 0 1 1 1 0 2 4	Def To 1 4 5 0 7 1 0 0 1 0 0 2 2	ot PF 1 5 5 5 8 3 1 4 7 5 1 0 1 0 1 2 1 2 1 0 0 2 4 4	19 2 3 1 4 0 0 5 5 1 2 8	1 0 2 0 4 0 0 2 0 0 0	6 3 1 3 3 0 1 0 2 1	1 0 2 0 0 0 0 0 0 0	2 0 0 1 0 0 0 1 0 0 2	31 10 22 10 36 3 1 32 13 9 11 22
20 Akina Wellere 24 Jade Walker 35 Imani Littleton 36 Imani Littleton 47 Jane 48 Jade Walker 59 Aaliyah Lewis 50 Aaliyah Lawis 50 Andrayah Adams 51 Andrayah Adams 52 Jordan Agustus 53 Sandra Udobi 58 Maya Singleton 58 Totals 59 Totals 50 Totals 50 Totals	FG-FGA 7-12 0-2 1-2 0-5 2-13 0-0 0-0 2-3 1-8 0-3 1-3 4-9	FG-FGA 5-7 0-0 0-2 0-6 0-0 0-0 0-0 0-4 0-0 0-0 0-0	0-0 2-2 1-4 1-2 0-0 0-2 0-0 1-4 3-4 1-2 0-0 0-0	Off 0 1 3 1 0 0 1 1 1 0 2 4	Def To 1 4 5 0 7 1 0 0 1 0 0 2 2	ot PF 1 5 5 5 8 3 1 4 7 5 1 0 1 0 1 2 1 2 1 0 0 2 4 4	19 2 3 1 4 0 0 5 5 1 2	1 0 2 0 4 0 0 2 0 0 0	6 3 1 1 3 3 0 1 0 2	1 0 2 0 0 0 0 0 0	2 0 0 1 0 0 0 1 0 0 2	31 10 22 10 36 3 1 32 13 9
20 Akina Wellere 17 24 Jade Waller 17 25 Imani Littleton 17 26 Allyah Lewis 18 26 Allyah Lewis 18 27 Kendy Nunn 18 27 Kystal Simmons 18 28 Jordan Agustus 18 28 Jordan Agustus 18 28 Jordan Agustus 18 28 Jordan Agustus 19 28 Maya Singleton 17 20 Totals 18 27 Kendy Nunn 18 28 Kend	FG-FGA 7-12 0-2 1-2 0-5 2-13 0-0 0-0 2-3 1-8 0-3 1-3 4-9	FG-FGA 5-7 0-0 0-2 0-6 0-0 0-0 0-0 0-4 0-0 0-0 0-0 5-19	0-0 2-2 1-4 1-2 0-0 0-2 0-0 1-4 3-4 1-2 0-0 0-0	Off 0 1 3 1 0 0 1 1 1 0 2 4	Def To 1 4 5 0 7 1 0 0 1 0 0 2 2 2 3 8-60 -19	ot PF 1 5 5 5 8 3 1 4 7 5 1 0 1 0 1 2 1 2 1 0 0 2 4 4	19 2 3 1 4 0 0 5 5 1 2 8	1 0 2 0 4 0 0 2 0 0 0	6 3 1 3 3 0 1 0 2 1	1 0 2 0 0 0 0 0 0 0	2 0 0 1 0 0 0 0 1 0 0 0 2	31 10 22 10 36 3 1 32 13 9 11 22
20 Akina Wellere 1 20 Akina Wellere 1 21 Janda Wilker 1 21 Jaman Littleton 1 20 Akina Kebbe 1 20 Akina Kebbe 1 20 Tamesha Akesander 2 20 Endryl Mun 1 21 Crystal Simmons 1 21 Andrayah Adams 2 20 Janda Akusander 1 20 Akina A	FG-FGA 7-12 0-2 1-2 0-5 2-13 0-0 0-0 2-3 1-8 0-3 1-3 4-9 18-60 d half: 10 d half: 2 d half: 5 , Keith Mill	FG-FGA 5-7 0-0 0-0 0-2 0-6 0-0 0-0 0-0 0-4 0-0 0-0 0-0 5-19 12 41.7	0-0 2-2 1-4 1-2 0-0 0-2 0-0 1-4 3-4 1-2 0-0 0-0	Off E	Def To 1 4 5 0 7 1 0 0 1 0 0 2 2 2 3 8-60 -19	ot PF 1 5 5 5 8 3 1 4 7 5 1 0 1 0 1 2 1 2 1 0 0 2 4 4 6 7 32 30.0% 26.3%	19 2 3 1 4 0 0 5 5 1 2 8	1 0 2 0 4 0 0 2 0 0 0	6 3 1 1 3 3 0 1 0 2 1	1 0 2 0 0 0 0 0 0 0	2 0 0 1 0 0 0 0 1 0 0 0 2	31 10 22 10 36 3 1 32 13 9 11 22 200
20 Akina Wellere 1 20 Akina Wellere 1 21 Jane Wilker 1 21 Archard Adams 1 21 Crystal Simmons 1 21 Archard Adams 1 21 Archard Adams 1 22 Kendyl Nun 1 21 Crystal Simmons 1 23 Andrayah Adams 1 24 Maya Singleton 1 25 Totals 1 26 Totals 1 26 Totals 1 27 Siz Held 2-3 20 26 79 27 27 1 27 Siz Held 2-4 3 50 79 27 27 1 27 Siz Held 2-4 3 50 79 27 27 1 28 Totals 1 28 To	FG-FGA 7-12 0-2 1-2 0-5 2-13 0-0 0-0 2-3 1-8 0-3 1-8 0-3 1-8 4-9 18-60 d half: 20 d half: 5- , Keith Mill St. John's	FG-FGA 5-7 0-0 0-0 0-2 0-6 0-0 0-0 0-0 0-0 0-0 0-0 5-19 1-30 33.3 3-8 25.6 12 41.7	0-0 2-2 1-4 1-2 0-0 0-2 0-0 1-4 3-4 1-2 0-0 0-0 9-20 9-20 Total	0 1 1 3 1 0 0 1 1 0 0 1 1 0 0 2 4 1 1 4 1 1 1 1 1 1 1 1 1 1 1 1 1 1 1	0 1 4 5 0 7 7 1 0 0 0 1 1 0 0 0 2 2 2 3 3 3 60 1-19 1-20	ot PF 1 5 5 5 5 5 8 8 3 1 4 7 5 1 0 1 2 1 2 1 2 1 2 1 2 4 4 6 7 32 30.0% 45.0%	19 2 3 1 4 0 0 5 5 1 2 8	1 0 2 0 4 0 0 0 2 0 0 0 0 0 0	6 3 1 1 3 3 3 0 1 0 2 1 0 2 2 1	1 0 2 0 0 0 0 0 0 0 0 0 4	2 0 0 1 0 0 0 1 0 0 0 2 6	31 10 22 10 36 3 1 32 13 9 11 22 200 Deadball
20 Akina Wellere 1 24 Jade Walker 1 25 Iman Littleton 1 25 Iman Littleton 1 26 Algaria Make 1 26 Algaria Make 1 26 Algaria Make 1 26 Kendy Nun 1 26 Cystal Simmons 1 26 Andrayah Adams 22 Jordan Agustus 22 Jordan Agustus 23 Jordan Agustus 24 Jordan Agustus 27 Sandra (Jobb) 26 Mayas Singleton 1 27 Otals 1 27 Give 1 Hartis 1 1 2 2 3 % 2 7 F % 12 Hartis 1 2 2 3 % 2 7 F % 12 Hartis 1 2 3 % 7 8 9 9 9 9 9 9 9 9 9 9 9 9 9 9 9 9 9 9	FG-FGA 7-12 0-2 1-2 0-5 2-13 0-0 0-0 2-3 1-8 0-3 1-8 0-3 1-8 4-9 18-60 d half: 20 d half: 5- , Keith Mill St. John's	FG-FGA 5-7 0-0 0-0 0-2 0-6 0-0 0-0 0-0 0-0 0-0 5-19 1-30 33.2 erNone.	0-0 2-2 1-4 1-2 0-0 0-2 0-0 1-4 3-4 1-2 0-0 0-0 9-20	0 1 1 3 1 0 0 1 1 0 0 1 1 0 0 2 4 1 1 4 nee: 11 nee: 5 9	Def To 1 4 5 0 7 1 0 0 1 0 0 2 2 2 3 8-60 -19	ot PF 1 5 5 5 5 5 8 3 1 4 7 5 1 0 1 2 1 2 1 0 0 2 4 4 6 7 32 30.0% 45.0%	19 2 3 1 4 0 0 5 5 1 2 8	1 0 2 0 4 0 0 0 2 0 0 0 0 0 0 0	6 3 1 1 3 3 3 0 1 0 2 1 0 2 2 1	1 0 2 0 0 0 0 0 0 0 0 1 0 0	2 0 0 0 1 0 0 0 0 0 0 2 6	31 10 22 10 36 3 1 32 13 9 11 22 200

Official	Basketball Box	Scor	e G	ame Tot	als Fi	nal Sta	tistic	s				
	ling State vs #21											
11/25/	16 4:29 p.m. at	Wat	sco Ce	enter (Co	oral Gal	oles, Fla	3.)					
Gramb	ling State 61 • 1	-4										
			Total	3-Ptr		Rebour						
** Play	er		FG-FG		FT-FTA			PF T		то в		
	nisha Neal		4-10	0-1	0-2	2 4	6	3 1			0 1	38
	kyla Hill		7-13		2-4	3 3	6	4 10			0 2	35
	min Boyd		3-10	2-7	3-4	0 3	3	2 1			0 2	32
	mine Torian 'Nae Andrews		3-5	3-5	1-2	0 3	3	1 10			0 0	33
	erra Parsons		1-3	0-0	0-0	0 0	0		2 2		1 0	7
	na lones		0-2	0-0	0-0	0 0	0	0 0			0 0	5
	idiah Pearson		0-0	0-0	0-0	0 0	0	1 (0 0	2
	ae Taylor		0-5	0-0	0-0	0 1	1	0 (0 0	ō	0 0	9
24 Cha	intiara Lewis		1-1	0-0	0-0	1 0	1	1 :	2 0	0	0 0	2
25 Alia	h Kennedy		1-2	0-0	0-0	0 1	1	1 :	2 0	0	0 0	3
Tea						3 7	10					
Tota	als		24-62	5-17	8-14	12 24	36	15 6	1 9	16	1 6	200
3FG % 1: FT % 1:	st Half: 11-33 33.39 st Half: 0-8 0.09 st Half: 2-4 50.09 2 Miami 89 • 4-1	% 2nd	d half:	13-29 44.1 5-9 55.1 6-10 60.1	5% Gar	ne: 24-6 ne: 5-17 ne: 8-14	29.4	4%				Deadbai tebound 3
,			Total	3-Ptr		Rebour	nds					
** Play	er		FG-FG	A FG-FGA	FT-FTA	Off Def	Tot	PF T	P A	то в	lk Stl	Min
oo Key	anna Harris		3-8	0-2	1-1	3 5	8	1 :			0 4	26
	sica Thomas	*	5-12		0-0	0 0	0	0 1			0 2	29
	ona Hayes		3-6	1-1	1-2	1 6	7	2 1		2	1 0	20
	ienne Motley	*	5-13		0-0	1 2	3	3 1			0 0	28
	kah Davenport Ineese Bailev		3-3	0-0	3-3	0 2	2	4 9			1 0	12
	ia Greene		3-8	2-7	0-0	0 0	0	0 1			0 0	19
	ah Mortensen		3-7	0-1	0-0	2 2	4		5 2		0 1	20
	la Williams		4-4	0-0	0-0	1 3	4	1 1			0 0	12
	ila Prather		1-2	0-0	3-4	2 3	5	1 '	5 0	2	1 1	13
sı Sen	ena-Lvnn Geldof		1-2	0-0	1-1	1 1	2	1	3 0	0	1 0	7
Tea	m					3 3	6					
Tota	als		35-70	9-25	10-14	14 29	43	16 89	18	11	4 10	200
BFG % 1: FT % 1: Officials: I	st Half: 4-5 80.09 Lawson Newton, Dawr fouls: Grambling State	% 2nd % 2nd n Marsi	d half: h, Linda	6-16 37.5 6-9 66.5 Miles	% Gar P% Gar	ne: 35-7/ ne: 9-25 ne: 10-1	36.0	0%				Deadba tebouni 1
	:e: 725											
Attendanc		1st	2nd 3	rd 4th	Total			In	Off	2nd	Fast	
Attendanc	neriods										Break	Bench
Attendance Score by	periods		10 1	4 23	61	Poir	its .					
ttendano	g State	1st 14 22		4 23	61 89	GRA LIM	MW	28	15	11	8 10	6 39

Official Basketball Box Texas Tech vs #21/22 11/27/16 12:00 p.m. a	Mian	ni												
Texas Tech 56 • 3-2														
		Total	3-Ptr			boun								
## Player		FG-FGA	FG-FGA	FT-FTA	Off	Def		PF	TP	Α	TO	Blk	Stl	Min
02 Ivonne CookTaylor	*	4-7	0-0	0-0	0	5	5	0	8	0	3	0	2	30
04 Recee Caldwell	*	2-12	2-9	2-2	0	2	2	1	8	2	2	0	1	35
os Larryn Brooks	*	2-6	2-4	0-0	1	0	1	1	6	3	2	0	0	30
12 Jada Terry	*	4-5	0-0	3-6	1	5	6	4	11	0	0	1	0	26
23 Arella Guirantes	*	6-16	1-5	1-2	0	3	3	1	14	2	3	0	1	36
10 Grayson Bright		0-0	0-0	0-2	1	0	1	0	0	1	0	1	1	10
20 Brittany Brewer		2-4	0-0	1-2	3	1	4	3	5	0	4	1	0	17
32 Dayo Olabode		1-2	1-1	1-2	1	2	3	2	4	0	1	0	0	13
42 Ionna McKenzie		0-0	0-0	0-0	0	0	0	0	0	0	0	0	0	3
Team					3	5	8						_	
Totals		21-52	6-19	8-16	10	23	33	12	56	8	15	3	5	200
FG % 1st Half: 10-26 38.59 3FG % 1st Half: 2-7 28.69 FT % 1st Half: 1-4 25.09	b 2nd	d half: 11 d half: 4 d half: 7	12 33.3	1% Gar	ne: 2 ne: i		31	1.4% 1.6% 1.0%						Deadball ebounds 5
#21/22 Miami 74 • 5-1	L													
		Total	3-Ptr			boun								
## Player				FT-FTA					TP		TO			Min
oo Keyanna Harris	*	2-5	0-1	0-1	2	3	5	2	4	1	3	0	1	23
03 Jessica Thomas	*	3-12	0-7	4-6	0	3	3	0	10	4	1	0	0	37
20 Keyona Hayes		5-12		2-2			10		12	3	2	2	2	27
23 Adrienne Motley	*	6-11	2-4	0-0	1	3	4	1	14	3	0	3	2	33
30 Erykah Davenport		4-6 8-13	0-0 6-10	0-0	4	4	8	2	22	0	0	0	0	26
01 Laura Cornelius		1-2	0-10	0-0	1	3	4	1		0	1	0	0	12
os Nigia Greene		0-2	0-1	0-0	0	0	0	0	2	0	1	0	0	10
12 Sarah Mortensen		0-2	0-2	0-0	0	0	0	0	0	0	0	0	0	10
21 Emese Hof		1-3	0-0	0-0	1	1	2	2	2	0	0	1	0	6
25 Khaila Prather		0-0	0-0	0-0	0	Ô	0	0	ő	0	0	0	0	3
Team					0	2	2		ĭ				ŭ	_
Totals		30-66	8-25	6-9	15	24	39	12	74	12	9	6	6	200
FG % 1st Half: 14-32 43.8% 3FG % 1st Half: 3-11 27.3% FT % 1st Half: 0-1 0.0% Officials: Billy Smith, Carla Four Technical fouls: Texas Tech-Nor Attendance: 722	2nı 2nı tain,	d half: 16 d half: 5- d half: 6 deffrey Sn	i-34 47.1 -14 35.7 i-8 75.0	.% Gar 1% Gar 1% Gar	ne: 3		45	i.5% !.0% i.7%						Deadball ebounds 1
Score by periods				Total				In	Of		2nd	Fa		
Texas Tech	9	14 20		56		Point	s	Paint 22	T/\		hanci 12	Bro		Bench
#21/22 Miami	13	18 19	24	74		UM		30	19		13	í		26
Last FG - TTU 4th-00:42, UM 4th-0. Largest lead - TTU by 1 3rd-06:17, TTU led for 00:08, UM led for 39:17	UM by								core ti					
1 TO rea for do:od. UM led for 39:17	. vam	e was tied	101 00:35.											

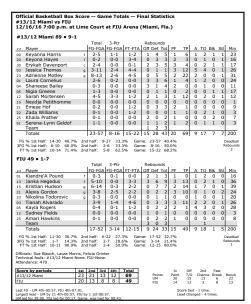
obs. Keyonne Harris r 3-8 2-2 0-0 1 5 6 1 8 1 1 0 0 obs. Keyonne Hayes r 9-14 1-1 7-7 1 5 6 4 23 1 0 1 1 2 8 2 0 0 1 1 2 8 2 0 1 1 2 4 <t< th=""><th> </th><th> </th><th> </th><th> </th><th> 14 15 15 15 15 15 15 15</th></t<>					14 15 15 15 15 15 15 15
00 Keyona Harris r 3-8 2-2 0-0 1 5 6 1 8 1 1 0 0 0 20 Keyona Hayes r 9-14 1-1 4-7 1 5 6 4 23 1 2 0 0 0 10 Eryckah Davenport r 5-7 0-0 0-0 3 7 1.0 5 10 0 0 0 0 0 10 Eryckah Davenport r 5-7 0-0 0-0 3 7 1.0 5 10 0 0 0 0 0 0 10 Eryckah Davenport r 5-7 0-0 0-0 3 7 1.0 5 10 0 10 0 0 0 0 10 Eryckah Davenport r 5-7 0-0 0-0 1 1 2 8 8 2 0 0 0 12 10 Expara Common State	00 Keyanna Harris r 3-8 2-2 0-0 1 5 1 8 1 0 0 1 5 6 1 8 1 1 1 1 1 0 0 2 2 2 0 0 1 5 1 0 0 0 3 2 1 1 0 0 0 3 7 1 5 6 0 0 1 0 0 0 3 7 1 5 6 0 1 1 0	00 Keyanna Harris r 3-8 2-2 0-0 1 5 1 8 1 0 0 1 5 6 1 8 1 1 1 1 1 0 0 2 2 2 0 0 1 5 1 0 0 0 3 2 1 1 0 0 0 3 7 1 5 6 0 0 1 0 0 0 3 7 1 5 6 0 1 1 0	200 Keyanna Harris r 3.88 2.2 0.0 1 5 6 1 8 1 1 0 0 2 0 0 1 5 6 1 8 1 1 0 0 0 0 0 1 5 1 0 0 0 3 7 1 5 6 1 8 1 1 7 8 0 0 2 1 1 0 0 0 3 7 1 5 0 0 0 0 3 7 1 5 0	00 Keyanna Harris 1 3.8 2.2 0.0 1 5 1 8 1 1 0 0 2 2 0.0 1 5 6 1 8 1 1 0 0 2 2 2 0 0 1 5 7 0 0 0 3 7 1 5 6 1 8 1 1 7 8 0 0 2 1 0 0 0 3 7 1 5 0 0 0 0 0 3 7 1 5 0 <th>00 Keyanna Harris</th>	00 Keyanna Harris
20 Keyna Hayes	200	200	200	200	200 Keynon Hayes 1 9-14 1-1 4-7 1 5 6 4 22 1 2 0 0 3
30 Erykah Davemport r 5-7 0-0 0-0 3 7 10 5 10 0 0 0 0 0 0 0 20 Jessica Thomas s 4-8 1-1 7-8 0 3 3 2 16 5 1 0 1 20 Adrienne Motley s 1-11 0-4 6-6 0 1 1 1 2 8 8 2 0 0 0 1 Laura Commelius 3-7 1-3 4-6 1 4 5 4 11 3 1 0 1 0 Shaneses Balley 1-1 0-0 2-2 0 0 0 2 4 1 1 3 1 0 1 0 1 0 Shaneses Balley 1-1 0-0 2-2 0 0 0 2 4 1 1 3 1 0 1 0 1 0 1 0 1 0 1 0 1 0 1 0 1	200 Fryand Davemport 7 5-7 0-0 0-0 3 7 10 5 10 0 0 0 0 1	200 Fryand Davemport 7 5-7 0-0 0-0 3 7 10 5 10 0 0 0 0 1	20	200 Frykan Dawenport 7 5-7 0-0 0-0 3 7 10 5 10 0 0 0 0 1 3	200 Fryand Davemport 5-7 0-0 0-0 3 7 10 5 10 0 0 0 0 1
03 Jessica Thomas	201 Essica Thomas 0 4+8 1-1 7-8 0 3 2 2 16 5 1 0 1	201 Essica Thomas 0 4+8 1-1 7-8 0 3 2 2 16 5 1 0 1	32 Session Thomas	202 Essical Thomas 0 4-8 1-1 7-8 0 3 2 2 16 5 1 0 1 4	202 Lesical Thomas
23 Adrienne Motley 9 1-11 0-4 6-6 0 1 1 2 8 8 2 0 0 0 1 Laura Compellus 3-7 1-3 4-6 1 4 5 4 11 3 1 0 1 0 Shaneses Balley 1-1 0-0 2-2 0 0 0 2 4 0 1 0 1 1 0 1 0 Shigis Greene 3-7 2-4 1 1-2 1 1 2 0 9 0 0 0 0 2 1 Emest Hof 2-4 0 0 1-1 2 1 1 2 0 9 0 0 0 0 2 2 1 Emest Hof 2-4 0 0 0 1-1 2 1 0 1 0 0 0 0 0 0 2 1 Emest Hof 2-4 0 0 0 1-1 2 1 0 0 0 0 0 0 0 0 0 0 0 0 0 0 0 0 0	223 Addrenne Mottley	223 Addrenne Mottley	232 Addrene Motley	223 Addrenne Mottley	222 Addrane Mottley
01 Laura Cornellus 3-7 1-13 4-6 1 4 5 4 11 3 1 0 1 0 0 2-2 0 0 2 4 0 1 0 1 0 </td <td> 201 Laura Cornellus 33.7 1.3 4.6 1 4.5 4 11 3 0 1 1 </td> <td> 201 Laura Cornellus 33.7 1.3 4.6 1 4.5 4 11 3 0 1 1 </td> <td> 23 Laura Cornellus 3.7 1.3 4.6 1 4.5 4 11 3 0 1 1 24 Shaneese Baley 1.1 0.0 2.2 0 0 0 2 4 0 1 0 1 25 Nigia Greene 3.7 2.4 1.2 1 1 2 0 9 0 0 0 0 1 25 Nigia Greene 3.7 2.4 1.2 1 1 2 0 9 0 0 0 0 0 25 Khalia Prather 0.0 0.0 0.0 0 0 0 1 0 0 2 0 0 25 Khalia Prather 0.0 0.0 0.0 0 0 0 1 0 0 2 0 0 26 Khalia Prather 0.0 0.0 0.0 0 0 0 0 1 0 0 0 0 27 Shalia Prather 0.0 0.0 0.0 0 0 0 0 0 </td> <td> 201 Laura Cornellus 33.7 1.33 4.6 1 4.5 4 11 31 0 1 1 </td> <td> 20 Laura Cornellus 3-7</td>	201 Laura Cornellus 33.7 1.3 4.6 1 4.5 4 11 3 0 1 1	201 Laura Cornellus 33.7 1.3 4.6 1 4.5 4 11 3 0 1 1	23 Laura Cornellus 3.7 1.3 4.6 1 4.5 4 11 3 0 1 1 24 Shaneese Baley 1.1 0.0 2.2 0 0 0 2 4 0 1 0 1 25 Nigia Greene 3.7 2.4 1.2 1 1 2 0 9 0 0 0 0 1 25 Nigia Greene 3.7 2.4 1.2 1 1 2 0 9 0 0 0 0 0 25 Khalia Prather 0.0 0.0 0.0 0 0 0 1 0 0 2 0 0 25 Khalia Prather 0.0 0.0 0.0 0 0 0 1 0 0 2 0 0 26 Khalia Prather 0.0 0.0 0.0 0 0 0 0 1 0 0 0 0 27 Shalia Prather 0.0 0.0 0.0 0 0 0 0 0	201 Laura Cornellus 33.7 1.33 4.6 1 4.5 4 11 31 0 1 1	20 Laura Cornellus 3-7
os Shaneses Balley 1-1 0-0 2-2 0 0 0 2 4 0 1 0 1 0 1 0 1 0 5 Nigia Greene 3-7 2-4 1-2 1 1 2 0 9 0 0 0 0 2 2 1 Ennes Hof 2-4 0-0 1-1 2 1 1 2 0 9 0 0 0 0 2 2 1 Ennes Hof 2-4 0-0 1-1 2 1 3 3 5 0 2 0 0 1 0 1 0 0 0 0 0 0 0 0 0 0 0 0 0	os Shancese Balley 5 Nigia Greene 37 2-4 1-2 1 1 2 0 9 0 0 2 4 0 1 0 1 1 2 1 1 1 0 0 0 5 0 1 0 1 0 1 1 1 0 1 0 1 0	os Shancese Balley 5 Nigia Greene 37 2-4 1-2 1 1 2 0 9 0 0 2 4 0 1 0 1 1 2 1 1 1 0 0 0 5 0 1 0 1 0 1 1 1 0 1 0 1 0	38 Shanesee Balley	os Shancese Balley 5 Nigila Greene 3.7 0.4 1.2 1 1 2 0 0 0 2 4 0 1 0 1 1 1 2 1 1 1 0 0 0 2 1 1 1 2 1 1 1 0 0 1 1 1 1	so Shanesee Balley 5 Nigia Greene 3.7
05 Niglia Greene 3-7 2-4 1-2 1 1 2 0 9 0 0 2 0 0 1-1 2 1 3 5 0 2 0 <td>08 Niglia Greene 33.7 2.4 1.2 1 1 2 0</td> <td>08 Niglia Greene 33.7 2.4 1.2 1 1 2 0</td> <td> 25 Nigla Greene 37,7 2,44 1,2 1 1,2 0,9 0,0 0,0 2 1,2 26 Emisse Nof 2,4 0,0 1,1 2,1 3,3 5,0 2,0 0,5 25 Khalia Prather 0,0 0,0 0,0 0,0 1,0 0,2 0,0 1,2 25 Khalia Prather 0,0 0,0 0,0 0,0 1,0 0,2 0,0 1,2 26 Khalia Prather 0,0 0,0 0,0 0,0 1,0 0,2 0,0 1,2 27 Khalia Prather 1,3 1,3 1,3 1,3 1,3 1,3 1,3 1,3 27 Khalia Prather 1,3 1,3 1,3 1,3 1,3 1,3 1,3 28 Khalia Prather 1,3 1,3 1,3 1,3 1,3 1,3 1,3 1,3 27 Khalia Prather 1,3 1,3 1,3 1,3 1,3 1,3 1,3 1,3 1,3 28 Khalia Prather 1,3 1,3 1,3 1,3 1,3 1,3 1,3 1,3 1,3 1,3 1,3 1,3 28 Khalia Prather 1,5 1,5 1,5 1,5 1,5 1,5 1,5 1,5 1,5 1,5 28 Khalia Prather 1,5</td> <td>08 Niglia Greene 33.7 2.4 1.2 1.1 2 0.9 0.0 0.0 0.2 1.2 22 Emisse Hof 2.4 0.0 1.1 2 1.3 3.5 0.2 0.0 1.2 25 Khalia Frather 0.0 0.0 0.0 0.0 0.0 0.0 1.0 0.2 0.0 0.0 25 Khalia Frather 0.0<td>08 Niglia Greene 33.7 2.4 1.2 1 1 2 0</td></td>	08 Niglia Greene 33.7 2.4 1.2 1 1 2 0	08 Niglia Greene 33.7 2.4 1.2 1 1 2 0	25 Nigla Greene 37,7 2,44 1,2 1 1,2 0,9 0,0 0,0 2 1,2 26 Emisse Nof 2,4 0,0 1,1 2,1 3,3 5,0 2,0 0,5 25 Khalia Prather 0,0 0,0 0,0 0,0 1,0 0,2 0,0 1,2 25 Khalia Prather 0,0 0,0 0,0 0,0 1,0 0,2 0,0 1,2 26 Khalia Prather 0,0 0,0 0,0 0,0 1,0 0,2 0,0 1,2 27 Khalia Prather 1,3 1,3 1,3 1,3 1,3 1,3 1,3 1,3 27 Khalia Prather 1,3 1,3 1,3 1,3 1,3 1,3 1,3 28 Khalia Prather 1,3 1,3 1,3 1,3 1,3 1,3 1,3 1,3 27 Khalia Prather 1,3 1,3 1,3 1,3 1,3 1,3 1,3 1,3 1,3 28 Khalia Prather 1,3 1,3 1,3 1,3 1,3 1,3 1,3 1,3 1,3 1,3 1,3 1,3 28 Khalia Prather 1,5 1,5 1,5 1,5 1,5 1,5 1,5 1,5 1,5 1,5 28 Khalia Prather 1,5	08 Niglia Greene 33.7 2.4 1.2 1.1 2 0.9 0.0 0.0 0.2 1.2 22 Emisse Hof 2.4 0.0 1.1 2 1.3 3.5 0.2 0.0 1.2 25 Khalia Frather 0.0 0.0 0.0 0.0 0.0 0.0 1.0 0.2 0.0 0.0 25 Khalia Frather 0.0 <td>08 Niglia Greene 33.7 2.4 1.2 1 1 2 0</td>	08 Niglia Greene 33.7 2.4 1.2 1 1 2 0
21 Emese Hof 2-4 0-0 1-1 2 1 3 3 5 0 2 0 0 Team Farther 0-0 0-0 0-0 0-0 1 1 0 0 2 0 0 Team Totals 13-167 (7-15 25-22 10 30 40 124 54 18 13 0 5 12 16 0 12 16 16 16 16 16 16 16 16 16 16 16 16 16	21 Emisse Hof 2-4 0-0 1-1 2 1 3 3 5 0 2 0 0 5 5 Khaila Frather 0-0 0-0 0-0 0-0 1 0 0 1 1 0 0 2 0 0 5 5 Khaila Frather 0-0 0-0 0-0 0 0 0 0 1 0 0 0 1 0 0 2 0 0 0 5 5 Khaila Frather 0-0 0-0 0 0 0 0 0 0 0 0 0 0 0 0 0 0 0	21 Emisse Hof 2-4 0-0 1-1 2 1 3 3 5 0 2 0 0 5 5 Khaila Frather 0-0 0-0 0-0 0-0 1 0 0 1 1 0 0 2 0 0 5 5 Khaila Frather 0-0 0-0 0-0 0 0 0 0 1 0 0 0 1 0 0 2 0 0 0 5 5 Khaila Frather 0-0 0-0 0 0 0 0 0 0 0 0 0 0 0 0 0 0 0	22 Emese Hof 2-4 0-0 0 1-1 2 1 3 3 5 0 2 0 0 5 5 5 Khaila Prather 0-0 0-0 0-0 0 0 0 1 1 0 0 2 0 0 0 5 5 Khaila Prather 0-0 0-0 0 0-0 0 0 0 0 0 0 0 0 0 0 0 0	212 Ences Hof 224 0-0 0 1-1 2 1 3 3 5 0 2 0 0 5 2	212 Emese Hof 224 0-0 1-1 2 1 3 3 5 0 2 0 0 5 2 2 5 Khaila Prather 0-0 0-0 0-0 0-0 1 0 0 1 1 0 0 2 0 0 5 2 5 Khaila Prather 1-0 0-0 0 0-0 0 0 0 0 0 0 0 0 0 0 0 0 0
25 Khalis Prather 0-0 0-0 0-0 0 0 1 1 0 0 2 0 0 Team Team Totals 31-67 7-15 25-32 10 30 40 24 94 18 13 0 51 1 3 4 1 1 1 1 1 1 1 1 1 1 1 1 1 1 1 1	255 Khalis Prather 0-0 0-0 0-0 0 0 0 1 0 0 2 0 0 1	255 Khalis Prather 0-0 0-0 0-0 0 0 0 1 0 0 2 0 0 1	25 Khalis Prather	255 Mails Prather	255 Khalis Prather
Team 1 3 4 1 1 1 1 1 1 1 1 1 1 1 1 1 1 1 1 1	Team	Team	Team	Team	Team
Totals 31.67 [7-15] [25-22] [10 30 40] [24 94] [18 13 0 5]; To % list Half: 1.3-3 38.4% 2nd Half: 16-31 51.6% 07: 2.3 66.7% 0.5me: 1.1-67 46.0% 82 376% list Half: 3-6 50.0% 2nd Half: 3-8 37.5% 07: 1-1 100.0 Game: 7-15 46.7% Ref Tf % list Half: 214 65.7% 2nd Half: 8-12 66.7% 07: 5-6 83.3% Game: 25-32 78.1% #9/10 Ohio State 89 • 5-3 Total 3-Ptr Rebounds	Totals 31-67 7-15 25-32 10 3 0 40 24 94 81 3 0 5 22+ 15 10 10 10 10 10 10 10	Totals 31-67 7-15 25-32 10 3 0 40 24 94 81 3 0 5 22+ 15 10 10 10 10 10 10 10	Totals 31-67 7-15 25-32 10 3 0 40 24 9 4 81 3 0 5 22*	Totals 31-67 7-15 25-32 10 3 0 40 24 94 18 13 0 5 22* To % 1st Holf 1-12-33 39-4% 2nd Holf 1-51 5.64-0% 70 - 23 - 65-7% 6mm: 13-67 6.83-10 To % 1st Holf 1-12-33 39-4% 2nd Holf 1-51 5.64-0% 70 15 - 10.00 6 Game: 1-75 46-7% Rebour 1-7% 1st Holf 1-2-14 65-7% 2nd Holf 1-8 12 65-7% 70 15 - 6 83-3% Game: 2-5-32 78-1.% 49 ##9/10 Ohio State 89 • 5-3 Total 3-Ptr Rebounds ##9/10 Ohio State 89 • 5-3 22 Alexa Hort 5-6 0-0 1-3 2 3 2 3 5 2 11 1 0 3 0 3: 23 Alexa Hort 5-6 0-0 1-3 2 3 2 3 5 2 11 1 0 3 0 3: 25 Alexa Hort 5-6 0-0 1-3 2 3 2 3 5 2 1 1 1 0 3 0 3: 25 Klasky Mitchell 9-21 5-11 6-7 0 4 4 4 2 9 2 5 0 1 4* 85 Sierne Calhour 9-21 5-11 6-7 0 4 4 2 9 2 5 0 1 4* 85 Sierne Calhour 9-21 5-11 6-7 0 4 4 4 2 9 2 5 0 1 4* 85 Sierne Calhour 9-21 5-11 6-7 0 4 4 4 5 3 5 0 1 1 0 12* 85 Sierne Calhour 9-22 0-0 0 5 1 3 1 2 1 1 0 0 0 0 0 0 0 0 0 0 0 0 0 0 0 0	Totals 31-67 7-15 25-32 10 3 0 40 24 94 18 1 3 0 5 22
FG % 1st Half: 13-33 39.4% 2nd half: 16-31 51.6% OT: 2-3 66.7% Game: 31-67 46.3% De 376 % 1st Half: 3-6 30.3% 2nd half: 3-8 37.5% OT: 1-1 10.03 Game: 7-15 46.7% half FM sit Half: 21-4 63.7% 2nd half: 5-1 66.7% OT: 5-6 63.3% Game: 7-5-78.1% #9/10 Ohio State 89 • 5-3 Total 3-Ptr Rebounds	Fig.	Fig.	Fig. 1, 1 1, 1 1, 1 1, 2 1, 2 1, 2 1, 2 1, 3 1, 4 1,	150 151 152 153 154 152 155 156 157	150 151 152 153 154 152 151 154
3f6 % is theif: 3-6 50.0% 2nd half: 3-8 37.5% OT: 1-1 100.0 Game: 7-15 46.7% Reb FT % ist half: 12-14 85.7% 2nd half: 8-12 66.7% OT: 5-6 83.3% Game: 25-32 78.1% #9/10 Ohio State 89 • 5-3 Total 3-Ptr Rebounds	Fig. 1,000	Fig. 1,000	### ### ### ### ### ### ### ### ### ##	### ### ### ### ### ### ### ### ### ##	Fig. 10.00
	22 Alexa Hart f 5-6 0-0 1-3 2 3 5 2 11 1 0 3 0 3 3 3 2 1 1 0 3 0 3 3 1 3 0 1 3 0 0 3 1 1 4 4 4 1 7 3 0 1 3 0 1 6 0 4 4 29 2 5 0 1 4 4 29 2 5 0 1 4 4 29 2 5 0 1 4 4 29 2 5 0 1 4 4 29 2 5 0 1 <th>22 Alexa Hart f 5-6 0-0 1-3 2 3 5 2 11 1 0 3 0 3 3 3 2 1 1 0 3 0 3 3 1 3 0 1 3 0 0 3 1 1 4 4 4 1 7 3 0 1 3 0 1 6 0 4 4 29 2 5 0 1 4 4 29 2 5 0 1 4 4 29 2 5 0 1 4 4 29 2 5 0 1 4 4 29 2 5 0 1<th>22 Alexa Hart f 5-6 0-0 1-3 2 3 5 2 11 1 0 3 0 3 22 Shayla Cooper f 6-11 1-4 4-6 4 7 11 4 7 1 17 3 0 3 30 Kelsey Mitchell 9 9-21 5-11 6-7 0 4 4 29 2 0 0 0 32 Asia Boose 9 1-6 0-3 2-2 2 1 3 0</th><th>22 Alexa Hart r 5-6 0-0 1-3 2 3 5 2 11 1 0 3 0 3 32 Shayla Cooper r 6-11 1-4 4-6 4 7 11 4 3 1 7 3 8 0 1 3 2 1 1 7 3 8 0 1 3 2 2 1 4 4 29 2 5 0 1 4 20 Asia Doss g 1-6 0-3 2-2 1 4 5 5 4 2 1 0 0 0 1 0 0 0 1 0 0 0 1 0 0 0 1 0 0 0 1 0 0 0 0 0 0 1 0 0 0 1 0 0 0 1 0 0 0 1 0 0 0 1 0 0 0 0 1 0 0 0 1 0 0 0 0 0 0 0 0 0 0 0 0 0 0<th>22 Alexa Hart * 5.6 0-0 1.3 2.3 \$ 2.1 1.0 3.0 3.3 23 Shayla Copper 6-11 1.4 4.6 4.7 1.1 4.7 3.8 0.1 3.0 3.3 06 Kelesy Mitchell 9-2.1 5-11 6-7 0.0 4.4 4.29 2.5 0.1 0.0 0.0 0.0 20 Asia Doss 9-1.6 0.3 2.2 2.1 3.1 8.0 0.0 0.0 0.0 0.0 0.0 0.0 0.0 0.0 0.0 0.0 0.0 0.0 0.0 0.0 0.0 0.1 0.0<!--</th--></th></th></th>	22 Alexa Hart f 5-6 0-0 1-3 2 3 5 2 11 1 0 3 0 3 3 3 2 1 1 0 3 0 3 3 1 3 0 1 3 0 0 3 1 1 4 4 4 1 7 3 0 1 3 0 1 6 0 4 4 29 2 5 0 1 4 4 29 2 5 0 1 4 4 29 2 5 0 1 4 4 29 2 5 0 1 4 4 29 2 5 0 1 <th>22 Alexa Hart f 5-6 0-0 1-3 2 3 5 2 11 1 0 3 0 3 22 Shayla Cooper f 6-11 1-4 4-6 4 7 11 4 7 1 17 3 0 3 30 Kelsey Mitchell 9 9-21 5-11 6-7 0 4 4 29 2 0 0 0 32 Asia Boose 9 1-6 0-3 2-2 2 1 3 0</th> <th>22 Alexa Hart r 5-6 0-0 1-3 2 3 5 2 11 1 0 3 0 3 32 Shayla Cooper r 6-11 1-4 4-6 4 7 11 4 3 1 7 3 8 0 1 3 2 1 1 7 3 8 0 1 3 2 2 1 4 4 29 2 5 0 1 4 20 Asia Doss g 1-6 0-3 2-2 1 4 5 5 4 2 1 0 0 0 1 0 0 0 1 0 0 0 1 0 0 0 1 0 0 0 1 0 0 0 0 0 0 1 0 0 0 1 0 0 0 1 0 0 0 1 0 0 0 1 0 0 0 0 1 0 0 0 1 0 0 0 0 0 0 0 0 0 0 0 0 0 0<th>22 Alexa Hart * 5.6 0-0 1.3 2.3 \$ 2.1 1.0 3.0 3.3 23 Shayla Copper 6-11 1.4 4.6 4.7 1.1 4.7 3.8 0.1 3.0 3.3 06 Kelesy Mitchell 9-2.1 5-11 6-7 0.0 4.4 4.29 2.5 0.1 0.0 0.0 0.0 20 Asia Doss 9-1.6 0.3 2.2 2.1 3.1 8.0 0.0 0.0 0.0 0.0 0.0 0.0 0.0 0.0 0.0 0.0 0.0 0.0 0.0 0.0 0.0 0.1 0.0<!--</th--></th></th>	22 Alexa Hart f 5-6 0-0 1-3 2 3 5 2 11 1 0 3 0 3 22 Shayla Cooper f 6-11 1-4 4-6 4 7 11 4 7 1 17 3 0 3 30 Kelsey Mitchell 9 9-21 5-11 6-7 0 4 4 29 2 0 0 0 32 Asia Boose 9 1-6 0-3 2-2 2 1 3 0	22 Alexa Hart r 5-6 0-0 1-3 2 3 5 2 11 1 0 3 0 3 32 Shayla Cooper r 6-11 1-4 4-6 4 7 11 4 3 1 7 3 8 0 1 3 2 1 1 7 3 8 0 1 3 2 2 1 4 4 29 2 5 0 1 4 20 Asia Doss g 1-6 0-3 2-2 1 4 5 5 4 2 1 0 0 0 1 0 0 0 1 0 0 0 1 0 0 0 1 0 0 0 1 0 0 0 0 0 0 1 0 0 0 1 0 0 0 1 0 0 0 1 0 0 0 1 0 0 0 0 1 0 0 0 1 0 0 0 0 0 0 0 0 0 0 0 0 0 0 <th>22 Alexa Hart * 5.6 0-0 1.3 2.3 \$ 2.1 1.0 3.0 3.3 23 Shayla Copper 6-11 1.4 4.6 4.7 1.1 4.7 3.8 0.1 3.0 3.3 06 Kelesy Mitchell 9-2.1 5-11 6-7 0.0 4.4 4.29 2.5 0.1 0.0 0.0 0.0 20 Asia Doss 9-1.6 0.3 2.2 2.1 3.1 8.0 0.0 0.0 0.0 0.0 0.0 0.0 0.0 0.0 0.0 0.0 0.0 0.0 0.0 0.0 0.0 0.1 0.0<!--</th--></th>	22 Alexa Hart * 5.6 0-0 1.3 2.3 \$ 2.1 1.0 3.0 3.3 23 Shayla Copper 6-11 1.4 4.6 4.7 1.1 4.7 3.8 0.1 3.0 3.3 06 Kelesy Mitchell 9-2.1 5-11 6-7 0.0 4.4 4.29 2.5 0.1 0.0 0.0 0.0 20 Asia Doss 9-1.6 0.3 2.2 2.1 3.1 8.0 0.0 0.0 0.0 0.0 0.0 0.0 0.0 0.0 0.0 0.0 0.0 0.0 0.0 0.0 0.0 0.1 0.0 </th
	32 Shayla Cooper f 6-11 14 4-6 4 7 11 4 17 3 8 0 1 3 02 Kelsey Mitchell g 9-21 5-11 5-17 0 4 4 9 2 5 0 1 86 Sierra Calhoun g 3-13 1.7 1-2 2 1 1 1 4 0 0 0 0 20 Akia Doss g 1-6 0 0 2 1 4 5 2 1 0 0 4 1 1 1 0 0 22 Kiara Lewis 5-8 1-3 0 0 0 1 1 2 1 1 0 0 1 1 1 1 0 0 1 1 1 1 0 0 1 1 2 1 1 0 0 1 1 0 0 1 1 1 1 0 0 1 1 0 0 1 1 0 0 1 1 0 0 0 1 0 0 0 1 0 0 0 0 1 0	32 Shayla Cooper f 6-11 14 4-6 4 7 11 4 17 3 8 0 1 3 02 Kelsey Mitchell g 9-21 5-11 5-17 0 4 4 9 2 5 0 1 86 Sierra Calhoun g 3-13 1.7 1-2 2 1 1 1 4 0 0 0 0 20 Akia Doss g 1-6 0 0 2 1 4 5 2 1 0 0 4 1 1 1 0 0 1 22 Kiara Lewis 5-8 1-3 0 0 0 1 1 2 1 1 0 0 1 1 2 1 1 0 0 1 1 2 1 1 0 0 1 1 2 1 1 0 0 1 2 1 1 1 0 0 1 1 2 4 0 1 1 0 0 1 3 1 0 0 0 1 2 0 1 0 0 1 1 0	122 Shayla Cooper f 6-11 14 4-6 4 7 11 4 17 3 8 0 1 3 20 Kelsey Mitchell 9 -21 5-11 5-1 6-7 0 4 4 9 2 5 0 1 3 1 7 1-2 2 1 1 1 8 0 0 0 0 1 2 1 1 3 1 0 0 0 1 2 1 0 0 0 0 1 2 1 1 0 0 1 0 0 1 1 0 0 1 1 0 0 1 0 0 1 1 0 0 1 1 0 0 1 1 0 0 0 1 0 0 0 1 0 0 0 1 0 0 0 0 1 0 0 0 1 0 0 0 0 0 0 1 0 0 0 0 0 0 0 0 0 0 0 0 0 0 0	322 Shayla Cooper f 6-11 1.4 4-6 4 7 11 4 17 3 8 0 1 3 302 Kelsey Mitchell g 9-12 5-11 6-7 0 4 4 9 2 0 1 3 302 Asia Doss g 1-6 0-3 2-2 1 4 5 4 2 1 0 0 0 0 0 0 0 4 2 1 0	322 Shayla Cooper f - 5-11 14 4-6 4 7 1.1 4 1.7 3 8 0 1 3 30 Kelsey Mitchell g 9-12 5-11 5-11 6-7 0 4 4 9 2 2 0 0 1 40 Sierra Calhoun g 3-13 1.7 1.2 2 1 3 1 8 0 0 0 0 20 For Mccoy 2-2 0 0 3 2 1 4 5 4 2 1 0 0 0 0 0 0 0 <t< th=""></t<>
	on Color Michell 0 9-21 5-11 6-7 0 4 4 29 2 5 0 1 os Sierra Callonus 9 1-3 1.7 1-2 2 1 1 8 0 0 0 0 0 0 0 0 0 0 0 0 0 0 0 0 0 0 0 1 0 0 0 1 0 0 0 1 0 0 0 1 0 0 0 1 0 0 0 1 0 0 0 0 0 0 1 0 0 0 0 0 1 0<	on Color Michell 0 9-21 5-11 6-7 0 4 4 29 2 5 0 1 os Sierra Callonus 9 1-3 1.7 1-2 2 1 1 8 0 0 0 0 0 0 0 0 0 0 0 0 0 0 0 0 0 0 0 1 0 0 0 1 0 0 0 1 0 0 0 1 0 0 0 1 0 0 0 1 0 0 0 0 0 0 1 0 0 0 0 0 1 0<	201 Réissey Mitchell 9 9-21 5-11 6-7 0 4 4 29 2 5 0 1 86 Silerra Calhoun 9 1-31 1-7 1-2 2 1 1 8 0 0 0 0 0 0 0 0 0 0 0 0 0 0 0 0 0 0 1 0 0 0 1 0 0 0 1 0 0 0 1 0 0 0 1 0 0 0 0 0 1 0 <td< td=""><td>cox Clescy Mitchell 9 9:21 5-11 6-7 0 4 4 29 2 5 0 1 0 3 ox Sierra Calhoun 9 1-31 1-7 1-2 2 1 1 8 0 0 0 3 20 Asia Doss 9 1-6 0-3 2-2 1 3 5 0 1 0 1 0 1 0 1 0 1 0 1 0 1 0 1 0 1 0 1 0 1 0 1 1 1 1 0 0 1 1 2 1 1 0 0 1 1 2 1 1 0 0 1 1 2 1 1 0 0 1 1 2 1 1 0 0 1 1 2 1 1 0 1<!--</td--><td>00 Kolsey Mitchell 9 -21 5-11 6-7 0 4-4 4 -29 2 5 0 1 4 2 5 5 1 1 8 6 0 0 3 3 3 3 1.7 1 2 2 2 1 3 1 8 0 1 1 2 11 1 0 0 0 1 2 2 1 1 1 0 0 0 1 1 2 11 1 0 0 0 1 1 2 11 1 0 0 0 1 2 3 0 0 1 2 3 0 0 1 2 3 0 0 1 2 3 0 0 1 2 3 0 0 1 2 3 0 0 1 2 3 0 0 1 2 3 0 0 1 2 3 0 0 1 2 3 0 0 1 2 3 0 0 1 2 3 0 0 1 2 3 0<!--</td--></td></td></td<>	cox Clescy Mitchell 9 9:21 5-11 6-7 0 4 4 29 2 5 0 1 0 3 ox Sierra Calhoun 9 1-31 1-7 1-2 2 1 1 8 0 0 0 3 20 Asia Doss 9 1-6 0-3 2-2 1 3 5 0 1 0 1 0 1 0 1 0 1 0 1 0 1 0 1 0 1 0 1 0 1 0 1 1 1 1 0 0 1 1 2 1 1 0 0 1 1 2 1 1 0 0 1 1 2 1 1 0 0 1 1 2 1 1 0 0 1 1 2 1 1 0 1 </td <td>00 Kolsey Mitchell 9 -21 5-11 6-7 0 4-4 4 -29 2 5 0 1 4 2 5 5 1 1 8 6 0 0 3 3 3 3 1.7 1 2 2 2 1 3 1 8 0 1 1 2 11 1 0 0 0 1 2 2 1 1 1 0 0 0 1 1 2 11 1 0 0 0 1 1 2 11 1 0 0 0 1 2 3 0 0 1 2 3 0 0 1 2 3 0 0 1 2 3 0 0 1 2 3 0 0 1 2 3 0 0 1 2 3 0 0 1 2 3 0 0 1 2 3 0 0 1 2 3 0 0 1 2 3 0 0 1 2 3 0 0 1 2 3 0<!--</td--></td>	00 Kolsey Mitchell 9 -21 5-11 6-7 0 4-4 4 -29 2 5 0 1 4 2 5 5 1 1 8 6 0 0 3 3 3 3 1.7 1 2 2 2 1 3 1 8 0 1 1 2 11 1 0 0 0 1 2 2 1 1 1 0 0 0 1 1 2 11 1 0 0 0 1 1 2 11 1 0 0 0 1 2 3 0 0 1 2 3 0 0 1 2 3 0 0 1 2 3 0 0 1 2 3 0 0 1 2 3 0 0 1 2 3 0 0 1 2 3 0 0 1 2 3 0 0 1 2 3 0 0 1 2 3 0 0 1 2 3 0 0 1 2 3 0 </td
	os Sierra Calhoun 9 3-13 1-7 1-2 2 1 3 1 8 0 0 0 0 0 3 3 2-2 0 Asia Doss 9 1-6 0-3 2-2 1 3 4 5 5 4 2 1 0 0 4 4 5 5 6 4 2 1 0 0 4 4 6 6 6 6 6 6 6 6 6 6 6 6 6 6 6 6	os Sierra Calhoun 9 3-13 1-7 1-2 2 1 3 1 8 0 0 0 0 0 3 3 2-2 0 Asia Doss 9 1-6 0-3 2-2 1 3 4 5 5 4 2 1 0 0 4 4 5 5 6 4 2 1 0 0 4 4 6 6 6 6 6 6 6 6 6 6 6 6 6 6 6 6	Sex Sierra Calhoun g 3-13 1.7 1.2 2 1 3 1 8 0 0 0 0 0 3 2.2 1 3 1 8 0<	os Sierra Cathoun 9 3-13 1.7 1-2 2 1 1 3 1 8 0 0 0 0 0 3 2 2 2 Asia Doss 9 1-6 0-3 2-2 1 4 5 5 4 2 1 0 0 4 4 4 4 4 4 4 4 4 4 4 4 4 4 4 4 4	os Sierra Cathoun 9 3-13 1-7 1-2 2 1 3 1 -8 0 0 0 0 3 2 0 2 0 Asia Doso 9 1-6 0 -0 3 2-2 1 4 5 5 4 2 1 0 0 4 4 0 0 Tori Microy 2-2 0 0 1-2 1 3 3 3 5 0 1 1 0 1 4 0 0 Tori Microy 2-2 0 0 1-2 1 3 4 3 5 0 1 1 0 1 4 0 0 1 1 0 1 1 0 0 1
32 Shayla Cooper f 6-11 1-4 4-6 4 7 11 4 17 3 8 0 1	20 Asia Doss 9 1-6 0-3 2-2 1 4 5 5 4 2 1 0 0 4 6 0 0 Tori Mccoy 2-2 0-0 1-2 1 3 4 3 5 0 1 1 0 14 2 2 1 3 4 3 5 0 1 1 0 14 2 3 2 1 3 4 3 5 0 1 1 1 0 14 2 3 4 3 5 0 1 1 1 0 14 2 1 3 4 3 5 0 1 1 1 0 1 14 2 1 1 1 1 1 1 1 1 1 1 1 1 1 1 1 1	20 Asia Doss 9 1-6 0-3 2-2 1 4 5 5 4 2 1 0 0 4 6 0 0 Tori Mccoy 2-2 0-0 1-2 1 3 4 3 5 0 1 1 0 14 2 2 1 3 4 3 5 0 1 1 0 14 2 3 2 1 3 4 3 5 0 1 1 1 0 14 2 3 4 3 5 0 1 1 1 0 14 2 1 3 4 3 5 0 1 1 1 0 1 14 2 1 1 1 1 1 1 1 1 1 1 1 1 1 1 1 1	20 Asia Doss 9 1-6 0-3 2-2 1 4 5 5 4 2 1 0 0 4 6 2 2 2 2 2 2 2 3 4 5 5 4 2 1 0 0 4 6 2 2 2 2 2 2 2 2 3 4 3 5 0 1 1 0 1 4 2 2 3 2 3 4 3 3 5 0 1 1 0 1 4 2 2 3 4 3 4 3 5 0 1 1 1 0 1 4 2 3 4 3 4 3 5 0 1 1 1 0 1 4 2 3 4 3 4 3 5 0 1 1 1 0 1 4 2 4 4 4 4 4 4 4 4 4 4 4 4 4 4 4 4 4	200 Asia Doss 1-6 0-3 2-2 1 4 5 5 4 2 1 0 0 00 Tori Mccoy 2-2 0-0 1-2 1 3 4 3 5 0 1 0 1 0 1 0 1 0 1 1 1 1 1 0 0 1 1 2 1 1 0 0 1 2 1 1 0 0 1 2 1 1 0 0 1 2 1 1 0 0 1 1 2 1 1 0 1 1 1 1 1 0 0 1 1 2 1 1 0 0 1 1 2 1 1 0 0 1 <t< td=""><td>20 Asia Doss 1-6 0-3 2-2 1 4 5 5 4 2 1 0 0 00 Torl Mcovy 2-2 0-0 1-2 1 3 3 0 1 0 1 0 1 0 1 0 1 1 1 1 1 0 0 1 1 2 1 1 1 1 0 0 1 1 2 1 1 0 0 1 1 2 1 1 0 0 1 1 2 1 1 0 1 0 1 0 1 1 1 1 0 1 0 1 0 1 0 1 1 1 1 0 1 0 1 0 1 0 1 0 1 0 1 0 1 0 1 0 1 0 1 0 1 0 1 0 1 0 1 0 1 0 1 0 0 1 0 0 1 0 1 0 0 0 0 1 0 0<!--</td--></td></t<>	20 Asia Doss 1-6 0-3 2-2 1 4 5 5 4 2 1 0 0 00 Torl Mcovy 2-2 0-0 1-2 1 3 3 0 1 0 1 0 1 0 1 0 1 1 1 1 1 0 0 1 1 2 1 1 1 1 0 0 1 1 2 1 1 0 0 1 1 2 1 1 0 0 1 1 2 1 1 0 1 0 1 0 1 1 1 1 0 1 0 1 0 1 0 1 1 1 1 0 1 0 1 0 1 0 1 0 1 0 1 0 1 0 1 0 1 0 1 0 1 0 1 0 1 0 1 0 1 0 1 0 0 1 0 0 1 0 1 0 0 0 0 1 0 0 </td
32 Shayla Cooper	00 Tori Mccoy 2-2 0-0 1-2 1 3 4 3 5 0 1 1 0 1-2 3 Kirar Lewis 5-8 1-3 0-0 0 1 1 2 11 1 1 0 0 14 24 Makayla Waterman 2-2 0-0 0-5 1 4 5 2 4 0 1 1 0 1 1	00 Tori Mccoy 2-2 0-0 1-2 1 3 4 3 5 0 1 1 0 1-2 3 Kirar Lewis 5-8 1-3 0-0 0 1 1 2 11 1 1 0 0 14 24 Makayla Waterman 2-2 0-0 0-5 1 4 5 2 4 0 1 1 0 1 1	00 Tori Mccoy 2-2 0-0 1-2 1 3 4 3 5 0 1 1 0 1-2 23 Kiara Lewis 5-8 1-3 0-0 0 1 1 2 11 1 1 0 0 16 24 Makayla Waterman 2-2 0-0 0 5-5 1 4 5 2 4 0 1 1 0 1 12	on Tori McCoy 2-2 0-0 1-2 1 3 4 3 5 0 1 1 0 1 2 1 1 0 0 1 2 1 1 0 0 1 1 2 1 1 0 0 1 4 5 2 4 0 1 1 0 1 1 2 2 4 0 1 1 0 1 1 2 3 4 3 5 0 1 1 4 3 2 4 1 1 0 1 1 2 1 1 0 0 0 0 1 4 5 2 4 0 1 1 0 1 1 3 0 1 1 0 1 1 0 1 1 0 1 1 0 1 1 0 1 1	00 Tord Mccoy 2-22 0-0 1-2 1 3 4 3 5 0 1 0 1 2 2 1-3 0 0 1 1 2 1 1 0 0 1 1 2 1 1 0 0 1 1 2 1 1 0 0 1 1 2 1 1 0 0 1 1 2 1 1 0 0 1 1 2 1 1 0 0 1 1 2 1 1 0 0 1 1 2 1 1 0 0 0 0 1 1 2 1 0
32 Shayla Cooper f 6-1.1 1-4 4-6 4 7 11 4 17 3 8 0 1 05 Kelsey Mitchell 9 9-2.1 5-1.1 6-7 0 4 4 29 2 5 0 1 04 Sierra Calhoun 9 3-13 1-7 1-2 2 1 3 1 8 0 0 0	23 Kiara Lewis 5-8 1-3 0-0 0 1 1 2 11 1 1 0 0 16 24 Makayla Waterman 2-2 0-0 0-5 1 4 5 2 4 0 1 1 0 15	23 Kiara Lewis 5-8 1-3 0-0 0 1 1 2 11 1 1 0 0 16 24 Makayla Waterman 2-2 0-0 0-5 1 4 5 2 4 0 1 1 0 15	23 Kiara Lewis 5-8 1-3 0-0 0 1 1 2 11 1 1 0 0 16 24 Makayla Waterman 2-2 0-0 0-5 1 4 5 2 4 0 1 1 0 15	23 Kiara Lewis 5-8 1-3 0-0 0 1 1 2 11 1 1 0 0 0 22 Makayla Waterman Team 2-2 0-0 0-5 1 4 5 2 4 0 1 1 0 1 1 0 1 1 0 1 0 1 1 0 1 0 1 0 1 1 0 0 1 0 0 0 1 0 0 0 1 0 0 0 0 1 0 0 0 1 0	22 Kiara Lewis 5-8 1-3 0-0 0 1 1 1 1 0 0 1 22 Wa Makayla Waterman 2-2 0-0 0-5 1 4 2 4 0 1 0 1 Totals 33-69 8-28 15-27 12 29 41 23 9 9 17 5 2 22 FG % 1st Hair 1-0-11 32.39 20 March 1-1 2.29 6 0.0% Game: 13-98 9.78 5 2 FG % 1st Hair 1-1 3.7% 20 1-1 6-10 60.0% 07 1-5 20.0% 6me: 1-28 28.0% Reboult
32 Shayla Cooper f 6-11 1-4 4-6 4 7 11 4 7 8 0 1 05 Kelsey Mitchell g 9-21 5-11 6-7 0 4 4 29 2 0 0 1 06 Sierra Calhoun g 3-13 1-7 1-2 2 1 3 1 8 0 0 0 0 0 20 Asia Doss g 1-6 0 3 2-2 1 4 5 5 4 2 1 0	24 Makayla Waterman 2-2 0-0 0-5 1 4 5 2 4 0 1 1 0 15	24 Makayla Waterman 2-2 0-0 0-5 1 4 5 2 4 0 1 1 0 15	24 Makayla Waterman 2-2 0-0 0-5 1 4 5 2 4 0 1 1 0 15	24 Makayla Waterman 2-2 0-0 0-5 1 4 5 2 4 0 1 1 0 1 Team 1 2 3 33-69 8-28 15-27 12 29 41 23 89 9 17 5 2 22	224 Makayla Waterman 2-2-2 0-0 0-5 1 4 5 2 4 0 1 1 0 11 Tealm Totalis 33-69 8-28 15-27 12 29 41 23 89 9 17 5 2 22 T6% sist Half: 10-31 32.3% 2nd half: 21-28 75,0% 07: 2-10 20.0% Game: 33-69 47.5% 2nd 16% sist Half: 1-13 7.7% 2nd half: 6-10 60,0% 07: 15 20.0% Game: 33-88 68.5% Rebound
32 Shayla Cooper f 6-11 1-4 4-6 4 7 11 4 17 3 8 0 1 os Kelsey Mitchell 9 9-2:1 5-11 6-7 0 4 4 29 2 0 0 0 sierra Calhoun 9 3-13 1-7 1-2 2 1 3 1 8 0 0 0 0 20 Asia Doss 9 1-6 0-3 2-2 1 4 5 5 4 2 1 0 0 00 Tori Microy 2-2 0-0 1-2 1 3 4 3 5 0 1 0				Team	Tealm
32 Shayla Cooper f 6-11 1-4 4-6 4 7.11 4.72 3 8 0 1 30 Klesy Mitchell 9 1-21 5-11 6-7 0 4 4 29 2 0 1 04 Sizer Calhioun 9 3-13 1-7 1-2 2 1 3 1 8 0 </th <th></th> <th>leam 1 2 3 </th> <th>Team 1 2 3 </th> <th></th> <th>FG % 1st Half: 10-31 32.3% 2nd half: 21-28 75.0% OT: 2-10 20.0% Game: 33-69 47.8% Deadbt 3FG % 1st Half: 1-13 7.7% 2nd half: 6-10 60.0% OT: 1-5 20.0% Game: 8-28 28.6% Rebout</th>		leam 1 2 3	Team 1 2 3		FG % 1st Half: 10-31 32.3% 2nd half: 21-28 75.0% OT: 2-10 20.0% Game: 33-69 47.8% Deadbt 3FG % 1st Half: 1-13 7.7% 2nd half: 6-10 60.0% OT: 1-5 20.0% Game: 8-28 28.6% Rebout
322 Shayla Cooper f 6-11 1-4 4-6 4 7 11 4 17 3 8 0 1 30 Kelsey Mitchell 9 2-12 5-11 6-7 0 4 4 29 2 0 1 30 Seiger Calbinum 9 3-13 1-7 1-2 2 1 3 4 5 8 0					FG % 1st Half: 10-31 32.3% 2nd half: 21-28 75.0% OT: 2-10 20.0% Game: 33-69 47.8% Deadbt 3FG % 1st Half: 1-13 7.7% 2nd half: 6-10 60.0% OT: 1-5 20.0% Game: 8-28 28.6% Rebout
32 Shayla Cooper f 6-11 1-4 4-6 4 7.11 4.7 3 8 0 1 ox Slesy Mitchell 9 1-21 5-11 6-7 0 4 4 29 2 0 1 ox Siar Doss 9 1-6 0-3 2-2 1 3 1 8 0 1 1 0 0 0 0 0 1 1 0 <	iotais 133-69 8-28 15-27 12 29 41 23 89 9 17 5 2 225	Totals 33-69 8-28 15-27 12 29 41 23 89 9 17 5 2 225	Totals 33-69 8-28 15-27 12 29 41 23 89 9 17 5 2 225		3FG % 1st Half: 1-13 7.7% 2nd half: 6-10 60.0% OT: 1-5 20.0% Game: 8-28 28.6% Rebout
32 Shayla Cooper f 6-11 1-4 4-6 4 7 11 4 79 2 5-1 6-7 0 4 4 29 2 0 1 0a Sierra Calhoun g 3-13 1-7 1-2 2 1 3 1 8 0 0 0 0 0 20 Asia Doss g 1-6 0-3 2-2 1 4 5 4 2 1 0 0 1 1 0 20 Tori Miccoy 2-2 0-0 0 1 2 1 1 1 1 1 0 24 Makayla Waterman 2-2 0-0 0-5 1 4 5 2 4 0 1 1 0 Totals 33-69 8-28 15-27 12 29 41 23 89 9 9 7 5 2			100000000000000000000000000000000000000		
32 Shayla Cooper f 6-11 1-4 4-6 4 7 11 4 29 2 5-1 6-7 0 4 4-29 2 5-0 1 0 1 0 1 0 1 0 1 0 1 0	FG % 1st Half: 10-31 32.3% 2nd half: 21-28 75.0% OT: 2-10 20.0% Game: 33-69 47.8% Deadb	FG % 1st Half: 10-31 32.3% 2nd half: 21-28 75.0% OT: 2-10 20.0% Game: 33-69 47.8% Deadb	FG % 1st Half: 10-31 32.3% 2nd half: 21-28 75.0% OT: 2-10 20.0% Game: 33-69 47.8% Deadb		
32 Shayla Cooper f 6-11 1-4 4-6 4 7 11 4 29 2 5-1 6-7 0 4 4-29 2 5-0 1 0 1 0 1 0 1 0 1 0 1 0	FG % 1st Half: 10-31 32.3% 2nd half: 21-28 75.0% OT: 2-10 20.0% Game: 33-69 47.8% Deadbt 3FG % 1st Half: 1-13 7.7% 2nd half: 6-10 60.0% OT: 1-5 20.0% Game: 8-28 28.6% Rebout	FG % 1st Half: 10-31 32.3% 2nd half: 21-28 75.0% OT: 2-10 20.0% Game: 33-69 47.8% Deadbt 3FG % 1st Half: 1-13 7.7% 2nd half: 6-10 60.0% OT: 1-5 20.0% Game: 8-28 28.6% Rebout	FG % 1st Half: 10-31 32.3% 2nd half: 21-28 75.0% OT: 2-10 20.0% Game: 33-69 47.8% Deadb 3FG % 1st Half: 1-13 7.7% 2nd half: 6-10 60.0% OT: 1-5 20.0% Game: 8-28 28.6% Rebout	3FG % 1st Half: 1-13 7.7% 2nd half: 6-10 60.0% OT: 1-5 20.0% Game: 8-28 28.6% Rebout	
32 Shayla Cooper f 6-11 1-4 4-6 4 7 11 4 29 2 5-1 6-7 0 4 4-29 2 5-1 1-6 7-7 0 4 4-29 2 5 0 1 0 3 1-1 1-7 1-2 2 1 3 1 8 0 0 0 0 0 1 1 3 8 0 1 0 0 0 0 0 1 1 3 8 0 1 0 0 0 0 1 1 3 0	FG % 1st Half: 10-31 32.3% 2nd half: 21-28 75.0% OT: 2-10 20.0% Game: 33-69 47.8% beads FG % 1st Half: 1-13 7.7% 2nd half: 6-10 60.0% OT: 1-5 20.0% Game: 8-28 28.6% beads FG % 15-14 64.3% 2nd helf: 6-13 62.2% OT: 0-0 0.0% Game: 15-27 55.6%	FG % 1st Half: 10-31 32.3% 2nd half: 21-28 75.0% OT: 2-10 20.0% Game: 33-69 47.8% beads FG % 1st Half: 1-13 7.7% 2nd half: 6-10 60.0% OT: 1-5 20.0% Game: 8-28 28.6% beads FG % 1st Half: 1-14 6-13% 2nd half: 6-10 62.0% OT: 0-0 0.0% Game: 15-27 55.6%	FG % 1st Half: 10-31 32.3% 2nd half: 21-28 75.0% OT: 2-10 20.0% Game: 33-69 47.8% beads 9FG % 1st Half: 1-13 7.7% 2nd half: 6-10 60.0% OT: 1-5 20.0% Game: 8-28 28.6% beads 1-74 % 1st Half: 1-14 64.3% 2nd half: 6-13 62.6% OT: 0-0 0.0% Game: 15-27 55.6% beads 1-14 64.3% 2nd half: 6-13 62.6% OT: 0-0 0.0% Game: 15-27 55.6% beads 1-14 64.3% 2nd half: 6-13 62.6% OT: 0-0 0.0% Game: 15-27 55.6% beads 1-14 64.3% 2nd half: 6-13 62.6% OT: 0-0 0.0% Game: 15-27 55.6% beads 1-14 64.3% 2nd half: 6-10 62.6% OT: 0-0 0.0% Game: 15-27 55.6% beads 1-14 64.3% 2nd half: 6-10 62.6% OT: 0-0 0.0% Game: 15-27 55.6% beads 1-14 64.3% 2nd half: 6-10 62.6% OT: 0-0 0.0% Game: 15-27 55.6% beads 1-14 64.3% 2nd half: 6-10 62.6% OT: 0-0 0.0% Game: 15-27 55.6% beads 1-14 64.3% 2nd half: 6-10 62.6% OT: 0-0 0.0% Game: 15-27 55.6% beads 1-14 64.3% 2nd half: 6-10 62.6% OT: 0-0 0.0% Game: 15-27 55.6% beads 1-14 64.3% 2nd half: 6-10 62.6% OT: 0-0 0.0% Game: 15-27 55.6% beads 1-14 64.3% 2nd half: 6-10 62.6% OT: 0-0 0.0% Game: 15-27 55.6% beads 1-14 64.3% 2nd half: 6-10 62.6% OT: 0-0 0.0% Game: 15-27 55.6% beads 1-14 64.3% 2nd half: 6-10 62.6% OT: 0-0 0.0% Game: 15-27 55.6% beads 1-14 64.3% 2nd half: 6-10 62.6% OT: 0-0 0.0% Game: 15-27 55.6% beads 1-14 64.3% 2nd half: 6-10 62.6% OT: 0-0 0.0% Game: 15-27 55.6% beads 1-14 64.3% 2nd half: 6-10 62.6% OT: 0-0 0.0% Game: 15-27 55.6% beads 1-14 64.3% 2nd half: 6-10 62.6% OT: 0-0 0.0% Game: 15-27 55.6% beads 1-14 64.3% 2nd half: 6-10 62.6% OT: 0-0 0.0% Game: 15-27 55.6% beads 1-14 64.3% 2nd half: 6-10 62.6% DT: 0-10 62.6% DT:	3FG % 1st Half: 1-13 7.7% 2nd half: 6-10 60.0% OT: 1-5 20.0% Game: 8-28 28.6% Rebour FT % 1st Half: 9-14 64.3% 2nd half: 6-13 46.2% OT: 0-0 0.0% Game: 15-27 55.6% 6	White Co. Brook Mad Take Ton Co.
12 Shayla Cooper 6-11 1-4 4-6 4 7 11 4 71 3 8 0 1	FG % 1st Half: 10-31 32.3% 2nd half: 21-28 75.0% OT: 2-10 20.0% Game: 33-69 47.8% Deads 19FG % 1st Half: 1-13 7.7% 2nd half: 6-10 60.0% OT: 1-5 20.0% Game: 8-28 28.6% Rebour FT % 1st Half: 9-14 64.3% 2nd half: 6-13 46.2% OT: 0-0 0.0% Game: 15-27 55.6% 6 Officials: Sue Blauch, Mark Zentz, Tiara Cruse	FG % 1st Half: 10-31 32.3% 2nd half: 21-28 75.0% OT: 2-10 20.0% Game: 33-69 47.8% Deads 19FG % 1st Half: 1-13 7.7% 2nd half: 6-10 60.0% OT: 1-5 20.0% Game: 8-28 28.6% Rebour FT % 1st Half: 9-14 64.3% 2nd half: 6-13 46.2% OT: 0-0 0.0% Game: 15-27 55.6% 6 Officials: Sue Blauch, Mark Zentz, Tiara Cruse	FG % 1st Half: 10-31 32.3% 2nd half: 21-28 75.0% OT: 2-10 20.0% Game: 33-69 47.8% Deads 15FG % 1st Half: 1-13 7.7% 2nd half: 6-10 66.0% OT: 1-5 20.0% Game: 38-69 28.6% Rebour FT % 1st Half: 9-14 64.3% 2nd half: 6-13 46.2% OT: 0-0 0.0% Game: 15-27 55.6% 6 00 Middles: Sue Blauch, Mark Zentz, Tiara Cruse	3FG % Ist Half: 1-13 7.7% 2nd half: 6-10 60.0% OT: 1-5 20.0% Game: 8-28 28.6% Rebour FT % Ist Half: 9-14 64.3% 2nd half: 6-13 46.2% OT: 0-0 0.0% Game: 15-27 55.6% 6 Officials: Sue Blauch, Mark Zentz, Tiara Cruse	
32 Shayla Cooper f 6-11 1-4 4-6 4 7 11 4 29 2 5-1 6-7 0 4 4-29 2 5-1 1-6 7-7 0 4 4-29 2 5 0 1 0 3 1-1 1-7 1-2 2 1 3 1 8 0 0 0 0 0 1 1 3 8 0 1 0 0 0 0 0 1 1 3 8 0 1 0 0 0 0 1 1 3 0	FG % 1st Half: 10-31 32.3% 2nd half: 21-28 75.0% OT: 2-10 20.0% Game: 33-69 47.8% Deads 376 % 1st Half: 1-13 7.7% 2nd half: 6-10 60.0% OT: 1-5 20.0% Game: 8-29 28.6% Rebout FT % 1st Half: 5-40 46.4% 2nd half: 6-13 46.2% OT: 0-0 0.0% Game: 15-27 35.6% 66-00 00% Game: 15-27 35.6% 66-	FG % 1st Half: 10-31 32.3% 2nd half: 21-28 75.0% OT: 2-10 20.0% Game: 33-69 47.8% Deads 376 % 1st Half: 1-13 7.7% 2nd half: 6-10 60.0% OT: 1-5 20.0% Game: 8-29 28.6% Rebout FT % 1st Half: 5-40 46.4% 2nd half: 6-13 46.2% OT: 0-0 0.0% Game: 15-27 35.6% 66-00 00% Game: 15-27 35.6% 66-	FG % 1st Half: 10-31 32.3% 2nd half: 21-26 75.0% OT: 2-10 20.0% Game: 33-69 47.8% Deads 976 % 1st Half: 1-13 7.7% 2nd half: 6-10 60.0% OT: 1-5 20.0% Game: 8-29 28.6% Rebour PT % 1st Half: 3-14 64.5% 2nd half: 6-13 46.2% OT: 0-0 0.0% Game: 15-27 35.6% 6 OT: 0-0 0.0% Game: 0-0 0.0% G	3FG % ist Half: 1-13 7.7% 2nd half: 6-10 60,0% OT: 1-5 20,0% Game: 8-28 28,6% Rebour FT % ist Half: 9-14 6-43% 2nd half: 6-13 46,2% OT: 0-0 0.0% Game: 15-27 55,6% 6 Officials: Sue Blauch, Mark Zentz, Tiara Cruse Fechnical folis: \$18,016 Main*-None, 89/10 Divis State-None.	Fechnical fouls: #18/16 Miami-None. #9/10 Ohio State-None.
122 Shayla Cooper 6-11 1-4 4-6 4 7 11 4 17 3 8 0 1	FG % 1st Half: 10-31 3.2 %) and Half: 21-38 FG.0% CIT 2-10 20.0% Game: 23-0 47.5% Death GW % 1st Half: 1-37 /% 2nd Half: 6-10 6.0% GV: 15 20.0% Game: 13-20 7.5% Death FT % 1st Half: 9-14 64.3% 2nd half: 6-13 64.2% CIT: 0-0 0.0% Game: 15-27 55.6% 6 millionists Stall Ballot, MARK 2ndt, Tare CIT 40 62.2% CIT: 0-0 0.0% Game: 15-27 55.6% 6 millionists Stall Ballot, MARK 2ndt, Tare CIT 40 62.2% CIT	FG % 1st Half: 10-31 3.2 %) and Half: 21-38 FG.0% CIT 2-10 20.0% Game: 23-0 47.5% Death GW % 1st Half: 1-37 /% 2nd Half: 6-10 6.0% GV: 15 20.0% Game: 13-20 7.5% Death FT % 1st Half: 9-14 64.3% 2nd half: 6-13 64.2% CIT: 0-0 0.0% Game: 15-27 55.6% 6 millionists Stall Ballot, MARK 2ndt, Tare CIT 40 62.2% CIT: 0-0 0.0% Game: 15-27 55.6% 6 millionists Stall Ballot, MARK 2ndt, Tare CIT 40 62.2% CIT	Fig. %1 at Net 10-31 3.2.3%, 2nd Net 2.1.23 76.0% CT 2-10 20.0% Genne: 33-0 47.5% Death Growth State 1-37.0% at Net 1-61 0.60.0% CT 1-5 20.0% Genne: 3-3 26.0% Death FT % 1st Net 1-3 7.7% 20.0% Genne: 3-3 26.0% Genne: 3-5 27.5 5.6% Genne: 3	376 % 1st Half: 1-13 7.7% 2nd half: 6-10 6.00% OT: 1-5 20.0% Game: 8-28 28.6% Rebout F1% 1st Half: 9-44 6.43% 2nd half: 6-13 46.2% OT: 0-0 0.0% Game: 15-27 55.6% 6 076:ids; 5.58 Blauch, Mark Zentz, Tiara Cruse Fertencial folius 8 18/16 Mami-None. 89/10 Ohio State-None.	Fechnical fouls: #18/16 Miami-None. #9/10 Ohio State-None. Attendance: 4165
32 Shayla Cooper 6-11 1-4 4-6 4 7 11 4 17 3 8 0 1	Fig. 9, 1st Half, 10-31, 23-39, 2nd half, 21-28, 75-0%, OT: 2-10, 20.0%, Game: 33-69, 47.2%, Death of 15-20.0%, Game: 32-69, 47.2%, Death of 15-20.0%, Game: 2-29, 28.2%, Rebox 17-6, 1st Half, 2-14, 62-3%, 2nd half, 6-13, 62.0%, Game: 2-29, 28.2%, Rebox 17-6, 1st Half, 2-14, 62-3%, 2nd half, 6-13, 62.0%, Game: 15-27, 25.2%, Section of 15-20, 25.	Fig. 9, 1st Half, 10-31, 23-39, 2nd half, 21-28, 75-0%, OT: 2-10, 20.0%, Game: 33-69, 47.2%, Death of 15-20.0%, Game: 32-69, 47.2%, Death of 15-20.0%, Game: 2-29, 28.2%, Rebox 17-6, 1st Half, 2-14, 62-3%, 2nd half, 6-13, 62.0%, Game: 2-29, 28.2%, Rebox 17-6, 1st Half, 2-14, 62-3%, 2nd half, 6-13, 62.0%, Game: 15-27, 25.2%, Section of 15-20, 25.	FC % 1st Half: 10-11 2.20%, 2nd half: 21-28 75.0% OT: 2-10 20.0% Game: 33-69 47.20% Death 216 % 1st Half: 10-12 75.0% Came: 52-20 47.20% Came: 52-20 26.0% Rebox 176 % 1st Half: 21-24 62.5% Came: 6-22 26.0% Rebox 176 kst Half: 20-24 62.5% Came: 6-22 26.0% Came: 6-22 26.0% Rebox 176 kst Half: 21-24 62.5% Came: 6-22 26.0% Rebox 176 kst Half: 21-24 62.5% Came: 6-22 26.0% Rebox 176 kst Half: 21-24 62.0% Came: 6-22 26.0% Rebox 15-22 26.0% Rebox 1	3FG % 1st Half: 1-13 7.7% 2nd half: 6-10 60,0% OT: 1-5 20,0% Game: 8-28 28,6% Rebout FT % 1st Half: 3Fd 46,3% 2nd half: 6-13 46,2% OT: 0-0 0,0% Game: 15-27 35,6% 6 OT: 0-10 0,0% Game: 15-28 28,6% Rebout FT % 15-10 0,0% Game: 15-28 28,6% Rebout FT % 15-2	Technical fouls: #18/16 Miami-None. #9/10 Ohio State-None. Mittendance: 4165
	23 Kiara Lewis 5-8 1-3 0-0 0 1 1 2 11 1 1 0 0 2 2 4 Makayla Waterman 2-2 0-0 0-5 1 4 5 2 4 0 1 1 0	23 Kiara Lewis 5-8 1-3 0-0 0 1 1 2 11 1 1 0 0 2 2 4 Makayla Waterman 2-2 0-0 0-5 1 4 5 2 4 0 1 1 0	23 Kiara Lewis 5-8 1-3 0-0 0 1 1 2 11 1 1 0 0 2 4 Makayla Waterman 2-2 0-0 0-5 1 4 5 2 4 0 1 1 0	23 Kiara Lewis 5-8 1-3 0-0 0 1 1 2 11 1 1 0 0 2 4 Makayla Waterman 2-2 0-0 0-5 1 4 5 2 4 0 1 1 0 Team Team 1 2 3 3 Totals 33-69 8-28 15-27 12 29 41 23 89 9 17 5 2	22 Kiara Lewis 5-8 1-3 0-0 0 1 1 1 1 0 2 Makayla Waterman 2-2 0-0 0-5 1 4 5 4 5 2 4 0 1 0 Totals 33-69 8-28 15-27 12 29 41 23 9 9 17 5 56 % 14 Half: 10-31 3.29 20-04 Mit 21-28 75.0% 07 -2.10 20.0% Game: 31-69 46-28% 76 % 14 Half: 13-3 7.7% 20-04 Mit 6-10 60.0% 07 -15 20.0% Game: 31-69 48-28%
	Shayla Cooper 6-11 1-4 4-6 4 7 11 4 17 3 8 0 1 3 3 3 3 3 3 3 3 3	Shayla Cooper 6-11 1-4 4-6 4 7 11 4 17 3 8 0 1 3 3 3 3 3 3 3 3 3	Shayla Cooper 6-11 1-4 4-6 4 7 11 4 17 3 8 0 1 3 3 3 3 3 3 3 3 3	Shayla Cooper 6-11 1-4 4-6 4 7 11 4 17 3 8 0 1 3 1 4 4 5 6 4 7 1 4 17 3 8 0 1 3 4 5 5 6 6 6 6 6 6 6 6	Shayla Cooper 6-11 1-4 4-6 4 7 11 4 17 3 8 0 1 3 4 5 6 6 7 7 6 6 7 7 6 7 7
	122 Shayla Cooper f 6-11 1.4 4-6 4 7 11 4 17 3 8 0 1 3 32 Kelsey Mitchell 9 9-21 5-11 5-7 0 4 4 9 2 5 0 1 3 43 Sizerra Calboun 9 1-6 1-7 1-2 2 1 3 1 8 0 0 0 1 4 2 1 0 0 0 1 4 2 1 0 0 0 1 4 2 1 0 0 1 4 1 3 8 0 1 3 0 1 3 1 0 0 0 1 4 1 3 8 0 1 3 0 1 3 1 1 0 0 1 4 1 3 4 2 1 0 0 1 4 5 1 4 5 1 4 5 1 4 5 4 0 1 1 1 1 1 1 1 1 1 1 1 1 1 1 1 1<	122 Shayla Cooper f 6-11 1.4 4-6 4 7 11 4 17 3 8 0 1 3 32 Kelsey Mitchell 9 9-21 5-11 5-7 0 4 4 9 2 5 0 1 3 43 Sizerra Calboun 9 1-6 1-7 1-2 2 1 3 1 8 0 0 0 1 4 2 1 0 0 0 1 4 2 1 0 0 0 1 4 2 1 0 0 1 4 1 3 8 0 1 3 0 1 3 1 0 0 0 1 4 1 3 8 0 1 3 0 1 3 1 1 0 0 1 4 1 3 4 2 1 0 0 1 4 5 1 4 5 1 4 5 1 4 5 4 0 1 1 1 1 1 1 1 1 1 1 1 1 1 1 1 1<	122 Shayla Cooper f 6-11 1.4 4-6 4 7 11 4 17 3 8 0 1 3 32 Kelsey Mitchell 9 9-21 5-11 5-7 0 4 4 9 2 5 0 1 3 43 Sizerra Calboun 9 1-6 1-7 1-2 2 1 3 1 8 0 0 0 1 4 2 1 0 0 0 1 4 2 1 0 0 0 1 4 2 1 0 0 1 4 1 3 8 0 1 3 0 1 3 1 0 0 0 1 4 1 3 8 0 1 3 0 1 3 1 1 0 0 1 4 1 3 4 2 1 0 0 1 4 5 1 4 5 1 4 5 1 4 5 4 0 1 1 1 1 1 1 1 1 1 1 1 1 1 1 1 1<	122 Shayla Cooper f 511 1.4 4-6 4 7 11 4 17 3 8 0 1 3 30 Kelsey Mitchell g 9-12 5-11 5-11 6-7 0 4 4 29 2 0 0 1 3 44 Silera Calbuon g 1-6 0-3 2-2 1 4 5 4 2 1 0 <td>122 Shayla Cooper f 6-11 1-4 4-6 4 7 11 4 17 3 8 0 1 33 13 17 0 4 4 29 2 5 10 14 4 6 4 7 11 4 17 3 8 0 1 33 13 17 12 2 13 1 8 0 0 0 0 3 12 1 1 8 4 2 1 0</td>	122 Shayla Cooper f 6-11 1-4 4-6 4 7 11 4 17 3 8 0 1 33 13 17 0 4 4 29 2 5 10 14 4 6 4 7 11 4 17 3 8 0 1 33 13 17 12 2 13 1 8 0 0 0 0 3 12 1 1 8 4 2 1 0
	32 Shayla Cooper f 6-11 14 4-6 4 7 11 4 17 3 8 0 1 3 02 Kelsey Mitchell g 9-21 5-11 5-17 0 4 4 9 2 5 0 1 86 Sierra Calhoun g 3-13 1.7 1-2 2 1 1 1 4 0 0 0 0 20 Akia Doss g 1-6 0 0 2 1 4 5 2 1 0 0 4 1 1 1 0 0 1 22 Kiara Lewis 5-8 1-3 0 0 0 1 1 2 1 1 0 0 1 1 2 1 1 0 0 1 1 2 1 1 0 0 1 1 2 1 1 0 0 1 2 1 1 1 0 0 1 1 2 4 0 1 1 0 0 1 3 1 0 0 0 1 2 0 1 0 0 1 1 0	32 Shayla Cooper f 6-11 14 4-6 4 7 11 4 17 3 8 0 1 3 02 Kelsey Mitchell g 9-21 5-11 5-17 0 4 4 9 2 5 0 1 86 Sierra Calhoun g 3-13 1.7 1-2 2 1 1 1 4 0 0 0 0 20 Akia Doss g 1-6 0 0 2 1 4 5 2 1 0 0 4 1 1 1 0 0 1 22 Kiara Lewis 5-8 1-3 0 0 0 1 1 2 1 1 0 0 1 1 2 1 1 0 0 1 1 2 1 1 0 0 1 1 2 1 1 0 0 1 2 1 1 1 0 0 1 1 2 4 0 1 1 0 0 1 3 1 0 0 0 1 2 0 1 0 0 1 1 0	122 Shayla Cooper f 6-11 14 4-6 4 7 11 4 17 3 8 0 1 3 20 Kelsey Mitchell 9 -21 5-11 5-1 6-7 0 4 4 9 2 5 0 1 3 38 Sierra Calhoun 9 1-6 0 1 2 1 1 3 1 8 0 0 0 0 1 4 2 1 0 0 0 0 1 4 2 1 0 0 0 1 4 2 1 0 0 1 4 7 3 8 0 1 3 4 0 1 0 0 0 0 1 4 7 3 8 0 1 3 4 0 1 0 0 0 1 4 7 3 8 0 0 0 1 1 2 1 1 0 0 1 3 4 1 0 0 1 3 4 7 1 0 0 1 4 0 1 1 0	322 Shayla Cooper f 6-11 1.4 4-6 4 7 11 4 17 3 8 0 1 3 302 Kelsey Mitchell g 9-12 5-11 6-7 0 4 4 9 2 0 1 3 302 Asia Doss g 1-6 0-3 2-2 1 4 5 4 2 1 0 0 0 0 0 0 0 4 2 1 0	322 Shayla Cooper f - 5-11 14 4-6 4 7 1.1 4 1.7 3 8 0 1 3 30 Kelsey Mitchell g 9-12 5-11 5-11 6-7 0 4 4 9 2 2 0 0 1 40 Sierra Calhoun g 3-13 1.7 1.2 2 1 3 1 8 0 0 0 0 20 For Mccoy 2-2 0 0 3 2 1 4 5 4 2 1 0 0 0 0 0 0 0 <t< td=""></t<>
	32 Shayla Cooper f 6-11 14 4-6 4 7 11 4 17 3 8 0 1 3 02 Kelsey Mitchell g 9-21 5-11 5-17 0 4 4 9 2 5 0 1 86 Sierra Calhoun g 3-13 1.7 1-2 2 1 1 1 4 0 0 0 0 20 Akia Doss g 1-6 0 0 2 1 4 5 2 1 0 0 4 1 1 1 0 0 1 22 Kiara Lewis 5-8 1-3 0 0 0 1 1 2 1 1 0 0 1 1 2 1 1 0 0 1 1 2 1 1 0 0 1 1 2 1 1 0 0 1 2 1 1 1 0 0 1 1 2 4 0 1 1 0 0 1 3 1 0 0 0 1 2 0 1 0 0 1 1 0	32 Shayla Cooper f 6-11 14 4-6 4 7 11 4 17 3 8 0 1 3 02 Kelsey Mitchell g 9-21 5-11 5-17 0 4 4 9 2 5 0 1 86 Sierra Calhoun g 3-13 1.7 1-2 2 1 1 1 4 0 0 0 0 20 Akia Doss g 1-6 0 0 2 1 4 5 2 1 0 0 4 1 1 1 0 0 1 22 Kiara Lewis 5-8 1-3 0 0 0 1 1 2 1 1 0 0 1 1 2 1 1 0 0 1 1 2 1 1 0 0 1 1 2 1 1 0 0 1 2 1 1 1 0 0 1 1 2 4 0 1 1 0 0 1 3 1 0 0 0 1 2 0 1 0 0 1 1 0	122 Shayla Cooper f 6-11 14 4-6 4 7 11 4 17 3 8 0 1 3 20 Kelsey Mitchell 9 -21 5-11 5-1 6-7 0 4 4 9 2 5 0 1 3 38 Sierra Calhoun 9 1-6 0 1 2 1 1 3 1 8 0 0 0 0 1 4 2 1 0 0 0 0 1 4 2 1 0 0 0 1 4 2 1 0 0 1 4 7 3 8 0 1 3 4 0 1 0 0 0 0 1 4 7 3 8 0 1 3 4 0 1 0 0 0 1 4 7 3 8 0 0 0 1 1 2 1 1 0 0 1 3 4 1 0 0 1 3 4 7 1 0 0 1 4 0 1 1 0	322 Shayla Cooper f 6-11 1.4 4-6 4 7 11 4 17 3 8 0 1 3 302 Kelsey Mitchell g 9-12 5-11 6-7 0 4 4 9 2 0 1 3 302 Asia Doss g 1-6 0-3 2-2 1 4 5 4 2 1 0 0 0 0 0 0 0 4 2 1 0	322 Shayla Cooper f - 5-11 14 4-6 4 7 1.1 4 1.7 3 8 0 1 3 30 Kelsey Mitchell g 9-12 5-11 5-11 6-7 0 4 4 9 2 2 0 0 1 40 Sierra Calhoun g 3-13 1.7 1.2 2 1 3 1 8 0 0 0 0 20 For Mccoy 2-2 0 0 3 2 1 4 5 4 2 1 0 0 0 0 0 0 0 <t< td=""></t<>
	32 Shayla Cooper f 6-11 14 4-6 4 7 11 4 17 3 8 0 1 3 02 Kelsey Mitchell g 9-21 5-11 5-17 0 4 4 9 2 5 0 1 86 Sierra Calhoun g 3-13 1.7 1-2 2 1 1 1 4 0 0 0 0 20 Akia Doss g 1-6 0 0 2 1 4 5 2 1 0 0 4 1 1 1 0 0 1 22 Kiara Lewis 5-8 1-3 0 0 0 1 1 2 1 1 0 0 1 1 2 1 1 0 0 1 1 2 1 1 0 0 1 1 2 1 1 0 0 1 2 1 1 1 0 0 1 1 2 4 0 1 1 0 0 1 3 1 0 0 0 1 2 0 1 0 0 1 1 0	32 Shayla Cooper f 6-11 14 4-6 4 7 11 4 17 3 8 0 1 3 02 Kelsey Mitchell g 9-21 5-11 5-17 0 4 4 9 2 5 0 1 86 Sierra Calhoun g 3-13 1.7 1-2 2 1 1 1 4 0 0 0 0 20 Akia Doss g 1-6 0 0 2 1 4 5 2 1 0 0 4 1 1 1 0 0 1 22 Kiara Lewis 5-8 1-3 0 0 0 1 1 2 1 1 0 0 1 1 2 1 1 0 0 1 1 2 1 1 0 0 1 1 2 1 1 0 0 1 2 1 1 1 0 0 1 1 2 4 0 1 1 0 0 1 3 1 0 0 0 1 2 0 1 0 0 1 1 0	122 Shayla Cooper f 6-11 14 4-6 4 7 11 4 17 3 8 0 1 3 20 Kelsey Mitchell 9 -21 5-11 5-1 6-7 0 4 4 9 2 5 0 1 3 38 Sierra Calhoun 9 1-6 0 1 2 1 1 3 1 8 0 0 0 0 1 4 2 1 0 0 0 0 1 4 2 1 0 0 0 1 4 2 1 0 0 1 4 7 3 8 0 1 3 4 0 1 0 0 0 0 1 4 7 3 8 0 1 3 4 0 1 0 0 0 1 4 7 3 8 0 0 0 1 1 2 1 1 0 0 1 3 4 1 0 0 1 3 4 7 1 0 0 1 4 0 1 1 0	322 Shayla Cooper f 6-11 1.4 4-6 4 7 11 4 17 3 8 0 1 3 302 Kelsey Mitchell g 9-12 5-11 6-7 0 4 4 9 2 0 1 3 302 Asia Doss g 1-6 0-3 2-2 1 4 5 4 2 1 0 0 0 0 0 0 0 4 2 1 0	322 Shayla Cooper f - 5-11 14 4-6 4 7 1.1 4 1.7 3 8 0 1 3 30 Kelsey Mitchell g 9-12 5-11 5-11 6-7 0 4 4 9 2 2 0 0 1 40 Sierra Calhoun g 3-13 1.7 1.2 2 1 3 1 8 0 0 0 0 20 For Mccoy 2-2 0 0 3 2 1 4 5 4 2 1 0 0 0 0 0 0 0 <t< td=""></t<>
	32 Shayla Cooper f 6-11 14 4-6 4 7 11 4 17 3 8 0 1 3 02 Kelsey Mitchell g 9-21 5-11 5-17 0 4 4 9 2 5 0 1 86 Sierra Calhoun g 3-13 1.7 1-2 2 1 1 1 4 0 0 0 0 20 Akia Doss g 1-6 0 0 2 1 4 5 2 1 0 0 4 1 1 1 0 0 1 22 Kiara Lewis 5-8 1-3 0 0 0 1 1 2 1 1 0 0 1 1 2 1 1 0 0 1 1 2 1 1 0 0 1 1 2 1 1 0 0 1 2 1 1 1 0 0 1 1 2 4 0 1 1 0 0 1 3 1 0 0 0 1 2 0 1 0 0 1 1 0	32 Shayla Cooper f 6-11 14 4-6 4 7 11 4 17 3 8 0 1 3 02 Kelsey Mitchell g 9-21 5-11 5-17 0 4 4 9 2 5 0 1 86 Sierra Calhoun g 3-13 1.7 1-2 2 1 1 1 4 0 0 0 0 20 Akia Doss g 1-6 0 0 2 1 4 5 2 1 0 0 4 1 1 1 0 0 1 22 Kiara Lewis 5-8 1-3 0 0 0 1 1 2 1 1 0 0 1 1 2 1 1 0 0 1 1 2 1 1 0 0 1 1 2 1 1 0 0 1 2 1 1 1 0 0 1 1 2 4 0 1 1 0 0 1 3 1 0 0 0 1 2 0 1 0 0 1 1 0	122 Shayla Cooper f 6-11 14 4-6 4 7 11 4 17 3 8 0 1 3 20 Kelsey Mitchell 9 -21 5-11 5-1 6-7 0 4 4 9 2 5 0 1 3 38 Sierra Calhoun 9 1-6 0 1 2 1 1 3 1 8 0 0 0 0 1 4 2 1 0 0 0 0 1 4 2 1 0 0 0 1 4 2 1 0 0 1 4 7 3 8 0 1 3 4 0 1 0 0 0 0 1 4 7 3 8 0 1 3 4 0 1 0 0 0 1 4 7 3 8 0 0 0 1 1 2 1 1 0 0 1 3 4 1 0 0 1 3 4 7 1 0 0 1 4 0 1 1 0	322 Shayla Cooper f 6-11 1.4 4-6 4 7 11 4 17 3 8 0 1 3 302 Kelsey Mitchell g 9-12 5-11 6-7 0 4 4 9 2 0 1 3 302 Asia Doss g 1-6 0-3 2-2 1 4 5 4 2 1 0 0 0 0 0 0 0 4 2 1 0	322 Shayla Cooper f - 5-11 14 4-6 4 7 1.1 4 1.7 3 8 0 1 3 30 Kelsey Mitchell g 9-12 5-11 5-11 6-7 0 4 4 9 2 2 0 0 1 40 Sierra Calhoun g 3-13 1.7 1.2 2 1 3 1 8 0 0 0 0 20 For Mccoy 2-2 0 0 3 2 1 4 5 4 2 1 0 0 0 0 0 0 0 <t< td=""></t<>
22 Alexa Hart	on Color Michell 0 9-21 5-11 6-7 0 4 4 29 2 5 0 1 os Sierra Callonus 9 1-3 1.7 1-2 2 1 1 8 0 0 0 0 0 0 0 0 0 0 0 0 0 0 0 0 0 0 0 1 0 0 0 1 0 0 0 1 0 0 0 1 0 0 0 1 0 0 0 1 0 0 0 0 0 0 1 0 0 0 0 0 1 0<	on Color Michell 0 9-21 5-11 6-7 0 4 4 29 2 5 0 1 os Sierra Callonus 9 1-3 1.7 1-2 2 1 1 8 0 0 0 0 0 0 0 0 0 0 0 0 0 0 0 0 0 0 0 1 0 0 0 1 0 0 0 1 0 0 0 1 0 0 0 1 0 0 0 1 0 0 0 0 0 0 1 0 0 0 0 0 1 0<	201 Réissey Mitchell 9 9-21 5-11 6-7 0 4 4 29 2 5 0 1 86 Silerra Calhoun 9 1-31 1-7 1-2 2 1 1 8 0 0 0 0 0 0 0 0 0 0 0 0 0 0 0 0 0 0 1 0 0 0 1 0 0 0 1 0 0 0 1 0 0 0 1 0 0 0 0 0 1 0 <td< td=""><td>cox Clescy Mitchell 9 9:21 5-11 6-7 0 4 4 29 2 5 0 1 0 3 ox Sierra Calhoun 9 1-31 1-7 1-2 2 1 1 8 0 0 0 3 20 Asia Doss 9 1-6 0-3 2-2 1 3 5 0 1 0 1 0 1 0 1 0 1 0 1 0 1 0 1 0 1 0 1 0 1 0 1 1 1 1 0 0 1 1 2 1 1 0 0 1 1 2 1 1 0 0 1 1 2 1 1 0 0 1 1 2 1 1 0 0 1 1 2 1 1 0 1<!--</td--><td>00 Kolsey Mitchell 9 -21 5-11 6-7 0 4-4 4 -29 2 5 0 1 4 2 5 5 1 1 8 6 0 0 3 3 3 3 1.7 1 2 2 2 1 3 1 8 0 1 1 2 11 1 0 0 0 1 2 2 1 1 1 0 0 0 1 1 2 11 1 0 0 0 1 1 2 11 1 0 0 0 1 2 3 0 0 1 2 3 0 0 1 2 3 0 0 1 2 3 0 0 1 2 3 0 0 1 2 3 0 0 1 2 3 0 0 1 2 3 0 0 1 2 3 0 0 1 2 3 0 0 1 2 3 0 0 1 2 3 0 0 1 2 3 0<!--</td--></td></td></td<>	cox Clescy Mitchell 9 9:21 5-11 6-7 0 4 4 29 2 5 0 1 0 3 ox Sierra Calhoun 9 1-31 1-7 1-2 2 1 1 8 0 0 0 3 20 Asia Doss 9 1-6 0-3 2-2 1 3 5 0 1 0 1 0 1 0 1 0 1 0 1 0 1 0 1 0 1 0 1 0 1 0 1 1 1 1 0 0 1 1 2 1 1 0 0 1 1 2 1 1 0 0 1 1 2 1 1 0 0 1 1 2 1 1 0 0 1 1 2 1 1 0 1 </td <td>00 Kolsey Mitchell 9 -21 5-11 6-7 0 4-4 4 -29 2 5 0 1 4 2 5 5 1 1 8 6 0 0 3 3 3 3 1.7 1 2 2 2 1 3 1 8 0 1 1 2 11 1 0 0 0 1 2 2 1 1 1 0 0 0 1 1 2 11 1 0 0 0 1 1 2 11 1 0 0 0 1 2 3 0 0 1 2 3 0 0 1 2 3 0 0 1 2 3 0 0 1 2 3 0 0 1 2 3 0 0 1 2 3 0 0 1 2 3 0 0 1 2 3 0 0 1 2 3 0 0 1 2 3 0 0 1 2 3 0 0 1 2 3 0<!--</td--></td>	00 Kolsey Mitchell 9 -21 5-11 6-7 0 4-4 4 -29 2 5 0 1 4 2 5 5 1 1 8 6 0 0 3 3 3 3 1.7 1 2 2 2 1 3 1 8 0 1 1 2 11 1 0 0 0 1 2 2 1 1 1 0 0 0 1 1 2 11 1 0 0 0 1 1 2 11 1 0 0 0 1 2 3 0 0 1 2 3 0 0 1 2 3 0 0 1 2 3 0 0 1 2 3 0 0 1 2 3 0 0 1 2 3 0 0 1 2 3 0 0 1 2 3 0 0 1 2 3 0 0 1 2 3 0 0 1 2 3 0 0 1 2 3 0 </td
	os Sierra Calhoun 9 3-13 1-7 1-2 2 1 3 1 8 0 0 0 0 0 3 3 2-2 0 Asia Doss 9 1-6 0-3 2-2 1 3 4 5 5 4 2 1 0 0 4 4 5 5 6 4 2 1 0 0 4 4 6 6 6 6 6 6 6 6 6 6 6 6 6 6 6 6	os Sierra Calhoun 9 3-13 1-7 1-2 2 1 3 1 8 0 0 0 0 0 3 3 2-2 0 Asia Doss 9 1-6 0-3 2-2 1 3 4 5 5 4 2 1 0 0 4 4 5 5 6 4 2 1 0 0 4 4 6 6 6 6 6 6 6 6 6 6 6 6 6 6 6 6	Sex Sierra Calhoun g 3-13 1.7 1.2 2 1 3 1 8 0 0 0 0 0 3 2.2 1 3 1 8 0<	os Sierra Cathoun 9 3-13 1.7 1-2 2 1 1 3 1 8 0 0 0 0 0 3 2 2 2 Asia Doss 9 1-6 0-3 2-2 1 4 5 5 4 2 1 0 0 4 4 4 4 4 4 4 4 4 4 4 4 4 4 4 4 4	os Sierra Cathoun 9 3-13 1-7 1-2 2 1 3 1 -8 0 0 0 0 3 2 0 2 0 Asia Doso 9 1-6 0 -0 3 2-2 1 4 5 5 4 2 1 0 0 4 4 0 0 Tori Microy 2-2 0 0 1-2 1 3 3 3 5 0 1 1 0 1 4 0 0 Tori Microy 2-2 0 0 1-2 1 3 4 3 5 0 1 1 0 1 4 0 0 1 1 0 1 1 0 0 1
32 Shayla Cooper f 6-11 1-4 4-6 4 7 11 4 17 3 8 0 1	20 Asia Doss 9 1-6 0-3 2-2 1 4 5 5 4 2 1 0 0 4 6 0 0 Tori Mccoy 2-2 0-0 1-2 1 3 4 3 5 0 1 1 0 14 2 2 1 3 4 3 5 0 1 1 0 14 2 3 2 1 3 4 3 5 0 1 1 1 0 14 2 3 4 3 5 0 1 1 1 0 14 2 1 3 4 3 5 0 1 1 1 0 1 14 2 1 1 1 1 1 1 1 1 1 1 1 1 1 1 1 1	20 Asia Doss 9 1-6 0-3 2-2 1 4 5 5 4 2 1 0 0 4 6 0 0 Tori Mccoy 2-2 0-0 1-2 1 3 4 3 5 0 1 1 0 14 2 2 1 3 4 3 5 0 1 1 0 14 2 3 2 1 3 4 3 5 0 1 1 1 0 14 2 3 4 3 5 0 1 1 1 0 14 2 1 3 4 3 5 0 1 1 1 0 1 14 2 1 1 1 1 1 1 1 1 1 1 1 1 1 1 1 1	20 Asia Doss 9 1-6 0-3 2-2 1 4 5 5 4 2 1 0 0 4 6 2 2 2 2 2 2 2 3 4 5 5 4 2 1 0 0 4 6 2 2 2 2 2 2 2 2 3 4 3 5 0 1 1 0 1 4 2 2 3 2 3 4 3 3 5 0 1 1 0 1 4 2 2 3 4 3 4 3 5 0 1 1 1 0 1 4 2 3 4 3 4 3 5 0 1 1 1 0 1 4 2 3 4 3 4 3 5 0 1 1 1 0 1 4 2 4 4 4 4 4 4 4 4 4 4 4 4 4 4 4 4 4	200 Asia Doss 1-6 0-3 2-2 1 4 5 5 4 2 1 0 0 00 Tori Mccoy 2-2 0-0 1-2 1 3 4 3 5 0 1 0 1 0 1 0 1 0 1 1 1 1 1 0 0 1 1 2 1 1 0 0 1 2 1 1 0 0 1 2 1 1 0 0 1 2 1 1 0 0 1 1 2 1 1 0 1 1 1 1 1 0 0 1 1 2 1 1 0 0 1 1 2 1 1 0 0 1 <t< td=""><td>20 Asia Doss 1-6 0-3 2-2 1 4 5 5 4 2 1 0 0 00 Torl Mcovy 2-2 0-0 1-2 1 3 3 0 1 0 1 0 1 0 1 0 1 1 1 1 1 0 0 1 1 2 1 1 1 1 0 0 1 1 2 1 1 0 0 1 1 2 1 1 0 0 1 1 2 1 1 0 1 0 1 0 1 1 1 1 0 1 0 1 0 1 0 1 1 1 1 0 1 0 1 0 1 0 1 0 1 0 1 0 1 0 1 0 1 0 1 0 1 0 1 0 1 0 1 0 1 0 1 0 0 1 0 0 1 0 1 0 0 0 0 1 0 0<!--</td--></td></t<>	20 Asia Doss 1-6 0-3 2-2 1 4 5 5 4 2 1 0 0 00 Torl Mcovy 2-2 0-0 1-2 1 3 3 0 1 0 1 0 1 0 1 0 1 1 1 1 1 0 0 1 1 2 1 1 1 1 0 0 1 1 2 1 1 0 0 1 1 2 1 1 0 0 1 1 2 1 1 0 1 0 1 0 1 1 1 1 0 1 0 1 0 1 0 1 1 1 1 0 1 0 1 0 1 0 1 0 1 0 1 0 1 0 1 0 1 0 1 0 1 0 1 0 1 0 1 0 1 0 1 0 0 1 0 0 1 0 1 0 0 0 0 1 0 0 </td
32 Shayla Cooper f 6-11 1-4 4-6 4 7 11 4 17 3 8 0 1 03 Kelsey Mitchell g 9-21 5-11 6-7 0 4 4 4 29 2 5 0 1	20 Asia Doss 9 1-6 0-3 2-2 1 4 5 5 4 2 1 0 0 4 6 0 0 Tori Mccoy 2-2 0-0 1-2 1 3 4 3 5 0 1 1 0 14 2 2 1 3 0 0 1 1	20 Asia Doss 9 1-6 0-3 2-2 1 4 5 5 4 2 1 0 0 4 6 0 0 Tori Mccoy 2-2 0-0 1-2 1 3 4 3 5 0 1 1 0 14 2 2 1 3 0 0 1 1	20 Asia Doss 9 1-6 0-3 2-2 1 4 5 5 4 2 1 0 0 4 4 2 2 2 2 2 2 2 2 3 4 5 5 4 2 1 0 0 4 4 2 2 2 2 2 2 2 2 2 2 2 2 2 2 2 2	20 Asia Doss 1 -6 0 -3 2 -2 1 4 5 5 4 2 1 0 0 4 4 00 Tori Mcovy 2 -2 0 -0 1 -2 1 3 4 3 5 0 1 1 0 0 1 0 1 22 Kiara Lewis 5 -8 1 -3 0 -0 0 1 1 2 11 1 1 0 0 1 1 0 0 1 1 24 Makayla Waterman 2 -2 0 0 0 0 5 1 4 5 2 4 0 1 1 0 1 0 1 Totals 3 -6 9 8 -28 15 -27 12 29 41 2 3 89 9 17 5 2 223	200 Asia Doss 1-6 0-3 2-2 1 4 5 5 4 2 1 0 0 00 Tori Mccoy 2-2 0-0 1-2 1 3 4 3 0 1 0 1 221 Kiara Lewis 5-8 1-3 0-0 0 1 1 2 1 1 0 0 1 24 Makayla Waterman 2-2 0-0 0-5 1 4 5 4 0 1 0 1 Totals 3-3 9 8-28 15-27 1 2 9 0 1-5 1 2 9 1 7 5 2 1 <t< td=""></t<>
32 Shayla Cooper	00 Tori Mccoy 2-2 0-0 1-2 1 3 4 3 5 0 1 1 0 1-2 3 Kirar Lewis 5-8 1-3 0-0 0 1 1 2 11 1 1 0 0 14 24 Makayla Waterman 2-2 0-0 0-5 1 4 5 2 4 0 1 1 0 1 1	00 Tori Mccoy 2-2 0-0 1-2 1 3 4 3 5 0 1 1 0 1-2 3 Kirar Lewis 5-8 1-3 0-0 0 1 1 2 11 1 1 0 0 14 24 Makayla Waterman 2-2 0-0 0-5 1 4 5 2 4 0 1 1 0 1 1	00 Tori Mccoy 2-2 0-0 1-2 1 3 4 3 5 0 1 1 0 1-2 23 Kiara Lewis 5-8 1-3 0-0 0 1 1 2 11 1 1 0 0 16 24 Makayla Waterman 2-2 0-0 0 5-5 1 4 5 2 4 0 1 1 0 1 12	on Tori McCoy 2-2 0-0 1-2 1 3 4 3 5 0 1 1 0 1 2 1 1 0 0 1 2 1 1 0 0 1 1 2 1 1 0 0 1 4 5 2 4 0 1 1 0 1 1 2 2 4 0 1 1 0 1 1 2 3 4 3 5 0 1 1 4 3 2 4 1 1 0 1 1 2 1 1 0 0 0 0 1 4 5 2 4 0 1 1 0 1 1 3 0 1 1 0 1 1 0 1 1 0 1 1 0 1 1 0 1 1	00 Tord Mccoy 2-22 0-0 1-2 1 3 4 3 5 0 1 0 1 2 2 1-3 0 0 1 1 2 1 1 0 0 1 1 2 1 1 0 0 1 1 2 1 1 0 0 1 1 2 1 1 0 0 1 1 2 1 1 0 0 1 1 2 1 1 0 0 1 1 2 1 1 0 0 1 1 2 1 1 0 0 0 0 1 1 2 1 0
32 Shayla Cooper	00 Tori Mccoy 2-2 0-0 1-2 1 3 4 3 5 0 1 1 0 1-2 3 Kirar Lewis 5-8 1-3 0-0 0 1 1 2 11 1 1 0 0 14 24 Makayla Waterman 2-2 0-0 0-5 1 4 5 2 4 0 1 1 0 1 1	00 Tori Mccoy 2-2 0-0 1-2 1 3 4 3 5 0 1 1 0 1-2 3 Kirar Lewis 5-8 1-3 0-0 0 1 1 2 11 1 1 0 0 14 24 Makayla Waterman 2-2 0-0 0-5 1 4 5 2 4 0 1 1 0 1 1	00 Tori Mccoy 2-2 0-0 1-2 1 3 4 3 5 0 1 1 0 1-2 23 Kiara Lewis 5-8 1-3 0-0 0 1 1 2 11 1 1 0 0 16 24 Makayla Waterman 2-2 0-0 0 5-5 1 4 5 2 4 0 1 1 0 1 12	on Tori McCoy 2-2 0-0 1-2 1 3 4 3 5 0 1 1 0 1 2 1 1 0 0 1 2 1 1 0 0 1 1 2 1 1 0 0 1 4 5 2 4 0 1 1 0 1 1 2 2 4 0 1 1 0 1 1 2 3 4 3 5 0 1 1 4 3 2 4 1 1 0 1 1 2 1 1 0 0 0 0 1 4 5 2 4 0 1 1 0 1 1 3 0 1 1 0 1 1 0 1 1 0 1 1 0 1 1 0 1 1	00 Tord Mccoy 2-22 0-0 1-2 1 3 4 3 5 0 1 0 1 2 2 1-3 0 0 1 1 2 1 1 0 0 1 1 2 1 1 0 0 1 1 2 1 1 0 0 1 1 2 1 1 0 0 1 1 2 1 1 0 0 1 1 2 1 1 0 0 1 1 2 1 1 0 0 1 1 2 1 1 0 0 0 0 1 1 2 1 0
32 Shayla Cooper	00 Tori Mccoy 2-2 0-0 1-2 1 3 4 3 5 0 1 1 0 1-2 3 Kirar Lewis 5-8 1-3 0-0 0 1 1 2 11 1 1 0 0 14 24 Makayla Waterman 2-2 0-0 0-5 1 4 5 2 4 0 1 1 0 1 1	00 Tori Mccoy 2-2 0-0 1-2 1 3 4 3 5 0 1 1 0 1-2 3 Kirar Lewis 5-8 1-3 0-0 0 1 1 2 11 1 1 0 0 14 24 Makayla Waterman 2-2 0-0 0-5 1 4 5 2 4 0 1 1 0 1 1	00 Tori Mccoy 2-2 0-0 1-2 1 3 4 3 5 0 1 1 0 1-2 23 Kiara Lewis 5-8 1-3 0-0 0 1 1 2 11 1 1 0 0 16 24 Makayla Waterman 2-2 0-0 0 5-5 1 4 5 2 4 0 1 1 0 1 12	on Tori McCoy 2-2 0-0 1-2 1 3 4 3 5 0 1 1 0 1 2 1 1 0 0 1 2 1 1 0 0 1 1 2 1 1 0 0 1 4 5 2 4 0 1 1 0 1 1 2 2 4 0 1 1 0 1 1 2 3 4 3 5 0 1 1 4 3 2 4 1 1 0 1 1 2 1 1 0 0 0 0 1 4 5 2 4 0 1 1 0 1 1 3 0 1 1 0 1 1 0 1 1 0 1 1 0 1 1 0 1 1	00 Tord Mccoy 2-22 0-0 1-2 1 3 4 3 5 0 1 0 1 2 2 1-3 0 0 1 1 2 1 1 0 0 1 1 2 1 1 0 0 1 1 2 1 1 0 0 1 1 2 1 1 0 0 1 1 2 1 1 0 0 1 1 2 1 1 0 0 1 1 2 1 1 0 0 1 1 2 1 1 0 0 0 0 1 1 2 1 0
32 Shayla Cooper f 6-11 1-4 4-6 4 7 11 4 17 3 8 0 1 03 Kelsey Mitchell g 9-21 5-11 6-7 0 4 4 29 2 5 0 1 04 Sierra Calhoun g 3-13 1-7 1-2 2 1 3 1 8 0 0 0	23 Kiara Lewis 5-8 1-3 0-0 0 1 1 2 11 1 1 0 0 16 24 Makayla Waterman 2-2 0-0 0-5 1 4 5 2 4 0 1 1 0 15	23 Kiara Lewis 5-8 1-3 0-0 0 1 1 2 11 1 1 0 0 16 24 Makayla Waterman 2-2 0-0 0-5 1 4 5 2 4 0 1 1 0 15	23 Kiara Lewis 5-8 1-3 0-0 0 1 1 2 11 1 1 0 0 10 24 Makayla Waterman 2-2 0-0 0-5 1 4 5 2 4 0 1 1 0 15	22 Kiara Lewis 5-8 1-3 0-0 0 1 1 2 11 1 1 0 0 1 12 2 Makayla Waterman 2-2 0 0-0 0-5 1 4 5 2 4 0 1 1 0 15 1	222 Kiara Lewis 5-8 1-3 0-0 0 1 1 1 1 1 0 1 24 Makayla Waterman 2-2 0-0 0-5 1 4 2 4 0 1 0 1 Totals 33-69 8-28 15-27 1 2 9 9 17 5 2 2 56 % 1st Hulf: 10-31 3.3 2-0 Alex Hulf: 6-10 6.0 0 1-15 20.0% Game: 13-98 9-78 5-8 76 % 1st Hulf: 13-3 7-8% 2-0 1-16 0.0 0 1-15 20.0% Game: 13-98 82.0% Rebound
32 Shayla Cooper f 6-11 1-4 4-6 4 7 11 4 17 3 8 0 1 03 Kelsey Mitchell g 9-21 5-11 6-7 0 4 4 29 2 5 0 1 04 Sierra Calhoun g 3-13 1-7 1-2 2 1 3 1 8 0 0 0	23 Kiara Lewis 5-8 1-3 0-0 0 1 1 2 11 1 1 0 0 16 24 Makayla Waterman 2-2 0-0 0-5 1 4 5 2 4 0 1 1 0 15	23 Kiara Lewis 5-8 1-3 0-0 0 1 1 2 11 1 1 0 0 16 24 Makayla Waterman 2-2 0-0 0-5 1 4 5 2 4 0 1 1 0 15	23 Kiara Lewis 5-8 1-3 0-0 0 1 1 2 11 1 1 0 0 10 24 Makayla Waterman 2-2 0-0 0-5 1 4 5 2 4 0 1 1 0 15	22 Kiara Lewis 5-8 1-3 0-0 0 1 1 2 11 1 1 0 0 1 12 2 Makayla Waterman 2-2 0 0-0 0-5 1 4 5 2 4 0 1 1 0 15 1	222 Kiara Lewis 5-8 1-3 0-0 0 1 1 1 1 1 0 1 24 Makayla Waterman 2-2 0-0 0-5 1 4 2 4 0 1 0 1 Totals 33-69 8-28 15-27 1 2 9 9 17 5 2 2 56 % 1st Hulf: 10-31 3.3 2-0 Alex Hulf: 6-10 6.0 0 1-15 20.0% Game: 13-98 9-78 5-8 76 % 1st Hulf: 13-3 7-8% 2-0 1-16 0.0 0 1-15 20.0% Game: 13-98 82.0% Rebound
32 Shayla Cooper f 6-11 1-4 4-6 4 7 11 4 17 3 8 0 1 30 Kelsey Mitchell 9 9-21 5-11 6-7 0 4 4 29 2 0 1 9 Sierra Calhoun 3 3-13 1-7 1-2 2 1 3 1 8 0 0 0 0 20 Asia Doss 1 -6 0 3 2-2 1 4 5 5 4 2 1 0	24 Makayla Waterman 2-2 0-0 0-5 1 4 5 2 4 0 1 1 0 15	24 Makayla Waterman 2-2 0-0 0-5 1 4 5 2 4 0 1 1 0 15	24 Makayla Waterman 2-2 0-0 0-5 1 4 5 2 4 0 1 1 0 15	24 Makayla Waterman 2-2 0-0 0-5 1 4 5 2 4 0 1 1 0 1 Team 1 2 3 33-69 8-28 15-27 12 29 41 23 89 9 17 5 2 22	224 Makayla Waterman 2-2-2 0-0 0-5 1 4 5 2 4 0 1 1 0 11 Tealm Totalis 33-69 8-28 15-27 12 29 41 23 89 9 17 5 2 22 T6% sist Half: 10-31 32.3% 2nd half: 21-28 75,0% 07: 2-10 20.0% Game: 33-69 47.5% 2nd 16% sist Half: 1-13 7.7% 2nd half: 6-10 60,0% 07: 15 20.0% Game: 33-88 68.5% Rebound
32 Shayla Cooper f 6-11 1-4 4-6 4 7 11 4 17 3 8 0 1 30 Kelsey Mitchell 9 9-21 5-11 6-7 0 4 4 29 2 0 1 9 Sierra Calhoun 3 3-13 1-7 1-2 2 1 3 1 8 0 0 0 0 20 Asia Doss 1 -6 0 3 2-2 1 4 5 5 4 2 1 0	24 Makayla Waterman 2-2 0-0 0-5 1 4 5 2 4 0 1 1 0 15	24 Makayla Waterman 2-2 0-0 0-5 1 4 5 2 4 0 1 1 0 15	24 Makayla Waterman 2-2 0-0 0-5 1 4 5 2 4 0 1 1 0 15	24 Makayla Waterman 2-2 0-0 0-5 1 4 5 2 4 0 1 1 0 1 Team 1 2 3 33-69 8-28 15-27 12 29 41 23 89 9 17 5 2 22	224 Makayla Waterman 2-2-2 0-0 0-5 1 4 5 2 4 0 1 1 0 11 Tealm Totalis 33-69 8-28 15-27 12 29 41 23 89 9 17 5 2 22 T6% sist Half: 10-31 32.3% 2nd half: 21-28 75,0% 07: 2-10 20.0% Game: 33-69 47.5% 2nd 16% sist Half: 1-13 7.7% 2nd half: 6-10 60,0% 07: 15 20.0% Game: 33-88 68.5% Rebound
322 Shayla Cooper f 6-1.1 1-6 4-6 4 7 1.1 4.17 3 8 0 1 302 Kelsey Mitchell 9 9-2.1 5-11 6-7 0 4 4 29 2 0 1 30 Sierra Calhoun 9 3-13 1-7 1-2 2 1 3 1 8 0 0 0 0 20 Asia Doss 9 1-6 0 3 2-2 1 4 5 5 4 2 1 0	24 Makayla Waterman 2-2 0-0 0-5 1 4 5 2 4 0 1 1 0 15	24 Makayla Waterman 2-2 0-0 0-5 1 4 5 2 4 0 1 1 0 15	24 Makayla Waterman 2-2 0-0 0-5 1 4 5 2 4 0 1 1 0 15	24 Makayla Waterman 2-2 0-0 0-5 1 4 5 2 4 0 1 1 0 1 Team 1 2 3 33-69 8-28 15-27 12 29 41 23 89 9 17 5 2 22	2xe Makayla Waterman 2-2 0-0 0-5 1 4 5 2 4 0 1 1 0 1: Totals 33-69 8-28 15-27 12 29 41 23 89 9 1 5 2 22 FG % 1st Half: 10-31 32.3% 2nd half: 21-28 75,0% CT: 2-10 20.0% Game: 33-96 47.8% beauting FG % 1st Half: 1-13 7.7% 2nd half: 6-10 60.0% CT: 15 20.0% Game: 52 28.6% Rebout
32 Shayla Cooper f 6-11 1-4 4-6 4 7 11 4 17 3 8 0 1 50 Kelsey Mitchell 9 9-2:1 5-11 6-7 0 4 4 29 2 0 0 0 30 Asia Doss 9 1-6 0-3 2-2 1 4 5 5 4 2 1 0 0 0 00 Torl Mccoy 2-2 0-0 1-2 1 3 4 3 5 0 1 0				Team	Tealm
122 Shayla Cooper 1 6-11 1-4 4-6 4 7 11 4 17 3 8 0 1 20 Kelsey Mitchell 9 1-2 5-11 6-7 0 4 4 29 2 0 1 10 SE Sierra Calhoun 9 3-13 1-7 1-2 2 1 3 1 8 0				Team	Tealm
122 Shayla Cooper 1 6-11 1-4 4-6 4 7 11 4 17 3 8 0 1 20 Kelsey Mitchell 9 1-2 5-11 6-7 0 4 4 29 2 0 1 10 SE Sierra Calhoun 9 3-13 1-7 1-2 2 1 3 1 8 0				Totals 33-69 8-28 15-27 12 29 41 23 89 9 17 5 2 225	Totals 33-69 8-28 15-27 12 29 41 23 89 9 17 5 2 225 F6 % is tHalf: 10-31 32.3% 2nd half: 21-28 75.0% OT: 2-10 20.0% Game: 33-69 47.8% Deads 75% % is tHalf: 1-13 7.7% 2nd half: 6-10 6.0% OT: 1-5 20.0% Game: 3-82 86.6% Rebou
122 Shayla Cooper f 6-11 1-4 4-6 4 7 11 4 17 3 8 0 1 20 Kelsey Mitchell 9 7-12 5-11 6-7 0 4 4-29 2 0 0 1 30 Sierra Calhoun 9 3-13 1-7 1-2 2 1 3 4 5 8 0 <td></td> <td>leam 1 2 3 </td> <td>Team 1 2 3 </td> <td>100000000000000000000000000000000000000</td> <td>FG % 1st Half: 10-31 32.3% 2nd half: 21-28 75.0% OT: 2-10 20.0% Game: 33-69 47.8% Deadb 3FG % 1st Half: 1-13 7.7% 2nd half: 6-10 60.0% OT: 1-5 20.0% Game: 8-28 28.6% Rebout</td>		leam 1 2 3	Team 1 2 3	100000000000000000000000000000000000000	FG % 1st Half: 10-31 32.3% 2nd half: 21-28 75.0% OT: 2-10 20.0% Game: 33-69 47.8% Deadb 3FG % 1st Half: 1-13 7.7% 2nd half: 6-10 60.0% OT: 1-5 20.0% Game: 8-28 28.6% Rebout
322 Shayla Cooper f 6-11 1-4 4-6 4 7 11 4 17 3 8 0 1 30 Kelsey Mitchell 9 2-12 5-11 6-7 0 4 4 29 2 0 1 30 Seiger Calbinum 9 3-13 1-7 1-2 2 1 3 4 5 8 0					FG % 1st Half: 10-31 32.3% 2nd half: 21-28 75.0% OT: 2-10 20.0% Game: 33-69 47.8% Deadbt 3FG % 1st Half: 1-13 7.7% 2nd half: 6-10 60.0% OT: 1-5 20.0% Game: 8-28 28.6% Rebout
322 Shayla Cooper f 6-11 1-4 4-6 4 7 11 4 17 3 8 0 1 30 Kelsey Mitchell 9 2-12 5-11 6-7 0 4 4 29 2 0 1 30 Seiger Calbinum 9 3-13 1-7 1-2 2 1 3 4 5 8 0					FG % 1st Half: 10-31 32.3% 2nd half: 21-28 75.0% OT: 2-10 20.0% Game: 33-69 47.8% Deadbt 3FG % 1st Half: 1-13 7.7% 2nd half: 6-10 60.0% OT: 1-5 20.0% Game: 8-28 28.6% Rebout
322 Shayak Cooper 1 6-11 1-4 4-6 4 7 11 4 49 2 0 0 1 30 Klesy Mitchell 9 1-2 5-11 6-7 0 4 4-2 2 0 0 1 04 Sid Doss 9 1-6 0-3 2-2 1 3 1 8 0 0 0 0 0 00 Tori Microy 2-2 0-0 1-2 1 3 4 3 5 0 1 1 0 22 Kiara Lewis 5-8 1-3 0-0 0 1 1 2 1 1 1 1 1 0 28 Makayla Waterman 2-2 0-0 0-5 1 4 5 2 4 0 1 1 0 Team 1 2-2 0-0 0-5 1 4 5 2 4 0 1 1 0					FG % 1st Half: 10-31 32.3% 2nd half: 21-28 75.0% OT: 2-10 20.0% Game: 33-69 47.8% Deadbt 3FG % 1st Half: 1-13 7.7% 2nd half: 6-10 60.0% OT: 1-5 20.0% Game: 8-28 28.6% Rebout
122 Shayla Cooper 1 6-11 1-4 4-6 4 7 11 4 49 2 0 0 1 0x Edsey Mitchell 9 1-2 1-1 6-7 0 4 4 29 2 0 1 0x Edira Calhoun 9 3-13 1-7 1-2 2 1 3 1 8 0 1 0					3FG % 1st Half: 1-13 7.7% 2nd half: 6-10 60.0% OT: 1-5 20.0% Game: 8-28 28.6% Rebout
322 Shayak Cooper 1 6-11 1-4 4-6 4 7 11 4 49 2 0 0 1 30 Klesy Mitchell 9 1-2 5-11 6-7 0 4 4-2 2 0 0 1 04 Sid Doss 9 1-6 0-3 2-2 1 3 1 8 0 0 0 0 0 00 Tori Microy 2-2 0-0 1-2 1 3 4 3 5 0 1 1 0 22 Kiara Lewis 5-8 1-3 0-0 0 1 1 2 1 1 1 1 1 0 28 Makayla Waterman 2-2 0-0 0-5 1 4 5 2 4 0 1 1 0 Team 1 2-2 0-0 0-5 1 4 5 2 4 0 1 1 0					FG % 1st Half: 10-31 32.3% 2nd half: 21-28 75.0% OT: 2-10 20.0% Game: 33-69 47.8% Deadbt 3FG % 1st Half: 1-13 7.7% 2nd half: 6-10 60.0% OT: 1-5 20.0% Game: 8-28 28.6% Rebout
322 Shayak Cooper 1 6-11 1-4 4-6 4 7 11 4 49 2 0 0 1 30 Klesy Mitchell 9 1-2 5-11 6-7 0 4 4-2 2 0 0 1 04 Sid Doss 9 1-6 0-3 2-2 1 3 1 8 0 0 0 0 0 00 Tori Microy 2-2 0-0 1-2 1 3 4 3 5 0 1 1 0 22 Kiara Lewis 5-8 1-3 0-0 0 1 1 2 1 1 1 1 1 0 28 Makayla Waterman 2-2 0-0 0-5 1 4 5 2 4 0 1 1 0 Team 1 2-2 0-0 0-5 1 4 5 2 4 0 1 1 0					FG % 1st Half: 10-31 32.3% 2nd half: 21-28 75.0% OT: 2-10 20.0% Game: 33-69 47.8% Deadbt 3FG % 1st Half: 1-13 7.7% 2nd half: 6-10 60.0% OT: 1-5 20.0% Game: 8-28 28.6% Rebout
322 Shayak Cooper 1 6-11 1-4 4-6 4 7 11 4 49 2 0 0 1 30 Klesy Mitchell 9 1-2 5-11 6-7 0 4 4-2 2 0 0 1 04 Sid Doss 9 1-6 0-3 2-2 1 3 1 8 0 0 0 0 0 00 Tori Microy 2-2 0-0 1-2 1 3 4 3 5 0 1 1 0 22 Kiara Lewis 5-8 1-3 0-0 0 1 1 2 1 1 1 1 1 0 28 Makayla Waterman 2-2 0-0 0-5 1 4 5 2 4 0 1 1 0 Team 1 2-2 0-0 0-5 1 4 5 2 4 0 1 1 0					FG % 1st Half: 10-31 32.3% 2nd half: 21-28 75.0% OT: 2-10 20.0% Game: 33-69 47.8% Deadbt 3FG % 1st Half: 1-13 7.7% 2nd half: 6-10 60.0% OT: 1-5 20.0% Game: 8-28 28.6% Rebout
322 Shayak Cooper 1 6-11 1-4 4-6 4 7 11 4 49 2 0 0 1 30 Klesy Mitchell 9 1-2 5-11 6-7 0 4 4-2 2 0 0 1 04 Sid Doss 9 1-6 0-3 2-2 1 3 1 8 0 0 0 0 0 00 Tori Microy 2-2 0-0 1-2 1 3 4 3 5 0 1 1 0 22 Kiara Lewis 5-8 1-3 0-0 0 1 1 2 1 1 1 1 1 0 28 Makayla Waterman 2-2 0-0 0-5 1 4 5 2 4 0 1 1 0 Team 1 2-2 0-0 0-5 1 4 5 2 4 0 1 1 0					FG % 1st Half: 10-31 32.3% 2nd half: 21-28 75.0% OT: 2-10 20.0% Game: 33-69 47.8% Deadbt 3FG % 1st Half: 1-13 7.7% 2nd half: 6-10 60.0% OT: 1-5 20.0% Game: 8-28 28.6% Rebout
322 Shayla Cooper f 6-11 1-4 4-6 4 7 11 4 17 3 8 0 1 30 Kelsey Mitchell 9 2-12 5-11 6-7 0 4 4 29 2 0 1 30 Seiger Calbinum 9 3-13 1-7 1-2 2 1 3 4 5 8 0					FG % 1st Half: 10-31 32.3% 2nd half: 21-28 75.0% OT: 2-10 20.0% Game: 33-69 47.8% Deadbt 3FG % 1st Half: 1-13 7.7% 2nd half: 6-10 60.0% OT: 1-5 20.0% Game: 8-28 28.6% Rebout
322 Shayla Cooper f 6-11 1-4 4-6 4 7 11 4 17 3 8 0 1 30 Kelsey Mitchell 9 2-12 5-11 6-7 0 4 4 29 2 0 1 30 Seiger Calbinum 9 3-13 1-7 1-2 2 1 3 4 5 8 0					FG % 1st Half: 10-31 32.3% 2nd half: 21-28 75.0% OT: 2-10 20.0% Game: 33-69 47.8% Deadbt 3FG % 1st Half: 1-13 7.7% 2nd half: 6-10 60.0% OT: 1-5 20.0% Game: 8-28 28.6% Rebout
322 Shayla Cooper f 6-11 1-4 4-6 4 7 11 4 17 3 8 0 1 30 Kelsey Mitchell 9 2-12 5-11 6-7 0 4 4 29 2 0 1 30 Seiger Calbinum 9 3-13 1-7 1-2 2 1 3 4 5 8 0					FG % 1st Half: 10-31 32.3% 2nd half: 21-28 75.0% OT: 2-10 20.0% Game: 33-69 47.8% Deadbt 3FG % 1st Half: 1-13 7.7% 2nd half: 6-10 60.0% OT: 1-5 20.0% Game: 8-28 28.6% Rebout
322 Shayla Cooper f 6-11 1-4 4-6 4 7 11 4 17 3 8 0 1 30 Kelsey Mitchell 9 2-12 5-11 6-7 0 4 4 29 2 0 1 30 Seiger Calbinum 9 3-13 1-7 1-2 2 1 3 4 5 8 0					FG % 1st Half: 10-31 32.3% 2nd half: 21-28 75.0% OT: 2-10 20.0% Game: 33-69 47.8% Deadbt 3FG % 1st Half: 1-13 7.7% 2nd half: 6-10 60.0% OT: 1-5 20.0% Game: 8-28 28.6% Rebout
322 Shayla Cooper f 6-11 1-4 4-6 4 7 11 4 17 3 8 0 1 30 Kelsey Mitchell 9 2-12 5-11 6-7 0 4 4 29 2 0 1 30 Seiger Calbinum 9 3-13 1-7 1-2 2 1 3 4 5 8 0					FG % 1st Half: 10-31 32.3% 2nd half: 21-28 75.0% OT: 2-10 20.0% Game: 33-69 47.8% Deadbt 3FG % 1st Half: 1-13 7.7% 2nd half: 6-10 60.0% OT: 1-5 20.0% Game: 8-28 28.6% Rebout
122 Shayla Cooper f 6-11 1-4 4-6 4 7 11 4 17 3 8 0 1 20 Kelsey Mitchell 9 7-12 5-11 6-7 0 4 4-29 2 0 0 1 30 Sierra Calhoun 9 3-13 1-7 1-2 2 1 3 4 5 8 0 <td></td> <td>1eam 1 2 3 </td> <td>Team 1 2 3 </td> <td>Totals 33-69 8-28 15-27 12 29 41 23 89 9 17 5 2 225</td> <td>Totals 33-69 8-28 15-27 12 29 41 23 89 9 17 5 2 225 65 65 65 65 65 65 65 65 65 65 65 65 65</td>		1eam 1 2 3	Team 1 2 3	Totals 33-69 8-28 15-27 12 29 41 23 89 9 17 5 2 225	Totals 33-69 8-28 15-27 12 29 41 23 89 9 17 5 2 225 65 65 65 65 65 65 65 65 65 65 65 65 65
322 Shayak Cooper 1 6-11 1-4 4-6 4 7 11 4 17 3 8 0 1 327 Selsey Mikhell 9 7 5-11 6-7 0 4 4 29 2 0 1 348 Selsey Calbins 9 3-13 1-7 1-2 2 1 3 1 8 0 <td></td> <td></td> <td>Team 1 2 2 </td> <td>Totals 33-69 8-28 15-27 12 29 41 23 89 9 17 5 2 225</td> <td>Totals 33-69 8-28 15-27 12 29 41 23 89 9 17 5 2 225 65 65 65 65 65 65 65 65 65 65 65 65 65</td>			Team 1 2 2	Totals 33-69 8-28 15-27 12 29 41 23 89 9 17 5 2 225	Totals 33-69 8-28 15-27 12 29 41 23 89 9 17 5 2 225 65 65 65 65 65 65 65 65 65 65 65 65 65
322 Shayak Cooper 1 6-11 1-4 4-6 4 7 11 4 17 3 8 0 1 327 Selsey Mikhell 9 7 5-11 6-7 0 4 4 29 2 0 1 348 Selsey Calbins 9 3-13 1-7 1-2 2 1 3 1 8 0 <td></td> <td></td> <td></td> <td>Totals 33-69 8-28 15-27 12 29 41 23 89 9 17 5 2 225</td> <td>Totals 33-69 8-28 15-27 12 29 41 23 89 9 17 5 2 225 65 65 65 65 65 65 65 65 65 65 65 65 65</td>				Totals 33-69 8-28 15-27 12 29 41 23 89 9 17 5 2 225	Totals 33-69 8-28 15-27 12 29 41 23 89 9 17 5 2 225 65 65 65 65 65 65 65 65 65 65 65 65 65
322 Shayak Cooper 1 6-11 1-4 4-6 4 7 11 4 17 3 8 0 1 327 Selsey Mikhell 9 7 5-11 6-7 0 4 4 29 2 0 1 348 Selsey Calbins 9 3-13 1-7 1-2 2 1 3 1 8 0 <td>Team 1 2 2</td> <td></td> <td></td> <td>Totals 33-69 8-28 15-27 12 29 41 23 89 9 17 5 2 225</td> <td>Totals 33-69 8-28 15-27 12 29 41 23 89 9 17 5 2 225 65 65 65 65 65 65 65 65 65 65 65 65 65</td>	Team 1 2 2			Totals 33-69 8-28 15-27 12 29 41 23 89 9 17 5 2 225	Totals 33-69 8-28 15-27 12 29 41 23 89 9 17 5 2 225 65 65 65 65 65 65 65 65 65 65 65 65 65
322 Shayak Cooper 1 6-11 1-4 4-6 4 7 11 4 17 3 8 0 1 327 Selsey Mikhell 9 7 5-11 6-7 0 4 4 29 2 0 1 348 Selsey Calbins 9 3-13 1-7 1-2 2 1 3 1 8 0 <td></td> <td></td> <td></td> <td>Team 1 2 3 5 7 10 2 9 41 23 89 9 17 5 2 225</td> <td>Tearm Totals 33-69 8-28 15-27 12 29 41 23 89 9 17 5 2 22* Totals 10-31 32.3% 2nd half: 21-28 75.0% 0T: 2-10 20.0% Game: 33-69 42.8% Deads 15FG% 1st Half: 1-13 7.7% 2nd half: 6-10 60.0% 0T: 1-5 20.0% Game: 8-28 28.6% Rebots</td>				Team 1 2 3 5 7 10 2 9 41 23 89 9 17 5 2 225	Tearm Totals 33-69 8-28 15-27 12 29 41 23 89 9 17 5 2 22* Totals 10-31 32.3% 2nd half: 21-28 75.0% 0T: 2-10 20.0% Game: 33-69 42.8% Deads 15FG% 1st Half: 1-13 7.7% 2nd half: 6-10 60.0% 0T: 1-5 20.0% Game: 8-28 28.6% Rebots
322 Shayak Cooper 1 6-11 1-4 4-6 4 7 11 4 17 3 8 0 1 327 Selsey Mikhell 9 7 5-11 6-7 0 4 4 29 2 0 1 348 Selsey Calbins 9 3-13 1-7 1-2 2 1 3 1 8 0 <td></td> <td></td> <td></td> <td>Team 1 2 3 5 7 10 2 9 41 23 89 9 17 5 2 225</td> <td>Tearm Totals 33-69 8-28 15-27 12 29 41 23 89 9 17 5 2 22* Totals 10-31 32.3% 2nd half: 21-28 75.0% 0T: 2-10 20.0% Game: 33-69 42.8% Deads 15FG% 1st Half: 1-13 7.7% 2nd half: 6-10 60.0% 0T: 1-5 20.0% Game: 8-28 28.6% Rebad</td>				Team 1 2 3 5 7 10 2 9 41 23 89 9 17 5 2 225	Tearm Totals 33-69 8-28 15-27 12 29 41 23 89 9 17 5 2 22* Totals 10-31 32.3% 2nd half: 21-28 75.0% 0T: 2-10 20.0% Game: 33-69 42.8% Deads 15FG% 1st Half: 1-13 7.7% 2nd half: 6-10 60.0% 0T: 1-5 20.0% Game: 8-28 28.6% Rebad
322 Shayak Cooper 1 6-11 1-4 4-6 4 7 11 4 17 3 8 0 1 327 Selsey Mikhell 9 7 5-11 6-7 0 4 4 29 2 0 1 348 Selsey Calbins 9 3-13 1-7 1-2 2 1 3 1 8 0 <td></td> <td></td> <td></td> <td>Team 1 2 3 5 7 10 2 9 41 23 89 9 17 5 2 225</td> <td>Tearm Totals 33-69 8-28 15-27 12 29 41 23 89 9 17 5 2 22* Totals 10-31 32.3% 2nd half: 21-28 75.0% 0T: 2-10 20.0% Game: 33-69 42.8% Deads 15FG% 1st Half: 1-13 7.7% 2nd half: 6-10 60.0% 0T: 1-5 20.0% Game: 8-28 28.6% Rebad</td>				Team 1 2 3 5 7 10 2 9 41 23 89 9 17 5 2 225	Tearm Totals 33-69 8-28 15-27 12 29 41 23 89 9 17 5 2 22* Totals 10-31 32.3% 2nd half: 21-28 75.0% 0T: 2-10 20.0% Game: 33-69 42.8% Deads 15FG% 1st Half: 1-13 7.7% 2nd half: 6-10 60.0% 0T: 1-5 20.0% Game: 8-28 28.6% Rebad
102 Shayaka Cooper f 6-11 1-4 4-6 4 7 11 4 17 3 8 0 1 30 Kelsey Mitchell 9 9-2:1 5-11 6-7 0 4 4 29 2 5 0 0 0 104 Asia Doss 9 3-13 1-7 1-2 2 1 3 1 8 0 0 0 0 100 Asia Doss 9 1-6 0-3 2-2 1 4 5 5 4 2 1 0 0 10 Tori Microy 2-2 0-0 1-2 1 3 4 3 5 0 1 0				Team 1 2 3 5 7 10 2 9 41 23 89 9 17 5 2 225	Tearm Totals 33-69 8-28 15-27 12 29 41 23 89 9 17 5 2 22* Totals 10-31 32.3% 2nd half: 21-28 75.0% 0T: 2-10 20.0% Game: 33-69 42.8% Deads 15FG% 1st Half: 1-13 7.7% 2nd half: 6-10 60.0% 0T: 1-5 20.0% Game: 8-28 28.6% Rebad
102 Shayaka Cooper f 6-11 1-4 4-6 4 7 11 4 17 3 8 0 1 30 Kelsey Mitchell 9 9-2:1 5-11 6-7 0 4 4 29 2 5 0 0 0 104 Asia Doss 9 3-13 1-7 1-2 2 1 3 1 8 0 0 0 0 100 Asia Doss 9 1-6 0-3 2-2 1 4 5 5 4 2 1 0 0 10 Tori Microy 2-2 0-0 1-2 1 3 4 3 5 0 1 0				Team 1 2 3 5 7 10 2 9 41 23 89 9 17 5 2 225	Tearm Totals 33-69 8-28 15-27 12 29 41 23 89 9 17 5 2 22* Totals 10-31 32.3% 2nd half: 21-28 75.0% 0T: 2-10 20.0% Game: 33-69 42.8% Deads 15FG% 1st Half: 1-13 7.7% 2nd half: 6-10 60.0% 0T: 1-5 20.0% Game: 8-28 28.6% Rebad
102 Shayaka Cooper f 6-11 1-4 4-6 4 7 11 4 17 3 8 0 1 30 Kelsey Mitchell 9 9-2:1 5-11 6-7 0 4 4 29 2 5 0 0 0 104 Asia Doss 9 3-13 1-7 1-2 2 1 3 1 8 0 0 0 0 100 Asia Doss 9 1-6 0-3 2-2 1 4 5 5 4 2 1 0 0 10 Tori Microy 2-2 0-0 1-2 1 3 4 3 5 0 1 0				Team 1 2 3 5 7 10 2 9 41 23 89 9 17 5 2 225	Tearm Totals 33-69 8-28 15-27 12 29 41 23 89 9 17 5 2 22* Totals 10-31 32.3% 2nd half: 21-28 75.0% 0T: 2-10 20.0% Game: 33-69 42.8% Deads 15FG% 1st Half: 1-13 7.7% 2nd half: 6-10 60.0% 0T: 1-5 20.0% Game: 8-28 28.6% Rebad
102 Shayaka Cooper f 6-11 1-4 4-6 4 7 11 4 17 3 8 0 1 30 Kelsey Mitchell 9 9-2:1 5-11 6-7 0 4 4 29 2 5 0 0 0 104 Asia Doss 9 3-13 1-7 1-2 2 1 3 1 8 0 0 0 0 100 Asia Doss 9 1-6 0-3 2-2 1 4 5 5 4 2 1 0 0 10 Tori Microy 2-2 0-0 1-2 1 3 4 3 5 0 1 0				Team 1 2 3 5 7 10 2 9 41 23 89 9 17 5 2 225	Tearm Totals 33-69 8-28 15-27 12 29 41 23 89 9 17 5 2 22* Totals 10-31 32.3% 2nd half: 21-28 75.0% 0T: 2-10 20.0% Game: 33-69 42.8% Deads 15FG% 1st Half: 1-13 7.7% 2nd half: 6-10 60.0% 0T: 1-5 20.0% Game: 8-28 28.6% Rebad
102 Shayaka Cooper f 6-11 1-4 4-6 4 7 11 4 17 3 8 0 1 30 Kelsey Mitchell 9 9-2:1 5-11 6-7 0 4 4 29 2 5 0 0 0 104 Asia Doss 9 3-13 1-7 1-2 2 1 3 1 8 0 0 0 0 100 Asia Doss 9 1-6 0-3 2-2 1 4 5 5 4 2 1 0 0 10 Tori Microy 2-2 0-0 1-2 1 3 4 3 5 0 1 0				Team 1 2 3 5 7 10 2 9 41 23 89 9 17 5 2 225	Tearm Totals 33-69 8-28 15-27 12 29 41 23 89 9 17 5 2 22* Totals 10-31 32.3% 2nd half: 21-28 75.0% 0T: 2-10 20.0% Game: 33-69 42.8% Deads 15FG% 1st Half: 1-13 7.7% 2nd half: 6-10 60.0% 0T: 1-5 20.0% Game: 8-28 28.6% Rebad
102 Shayaka Cooper f 6-11 1-4 4-6 4 7 11 4 17 3 8 0 1 30 Kelsey Mitchell 9 9-2:1 5-11 6-7 0 4 4 29 2 5 0 0 0 104 Asia Doss 9 3-13 1-7 1-2 2 1 3 1 8 0 0 0 0 100 Asia Doss 9 1-6 0-3 2-2 1 4 5 5 4 2 1 0 0 10 Tori Microy 2-2 0-0 1-2 1 3 4 3 5 0 1 0				Team 1 2 3 5 7 10 2 9 41 23 89 9 17 5 2 225	Tearm Totals 33-69 8-28 15-27 12 29 41 23 89 9 17 5 2 22* Totals 10-31 32.3% 2nd half: 21-28 75.0% 0T: 2-10 20.0% Game: 33-69 42.8% Deads 15FG% 1st Half: 1-13 7.7% 2nd half: 6-10 60.0% 0T: 1-5 20.0% Game: 8-28 28.6% Rebad
102 Shayaka Cooper f 6-11 1-4 4-6 4 7 11 4 17 3 8 0 1 30 Kelsey Mitchell 9 9-2:1 5-11 6-7 0 4 4 29 2 5 0 0 0 104 Asia Doss 9 3-13 1-7 1-2 2 1 3 1 8 0 0 0 0 100 Asia Doss 9 1-6 0-3 2-2 1 4 5 5 4 2 1 0 0 10 Tori Microy 2-2 0-0 1-2 1 3 4 3 5 0 1 0				Team 1 2 3 5 7 10 2 9 41 23 89 9 17 5 2 225	Tearm Totals 33-69 8-28 15-27 12 29 41 23 89 9 17 5 2 22* Totals 10-31 32.3% 2nd half: 21-28 75.0% 0T: 2-10 20.0% Game: 33-69 42.8% Deads 15FG% 1st Half: 1-13 7.7% 2nd half: 6-10 60.0% 0T: 1-5 20.0% Game: 8-28 28.6% Rebad
102 Shayaka Cooper f 6-11 1-4 4-6 4 7 11 4 17 3 8 0 1 30 Kelsey Mitchell 9 9-2:1 5-11 6-7 0 4 4 29 2 5 0 0 0 104 Asia Doss 9 3-13 1-7 1-2 2 1 3 1 8 0 0 0 0 100 Asia Doss 9 1-6 0-3 2-2 1 4 5 5 4 2 1 0 0 10 Tori Microy 2-2 0-0 1-2 1 3 4 3 5 0 1 0				Team 1 2 3 5 7 10 2 9 41 23 89 9 17 5 2 225	Tearm Totals 33-69 8-28 15-27 12 29 41 23 89 9 17 5 2 22* Totals 10-31 32.3% 2nd half: 21-28 75.0% 0T: 2-10 20.0% Game: 33-69 42.8% Deads 15FG% 1st Half: 1-13 7.7% 2nd half: 6-10 60.0% 0T: 1-5 20.0% Game: 8-28 28.6% Rebad
102 Shayaka Cooper f 6-11 1-4 4-6 4 7 11 4 17 3 8 0 1 30 Kelsey Mitchell 9 9-2:1 5-11 6-7 0 4 4 29 2 5 0 0 0 104 Asia Doss 9 3-13 1-7 1-2 2 1 3 1 8 0 0 0 0 100 Asia Doss 9 1-6 0-3 2-2 1 4 5 5 4 2 1 0 0 10 Tori Microy 2-2 0-0 1-2 1 3 4 3 5 0 1 0				Team 1 2 3 5 7 10 2 9 41 23 89 9 17 5 2 225	Tearm Totals 33-69 8-28 15-27 12 29 41 23 89 9 17 5 2 22* Totals 10-31 32.3% 2nd half: 21-28 75.0% 0T: 2-10 20.0% Game: 33-69 42.8% Deads 15FG% 1st Half: 1-13 7.7% 2nd half: 6-10 60.0% 0T: 1-5 20.0% Game: 8-28 28.6% Rebad
102 Shayaka Cooper f 6-11 1-4 4-6 4 7 11 4 17 3 8 0 1 302 Kelsey Mitchell 9 9-2:1 5-11 6-7 0 4 4 29 2 5 0 0 0 16 3-13 1:7 1-2 2 1 3 1 8 0 0 0 0 10 Asia Doss 9 1-6 0-3 2-2 1 4 5 5 4 2 1 0 0 0 10 Tori Microy 2-2 0-0 1-2 1 3 4 3 5 0 1 0				Team 1 2 3 5 7 10tals 33-69 8-28 15-27 12 29 41 23 89 9 17 5 2 225	Team Totals 33-69 8-28 15-27 12 29 41 23 89 9 17 5 2 22! Totals 10-31 32.3% 2nd half: 21-28 70-0 0T: 2-10 20.0% Game: 33-69 42.8% Deabur 16% 1st Half: 1-13 7.7% 2nd half: 6-10 60.0% OT: 1-5 20.0% Game: 8-28 28.6% Rebou
102 Shayaka Cooper f 6-11 1-4 4-6 4 7 11 4 17 3 8 0 1 30 Kelsey Mitchell 9 9-2:1 5-11 6-7 0 4 4 29 2 5 0 0 0 104 Asia Doss 9 3-13 1-7 1-2 2 1 3 1 8 0 0 0 0 100 Asia Doss 9 1-6 0-3 2-2 1 4 5 5 4 2 1 0 0 10 Tori Microy 2-2 0-0 1-2 1 3 4 3 5 0 1 0				Team 1 2 3 5 7 10 2 9 41 23 89 9 17 5 2 225	Tearm Totals 33-69 8-28 15-27 12 29 41 23 89 9 17 5 2 22* Totals 10-31 32.3% 2nd half: 21-28 75.0% 0T: 2-10 20.0% Game: 33-69 42.8% Deads 15FG% 1st Half: 1-13 7.7% 2nd half: 6-10 60.0% 0T: 1-5 20.0% Game: 8-28 28.6% Rebad
102 Shayaka Cooper f 6-11 1-4 4-6 4 7 11 4 17 3 8 0 1 30 Kelsey Mitchell 9 9-2:1 5-11 6-7 0 4 4 29 2 5 0 0 0 104 Asia Doss 9 3-13 1-7 1-2 2 1 3 1 8 0 0 0 0 100 Asia Doss 9 1-6 0-3 2-2 1 4 5 5 4 2 1 0 0 10 Tori Microy 2-2 0-0 1-2 1 3 4 3 5 0 1 0				Team 1 2 3 5 7 10 2 9 41 23 89 9 17 5 2 225	Tearm Totals 33-69 8-28 15-27 12 29 41 23 89 9 17 5 2 22* Totals 10-31 32.3% 2nd half: 21-28 75.0% 0T: 2-10 20.0% Game: 33-69 42.8% Deads 15FG% 1st Half: 1-13 7.7% 2nd half: 6-10 60.0% 0T: 1-5 20.0% Game: 8-28 28.6% Rebad
102 Shayaka Cooper f 6-11 1-4 4-6 4 7 11 4 17 3 8 0 1 30 Kelsey Mitchell 9 9-2:1 5-11 6-7 0 4 4 29 2 5 0 0 0 104 Asia Doss 9 3-13 1-7 1-2 2 1 3 1 8 0 0 0 0 100 Asia Doss 9 1-6 0-3 2-2 1 4 5 5 4 2 1 0 0 10 Tori Microy 2-2 0-0 1-2 1 3 4 3 5 0 1 0				Team 1 2 3 5 7 10 2 9 41 23 89 9 17 5 2 225	Tearm Totals 33-69 8-28 15-27 12 29 41 23 89 9 17 5 2 22* Totals 10-31 32.3% 2nd half: 21-28 75.0% 0T: 2-10 20.0% Game: 33-69 42.8% Deads 15FG% 1st Half: 1-13 7.7% 2nd half: 6-10 60.0% 0T: 1-5 20.0% Game: 8-28 28.6% Rebad
102 Shayaka Cooper f 6-11 1-4 4-6 4 7 11 4 17 3 8 0 1 30 Kelsey Mitchell 9 9-2:1 5-11 6-7 0 4 4 29 2 5 0 0 0 104 Asia Doss 9 3-13 1-7 1-2 2 1 3 1 8 0 0 0 0 100 Asia Doss 9 1-6 0-3 2-2 1 4 5 5 4 2 1 0 0 10 Tori Microy 2-2 0-0 1-2 1 3 4 3 5 0 1 0				Team 1 2 3 5 7 10 2 9 41 23 89 9 17 5 2 225	Tearm Totals 33-69 8-28 15-27 12 29 41 23 89 9 17 5 2 22* Totals 10-31 32.3% 2nd half: 21-28 75.0% 0T: 2-10 20.0% Game: 33-69 42.8% Deads 15FG% 1st Half: 1-13 7.7% 2nd half: 6-10 60.0% 0T: 1-5 20.0% Game: 8-28 28.6% Rebad
102 Shayaka Cooper f 6-11 1-4 4-6 4 7 11 4 17 3 8 0 1 30 Kelsey Mitchell 9 9-2:1 5-11 6-7 0 4 4 29 2 5 0 0 0 104 Asia Doss 9 3-13 1-7 1-2 2 1 3 1 8 0 0 0 0 100 Asia Doss 9 1-6 0-3 2-2 1 4 5 5 4 2 1 0 0 10 Tori Microy 2-2 0-0 1-2 1 3 4 3 5 0 1 0				Team 1 2 3 5 7 10 2 9 41 23 89 9 17 5 2 225	Tearm Totals 33-69 8-28 15-27 12 29 41 23 89 9 17 5 2 22* Totals 10-31 32.3% 2nd half: 21-28 75.0% 0T: 2-10 20.0% Game: 33-69 42.8% Deads 15FG% 1st Half: 1-13 7.7% 2nd half: 6-10 60.0% 0T: 1-5 20.0% Game: 8-28 28.6% Rebad
322 Shayak Cooper 1 6-11 1-4 4-6 4 7 11 4 17 3 8 0 1 327 Selsey Mikhell 9 7 5-11 6-7 0 4 4 29 2 0 1 348 Selsey Calbins 9 3-13 1-7 1-2 2 1 3 1 8 0 <td></td> <td></td> <td></td> <td>Team 1 2 3 5 7 10 2 9 41 23 89 9 17 5 2 225</td> <td>Tearm Totals 33-69 8-28 15-27 12 29 41 23 89 9 17 5 2 22* Totals 10-31 32.3% 2nd half: 21-28 75.0% 0T: 2-10 20.0% Game: 33-69 42.8% Deads 15FG% 1st Half: 1-13 7.7% 2nd half: 6-10 60.0% 0T: 1-5 20.0% Game: 8-28 28.6% Rebad</td>				Team 1 2 3 5 7 10 2 9 41 23 89 9 17 5 2 225	Tearm Totals 33-69 8-28 15-27 12 29 41 23 89 9 17 5 2 22* Totals 10-31 32.3% 2nd half: 21-28 75.0% 0T: 2-10 20.0% Game: 33-69 42.8% Deads 15FG% 1st Half: 1-13 7.7% 2nd half: 6-10 60.0% 0T: 1-5 20.0% Game: 8-28 28.6% Rebad
322 Shayak Cooper 1 6-11 1-4 4-6 4 7 11 4 17 3 8 0 1 327 Selsey Mikhell 9 7 5-11 6-7 0 4 4 29 2 0 1 348 Selsey Calbins 9 3-13 1-7 1-2 2 1 3 1 8 0 <td></td> <td></td> <td></td> <td>Team 1 2 3 5 7 10 2 9 41 23 89 9 17 5 2 225</td> <td>Tearm</td>				Team 1 2 3 5 7 10 2 9 41 23 89 9 17 5 2 225	Tearm
322 Shayak Cooper 1 6-11 1-4 4-6 4 7 11 4 17 3 8 0 1 327 Selsey Mikhell 9 7 5-11 6-7 0 4 4 29 2 0 1 348 Selsey Calbins 9 3-13 1-7 1-2 2 1 3 1 8 0 <td>Toam 1 2 2</td> <td></td> <td></td> <td>Totals 33-69 8-28 15-27 12 29 41 23 89 9 17 5 2 225</td> <td>Totals 33-69 8-28 15-27 12 29 41 23 89 9 17 5 2 225 65 65 65 65 65 65 65 65 65 65 65 65 65</td>	Toam 1 2 2			Totals 33-69 8-28 15-27 12 29 41 23 89 9 17 5 2 225	Totals 33-69 8-28 15-27 12 29 41 23 89 9 17 5 2 225 65 65 65 65 65 65 65 65 65 65 65 65 65
122 Shayla Cooper 1 6-11 1-4 4-6 4 7 11 4 17 3 8 0 1 20 Kelsey Mitchell 9 1-2 5-11 6-7 0 4 4 29 2 0 1 10 SE Sierra Calhoun 9 3-13 1-7 1-2 2 1 3 1 8 0				Totals 33-69 8-28 15-27 12 29 41 23 89 9 17 5 2 225	Totals 33-69 8-28 15-27 12 29 41 23 89 9 17 5 2 225 F6 % is tHalf: 10-31 32.3% 2nd half: 21-28 75.0% OT: 2-10 20.0% Game: 33-69 47.8% Deads 75% % is tHalf: 1-13 7.7% 2nd half: 6-10 6.0% OT: 1-5 20.0% Game: 3-82 86.6% Rebou
322 Shayla Cooper f 6-11 1-4 4-6 4 7 11 4 17 3 8 0 1 30 Kelsey Mitchell 9 2-12 5-11 6-7 0 4 4 29 2 0 1 30 Seiger Calbinum 9 3-13 1-7 1-2 2 1 3 4 5 8 0		leam I I I I 2 3 I I I	Team 1 2 3	Totals 33-69 8-28 15-27 12 29 41 23 89 9 17 5 2 225	Totals 33-69 8-28 15-27 12 29 41 23 89 9 17 5 2 225 F6 % is tHalf: 10-31 32.3% 2nd half: 21-28 75.0% OT: 2-10 20.0% Game: 33-69 47.8% Deads 75% % is tHalf: 1-13 7.7% 2nd half: 6-10 6.0% OT: 1-5 20.0% Game: 3-82 86.6% Rebou
122 Shayla Cooper f 6-11 1-4 4-6 4 7 11 4 17 3 8 0 1 20 Kelsey Mitchell 9 7-12 5-11 6-7 0 4 4-29 2 0 0 1 30 Sierra Calhoun 9 3-13 1-7 1-2 2 1 3 4 5 8 0 <td></td> <td></td> <td>Team 1 2 3 </td> <td>100000000000000000000000000000000000000</td> <td>FG % 1st Half: 10-31 32.3% 2nd half: 21-28 75.0% OT: 2-10 20.0% Game: 33-69 47.8% Deadb 3FG % 1st Half: 1-13 7.7% 2nd half: 6-10 60.0% OT: 1-5 20.0% Game: 8-28 28.6% Rebout</td>			Team 1 2 3	100000000000000000000000000000000000000	FG % 1st Half: 10-31 32.3% 2nd half: 21-28 75.0% OT: 2-10 20.0% Game: 33-69 47.8% Deadb 3FG % 1st Half: 1-13 7.7% 2nd half: 6-10 60.0% OT: 1-5 20.0% Game: 8-28 28.6% Rebout
322 Shayla Cooper f 6-11 1-4 4-6 4 7 11 4 17 3 8 0 1 30 Kelsey Mitchell 9 2-12 5-11 6-7 0 4 4 29 2 0 1 30 Seiger Calbinum 9 3-13 1-7 1-2 2 1 3 4 5 8 0			leam 1 2 3		FG % 1st Half: 10-31 32.3% 2nd half: 21-28 75.0% OT: 2-10 20.0% Game: 33-69 47.8% Deadbt 3FG % 1st Half: 1-13 7.7% 2nd half: 6-10 60.0% OT: 1-5 20.0% Game: 8-28 28.6% Rebout
322 Shayla Cooper f 6-11 1-4 4-6 4 7 11 4 17 3 8 0 1 30 Kelsey Mitchell 9 2-12 5-11 6-7 0 4 4 29 2 0 1 30 Seiger Calbinum 9 3-13 1-7 1-2 2 1 3 4 5 8 0			Team 1 2 3		FG % 1st Half: 10-31 32.3% 2nd half: 21-28 75.0% OT: 2-10 20.0% Game: 33-69 47.8% Deadt 3FG % 1st Half: 1-13 7.7% 2nd half: 6-10 60.0% OT: 1-5 20.0% Game: 8-28 28.6% Rebou
122 Shayla Cooper 1 6-11 1-4 4-6 4 7 11 4 17 3 8 0 1 20 Kelsey Mitchell 9 1-2 5-11 6-7 0 4 4 29 2 0 1 10 SE Sierra Calhoun 9 3-13 1-7 1-2 2 1 3 1 8 0			Team 1 2 2	Totals 33-69 8-28 15-27 12 29 41 23 89 9 17 5 2 22	Totals 33-69 8-28 15-27 12 29 41 23 89 9 17 5 2 22: FG % ist Half: 10-31 32.3% 2nd half: 21-28 75.0% OT: 2-10 20.0% Game: 33-69 47.8% Death STG % ist Half: 1-13 7.7% 2nd half: 6-10 6.00% OT: 5-20.0% Game: 3-28 26.6% Rebou
122 Shayla Cooper 1 6-11 1-4 4-6 4 7 11 4 17 3 8 0 1 20 Kelsey Mitchell 9 1-2 5-11 6-7 0 4 4 29 2 0 1 10 SE Sierra Calhoun 9 3-13 1-7 1-2 2 1 3 1 8 0	Team 1 2 2			Totals 33-69 8-28 15-27 12 29 41 23 89 9 17 5 2 22	Totals 33-69 8-28 15-27 12 29 41 23 89 9 17 5 2 22: FG % ist Half: 10-31 32.3% 2nd half: 21-28 75.0% OT: 2-10 20.0% Game: 33-69 47.8% Death STG % ist Half: 1-13 7.7% 2nd half: 6-10 6.00% OT: 5-20.0% Game: 3-28 26.6% Rebou
102 Shayaka Cooper f 6-11 1-4 4-6 4 7 11 4 17 3 8 0 1 30 Kelsey Mitchell 9 9-2:1 5-11 6-7 0 4 4 29 2 5 0 0 0 104 Asia Doss 9 3-13 1-7 1-2 2 1 3 1 8 0 0 0 0 100 Asia Doss 9 1-6 0-3 2-2 1 4 5 5 4 2 1 0 0 10 Tori Microy 2-2 0-0 1-2 1 3 4 3 5 0 1 0				Team 1 2 3 5 7 10 2 9 41 23 89 9 17 5 2 225	Tearm
322 Shayla Cooper f 6-1.1 1-6 4-6 4 7 1.1 4.17 3 8 0 1 302 Kelsey Mitchell 9 9-2.1 5-11 6-7 0 4 4 29 2 0 1 302 Siarra Calhoun 9 3-13 1-7 1-2 2 1 3 1 8 0 0 0 0 20 Asia Doss 9 1-6 0 3 2-2 1 4 5 5 4 2 1 0	24 Makayla Waterman 2-2 0-0 0-5 1 4 5 2 4 0 1 1 0 15	24 Makayla Waterman 2-2 0-0 0-5 1 4 5 2 4 0 1 1 0 15	24 Makayla Waterman 2-2 0-0 0-5 1 4 5 2 4 0 1 1 0 15	224 Mckayla Waterman 2-2 0-0 0-5 1 4 5 2 4 0 1 1 0 1 Team 1 2 3 33-69 8-28 15-27 12 29 41 23 89 9 17 5 2 22	Nakayla Waterman 2-2 0-0 0-5 1 4 5 2 4 0 1 1 0 11 Totals Totals 33-69 8-28 15-27 12 29 41 23 89 9 17 5 2 22 15 (% 14 14 14 14 14 14 14 14 14 14 14 14 14
122 Shayla Cooper f 6-11 1-4 4-6 4 7 11 4 17 3 8 0 1 30 Keley Mitchell g 9-21 5-11 6-7 0 4 4 29 2 5 0 1 30 Sierra Calhoun g 3-13 1-7 1-2 2 1 3 1 8 0 0 0 30 Asia Doss g 1-6 0-3 2-2 1 4 5 5 4 2 1 0	23 Kiara Lewis 5-8 1-3 0-0 0 1 1 2 11 1 1 0 0 16 24 Makayla Waterman 2-2 0-0 0-5 1 4 5 2 4 0 1 1 0 15	23 Kiara Lewis 5-8 1-3 0-0 0 1 1 2 11 1 1 0 0 16 24 Makayla Waterman 2-2 0-0 0-5 1 4 5 2 4 0 1 1 0 15	23 Kiara Lewis 5-8 1-3 0-0 0 1 1 2 11 1 1 0 0 16 24 Makayla Waterman 2-2 0-0 0-5 1 4 5 2 4 0 1 1 0 15	23 Kiara Lewis 5-8 1-3 0-0 0 1 1 2 11 1 1 0 0 14	128 Kara Lewis 5-8 1-3 0-0 0 1 1 1 1 1 0 1 4 Makayla Waterman 2-2 0-0 0-5 1 4 5 2 4 0 1 0 1 Totals 33-69 8-28 15-27 12 29 4 1 1 0 1 2 56 % 1st Half: 10-31 33-69 8-28 15-27 12 29 41/2 3 89 9 17 5 2 22 56 % 1st Half: 10-31 32.0% 6-6 6-6 6-0 <td< td=""></td<>
12 Shayla Cooper	00 Tori Mccoy 2-2 0-0 1-2 1 3 4 3 5 0 1 1 0 1-2 3 Kira Lewis 5-8 1-3 0-0 0 1 1 2 11 1 1 0 0 14 Makayla Waterman 2-2 0-0 0-5 1 4 5 2 4 0 1 1 0 1 1	00 Tori Mccoy 2-2 0-0 1-2 1 3 4 3 5 0 1 1 0 1-2 3 Kira Lewis 5-8 1-3 0-0 0 1 1 2 11 1 1 0 0 14 Makayla Waterman 2-2 0-0 0-5 1 4 5 2 4 0 1 1 0 1 1	00 Tori Mccoy 2-2 0-0 1-2 1 3 4 3 5 0 1 1 0 1-2 3 Kira Lewis 5-8 1-3 0-0 0 1 1 2 11 1 1 0 0 14 Makayla Waterman 2-2 0-0 0-5 1 4 5 2 4 0 1 1 0 1 1	via Tori McCoy 2.2 0-0 1.2 1 3 4 3 5 0 1 1 0 1 2 1 1 0 0 1 2 1 1 0 0 1 2 1 1 0 0 1 4 5 2 4 0 1 1 2 2 0 0 0 5 1 4 5 2 4 0 1 1 2 1 2 0 0 5 1 4 5 2 4 0 1 1 2 1 2 2 0 0 5 1 4 5 2 4 0 1 1 2 2 1 2 3 8 9 1 7 2 2 2 2 2 2 2 2 2 2 2 2 2 2	voi Tori Microy 2-2 0-0 1-2 1 3 4 3 5 0 1 1 0 1 1 2 1 1 0 1 1 2 1 1 0 0 1 1 2 1 1 0 1 1 2 1 1 0 0 1 1 2 1 1 0 0 1 1 2 1 1 0 0 1 1 2 1 1 0 0 1 1 2 1 0 0 1 1 2 0 0 0 1 1 2 0 0 0 1 1 2 0 0 0 1 1 2 0 0 0 0 0 0 1 1 2 0 0 0 0 0 0 0 0 0
22 Shayla Cooper	00 Tori Mccoy 2-2 0-0 1-2 1 3 4 3 5 0 1 1 0 1-2 3 Kira Lewis 5-8 1-3 0-0 0 1 1 2 11 1 1 0 0 14 Makayla Waterman 2-2 0-0 0-5 1 4 5 2 4 0 1 1 0 1 1	00 Tori Mccoy 2-2 0-0 1-2 1 3 4 3 5 0 1 1 0 1-2 3 Kira Lewis 5-8 1-3 0-0 0 1 1 2 11 1 1 0 0 14 Makayla Waterman 2-2 0-0 0-5 1 4 5 2 4 0 1 1 0 1 1	00 Tori Mccoy 2-2 0-0 1-2 1 3 4 3 5 0 1 1 0 1-2 3 Kira Lewis 5-8 1-3 0-0 0 1 1 2 11 1 1 0 0 14 Makayla Waterman 2-2 0-0 0-5 1 4 5 2 4 0 1 1 0 1 1	via Tori McCoy 2.2 0-0 1.2 1 3 4 3 5 0 1 1 0 1 2 1 1 0 0 1 2 1 1 0 0 1 2 1 1 0 0 1 4 5 2 4 0 1 1 2 2 0 0 0 5 1 4 5 2 4 0 1 1 2 1 2 0 0 5 1 4 5 2 4 0 1 1 2 1 2 2 0 0 5 1 4 5 2 4 0 1 1 2 2 1 2 3 8 9 1 7 2 2 2 2 2 2 2 2 2 2 2 2 2 2	vo. Tori Mccoy 2.2 0-0 1.2 1 3 4 3 5 0 1 1 0 1 1 2 1 1 0 1 1 2 1 1 0 0 1 1 2 1 1 0 1 1 2 1 1 0 1 1 2 1 1 0 0 1 1 2 1 1 0 0 1 1 2 1 1 0 0 1 1 2 1 0 0 0 1 1 2 1 0 0 1 1 2 0 0 0 0 1 1 2 0 0 0 0 1 1 2 0 1 1 2 0 0 0 0 0 1 1 2 0 0 0 0 0
2 Shayla Cooper f 6-11 1-4 4-6 4 7 11 4 17 3 8 0 1	0 Asia Doss 9 1-6 0-3 2-2 1 4 5 5 4 2 1 0 0 4 6 1 0 1 0 1 0 1 0 1 0 1 0 1 0 1 0 1 0 1	0 Asia Doss 9 1-6 0-3 2-2 1 4 5 5 4 2 1 0 0 4 6 1 0 1 0 1 0 1 0 1 0 1 0 1 0 1 0 1 0 1	0 Asia Doss 9 1-6 0-3 2-2 1 4 5 5 4 2 1 0 0 4 6 1 0 1 0 1 0 1 0 1 0 1 0 1 0 1 0 1 0 1	w Asia Doss 1-6 0-3 2-2 1 4 5 5 4 2 1 0 1-6 0-3 2-2 1 3 4 3 0 1 0 1 0 1 0 1 0 1 0 1 0 1 0 1 1 1 1 1 0 0 1 1 2 1 1 0 0 1 2 1 1 2 1 1 2 1 1 0 0 1 1 2 1 1 2 1 1 2 1 1 2 1 1 2 1 1 2 1 1 2 1 1 2 1 1 2 1 1 2 1 1 2 1 1 2 1 1 2 1 1 2 1 1 1 1	0 Asia Doss 1-6 0-3 2-2 1 4 5 5 4 2 1 0 0 1 0 1 0 1 0 1 0 1 0 1 0 1 0 1 0 1 0 1 1 1 1 0 0 1 1 2 1 1 0 0 1 1 2 1 1 0 0 1 1 1 1 0 0 1 1 2 1 0 0 0 1 1 2 1 0 0 0 1 2 1 0 0 0 1 2 0 0 0 1 2 0 0 0 1 2 0 0 0 1 2 0 0 0 1 2 0 0 0 1 2 0 0
22 Shayla Cooper f 6-11 1-4 4-6 4 7 11 4 17 3 8 0 1	xxxxxxxxxxxxxxxxxxxxxxxxxxxxxxxxxxxx	xxxxxxxxxxxxxxxxxxxxxxxxxxxxxxxxxxxx	xxxxxxxxxxxxxxxxxxxxxxxxxxxxxxxxxxxx	ss Sierra Calboun g 3-13 1-7 1-2 2 1 3 1 8 0 0 0 3 mo Tori Mccoy g 1-6 0-3 2-2 1 4 3 5 0 1 1 0 1 1 1 1 0 1 0 1 1 2 1 0 0 1 1 1 1 0 0 0 1 1 2 1 0 0 1 1 2 1 0 0 1 1 2 1 0 0 1 1 2 1 0 0 1 1 2 1 0 0 1 1 2 1 0 0 1 1 2 1 0 1 1 2 1 0 1 1 2 2 2 2 2 4 0 1 1	Na Sierra Calhoun 9 3-13 1.7 1-2 2 1 3 1 8 0 0 0 0 3 3 0 Asia Doss 9 1-6 0-3 2-2 1 4 5 5 4 2 1 0 0 4 4 0 10 Tork Mccoy 2-2 0 1-2 1 3 3 4 3 5 0 1 1 0 1 4 0 10 Tork Mccoy 2-2 0 0 1-2 1 3 3 4 3 5 0 1 1 0 1 4 0 10 Tork Mccoy 3-5 0 1-3 0 0 0 1 1 1 2 1 1 1 1 0 0 1 1 0 1 1 1 1
2 Shayla Cooper f 6-11 1-4 4-6 4 7 11 4 17 3 8 0 1	0 Asia Doss 9 1-6 0-3 2-2 1 4 5 5 4 2 1 0 0 4 6 1 0 1 0 1 0 1 0 1 0 1 0 1 0 1 0 1 0 1	0 Asia Doss 9 1-6 0-3 2-2 1 4 5 5 4 2 1 0 0 4 6 1 0 1 0 1 0 1 0 1 0 1 0 1 0 1 0 1 0 1	0 Asia Doss 9 1-6 0-3 2-2 1 4 5 5 4 2 1 0 0 4 6 1 0 1 0 1 0 1 0 1 0 1 0 1 0 1 0 1 0 1	w Asia Doss 1-6 0-3 2-2 1 4 5 5 4 2 1 0 1-6 0-3 2-2 1 3 4 3 0 1 0 1 0 1 0 1 0 1 0 1 0 1 0 1 1 1 1 1 0 0 1 1 2 1 1 0 0 1 2 1 1 2 1 1 2 1 1 0 0 1 1 2 1 1 2 1 1 2 1 1 2 1 1 2 1 1 2 1 1 2 1 1 2 1 1 2 1 1 2 1 1 2 1 1 2 1 1 2 1 1 2 1 1 1 1	0 Asia Doss 1-6 0-3 2-2 1 4 5 5 4 2 1 0 0 1 0 1 0 1 0 1 0 1 0 1 0 1 0 1 0 1 0 1 1 1 1 0 0 1 1 2 1 1 0 0 1 1 2 1 1 0 0 1 1 1 1 0 0 1 1 2 1 0 0 0 1 1 2 1 0 0 0 1 2 1 0 0 0 1 2 0 0 0 1 2 0 0 0 1 2 0 0 0 1 2 0 0 0 1 2 0 0 0 1 2 0 0
22 Shayla Cooper f 6-11 1-4 4-6 4 7 11 4 17 3 8 0 1	80 Asia Doss 9 1-6 0-3 2-2 1 4 5 5 4 2 1 0 0 4 0 1 0 1 0 1 0 1 0 1 0 1 0 1 0 1 0 1 0 1 0 1 0 1 0 0 0 1 1 2 1 1 0 0 0 0 1 1 2 1 1 0 0 0 1 0 1 1 0 0 0 1 0 1 1 0 0 1 0	80 Asia Doss 9 1-6 0-3 2-2 1 4 5 5 4 2 1 0 0 4 0 1 0 1 0 1 0 1 0 1 0 1 0 1 0 1 0 1 0 1 0 1 0 1 0 0 0 1 1 2 1 1 0 0 0 0 1 1 2 1 1 0 0 0 1 0 1 1 0 0 0 1 0 1 1 0 0 1 0	80 Asia Doss 9 1-6 0-3 2-2 1 4 5 5 4 2 1 0 0 4 90 Tori Mccoy 2-2 0-0 1-2 1 3 4 3 5 0 1 1 0 1 25 Kiara Lewis 5-8 1-3 0-0 0 1 1 2 11 1 1 0 0 1 14 Makayla Waterman 2-2 0-0 0-5 1 4 5 2 4 0 1 1 0 1	no Asia Doss 1-6 0-3 2-2 1 4 5 5 4 2 1 0 0 1-0 0 1-0 0 0 1 0 1 0 1 0 1 0 1 0 1 0 1 1 1 1 1 0 0 1 1 2 1 1 0 0 1 1 2 1 1 0 0 1 1 1 1 1 0 0 1 1 2 1 1 2 1 1 2 1 1 2 1 1 2 1 1 2 1 1 2 1 1 2 1 1 2 1 1 2 1 1 2 1 1 2 1 1 2 1 1 2 1 1 2 1 1 2	no Asia Doss 9 1-6 0-3 2-2 1 4 5 5 4 2 1 0 0 4 4 1 0 0 7 1 M 1 0 1 0 1 0 1 0 1 0 1 0 1 0 1 0 1 0
22 Shayla Cooper f 6-11 1-4 4-6 4 7 11 4 17 3 8 0 1	80 Asia Doss 9 1-6 0-3 2-2 1 4 5 5 4 2 1 0 0 4 90 Tori Mccoy 2-2 0-0 1-2 1 3 4 3 5 0 1 1 0 1 25 Kiara Lewis 5-8 1-3 0-0 0 1 1 2 11 1 1 0 0 1 14 Makayla Waterman 2-2 0-0 0-5 1 4 5 2 4 0 1 1 0 1	80 Asia Doss 9 1-6 0-3 2-2 1 4 5 5 4 2 1 0 0 4 90 Tori Mccoy 2-2 0-0 1-2 1 3 4 3 5 0 1 1 0 1 25 Kiara Lewis 5-8 1-3 0-0 0 1 1 2 11 1 1 0 0 1 14 Makayla Waterman 2-2 0-0 0-5 1 4 5 2 4 0 1 1 0 1	80 Asia Doss 9 1-6 0-3 2-2 1 4 5 5 4 2 1 0 0 4 90 Tori Mccoy 2-2 0-0 1-2 1 3 4 3 5 0 1 1 0 1 25 Kiara Lewis 5-8 1-3 0-0 0 1 1 2 11 1 1 0 0 1 14 Makayla Waterman 2-2 0-0 0-5 1 4 5 2 4 0 1 1 0 1	no Asia Doss 1-6 0-3 2-2 1 4 5 5 4 2 1 0 0 1-0 0 1-0 0 0 1 0 1 0 1 0 1 0 1 0 1 0 1 1 1 1 1 0 0 1 1 2 1 1 0 0 1 1 2 1 1 0 0 1 1 1 1 1 0 0 1 1 2 1 1 2 1 1 2 1 1 2 1 1 2 1 1 2 1 1 2 1 1 2 1 1 2 1 1 2 1 1 2 1 1 2 1 1 2 1 1 2 1 1 2 1 1 2	no Asia Doss 9 1-6 0-3 2-2 1 4 5 5 4 2 1 0 0 4 4 1 0 0 7 1 M 1 0 1 0 1 0 1 0 1 0 1 0 1 0 1 0 1 0
32 Shayla Cooper f 6-11 1-4 4-6 4 7 11 4 17 3 8 0 1	20 Asia Doss 9 1-6 0-3 2-2 1 4 5 5 4 2 1 0 0 4 6 0 0 Tori Mccoy 2-2 0-0 1-2 1 3 4 3 5 0 1 1 0 14 2 2 1 3 4 3 5 0 1 1 0 14 2 3 2 1 3 4 3 5 0 1 1 1 0 14 2 3 4 3 5 0 1 1 1 0 14 2 1 3 4 3 5 0 1 1 1 0 1 14 2 1 1 1 1 1 1 1 1 1 1 1 1 1 1 1 1	20 Asia Doss 9 1-6 0-3 2-2 1 4 5 5 4 2 1 0 0 4 6 0 0 Tori Mccoy 2-2 0-0 1-2 1 3 4 3 5 0 1 1 0 14 2 2 1 3 4 3 5 0 1 1 0 14 2 3 2 1 3 4 3 5 0 1 1 1 0 14 2 3 4 3 5 0 1 1 1 0 14 2 1 3 4 3 5 0 1 1 1 0 1 14 2 1 1 1 1 1 1 1 1 1 1 1 1 1 1 1 1	20 Asia Doss 9 1-6 0-3 2-2 1 4 5 5 4 2 1 0 0 4 6 2 2 2 2 2 2 2 3 4 5 5 4 2 1 0 0 4 6 2 2 2 2 2 2 2 2 3 4 3 5 0 1 1 0 1 4 2 2 3 2 3 4 3 3 5 0 1 1 0 1 4 2 2 3 4 3 4 3 5 0 1 1 1 0 1 4 2 3 4 3 4 3 5 0 1 1 1 0 1 4 2 3 4 3 4 3 5 0 1 1 1 0 1 4 2 4 4 4 4 4 4 4 4 4 4 4 4 4 4 4 4 4	200 Asia Doss 1-6 0-3 2-2 1 4 5 5 4 2 1 0 0 00 Tori Mccoy 2-2 0-0 1-2 1 3 4 3 5 0 1 0 1 0 1 0 1 0 1 1 1 1 1 0 0 1 1 2 1 1 0 0 1 2 1 1 0 0 1 2 1 1 0 0 1 2 1 1 0 0 1 1 2 1 1 0 1 1 1 1 1 0 0 1 1 2 1 1 0 0 1 1 2 1 1 0 0 1 <t< td=""><td>20 Asia Doss 1-6 0-3 2-2 1 4 5 5 4 2 1 0 0 00 Torl Mcovy 2-2 0-0 1-2 1 3 3 0 1 0 1 0 1 0 1 0 1 1 1 1 1 0 0 1 1 2 1 1 1 1 0 0 1 1 2 1 1 0 0 1 1 2 1 1 0 0 1 1 2 1 1 0 1 0 1 0 1 1 1 1 0 1 0 1 0 1 0 1 1 1 1 0 1 0 1 0 1 0 1 0 1 0 1 0 1 0 1 0 1 0 1 0 1 0 1 0 1 0 1 0 1 0 1 0 0 1 0 0 1 0 1 0 0 0 0 1 0 0<!--</td--></td></t<>	20 Asia Doss 1-6 0-3 2-2 1 4 5 5 4 2 1 0 0 00 Torl Mcovy 2-2 0-0 1-2 1 3 3 0 1 0 1 0 1 0 1 0 1 1 1 1 1 0 0 1 1 2 1 1 1 1 0 0 1 1 2 1 1 0 0 1 1 2 1 1 0 0 1 1 2 1 1 0 1 0 1 0 1 1 1 1 0 1 0 1 0 1 0 1 1 1 1 0 1 0 1 0 1 0 1 0 1 0 1 0 1 0 1 0 1 0 1 0 1 0 1 0 1 0 1 0 1 0 1 0 0 1 0 0 1 0 1 0 0 0 0 1 0 0 </td
32 Shayla Cooper f 6-11 1-4 4-6 4 7 11 4 17 3 8 0 1	0s Sierra Calhoun g 3-13 1-7 1-2 2 1 3 1 8 0 0 0 0 0 20 Acia Doss g 1-6 0-3 2-2 2 1 4 3 5 4 2 1 0 0 4 20 Tori Mccoy 2-2 0-0 1-2 1 3 4 3 5 0 1 1 0 1 22 Kirar Lewis 5-8 1-3 0-0 0 1 1 2 11 1 0 0 1 24 Makayla Waterman 2-2 0-0 0-5 1 4 5 2 4 0 1 0 1 1 1 0 1 1 1 1 0 1 0 1 4 0	0s Sierra Calhoun g 3-13 1-7 1-2 2 1 3 1 8 0 0 0 0 0 20 Acia Doss g 1-6 0-3 2-2 2 1 4 3 5 4 2 1 0 0 4 20 Tori Mccoy 2-2 0-0 1-2 1 3 4 3 5 0 1 1 0 1 22 Kirar Lewis 5-8 1-3 0-0 0 1 1 2 11 1 0 0 1 24 Makayla Waterman 2-2 0-0 0-5 1 4 5 2 4 0 1 0 1 1 1 0 1 1 1 1 0 1 0 1 4 0	0s Sierra Calhoun g 3-13 1-7 1-2 2 1 3 1 8 0 0 0 0 0 20 Acia Doss g 1-6 0-3 2-2 2 1 4 3 5 4 2 1 0 0 4 20 Tori Mccoy 2-2 0-0 1-2 1 3 4 3 5 0 1 1 0 1 22 Kirar Lewis 5-8 1-3 0-0 0 1 1 2 11 1 0 0 1 24 Makayla Waterman 2-2 0-0 0-5 1 4 5 2 4 0 1 0 1 1 1 0 1 1 1 1 0 1 0 1 4 0	os Sierra Calhoun 9 3-13 1-7 1-2 2 1 3 1 8 0 0 0 0 3 32 Os Asia Doss 9 1-6 0-3 2-2 1 4 5 5 4 2 1 0 0 3 32 Os Tori Microy 2-2 0-0 1-2 1 3 4 3 5 0 1 1 0 0 1 Os Tori Microy 2-2 0-0 1-2 1 3 4 3 5 0 1 1 0 0 1 Os Makayla Waterman 2-2 0-0 0-5 1 4 5 2 4 0 1 1 0 1 Team Totals 33-69 8-28 15-27 12 29 41 23 89 9 17 5 2 22	sa Sierra Calhoun 9 3-13 1-7 1-2 2 1 3 1 8 0 0 0 0 3 2 0 Asia Doss 9 1-6 0 -3 2-2 1 4 5 5 4 2 1 0 0 4 4 0 0 1 0 1 0 1 0 1 0 1 0 1 0 1
32 Shayla Cooper f 6-11 1-4 4-6 4 7 11 4 17 3 8 0 1	20 Asia Doss 9 1-6 0-3 2-2 1 4 5 5 4 2 1 0 0 4 6 2 2 2 2 2 2 2 3 4 5 5 4 2 1 0 0 4 6 2 2 2 2 2 2 2 2 3 4 3 5 0 1 1 0 1 4 2 2 3 2 3 4 3 3 5 0 1 1 0 1 4 2 2 3 4 3 4 3 5 0 1 1 1 0 1 4 2 3 4 3 4 3 5 0 1 1 1 0 1 4 2 3 4 3 4 3 5 0 1 1 1 0 1 4 2 4 4 4 4 4 4 4 4 4 4 4 4 4 4 4 4 4	20 Asia Doss 9 1-6 0-3 2-2 1 4 5 5 4 2 1 0 0 4 6 2 2 2 2 2 2 2 3 4 5 5 4 2 1 0 0 4 6 2 2 2 2 2 2 2 2 3 4 3 5 0 1 1 0 1 4 2 2 3 2 3 4 3 3 5 0 1 1 0 1 4 2 2 3 4 3 4 3 5 0 1 1 1 0 1 4 2 3 4 3 4 3 5 0 1 1 1 0 1 4 2 3 4 3 4 3 5 0 1 1 1 0 1 4 2 4 4 4 4 4 4 4 4 4 4 4 4 4 4 4 4 4	20 Asia Doss 9 1-6 0-3 2-2 1 4 5 5 4 2 1 0 0 4 6 2 2 2 2 2 2 2 3 4 5 5 4 2 1 0 0 4 6 2 2 2 2 2 2 2 2 3 4 3 5 0 1 1 0 1 4 2 2 3 2 3 4 3 3 5 0 1 1 0 1 4 2 2 3 4 3 4 3 5 0 1 1 1 0 1 4 2 3 4 3 4 3 5 0 1 1 1 0 1 4 2 3 4 3 4 3 5 0 1 1 1 0 1 4 2 4 4 4 4 4 4 4 4 4 4 4 4 4 4 4 4 4	200 Asia Doss 1-6 0-3 2-2 1 4 5 5 4 2 1 0 0 20 Tori Microy 2-2 0-0 1-2 1 3 4 3 5 0 1 0 1 0 1 2 1 1 0 0 1 1 2 1 1 0 0 1 1 2 1 1 0 0 1 2 1 1 0 0 1 2 1 1 0 0 1 1 2 1 1 0 0 1 1 2 1 1 0 0 1 1 2 1 1 0 0 1 1 2 1 1 0 0 1 0 0 1 1 1 1 0 1 0 0 1 <	200 Asia Doss -1-6 0-3 2-2 1 4 5 5 4 2 1 0 0 1-6 0-3 2-2 1 3 4 3 0 1 0 1 0 1 0 1 0 1 0 1 0 1 1 1 1 1 0 0 1 1 2 1 0 0 1 1 2 1 0 0 0 1 1 2 1 0 0 0 1 1 2 0 0 0 1 1 2 0 0 0 1 1 2 1 0 0 0 1 2 0 0 0 1 2 0 0 0 1 2 0 0 0 1 2 0 0 0 1 0 0 0 0 1 0 </td
32 Shayla Cooper	20 Asia Doss 9 1-6 0-3 2-2 1 4 5 5 4 2 1 0 4 00 Tori Mccoy 2-2 0-0 1-2 1 3 4 3 5 0 1 1 0 0 1 1 2 11 1 1 0 0 1 22 Kola Makayi Waterman 2-2 0-0 0 0-5 1 4 5 2 4 0 1 0 1 4 5 2 4 0 1 0 0 1 4 5 2 4 0 1 0 0 1 4 5 2 4 0 1 0 0 1 4 5 2 4 0 1 0 0 1 4 5 2 4 0 1 0 0 1 4 5 2 4 0 1 0 0 1 4 5 2 4 0 1 0 0 0 0 0 0 0 0 0 0 0 0 0 0 0 0	20 Asia Doss 9 1-6 0-3 2-2 1 4 5 5 4 2 1 0 4 00 Tori Mccoy 2-2 0-0 1-2 1 3 4 3 5 0 1 1 0 0 1 1 2 11 1 1 0 0 1 22 Kola Makayi Waterman 2-2 0-0 0 0-5 1 4 5 2 4 0 1 0 1 4 5 2 4 0 1 0 0 1 4 5 2 4 0 1 0 0 1 4 5 2 4 0 1 0 0 1 4 5 2 4 0 1 0 0 1 4 5 2 4 0 1 0 0 1 4 5 2 4 0 1 0 0 1 4 5 2 4 0 1 0 0 0 0 0 0 0 0 0 0 0 0 0 0 0 0	20 Asia Doss 9 1-6 0-3 2-2 1 4 5 5 4 2 1 0 4 00 Tori Mccoy 2-2 0-0 1-2 1 3 4 3 5 0 1 1 0 0 1 1 2 11 1 1 0 0 1 22 Kola Makayi Waterman 2-2 0-0 0 0-5 1 4 5 2 4 0 1 0 1 4 5 2 4 0 1 0 0 1 4 5 2 4 0 1 0 0 1 4 5 2 4 0 1 0 0 1 4 5 2 4 0 1 0 0 1 4 5 2 4 0 1 0 0 1 4 5 2 4 0 1 0 0 1 4 5 2 4 0 1 0 0 0 0 0 0 0 0 0 0 0 0 0 0 0 0	200 Asia Doss 9 1-6 0-3 2-2 1 4 5 5 4 2 1 0 0 20 Torl Mccoy 2-2 0-0 1-2 1 3 4 3 5 0 1 0 1 0 1 1 1 1 0 1 0 1 1 2 1 1 0 0 1 2 1 1 1 0 0 1 1 2 1 1 0 0 1 1 2 1 1 0 0 1 1 2 1 1 0 0 1 1 2 1 1 0 0 1 1 2 1 1 0 0 1 1 2 1 1 0 0 1 1 2 1 1 0 1 1 1 1 1 0 1 <t< td=""><td>200 Asia Doss 9 1-6 0-3 2-2 1 4 5 5 4 2 1 0 10 00 Tori Mccoy 2-2 0-0 1-2 1 3 3 0 1 0 4 222 Kizar Lewis 5-8 1-3 0-0 0 0 1 1 2 1 1 0 0 1 24 Makayla Waterman 2-2 0-0 0-5 1 4 5 4 0 1 1 0 0 1 Totals 3-0 9 8-28 15-27 1 2 3 9 9 1.7 5 2 22 F6 5-1 5-2 8-28 15-27 1 2 9 0 0 0 1 2 0 0 0 1 2 0 0 1 1 0 0 1 1 0 0 1 1 0 0 1 1 0 0 1 0 0 0 0 0 0 0 0 0 0 0 0 0 0 0 0 0 0 0 <td< td=""></td<></td></t<>	200 Asia Doss 9 1-6 0-3 2-2 1 4 5 5 4 2 1 0 10 00 Tori Mccoy 2-2 0-0 1-2 1 3 3 0 1 0 4 222 Kizar Lewis 5-8 1-3 0-0 0 0 1 1 2 1 1 0 0 1 24 Makayla Waterman 2-2 0-0 0-5 1 4 5 4 0 1 1 0 0 1 Totals 3-0 9 8-28 15-27 1 2 3 9 9 1.7 5 2 22 F6 5-1 5-2 8-28 15-27 1 2 9 0 0 0 1 2 0 0 0 1 2 0 0 1 1 0 0 1 1 0 0 1 1 0 0 1 1 0 0 1 0 0 0 0 0 0 0 0 0 0 0 0 0 0 0 0 0 0 0 <td< td=""></td<>
32 Shayla Cooper	00 Tori Mccoy 2-2 0-0 1-2 1 3 4 3 5 0 1 1 0 1-2 23 Kiara Lewis 5-8 1-3 0-0 0 1 1 2 11 1 1 0 0 16 24 Makayla Waterman 2-2 0-0 0 5-5 1 4 5 2 4 0 1 1 0 1 12	00 Tori Mccoy 2-2 0-0 1-2 1 3 4 3 5 0 1 1 0 1-2 23 Kiara Lewis 5-8 1-3 0-0 0 1 1 2 11 1 1 0 0 16 24 Makayla Waterman 2-2 0-0 0 5-5 1 4 5 2 4 0 1 1 0 1 12	00 Tori Mccoy 2-2 0-0 1-2 1 3 4 3 5 0 1 1 0 1-2 23 Kiara Lewis 5-8 1-3 0-0 0 1 1 2 11 1 1 0 0 16 24 Makayla Waterman 2-2 0-0 0 5-5 1 4 5 2 4 0 1 1 0 1 12	300 Tori Mctoy 2.22 0.00 1.2 1 3 4 3 5 0 1 1 0 1 2 1 1 0 0 1 2 1 1 0 0 1 2 1 1 0 0 1 4 5 2 4 0 1 1 0 1 2 2 4 0 1 1 0 1 4 3 2 4 0 1 1 0 1 4 3 2 4 0 1 1 2 0 0 5 1 4 5 2 4 0 1 1 0 1 1 2 2 1 0 1 1 2 3 4 3 3 4 3 3 0 1 1 3 0 1 1 4 3 3 4	00 Torl Mcoy 2.22 0.00 1.2 1 3 4 3 5 0 1 0 1 1 2.2 1.0 0 0 1 1 2 1 1 0 0 1 1 2 1 1 0 0 1 1 2 1 1 0 0 1 1 2 1 1 0 0 1 1 2 3 1 0 0 1 1 2 0 0 0 1 1 2 4 0 1 0 1 1 2 3 0 0 0 1 1 2 3 0 0 0 0 1 1 2 3 0 0 0 0 1 1 2 0 0 0 0 0 0 0 0 0 0 0 0 0 0
12 Shayla Cooper f 6-11 1-4 4-6 4 7 11 4 17 3 8 0 1 3 Kelsey Mitchell g 9-21 5-11 6-7 0 4 4 29 2 5 0 1 4 Sierra Calhoun g 3-13 1-7 1-2 2 1 3 1 8 0 0 0	00 Tori Mccoy 2-2 0-0 1-2 1 3 4 3 5 0 1 1 0 1 32 Kiara Lewis 5-8 1-3 0-0 0 1 1 2 1 0 1 0 1 44 Makayla Waterman 2-2 0-0 0-5 1 4 5 2 4 0 1 1 0 1	00 Tori Mccoy 2-2 0-0 1-2 1 3 4 3 5 0 1 1 0 1 32 Kiara Lewis 5-8 1-3 0-0 0 1 1 2 1 0 1 0 1 44 Makayla Waterman 2-2 0-0 0-5 1 4 5 2 4 0 1 1 0 1	00 Tori Mccoy 2-2 0-0 1-2 1 3 4 3 5 0 1 1 0 1 32 Kiara Lewis 5-8 1-3 0-0 0 1 1 2 1 0 1 0 1 44 Makayla Waterman 2-2 0-0 0-5 1 4 5 2 4 0 1 1 0 1	10 Tork Mccoy 2-2 0-0 O 1-2 1 3 4 3 5 0 1 0 1 1 2 1 1 0 0 1 2 1 1 0 0 1 1 2 1 1 0 0 1 4 5 2 4 0 1 1 0 1 1 2 0 0 1 1 2 0 0 1 1 2 0 0 1 1 2 0 0 1 1 2 0 0 1 1 2 0 0 1 1 2 0 0 1 1 2 0 0 1 1 2 0 1 1 3 0 0 1 1 2 0 1 1 0 1 1 2 0 1 1 0 1 1	0 Tori Miccoy 2-2 0-0 0 1-2 1 3 4 3 5 0 1 1 2-1 1 3 3 0 1 1 1 1 0 1 1 1 1 0 1 0 0 1 1 2 4 0 1 1 2 1 0 0 0 1 1 2 1 0 0 0 1 1 2 0 0 0 1 1 2 0 0 0 0 0 0 1 1 2 0 0 0 0 0 0 0
12 Shayla Cooper f 6-11 1-4 4-6 4 7 11 4 17 3 8 0 1 3 Kelsey Mitchell g 9-21 5-11 6-7 0 4 4 29 2 5 0 1 4 Sierra Calhoun g 3-13 1-7 1-2 2 1 3 1 8 0 0 0	3 Kiara Lewis 5-8 1-3 0-0 0 1 1 2 11 1 1 0 0 16 14 Makayla Waterman 2-2 0-0 0-5 1 4 5 2 4 0 1 1 0 15	3 Kiara Lewis 5-8 1-3 0-0 0 1 1 2 11 1 1 0 0 16 14 Makayla Waterman 2-2 0-0 0-5 1 4 5 2 4 0 1 1 0 15	3 Kiara Lewis 5-8 1-3 0-0 0 1 1 2 11 1 1 0 0 16 14 Makayla Waterman 2-2 0-0 0-5 1 4 5 2 4 0 1 1 0 15	3 Kiara Lewis 5-8 1-3 0-0 0 1 1 2 11 1 1 0 0 14 4 4 4 4 4 4 5 4 5 4 5 4 5 4 5 6 6 6 6 6 6 6 6 6	32 Klara Lewis 5-8 1-3 0-0 0 1 2 11 1 0 1 4 Makayla Waterman 2-2 0-0 0-5 1 4 5 2 4 0 1 0 1 Totals 33-69 8-28 15-27 12 29 41 23 89 9 17 5 2 22 F6 % 1st Half: 10-31 32-39 264 bits 21-38 75-09 07 2-10 20-0% Game: 13-98 94-78 36-38 F6 % 1st Half: 13-31 77% 264 bits 6-10 60-96 15 2-00 60-96 60-98 80-96
22 Shayla Cooper	3 Kiara Lewis 5-8 1-3 0-0 0 1 1 2 11 1 1 0 0 16 4 Makayla Waterman 2-2 0-0 0-5 1 4 5 2 4 0 1 1 0 15	3 Kiara Lewis 5-8 1-3 0-0 0 1 1 2 11 1 1 0 0 16 4 Makayla Waterman 2-2 0-0 0-5 1 4 5 2 4 0 1 1 0 15	3 Kiara Lewis 5-8 1-3 0-0 0 1 1 2 11 1 1 0 0 16 4 Makayla Waterman 2-2 0-0 0-5 1 4 5 2 4 0 1 1 0 15	23 Kiara Lewis 5-8 1-3 0-0 0 1 1 2 11 1 1 0 0 1 14 Makayla Waterman 2-2 0-0 0-5 1 4 5 2 4 0 1 1 0 15 Team Totals 33-69 8-28 15-27 12 29 41 23 89 9 17 5 2 22 22 22 23 24 25 25 25 25 25 25 25 25 25 25 25 25 25	23 Klara Lewis 5-8 1-3 0-0 0 1 1 2 11 1 1 0 0 14 4 Makayla Waterman 2-2 0-0 0-5 1 4 5 2 4 0 1 1 0 1 1 0 1 1 Team 1 Totals 3-69 8-28 15-27 12 29 41 23 89 9 17 5 2 22 16 5 14 15 20 16 16 16 16 16 16 16 16 16 16 16 16 16
122 Shayla Cooper f 6-11 1-4 4-6 4 7 11 4 17 3 8 0 1 30 Keley Mitchell g 9-21 5-11 6-7 0 4 4 29 2 5 0 1 30 Sierra Calhoun g 3-13 1-7 1-2 2 1 3 1 8 0 0 0 30 Asia Doss g 1-6 0-3 2-2 1 4 5 5 4 2 1 0	4 Makayla Waterman 2-2 0-0 0-5 1 4 5 2 4 0 1 1 0 15	4 Makayla Waterman 2-2 0-0 0-5 1 4 5 2 4 0 1 1 0 15	4 Makayla Waterman 2-2 0-0 0-5 1 4 5 2 4 0 1 1 0 15	ke Makayla Waterman 2-2 0-0 0-5 1 4 5 2 4 0 1 1 Team 1 2 3 33-69 8-28 15-27 12 29 41 23 89 9 17 5 2 22	ke Makayla Waterman 2-2 0-0 0-5 1 4 5 2 4 0 1 1 0 1 Totals 33-69 8-28 15-27 12 29 41 23 99 9 17 5 22 FG % 1st Half: 10-31 32.3% 2ach MeV 21-28 75.0% CT 2-10 20.0% Game: 33-69 47.8% Death FG % 1st Half: 1-13 7.7% 2mb Alfred: 6-10 60.0% 17:5 20.0% Game: 33-69 47.8% Death FG % 1st Half: 1-13 7.7% 2mb Alfred: 6-10 60.0% 17:5 20.0% Game: 33-69 47.8% Death
102 Shayaka Cooper f 6-11 1-4 4-6 4 7 11 4 17 3 8 0 1 30 Kelsey Mitchell 9 9-2:1 5-11 6-7 0 4 4 29 2 5 0 0 0 104 Asia Doss 9 3-13 1-7 1-2 2 1 3 1 8 0 0 0 0 100 Asia Doss 9 1-6 0-3 2-2 1 4 5 5 4 2 1 0 0 10 Tori Microy 2-2 0-0 1-2 1 3 4 3 5 0 1 0	24 Makayla Waterman 2-2 0-0 0-5 1 4 5 2 4 0 1 1 0 15	24 Makayla Waterman 2-2 0-0 0-5 1 4 5 2 4 0 1 1 0 15	24 Makayla Waterman 2-2 0-0 0-5 1 4 5 2 4 0 1 1 0 15	24 Makayla Waterman 2-2 0-0 0-5 1 4 5 2 4 0 1 1 0 1 Team 1 2 3 33-69 8-28 15-27 12 29 41 23 89 9 17 5 2 22	2xe Makayla Waterman 2-2 0-0 0-5 1 4 5 2 4 0 1 1 0 1: Totals 33-69 8-28 15-27 12 29 41 23 89 9 1 5 2 22 FG % 1st Half: 10-31 32.3% 2nd half: 21-28 75,0% CT: 2-10 20.0% Game: 33-96 47.8% beauting FG % 1st Half: 1-13 7.7% 2nd half: 6-10 60.0% CT: 15 20.0% Game: 52 28.6% Rebout
102 Shayaka Cooper f 6-11 1-4 4-6 4 7 11 4 17 3 8 0 1 30 Kelsey Mitchell 9 9-2:1 5-11 6-7 0 4 4 29 2 5 0 0 0 104 Asia Doss 9 3-13 1-7 1-2 2 1 3 1 8 0 0 0 0 100 Asia Doss 9 1-6 0-3 2-2 1 4 5 5 4 2 1 0 0 10 Tori Microy 2-2 0-0 1-2 1 3 4 3 5 0 1 0	24 Makayla Waterman 2-2 0-0 0-5 1 4 5 2 4 0 1 1 0 15	24 Makayla Waterman 2-2 0-0 0-5 1 4 5 2 4 0 1 1 0 15	24 Makayla Waterman 2-2 0-0 0-5 1 4 5 2 4 0 1 1 0 15	24 Makayla Waterman 2-2 0-0 0-5 1 4 5 2 4 0 1 1 0 1 Team 1 2 3 33-69 8-28 15-27 12 29 41 23 89 9 17 5 2 22	2xe Makayla Waterman 2-2 0-0 0-5 1 4 5 2 4 0 1 1 0 1: Totals 33-69 8-28 15-27 12 29 41 23 89 9 1 5 2 22 FG % 1st Half: 10-31 32.3% 2nd half: 21-28 75,0% CT: 2-10 20.0% Game: 33-96 47.8% beauting FG % 1st Half: 1-13 7.7% 2nd half: 6-10 60.0% CT: 15 20.0% Game: 52 28.6% Rebout
102 Shayaka Cooper f 6-11 1-4 4-6 4 7 11 4 17 3 8 0 1 30 Kelsey Mitchell 9 9-2:1 5-11 6-7 0 4 4 29 2 5 0 0 0 104 Asia Doss 9 3-13 1-7 1-2 2 1 3 1 8 0 0 0 0 100 Asia Doss 9 1-6 0-3 2-2 1 4 5 5 4 2 1 0 0 10 Tori Microy 2-2 0-0 1-2 1 3 4 3 5 0 1 0	24 Makayla Waterman 2-2 0-0 0-5 1 4 5 2 4 0 1 1 0 1	24 Makayla Waterman 2-2 0-0 0-5 1 4 5 2 4 0 1 1 0 1	24 Makayla Waterman 2-2 0-0 0-5 1 4 5 2 4 0 1 1 0 1	224 Mckayla Waterman 2-2 0-0 0-5 1 4 5 2 4 0 1 1 0 1 Team 1 2 3 33-69 8-28 15-27 12 29 41 23 89 9 17 5 2 22	Makayla Waterman 2-2 0-0 0-5 1 4 5 2 4 0 1 1 0 1 Totals 33-69 8-28 15-27 12 29 41 23 89 9 1 5 2 22 F6 % 1st Half 10-31 32.3% 2nd half 21-28 7,0% 2nd half 2-10 2.0% Game: 33-89 47.8% basel F6 % 1st Half 1-13 7.7% 2nd half 6-10 60.9% 71 5-2 0.0% Game: 33-89 86.8% 860e
102 Shayaka Cooper f 6-11 1-4 4-6 4 7 11 4 17 3 8 0 1 30 Kelsey Mitchell 9 9-2:1 5-11 6-7 0 4 4 29 2 5 0 0 0 104 Asia Doss 9 3-13 1-7 1-2 2 1 3 1 8 0 0 0 0 100 Asia Doss 9 1-6 0-3 2-2 1 4 5 5 4 2 1 0 0 10 Tori Microy 2-2 0-0 1-2 1 3 4 3 5 0 1 0	24 Makayla Waterman 2-2 0-0 0-5 1 4 5 2 4 0 1 1 0 1	24 Makayla Waterman 2-2 0-0 0-5 1 4 5 2 4 0 1 1 0 1	24 Makayla Waterman 2-2 0-0 0-5 1 4 5 2 4 0 1 1 0 1	2sz Makayla Waterman 2-2 0-0 0-5 1 4 5 2 4 0 1 1 0 Team 1 2 3 33-69 8-28 15-27 12 29 41 23 89 9 17 5 2 22	New Makayla Waterman 2-2 0-0 0-5 1 4 5 2 4 0 1 1 0 1 Totals Totals 33-69 8-28 15-27 12 29 41 23 89 9 17 5 2 22 16 6 4 15 16 16 16 16 16 16 16 16 16 16 16 16 16
322 Shayla Cooper f 6-1.1 1-6 4-6 4 7 1.1 4.17 3 8 0 1 302 Kelsey Mitchell 9 9-2.1 5-11 6-7 0 4 4 29 2 0 1 302 Siarra Calhoun 9 3-13 1-7 1-2 2 1 3 1 8 0 0 0 0 20 Asia Doss 9 1-6 0 3 2-2 1 4 5 5 4 2 1 0	24 Makayla Waterman 2-2 0-0 0-5 1 4 5 2 4 0 1 1 0 1	24 Makayla Waterman 2-2 0-0 0-5 1 4 5 2 4 0 1 1 0 1	24 Makayla Waterman 2-2 0-0 0-5 1 4 5 2 4 0 1 1 0 1	2sz Makayla Waterman 2-2 0-0 0-5 1 4 5 2 4 0 1 1 0 Team 1 2 3 33-69 8-28 15-27 12 29 41 23 89 9 17 5 2 22	New Makayla Waterman 2-2 0-0 0-5 1 4 5 2 4 0 1 1 0 1 Totals Totals 33-69 8-28 15-27 12 29 41 23 89 9 17 5 2 22 16 6 4 15 16 16 16 16 16 16 16 16 16 16 16 16 16
102 Shayaka Cooper f 6-11 1-4 4-6 4 7 11 4 17 3 8 0 1 30 Kelsey Mitchell 9 9-2:1 5-11 6-7 0 4 4 29 2 5 0 0 0 104 Asia Doss 9 3-13 1-7 1-2 2 1 3 1 8 0 0 0 0 100 Asia Doss 9 1-6 0-3 2-2 1 4 5 5 4 2 1 0 0 10 Tori Microy 2-2 0-0 1-2 1 3 4 3 5 0 1 0				Team 1 2 3 5 7 10 2 9 41 23 89 9 17 5 2 225	Tearm
322 Shayak Cooper 1 6-11 1-4 4-6 4 7 11 4 17 3 8 0 1 327 Selsey Mikhell 9 7 5-11 6-7 0 4 4 29 2 0 1 348 Selsey Calbins 9 3-13 1-7 1-2 2 1 3 1 8 0 <td></td> <td></td> <td>Team 1 2 3 </td> <td>Totals 33-69 8-28 15-27 12 29 41 23 89 9 17 5 2 225</td> <td>Totals 33-69 8-28 15-27 12 29 41 23 89 9 17 5 2 225 65 65 65 65 65 65 65 65 65 65 65 65 65</td>			Team 1 2 3	Totals 33-69 8-28 15-27 12 29 41 23 89 9 17 5 2 225	Totals 33-69 8-28 15-27 12 29 41 23 89 9 17 5 2 225 65 65 65 65 65 65 65 65 65 65 65 65 65
122 Shayla Cooper 1 6-11 1-4 4-6 4 7 11 4 49 2 0 0 1 0x Edsey Mitchell 9 1-2 1-1 6-7 0 4 4 29 2 0 1 0x Edira Calhoun 9 3-13 1-7 1-2 2 1 3 1 8 0 1 0					FG % 1st Half: 10-31 32.3% 2nd half: 21-28 75.0% OT: 2-10 20.0% Game: 33-69 47.8% Deadbt 3FG % 1st Half: 1-13 7.7% 2nd half: 6-10 60.0% OT: 1-5 20.0% Game: 8-28 28.6% Rebout

Official Basketball Box S Old Dominion vs #18/16 12/04/16 2:02 p.m. at O	5 Mi	ami						cs						
Old Dominion 56 • 3-3	.U. a	ii Gabie	s, r.a.	(watst	U CE	itei	,							
Old Dominion 56 • 3-3		Total	3-Ptr		n - h	nunc								
** Player				ET-FTA				PF	TP	Α	то	nu.	Sti	Min
		4-10	0-0	1-4	3	6	9	3	9	0	2	1 1	1	30
01 Manaya Jones					0	1	1	3	2	2	5	0	0	
02 Makayla Timmons	*	1-5 8-16	0-2 3-5	0-0 5-6	1	4	5	4	24	3	4	0	3	21 37
25 Jennie Simms		1-3	0-1	2-2	0	3	3	3	4	1	1	1	0	16
30 Ashley Jackson		6-12	0-0				13	4	12	3				36
40 Destinee Young	•	0-12	0-0	0-1	0	1	13	1	0	3	3	1	2	16
00 Rhaven Kemp 04 Jessica Munoz		0-2	0-0	0-0	0	0	0	0	0	0	0	0	0	5
			1-2	2-4	1	0	1	2	5	0	1	0		22
		1-4					0		0	0		0	1	
14 Annika Holopainen		0-0	0-0	0-0	0	0	0	0	0	0	0	0	0	0+
20 Keyana Brown		0-2					1		0	0	0		0	8
34 Odegua Oigbokie		0-1	0-0	0-0	0	1	5	1	U	U	0	0	U	9
Team Totals		21-55	4-13	10-19	10		39	21	56	12	22	3	8	200
3FG % 1st Half: 2-7 28.6%	2nd	I half. E	-6 33.3		ne: 4			.8%					R	4
3FG % 1st Half: 2-7 28.6% FT % 1st Half: 5-8 62.5% #18/16 Miami 66 • 7-1		half: 5	11 45.5		ne: 1									4
FT % 1st Half: 5-8 62.5%		half: 5	-11 45.5 3-Ptr	% Gan	ne: 1	0-19 ounc	52 is .							4
FT % 1st Half: 5-8 62.5%		half: 5	-11 45.5 3-Ptr		ne: 1	0-19 ounc	52 is .		ТР	A	то	Blk	StI	4 Min
FT % 1st Half: 5-8 62.5% #18/16 Miami 66 • 7-1		half: 5	-11 45.5 3-Ptr	% Gan	ne: 1	0-19 ounc	52 is .	.6%	TP 2	3	TO 1	Blk 0	Stl 2	
#18/16 Miami 66 • 7-1	2nd	Total	3-Ptr FG-FGA	% Gar	Reb Off I	ounc Def 1	is Tot 3	PF 1 3	21	3	1 4		Stl 2 3	Min 23 34
#18/16 Miami 66 • 7-1 ## Player O Keyanna Harris FT % 15t Half: 5-8 62.5%	2nd	Total FG-FGA 0-5	3-Ptr FG-FGA 0-2	% Gar	Reb Off I	0-19 ounc Def 1 1 3	is Tot 3 3	PF 1 3 3 3	2 21 18	3 5 2	4 2	0	Stl 2 3	Min 23 34 28
#18/16 Miami 66 • 7-1 ## Player O Keyanna Harris 3 Jessica Thomas	200	Total FG-FGA 0-5 6-12	3-Ptr FG-FGA 0-2 2-4	FT-FTA 2-2 7-10	Reb Off I	0-19 ounc Def 1 3 5	52 Is Tot 3 7 2	PF 1 3 3 3 3	2 21 18 2	3 5 2 2	1 4 2	0 0 1	Stl 2 3 1 0	Min 23 34 28 23
#18/16 Miami 66 • 7-1 ## Player Keyanna Harris Description	2nd	Total FG-FGA 0-5 6-12 6-12	3-Ptr FG-FGA 0-2 2-4 0-1	FT-FTA 2-2 7-10 6-7	Reb Off I 2 0 2 1	0-19 ounc Def 1 3 5 1	52 Is Tot 3 7 2 5	PF 1 3 3 3 3 3 3	2 21 18 2 8	3 5 2 2 0	1 4 2 1 0	0 0 1 0 2	Stl 2 3 1 0 5	Min 23 34 28
#18/16 Miami 66 • 7-1 ## Player O Keyanna Harris Jessica Thomas Keyona Hayes Adrienne Motley	2nd	Total FG-FGA 0-5 6-12 6-12 1-6	3-Ptr FG-FGA 0-2 2-4 0-1 0-1	FT-FTA 2-2 7-10 6-7 0-0	Reb Off I 2 0 2	0-19 ounc Def 1 3 5 1 4 0	52 fs Tot 3 3 7 2 5	PF 1 3 3 3 3 1	2 21 18 2 8 3	3 5 2 2	1 4 2	0 0 1 0 2	Stl 2 3 1 0 5 2	Min 23 34 28 23
FT % 1st hair: 5-8 62.5% #18/16 Miami 66 • 7-1 ** Player 03 Jessica Thomas 05 Keyona Hayes 23 Adrienne Motley 05 Erykah Davenport 01 Laura Cornelius 05 Shaneese Bailey	2nd	Total FG-FGA 0-5 6-12 6-12 1-6 4-8 1-3 0-2	3-Ptr FG-FGA 0-2 2-4 0-1 0-1 0-0 1-1 0-1	FT-FTA 2-2 7-10 6-7 0-0 0-2 0-0 0-0	Reb Off I 2 0 2 1 1 0	0-19 ounc Def 1 3 5 1 4 0 3	52 Is Tot 3 7 2 5 0 3	PF 1 3 3 3 3 1 0	2 21 18 2 8 3 0	3 5 2 2 0 0	1 4 2 1 0 3	0 0 1 0 2 0	Stl 2 3 1 0 5 2 0	Min 23 34 28 23 24 22 9
#18/16 Miami 66 • 7-1 ## Player O Keyanna Harris Jessica Thomas Keyona Hayes Adrienne Motley Envisable Davenport Laura Cornellus Nigla Greene	2nd	Total FG-FGA 0-5 6-12 6-12 1-6 4-8 1-3 0-2 3-3	3-Ptr FG-FGA 0-2 2-4 0-1 0-1 0-0 1-1 0-1 1-1	FT-FTA 2-2 7-10 6-7 0-0 0-2 0-0 0-0 2-2	Reb Off I 2 0 2 1 1 0 0	0-19 ounc Def 1 3 5 1 4 0 3	52 ds Tot 3 3 7 2 5 0 3 2	PF 1 3 3 3 1 0 1	2 21 18 2 8 3 0	3 5 2 2 0 0 0	1 4 2 1 0 3 1	0 0 1 0 2 0 0	Stl 2 3 1 0 5 2 0 1	Min 23 34 28 23 24 22 9
FT % ist hair: 5-8 62.5% #18/16 Miami 66 • 7-1 ** Player 00 Keyanna Harris 103 Jessica Thomas 104 Keyanna Hayes 105 Keyona Hayes 106 Kayanna Hayes 107 Kayanna 108 Laura Cornelius 108 Shaneese Bailey 108 Nigia Greene 109 Sayan Mortensen	2nd	Total FG-FGA 0-5 6-12 6-12 1-6 4-8 1-3 0-2 3-3 0-0	3-Ptr FG-FGA 0-2 2-4 0-1 0-1 0-0 1-1 0-1 1-1 0-0	FT-FTA 2-2 7-10 6-7 0-0 0-2 0-0 2-2 0-0	Reb Off I 2 0 2 1 1 0 0 0	0-19 ounc Def 1 3 5 1 4 0 3 2	52 ds Tot 3 7 2 5 0 3 2 0	PF 1 3 3 3 3 1 0 1 0 1 0	2 21 18 2 8 3 0 9	3 5 2 2 0 0 0 0	1 4 2 1 0 3 1 1	0 0 1 0 2 0 0 0	Stl 2 3 1 0 5 2 0 1 0	Min 23 34 28 23 24 22 9 17 2
FT % ist hair: 5-8 62.5% #18/16 Miami 66 • 7-1 ## Player O Keyanna Harris B Jessica Thomas Neyana Hayes Haye	2nd	Total FG-FGA 0-5 6-12 6-12 1-6 4-8 1-3 0-2 3-3 0-0 1-6	3-Ptr FG-FGA 0-2 2-4 0-1 0-1 0-0 1-1 1-1 0-0 0-0	FT-FTA 2-2 7-10 6-7 0-0 0-2 0-0 0-2 1-2	Reb Off I 2 0 2 1 1 0 0 0 2	0-19 0unc 0ef 1 3 5 1 4 0 3 2 0 4	52 fs Tot 3 3 7 2 5 0 3 2 0 6	PF 1 3 3 3 1 0 1 0 2	2 21 18 2 8 3 0 9 0	3 5 2 2 0 0 0 0 0	1 4 2 1 0 3 1 1 0	0 0 1 0 2 0 0 0 0	Stl 2 3 1 0 5 2 0 1 0 0 0	Min 23 34 28 23 24 22 9 17 2
FT % ist hair: 5-8 02.5% Play16 Miami 66 • 7-1 ** Player 0 Keyanna Harris 10 Jessica Thomas 10 Keyona Hayes 10 Adrienne Motley 10 Envisah Davenport 10 Laura Cornelius 10 Shanteese Balley 12 Sarah Mortensen 12 Emese Hof 13 Khalla Prather	2nd	Total FG-FGA 0-5 6-12 6-12 1-6 4-8 1-3 0-2 3-3 0-0	3-Ptr FG-FGA 0-2 2-4 0-1 0-1 0-0 1-1 0-1 1-1 0-0	FT-FTA 2-2 7-10 6-7 0-0 0-2 0-0 2-2 0-0	Reb Off I 2 0 2 1 1 0 0 0 2	ounc ounc ounc 1 3 5 1 4 0 3 2 0 4 0	52 fs Tot 3 3 7 2 5 0 3 2 0 6 0	PF 1 3 3 3 3 1 0 1 0 1 0	2 21 18 2 8 3 0 9	3 5 2 2 0 0 0 0	1 4 2 1 0 3 1 1	0 0 1 0 2 0 0 0	Stl 2 3 1 0 5 2 0 1 0	Min 23 34 28 23 24 22 9 17 2
FT % izt half: 5-8 62.5% #18/16 Miami 66 • 7-1 ## Player O Keyanna Harris Di Jessica Thomas Keyona Hayes Arienne Motley Frykah Dowenport Frykah Dowenport Sirykah Dowenport Si	2nd	Total FG-FGA 0-5 6-12 6-12 1-6 4-8 1-3 0-2 3-3 0-0 1-6 0-1	3-Ptr FG-FGA 0-2 2-4 0-1 0-1 0-0 1-1 0-1 1-1 0-0 0-0	FT-FTA 2-2 7-10 6-7 0-0 0-2 0-0 0-0 2-2 0-0 1-2 0-0	Reb Off I 2 0 2 1 1 0 0 0 0 0	ounc Oper 1 3 5 1 4 0 3 2 0 4 0 6	52 ds Tot 3 3 7 2 5 0 3 2 0 6 0 6	PF 1 3 3 3 3 1 0 1 0 2 1	2 21 18 2 8 3 0 9 0 3 0	3 5 2 2 0 0 0 0 0	1 4 2 1 0 3 1 1 0 1	0 0 1 0 2 0 0 0 0 0	Stl 2 3 1 0 5 2 0 1 0 0 1	Min 23 34 28 23 24 22 9 17 2 15 3
FT % ist hair: 5-8 02.5% Play16 Miami 66 • 7-1 ** Player 0 Keyanna Harris 10 Jessica Thomas 10 Keyona Hayes 10 Adrienne Motley 10 Envisah Davenport 10 Laura Cornelius 10 Shanteese Balley 12 Sarah Mortensen 12 Emese Hof 13 Khalla Prather	2nd	Total FG-FGA 0-5 6-12 6-12 1-6 4-8 1-3 0-2 3-3 0-0 1-6	3-Ptr FG-FGA 0-2 2-4 0-1 0-1 0-0 1-1 1-1 0-0 0-0	FT-FTA 2-2 7-10 6-7 0-0 0-2 0-0 0-2 1-2	Reb Off I 2 0 2 1 1 0 0 0 2	ounc Oper 1 3 5 1 4 0 3 2 0 4 0 6	52 fs Tot 3 3 7 2 5 0 3 2 0 6 0	PF 1 3 3 3 1 0 1 0 2	2 21 18 2 8 3 0 9 0	3 5 2 2 0 0 0 0 0	1 4 2 1 0 3 1 1 0	0 0 1 0 2 0 0 0 0	Stl 2 3 1 0 5 2 0 1 0 0 0	Min 23 34 28 23 24 22 9 17 2
FT % izt half: 5-8 62.5% #18/16 Miami 66 • 7-1 ## Player O Keyanna Harris Di Jessica Thomas Keyona Hayes Arienne Motley Frykah Dowenport Frykah Dowenport Sirykah Dowenport Si	2nd	Total FG-FGA 0-5 6-12 6-12 1-6 4-8 1-3 0-2 3-3 0-0 1-6 0-1 22-58 3 half: 15	3-Ptr FG-FGA 0-2 2-4 0-1 0-0 1-1 0-0 1-1 0-0 0-0 4-11	FT-FTA 2-2 7-10 6-7 0-0 0-2 0-0 1-2 0-0 1-2 0-0 18-25 6% Gar	Reb Off I 2 0 2 1 1 0 0 0 0 0	ounce	52 fs Tot 3 3 7 2 5 0 3 2 0 6 0 6 0 6 3 7 3 7	PF 1 3 3 3 3 1 0 1 1 0 2 1 1 18	2 21 18 2 8 3 0 9 0 3 0	3 5 2 2 0 0 0 0 0	1 4 2 1 0 3 1 1 0 1	0 0 1 0 2 0 0 0 0 0	Stl 2 3 1 0 5 2 0 1 1 0 0 1 1 15	Min 23 34 28 23 24 22 9 17 2 15 3
## 18/16 Miami 66 e 7-1 ## Player 18 / 16 Miami 66 e 7-1 ## Player 05 Keyanna Harris 05 Jessika Thomas 18 Jessika Thomas 19 Jessika Thomas 19 Jessika Thomas 19 Jessika Thomas 19 Jessika Thomas 10 Jessika Thomas 1	× × × × × × × × × × × × × × × × × × ×	Total FG-FGA 0-5 6-12 6-12 1-6 4-8 1-3 0-0 1-6 0-1 22-58 d half: 15 half: 15 stie, Marc	3-Ptr FG-FGA 0-2 2-4 0-1 0-1 1-1 0-0 1-1 0-0 0-0 4-11 1-33 45.5 -7 42.5 -15 66.5	FT-FTA 2-2 7-10 6-7 0-0 0-2 0-0 1-2 0-0 1-2 0-0 18-25 % Gar	Reb Off I 2 0 2 1 1 1 0 0 0 0 2 2 0 0 8 8 ne: 2 4 ne: 4	ounce	52 fs Tot 3 3 7 2 5 0 3 2 0 6 0 6 0 6 3 7 3 7	PF 1 3 3 3 3 1 1 0 0 1 1 18 9% 4%	2 21 18 2 8 3 0 9 0 3 0	3 5 2 2 0 0 0 0 0	1 4 2 1 0 3 1 1 0 1	0 0 1 0 2 0 0 0 0 0	Stl 2 3 1 0 5 2 0 1 1 0 0 1 1 15	Min 23 34 28 23 24 22 9 17 2 15 3
FT % is hair. Se 62.2% #18/16 Miami 66 • 7-1 ## Player O Keyanna Harris O Jessica Thomas O Keyona Hayes O Erykah Dawenport I Laura Cornelius O Shaneese Bailey O Migla Greene O Migl	2nd x x x x x 2nd 2nd 2nd 2nd 2nd AM.	Total FG-FGA 0-5 6-12 6-12 1-6 4-8 1-3 0-0 1-6 0-1 22-58 d half: 15 half: 15 stie, Marc	3-Ptr FG-FGA 0-2 2-4 0-1 0-1 0-0 1-1 0-0 1-1 0-0 0-0 0-0 4-11 1-33 45.9 1-7 42.9 1-7 42.9 1-7 42.9 1-7 42.9 1-7 66.7	FT-FTA 2-2 7-10 6-7 0-0 0-2 0-0 1-2 0-0 1-2 0-0 18-25 % Gar	Reb Off 1 2 0 2 1 1 0 0 0 0 0 8 8 ne: 2 1 ne: 4 ne: 1 1	0-19 ounce oper 1 1 3 5 1 4 0 3 2 0 4 0 6 29 2-58 -11 3-25	52 Is Tot 3 3 7 2 5 0 6 0 6 0 6 3 3 7 2 7 7 8 9 9 9 9 9 9 9 9 9 9 9 9 9	PF 1 3 3 3 3 1 0 0 1 1 0 0 2 1 1 18 18 19%	2 21 18 2 8 3 0 9 0 3 3 0	3 5 2 2 0 0 0 0 0 1 0	1 4 2 1 0 3 1 1 1 0 1 1 1	0 0 1 0 2 0 0 0 0 0 1 0 0 4	Stil 2 3 1 0 5 2 0 0 1 1 15 R	Min 23 34 28 23 24 22 9 17 2 15 3 200 Decadball ebounds 6
FT % 1st kair 2-6 6.22-9 18/16 Miami 66 • 7-1 *** Player 50 Keyanna Harris 50 Jessica Thomas 50 Keyona Hayes 50 Kaira Montensen 50 Sanah Mortensen 50 Sanah Mortensen 50 Sanah Mortensen 70 Sanah Mortensen 70 Keyona Hayes 70 Keyona Ha	2nd x x x x x 2nd 2nd 2nd 2nd 2nd AM.	Total FG-FGA 0-5 6-12 6-12 1-6 4-8 1-3 0-2 3-3 0-0 1-6 0-1 22-58 I half: 15 I half: 3 I half: 3 I half: 16	3-Ptr FG-FGA 0-2 2-4 0-1 0-1 0-1 1-1 0-0 0-0 0-0 0-0 4-1133 45.57 42.515 66.7	FT-FTA 2-2 7-10 6-7 0-0 0-2 0-0 2-2 0-0 1-2 0-0 18-25 6 Gar	Reb off ! 2 0 2 1 1 0 0 0 0 2 1 1 0 0 0 0 0 0 0 0 0 0 0 0 0	ounce	52 Is Tot 3 3 7 2 5 0 6 0 6 0 6 3 3 7 2 7 7 8 9 9 9 9 9 9 9 9 9 9 9 9 9	PF 1 3 3 3 3 1 0 0 1 1 0 2 1 1 18 99% 4% 0%	2 21 18 2 8 3 0 9 0 3 0	3 5 2 2 0 0 0 0 0 0 1 1 3	1 4 2 1 0 3 1 1 0 1 1 1	0 0 1 0 2 0 0 0 0 0 1 0 0 4	2 3 1 0 5 2 0 1 1 0 1 1 15	Min 23 34 28 23 24 22 9 17 2 15 3

Score tied - 5 times. Lead changed - 4 times.

					_									
Official Basketball Box S Loyola Chicago vs #14/: 12/06/16 11:00 a.m. at	16 N	1iami						cs						
Loyola Chicago 43 • 0-8				•			•							
		Total	3-Ptr		Rel	boun	ds							
** Player		FG-FGA	FG-FGA	FT-FTA	Off	Def	Tot	PF	TP	Α	TO	Blk	StI	Min
13 Katie Salmon	f	5-13	0-2	2-4	0	4	4	1	12	- 1	4	0	0	34
33 Lee Williams	f	1-3	0-0	0-0	3	4	7	2	2	- 1	0	0	0	19
10 Kaitlyn Williams	a	2-8	2-6	0-0	0	0	0	0	6	0	2	0	1	31
12 Citiana Negatu	9	1-5	0-0	3-5	1	0	1	0	5	0	4	0	1	31
31 Miva Williams	9	0-2	0-2	0-0	0	2	2	0	0	0	1	0	0	11
03 Kianna Mavers		0-0	0-0	0-0	0	1	1	0	0	0	0	1	0	3
os Tiara Wallace		3-5	1-1	0-0	0	1	1	2	7	4	2	0	1	19
11 Brandi Segars		1-10	0-1	1-2	1	3	4	1	3	3	2	1	2	28
22 Kiana Coomber		3-6	1-2	1-2	0	4	4	1	8	0	4	0	0	24
Team					3	4	7				2			
Totals		16-52	4-14	7-13	8	23	31	7	43	9	21	2	5	200
3FG % 1st Half: 2-7 28.6% FT % 1st Half: 4-6 66.7% #14/16 Miami 81 • 8-1		half: 3	-7 28.6 -7 42.9		ne: ne:	7-13	53	.6% .8%					R	ebounds 3
		Total	3-Ptr			boun								
** Player				FT-FTA		Def		PF	TP		TO		Stl	Min
00 Keyanna Harris	f	2-3	0-1	0-0	0	3	з	2	4	1	0	0	2	18
20 Keyona Hayes	f	2-2	0-0	1-2	1	5	6	2	5	1	0	1	1	18
30 Erykah Davenport	r	5-6	0-0	0-0	5	4	9	2	10	0	1	1	0	14
03 Jessica Thomas	9	2-9 5-14	0-5 2-7	0-0	0	4	4	0	12	5	2	0	2	26
23 Adrienne Motley	9	5-14	2-7	1-1	0	0	0	2	13	2	1	0	2	18
01 Laura Cornelius		3-5	0-1	1-1	0	3	3	0	7	2	1	0	1	
04 Shaneese Bailey		5-9	4-8	0-0	1	3	4	1		2	1	0	3	16
os Nigia Greene 12 Sarah Mortensen		2-6	2-4	0-0	3	3	6	3	14	3	1	0	0	12
		1-5	0-0	0-0	2	1	3	2	2	1	3	3	1	13
		0-3	0-0	2-6	3	2	5	1	2	0	1	0	0	10
25 Khaila Prather 51 Serena-Lynn Geldof			0-0		0	0	0	2	2	0		0	1	
51 Serena-Lynn Geldof Team		1-1	0-0	0-0	1	2	3	- 2	- 2	U	1	U	1	7
Totals		33-71	10-31	5-10	17	31	48	17	81	20	13	7	15	200
FG % 1st Half: 13-37 35.1% 3FG % 1st Half: 3-16 18.8% FT % 1st Half: 3-6 50.0% Officials: Maj Forsberg, Pualani S Technical fouls: Loyola Chicago-h	2nd 2nd purlo	ck, Tim D	-15 46.7 -4 50.0 valey	7% Gar 3% Gar	ne: :	10-31	. 32							eadball ebounds 3
Attendance: 4989 Program record for home attenda Score by periods		2nd 3rd	l 4th	Total				In	0		2nd	Fi	ıst	
	11	11 8	13	43		Point	s	Paint	T/	0 0	hano	Bn	aak	Bench
	20	12 29	20	81		LUC		20 38	19		5 12	1	9	18 46
Last FG - LUC 4th-04:10, UM 4th-00: Largest lead - LUC by 2 1st-04:13, U LUC led for 00:14, UM led for 36:09.	M by	38 4th-00:	19. for 02:26						core ti					

BOX SCORES



Co	ppin State 35 • 0-9														
			Total	3-Ptr			oun			1				1	
**	Player	_		FG-FGA					PF	TP	A	TO		StI	Min
14	Tiara Goode	f	2-9	1-5	1-2	1	2	3	2	6	0	0	1	3	32
20	Vanessa Neal Chance Graham	f	1-4 2-6	0-1	0-0	3	3	6	2	2	0	0	1	1	18
		с	2-6		0-2	1	2	3	1	5	2	2	0		29
01	Mia Crooms Keena Samuels	g	4-9	1-4	0-2	0	2	2	2	8	0	4	0	2	36
21	Candice Beverly	q	3-4	0-3	0-0	1	0	1	2	6	1	4	0	0	16
11	Oluwadamilol Olovede		0-2	0-0	1-2	0	0	0	1	1	0	0	0	0	10
12 24	Alexis Taylor		1-3	0-0	1-2	2	3	5	0	3	0	0	1	0	25
24	Jordan Meaur Pickett		0-1	0-0	0-0	0	0	0	0	3	0	0	0	1	23
34	Oluwaseun Adeniii		0-0	0-0	0-0	0	0	0	0	0	0	0	0	0	2
34	Team		0-0	0-0	0-0	0	3	3	J	U	0	2	0	U	
_	Totals	-	15-50	2-13	3-12	8	15	23	13	35	4	15	4	10	200
	Player			3-Ptr FG-FGA		Off		Tot	PF	TP	А	то	Blk	Stl	Min
	Kevanna Harris														
00		f	2-4	1-2	1-3	3	1	4	1	6	2	0	0	3	17
20	Keyona Hayes	f	2-3	0-1	0-1	0	3	3	1	4	0	1	0	0	17
20 30	Keyona Hayes Erykah Davenport		2-3 6-7	0-1 0-0	0-1 3-4	0	3	3	1	4 15	0	1 2	0	0	17
20 30 03	Keyona Hayes Erykah Davenport Jessica Thomas	f f g	2-3 6-7 2-8	0-1 0-0 1-5	0-1 3-4 0-0	0 3 0	3 1 2	3 4 2	0 0	4 15 5	0	2 3	0	2	17 18 24
20 30 03 23	Keyona Hayes Erykah Davenport Jessica Thomas Adrienne Motley	f f	2-3 6-7 2-8 6-9	0-1 0-0 1-5 3-4	0-1 3-4 0-0 0-0	0 3 0	3 1 2 2	3 4 2 3	0 0 1	4 15 5 15	0 0 5 2	1 2 3 0	0 0 0	0 2 3 0	17 18 24 21
20 30 03 23 01	Keyona Hayes Erykah Davenport Jessica Thomas Adrienne Motley Laura Cornellus	f f g	2-3 6-7 2-8 6-9 2-8	0-1 0-0 1-5 3-4 1-5	0-1 3-4 0-0 0-0 0-0	0 3 0 1 2	3 1 2 2 2	3 4 2 3 4	1 0 0 1 2	4 15 5 15	0 0 5 2 3	1 2 3 0 2	0 0 0 0	0 2 3 0	17 18 24 21 21
20 30 03 23 01 04	Keyona Hayes Erykah Davenport Jessica Thomas Adrienne Motley Laura Cornellus Shaneese Balley	f f g	2-3 6-7 2-8 6-9 2-8 0-2	0-1 0-0 1-5 3-4 1-5 0-1	0-1 3-4 0-0 0-0 0-0 2-2	0 3 0 1 2	3 1 2 2 2 2	3 4 3	1 0 0 1 2	4 15 5 15 5 2	0 5 2 3 2	1 2 3 0 2 2	0 0 0 0	0 2 3 0 0	17 18 24 21 21
20 30 03 23 01 04 05	Keyona Hayes Erykah Davenport Jessica Thomas Adrienne Motley Laura Cornelius Shaneese Balley Nigia Greene	f f g	2-3 6-7 2-8 6-9 2-8 0-2 2-7	0-1 0-0 1-5 3-4 1-5 0-1 1-4	0-1 3-4 0-0 0-0 0-0 2-2 0-0	0 3 0 1 2 1	3 1 2 2 2 2 2 1	3 4 2 3 4 3 1	1 0 0 1 2 1	4 15 5 15 5 2 5	0 0 5 2 3 2	1 2 3 0 2 2 2	0 0 0 0 0 0	0 2 3 0 0 1	17 18 24 21 21 14
20 30 03 23 01 04 05	Keyona Hayes Erykah Davenport Jessica Thomas Adrienne Motley Laura Cornelius Shaneese Bailey Nigla Greene Sarah Mortensen	f f g	2-3 6-7 2-8 6-9 2-8 0-2 2-7 2-3	0-1 0-0 1-5 3-4 1-5 0-1 1-4 2-3	0-1 3-4 0-0 0-0 0-0 2-2 0-0 0-0	0 3 0 1 2 1 0 2	3 1 2 2 2 2 2 1 5	3 4 2 3 4 3 1 7	1 0 0 1 2 1 1 3	4 15 5 15 5 2 5 6	0 5 2 3 2 1	1 2 3 0 2 2 2	0 0 0 0 0 0 0 0	0 2 3 0 0 1 0	17 18 24 21 21 14 19
20 30 03 23 01 04 05 12	Keyona Hayes Erykah Davenport Jessica Thomas Adrienne Motley Laura Cornelius Shaneese Balley Nigia Greene Sarah Mortensen Neydja Petithomme	f f g	2-3 6-7 2-8 6-9 2-8 0-2 2-7 2-3 0-0	0-1 0-0 1-5 3-4 1-5 0-1 1-4 2-3 0-0	0-1 3-4 0-0 0-0 0-0 2-2 0-0 0-0	0 3 0 1 2 1 0 2	3 1 2 2 2 2 2 1 5	3 4 2 3 4 3 1 7	1 0 0 1 2 1 1 3 0	4 15 5 15 5 2 5 6 0	0 5 2 3 2 1 1	1 2 3 0 2 2 2 2 0 1	0 0 0 0 0 0 0 0	0 2 3 0 0 1 0 0	17 18 24 21 21 14 19 14
20 30 03 23 01 04 05	Keyona Hayes Erykah Davenport Jessica Thomas Adrienne Motley Laura Cornelius Shaneese Bailey Nigia Greene Sarah Mortensen Neydja Petithomme Emese Hof	f f g	2-3 6-7 2-8 6-9 2-8 0-2 2-7 2-3 0-0 4-6	0-1 0-0 1-5 3-4 1-5 0-1 1-4 2-3 0-0 0-0	0-1 3-4 0-0 0-0 0-0 2-2 0-0 0-0 0-0 0-0	0 3 0 1 2 1 0 2 0 2	3 1 2 2 2 2 2 1 5 0 4	3 4 2 3 4 3 1 7 0 6	1 0 0 1 2 1 1 3 0	4 15 5 15 5 2 5 6 0 8	0 5 2 3 2 1 1 2	1 2 3 0 2 2 2 2 0 1	0 0 0 0 0 0 0 0 0	0 2 3 0 0 1 0 0 0	17 18 24 21 21 14 19 14 3 15
20 30 03 23 01 04 05 12 15	Keyona Hayes Erykah Davenport Jessica Thomas Adrienne Motley Laura Cornelius Shaneese Balley Nigia Greene Sarah Mortensen Neydja Petithomme	f f g	2-3 6-7 2-8 6-9 2-8 0-2 2-7 2-3 0-0 4-6 1-1	0-1 0-0 1-5 3-4 1-5 0-1 1-4 2-3 0-0	0-1 3-4 0-0 0-0 0-0 2-2 0-0 0-0	0 3 0 1 2 1 0 2	3 1 2 2 2 2 2 1 5	3 4 2 3 4 3 1 7	1 0 0 1 2 1 1 3 0	4 15 5 15 5 2 5 6 0	0 5 2 3 2 1 1	1 2 3 0 2 2 2 2 0 1	0 0 0 0 0 0 0 0	0 2 3 0 0 1 0 0	17 18 24 21 21 14 19 14 3 15
20 30 30 33 23 30 10 4 05 12 15 21 22 25	Keyona Hayes Erykah Davenport Jessica Thomas Adrienne Motley Laura Cornellus Shaneese Balley Nigla Greene Sarah Mortensen Neydja Petithomme Emese Hof Zada Williams Khaila Prather	f f g	2-3 6-7 2-8 6-9 2-8 0-2 2-7 2-3 0-0 4-6 1-1 0-1	0-1 0-0 1-5 3-4 1-5 0-1 1-4 2-3 0-0 0-0	0-1 3-4 0-0 0-0 0-0 2-2 0-0 0-0 0-0 0-2 0-0	0 3 0 1 2 1 0 2 0 2	3 1 2 2 2 2 2 1 5 0 4 2	3 4 2 3 4 3 1 7 0 6 3	1 0 0 1 2 1 1 3 0 1	4 15 5 15 5 2 5 6 0 8 2	0 5 2 3 2 1 1 2 1 0	1 2 3 0 2 2 2 0 1 1	0 0 0 0 0 0 0 0 0	0 2 3 0 0 1 0 0 0 0	17 18 24 21 21 14 19 14 3 15 3
20 30 30 33 23 30 10 4 05 12 15 21 22 25	Keyona Hayes Erykah Davenport Jessica Thomas Adrienne Motiev Laura Cornelius Shaneese Balley Nigla Greene Sarah Mortensen Neydja Petithomme Emese Hof Zada Williams	f f g	2-3 6-7 2-8 6-9 2-8 0-2 2-7 2-3 0-0 4-6 1-1	0-1 0-0 1-5 3-4 1-5 0-1 1-4 2-3 0-0 0-0 0-0	0-1 3-4 0-0 0-0 0-0 2-2 0-0 0-0 0-0 0-2 0-0 0-0	0 3 0 1 2 1 0 2 0 2 1 4	3 1 2 2 2 2 2 1 5 0 4 2 1	3 4 2 3 4 3 1 7 0 6 3 5	1 0 0 1 2 1 1 3 0 1 1	4 15 5 15 5 2 5 6 0 8 2 0	0 5 2 3 2 1 1 2 1 0 0	1 2 3 0 2 2 2 2 0 1 1 0	0 0 0 0 0 0 0 0 0 0	0 2 3 0 0 1 0 0 0 0 0	17 18 24 21 21 14 19 14 3 15
20 30 30 33 32 30 30 40 40 51 52 51 51	Keyona Hayes Erykah Davenport Jessica Thomas Adrienne Mottey Laura Cornellus Shaneese Balley Nigla Greene Sarah Mortensen Neydja Petithomme Ernese Hof Zada Williams Khalia Prather Serena-Lynn Geldof Team	f f g q	2-3 6-7 2-8 6-9 2-8 0-2 2-7 2-3 0-0 4-6 1-1 0-1 1-2	0-1 0-0 1-5 3-4 1-5 0-1 1-4 2-3 0-0 0-0 0-0 0-0 9-25	0-1 3-4 0-0 0-0 0-0 2-2 0-0 0-0 0-0 0-2 0-0 0-0	0 3 0 1 2 1 0 2 0 2 1 4 0 2 2	3 1 2 2 2 2 2 1 5 0 4 2 1 1 1 4 3 1	3 4 2 3 4 3 1 7 0 6 3 5 1 6	1 0 0 1 2 1 1 3 0 1 1 1 1	4 15 5 15 5 2 5 6 0 8 2 0	0 5 2 3 2 1 1 2 1 0 0	1 2 3 0 2 2 2 2 0 1 1 0	0 0 0 0 0 0 0 0 0 0	0 2 3 0 0 1 0 0 0 0 0 0 0 0	17 18 24 21 21 14 19 14 3 15 3 6 8
20 30 30 30 32 30 30 40 40 50 12 11 51 22 25 51	Keyona Hayes Erykah Davenport Jessica Thomas Adrienne Motley Laura Cornelius Shaneese Bailey Nigia Greene Sarah Mortensen Neydig Besthomme Neydig Besthomme Serena-Lynn Geldof Team Serena-Lynn Geldof Team % 1st Helf: 16-34 47 1% % 1st Helf: 16-34 47 1% % 1st Helf: 16-34 48 1%	f f g q	2-3 6-7 2-8 6-9 2-8 0-2 2-7 2-3 0-0 4-6 1-1 0-1 1-2 30-61 half: 14 half: 14	0-1 0-0 1-5 3-4 1-5 0-1 1-4 2-3 0-0 0-0 0-0 0-0 9-25	0-1 3-4 0-0 0-0 0-0 2-2 0-0 0-0 0-2 0-0 0-0	0 3 0 1 2 1 0 2 0 2 1 4 0 2 2 1	3 1 2 2 2 2 2 1 5 0 4 2 1 1 4 3 1 0-61	3 4 2 3 4 3 1 7 0 6 3 5 1 6 5 2	1 0 0 1 2 1 1 3 0 1 1 1 1	4 15 5 15 5 2 5 6 0 8 2 0 2	0 5 2 3 2 1 1 2 1 0 0	1 2 3 0 2 2 2 0 1 1 0 1	0 0 0 0 0 0 0 0 0 0	0 2 3 0 0 1 0 0 0 0 0 0 0 0 0 0	17 18 24 21 21 14 19 14 3 15 3 6 8
20 30 30 30 30 30 30 4 00 5 12 15 22 25 51 FG Office	Keyona Hayes Erykah Davenport Jessica Thomas Adrienne Motley Adrienne Motley Adrienne Motley Shaneses Balley Nigla Greene Sarah Mortensen Neydja Petthormme Neydja Petthormme Zada Williams Khalla Prather Serena-Lynn Geldor Team Totals 16-34 47 1%, 18 14414 14-34 26 5%, 19 14 14414 13 3-6 50.0% 18 14414 13 3-6 50.0%	f f g q 2nd	2-3 6-7 2-8 6-9 2-8 0-2 2-7 2-3 0-0 4-6 1-1 0-1 1-2 30-61 half: 14 half: 5-1	0-1 0-0 1-5 3-4 1-5 0-1 1-4 2-3 0-0 0-0 0-0 0-0 0-0 9-25 -27 51.9 -11 45.5 -6 50.0	0-1 3-4 0-0 0-0 0-0 2-2 0-0 0-0 0-2 0-0 0-0 0-0	0 3 0 1 2 1 0 2 0 2 1 4 0 2 2 1	3 1 2 2 2 2 2 1 5 0 4 2 1 1 4 3 3 1 0-61 3-25	3 4 2 3 4 3 1 7 0 6 3 5 1 6 5 2	1 0 0 1 2 1 1 3 0 1 1 1 1 1 1	4 15 5 15 5 2 5 6 0 8 2 0 2	0 5 2 3 2 1 1 2 1 0 0	1 2 3 0 2 2 2 0 1 1 0 1	0 0 0 0 0 0 0 0 0 0	0 2 3 0 0 1 0 0 0 0 0 0 0 0 0 0	17 18 24 21 21 14 19 14 3 15 3 6 8
20 30 30 30 30 30 30 4 00 5 12 15 22 25 51 FG FF	Keyona Hayes Erykah Davenport Jessica Thomas Adrienne Motley Laura Cornellus Nigla Greene Sarah Mortensen Neydja Petithorme Emese Hof Zadda Williame Emese Hof Totals Serena-Lynn Geldof Team Totals We 1st Half: 40-14 88 6% - 18 18 18 18 18 18 18 18 18 18 18 18 18	f f g q 2nd	2-3 6-7 2-8 6-9 2-8 0-2 2-7 2-3 0-0 4-6 1-1 0-1 1-2 30-61 half: 14 half: 5-1	0-1 0-0 1-5 3-4 1-5 0-1 1-4 2-3 0-0 0-0 0-0 0-0 0-0 9-25 -27 51.9 -11 45.5 -6 50.0	0-1 3-4 0-0 0-0 0-0 2-2 0-0 0-0 0-2 0-0 0-0 0-0	0 3 0 1 2 1 0 2 0 2 1 4 0 2 2 1	3 1 2 2 2 2 2 1 5 0 4 2 1 1 4 3 3 1 0-61 3-25	3 4 2 3 4 3 1 7 0 6 3 5 1 6 5 2	1 0 0 1 2 1 1 3 0 1 1 1 1 1 1	4 15 5 15 5 2 5 6 0 8 2 0 2	0 5 2 3 2 1 1 2 1 0 0	1 2 3 0 2 2 2 0 1 1 0 1	0 0 0 0 0 0 0 0 0 0	0 2 3 0 0 1 0 0 0 0 0 0 0 0 0 0	17 18 24 21 21 14 19 14 3 15 3 6 8
20 30 30 30 30 30 30 30 40 40 50 51 22 22 25 51 FG 76 76 76 76 76 76 76 76 76 76 76 76 76	Keyona Hayes Erykah Davenport Jessika Thomas Perkah Davenport Jessika Thomas Jessika Thomas Laura Comelius Shanese Balley Nigia Green Sardin Jessika Hayes H	g q 2nd 2nd 2nd 2nd 5d 5d	2-3 6-7 2-8 6-9 2-8 0-2 2-7 2-3 0-0 4-6 1-1 0-1 1-2 30-61 half: 14 half: 3 half: 3 half: 3	0-1 0-0 1-5 3-4 1-5 0-1 1-4 2-3 0-0 0-0 0-0 0-0 0-0 0-0 0-0 0-0 0-0 0	0-1 3-4 0-0 0-0 0-0 0-0 2-2 0-0 0-0 0-0 0-2 0-0 0-0	0 3 0 1 2 1 0 2 0 2 1 4 0 2 2 1	3 1 2 2 2 2 1 5 0 4 2 1 1 1 4 31 0-61 3-72 5-72	3 4 2 3 4 3 1 7 0 6 3 5 1 6 52 4 9 36 50	1 0 0 1 1 2 1 1 1 3 0 1 1 1 1 1 1 1 1 1 1 1 1 1 1 1	4 15 5 15 5 2 5 6 0 8 2 0 2	0 0 5 2 3 2 1 1 2 1 0 0 0	1 2 3 0 2 2 2 2 0 1 1 0 1 1	0 0 0 0 0 0 0 0 0 0 0 0 0 0 0 0 0 0 0	0 2 3 0 0 1 0 0 0 0 0 0 0 0 0	177 188 244 211 211 144 199 144 3 3 155 3 6 6 8 8 2000 Seadbit sebound
20 30 30 30 30 30 30 40 50 12 15 22 25 51 FG Office feeth	Keyona Hayes Erykah Davenport Jessica Thomas Adrienne Motley Adrienne Motley Adrienne Motley Shanese Balley Nigla Greene Sarah Mortensen Neydja Pethomme Neydja Pethomme Neydja Pethomme Zada Williams Khalla Prather Serena-Lynn Geldof Tream Totalas 16:14 26:14	f f g q 2nd 2nd 2nd 2nd 5. #	2-3 6-7 2-8 6-9 2-8 0-2 2-7 2-3 0-0 4-6 1-1 0-1 1-2 30-61 4 half: 14 half: 5 half: 3 half: 3	0-1 0-0 1-5 3-4 1-5 0-1 1-4 2-3 0-0 0-0 0-0 0-0 0-0 0-0 0-0 0-0 0-0 0	0-1 3-4 0-0 0-0 0-0 0-0 0-0 0-0 0-0 0-0 0-0 0	0 3 0 1 2 1 0 2 0 2 1 4 0 2 2 2 1 1 ee: 3	3 1 2 2 2 2 2 1 5 0 4 2 1 1 4 3 3 1 0-61 3-25	3 4 2 3 4 3 1 7 0 6 3 5 1 6 5 2 9 9 9 9 9 9 9 9 9 9 9 9 9 9 9 9 9 9	1 0 0 1 2 1 1 1 3 0 0 1 1 1 1 1 1 1 1 1 1 1 1 1 1	4 15 5 15 5 2 5 6 0 8 2 0 2	0 0 5 2 3 2 1 1 2 1 0 0 0	1 2 3 0 2 2 2 2 0 1 1 0 1 1	0 0 0 0 0 0 0 0 0 0 0 0 0 0 0 0 0 0 0	0 2 3 0 0 0 0 0 0 0 0 0 9 FR	17 18 24 21 21 14 19 14 3 15 3 6 8

1a	icial Basketball Box ine vs #11/11 Miam /20/16 5:00 p.m. at								cs						
Ма	ine 51 • 7-6														
			Total	3-Ptr			ooun								
	Player		FG-FGA	FG-FGA	FT-FTA	Off	Def	Tot	PF	TP	Α	TO	Blk	Sti	Min
3	Laia Sole	f	3-4	0-0	0-0	0	1	1	1	6	0	2	0	0	17
51	Fanny Wadling	f	1-2	0-1	1-3	0	1	1	1	3	3	0	1	1	32
2	Blanca Millan	9	0-3	0-2	0-0	0	0	0	2	0	0	0	0	1	11
3	Tanesha Sutton	9	3-6	1-2	6-7	3	3	6	3	13	2	2	0	0	30
2	Sigi Koizar	q	2-13	1-10	2-2	0	2	2	1	7	4	3	0	0	28
13	Naira Caceres		0-3	0-0	0-0	0	0	0	1	0	0	2	0	2	24
14	Maddy Mcvicar		0-0	0-0	0-0	0	0	0	1	0	0	0	0	0	3
0	T. Stojsavljevic Julie Brosseau		4-11	0-0 2-6	0-0	0	0	0	0	10	0	1	0	1	6 21
11	Sheraton lones		1-3	0-0	2-4	3	2	5	0	4	0	0	0	0	11
1	Anita Kelaya		1-3	0-0	2-4	0	2	2	1	4	0	1	0	0	12
2	I. Hernandez Pepe		1-2	0-0	0-0	1	0	1	0	2	0	0	0	0	2
3	Kirsten Johnson		0-0	0-0	0-0	0	0	0	0	0	0	1	0	0	3
	Team				0.0	2	3	5		ď	_	3			
	Totals		17-49	4-22	13-18	9	14	23	13	51	9	15	1	6	200
	1/11 Miami 76 • 11-	1	Total	3-Ptr			oun								
	Player				FT-FTA		Def		PF	TP		TO		StI	Min
0	Keyanna Harris	f	4-6	1-1	0-0	1	1	2	2	9	0	3	0	1	24
10	Keyona Hayes	f	2-7	0-0	2-2	6	3	10	3	11	1	2	1	0	24
13	Erykah Davenport Jessica Thomas	f	5-7	1-6	1-2	0	5	5	0	12	7	0	0	1	31
2	Adrienne Motley	9	8-9	3-3	2-2	0	1	1	1	21	3	1	0	0	29
11	Laura Cornelius		2-6	0-1	2-2	2	Ô	2	3	6	2	2	0	1	19
14	Shaneese Bailey		0-1	0-0	0-0	0	1	1	0	0	1	1	0	1	8
15	Nigia Greene		2-3	1-2	0-0	1	2	3	2	5	0	0	0	0	11
2	Sarah Mortensen		0-2	0-2	0-0	0	0	0	1	0	1	2	0	0	11
5	Neydja Petithomme		0-0	0-0	0-0	0	0	0	0	0	0	0	0	0	1
1	Emese Hof		3-5	0-0	0-0	0	2	2	3	6	1	0	1	0	14
22	Zada Williams Khaila Prather		0-0	0-0	0-0	0	0	0	1	0	0	0	0	0	1 2
51	Serena-Lynn Geldof		0-0	0-0	0-0	0	1	1	0	0	0	0	0	0	2
11	Team		0-0	0-0	0-0	0	4	4	0	- 0	0	1	0	- 0	
_	Totals		31-60	6-15	8-9	15	25	40	18	76	17	14	2	4	200
FG FT ffic	i % 1st Half: 17-30 56.7% % 1st Half: 2-6 33.3% "% 1st Half: 5-5 100.0 itals: Edward Sidlasky, Fator inical fouls: Maine-None. #1 indance: 624	2n 2n Ciss	d half: 3 oko-Steph	1-9 44.4 1-4 75.0 nens, Mich	4% Gar 0% Gar			40	.7% .0% .9%						Deadball ebounds 1
ico	re by periods	1st	2nd 3rd	1 4th	Total				In	0	rr	2nd	Fa	st	
		14	14 13		51		Point		Paint 14	T/	0 0	hance 12	Bre		Bench 22
Mair	/11 Miami	21	20 13	22	76		UM	ec.	40	2	1	14	1		17
	/II Pildilli														

	_	_			-				_		_	_		
Official Basketball Box Sc #7/7 Florida State vs #11	1/:	11 Miar	ni					cs						
12/29/16 7:00 p.m. at W	ats	sco Cen	ter (Co	ral Gab	ıles,	Fla.	.)							
#7/7 Florida State 81 • 1			• • • •											
#7/7 Florida State 81 • 1	13-	Total	3-Ptr		Dak	ounc	de.							
** Player			FG-FGA	ET ETA			Tot	PF	TP	٨	то	Blk	CH	Min
20 Shakavla Thomas	,	5-16	0-0	4-6	6		11	3	14	0	2	0	1	27
23 Ivev Slaughter	f	1-3	0-0	1-2	1	1	2	5	3	3	3	0	2	22
Leticia Romero	9	7-11	3-6	2-2	0	3	3	0	19	6	2	0	4	30
2 Brittany Brown	9	3-8	0-2	4-5	4	3	7	1	10	4	3	0	1	35
2 Imani Wright	0	7-13	4-7	1-1	0	4	4	2	19	1	0	0	1	36
A'Tvanna Gaulden	ú	0-0	0-0	1-2	0	0	0	1	1	0	0	0	0	2
Maria Conde		1-3	0-2	0-0	0	1	1	1	2	1	0	0	0	14
Nausia Woolfolk		0-0	0-0	0-0	0	0	0	0	0	0	1	0	0	1
Nicole Ekhomu		0-0	0-0	0-0	0	0	0	1	0	0	0	0	0	2
Ama Degbeon		0-0	0-0	0-0	0	0	0	2	0	0	2	0	0	4
Kai James		0-1	0-0	0-0	2	2	4	0	0	0	0	0	0	5
Chatrice White		5-11	0-3	3-3	6		10	2	13	0	1	1	0	22
Team					1	0	1						_	
Totals		29-66	7-21	16-21	20	23	43	18	81	15	14	1	9	200
FG % 1st Half: 3-10 30.0% : FT % 1st Half: 1-1 100.0	2nd 2nd	half: 15 half: 4- half: 15	11 36.4	% Gan	ne: 2 ne: 1			.3%						Deadball sebounds 3
‡11/11 Miami 66 • 11-2,	, 0	-1 ACC	3-Ptr		D - 1	nound								
Player			3-Ptr FG-FGA					PF	TP			Blk		Min
Kevanna Harris	f	1-2	0-0	3-4	2	2	4	1	5					
													2	
		1-4							2	3	1	0	2	18
	f	1-4	0-1	0-2	1	0	1	0	2	0	2	0	1	18
Erykah Davenport	f	1-4 0-3 7-12							20					
Erykah Davenport Jessica Thomas	f g	0-3 7-12	0-1	0-2	0 0	0	1 3	0	0 20	0	2 6	0	0	18 17 36
Erykah Davenport Jessica Thomas Adrienne Motley	f	0-3	0-1 0-0 4-6	0-2 0-0 2-3	1 0	0	1	0	0	1	2	0	1	18 17
Erykah Davenport Jessica Thomas Adrienne Motley Laura Cornelius	f g	0-3 7-12 6-11	0-1 0-0 4-6 4-7	0-2 0-0 2-3 2-4	0 0	0 1 3	1 3 1	1 1 2	0 20 18	1 1 1	2 6	0 0 0	0 1 0	18 17 36 35
Erykah Davenport Jessica Thomas Adrienne Motley Laura Cornelius Shaneese Bailey	f g	0-3 7-12 6-11 0-4	0-1 0-0 4-6 4-7 0-1	0-2 0-0 2-3 2-4 2-2	1 0 0 0	0 1 3 1 4	1 3 1 5	0 1 1 2 3	2 20 18 2	0 1 1 1 2	2 6 1 3	0 0 0 0	1 0 1 0 2	18 17 36 35 23
Erykah Davenport Jessica Thomas Adrienne Motley Laura Cornelius Shaneese Bailey Nigia Greene	f g	0-3 7-12 6-11 0-4 0-0 1-3 0-1	0-1 0-0 4-6 4-7 0-1 0-0	0-2 0-0 2-3 2-4 2-2 0-0 0-0	1 0 0 0 1	0 1 3 1 4 0	1 1 3 1 5 0 1	0 1 1 2 3 2 1	2 0 20 18 2 0 3	0 1 1 1 2 0 1 3	2 2 6 1 3 0 2	0 0 0 0 0 0 0	1 0 1 0 2 0 0	18 17 36 35 23 5 11 8
Erykah Davenport Erykah Daven	f g	0-3 7-12 6-11 0-4 0-0 1-3	0-1 0-0 4-6 4-7 0-1 0-0 1-3	0-2 0-0 2-3 2-4 2-2 0-0 0-0	1 0 0 0 1 0	0 1 3 1 4 0	1 1 3 1 5 0 1 1 6	0 1 1 2 3 2	2 0 20 18 2 0 3	0 1 1 1 2 0 1	2 6 1 3 0 2	0 0 0 0 0 0	1 0 1 0 2 0 0 0	18 17 36 35 23 5
Erykah Davenport Jessica Thomas Adrienne Motley Laura Cornellus Shaneese Balley Nigla Greene Sarah Mortensen Emese Hof	f g	0-3 7-12 6-11 0-4 0-0 1-3 0-1	0-1 0-0 4-6 4-7 0-1 0-0 1-3 0-1	0-2 0-0 2-3 2-4 2-2 0-0 0-0	1 0 0 0 1 0 0 0 0	0 1 3 1 4 0 1 1 6	1 1 3 1 5 0 1 1 6 0	0 1 1 2 3 2 1	2 0 20 18 2 0 3	0 1 1 1 2 0 1 3	2 2 6 1 3 0 2	0 0 0 0 0 0 0	1 0 1 0 2 0 0	18 17 36 35 23 5 11 8
Erykah Davenport Jessica Thomas Adrienne Motley Laura Cornelius Shaneese Bailey Nigla Greene Sarah Mortensen Ernese Hof Zada Williams Team	f g	0-3 7-12 6-11 0-4 0-0 1-3 0-1 5-7 2-2	0-1 0-0 4-6 4-7 0-1 0-0 1-3 0-1 0-0 0-0	0-2 0-0 2-3 2-4 2-2 0-0 0-0 0-0 2-4 0-0	1 0 0 0 1 0 0 0 0 0	0 1 3 1 4 0 1 1 6 0	1 1 3 1 5 0 1 1 6 0 2	0 1 1 2 3 2 1 1 5	2 0 20 18 2 0 3 0 12 4	0 1 1 1 2 0 1 3 2	2 2 6 1 3 0 2 1 0 0	0 0 0 0 0 0 0 0 2	1 0 1 0 2 0 0 0	18 17 36 35 23 5 11 8 25 4
Erykah Davenport Jessica Thomas Adrienne Motley Laura Cornellus Shaneese Balley Nigla Greene Sarah Mortensen Emese Hof	f g	0-3 7-12 6-11 0-4 0-0 1-3 0-1 5-7	0-1 0-0 4-6 4-7 0-1 0-0 1-3 0-1 0-0 0-0	0-2 0-0 2-3 2-4 2-2 0-0 0-0 0-0 2-4	1 0 0 0 1 0 0 0 0 0	0 1 3 1 4 0 1 1 6 0	1 1 3 1 5 0 1 1 6 0	0 1 1 2 3 2 1 1 5	2 0 20 18 2 0 3 0 12 4	0 1 1 1 2 0 1 3 2	2 6 1 3 0 2 1	0 0 0 0 0 0 0 2	1 0 1 0 2 0 0 0	18 17 36 35 23 5 11 8 25 4
0 Erykah Davenport 3 Jessica Thomas 3 Adrienne Motley 1 Laura Cornellus 4 Shanesse Balley 5 Nigla Greene 2 Sarah Mortensen 1 Ermese Hof 2 Zada Williams Team Totals FG % 1st Half: 12-26 46.2%, FG % 1st Half: 12-26 46.2%, FIGialst Bryan Burnette, Luis Gonschnical fools: 87/7 Florida State	f g q 2nd 2nd 2nd zale	0-3 7-12 6-11 0-4 0-0 1-3 0-1 5-7 2-2 23-49 half: 11 half: 3 half: 10	0-1 0-0 4-6 4-7 0-1 0-0 1-3 0-1 0-0 0-0 9-19 -23 47.8 -7 42.9 -15 66.7	0-2 0-0 2-3 2-4 2-2 0-0 0-0 0-0 2-4 0-0 11-19 % Gan	1 0 0 0 0 1 0 0 0 0 0 0 0 0 0	0 1 3 1 4 0 1 1 6 0 0	1 1 3 1 5 0 1 1 1 6 0 2 25 46 47	0 1 1 2 3 2 1 1 5 0	2 0 20 18 2 0 3 0 12 4	0 1 1 1 2 0 1 3 2	2 2 6 1 3 0 2 1 0 0	0 0 0 0 0 0 0 0 2	1 0 1 0 2 0 0 0 0 1 0	18 17 36 35 23 5 11 8 25 4 200
0 Erykah Davenport 3 Jessica Thomas 3 Adrienne Motley 1 Laura Cornellus 4 Shanesse Balley 5 Nigla Greene 2 Sarah Mortensen 1 Ermese Hof 2 Zada Williams Team Totals FG % 1st Half: 12-26 46.2%, FG % 1st Half: 12-26 46.2%, FIGialst Bryan Burnette, Luis Gonschnical fools: 87/7 Florida State	f g q 2nd 2nd 2nd zale	0-3 7-12 6-11 0-4 0-0 1-3 0-1 5-7 2-2 23-49 half: 11 half: 3 half: 10	0-1 0-0 4-6 4-7 0-1 0-0 1-3 0-1 0-0 0-0 9-19 -23 47.8 -7 42.9 -15 66.7	0-2 0-0 2-3 2-4 2-2 0-0 0-0 0-0 2-4 0-0 11-19 % Gan	1 0 0 0 0 1 0 0 0 0 0 0 0 0 0	0 1 3 1 4 0 1 1 1 6 0 0 19 3 3-49 9-19	1 1 3 1 5 0 1 1 1 6 0 2 25 46 47	0 1 1 2 3 2 1 1 5 0	2 0 20 18 2 0 3 0 12 4	0 1 1 1 2 0 1 3 2	2 2 6 1 3 0 2 1 0 0	0 0 0 0 0 0 0 0 2	1 0 1 0 2 0 0 0 0 1 0	18 17 36 35 23 5 11 8 25 4 200
o Enykah Davenport 3 Adrienne Motley 1 Laura Comelius 4 Shanese Balley 5 Nigla Greene 5 Nigla Greene 5 Nigla Greene 7 Catala 1 Emese Hof 2 Zada Williams Team 7 Cotals 6 % 1st Half: 12-26 46.2%, 6 % 1st Half: 6-12 50.0%, 6 % 1st Half: 6-12 50.0%, 6 Ff % 1st Half: 6-12 50.0%, 6 State Hof 6 % 1st Half: 6-12 50.0%, 6 % 1st Half: 6-1	g g g 2nd 2nd 2nd zale	0-3 7-12 6-11 0-4 0-0 1-3 0-1 5-7 2-2 23-49 half: 11 half: 3 half: 13	0-1 0-0 4-6 4-7 0-1 0-0 1-3 0-1 0-0 0-0 9-19 -23 47.8 -7 42.9 -15 66.7 Cruse	0-2 0-0 2-3 2-4 2-2 0-0 0-0 0-0 2-4 0-0 11-19 % Gan	1 0 0 0 0 1 0 0 0 0 0 0 0 0 0	0 1 3 1 4 0 1 1 1 6 0 0 19 3 3-49 9-19	1 1 3 1 5 0 1 1 1 6 0 2 25 46 47	0 1 1 2 3 2 1 1 5 0	2 0 20 18 2 0 3 0 12 4	0 1 1 1 2 0 1 3 2 0	2 2 6 1 3 0 2 1 0 0	0 0 0 0 0 0 0 0 2	1 0 1 0 2 0 0 0 0 1 0 7	18 17 36 35 23 5 11 8 25 4 200
o Erykah Davenport of Jessica Thomas of Jessica Thomas of Adrienne Motley I. Baura Comelius a Shanesse Balley so Nigla Green S. Nigla Green S. Nigla Green S. Totals Totals Totals Totals Totals Totals Totals Green S. State S. Sta	f g q 2nd 2nd 2nd zale i-No	0-3 7-12 6-11 0-4 0-0 1-3 0-1 5-7 2-2 23-49 half: 11 half: 3 half: 13	0-1 0-0 4-6 4-7 0-1 0-0 1-3 0-1 0-0 0-0 9-19 -23 47.8 -7 42.9 -15 66.7 cruse 11 Miami-	0-2 0-0 2-3 2-4 2-2 0-0 0-0 0-0 2-4 0-0 11-19 % Gan % Gan None.	1 0 0 0 0 1 0 0 0 0 0 0 0 0 0	0 1 3 1 4 0 1 1 6 0 0 19 3-49 9-19 1-19	1 1 3 1 5 0 1 1 6 0 2 25 46 47 57	0 1 1 2 3 2 1 1 5 0	2 0 20 18 2 0 3 0 12 4	0 1 1 1 1 2 0 1 3 2 0	2 2 6 1 3 0 2 1 0 0	0 0 0 0 0 0 0 0 0 0 0 2 0	1 0 1 0 2 0 0 0 0 1 0 7	18 17 36 35 23 5 11 8 25 4 200 Deadball ebounds 5
o Enykah Davenport 3 Jessical Thomas 3 Adrienne Motley 1 Aurac Commellus 1 Aurac Commellus 1 Aurac Commellus 1 Nigla Greene 2 Sarah Mortensen 1 Emese Hof 2 Zada Williams Team 1 Totals 6 % 1st Holf: 6-2 50-76, 1 Holf: 6-2 50-76, 1 Holf: 6-1 2 50-76, 1 Holf: 6-1	g q 2nd	0-3 7-12 6-11 0-4 0-0 1-3 0-1 5-7 2-2 23-49 half: 11 half: 3 half: 10 ez, Tiara Cone. #11/:	0-1 0-0 4-6 4-7 0-1 0-0 1-3 0-1 0-0 0-0 9-19 9-19 175 66.7 cruse 11 Miami-	0-2 0-0 2-3 2-4 2-2 0-0 0-0 2-4 0-0 11-19 % Gan % Gan None.	1 0 0 0 0 1 0 0 0 0 0 0 0 0 0	0 1 3 1 4 0 1 1 6 0 0 0 19 3-49 3-19 1-19	1 1 3 1 5 0 1 1 6 0 2 25 46 47 57	0 1 1 2 3 2 1 1 5 0	2 0 20 18 2 0 3 0 12 4	0 1 1 1 2 0 1 3 2 0	2 2 6 1 3 0 2 1 0 0 0	0 0 0 0 0 0 0 0 0 0 0 2 0	1 0 1 0 2 0 0 0 0 1 0 7	18 17 36 35 23 5 11 8 25 4 200 Deadball lebounds 5

4/11 Miami 82 • (12-2, 1-1 ACC) For Player For Fidal SPET Rebounds For Fidal For Fidal SPET Rebounds For Fidal For Fidal SPET Rebounds For Fidal For
12 Palyer
Decommendation 1-4 0-2 0-0 1 5 6 2 2 1 1 0 Decomposition 6 3 7 0-1 0-2 1 3 6 2 2 1 1 0 0 0 0 1 6 3 8 1 1 1 0 0 0 0 0 3 3 0 0 0 0 3 3 0 0 0 0 3 3 0 0 0 0 3 0 0 0 0 3 0
500 Keyona Hayes r 3-7 0-1 0-2 1 3 4 2 6 2 0 1 0-2 1 3 4 2 6 2 0 1 0-7 0-1
Derivato Devenport C 4-7 0-0 0-0 5 1 6 3 8 1 1 1 2 2 2 2 2 2 3 3 3 3
32 Jesisca Thomas 3-7 0-1 4-4 0 3 3 0 10 3 3 0 2
23 Adrienne Motley 0 3.7 1.3 0.2 0 2 3 7 4 0 0 0
M Shanese Balley 22 0-0 2-2 1 0 1 1 6 0 1 0 5 No
58 Nigia Greene 1-4 1-4 2-2 2 1 3 0 5 1 1 0 2 2 2 3 0 5 1 0 2 2 2 3 0 0 0 0 2 2 2 3 0 0 0 0 0 2 2 2 3 0 0 0 0 0 0 2 2 2 3 0 0 0 0 0 0 0 0 0
2. Sarán Mortensen 14 02 12 0 1 1 2 3 0 0 0 0 0 1
ss Neydia Petithornme 0-1 0-0 1-2 0 1 1 1 1 0 0 0 12 Emese HoF 4-6 0-0 0-1 1 0 1 1 0
12 Emese Hof 4-6 0-0 0-1 1 0 1 1 8 4 1 0 0 2 2 Zada Williams 0-0 0-0 0-0 0 0 0 0 0 0 0 0 0 0 0 0 0
22 Zada Williams 0-0 0-0 0-0 0-0 0 0 0 0 0 0 0 0 0 0 0
s Khalla Prather 0-1 0-0 0-0 1 1 2 0 0 0 0 0 1 0 0 0 0
63 Serona-Lynn Geldof 1-1 0-0 0-0 0 1 1 2 0 0 0 1 1 2 0 0 0 0 3 3 9 0 1 0 0 0 1 1 2 0 0 0 0 1 1 2 0 0 0 0 0 1 1 2 0 0 0 0 0 1 1 2 0 1 0 0 0 1 1 2 0 0 0 0 1 1 2 0 1 0<
Team
Totals 31-59 8-19 12-19 12 24 36 16 82 19 15 2 1: FG % 1st Half: 18-35 \$1.4% 2nd half: 13-34 \$4.2% Game: 13-59 \$2.5% FT % 1st Half: 6-14 42.9% 2nd half: 2-5 40.0% Game: 13-59 \$2.5% FT % 1st Half: 6-8 75.0% 2nd half: 6-11 \$4.5% Game: 12-19 63.2%
FG % lst Half: 18-35 51.4% 2nd half: 13-24 54.2% Garne: 31-59 52.5% FG % lst Half: 6-14 42.9% 2nd half: 12-5 40.0% Garne: 8-19 52.1% FT % lst Half: 6-6 7 5.0% 2nd half: 6-11 54.5% Garne: 12-19 63.2%
Total 3-Ptr Rebounds FG-FGA FG-FGA FT-FTA Off Def Tot PF TP A TO BIK SI
2 Destinie Gibbs r 3-7 0-2 0-0 0 3 3 0 6 2 5 0 0
80 Brenna Wise r 1-6 0-3 5-6 4 4 8 0 7 1 4 1 0
22 Aysia Bugg 9 1-10 1-2 0-0 0 1 1 2 3 3 4 1 0 33 Jasmine Whitney 9 3-8 1-3 1-2 1 3 4 2 8 5 4 1
6 Kauai Bradley 1-2 0-1 0-0 0 1 1 3 2 0 3 0
0 Cassidy Walsh 2-4 2-4 0-2 1 1 2 3 6 2 2 0
3 Alayna Gribble 0-2 0-2 0-0 0 0 0 0 0 0 0 0
4 Madison Serio 0-0 0-0 0-0 0 0 2 0 0 1 0 0
2 Kalista Walters 2-3 0-0 0-0 0 2 2 2 4 2 0 1

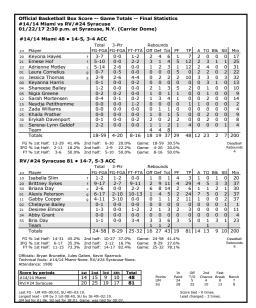
#14	cial Basketball Box 9 1/14 Miami vs RV/# 05/17 7:02 pm at R	23 N	C State	•					ics						
#1	4/14 Miami 67 • 13-	2 (2	-1 ACC)											
			Total	3-Ptr			oun								
**	Player				FT-FTA		Def		PF	TP		TO		Sti	Min
00	Keyanna Harris	*	3-5	0-0	0-0	0	3	3	4	6	0	1	0	1	20
03	Jessica Thomas	*	3-10 8-13	0-4	3-3 2-6	0	6	10	3	18	5	2	0	2	31 35
20	Keyona Hayes Adrienne Motlev		6-15	2-4	2-6	1	2	10	3	16	1	1	0	0	35
30	Ervkah Davenport	- 0	1-5	0-0	1-2	5	3	8	5	3	0	3	0	0	19
01	Laura Cornelius		3-8	0-1	3-4	0	4	4	2	9	5	1	0	0	34
04	Shaneese Bailey		0-1	0-0	0-0	0	0	0	1	ő	ő	î	o	Ö	4
05	Nigia Greene		0-0	0-0	0-0	0	0	0	0	0	0	0	0	0	5
21	Emese Hof		3-3	0-0	0-0	0	2	2	5	6	0	4	1	0	12
25	Khaila Prather		0-0	0-0	0-2	0	0	0	0	0	0	0	0	0	6
	Team					6	3	9				1			
	Totals		27-60	2-10	11-19	16	25	41	25	67	12	16	2	6	200
3FG FT	% 1st Half: 15-32 46.9% % 1st Half: 2-5 40.0% % 1st Half: 4-6 66.7% /#23 NC State 64 • 1	2nd 2nd	half: 7-	-5 0.0 -13 53.8	1% Gar	ne: 2 ne: 1	2-10	20	.0%					R	Deadball sebounds 4
			Total	3-Ptr		Ret	oun	ds							
	Player		FG-FGA	FG-FGA	FT-FTA	Off	Def	Tot	PF	TP	Α	то	Blk	Sti	Min
03	Miah Spencer	×	6-12	0-2	4-5	1	2	3	4	16	5	4	0	1	32
04	Ashley Williams	×	1-4	1-4	0-0	0	6	6	4	3	2	2	0	1	35
05	Chelsea Nelson		4-6	0-1	3-5	2	2	4	3	11	0	1	0	1	20
11	Jennifer Mathurin	×	6-13	2-7	3-3	2	2	4	3	17	0	0	0	0	35
22	Dominique Wilson	*	3-11	1-4	3-4	1	5	6	3	10	4	1	0	2	38
01	Aislinn Konig		2-6	1-4	0-0	0	1	1	1	5	1	2	0	0	12
02	Kaila Ealey		0-0	0-0	0-0	1	0	1	0	0	0	1	0	0	4
21	DD Rogers		0-1	0-0	0-2	0	1	1	1	0	0	1	0	0	5
24	Erika Cassell		0-1	0-0	0-0	0	0	0	1	0	0	0	0	0	3
32	Akela Maize		1-1	0-0	0-0	1	0	1	3		0	0	0	0	
44	Nae Nae Cole Team		0-0	0-0	0-2	0	1	1	0	0	0	0	0	0	7
	Totals		23-55	5-22	13-21	10	21	31	23	64	12	12	0	-	200
	lorais		23-33	3-22	13-21	10	21	21	23	041	12	12	U	2	200
3FG	% 1st Half: 13-31 41.9% % 1st Half: 4-13 30.8% % 1st Half: 2-7 28.6%	2no	half: 10 half: 1 half: 1	-9 11.1	1% Gar	ne: 2 ne: ! ne: 1	5-22	22	.7%						Deadball sebounds 5
Tech	ials: Karen Preato, Frank St nical fouls: #14/14 Miami-N ndance: 2574 ed Out: Miami: #21 Hof, E. #30 Davenpor, E. (lone. @ 3:2	RV/#23 N 2 in 4th c	C State-N	Vone.										
-										_	_		_		
	re by periods	1st 13	2nd 3rd 23 14		Total 67		Point	c	In Paint	O T/		2nd hano		ist aak	Bench
	/14 Miami	23					UM	-	36	1	4	11		5	15
RV/	#23 NC State	23	9 12	20	64		ST		34	2	2	13		9	7
Last	G - UM 4th-01:17. ST 4th-00:	17.							S	ore ti	ed -	2 tim-	25.		
Large	st lead - UM by 11 4th-07:49.	ST by	14 1st-01:	11.						ad ch					
uM k	d for 24:28. ST led for 13:35.	uame	was tied f	or U1:41.											

Official Basketball Box : #7/6 Notre Dame vs #1 01/08/17 3:00 p.m. at			ter (Co	ral Gat	oles,	Fla	.,							
#7/6 Notre Dame 67 •	15-2	2, 3-1 A	cc											
		Total	3-Ptr			oun								
** Player		FG-FGA	FG-FGA	FT-FTA	Off	Def	Tot	PF	TP	Α	то	Blk	Stl	Mi
03 Marina Mabrey	*	5-11	2-7	3-4	1	4	5	1	15	4	4	0	4	3
11 Brianna Turner	*	3-4	0-0	1-2	2		10	4	7	2	4	0	1	3
15 Lindsay Allen	*	3-7	0-1	1-1	0	2	2	2	7	7	1	0	0	2
24 Arike Ogunbowale	*	5-12	0-3	1-1	0	4	4	1	11	1	4		1	1
33 Kathryn Westbeld	*	6-11	0-1	2-2	3	2	5	1	14	0	1		3	3
os Jackie Young		4-7	1-1	0-0	5	1	6	2	9	1	2		0	2
14 Mychal Johnson		0-0	0-0	0-0	0	1	1	3	0	0	0	0	1	1
20 Ali Patberg		0-0	0-0	0-2	0	0	0	2	0	1	2	0	0	1
21 Kristina Nelson		2-3	0-0	0-2	1	1	2	0	4	0	2	0	0	
22 Erin Boley		0-1	0-0	0-0	0	1	1	0	0	0	0	0	0	
Team		l			1 2	- 1	3				- 1			
Totals FG % 1st Half: 13-27 48.1% 3FG % 1st Half: 1-5 20.0% FT % 1st Half: 3-6 50.0%	2nd	half: 5		1% Gan	14 ne: 2 ne: 1	25 8-56 3-13	39 50 23		67	16		3		Dead
Totals FG % 1st Half: 13-27 48.1% 3FG % 1st Half: 1-5 20.0% FT % 1st Half: 3-6 50.0%	2nd	half: 15 half: 2 half: 5	-29 51.7 -8 25.0	1% Gan 1% Gan	14 ne: 2 ne: 1	25 8-56 3-13	39 50 23 57	.0%	67	16		3		Dead
Totals FG % 1st Half: 13-27 48.1% 3FG % 1st Half: 1-5 20.0% FT % 1st Half: 3-6 50.0% #14/14 Miami 55 • 13-	2nd	half: 15 half: 2 half: 5 -2 ACC Total	-29 51.7 -8 25.0 -8 62.5	1% Gan 1% Gan 1% Gan	14 ne: 2 ne: i	25 8-56 3-13 3-14	39 50 23 57 ds	.0% .1% .1%	67 TP		21		R	Dead leboi 4
Totals FG % 1st Half: 13-27 48.1% 3FG % 1st Half: 1-5 20.0% FT % 1st Half: 3-6 50.0% #14/14 Miami 55 • 13- ## Player	2nd	half: 15 half: 2 half: 5 -2 ACC Total	-29 51.7 -8 25.0 -8 62.5	1% Gan 1% Gan 1% Gan	14 ne: 2 ne: i	25 8-56 3-13 3-14	39 50 23 57 ds	.0% .1% .1%			21	Blk	R	Dead lebou 4
Totals FG % 1st Half: 13-27 48.1% FG % 1st Half: 1-5 20.0% FT % 1st Half: 3-6 50.0% #14/14 Miami 55 • 13- #### Player 00 Keyanna Harris	2nd 2nd 3, 2	half: 15 half: 2 half: 5 -2 ACC Total FG-FGA	-29 51.7 -8 25.0 -8 62.5 3-Ptr FG-FGA	% Gan 1% Gan 1% Gan	14 ne: 2 ne: 1 ne: 1	25 8-56 3-13 3-14 soun	39 50 23 57 ds Tot 2	.0% .1% .1%	TP	A 3	21 TO 2	Blk	Sti 1	Dead sebou 4
Totals For 1 Totals For 1 Totals For 1 Totals For 1 Total For 1 To	2nd 2nd 3, 2	half: 15 half: 2 half: 5 -2 ACC Total FG-FGA 1-2	-29 51.7 -8 25.0 -8 62.5 3-Ptr FG-FGA 0-1	% Gan % Gan % Gan FT-FTA	14 ne: 2 ne: 1 Ret Off	25 8-56 3-13 3-14 soun Def	39 50 23 57 ds Tot 2 1	.0% .1% .1%	TP 2	A	21 TO	Blk 0	Sti 1 3 0	M 1
Totals FG % 1st Half: 13-27 48.1% FG % 1st Half: 1-5 20.0% FT % 1st Half: 3-6 50.0% #14/14 Miami 55 • 13- ## Player 00 Keyanna Harris 03 Jessica Thomas 03 Keyona Hayes 04 Keyona Hayes	3, 2	half: 15 half: 2 half: 5 -2 ACC Total FG-FGA 1-2 6-11	-29 51.7 -8 25.0 -8 62.5 3-Ptr FG-FGA 0-1 2-5	% Gan % Gan % Gan FT-FTA 0-0 1-2	Ret Off	25 8-56 3-13 3-14 soun Def 2 0	39 50 23 57 ds Tot 2 1 3	.0% .1% .1%	TP 2 15 2 14	A 3	21 TO 2 2	Blk 0 0 0 0	Sti 1 3 0 3	Mi 1 3
Totals FG % 1st Helf: 13-27 48.1% FG % 1st Helf: 1-5 20.0% FT % 1st Helf: 3-6 50.0% #14/14 Miami 55 • 13- ## Player Oo Keyanna Harris Oo Jessica Thomas Oo Keyona Hayes Oo Acyona Modes Oo Acy	2nc 2nc 3, 2	half: 15 half: 2 half: 5 -2 ACC Total FG-FGA 1-2 6-11 1-6	3-Ptr FG-FGA 0-1 2-5 0-1	96 Gan 96 Gan 96 Gan 1-2 0-0	14 ne: 2 ne: 1 Ret Off 0 1 2	25 8-56 3-13 3-14 soun Def 2 0	39 50 23 57 ds Tot 2 1 3 1	.0% .1% .1% .1%	TP 2 15 2 14 2	A 3 3	70 2 2 1	Blk 0 0 0 0	Sti 1 3 0	M 1 3 2
Totals FG % 1st Helf: 13-27 48.1% 3FG % 1st Helf: 1-5 20.0% FT % 1st Helf: 3-6 50.0% #14/14 Miami 55 • 13- 8 Player 00 Keyanna Harris 03 Jessica Thomas 03 Keyona Hayes 03 Kdrienne Motley 04 Crykah Davenport	2nc	half: 15 half: 2 half: 5 -2 ACC Total FG-FGA 1-2 6-11 1-6 4-13	3-Ptr FG-FGA 0-1 2-5 0-1 2-4	FT-FTA 0-0 1-2 0-0 4-4	Ret Off 0 1 2 0	25 8-56 3-13 3-14 soun Def 2 0 1	39 50 23 57 ds Tot 2 1 3	.0% .1% .1% .PF 2 3 0 2	TP 2 15 2 14 2 2	A 3 3 1 0	TO 2 2 1 4	Blk 0 0 0 0 0 0 0	Sti 1 3 0 3	Mi 1 3 2
Totals FG %, 1st Helf: 13-27 48,19 FG %, 1st Helf: 1-5 20,0% FT % 1st Helf: 3-6 50,0% #14/14 Miami 55 • 13- # Player ox Keyanna Harris ox Jessica Thomas ox Keyona Hayes ox Adrienne Motley ox Erykah Davenport ox Laura Cornelius	2nc	half: 15 half: 2 half: 5 -2 ACC Total FG-FGA 1-2 6-11 1-6 4-13 1-1	3-Ptr FG-FGA 0-1 2-5 0-1 2-4 0-0	FT-FTA 0-0 1-2 0-0 4-4 0-0	Ret Off 0 1 2 0 1	25 8-56 3-13 3-14 soun Def 2 0 1 1 4	39 50 23 57 ds Tot 2 1 3 1	.0% .1% .1% .1%	TP 2 15 2 14 2 2 0	A 3 3 1 0 0	TO 2 2 1 4 3	Blk 0 0 0 0 0 0 0	Stl 1 3 0 3 3 3	Mi 1 3 2 3 1
Totals FG % 1st Helf: 13-27 48.1% 3FG % 1st Helf: 1-5 20.0% FT % 1st Helf: 3-6 50.0% #14/14 Miami 55 • 13- #2 Player 00 Keyanna Harris 03 Jessica Thomas 03 Keyona Hayes 03 Adrienne Motley 04 Erykah Davenport 05 Laura Cornelius 05 Shaneese Bailey 05 Shaneese Bailey	2nc	half: 15 half: 2 half: 5 -2 ACC Total FG-FGA 1-2 6-11 1-6 4-13 1-1	3-Ptr FG-FGA 0-1 2-5 0-1 2-4 0-0 0-3	FT-FTA 0-0 1-2 0-0 4-4 0-0 0-2	Ret Off 0 1 2 0 1 0	25 8-56 3-13 3-14 noun Def 2 0 1 1 4 3	39 50 23 57 ds Tot 2 1 3 1 5	.0% .1% .1% .1%	TP 2 15 2 14 2 2	A 3 3 1 0 0 6	TO 2 2 1 4 3 2 2	Blk 0 0 0 0	Stl 1 3 0 3 3 1	M 1 3 2 3 1 2
Totals (* 13-27 48.1%) Totals (* 13-37 48.1%) Totals (* 13-37 48.1%) Totals (* 13-36 5.0%) Totals (* 13-36 5.0	2nc	half: 15 half: 2 half: 5 hal	3-Ptr FG-FGA 0-1 2-5 0-1 2-4 0-0 0-3 0-0	% Gan % Gan % Gan 7% Gan 7% Gan 70-0 1-2 0-0 4-4 0-0 0-2 0-0 0-0	Ret Off 0 1 2 0 0 0 0 0 0 0 0	25 8-56 3-13 3-14 sound Def 2 0 1 1 4 3 0 0	39 50 23 57 ds Tot 2 1 3 1 5 3 0 0 0	.0% .1% .1% .2 .3 .0 .2 .1 .2 .2 .0	TP 2 15 2 14 2 2 0 5 0	A 3 3 1 0 0 6 0 0	TO 2 2 1 4 3 2 2 0 0 0	Blk 0 0 0 0 0 0 0 0 0 0 0 0 0 0 0 0 0 0 0	Stl 1 3 0 3 3 1 0	M 1 3 2 3 1 2
Totals Totals	2nc	half: 15 half: 2 half: 5 hal	3-Ptr FG-FGA 0-1 2-5 0-1 2-4 0-0 0-3 0-0 1-4	% Gan % Gan % Gan 9% Gan 1-2 0-0 4-4 0-0 0-2 0-0 0-0	Rek Off 0 1 2 0 0 0 0 0 0 2	25 8-56 3-13 3-14 sound Def 2 0 1 1 4 3 0 0 0 4	39 50 23 57 ds Tot 2 1 3 1 5 3 0 0 0 6	PF 2 3 0 2 1 2 2 0 0 3	TP 2 15 2 14 2 2 0 5 0 11	A 3 3 1 0 0 6 0 0 0	TO 2 2 1 4 3 3 2 2 0 0 1 1	Blk 0 0 0 0 0 0 0 0 0 0 1	Stil 1 3 0 0 3 3 3 1 0 0 0 1	Mi 1 3 2 3 1 2
Totals (* 13-27 48.1%) Totals (* 13-37 48.1%) Totals (* 13-37 48.1%) Totals (* 13-36 5.0%) Totals (* 13-36 5.0	2nc	half: 15 half: 2 half: 5 hal	3-Ptr FG-FGA 0-1 2-5 0-0 0-3 0-0 1-4 0-0	% Gan % Gan % Gan 7% Gan 7% Gan 70-0 1-2 0-0 4-4 0-0 0-2 0-0 0-0	Rek Off 0 1 2 0 0 0 0 0 0 0 0 0 0 0 0 0 0 0 0 0	25 8-56 3-13 3-14 sound Def 2 0 1 1 4 3 0 0 0 4 0	39 50 23 57 ds Tot 2 1 3 1 5 3 0 0 0 6 2	.0% .1% .1% .2 .3 .0 .2 .1 .2 .2 .0	TP 2 15 2 14 2 2 0 5 0	A 3 3 1 0 0 6 0 0	TO 2 2 1 4 3 2 2 0 0 0 1 0	Blk 0 0 0 0 0 0 0 0 0 0 0 0 0 0 0 0 0 0 0	Stil 1 3 0 0 3 3 3 1 0 0 0 0	Mi 1 3 2 3 1 2
Totals Totals	2nc		3-Ptr FG-FGA 0-1 2-4 0-0 0-3 0-0 1-4 0-0 0-0	% Gan % Gan % Gan FT-FTA 0-0 1-2 0-0 4-4 0-0 0-2 0-0 0-0 0-0 3-4 0-0	Reb 0ff 0 1 2 0 0 0 0 0 2 2 4	25 8-56 3-13 3-14 sound Def 2 0 1 1 4 3 0 0 0 4 0 1	39 50 23 57 ds Tot 2 1 3 1 5 3 0 0 0 6 2 5	PF 2 3 0 2 1 2 2 0 0 3 1 1	TP 2 15 2 14 2 2 0 5 0 111 2	A 3 3 1 0 0 6 0 0 0 0	TO 2 2 1 4 3 2 2 0 0 0 1 0 1	Blk 0 0 0 0 0 0 0 0 0 0 0 0 0 0 0 0 0 0 0	Stil 1 3 0 3 3 1 0 0 0 0 1 0	Mi 1 3 2 3 1 2 2 1 2
Totals Totals Totals To % 1st Haff: 13-27 48,1% 376 % 1st Haff: 15-2 20,0% 376 % 1st Haff: 15-5 20,0% \$14,1/14 Miami 55 * 13-4 Player Player Displayer Jerophysical Thomas Jessical Thomas	2nc	H half: 15 half: 2 half: 2 half: 5 hal	3-Ptr FG-FGA 0-1 2-5 0-0 0-3 0-0 1-4 0-0	% Gan % Gan % Gan % Gan 7% Gan	Rek Off 0 1 2 0 0 0 0 0 0 0 0 0 0 0 0 0 0 0 0 0	25 8-56 3-13 3-14 sound Def 2 0 1 1 4 3 0 0 0 4 0	39 50 23 57 ds Tot 2 1 3 1 5 3 0 0 0 6 2	PF 2 3 0 2 1 2 2 0 0 3	TP 2 15 2 14 2 2 0 5 0 111 2	A 3 3 1 0 0 6 0 0 0	TO 2 2 1 4 3 2 2 0 0 0 1 0	Blk 0 0 0 0 0 0 0 0 0 0 1	Stil 1 3 0 0 3 3 3 1 0 0 0 1	Mi 1 3 2 3 1 2 2 1 2
Totals Totals	2nc		3-Ptr FG-FGA 0-1 2-4 0-0 0-3 0-0 1-4 0-0 0-0	% Gan % Gan % Gan % Gan FT-FTA 0-0 1-2 0-0 4-4 0-0 0-2 0-0 0-0 0-0 3-4 0-0 8-12	Reb 0ff 0 1 2 0 0 0 0 0 2 2 4	25 8-56 3-13 3-14 soun Def 2 0 1 1 4 3 0 0 0 4 0 1 1 1 6	39 57 ds Tot 2 1 3 1 5 3 0 0 0 6 2 2 5 7	PF 2 3 0 2 1 2 2 0 0 3 1 1	TP 2 15 2 14 2 2 0 5 0 111 2	A 3 3 1 0 0 6 0 0 0 0	TO 2 2 1 4 3 2 2 0 0 0 1 0 1	Blk 0 0 0 0 0 0 0 0 0 0 0 0 0 0 0 0 0 0 0	Sti 1 3 0 0 3 3 1 0 0 0 1 0 0 1 2	Mi 1 3 2 3 1 2 2 1 2
Totals Totals To % 1st Haff: 13-27 48,1% 376 % 1st Haff: 15-2 20,0% 376 % 1st Haff: 15-5 20,0% #14/14 Miami 55 + 13-5 20,0% #14/14 Miami 55 + 13-5 20,0% Meyanna Harris 30 Jessica Thomas 30 Jessica Thomas 31 Adrienne Motley 32 Adrienne Motley 32 Adrienne Motley 35 Niglia Greene 36 Niglia Greene 38 Niglia Greene 38 Niglia Greene 38 Niglia Greene 38 Niglia Greene 39 Niglia Greene 31 Emsee Hof Khalla Prather Team Totals	2nc	half: 15 half: 2 half: 5 half: 10 h	3-Ptr FG-FGA 0-1 2-5 0-1 2-4 0-0 1-4 0-0 0-0 0-0	% Gan FT-FTA 0-0 1-2 0-0 4-4 0-0 0-2 0-0 0-0 3-4 0-0 8-12 8-12 % Gan	Rek Off 0 1 2 0 0 0 0 0 2 2 4 12	25 8-56 3-13 3-14 100un 2 0 1 1 4 3 0 0 0 4 0 0 1 1 1 1 1 1 1 1 1 1 1 1 1 1	39 57 ds Tot 2 1 3 0 0 0 6 2 5 5 7	0% .1% .1% .1% .2 .3 .0 .2 .1 .2 .2 .0 .0 .3 .1	TP 2 15 2 14 2 2 0 5 0 111 2	A 3 3 1 0 0 6 0 0 0 0	TO 2 2 1 4 3 2 2 0 0 0 1 0 1	Blk 0 0 0 0 0 0 0 0 0 0 0 0 0 0 0 0 0 0 0	Stil 1 3 0 0 0 1 1 0 0 12	M 1 3 2 3 1 2 2

Last FG - VT 4th-00:15, UM 4th-01:43. Largest lead - VT by 9 1st-05:25, UM by 10 4th VT led for 18:05. UM led for 16:46. Game was

#14/14 Miami vs #9/8 01/15/17 1:32PM at KF			nter, Lo	uisville	, кү									
#14/14 Miami 59 • 14-	4, 3	-3 ACC												
		Total	3-Ptr		Rel	oun	ds							
# Player		FG-FGA	FG-FGA	FT-FTA	Off	Def	Tot	PF	TP	Α	TO	Blk	Sti	Min
o Keyanna Harris	f	0-0	0-0	0-0	0	0	0	3	0	0	0	0	0	- 6
o Keyona Hayes	f	5-6	0-0	0-0	0	2	2	3	10	2	3	0	1	29
Erykah Davenport	f	1-4	0-0	0-0	2	3	5	0	2	0	1	0	0	10
3 Jessica Thomas	9	4-11	0-4	3-4	0	2	2	2	11	5	2	0	3	37
3 Adrienne Motley	g	4-12	3-6	2-2	0	6	6	3	13	6	1	0	0	37
1 Laura Cornelius		3-8	2-5	0-0	1	2	3	3	8	1	3	0	1	22
4 Shaneese Bailey		0-1	0-0	0-0	0	0	0	1	0	0	0	0	0	3
s Nigia Greene		2-5	1-3	0-0	0	0	0	0	5	0	0	0	0	15
2 Sarah Mortensen		0-2	0-1	0-0	0	2	2	1	0	0	0	0	1	4
1 Emese Hof		5-7	0-0	0-0	2	3	5	3	10	1	1	1	1	26
s Khaila Prather		0-2	0-0	0-0	3	3	6	1	0	0	0	1	1	11
Team					0	0	0							
Totals		24-58	6-19	5-6	8	23	31	20	59	15	11	2	8	200
FG % 1st Half: 3-11 27.3% FT % 1st Half: 2-2 100.0 #9/8 Louisville 63 • 16	2n	d half: 3				5-6	83	.6% 1.3%						1,1
		Total	3-Ptr			ooun								
# Player		FG-FGA	FG-FGA		Off	Def			TP		TO		Sti	Min
2 Myisha Hines-Allen	f	4-11	0-0	2-2	4	7	11	0	10	1	2	0	2	27
4 Mariya Moore	f	8-18	4-9	4-5	4	3	7	2	24	2	4	0	0	39
3 Cortnee Walton	f	2-4	0-0	0-0	2	4	6	4	4	0	0	0	0	24
Briahanna Jackson	9	5-11	0-1	1-2	1	4	5	4	11	4	1	0	3	37
s Asia Durr	9	2-12	1-5	3-5	3	5	8	1	8	4	3	0	1	38
3 Sam Fuehring		0-1	0-0	0-0	1	2	3	0	0	0	1	0	0	6
s Taylor Johnson		0-1	0-0	0-0	0	0	0	0	0	0	0	0	0	3
1 Kylee Shook		0-1	0-0	0-0	0	0	0	0	0	0	1	0	0	1
3 Jazmine Jones		1-3	0-0	0-0	0	1	1	1	2	0	0	0	0	16
4 Jessica Laemmle		0-0	0-0	0-0	0	0	0	0	0	0	0	0	0	0+
3 Bionca Dunham		2-3	0-0	0-0	3	0	3	0	4	0	1	1	0	6
o Ciera Johnson		0-0	0-0	0-0	1	0	1	0	0	0	1	0	0	3
Team					1	0	1						_	
Totals FG % 1st Half: 14-38 36.8% FG % 1st Half: 2-8 25.0% FT % 1st Half: 2-2 100.0	2n		5-15 -27 37.0 -7 42.9 -12 66.7	% Gar	20 ne: 2 ne: 1	5-15	33	.9% .3% .4%	0.5	11	14	1		200 leadball abounds 1
fficials: Joseph Vaszily, Angela echnical fouls: #14/14 Miami-N ttendance: 10016	lone.	#9/8 Loui	sville-No											
core by periods	1st	2nd 3rd		Total		Point		In Paint	O T/		2nd hance	Fa		Rench
	11	14 18		59		UM	la .	22	1	2	5		3	23
			1161	63					-			- 3		6
#14/14 Miami #9/8 Louisville														

BOX SCORES



3-Ptr A FG-FGA 0-2 1-7 3-7 1-7 3-7 1-2 4-4 0-2 0-0 1-7 3-7 1-1-7 3-7 1-1-7 8-67 0-0 3-Ptr A FG-FGA 0-0 5-8 1-6 0-1 1-2 0-1	0-0 1-2 5-7 1-2 5-6 0-0 1-2 13-19 % Gar % Gar	Off 1 0 0 0 3 0 3 1 8 ne: 3 ne: 1	3-65 9-24 3-19 sound Def 6 3 5	Tot 2 3 1 4 6 0 6 1 23 50 37 68 Tot 10 5 6 2	0 2 4 5 3 2 5	TP 4 8 8 22 26 23 0 5 5 888 TP 8 8 8 19 24	0 2 5 4 1 0 1	TO 3 0 5 3 1 1 0 1 1 1 3 TO 1 1 4	1 1 0 1 0 0 1 4		Min 21 37 35 36 39 6 26 200 Deadbar 83,1 Min 26 21 36 34 34
0-2 1-7 3-7 1-2 4-4 0-2 0-0 i 9-24 4-32 43.8' 5-12 41.7' 1-14 78.5' CC 3-Ptr A FG-FGA 0-0 0-0 0-5-8 1-6 0-1 1-2	0-0 1-2 5-7 1-2 5-6 0-0 1-2 13-19 % Gar % Gar % Gar 7-7 3-4	1 0 0 0 0 3 0 3 1 8 8 ne: 3 ne: 1	1 3 1 4 3 0 3 0 15 3-65 3-24 3-19	2 3 1 4 6 0 6 1 23 50 37 68 ds Tot 10 5 6 2	0 2 4 5 3 2 5 2 5 21 .8% .4%	4 8 8 22 26 23 0 5 5 88 8 8 8 8 9 19	0 2 5 4 1 0 1 13	3 0 5 3 1 0 1 13	1 1 0 1 0 0 1 4	1 0 2 2 3 0 1 1 9 Stil 0 0 2	21 37 35 36 36 26 200 Deadban eboune 3,1 Min 26 21 36
1-7 3-7 1 1-2 4-4 0-2 0-0 i 9-24 4-32 43.8° 4-32 41.7° 1-1-14 78.6° CC 3-Ptr A FG-FGA 0-0 0-0 5-8 1-6 0-1 1-2	1-2 5-7 1-2 5-6 0-0 1-2 13-19 % Gar % Gar FT-FTA 2-2 0-0 0-0 7-7 3-4	0 0 0 0 3 0 3 1 8 ne: 3 ne: 1 Reb	3 1 4 3 0 3 0 15 3-65 9-24 3-19	3 1 4 6 0 6 1 23 50 37 68 ds Tot 10 5 6 2	2 4 5 3 2 5 2 5 21 .8% .4%	8 22 26 23 0 5 88	2 5 4 1 0 1 13	0 5 3 1 0 1 13	1 0 1 0 0 1 4	0 2 2 3 0 1 1 9 Stil 0 0 2	37 35 36 39 6 26 200 Deadbal ebound 3,1 Min 26 21 36
3-7 1-2 4-4 0-2 0-0 i 9-24 4-32 43.8° 5-12 41.7° 1-14 78.6° CC 3-Ptr A FG-FGA 0-0 0-0 5-8 1-6 0-1 1-2	5-7 1-2 5-6 0-0 1-2 13-19 % Gar % Gar FT-FTA 2-2 0-0 0-0 7-7 3-4	0 0 3 0 3 1 8 ne: 3 ne: 1 Reb	1 4 3 0 3 0 15 3-65 3-24 3-19 bound Def	1 4 6 0 6 1 23 50 37 68 Tot 10 5 6 2	4 5 3 2 5 21 .8% .5% .4%	222 26 23 0 5 88	5 4 1 0 1 13	5 3 1 0 1 13	0 1 0 0 1 1 4	2 2 3 0 1 1 9 Stl 0 0 2	35 36 39 6 26 200 Seadba ebound 3,1 Min 26 21 36
1-2 4-4 0-2 0-0 19-24 19-24 1-14 78.65 00 3-Ptr A FG-FGA 0-0 0-0 5-8 1-6 0-1 1-2	1-2 5-6 0-0 1-2 13-19 % Gar % Gar FT-FTA 2-2 0-0 0-0 7-7 3-4	0 3 0 3 1 8 ne: 3 ne: 1	4 3 0 3 0 15 3-65 3-24 3-19 sound Def '	1 4 6 0 6 1 23 50 37 68 Tot 10 5 6 2	5 3 2 5 21 .8% .5% .4%	26 23 0 5 88 TP 8 8 19	4 1 0 1 13	3 1 0 1 13	1 0 0 1 1 4	2 3 0 1 1 9 Stl 0 0 2	36 39 6 26 200 Deadba ebound 3,1 Min 26 21 36
4-4 0-2 0-0 i 9-24 4-32 43.8' 5-12 41.7' 1-14 78.6' CC 3-Ptr A FG-FGA 0-0 0-0 5-8 1-6 0-1 1-2	5-6 0-0 1-2 13-19 % Gar % Gar FT-FTA 2-2 0-0 0-0 7-7 3-4	3 0 3 1 8 ne: 3 ne: 1 Reb Off 4 2 1	3 0 3 0 15 3-65 3-24 3-19 sound Def ' 6 3 5 2	6 0 6 1 23 50 37 68 Tot 10 5 6 2	3 2 5 21 .8% .5% .4%	23 0 5 88 TP 8 8 19	1 0 1 13	1 0 1 13	0 0 1 4	3 0 1 9 E R	39 6 26 200 Deadba ebound 3,1 Min 26 21 36
0-2 0-0 i 9-24 4-32 43.8'5-12 41.7'5 1-14 78.6' CC 3-Ptr A FG-FGA 0-0 0-0 5-8 1-6 0-1 1-2	0-0 1-2 13-19 % Gar % Gar 7-7 3-4	0 3 1 8 ne: 3 ne: 9 ne: 1	0 3 0 15 3-65 3-24 3-19 sound	0 6 1 23 50 37 68 ds Tot 10 5 6 2	2 5 21 .8% .5% .4% PF 3 2 1	0 5 88 TP 8 8 19	0 1 13	0 1 13	0 1 4 8 8 8 8 0 2 0	0 1 9 8 Stl 0 0 2	6 26 200 Deadba ebound 3,1 Min 26 21 36
0-0 9-24 4-32 43.8' 5-12 41.7' 1-14 78.6' CC 3-Ptr A FG-FGA 0-0 0-0 5-8 1-6 0-1 1-2	1-2 13-19 6 Gar 6 Gar 7-7 3-4	3 1 8 ne: 3 ne: 1 Reb Off 4 2 1 0	3 0 15 3-65 3-24 3-19 ound Def 3 5	6 1 23 50 37 68 Tot 10 5 6 2	5 21 .8% .5% .4% PF 3 2 1	5 88 19	1 13	1 13 TO 1 1 4	1 4 8 8 8 8 0 2 0	1 9 E R Stil 0 0 2	26 200 Deadba abound 3,1 Min 26 21 36
3-Ptr A FG-FGA 0-0 5-8 1-6 0-1 1-2	13-19 % Gar % Gar % Gar 7-7 3-4	1 8 ne: 3 ne: 9 ne: 1 Reb 0 ff 4 2 1 0	0 15 3-65 3-24 3-19 ound Def 6 3 5	1 23 50 37 68 ds Tot 10 5 6 2	21 .8% .5% .4% PF 3 2	TP 8 8 19	13 A 1 2 4	13 TO 1 1 4	4 Blk 0 2 0	9 E R Stil 0 0 2	200 Deadba ebound 3,1 Min 26 21 36
3-Ptr A FG-FGA 0-0 0-0 5-8 1-6 0-1 1-2	% Gar % Gar % Gar 7-7 3-4	Reb Off 4 2 1	3-65 9-24 3-19 sound Def 6 3 5	50 37 68 ds Tot 10 5 6	.8% .5% .4%	TP 8 8	A 1 2 4	TO 1 1 4	Blk 0 2	Stl 0 0 2	Min 26 21 36
3-Ptr A FG-FGA 0-0 0-0 5-8 1-6 0-1 1-2	% Gar % Gar % Gar 7-7 3-4	ne: 3 ne: 9 ne: 1 Reb Off 4 2 1 0	3-65 9-24 3-19 sound Def 6 3 5	50 37 68 ds Tot 10 5 6	.8% .5% .4%	TP 8 8	A 1 2 4	TO 1 1 4	Blk 0 2	Stl 0 0 2	Min 26 21
5-12 41.75 11-14 78.65 CC 3-Ptr A FG-FGA 0-0 0-0 5-8 1-6 0-1 1-2	% Gar % Gar FT-FTA 2-2 0-0 0-0 7-7 3-4	Reb Off 4 2 1	0-24 3-19 00und Def 6 3 5	37 68 ds Tot 10 5 6 2	.5% .4% PF 3 2	8 8 19	1 2 4	1 4	0 2 0	Stl 0 0 2	Min 26 21 36
0-0 0-0 5-8 1-6 0-1 1-2	2-2 0-0 0-0 7-7 3-4	Off 4 2 1	6 3 5	Tot 10 5 6 2	3 2 1	8 8 19	1 2 4	1 4	0 2 0	0 0 2	26 21 36
0-0 0-0 5-8 1-6 0-1 1-2	2-2 0-0 0-0 7-7 3-4	4 2 1 0	6 3 5 2	10 5 6 2	3 2 1	8 8 19	1 2 4	1 4	0 2 0	0 0 2	26 21 36
0-0 5-8 1-6 0-1 1-2	0-0 0-0 7-7 3-4	1 0	5 2	5 6 2	2	8 19	2	1	2	0	21
5-8 1-6 0-1 1-2	0-0 7-7 3-4	1 0	5	6	1	19	4	4	0	2	36
1-6 0-1 1-2	7-7 3-4	0	2	2							
0-1 1-2	3-4										
1-2			3	6	3	17	2	3	0	1	24
		0	1	1	1	17	2	2	0	1	27
	0-0	1	0	1	2	1/	0	1	0	0	- 27
1-2	0-0	0	1	1	0	3	0	0	0	0	8
0-0	0-0	2	2	4	0	0	0	1	0	1	5
0-0	0-0	1	3	4	3	4	0	0	0	0	14
	-	4	1	5	-	-	_	_		_	
8-20	16-17	18	27	45	17	100	18	15	2	5	200
5-7 71.49 3-13 100. na Jones	% Gan .0 Gan	ne: 8 ne: 1	3-20	40	.0%						Deadba eboun 1
					In			2nd			
				5	Paint 22			hance			Bench
	5-7 71.4 ¹ 3-13 100. a Jones Miami-Keya d 4th 1 7 27	5-7 71.4% Gar 3-13 100.0 Gar ia Jones Miami-Keyanna Han d 4th Total 7 27 88	5-7 71.4% Game: 8 3-13 100.0 Game: 1 ia Jones Miami-Keyanna Harris.	5-7 71.4% Game: 8-20 3-13 100.0 Game: 16-17 ia Jones Miami-Keyanna Harris.	5-7 71.4% Game: 8-20 40 3-13 100.0 Game: 16-17 94 ia Jones Miami-Keyanna Harris.	5-7 71.4% Game: 8-20 40.0% 3-13 100.0 Game: 16-17 94.1% ia Jones Miami-Keyanna Harris. d 4th Total Points Paint Points Paint Points Points	5-7 71.4% Game: 8-20 40.0% 3-13 100.0 Game: 16-17 94.1% a Jones Miami-Keyanna Harris. d 4th Total Points Paint 17 7 27 88 NC 22 21 22 23 24 25 22 22 24 24 25 25	5-7 71.4% Game: 8-20 40.0% al Jones Miami-Keyanna Harris. d 4th Total Points Paint T/O C 7 2.7 88 Points Paint T/O C NC 22 21	5-7 71.4% Game: 8-20 40.0% 3-13 100.0 Game: 16-17 94.1% Ia Jones Miami-Keyanna Harris. 4 4th Total Points Paint 170 Charce 7 27 88 NC 22 21	5-7 71.4% Game: 8-20 40.0% 3-13 10.00 Game: 16-17 94.1% 3-lones Maimi-Keyanna Harris. 3 4th Total Points Paint 10 Choca Bro 7 127 488 NC 22 21 9	5-7 71.4% Game: 8-20 40.0% R 3-13 100.0 Game: 16-17 94.1% B Jones Mami-Keyanna Harris. 4 4th Total Rolls Bottle Sent 170 Chose Brak. RC 2 21 9

PF TF 3 3 3 4 21 1 4 4 6 4 4 4 5 3 2 2 2 0 0 0 0	3 1 3 3 3 2 1 0 6 4 2 6 5 3 2 4 1 10 3 0 2 2 0 1	Blk Stl 2 1 0 2 2 1 0 3 0 2 1 2 0 3 0 0 0 0	Min 21 34 34 25 37 24 17
3 8 4 21 1 4 4 6 4 4 5 3 2 2	3 1 3 3 3 2 1 0 6 4 2 6 5 3 2 4 1 10 3 0 2 2 0 1	2 1 0 2 2 1 0 3 0 2 1 2 0 3 0 0	21 34 34 25 37 24 17
3 8 4 21 1 4 4 6 4 4 5 3 2 2	3 1 3 3 3 2 1 0 6 4 2 6 5 3 2 4 1 10 3 0 2 2 0 1	2 1 0 2 2 1 0 3 0 2 1 2 0 3 0 0	21 34 34 25 37 24 17
3 8 4 21 1 4 4 6 4 4 5 3 2 2 0 0	3 3 2 1 0 6 4 2 6 5 3 2 4 1 10 3 0 2 2 0 1	0 2 2 1 0 3 0 2 1 2 0 3 0 0	34 34 25 37 24 17
4 21 1 4 4 6 4 4 5 3 2 2 0 0	1 0 6 4 2 6 5 3 2 4 1 10 3 0 2 2 0 1 0 0 0	2 1 0 3 0 2 1 2 0 3 0 0	34 25 37 24 17
1 4 4 4 5 3 2 2 0 0	4 2 6 5 3 2 4 1 10 3 0 2 2 0 1 0 0 0	0 3 0 2 1 2 0 3 0 0	25 37 24 17
4 6 4 4 5 3 2 2 0 0	3 2 1 1 10 3 0 2 2 0 1 0 0 0	0 2 1 2 0 3 0 0	37 24 17
4 4 5 3 2 2 0 0	1 10 3 0 2 2 0 1 0 0 0	1 2 0 3 0 0	24
5 3 2 2 0 0	0 2 0 1 0 0	0 3	17
0 0	0 1	0 0	
0 0	0 0		
			7
26 51		0 0	1
20 51		5 14	200
	1 10 34	5 14	200
.7%			1
PF TF	A TO	Blk Sti	Min
		2 0	19
1 15	1 6	0 0	28
1 15	3 6	0 2	35
		0 1	14
			31
			17
			5
			7
			18
			8
4 2		1 5	18
			200
	PF TI 5 (1 15 1 15 2 4 1 9 0 (0 0 1 1 10 1 2 4 4 2	PF TP A TO 1 5 0 0 1 1 1 15 1 6 6 1 1 15 3 6 6 2 4 0 3 3 6 0 0 2 0 0 0 0 0 1 1 1 1 0 0 1 1 1 1 1 2 0 1 1 1 1	PF TP A TO BIK Stl F5 10 1 1 2 0 1 1 15 3 6 0 0 2 2 4 4 0 3 2 1 0 0 0 1 0 2 3 0 0 0 1 0 0 1 1 1 1 0 0 0 1 1 1 1 0 0 0 1 1 1 0 1 1 2 2 0 3 1 5 4 2 0 3 1 5

#16/16 Miami vs Wake														
02/02/17 7:00 p.m. at	Win	ston-S	alem, N	.c. (LJV	/M C	olise	eum	,						
#16/16 Miami 79 • 17	-5, 6	-4 ACC												
		Total	3-Ptr			ound								
Player		FG-FGA	FG-FGA	FT-FTA	Off I	Def 1	Tot	PF	TP	Α	TO	Blk	Stl	Min
Kevanna Harris	f	5-12	0-2	0-0	2	1	3	1	10	1	1	0	2	24
Kevona Haves	f	1-2	0-0	1-4	3	0	3	4	3	1	1	0	3	18
Erykah Davenport	f	4-6	0-0	0-2	2	2	4	3	8	0	0	2	2	13
3 Jessica Thomas	a	8-20	4-9	0-0	0	2	2	1	20	4	3	0	4	33
3 Adrienne Motley	9	5-13	1-6	5-6	2	3	5	1	16	- 5	2	0	- 1	29
1 Laura Cornelius		3-9	2-6	0-0	1	3	4	1	8	5	1	0	3	25
4 Shaneese Bailey		2-5	0-1	1-2	0	0	0	3	5	0	1	0	- 1	15
s Nigia Greene		0-0	0-0	0-0	0	0	0	0	0	0	0	0	0	2
2 Sarah Mortensen		1-1	1-1	0-0	0	1	1	1	3	1	0	0	0	6
s Neydja Petithomme		0-0	0-0	0-0	0	1	1	0	0	0	0	0	0	0+
1 Emese Hof		2-2	0-0	0-0	2	7	9	3	4	0	3	1	2	22
2 Zada Williams		0-0	0-0	0-0	0	1	1	0	0	0	0	1	0	2
s Khaila Prather		1-3	0-0	0-0	4	î	ŝ	0	2	0	1	Ô	1	9
Serena-Lynn Geldof		0-0	0-0	0-0	0	0	0	0	0	0	0	0	0	2
Team			0.0	0.0	0	ő	ŏ		-	-	-		-	~
Totals		32-73	8-25											
FG % 1st Half: 11-37 29.79 FG % 1st Half: 4-13 30.89 FT % 1st Half: 5-10 50.09	% 2nd	d half: 2 d half: 4 d half:	1-36 58.	3% Gan 3% Gan	16 ne: 3 ne: 8 ne: 7	2-73 3-25		0%	79	17	13	4		
FG % 1st Half: 11-37 29.79 FG % 1st Half: 4-13 30.89 FT % 1st Half: 5-10 50.09	% 2nd	half: 2 d half: 4 d half: 4	1-36 58. -12 33. 2-4 50.	3% Gan 3% Gan	ne: 3 ne: 8 ne: 7	2-73 3-25 7-14	43.1 32.0 50.0	8% 0%	79	17	13	4		Deadbal
FG % 1st Half: 11-37 29.7% FG % 1st Half: 4-13 30.8% FT % 1st Half: 5-10 50.0% Wake Forest 56 • 13-9	% 2nd	half: 2 half: 4 half: 4 half: ACC Total	1-36 58. -12 33. 2-4 50.	3% Gan 3% Gan 0% Gan	ne: 3 ne: 8 ne: 7	2-73 3-25 7-14	43.1 32.0 50.0	8% 0% 0%					R	Peadbal ebound 4,1
FG % 1st Half: 11-37 29.78 3FG % 1st Half: 4-13 30.88 FT % 1st Half: 5-10 50.09 Wake Forest 56 • 13-9	% 2nd % 2nd), 4-5	half: 2 half: 4 half: 4 half: ACC Total	1-36 58. -12 33. 2-4 50. 3-Ptr FG-FGA	3% Gan 3% Gan 0% Gan	ne: 3 ne: 8 ne: 7	2-73 3-25 7-14 sound	43.1 32.6 50.6 ds	8% 0% 0%	TP	A	то	Blk	Sti	Deadbal ebound 4,1
FG % 1st Half: 11-37 29.78 FG % 1st Half: 4-13 30.89 FT % 1st Half: 5-10 50.09 Wake Forest 56 • 13-9 Player Milan Quinn	% 2nd % 2nd), 4-5	half: 2 half: 4 half: 4 ACC Total FG-FGA	1-36 58. -12 33. 2-4 50. 3-Ptr FG-FGA 0-0	3% Gan 3% Gan 0% Gan	Reb	2-73 3-25 7-14 sound Def	43.1 32.1 50.1 ds Tot	8% 0% 0%	TP 5	A 1	TO 3	Blk 2	Stl 3	Min 32
FG % 1st Half: 11-37 29.79 FG % 1st Half: 4-13 30.89 FT % 1st Half: 5-10 50.09 Wake Forest 56 • 13-9 Player 22 Milan Quinn 11 Elisa Penna	% 2nd % 2nd % 4-5	half: 2 half: 4 half: 4 half: 4 Total FG-FG/I 2-7 1-8	1-36 58. -12 33. 2-4 50. 3-Ptr FG-FGA 0-0 1-5	3% Gan 3% Gan 0% Gan FT-FTA 1-2 0-0	Reb Off I	2-73 3-25 7-14 sound Def 4 2	43.1 32.0 50.0 ds Tot 7	8% 0% 0% PF 3 5	TP 5	A 1 3	TO 3 5	Blk 2 0	Sti 3	Min 32 24
FG % 1st Half: 11-37 29.79 3FG % 1st Half: 4-13 30.88 FT % 1st Half: 5-10 50.09 Wake Forest 56 • 13-9 ## Player Disappens Hisa Penna Hisa Penna Hisa Penna Disappens Amber Campbell	% 2nd % 2nd), 4-5 r r	half: 2 half: 4 half: 4 half: 4 Total FG-FGA 2-7 1-8 1-6	1-36 58. -12 33. 2-4 50. 3-Ptr FG-FGA 0-0 1-5 0-0	3% Gan 3% Gan 0% Gan FT-FTA 1-2 0-0 2-2	Reb Off I	2-73 3-25 7-14 sound Def 1 4 2	43.1 32.1 50.1 ds Tot 7 3	8% 0% 0% PF 3 5	TP 5 3 4	A 1 3 3	TO 3 5 8	Blk 2 0	Stl 3 0 1	Min 32 24 25
F6 % 1st Half: 11-37 29.79 F6 % 1st Half: 4-13 30.89 F7 % 1st Half: 4-5-10 50.09 Wake Forest 56 • 13-9 Player 2 Milan Quinn 1 Elisa Penna 2 Amber Campbell 4 Alex Sharp	% 2nd % 2nd % 2nd f f f	ACC Total FG-FGA 2-7 1-8 1-6 4-12	3-Ptr FG-FGA 0-0 1-5 0-1	FT-FTA 1-2 0-0 2-2 0-0	Reb Off I 3 1 0 4	2-73 3-25 7-14 sound Def 4 2 2	43.1 32.1 50.1 ds Tot 7 3 2	8% 0% 0% 5 1	TP 5 3 4 8	A 1 3 3 1	TO 3 5 8 6	2 0 0	Stl 3 0 1 0	Min 32 24 25 40
F6 % 1st Half: 11-37 29.79 F6 % 1st Half: 4-13 30.89 F7 % 1st Half: 5-10 50.09 Wake Forest 56 • 13-9 Player Milan Quinn Milan Quinn Amber Campbell Alex Sharp S Arriel Stephenson	% 2nd % 2nd), 4-5 r r	i half: 2 i half: 4 i half: 4 i half: 4 i half: 4 i half: 4 Total FG-FGA 2-7 1-8 1-6 4-12 8-16	3-Ptr FG-FGA 0-0 1-5 0-0 0-1 2-4	FT-FTA 1-2 0-0 2-2 0-0 6-6	Reb Off I 3 1 0 4	2-73 3-25 7-14 sound Def 2 2 7	43.1 32.6 50.6 1s Tot 7 3 2 11	8% 0% 0% 5 1 1 3	TP 5 3 4 8 24	A 1 3 3 1 4	TO 3 5 8 6 3	Blk 2 0 0 0	Stl 3 0 1 0 1	Min 32 24 25 40 38
FG % 1st Helf: 11-37 29.79 FG % 1st Helf: 4-13 30.89 FF % 1st Helf: 5-10 50.09 Wake Forest 56 • 13-9 ** Player 12 Milan Quinn 14 Elisa Penna 12 Amber Campbell 14 Alex Sharp 15 Ariel Stephenson 15 Clarisse Berranger	% 2nd % 2nd % 2nd f f f	i half: 2 d half: 4 d half: 4 f half: 4 FG-FGA 2-7 1-8 1-6 4-12 8-16 0-0	3-Ptr FG-FGA 0-0 1-5 0-1	FT-FTA 1-2 0-0 2-2 0-0	Reb Off I 3 1 0 4	2-73 3-25 7-14 sound Def 4 2 2	43.1 32.1 50.1 ds Tot 7 3 2	8% 0% 0% 5 1	TP 5 3 4 8	A 1 3 3 1	TO 3 5 8 6	2 0 0	Stl 3 0 1 0	Min 32 24 25 40
FG % 1st Helf: 11-37 29.79 FG % 1st Helf: 4-13 30.8* FF % 1st Helf: 5-10 50.0* Wake Forest 56 • 13-9 *** Player 22 Milan Ouinn 11 Elisa Penna 12 Amber Campbell 4 Alex Sharp 5 Ariel Stephenson 15 Clarisse Berranger 5 Kortni Simmons	% 2nd % 2nd % 2nd f f f	i half: 2 i half: 4 i half: 4 i half: 4 i half: 4 i half: 4 Total FG-FGA 2-7 1-8 1-6 4-12 8-16	3-Ptr FG-FGA 0-0 1-5 0-0 0-1 2-4 0-0	FT-FTA 1-2 0-0 2-2 0-0 6-6 0-0	Reb Off I 3 1 0 4 0	2-73 8-25 7-14 sound Def 2 2 7 2	43.1 32.6 50.6 Is Tot 7 3 2 11 2	PF 3 5 1 1 3 0	TP 5 3 4 8 24 0 3	1 3 3 1 4 0	TO 3 5 8 6 3 0	Blk 2 0 0 0 1	Stl 3 0 1 0 1 0 0	Min 32 24 25 40 38 3
F6 % 1st Half: 11-37 29.79 F6 % 1st Half: 4-13 30.89 F7 % 1st Half: 5-10 50.09 Wake Forest 56 • 13-9 12 Milan Quinn 12 Elisa Penna 12 Amber Campbell 14 Alex Sharp 15 Ariel Stephenson 15 Clarisse Berranger 15 Kortni Simmons 12 Trya Whitehead	% 2nd % 2nd % 2nd f f f	half: 2 half: 4 half:	3-Ptr FG-FGA 0-0 1-5 0-0 1-5 0-0 0-1 2-4 0-0 0-0	5% Gan 3% Gan 0% Gan 0% Gan 1-2 0-0 2-2 0-0 6-6 0-0 1-4	Reb Off I 0 4 0 1	2-73 8-25 7-14 sound Def 2 2 7 2 1 0	43.1 32.6 50.6 Is Tot 7 3 2 11 2	PF 3 5 1 1 3 0 0	TP 5 3 4 8 24 0	A 1 3 3 1 4 0 1	TO 3 5 8 6 3 0	Blk 2 0 0 0 1 0 0 0	Sti 3 0 1 0 1 0 1	Min 32 24 25 40 38 3
FG % 1a Half: 11-37 29.79 FG % 1a Half: 14-13 20.87 FG % 1a Half: 4-13 20.87 FG % 1a Half: 4-13 20.87 Wake Forest 56 • 13-9 ### Player ### Play	% 2nd % 2nd % 2nd f f f	half: 2 half: 4 half:	3-Ptr FG-FGA 0-0 1-5 0-0 0-1 2-4 0-0 0-0 0-0	FT-FTA 1-2 0-0 2-2 0-0 6-6 0-0 1-4 0-0	Reb Off I 3 1 0 4 0 0 1	2-73 3-25 7-14 sound Def 4 2 2 7 2 1 0	43.1 32.6 50.6 1s Tot 7 3 2 11 2 1 1	PF 3 5 1 1 3 0 0 1	TP 5 3 4 8 24 0 3 8	A 1 3 3 1 4 0 1	TO 3 5 8 6 3 0 1 2	Blk 2 0 0 0 1 0 0 0 0 0	Stil 3 0 1 1 0 1 2	Min 32 24 25 40 38 3 11
F6 % 1st Half: 11-37 29.79 F6 % 1st Half: 4-13 30.89 F7 % 1st Half: 5-10 50.09 Wake Forest 56 • 13-9 12 Milan Quinn 12 Elisa Penna 12 Amber Campbell 14 Alex Sharp 15 Ariel Stephenson 15 Clarisse Berranger 15 Kortni Simmons 12 Trya Whitehead	% 2nd % 2nd % 2nd f f f	Half: 2 Half: 4 Half:	3-Ptr FG-FGA 0-0 1-5 0-0 0	FT-FTA 1-2 0-0 2-2 0-0 6-6 0-0 1-4 0-0	Reb Off I 3 1 0 4 0 0 1 1 1	2-73 3-25 7-14 sound Def - 4 2 2 7 2 1 0 3 3 4	43.8 32.1 50.1 ds Tot 7 3 2 11 2 1 1 4 4 4 8	PF 3 5 1 1 3 0 0 1	TP 5 3 4 8 24 0 3 8 1	A 1 3 3 1 4 0 1	TO 3 5 8 6 3 0 1 2	Blk 2 0 0 0 1 0 0 0 0 0	Stil 3 0 1 1 0 1 2	Min 32 24 25 40 38 3 11 19 8
10% at tels* 1.1-27 20.7 10% is tels* 1.1-37 20.7 10% is tels* 1-31 30.88 17 % is tels* 5-10 50.01 Wake Forest 56 • 13-9 12 Milan Quinn 12 Elisa Penna 12 Amber Campbell 14 Alex Shapenson 15 Clark Shapenson 15 Clark Shapenson 15 Clark Shapenson 16 Clark Shapenson 17 Whitehead 1 Ona Udoh Team	% 2nd % 2nd % 4-5	ACC Total FG-FG0 2-7 1-8 1-6 4-12 8-16 0-0 1-2 4-5 0-0 21-56	3-Ptr FG-FGA 0-0 1-5 0-0 0-1 2-4 0-0 0-0 0-0 0-0 3-10	FT-FTA 1-2 0-0 2-2 0-0 6-6 0-0 1-2 11-16	Reb Off I 3 1 0 4 0 0 1 1 1 1 1 1	2-73 3-25 7-14 sound Def	43.1 32.1 50.1 ds Tot 7 3 2 11 1 2 1 1 4 4 8 8	PF 3 5 1 1 3 0 0 1 5 5 1 1 5 1 5 1 1 5 1 5 1 1 5 1 5	TP 5 3 4 8 24 0 3 8 1	A 1 3 3 1 4 0 1 0 0	TO 3 5 8 6 3 0 1 2	Blk 2 0 0 0 1 0 0 0 0 0 0	Stil 3 0 1 0 1 1 0 1 2 0 8	Min 32 24 25 40 38 3 11 19 8
10% is takef 1-1-37 2-37. 10% is takef 1-1-37 2-37. 17% is takef 1-13 30.84 17% is takef 1-13 30.84 17% is takef 1-13 50.04 18wake Forest 56 • 13-9 12 Milan Quinn 12 Milan Quinn 13 Elisa Penna 14 Alex Sharp 15 Ariel Stephenson 16 Clarisse Berranger 15 Kortni Simmons 12 Tyra Whitehead 16 Milan 17 Totals 17 Totals 17 (% is takef 1-0-30 33.37 17 % is takef 1-0-30 33.77 18 1 1 1 1 1 1 1 1 1 1 1 1 1 1 1 1 1 1	% 2nd % 2nd f r g g g g	i half: 2 d half: 4 d half: 1	3-Ptr FG-FGA 0-0 1-5 0-0 0-1 2-4 0-0 0-0 0-0 3-10	FT-FTA 1-2 0-0 2-2 0-0 6-6 0-0 1-2 11-16 Garas G	Reb Off I 3 1 1 0 0 1 1 1 1 1 1 1 1 1 1 1 1 1 1 1	2-73 3-25 7-14 sound Def	43.1 32.1 50.1 ds Tot 7 3 2 11 2 1 1 4 4 4 8 43	PF 3 5 1 1 3 0 0 1 5 5 5 % 0 0 %	TP 5 3 4 8 24 0 3 8 1	A 1 3 3 1 4 0 1 0 0	TO 3 5 8 6 3 0 1 2	Blk 2 0 0 0 1 0 0 0 0 0 0	Stil 3 0 1 1 0 1 1 2 0 0 8	Min 32 24 25 40 38 3 11 19 8 200 Deadbal
10% is takef 1-1-37 2-37. 10% is takef 1-1-37 2-37. 17% is takef 1-13 30.84 17% is takef 1-13 30.84 17% is takef 1-13 50.04 18wake Forest 56 • 13-9 12 Milan Quinn 12 Milan Quinn 13 Elisa Penna 14 Alex Sharp 15 Ariel Stephenson 16 Clarisse Berranger 15 Kortni Simmons 12 Tyra Whitehead 16 Milan 17 Totals 17 Totals 17 (% is takef 1-0-30 33.37 17 % is takef 1-0-30 33.77 18 1 1 1 1 1 1 1 1 1 1 1 1 1 1 1 1 1 1	% 2nd % 2nd % 2nd r r g g	i half: 2 d half: 4 d half: 1	3-Ptr FG-FGA 0-0 1-5 0-0 0-1 2-4 0-0 0-0 0-0 0-0 3-10	FT-FTA 1-2 0-0 2-2 0-0 6-6 0-0 1-2 11-16 Garas G	Reb Off 1 0 0 1 1 1 15	2-73 3-25 7-14 sound Def	43.1 32.1 50.1 ds Tot 7 3 2 11 2 1 1 4 4 4 8 43	PF 3 5 1 1 3 0 0 1 5 5 5 % 0 0 %	TP 5 3 4 8 24 0 3 8 1	A 1 3 3 1 4 0 1 0 0	TO 3 5 8 6 3 0 1 2	Blk 2 0 0 0 1 0 0 0 0 0 0	Stil 3 0 1 1 0 1 1 2 0 0 8	Min 32 24 25 40 38 3 11 19 8
10% 11416f 11-37 29.7 10% 11416f 1-31 30.8 17 % 11416f 5-10 50.0 Make Forest 56 • 13-9 12 Milan Quinn 12 Milan Quinn 13 Elisa Penanpbell 24 Armber Campbell 25 Arriel Stephenson 55 Calraise Berranger 15 Kortni Simmons 12 Tyra Whitehead 15 Tyra Whitehead 16 Whitehead 17 Totals 17 Whitehead 18 Whitehead 19 Whitehead	% 2nd % 2nd % 2nd % 2nd % 2nd % 2nd % 2nd % 2nd	half: 2 d half: 4 d half: 4 d half: 4 d half: 4 d half: 4 e half: 4 d half:	1-36 5812 33. 2-4 50. 3-Ptr FG-FGA 0-0 1-5 0-0 0-1 2-4 0-0 0-0 0-0 0-0 1-5 0-0 0-0 0-0 3-10	FT-FTA 1-2 0-0 2-2 0-0 6-6 0-0 1-2 11-16 Garas G	Reb Off I 3 1 1 0 0 1 1 1 1 1 1 1 1 1 1 1 1 1 1 1	2-73 3-25 7-14 sound Def	43.1 32.1 50.1 ds Tot 7 3 2 11 2 1 1 4 4 4 8 43	PF 3 5 1 1 3 0 0 1 5 5 5 % 0 0 %	TP 5 3 4 8 24 0 3 8 1	A 1 3 3 1 4 0 1 0 0	TO 3 5 8 6 3 0 1 2	Blk 2 0 0 0 1 0 0 0 0 0 0	Stil 3 0 1 1 0 1 1 2 0 0 8	Min 32 24 25 40 38 3 11 19 8 200 Deadbal
FG % 1x Heft 11-37 29.7 FT % 1x Heft 1-13 20.8 FT % 1x Heft 5-10 50.0 FT % 1x Heft 5-10 50.0 ***Zee F	66 2nd 67 2nd 68 2nd 68 2nd 68 2nd 68 2nd 68 2nd 68 2nd 68 2nd	half: 2 half: 4 half:	1-36 S812 33. 2-4 50. 3-Ptr FG-FGA 0-0 1-5 0-0 0-1 2-4 0-0 0-0 0-0 0-0 3-10 1-26 42. 1-3 33. 3-10 1-26 42. 1-3 33.	FT-FTA 1-2 0-0 2-2 0-0 6-6 0-0 1-4 0-0 1-2 11-16 3% Gan 3%	Reb Off I 3 1 1 0 0 1 1 1 1 1 1 1 1 1 1 1 1 1 1 1	2-73 3-25 7-14 sound Def	43.1 32.1 50.1 ds Tot 7 3 2 11 2 1 1 4 4 4 8 43	PF 3 5 1 1 3 0 0 1 5 5 5 % 0 0 %	TP 5 3 4 8 24 0 3 8 1	A 1 3 3 1 4 0 1 0 0	TO 3 5 8 6 3 0 1 2	Blk 2 0 0 0 1 0 0 0 0 0 0	Stil 3 0 1 1 0 1 1 2 0 0 8	Min 32 24 25 40 38 3 11 19 8 200 Deadbal
FG % 1st tell* 11-37 28.7 FG % 1st tell* 1-3 20.8* FF % 1st tell* 1-3 20.8* FF % 1st tell* 5-10 50.0* Wake Forest 56 • 13-9 Player Pl	66 2nd 67 2nd 68 2nd 68 2nd 68 2nd 68 2nd 68 2nd 68 2nd 68 2nd	half: 2 half: 4 half:	1-36 S812 33. 2-4 50. 3-Ptr FG-FGA 0-0 1-5 0-0 0-1 2-4 0-0 0-0 0-0 0-0 3-10 1-26 42. 1-3 33. 3-10 1-26 42. 1-3 33.	FT-FTA 1-2 0-0 2-2 0-0 6-6 0-0 1-4 0-0 1-2 11-16 3% Gan 3%	Reb Off I 3 1 1 0 0 1 1 1 1 1 1 1 1 1 1 1 1 1 1 1	2-73 3-25 7-14 sound Def	43.1 32.1 50.1 ds Tot 7 3 2 11 2 1 1 4 4 4 8 43	PF 3 5 1 1 3 0 0 1 5 5 5 % 0 0 %	TP 5 3 4 8 24 0 3 8 1	A 1 3 3 1 4 0 1 0 0	TO 3 5 8 6 3 0 1 2	Blk 2 0 0 0 1 0 0 0 0 0 0	Stil 3 0 1 1 0 1 1 2 0 0 8	Min 32 24 25 40 38 3 11 19 8 200 0eadba
FG % 1at helf: 11-37 207. FG % 1at helf: 1-31 30.88 FF % 1at helf: 5-10 50.07 Awake Forest 56 • 13-9 Player Player Milan Quinn Amber Campbell A Alex Sharp Ariel Stephenson G Clarisse Berranger Totals On Udoh Team Totals Totals Totals FF % 1at helf: 10-30 33-7 FF % 1at helf	% 2nd	half: 2 half: 4 half: 4 half: 4 half: 4 half: 4 half: 4 1-6 4-12 8-16 0-0 1-2 4-5 0-0 21-56 d half: 1 half: 1 half: 1 half: 1 half: 4	3-Ptr FG-FGA 0-0 1-5 0-0 0-1 2-4 0-0 0-0 0-0 0-0 0-0 0-0 0-0 0-0 0-0 0	3% Gan 3% Gan 0% Gan 1-2 0-0 2-2 0-0 6-6 0-0 1-4 0-0 1-2 11-16 3% Gan 3% Gan 3% Gan	Reb Off I 3 1 1 0 0 1 1 1 1 1 1 1 1 1 1 1 1 1 1 1	2-73 3-25 7-14 sound Def	43.1 32.1 50.1 ds Tot 7 3 2 11 2 1 1 4 4 4 8 43	8% 0% 0% 0% 5 1 1 3 0 0 1 5 1 1 5 1 9 8%	TP 5 3 4 8 8 24 0 3 8 1 56	A 1 3 3 1 4 0 1 0 0 0	TO 3 5 8 6 3 0 1 2 1	Blk 2 0 0 0 1 1 0 0 0 0 0 3	Stil 3 0 1 1 0 0 1 1 2 0 0 8	Min 32 24 25 40 38 3 11 19 8 200 Deadbal
Fig. 2	66 2nd 67 2nd 68 2nd 68 2nd 68 2nd 68 2nd 68 2nd 68 2nd 68 2nd	half: 2 half: 4 half:	3-Ptr FG-FGA 0-0 1-5 0-0 0-0 0-0 0-0 3-10 1-2-6 42: -3 33: on Feck rest-None	FT-FTA 1-2 0-0 2-2 0-0 6-6 0-0 1-4 0-0 1-2 11-16 3% Gan 3%	Reb Off 1 0 0 1 1 1 1 1 1 1 1 1 1 1 1 1 1 1 1 1	2-73 3-25 7-14 sound Def	43.1 32.1 50.1 7 3 2 11 2 1 1 4 4 8 8 37.1 30.1 68.1	PF 3 5 1 1 3 0 0 1 5 5 5 % 0 0 %	TP 5 3 4 8 24 0 3 8 1	A 1 3 3 3 1 4 0 1 0 0 0	TO 3 5 8 6 3 0 1 2	Blk 2 0 0 0 1 0 0 0 0 3	Stil 3 0 1 1 0 1 1 2 0 0 8 8 IF R	Min 32 24 25 40 38 3 11 19 8 200 Deadbal

02/06/17 7:00 pm at t														
#16/16 Miami 71 • 17	-6, 6													
		Total	3-Ptr			oun								
## Player			FG-FGA						TP		TO			
o Keyanna Harris	f	0-2	0-0	0-0	0	1	1	4	0	0	2	1	0	8
20 Keyona Hayes	f	7-11	1-1	2-3	0	3	3	3	17	0	3	1	1	30
30 Erykah Davenport	c	3-6	0-0	3-5	1	4	5	4	16	0	5	0	2	23
03 Jessica Thomas	9	6-15	2-7	2-3	0									38
23 Adrienne Motley 24 Laura Cornelius	9	4-11 0-3	0-1	1-2	0	0	0	4	9	3	1	0	2	32
		1-3	0-2	4-4	1	1	2	3	6	0	1	0	0	10
Shaneese Bailey		2-2	2-2	0-0	1	1	2	0	6	0	U	0	0	6
12 Sarah Mortensen 21 Emese Hof		1-6	0-0	2-2	2	3	5	4	4	0	1	1	0	18
21 Emese nor 25 Khaila Prather		2-2	0-0	0-1	1	1	2	3	4	0	0	0	2	18
zs Knalia Pratner Team		2-2	0-0	0-1	4	3	7	- 5	4	U	U	U	- 4	9
Totals		26-61	5-13	14-20		21	31	28	71	_				
FT % 1st Half: 4-7 57.1	% 2ni % 2ni	d half: 1 d half: d half: 1	3-34 38.2 3-7 42.9 3-13 76.9	2% Gan 9% Gan	10 ne: 2 ne: 5 ne: 1	6-61 5-13	42	.6%	71	7	18	5		
3FG % 1st Half: 2-6 33.3' FT % 1st Half: 4-7 57.1' #5/5 Florida State 80	% 2ni % 2ni	half: 1: half: 1: half: 1: half: 1: half: 1: Total	3-34 38.2 3-7 42.9 3-13 76.9 1 ACC 3-Ptr	2% Gan 9% Gan 9% Gan	ne: 2 ne: 5 ne: 1	6-61 5-13 4-20	42 38 70	.6% .5% .0%					R	Deadba ebound 4
3FG % 1st Half: 2-6 33.3' FT % 1st Half: 4-7 57.1' #5/5 Florida State 80	% 2ni % 2ni • 22	half: 1: half: 1: half: 1: -2, 10- Total FG-FGA	3-34 38.2 3-7 42.9 3-13 76.9 L ACC 3-Ptr FG-FGA	2% Gar 9% Gar 9% Gar	ne: 2 ne: 5 ne: 1 Reb	6-61 5-13 4-20 iouni	42 38 70 ds	.6% .5% .0%	TP	A	то	Blk	Sti	Deadbal ebound 4
## Player 20 Shakayla Thomas	% 2ni % 2ni • 22	thalf: 1: thalf: 1: thalf: 1: -2, 10- Total FG-FGA 8-17	8-34 38.2 8-7 42.9 9-13 76.9 1 ACC 3-Ptr FG-FGA 0-0	2% Gar 9% Gar 9% Gar FT-FTA 3-9	ne: 2 ne: 5 ne: 1 Reb	6-61 5-13 4-20 iouni Def	42 38 70 ds Tot	.6% .5% .0%	TP 19	A 2	TO 2	Blk 1	Stl 0	Min 29
3FG % 1st Half: 2-6 33.3' FT % 1st Half: 4-7 57.1' #5/5 Florida State 80 *** Player 20 Shakayla Thomas 21 Ivey Slaughter	% 2ni % 2ni • 22	thalf: 1: half: 1: ha	8-34 38.2 3-7 42.9 3-13 76.9 1 ACC 3-Ptr FG-FGA 0-0 0-1	2% Gar 9% Gar 9% Gar 9% Gar 5-6	ne: 2 ne: 5 ne: 1 Reb Off 0	6-61 5-13 4-20 iouni Def	42 38 70 ds Tot 2	.6% .5% .0%	TP 19 11	A 2 0	TO 2 3	Blk 1	Stl 0	Min 29 20
## 138 Half: 2-6 33.3' FT % 1st Half: 4-7 57.1' ##5/5 Florida State 80 ## Player 20 Shakayla Thomas 21 Ivey Slaughter 10 Leticia Romero	% 2ni % 2ni • 22-	thalf: 1: thalf: 1: thalf: 1: thalf: 1: Total FG-FGA 8-17 3-5 3-5	3-34 38.2 3-7 42.9 3-13 76.9 1 ACC 3-Ptr FG-FGA 0-0 0-1 1-2	2% Gar 9% Gar 9% Gar 9% Gar 5-6 2-2	ne: 2 ne: 1 Reb Off 0 3	6-61 5-13 4-20 iouni Def 2 3 4	42 38 70 ds Tot 2 6 7	.6% .5% .0%	TP 19 11 9	A 2 0	TO 2 3 2	Blk 1 1 1 1	Stl 0 0 2	Min 29 20 24
37G % 1st Half: 2-6 33.3 FT % 1st Half: 4-7 57.1 #5/5 Florida State 80 ## Player 20 Shakayla Thomas 23 Ivey Slaughter Leticia Romero 12 Brittany Brown	% 2ni % 2ni • 22	t half: 1: d half: 1:	3-34 38.2 3-7 42.9 3-13 76.9 1 ACC 3-Ptr FG-FGA 0-0 0-1 1-2 1-4	2% Gar 9% Gar 9% Gar 9% Gar 5-6 2-2 4-6	ne: 2 ne: 5 ne: 1 Reb Off 0 3 3	6-61 5-13 4-20 iouni Def 2 3 4	42 38 70 ds Tot 2 6 7 4	.6% .5% .0% PF 2 4 4	TP 19 11 9	A 2 0 1 6	TO 2 3 2 4	Blk 1 1 1 0	Stl 0 0 2 2 2	Min 29 20 24 35
37G % 1st Half: 2-6 33.3 FT % 1st Half: 4-7 57.1 #5/5 Florida State 80 ## Player 20 Shakayla Thomas 21 Ivey Slaughter 10 Leticia Romero 12 Brittany Brown 32 Imani Wright	% 2ni % 2ni • 22-	1 half: 1: 1 half: 1: -2, 10- Total FG-FGA 8-17 3-5 3-5 4-9 3-8	3-34 38.2 3-7 42.5 3-13 76.5 I ACC 3-Ptr FG-FGA 0-0 0-1 1-2 1-4 2-3	FT-FTA 3-9 5-6 2-2 4-6 1-3	Reb Off 0 3 0 0	6-61 6-13 4-20 iouni Def 2 3 4 4 3	42 38 70 ds Tot 2 6 7 4 3	.6% .5% .0% PF 2 4 4 4	TP 19 11 9 13	A 2 0 1 6 0	TO 2 3 2 4 5	Blk 1 1 1 0 1	Stl 0 0 2 2 0	Min 29 20 24 35 35
3RG % 1st Half: 2-6 33.3* FT % 1st Half: 4-7 57.1' #5/5 Florida State 80 ## Player 20 Shakayla Thomas 22 Ivey Slaughter 10 Lettica Romero 12 Brittany Brown 12 Imani Wright 11 Maria Conde	% 2ni % 2ni • 22	1 half: 1: 1 half: 1: 1 half: 1: 7-2, 10- Total FG-FGA 8-17 3-5 3-5 4-9 3-8 0-4	3-34 38.2 3-7 42.5 3-7 42.5 13 76.5 1 ACC 3-Ptr FG-FGA 0-0 0-1 1-2 1-4 2-3 0-1	FT-FTA 3-9 5-6 2-2 4-6 1-3 0-0	ne: 2 ne: 5 ne: 1 Reb Off 0 3 3 0 0	6-61 5-13 4-20 iouni Def 2 3 4 4 3	42 38 70 ds Tot 2 6 7 4 3 1	.6% .5% .0% PF 2 4 4 1 4 3	TP 19 11 9 13 9	A 2 0 1 6 0	TO 2 3 2 4 5 0	Blk 1 1 1 0 1 0 1 0	Stl 0 0 2 2 0 2 2	Min 29 20 24 35 35 20
376 % Ist Helf: 2-6 33.3 FT % Ist Helf: 4-7 57.1 #5/5 Florida State 80 *** Player 30 Shakayla Thomas 31 Ivey Slaughter 31 Leticla Romero 42 Brittany Brown 23 Imani Wright 43 Maria Conde 55 Ama Deabeon	% 2ni % 2ni • 22	1 half: 1: 1 half: 1: -2, 10- Total FG-FGA 8-17 3-5 3-5 4-9 3-8	3-34 38.2 3-7 42.5 3-13 76.5 I ACC 3-Ptr FG-FGA 0-0 0-1 1-2 1-4 2-3	FT-FTA 3-9 5-6 2-2 4-6 1-3	Reb Off 0 3 0 0	6-61 5-13 4-20 sound Def 2 3 4 4 3 1	42 38 70 ds Tot 2 6 7 4 3	.6% .5% .0% PF 2 4 4 4	TP 19 11 9 13	A 2 0 1 6 0	TO 2 3 2 4 5	Blk 1 1 1 0 1	Stl 0 0 2 2 0	Min 29 20 24 35 35
376 % Ist Helf: 2-6 33.3 FT % Ist Helf: 4-7 57.1 #5/5 Florida State 80 *** Player 30 Shakayla Thomas 31 Ivey Slaughter 31 Leticla Romero 42 Brittany Brown 23 Imani Wright 43 Maria Conde 55 Ama Deabeon	% 2ni % 2ni • 22	1 half: 1: 1 half: 1: 1 half: 1: 7-2, 10- Total FG-FGA 8-17 3-5 3-5 4-9 3-8 0-4 0-1	3-34 38.2 3-7 42.5 3-7 42.5 13 76.5 1 ACC 3-Ptr FG-FGA 0-0 0-1 1-2 1-4 2-3 0-1 0-0	FT-FTA 3-9 5-6 2-2 4-6 1-3 0-0	Reb Off 0 3 3 0 0 0	6-61 5-13 4-20 sound Def 2 3 4 4 4 3 1 0	42 38 70 ds Tot 2 6 7 4 3 1	.6% .5% .0% PF 2 4 4 1 4 3 3	TP 19 11 9 13 9 0	A 2 0 1 6 0 1 0	TO 2 3 2 4 5 0 1	Blk 1 1 1 0 1 0	Stl 0 0 2 2 0 0 2 0 0	Min 29 20 24 35 35 20 9
976 % ist Half: 2-6 33.3 17 % ist Half: 4-7 57.1 975/5 Florida State 80 18 Player 10 Shakayla Thomas 18 Ivey Slaughter 10 Lettica Romero 12 Imani Wright 11 Maria Conde 15 Ama Deqbeon 16 Chatrice White	% 2ni % 2ni • 22	1 half: 1: 1 half: 1: 1 half: 1: 7-2, 10- Total FG-FGA 8-17 3-5 3-5 4-9 3-8 0-4 0-1	3-34 38.2 3-7 42.5 3-7 42.5 13 76.5 1 ACC 3-Ptr FG-FGA 0-0 0-1 1-2 1-4 2-3 0-1 0-0	FT-FTA 3-9 5-6 2-2 4-6 1-3 0-0	ne: 2 ne: 5 ne: 1 Reb Off 0 3 3 0 0 0 0 5 4	6-61 5-13 4-20 sound Def 2 3 4 4 3 1 0 9	42 38 70 ds Tot 2 6 7 4 3 1 0 14	PF 2 4 4 1 1 4 3 3 2 2	TP 19 11 9 13 9 0 0	A 2 0 1 6 0 1 0	TO 2 3 2 4 5 0 1 1	Blk 1 1 1 0 1 0	Stl 0 0 2 2 0 0 0 0	Min 29 20 24 35 35 20 9
376 % ist half: 2-6 33.3; #\$5/5 Florida State 80 #\$5/5 Florida State 80 ## Player Shakayla Thomas 22 Ivey Slaughter Lettica Romero Bertan Word Fow ist Half: 13-32 40.65 Troisis Half: 5-13 69.27 Troisis Half: 5-13 69.27	9% 2nm • 22- f f f g g g g 9 9% 2nm • 22- control of the cont	d half: 1:	3-34 38.2 3-7 42.9 3-7 76.9 I ACC 3-Ptr FG-FGA 0-0 0-1 1-2 1-4 2-3 0-1 0-0 1-3 5-14 2-26 46.2 0-3 0-3-23 69.6	FT-FTA 3-9 5-6 2-2 4-6 1-3 0-0 10-10 25-36 Gar	ne: 2 ne: 5 ne: 1 Reb Off 0 3 3 0 0 0 0 5 4	6-61 5-13 4-20 sound Def 2 3 4 4 3 1 0 9 1 27 5-58 5-14	42 38 70 ds Tot 2 6 7 4 3 1 0 14 5 42 43 35	PF 2 4 4 1 4 3 3 2 23 .1% .7%	TP 19 11 9 13 9 0 0	A 2 0 1 6 0 1 0 0	TO 2 3 2 4 5 0 1 1	Bik 1 1 0 1 0 1	Stl 0 0 2 2 0 0 0 6	Min 29 20 24 35 35 20 9 28 200 Deadbal
376 % ist half: 2-6 33.3 #5/5 Florida State 80 #s/55	% 2n. 22. f f f g g g g g % 2n. 2n. % 2n.	d half: 1:	3-34 38.2 3-7 42.9 -13 76.9 1 ACC 3-Ptr FG-FGA 0-0 0-1 1-2 1-4 2-3 0-1 0-0 1-3 5-14 2-26 46.2 3-3 0.0 5-23 69.6 urlock	FT-FTA 3-9 5-6 2-2 4-6 1-3 0-0 10-10 25-36 Gar	Reb Off 0 3 3 0 0 0 5 4 15	6-61 5-13 4-20 sound Def 2 3 4 4 3 1 0 9 1 27 5-58 5-14	42 38 70 ds Tot 2 6 7 4 3 1 0 14 5 42 43 35	PF 2 4 4 1 4 3 3 2 23 .1% .7%	TP 19 11 9 13 9 0 0	A 2 0 1 6 0 1 0 0 1	TO 2 3 2 4 5 0 1 1	Bik 1 1 0 1 0 1	Stl 0 0 2 2 0 0 0 6 R	Min 29 20 24 35 35 20 9 28 200 Deadbal ebound
376 % ist half: 2-6 33.3; #\$5/5 Florida State 80 #\$5/5 Florida State 80 ## Player Shakayla Thomas 22 Ivey Slaughter Lettica Romero Bertan Word Fow ist Half: 13-32 40.65 Troisis Half: 5-13 69.27 Troisis Half: 5-13 69.27	% 2n. 22. f f f g g g g g % 2n. 2n. % 2n.	d half: 1: d half: 1: d half: 1: d half: 1: -2, 10-: Total FG-FGA 8-17 3-5 3-5 4-9 3-8 0-4 0-1 4-9 25-58 d half: 1: d half: 1: d half: 1: ualani Sp #5/5 Flor	3-34 38.2 3-7 42.9 3-7 76.5 LACC 3-Ptr FG-FGA 0-0 0-1 1-2 1-4 2-3 0-1 0-0 1-3 5-14 2-26 46.2 3-2 46.2 3-3 46.2 3-3 46.2 3-4 46.2 3-5 46.2 3-5 46.2 3-6 46.2 3-7 46.	2% Gar 9% Gar 9% Gar 9% Gar 1 3-9 5-6 2-2 4-6 1-3 0-0 10-10 25-36 Gar -None.	Reb Off 0 3 3 0 0 0 0 5 4 15	6-61 5-13 4-20 sound Def 2 3 4 4 3 1 0 9 1 27 5-58 5-14	42 38 70 ds Tot 2 6 7 4 3 1 0 14 5 42 43 35 69	.6% .5% .0% PF 2 4 4 1 4 3 3 2 2 23	TP 19 11 9 13 9 0 0 19	A 2 0 1 1 6 0 0 1 1 0 0 0 0 0 0 0 0 0 0 0 0	TO 2 3 2 4 5 0 1 1 1 18	Bik 1 1 1 0 1 1 0 1 1 1 1 6	Stil 0 0 2 2 2 0 0 0 6 1 R	Min 29 20 24 35 35 20 9 28 200 Deadbal ebound

Official Basketball Box Sco Virginia vs #16/17 Miami								ics						
02/09/17 7:02 p.m. at Wa Virginia 52 • 15-9, 4-7 AC		sco Cen	iter (Co	orai Gad	nes,	FIA	.)							
Virginia 32 • 13-9, 4-7 AC	•		3-Ptr			noun								
	1	Total		FT-FTA				PF	TP		TO		ا	
## Player	-	6-17	n-n	0-2	3	<u> 7</u>	100	3	12	1 1	4	3 BIK	2	Min 28
21 Lauren Moses	f					5	10	4		1	4		1	28
	9	2-5 5-15	0-2 1-5	1-2 0-0	0	0	0	2	11	7	2	1		39
	9							5					1 2	
	9	3-7	0-0	1-3	3	4	7	2	7	1	4	0	0	29
	9	0-6 5-12	0-2 4-9	1-2	2	2	2	4	15	1	1	0	2	29
	-	0-12	0-0	0-0	1	0	1	0	15	U.	0	0	0	10
14 Lisa Jablonowski	-	1-1	0-0	0-0	0	0	0	0	2	0	4	0	0	7
30 Felicia Aiyeotan	-	0-0	0-0	0-0	0	1	1	1	0	1	0	0	0	
32 Mone Jones Team	-	0-0	0-0	0-0	6	3	d	1	U	1	1	U	U	10
Totals	-	22-64	5-18	3-9	15	74	39	21	52	12	23	4	8	200
Totals		22-04	3-10	3-9	13	24	29	21	32	12	23	*	0	200
3FG % 1st Half: 2-6 33.3% 2	nd	half: 3	I-39 35.9 -12 25.0 I-9 33.3	9% Gan	ne: 2 ne: !		27	1.4% 1.8% 1.3%						Deadba ebound 5,1
#10/17 Pilalili 05 • 16-0,	•	Total	3-Ptr		Pol	oun	de							
as Player	-1			FT-FTA				PF	TP		то	nu.	اب	Min
00 Kevanna Harris	f	3-7	0-2	2-2	2	3	5	0	8	1	3	n O	5u	22
20 Keyanna Haves	f	7-11	0-2	0-0	5	8	13	4	14	2	4	0	3	31
	-	3-5	0-0	0-0	0	1	1	2	6	0	3	2	1	25
	g	5-13	1-6	4-8	0	5	5	0	15	3	3	0	1	38
	9	6-12	2-5	1-5	2	4	6	5	15	1	3	1	2	32
01 Laura Cornelius	9	0-12	0-2	0-2	0	2	2	0	0	2	2	0	2	22
na Shaneese Bailey		1-2	0-0	3-4	0	1	1	0	5	0	0	0	0	9
12 Sarah Mortensen		0-0	0-0	0-0	0	0	0	0	0	0	0	0	0	3
21 Emese Hof		0-0	0-0	0-0	0	1	1	1	0	0	0	0	2	9
25 Khaila Prather		0-2	0-0	0-0	1	1	2	1	0	0	0	1	0	9
Team		0-2	0-0	0-0	3	2	5		-	U	3	1	-	,
Totals	_	25-58	3-15	10-22		28		13	63	9	21	4	16	200
3FG % 1st Half: 1-7 14.3% 2 FT % 1st Half: 1-3 33.3% 2 Officials: Billy Smith, Bruce Morris, echnical fouls: Virginia-None. #16,	nd nd	half: 9-	!-8 25.0 -19 47.4 :h	0% Gan	ne: 2 ne: 1	3-15	20	1.0%						Deadba eboun 7
Attendance: 1008														
Score by periods 1st	. 1	2nd 3rd	1 Ath I	Total				In	Off	,	2nd	Fa	st	
Virginia 12		6 13		52		Point	s	Paint	T/C		hance	Bro	ak	Bench
#16/17 Miami 21		5 15		63		VA		24 34	12		9	1		17 5
,	_		1 1			OP		34	23		10	-	-	,

FT-FTA 1-2 4-6 0-0 4-5 3-4 0-0 0-0 2-4 14-21	1 2 0 0 4 0 1 4 2		PF 2 2 4 2 5 1 0 4	TP 3 8 6 10 17 3 2	0 1 0 5 1 2	TO 1 5 0 6 3	0 0 0 1 1	0 1 1 1 0	Min 20 30 27 36 31
1-2 4-6 0-0 4-5 3-4 0-0 0-0 2-4	1 2 0 0 4 0 1 4 2	1 2 3 5 0 0 1 1 6 10 0 0 0 1 1 5	2 2 4 2 5 1	3 8 6 10 17 3	0 1 0 5 1 2	1 5 0 6 3	0 0 0 1	0 1 1 1 0	20 30 27 36
4-6 0-0 4-5 3-4 0-0 0-0 2-4	2 : 0 : 0 : 0 : 4 : 1 : 1 : 4 : 2 : 4	3 5 0 0 1 1 6 10 0 0 0 1 1 5	2 4 2 5 1	8 6 10 17 3	1 0 5 1 2	5 0 6 3	0 0 1 1	1 1 0	30 27 36
0-0 4-5 3-4 0-0 0-0 2-4	0 0 4 0 1 1 4 2	0 0 1 1 6 10 0 0 0 1 1 5	4 2 5 1	6 10 17 3	0 5 1 2	6	0 1	1 0	2
4-5 3-4 0-0 0-0 2-4	0 4 0 1 1 4 2	1 1 6 10 0 0 0 1 1 5	2 5 1 0	10 17 3	1 2	6	1	1	31
3-4 0-0 0-0 2-4	4 0 1 1 4 2 4 2	6 10 0 0 0 1 1 5	5 1 0	17	1 2	3	1	0	
0-0 0-0 2-4	0 1 4 2	0 0 0 1 1 5	0	3	2				3.
0-0 2-4 14-21	1 4 2	0 1 1 5	0			1			
2-4	4	1 5		2				0	21
14-21	2 -				0	0	0	0	
		4 6	-4	8	1	0	3	1	2!
				_		2			_
		6 30	20	57	10	18	5	4	201
l				1					
									2
									1
									2
									2
									2
									1
									1
									-
0-0			0	0	0	0	0	0	
0-0			1	2	0	1	0	0	1
2-2	2	1 3	1	2	0	0	0	0	
	3 (0 3		_	-		J	- 0	
	FT-FTA 0-0 2-2 2-2 6-7 0-0 3-4 1-1 0-0 0-0 0-0 3-5 0-0	FT-FTA Off De 0-0 2 2-2 0 2-2 1 6-7 0 0-0 0 3-4 1 1-1 2 0-0 1 0-0 0 0-0 0 3-5 0 0-0 0	Rebounds FT-FTA Off Def Tot 0-0 2 3 3 5 2-2 0 1 4 5 6-7 0 1 1 3-4 1 3 4 1-1 2 0 2 0-0 0 1 1 0-0 0 0 1 0-0 0 0 1 0-0 0 0 0 0-0 0 0 0 0-0 0 0 0 0-0 1 0 1	Rebounds FT-FTA Off Def Tot 0-0 2 3 5 2 -2-2 0 1 1 2 -2-2 1 4 5 1 -6-7 0 1 1 2 -0-0 0 1 1 2 -1 1 2 0 2 1 -1 1 2 0 2 1 -1 1 2 0 2 1 -1 1 1 2 -1 1 1 2 0 2 1 -1 1 1 2 -1 1 1 1 2 -1 1 1 1 2 -1 1 1 1 1 -1 1 1 1 1 -1 1 1 1 1	FT_FTA Off Def Tool DF TP	FT-FTA Rebounds FT-FTA PROPRIES 0-0 20 20 3 2 2 6 1 2 2 2 1 2 2 4 2 2 2 1 1 2 2 4 2 2 2 2	FT.FTA Rebounds FT.FTA 9	FF.F. Rebounds FF. Tol A TO Bills Tol Of Def Tol Tol F Tol A TO Bills Tol Of Def Tol	FT.FTA Rebounds FT.FTA OFF Del Tol Del Selection 0-0 2 3 5 2 6 1 1 0 1 0 0 0 2 2 2 2 1 1 1 2 4 2 3 0 1 1 1 2 0 0 0 0 0 0 0 0 0 0 0 0 0 0 0

	/19/17 1:00 PM at D													
#1	.6/17 Miami 70 • 19	-7, 8	-6 ACC	3-Ptr		0-6	nunds							
	Player				FT-FTA				тр	١.	то	DII.	cul	Min
_	Kevanna Harris	- 1	3-7	0-2	0-0	1		2 2		0	4	O O	2 2	23
20	Keyanna Haves	f	0-2	0-2	3-4	1		3 :		0	0	2	0	21
20 30	Ervkah Davenport		1-1	0-0	4-6	0		2		0	1	0	1	18
3U 03	lessica Thomas	9	1-11	0-7	4-5	0		6		3	3	0	0	24
23	Adrienne Motley	9	9-21	4-11	1-1	3		3 :		1	1	0	2	36
01	Laura Cornelius	q	3-10	1-5	3-4	2		4 4		5	1	0	1	27
04	Shaneese Bailey		0-2	0-0	2-2	1		3 .		ő	ô	0	2	- 8
05	Nigia Greene		0-0	0-0	0-0	0		ol :		0	0	0	0	3
12	Sarah Mortensen		2-2	2-2	0-0	0	0	0 0) 6	0	0	0	0	2
21	Emese Hof		2-6	0-1	0-0	1		5 4		3	1	0	3	21
25	Khaila Prather		2-5	0-0	0-0	2		4 4	4	0	0	0	0	17
	Team					2	2	4			1			
3FG	6 % 1st Half: 11-33 33.39 6 % 1st Half: 3-13 23.19 7 % 1st Half: 6-7 85.79	6 2nd	i half: 12 i half: 4 i half: 11		% Gan	ne: 7	3-67 7-28 7-22	25.09			12	2		Deadball ebounds 6
3FG FT #1	6 % 1st Half: 3-13 23.19 6 % 1st Half: 6-7 85.79 3/14 Duke 83 • 24-	6 2nd	half: 4 half: 11 -3 ACC Total	15 26.7 -15 73.3	% Gan	ne: 1	7-28 7-22 ounds	25.09 77.39		I a	то		R	ebound: 6
3FG FT #1	6 % 1st Half: 3-13 23.19 6 % 1st Half: 6-7 85.79 3/14 Duke 83 • 24-	6 2nd	half: 4 half: 11 -3 ACC Total	15 26.7 -15 73.3	P% Gan B% Gan	ne: 1	7-28 7-22 ounds Def To	25.09 77.39 ot P	: TP	A			R	ebound: 6
3FG FT	6 % 1st Half: 3-13 23.19 6 % 1st Half: 6-7 85.79 3/14 Duke 83 • 24-19 Player	6 2nd 6 2nd 4, 12	half: 4 half: 11 -3 ACC Total FG-FGA	15 26.7 -15 73.3 3-Ptr FG-FGA	% Gan % Gan	Reb	7-28 7-22 sounds Def To 3	25.09 77.39 ot P	TP 12	0	то	Blk	Sti 0	ebounds 6 Min
#1 #1	6 % 1st Half: 3-13 23.19 6 % 1st Half: 6-7 85.79 3/14 Duke 83 • 24-4 Player Kendall Cooper	6 2nd 6 2nd 4, 12	half: 4 half: 11 -3 ACC Total FG-FGA 5-9	3-Ptr FG-FGA 0-0 0-1 4-4	FT-FTA 2-4 2-4 8-8	Reb Off	7-28 7-22 sounds Def To 3 5	25.09 77.39 ot P 4 :	TP 12	0 4 2	TO 1 4 4	Blk 3 1	Stl 0 0 2	Min 23 28 39
#1 21 22 04	9% 1st Half: 3-13 23.19 % 1st Half: 6-7 85.79 3/14 Duke 83 • 24 Player Kendall Cooper Oderah Chidom Lexie Brown Kyra Lambert	6 2nd 6 2nd 4, 12	Half: 4 Half: 11 Half: 11 FG-FGA 5-9 1-5 8-10 1-8	3-Ptr FG-FGA 0-0 0-1 4-4 0-1	FT-FTA 2-4 2-4 8-8 3-4	Ret: 0 0 0 2	7-28 7-22 sounds Def To 3 5 2	25.09 77.39 ot P 4 : 5 4	TF TF 12 12 14 4 4 15 28 15 5	0 4 2 3	TO 1 4 4 2	Blk 3 1 0	Stl 0 0 2 1	Min 23 28 39 25
#1 21 22 04 15 23	3 % 1st Half: 3-13 23.19 5 % 1st Half: 6-7 85.79 3/14 Duke 83 • 24	6 2nd 6 2nd 4, 12	Half: 4 Half: 11 FG-FGA 5-9 1-5 8-10 1-8 7-10	3-Ptr FG-FGA 0-0 0-1 4-4 0-1 1-2	FT-FTA 2-4 2-4 8-8 3-4 7-7	Reb Off 1 0 0 2	7-28 7-22 sounds Def To 3 5 2 3 10 1	25.09 77.39 bt P 4 : 5 4 : 5 4 :	TP 12 12 12 13 12 13 12 13 13 13 13 13 13 13 13 13 13 13 13 13	0 4 2 3 4	TO 1 4 4 2 5	Blk 3 1 0 0	Sti 0 0 2 1 0	Min 23 28 39 25 36
#1 #1 21 22 04 15 23 05	3% 1st Half: 3-13 23.19 7% 1st Half: 6-7 85.79 3/14 Duke 83 • 24	6 2nd 6 2nd 4, 12	Half: 4 Half: 11 FG-FGA 5-9 1-5 8-10 1-8 7-10 4-6	3-Ptr FG-FGA 0-0 0-1 4-4 0-1 1-2 0-0	FT-FTA 2-4 2-4 8-8 3-4 7-7 3-3	Reb Off 1 0 0 2 3	7-28 7-22 sounds Def To 3 5 2 3 10 1	25.09 77.39 ot P 4 : 5 4 2 : 3 :	TP 12 12 14 4 15 15 15 15 15 15 15 15 15 15 15 15 15	0 4 2 3 4	TO 1 4 4 2 5 3	Blk 3 1 0 0	Stl 0 0 2 1 0 3	Min 23 28 39 25 36 20
#1 #1 21 22 04 15 23 05 13	3 % 1st Half: 3-13 23.19 7 % 1st Half: 6-7 85.79 3/14 Duke 83 • 24- Player Kendall Cooper Oderah Chidom Lexie Brown Kyra Lambert Rebecca Greenwell Leaonna Odom Crystal Primm	6 2nd 6 2nd 4, 12	Total FG-FGA 5-9 1-5 8-10 1-8 7-10 4-6 0-0	3-Ptr FG-FGA 0-0 0-1 4-4 0-1 1-2 0-0 0-0	FT-FTA 2-4 2-4 8-8 3-4 7-7 3-3 0-0	Reb Off 1 0 0 2 3 2	7-28 7-22 sounds Def To 3 5 2 3 10 1 1	25.09 77.39 bt P 4 : 5 4 : 5 4 : 1 :	TF TF 128 28 28 22 11 11 0	0 4 2 3 4 1	TO 1 4 4 2 5 3 0	Blk 3 1 0 0 1 0	Stl 0 0 2 1 0 3 0	Min 23 28 39 25 36 20 6
3FG FT #1 21 22 04 15 23 05 13	9% 1st Half: 6-7 85.79 95.74 Duke 83 • 24- Player Kendall Cooper Oderah Chidom Lexie Brown Kyra Lambert Rebecca Greenwell Leaonna Odom Crystal Primm Faith Suggs	6 2nd 6 2nd 4, 12	FG-FGA 5-9 1-5 1-5 1-5 1-5 1-8 7-10 4-6 0-0 0-0	3-Ptr FG-FGA 0-0 0-1 4-4 0-1 1-2 0-0 0-0	FT-FTA 2-4 2-4 8-8 3-4 7-7 3-3 0-0 0-0	Reb Off 1 0 0 2 3 2 0	7-28 7-22 sounds Def To 3 5 2 3 10 1 1 1	25.09 77.39 6t P 4 : 5 4 : 2 : 3 4 : 1 :	TF TF 12 12 12 12 12 12 12 12 12 12 12 12 12	0 4 2 3 4 1 1	TO 1 4 4 2 5 3 0 0	Blk 3 1 0 0 1 0 0 0	Sti 0 0 2 1 0 3 0 0	Min 23 28 39 25 36 20 6 3
3FG FT #1 21 22 04 15 23 05 13	% ist Half: 3-12 22.19 is Ist Half: 6-7 85.79 3/14 Duke 83 • 24- Player Kendall Cooper Coderah Chidom Lexie Brown Kyra Lambert Rebecca Greenwell Leaonna Odom Crystal Primm Faith Suggs Fin Mathias	6 2nd 6 2nd 4, 12	Total FG-FGA 5-9 1-5 8-10 1-8 7-10 4-6 0-0	3-Ptr FG-FGA 0-0 0-1 4-4 0-1 1-2 0-0 0-0	FT-FTA 2-4 2-4 8-8 3-4 7-7 3-3 0-0	Reb Off 1 0 0 2 3 2 0 0	7-28 7-22 nounds Def To 3 5 2 3 10 1 1 1 0	25.09 77.39 bt P 4 : 5 4 2 : 5 (3 : 1 : 0 (2 :	TF TF 12 12 12 12 12 12 12 12 12 12 12 12 12	0 4 2 3 4 1	TO 1 4 4 2 5 3 0 0 1 1	Blk 3 1 0 0 1 0	Stl 0 0 2 1 0 3 0	Min 23 28 39 25 36 20 6
3FG FT #1 21 22 04 15 23 05 13	9% 1st Half: 6-7 85.79 95.74 Duke 83 • 24- Player Kendall Cooper Oderah Chidom Lexie Brown Kyra Lambert Rebecca Greenwell Leaonna Odom Crystal Primm Faith Suggs	6 2nd 6 2nd 4, 12	FG-FGA 5-9 1-5 1-5 1-5 1-5 1-8 7-10 4-6 0-0 0-0	3-Ptr FG-FGA 0-0 0-1 4-4 0-1 1-2 0-0 0-0	FT-FTA 2-4 2-4 8-8 3-4 7-7 3-3 0-0 0-0	Reb Off 1 0 0 2 3 2 0	7-28 7-22 sounds Def To 3 5 2 3 10 1 1 1 0	25.09 77.39 6t P 4 : 5 4 : 2 : 3 4 : 1 :	TF TF 128 28 28 28 22 11 10 0 0 1 1	0 4 2 3 4 1 1 0	TO 1 4 4 2 5 3 0 0 1 1 1	Blk 3 1 0 0 1 0 0 0	Sti 0 0 2 1 0 3 0 0	Min 23 28 39 25 36 20 6 3 20
#1 #1 22 04 15 23 05 13 14 35 FC 3FC FT	9% ist Half: 3-13 23.19 (%) ist Half: 67 85.79 3/14 Duke 83 • 24- Player Kendall Cooper Oderah Chidom Lexie Brown Kyra Lambert Rebecca Greenwell Leaonna Odom Crystal Primm Faith Suggs Erin Mathias Team	f f q q q q Fount	Half: 4 Half: 11 Half: 11 Half: 12 Half: 13 Half: 23 Half: 23 Half: 23 Half: 23 Half: 23 Half: 23	3-Ptr FG-FGA 0-0 0-1 4-4 0-1 1-2 0-0 0-0 5-8 1-24 54.2 1-29 79.3 lica Suffre	FT-FTA 2-4 2-4 8-8 3-4 7-7 3-3 0-0 1-2 26-32 29% Gan	Reb Off 1 0 0 2 3 2 0 0 1 0 9	7-28 7-22 sounds Def To 3 5 2 3 10 1 1 1 0 1 4 30 3	25.09 777.39 1 bt P 4 : 55 4 : 55 (33 : 33 4 : 1 : 1 : 2 : 5 : 4 : 9 2 : 5 : 5 : 6 : 6 : 6 : 7 : 8 : 9	TP 12 12 12 12 12 12 12 12 12 12 12 12 12	0 4 2 3 4 1 1 0	TO 1 4 4 2 5 3 0 0 1 1 1	Blk 3 1 0 0 1 0 0 0 1 1	Sti 0 0 2 1 0 3 0 0 1 7	Min 23 28 39 25 36 20 6 3 20
#1 21 22 04 15 23 05 13 14 35 FG Office Feb Control of Feb Control	, % is their. 3-13 2.19. 3/14 Duke 83 * 24- Player Oderah Chidom Lexie Brown Kyra Lambert Kyra Lambert Kyra Lambert Kyra Lambert Carewell Leacona Odom Crystal Primm Faith Sugs 6 % Ist Heir. 13-26 50.09 % Ist Heir. 3-5 60.09 % Ist Heir. 3-5 60.00 Solidation Newton, Carlanderal Goods: 164.07 Solidatic Leacon Newton, Carlanderal Carlanderal Goods: 164.07 Solidatic Leacon Newton, Carlanderal Carlanderal Goods: 164.07 Solidatic Leacon Newton, Carlanderal Goods: 164.07	f f g g q P Fount	# half: 4 half: 11 ## half: 12 ## half: 11 ## half: 12 ## half: 13 ## half: 13 ## half: 13 ## half: 13 ## half: 23	3-Ptr FG-FGA 0-0 0-1 4-4 0-1 1-2 0-0 0-0 0-0 5-8 1-24 54.2 1-3 66.7 1-29 79.3 lica Suffra	FT-FTA 2-4 2-4 2-4 8-8 3-4 7-7 3-3 0-0 0-0 1-2 26-32 26-32 26-32 56 Gan an an an an an an an an a	Reb Off 1 0 0 2 3 2 0 0 1 0 9	7-28 7-22 7-22 7-22 7-22 7-22 7-22 7-22	25.09 777.39 i i bt P 5 5 2 2 3 3 3 4 4 2 2 2 3 3 3 4 4 2 8 1 3 1 1 1 1 1 1 1 1 1 1 1 1 1 1 1 1 1	TP T	0 4 2 3 4 1 1 0 1	TO 1 4 4 2 5 3 0 0 1 1 21 21	Blk 3 1 0 0 1 0 0 0 1 6	Stil 0 0 2 1 0 3 0 0 1 7 R	Min 23 28 39 25 36 6 3 20 200 2000 2000 44
#1 #2 21 22 04 15 23 05 13 14 35 FG Atte	in last hair 3-13 2.19 2.19 2.19 2.19 2.19 2.19 2.19 2.19	f f q q q q representation of the following followi	# half: 4 half: 11 ## half: 11 ## half: 11 ## half: 11 ## half: 13 ## half: 23 ## half: 24 ## half: 25 ## half: 25 ## half: 26 ## half: 26	3-Ptr FG-FGA 0-0 0-1 1-2 0-0 0-0 0-0 0-0 0-0 0-0 1-2 1-2 1-2 1-2 1-2 1-2 1-2 1-2 1-2 1-2	FT-FTA 2-4 2-4 2-4 8-8 3-4 7-7 3-3 0-0 1-2 26-32 26-32 396 Gan	Reb Off 1 0 0 2 3 2 0 0 1 0 9	7-28 7-22 3 5 2 3 10 1 1 1 0 1 4 30 3 6-50 5-8	25.09 777.39 i ot P 4 : 55 : 55 : 10 : 10 : 10 : 10 : 10 : 10 : 10 : 10	= TF	0 4 2 3 4 1 1 0 1	TO 1 4 4 2 5 3 0 0 1 1 21	Blk 3 1 0 0 0 1 0 0 0 1 6	Stil 0 0 2 1 0 3 0 0 1 7 R	Min 23 28 39 25 36 20 6 3 20 200 Deadball ebounds



Miami Player High/Low Analysis (as of Feb 19, 2017) All games

Miami - INDIVIDUAL GAME HIGHS

Points	24		Jessica Thomas vs North Carolina (01/26/17)
i dires	24		Laura Cornelius at Pittsburgh (01/02/17)
	23		Adrienne Motley at #13/14 Duke (02/19/17)
	23		Keyona Hayes at #9/10 Ohio State (12/01/16)
	22		Adrienne Motley at FIU (12/16/16)
	22		Laura Cornelius vs Texas Tech (11/27/16)
Field Goals Made	9		Adrienne Motley at #13/14 Duke (02/19/17)
	9		Keyona Hayes at #9/10 Ohio State (12/01/16)
Field Goal Att.	21		Adrienne Motley at #13/14 Duke (02/19/17)
	20		Jessica Thomas at Wake Forest (02/02/17)
FG Pct (min 5 made)	1.000	(8-8)	Laura Cornelius at Pittsburgh (01/02/17)
(1.000	(5-5)	Erykah Davenport vs Charlotte (11/16/16)
3-Point FG Made	6	(5 5)	Laura Cornelius at Pittsburgh (01/02/17)
	6		Laura Cornelius vs Texas Tech (11/27/16)
3-Point FG Att.	11		Adrienne Motley at #13/14 Duke (02/19/17)
	11		Adrienne Motley at #19/19 Kentucky (11/11/16)
3-Pt FG Pct (min 2 made)	1.000	(6-6)	Laura Cornelius at Pittsburgh (01/02/17)
	1.000	(3-3)	Adrienne Motley vs Maine (12/20/16)
	1.000	(3-3)	Sarah Mortensen at FIU (12/16/16)
	1.000	(2-2)	Sarah Mortensen at #13/14 Duke (02/19/17)
	1.000	(2-2)	Sarah Mortensen at #5/5 Florida State (02/06/17)
	1.000	(2-2)	Keyanna Harris at #9/10 Ohio State (12/01/16)
Free Throws Made	13	(= =)	Jessica Thomas at St. John's (11/20/16)
Tree Tillotto Flade	7		Jessica Thomas vs North Carolina (01/26/17)
	7		Jessica Thomas vs #15/16 Virginia Tech (01/11/17)
	7		Jessica Thomas vs Old Dominion (12/04/16)
	7		Jessica Thomas at #9/10 Ohio State (12/01/16)
Free Throw Att.	15		Jessica Thomas at St. John's (11/20/16)
The Thiow Acc.	10		Jessica Thomas vs #15/16 Virginia Tech (01/11/17)
	10		Jessica Thomas vs Old Dominion (12/04/16)
FT Pct (min 3 made)	1.000	(7-7)	Jessica Thomas vs North Carolina (01/26/17)
r r cc (mm 5 made)	1.000	(6-6)	Adrienne Motley at #9/10 Ohio State (12/01/16)
	1.000	(4-4)	Shaneese Bailey at #5/5 Florida State (02/06/17)
	1.000	(4-4)	Adrienne Motley vs Boston College (01/29/17)
	1.000	(4-4)	Keyanna Harris vs North Carolina (01/26/17)
	1.000	(4-4)	Jessica Thomas at RV/#24 Syracuse (01/22/17)
	1.000	(4-4)	Adrienne Motley vs #7/6 Notre Dame (01/08/17)
	1.000	(4-4)	Jessica Thomas at Pittsburgh (01/02/17)
	1.000	(4-4)	Jessica Thomas at FIU (12/16/16)
	1.000	(3-3)	Jessica Thomas at RV/#23 NC State (01/05/17)
	1.000	(3-3)	Erykah Davenport vs Grambling State (11/25/16)
Rebounds	13	(3 3)	Keyona Hayes vs Virginia (02/09/17)
Researes	11		Keyona Hayes at St. John's (11/20/16)
Assists	8		Adrienne Motley at #9/10 Ohio State (12/01/16)
7.001010	7		Jessica Thomas vs North Carolina (01/26/17)
	7		Jessica Thomas vs Maine (12/20/16)
	7		Adrienne Motley vs Albany (11/13/16)
	7		Laura Cornelius at #19/19 Kentucky (11/11/16)
Steals	5		Erykah Davenport vs Clemson (02/12/17)
	5		Keyanna Harris vs Virginia (02/09/17)
	5		Erykah Davenport vs Boston College (01/29/17)
	5		Keyanna Harris vs Boston College (01/29/17)
	5		Erykah Davenport vs Old Dominion (12/04/16)
	,		21, 1.a. 24 chpore 13 old 20111111011 (12, 07, 10)

Blocked Shots	3	Emese Hof vs Loyola Chicago (12/06/16)
	3	Adrienne Motley vs Texas Tech (11/27/16)
Turnovers	6	Laura Cornelius vs Boston College (01/29/17)
	6	Jessica Thomas vs Boston College (01/29/17)
	6	Jessica Thomas vs #7/7 Florida State (12/29/16)
	6	Jessica Thomas at St. John's (11/20/16)
Fouls	5	Adrienne Motley vs Virginia (02/09/17)
	5	Emese Hof vs Boston College (01/29/17)
	5	Laura Cornelius at RV/#24 Syracuse (01/22/17)
	5	Khaila Prather at RV/#24 Syracuse (01/22/17)
	5	Emese Hof at RV/#24 Syracuse (01/22/17)
	5	Shaneese Bailey at RV/#24 Syracuse (01/22/17)
	5	Emese Hof at RV/#23 NC State (01/05/17)
	5	Erykah Davenport at RV/#23 NC State (01/05/17)
	5	Emese Hof vs #7/7 Florida State (12/29/16)
	5	Erykah Davenport at #9/10 Ohio State (12/01/16)
Minutes	42	Jessica Thomas at #9/10 Ohio State (12/01/16)
	38	Jessica Thomas vs Virginia (02/09/17)
	38	Jessica Thomas at #5/5 Florida State (02/06/17)
	37	Adrienne Motley at #9/8 Louisville (01/15/17)
	37	Jessica Thomas at #9/8 Louisville (01/15/17)
	37	Jessica Thomas vs Texas Tech (11/27/16)



Miami Team High/Low Analysis (as of Feb 19, 2017) All games

Miami - TEAM GAME HIGHS

94 at #9/10 Ohio State (12/01/16) 89 GRAMBLING STATE (11/25/16) 82 #15/16 VIRGINIA TECH (01/11/17) 82 at Pittsburgh (01/02/17) FIELD GOALS MADE 38 NORTH CAROLINA (01/26/17) 35 GRAMBLING STATE (11/25/16) FIELD GOAL ATTEMPTS 73 at Wake Forest (02/02/17) 72 NORTH CAROLINA (01/26/17) FIELD GOAL PERCENTAGE .528 (38-72) NORTH CAROLINA (01/26/17) .525 (31-59) at Pittsburgh (01/02/17) 3 PT FIELD GOALS MADE 12 vs Albany (11/13/16) LOYOLA CHICAGO (12/06/16)	POINTS	100		NORTH CAROLINA (01/26/17)
89 GRAMBLING STATE (11/25/16) 82 #15/16 VIRGINIA TECH (01/11/17) 82 at Pittsburgh (01/02/17) FIELD GOALS MADE 38 NORTH CAROLINA (01/26/17) 35 GRAMBLING STATE (11/25/16) FIELD GOAL ATTEMPTS 73 at Wake Forest (02/02/17) 72 NORTH CAROLINA (01/26/17) FIELD GOAL PERCENTAGE 528 (38-72) NORTH CAROLINA (01/26/17) 525 (31-59) at Pittsburgh (01/02/17) 3 PT FIELD GOALS MADE 12 vs Albany (11/13/16) 10 LOYOLA CHICAGO (12/06/16)	. 51,115			
82 #15/16 VIRGINIA TÈCH (01/11/17) 82 at Pittsburgh (01/02/17) FIELD GOALS MADE 38 NORTH CAROLINA (01/26/17) 35 GRAMBLING STATE (11/25/16) FIELD GOAL ATTEMPTS 73 at Wake Forest (02/02/17) 72 NORTH CAROLINA (01/26/17) FIELD GOAL PERCENTAGE .528 (38-72) NORTH CAROLINA (01/26/17) .525 (31-59) at Pittsburgh (01/02/17) 3 PT FIELD GOALS MADE 12 vs Albany (11/13/16) LOYOLA CHICAGO (12/06/16)		-		
82 at Pittsburgh (01/02/17) FIELD GOALS MADE 38 NORTH CAROLINA (01/26/17) 35 GRAMBLING STATE (11/25/16) FIELD GOAL ATTEMPTS 73 at Wake Forest (02/02/17) 72 NORTH CAROLINA (01/26/17) FIELD GOAL PERCENTAGE .528 (38-72) NORTH CAROLINA (01/26/17) .525 (31-59) at Pittsburgh (01/02/17) 3 PT FIELD GOALS MADE 12 vs Albany (11/13/16) 10 LOYOLA CHICAGO (12/06/16)				
FIELD GOALS MADE 38 NORTH CAROLINA (01/26/17) 35 GRAMBLING STATE (11/25/16) FIELD GOAL ATTEMPTS 73 at Wake Forest (02/02/17) 72 NORTH CAROLINA (01/26/17) FIELD GOAL PERCENTAGE .528 (38-72) NORTH CAROLINA (01/26/17) .525 (31-59) at Pittsburgh (01/02/17) 3 PT FIELD GOALS MADE 12 vs Albany (11/13/16) 10 LOYOLA CHICAGO (12/06/16)				
35 GRAMBLING STATE (11/25/16) FIELD GOAL ATTEMPTS 73 at Wake Forest (02/02/17) 72 NORTH CAROLINA (01/26/17) FIELD GOAL PERCENTAGE .528 (38-72) NORTH CAROLINA (01/26/17) .525 (31-59) at Pittsburgh (01/02/17) 3 PT FIELD GOALS MADE 12 vs Albany (11/13/16) 10 LOYOLA CHICAGO (12/06/16)	FIELD GOALS MADE			
FIELD GOAL ATTEMPTS 73 at Wake Forest (02/02/17) 72 NORTH CAROLINA (01/26/17) FIELD GOAL PERCENTAGE .528 (38-72) NORTH CAROLINA (01/26/17) .525 (31-59) at Pittsburgh (01/02/17) 3 PT FIELD GOALS MADE 12 vs Albany (11/13/16) 10 LOYOLA CHICAGO (12/06/16)	11225 307 (23 1 17 (52			
72 NORTH CAROLINA (01/26/17) FIELD GOAL PERCENTAGE .528 (38-72) NORTH CAROLINA (01/26/17) .525 (31-59) at Pittsburgh (01/02/17) 3 PT FIELD GOALS MADE 12 vs Albany (11/13/16) 10 LOYOLA CHICAGO (12/06/16)	FIFLD GOAL ATTEMPTS			
FIELD GOAL PERCENTAGE .528 (38-72) NORTH CAROLINA (01/26/17) .525 (31-59) at Pittsburgh (01/02/17) 3 PT FIELD GOALS MADE 12 vs Albany (11/13/16) 10 LOYOLA CHICAGO (12/06/16)	11225 30/12/11/2/11/3			
.525 (31-59) at Pittsburgh (01/02/17) 3 PT FIELD GOALS MADE 12 vs Albany (11/13/16) 10 LOYOLA CHICAGO (12/06/16)	FIFLD GOAL PERCENTAGE		(38-72)	
3 PT FIELD GOALS MADE 12 vs Albany (11/13/16) 10 LOYOLA CHICAGO (12/06/16)	11225 30712 1 211321117132			
10 LOYOLA CHICAGO (12/06/16)	3 PT FIFLD GOALS MADE		(31 33)	
	31111222 337(23117(22			
10 CHARLOTTE (11/16/16)		10		CHARLOTTE (11/16/16)
10 at #19/19 Kentucky (11/11/16)				
3 PT FG ATTEMPTS 31 LOYOLA CHICAGO (12/06/16)	3 PT FG ATTEMPTS			
30 vs Albany (11/13/16)	31113711211113			
30 at #19/19 Kentucky (11/11/16)				
3 PT FG PERCENTAGE .526 (10-19) CHARLOTTE (11/16/16)	3 PT FG PERCENTAGE		(10-19)	
.500 (8-16) at FIU (12/16/16)	3 T T G T ERGELTINGE			
FREE THROWS MADE 26 at St. John's (11/20/16)	FREE THROWS MADE		(0 10)	
25 at #9/10 Ohio State (12/01/16)	TREE THROWS TIMBE			
FREE THROW ATTEMPTS 39 at St. John's (11/20/16)	FREE THROW ATTEMPTS			
32 at #9/10 Ohio State (12/01/16)	THEE THROW ATTENIATE			
FREE THROW PERCENTAGE .941 (16-17) NORTH CAROLINA (01/26/17)	FREE THROW PERCENTAGE		(16-17)	
.889 (8-9) MAINE (12/20/16)				
REBOUNDS 52 COPPIN STATE (12/19/16)	REBOUNDS		(0 0)	
48 LOYOLA CHICAGO (12/06/16)				
48 at St. John's (11/20/16)				
ASSISTS 21 CHARLOTTE (11/16/16)	ASSISTS			
20 LOYOLA CHICAGO (12/06/16)				
20 vs Albany (11/13/16)		20		
STEALS 19 at Wake Forest (02/02/17)	STEALS			
19 BOSTON COLLEGE (01/29/17)				
BLOCKED SHOTS 7 BOSTON COLLEGE (01/29/17)	BLOCKED SHOTS			
7 at FIU (12/16/16)		7		
7 LOYOLÀ CHICAGÓ (12/06/16)		7		
7 at St. John's (11/20/16)		7		
TURNOVERS 30 vs Albany (11/13/16)	TURNOVERS	30		
27 BOSTON COLLEGE (01/29/17)				
FOULS 29 at RV/#24 Syracuse (01/22/17)	FOULS			
28 at #5/5 Florida State (02/06/17)				



Miami Season Schedule/Results & Leaders (as of Feb 19, 2017) All games

RECORD:	OVERALL	HOME	AWAY	NEUTRAL
ALL GAMES	19-7	12-2	6-5	1-0
CONFERENCE	8-6	5-2	3-4	0-0
NON-CONFERENCE	11-1	7-0	3-1	1-0

11/16/16 CHARLOTTE W 80-46 582 (18)Jessica Thomas (9)Keyanna Harris 11/20/16 at St. John's W 62-50 695 (16)Erykah Davenport (11)Keyona Hayes 11/25/16 ^GRAMBLING STATE W 89-61 725 (14)Jessica Thomas (8)Keyanna Harris 11/27/16 ^TEXAS TECH W 74-56 722 (22)Laura Cornelius (10)Keyona Hayes 12/01/16 !at #9/10 Ohio State Wot 94-89 4165 (23)Keyona Hayes (10)Erykah Davenport 12/04/16 OLD DOMINION W 66-56 537 (21)Jessica Thomas (7)Keyona Hayes 12/06/16 LOYOLA CHICAGO W 81-43 4989 (14)Nigia Greene (9)Erykah Davenport 12/16/16 at FIU W 69-49 470 (22)Adrienne Motley (6)Laura Cornelius 12/19/16 #COPPIN STATE W 75-35 601 (15)Adrienne Motley (7)Sarah Mortensen 12/20/16 #MAINE W 76-51 624 (21)Adrienne Motley (10)Erykah Davenport 12/29/16 *#7/7 FLORIDA STATE 66-81 L 1780 (20)Jessica Thomas (6)Emese Hof 01/05/17 *at RV/#23 NC State W 6	Date	Opponent		Score		Att.	High Points	High Rebounds
11/16/16 CHARLOTTE W 80-46 582 (18)Jessica Thomas (9)Keyanna Harris 11/20/16 at St. John's W 62-50 695 (16)Erykah Davenport (11)Keyona Hayes 11/25/16 ^GRAMBLING STATE W 89-61 725 (14)Eyssica Thomas (8)Keyanna Harris 11/27/16 ^TEXAS TECH W 74-56 722 (22)Laura Cornelius (10)Keyona Hayes 12/01/16 lat #9/10 Ohio State Wot 94-89 4165 (23)Keyona Hayes (10)Erykah Davenport 12/06/16 OLD DOMINION W 66-56 537 (21)Jessica Thomas (7)Keyona Hayes 12/06/16 LOYOLA CHICAGO W 81-43 4989 (14)Nigia Greene (9)Erykah Davenport 12/16/16 at FIU W 69-49 470 (22)Adrienne Motley (6)Laura Cornelius 12/19/16 #COPPIN STATE W 75-35 601 (15)Adrienne Motley (7)Sarah Mortensen 12/20/16 #MAINE W 76-51 624 (21)Adrienne Motley (10)Erykah Davenport 12/20/16 #MAINE W 76-51 624 (21)Adrienne Motley (6)Ernese Hof 01/02/17 *at RV/#23 NC State W 67-64 2574 (1	11/11/16	@at #19/19 Kentucky		66-82	L	4471	(16)Adrienne Motley	(10)Keyona Hayes
11/20/16 at St. John's W 62-50 695 (16)Erykah Davenport (11)Keyona Hayes 11/25/16 ^GRAMBLING STATE W 89-61 725 (24)Jessica Thomas (8)Keyanna Harris 11/27/16 ^TEXAS TECH W 74-56 722 (22)Laura Cornelius (10)Keyona Hayes 12/01/16 lat #9/10 Ohio State Wot 94-89 4165 (23)Keyona Hayes (10)Erykah Davenport 12/04/16 LOYOLA CHICAGO W 81-43 4989 (14)Nigia Greene (9)Erykah Davenport 12/16/16 at FIU W 69-49 470 (22)Adrienne Motley (6)Laura Cornelius 12/19/16 #COPPIN STATE W 75-35 601 (15)Adrienne Motley (7)Sarah Mortensen 12/29/16 #ANINE W 76-51 624 (21)Adrienne Motley (10)Erykah Davenport 12/29/16 *#AT/7 FLORIDA STATE 66-81 L 1780 (20)Jessica Thomas (6)Ermese Hof 01/02/17 *at Pittsburgh W 82-50 904 (24)Laura Cornelius (6)Ermese Hof 01/05/17 *at RV/#23 NC State W 67-64 2574 (18)Keyona Hayes (10)Keyona Hayes 01/05/17 *at RV/#23 NC State	11/13/16	@vs Albany	W	77-53		150	(12)Laura Cornelius	(7)Keyona Hayes
11/25/16 ^GRAMBLING STATE W 89-61 725 (14) Jessica Thomas (8) Keyanna Harris 11/27/16 ^TEXAS TECH W 74-56 722 (22) Laura Cornelius (10) Keyona Hayes 12/01/16 Iat #9/10 Ohio State wot 94-89 4165 (23) Keyona Hayes (10) Erykah Davenport 12/04/16 OLD DOMINION w 66-56 537 (21) Jessica Thomas (7) Keyona Hayes 12/06/16 LOYOLA CHICAGO w 81-43 4989 (14) Nigia Greene (9) Erykah Davenport 12/16/16 at FIU w 69-49 470 (22) Adrienne Motley (6) Laura Cornelius 12/20/16 #COPPIN STATE w 76-51 624 (21) Adrienne Motley (7) Sarah Mortensen 12/20/16 #MAINE w 76-51 624 (21) Adrienne Motley (6) Emese Hof 01/02/17 *at Pittsburgh w 82-50 904 (24) Laura Cornelius (6) Emese Hof 01/05/17 *at RV/#23 NC State W 67-64 2574	11/16/16	CHARLOTTE	W	80-46		582	(18)Jessica Thomas	(9)Keyanna Harris
11/27/16 ^TEXAS TECH W 74-56 722 (22) Laura Cornelius (10) Keyona Hayes 12/01/16 Iat #9/10 Ohio State Wot 94-89 4165 (23) Keyona Hayes (10) Erykah Davenport 12/04/16 OLD DOMINION W 66-56 537 (21) Jassica Thomas (7) Keyona Hayes 12/06/16 LOYOLA CHICAGO W 81-43 4989 (14) Migia Greene (9) Erykah Davenport 12/16/16 at FIU W 69-49 470 (22) Adrienne Motley (6) Laura Cornelius 12/19/16 #COPPIN STATE W 75-35 601 (15) Adrienne Motley (7) Sarah Mortensen 12/20/16 #MAINE W 76-51 624 (21) Adrienne Motley (10) Erykah Davenport 12/29/16 #7/7 FLORIDA STATE 66-81 L 1780 (20) Jessica Thomas (6) Emese Hof 01/02/17 *at Pittsburgh W 82-50 904 (24) Laura Cornelius (6) Keyanna Harris 01/05/17 *at RV/#23 NC State W 67-64 2574 (18) Keyona Hayes (10) Keyona Hayes 01/05/17 *at RV/#23 NC State W 67-64 2574 (18) Keyona Hayes (10) Keyona Hayes 01/15/17 *at RV/#23 NC State	11/20/16	at St. John's	W	62-50		695	(16)Erykah Davenport	(11)Keyona Hayes
12/01/16	11/25/16	^GRAMBLING STATE	W	89-61		725	(14)Jessica Thomas	(8)Keyanna Harris
12/04/16	11/27/16	^TEXAS TECH	W	74-56		722	(22)Laura Cornelius	(10)Keyona Hayes
12/06/16 LOYOLA CHICAGO W 81-43 4989 (14)Nigia Greene (9)Erykah Davenport 12/16/16 at FIU W 69-49 470 (22)Adrienne Motley (6)Laura Cornelius 12/19/16 #COPPIN STATE W 75-35 601 (15)Adrienne Motley (7)Sarah Mortensen 12/20/16 #MAINE W 76-51 624 (21)Adrienne Motley (10)Erykah Davenport 12/29/16 *#7/7 FLORIDA STATE 66-81 L 1780 (20)Jessica Thomas (6)Ermese Hof 01/02/17 *at Pittsburgh W 82-50 904 (24)Laura Cornelius (6)Keyanna Harris 01/05/17 *at RV/#23 NC State W 67-64 2574 (18)Keyona Hayes (10)Keyona Hayes 01/05/17 *at RV/#23 NC State W 67-64 2574 (18)Keyona Hayes (10)Keyona Hayes 01/05/17 *at RV/#23 NC State W 67-64 2574 (18)Keyona Hayes (10)Keyona Hayes 01/05/17 *at RV/#23 NC State W 67-64 2574 (18)Keyona Hayes (6)Ermese Hof 01/11/17 *at RV/#24 Stracuse B2-75	12/01/16	!at #9/10 Ohio State	Wot	94-89		4165	(23)Keyona Hayes	(10)Erykah Davenport
12/16/16 at FIU	12/04/16	OLD DOMINION	W	66-56		537	(21)Jessica Thomas	(7)Keyona Hayes
12/19/16 #COPPIN STATE W 75-35 601 (15)Adrienne Motley (15)Erykah Davenport (7)Sarah Mortensen 12/20/16 #MAINE W 76-51 624 (21)Adrienne Motley (10)Ersykah Davenport (6)Erykah Davenport 12/29/16 *#7/7 FLORIDA STATE 66-81 L 1780 (20)Jessica Thomas (6)Emese Hof (6)Keyanna Harris (6)Erykah Davenport 01/02/17 *at Pittsburgh W 82-50 904 (24)Laura Cornelius (6)Keyanna Harris (6)Erykah Davenport 01/05/17 *at RV/#23 NC State W 67-64 2574 (18)Keyona Hayes (10)Keyona Hayes (6)Erykah Davenport 01/08/17 *#7/6 NOTRE DAME 55-67 L 1546 (15)Jessica Thomas (6)Emese Hof (7)Emese Hof (7)Emese Hof (7)Emese Hof (7)Emese Hof (7)Emese Hof (6)Adrienne Motley (6)Adrienne Motley (6)Adrienne Motley (6)Adrienne Motley (6)Kajila Prather (6)Keyona Hayes (6)Keyona Hayes (7)Emese Hof (6)Keyona Hayes (7)Emese Hof (6)Keyona Hayes (7)Emese Hof (7)Em	12/06/16	LOYOLA CHICAGO	W	81-43		4989	(14)Nigia Greene	(9)Erykah Davenport
15 Erykah Davenport 12/20/16	12/16/16	at FIU	W	69-49		470	(22)Adrienne Motley	(6)Laura Cornelius
12/20/16 #MAINE W 76-51 624 (21)Adrienne Motley (10)Erykah Davenport 12/29/16 *#7/7 FLORIDA STATE 66-81 L 1780 (20)Jessica Thomas (6)Emese Hof 01/02/17 *at Pittsburgh W 82-50 904 (24)Laura Cornelius (6)Keyanna Harris (6)Erykah Davenport (10)Keyona Hayes (10)Keyona Hayes 01/05/17 *at RV/#23 NC State W 67-64 2574 (18)Keyona Hayes (10)Keyona Hayes 01/08/17 *#7/6 NOTRE DAME 55-67 L 1546 (15)Jessica Thomas (6)Emese Hof 01/11/17 *#15/16 VIRGINIA TECH W 82-75 685 (18)Adrienne Motley (7)Emese Hof 01/15/17 *at #9/8 Louisville 59-63 L 10016 (13)Adrienne Motley (6)Khaila Prather 01/22/17 *at RV/#24 Syracuse 48-81 L 1900 (12)Emese Hof (6)Keyona Hayes 01/29/17 *NORTH CAROLINA W 100-88 1076 (24)Jessica Thomas (10)Keyona Hayes 01/29/17 *at Wake Forest W 58-51 1868 (15)Jessica Thomas (9)Keyona Hayes 02/02/17 *at Wake Forest W 79-56 419 (20)Jessica Thomas (9)Emese Hof 02/09/17 *at #5/5 Florida State	12/19/16	#COPPIN STATE	W	75-35		601	(15)Adrienne Motley	(7)Sarah Mortensen
12/29/16 *#7/7 FLORIDA STATE 66-81 L 1780 (20)Jessica Thomas (6)Emese Hof 01/02/17 *at Pittsburgh W 82-50 904 (24)Laura Cornelius (6)Keyanna Harris 01/05/17 *at RV/#23 NC State W 67-64 2574 (18)Keyona Hayes (10)Keyona Hayes 01/08/17 *#7/6 NOTRE DAME 55-67 L 1546 (15)Jessica Thomas (6)Emese Hof 01/11/17 *#15/16 VIRGINIA TECH W 82-75 685 (18)Adrienne Motley (7)Emese Hof 01/15/17 *at #9/8 Louisville 59-63 L 10016 (13)Adrienne Motley (6)Adrienne Motley 01/22/17 *at RV/#24 Syracuse 48-81 L 1900 (12)Emese Hof (6)Keyona Hayes 01/26/17 *NORTH CAROLINA W 100-88 1076 (24)Jessica Thomas (10)Keyona Hayes 01/29/17 *BOSTON COLLEGE W 58-51 1868 (15)Jessica Thomas (8)Keyona Hayes 02/02/17 *at Wake Forest W 79-56 419 (20)Jessica Thomas (9)Emese Hof 02/09/17 *VIRGINIA W 63-52 1008 (15)Jessica Thomas (13)Keyona Hayes 02/09/							(15)Erykah Davenport	
01/02/17 *at Pittsburgh W 82-50 904 (24)Laura Cornelius (6)Keyanna Harris 01/05/17 *at RV/#23 NC State W 67-64 2574 (18)Keyona Hayes (10)Keyona Hayes 01/08/17 *#7/6 NOTRE DAME 55-67 L 1546 (15)Jessica Thomas (6)Emese Hof 01/11/17 *#15/16 VIRGINIA TECH W 82-75 G85 (18)Adrienne Motley (7)Emese Hof 01/15/17 *at #9/8 Louisville 59-63 L 10016 (13)Adrienne Motley (6)Khaila Prather 01/22/17 *at RV/#24 Syracuse 48-81 L 1900 (12)Emese Hof (6)Keyona Hayes 01/26/17 *NORTH CAROLINA W 100-88 1076 (24)Jessica Thomas (10)Keyona Hayes 01/29/17 *BOSTON COLLEGE W 58-51 1868 (15)Jessica Thomas (8)Keyona Hayes 02/02/17 *at Wake Forest W 79-56 419 (20)Jessica Thomas (9)Emese Hof 02/06/17 *at #5/5 Florida State 71-80 L 3571 (17)Keyona Hayes (5)Emese Hof 02/09/17 *VIRGINIA W 63-52 1008 (15)Jessica Thomas (13)Keyona Hayes 02/09/17 *CLEMSON W 81-57 2312 (18)Jessica Thomas (5)Erykah Davenport 05/Keyanna Harris (5)Keyanna Harris	12/20/16	#MAINE	W	76-51		624	(21)Adrienne Motley	(10)Erykah Davenport
Columbia Columbia	12/29/16	*#7/7 FLORIDA STATE		66-81	L	1780	(20)Jessica Thomas	(6)Emese Hof
01/05/17 *at RV/#23 NC State W 67-64 2574 (18)Keyona Hayes (10)Keyona Hayes 01/08/17 *#7/6 NOTRE DAME 55-67 L 1546 (15)Jessica Thomas (6)Emese Hof 01/11/17 *#15/16 VIRGINIA TECH W 82-75 685 (18)Adrienne Motley (7)Emese Hof 01/15/17 *at #9/8 Louisville 59-63 L 10016 (13)Adrienne Motley (6)Khaila Prather 01/22/17 *at RV/#24 Syracuse 48-81 L 1900 (12)Emese Hof (6)Keyona Hayes 01/26/17 *NORTH CAROLINA W 100-88 1076 (24)Jessica Thomas (10)Keyona Hayes 01/29/17 *BOSTON COLLEGE W 58-51 1868 (15)Jessica Thomas (8)Keyona Hayes 02/02/17 *at Wake Forest W 79-56 419 (20)Jessica Thomas (9)Emese Hof 02/06/17 *at #5/5 Florida State 71-80 L 3571 (17)Keyona Hayes (5)Emese Hof 02/09/17 *VIRGINIA W 63-52 1008 (15)Jessica Thomas (13)Keyona Hayes 02/12/17 *CLEMSON W 81-57 2312 (18)Jessica Thomas (5)Erykah Davenport 05/Keyanna Harris (5)Erykah Davenport (5)Erykah Davenport (5)Erykah Davenport <	01/02/17	*at Pittsburgh	W	82-50		904	(24)Laura Cornelius	(6)Keyanna Harris
01/08/17 *#7/6 NOTRE DAME 55-67 L 1546 (15)Jessica Thomas (6)Emese Hof 01/11/17 *#15/16 VIRGINIA TECH W 82-75 685 (18)Adrienne Motley (7)Emese Hof 01/15/17 *at #9/8 Louisville 59-63 L 10016 (13)Adrienne Motley (6)Adrienne Motley 01/22/17 *at RV/#24 Syracuse 48-81 L 1900 (12)Emese Hof (6)Keyona Hayes 01/26/17 *NORTH CAROLINA W 100-88 1076 (24)Jessica Thomas (10)Keyona Hayes 01/29/17 *BOSTON COLLEGE W 58-51 1868 (15)Jessica Thomas (8)Keyona Hayes 02/02/17 *at Wake Forest W 79-56 419 (20)Jessica Thomas (9)Emese Hof 02/06/17 *at #5/5 Florida State 71-80 L 3571 (17)Keyona Hayes (5)Emese Hof 02/09/17 *VIRGINIA W 63-52 1008 (15)Jessica Thomas (13)Keyona Hayes 02/12/17 *CLEMSON W 81-57 2312 (18)Jessica Thomas (5)Erykah Davenport (5)Keyanna Harris								(6)Erykah Davenport
01/11/17 *#15/16 VIRGINIA TECH W 82-75 685 (18)Adrienne Motley (7)Emese Hof 01/15/17 *at #9/8 Louisville 59-63 L 10016 (13)Adrienne Motley (6)Adrienne Motley 01/22/17 *at RV/#24 Syracuse 48-81 L 1900 (12)Emese Hof (6)Keyona Hayes 01/26/17 *NORTH CAROLINA W 100-88 1076 (24)Jessica Thomas (10)Keyona Hayes 01/29/17 *BOSTON COLLEGE W 58-51 1868 (15)Jessica Thomas (8)Keyona Hayes 02/02/17 *at Wake Forest W 79-56 419 (20)Jessica Thomas (9)Emese Hof 02/06/17 *at #5/5 Florida State 71-80 L 3571 (17)Keyona Hayes (5)Emese Hof 02/09/17 *VIRGINIA W 63-52 1008 (15)Jessica Thomas (13)Keyona Hayes 02/12/17 *CLEMSON W 81-57 2312 (18)Jessica Thomas (5)Erykah Davenport (5)Keyanna Harris	01/05/17	*at RV/#23 NC State	W	67-64		2574	(18)Keyona Hayes	(10)Keyona Hayes
01/15/17 *at #9/8 Louisville 59-63 L 10016 (13)Adrienne Motley (6)Adrienne Motley 01/22/17 *at RV/#24 Syracuse 48-81 L 1900 (12)Emese Hof (12)Adrienne Motley (6)Keyona Hayes 01/26/17 *NORTH CAROLINA W 100-88 1076 (24)Jessica Thomas (10)Keyona Hayes 01/29/17 *BOSTON COLLEGE W 58-51 1868 (15)Jessica Thomas (8)Keyona Hayes 02/02/17 *at Wake Forest W 79-56 419 (20)Jessica Thomas (9)Emese Hof 02/06/17 *at #5/5 Florida State 71-80 L 3571 (17)Keyona Hayes (5)Emese Hof 02/09/17 *VIRGINIA W 63-52 1008 (15)Jessica Thomas (13)Keyona Hayes 02/12/17 *CLEMSON W 81-57 2312 (18)Jessica Thomas (5)Erykah Davenport (5)Keyanna Harris	01/08/17	*#7/6 NOTRE DAME		55-67	L	1546	(15)Jessica Thomas	(6)Emese Hof
(6)Khaila Prather 01/22/17 *at RV/#24 Syracuse 48-81 L 1900 (12)Emese Hof (6)Keyona Hayes 01/26/17 *NORTH CAROLINA W 100-88 1076 (24)Jessica Thomas (10)Keyona Hayes 01/29/17 *BOSTON COLLEGE W 58-51 1868 (15)Jessica Thomas (8)Keyona Hayes 02/02/17 *at Wake Forest W 79-56 419 (20)Jessica Thomas (9)Emese Hof 02/06/17 *at #5/5 Florida State 71-80 L 3571 (17)Keyona Hayes (5)Emese Hof 02/09/17 *VIRGINIA W 63-52 1008 (15)Jessica Thomas (13)Keyona Hayes 02/12/17 *CLEMSON W 81-57 2312 (18)Jessica Thomas (5)Erykah Davenport (5)Keyanna Harris	01/11/17	*#15/16 VIRGINIA TECH	W	82-75		685	(18)Adrienne Motley	(7)Emese Hof
01/22/17 *at RV/#24 Syracuse 48-81 L 1900 (12)Emese Hof (12)Adrienne Motley (6)Keyona Hayes 01/26/17 *NORTH CAROLINA W 100-88 1076 (24)Jessica Thomas (10)Keyona Hayes 01/29/17 *BOSTON COLLEGE W 58-51 1868 (15)Jessica Thomas (15)Laura Cornelius 02/02/17 *at Wake Forest W 79-56 419 (20)Jessica Thomas (9)Emese Hof (5)Emese Hof (5)Erykah Davenport 02/06/17 *at #5/5 Florida State 71-80 L 3571 (17)Keyona Hayes (5)Emese Hof (5)Erykah Davenport 02/09/17 *VIRGINIA W 63-52 1008 (15)Jessica Thomas (13)Keyona Hayes 02/12/17 *CLEMSON W 81-57 2312 (18)Jessica Thomas (5)Erykah Davenport (5)Keyanna Harris	01/15/17	*at #9/8 Louisville		59-63	L	10016	(13)Adrienne Motley	(6)Adrienne Motley
(12)Adrienne Motley 01/26/17 *NORTH CAROLINA W 100-88 1076 (24)Jessica Thomas (10)Keyona Hayes 01/29/17 *BOSTON COLLEGE W 58-51 1868 (15)Jessica Thomas (8)Keyona Hayes 02/02/17 *at Wake Forest W 79-56 419 (20)Jessica Thomas (9)Emese Hof 02/06/17 *at #5/5 Florida State 71-80 L 3571 (17)Keyona Hayes (5)Emese Hof 02/09/17 *VIRGINIA W 63-52 1008 (15)Jessica Thomas (13)Keyona Hayes 02/12/17 *CLEMSON W 81-57 2312 (18)Jessica Thomas (5)Erykah Davenport 05)Keyanna Harris								(6)Khaila Prather
01/26/17 *NORTH CAROLINA W 100-88 1076 (24)Jessica Thomas (10)Keyona Hayes 01/29/17 *BOSTON COLLEGE W 58-51 1868 (15)Jessica Thomas (8)Keyona Hayes 02/02/17 *at Wake Forest W 79-56 419 (20)Jessica Thomas (9)Emese Hof 02/06/17 *at #5/5 Florida State 71-80 L 3571 (17)Keyona Hayes (5)Emese Hof 02/09/17 *VIRGINIA W 63-52 1008 (15)Jessica Thomas (13)Keyona Hayes 02/12/17 *CLEMSON W 81-57 2312 (18)Jessica Thomas (5)Erykah Davenport (5)Keyanna Harris (5)Keyanna Harris	01/22/17	*at RV/#24 Syracuse		48-81	L	1900	(12)Emese Hof	(6)Keyona Hayes
01/29/17 *BOSTON COLLEGE W 58-51 1868 (15)Jessica Thomas (15)Laura Cornelius (8)Keyona Hayes 02/02/17 *at Wake Forest W 79-56 419 (20)Jessica Thomas (9)Emese Hof (5)Emese Hof 02/06/17 *at #5/5 Florida State 71-80 L 3571 (17)Keyona Hayes (5)Erykah Davenport 02/09/17 *VIRGINIA W 63-52 1008 (15)Jessica Thomas (13)Keyona Hayes 02/12/17 *CLEMSON W 81-57 2312 (18)Jessica Thomas (5)Erykah Davenport (5)Keyanna Harris							(12)Adrienne Motley	
(15) Laura Cornelius (15) Laura Cornel	01/26/17	*NORTH CAROLINA	W			1076	(24)Jessica Thomas	(10)Keyona Hayes
02/02/17 *at Wake Forest W 79-56 419 (20)Jessica Thomas (9)Emese Hof 02/06/17 *at #5/5 Florida State 71-80 L 3571 (17)Keyona Hayes (5)Emese Hof 02/09/17 *VIRGINIA W 63-52 1008 (15)Jessica Thomas (13)Keyona Hayes 02/12/17 *CLEMSON W 81-57 2312 (18)Jessica Thomas (5)Erykah Davenport (5)Keyanna Harris	01/29/17	*BOSTON COLLEGE	W	58-51		1868	(15)Jessica Thomas	(8)Keyona Hayes
02/06/17 *at #5/5 Florida State 71-80 L 3571 (17)Keyona Hayes (5)Emese Hof 02/09/17 *VIRGINIA W 63-52 1008 (15)Jessica Thomas (13)Keyona Hayes 02/12/17 *CLEMSON W 81-57 2312 (18)Jessica Thomas (5)Erykah Davenport (5)Keyanna Harris							(15)Laura Cornelius	
(5)Erykah Davenport 02/09/17 *VIRGINIA W 63-52 1008 (15)Jessica Thomas (13)Keyona Hayes (15)Adrienne Motley 02/12/17 *CLEMSON W 81-57 2312 (18)Jessica Thomas (5)Erykah Davenport (5)Keyanna Harris	02/02/17	*at Wake Forest	W	79-56		419	(20)Jessica Thomas	
02/09/17 *VIRGINIA W 63-52 1008 (15)Jessica Thomas (13)Keyona Hayes (15)Adrienne Motley 02/12/17 *CLEMSON W 81-57 2312 (18)Jessica Thomas (5)Erykah Davenport (5)Keyanna Harris	02/06/17	*at #5/5 Florida State		71-80	L	3571	(17)Keyona Hayes	(5)Emese Hof
(15)Adrienne Motley 02/12/17 *CLEMSON w 81-57 2312 (18)Jessica Thomas (5)Erykah Davenport (5)Keyanna Harris								(5)Erykah Davenport
02/12/17 *CLEMSON W 81-57 2312 (18)Jessica Thomas (5)Erykah Davenport (5)Keyanna Harris	02/09/17	*VIRGINIA	W	63-52		1008	(15)Jessica Thomas	(13)Keyona Hayes
(5)Keyanna Harris							(15)Adrienne Motley	
	02/12/17	*CLEMSON	W	81-57		2312	(18)Jessica Thomas	(5)Erykah Davenport
02/19/17 *at #13/14 Duke 70-83 L 4153 (23)Adrienne Motley (5)Emese Hof								(5)Keyanna Harris
	02/19/17	*at #13/14 Duke		70-83	L	4153	(23)Adrienne Motley	(5)Emese Hof

^{* =} Conference game

Attendance Summary	Games	Attend	Avg/Game
Home	14	19055	1361
Away	11	33338	3031
Neutral	1	150	150
Total	26	52543	2021

 ^{@ =} Kentucky Classic (Lexington, Ky.)
 ^ = Miami Thanksgiving Tournament (Coral Gables, Fla.)
 ! = ACC/Big Ten Challenge (Columbus, Ohio)
 # = Miami Holiday Tournament (Coral Gables, Fla.)



Miami Team Game-by-Game (as of Feb 19, 2017) All games

TEAM STATISTICS

				Total		3-Point	ers	Free thro	OWS		Rebou	nds								
Opponent	Date	Score		fg-fga	pct	3fg-fga	pct	ft-fta	pct	off	def	tot	avg	pf	а	t/o	blk	stl	pts	avg
at #19/19 Kentucky	11/11/16	66-82	L	26-63	.413	10-30	.333	4-6	.667	10	23	33	33.0	19	16	18	1	6	66	66.0
vs Albany	11/13/16	77-53	W	29-64	.453	12-30	.400	7-12	.583	22	24	46	39.5	17	20	30	4	15	77	71.5
CHARLOTTE	11/16/16	80-46	W	31-63	.492	10-19	.526	8-11	.727	11	33	44	41.0	21	21	16	2	14	80	74.3
at St. John's	11/20/16	62-50	W	17-49	.347	2-8	.250	26-39	.667	14	34	48	42.8	20	9	22	7	8	62	71.2
GRAMBLING STATE	11/25/16	89-61	W	35-70	.500	9-25	.360	10-14	.714	14	29	43	42.8	16	18	11	4	10	89	74.8
TEXAS TECH	11/27/16	74-56	W	30-66	.455	8-25	.320	6-9	.667	15	24	39	42.2	12	12	9	6	6	74	74.7
at #9/10 Ohio State	12/01/16	94-89	Wot	31-67	.463	7-15	.467	25-32	.781	10	30	40	41.9	24	18	13	0	5	94	77.4
OLD DOMINION	12/04/16	66-56	W	22-58	.379	4-11	.364	18-25	.720	8	29	37	41.2	18	13	15	4	15	66	76.0
LOYOLA CHICAGO	12/06/16	81-43	W	33-71	.465	10-31	.323	5-10	.500	17	31	48	42.0	17	20	13	7	15	81	76.6
at FIU	12/16/16	69-49	W	23-57	.404	8-16	.500	15-22	.682	15	28	43	42.1	20	9	17	7	7	69	75.8
COPPIN STATE	12/19/16	75-35	W	30-61	.492	9-25	.360	6-12	.500	21	31	52	43.0	14	19	16	1	9	75	75.7
MAINE	12/20/16	76-51	W	31-60	.517	6-15	.400	8-9	.889	15	25	40	42.8	18	17	14	2	4	76	75.8
#7/7 FLORIDA STATE	12/29/16	66-81	L	23-49	.469	9-19	.474	11-19	.579	6	19	25	41.4	17	14	18	2	7	66	75.0
at Pittsburgh	01/02/17	82-50	W	31-59	.525	8-19	.421	12-19	.632	12	24	36	41.0	16	19	15	2	12	82	75.5
at RV/#23 NC State	01/05/17	67-64	W	27-60	.450	2-10	.200	11-19	.579	16	25	41	41.0	25	12	16	2	6	67	74.9
#7/6 NOTRE DAME	01/08/17	55-67	L	21-56	.375	5-18	.278	8-12	.667	12	16	28	40.2	16	13	18	1	12	55	73.7
#15/16 VIRGINIA TECH	01/11/17	82-75	W	31-65	.477	7-17	.412	13-22	.591	12	26	38	40.1	20	17	15	5	5	82	74.2
at #9/8 Louisville	01/15/17	59-63	L	24-58	.414	6-19	.316	5-6	.833	8	23	31	39.6	20	15	11	2	8	59	73.3
at RV/#24 Syracuse	01/22/17	48-81	L	18-59	.305	4-20	.200	8-16	.500	18	19	37	39.4	29	12	23	2	7	48	72.0
NORTH CAROLINA	01/26/17	100-88	W	38-72	.528	8-20	.400	16-17	.941	18	27	45	39.7	17	18	15	2	5	100	73.4
BOSTON COLLEGE	01/29/17	58-51	W	17-52	.327	6-13	.462	18-28	.643	14	20	34	39.4	17	7	27	7	19	58	72.7
at Wake Forest	02/02/17	79-56	W	32-73	.438	8-25	.320	7-14	.500	16	22	38	39.4	18	17	13	4	19	79	73.0
at #5/5 Florida State	02/06/17	71-80	L	26-61	.426	5-13	.385	14-20	.700	10	21	31	39.0	28	7	18	5	8	71	72.9
VIRGINIA	02/09/17	63-52	W	25-58	.431	3-15	.200	10-22	.455	13	28	41	39.1	13	9	21	4	16	63	72.5
CLEMSON	02/12/17	81-57	W	28-58	.483	6-16	.375	19-23	.826	13	17	30	38.7	16	14	10	1	12	81	72.8
at #13/14 Duke	02/19/17	70-83	L	23-67	.343	7-28	.250	17-22	.773	13	17	30	38.4	26	12	12	2	11	70	72.7
Miami		1890		702-1596	.440	179-502	.357	307-460	.667	353	645	998	38.4	494	378	426	86	261	1890	72.7
Opponents		1619		590-1482	.398	126-455	.277	313-494	.634	320	596	916	35.2	471	289	485	90	187	1619	62.3

Games played: 26 Points/game: 72.7 FG Pct: 44.0 3FG Pct: 35.7 FT Pct: 66.7 Rebounds/game: 38.4 Assists/game: 14.5 Turnovers/game: 16.4 Assist/turnover ratio: 0.9 Steals/game: 10.0 Blocks/game: 3.3



Miami Combined Team Statistics (as of Feb 19, 2017) Conference games

RECORD:	OVERALL	HOME	AWAY	NEUTRAL
ALL GAMES	8-6	5-2	3-4	0-0
CONFERENCE	8-6	5-2	3-4	0-0
NON-CONFERENCE	0-0	0-0	0-0	0-0

					Total		3-Poi	nt	F-Thro	W		Rebou	ınds									
##	Player	gp-gs	min	avg	fg-fga	fg%	3fg-fga	3fg%	ft-fta	ft%	off	def	tot	avg	pf	dq	а	to	blk	stl	pts	avg
03	Jessica Thomas	14-14	459	32.8	67-169	.396	21-73	.288	51-66	.773	1	29	30	2.1	21	0	48	45	1	26	206	14.7
23	Adrienne Motley	13-13	415	31.9	68-164	.415	25-63	.397	24-36	.667	10	25	35	2.7	30	1	32	22	3	17	185	14.2
01	Laura Cornelius	14-3	369	26.4	42-106	.396	23-58	.397	17-24	.708	9	40	49	3.5	27	1	43	36	0	17	124	8.9
20	Keyona Hayes	14-13	312	22.3	43-89	.483	2-7	.286	19-37	.514	29	41	70	5.0	30	0	15	24	9	16	107	7.6
21	Emese Hof	14-3	274	19.6	43-79	.544	0-1	.000	12-19	.632	18	42	60	4.3	47	4	15	21	13	12	98	7.0
00	Keyanna Harris	14-11	251	17.9	27-61	.443	1-11	.091	10-16	.625	14	24	38	2.7	23	0	15	22	2	20	65	4.6
30	Erykah Davenport	14-11	226	16.1	26-56	.464	0-0	.000	10-21	.476	22	30	52	3.7	34	1	3	23	9	21	62	4.4
04	Shaneese Bailey	14-2	132	9.4	17-39	.436	0-3	.000	16-19	.842	10	8	18	1.3	25	1	3	13	0	6	50	3.6
12	Sarah Mortensen	13-0	94	7.2	11-28	.393	8-18	.444	2-5	.400	3	15	18	1.4	11	0	4	3	1	2	32	2.5
51	Serena-Lynn Geldof	4-0	15	3.8	3-5	.600	0-0	.000	2-2	1.000	3	3	6	1.5	3	0	0	1	0	1	8	2.0
05	Nigia Greene	12-0	105	8.8	7-22	.318	4-18	.222	2-2	1.000	5	6	11	0.9	6	0	6	6	0	1	20	1.7
25	Khaila Prather	13-0	124	9.5	8-25	.320	0-0	.000	2-8	.250	22	13	35	2.7	20	1	1	8	2	7	18	1.4
22	Zada Williams	5-0	16	3.2	2-2	1.000	0-0	.000	0-0	.000	0	2	2	0.4	0	0	0	0	1	0	4	0.8
15	Neydja Petithomme	4-0	8	2.0	0-2	.000	0-0	.000	2-4	.500	0	2	2	0.5	1	0	1	0	0	1	2	0.5
	Team										35	24	59					8				
	Total	14	2800		364-847	.430	84-252	.333	169-259	.653	181	304	485	34.6	278	9	186	232	41	147	981	70.1
	Opponents	14	2800		340-805	.422	71-245	.290	197-284	.694	190	328	518	37.0	279	-	176	270	55	105	948	67.7

TEAM STATISTICS	UM	OPP
SCORING	981	948
Points per game	70.1	67.7
Scoring margin	+2.4	-
FIELD GOALS-ATT	364-847	340-805
Field goal pct	.430	.422
3 POINT FG-ATT	84-252	71-245
3-point FG pct	.333	.290
3-pt FG made per game	6.0	5.1
FREE THROWS-ATT	169-259	197-284
Free throw pct	.653	.694
F-Throws made per game	12.1	14.1
REBOUNDS	485	518
Rebounds per game	34.6	37.0
Rebounding margin	-2.4	-
ASSISTS	186	176
Assists per game	13.3	12.6
TURNOVERŠ	232	270
Turnovers per game	16.6	19.3
Turnover margin	+2.7	-
Assist/turnover ratio	0.8	0.7
STEALS	147	105
Steals per game	10.5	7.5
BLOCKS	41	55
Blocks per game	2.9	3.9
ATTENDANCE	10275	23537
Home games-Avg/Game	7-1468	7-3362
Neutral site-Avg/Game	-	0-0
-		

Score by Periods	1st	2nd	3rd	4th	Totals
Miami	230	248	245	258	981
Opponents	237	204	234	273	948

	Date	Opponent		Score	Att.
*	12/29/16	#7/7 FLORIDA STATE	L	66-81	1780
*	01/02/17	at Pittsburgh	W	82-50	904
*	01/05/17	at RV/#23 NC State	W	67-64	2574
*	01/08/17	#7/6 NOTRE DAME	L	55-67	1546
*	01/11/17	#15/16 VIRGINIA TECH	W	82-75	685
*	01/15/17	at #9/8 Louisville	L	59-63	10016
*	01/22/17	at RV/#24 Syracuse	L	48-81	1900
*	01/26/17	NORTH CAROLINA	W	100-88	1076
*	01/29/17	BOSTON COLLEGE	W	58-51	1868
*	02/02/17	at Wake Forest	W	79-56	419
*	02/06/17	at #5/5 Florida State	L	71-80	3571
*	02/09/17	VIRGINIA	W	63-52	1008
*	02/12/17	CLEMSON	W	81-57	2312
*	02/19/17	at #13/14 Duke	L	70-83	4153

^{* =} Conference game



Miami Combined Team Statistics (as of Feb 19, 2017) All games

RECORD:	OVERALL	HOME	AWAY	NEUTRAL
ALL GAMES	19-7	12-2	6-5	1-0
CONFERENCE	8-6	5-2	3-4	0-0
NON-CONFERENCE	11-1	7-0	3-1	1-0

					Total		3-Poir	nt	F-Thro	W		Rebou	ınds									
##	Player	gp-gs	min	avg	fg-fga	fg%	3fg-fga	3fg%	ft-fta	ft%	off	def	tot	avg	pf	dq	а	to	blk	stl	pts	avg
03	Jessica Thomas	26-26	825	31.7	113-295	.383	40-133	.301	88-111	.793	2	55	57	2.2	36	0	104	73	1	44	354	13.6
23	Adrienne Motley	25-25	743	29.7	122-294	.415	49-124	.395	40-55	.727	17	53	70	2.8	54	1	72	41	9	24	333	13.3
01	Laura Cornelius	24-6	601	25.0	73-172	.424	39-95	.411	26-35	.743	20	60	80	3.3	46	1	67	56	0	30	211	8.8
20	Keyona Hayes	26-25	597	23.0	85-172	.494	6-14	.429	39-65	.600	52	103	155	6.0	54	0	33	47	19	24	215	8.3
30	Erykah Davenport	26-23	475	18.3	78-130	.600	0-0	.000	28-52	.538	53	74	127	4.9	68	2	9	40	18	39	184	7.1
21	Emese Hof	24-3	378	15.8	61-121	.504	0-1	.000	17-30	.567	30	65	95	4.0	66	4	21	31	21	15	139	5.8
00	Keyanna Harris	26-20	509	19.6	54-129	.419	7-28	.250	15-28	.536	38	57	95	3.7	42	0	30	41	3	39	130	5.0
05	Nigia Greene	24-0	324	13.5	37-87	.425	23-62	.371	6-9	.667	11	16	27	1.1	13	0	16	16	2	12	103	4.3
04	Shaneese Bailey	26-2	265	10.2	29-69	.420	0-9	.000	27-33	.818	18	29	47	1.8	43	1	10	31	1	14	85	3.3
12	Sarah Mortensen	24-0	192	8.0	23-61	.377	15-36	.417	4-9	.444	15	29	44	1.8	24	0	12	11	1	4	65	2.7
22	Zada Williams	11-0	44	4.0	8-10	.800	0-0	.000	3-4	.750	4	9	13	1.2	3	0	0	3	2	1	19	1.7
51	Serena-Lynn Geldof	11-0	52	4.7	7-13	.538	0-0	.000	3-3	1.000	7	9	16	1.5	11	0	0	4	4	3	17	1.5
25	Khaila Prather	25-0	207	8.3	12-41	.293	0-0	.000	9-22	.409	38	23	61	2.4	33	1	1	18	5	11	33	1.3
15	Neydja Petithomme	7-0	13	1.9	0-2	.000	0-0	.000	2-4	.500	0	2	2	0.3	1	0	3	1	0	1	2	0.3
	Team										48	61	109					13				
	Total	26	5225		702-1596	.440	179-502	.357	307-460	.667	353	645	998	38.4	494	10	378	426	86	261	1890	72.7
	Opponents	26	5225		590-1482	.398	126-455	.277	313-494	.634	320	596	916	35.2	471	-	289	485	90	187	1619	62.3

TEAM STATISTICS	UM	OPP
SCORING	1890	1619
Points per game	72.7	62.3
Scoring margin	+10.4	-
FIELD GOALS-ATT	702-1596	590-1482
Field goal pct	.440	.398
3 POINT FG-ATT	179-502	126-455
3-point FG pct	.357	.277
3-pt FG made per game	6.9	4.8
FREE THROWS-ATT	307-460	313-494
Free throw pct	.667	.634
F-Throws made per game	11.8	12.0
REBOUNDS	998	916
Rebounds per game	38.4	35.2
Rebounding margin	+3.2	-
ASSISTS	378	289
Assists per game	14.5	11.1
TURNOVERS	426	485
Turnovers per game	16.4	18.7
Turnover margin	+2.3	-
Assist/turnover ratio	0.9	0.6
STEALS	261	187
Steals per game	10.0	7.2
BLOCKS	86	90
Blocks per game	3.3	3.5
ATTENDANCE	19055	33488
Home games-Avg/Game	14-1361	11-3031
Neutral site-Avg/Game	-	1-150
-		

Score by Periods	1st	2nd	3rd	4th	OT	Totals
Miami	461	463	476	480	10	1890
Opponents	408	352	418	436	5	1619

	Date	Opponent		Score	Att.
@	11/11/16	at #19/19 Kentucky	L	66-82	4471
@	11/13/16	vs Albany	W	77-53	150
	11/16/16	CHARLOTTE	W	80-46	582
	11/20/16	at St. John's	W	62-50	695
٨	11/25/16	GRAMBLING STATE	W	89-61	725
٨	11/27/16	TEXAS TECH	W	74-56	722
!	12/01/16	at #9/10 Ohio State	Wot	94-89	4165
	12/04/16	OLD DOMINION	W	66-56	537
	12/06/16	LOYOLA CHICAGO	W	81-43	4989
	12/16/16	at FIU	W	69-49	470
#	12/19/16	COPPIN STATE	W	75-35	601
#	12/20/16	MAINE	W	76-51	624
*	12/29/16	#7/7 FLORIDA STATE	L	66-81	1780
*	01/02/17	at Pittsburgh	W	82-50	904
*	01/05/17	at RV/#23 NC State	W	67-64	2574
*	01/08/17	#7/6 NOTRE DAME	L	55-67	1546
*	01/11/17	#15/16 VIRGINIA TECH	W	82-75	685
*	01/15/17	at #9/8 Louisville	L	59-63	10016
*	01/22/17	at RV/#24 Syracuse	L	48-81	1900
*	01/26/17	NORTH CAROLINA	W	100-88	1076
*	01/29/17	BOSTON COLLEGE	W	58-51	1868
*	02/02/17	at Wake Forest	W	79-56	419
*	02/06/17	at #5/5 Florida State	L	71-80	3571
*	02/09/17	VIRGINIA	W	63-52	1008
*	02/12/17	CLEMSON	W	81-57	2312
*	02/19/17	at #13/14 Duke	L	70-83	4153

^{* =} Conference game

^{@ =} Kentucky Classic (Lexington, Ky.)
^ = Miami Thanksgiving Tournament (Coral Gables, Fla.)

^{! =} ACC/Big Ten Challenge (Columbus, Ohio)

^{# =} Miami Holiday Tournament (Coral Gables, Fla.)