

2018 MIAMI BASEBALL GAME NOTES

Contact: Camron Ghorbi • Miami Athletic Communications • 5821 San Amaro Drive • Coral Gables, FL 33146 Website: HurricaneSports.com • Facebook • Twitter • Instagram: @CanesBaseball Home to Four National Championships (1982, 1985, 1999, 2001) and 45 NCAA Postsasson Appearances

SERIES INFORMATION

Dates: Friday, May 11, 2018 - Sunday, May 13, 2018 Game Times (ET): 6 p.m. | 3 p.m. | 1 p.m. Site: Blacksburg, Va. | English Field at Union Park (4,000)

TV: ACC Network Extra (all three games)

Student Radio: WVUM 90.5 FM | WVUM.org (all games)

Twitter Updates: @CanesBaseball / @MiamiHurricanes Live Stats: HokieSports.com Postgame Recap: HurricaneSports.com

Series History: Miami leads, 31-8-0 Coral Gables: Miami leads, 16-2-0 Blacksburg: Miami leads, 15-6-0 Neutral Site: N/A First Meeting: April 8, 2005 - Miami won, 7-3 Last Meeting: May 20, 2017 - Miami won, 7-5 (10 innings) Streak: Miami, five wins

22-25, 11-13 ACC

	,
2017: Last Game:	31-27, 16-13 ACC (third place, Coastal) May 9, 2018 (Coral Gables, Fla.) 7-1 win, FGCU
Head Coach: DI Career: at Miami: vs. VT:	Jim Morris (Elon, 1973) 1,588-715-4 (37th season) 1,084-471-3 (25th season) 31-8-0

MIAMI


 Friday:
 SR LHP Jeb Bargfeldt (3-4, 3.62 ERA)

 Saturday:
 SO RHP Evan McKendry (5-6, 3.86 ERA)

 Sunday:
 TBA

VIRGIN	IA TE	CH 20-27, 8-16 ACC
2017: Last Game:		23-32, 9-21 ACC (t-sixth place, Coastal) May 9, 2018 (Morgantown, W.V.) 5-10 loss, at West Virginia
Head Coach DI Caree at Vi	er:	John Szefc (Drexel, 1989) 412-286-3 (13th season) 20-27 (first season)
Twitter:		@HokiesBaseball
Friday: Saturday: Sunday:	TBA TBA TBA	
LIAR	H MO	





Game 1: LHP Jeb Bargfeldt 3-4, 3.62 ERA

<u>Game 2</u>: RHP **Evan McKendry** 5-6, 3.86 ERA



<u>Game 3:</u> **TBA**

	POSSIBLE STARTING LINEUP										
Pos.	#	Player	AVG	AB	R	Η	2B	3B	HR	RBI	SB-SBA
С	31	Isaac Quinones	.317	139	17	44	10	0	1	24	1-1
1B	28	Raymond Gil	.208	101	13	21	5	1	3	15	3-4
2B	9	Willy Escala	.275	160	22	44	5	0	1	9	7-13
3B	10	Romy Gonzalez	.267	172	27	46	6	2	4	25	17-20
SS	16	Freddy Zamora	.307	179	27	55	11	3	1	23	16-19
LF	21	Hunter Tackett	.217	106	15	23	2	1	0	14	1-3
CF	4	Michael Burns	.256	172	25	44	7	2	0	20	6-9
RF	44	Dylan Cloonan	.282	78	10	22	8	0	0	9	1-3
DH	2	Danny Reyes	.289	76	11	22	7	0	4	11	1-1

2018 SCHEDULE (22-25, 11-13 ACC)

EBRUARY	(3-5)		
DATE	DAY	OPPONENT	TIME / RESULT
eb. 13	Saturday	FanFest & Alumni Game**	W, 2-0
Feb. 16	Friday	RUTGERS %	W, 7-1
Feb. 17	Saturday	RUTGERS	W, 8-5
Feb. 18	Sunday	RUTGERS %	L, 5-7
Feb. 21	Wednesday	MISSOURI	L, 0-9
Feb. 23	Friday	FLORIDA	L, 3-7
Feb. 24	Saturday	FLORIDA	L, 2-8
Feb. 25	Sunday	FLORIDA %	W, 2-0
eb. 28	Wednesday	at FAU %	L, 4-5
1ARCH (9-			
DATE		OPPONENT	TIME / RESULT
March 2	Friday	MAINE %	L, 1-6
March 3	Saturday	MAINE	W, 7-6 (16)
March 4	Sunday	MAINE %	W, 7-1
March 7	Wednesday	at FIU %	L, 3-5
March 9	Friday	NOTRE DAME* %	W, 3-0
1arch 10	Saturday	NOTRE DAME* (Game 1)	W, 9-0
March 10	Saturday	NOTRE DAME* (Game 2)	L, 5-9 (10)
March 14	Wednesday	at UCF	W, 4-3
March 16	Friday	at Duke*	L, 3-4
March 17	Saturday	at Duke*	L, 1-4
March 18	Sunday	at Duke*	W, 8-2
March 21 March 23	Wednesday Eriday		L, 9-11
March 23 March 24	Friday Saturdav	VIRGINIA* VIRGINIA* %	W, 3-2 (11) W 1-0
March 24 March 25	Saturday Sunday	VIRGINIA* % VIRGINIA*	W, 1-0
March 25 March 27	Sunday Tuesday	at Miami Marlins (exhibition	W, 8-1 1) L. 2-22
March 27	Wednesday	at FGCU	L, Z-ZZ
March 30	Friday	at Georgia Tech*	L, U-I L, 1-6
March 30	Saturday	at Georgia Tech*	L, 1-0 L, 4-13
			2, 1 10
APRIL (6-1 Date	DAY	OPPONENT	TIME / RESULT
April 1	Sunday	at Georgia Tech*	L, 1-4
April 4	Wednesday	FAU	L, 4-7
April 6	Friday	NORTH CAROLINA*	L, 4-8 (12)
April 7	Saturday	NORTH CAROLINA*	L, 6-9
April 8	Sunday	NORTH CAROLINA* %	W, 7-5 (5)
April 11	Wednesday	UCF	L, 0-4
April 13	Friday	at Clemson*	W, 12-11 (12)
April 14	Saturday	at Clemson* (Game 1)	W, 6-1
April 14	Saturday	at Clemson* (Game 2)	L, 3-8
April 18	Wednesday	FGCU	W, 8-1
April 20	Friday	PITTSBURGH* %	L, 1-2
April 21	Saturday	PITTSBURGH* (Game 1)	L, 0-3
April 21	Saturday	PITTSBURGH* (Game 1)	W, 3-0
April 25	Wednesday	FIU	L, 6-14
April 27	Friday	at #14 Florida State*	L, 0-2
April 28	Saturday	at #14 Florida State*	L, 1-10
April 29	Sunday	at #14 Florida State*	W, 11-5
MAY (4-0)			
DATE	DAY	OPPONENT	TIME / RESULT
May 4	Friday	BETHUNE-COOKMAN%	W, 4-2
May 5	Saturday	BETHUNE-COOKMAN	W, 8-7
May 6	Sunday	BETHUNE-COOKMAN%	W, 12-11
May 9	Wednesday	FGCU	W, 7-1
May 11	Friday	at Virginia Tech*	6 p.m.
May 12	Saturday	at Virginia Tech*	3 p.m.
May 13	Sunday	at Virginia Tech*	1 p.m.
May 15	Tuesday	STETSON	7 p.m.
iuy i J	-	BOSTON COLLEGE*%	7 p.m.
May 17	Thursday	BUSION COLLEGE /6	
•	Friday	BOSTON COLLEGE*%	7 p.m.
May 17	-		-

Home games in CAPS, played at Mark Light Field in Coral Gables, Fla.

* indicates Atlantic Coast Conference game

% indicates game will be carried on 790 The Ticket | all games carried on WVUM 90.5 FM All home games carried on ACC Network Extra

UNIVERSITY INFORMATION

Location	Coral Gables, Fla.
Enrollment	15,629
Founded	1925
Nickname	Hurricanes
Colors	Orange (PMS 1665), Green (PMS 3435) and White
President	Dr. Julio Frenk
Athletics Director	Blake James
Conference	Atlantic Coast Conference
Stadium / Capacity	Alex Rodriguez Park at Mark Light Field / 4,999
Ticket Office Phone	305-284-2263

BASEBALL COACHING / SUPPORT STAFF

BASEBALL COACHING / SO	
Head Coach	Jim Morris
Record at Miami / Seasons	1,084-471-3 (.710) / 24+
Career Division Record / Seasons	1,588-715-4 (.697) / 36+
Career Coaching Record / Seasons	1,719-754-4 (.702) / 40+
Associate Head Coach / Recruiting Coor. / H	litting Gino DiMare (Miami, 1998)
Assistant Coach / Pitching	J.D. Arteaga (Miami, 2002)
Assistant Coach / Catchers Norb	erto Lopez (Nova Southeastern, 1999)
Strength & Conditioning Coach	Brian Gabriel (Incarnate Word, 1996)
Athletic Trainer	H.R. Powell (Montclair State, 2013)
Director of Baseball Operations / Camps	Robert "G.M." McDaniel (FIU, 2003)
PROGRAM HISTORY	
First Year of Baseball	1940
All-Time Program Record	2,558-1,055-18 (.707)
College World Series Appearances / Last	25 / 2016
College World Series Record	48-42 (.533)
NCAA Regional Appearances/ Last	45 / 2016
NCAA Regional Record	125-44 (.740)
NCAA Super Regional Appearances / Last	12 / 2016
NCAA Super Regional Record	18-11 (.621)
Last Postseason Opponent	UC Santa Barbara / 2016
	College World Series (Omaha, Neb.)
Result	Lost, 3-5

POSTSEASON HISTORY

National Championships: 4 (1982, 1985, 1999, 2001)

College World Series Appearances: 25 (1974, 1978, 1979, 1980, 1981, 1982, 1984, 1985, 1986, 1988, 1989, 1992, 1994, 1995, 1996, 1997, 1998, 1999, 2001, 2003, 2004, 2006, 2008, 2015, 2016)

Super Regional Appearances: 12 (1999, 2000, 2001, 2002, 2003, 2004, 2005, 2006, 2008, 2010, 2015, 2016)

Super Regional Titles: 8 (1999, 2001, 2003, 2004, 2006, 2008, 2015, 2016)

NCAA Regional Appearances: 45 (1971, 1973, 1974, 1975, 1976, 1977, 1978, 1979, 1980, 1981, 1982, 1983, 1984, 1985, 1986, 1987, 1988, 1989, 1990, 1991, 1992, 1993, 1994, 1995, 1996, 1997, 1998, 1999, 2000, 2001, 2002, 2003, 2004, 2005, 2006, 2007, 2008, 2009, 2010, 2011, 2012, 2013, 2014, 2015, 2016)

NCAA Regional Titles: 29 (1974, 1978, 1979, 1980, 1981, 1982, 1984, 1985, 1986, 1988, 1989, 1992, 1994, 1995, 1996, 1997, 1998, 1999, 2001, 2002, 2003, 2004, 2005, 2006, 2008, 2010, 2015, 2016)







3256B2

2018 UNIVERSITY OF MIAMI BASEBALL ROSTER

No.	Name	B/T	POS.	HT.	WT.	Year	Hometown / High School / Previous School
0	Gregory Veliz	L/R	RHP	6-2	205	So.	Key West, Fla. (North Broward Prep)
2	Danny Reyes	R/R	OF	6-2	215	Jr.	Miami Springs, Fla. (Broward) (Florida) (Mater Academy)
4	Michael Burns	R/R	OF	5-9	180	RSr.	Littleton, Colo. (Cisco College) (Wichita St.) (Columbine)
7	Chris McMahon	R/R	RHP	6-2	190	Fr.	West Chester, Pa. (West Chester Bayard Rustin)
9	Willy Escala	R/R	INF	5-10	180	Fr.	Miami, Fla. (South Dade)
10	Romy Gonzalez	R/R	INF	6-2	200	Jr.	Miami, Fla. (American Senior)
13	Tyler Paige	R/R	INF	5-10	185	Fr.	Miami, Fla. (Westminster Christian)
14	Evan McKendry	R/R	RHP	6-3	210	So.	Pembroke Pines, Fla. (North Broward Prep)
16	Freddy Zamora	R/R	INF	6-1	180	Fr.	Miami, Fla. (Miami Killian Senior)
18	Michael Mediavilla	R/L	LHP	6-5	225	Sr.	Hialeah, Fla. (Mater Academy)
19	Jeb Bargfeldt	L/L	LHP	6-0	175	Sr.	Owasso, Okla. (Cisco College) (Wichita St.) (Owasso)
21	Hunter Tackett	R/R	OF	6-3	186	Sr.	Knoxville, Tenn. (NW Fla. St.) (Auburn) (Anderson County)
22	Albert Maury, Jr.	R/R	RHP	6-2	205	Sp.	Miami, Fla. (Belen Jesuit)
24	Michael Amditis	R/R	С	5-11	190	RFr	Boca Raton, Fla. (Boca Raton Community)
27	Daniel Epstein	L/L	LHP	6-0	175	RJr.	Weston, Fla. (University School)
28	Raymond Gil	R/R	INF	6-0	215	Fr.	Miami, Fla. (Gulliver Prep)
30	Alex Toral	L/L	1B	6-1	225	Fr.	Davie, Fla. (Archbishop McCarthy)
31	Isaac Quinones	R/R	С	5-9	189	Fr.	Pembroke Pines, Fla. (West Broward)
32	Alex Ruiz	R/R	RHP	6-1	195	Fr.	Miami, Fla. (Westminster Christian)
34	Daniel Rivero	R/R	RHP	6-3	200	So.	Davie, Fla. (Pembroke Pines Charter)
35	Andrew Cabezas	R/R	RHP	6-0	180	Jr.	Miami Gardens, Fla. (Coral Gables Senior)
36	Jeremy Cook	L/L	LHP	6-1	205	Fr.	Weston, Fla. (Flanagan)
37	Kam Lane	R/R	OF	6-2	195	Jr.	Eagle, Idaho (Salt Lake Community College) (Eagle)
38	Connor Allen	L/L	1B	6-4	210	Fr.	Merritt Island, Fla. (Merritt Island)
39	Cooper Hammond	R/R	RHP	6-3	205	RSr.	Venice, Fla. (Venice Senior)
43	Gabe Rivera	R/R	OF	5-11	210	Fr.	Miami, Fla. (Miami Killian Senior)
44	Dylan Cloonan	L/L	LHP/OF	6-2	194	Fr.	Cutler Bay, Fla. (Westminster Christian)
45	Joe Sparber	R/R	С	6-1	205	Fr.	Lincroft, N.J. (Christian Brothers Academy)
47	Michael Perez	R/R	RHP	6-1	210	RSr.	Miami, Fla. (Miami Dade College) (FIU) (Killian)
51	Tony Jenkins	R/R	OF	6-0	190	Fr.	Rockledge, Fla. (Holy Trinity Episcopal)
52	Frankie Bartow	R/R	RHP	6-3	200	Jr.	Miami, Fla. (TERRA)
99	Daniel Federman	L/R	RHP	6-0	195	Fr.	Pembroke Pines, Fla. (Archbishop McCarthy)

Head Coach: Jim Morris, Elon (1973), 25th season Assistant Coaches: Gino DiMare, Miami (1998), 19th season J.D. Arteaga, Miami (2002), 16th season Norberto Lopez, Nova Southeastern (1999), third season Student Coach: Chris Diaz, Miami (first season) Strength & Conditioning Coach: Brian Gabriel, Incarnate Word (1996), fifth season Director of Baseball Operations & Camps: Robert McDaniel, FIU (2003), 16th season Athletic Trainer: H.R. Powell, Montclair State (2013), third season **Communications**: Camron Ghorbi, Miami (2011), seventh season

PRONUNCIATION GUIDE

Michael Amditis J.D. Arteaga Jeb Bargfeldt Frankie **Bartow** Andrew Cabezas Gino **DiMare** Michael Mediavilla Isaac Quinones Danny **Reyes** Gregory Veliz

am-DEE-tiss ar-tee-AH-gah BARG-feld bar-TOE kuh-BAY-suss duh-MAWR-ee med-EE-uh-VEE-uh keh-NYO-nez RAY-iss vuh-LEEZ







3 JIM MORRIS

HEAD COACH

THE HURRICANES' SKIPPER

1999 & 2001 National Coach of the Year (*CBN*) 1999 & 2001 National Coach of the year (*ABCA*) 1994 Coach of the Year (*Baseball America*) 2008 ACC Coach of the Year



It doesn't matter if his roster is full of rookies or veterans, University of Miami head coach Jim Morris continues to produce some of college baseball's most consistent and dominant teams entering his 25th and final season in Coral Gables. With a talented staff around him, Morris' Hurricanes are continually the class of collegiate baseball, having won national titles in 1999 and 2001 and the ACC Baseball Regular Season Championship in 2008, 2014 and 2016.

In his 24-season tenure at Miami, no program has qualified for the College World Series as much as Morris and his Hurricanes. Miami, which has qualified for the NCAA Tournament on 45 occasions, has made it to Omaha in 13 of Morris' 24 seasons in Coral Gables - including most recently in 2016, when Miami was awarded the No. 3 national seed for the NCAA postseason.

Morris set an NCAA record for guiding a program to the CWS in each of his first six years at UM. In addition, Morris has won 17 of 23 NCAA Regional appearances at UM, including a record 13 straight to start his tenure in Coral Gables. His teams qualified for NCAA Regionals for a streak of 32 straight years, beginning with his final nine seasons (1985-1993) at Georgia Tech and his first 23 seasons at Miami (1994-2016).

A three-time national coach of the year and 2008 Atlantic Coast Conference Coach of the Year, Morris has directed the Hurricanes to a 1,084-468-3 (.703) mark since arriving in 1994. Including his 12 seasons at Georgia Tech (1982-93), Morris has forged a 1,588-713-4 (.693) Division I record in 36 years as a head coach. Overall, Morris has been the head coach at the collegiate level for 40-plus seasons, spending the first four at DeKalb (Ga.) C.C. from 1976-79, and has recorded a 1,719-751-4 (.698) mark.

In addition to carrying on Miami's great baseball reputation in the last 24 years, Morris personally led the charge in the construction of Alex Rodriguez Park, and logged hundreds of hours raising funds for the stadium's renovation prior to its reopening in 2009.

Two Hurricanes were selected in the 2017 Major League Baseball First-Year Player Draft; junior outfielder Carl Chester was selected in the 12th round by Tampa Bay and junior righhander Jesse Lepore was drafted in the 24th round by Colorado. The Hurricanes finished sixth in the overall ACC standings in 2017 and advanced to the semifinals of the ACC Championship in Louisville, Ky.

Morris reached two coaching milestones in 2016, as he led the program to its 25th College World Series appearance in history, its third straight ACC Coastal Division title and the program's second ACC Regular Season Championship in a three-year span.

Morris became just the sixth coach in the history of Division I baseball to reach the 1,500-win plateau when Miami topped Louisville 8-4 in dramatic fashion on March 18, 2016. Eight days later, Miami topped Clemson 5-4 in 11 innings - also in walk-off fashion - to send Morris to his 1,000th win at the helm of the Hurricanes.

Under his direction, the Hurricanes set the program record for fielding percentage with a sparkling .983 mark in 2016, a figure that ranked best nationwide. Seven Hurricanes were selected in the 2016 Major League Baseball First-Year Player Draft, including the program's first first-round selection since 2010 in catcher Zack Collins (No. 10, Chicago



White Sox). Morris also helped guide two Hurricanes to a pair of major awards: Collins became the first Hurricane to win the Johnny Bench Award as the nation's top collegiate catcher in 2016, while Bryan Garcia set the program saves record and became the first Hurricane to win the NCBWA Stopper of the Year Award.

Morris entered 2015 as among the winningest active coaches in Division I baseball with 1,435 wins. He wasted little time in moving up the record books, moving into sole possession of eighth place in all-time wins (1,439) on Feb. 15 with a 25-4 win over Rutgers and then seventh place with a 9-5 win over Louisville on March 7 (1,445).

Miami captured the 2014 ACC Regular Season Championship under his watch, recording 24 wins in conference play for the first time in program history. Morris reached two coaching milestones in the first half of the 2014 season. He became just the eighth Division I coach to reach 1,400 wins in a 5-2 win over Boston College on March 8, and won his 900th game at Miami in a 7-1 upset of No. 3 Virginia on March 22.

Among the players Morris coached at Miami that have gone on to play in the Major Leagues are Peter O'Brien (Kansas City), Chris Hermann (Arizona), Yasmani Grandal (Los Angeles Dodgers), Jemile Weeks (Boston), Danny Valencia (Oakland), Jon Jay (Chicago), Yonder Alonso (Oakland), Ryan Braun (Milwaukee), Ryan Jackson (St. Louis), Pat Burrell (Philadelphia), Alex Cora (New York Mets), Bobby Hill (San Diego), Aubrey Huff (Detroit), Chris Perez (Cleveland), Cesar Carrillo (San Diego), Brian Barton (St. Louis), Gaby Sanchez (Florida), Charlton Jimerson (Houston), Jay Tessmer (New York Yankees), Danny Graves (Cincinnati) and Jason Michaels (Houston), among many others. From his days at Georgia Tech include Nomar Garciaparra (Los Angeles), Jay Payton (Oakland) and Jason Varitek (Boston).

FAMILY MAN

Coach Morris and his wife Nhan live in Miami with their six-year old son, James W. Morris IV (Will).









USA TODAY POLL (5/7)

WEEKEND NEWS & NOTES

UM TRAVELS TO VA TECH FOR COASTAL CLASH

• The University of Miami will continue its 25th and final season under the direction of head coach Jim Morris with a weekend series against host Virginia Tech at English Field at Union Park (May 11-13).

 The series marks Miami's last true road trip of the year; the Hurricanes close the regular season with four straight home games - one against Stetson (May 15) and three games against Boston College (May 17-19) - before the 2018 ACC Baseball Championship.

• Miami carries a commanding 31-8 all-time mark against the Hokies into the series, including a 15-6 lead in games played in Virginia. Miami has won five straight series against Virginia Tech and is 13-2 in the last 15 head-to-head matchups dating to 2013.

• Senior lefthander Jeb Bargfeldt (3-4, 3.62 ERA) will take the hill for Miami on Friday night at 6 p.m. Virginia Tech's starter is TBD.

MORRIS CLOSING LEGENDARY 41-YEAR CAREER

 Head coach Jim Morris - the fifth-winningest coach in the history of Division I baseball and second-winningest active coach - is in his 25th and final season at the helm in Coral Gables in 2018. This season marks Morris' 41st as a head coach in the college baseball ranks.

• The "Jim Morris Final Season" logo has been painted behind home plate for all home games at The Light, and a jersey patch with the logo adorns every one of the Hurricanes' uniform combos.

MIDWEEK REWIND: CANES TOP EAGLES, 7-1

• The Miami Hurricanes earned a season series victory over the FGCU Eagles with a 7-1 Wednesday in the third and final matchup.

• The Hurricanes got seven strong innings from junior Andrew Cabezas, who allowed just one unearned run and one hit with seven strikeouts. He walked five and earned his sixth win of the year.

 Nine different Hurricanes reached base and three Canes had multi-hit efforts in the win; Miami out-hit the Eagles, 10-3, and senior **Cooper Hammond** pitched the final two innings to seal the win.

UM RIDING SEASON-LONG WINNING STREAK

• The University of Miami continues the month of May - the final month of the regular season - Friday night against Virginia Tech. UM is riding a season-long five game winning streak into Friday.

• Miami has a 4-0 record in May heading into the VT series opener.

• The Hurricanes have just one nonconference game remaining on the season, coming on May 15 vs. Stetson at The Light, UM has the No. 3 strength of schedule and No. 65 RPI (WarrenNolan.com).

 Miami has two Atlantic Coast Conference series remaining; three games at Virginia Tech (May 11-13) and three games at home against Boston College (May 17-19).

ZAMORA A FROSH ALL-AMERICA CANDIDATE

• Freshman shortstop Freddy Zamora has been one of Miami's top players in his first season, and leads the Hurricanes in several offensive categories in 2018.

• Zamora ranks first or is at least tied for first on Miami in hits (55). runs (27), at bats (179), doubles (11), triples (three), total bases (75), slugging percentage (.419) and on-base percentage (.399).

 Zamora ranks second in walks (22), steals (16), and attempts (19). ranks first in hit-by-pitch (6) and has the fewest strikeouts (16).



LAST TEN MATCHUPS (Miami, 9-1)

5/20/18	Miami 7, VT 5 (10) (Coral Gables)
5/19/18	Miami 3, VT 1 (G2) (Coral Gables)
5/19/18	Miami 4, VT 2 (G1) (Coral Gables)
3/13/17	Miami 7, VT 2 (Blacksburg)
3/12/17	Miami 11, VT 6 (Blacksburg)
3/11/17	VT 14, Miami 3 (Blacksburg)
4/12/15	Miami 9, VT 1 (Coral Gables)
4/11/15	Miami 14, VT 4 (Coral Gables)
4/10/15	Miami 11, VT 1 (Coral Gables)
4/6/14	Miami 9, VT 2 (Blacksburg)

WINNINGEST ACTIVE COACHES (5/10)

1) Mike Martin (Florida State) - 1,977 2) JIM MORRIS (Miami) - 1,587 3) Mike Fox (North Carolina) - 1,419 4) Paul Mainieri (LSU) - 1,407 5) John Anderson (Minnesota) - 1,277

1) Florida* 2) Stanford 3) Oregon State 4) North Carolina* 5) North Carolina State T-6) Clemson* T-6) Arkansas 8) Mississippi 9) Southern Mississippi 10) Texas Tech 11) Duke* 12) East Carolina 13) Florida State* 14) UCLA 15) Georgia 16) Minnesota 17) Auburn 18) Texas 19) Kentucky 20) Texas A&M 21) Connecticut 22) Oklahoma State 23) Coastal Carolina 24) Tennessee Tech 25) Stetson* * indicates 2018 opponent

2018 ACC PRESEASON POLL

Atlantic Division 1) Florida State (13) - 95 2) Louisville - 78 3) Clemson - 70 4) NC State - 53 5) Wake Forest (1) - 52 6) Boston College - 25 7) Notre Dame - 19

Coastal Division

1) North Carolina (12) - 96 2) Virginia (2) - 83 3) Duke - 62 4) MIAMI - 60 5) Georgia Tech - 46 6) Virginia Tech - 27

7) Pittsburgh - 18

Overall Champion:

Florida State (10) North Carolina - 3 Wake Forest - 1





WEEKEND NEWS & NOTES

YOUNGSTERS LEADING THE WAY FOR MIAMI

• Miami has started 10 different true freshman and one redshirt freshman this season and the results have been impressive. The Hurricanes also battled early injuries to some top contributors.

• Isaac Quinones leads the Hurricanes with a .317 average, and behind him is Freddy Zamora (.307). Freshman Willy Escala has started 46 of 47 games this year, while freshman Daniel Federman has one of the lowest ERAs on the team at 2.30. He has totaled 54.2 innings on the hill this season - fourth most on Miami.

Freshman 1B Alex Toral is second on UM with 20 walks this year.

FEDERMAN DOING IT ALL IN FIRST SEASON

• Freshman **Daniel Federman** has been impressive in many roles, including a midweek starter, despite picking up a loss in his last start.

• Federman's 2.30 ERA is lowest among all non-relief pitchers and the second-lowest mark among any Miami pitcher on staff.

• On March 28 against FGCU, Federman was a hard-luck loser in a 1-0 loss vs. the Eagles (March 28). Federman allowed just four hits and had a career-high seven strikeouts against the Eagles. The one run he allowed was unearned, as Miami fell in a pitchers' duel.

• Federman is holding opponents to a paltry .202 batting average this season. He has made four starts and totaled 21 appearances.

UM RECOVERING FROM MIDYEAR INJURY BUG

• Freshman Chris McMahon (meniscus), junior Danny Reyes (torn ligament in thumb) and redshirt freshman catcher Michael **Amditis** (bone bruise) were among the Canes battling early injuries.

• Amditis made his return with a start behind the plate on March 30 and McMahon returned the same day. McMahon has made five appearances this season, including three straight midweek starts.

• Reyes, who was hurt sliding on Feb. 25 against Florida, missed 25 games this season before returning in Game 1 at Clemson (April 13).

• The Hurricanes have already lost relievers Albert Maury, Jr., and Alex Ruiz to season-ending Tommy John surgeries.

CABEZAS ENJOYING MOVE TO THE ROTATION

• In the series finale against Duke on March 18, junior righthander Andrew Cabezas made his first start since a 2016 NCAA Super Regional game against Boston College.

 The results were impressive - Cabezas tossed six shutout innings for Miami and struck out five batters. Since that game, Cabezas has been Miami's No. 3 starter and has been impressive in that role.

• He matched his outing with another six innings against No. 24 Virginia to finish off a sweep on March 25.

• More recently, Cabezas earned the first ACC Pitcher of the Week honors of his career for a dominant performance vs. Pitt on April 21.

• Cabezas, who tossed seven innings at FSU in a win on April 29, tossed seven innings against FGCU last time out in a win on May 9. He is expected to start May 15 against Stetson at Mark Light Field.

HIGH EXPECTATIONS

• The Hurricanes were ranked in the top 25 in three preseason polls: #9 by Perfect Game, #20 by Collegiate Baseball Newspaper and **#24** in the USA TODAY preseason coaches poll.

2017 RETURNING TEAM LEADERS

OFFENSE

Average: Amditis (.357) Games Played: Gonzalez (58) Games Started: Gonzalez (58) At Bats: Gonzalez (223) Runs: Gonzalez (37) Hits: Gonzalez (59) **Doubles**: Gonzalez (9) **Triples**: Burns (3) Home Runs: Gonzalez (11) Runs Batted In: Gonzalez (38) Total Bases: Gonzalez (103) Slugging: Gonzalez (.462) Walks: Gonzalez (27) **On-Base**: Amditis (.438) Steals: Gonzalez (13)

PITCHING

ERA: Cabezas (2.15) Wins: Bargfeldt (7) Losses: Mediavilla (5) Appearances: Cabezas (35) Starts: Bargfeldt (15) **Complete Games**: Bargfeldt (1) Saves: Bartow (12) Innings: Bargfeldt (87.0) Hits Allowed: Bargfeldt/Mediavilla (62) Runs Allowed: Mediavilla (45) Earned Runs Allowed: Mediavilla (37) Walks: Mediavilla (40) Strikeouts: Cabezas (80) Wild Pitches: Mediavilla (9) **B/AVG**: Veliz (.166)

THE LAST TIME A HURRICANE...

Led Off Game with HR.... Had Six Hits in a Game... Five Hits...

Two Hits in One Inning... Hit Three HR's in a Game... Two HR's... Hit Two HR's in One Inning... Hit Pinch Hit HR... Hit Inside the Park HR... Hit Grand Slam... Hit for the Cycle...

Recorded 10 RBI in One Game... Nine RBI... Eight RBI... Seven RBI... Six RBI...

Threw Complete Game Shutout... Recorded Back-to-Back CG's... Recorded CG 1-Hit S/O.... Recorded a Perfect Game... Recorded a No-Hitter (non-PG)...

Struck Out 10 Batters... Recorded Three-Pitch Inning... Recorded Three Pickoffs in a Game... Recorded Three-Pitch Inning...

Carl Chester (3/21/2015 vs. Wake Forest) Back-to-Back Games with Leadoff HR ... Charlton Jimerson (6/09/2001, 6/11/2001) Mark Sobolewski (3/18/2008 vs. Cornell) George Iskenderian (6/12/2015 vs. FAU) Zack Collins (3/6/2016 vs. Manhattan) David Thompson (5/15/2015 vs. Georgia Tech) Romy Gonzalez (5/5/2017 vs. Bethune-Cookman) Kevin Brown (3/16/1999 vs. Ohio State) Johnny Ruiz (4/8/2017 vs. Duke) Paco Figueroa (5/8/2005 vs. Jacksonville) Michael Burns (4/22/2017 vs. Florida State) Gaby Sanchez (5/2/2003 vs. Pace)

> Kevin Brown (5/27/2001 vs. Stetson) David Thompson (5/15/2015 vs. Georgia Tech) Danny Valencia (4/9/2005 vs. Virginia) Michael Burns (3/12/2017 vs. Georgia Tech) Jacob Heyward (5/16/2015 vs. Georgia Tech)

Andrew Cabezas (4/21/2018 vs. Pitt (2)) David Gil (5/12/2000, 5/27/2000) Thomas Woodrey (5/14/2015 vs. Georgia Tech) Javi Salas (3/4/2014 vs. Villanova) Alex Fernandez (3/18/1989 vs. Maine)

> Andrew Cabezas (4/21/2018 vs. Pitt (2)) Chris Hernandez (6/2/2010 vs. Florida) Brian Walker (3/16/2001 vs. East Carolina) Chris Hernandez (6/2/2010 vs. Florida)



WEEKEND NEWS & NOTES

Mckendry Shining in Sophomore Season

· Sophomore RHP Evan McKendry has been one of Miami's brighest stars this season, emerging as the top strikeoutp pitcher on staff in a breakthrough year.

• McKendry's 95 strikeouts were tied for the second-most in the ACC entering the week and his 11.8 strikeouts-per-nine ranking is the third-best in the ACC, behind only Griffin Roberts and RJ Freure.

 McKendry was named ACC Co-Pitcher of the Week on March 26, earning his third honor of the season and fourth by a Hurricane this year. He tossed seven shutout innings, striking out a career high-tying 12 batters in a 1-0 win over Virginia.

 McKendry tossed the first complete game of his career in a dominant effort at #8 Clemson on April 14, and followed that up with a nine-strikeout performance in 6.2 innings vs. Pitt on April 21.

 McKendry was also named ACC Pitcher of the Week Feb. 26 after helping Miami hand No. 1 Florida its first loss of the season on Feb. 25.

'FAB-5' A BIG PART OF MIAMI INFIELD IN 2018

· Four true freshmen and one redshirt freshman comprised the University of Miami's starting infield during the opening weekend against Rutgers, marking the first time in Jim Morris' 25 years that such a young group started in the field. That group got even younger when an all-true freshman infield started in Miami's series at Duke.

• 1B Alex Toral, 2B Willy Escala, SS Freddy Zamora, 3B Raymond Gil and C Michael Amditis all started in each of the three games against Rutgers. C Isaac Quinones emerged as starting catcher in Amditis' absence after he suffered a bone bruise vs. FAU (Feb. 28).

FRESHMEN SEEING KEY ROLES IN FIRST YEARS

• UM's top four hitters - Freddy Zamora (.317), Isaac Quinones

(.307), Dylan Cloonan (.282) and Willy Escala (.275) - are freshmen. • Of Miami's 14 players who have started 12 or more games, eight are freshmen - players above, as well as Tony Jenkins (18), Raymond Gil (27), Alex Toral (28) & Gabe Rivera (14).

JEB! SOUTHPAW DELIVERING ON FRIDAYS

• Senior lefthander Jeb Bargfeldt, an All-ACC Second Team selection a season ago, picked up where he left off in his first start of the season, tossing five innings to pick up a win against Rutgers on Opening Day.

• In 27 career starts at Miami, Bargfeldt has allowed two or fewer total runs in 18, including vs. Rutgers, Maine, Notre Dame, Virginia, Pittsburgh, Florida State and Bethune-Cookman this year.

TORAL. RIVERA IN ELITE COMPANY WITH HRs

• Freshman 1B Alex Toral joined elite company when he swatted his first hit as a Hurricane over the fence for a three-run home run in a 7-5 win over Rutgers on Sat., Feb. 17.

 Toral became the first Hurricane to connect on a home run for his first collegiate hit since Chicago White Sox' first-round draft pick Zack Collins did so in 2014. The last player before Collins did it was Cleveland Indians' All-Star slugger Yonder Alonso in 2006.

 Freshman Gabe Rivera managed the same feat in a game against Georgia Tech on March 30, crushing a two-run homer. Rivera has two home runs and nine RBI this season in 19 games.

	Jim Mo	orris Era (22-3)	
2018	Rutg	ers W, 7-1	4
2017	Rutg	ers W, 3-0	6
2016	Rutg	,	7
2015	Rutg	ers W, 5-2	7
2014	Main	-	2
2013	Rutg	ers W, 5-4	1 1
2012	Rutg		1
2011	Rutg	, , , ,	1
2010	Rutg	ers W, 12-1	1
2009	Rutg	ers W, 12-1 ers W, 6-1 nnati W, 3-1 er L, 5-6	1
1	Cinci	nnati W, 3-1	1
1	Merce		1
2006		W, 17-3	1
2005		W, 7-0	
	Florid		
2003		W, 12-7	2
1	Tenn		2
2001		W, 9-3	
2000	-		ľ
1999	-		
	Barry		
1	Hawa	,	
	Barry		1
	FAU	W, 5-2	
1994	Barry	W, 8-0	3
			4
ACO	C YEAR	-BY-YEAR RECORDS	
2018	11-13	T-Fourth Place, Coastal	7

MORRIS ERA: OPENING DAY

16-13 Third Place, Coastal 21-7 **First Place, Coastal** 22-8 **First Place, Coastal** 24-6 **First Place, Coastal** 14-16 Fifth Place, Coastal 16-14 Third Place, Coastal 19-10 Fourth Place, Coastal 20-10 Third Place, Coastal 18-12 Third Place, Coastal 23-5 22) Tennessee Tech First Place, Coastal 23) Texas A&M 17-13 Third Place, Coastal 24) Auburn 25) 2006 17-13 Florida State* Fourth Place, Coastal 2005 19-10-1 Third Place, ACC* * indicates 2018 opponent * no Atlantic / Coastal division split

	P	ERFECT GAME POLL (5/7)
	1)	Florida*
	2)	Stanford
	3)	Oregon State
	4)	North Carolina State
	5)	Clemson*
	6)	Mississippi
	7)	Southern Mississippi
	8)	Arkansas
	9)	Texas Tech
	10)	North Carolina*
	11)	Duke*
	11) 12) 13)	East Carolina
	13)	Minnesota
	14)	Texas
	15)	Florida State*
	16)	Auburn
	17)	Kentucky
		UCLA
	18)	UCLA
	19)	Indiana
	20)	Georgia
	21)	Texas A&M
	22)	South Florida
	23)	Stetson*
	24)	Connecticut
	25)	Tennessee Tech
		* indicates 2018 opponent
	СО	LLEGIATE BASEBALL POLL (5/7)
	1)	Stanford
	2)	Florida*
	3)	North Carolina*
	4)	Oregon State
	5)	Clemson*
	6)	Arkansas
	7)	North Carolina State
	8)	UCLA
	9)	Georgia
	10)	Duke*
	11)	South Carolina
	12)	Mississippi
	13)	Southern Mississippi
	14)	Oklahoma State
ļ	15)	Michigan
ļ	16)	Texas
ļ	17)	St. John's
ļ	18)	Minnesota
ļ	10)	Texas Tech
ļ		Houston
	20)	
	21)	East Carolina



@CanesBaseball @Coach3Morris

2017

2016

2015

2014

2013

2012

2011

2010

2009

2008

2007

WEEKEND NEWS & NOTES

SUAREZ CALLED UP BY SAN FRANCISCO

• Lefthander Andrew Suarez (2012-2015) became the 54th Hurricane to make it to MLB when he made his San Francisco debut in a start on April 11 and picked up his first win on May 6.

REYES ANOTHER IMPACT NEWCOMER

• Junior outfielder **Danny Reyes** was another key addition to the Hurricanes this offseason after transferring in from Broward College.

 A power bat from Mater Academy and a native of Miami Springs, Fla., Reves missed 25 games with a torn ligament in his thumb. Despite that, he leads the Hurricanes in home runs, with four.

THE DESTINATION IS THE SAME: OMAHA

 Miami made its second straight trip to the College World Series in **2016**, marking the program's 25th all-time trip to Omaha, Neb.

 Miami's 25 College World Series trips are the second-most of any program in the country. The Hurricanes have won 48 games in the College World Series, the fourth-most of any program; Miami's four national championships rank fifth-most.

 Since the NCAA began award national seeds prior to 1999, Miami has been among the top eight seven times.

GIL. MCMAHON PICK 'THE U' OVER 'THE SHOW'

• Freshmen Raymond Gil (37th round, Oakland) and Chris McMahon (33rd round, Atlanta) both spurned professional overtures for a career at Miami after being selected in the 2017 MLB Draft.

 McMahon was ranked No. 76 overall in Baseball America's list of the top 500 MLB Draft-eligible prospects. Fellow freshmen Alex Toral (No. 199), Gabe Rivera (No. 329) and Connor Allen (No. 440) also cracked Baseball America rankings.

 Miami's class was ranked as the eighth-best group nationwide by both Baseball America and D1Baseball in their yearly rankings.

MIAMI IS #MLBU

 No school in the ACC has had more players drafted than Miami, which has seen 282 players picked into the professional ranks including seven in 2016. Since 1990, UM has produced 181 draft picks - 18 more than the next-highest ACC total (163, Clemson).

"FROM THE CORNER OF PONCE & SAN AMARO"

• For the third consecutive season, every single one of the Miami Hurricanes' home baseball games at Mark Light Field will be broadcast and carried live on ACC Network Extra.

 790 The Ticket (WAXY-AM) will be carrying 15 regular season games as well as all postseason baseball, including the ACC Championship and NCAA tournament. J

 Joe Zagacki, the Voice of the Hurricanes, will be carrying those games on 790 The Ticket.

 WVUM 90.5 FM, the student radio station at Miami, carries every Hurricanes Baseball game, home and away. They are live on local airwaves and also at WVUM.org.

• 990 AM ESPN Deportes has also picked up a selection of games, giving Miami fans three different radio outlets to tune into Hurricanes Baseball in 2018.

		D1 Baseball Poll (5/7)		G	iAME-W	INNING	HITS / I	RBI
	1)	Florida*	DAT	ΓE	OPP.	PLAYER	HIT/RBI	INNING
	2)	Stanford			Rutgers	Amditis	FC RBI	B-2
	3)	Oregon State	2/1		Rutgers	Burns	2-RBI 1B	B-3
	4)	Mississippi	2/2 3/3		Florida Maine	Burns Toral	rbi 2b Rbi 1b	B-5 B-15
	5)	Arkansas	3/4		Maine	Jenkins	2-RBI 3B	B-4
	6)	North Carolina*	3/9		ND	Tackett	2-RBI 2B	
	7)	UCLA			ND (1)	Escala	solo HR	B-3
	8)	North Carolina State			at UCF	Quinones	6-3 g/o	T-6
	9)	Texas Tech	L 1'		at Duke Virginia	Perez Gil	rbi 2b Rbi 1b	T-1 B-11
	10)	Clemson*			Virginia	Gonzalez	RBI 3B	B-2
	11)	Southern Mississippi	3/2	5	Virginia	Quinones	2-RBI 2B	B-1
	12)	East Carolina	4/8		UNC	Zamora	2-RBI 2B	
	13)	Duke*	L 1 '		Clemson	Zamora	RBI 1B	T-12
	14)	Kentucky			Clemson (1) FGCU	Gonzalez	2-RBI 2B RBI 5-3	T-4 B-1
	15)	Indiana			Pitt (2)	Burns	RBI 1B	B-2
	16)	Florida State*			@FSU	Quinones	3-R HR	T-5
	17)	Oklahoma State	5/4		B-CU	Tackett	Sac Fly	B-2
	18)	Coastal Carolina	5/5 5/6		B-CU B-CU	Cloonan Gonzalez	rbi 1b Rbi 1b	B-9 B-9
	19)	Connecticut	5/0		FGCU	Cloonan	RBI 1B	в-9 В-2
	20)	Minnesota	-, -					
	21)	Texas A&M						
	22)	South Florida						
	23)	Vanderbilt						
	24)	Texas						
	25)	Tennessee Tech						
		* indicates 2018 opponent						
L	R	ASERALI AMEDICA DOLL (5/7)			HOME RI	IN TRA	CKFR (1	9)
		ASEBALL AMERICA POLL (5/7)	DAI					
	1)	Florida*	DA 1	ΓE	OPP.	PLAYER	RUNS	INNING
	1) 2)	Florida* Stanford	DA 1 2/10 2/17	ΓΕ 6				
	1) 2) 3)	Florida* Stanford North Carolina*	2/16 2/17 2/2	TE 6 7 3	OPP. Rutgers Rutgers Florida	PLAYER Reyes Toral Perez	RUNS 2-R 3-R 2-R	INNING B-3 B-3 B-1
	1) 2) 3) 4)	Florida* Stanford North Carolina* Oregon State	2/16 2/17 2/2 2/2	FE 6 7 3 8	OPP. Rutgers Rutgers Florida at FAU	PLAYER Reyes Toral Perez Perez	RUNS 2-R 3-R 2-R 2-R	INNING B-3 B-3 B-1 T-3
	1) 2) 3) 4) 5)	Florida* Stanford North Carolina* Oregon State Mississippi	2/16 2/17 2/2 2/2 2/2 3/2	TE 6 7 3 8	OPP. Rutgers Rutgers Florida at FAU Maine	PLAYER Reyes Toral Perez Perez Gonzalez	RUNS 2-R 3-R 2-R 2-R solo	INNING B-3 B-3 B-1 T-3 B-6
	1) 2) 3) 4) 5) 6)	Florida* Stanford North Carolina* Oregon State Mississippi Arkansas	2/16 2/17 2/2 2/2 3/2 3/10	TE 6 7 3 8	OPP. Rutgers Rutgers Florida at FAU Maine ND (1)	PLAYER Reyes Toral Perez Perez	RUNS 2-R 3-R 2-R 2-R	INNING B-3 B-3 B-1 T-3
	1) 2) 3) 4) 5) 6) 7)	Florida* Stanford North Carolina* Oregon State Mississippi Arkansas North Carolina State	2/1(2/1) 2/2 3/2 3/1(3/2 3/3	TE 5 7 3 8 0 1	OPP. Rutgers Florida at FAU Maine ND (1) FAU at GT	PLAYER Reyes Toral Perez Perez Gonzalez Escala	RUNS 2-R 3-R 2-R 2-R solo solo solo 2-R	INNING B-3 B-3 B-1 T-3 B-6 B-3 B-2 T-7
	1) 2) 3) 4) 5) 6) 7) 8)	Florida* Stanford North Carolina* Oregon State Mississippi Arkansas North Carolina State Clemson*	2/10 2/17 2/2 2/2 3/2 3/10 3/2 3/3 4/1	TE 5 7 3 8 0 1	OPP. Rutgers Florida at FAU Maine ND (1) FAU at GT at GT	PLAYER Reyes Toral Perez Perez Gonzalez Escala Gil Rivera Gonzalez	RUNS 2-R 3-R 2-R 2-R solo solo solo 2-R solo	INNING B-3 B-1 T-3 B-6 B-3 B-2 T-7 T-3
	1) 2) 3) 4) 5) 6) 7) 8) 9)	Florida* Stanford North Carolina* Oregon State Mississippi Arkansas North Carolina State Clemson* Duke*	2/10 2/12 2/2 3/2 3/10 3/2 3/3 4/1 4/7	TE 5 7 3 8 0 1	OPP. Rutgers Florida at FAU Maine ND (1) FAU at GT at GT UNC	PLAYER Reyes Toral Perez Gonzalez Escala Gil Rivera Gonzalez Rivera	RUNS 2-R 3-R 2-R solo solo 2-R solo 3-R	INNING B-3 B-1 T-3 B-6 B-3 B-2 T-7 T-3 B-1
	1) 2) 3) 4) 5) 6) 7) 8) 9) 10)	Florida* Stanford North Carolina* Oregon State Mississippi Arkansas North Carolina State Clemson* Duke* Texas Tech	2/10 2/17 2/2 2/2 3/2 3/10 3/2 3/3 4/1	TE 5 7 3 8 0 1 1	OPP. Rutgers Florida at FAU Maine ND (1) FAU at GT at GT	PLAYER Reyes Toral Perez Perez Gonzalez Escala Gil Rivera Gonzalez	RUNS 2-R 3-R 2-R 2-R solo solo solo 2-R solo	INNING B-3 B-1 T-3 B-6 B-3 B-2 T-7 T-3
	1) 2) 3) 4) 5) 6) 7) 8) 9) 10) 11)	Florida* Stanford North Carolina* Oregon State Mississippi Arkansas North Carolina State Clemson* Duke* Texas Tech UCLA	2/10 2/17 2/2 3/2 3/10 3/2 3/3 4/1 4/7 4/7 4/7 4/12	TE 5 7 3 8 0 1 1 3 1	OPP. Rutgers Florida at FAU Maine ND (1) FAU at GT at GT UNC UNC Clemson Pitt (2)	PLAYER Reyes Toral Perez Gonzalez Escala Gil Rivera Gonzalez Rivera Zamora Gonzalez Reyes	RUNS 2-R 3-R 2-R solo solo solo 2-R solo 3-R solo 2-R solo 2-R solo 2-R solo 3-R solo solo solo solo solo	INNING B-3 B-3 B-1 T-3 B-6 B-3 B-2 T-7 T-3 B-1 B-7 T-2 B-4
	1) 2) 3) 4) 5) 6) 7) 8) 9) 10)	Florida* Stanford North Carolina* Oregon State Mississippi Arkansas North Carolina State Clemson* Duke* Texas Tech UCLA Georgia	2/10 2/17 2/2 3/2 3/10 3/2 3/3 4/1 4/7 4/7 4/7 4/7 4/2 4/2	TE 5 7 3 8 0 1 1 5 1 5	OPP. Rutgers Florida at FAU Maine ND (1) FAU at GT at GT UNC UNC Clemson Pitt (2) FIU	PLAYER Reyes Toral Perez Gonzalez Escala Gil Rivera Gonzalez Rivera Zamora Gonzalez Reyes Gonzalez	RUNS 2-R 3-R 2-R solo solo 2-R solo 3-R solo 3-R solo 3-R solo solo solo solo	INNING B-3 B-3 B-1 T-3 B-6 B-3 B-2 T-7 T-3 B-1 B-7 T-2 B-4 B-7 T-2 B-4 B-7
	1) 2) 3) 4) 5) 6) 7) 8) 9) 10) 11) 12)	Florida* Stanford North Carolina* Oregon State Mississippi Arkansas North Carolina State Clemson* Duke* Texas Tech UCLA	2/10 2/17 2/2 3/2 3/10 3/2 3/3 4/1 4/7 4/7 4/7 4/12	TE 6 7 3 8 0 1 1 5 5 5	OPP. Rutgers Florida at FAU Maine ND (1) FAU at GT at GT UNC UNC Clemson Pitt (2) FIU FIU	PLAYER Reyes Toral Perez Gonzalez Escala Gil Rivera Gonzalez Rivera Zamora Gonzalez Reyes	RUNS 2-R 3-R 2-R solo solo 2-R solo 2-R solo 2-R solo 3-R solo 3-R solo solo solo solo solo solo solo solo	INNING B-3 B-3 B-1 T-3 B-6 B-3 B-2 T-7 T-3 B-1 B-7 T-2 B-4
	1) 2) 3) 4) 5) 6) 7) 8) 9) 10) 11) 12) 13)	Florida* Stanford North Carolina* Oregon State Mississippi Arkansas North Carolina State Clemson* Duke* Texas Tech UCLA Georgia Southern Mississippi	2/10 2/17 2/2 3/2 3/10 3/2 3/3 3/3 4/1 4/7 4/7 4/7 4/7 4/1 4/2 4/2 4/2	TE 6 7 3 8 0 1 1 5 5 8	OPP. Rutgers Florida at FAU Maine ND (1) FAU at GT at GT UNC UNC Clemson Pitt (2) FIU	PLAYER Reyes Toral Perez Gonzalez Escala Gil Rivera Gonzalez Rivera Zamora Gonzalez Reyes Gonzalez Reyes	RUNS 2-R 3-R 2-R solo solo 2-R solo 3-R solo 3-R solo 3-R solo solo solo solo	INNING B-3 B-3 B-1 T-3 B-6 B-3 B-2 T-7 T-3 B-1 B-7 T-2 B-4 B-7 B-7 B-7
	1) 2) 3) 4) 5) 6) 7) 8) 9) 10) 11) 12) 13) 14)	Florida* Stanford North Carolina* Oregon State Mississippi Arkansas North Carolina State Clemson* Duke* Texas Tech UCLA Georgia Southern Mississippi East Carolina	2/11(2/12) 2/2 3/2 3/11(3/2 3/33 4/1 4/7 4/7 4/7 4/7 4/2 4/2 4/2 4/2 5/6	TE 6 7 3 0 1 1 5 5 8 9	OPP. Rutgers Florida at FAU Maine ND (1) FAU at GT at GT UNC UNC Clemson Pitt (2) FIU FIU @FSU @FSU B-CU	PLAYER Reyes Toral Perez Gonzalez Escala Gil Rivera Gonzalez Rivera Zamora Gonzalez Reyes Gonzalez Reyes Gonzalez Reyes Gil Quinones Gil	RUNS 2-R 3-R 2-R solo solo 2-R solo solo 3-R solo 3-R solo solo solo 3-R solo solo	INNING B-3 B-3 B-1 T-3 B-6 B-3 B-2 T-7 T-3 B-1 B-7 T-2 B-4 B-7 B-7 B-7 T-8 T-5 B-2
	1) 2) 3) 4) 5) 6) 7) 8) 9) 10) 11) 12) 13) 14) 15) 16) 17)	Florida* Stanford North Carolina* Oregon State Mississippi Arkansas North Carolina State Clemson* Duke* Texas Tech UCLA Georgia Southern Mississippi East Carolina Minnesota	2/18 2/2 2/2 3/2 3/10 3/2 3/3 4/1 4/7 4/7 4/7 4/2 4/2 4/2 4/2 4/2	TE 6 7 3 0 1 1 5 5 8 9	OPP. Rutgers Florida at FAU Maine ND (1) FAU at GT at GT UNC UNC Clemson Pitt (2) FIU FIU @FSU @FSU	PLAYER Reyes Toral Perez Gonzalez Escala Gil Rivera Gonzalez Rivera Zamora Gonzalez Reyes Gonzalez Reyes Gonzalez Reyes Gil Quinones	RUNS 2-R 3-R 2-R solo solo 2-R solo solo 3-R solo 3-R solo solo solo 3-R solo	INNING B-3 B-3 B-1 T-3 B-6 B-3 B-2 T-7 T-3 B-1 B-7 T-2 B-4 B-7 B-7 T-8 T-8 T-5
	1) 2) 3) 4) 5) 6) 7) 8) 9) 10) 11) 12) 13) 14) 15) 16) 17) 18)	Florida* Stanford North Carolina* Oregon State Mississippi Arkansas North Carolina State Clemson* Duke* Texas Tech UCLA Georgia Southern Mississippi East Carolina Minnesota Florida State* Texas Auburn	2/11(2/12) 2/2 3/2 3/11(3/2 3/33 4/1 4/7 4/7 4/7 4/7 4/2 4/2 4/2 4/2 5/6	TE 6 7 3 0 1 1 5 5 8 9	OPP. Rutgers Florida at FAU Maine ND (1) FAU at GT at GT UNC UNC Clemson Pitt (2) FIU FIU @FSU @FSU B-CU	PLAYER Reyes Toral Perez Gonzalez Escala Gil Rivera Gonzalez Rivera Zamora Gonzalez Reyes Gonzalez Reyes Gonzalez Reyes Gil Quinones Gil	RUNS 2-R 3-R 2-R solo solo 2-R solo solo 3-R solo 3-R solo solo solo 3-R solo solo	INNING B-3 B-3 B-1 T-3 B-6 B-3 B-2 T-7 T-3 B-1 B-7 T-2 B-4 B-7 B-7 B-7 T-8 T-5 B-2
	1) 2) 3) 4) 5) 6) 7) 8) 9) 10) 11) 12) 13) 14) 15) 16) 17) 18) 19)	Florida* Stanford North Carolina* Oregon State Mississippi Arkansas North Carolina State Clemson* Duke* Texas Tech UCLA Georgia Southern Mississippi East Carolina Minnesota Florida State* Texas Auburn Coastal Carolina	2/11(2/12) 2/2 3/2 3/11(3/2 3/33 4/1 4/7 4/7 4/7 4/7 4/2 4/2 4/2 4/2 5/6	TE 6 7 3 0 1 1 5 5 8 9	OPP. Rutgers Florida at FAU Maine ND (1) FAU at GT at GT UNC UNC Clemson Pitt (2) FIU FIU @FSU @FSU B-CU	PLAYER Reyes Toral Perez Gonzalez Escala Gil Rivera Gonzalez Rivera Zamora Gonzalez Reyes Gonzalez Reyes Gonzalez Reyes Gil Quinones Gil	RUNS 2-R 3-R 2-R solo solo 2-R solo solo 3-R solo 3-R solo solo solo 3-R solo solo	INNING B-3 B-3 B-1 T-3 B-6 B-3 B-2 T-7 T-3 B-1 B-7 T-2 B-4 B-7 B-7 B-7 T-8 T-5 B-2
	1) 2) 3) 4) 5) 6) 7) 8) 9) 10) 11) 12) 13) 14) 15) 16) 17) 18) 19) 20)	Florida* Stanford North Carolina* Oregon State Mississippi Arkansas North Carolina State Clemson* Duke* Texas Tech UCLA Georgia Southern Mississippi East Carolina Minnesota Florida State* Texas Auburn Coastal Carolina Oklahoma State	2/11(2/12) 2/2 3/2 3/11(3/2 3/33 4/1 4/7 4/7 4/7 4/7 4/2 4/2 4/2 4/2 5/6	TE 6 7 3 0 1 1 5 5 8 9	OPP. Rutgers Florida at FAU Maine ND (1) FAU at GT at GT UNC UNC Clemson Pitt (2) FIU FIU @FSU @FSU B-CU	PLAYER Reyes Toral Perez Gonzalez Escala Gil Rivera Gonzalez Rivera Zamora Gonzalez Reyes Gonzalez Reyes Gonzalez Reyes Gil Quinones Gil	RUNS 2-R 3-R 2-R solo solo 2-R solo solo 3-R solo 3-R solo solo solo 3-R solo solo	INNING B-3 B-3 B-1 T-3 B-6 B-3 B-2 T-7 T-3 B-1 B-7 T-2 B-4 B-7 B-7 B-7 T-8 T-5 B-2
	1) 2) 3) 4) 5) 6) 7) 8) 9) 10) 11) 12) 13) 14) 15) 16) 17) 18) 19) 20) 21)	Florida* Stanford North Carolina* Oregon State Mississippi Arkansas North Carolina State Clemson* Duke* Texas Tech UCLA Georgia Southern Mississippi East Carolina Minnesota Florida State* Texas Auburn Coastal Carolina Oklahoma State Kentucky	2/11(2/12) 2/2 3/2 3/11(3/2 3/33 4/1 4/7 4/7 4/7 4/7 4/2 4/2 4/2 4/2 5/6	TE 6 7 3 0 1 1 5 5 8 9	OPP. Rutgers Florida at FAU Maine ND (1) FAU at GT at GT UNC UNC Clemson Pitt (2) FIU FIU @FSU @FSU B-CU	PLAYER Reyes Toral Perez Gonzalez Escala Gil Rivera Gonzalez Rivera Zamora Gonzalez Reyes Gonzalez Reyes Gonzalez Reyes Gil Quinones Gil	RUNS 2-R 3-R 2-R solo solo 2-R solo solo 3-R solo 3-R solo solo solo 3-R solo solo	INNING B-3 B-3 B-1 T-3 B-6 B-3 B-2 T-7 T-3 B-1 B-7 T-2 B-4 B-7 B-7 B-7 T-8 T-5 B-2
	1) 2) 3) 4) 5) 6) 7) 8) 9) 10) 11) 12) 13) 14) 15) 16) 17) 18) 19) 20) 21) 22)	Florida* Stanford North Carolina* Oregon State Mississippi Arkansas North Carolina State Clemson* Duke* Texas Tech UCLA Georgia Southern Mississippi East Carolina Minnesota Florida State* Texas Auburn Coastal Carolina Oklahoma State Kentucky Stetson*	2/11(2/12) 2/2 3/2 3/11(3/2 3/33 4/1 4/7 4/7 4/7 4/7 4/2 4/2 4/2 4/2 5/6	TE 6 7 3 0 1 1 5 5 8 9	OPP. Rutgers Florida at FAU Maine ND (1) FAU at GT at GT UNC UNC Clemson Pitt (2) FIU FIU @FSU @FSU B-CU	PLAYER Reyes Toral Perez Gonzalez Escala Gil Rivera Gonzalez Rivera Zamora Gonzalez Reyes Gonzalez Reyes Gonzalez Reyes Gil Quinones Gil	RUNS 2-R 3-R 2-R solo solo 2-R solo solo 3-R solo 3-R solo solo solo 3-R solo solo	INNING B-3 B-3 B-1 T-3 B-6 B-3 B-2 T-7 T-3 B-1 B-7 T-2 B-4 B-7 B-7 B-7 T-8 T-5 B-2
	1) 2) 3) 4) 5) 6) 7) 8) 9) 10) 11) 12) 13) 14) 15) 16) 17) 18) 19) 20) 21) 22) 23)	Florida* Stanford North Carolina* Oregon State Mississippi Arkansas North Carolina State Clemson* Duke* Texas Tech UCLA Georgia Southern Mississippi East Carolina Minnesota Florida State* Texas Auburn Coastal Carolina Oklahoma State Kentucky Stetson* South Florida	2/11(2/12) 2/2 3/2 3/11(3/2 3/33 4/1 4/7 4/7 4/7 4/7 4/2 4/2 4/2 4/2 5/6	TE 6 7 3 0 1 1 5 5 8 9	OPP. Rutgers Florida at FAU Maine ND (1) FAU at GT at GT UNC UNC Clemson Pitt (2) FIU FIU @FSU @FSU B-CU	PLAYER Reyes Toral Perez Gonzalez Escala Gil Rivera Gonzalez Rivera Zamora Gonzalez Reyes Gonzalez Reyes Gonzalez Reyes Gil Quinones Gil	RUNS 2-R 3-R 2-R solo solo 2-R solo solo 3-R solo 3-R solo solo solo 3-R solo solo	INNING B-3 B-3 B-1 T-3 B-6 B-3 B-2 T-7 T-3 B-1 B-7 T-2 B-4 B-7 B-7 B-7 T-8 T-5 B-2
	1) 2) 3) 4) 5) 6) 7) 8) 9) 10) 11) 12) 13) 14) 15) 16) 17) 18) 19) 20) 21) 22) 23) 24)	Florida* Stanford North Carolina* Oregon State Mississippi Arkansas North Carolina State Clemson* Duke* Texas Tech UCLA Georgia Southern Mississippi East Carolina Minnesota Florida State* Texas Auburn Coastal Carolina Oklahoma State Kentucky Stetson* South Florida Tennessee Tech	2/11(2/12) 2/2 3/2 3/11(3/2 3/33 4/1 4/7 4/7 4/7 4/7 4/2 4/2 4/2 4/2 5/6	TE 6 7 3 0 1 1 5 5 8 9	OPP. Rutgers Florida at FAU Maine ND (1) FAU at GT at GT UNC UNC Clemson Pitt (2) FIU FIU @FSU @FSU B-CU	PLAYER Reyes Toral Perez Gonzalez Escala Gil Rivera Gonzalez Rivera Zamora Gonzalez Reyes Gonzalez Reyes Gonzalez Reyes Gil Quinones Gil	RUNS 2-R 3-R 2-R solo solo 2-R solo solo 3-R solo 3-R solo solo solo 3-R solo solo	INNING B-3 B-3 B-1 T-3 B-6 B-3 B-2 T-7 T-3 B-1 B-7 T-2 B-4 B-7 B-7 B-7 T-8 T-5 B-2
	1) 2) 3) 4) 5) 6) 7) 8) 9) 10) 11) 12) 13) 14) 15) 16) 17) 18) 19) 20) 21) 22) 23)	Florida* Stanford North Carolina* Oregon State Mississippi Arkansas North Carolina State Clemson* Duke* Texas Tech UCLA Georgia Southern Mississippi East Carolina Minnesota Florida State* Texas Auburn Coastal Carolina Oklahoma State Kentucky Stetson* South Florida	2/11(2/12) 2/2 3/2 3/11(3/2 3/33 4/1 4/7 4/7 4/7 4/7 4/2 4/2 4/2 4/2 5/6	TE 6 7 3 0 1 1 5 5 8 9	OPP. Rutgers Florida at FAU Maine ND (1) FAU at GT at GT UNC UNC Clemson Pitt (2) FIU FIU @FSU @FSU B-CU	PLAYER Reyes Toral Perez Gonzalez Escala Gil Rivera Gonzalez Rivera Zamora Gonzalez Reyes Gonzalez Reyes Gonzalez Reyes Gil Quinones Gil	RUNS 2-R 3-R 2-R solo solo 2-R solo solo 3-R solo 3-R solo solo solo 3-R solo solo	INNING B-3 B-3 B-1 T-3 B-6 B-3 B-2 T-7 T-3 B-1 B-7 T-2 B-4 B-7 B-7 B-7 T-8 T-5 B-2

D1 Basahall Doll (5/7)



19	JEB BAR	GFELDT	SR	LHP	OWASSO, OKLA.	6-0, 175 LB.				
C		The Bargfeldt Profile		Favorite Pitch: Changeu	Ip					
		B/T: L/L		Favorite Sport (non-ba	seball): Football					
Te		High School: Owasso		Favorite Movie: Lone Su	ırvior					
6		Junior College: Cisco (TX)		Favorite Actor: Matt Da	mon					
	6/10	Other College: Wichita State		Favorite Music Type: Co	puntry					
		Career Record: 10-7		Favorite Athlete (non-l	baseball): Russell Wilson					
		Career ERA: 2.92		Favorite Baseball Player: Madison Bumgarner						
	• /			Major: Criminology / M	inors: Communications, History					

Senior (2018)...

Picked up where he left off in 2017 with another impressive performance on Opening Day, tossing five innings of one-run ball and picking up the win vs. Rutgers (Feb. 16)...Struggled vs. Florida (Feb. 23), allowing career-high nine hits and career high-tying five earned...Rebounded with 7.1 innings against Maine (March 2), allowing just one run with three strikeouts...Dominated in first ACC start, tossing 7.2 shutout innings in win over Notre Dame (March 9)...Surrendered four runs on four hits in 6.0 innings in ACC road opener at Duke (March 16)...Dominated vs. Virginia (March 23), allowing just two runs over season high-tying 7.2 innings with four strikeouts... Struggled vs. Georgia Tech (March 30), allowing 10 hits and five runs (four earned)...Was strong in start vs. North Carolina, tossing a quality outing with three earned runs allowed in 6.1 innings and four strikeouts...Allowed career-high six runs against Clemson (April 13)...Delivered one of the best starts of his season against Pittsburgh (April 20), striking out six in 7.0 innings with one run...Struck out season-high nine batters across eight strong innings but suffered loss at Florida State (April 27)... Earned win with nine strikeouts in 7.2 innings vs. Bethune-Cookman (May 4)...Has allowed two or fewer runs in 19 of 27 starts since arriving at The U in 2017.

Junior (2017)...

Served as ace of pitching staff in first season, earning second-team All-ACC honors after dominant first campaign...Finished 7-3 with 2.28 ERA...Topped rotation in almost every statistical category, including wins (seven), starts (15), ERA (2.28), innings pitched (87.0) and fewest earned runs allowed (22)...Did not miss start in ACC play, finishing with 6-2 record and eye-popping 1.63 ERA across 10 ACC starts...Totaled 60.2 innings and allowed just 11 earned runs against conference competition... Held ACC opponents to .172 batting average...At conclusion of regular season, had second-lowest ERA of any pitcher in conference (2.20) and second-lowest in ACC play (1.63)...Allowed two earned runs or fewer in 13 of 15 starts...Went at least 5.0 innings in 14 of 16 starts...Picked up win in Miami debut, tossing 5.2 innings with five strike-outs in victory over Rutgers (Feb. 18)...Charged with loss despite allowing just two runs in 6.0 innings at Florida (Feb. 25)...Struck out six batters in 6.0 innings against Georgia Tech (March 11)...Struck out career-best 10 batters in 7.0 shutout innings in win over Wake Forest (April 1)...Did not allow any runs in stretch of three starts from April 1-14...Tossed 5.0 shutout innings in win over Duke (April 9) and 5.0 shutout in back end of doubleheader at Pittsburgh (April 14)...Went 8.0 shutout innings with six strikeouts to earn win over Boston College...Tossed first complete game by Hurricane hurler since 2015 with nine innings in Game 1 of doubleheader at Virginia (May 13)...Struck out six Cavaliers and allowed just three hits...Went 7.0 innings and allowed just one run in win over Virginia Tech (May 19)...Tossed 5.0 innings and allowed two earned runs but exited with no-decision in eventual win over Wake Forest at 2017 ACC Championship in Louisville, Ky.

Before Miami...

Helped lead Cisco College to Junior College World Series in 2016...Finished only season with Wranglers with 12-1 record...Pitched at Wichita State in 2015 and finished 3-4 in 12 starts...Recorded 4.45 ERA in 58.2 innings with Shockers.

Personal...

Parents are John and Barbara...Has one brother and one sister...Father played professional baseball in Chicago Cubs organization and is current head softball coach at Tulsa...Mother works for Oklahoma Heart Institute.

YEAR	ERA	W-L	APP	IP	Н	R	ER	BB	SO	SV	B/AVG
2018	3.62	3-4	12	79.2	72	32	32	22	57	0	.243
2017	2.28	7-3	15	87.0	62	24	22	29	61	0	.198
AREE	R 2.92	10-7	27	166.2	134	56	54	51	118	0	.220
	ELDT C/ : 9.0, at			_	[1]						
		raia To	ch 3/7	30/2018	3						
-	, at Geo	igiu ic	0, 0, 0	.,							
Hits: 10 Runs: 5		-									
Hits : 10	, at Cler	nson, 4	1/13/20	018	2018						
Hits: 10 Runs: 5 Earned	, at Cler	nson, 4 5, at Cle	4/13/2(emson,)18 , 4/13/2		,					


		_			_				
		Ba	rgfe	ldt l	<u>n 20</u>	<u>)18</u>			
DATE	OPPON.	W/L	IP	н	R	ER	BB	К	NP
2/16	Rutgers	W	5.0	6	1	1	1	5	85
2/23	Florida	L	6.0	9	5	5	3	2	100
3/2	Maine	ND	7.1	6	1	1	1	3	96
3/9	Notre Dame	W	7.2	5	0	0	2	5	102
3/16	@Duke	L	6.0	4	4	4	2	4	85
3/23	Virginia	ND	7.2	6	2	2	2	4	114
3/30	@GT	L	5.0	10	5	4	1	3	72
4/6	UNC	ND	6.1	4	3	3	4	4	103
4/13	@Clemson	ND	5.0	6	6	6	5	2	107
4/20	Pitt	ND	7.0	5	1	1	0	6	98
4/27	@FSU	L	8.0	3	2	2	3	9	122
5/4	Bethune	W	7.2	8	2	2	0	9	112







PEMBROKE PINES ELA 6-4 2201B 14 **EVAN McKENDRY** 50 RHP



	NHF	r Eridkoke rines, i ek.	\mathbf{U} $\mathbf{\bar{u}}$, $\mathbf{\bar{z}}$
The McKendry Profile	Favorite Pitch: Slider		
B/T: R/R	Favorite Sport (non-basebal	II): Football	
High School: North Broward Prep	Favorite Movie: 22 Jump Stre	eet	
Career Record: 9-8	Favorite Actor: Kevin Hart		
Career ERA: 3.97	Favorite Band / Aritst: Drake		
	Favorite Athlete (non-baseb	all): Mike White	
	Favorite Baseball Player: Jos	e Fernandez	
	Major: Business / Minor: Spo	orts Administration	

Sophomore (2018)...

Has been Miami's best pitcher this season...Leads all players in the ACC with three 'ACC Pitcher of the Week' or 'Co-Pitcher of the Week' selctions... first weekend start of career vs. Rutgers (Feb. 18) and allowed four earned runs in 3.1 innings...Struck out eight batters against Scarlet Knights...Twirled six shutout innings against No. 1 Florida to hand Gators their first loss of season (Feb. 25)...Struck out eight and did not allow first hit vs. Florida until fifth inning...Earned ACC Pitcher of the Week honors for dominant performance...Tossed six innings and allowed just one run with career high-tying 10 strikeouts vs. Maine (March 4)...Named ACC Pitcher of the Week for second time in three weeks with six shutout innings vs. Notre Dame in Game 1 of a doubleheader (March 10)...Struck out career-high 12 batters to pick up third straight win on weekend...Picked up first loss since opening weekend in seven innings at Duke (March 17)...Delivered best start of his career and was named ACC Co-Pitcher of the Week for seven shutout innings with 12 strikeouts against No. 24 Virginia (March 24)...Allowed career-high nine hits and six earned runs at Georgia Tech (March 31).. Struggled vs. North Carolina (April 7), allowing seven runs with four walks in 5.1 innings...Struck out seven vs. Tar Heels...Tossed first complete game of career in Game l of doubleheader at then-No. 8 Clemson (April 14), allowing just one run in dominant outing...Struck out nine but picked up loss in 6.2-inning effort vs. Pitt (April 21)... Whiffed nine batters for second straight start but charged with loss in six-inning effort at Florida State (April 28)...Struggled vs. Bethune-Cookman (May 5), allowing five runs in 5.0 innings with six strikeouts and scattering eight hits.

True Freshman (2017)...

Made 18 appearances with seven starts in first season...Posted 4-2 record and 4.10 ERA in 63.2 innings...Compiled 64 strikeouts and held opponents to .236 average in impressive rookie campaign...63.2 innings and 64 strikeouts were third-most on team...Made career debut with 1.2 innings of relief against Rutgers (Feb. 19)...Picked up first win of career with scoreless inning of relief at FAU (March 1)...Totaled 5.0 shutout innings with six strikeouts and no walks in first start of career at FIU (March 8)...Went 7.0 innings, struck out six batters, surrendered two runs and earned second win of career in start against Maine (March 14)...Fanned six batters in 4.1 innings of relief against Wake Forest (April 2)...Threw 6.0 innings and allowed two earned runs with six strikeouts in win over FAU (April 19)...Delivered efficient outing vs. UCF (May 10), striking out seven batters in 6.0 innings, but picked up loss...Compiled career-high 10 strikeouts over career-long-tying 7.0 shutout innings vs. FGCU (May 16) in final midweek start of season...Allowed just two hits and two walks against Eagles...Started ACC Championship opener vs. Georgia Tech (May 23) in Louisville, Ky., and surrendered five runs with four strikeouts in first start against ACC competition.

High School/Prep...

Four-year varsity letterwinner...Ranked No. 236 player in high school class by Perfect Game...Finished senior season at North Broward Prep with 1.50 ERA and 74 strikeouts in 56.0 innings...Named to 2016 All-Broward First Team by Miami Herald...Recognized with first-team All-Broward 6A-2A honors by South Florida Sun Sentinel... Recorded 1.85 ERA with 66 strikeouts in 56.2 innings during junior vear...2015 All-Broward second-team selection by Herald after junior season...2015 Honorable Mention All-Broward pick by Sentinel...Earned all-district recognition for final three years of high school.

Personal...

Parents are Dan and Veronica McKendry...Has one brother. Brendan, who plays baseball at Flagler College...Intends to major in School of Business...Father Dan played collegiate soccer, mother Veronica member of college swimming & diving team.

McKENDRY CAREER STATISTICS

YEAR	ERA	W-L	APP	IP	Н	R	ER	BB	SO	SV	B/AVG .230 .236
2018	3.86	5-6	12	72.1	63	37	31	28	95	0	.230
2017	4.10	4-2	18	63.2	57	37	29	27	64	0	.236
Career	3.97	9-8	30	136.0	120	74	60	55	159	0	.233

McKENDRY CAREER HIGHS

Innings: 9.0, at Clemson (1), 4/14/2018 Hits: 9, at Georgia Tech, 3/31/2018 Runs: 7, twice (last at Georgia Tech, 3/31/2018) Earned Runs: 7, vs. North Carolina, 4/7/2018 Strikeouts: 12, twice (last vs. Virginia, 3/24/2018) Walks: 4, twice (last vs. North Carolina, 4/7/2018)


DATE OPPON. W/L IP H R ER BB K NP														
DATE	OPPON.	W/L	IP	н	R	ER	BB	K	NP					
2/18	Rutgers	L	3.1	4	7	4	2	8	67					
2/25	Florida	W	6.0	2	0	0	2	8	87					
3/4	Maine	W	6.0	5	1	1	3	10	105					
3/10	Notre Dame (1)	W	6.0	2	0	0	2	12	105					
3/17	at Duke	L	7.0	7	3	3	0	5	92					
3/24	Virginia	W	7.0	3	0	0	3	12	114					
3/31	@GT	L	5.0	9	7	6	3	4	93					
4/7	UNC	L	5.1	8	7	7	4	7	108					
4/13	@Clemson (1)	W	9.0	6	1	1	2	5	121					
4/21	Pitt (1)	L	6.2	3	2	2	2	9	107					
4/28	@FSU	L	6.0	6	4	2	3	9	105					
5/5	Bethune	ND	5.0	8	5	5	2	6	84					







ANDREW CABEZAS ПΠυ MIAMICADDENC ELA 100 I D 35



LADEZAJ	JK	КПР	MIAMI GARDENS, FLA.	0-0, 100 LB.
The Cabezas Profile		Favorite Pitch: Slider		
B/T: R/R		Favorite Sport (non-base	ball): Football	
High School: Coral Gables Senior		Favorite Movie: Now You S	See Me	
Career Record: 14-8		Favorite Actor: Adam San	dler	
Career ERA: 3.74		Favorite Music Type: EDM		
Career Strikeouts: 208		Favorite Baseball Player:	Marcus Stroman	
		Favorite Athlete (non-bas	seball): Dwyane Wade	

Junior (2018)...

Has impressed since moving from role as team's closer to rotation prior to series at Duke (March 16-18)...Started Sunday game at Duke and tossed six scoreless innings... Start vs. Blue Devils (March 18) was first since 2016 NCAA Coral Gables Super Regional Game 3, when he helped guide Miami to the College World Series...Did not start a game as a sophomore...Starting at Miami was always his dream...Added six innings vs. Virginia in series finale (March 25) to help finish off sweep of No. 24 Cavaliers... Delivered impressive start at Georgia Tech (April 1), despite picking up loss...Struck out career-high 11 batters in career-long outing (7.2 innings) in Atlanta...Earned win last time out vs. North Carolina (April 8), helping Miami salvage series...Struck out four in 5.0 innings and scattered six hits and five runs...Struggled against #8 Clemson (April 14) in Game 2 of doubleheader, allowing career-high eight runs in 5.2 innings...Struck out nine and walked three against Tigers...Delivered best performance of career against Pittsburgh (April 21), striking out career high-tying 11 in complete game shutout...Named ACC Pitcher of the Week for performance versus Panthers... Complete game shutout was first by Miami hurler since May 14, 2015... Earned win with seven innings against Florida State in finale (April 29)... After rain prematurely ended start vs. Bethune-Cookman (May 6), returned vs. FGCU (May 9) and picked up win with seven strikeouts and one unearned run in seven strong innings.

Sophomore (2017)...

Delivered sparkling season in relief, finishing with bullpen-low 2.15 ERA in 35 appearances...Recorded 5-3 record and totaled three saves...Struck out 80 batters in 62.2 innings and surrendered just 15 earned runs...Held opponents to .221 average and walked just 23 batters...Finished with 2.48 ERA in ACC play, with 38 strikeouts compared to nine walks in 32.2 innings...Struck out multiple batters in 20 of 35 appearances...Tossed 2.0 scoreless innings in season debut against Rutgers (Feb. 17)...Struck out three batters in 2.0 shutout innings at Florida (Feb. 25)...Over span of four appearances, struck out 14 batters and walked three from March 8-14...Earned first save of career with 2.0 scoreless innings against Maine (March 14)...Did not allow any earned runs for stretch of six appearances spanning 8.2 innings from March 31-April 14...Struck out multiple batters in stretch of seven straight appearances from April 22-May 10. compiling 20 strikeouts compared to three walks over that stretch in 13.1 innings...Picked up second save of career with 2.0 innings in first game of doubleheader against Virginia Tech (May 19)...Delivered best performance of career in ACC Championship pool game vs. Georgia Tech (May 23), tossing 6.1 shutout innings of relief and throwing 90 pitches...Struck out career-best 10 batters and did not allow any hits in dominant outing vs. Yellow Jackets...Earned third save of career in final outing of season, tossing scoreless ninth inning against Wake Forest (May 26).

True Freshman (2016)...

Served as one of team's primary relievers in first season, totaling 55.0 innings in 28 appearances...Made starts during final two series of regular season...Struck out multiple batters in 17 of 28 appearances, including stretch of six straight appearances from March 5-March 20...Made career debut with one scoreless inning against Rutgers (Feb. 21)...Made two appearances in Coral Gables Regional, both against Long Beach State...Earned win against Dirtbags (June 4), pitching final 1.2 innings in relief... Made two appearances in NCAA Super Regional against Boston College...Tossed 1.2 innings of relief vs. BC in Game 2 (June 11)...Started and threw 2.2 innings in Game 3 finale vs. Eagles (June 12)...Tossed two scoreless innings of relief in College World Series debut vs. Arizona (June 18)...Struck out two batters vs. Wildcats.

High School/Prep...

Drafted in 34th round of 2015 Maior League Baseball Draft by Cleveland...Plaved final two seasons of high school career at Coral Gables Senior HS, earning Miami Herald first-team All-Dade honors in 2015...Finished senior season at Coral Gables with 6-3 record and 84 strikeouts.

/EAR	ERA	W-L	APP	IP	Н	R	ER	BB	SO	SV	B/AVG	
2018	4.12	6-4	18	67.2	47	35	31	39	74	2	.194	
2017	2.15	5-3	35	62.2	52	24	15	23	80	3	.221	
016	5.07	3-1	28	55.0	45	31	31	24	54	0	.227	
Career	3.74	14-8	81	185.1	144	90	77	86	208	5	.213	
Hits: 8, at Georgia Tech, 4/1/2018 Runs: 8, at Clemson (2), 4/14/2018 Earned Runs: 7, at Clemson (2), 4/14/2018 Strikeouts: 11, twice (last vs. Pittsburgh [2], 4/21/2018) Walks: 5, twice (last vs. FGCU, 5/9/2018)												

Cabezas in 2018														
DATE	OPPON.	W/L	IP	н	R	ER	BB	к	NP					
2/17	Rutgers	S	1.2	1	0	0	1	1	28					
2/18	Rutgers	ND	1.1	0	0	0	1	1	26					
2/23	Florida	ND	1.0	0	0	0	1	0	13					
2/25	Florida	S	3.0	1	0	0	3	5	64					
2/28	at FAU	ND	0.1	0	0	0	0	1	6					
3/2	Maine	L	0.0	2	3	3	2	0	24					
3/3	Maine	ND	1.0	1	2	2	2	2	28					
3/10	Notre Dame	L	3.2	1	4	3	2	4	57					
3/14	at UCF	ND	1.0	1	0	0	1	1	16					
3/18	at Duke*	W	6.0	3	0	0	1	5	74					
3/25	Virginia*	W	6.0	3	1	1	2	8	90					
4/1	@GT*	L	7.2	8	4	4	3	11	105					
4/8	UNC*	W	5.0	6	5	5	4	4	74					
4/14	@Clemson (2)*	L	5.2	6	8	7	3	9	104					
4/21	Pitt (2)*	W	9.0	3	0	0	3	11	120					
4/29	@FSU*	W	7.0	5	3	3	5	2	115					
5/6	Bethune*	ND	1.1	5	4	3	0	2	39					
5/9	FGCU*	W	7.0	1	1	0	5	7	109					









2018 Miami Hurricanes Baseball Game Results for Miami (FL) (as of May 09, 2018) (All games)



Date	Opponent		Score	Inns	Overall	ACC	Pitcher of record	Attend	Time
Feb 16, 2018	RUTGERS	W	7-1	9	1-0-0	0-0-0	Bargfeldt, J (W 1-0)	3001	3:14
Feb 17, 2018	RUTGERS	W	8-5	9	2-0-0	0-0-0	Hammond, C. (W 1-0)	2750	3:56
Feb 18, 2018	RUTGERS	L	5-7	9	2-1-0	0-0-0	McKendry, E. (L 0-1)	2257	3:22
Feb 21, 2018	MIZZOU	L	0-9	9	2-2-0	0-0-0	Mediavilla (L 0-1)	2202	3:20
Feb 23, 2018	#1 FLORIDA	L	3-7	9	2-3-0	0-0-0	Bargfeldt, J (L 1-1)	3596	2:43
Feb 24, 2018	#1 FLORIDA	L	2-8	9	2-4-0	0-0-0	Veliz, G. (L 0-1)	4156	2:56
Feb 25, 2018	#1 FLORIDA	W	2-0	9	3-4-0	0-0-0	McKendry, E. (W 1-1)	3388	2:48
Feb 28, 2018	at FAU	L	4-5	9	3-5-0	0-0-0	Mediavilla (L 0-2)	1844	3:23
Mar 02, 2018	MAINE	L	1-6	9	3-6-0	0-0-0	Cabezas, A. (L 0-1)	2290	3:05
Mar 03, 2018	MAINE	W	7-6	(15)	4-6-0	0-0-0	Epstein, D. (W 1-0)	2593	6:00
Mar 04, 2018	MAINE	W	7-1	9	5-6-0	0-0-0	McKendry, E. (W 2-1)	2368	3:03
Mar 07, 2018	at FIU	L	3-5	9	5-7-0	0-0-0	Federman, D. (L 0-1)	1715	3:05
* Mar 09, 2018	NOTRE DAME	W	3-0	9	6-7-0	1-0-0	Bargfeldt, J (W 2-1)	2650	2:58
* Mar 10, 2018	NOTRE DAME-1	W	9-0	9	7-7-0	2-0-0	McKendry, E. (W 3-1)	-	2:53
* Mar 10, 2018	NOTRE DAME-2	L	5-9	(10)	7-8-0	2-1-0	Cabezas, A. (L 0-2)	2573	3:31
Mar 14, 2018	at #19 UCF	W	4-3	9	8-8-0	2-1-0	Federman, D. (W 2-0)	2188	2:51
* Mar 16, 2018	at #21 Duke	L	3-4	9	8-9-0	2-2-0	Bargfeldt, J (L 2-2)	531	2:58
* Mar 17, 2018	at #21 Duke	L	1-4	9	8-10-0	2-3-0	McKendry, E. (L 3-2)	1006	2:23
* Mar 18, 2018	at #21 Duke	W	8-2	9	9-10-0	3-3-0	Cabezas, A. (W 1-2)	1126	3:04
Mar 21, 2018	FAU	L	9-11	9	9-11-0	3-3-0	Hammond, C. (L 1-1)	2831	3:20
* Mar 23, 2018	#24 VIRGINIA	W	3-2	(11)	10-11-0	4-3-0	Bartow, F. (W 1-0)	2347	3:41
* Mar 24, 2018	#24 VIRGINIA	W	1-0	9	11-11-0	5-3-0	McKendry, E. (W 4-2)	2962	3:00
* Mar 25, 2018	#24 VIRGINIA	W	8-1	9	12-11-0	6-3-0	Cabezas, A. (W 2-2)	2273	3:19
Mar 28, 2018	at Florida Gulf Coast	L	0-1	9	12-12-0	6-3-0	Federman, D. (L 1-2)	1982	2:21
* Mar 30, 2018	at Georgia Tech	L	1-6	9	12-13-0	6-4-0	Bargfeldt, J (L 2-3)	1191	2:45
* Mar 31, 2018	at Georgia Tech	L	4-13	9	12-14-0	6-5-0	McKendry, E. (L 4-3)	1648	3:00
* Apr 01, 2018	at Georgia Tech	L	1-4	9	12-15-0	6-6-0	Cabezas, A. (L 2-3)	1137	2:28
Apr 04, 2018	FAU	L	4-7	9	12-16-0	6-6-0	Federman, D. (L 1-3)	2253	3:10
* Apr 06, 2018	NORTH CAROLINA	L	4-8	(12)	12-17-0	6-7-0	Mediavilla (L 0-3)	2599	4:40
* Apr 07, 2018	NORTH CAROLINA	L	6-9	9	12-18-0	6-8-0	McKendry, E. (L 4-4)	3175	3:23
* Apr 08, 2018	NORTH CAROLINA	W	7-5	6	13-18-0	7-8-0	Cabezas, A. (W 3-3)	2346	2:53
Apr 11, 2018	UCF	L	0-4	9	13-19-0	7-8-0	Hammond, C. (L 1-2)	2366	3:22
* Apr 13, 2018	at #3 Clemson	W	12-11	(12)	14-19-0	8-8-0	Bartow, F. (W 2-0)	5350	4:35
* Apr 14, 2018	at #3 Clemson-1	W	6-1	9	15-19-0	9-8-0	McKendry, E. (W 5-4)	-	2:59
* Apr 14, 2018	at #3 Clemson-2	L	3-8	9	15-20-0	9-9-0	Cabezas, A. (L 3-4)	6513	2:50
Apr 18, 2018	FLORIDA GULF COAST	W	8-1	9	16-20-0	9-9-0	McMahon, C. (W 1-0)	2197	2:55
* Apr 20, 2018	PITTSBURGH	L	1-2	9	16-21-0	9-10-0	Federman, D. (L 1-4)	2478	2:37
* Apr 21, 2018	PITTSBURGH-1	L	0-3	9	16-22-0	9-11-0	McKendry, E. (L 5-5)	2066	3:05
* Apr 21, 2018	PITTSBURGH-2	W	3-0	9	17-22-0	10-11-0	Cabezas, A. (W 4-4)	3123	2:26
Apr 25, 2018	FIU	L	6-14	9	17-23-0	10-11-0	McMahon, C. (L 1-1)	2259	3:57
* Apr 27, 2018	at #14 Florida State	L	0-2	9	17-24-0	10-12-0	Bargfeldt, J (L 2-4)	4432	2:32
* Apr 28, 2018	at #14 Florida State	L	1-10	9	17-25-0	10-13-0	McKendry, E. (L 5-6)	5356	2:42
* Apr 29, 2018	at #14 Florida State	W	11-5	9	18-25-0	11-13-0	Cabezas, A. (W 5-4)	5377	3:44
May 04, 2018	BETHUNE-COOKMAN	W	4-2	9	19-25-0	11-13-0	Bargfeldt, J (W 3-4)	2452	2:25
May 05, 2018	BETHUNE-COOKMAN	W	8-7	9	20-25-0	11-13-0	Hammond, C. (W 2-2)	2236	3:30
May 06, 2018	BETHUNE-COOKMAN	W	12-11	9	21-25-0	11-13-0	Bartow, F. (W 3-0)	2104	5:28
May 09, 2018	FLORIDA GULF COAST	W	7-1	9	22-25-0	11-13-0	Cabezas, A. (W 6-4)	2130	3:21

() extra inning game



2018 Miami Hurricanes Baseball Overall Statistics for Miami (FL) (as of May 09, 2018) (All games Sorted by Batting avg)



Record: 22-25 Home: 17-14 Away: 5-11 ACC: 11-13

Player	avq qp-	is at	o r	h	2b	3b	hr	rbi	tb	slg%	bb	hp	SO	qdp	ob%	sf	sh	sb-att	po	а	е	fld%
Isaac Quinones	.317 38-3	7 139	17	44	10	0	1	24	57	.410	15	5	42	6	.398	2	0	1-1	261	21	1	.996
Freddy Zamora	.307 47-4	7 179	27	55	11	3	1	23	75	.419	22	6	17	2	.399	1	4	16-19	64	101	15	.917
Dylan Cloonan	.282 28-	9 78	10	22	8	0	0	9	30	.385	13	1	24	2	.391	0	1	1-3	26	1	2	.931
Willy Escala	.275 46-4	6 160	22	44	5	0	1	9	52	.325	19	5	59	1	.370	0	4	7-13	90	127	6	.973
Romy Gonzalez	.267 45-4	5 172	27	46	6	2	4	25	68	.395	14	5	51	2	.339	1	2	17-20	46	52	3	.970
Michael Burns	.256 47-4	7 172	25	44	7	2	0	20	55	.320	23	5	34	2	.360	0	0	6-9	89	5	2	.979
Hunter Tackett	.217 34-3	1 106	15	23	2	1	0	14	27	.255	13	4	40	1	.317	3	3	1-3	53	1	1	.982
Raymond Gil	.208 39-2	7 101	13	21	5	1	3	15	37	.366	11	1	41	1	.289	1	3	3-4	149	30	8	.957
Michael Perez	.200 26-2	1 75	7	15	1	2	2	9	26	.347	12	2	24	3	.322	1	0	1-1	1	10	3	.786
Tony Jenkins	.195 28-	8 77	9	15	2	1	0	6	19	.247	12	2	28	2	.319	0	1	2-7	35	0	1	.972
Alex Toral	.165 32-2	8 91	9	15	4	0	1	10	22	.242	20	3	39	0	.328	2	0	3-4	223	13	3	.987
	ı.									1						1						
Kam Lane	.333 16-	o 3	2	1	0	0	0	0	1	.333	0	0	1	0	.333	0	0	1-1	1	0	0	1.000
Danny Reyes	.289 20-2	0 76	11	22	7	0	4	11	41	.539	3	2	21	1	.329	1	0	1-1	12	0	0	1.000
Gabe Rivera	.232 20-	4 56	6	13	2	1	2	9	23	.411	5	4	17	1	.333	1	0	0-1	23	2	3	.893
Michael Amditis	.206 21-	8 68	8	14	3	0	0	8	17	.250	4	1	15	1	.257	1	1	0-0	154	11	3	.982
Tyler Paige	.067 14-	4 15	4	1	0	0	0	2	1	.067	8	1	7	0	.417	0	1	0-1	12	14	1	.963
Connor Allen	.000 4-	e	0	0	0	0	0	0	0	.000	0	1	5	0	.143	0	0	0-0	8	0	0	1.000
Joe Sparber	.000 4-0	1	0	0	0	0	0	0	0	.000	0	0	1	0	.000	0	0	0-0	2	1	0	1.000
Totals	.251 47	1575	212	395	73	13	19	194	551	.350	194	48	466	25	.348	14	20	60-88	1269	463	67	.963
Opponents	.238 47	1595	231	379	59	15	26	203	546	.342	185	39	417	24	.329	15	19	27-41	1256	420	45	.974

LOB - Team (383), Opp (353). DPs turned - Team (35), Opp (33).

(All games Sorted by Earned run avg)

Player	era	w-I	app gs	cg	sho	sv	ip	h	r	er	bb	so	2b	3b	hr	b∕avg	wp	hp	bk s	sfa s	sha
Daniel Federman	2.30	1-4	21 4	1	0/0	0	54.2	41	25	14	19	51	4	1	4	.202	3	0	0	4	3
Jeb Bargfeldt	3.62	3-4	12 12	1	0/1	0	79.2	72	32	32	22	57	12	3	6	.243	2	6	1	1	2
Evan McKendry	3.86	5-6	12 12	1	0/3	0	72.1	63	37	31	28	95	10	5	1	.230	10	7	0	1	3
Andrew Cabezas	4.12	6-4	18 9	2	1/1	2	67.2	47	35	31	39	74	10	1	1	.194	9	8	1	2	4
Cooper Hammond	1.82	2-2	23 0	0	0/1	3	24.2	32	14	5	4	19	6	0	2	.323	0	2	0	2	2
Frankie Bartow	2.67	3-0	18 0	0	0/2	3	30.1	24	10	9	11	25	0	0	2	.214	4	2	0	0	0
Greg Veliz	3.31	0-1	4 4	0	0/0	0	16.1	12	11	6	14	26	0	1	1	.197	4	3	1	1	1
Chris McMahon	3.86	1-1	53	0	0/0	0	23.1	19	11	10	7	18	5	2	1	.224	2	1	0	0	2
Jeremy Cook	4.82	0-0	21 0	0	0/0	0	18.2	20	11	10	18	17	1	1	2	.278	4	7	0	3	0
Dylan Cloonan	6.23	0-0	4 0	0	0/0	0	4.1	6	7	3	5	2	1	0	0	.316	0	0	0	0	0
Michael Mediavilla	7.52	0-3	16 3	0	0/0	0	26.1	35	30	22	15	31	6	1	5	.315	5	1	0	1	2
Daniel Epstein	14.54	1-0	70	0	0/0	0	4.1	8	7	7	1	1	4	0	1	.400	2	1	0	0	0
Daniel Rivero	27.00	0-0	1 0	0	0/0	0	0.1	0	1	1	2	1	0	0	0	.000	0	1	0	0	0
Totals	3.85	22-25	47 47	5	5/4	8	423.0	379	231	181	185	417	59	15	26	.238	45	39	3	15	19
Opponents	3.85	25-22	47 47	0	5/5	13	418.2	395	212	179	194	466	73	13	19	.251	40	48	4	14	20

PB - Team (14), Quinones, I. 7, Amditis, M. 7, Opp (9). Pickoffs - Team (8), Bargfeldt, J 3, McKendry, E. 3, Veliz, G. 1, Hammond, C. 1, Opp (5).



2018 Miami Hurricanes Baseball Overall Statistics for Miami (FL) (as of May 09, 2018) (All games Sorted by Fielding pct)



Player	с	ро	а	е	fld%	dp	sba	csb	sba%	pb	ci
Cooper Hammond	14	3	11	0	1.000	0	4	3	.571	0	0
Danny Reyes	12	12	0	0	1.000	0	0	0		0	0
Frankie Bartow	8	2	6	0	1.000	0	0	1	.000	0	0
Connor Allen	8	8	0	0	1.000	2	0	0		0	0
Chris McMahon	8	3	5	0	1.000	0	2	0	1.000	0	0
Joe Sparber	3	2	1	0	1.000	0	0	0		0	0
Kam Lane	1	1	0	0	1.000	0	0	0		0	0
Isaac Quinones	283	261	21	1	.996	2	12	7	.632	7	0
Alex Toral	239	223	13	3	.987	14	0	0		0	0
Michael Amditis	168	154	11	3	.982	1	9	4	.692	7	0
Hunter Tackett	55	53	1	1	.982	1	0	0		0	0
Michael Burns	96	89	5	2	.979	0	0	0		0	0
Willy Escala	223	90	127	6	.973	26	0	0		0	0
Tony Jenkins	36	35	0	1	.972	0	0	0		0	0
Romy Gonzalez	101	46	52	3	.970	8	0	0		0	0
Tyler Paige	27	12	14	1	.963	1	0	0		0	0
Raymond Gil	187	149	30	8	.957	13	0	0		0	0
Jeb Bargfeldt	21	2	18	1	.952	1	2	4	.333	0	0
Dylan Cloonan	29	26	1	2	.931	0	0	0		0	0
Andrew Cabezas	14	5	8	1	.929	0	2	0	1.000	0	0
Freddy Zamora	180	64	101	15	.917	21	0	0		0	0
Gabe Rivera	28	23	2	3	.893	0	0	0		0	0
Michael Mediavilla	5	1	3	1	.800	0	0	1	.000	0	0
Michael Perez	14	1	10	3	.786	0	0	0		0	0
Daniel Federman	16	2	10	4	.750	0	2	1	.667	0	0
Greg Veliz	4	0	3	1	.750	0	4	0	1.000	0	0
Evan McKendry	14	1	8	5	.643	0	3	2	.600	0	0
Jeremy Cook	5	1	2	2	.600	0	1	2	.333	0	0
Daniel Epstein	0	0	0	0	.000	0	1	0	1.000	0	0
Daniel Rivero	0	0	0	0	.000	0	0	0		0	0
Totals	1799	1269	463	67	.963	35	27	14	.659	14	0
Opponents	1721	1256	420	45	.974	33	60	28	.682	9	0

Hitting minimums - 25 Games 4 AB Pitching minimums - 1 Games 1.0 IP/Game



2018 Miami Hurricanes Baseball Conference statistics for Miami (FL) (as of Apr 29, 2018) (ACC games only Sorted by Batting avg)



Record: 11-13 Home: 7-5 Away: 4-8 ACC: 11-13

Player	avg gp-gs	ab	r	h	2b	3b	hr	rbi	tb	slg%	bb	hp	SO	gdp	ob%	sf	sh	sb-att	ро	а	e fld%
Isaac Quinones	.333 24-24	93	11	31	6	0	1	12	40	.430	6	3	28	5	.388	1	0	1-1	163	14	0 1.000
Willy Escala	.315 24-24	89	12	28	3	0	1	3	34	.382	6	3	27	1	.378	0	4	2-7	42	65	3.973
Michael Burns	.297 24-24	91	12	27	3	2	0	11	34	.374	10	0	14	2	.366	0	0	4-5	46	3	1.980
Freddy Zamora	.293 24-24	92	11	27	4	1	1	12	36	.391	15	2	9	1	.404	0	1	8-11	37	50	4.956
Hunter Tackett	.292 21-21	72	12	21	2	1	0	12	25	.347	7	3	25	0	.369	2	2	1-3	34	1	0 1.000
Romy Gonzalez	.244 23-23	86	11	21	2	2	2	10	33	.384	4	3	22	1	.298	1	1	5-7	20	35	2.965
Alex Toral	.216 15-12	37	4	8	2	0	0	3	10	.270	10	1	13	0	.388	1	0	0-0	97	4	0 1.000
Raymond Gil	.178 18-12	45	7	8	4	0	1	7	15	.333	2	0	18	0	.213	0	3	2-2	81	11	3.968
		1																			
Kam Lane	.333 11-0	3	1	1	0	0	0	0	1	.333	0	0	1	0	.333	0	0	1-1	0	0	0.000
Dylan Cloonan	.324 13-8	34	5	11	5	0	0	4	16	.471	5	0	8	2	.410	0	0	0-1	8	0	0 1.000
Gabe Rivera	.190 14-11	42	5	8	2	0	2	8	16	.381	4	3	13	1	.300	1	0	0-0	19	2	3.875
Tyler Paige	.167 8-2	6	3	1	0	0	0	1	1	.167	5	1	2	0	.583	0	1	0-0	5	9	0 1.000
Michael Amditis	.160 9-6	25	2	4	1	0	0	1	5	.200	2	0	6	1	.222	0	0	0-0	46	4	1.980
Tony Jenkins	.156 12-8	32	3	5	1	0	0	3	6	.188	5	0	13	2	.270	0	0	1-2	16	0	1.941
Michael Perez	.125 12-9	32	1	4	1	0	0	2	5	.156	5	0	13	2	.243	0	0	0-0	0	2	2.500
Danny Reyes	.115 7-7	26	1	3	0	0	1	1	6	.231	0	1	11	0	.148	0	0	1-1	4	0	0 1.000
Connor Allen	.000 2-1	5	0	0	0	0	0	0	0	.000	0	0	4	0	.000	0	0	0-0	8	0	0 1.000
Joe Sparber	.000 3-0	1	0	0	0	0	0	0	0	.000	0	0	1	0	.000	0	0	0-0	2	1	0 1.000
Totals	.256 24	811	101	208	36	6	9	90	283	.349	86	20	228	18	.340	6	12	26-41	639	230	27 .970
Opponents	.229 24	791	109	181	34	4	13	95	262	.331	86	27	214	14	.323	5	7	13-20	645	234	24 .973

LOB - Team (189), Opp (168). DPs turned - Team (22), Opp (21).

(ACC games only Sorted by Earned run avg)

Player	era	w-I	app gs	ca	sho	sv	qi	h	r	er	bb	so	2b	3b	hr	b∕avq	wp	hp	bk s	sfa s	sha
Evan McKendry	3.63	3-5	8 8	1	0/2	0	52.0	44	24	21	19	63	8	1	1	.226	7	5	0	1	2
Jeb Bargfeldt	3.86	1-3	88	1	0/1	0	53.2	43	23	23	19	37	10	2	4	.219	1	6	1	0	2
Andrew Cabezas	4.14	5-3	87	2	1/0	0	50.0	35	25	23	23	54	9	0	1	.199	7	7	1	2	1
	L															i					
Daniel Epstein	0.00	0-0	3 0	0	0/0	0	1.1	2	0	0	0	0	1	0	0	.400	0	0	0	0	0
Dylan Cloonan	0.00	0-0	1 0	0	0/0	0	0.1	1	3	0	2	1	0	0	0	.500	0	0	0	0	0
Frankie Bartow	2.37	2-0	11 0	0	0/2	2	19.0	15	5	5	9	17	0	0	1	.217	4	2	0	0	0
Daniel Federman	2.70	0-1	50	0	0/0	0	10.0	10	6	3	3	12	2	0	2	.256	1	0	0	1	0
Cooper Hammond	3.38	0-0	70	0	0/1	2	5.1	7	4	2	1	4	2	0	1	.292	0	1	0	0	1
Greg Veliz	4.50	0-0	1 1	0	0/0	0	4.0	3	4	2	1	8	0	0	1	.200	0	1	0	1	0
Jeremy Cook	6.23	0-0	10 0	0	0/0	0	8.2	11	6	6	6	8	1	0	1	.314	2	5	0	0	0
Chris McMahon	7.71	0-0	1 0	0	0/0	0	2.1	1	2	2	1	2	0	0	0	.125	2	0	0	0	0
Michael Mediavilla	8.53	0-1	50	0	0/0	0	6.1	9	7	6	2	8	1	1	1	.333	1	0	0	0	1
Totals	3.93	11-13	24 24	4	4/3	4	213.0	181	109	93	86	214	34	4	13	.229	25	27	2	5	7
Opponents	3.39	13-11	24 24	0	2/2	6	215.0	208	101	81	86	228	36	6	9	.256	17	20	2	6	12

PB - Team (3), Amditis, M. 2, Quinones, I. 1, Opp (5). Pickoffs - Team (4), McKendry, E. 2, Bargfeldt, J 2, Opp (2).



2018 Miami Hurricanes Baseball Conference statistics for Miami (FL) (as of Apr 29, 2018) (ACC games only Sorted by Fielding pct)



Player	С	ро	а	е	fld%	dp	sba	csb	sba%	pb	ci
Isaac Quinones	177	163	14	0	1.000	2	9	5	.643	1	0
Alex Toral	101	97	4	0	1.000	7	0	0		0	0
Hunter Tackett	35	34	1	0	1.000	1	0	0		0	0
Tyler Paige	14	5	9	0	1.000	1	0	0		0	0
Dylan Cloonan	8	8	0	0	1.000	0	0	0		0	0
Connor Allen	8	8	0	0	1.000	2	0	0		0	0
Danny Reyes	4	4	0	0	1.000	0	0	0		0	0
Frankie Bartow	4	1	3	0	1.000	0	0	1	.000	0	0
Cooper Hammond	3	1	2	0	1.000	0	3	0	1.000	0	0
Joe Sparber	3	2	1	0	1.000	0	0	0		0	0
Michael Mediavilla	1	1	0	0	1.000	0	0	1	.000	0	0
Michael Amditis	51	46	4	1	.980	0	3	1	.750	2	0
Michael Burns	50	46	3	1	.980	0	0	0		0	0
Willy Escala	110	42	65	3	.973	15	0	0		0	0
Raymond Gil	95	81	11	3	.968	8	0	0		0	0
Romy Gonzalez	57	20	35	2	.965	6	0	0		0	0
Freddy Zamora	91	37	50	4	.956	12	0	0		0	0
Tony Jenkins	17	16	0	1	.941	0	0	0		0	0
Jeb Bargfeldt	14	2	11	1	.929	0	2	3	.400	0	0
Andrew Cabezas	11	4	6	1	.909	0	2	0	1.000	0	0
Gabe Rivera	24	19	2	3	.875	0	0	0		0	0
Daniel Federman	4	1	2	1	.750	0	0	0		0	0
Evan McKendry	10	1	5	4	.600	0	2	1	.667	0	0
Michael Perez	4	0	2	2	.500	0	0	0		0	0
Greg Veliz	0	0	0	0	.000	0	2	0	1.000	0	0
Chris McMahon	0	0	0	0	.000	0	1	0	1.000	0	0
Jeremy Cook	0	0	0	0	.000	0	0	1	.000	0	0
Kam Lane	0	0	0	0	.000	0	0	0		0	0
Daniel Epstein	0	0	0	0	.000	0	0	0		0	0
Totals	896	639	230	27	.970	22	13	7	.650	3	0
Opponents	903	645	234	24	.973	21	26	15	.634	5	0

Hitting minimums - 15 Games 5 AB Pitching minimums - 1 Games 1.0 IP/Game







Score by innings Miami (FL) Opponents	1 2 19 35 33 23	32	4 27 26	5 21 27	6 21 24	7 17 15	8 20 35	9 14 25	EX 6 11		otal 212 231
Confe Non-Confe Home g Away g Neutra Day g Night g vs Left s	verall rence james james al site james james james tarter	22-25 11-12 11-12 17-14 5-17 0-0 9-6 13-19	3 2 4 1 0 6 9 6				After	t t t t t	eadin railin tie eadin railin tie eadin railin tie	9 9 9 9 9 9 9 9 9 9 9 9 9 9 9 9	19-4 1-18 1-3 18-2 1-19 2-4 17-1 2-21 2-3
vs Right s 1-Run g 2-Run g 5+Run g Extra ir	james james james	16-19 7-4 3-4 9-8 3-2	4 4 3				Hit 0 1 . 2+	hon	ne ru	n	15-16 6-7 1-2
Shu Scoring 0-2 3-5		5-5 2-12 5-10	2		Орр		nt 0 1	hon		n	18-12 3-7 1-6
6-9 10+	9 runs - runs	12-3 3-0	3					1	error erro error	r	6-5 10-9 6-11
Opponent 0-2 3-5 6-9 10+	5 runs 9 runs	14-3 4-7 2-11 2-4	7 1				. mac	1	erro	r	6-13 10-4 6-8
Scored in 1st i Opp. scored Score Opp. score	in 1st s first	6-5 6-1 16-6 6-19	1 5		C		ut-hit hit by Hi	opp		nt	18-5 1-19 3-1
Record when team sco Runs 0 1 2 W-L 0-5 1-6 1-	2 3	4 1 2-		5 0-2	6 1-1		7 5-0		3 -0	9 1-1	10+ 3-0
Record when opponent Runs 0 1 2 W-L 5-0 6-1 3-	2 3	4		5 3-2	6 1-1		7 1-3		3 - 3	9 0-3	10+ 2-4
Record when leading a Inn. 1 2 3 W-L 4-5 11-5 13	3 4			6 19-4	7 18-		8 17-1				
Record when trailing a Inn. 1 2 3 W-L 5-10 7-12 5-	3 4	5 2 2-1		6 1-18	7 1-1		8 2-21				
Record when tied after Inn. 1 2 3 W-L 13-10 4-8 4-	3 4			6 1-3	7 2		8 2-3				
Current winning streak: 5 Longest winning streak: 5 Longest losing streak: 7											
Home attendance : 7802 Away attendance : 4139 Total attendance: 119417	6 (15 d	dates a	vg =	- 27	59) 59) 53)						





Multiple Hit Games	2	3	4	5+	Total
Freddy Zamora	13	2	2	-	17
Isaac Quinones	11	3	-	-	14
Willy Escala	11	1	-	-	12
Romy Gonzalez	6	2	2	-	10
Michael Burns	9	-	-	-	9
Danny Reyes	5	2	-	-	7
Hunter Tackett	5	1	-	-	6
Dylan Cloonan	4	1	-	-	5
Raymond Gil	3	2	-	-	5
Michael Perez	2	1	-	-	3
Michael Amditis	3	-	-	-	3
Gabe Rivera	1	2	-	-	3
Alex Toral	2	1	-	-	3
Tony Jenkins	2	-	-	-	2
TEAM	77	18	4	0	99

Hitting Streaks	Longest	Current
Isaac Quinones	14	-
Willy Escala	9	-
Michael Burns	7	-
Freddy Zamora	7	5
Dylan Cloonan	6	6
Romy Gonzalez	6	5
Michael Amditis	6	-
Hunter Tackett	5	-
Tony Jenkins	5	1
Danny Reyes	4	4
Raymond Gil	3	3
Alex Toral	3	-
Gabe Rivera	3	-
Michael Perez	3	-
Tyler Paige	1	-
Kam Lane	1	-

Multiple RBI Games	2	3	4	5+	Total
Isaac Quinones	3	-	2	1	6
Romy Gonzalez	4	1	-	-	5
Michael Burns	3	1	-	-	4
Freddy Zamora	3	1	-	-	4
Raymond Gil	3	1	-	-	4
Willy Escala	3	-	-	-	3
Gabe Rivera	2	1	-	-	3
Michael Perez	3	-	-	-	3
Dylan Cloonan	2	-	-	-	2
Tony Jenkins	2	-	-	-	2
Hunter Tackett	2	-	-	-	2
Danny Reyes	1	1	-	-	2
Michael Amditis	-	1	-	-	1
Alex Toral	-	1	-	-	1
TEAM	31	8	2	1	42

Reached Base Streaks	Longest	Current
Michael Burns	20	-
Willy Escala	17	6
Isaac Quinones	15	6
Freddy Zamora	15	15
Michael Perez	13	1
Tony Jenkins	8	1
Hunter Tackett	8	2
Romy Gonzalez	8	6
Dylan Cloonan	8	8
Raymond Gil	7	7
Alex Toral	7	-
Gabe Rivera	7	1
Michael Amditis	6	1
Danny Reyes	5	5
Tyler Paige	4	1
Connor Allen	1	-
Kam Lane	1	-





Starting Lineup By Position (Team W-L record when starter)

Starting Lineup By Lineup Spot
(Team W-L record when starter)

PITCHER: Jeb Bargfeldt Evan McKendry Andrew Cabezas Greg Veliz Daniel Federman Chris McMahon Michael Mediavilla CATCHER:	$\begin{array}{rrrrrrrrrrrrrrrrrrrrrrrrrrrrrrrrrrrr$
Isaac Quinones Michael Amditis	30 (16-14) 17 (6-11)
FIRST BASE: Alex Toral Raymond Gil Romy Gonzalez Connor Allen	28 (11-17) 15 (8-7) 3 (2-1) 1 (1-0)
SECOND BASE: Willy Escala Tyler Paige	45 (21-24) 2 (1-1)
THÌRD BAŠE: Romy Gonzalez Raymond Gil Michael Perez Tyler Paige SHORTSTOP:	24 (11-13) 12 (4-8) 9 (5-4) 2 (2-0)
Freddy Zamora Willy Escala	46 (22-24) 1 (0-1)
LEFT FIELD: Hunter Tackett Michael Burns Dylan Cloonan Danny Reyes Tony Jenkins CENTER FIELD:	15 (9-6) 14 (6-8) 9 (4-5) 6 (2-4) 3 (1-2)
Michael Burns Tony Jenkins	33 (16-17) 14 (6-8)
RIGHT FIELD: Hunter Tackett Gabe Rivera Romy Gonzalez Dylan Cloonan	16 (8-8) 14 (5-9) 9 (3-6) 8 (6-2)
DESIGNATED HITTER: Danny Reyes Michael Perez Romy Gonzalez Isaac Quinones Dylan Cloonan Freddy Zamora Tony Jenkins Michael Amditis	14 (9-5) 12 (3-9) 9 (5-4) 7 (2-5) 2 (2-0) 1 (0-1) 1 (1-0) 1 (0-1)

LEADOFF:		
Freddy Zamora	30	
Tony Jenkins	10	(5-5) (3-4)
Michael Burns	7	(3-4)
2ND SPOT:	01	(0, 10)
Willy Escala	21	(9-12)
Michael Burns	11	(5-6)
Dylan Cloonan	10 3	
Michael Perez	3 1	(1-2) (1-0)
Tyler Paige Tony Jenkins	1	(0-1)
3RD SPOT:	1	(0-1)
Romy Gonzalez	13	(6-7)
Isaac Quinones	12	(5-7)
Hunter Tackett	10	(5-5)
Gabe Rivera	8	(4-4)
Freddy Zamora	3	(2-1)
Danny Reyes	1	(0-1)
CLEANUP:		
Michael Perez	14	(6-8)
Romy Gonzalez	14	(7-7)
Danny Reyes	7	(3-4)
Isaac Quinones	5	(3-2)
Michael Burns	3	(2-1) (1-2)
Hunter Tackett	7 5 3 1	(1-2)
Gabe Rivera	1	(0-1)
5TH SPOT:		()
Michael Burns	15	(8-7)
Romy Gonzalez	6	(3-3)
Danny Reyes	6	(3-3)
Isaac Quinones	5	(2-3)
Freddy Zamora	6 5 3 2 1	(2-3)
Alex Toral	3	(0-3)
Hunter Tackett Michael Amditis	3 2	(2-1) (1-1)
Gabe Rivera	2 1	(1-1) (1-0)
Raymond Gil	1	(0-1)
6TH SPOT:		(0-1)
Michael Burns	8	(3-5)
Isaac Quinones	8	(4-4)
Alex Toral	7	(3-4)
Romy Gonzalez	6	(3-4) (2-4)
Danny Reyes		(4-1)
Dylan Cloonan	3	(2-1)
Michael Amditis	3	(O-3)
Willy Escala	2	(0-2)
Raymond Gil	5 3 2 2 1	(2-0)
Hunter Tackett	1	(0-1)
Freddy Zamora	1	(1-0)
Michael Perez	1	(1-0)
7TH SPOT:	4.0	
Willy Escala	10	(6-4)
Hunter Tackett	9	(5-4)
Dylan Cloonan	5	(3-2) (1-4)
Tony Jenkins	2	(1-4)
Romy Gonzalez Isaac Quinones	2	(1-2) (2-1)
Raymond Gil	2 2	(2-1) (1-2)
Michael Burns	2 2	(1-2) (1-2)
Alex Toral	2	(2-0)
Michael Amditis	553333221	(0-2)
Gabe Rivera		(0.1)
Michael Perez	1	(0-1)
STH SPOT.		. /



2018 Miami Hurricanes Baseball Miscellaneous Stats for Miami (FL) (as of May 09, 2018) (All games)



STARTERS SUMMARY

		Position												Batting Order							
Player	GS	р	С	1b	2b	3b	SS	lf	cf	rf	of	dh	1st	2nd	3rd	4th	5th	6th	7th	8th	9th
Michael Burns	47							14	33				7	11		3	15	8	3		
Freddy Zamora	47						46					1	30		3		5	1		4	4
Willy Escala	46				45		1							21				2	10	5	8
Romy Gonzalez	45			3		24				9		9			13	14	6	6	3	2	1
Isaac Quinones	37		30									7			12	5	5	8	3	2	2
Hunter Tackett	31							15		16					10	3	3	1	9	5	
Alex Toral	28			28													3	7	2	3	13
Raymond Gil	27			15		12											1	2	3	9	12
Michael Perez	21					9						12		3		14		1	1	2	
Danny Reyes	20							6				14			1	7	6	5		1	
Dylan Cloonan	19							9		8		2		10				3	5	1	
Tony Jenkins	18							3	14			1	10	1					5		2
Michael Amditis	18		17									1					2	3	2	10	1
Gabe Rivera	14									14					8	1	1		1	3	
Jeb Bargfeldt	12	12																			
Evan McKendry	12	12																			
Andrew Cabezas	9	9																			
Greg Veliz	4	4																			
Tyler Paige	4				2	2								1							3
Daniel Federman	4	4																			
Michael Mediavilla	3	3																			
Chris McMahon	3	3																			
Connor Allen	1	•	•	1	•		•	•	•			•	.	•					•		1

2018 Miami Hurricanes Baseball Team Game-by-Game for Miami (FL) (as of May 09, 2018) Batting (All games)

Date	Opponent	ab	r	h	rbi	2b	3b	hr	tb	bb	ibb	sb	CS	hbp	sac	sf	gdp	k	ро	а	е	lob	avg
Feb 16	RUTGERS	27	7	6	7	1	0	1	10	6	0	1	1	1	0	2	0	9	27	9	1	5	.222
Feb 17	RUTGERS	33	8	10	8	4	0	1	17	5	0	2	1	2	0	0	0	8	27	10	0	8	.267
Feb 18	RUTGERS	36	5	11	3	2	0	0	13	2	0	2	2	0	0	1	0	11	27	10	3	7	.281
Feb 21	MIZZOU	32	0	6	0	0	1	0	8	1	0	0	0	1	0	0	0	15	27	12	1	7	.258
Feb 23	FLORIDA	38	3	9	3	2	0	1	14	1	0	0	0	0	0	0	0	7	27	6	1	9	.253
Feb 24	FLORIDA	31	2	5	2	0	0	0	5	3	0	0	0	2	0	0	1	9	27	6	3	7	.239
Feb 25	FLORIDA	30	2	7	2	2	0	0	9	1	0	2	1	1	0	0	0	11	27	7	1	6	.238
Feb 28	at FAU	33	4	7	4	1	0	1	11	6	0	2	0	4	0	1	0	10	24	8	1	13	.235
Mar 02	MAINE	32	1	4	1	1	0	1	8	5	0	0	0	0	0	0	0	14	27	10	3	9	.223
Mar 03	MAINE	49	7	15	6	4	1	0	21	13	1	2	2	4	3	1	1	19	45	18	2	21	.235
Mar 04	MAINE	32	7	10	7	1	1	0	13	8	0	5	1	4	1	0	0	8	27	9	1	14	.241
Mar 07	at FIU	31	3	5	2	3	0	0	8	5	0	2	1	0	0	0	0	14	24	8	0	6	.235
*Mar 09	NOTRE DAME	30	3	6	2	3	0	0	9	7	0	1	0	3	0	0	0	11	27	12	1	13	.233
*Mar 10	NOTRE DAME	32	9	11	8	2	0	1	16	5	0	1	1	0	1	0	2	4	27	14	1	5	.240
*Mar 10	NOTRE DAME	34	5	6	5	1	0	0	7	7	0	4	0	1	1	1	1	12	30	11	3	9	.236
Mar 14	at UCF	32	4	7	4	1	1	0	10	4	0	1	1	0	0	0	1	10	27	11	2	5	.235
*Mar 16	at Duke	37	3	10	2	0	1	0	12	0	0	5	1	0	0	0	1	9	24	10	0	7	.237
*Mar 17	at Duke	30	1	6	1	0	0	0	6	3	0	0	1	0	0	0	2	10	24	9	2	5	.235
*Mar 18	at Duke	39	8	15	8	5	0	0	20	4	0	0	1	1	1	0	1	10	27	7	1	10	.245
Mar 21	FAU	34	9	10	9	1	0	1	14	4	0	0	1	0	1	1	0	10	27	12	5	4	.247
*Mar 23	VIRGINIA	39	3	14	3	1	0	0	15	3	0	0	1	0	2	0	3	10	33	9	1	11	.253
*Mar 24	VIRGINIA	30	1	10	1	1	1	0	13	1	0	1	1	0	0	0	0	11	27	9	1	6	.256
*Mar 25	VIRGINIA	33	8	9	7	2	2	0	15	4	0	0	1	2	1	0	0	5	27	12	0	8	.257
Mar 28	at Florida Gulf Coast	27	0	3	0	0	0	0	3	2	0	1	0	1	1	0	1	12	24	5	1	4	.252
*Mar 30	at Georgia Tech	33	1	7	1	0	0	0	7	1	0	0	0	1	0	0	1	12	24	12	0	7	.251
*Mar 31	at Georgia Tech	33	4	6	4	2	0	1	11	3	0	0	0	0	0	0	0	14	24	12	1	5	.248
*Apr 01	at Georgia Tech	31	1	6	1	0	0	1	9	2	0	0	0	0	1	0	1	9	24	6	2	6	.246
Apr 04	FAU	39	4	13	4	0	1	0	15	1	0	2	0	0	0	0	0	6	27	14	3	9	.250
*Apr 06	NORTH CAROLINA	43	4	9	3	2	1	0	13	5	1	2	2	1	1	0	0	17	36	13	1	10	.248
*Apr 07	NORTH CAROLINA	36	6	10	5	0	0	2	16	3	0	1	0	0	0	0	1	14	27	11	1	6	.249
*Apr 08	NORTH CAROLINA	21	7	7	6	3	1	0	12	5	0	1	0	2	0	1	1	5	15	8	0	7	.251
Apr 11	UCF	28	0	2	0	0	0	0	2	6	0	1	0	2	0	0	0	14	27	14	1	9	.246
*Apr 13	at Clemson	52	12	19	12	2	0	1	24	3	0	2	0	0	0	2	1	12	36	13	2	9	.252
*Apr 14	at Clemson	35	6	8	6	4	0	0	12	4	0	0	0	2	0	1	0	2	27	12	2	9	.251
*Apr 14	at Clemson	33	3	8	3	2	0	0	10	5	0	1	1	0	0	0	1	8	24	4	1	8	.251
Apr 18	FLORIDA GULF COAST	29	8	8	6	2	1	0	12	6	0	1	2	2	1	1	0	4	27	9	0	7	.251
*Apr 20	PITTSBURGH	28	1	3	0	0	0	0	3	2	0	2	2	3	2	0	0	4	27	8	0	7	.248
*Apr 21	PITTSBURGH	33	0	7	0	1	0	0	8	4	0	1	0	0	0	0	1	8	27	4	2	10	.247
*Apr 21	PITTSBURGH	30	3	6	2	0	0	1	9	1	0	1	1	0	0	0	0	9	27	9	1	4	.246
Apr 25	FIU	35	6	7	6	4	0	2	17	5	0	3	0	1	0	0	0	16	27	6	3	8	.245
*Apr 27	at Florida State	30	0	5	0	1	0	0	6	4	0	1	1	1	1	0	0	15	24	3	0	9	.243
*Apr 28	at Florida State	33	1	7	1	2	0	1	12	1	0	0	0	1	0	0	1	10	24	9	4	7	.242
*Apr 29	at Florida State	36	11	13	9	2	0	1	18	9	1	2	1	2	1	1	0	7	27	13	0	11	.245
May 04	BETHUNE-COOKMAN	31	4	8	3	1	0	0	9	3	0	1	0	0	0	1	0	7	27	12	0	7	.246
May 05	BETHUNE-COOKMAN	36	8	11	8	3	0	2	20	7	0	1	0	0	0	0	0	11	27	10	3	11	.247
May 06	BETHUNE-COOKMAN	39	12	13	12	3	0	0	16	9	0	3	0	1	0	0	1	5	27	16	4	11	.249
May 09			7	10	7	1	1	0		-	0	0	0	0	4	0	0	0	27	11	1	7	
	FLORIDA GULF COAST	30	1	10	1			0	13	5	0	2	0	2	1	0	2	8	27	11		7	.251

2018 Miami Hurricanes Baseball Team Game-by-Game for Miami (FL) (as of May 09, 2018) Pitching (All games)

Feb 16 RUITGERS 90 6 1 4 9 0 0 0 0 0 0 7.1 10.0 0 7.1 10.0 0 7.1 10.0 0 7.1 10.0 0	Date	Opponent	ip	h	r	er	bb	SO	2b	3b	hr	wp	bk	hbp	dp	ibb	score	w-l	SV	era
Feb 18RUTGERS906745111000005721.13.33Feb 23FLORIDA9011763420010101000922.14.40Feb 24FLORIDA90783671101101000000000000101101101000100100100110011011011010011011011010011011011011011011111 </td <td>Feb 16</td> <td>RUTGERS</td> <td>9.0</td> <td>6</td> <td>1</td> <td>1</td> <td>4</td> <td>9</td> <td>0</td> <td>0</td> <td>0</td> <td>0</td> <td>0</td> <td>0</td> <td>1</td> <td>0</td> <td>7-1</td> <td>1-0</td> <td>0</td> <td>1.00</td>	Feb 16	RUTGERS	9.0	6	1	1	4	9	0	0	0	0	0	0	1	0	7-1	1-0	0	1.00
Feb 21 MIZZOL 90 9 9 6 9 9 2 0 1 0 1 0 0.9 22 1 4.40 Feb 23 FLORIDA 90 10 7 8 3 6 7 1 0 1 0 0 2 0 0 2.8 2.4 1 4.11 Feb 25 FLORIDA 90 9 6 4 4 9 2 0 0 1 0 0 2.8 2.4 1 1.1 1 0 1.4 1.2 1.1 1 0 0 1 1 0 1.4 1.2 1.1 1 0 0 0 1 1 0 1.4 1.2 1.3 1 0 0 0 1 1.0 1.4 1.2 1.4 1.0 0 0 1 0 0 1.4 1.0 0 0 1.4 1.0 0 0 1.4 1.0 0 1.1 <th1.0< th=""> 0 0</th1.0<>	Feb 17	RUTGERS	9.0	8	5	5	9	11	2	0	0	3	0	1	0	0	8-5	2-0	1	3.00
Feb 24 FLORIDA 90 11 7 6 3 4 2 0 2 0 0 1 0 3.7 2.3 1 4.10 Feb 25 FLORIDA 90 0 0 5 13 1 0 0 1 0 0 0 0 2.3 2.3 2.3 3.57 Feb 25 FLORIDA 90 0 4 4 0 0 0 1 0 1.4 1.4 2.3 3.57 Mar02 MAINE 90 6 4 4 0 0 0 0 1 0 1.4 3.5 2.3 3.8 Mar03 MAINE 90 6 4 4 10 0	Feb 18	RUTGERS	9.0	6	7	4	5	11	1	1	0	1	0	0	0	0	5-7	2-1	1	3.33
Feb 24 FLORIDA 90 7 8 3 6 7 1 1 0 1 0 2 0 0 2.8 2.4 1 1 1 Feb 25 FLORIDA 90 3 6 5 13 1 0 0 1 1 0 1.4 3.5 3.8 Mar03 MAINE 90 9 6 4 4 4 0 0 0 1 1 0 1.6 3.6 2.380 Mar04 MAINE 90 8 1 1 4 12 1 0 0 0 0 1 0 1.6 1.0 0 0 1.1 0 0 0 0 0 3.3 3.3 3.3 3.3 3.3 1.0 1 0 0 1 0 0 1 0 0 1 0 0 1 0 0 1 1 0 1 1 0 1 1 1 3.1 1	Feb 21	MIZZOU	9.0	9	9	6	9	9	2	0	0	1	0	1	1	0	0-9	2-2	1	4.00
Feb 28 FICARIDA 90 3 0 0 5 1 1 0 0 1 0 0 2 0 3 1 0 0 1 1 0 4.5 3.5 2 3.80 Mar02 MAINE 90 6 4 4 0 0 0 0 1 1 0 1.6 3.6 2 3.80 Mar03 MAINE 90 6 4 1 1 0<	Feb 23	FLORIDA	9.0	11	7	6	3	4	2	0	2	0	0	0	1	0	3-7	2-3	1	4.40
Feb 28 at FAU 80 8 5 5 4 9 2 0 0 1 1 0 45 3.5 2 3.80 Mar03 MAINE 150 16 5 1 16 10 0 1 0 1 0 1 0 1 0 1 0 1 0 1 0 1 0 1 0 1 0 1 0 1 0 0 1 0 <t< td=""><td>Feb 24</td><td>FLORIDA</td><td>9.0</td><td>7</td><td>8</td><td>3</td><td>6</td><td>7</td><td>1</td><td>1</td><td>0</td><td>1</td><td>0</td><td>2</td><td>0</td><td>0</td><td>2-8</td><td>2-4</td><td>1</td><td>4.17</td></t<>	Feb 24	FLORIDA	9.0	7	8	3	6	7	1	1	0	1	0	2	0	0	2-8	2-4	1	4.17
MARC2 MAINE 90 9 6 4 4 0 0 0 0 0 1 1 0 1.6 3.6 2 3.83 Mar04 MAINE 90 8 1 1 1 0 0 2 0 7.1 5.6 2 3.62 Mar04 MAINE 90 5 0 0 2 0 0 0 1 0 0 3.5 5.7 2 3.62 Mar10 NOTRE DAME 90 6 0 0 3 14 1 0 </td <td>Feb 25</td> <td>FLORIDA</td> <td>9.0</td> <td>3</td> <td>0</td> <td>0</td> <td>5</td> <td>13</td> <td>1</td> <td>0</td> <td>0</td> <td>1</td> <td>0</td> <td>0</td> <td>0</td> <td>0</td> <td>2-0</td> <td>3-4</td> <td>2</td> <td>3.57</td>	Feb 25	FLORIDA	9.0	3	0	0	5	13	1	0	0	1	0	0	0	0	2-0	3-4	2	3.57
Mar 03 MAINE 15.0 13 6 5 11 16 1 0 0 3 1 0 0 3 1 0 0 3 1 0	Feb 28	at FAU	8.0	8	5	5	4	9	2	0	0	1	0	1	1	0	4-5	3-5	2	3.80
Mar04 MAINE 9.0 8 1 1 4 12 1 1 0 0 0 2 0 0 1 5.6 2 3.6 Mar09 NOTRE DAME 9.0 6 0 0 2 6 0 0 1 0 0 1 0 </td <td>Mar 02</td> <td>MAINE</td> <td>9.0</td> <td>9</td> <td>6</td> <td>4</td> <td>4</td> <td>4</td> <td>0</td> <td>0</td> <td>0</td> <td>0</td> <td>0</td> <td>1</td> <td>1</td> <td>0</td> <td>1-6</td> <td>3-6</td> <td>2</td> <td>3.83</td>	Mar 02	MAINE	9.0	9	6	4	4	4	0	0	0	0	0	1	1	0	1-6	3-6	2	3.83
Mar 07 at FIU 8.0 8 5 5 2 10 2 0 2 0 0 0 3.5 5.7 2 3.62 Mar 10 NOTRE DAME 9.0 5 0 0 1 1 0 0 1 0 0 1 0 0 1 0 0 0 1 0 0 1 0 0 1 0 0 1 0 0 0 1 1 0 0 0 1 1 0 0 0 1 1 0 0 0 1 4 3 1 1 1 0 0 0 1 4 2 1 1 1 0 0 1 1 1 1 0 0 1 1 1 0 0 1 1 1 0 0 1 1 1 1 0	Mar 03	MAINE	15.0	13	6	5	11	16	1	0	0	3	1	0	1	0	7-6	4-6	2	3.69
Mar 09 NOTRE DAME 9.0 5 0 0 2 6 0 0 1 2 0 3.0 6.7 3 3.35 Mar 10 NOTRE DAME 10.0 8 9 5 3 1 3 10 0 0 1 0 0 0 1 0 0 0 0 0 0 0 0 0 0 0 1 0 0 0 1 0 0 0 1 0 0 0 1 0 0 1 0 0 1 0 0 1 0 0 1 4 3 3 0 0 0 1 1 0 0 1 1 0 0 1 1 1 0 0 1 1 0 0 1 1 1 1 1 1 0 1 1 <th1< th=""> 1</th1<>	Mar 04	MAINE	9.0	8	1	1	4	12	1	1	0	0	0	2	0	0	7-1	5-6	2	3.46
'Mar 10 NOTRE DAME 9.0 6 0 0 1 1 0 0 1 0 9 7.7 4 3.12 'Mar 10 NOTRE DAME 10.0 8 9 5 4 15 3 0 1 1 0 0 0 1 0 0 0 1 0 0 0 1 0 0 0 1 0 0 0 1 0 0 0 1 0 0 1 0 0 1 0 0 1 0 0 1 0 0 1 0 0 1 0 0 1 0 0 1 0 0 1 0 0 1 1 0 0 1 1 0 0 1 1 0 0 1 1 0 0 1 1 0 0 1 1 1 1 1 1 1 1 1 1 1 0 0 1	Mar 07	at FIU	8.0	8	5	5	2	10	2	0	2	0	0	0	0	0	3-5	5-7	2	3.62
Mar 10 NOTRE DAME 10.0 8 9 5 4 15 3 0 1 1 0 2 0 0 5-9 7.8 4 3.21 Mar 14 at UCF 9.0 5 3 1 3 10 0 0 0 0 0 1 4.33 8.8 5 3.08 Mar 17 at Duke 8.0 6 4 4 1 7 1 0 2 0 0 0 1 4.33 8.8 5 3.22 Mar 18 at Duke 9.0 7 2 2 2 8 1 0 2 0 0 1 0 8.22 9.10 5 3.10 Mar 24 VIRGINIA 9.0 3 0 0 3 13 0 0 0 0 0 0 1.0 1.1 1.1 1.0 0 2 0 1.6 1.1 1.1 1.1 1.0 0 2 0 0.1 1.1	*Mar 09	NOTRE DAME	9.0	5	0	0	2	6	2	0	0	0	0	1	2	0	3-0	6-7	3	3.35
Mar 14 at UCF 9.0 5 3 1 3 10 0 0 1 4.3 8.8 5 3.08 Mar 16 at Duke 8.0 6 4 4 2 6 3 0 0 0 0 0 1 0.3 3.4 8.9 5 3.15 Mar 17 at Duke 9.0 7 2 2 2 8 1 0 1 0 0 0 1.4 8.9 5 3.16 Mar 12 FAU 9.0 13 11 4 2 8 1 0 0 1 1 0 9.1 9.1 9.3 3.0 Mar 24 VIRGINIA 9.0 6 1 1 3 10 0 0 0 0 0 0 0 0 1.0 1.0 0 2 0 0 1.1 1.1 1.1 1.1	*Mar 10	NOTRE DAME	9.0	6	0	0	3	14	1	0	0	1	0	0	1	0	9-0	7-7	4	3.12
"Mar 16 at Duke 8.0 6 4 4 2 6 3 0 0 0 1 0 0 3.4 8.9 5 3.15 "Mar 17 at Duke 9.0 7 2 2 8 1 0 1 0 0 0 1 0 9.0 13 11 4 2 8 1 0 1 1 0 9.1 1 1.0 8.2 9.0 1.1 1 0 0 1 1 0 9.1 9.1 5 3.16 "Mar 23 VIRGINIA 9.0 6 1 1 0<	*Mar 10	NOTRE DAME	10.0	8	9	5	4	15	3	0	1	1	0	2	0	0	5-9	7-8	4	3.21
"Mar 16 at Duke 8.0 6 4 4 2 6 3 0 0 0 0 3.4 8.9 5 3.15 "Mar 17 at Duke 9.0 7 2 2 2 8 1 0 1 0 0 0 1 0 8.4 8.10 5 3.12 "Mar 18 at Duke 9.0 7 2 2 2 8 1 0 1 1 0 9.1 9.1 5 3.10 "Mar 23 VIRGINIA 10.0 6 2 2 3 6 1 0 0 1 1 0 9.1 1.1 1 0 0 0 1.1 1 0 0 0 0 1 1.1 1 0 0 0 1.1 1 0 0 1 1.1 1 0 0 1 1.1 1.1 1.1 1.1 1.1 1.1 1.1 1.1 1.1 1.1 1.1 1.1 1.1 <td>Mar 14</td> <td>at UCF</td> <td>9.0</td> <td>5</td> <td>3</td> <td>1</td> <td>3</td> <td>10</td> <td>0</td> <td>0</td> <td>1</td> <td>0</td> <td>0</td> <td>0</td> <td>0</td> <td>1</td> <td>4-3</td> <td>8-8</td> <td>5</td> <td>3.08</td>	Mar 14	at UCF	9.0	5	3	1	3	10	0	0	1	0	0	0	0	1	4-3	8-8	5	3.08
"Mar 18 al Duke 90 7 2 2 2 8 1 0 1 0 0 1 0 8-2 9-10 5 3.16 Mar 21 FAU 9.0 13 11 4 2 8 1 0 2 1 0 1 1 0 9-11 5 3.16 "Mar 23 VIRGINIA 11.0 6 2 2 3 6 1 0 1 1<	*Mar 16	at Duke	8.0	6	4	4	2	6	3		0	0	0	1	0	0	3-4	8-9	5	3.15
"Mar 18 at Duke 90 7 2 2 2 8 1 0 1 0 0 1 0 8-2 9-10 5 3.16 Mar 21 FAU 9.0 13 11 4 2 8 1 0 0 1 1 0 9-11 9-11 5 3.16 "Mar 23 VIRGINIA 11.0 6 2 2 3 6 1 0 1 1 <th< td=""><td>*Mar 17</td><td>at Duke</td><td>8.0</td><td>8</td><td>4</td><td>4</td><td>1</td><td>7</td><td>1</td><td>0</td><td>2</td><td>0</td><td>0</td><td>0</td><td>0</td><td>0</td><td>1-4</td><td>8-10</td><td>5</td><td>3.22</td></th<>	*Mar 17	at Duke	8.0	8	4	4	1	7	1	0	2	0	0	0	0	0	1-4	8-10	5	3.22
Mar 21 FAU 90 13 11 4 2 8 1 0 2 1 0 1 1 0 9.11 9.11 5 3.20 'Mar 23 VIRGINIA 11.0 6 2 2 3 6 1 0 0 1 1 1 0 0 3.20 10.11 5 3.11 'Mar 24 VIRGINIA 9.0 6 1 1 10 1 1 1 0 1	*Mar 18	at Duke	9.0	7	2	2	2	8	1	0	1	0	0	0	1	0	8-2	9-10	5	
"Mar 23 VIRGINIA 11.0 6 2 2 3 6 1 0 0 1 1 1 0 0 3-2 10-11 5 3.11 "Mar 24 VIRGINIA 9.0 6 1 1 3 10 0 0 0 1 0 0 0 1.0 1.0 0 0.0 1.0 1.11 6 2.97 "Mar 25 VIRGINIA 9.0 6 1 1 0 1 1 1 1 1 1 1 1 1 1 1 </td <td>Mar 21</td> <td>FAU</td> <td>9.0</td> <td>13</td> <td>11</td> <td></td> <td></td> <td>8</td> <td>1</td> <td>0</td> <td>2</td> <td>1</td> <td>0</td> <td>1</td> <td>1</td> <td>0</td> <td>9-11</td> <td>9-11</td> <td>5</td> <td>3.20</td>	Mar 21	FAU	9.0	13	11			8	1	0	2	1	0	1	1	0	9-11	9-11	5	3.20
*Mar 25 VIRGINIA 9.0 6 1 1 3 10 0	*Mar 23	VIRGINIA	11.0	6	2	2		6	1	0	0	1	1	1	0	0	3-2	10-11	5	
*Mar 25 VIRGINIA 9.0 6 1 1 3 10 0				3				13	0	0	0	1	0	2	0	0			6	
*Mar 30 at Georgia Tech 8.0 15 6 6 2 5 3 1 1 0 0 2 2 0 1-6 12-13 7 2.92 *Mar 31 at Georgia Tech 8.0 14 13 12 6 7 0 0 1 5 0 1 2 0 4.13 12-14 7 3.28 *Apr 01 at Georgia Tech 8.0 9 4 4 3 11 3 0 0 2 0 0 1.4 12-15 7 3.32 Apr 04 FAU 9.0 12 7 7 2 9 3 0 0 1 0 0 4.4 1.0 1.0 0 0 4.71 7 3.53 *Apr 06 NORTH CAROLINA 12.0 10 11 8 9 10 3 1 0 1 0 1 0 1 0 1 0 1 0 1 0 1 1 0	*Mar 25	VIRGINIA	9.0	6	1		3	10	0		0	0	0	4	2	0	8-1	12-11	7	2.89
*Mar 30 at Georgia Tech 8.0 15 6 6 2 5 3 1 1 0 0 2 2 0 1-6 12-13 7 2.92 *Mar 31 at Georgia Tech 8.0 14 13 12 6 7 0 0 1 5 0 1 2 0 4.13 12-14 7 3.28 *Apr 01 at Georgia Tech 8.0 9 4 4 3 11 3 0 0 2 0 0 1.4 12-15 7 3.32 Apr 04 FAU 9.0 12 7 7 2 9 3 0 0 1 0 0 4.4 1.0 1.0 0 0 1.4 12-16 7 3.32 *Apr 05 NORTH CAROLINA 12.0 11 9 5 10 3 1 0 1 0 1 0 1 1 0 1 1 0 1 1 0 1 1	Mar 28	at Florida Gulf Coast	8.0	4	1	0	0	7	0	0	0	0	0	0	0	0	0-1	12-12	7	2.78
*Mar 31 at Georgia Tech 8.0 14 13 12 6 7 0 0 1 5 0 1 2 0 4-13 12-14 7 3.28 *Apr 01 at Georgia Tech 8.0 9 4 4 3 11 3 0 0 2 0 0 0 1.4 12-15 7 3.32 Apr 04 FAU 9.0 12 7 7 2 9 3 0 2 1 0 0 2 0 4.7 12-16 7 3.32 *Apr 06 NORTH CAROLINA 12.0 12 8 7 6 9 2 1 0 1 1 0 6.9 12.18 7 3.53 *Apr 07 NORTH CAROLINA 5.0 6 5 5 4 4 3 0 0 1 0 1 0 1 1 0 1 1 0 1 1 0 1 1 0 1 0 <t< td=""><td></td><td></td><td></td><td>15</td><td>6</td><td>6</td><td>2</td><td>5</td><td>3</td><td></td><td>1</td><td>0</td><td></td><td>2</td><td></td><td>0</td><td>1-6</td><td></td><td>7</td><td></td></t<>				15	6	6	2	5	3		1	0		2		0	1-6		7	
*Apr 01 al Georgia Tech 8.0 9 4 4 3 11 3 0 0 2 0 0 0 1.4 12-15 7 3.32 Apr 04 FAU 9.0 12 7 7 2 9 3 0 2 1 0 0 2 0 4.7 12-16 7 3.32 *Apr 06 NORTH CAROLINA 12.0 12 8 7 6 9 2 1 0 1 0 2 0 0 4.8 12-17 7 3.53 *Apr 07 NORTH CAROLINA 9.0 11 9 9 5 10 3 1 0 1 10 6.9 12-18 7 3.71 *Apr 08 NORTH CAROLINA 9.0 12 4 6 3 1 0 0 1 10 0 7.5 13.18 7 3.81 *Apr 13 at Clemson 12.0 10 11 8 9 10 0 0	*Mar 31	-	8.0	14	13	12		7	0	0	1	5	0	1	2	0	4-13	12-14	7	3.28
Apr 04FAU9.0127729302100204-712.1673.45*Apr 06NORTH CAROLINA12.0128769210102004-812.1773.53*Apr 07NORTH CAROLINA9.01199510310401106-912.1873.81*Apr 08NORTH CAROLINA5.06554430010107.513.1873.81Apr 11UCF9.0124463100110110.413.1973.81*Apr 13at Clemson12.01011891000310110.413.1973.82*Apr 14at Clemson9.0611252000100.4.815.2073.92Apr 18FLORIDA GULF COAST9.031111011000100.4.816.2073.84*Apr 21PITTSBURGH9.062209011000101.2 </td <td>*Apr 01</td> <td>· · · · · · · · · · · · · · · · · · ·</td> <td>8.0</td> <td>9</td> <td>4</td> <td>4</td> <td>3</td> <td>11</td> <td>3</td> <td></td> <td>0</td> <td>2</td> <td>0</td> <td>0</td> <td>0</td> <td>0</td> <td>1-4</td> <td>12-15</td> <td>7</td> <td></td>	*Apr 01	· · · · · · · · · · · · · · · · · · ·	8.0	9	4	4	3	11	3		0	2	0	0	0	0	1-4	12-15	7	
*Apr 06 NORTH CAROLINA 12.0 12 8 7 6 9 2 1 0 1 0 2 0 0 4-8 12-17 7 3.53 *Apr 07 NORTH CAROLINA 9.0 11 9 9 5 10 3 1 0 4 0 1 1 0 6-9 12-18 7 3.53 *Apr 08 NORTH CAROLINA 5.0 6 5 5 4 4 3 0 0 1 0 1 0 6-9 12-18 7 3.81 *Apr 13 at Clemson 12.0 10 11 8 9 10 0 0 1 1 0 12-11 14-19 7 3.83 *Apr 14 at Clemson 8.0 8 7 4 11 1 0 1 1 0 1 1 0 1 1 1 1 1 1 1 1 1 1 1 1 1 1 1	-	-	9.0		7	7	2	9	3	0	2	1	0	0	2	0	4-7	12-16	7	3.45
*Apr 07 NORTH CAROLINA 9.0 11 9 9 5 10 3 1 0 4 0 1 1 0 6-9 12.18 7 3.71 *Apr 08 NORTH CAROLINA 5.0 6 5 5 4 4 3 0 0 1 0 1 0 7.5 13.18 7 3.81 Apr 11 UCF 9.0 12 4 4 6 3 1 0 0 1 1 0.4 13.19 7 3.81 *Apr 13 at Clemson 12.0 10 11 8 9 10 0 0 1 1 0 1 1 0 1 1 0 1 1 0 1 1 0 1 1 0 1 1 0 1 1 0 1 1 0 1 1 0 1 1 0 1 1 0 1 1 0 1 1 0 1 1 </td <td></td> <td>NORTH CAROLINA</td> <td>12.0</td> <td>12</td> <td>8</td> <td>7</td> <td>6</td> <td>9</td> <td>2</td> <td>1</td> <td>0</td> <td>1</td> <td>0</td> <td>2</td> <td>0</td> <td>0</td> <td>4-8</td> <td>12-17</td> <td>7</td> <td>3.53</td>		NORTH CAROLINA	12.0	12	8	7	6	9	2	1	0	1	0	2	0	0	4-8	12-17	7	3.53
*Apr 08 NORTH CAROLINA 5.0 6 5 5 4 4 3 0 0 1 0 1 0 7-5 13-18 7 3.81 Apr 11 UCF 9.0 12 4 4 6 3 1 0 0 1 1 0-4 13-19 7 3.81 *Apr 13 at Clemson 12.0 10 11 8 9 10 0 3 1 0 1 1 0-4 13-19 7 3.81 *Apr 14 at Clemson 9.0 6 1 1 2 5 2 0 0 0 1 1 0 1.1 1 0 1.1 1 0 1.1 1 0 1.1 1 0 1 1 0 0 1 1 0 1.1 1 0 0 0 1 1 0 0 3.81 1.520 7 3.82 *Apr 14 at CleRison 8.0 3 2 10<	-	NORTH CAROLINA	9.0	11	9	9	5	10	3	1	0	4	0	1	1	0	6-9	12-18	7	3.71
Apr 11 UCF 9.0 12 4 4 6 3 1 0 0 1 1 0-4 13-19 7 3.81 *Apr 13 at Clemson 12.0 10 11 8 9 10 0 0 3 1 0 1 1 0 12-11 14-19 7 3.90 *Apr 14 at Clemson 9.0 6 1 1 2 5 2 0 0 0 1 3 0 6-1 15-19 7 3.82 *Apr 14 at Clemson 8.0 8 8 7 4 11 1 0 1 0 0 3.81 16-20 7 3.82 Apr 18 FLORIDA GULF COAST 9.0 6 2 2 0 9 1 1 0 0 2 1 0 1-2 16-20 7 3.84 *Apr 20 PITTSBURGH 9.0 6 3 3 2 10 0 0 1 0		NORTH CAROLINA	5.0	6	5	5	4	4	3	0	0	0	1	0	1	0	7-5	13-18	7	3.81
*Apr 13 at Clemson 12.0 10 11 8 9 10 0 0 3 1 0 1 1 0 12-11 14-19 7 3.90 *Apr 14 at Clemson 9.0 6 1 1 2 5 2 0 0 0 1 3 0 6-1 15-19 7 3.82 *Apr 14 at Clemson 8.0 8 8 7 4 11 1 0 1 1 0 3 0 0 3.88 15-20 7 3.92 Apr 18 FLORIDA GULF COAST 9.0 3 1 1 10 1 1 0 0 0 1 0 0 3.88 16-20 7 3.84 *Apr 20 PITTSBURGH 9.0 6 2 2 0 9 0 1 0 0 2 10 0 1-2 16-21 7 3.79 *Apr 21 PITTSBURGH 9.0 6 3 3 2 <td></td> <td>UCF</td> <td>9.0</td> <td>12</td> <td>4</td> <td>4</td> <td>6</td> <td>3</td> <td>1</td> <td>0</td> <td>0</td> <td>1</td> <td>0</td> <td>0</td> <td>1</td> <td>1</td> <td>0-4</td> <td>13-19</td> <td>7</td> <td>3.81</td>		UCF	9.0	12	4	4	6	3	1	0	0	1	0	0	1	1	0-4	13-19	7	3.81
*Apr 14 at Clemson 9.0 6 1 1 2 5 2 0 0 0 1 3 0 6-1 15-19 7 3.82 *Apr 14 at Clemson 8.0 8 8 7 4 11 1 0 1 1 0 3 0 0 3.83 15-20 7 3.92 Apr 18 FLORIDA GULF COAST 9.0 3 1 1 10 1 10 0 0 0 1 0 0 3 0 0 3.83 15-20 7 3.92 Apr 18 FLORIDA GULF COAST 9.0 6 2 2 0 9 0 1 1 0 0 0 1 0 0 0 1 0 0 1 0 0 0 1 1 0 0 1 0 0 0 1 0 0 0 1 1 0 0 1 0 0 1 0 0 1		at Clemson	12.0	10	11	8	9	10	0	0	3	1	0	1	1	0	12-11	14-19	7	3.90
*Apr 14 at Clemson 8.0 8 8 7 4 11 1 0 1 1 0 3 0 0 3-8 15-20 7 3.92 Apr 18 FLORIDA GULF COAST 9.0 3 1 1 10 1 1 0 0 0 1 0 0 8-1 16-20 7 3.84 *Apr 20 PITTSBURGH 9.0 6 2 2 0 9 0 1 1 0 0 2 1 0 1-2 16-21 7 3.79 *Apr 21 PITTSBURGH 9.0 6 3 3 2 10 0 0 1 0 0 2 1 0 1-2 16-21 7 3.79 *Apr 21 PITTSBURGH 9.0 3 0 3 1 0 0 0 1 0 0 2 0 0 1-12 16-21 7 3.77 *Apr 21 PITTSBURGH 9.0 3 2		at Clemson	9.0	6	1	1	2	5	2	0	0	0	0	1	3	0	6-1	15-19	7	3.82
Apr 18 FLORIDA GULF COAST 9.0 3 1 1 10 1 1 0 0 0 1 0 0 8-1 16-20 7 3.84 *Apr 20 PITTSBURGH 9.0 6 2 2 0 9 0 1 1 0 0 2 1 0 1-2 16-20 7 3.84 *Apr 20 PITTSBURGH 9.0 6 2 2 0 9 0 1 1 0 0 2 1 0 1-2 16-20 7 3.84 *Apr 21 PITTSBURGH 9.0 6 3 3 2 10 0 0 1 0 0 2 0 0 0-3 16-22 7 3.77 *Apr 21 PITTSBURGH 9.0 16 14 9 3 9 3 1 3 2 0 1 0 0 0 0 1-2 16-21 7 3.87 *Apr 25 FIU 9.0 1		at Clemson	8.0	8	8	7	4	11	1	0	1	1	0	3	0	0	3-8	15-20	7	3.92
*Apr 20 PITTSBURGH 9.0 6 2 2 0 9 0 1 1 0 0 2 1 0 1-2 16-21 7 3.79 *Apr 21 PITTSBURGH 9.0 6 3 3 2 10 0 0 1 0 2 0 0 0-3 16-22 7 3.77 *Apr 21 PITTSBURGH 9.0 3 0 0 3 11 0 0 1 0 0 2 0 0 16-22 7 3.77 *Apr 21 PITTSBURGH 9.0 16 14 9 3 9 3 1 3 2 0 1 0 0 6-14 17-23 7 3.67 *Apr 25 FIU 9.0 16 14 9 3 9 1 0 1 0 0 0 0 1 10 0 0 0 17-23 7 3.67 *Apr 28 at Florida State 8.0 9<		FLORIDA GULF COAST	9.0	3	1	1	1	10	1	1	0	0	0	1	0	0	8-1	16-20	7	3.84
*Apr 21 PITTSBURGH 9.0 6 3 3 2 10 0 0 1 0 2 0 0 0.3 16-22 7 3.77 *Apr 21 PITTSBURGH 9.0 3 0 0 3 11 0 0 0 1 0 2 0 0 0.3 16-22 7 3.77 *Apr 21 PITTSBURGH 9.0 16 14 9 3 9 3 1 3 2 0 1 0 0 6-14 17-22 7 3.67 Apr 25 FIU 9.0 16 14 9 3 9 3 1 3 2 0 1 0 0 6-14 17-23 7 3.80 *Apr 27 at Florida State 8.0 3 2 2 3 9 1 0 1 0 0 0 1 0 0 1 1 0 0 1 7 3.77 *Apr 28 at Florida State		PITTSBURGH	9.0	6	2	2	0	9	0	1	1	0	0	2	1	0	1-2	16-21	7	3.79
*Apr 21 PITTSBURGH 9.0 3 0 0 3 11 0 0 0 1 0 0 2 0 3-0 17-22 7 3.67 Apr 25 FIU 9.0 16 14 9 3 9 3 1 3 2 0 1 0 0 6-14 17-23 7 3.80 *Apr 27 at Florida State 8.0 3 2 2 3 9 1 0 1 0<	-			6	3	3	2	10	0	0	0	1	0	2	0	0	0-3	16-22	7	3.77
Apr 25 FIU 9.0 16 14 9 3 9 3 1 3 2 0 1 0 0 6-14 17-23 7 3.80 *Apr 27 at Florida State 8.0 3 2 2 3 9 1 0 1 0 <		PITTSBURGH	9.0	3	0	0	3	11	0	0	0	1	0	0	2	0	3-0	17-22	7	3.67
*Apr 27 at Florida State 8.0 3 2 2 3 9 1 0 1 0 1 0 0 0 1 1 0 0 0 1 1 0 0 0 1 1 0 0 0 1 0 0 0 1 0 0 1 0 0 1 0 0 1 0 0 1 0 0 1 0 0 1 0 0 1 0 0 1 0 0 1 0 0 1 0 0 1 1 0 0 1 </td <td></td> <td>FIU</td> <td>9.0</td> <td>16</td> <td>14</td> <td>9</td> <td>3</td> <td>9</td> <td>3</td> <td>1</td> <td>3</td> <td>2</td> <td>0</td> <td>1</td> <td>0</td> <td>0</td> <td>6-14</td> <td>17-23</td> <td>7</td> <td>3.80</td>		FIU	9.0	16	14	9	3	9	3	1	3	2	0	1	0	0	6-14	17-23	7	3.80
*Apr 28 at Florida State 8.0 9 10 4 5 14 3 0 1 2 0 1 0 0 1-10 17-25 7 3.79 *Apr 29 at Florida State 9.0 8 5 5 9 4 1 0 0 3 0 11-5 18-25 7 3.81 May 04 BETHUNE-COOKMAN 9.0 8 2 2 0 10 0 1 0 0 3 0 0 3 0 11-5 18-25 7 3.81 May 04 BETHUNE-COOKMAN 9.0 8 2 2 0 10 0 1 0 0 0 3 0 4-2 19-25 8 3.77 May 05 BETHUNE-COOKMAN 9.0 11 7 6 4 9 0 3 0 2 0 1 0 8-7 20-25 8 3.82 May 06 BETHUNE-COOKMAN 9.0 15 11 9 6		at Florida State	8.0	3	2	2	3	9	1	0	1	0	0	0	0	0	0-2	17-24	7	3.77
*Apr 29 at Florida State 9.0 8 5 5 9 4 1 0 0 3 0 11-5 18-25 7 3.81 May 04 BETHUNE-COOKMAN 9.0 8 2 2 0 10 0 1 0 0 0 0 0 4-2 19-25 8 3.77 May 05 BETHUNE-COOKMAN 9.0 11 7 6 4 9 0 3 0 1 1 0 8-7 20-25 8 3.82 May 06 BETHUNE-COOKMAN 9.0 15 11 9 6 5 1 2 1 0 0 1 0 8-7 20-25 8 3.82 May 06 BETHUNE-COOKMAN 9.0 15 11 9 6 5 1 2 1 0 0 1 2 12-11 21-25 8 3.93 May 09 FLORIDA GULF COAST 9.0 3 1 0 6 8 0 0 1	-	at Florida State	8.0	9	10	4	5	14	3	0	1	2	0	1	0	0	1-10	17-25	7	3.79
May 04 BETHUNE-COOKMAN 9.0 8 2 2 0 10 1 0 0 0 4-2 19-25 8 3.77 May 05 BETHUNE-COOKMAN 9.0 11 7 6 4 9 0 3 0 2 0 1 1 0 8-7 20-25 8 3.82 May 06 BETHUNE-COOKMAN 9.0 15 11 9 6 5 1 2 1 0 0 1 2 12-11 21-25 8 3.93 May 09 FLORIDA GULF COAST 9.0 3 1 0 6 8 0 0 1 0 7-1 22-25 8 3.85				8		5	9		1		0	3	0	0		0				
May 05 BETHUNE-COOKMAN 9.0 11 7 6 4 9 0 3 0 2 0 1 1 0 8-7 20-25 8 3.82 May 06 BETHUNE-COOKMAN 9.0 15 11 9 6 5 1 2 1 0 0 1 2 12-11 21-25 8 3.82 May 09 FLORIDA GULF COAST 9.0 3 1 0 6 8 0 0 1 0 7-1 22-25 8 3.82	-								0											
May 06 BETHUNE-COOKMAN 9.0 15 11 9 6 5 1 2 1 0 0 1 2 12-11 21-25 8 3.93 May 09 FLORIDA GULF COAST 9.0 3 1 0 6 8 0 0 1 0 7-1 22-25 8 3.85												2								
May 09 FLORIDA GULF COAST 9.0 3 1 0 6 8 0 0 0 1 0 0 1 0 7-1 22-25 8 3.85																				
											0									
					231		185					45			35					