

2018 MIAMI BASEBALL GAME NOTES

Contact: Camron Ghorbi • Miami Athletic Communications • 5821 San Amaro Drive • Coral Gables, FL 33146
Website: HurricaneSports.com • Facebook • Twitter • Instagram: @CanesBaseball
Home to Four National Championships (1982, 1985, 1999, 2001) and 45 NCAA Postseason Appearances

SERIES INFORMATION

Dates: Friday, April 13, 2018 - Sunday, April 15, 2018 Game Times (ET): 6:30 p.m. | 5 p.m. | 1 p.m. Site: Clemson, S.C. | Doug Kingsmore Stadium (6,272)

TV: ACC Network Extra (all three games)

Student Radio: WVUM 90.5 FM | WVUM.org (all games)

Twitter Updates: @CanesBaseball / @MiamiHurricanes

Live Stats: ClemsonTigers.com **Postgame Recap:** HurricaneSports.com

Postgame Recap: HurricaneSports.com

Series History: Miami leads, 38-28-1 Coral Gables: Miami leads, 19-10-1 Clemson: Clemson leads, 13-11 Neutral Site: Miami leads, 8-5

First Meeting: May 22, 1977 - Miami won, 10-3 **Last Meeting:** March 27, 2016 - Miami won, 10-5

Streak: Miami, three wins

MIAMI 13-19, 7-8 ACC

2017: 31-27, 16-13 ACC (third place, Coastal) **Last Game:** April 11, 2018 (Coral Gables, Fla.)

4-0 loss, UCF

 Head Coach:
 Jim Morris (Elon, 1973)

 DI Career:
 1,579-709-4 (37th season)

 at Miami:
 1,075-465-3 (25th season)

vs. Clemson: 26-20-0

Friday: SR LHP Jeb Bargfeldt (2-3, 3.71 ERA)
Saturday: SO RHP Evan McKendry (4-4, 4.14 ERA)
Sunday: JR RHP Andrew Cabezas (3-3, 4.30 ERA)

#8 CLEMSON 25-8, 10-5 ACC

2017: 42-21, 17-13 ACC (third place, Atlantic) **Last Game:** April 11, 2018 (North Augusta, S.C.)

3-6 loss, Georgia

Head Coach: Monte Lee (College of Charleston, 2000)

DI Career: 388-193 (10th season) **at Clemson:** 112-48 (third season)

Twitter: @ClemsonBaseball

Friday: SO LHP Jacob Hennessy (3-2, 2.42 ERA)
Saturday: JR RHP Brooks Crawford (3-1, 2.82 ERA)
Sunday: R-SO LHP Jake Higginbotham (4-1, 4.05 ERA)



GAMES 33-35

CLEMSON, S.C. (Doug Kingsmore Stadium)

MIAMI HURRICANES (13-19, 7-8 ACC)

Head Coach: Jim Morris (Elon, 1973)

Career Division I Record: 1,579-709-4 (37th season) | **Record at Miami:** 1,075-465-3 (25th season)



#8 **CLEMSON** TIGERS (25-8, 10-5 ACC)


Head Coach: Monte Lee (College of Charleston, 2000)

Career Division I Record: 388-193 (10th season) | Record at Clemson: 112-48 (third season)

WEEKEND STORYLINES & NEWS

- · Miami's 25th and final season under the direction of Jim Morris continues with a weekend series at Clemson (April 13-15).
- The Hurricanes lead the all-time series with Clemson, 38-28-1, including a sweep of the Tigers at Mark Light Field in 2016.
- In its last trip to Doug Kingsmore Stadium in 2014, Miami swept the Tigers in Clemson, S.C. for the first time in history.
- Miami is 10-2 over its last 12 games against Clemson dating to 2012, and has won three straight series against the Tigers.
- Senior LHP Jeb Bargfeldt (2-3, 3.71 ERA) will start Friday's series opener against Clemson's Jacob Hennessy (3-2, 2.42).
- Morris, the fifth-winningest coach in the history of college baseball, has compiled 1,579 wins as a Division I head coach.
- Last time out, the Hurricanes fell to visiting UCF, 4-0, on April 11; freshman **Chris McMahon** made his first start in the loss
- Freshman Freddy Zamora leads Miami with 12 multi-hit games and has started every game this season; he's batting .302.
- The Canes were ranked No. 24 in the preseason USA TODAY coaches' poll released in late January. Miami also picked up a No. 9 preseason ranking from Perfect Game and a No. 20 preseason ranking from Collegiate Baseball Newspaper.
- UM added a recruiting class ranked as the eighth-best nationwide by Baseball America to a group of 15 returning players.
- Miami has qualified for the College World Series 25 times the second-most of any program nationwide, trailing only Texas (35). The Hurricanes' four national championships (1982, 1985, 1999, 2001) are tied for fifth-most all-time.

PROJECTED STARTING PITCHERS



Game 1: LHP **Jeb Bargfeldt** 2-3, 3.71 ERA



Game 2: RHP **Evan McKendry** 4-4, 4.14 ERA



Game 3: RHP **Andrew Cabezas** 3-3, 4.30 ERA

	POSSIBLE STARTING LINEUP										
Pos.	#	Player	AVG	AB	R	Н	2B	3B	HR	RBI	SB-SBA
С	31	Isaac Quinones	.317	82	10	26	6	0	0	12	0-0
1B	28	Raymond Gil	.187	75	9	14	4	0	1	7	3-4
2B	9	Willy Escala	.306	111	15	34	4	0	1	8	6-8
3B	10	Romy Gonzalez	.216	111	14	24	1	2	2	13	8-10
SS	16	Freddy Zamora	.302	116	15	35	5	3	1	15	9-12
LF	21	Hunter Tackett	.261	69	9	18	1	1	0	7	1-3
CF	4	Michael Burns	.236	123	16	29	6	2	0	14	5-7
RF	43	Gabe Rivera	.320	25	4	8	1	0	2	6	0-0
DH	24	Michael Amditis	.244	69	7	10	3	0	1	9	3-4



2018 SCHEDULE (13-19, 7-8 ACC) FEBRUARY (3-5) TIME / RESULT DATE **OPPONENT** Feb. 13 Saturday FanFest & Alumni Game** W. 2-0 Feb. 16 Friday **RUTGERS %** W. 7-1 Feb. 17 Feb. 18 Saturday RUTGERS W, 8-5 **RUTGERS %** L, 5-7 Sunday Wednesday MISSOURI L. 0-9 Feb. 21 Feb. 23 Friday FLORIDA L, 3-7 Feb. 24 Saturday **FLORIDA** L, 2-8 Feb. 25 Sunday FLORIDA % W. 2-0 Feb. 28 Wednesday at FAU % L. 4-5 MARCH (9-9) DATE DAY **OPPONENT** TIME / RESULT March 2 Friday MAINE % L. 1-6 March 3 Saturday MAINE W, 7-6 (16) March 4 Sunday MAINE % W, 7-1 March 7 at FIU % Wednesday 1.3-5 March 9 Friday **NOTRE DAME*** % W, 3-0 March 10 Saturday NOTRE DAME* (Game 1) W. 9-0 March 10 Saturday NOTRE DAME* (Game 2) L, 5-9 (10) March 14 Wednesday at UCF W, 4-3 March 16 at Duke* Friday 1.3-4 March 17 at Duke* L, 1-4 Saturday March 18 at Duke* W. 8-2 Sunday March 21 Wednesday FAU L, 9-11 March 23 **Friday VIRGINIA*** W, 3-2 (11) March 24 **VIRGINIA*** % Saturday W. 1-0 March 25 **VIRGINIA*** W. 8-1 Sunday at Miami Marlins (exhibition) March 27 Tuesday 1.2-22 L, 0-1 March 28 Wednesday at FGCU March 30 Friday at Georgia Tech* L. 1-6 March 31 Saturday at Georgia Tech* L. 4-13 APRIL (1-5) TIME / RESULT DATE DAY **OPPONENT** Sunday at Georgia Tech* April 1 1.1-4 Wednesday April 4 FΔII L. 4-7 April 6 **NORTH CAROLINA* Friday** L, 4-8 (12) April 7 Saturday **NORTH CAROLINA*** L. 6-9 April 8 Sunday **NORTH CAROLINA* %** W, 7-5 (5) April 11 Wednesday UCF L. 0-4 April 13 Friday at Clemson* 6:30 p.m. April 14 Saturday at Clemson* 5 p.m. April 15 Sunday at Clemson* 1 p.m. April 18 Wednesday **FGCU** 6 p.m. April 20 PITTSBURGH* Friday 7 p.m. April 21 Saturday PITTSBURGH* 7 p.m. PITTSBURGH* April 22 Sunday 1 p.m. April 25 Wednesday FIU 6 p.m. at Florida State* April 27 Friday 6 p.m. April 28 at Florida State* Saturday 6 n.m. April 29 Sunday at Florida State* 1 p.m. MAY (0-0) DATE DAY OPPONENT TIME / RESULT May 4 BETHUNE-COOKMAN Friday 7 p.m. May 5 Saturday **BETHUNE-COOKMAN** 7 p.m. May 6 May 9 Sunday **BETHUNE-COOKMAN** 1 p.m. Wednesday **FGCU** 7 p.m. May 11 Friday at Virginia Tech* 6 p.m. at Virginia Tech* May 12 Saturday 3 p.m. May 13 Sunday at Virginia Tech* 1 p.m. May 15 STETSON Tuesday 7 p.m. **BOSTON COLLEGE*** May 17 Thursday 7 p.m. May 18 May 19 **Friday BOSTON COLLEGE*** 7 p.m. **BOSTON COLLEGE*** Saturday 1 p.m. Tuesday - Sunday 2018 ACC Baseball Championship (Durham, N.C.) Mav 22-27 Home games in CAPS, played at Mark Light Field in Coral Gables, Fla.

indicates Atlantic Coast Conference game

% indicates game will be carried on 790 The Ticket | all games carried on WVUM 90.5 FM All home games carried on ACC Network Extra





UNIVERSITY INFORMATION

Location	Coral Gables, Fla.
Enrollment	15,629
Founded	1925
Nickname	Hurricanes
Colors	Orange (PMS 1665), Green (PMS 3435) and White
President	Dr. Julio Frenk
Athletics Director	Blake James
Conference	Atlantic Coast Conference
Stadium / Capacity	Alex Rodriguez Park at Mark Light Field / 4,999
Ticket Office Phone	305-284-2263

BASEBALL COACHING / SUPPORT STAFF

Head Coach	Jim Morris
Record at Miami / Seasons	1,075-465-3 (.710) / 24+
Career Division I Record / Seasons	1,579-709-4 (.697) / 36+
Career Coaching Record / Seasons	1,710-748-4 (.702) / 40+

Associate Head Coach / Recruiting Coor. / Hitting Gino DiMare (Miami, 1998)
Assistant Coach / Pitching J.D. Arteaga (Miami, 2002)
Assistant Coach / Catchers Norberto Lopez (Nova Southeastern, 1999)

Strength & Conditioning Coach
Athletic Trainer

Brian Gabriel (Incarnate Word, 1996)
H.R. Powell (Montclair State, 2013)

Director of Baseball Operations / Camps Robert "G.M." McDaniel (FIU, 2003)

PROGRAM HISTORY

First Year of Baseball	1940
All-Time Program Record	2,549-1,049-18 (.707)
College World Series Appearances / Last	25 / 2016
College World Series Record	48-42 (.533)
NCAA Regional Appearances/ Last	45 / 2016
NCAA Regional Record	125-44 (.740)
NCAA Super Regional Appearances / Last	12 / 2016
NCAA Super Regional Record	18-11 (.621)
Last Postseason Opponent	UC Santa Barbara / 2016
	College World Series (Omaha, Neb.)
Posult	Inst 3-5

POSTSEASON HISTORY

National Championships: 4 (1982, 1985, 1999, 2001)

College World Series Appearances: 25 (1974, 1978, 1979, 1980, 1981, 1982, 1984, 1985, 1986, 1988, 1989, 1992, 1994, 1995, 1996, 1997, 1998, 1999, 2001, 2003, 2004, 2006, 2008, 2015, 2016)

Super Regional Appearances: 12 (1999, 2000, 2001, 2002, 2003, 2004, 2005, 2006, 2008, 2010, 2015, 2016)

Super Regional Titles: 8 (1999, 2001, 2003, 2004, 2006, 2008, 2015, 2016)

NCAA Regional Appearances: 45 (1971, 1973, 1974, 1975, 1976, 1977, 1978, 1979, 1980, 1981, 1982, 1983, 1984, 1985, 1986, 1987, 1988, 1989, 1990, 1991, 1992, 1993, 1994, 1995, 1996, 1997, 1998, 1999, 2000, 2001, 2002, 2003, 2004, 2005, 2006, 2007, 2008, 2009, 2010, 2011, 2012, 2013, 2014, 2015, 2016)

NCAA Regional Titles: 29 (1974, 1978, 1979, 1980, 1981, 1982, 1984, 1985, 1986, 1988, 1989, 1992, 1994, 1995, 1996, 1997, 1998, 1999, 2001, 2002, 2003, 2004, 2005, 2006, 2008, 2010, 2015, 2016)

JB35EB3U

20)18 U	ИIV	/FRSI	TY OF	ΕΜΙΔ	MI RAS	FRAII	. ROSTER
4	// (• A •	TV I W.			 M / - '	IMIE PIE P	1 = • / = 1 = •	

No.	Name	B/T	POS.	HT.	WT.	Year	Hometown / High School / Previous School
0	Gregory Veliz	L/R	RHP	6-2	205	So.	Key West, Fla. (North Broward Prep)
2	Danny Reyes	R/R	OF	6-2	215	Jr.	Miami Springs, Fla. (Broward) (Florida) (Mater Academy)
4	Michael Burns	R/R	OF	5-9	180	RSr.	Littleton, Colo. (Cisco College) (Wichita St.) (Columbine)
7	Chris McMahon	R/R	RHP	6-2	190	Fr.	West Chester, Pa. (West Chester Bayard Rustin)
9	Willy Escala	R/R	INF	5-10	180	Fr.	Miami, Fla. (South Dade)
10	Romy Gonzalez	R/R	INF	6-2	200	Jr.	Miami, Fla. (American Senior)
13	Tyler Paige	R/R	INF	5-10	185	Fr.	Miami, Fla. (Westminster Christian)
14	Evan McKendry	R/R	RHP	6-3	210	So.	Pembroke Pines, Fla. (North Broward Prep)
16	Freddy Zamora	R/R	INF	6-1	180	Fr.	Miami, Fla. (Miami Killian Senior)
18	Michael Mediavilla	R/L	LHP	6-5	225	Sr.	Hialeah, Fla. (Mater Academy)
19	Jeb Bargfeldt	L/L	LHP	6-0	175	Sr.	Owasso, Okla. (Cisco College) (Wichita St.) (Owasso)
21	Hunter Tackett	R/R	OF	6-3	186	Sr.	Knoxville, Tenn. (NW Fla. St.) (Auburn) (Anderson County)
22	Albert Maury, Jr.	R/R	RHP	6-2	205	Sp.	Miami, Fla. (Belen Jesuit)
24	Michael Amditis	R/R	C	5-11	190	RFr	Boca Raton, Fla. (Boca Raton Community)
27	Daniel Epstein	L/L	LHP	6-0	175	RJr.	Weston, Fla. (University School)
28	Raymond Gil	R/R	3B	6-0	215	Fr.	Miami, Fla. (Gulliver Prep)
30	Alex Toral	L/L	1B	6-1	225	Fr.	Davie, Fla. (Archbishop McCarthy)
31	Isaac Quinones	R/R	C	5-9	189	Fr.	Pembroke Pines, Fla. (West Broward)
32	Alex Ruiz	R/R	RHP	6-1	195	Fr.	Miami, Fla. (Westminster Christian)
34	Daniel Rivero	R/R	RHP	6-3	200	So.	Davie, Fla. (Pembroke Pines Charter)
35	Andrew Cabezas	R/R	RHP	6-0	180	Jr.	Miami Gardens, Fla. (Coral Gables Senior)
36	Jeremy Cook	L/L	LHP	6-1	205	Fr.	Weston, Fla. (Flanagan)
37	Kam Lane	R/R	OF	6-2	195	Jr.	Eagle, Idaho (Salt Lake Community College) (Eagle)
38	Connor Allen	L/L	1B	6-4	210	Fr.	Merritt Island, Fla. (Merritt Island)
39	Cooper Hammond	R/R	RHP	6-3	205	RSr.	Venice, Fla. (Venice Senior)
43	Gabe Rivera	R/R	OF	5-11	210	Fr.	Miami, Fla. (Miami Killian Senior)
44	Dylan Cloonan	L/L	LHP/OF	6-2	194	Fr.	Cutler Bay, Fla. (Westminster Christian)
45	Joe Sparber	R/R	C	6-1	205	Fr.	Lincroft, N.J. (Christian Brothers Academy)
47	Michael Perez	R/R	RHP	6-1	210	RSr.	Miami, Fla. (Miami Dade College) (FIU) (Killian)
51	Tony Jenkins	R/R	OF	6-0	190	Fr.	Rockledge, Fla. (Holy Trinity Episcopal)
52	Frankie Bartow	R/R	RHP	6-3	200	Jr.	Miami, Fla. (TERRA)
99	Daniel Federman	L/R	RHP	6-0	195	Fr.	Pembroke Pines, Fla. (Archbishop McCarthy)

Head Coach: Jim Morris, Elon (1973), 25th season

Assistant Coaches: Gino DiMare, Miami (1998), 19th season

J.D. Arteaga, Miami (2002), 16th season

Norberto Lopez, Nova Southeastern (1999), third season

Student Coach: Chris Diaz, Miami (first season)

Strength & Conditioning Coach: Brian Gabriel, Incarnate Word (1996), fifth season **Director of Baseball Operations & Camps:** Robert McDaniel, FIU (2003), 16th season

Athletic Trainer: H.R. Powell, Montclair State (2013), third season **Communications**: Camron Ghorbi, Miami (2011), seventh season

PRONUNCIATION GUIDE

Michael Amditis am-DEE-tiss J.D. Arteaga ar-tee-AH-gah Jeb Bargfeldt BARG-feld bar-TOE Frankie **Bartow** Andrew Cabezas kuh-BAY-suss duh-MAWR-ee Gino **DiMare** Michael Mediavilla med-EE-uh-VEE-uh Isaac Quinones keh-NYO-nez Danny **Reyes** RAY-iss Gregory Veliz vuh-LEEZ







LJ

JIM MORRIS

HEAD COACH

THE HURRICANES' SKIPPER

1999 & 2001 National Coach of the Year (*CBN*) 1999 & 2001 National Coach of the year (*ABCA*) 1994 Coach of the Year (*Baseball America*) 2008 ACC Coach of the Year



It doesn't matter if his roster is full of rookies or veterans, University of Miami head coach Jim Morris continues to produce some of college baseball's most consistent and dominant teams entering his 25th and final season in Coral Gables. With a talented staff around him, Morris' Hurricanes are continually the class of collegiate baseball, having won national titles in 1999 and 2001 and the ACC Baseball Regular Season Championship in 2008, 2014 and 2016.

In his 24-season tenure at Miami, no program has qualified for the College World Series as much as Morris and his Hurricanes. Miami, which has qualified for the NCAA Tournament on 45 occasions, has made it to Omaha in 13 of Morris' 24 seasons in Coral Gables - including most recently in 2016, when Miami was awarded the No. 3 national seed for the NCAA postseason.

Morris set an NCAA record for guiding a program to the CWS in each of his first six years at UM. In addition, Morris has won 17 of 23 NCAA Regional appearances at UM, including a record 13 straight to start his tenure in Coral Gables. His teams qualified for NCAA Regionals for a streak of 32 straight years, beginning with his final nine seasons (1985-1993) at Georgia Tech and his first 23 seasons at Miami (1994-2016).

A three-time national coach of the year and 2008 Atlantic Coast Conference Coach of the Year, Morris has directed the Hurricanes to a 1,075-464-3 (.703) mark since arriving in 1994. Including his 12 seasons at Georgia Tech (1982-93), Morris has forged a 1,579-708-4 (.693) Division I record in 36 years as a head coach. Overall, Morris has been the head coach at the collegiate level for 40 seasons, spending the first four at DeKalb (Ga.) C.C. from 1976-79, and has recorded a 1,710-747-4 (.698) mark.

In addition to carrying on Miami's great baseball reputation in the last 24 years, Morris personally led the charge in the construction of Alex Rodriguez Park, and logged hundreds of hours raising funds for the stadium's renovation prior to its reopening in 2009.

Two Hurricanes were selected in the 2017 Major League Baseball First-Year Player Draft; junior outfielder Carl Chester was selected in the 12th round by Tampa Bay and junior righhander Jesse Lepore was drafted in the 24th round by Colorado. The Hurricanes finished sixth in the overall ACC standings in 2017 and advanced to the semifinals of the ACC Championship in Louisville, Ky.

Morris reached two coaching milestones in 2016, as he led the program to its 25th College World Series appearance in history, its third straight ACC Coastal Division title and the program's second ACC Regular Season Championship in a three-year span.

Morris became just the sixth coach in the history of Division I baseball to reach the 1,500-win plateau when Miami topped Louisville 8-4 in dramatic fashion on March 18, 2016. Eight days later, Miami topped Clemson 5-4 in 11 innings - also in walk-off fashion - to send Morris to his 1,000th win at the helm of the Hurricanes.

Under his direction, the Hurricanes set the program record for fielding percentage with a sparkling .983 mark in 2016, a figure that ranked best nationwide. Seven Hurricanes were selected in the 2016 Major League Baseball First-Year Player Draft, including the program's first first-round selection since 2010 in catcher Zack Collins (No. 10, Chicago



White Sox). Morris also helped guide two Hurricanes to a pair of major awards: Collins became the first Hurricane to win the Johnny Bench Award as the nation's top collegiate catcher in 2016, while Bryan Garcia set the program saves record and became the first Hurricane to win the NCBWA Stopper of the Year Award.

Morris entered 2015 as among the winningest active coaches in Division I baseball with 1,435 wins. He wasted little time in moving up the record books, moving into sole possession of eighth place in all-time wins (1,439) on Feb. 15 with a 25-4 win over Rutgers and then seventh place with a 9-5 win over Louisville on March 7 (1,445).

Miami captured the 2014 ACC Regular Season Championship under his watch, recording 24 wins in conference play for the first time in program history. Morris reached two coaching milestones in the first half of the 2014 season. He became just the eighth Division I coach to reach 1,400 wins in a 5-2 win over Boston College on March 8, and won his 900th game at Miami in a 7-1 upset of No. 3 Virginia on March 22.

Among the players Morris coached at Miami that have gone on to play in the Major Leagues are Peter O'Brien (Kansas City), Chris Hermann (Arizona), Yasmani Grandal (Los Angeles Dodgers), Jemile Weeks (Boston), Danny Valencia (Oakland), Jon Jay (Chicago), Yonder Alonso (Oakland), Ryan Braun (Milwaukee), Ryan Jackson (St. Louis), Pat Burrell (Philadelphia), Alex Cora (New York Mets), Bobby Hill (San Diego), Aubrey Huff (Detroit), Chris Perez (Cleveland), Cesar Carrillo (San Diego), Brian Barton (St. Louis), Gaby Sanchez (Florida), Charlton Jimerson (Houston), Jay Tessmer (New York Yankees), Danny Graves (Cincinnati) and Jason Michaels (Houston), among many others. From his days at Georgia Tech include Nomar Garciaparra (Los Angeles), Jay Payton (Oakland) and Jason Varitek (Boston).

FAMILY MAN

Coach Morris and his wife Nhan live in Miami with their six-year old son, James W. Morris IV (Will).







MIAMI TRAVELING TO #8 CLEMSON FOR SERIES

- The University of Miami will continue its 25th and final season under the direction of head coach **Jim Morris** with a weekend series against #8 Clemson at Doug Kingsmore Stadium from April 13-15.
- The Hurricanes lead the all-time series with Clemson, 38-28-1, and have won three straight regular season series against CU dating back to 2013. Tigers lead, 13-11, in games played in Clemson, S.C.
- Miami has won 10 of the last 12 matchups against Clemson dating back to 2012, including series sweeps in 2014 at Doug Kingsmore Stadium and in 2016 at Mark Light Field.
- Senior lefthander **Jeb Bargfeldt** (2-3, 3.71 ERA) will oppose Clemson's lefty **Jacob Hennessy** (3-2, 2.42 ERA) in the opener Friday.

MORRIS TO CAP LEGENDARY 25-YEAR CAREER

- Head coach **Jim Morris** the fifth-winningest coach in the history of Division I baseball and second-winningest active coach - is in his 25th and final season at the helm in Coral Gables in 2018.
- The "Jim Morris Final Season" logo will be painted behind home plate for all home games at The Light, and a jersey patch with the logo will adorn every one of the Hurricanes' uniform combos.

HEATING UP: ZAMORA IMPRESSING IN 1ST YEAR

- Freshman shortstop **Freddy Zamora** has been impressive in his first season at Miami, and ranks second on the team with a .302. batting average; he is one of three players to start all 32 games.
- Zamora has 35 hits most on the team and also leads the Hurricanes in triples (3), RBI (15) and is tied for third in doubles (5),
- The only other Hurricanes to have started every game this season are freshman Willy Escala (.306 average) and senior Michael Burns.
- Redshirt senior **Cooper Hammond** has compiled a 2.21 ERA in 20.1 innings. His 19 appearances lead all Hurricanes relievers.

MIDWEEK REWIND: McMAHON'S FIRST START

- The Hurricanes fell to visiting UCF Wednesday night, dropping the midweek affair, 4-0. The Canes and Knights split the two-game season series: Miami won. 4-3. in Orlando. Fla., on March 14.
- Freshman **Chris McMahon** made the first start of his collegiate career and tossed 4.2 shutout innings in his longest outing. He struck out two and threw 73 pitches in his third UM appearance.
- McMahon was ranked No. 76 in Baseball America's list of the top 500 MLB Draft prospects last spring. He was taken in the 33rd round of the MLB Draft by Atlanta but opted for the Hurricanes over professional baseball. He has a 4.50 ERA in 10.0 combined innings.

YOUNGSTERS PRODUCING IN MIDSEASON

- Miami has started nine different true freshman and one redshirt freshman early this year and the results have been impressive. The Hurricanes have also battled early injuries.
- Freshman Isaac Quinones leads the Hurricanes with a .317 average. Freshman **Willy Escala** has at least one hit in 22 of the past 24 games, while freshman **Gabe Rivera** is batting .320 and has started five games in the past two weeks. He has two home runs.
- Freshman 1B **Alex Toral** leads Miami with 17 walks this season, while SS **Freddy Zamora** is the team leader in steals, with nine.

MODDIS FDA: VEAD RV VEAD

MO	RRIS ERA: YEAR BY	YEAR
2018		13-19
2017		31-27
2016	College World Series	50-14
2015	College World Series	50-17
2014	NCAA Regional	44-19
2013	NCAA Regional	37-25
2012	NCAA Regional	36-23
2011	NCAA Regional	38-23
2010	NCAA Super Regional	43-20
2009	NCAA Regional	38-22
2008	College World Series	53-11
2007	NCAA Regional	37-24
2006	College World Series	42-24
2005	NCAA Super Regional	41-19-
2004	College World Series	50-13
2003	College World Series	45-17-
2002	NCAA Super Regional	34-29
2001	National Champions	53-12
2000	NCAA Super Regional	41-19-
1999	National Champions	50-13
1998	College World Series	51-12
1997	College World Series	51-18
1996	College World Series	40-14
1995	College World Series	48-17

LAST 5 OPENING DAY STARTERS

49-14

1994 College World Series

201	8 Jeb Bargfeldt vs. Rutgers (W)
201	7 Jesse Lepore vs. Rutgers (W)
201	6 Thomas Woodrey vs. Rutgers (W
201	5 Andrew Suarez vs. Rutgers (ND)
201	4 Chris Diaz vs. Maine (W)

WINNINGEST ACTIVE COACHES (4/12)

- 1) Mike Martin (Florida State) 1,968
- 2) JIM MORRIS (Miami) 1,579
- 3) Mike Fox (North Carolina) 1,407
- 4) Paul Mainieri (LSU) 1,396
- 5) John Anderson (Minnesota) 1,264

USA TODAY POLL (4/9)

- 1) Florida*
- 2) Stanford
- 3) **Arkansas**
- T-4) Texas Tech
- T-4) Mississippi
- North Carolina State
- 7) Oregon State
- 8) Clemson*
- 9) East Carolina
- Florida State*
- 11) Kentucky
- 12) Duke*
- 13) Indiana
- 14) UCLA
- 15) Southern Mississippi
- 16) Vanderbilt
- 17) Oklahoma
- 18) Georgia
- 19) Texas A&M
- 20) Wichita State
- 21) Coastal Carolina
- 22) North Carolina*
- 23) Auburn
- 24) Louisiana State
- 25) Missouri State

2018 ACC PRESEASON POLL

Atlantic Division

- 1) Florida State (13) 95
 - 2) Louisville 78
 - 3) Clemson 70
 - 4) NC State 53
- 5) Wake Forest (1) 52
- 6) Boston College 25
- 7) Notre Dame 19

Coastal Division

- 1) North Carolina (12) 96
 - 2) Virginia (2) 83
 - 3) Duke 62

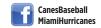
 - 4) MIAMI 60
 - 5) Georgia Tech 46
 - 6) Virginia Tech 27
 - 7) Pittsburgh 18

Overall Champion:

Florida State (10)

North Carolina - 3

Wake Forest - 1







^{*} indicates 2018 opponent

FEDERMAN DOING IT ALL IN FIRST SEASON

- Freshman **Daniel Federman** has been impressive in many roles. including a midweek starter, despite picking up a loss in his last start.
- Federman's 2.55 ERA is lowest among all starting pitchers and the second-lowest mark among all Miami pitchers on staff.
- On March 28 against FGCU, Federman was a hard-luck loser in a 1-0 loss vs. the Eagles (March 28). Federman allowed just four hits and had a career-high seven strikeouts against the Eagles. The one run he allowed was unearned, as Miami fell in a pitchers' duel.
- Federman started March 21 vs. FAU and allowed three runs (two earned) in 6.0 innings. He has made four starts and 14 apperances.

UM RECOVERING FROM MIDYEAR INJURY BUG

- Freshman Chris McMahon (meniscus), junior Danny Reyes (torn ligament in thumb) and redshirt freshman catcher **Michael Amditis** (bone bruise) were among the Canes battling early injuries.
- Amditis made his return with a start behind the plate on March 30 and McMahon returned the same day. McMahon has made three appearances this season, including Wednesday vs. UCF (April 11).
- Reyes, who was hurt sliding on Feb. 25 against Florida, was expected to miss 5-to-6 weeks. He was Miami's leading hitter (.400).
- The Hurricanes have already lost relievers **Albert Maury**, **Jr.**, and **Alex Ruiz** to season-ending Tommy John surgeries.

CABEZAS ENJOYING MOVE TO THE ROTATION

- In the series finale against Duke on March 18, junior righthander Andrew Cabezas made his first start since a 2016 NCAA Super Regional game against Boston College which helped send Miami to Omaha and the College World Series in Game 3.
- The results were impressive Cabezas tossed six shutout innings for Miami and struck out five batters. He walked one and scattered three hits in a dominant outing against the Blue Devils to pick up his first win of the year (1-2).
- He matched his outing with another six innings against No. 24 Virginia to finish off a sweep on March 25. In an April 1 start at Georgia Tech, Cabezas struck out a career-high 11 in a career-long 7.2 innings against the Jackets in Atlanta, despite picking up the loss.
 - Cabezas earned a win in his last start vs. North Carolina (April 8).

HIGH EXPECTATIONS

• The Hurricanes were ranked in the top 25 in three preseason polls: #9 by Perfect Game, #20 by Collegiate Baseball Newspaper and #24 in the USA TODAY preseason coaches poll.

McKENDRY SHINING IN SOPHOMORE SEASON

- Sophomore RHP Evan McKendry was named ACC Co-Pitcher of the Week on March 26, earning his third honor of the season and fourth by a Hurricane this year. He tossed seven shutout innings, striking out a career high-tying 12 batters in a 1-0 win over Virginia.
- McKendry was also named ACC Pitcher of the Week Feb. 26 after helping Miami hand No. 1 Florida its first loss of the season on Feb. 25.
- McKendry's 66 strikeouts are fourth-most in the ACC and his 13.01 strikeouts-per-nine average was the best mark among all ACC pitchers. He's the only pitcher averaging over 13 Ks per nine innings.

2017 RETURNING TEAM LEADERS

OFFENSE

Average: Amditis (.357) Games Plaved: Gonzalez (58) Games Started: Gonzalez (58) At Bats: Gonzalez (223)

> Runs: Gonzalez (37) Hits: Gonzalez (59)

Doubles: Gonzalez (9) **Triples**: Burns (3)

Home Runs: Gonzalez (11) Runs Batted In: Gonzalez (38) Total Bases: Gonzalez (103)

Slugging: Gonzalez (.462) Walks: Gonzalez (27) On-Base: Amditis (.438)

Steals: Gonzalez (13)

PITCHING

ERA: Cabezas (2.15) Wins: Bargfeldt (7) Losses: Mediavilla (5) **Appearances**: Cabezas (35) **Starts:** Bargfeldt (15) Complete Games: Bargfeldt (1) Saves: Bartow (12) **Innings**: Barqfeldt (87.0) Hits Allowed: Bargfeldt/Mediavilla (62)

> Walks: Mediavilla (40) Strikeouts: Cabezas (80) Wild Pitches: Mediavilla (9) **B/AVG**: Veliz (.166)

Runs Allowed: Mediavilla (45)

Earned Runs Allowed: Mediavilla (37)

THE LAST TIME A HURRICANE...

Led Off Game with HR.... Had Six Hits in a Game...

Five Hits...

Two Hits in One Inning...

Hit Three HR's in a Game... Two HR's...

Hit Two HR's in One Inning...

Hit Pinch Hit HR... Hit Inside the Park HR...

Hit Grand Slam... Hit for the Cycle...

Recorded 10 RBI in One Game...

Nine RBI... Eight RBI... Seven RBI... Six RBI...

Carl Chester (3/21/2015 vs. Wake Forest) **Back-to-Back Games with Leadoff HR...** Charlton Jimerson (6/09/2001, 6/11/2001) Mark Sobolewski (3/18/2008 vs. Cornell) George Iskenderian (6/12/2015 vs. FAU) Zack Collins (3/6/2016 vs. Manhattan) David Thompson (5/15/2015 vs. Georgia Tech) Romy Gonzalez (5/5/2017 vs. Bethune-Cookman) Kevin Brown (3/16/1999 vs. Ohio State) Johnny Ruiz (4/8/2017 vs. Duke) Paco Figueroa (5/8/2005 vs. Jacksonville) Michael Burns (4/22/2017 vs. Florida State) Gaby Sanchez (5/2/2003 vs. Pace)

> Kevin Brown (5/27/2001 vs. Stetson) David Thompson (5/15/2015 vs. Georgia Tech) Danny Valencia (4/9/2005 vs. Virginia) Michael Burns (3/12/2017 vs. Georgia Tech) Jacob Heyward (5/16/2015 vs. Georgia Tech)

Threw Complete Game Shutout... Thomas Woodrey (5/14/2015 vs. Georgia Tech) Recorded Back-to-Back CG's... David Gil (5/12/2000, 5/27/2000) Recorded CG 1-Hit S/O... Thomas Woodrey (5/14/2015 vs. Georgia Tech) Recorded a Perfect Game... Javi Salas (3/4/2014 vs. Villanova) Recorded a No-Hitter (non-PG)... Alex Fernandez (3/18/1989 vs. Maine)

Struck Out 10 Batters... Recorded Three-Pitch Inning... Recorded Three Pickoffs in a Game...

Evan McKendry (3/24/2017 vs. Virginia, 12) Chris Hernandez (6/2/2010 vs. Florida) Brian Walker (3/16/2001 vs. East Carolina)









'FAB-5' FRESHMEN A BIG PART OF UM INFIELD

- Four true freshmen and one redshirt freshman comprised the University of Miami's starting infield during the opening weekend against Rutgers, marking the first time in Jim Morris' 25 years that such a young group started in the field. That group got even younger when an all-true freshman infield started in Miami's series at Duke.
- 1B Alex Toral, 2B Willy Escala, SS Freddy Zamora, 3B Raymond **Gil** and C **Michael Amditis** all started in each of the three games against Rutgers. C Isaac Quinones has joined in on the fun, starting 23 of 24 games since Amditis incurred a hand injury on Feb. 28.
- Toral crushed a three-run home run for his first collegiate hit on Feb. 17, while Escala, Zamora and Gil each recorded the first hits of their careers vs. Rutgers. Amditis batted .417 vs. the Scarlet Knights.
 - Junior **Romy Gonzalez** has started the last 12 games in the infield.

FRESHMEN PLAYING KEY ROLES IN 2018

- Miami has started nine different true freshman and one redshirt freshman early this year. Miami's top three hitters - Isaac Quinones (.317), Willy Escala (.306) and Freddy Zamora (.302) are all true freshmen.
- Of Miami's 11 players who have started 12 or more games, seven of them are freshmen - the players listed above, as well as **Dylan** Cloonan (13), Tony Jenkins (18), Raymond Gil (20) and Alex Toral (21).

JEB! SOUTHPAW DELIVERING ON FRIDAYS

- Senior lefthander Jeb Bargfeldt, an All-ACC Second Team selection a season ago, picked up where he left off in his first start of the season, tossing five innings to pick up a win against Rutgers on Opening Day. His 51.0 innings are tied for sixth-most in the ACC.
- In 23 career starts, Bargfeldt has allowed two or fewer total runs in 16, including vs. Rutgers, Maine, Notre Dame and Virginia this year.

TORAL, RIVERA IN ELITE COMPANY WITH HRS

- Freshman 1B **Alex Toral** joined elite company when he swatted his first hit as a Hurricane over the fence for a three-run home run in a 7-5 win over Rutgers on Sat., Feb. 17.
- Toral became the first Hurricane to connect on a home run for his first collegiate hit since Chicago White Sox' first-round draft pick **Zack Collins** did so in 2014. The last player before Collins did it was Cleveland Indians' All-Star slugger Yonder Alonso in 2006.
- Freshman **Gabe Rivera** managed the same feat in a game against Georgia Tech on March 30, crushing a two-run homer in Atlanta. He made his first career start the next day, on April 1.

RETURNING ARMS APLENTY

- Head coach Jim Morris and pitching coach J.D. Arteaga are enjoying the return of Miami's top nine pitchers from 2017 ranked by ERA. One pitcher - Albert Maury, Jr. - had Tommy John surgery.
- Redshirt senior **Cooper Hammond** (0.00), redshirt junior **Daniel** Epstein (2.08), junior Andrew Cabezas (2.15), senior Jeb Bargfeldt (2.28), sophomore **Greg Veliz** (3.38), junior **Frankie Bartow** (3.60), sophomore Albert Maury, Jr. (3.62), sophomore Evan McKendry (4.10) and senior **Michael Mediavilla** (4.45) all returned for 2018.

MORRIS ERA: OPENING DAY

Jim Morris Era (22-3)

1		
2018	Rutgers	W, 7-1
2017	Rutgers	W, 3-0
2016	Rutgers	W, 4-1
2015	Rutgers	W, 5-2
2014	Maine	W, 6-3
2013	Rutgers	W, 5-4
2012	Rutgers	W, 6-2
2011	Rutgers	W, 2-1 (11)
2010	Rutgers	W, 12-1
2009	Rutgers	W, 6-1
2008	Cincinnati	W, 3-1
2007	Mercer	L, 5-6
2006	FIU	W, 17-3
2005	FIU	W, 7-0
2004	Florida	L, 0-3
2003	FIU	W, 12-7
2002	Tennessee	W, 5-4
2001	FAU	W, 9-3
2000	Lynn	W, 5-4
1999	Barry	W, 8-3
1998	Barry	W, 9-0
1997	Hawai'i	L, 2-3
1996	Barry	W, 25-0
1995	FAU	W, 5-2
1994	Barry	W, 8-0

ACC YEAR-BY-YEAR RECORDS

2018	7-8	Fourth Place, Coastal
2017	16-13	Third Place, Coastal
2016	21-7	First Place, Coastal
2015	22-8	First Place, Coastal
2014	24-6	First Place, Coastal
2013	14-16	Fifth Place, Coastal
2012	16-14	Third Place, Coastal
2011	19-10	Fourth Place, Coastal
2010	20-10	Third Place, Coastal
2009	18-12	Third Place, Coastal
2008	23-5	First Place, Coastal
2007	17-13	Third Place, Coastal
2006	17-13	Fourth Place, Coastal
2005	19-10-1	Third Place, ACC*
* nc	Atlantic /	Coastal division split

PERFECT GAME POLL (4/9) Florida*

- 1)
 - North Carolina State
- 2) 3) Stanford
- 4) Mississippi
- 5) Texas Tech
- 6) Arkansas
- Oregon State
- Clemson*
- Kentucky
- 10) Duke*
- 11) Indiana
- 12) Florida State*
- 13) Oklahoma
- 14) Southern Mississippi
- 15) Vanderbilt
- 16) East Carolina
- 17) UCI A
- 18) Texas A&M
- 19) Florida Atlantic*
- 20) North Carolina*
- 21) Auburn
- 22) Louisiana State
- 23) Sam Houston State
- 24) Missouri*
- 25) Georgia

COLLEGIATE BASEBALL POLL (4/9)

- Florida*
- 2) North Carolina State
- 3) Clemson*
- 4) Duke*
- 5) UCI A
- Stanford
- Arkansas
- 8) Oregon State
- 9) Mississippi
- 10) Georgia
- 11) Oklahoma
- 12) North Carolina*
- 13) Florida State*
- 14) Texas Tech
- 15) Indiana
- 16) Michigan
- 17) Texas
- 18) Illinois
- 19) East Carolina
- 20) Vanderbilt
- 21) Louisville
- 22) Florida Gulf Coast*
- 23) Louisiana State
- 24) Missouri State
- 25) Tennessee Tech





^{*} indicates 2018 opponent

^{*} indicates 2018 opponent

SUAREZ CALLED UP BY SAN FRANCISCO

• Lefthander **Andrew Suarez** (2012-2015) became the 54th Hurricane to make it to MLB when he made his San Francisco debut in a start on April 11. He struck out seven in 5.1 innings vs. Arizona.

REYES ANOTHER IMPACT NEWCOMER

- Junior outfielder **Danny Reyes** was another key addition to the Hurricanes this offseason after transferring in from Broward College.
- A power bat from Mater Academy and a native of Miami Springs, Fla., Reves has missed every game since Feb. 25 with a torn ligament in his thumb. Reves was drafted by the Boston Red Sox in 2015.

THE DESTINATION IS THE SAME: OMAHA

- Miami made its second straight trip to the **College World Series** in 2016, marking the program's 25th all-time trip to Omaha, Neb.
- Miami's 25 College World Series trips are the second-most of any program in the country. The Hurricanes have won 48 games in the College World Series, the **fourth-most** of any program; Miami's four national championships rank fifth-most.
- Since the NCAA began award national seeds prior to 1999, Miami has been among the top eight seven seasons: 1999 (#1), 2001 (#2), **2003** (#8), **2004** (#3), **2008** (#1), **2015** (#5) and **2016** (#3).

RECRUITING CLASS AMONG NATION'S ELITE

• Miami's class was ranked as the eighth-best group nationwide by both Baseball America and D1Baseball in their yearly rankings.

GIL, McMAHON PICK 'THE U' OVER 'THE SHOW'

- Freshmen Raymond Gil (37th round, Oakland) and Chris **McMahon** (33rd round, Atlanta) both spurned professional overtures for a career at Miami after being selected in the 2017 MLB Draft.
- McMahon was ranked No. 76 overall in Baseball America's list of the top 500 MLB Draft-eligible prospects. Fellow freshmen Alex Toral (No. 199), Gabe Rivera (No. 329) and Connor Allen (No. 440) also cracked Baseball America rankings.

MIAMI IS #MLBU

• No school in the ACC has had more players drafted than Miami, which has seen 282 players picked into the professional ranks including seven in 2016. Since 1990, UM has produced 181 draft picks - 18 more than the next-highest ACC total (163, Clemson).

"FROM THE CORNER OF PONCE & SAN AMARO"

- For the third consecutive season, every single one of the Miami Hurricanes' home baseball games at Mark Light Field will be broadcast and carried live on ACC Network Extra.
- 790 The Ticket (WAXY-AM) will be carrying 15 regular season games as well as all postseason baseball, including the ACC Championship and NCAA tournament. Joe Zagacki, the Voice of the Hurricanes, will be carrying those games on 790 The Ticket.
- WVUM 90.5 FM, the student radio station at Miami, carries every Hurricanes Baseball game, home and away. They are live on local airwaves and also at WVUM.org.

D1 Baseball Poll (4/9)

- Florida* 2)
 - Stanford
- 3) **Arkansas**
- 4) North Carolina State
- 5) Mississippi
- 6) Texas Tech
- East Carolina
- 8) Kentucky
- Oregon State
- 10) Indiana
- 11) Clemson*
- 12) Florida State*
- 13) Southern Mississippi
- 14) Duke*
- 15) Vanderbilt
- 16) Oklahoma
- 17) **UCLA**
- 18) Georgia
- 19) Missouri State
- Wichita State
- 21) North Carolina*
- 22) Texas A&M
- 23) Louisiana State
- 24) Coastal Carolina
- 25) Louisiana Tech

BASEBALL AMERICA POLL (4/9)

- Florida*
- North Carolina State
- 2) 3) Stanford
- 4) Arkansas
- 5) Mississippi
- Texas Tech
- 7) East Carolina
- Clemson*
- 9) Florida State*
- 10) Duke*
- 11) Oregon State
- 12) Southern Mississippi
- 13) Kentucky
- 14) Vanderbilt
- 15) Oklahoma
- 16) Indiana
- 17) Coastal Carolina
- 18) UCLA
- 19) Louisiana State
- 20) North Carolina*
- 21) Georgia
- 22) Texas A&M
- 23) Auburn
- 24) Texas
- 25) **Dallas Baptist**

GAME-WINNING HITS / RBI

DATE	OPP.	PLAYER	HIT/RBI	INNING
2/16	Rutgers	Amditis	FC RBI	B-2
2/17	Rutgers	Burns	2-RBI 1B	B-3
2/25	Florida	Burns	RBI 2B	B-5
3/3	Maine	Toral	RBI 1B	B-15
3/4	Maine	Jenkins	2-RBI 3B	B-4
3/9	ND	Tackett	2-RBI 2B	B-2
3/10	ND (1)	Escala	solo HR	B-3
3/14	at UCF	Quinones	6-3 g/o	T-6
3/18	at Duke	Perez	RBI 2B	T-1
3/23	Virginia	Gil	RBI 1B	B-11
3/24	Virginia	Gonzalez	RBI 3B	B-2
3/25	Virginia	Quinones	2-RBI 2B	B-1
4/8	UNC	7amora	2-RBI 2B	B-5

HOME RUN TRACKER (11)

DATE	OPP.	PLAYER	RUNS	INNING
2/16	Rutgers	Reyes	2-R	B-3
2/17	Rutgers	Toral	3-R	B-3
2/23	Florida	Perez	2-R	B-1
2/28	at FAU	Perez	2-R	T-3
3/2	Maine	Gonzalez	solo	B-6
3/10	ND (1)	Escala	solo	B-3
3/21	FAU	Gil	solo	B-2
3/31	at GT	Rivera	2-R	T-7
4/1	at GT	Gonzalez	solo	T-3
4/7	UNC	Rivera	3-R	B-1
4/7	UNC	Zamora	solo	B-7






^{*} indicates 2018 opponent

^{*} indicates 2018 opponent

Career Record: 9-6



19 JEB BARGFELDT SR LHP OWASSO, OKLA. 6-0, 175 LB



The Bargfeldt Profile

B/T: L/L

Favorite Sport (non-baseball): Football

High School: Owasso

Favorite Movie: Lone Survior

Junior College: Cisco (TX)

Favorite Actor: Matt Damon

Other College: Wichita State

Favorite Music Type: Country

Career ERA: 2.80 Favorite Baseball Player: Madison Bumgarner

Major: Criminology / Minors: Communications, History

Favorite Athlete (non-baseball): Russell Wilson

Senior (2018)...

Picked up where he left off in 2017 with another impressive performance on Opening Day, tossing five innings of one-run ball and picking up the win vs. Rutgers (Feb. 16)...Struggled vs. Florida (Feb. 23), allowing career-high nine hits and career high-tying five earned...Rebounded with 7.1 innings against Maine (March 2), allowing just one run with three strikeouts...Dominated in first ACC start, tossing 7.2 shutout innings in win over Notre Dame (March 9)...Surrendered four runs on four hits in 6.0 innings in ACC road opener at Duke (March 16)...Dominated vs. Virginia (March 23), allowing just two runs over season high-tying 7.2 innings with four strikeouts... Struggled vs. Georgia Tech (March 30), allowing 10 hits and five runs (four earned)...Was strong in start vs. North Carolina, tossing a quality outing with three earned runs allowed in 6.1 innings and four strikeouts...Has allowed two or fewer runs in 16 of 23 starts since arriving at The U in 2017.

Junior (2017)...

Served as ace of pitching staff in first season, earning second-team All-ACC honors after dominant first campaign...Finished 7-3 with 2.28 ERA...Topped rotation in almost every statistical category, including wins (seven), starts (15), ERA (2.28), innings pitched (87.0) and fewest earned runs allowed (22)...Did not miss start in ACC play, finishing with 6-2 record and eye-popping 1.63 ERA across 10 ACC starts...Totaled 60.2 innings and allowed just 11 earned runs against conference competition...
Held ACC opponents to .172 batting average...At conclusion of regular season, had second-lowest ERA of any pitcher in conference (2.20) and second-lowest in ACC play (1.63)...Allowed two earned runs or fewer in 13 of 15 starts...Went at least 5.0 innings in 14 of 16 starts...Picked up win in Miami debut, tossing 5.2 innings with five strike-outs in victory over Rutgers (Feb. 18)...Charged with loss despite allowing just two runs in 6.0 innings at Florida (Feb. 25)...Struck out six batters in 6.0 innings against Georgia Tech (March 11)...Struck out career-best 10 batters in 7.0 shutout innings in win over Wake Forest (April 1)...Did not allow any runs in stretch of three starts from April 1-14...Tossed 5.0 shutout innings in win over Duke (April 9) and 5.0 shutout in back end of doubleheader at Pittsburgh (April 14)...Went 8.0 shutout innings with six strikeouts to earn win over Boston College...Tossed first complete game by Hurricane hurler since 2015 with nine innings in Game 1 of doubleheader at Virginia (May 13)...Struck out six Cavaliers and allowed just three hits...Went 7.0 innings and allowed just one run in win over Virginia Tech (May 19)...Tossed 5.0 innings and allowed two earned runs but exited with no-decision in eventual win over Wake Forest at 2017 ACC Championship in Louisville, Ky.

Before Miami...

Helped lead Cisco College to Junior College World Series in 2016...Finished only season with Wranglers with 12-1 record...Pitched at Wichita State in 2015 and finished 3-4 in 12 starts...Recorded 4.45 ERA in 58.2 innings with Shockers.

High School/Prep...

Four-year letterwinner at Owasso...Helped lead team to 2013 state championship and perfect 36-0 record...Earned 2014 Rawlings Gold Glove...Named 2013 Louisville Slugger All-American.

Personal...

Parents are John and Barbara...Has one brother and one sister...Father played professional baseball in Chicago Cubs organization and is current head softball coach at Tulsa...Mother works for Oklahoma Heart Institute

BARGFELDT CAREER STATISTICS

YEAR	ERA	W-L	APP	IP	Н	R	ER	BB	SO	SV	B/AVG
2018	3.71	2-3	8	51.0	50	21	21	14	31	0	.260
2017	2.28	7-3	15	87.0	62	24	22	29	61	0	.260 .198
CAREEI	R 2.80	9-6	23	138.0	112	45	43	43	92	0	.222

BARGFELDT CAREER HIGHS

Innings: 9.0, at Virginia, 5/13/2017 [1] **Hits**: 10, at Georgia Tech, 3/30/2018

Runs: 5, three times (last at Georgia Tech, 3/30/2018)

Earned Runs: 5, vs. Florida State, 4/21/2017 **Strikeouts**: 10, vs. Wake Forest, 4/1/2017 **Walks**: 5, at North Carolina, 3/25/2017


		Ba	rgfe	ldt I	n 20	<u>)18</u>			
DATE	OPPON.	W/L	IP	н	R	ER	ВВ	K	NP
2/16	Rutgers	W	5.0	6	1	1	1	5	85
2/23	Florida	L	6.0	9	5	5	3	2	100
3/2	Maine	ND	7.1	6	1	1	1	3	96
3/9	Notre Dame	W	7.2	5	0	0	2	5	102
3/16	@Duke	L	6.0	4	4	4	2	4	85
3/23	Virginia	ND	7.2	6	2	2	2	4	114
3/30	@GT	L	5.0	10	5	4	1	3	72
4/6	UNC	ND	6.1	4	3	3	4	4	103







14 EVAN McKENDRY SO RHP PEMBROKE PINES, FLA. 6-4, 220 LB.



The McKendry Profile

B/T: R/R

High School: North Broward Prep

Career Record: 8-6
Career ERA: 4.12

Favorite Pitch: Slider

Favorite Sport (non-baseball): Football

Favorite Movie: 22 Jump Street

Favorite Actor: Kevin Hart

Favorite Band / Aritst: Drake

Favorite Athlete (non-baseball): Mike White
Favorite Baseball Player: Jose Fernandez
Major: Business / Minor: Sports Administration

Sophomore (2018)...

Has been Miami's best pitcher this season...Leads all players in the ACC with three 'ACC Pitcher of the Week' or 'Co-Pitcher of the Week' selctions... first weekend start of career vs. Rutgers (Feb. 18) and allowed four earned runs in 3.1 innings...Struck out eight batters against Scarlet Knights...Twirled six shutout innings against No. 1 Florida to hand Gators their first loss of season (Feb. 25)...Struck out eight and did not allow first hit vs. Florida until fifth inning...Earned ACC Pitcher of the Week hnors for dominant performance...Tossed six innings and allowed just one run with career high-tying 10 strikeouts vs. Maine (March 4)...Named ACC Pitcher of the Week for second time in three weeks with six shutout innings vs. Notre Dame in Game 1 of a doubleheader (March 10)...Struck out career-high 12 batters to pick up third straight win on weekend...Picked up first loss since opening weekend in seven innings at Duke (March 17)...Delivered best start of his career and was named ACC Co-Pitcher of the Week for seven shutout innings with 12 strikeouts against No. 24 Virginia (March 24)...Allowed career-high nine hits and six earned runs at Georgia Tech (March 31)... Struggled vs. North Carolina (April 7), allowing seven runs with four walks in 5.1 innings...Struck out seven vs. Tar Heels.

True Freshman (2017)...

Made 18 appearances with seven starts in first season...Posted 4-2 record and 4.10 ERA in 63.2 innings...Compiled 64 strikeouts and held opponents to .236 average in impressive rookie campaign...63.2 innings and 64 strikeouts were third-most on team...Made career debut with 1.2 innings of relief against Rutgers (Feb. 19)...Picked up first win of career with scoreless inning of relief at FAU (March 1)...Totaled 5.0 shutout innings with six strikeouts and no walks in first start of career at FIU (March 8)...Went 7.0 innings, struck out six batters, surrendered two runs and earned second win of career in start against Maine (March 14)...Fanned six batters in 4.1 innings of relief against Wake Forest (April 2)...Threw 6.0 innings and allowed two earned runs with six strikeouts in win over FAU (April 19)...Delivered efficient outing vs. UCF (May 10), striking out seven batters in 6.0 innings, but picked up loss...Compiled career-high 10 strikeouts over career-long-tying 7.0 shutout innings vs. FGCU (May 16) in final midweek start of season...Allowed just two hits and two walks against Eagles...Started ACC Championship opener vs. Georgia Tech (May 23) in Louisville, Ky., and surrendered five runs with four strikeouts in first start against ACC competition.

High School/Prep...

Four-year varsity letterwinner...Ranked No. 236 player in high school class by Perfect Game...Finished senior season at North Broward Prep with 1.50 ERA and 74 strike-outs in 56.0 innings...Named to 2016 All-Broward First Team by Miami Herald...Recognized with first-team All-Broward 6A-2A honors by South Florida Sun Sentinel... Recorded 1.85 ERA with 66 strikeouts in 56.2 innings during junior year...2015 All-Broward second-team selection by Herald after junior season...2015 Honorable Mention All-Broward pick by Sentinel...Earned all-district recognition for final three years of high school.

Personal...

Parents are Dan and Veronica McKendry...Has one brother, Brendan, who plays baseball at Flagler College...Intends to major in School of Business...Father Dan played collegiate soccer, mother Veronica member of college swimming & diving team.

McKENDRY CAREER STATISTICS

YEAR	ERA	W-L	APP	ΙP	Н	R	ER	BB	SO	SV	B/AVG
2018	4.14	4-4	8	45.2	40	25	21	19	66	0	.226
2017	4.10	4-2	18	63.2	57	37	29	27	64	0	B/AVG .226 .236
Career	4.12	8-6	26	109.1	97	62	50	46	130	0	.232

McKENDRY CAREER HIGHS

Innings: 7.0, four times (last vs. Virginia, 3/24/2018)

Hits: 9, at Georgia Tech, 3/31/2018

Runs: 7, twice (last at Georgia Tech, 3/31/2018) Earned Runs: 7, vs. North Carolina, 4/7/2018 Strikeouts: 12, twice (last vs. Virginia, 3/24/2018) Walks: 4, twice (last vs. North Carolina, 4/7/2018)

		MC	Kend	iry I	n 20	<u> </u>			
DATE	OPPON.	W/L	IP	н	R	ER	ВВ	K	NP
2/18	Rutgers	L	3.1	4	7	4	2	8	67
2/25	Florida	W	6.0	2	0	0	2	8	87
3/4	Maine	W	6.0	5	1	1	3	10	105
3/10	Notre Dame (1)	W	6.0	2	0	0	2	12	105
3/17	at Duke	L	7.0	7	3	3	0	5	92
3/24	Virginia	W	7.0	3	0	0	3	12	114
3/31	@GT	L	5.0	9	7	6	3	4	93
4/7	UNC	L	5.1	8	7	7	4	7	108










35 ANDREW CABEZAS

RHP

MIAMI GARDENS, FLA.

6-0. 180 LB.



The Cabezas Profile Favorite Pitch: Slider

B/T: R/R **Favorite Sport (non-baseball):** Football

High School: Coral Gables Senior **Favorite Movie:** Now You See Me

JR

Career Record: 11-7 Favorite Actor: Adam Sandler
Career ERA: 3.71 Favorite Music Type: EDM

Career Strikeouts: 177 Favorite Baseball Player: Marcus Stroman

Favorite Athlete (non-baseball): Dwyane Wade

Junior (2018)...

Has impressed since moving from role as team's closer to rotation prior to series at Duke (March 16-18)...Started Sunday game at Duke and tossed six scoreless innings...
Start vs. Blue Devils (March 18) was first since 2016 NCAA Coral Gables Super Regional Game 3, when he helped guide Miami to the College World Series...Did not start
a game as a sophomore...Starting at Miami was always his dream...Added six innings vs. Virginia in series finale (March 25) to help finish off sweep of No. 24 Cavaliers...
Delivered impressive start at Georgia Tech (April 1), despite picking up loss...Struck out career-high 11 batters in career-long outing (7.2 innings) in Atlanta...Earned win
last time out vs. North Carolina (April 8), helping Miami salvage series...Struck out four in 5.0 innings and scattered six hits and five runs.

Sophomore (2017)...

Delivered sparkling season in relief, finishing with bullpen-low 2.15 ERA in 35 appearances...Recorded 5-3 record and totaled three saves...Struck out 80 batters in 62.2 innings and surrendered just 15 earned runs...Held opponents to .221 average and walked just 23 batters...Finished with 2.48 ERA in ACC play, with 38 strikeouts compared to nine walks in 32.2 innings...Struck out multiple batters in 20 of 35 appearances...Tossed 2.0 scoreless innings in season debut against Rutgers (Feb. 17)...Struck out three batters in 2.0 shutout innings at Florida (Feb. 25)...Over span of four appearances, struck out 14 batters and walked three from March 8-14...Earned first save of career with 2.0 scoreless innings against Maine (March 14)...Tied then-career-high with five punchouts in 2.0 innings against Wake Forest (March 31)...Did not allow any earned runs for stretch of six appearances spanning 8.2 innings from March 31-April 14...Struck out multiple batters in stretch of seven straight appearances from April 22-May 10, compiling 20 strikeouts compared to three walks over that stretch in 13.1 innings...Picked up second save of career with 2.0 innings in first game of double-header against Virginia Tech (May 19)...Tossed 3.0 scoreless innings of relief to help Miami finish off sweep of Hokies (May 20) in regular season finale...Delivered best performance of career in ACC Championship pool game vs. Georgia Tech (May 23), tossing 6.1 shutout innings of relief and throwing 90 pitches...Struck out career-best 10 batters and did not allow any hits in dominant outing vs. Yellow Jackets...Earned third save of career in final outing of season, tossing scoreless ninth inning against Wake Forest (May 26).

True Freshman (2016)...

Served as one of team's primary relievers in first season, totaling 55.0 innings in 28 appearances...Made starts during final two series of regular season...Struck out 54 batters and walked 24...Held opponents to .227 average...Struck out multiple batters in 17 of 28 appearances, including stretch of six straight appearances from March 5-March 20...Made career debut with one scoreless inning against Rutgers (Feb. 21)...Struck out five in 4.2 innings in start vs. Pittsburgh (May 13)...Made two appearances in Coral Gables Regional, both against Long Beach State...Earned win against Dirtbags (June 4), pitching final 1.2 innings in relief...Made two appearances in NCAA Super Regional against Boston College...Tossed 1.2 innings of relief vs. BC in Game 2 (June 11)...Started and threw 2.2 innings in Game 3 finale vs. Eagles (June 12)... Tossed two scoreless innings of relief in College World Series debut vs. Arizona (June 18)...Struck out two batters vs. Wildcats.

High School/Prep...

Drafted in 34th round of 2015 Major League Baseball Draft by Cleveland...Played final two seasons of high school career at Coral Gables Senior HS, earning Miami Herald first-team All-Dade honors in 2015...Was third-team All-Dade selection by Herald as junior in 2014...Honorable Mention selection sophomore season at Mater Academy... Finished senior season at Coral Gables with 6-3 record and 84 strikeouts...Recorded 0.39 ERA with just eight walks.

CABEZA	S CARE	R STAT	ISTICS								
YEAR	ERA	W-L	APP	IP	Н	R	ER	BB	SO	SV	B/AVG
2018	4.30	3-3	13	37.2	27	19	18	23	43	2	.201
2017	2.15	5-3	35	62.2	52	24	15	23	80	3	.221
2016	5.07	3-1	28	55.0	45	31	31	24	54	0	.227
Career	3.71	11-7	76	155.1	124	74	64	70	177	5	.219

CABEZAS CAREER HIGHS

Innings: 7.2, at Georgia Tech, 4/1/2018 Hits: 8, at Georgia Tech, 4/1/2018 Runs: 5, vs. North Carolina, 4/8/2018 Earned Runs: 5, vs. North Carolina, 4/8/2018 Strikeouts: 11, at Georgia Tech, 4/1/2018 Walks: 4, vs. North Carolina, 4/8/2018

		<u>Ca</u>	bez	<u>as ir</u>	20	<u>18</u>			
DATE	OPPON.	W/L	IP	н	R	ER	ВВ	K	NP
2/17	Rutgers	S	1.2	1	0	0	1	1	28
2/18	Rutgers	ND	1.1	0	0	0	1	1	26
2/23	Florida	ND	1.0	0	0	0	1	0	13
2/25	Florida	S	3.0	1	0	0	3	5	64
2/28	at FAU	ND	0.1	0	0	0	0	1	6
3/2	Maine	L	0.0	2	3	3	2	0	24
3/3	Maine	ND	1.0	1	2	2	2	2	28
3/10	Notre Dame	L	3.2	1	4	3	2	4	57
3/14	at UCF	ND	1.0	1	0	0	1	1	16
3/18	at Duke*	W	6.0	3	0	0	1	5	74
3/25	Virginia	W	6.0	3	1	1	2	8	90
4/1	@GT	L	7.2	8	4	4	3	11	105
4/8	UNC	W	5.0	6	5	5	4	4	74









2018 Miami Hurricanes Baseball Game Results for Miami (FL) (as of Apr 11, 2018) (All games)



Date	Opponent		Score	Inns	Overall	ACC	Pitcher of record	Attend	Time
Feb 16, 2018	RUTGERS	W	7-1	9	1-0-0	0-0-0	Bargfeldt, J (W 1-0)	3001	3:14
Feb 17, 2018	RUTGERS	W	8-5	9	2-0-0	0-0-0	Hammond, C. (W 1-0)	2750	3:56
Feb 18, 2018	RUTGERS	L	5-7	9	2-1-0	0-0-0	McKendry, E. (L 0-1)	2257	3:22
Feb 21, 2018	MIZZOU	L	0-9	9	2-2-0	0-0-0	Mediavilla (L 0-1)	2202	3:20
Feb 23, 2018	#1 FLORIDA	L	3-7	9	2-3-0	0-0-0	Bargfeldt, J (L 1-1)	3596	2:43
Feb 24, 2018	#1 FLORIDA	L	2-8	9	2-4-0	0-0-0	Veliz, G. (L 0-1)	4156	2:56
Feb 25, 2018	#1 FLORIDA	W	2-0	9	3-4-0	0-0-0	McKendry, E. (W 1-1)	3388	2:48
Feb 28, 2018	at FAU	L	4-5	9	3-5-0	0-0-0	Mediavilla (L 0-2)	1844	3:23
Mar 02, 2018	MAINE	L	1-6	9	3-6-0	0-0-0	Cabezas, A. (L 0-1)	2290	3:05
Mar 03, 2018	MAINE	W	7-6	(15)	4-6-0	0-0-0	Epstein, D. (W 1-0)	2593	6:00
Mar 04, 2018	MAINE	W	7-1	9	5-6-0	0-0-0	McKendry, E. (W 2-1)	2368	3:03
Mar 07, 2018	at FIU	L	3-5	9	5-7-0	0-0-0	Federman, D. (L 0-1)	1715	3:05
* Mar 09, 2018	NOTRE DAME	W	3-0	9	6-7-0	1-0-0	Bargfeldt, J (W 2-1)	2650	2:58
* Mar 10, 2018	NOTRE DAME-1	W	9-0	9	7-7-0	2-0-0	McKendry, E. (W 3-1)	-	2:53
* Mar 10, 2018	NOTRE DAME-2	L	5-9	(10)	7-8-0	2-1-0	Cabezas, A. (L 0-2)	2573	3:31
Mar 14, 2018	at #19 UCF	W	4-3	9	8-8-0	2-1-0	Federman, D. (W 2-0)	2188	2:51
* Mar 16, 2018	at #21 Duke	L	3-4	9	8-9-0	2-2-0	Bargfeldt, J (L 2-2)	531	2:58
* Mar 17, 2018	at #21 Duke	L	1-4	9	8-10-0	2-3-0	McKendry, E. (L 3-2)	1006	2:23
* Mar 18, 2018	at #21 Duke	W	8-2	9	9-10-0	3-3-0	Cabezas, A. (W 1-2)	1126	3:04
Mar 21, 2018	FAU	L	9-11	9	9-11-0	3-3-0	Hammond, C. (L 1-1)	2831	3:20
* Mar 23, 2018	#24 VIRGINIA	W	3-2	(11)	10-11-0	4-3-0	Bartow, F. (W 1-0)	2347	3:41
* Mar 24, 2018	#24 VIRGINIA	W	1-0	9	11-11-0	5-3-0	McKendry, E. (W 4-2)	2962	3:00
* Mar 25, 2018	#24 VIRGINIA	W	8-1	9	12-11-0	6-3-0	Cabezas, A. (W 2-2)	2273	3:19
Mar 28, 2018	at Florida Gulf Coast	L	0-1	9	12-12-0	6-3-0	Federman, D. (L 1-2)	1982	2:21
* Mar 30, 2018	at Georgia Tech	L	1-6	9	12-13-0	6-4-0	Bargfeldt, J (L 2-3)	1191	2:45
* Mar 31, 2018	at Georgia Tech	L	4-13	9	12-14-0	6-5-0	McKendry, E. (L 4-3)	1648	3:00
* Apr 01, 2018	at Georgia Tech	L	1-4	9	12-15-0	6-6-0	Cabezas, A. (L 2-3)	1137	2:28
Apr 04, 2018	FAU	L	4-7	9	12-16-0	6-6-0	Federman, D. (L 1-3)	2253	3:10
* Apr 06, 2018	NORTH CAROLINA	L	4-8	(12)	12-17-0	6-7-0	Mediavilla (L 0-3)	2599	4:40
* Apr 07, 2018	NORTH CAROLINA	L	6-9	9	12-18-0	6-8-0	McKendry, E. (L 4-4)	3175	3:23
* Apr 08, 2018	NORTH CAROLINA	W	7-5	6	13-18-0	7-8-0	Cabezas, A. (W 3-3)	2346	2:53
Apr 11, 2018	UCF	L	0-4	9	13-19-0	7-8-0	Hammond, C. (L 1-2)	2366	3:22

() extra inning game



2018 Miami Hurricanes Baseball Overall Statistics for Miami (FL) (as of Apr 11, 2018) (All games Sorted by Batting avg)



Record: 13-19 Home: 11-11 Away: 2-8 ACC: 7-8

Player	avg	gp-gs	ab	r	h	2b	3b	hr	rbi	tb	slg%	bb	hp	so (gdp	ob%	sf	sh	sb-att	ро	а	е	fld%
Isaac Quinones	.317	24-23	82	10	26	6	0	0	12	32	.390	9	5	26	3	.408	2	0	0-0	183	14	1	.995
Willy Escala	.306	32-32	111	15	34	4	0	1	8	41	.369	11	4	43	1	.389	0	2	6-8	62	95	4	.975
Freddy Zamora	.302	32-32	116	15	35	5	3	1	15	49	.422	14	4	10	2	.393	1	4	9-12	44	75	9	.930
Hunter Tackett	.261	22-20	69	9	18	1	1	0	7	21	.304	8	3	25	1	.363	0	2	1-3	30	1	1	.969
Michael Burns	.236	32-32	123	16	29	6	2	0	14	39	.317	11	4	29	1	.319	0	0	5-7	62	2	1	.985
Dylan Cloonan	.228	21-13	57	5	13	5	0	0	5	18	.316	6	1	19	2	.313	0	1	0-2	23	1	2	.923
Romy Gonzalez	.216	30-30	111	14	24	1	2	2	13	35	.315	10	2	39	1	.293	0	2	8-10	34	23	1	.983
Michael Perez	.205	24-21	73	6	15	1	2	2	9	26	.356	11	2	22	3	.322	1	0	1-1	1	10	3	.786
Tony Jenkins	.194	23-18	72	8	14	2	1	0	6	18	.250	12	1	27	2	.318	0	0	2-7	33	0	1	.971
Raymond Gil	.187	28-20	75	9	14	4	0	1	7	21	.280	8	1	34	0	.274	0	2	3-4	84	21	6	.946
Alex Toral	.145	23-21	69	7	10	3	0	1	9	16	.232	17	2	32	0	.322	2	0	3-4	169	10	3	.984
	1		ı								i												
Danny Reyes	.400	7-7	25	5	10	5	0	1	4	18	.720	1	1	5	0	.429	1	0	0-0	2	0	0	1.000
Kam Lane	.333	12-0	3	1	1	0	0	0	0	1	.333	0	0	1	0	.333	0	0	1-1	1	0	0	1.000
Gabe Rivera	.320	10-5	25	4	8	1	0	2	6	15	.600	1	1	8	1	.370	0	0	0-0	13	2	2	.882
Michael Amditis	.244	12-11	41	5	10	1	0	0	4	11	.268	2	1	10	1	.289	1	0	0-0	94	6	1	.990
Tyler Paige	.167	10-2	6	1	1	0	0	0	0	1	.167	5	0	4	0	.545	0	1	0-0	7	4	1	.917
Connor Allen	.000	4-1	6	0	0	0	0	0	0	0	.000	0	1	5	0	.143	0	0	0-0	8	0	0	1.000
Joe Sparber	.000	4-0	1	0	0	0	0	0	0	0	.000	0	0	1	0	.000	0	0	0-0	2	1	0	1.000
Totals	.246	32	1065	130	262	45	11	11	119	362	.340	126	33	340	18	.342	8	14	39-59	864	324	44	.964
Opponents	.242	32	1092	153	264	46	6	15	132	367	.336	128	26	283	18	.332	14	10	24-34	858	291	29	.975

LOB - Team (258), Opp (253). DPs turned - Team (22), Opp (26).

(All games Sorted by Earned run avg)

	l						ı						1				1					
Player	era	w-I	app	gs	cg	sho	SV	ip	h	r	er	bb	SO	2b	3b	hr	b/avg	wp	hp	bk:	sfa s	<u>sha</u>
Daniel Federman	2.55	1-3	14	4	1	0/0	0	42.1	31	19	12	14	37	4	1	2	.200	2	0	0	4	2
Jeb Bargfeldt	3.71	2-3	8	8	0	0/1	0	51.0	50	21	21	14	31	11	1	3	.260	1	3	1	0	2
Evan McKendry	4.14	4-4	8	8	0	0/3	0	45.2	40	25	21	19	66	6	2	1	.226	7	5	0	1	1
Andrew Cabezas	4.30	3-3	13	4	1	0/1	2	37.2	27	19	18	23	43	8	0	0	.201	4	5	1	2	2
Cooper Hammond	2.21	1-2	19	0	0	0/1	3	20.1	29	13	5	2	15	5	0	2	.341	0	1	0	2	1
Frankie Bartow	2.84	1-0	13	0	0	0/2	2	19.0	17	7	6	6	17	0	0	1	.230	3	1	0	0	0
Jeremy Cook	3.00	0-0	16	0	0	0/0	0	15.0	13	5	5	14	13	1	0	1	.245	3	6	0	3	Ο
Greg Veliz	3.31	0-1	4	4	0	0/0	0	16.1	12	11	6	14	26	0	1	1	.197	4	3	1	1	1
Chris McMahon	4.50	0-0	3	1	0	0/0	0	10.0	10	5	5	5	6	3	0	1	.270	2	0	0	0	Ο
Michael Mediavilla	6.17	0-3	11	3	0	0/0	0	23.1	26	20	16	11	27	4	1	3	.277	3	1	0	1	1
Dylan Cloonan	6.75	0-0	3	0	0	0/0	0	4.0	5	4	3	3	1	1	0	0	.294	0	0	0	0	Ο
Daniel Epstein	9.00	1-0	5	0	0	0/0	0	3.0	4	3	3	1	0	3	0	0	.333	1	0	0	0	0
Daniel Rivero	27.00	0-0	1	0	0	0/0	0	0.1	0	1	1	2	1	0	0	0	.000	0	1	0	0	0
Totals	3.81	13-19	32	32	2	4/4	7	288.0	264	153	122	128	283	46	6	15	.242	30	26	3	14	10
Opponents	3.56	19-13	32	32	0	3/3	10	286.0	262	130	113	126	340	45	11	11	.246	26	33	2	8	14

PB - Team (9), Amditis, M. 5, Quinones, I. 4, Opp (8). Pickoffs - Team (5), Bargfeldt, J 2, Hammond, C. 1, Veliz, G. 1, McKendry, E. 1, Opp (4).



2018 Miami Hurricanes Baseball Overall Statistics for Miami (FL) (as of Apr 11, 2018) (All games Sorted by Fielding pct)



Player	С	ро	а	е	fld%	dp	sba	csb	sba%	pb	ci
Jeb Bargfeldt	17	2	15	0	1.000	1	2	2	.500	0	0
Cooper Hammond	12	2	10	0	1.000	0	4	2	.667	0	0
Andrew Cabezas	8	3	5	0	1.000	0	1	0	1.000	0	0
Connor Allen	8	8	0	0	1.000	2	0	0		0	0
Frankie Bartow	5	1	4	0	1.000	0	0	1	.000	0	0
Chris McMahon	5	1	4	0	1.000	0	1	0	1.000	0	0
Joe Sparber	3	2	1	0	1.000	0	0	0		0	0
Danny Reyes	2	2	0	0	1.000	0	0	0		0	0
Kam Lane	1	1	0	0	1.000	0	0	0		0	0
Isaac Quinones	198	183	14	1	.995	1	11	5	.688	4	0
Michael Amditis	101	94	6	1	.990	0	7	3	.700	5	0
Michael Burns	65	62	2	1	.985	0	0	0		0	0
Alex Toral	182	169	10	3	.984	11	0	0		0	0
Romy Gonzalez	58	34	23	1	.983	2	0	0		0	0
Willy Escala	161	62	95	4	.975	19	0	0		0	0
Tony Jenkins	34	33	0	1	.971	0	0	0		0	0
Hunter Tackett	32	30	1	1	.969	1	0	0		0	0
Raymond Gil	111	84	21	6	.946	7	0	0		0	0
Freddy Zamora	128	44	75	9	.930	14	0	0		0	0
Dylan Cloonan	26	23	1	2	.923	0	0	0		0	0
Tyler Paige	12	7	4	1	.917	1	0	0		0	0
Gabe Rivera	17	13	2	2	.882	0	0	0		0	0
Evan McKendry	6	0	5	1	.833	0	2	1	.667	0	0
Michael Mediavilla	5	1	3	1	.800	0	0	1	.000	0	0
Michael Perez	14	1	10	3	.786	0	0	0		0	0
Jeremy Cook	4	1	2	1	.750	0	1	2	.333	0	0
Greg Veliz	4	0	3	1	.750	0	4	0	1.000	0	0
Daniel Federman	13	1	8	4	.692	0	2	1	.667	0	0
Daniel Epstein	0	0	0	0	.000	0	1	0	1.000	0	0
Daniel Rivero	0	0	0	0	.000	0	0	0		0	0
Totals	1232	864	324	44	.964	22	24	10	.706	9	0
Opponents	1178	858	291	29	.975	26	39	20	.661	8	0

Hitting minimums - 15 Games 5 AB
Pitching minimums - 1 Games 1.0 IP/Game



2018 Miami Hurricanes Baseball Conference statistics for Miami (FL) (as of Apr 11, 2018) (ACC games only Sorted by Batting avg)



Record: 7-8 Home: 6-3 Away: 1-5 ACC: 7-8

Player	avg	gp-gs	ab	r	h	2b	3b	hr	rbi	tb	slg%	bb	hp	so	gdp	ob%	sf	sh	sb-att	ро	а	e fld%
Hunter Tackett	.362	14-14	47	8	17	1	1	0	7	20	.426	6	2	15	0	.455	0	1	1-3	19	1	0 1.000
Willy Escala	.352	15-15	54	9	19	2	0	1	3	24	.444	4	3	18	1	.426	0	2	2-3	23	46	2 .972
Isaac Quinones	.345	15-15	55	6	19	3	0	0	5	22	.400	3	3	18	3	.403	1	0	0-0	108	11	0 1.000
Freddy Zamora	.286	15-15	56	6	16	2	1	1	8	23	.411	8	1	7	1	.385	0	1	4-7	22	36	2 .967
Dylan Cloonan	.276	11-6	29	3	8	4	0	0	4	12	.414	2	0	7	2	.323	0	0	0-1	8	0	0 1.000
Michael Burns	.267	15-15	60	8	16	2	2	0	7	22	.367	2	0	10	1	.290	0	0	3-3	31	1	1 .970
Romy Gonzalez	.204	14-14	49	7	10	1	2	1	5	18	.367	3	1	16	0	.264	0	1	2-3	10	17	1 .964
Raymond Gil	.171	13-9	35	5	6	3	0	0	5	9	.257	1	0	14	0	.194	0	2	2-2	57	8	2 .970
Tony Jenkins	.161	10-8	31	3	5	1	0	0	3	6	.194	5	0	13	2	.278	0	0	1-2	16	0	1 .941
Michael Perez	.133	11-9	30	1	4	1	0	0	2	5	.167	5	0	11	2	.257	0	0	0-0	0	2	2 .500
											ı					i						
Tyler Paige	.500	6-1	2	1	1	0	0	0	0	1	.500	4	0	1	0	.833	0	1	0-0	2	4	0 1.000
Gabe Rivera	.353	7-4	17	3	6	1	0	2	6	13	.765	1	1	5	1	.421	0	0	0-0	11	2	2 .867
Kam Lane	.333	7-0	3	0	1	0	0	0	0	1	.333	0	0	1	0	.333	0	0	1-1	0	0	0 .000
Alex Toral	.158	8-7	19	3	3	1	0	0	2	4	.211	8	0	10	0	.393	1	0	0-0	55	2	0 1.000
Michael Amditis	.125	3-2	8	1	1	0	0	0	0	1	.125	1	0	2	1	.222	0	0	0-0	17	1	0 1.000
Connor Allen	.000	2-1	5	0	0	0	0	0	0	0	.000	0	0	4	0	.000	0	0	0-0	8	0	0 1.000
Joe Sparber	.000	3-0	1	0	0	0	0	0	0	0	.000	0	0	1	0	.000	0	0	0-0	2	1	0 1.000
Totals	.263	15	501	64	132	22	6	5	57	181	.361	53	11	153	14	.346	2	8	16-25	396	155	15 .973
Opponents	.244	15	499	67	122	26	3	6	58	172	.345	49	17	131	9	.330	5	4	11-16	396	149	15 .973

LOB - Team (115), Opp (111). DPs turned - Team (12), Opp (17).

(ACC games only Sorted by Earned run avg)

	Ī					1						1				ı					
Player	era	w-I	app gs	cg	sho	SV	ip	h	r	er	bb	SO	2b	3b	hr	b/avg	wp	hp	bk s	sfa s	sha
Jeb Bargfeldt	3.86	1-2	5 5	0	0/1	0	32.2	29	14	14	11	20	9	1	1	.240	1	3	1	0	2
Andrew Cabezas	4.13	3-2	5 4	1	0/0	0	28.1	21	14	13	12	32	7	0	0	.210	3	4	1	2	1
Evan McKendry	4.75	2-3	5 5	0	0/2	0	30.1	29	17	16	12	40	4	1	1	.248	6	3	О	1	1
Daniel Epstein	0.00	0-0	2 0	0	0/0	0	1.0	1	0	0	0	0	1	0	0	.333	0	0	0	0	0
Frankie Bartow	2.25	1-0	8 0	0	0/2	2	12.0	10	3	3	4	10	0	0	1	.222	3	1	0	0	0
Cooper Hammond	3.60	0-0	6 0	0	0/1	2	5.0	6	3	2	1	4	1	0	1	.273	0	0	0	0	0
Jeremy Cook	3.68	0-0	8 0	0	0/0	0	7.1	9	3	3	4	7	1	0	1	.310	1	5	0	0	0
Daniel Federman	3.86	0-0	2 0	0	0/0	0	4.2	5	2	2	2	4	2	0	0	.278	0	0	0	1	0
Greg Veliz	4.50	0-0	1 1	0	0/0	0	4.0	3	4	2	1	8	0	0	1	.200	0	1	0	1	0
Chris McMahon	7.71	0-0	1 0	0	0/0	0	2.1	1	2	2	1	2	0	0	0	.125	2	0	0	0	0
Michael Mediavilla	8.31	0-1	3 0	0	0/0	0	4.1	8	5	4	1	4	1	1	0	.381	0	0	0	0	0
Totals	4.16	7-8	15 15	1	3/3	4	132.0	122	67	61	49	131	26	3	6	.244	16	17	2	5	4
Opponents	3.61	8-7	15 15	0	0/0	3	132.0	132	64	53	53	153	22	6	5	.263	11	11	0	2	8

PB - Team (2), Quinones, I. 1, Amditis, M. 1, Opp (4). Pickoffs - Team (2), McKendry, E. 1, Bargfeldt, J 1, Opp (1).



2018 Miami Hurricanes Baseball Conference statistics for Miami (FL) (as of Apr 11, 2018) (ACC games only Sorted by Fielding pct)



Player	С	ро	а	е	fld%	dp	sba	csb	sba%	pb	ci
Isaac Quinones	119	108	11	0	1.000	1	8	4	.667	1	0
Alex Toral	57	55	2	0	1.000	4	0	0		0	0
Hunter Tackett	20	19	1	0	1.000	1	0	0		0	0
Michael Amditis	18	17	1	0	1.000	0	2	1	.667	1	0
Jeb Bargfeldt	11	2	9	0	1.000	0	2	1	.667	0	0
Dylan Cloonan	8	8	0	0	1.000	0	0	0		0	0
Connor Allen	8	8	0	0	1.000	2	0	0		0	0
Andrew Cabezas	8	3	5	0	1.000	0	1	0	1.000	0	0
Tyler Paige	6	2	4	0	1.000	1	0	0		0	0
Cooper Hammond	3	1	2	0	1.000	0	3	0	1.000	0	0
Joe Sparber	3	2	1	0	1.000	0	0	0		0	0
Frankie Bartow	3	0	3	0	1.000	0	0	1	.000	0	0
Michael Mediavilla	1	1	0	0	1.000	0	0	1	.000	0	0
Willy Escala	71	23	46	2	.972	10	0	0		0	0
Raymond Gil	67	57	8	2	.970	5	0	0		0	0
Michael Burns	33	31	1	1	.970	0	0	0		0	0
Freddy Zamora	60	22	36	2	.967	7	0	0		0	0
Romy Gonzalez	28	10	17	1	.964	1	0	0		0	0
Tony Jenkins	17	16	0	1	.941	0	0	0		0	0
Gabe Rivera	15	11	2	2	.867	0	0	0		0	0
Evan McKendry	4	0	3	1	.750	0	1	1	.500	0	0
Michael Perez	4	0	2	2	.500	0	0	0		0	0
Daniel Federman	2	0	1	1	.500	0	0	0		0	0
Greg Veliz	0	0	0	0	.000	0	2	0	1.000	0	0
Chris McMahon	0	0	0	0	.000	0	1	0	1.000	0	0
Daniel Epstein	0	0	0	0	.000	0	0	0		0	0
Jeremy Cook	0	0	0	0	.000	0	0	1	.000	0	0
Kam Lane	0	0	0	0	.000	0	0	0		0	0
Totals	566	396	155	15	.973	12	11	5	.688	2	0
Opponents	560	396	149	15	.973	17	16	9	.640	4	0

Hitting minimums - 10 Games 5 AB
Pitching minimums - 1 Games 1.0 IP/Game



2018 Miami Hurricanes Baseball Games Summary for Miami (FL) (as of Apr 11, 2018) (All games)



Score by in Miami (FL) Opponents	nings	1 14 22	2 16 17	3 25 9	4 22 23	5 16 9	6 7 1 14	7 8 1 13 7 20	9 1 21	EX 5 11	Т	otal 130 153
	Non-Cor Home Awa Net Da Nigh vs Lef	Overanterende game y game y game y game t game t starte	all 1 ce ce cs ss te cs ss te cs	13-19 7-8 6-11 11-11 2-8 0-0 6-4 7-15	3 1 3 3 1 4 5			Afte 	t t t t er 8 l	eadin railin tiec eadin railin tiec eadin railin tiec	9 9 9 9 9	11-4 0-14 1-1 11-2 0-14 1-3 11-1 0-16 1-2
	2-Rui 5+Rui	n game n game n game n game	es es es	8-15 4-3 2-3 5-5 2-2	3 5 2				1 hor	e run: ne run: e run:	n	10-12 3-6 0-1
	Scoring (Shutou ⁻ 0-2 rur	าร	4-3 2-8	3		Oppo	onent 0 	1 hor		n	11-11 2-3 0-5
		3-5 rur 6-9 rur 0+ rur	าร	3-9 8-2 0-0	2				′	error: 1 erro error:	r	3-3 8-8 2-8
	Opponent (1	3-5 rur 6-9 rur	ns ns	9-1 3-6 1-10 0-2	,)		C			error 1 erro error	r	6-10 4-2 3-7
S	cored in 1s Opp. score Sco Opp. sco	ed in 1: ores fir:	st st	4-4 3-9 9-4 4-15) 1		Oı	Out-h ut-hit b I	y opp	oonen oonen re tied	t	12-3 0-16 1-0
Record who Runs 0 W-L 0-3	1	cores: 2 1-1	3 2-3	4 1-		5 0-2	6 0-1	7 4-0		8 -0	9 1-1	10+ 0-0
Record who Runs 0 W-L 4-0	1	ent sco 2 2-0	ores: 3 1-0	4 0-		5 2-2	6 1-2	7 0-3		8 -2	9 0-3	10+ 0-2
Record who Inn. 1 W-L 3-4	2	g after 3 7-2	: 4 9-2	5 11		6 11-4	7 11-2	8 2 11-	1			
Record who Inn. 1 W-L 2-8	2	after 3 3-9	: 4 1-10	5 0-1		6 0-14	7 0-14	8 0-1	5			
Record who Inn. 1 W-L 8-7	2	ter: 3 3-8	4 3-7	5 2-		6 1-1	7 1-3	8 1-2				
Current losin Longest win Longest losin	ning streak	c: 3										

Home attendance : 56976 (21 dates avg = 2713) Away attendance : 14368 (10 dates avg = 1436) Total attendance: 71344 (31 dates avg = 2301)



2018 Miami Hurricanes Baseball Miscellaneous Stats for Miami (FL) (as of Apr 11, 2018) (All games)



Multiple Hit Games	2	3	4	5+	Total
Freddy Zamora	10	1	1	-	12
Willy Escala	10	-	-	-	10
Isaac Quinones	6	1	-	-	7
Hunter Tackett	5	1	-	-	6
Michael Burns	5	-	-	-	5
Danny Reyes	2	2	-	-	4
Raymond Gil	3	1	-	-	4
Michael Perez	2	1	-	-	3
Romy Gonzalez	2	1	-	-	3
Gabe Rivera	1	1	-	-	2
Tony Jenkins	2	-	-	-	2
Alex Toral	1	1	-	-	2
Michael Amditis	2	-	-	-	2
Dylan Cloonan	1	1	-	-	2
TEAM	52	11	1	0	64

Multiple RBI Games	2	3	4	5+	Total
Michael Burns	3	1	-	-	4
Isaac Quinones	2	-	1	-	3
Willy Escala	3	-	-	-	3
Michael Perez	3	-	-	-	3
Tony Jenkins	2	-	-	-	2
Raymond Gil	2	-	-	-	2
Freddy Zamora	2	-	-	-	2
Gabe Rivera	1	1	-	-	2
Danny Reyes	-	1	-	-	1
Dylan Cloonan	1	-	-	-	1
Hunter Tackett	1	-	-	-	1
Romy Gonzalez	1	-	-	-	1
Alex Toral	-	1	-	-	1
TEAM	21	4	1	0	26

Hitting Streaks	Longest	Current
Isaac Quinones	14	-
Willy Escala	9	1
Michael Burns	7	-
Freddy Zamora	7	-
Michael Amditis	6	-
Romy Gonzalez	6	-
Tony Jenkins	5	-
Hunter Tackett	5	-
Dylan Cloonan	4	1
Alex Toral	3	-
Danny Reyes	3	-
Michael Perez	3	-
Gabe Rivera	3	1
Raymond Gil	2	-
Kam Lane	1	-
Tyler Paige	1	-

Reached Base Streaks	Longest	Current
Isaac Quinones	15	3
Michael Perez	13	-
Willy Escala	13	13
Michael Burns	12	6
Freddy Zamora	8	-
Tony Jenkins	8	-
Alex Toral	7	-
Romy Gonzalez	6	6
Hunter Tackett	6	4
Michael Amditis	6	-
Gabe Rivera	5	5
Dylan Cloonan	5	1
Danny Reyes	5	-
Raymond Gil	4	1
Tyler Paige	4	-
Kam Lane	1	-
Connor Allen	1	-



2018 Miami Hurricanes Baseball Miscellaneous Stats for Miami (FL) (as of Apr 11, 2018) (All games)



Starting Lineup By Position	
(Team W-L record when starter)

•		,
PITCHER: Jeb Bargfeldt Evan McKendry Greg Veliz Daniel Federman Andrew Cabezas Michael Mediavilla Chris McMahon CATCHER:	8 8 4 4 4 3 1	(3-5) (4-4) (2-2) (1-3) (3-1) (0-3) (0-1)
Isaac Quinones Michael Amditis	21 11	(10-11) (3-8)
FIRST BASE: Alex Toral Raymond Gil Romy Gonzalez Connor Allen SECOND BASE:	21 8 2 1	(8-13) (3-5) (1-1) (1-0)
Willy Escala Tyler Paige THIRD BASE:	31 1	(13-18) (0-1)
Raymond Gil Romy Gonzalez Michael Perez Tyler Paige SHORTSTOP:	12 10 9 1	(4-8) (3-7) (5-4) (1-0)
Freddy Zamora Willy Escala LEFT FIELD:	31 1	(13-18) (0-1)
Michael Burns Dylan Cloonan Hunter Tackett Tony Jenkins Danny Reyes CENTER FIELD:	14 9 4 3 2	(6-8) (4-5) (1-3) (1-2) (1-1)
Michael Burns Tony Jenkins RIGHT FIELD:	18 14	(7-11) (6-8)
Hunter Tackett Romy Gonzalez Gabe Rivera Dylan Cloonan DESIGNATED HITTER:	16 9 5 2	` ,
Michael Perez Romy Gonzalez Danny Reyes Isaac Quinones Dylan Cloonan Freddy Zamora Tony Jenkins	12 9 5 2 2 1	(3-9) (5-4) (2-3) (0-2) (2-0) (0-1) (1-0)

Starting Lineup By Lineup Spot (Team W-L record when starter)

LEADOFF:		
Freddy Zamora	15	(5-10)
Tony Jenkins	10	(5-5) (3-4)
Michael Burns	7	(3-4)
2ND SPOT: Dylan Cloonan	10	(6-4)
Willy Escala	10	(3-7)
Michael Burns	8	(3-5)
Michael Perez	3 1	(1-2)
Tony Jenkins 3RD SPOT:	ı	(0-1)
Romy Gonzalez	11	(5-6)
Hunter Tackett	10	(5-5)
Isaac Quinones	5	(0-5)
Freddy Zamora Gabe Rivera	5 3 2 1	(2-1) (1-1)
Danny Reyes	1	(0-1)
CLEANUP:		• ,
Michael Perez	14	(6-8)
Danny Reyes Romy Gonzalez	6 1	(3-3) (1-3)
Michael Burns	3	(2-1)
Hunter Tackett	6 4 3 3 1	(1-2)
Gabe Rivera	1	(0-1)
Isaac Quinones 5TH SPOT:	1	(0-1)
Michael Burns	11	(4-7)
Freddy Zamora	5	(2-3)
Romy Gonzalez	4	(2-2)
Isaac Quinones Hunter Tackett	3	(2-1) (2-1)
Alex Toral	3	(2-1) $(0-3)$
Michael Amditis	5 4 3 3 2 1	(1-1)
Raymond Gil	1	(0-1)
6TH SPOT: Alex Toral	7	(2.4)
Isaac Quinones	7 7 5 3 2 1	(3-4) (4-3)
Romy Gonzalez	5	(1-4)
Michael Amditis	3	(0-3)
Michael Burns	3	(1-2)
Raymond Gil Willy Escala	1	(2-0) (0-1)
Dylan Cloonan	1	(0-1)
Hunter Tackett	1	(0-1)
Freddy Zamora	1 1	(1-0) (1-0)
Michael Perez 7TH SPOT:	ı	(1-0)
Willy Escala	10	(6-4)
Tony Jenkins	5 3 3 2 2 2 1	(1-4)
Raymond Gil	3	(1-2) (1-2)
Romy Gonzalez Isaac Quinones	3	(2-1)
Alex Toral	2	(2-0)
Michael_Amditis	2	(0-2)
Hunter Tackett Michael Perez	2	(0-2) (0-1)
Dylan Cloonan	1	(0-1)
8TH SPOT:	•	` ,
Raymond Gil	7	(2-5)
Willy Escala Freddy Zamora	7 5 4 3 3	(2-3)
Freddy Zamora Alex Toral	3	(1-3) (2-1) (2-1)
Michael Amditis	3	(2-1)
Michael Perez	2	(Ω-2)



2018 Miami Hurricanes Baseball Miscellaneous Stats for Miami (FL) (as of Apr 11, 2018) (All games)



STARTERS SUMMARY

	ĺ		Position												Batting Order								
Player	GS	р	С	1b	2b	3b	SS	lf	cf	rf	of	dh	1st	2nd	3rd	4th	5th	6th	7th	8th	9th		
Willy Escala	32				31		1							10				1	10	5	6		
Freddy Zamora	32						31					1	15		3		5	1		4	4		
Michael Burns	32							14	18				7	8		3	11	3					
Romy Gonzalez	30			2		10				9		9			11	4	4	5	3	2	1		
Isaac Quinones	23		21									2			5	1	3	7	3	2	2		
Alex Toral	21			21													3	7	2	3	6		
Michael Perez	21					9						12		3		14		1	1	2			
Raymond Gil	20			8		12											1	2	3	7	7		
Hunter Tackett	20							4		16					10	3	3	1	2	1			
Tony Jenkins	18							3	14			1	10	1					5		2		
Dylan Cloonan	13							9		2		2		10				1	1	1			
Michael Amditis	11		11														2	3	2	3	1		
Jeb Bargfeldt	8	8																					
Evan McKendry	8	8																					
Danny Reyes	7							2				5			1	6							
Gabe Rivera	5									5					2	1				2			
Andrew Cabezas	4	4																					
Greg Veliz	4	4																					
Daniel Federman	4	4																					
Michael Mediavilla	3	3																					
Tyler Paige	2				1	1															2		
Connor Allen	1			1																	1		
Chris McMahon	1	1																					

2018 Miami Hurricanes Baseball Team Game-by-Game for Miami (FL) (as of Apr 11, 2018) Batting (All games)

Date	Opponent	ab	r	h	rbi	2b	3b	hr	tb	bb	ibb	sb	cs	hbp	sac	sf	gdp	k	ро	а	е	lob	avg
Feb 16	RUTGERS	27	7	6	7	1	0	1	10	6	0	1	1	1	0	2	0	9	27	9	1	5	.222
Feb 17	RUTGERS	33	8	10	8	4	0	1	17	5	0	2	1	2	0	0	0	8	27	10	0	8	.267
Feb 18	RUTGERS	36	5	11	3	2	0	0	13	2	0	2	2	0	0	1	0	11	27	10	3	7	.281
Feb 21	MIZZOU	32	0	6	0	0	1	0	8	1	0	0	0	1	0	0	0	15	27	12	1	7	.258
Feb 23	FLORIDA	38	3	9	3	2	0	1	14	1	0	0	0	0	0	0	0	7	27	6	1	9	.253
Feb 24	FLORIDA	31	2	5	2	0	0	0	5	3	0	0	0	2	0	0	1	9	27	6	3	7	.239
Feb 25	FLORIDA	30	2	7	2	2	0	0	9	1	0	2	1	1	0	0	0	11	27	7	1	6	.238
Feb 28	at FAU	33	4	7	4	1	0	1	11	6	0	2	0	4	0	1	0	10	24	8	1	13	.235
Mar 02	MAINE	32	1	4	1	1	0	1	8	5	0	0	0	0	0	0	0	14	27	10	3	9	.223
Mar 03	MAINE	49	7	15	6	4	1	0	21	13	1	2	2	4	3	1	1	19	45	18	2	21	.235
Mar 04	MAINE	32	7	10	7	1	1	0	13	8	0	5	1	4	1	0	0	8	27	9	1	14	.241
Mar 07	at FIU	31	3	5	2	3	0	0	8	5	0	2	1	0	0	0	0	14	24	8	0	6	.235
*Mar 09	NOTRE DAME	30	3	6	2	3	0	0	9	7	0	1	0	3	0	0	0	11	27	12	1	13	.233
*Mar 10	NOTRE DAME	32	9	11	8	2	0	1	16	5	0	1	1	0	1	0	2	4	27	14	1	5	.240
*Mar 10	NOTRE DAME	34	5	6	5	1	0	0	7	7	0	4	0	1	1	1	1	12	30	11	3	9	.236
Mar 14	at UCF	32	4	7	4	1	1	0	10	4	0	1	1	0	0	0	1	10	27	11	2	5	.235
*Mar 16	at Duke	37	3	10	2	0	1	0	12	0	0	5	1	0	0	0	1	9	24	10	0	7	.237
*Mar 17	at Duke	30	1	6	1	0	0	0	6	3	0	0	1	0	0	0	2	10	24	9	2	5	.235
*Mar 18	at Duke	39	8	15	8	5	0	0	20	4	0	0	1	1	1	0	1	10	27	7	1	10	.245
Mar 21	FAU	34	9	10	9	1	0	1	14	4	0	0	1	0	1	1	0	10	27	12	5	4	.247
*Mar 23	VIRGINIA	39	3	14	3	1	0	0	15	3	0	0	1	0	2	0	3	10	33	9	1	11	.253
*Mar 24	VIRGINIA	30	1	10	1	1	1	0	13	1	0	1	1	0	0	0	0	11	27	9	1	6	.256
*Mar 25	VIRGINIA	33	8	9	7	2	2	0	15	4	0	0	1	2	1	0	0	5	27	12	0	8	.257
Mar 28	at Florida Gulf Coast	27	0	3	0	0	0	0	3	2	0	1	0	1	1	0	1	12	24	5	1	4	.252
*Mar 30	at Georgia Tech	33	1	7	1	0	0	0	7	1	0	0	0	1	0	0	1	12	24	12	0	7	.251
*Mar 31	at Georgia Tech	33	4	6	4	2	0	1	11	3	0	0	0	0	0	0	0	14	24	12	1	5	.248
*Apr 01	at Georgia Tech	31	1	6	1	0	0	1	9	2	0	0	0	0	1	0	1	9	24	6	2	6	.246
Apr 04	FAU	39	4	13	4	0	1	0	15	1	0	2	0	0	0	0	0	6	27	14	3	9	.250
*Apr 06	NORTH CAROLINA	43	4	9	3	2	1	0	13	5	1	2	2	1	1	0	0	17	36	13	1	10	.248
*Apr 07	NORTH CAROLINA	36	6	10	5	0	0	2	16	3	0	1	0	0	0	0	1	14	27	11	1	6	.249
*Apr 08	NORTH CAROLINA	21	7	7	6	3	1	0	12	5	0	1	0	2	0	1	1	5	15	8	0	7	.251
Apr 11	UCF	28	0	2	0	0	0	0	2	6	0	1	0	2	0	0	0	14	27	14	1	9	.246
Totals		1065	130	262	119	45	11	11	362	126	2	39	20	33	14	8	18	340	864	324	44	258	.246

2018 Miami Hurricanes Baseball Team Game-by-Game for Miami (FL) (as of Apr 11, 2018) Pitching (All games)

Date	Opponent	ip	h	r	er	bb	S0	2b	3b	hr	wp	bk	hbp	dp	ibb	score	w-l	SV	era
Feb 16	RUTGERS	9.0	6	1	1	4	9	0	0	0	0	0	0	1	0	7-1	1-0	0	1.00
Feb 17	RUTGERS	9.0	8	5	5	9	11	2	0	0	3	0	1	0	0	8-5	2-0	1	3.00
Feb 18	RUTGERS	9.0	6	7	4	5	11	1	1	0	1	0	0	0	0	5-7	2-1	1	3.33
Feb 21	MIZZOU	9.0	9	9	6	9	9	2	0	0	1	0	1	1	0	0-9	2-2	1	4.00
Feb 23	FLORIDA	9.0	11	7	6	3	4	2	0	2	0	0	0	1	0	3-7	2-3	1	4.40
Feb 24	FLORIDA	9.0	7	8	3	6	7	1	1	0	1	0	2	0	0	2-8	2-4	1	4.17
Feb 25	FLORIDA	9.0	3	0	0	5	13	1	0	0	1	0	0	0	0	2-0	3-4	2	3.57
Feb 28	at FAU	8.0	8	5	5	4	9	2	0	0	1	0	1	1	0	4-5	3-5	2	3.80
Mar 02	MAINE	9.0	9	6	4	4	4	0	0	0	0	0	1	1	0	1-6	3-6	2	3.83
Mar 03	MAINE	15.0	13	6	5	11	16	1	0	0	3	1	0	1	0	7-6	4-6	2	3.69
Mar 04	MAINE	9.0	8	1	1	4	12	1	1	0	0	0	2	0	0	7-1	5-6	2	3.46
Mar 07	at FIU	8.0	8	5	5	2	10	2	0	2	0	0	0	0	0	3-5	5-7	2	3.62
*Mar 09	NOTRE DAME	9.0	5	0	0	2	6	2	0	0	0	0	1	2	0	3-0	6-7	3	3.35
*Mar 10	NOTRE DAME	9.0	6	0	0	3	14	1	0	0	1	0	0	1	0	9-0	7-7	4	3.12
*Mar 10	NOTRE DAME	10.0	8	9	5	4	15	3	0	1	1	0	2	0	0	5-9	7-8	4	3.21
Mar 14	at UCF	9.0	5	3	1	3	10	0	0	1	0	0	0	0	1	4-3	8-8	5	3.08
*Mar 16	at Duke	8.0	6	4	4	2	6	3	0	0	0	0	1	0	0	3-4	8-9	5	3.15
*Mar 17	at Duke	8.0	8	4	4	1	7	1	0	2	0	0	0	0	0	1-4	8-10	5	3.22
*Mar 18	at Duke	9.0	7	2	2	2	8	1	0	1	0	0	0	1	0	8-2	9-10	5	3.16
Mar 21	FAU	9.0	13	11	4	2	8	1	0	2	1	0	1	1	0	9-11	9-11	5	3.20
*Mar 23	VIRGINIA	11.0	6	2	2	3	6	1	0	0	1	1	1	0	0	3-2	10-11	5	3.11
*Mar 24	VIRGINIA	9.0	3	0	0	3	13	0	0	0	1	0	2	0	0	1-0	11-11	6	2.97
*Mar 25	VIRGINIA	9.0	6	1	1	3	10	0	0	0	0	0	4	2	0	8-1	12-11	7	2.89
Mar 28	at Florida Gulf Coast	8.0	4	1	0	0	7	0	0	0	0	0	0	0	0	0-1	12-12	7	2.78
*Mar 30	at Georgia Tech	8.0	15	6	6	2	5	3	1	1	0	0	2	2	0	1-6	12-13	7	2.92
*Mar 31	at Georgia Tech	8.0	14	13	12	6	7	0	0	1	5	0	1	2	0	4-13	12-14	7	3.28
*Apr 01	at Georgia Tech	8.0	9	4	4	3	11	3	0	0	2	0	0	0	0	1-4	12-15	7	3.32
Apr 04	FAU	9.0	12	7	7	2	9	3	0	2	1	0	0	2	0	4-7	12-16	7	3.45
*Apr 06	NORTH CAROLINA	12.0	12	8	7	6	9	2	1	0	1	0	2	0	0	4-8	12-17	7	3.53
*Apr 07	NORTH CAROLINA	9.0	11	9	9	5	10	3	1	0	4	0	1	1	0	6-9	12-18	7	3.71
*Apr 08	NORTH CAROLINA	5.0	6	5	5	4	4	3	0	0	0	1	0	1	0	7-5	13-18	7	3.81
Apr 11	UCF	9.0	12	4	4	6	3	1	0	0	1	0	0	1	1	0-4	13-19	7	3.81
Totals		288.0	264	153	122	128	283	46	6	15	30	3	26	22	2	130-153	13-19	7	3.81