

2017 MIAMI BASEBALL GAME NOTES

Contact: Camron Ghorbi • Miami Athletic Communications • 5821 San Amaro Drive • Coral Gables, FL 33146

HurricaneSports.com • Facebook • Twitter • Instagram: @CanesBaseball

Home to Four National Championships (1982, 1985, 1999, 2001) and 44 Consecutive NCAA Postseason Appearances

RIVALRY WEEKEND INFORMATION

Date: Friday, April 21, 2017 - Sunday, April 23, 2017 Game Time: 7:00 p.m. | 7:00 p.m. | 1:00 p.m. Site: Coral Gables, Fla. / Mark Light Field (4,999)

TV: ACC Network Extra (all home games)

Student Radio: WVUM 90.5 FM | WVUM.org (all games)

Flagship Radio: 560 WQAM | WQAM.com (all three games)

Spanish Radio: Radio Actualidad 1020 y 1040 (Saturday only)

Twitter Updates: @CanesBaseball / @MiamiHurricanes

Live Stats: HurricaneSports.com **Postgame Recap:** HurricaneSports.com

Series History: Florida State leads, 149-128-4 Coral Gables: Miami leads, 66-64-3 Tallahassee: Florida State leads, 79-57-1 Neutral Site: Florida State leads, 6-5 First Meeting: March 22, 1951 - Miami won, 11-2

Last Meeting: March 28, 2016 - Miami lost, 4-5

Streak: Florida State, two wins

MIAMI 18-19, 9-9 ACC

2016: 50-14, 21-7 ACC (first place, Coastal) **Last Game:** April 19, 2017 (Coral Gables, Fla.)

8-2 win, FAU

 Head Coach:
 Jim Morris (Elon, 1973)

 DI Career:
 1,553-682-4 (36th season)

 at UM:
 1,049-438-3 (24th season)

vs. FSU: 57-54-1

Friday: JR LHP Jeb Bargfeldt (4-2, 1.69 ERA)
Saturday: JR LHP Michael Mediavilla (4-4, 4.23 ERA)
Sunday: FR RHP Greg Veliz (3-2, 2.41 ERA)

FLORIDA STATE 24-15, 9-9 ACC

2016: 41-22, 16-10 ACC (second place, Atlantic) **Last Game:** April 19, 2017 (Tallahassee, Fla.)

7-3 win, Stetson

Head Coach: Mike Martin (Florida State, 1966)
DI Career: 1,922-686-4 (38th season)
1,922-686-4 (38th season)

Twitter: @FSUBaseball

Friday: JR RHP Jesse Lepore (1-4, 5.27 ERA)
Saturday: JR LHP Jeb Bargfeldt (3-2, 1.88 ERA)
Sunday: JR LHP Michael Mediavilla (3-4, 4.62 ERA)





GAMES 38-40

CORAL GABLES, Fla. (Alex Rodriguez Park at Mark Light Field)



MIAMI HURRICANES (18-19, 9-9 ACC)

Head Coach: Jim Morris (Elon. 1973)

Career Division I Record: 1,553-682-4 (36th season) | Record at Miami: 1,049-438-3 (24th season)



FLORIDA STATE SEMINOLES (24-15, 9-9 ACC)


Head Coach: Mike Martin (Florida State, 1966)

Career Division I Record: 1,922-686-4 (38th season) | **Record at FSU:** 1,922-686-4 (38th season)


RIVALRY WEEKEND STORY LINES & NEWS

- The Miami Hurricanes host rival Florida State for a weekend series beginning Friday, April 21 at Mark Light Field.
- The Canes trail the all-time series with the Seminoles 149-128-4, but won the regular season series between the two last season (May 19-21) in Tallahassee. They split four games in 2016, with Florida St. winning an ACC Championship matchup.
- Junior lefthander **Jeb Bargfeldt** (4-2, 1.69 ERA) will start for Miami opposite Florida State's **Cole Sands** (5-2, 4.60 ERA).
- Sophomore Romy Gonzalez leads Miami with 10 multi-hit games, eight multi-RBI games, six home runs and 24 RBI.
- Senior Randy Batista has reached base in 16 straight games entering Friday's series opener vs. FSU, a career-long streak
- Head coach Jim Morris has the fifth-most wins in Division I history (1,553), the third-most wins among active coaches, a
 .695 winning percentage (sixth among active coaches), and 188 more wins than the next active coach Mike Fox of UNC.
- The Hurricanes had four different players earn Preseason All-America recognition; Michael Mediavilla, Jesse Lepore and Johnny Ruiz were recognized by Collegiate Baseball Newspaper while Carl Chester was honored by Baseball America.
- The Hurricanes made their 25th trip to the College World Series in 2016, finishing with a 50-14 record and a 21-9 mark in ACC play. Miami was the No. 3 national seed for the postseason, and won the 2016 ACC Regular Season Championship.
- The Canes had seven players selected in the 2016 MLB Draft, including Chicago White Sox' first-round pick Zack Collins.


PROJECTED STARTERS



Game 1: LHP **Jeb Bargfeldt** 4-2, 1.69 ERA



Game 2: LHP **Michael Mediavilla** 4-4, 4.23 ERA



Game 3: RHP **Greg Veliz** 3-2, 2.41 ERA

	POTENTIAL STARTING LINEUP										
Pos.	#	Player	AVG	AB	R	Н	2B	3B	HR	RBI	SB-SBA
С	40	Joe Gomez	.155	84	12	13	1	0	2	7	0-0
1B	17	Christopher Barr	.160	81	14	13	5	0	0	9	0-0
2B	10	Romy Gonzalez	.261	138	25	36	8	1	6	24	10-11
SS	2	Randy Batista	.254	63	13	16	3	0	0	10	0-1
3B	16	Edgar Michelange	li .187	107	16	20	1	0	3	13	2-3
LF	51	James Davison	.242	99	14	24	2	1	0	9	8-11
CF	9	Carl Chester	.273	139	21	38	6	0	3	22	8-12
RF	44	Michael Burns	.234	107	10	25	2	1	1	18	3-7
DH	4	Johnny Ruiz	.210	105	16	22	5	1	2	11	2-3



2017 SCHEDULE (18-19, 9-9 ACC) DATE OPPONENT TIME / RESULT DAY Feb. 13 Saturday FanFest & Alumni Game** W. 9-2 Feb. 17 Friday **RUTGERS** W, 3-0 Feb. 18 Saturday RUTGERS W, 8-4 Feb. 19 Sunday **RUTGERS%** L, 6-17 Feb. 22 Wednesday at FIU postponed Feb. 24 at #2 Florida Friday 1.0-1 Feb. 25 Saturday at #2 Florida L, 0-2 Feb. 26 Sunday at #2 Florida L. 2-6 March 1 Wednesday at FAU W, 5-2 March 3 DARTMOUTH **Friday** L, 0-1 March 4 Saturday DARTMOUTH W. 3-2 March 5 Sunday **DARTMOUTH%** L, 0-5 March 7 Tuesday FILL L, 1-12 at FIU March 8 Wednesday L, 2-3 March 10 Friday **#23 GEORGIA TECH*** W, 10-8 March 11 **#23 GEORGIA TECH*** Saturday L. 5-7 (11) March 12 **#23 GEORGIA TECH*%** Sunday W. 17-7 March 14 Tuesday MAINE W, 4-3 March 15 Wednesday MAINE W. 7-2 March 17 at NC State* L, 3-5 Friday at NC State* March 18 Saturday L. 2-5 March 19 at NC State* W, 7-5 Sunday March 22 Wednesday FAU W, 7-5 at #8 North Carolina 1.2-7 March 24 Friday March 25 Saturday at #8 North Carolina* L, 3-6 March 26 Sunday at #8 North Carolina* W, 6-2 March 29 Wednesday at #12 FGCU L. 0-3 March 31 **WAKE FOREST*** Friday L, 1-2 April 1 Saturday **WAKE FOREST*%** W. 5-0 April 2 Sunday **WAKE FOREST*%** L. 0-9 April 5 Wednesday ST. THOMAS (FL) W, 14-2 April 8 Saturday **DUKE*** W, 9-7 April 9 Sunday **DUKE*%** W, 7-0 April 10 **DUKE*** L, 2-5 (10) Monday April 12 Wednesday **FGCU** L, 4-5 April 14 Friday at Pittsburgh* (Game 1) L, 3-10 April 14 at Pittsburgh* (Game 2) W 1-0 Friday at Pittsburgh* April 15 W. 5-3 Saturday April 19 FAU W, 8-2 Wednesday April 21 FLORIDA STATE*% 7:00 p.m. Friday April 22 Saturday FLORIDA STATE*% 7:00 p.m. Sunday April 23 FLORIDA STATE*% 1:00 p.m. April 26 Wednesday FIU 6:00 p.m. April 28 Friday at Boston College* 2:30 p.m. 1:30 p.m. April 29 Saturday at Boston College* April 30 Sunday at Boston College* 1:00 p.m. May 5 Friday **BETHUNE-COOKMAN%** 7:00 p.m. May 6 Saturday **BETHUNE-COOKMAN%** 7:00 p.m. 1:00 p.m. May 7 Sunday **BETHUNE-COOKMAN%** May 10 Wednesday UCF 7:00 p.m. May 12 at Virginia* 6:00 p.m. Friday May 13 Saturday at Virginia* 4:00 p.m. May 14 Sunday at Virginia* 1:00 p.m. May 16 Tuesday **FGCU** 7:00 p.m. **VIRGINIA TECH*%** 7:00 p.m. May 18 Thursday May 19 **Friday VIRGINIA TECH*%** 7:00 p.m. May 20 Saturday **VIRGINIA TECH*%** 1:00 p.m.

May 23-28 Tues.-Sun. 2017 ACC Championship (Louisville, Ky.)

Home games in CAPS, played at Mark Light Field in Coral Gables, Fla.

indicates Atlantic Coast Conference game

% indicates game will be carried on 560 WQAM \mid all games carried on WVUM 90.5 FM

CanesBaseball MiamiHurricanes



UNIVERSITY INFORMATION

Location	Coral Gables, Fla.
Enrollment	15,629
Founded	1925
Nickname	Hurricanes
Colors	Orange (PMS 1665), Green (PMS 3435) and White
President	Dr. Julio Frenk
Athletics Director	Blake James
Conference	Atlantic Coast Conference
Stadium / Capacity	Alex Rodriguez Park at Mark Light Field / 4,999
Ticket Office Phone	305-284-2263

BASEBALL COACHING / SUPPORT STAFF

Head Coach	Jim Morris
Record at Miami / Seasons	1,049-438-3 (.710) / 23
Career Division I Record / Seasons	1,553-682-4 (.697) / 35
Career Coaching Record / Seasons	1,684-721-4 (.702) / 39

Associate Head Coach / Recruiting Coor. / Hitting Gino DiMare (Miami, 1998)

Assistant Coach / Pitching J.D. Arteaga (Miami, 2002)

Assistant Coach / Catchers Norberto Lopez (Nova Southeastern, 1999)

Strength & Conditioning Coach
Athletic Trainer

Brian Gabriel (Incarnate Word, 1996)
H.R. Powell (Montclair State, 2013)

Director of Baseball Operations / Camps Robert "G.M." McDaniel (FIU, 2003)

PROGRAM HISTORY

First Year of Baseball	1940
All-Time Program Record	2,523-1,023-18 (.710)
College World Series Appearances / Last	25 / 2016
College World Series Record	48-42 (.533)
NCAA Regional Appearances/ Last	45 / 2016
NCAA Regional Record	125-44 (.740)
NCAA Super Regional Appearances / Last	12 / 2016
NCAA Super Regional Record	18-11 (.621)
Last Postseason Opponent	UC Santa Barbara / 2016
	College World Series (Omaha, Neb.)
Result	Lost 3-5

POSTSEASON HISTORY

National Championships: 4 (1982, 1985, 1999, 2001)

College World Series Appearances: 25 (1974, 1978, 1979, 1980, 1981, 1982, 1984, 1985, 1986, 1988, 1989, 1992, 1994, 1995, 1996, 1997, 1998, 1999, 2001, 2003, 2004, 2006, 2008, 2015, 2016)

Super Regional Appearances: 12 (1999, 2000, 2001, 2002, 2003, 2004, 2005, 2006, 2008, 2010, 2015, 2016)

Super Regional Titles: 8 (1999, 2001, 2003, 2004, 2006, 2008, 2015, 2016)

NCAA Regional Appearances: 45 (1971, 1973, 1974, 1975, 1976, 1977, 1978, 1979, 1980, 1981, 1982, 1983, 1984, 1985, 1986, 1987, 1988, 1989, 1990, 1991, 1992, 1993, 1994, 1995, 1996, 1997, 1998, 1999, 2000, 2001, 2002, 2003, 2004, 2005, 2006, 2007, 2008, 2009, 2010, 2011, 2012, 2013, 2014, 2015, 2016)

NCAA Regional Titles: 29 (1974, 1978, 1979, 1980, 1981, 1982, 1984, 1985, 1986, 1988, 1989, 1992, 1994, 1995, 1996, 1997, 1998, 1999, 2001, 2002, 2003, 2004, 2005, 2006, 2008, 2010, 2015, 2016)

2017 UNIVERSITY OF MIAMI BASEBALL ROSTER

No.	Name	B/T	POS.	HT.	WT.	Year	Hometown / High School / Previous School
0	Gregory Veliz	L/R	RHP / INF	6-2	205	Fr.	Key West, Fla. (North Broward Prep)
2	Randy Batista	S/R	INF	5-11	195	Sr.	Kissimmee, Fla. (Indian River) (Gateway)
4	Johnny Ruiz	L/R	INF	5-11	195	Sr.	Coral Gables, Fla. (Westminster Christian)
7	Brandon Gali	R/R	INF	5-11	170	Jr.	Louisville, Ky. (Polk State) (Eastern)
9	Carl Chester	R/R	OF	6-0	205	Jr.	Longwood, Fla. (Lake Brantley)
10	Romy Gonzalez	R/R	3B	6-2	200	So.	Miami, Fla. (American Senior)
14	Mason Studstill	R/R	RHP	6-2	205	Fr.	Titusville, Fla. (Rockledge Senior)
16	Edgar Michelangeli	R/R	INF	6-1	210	RSr.	Miami, Fla. (Florida Christian)
17	Christopher Barr	L/L	1B	6-1	200	RSr.	Royal Palm Beach, Fla. (Royal Palm Beach)
18	Michael Mediavilla	R/L	LHP	6-5	225	Jr.	Hialeah, Fla. (Mater Academy)
19	Jeb Bargfeldt	L/L	LHP	6-0	175	Jr.	Owasso, Okla. (Cisco College) (Wichita St.) (Owasso)
21	Hunter Tackett	R/R	OF	6-3	186	Jr.	Knoxville, Tenn. (NW Fla. St.) (Auburn) (Anderson County)
22	Albert Maury, Jr.	R/R	RHP	6-2	205	Fr.	Miami, Fla. (Belen Jesuit)
24	Michael Amditis	R/R	C	5-11	190	Fr.	Boca Raton, Fla. (Boca Raton Community)
27	Daniel Epstein	L/L	LHP	6-0	175	RSo.	Weston, Fla. (University School)
28	Alex Sanchez	R/R	С	5-9	198	RSo.	Harlem, N.Y. (Galveston) (MCSM)
30	Michael Perez	R/R	RHP	6-1	210	RJr.	Miami, Fla. (Miami Dade College) (FIU) (Killian)
31	Barry Buchowski	R/R	OF	6-3	230	Sr.	Moorestown, N.J. (Indian River) (St. Augustine Prep)
32	Evan McKendry	R/R	RHP	6-3	210	Fr.	Pembroke Pines, Fla. (North Broward Prep)
34	Daniel Rivero	R/R	RHP	6-3	200	Fr.	Davie, Fla. (Pembroke Pines Charter)
35	Andrew Cabezas	R/R	RHP	6-0	180	So.	Miami Gardens, Fla. (Coral Gables Senior)
37	Keven Pimentel	R/R	RHP	6-3	225	So.	Huntington Station, N.Y. (Montverde Academy)
39	Cooper Hammond	R/R	RHP	6-3	205	RJr.	Venice, Fla. (Venice Senior)
40	Joe Gomez	S/R	С	6-0	190	Sr.	Wellington, Fla. (Indian River) (King Academy)
43	Nico Baldor	L/R	OF	6-1	190	Fr.	Tampa, Fla. (Jesuit)
44	Michael Burns	R/R	OF	5-9	180	RJr.	Littleton, Colo. (Cisco College) (Wichita St.) (Columbine)
45	Ryan Guerra	R/R	RHP	6-1	220	Sr.	Miami, Fla. (Broward) (Christopher Columbus)
47	Enrique Sosa	R/R	RHP	5-10	180	RSr.	Panama City, Panama (Academia Interamericana)
51	James Davison	L/R	OF	5-7	150	Jr.	Dolton, III. (Howard College) (Morgan Park)
52	Frankie Bartow	R/R	RHP	6-3	200	So.	Miami, Fla. (TERRA)
53	Anthony Masiello	L/L	LHP	6-2	180	Fr.	Parkland, Fla. (North Broward Prep)
55	Jesse Lepore	R/R	RHP	6-4	215	Jr.	Beverly Hills, Fla. (Trinity Catholic)

Head Coach: Jim Morris, Elon (1973), 24th season

Assistant Coaches: Gino DiMare, Miami (1998), 18th season

J.D. Arteaga, Miami (2002), 15th season

Norberto Lopez, Nova Southeastern (1999), second season

Student Coach: Blake Tekotte, Miami

Strength & Conditioning Coach: Brian Gabriel, Incarnate Word (1996), fourth season **Director of Baseball Operations & Camps:** Robert McDaniel, FIU (2003), 15th season

Athletic Trainer: H.R. Powell, Montclair State (2013), second season **Communications**: Camron Ghorbi, Miami (2011), sixth season

PRONUNCIATION GUIDE

Michael Amditis am-DEE-tiss J.D. Arteaga are-tee-AH-gah Jeb Bargfeldt barg-feld Barry **Buchowski** buh-KOW-skee Frankie **Bartow** bar-TOE Andrew Cabezas kuh-BAY-suss Gino **DiMare** duh-MAWR-ee Brandon Gali GAL-ee Jesse Lepore leh-POR-ee Anthony Masiello mawh-see-EHL-oh Michael Mediavilla med-EE-uh-VEE-uh Edgar Michelangeli my-cuh-LANJ-uh-lee Keven **Pimentel** PIM-in-tell

Gregory **Veliz**







vuh-LEEZ

JIM MORRIS

HEAD COACH

THE HURRICANES SKIPPER

1999 & 2001 National Coach of the Year (Collegiate Baseball) 1999 & 2001 National Coach of the year (ABCA) 1994 Coach of the Year (*Baseball America*) 2008 ACC Coach of the Year

It doesn't matter if his roster is full of rookies or veterans. University of Miami head coach Jim Morris continues to produce some of college baseball's most consistent and dominant teams entering his 24th season in Coral Gables. With a talented staff around him, Morris' Hurricanes are continually the class of collegiate baseball, having won national titles in 1999 and 2001 and the ACC Baseball Regular Season Championship in 2008, 2014 and 2016.

In his 23-season tenure at Miami, no program has qualified for the College World Series as much as Morris and his Hurricanes. Miami, which has qualified for the NCAA Tournament a college baseball-record 44 consecutive years, has made it to Omaha in 13 of Morris' 23 seasons in Coral Gables - including most recently in 2016, when Miami was awarded the No. 3 national seed for the NCAA postseason.

Morris set an NCAA record for guiding a program to the CWS in each of his first six years at UM. In addition, Morris has won 17 of 23 NCAA Regional appearances at UM, including a record 13 straight to start his tenure in Coral Gables. His teams have qualified for NCAA Regionals for the last 32 years - all 23 at Miami and his final nine at Georgia Tech.

A three-time national coach of the year and 2008 Atlantic Coast Conference Coach of the Year, Morris has directed the Hurricanes to a 1,049-438-3 (.707) mark since arriving in 1994. Including his 12 seasons at Georgia Tech (1982-93), Morris has forged a 1,553-682-4 (.695) Division I record in 35 years as a head coach. Overall, Morris has been the head coach at the collegiate level for 39 seasons, spending the first four at DeKalb (Ga.) C.C. from 1976-79, and has recorded a 1,684-721-4 (.701) mark.

In addition to carrying on Miami's great baseball reputation in the last 23 years, Morris personally led the charge in the construction of Alex Rodriguez Park, and logged hundreds of hours raising funds for the stadium's renovation prior to its reopening in 2009.

Morris reached two coaching milestones in 2016, as he led the program to its 25th College World Series appearance in history, its third straight ACC Coastal Division title and the program's second ACC Regular Season Championship in a three-year span.

Morris became just the sixth coach in the history of Division I baseball to reach the 1,500-win plateau when Miami topped Louisville 8-4 in dramatic fashion on March 18, 2016. Eight days later, Miami topped Clemson 5-4 in 11 innings - also in walk-off fashion to send Morris to his 1,000th win at the helm of the Hurricanes.

Under his direction, the Hurricanes set the program record for fielding percentage with a sparkling .983 mark in 2016, a figure that ranked best nationwide. Seven Hurricanes were selected in the 2016 Major League Baseball First-Year Player Draft, including the program's first first-round selection since 2010 in catcher Zack Collins (No. 10, Chicago White Sox). Morris also helped guide two Hurricanes to a pair of major awards: Collins became the first Hurricane to win the Johnny Bench Award as the nation's top collegiate catcher in 2016, while Bryan Garcia set the program saves record and became the first Hurricane to win the NCBWA Stopper of the Year Award.

Morris entered 2015 as among the winningest active coaches in Division I baseball with 1,435 wins. He wasted little time in moving up the record books, moving into sole



possession of eighth place in all-time wins (1,439) on Feb. 15 with a 25-4 win over Rutgers and then seventh place with a 9-5 win over Louisville on March 7 (1,445).

Miami captured the 2014 ACC Regular Season Championship under his watch, recording 24 wins in conference play for the first time in program history.

Morris reached two coaching milestones in the first half of the 2014 season. He became just the eighth Division I coach to reach 1,400 wins in a 5-2 win over Boston College on March 8, and won his 900th game at Miami in a 7-1 upset of No. 3 Virginia on March 22.

Among the players Morris coached at Miami that have gone on to play in the Major Leagues are Peter O'Brien (Kansas City), Chris Hermann (Arizona), Yasmani Grandal (Los Angeles Dodgers), Jemile Weeks (Boston), Danny Valencia (Oakland), Jon Jay (Chicago), Yonder Alonso (Oakland), Ryan Braun (Milwaukee), Ryan Jackson (St. Louis), Pat Burrell (Philadelphia), Alex Cora (New York Mets), Bobby Hill (San Diego), Aubrey Huff (Detroit), Chris Perez (Cleveland), Cesar Carrillo (San Diego), Brian Barton (St. Louis), Gaby Sanchez (Florida), Charlton Jimerson (Houston), Jay Tessmer (New York Yankees), Danny Graves (Cincinnati) and Jason Michaels (Houston), among many others. From his days at Georgia Tech include Nomar Garciaparra (Los Angeles), Jay Payton (Oakland) and Jason Varitek (Boston).

Morris has also enjoyed success on the international scene. From 1989-90. Morris served as head coach of the USA Baseball team that won a Silver Medal in the 1989 Presidential Cup (Taiwan), Bronze Medal at the Goodwill Games and the 1990 International Baseball Association (IBA) World All-Star Game in Atlanta.

FAMILY MAN

Coach Morris and his wife Nhan live in Miami with their five-year old son. James W. Morris IV (Will).







RIVALRY WEEKEND NEWS & NOTES

MIAMI HOSTS FLORIDA STATE AT THE LIGHT

- The Miami Hurricanes host Florida State in the **annual rivalry** series from Friday, April 21 - Sunday, April 23 at Mark Light Field.
- Though UM trails the all-time series 149-128-4, the Canes won **the regular season series** between the two teams at Dick Howser Stadium in 2016 to clinch the **ACC Regular Season Championship**.
- The Hurricanes and Seminoles split four games in 2016, with Miami winning two of three in Tallahassee, Fla,. and FSU emerging victorious in an ACC Championship 'pool play' game in Durham, N.C.
- For the first time this year, Miami is set for a weekend rotation of LHP Jeb Bargfeldt, LHP Michael Mediavilla and RHP Greg Veliz.

WEEKEND REWIND: UM WINS SERIES AT PITT

- The Hurricanes won their **second straight series** last weekend at Charles L. Cost Field, taking **two of three games** against host **Pittsburgh** in an ACC Coastal Division matchup.
- Due to a forecast of inclement weather, Miami played a **doubleheader** Friday and the series finale Saturday. The Hurricanes dropped Game 1 (3-10) but **won Game 2** (1-0) and **Game 3** (5-3).
- Redshirt senior **Edgar Michelangeli** led the offense with a 5-hit, two-home run, four-RBI weekend in the Steel City. He batted .417 and scored three runs to lead the Hurricanes over three games.
- Miami received strong starts on the hill from **Jeb Bargfeldt** (5.0 shutout innings) and **Michael Mediavilla** (5.2 innings, one run) on short rest, while **Frankie Bartow** earned back-to-back saves vs. Pitt.

HEATING UP: BATISTA, CABEZAS IMPRESSING

- Senior **Randy Batista** has been among Miami's top offensive performers of late, and has reached base in his last 16 games. Over that stretch, he is batting a **team-best .313** with a .476 on-base.
- Miami lefthander **Jeb Bargfeldt** has been the most consistent weekend starter for the Hurricanes. In six ACC starts, Bargfeldt is 3-1 with a 1.19 ERA. He is holding ACC opponents to a .184 average.
- Sophomore **Andrew Cabezas** has been among Miami's top performers out of the bullpen this season. In the last 10 games, he has made five appearances and totaled 11 strikeouts compared to three walks in 7.2 combined innings with a 1.17 ERA.
- Freshman Greg Veliz' .152 average against is lowest of any pitcher in the ACC, and his 2.41 ERA is eighth-best conference-wide.

LOOKING FOR A FOUR-PEAT

- Miami won its third straight ACC Coastal Division title in 2016, posting a **21-7 record in ACC play** to earn the division crown.
- The Hurricanes have won **67 ACC games in the prior three** seasons - the most wins in a three-year stretch by any program since ACC expanded to a 30-game conference schedule in 2005.
- Miami has won the ACC Regular Season Championship three times, most recently in 2016 when the Canes finished 21-7; UM won the ACC regular season crown & ACC Tournament in 2008.
- The Hurricanes have won four ACC Coastal Division titles (2008. 2014, 2015, 2016) in history and **one ACC Championship** (2008).
- Since the beginning of the **2014** season. Miami has won **27 of its** past 36 ACC series. The Hurricanes went 8-2 in ACC series in 2014, 7-3 in 2015, 9-1 in 2016 and are 3-3 in 2017.

SERIES RESULTS: LAST 10

Miami / Florida St. (Canes trail, 4-6)

2016	5/28%	Durham, N.C.	L	4-5
2016	5/21 (2)	Tallahassee, Fla.	L	2-3 (10)
2016	5/21 (1)	Tallahassee, Fla.	W	8-5
2016	5/19	Tallahassee, Fla.	W	4-2
2015	4/26	Coral Gables, Fla.	W	12-0
2015	4/25	Coral Gables, Fla.	L	5-15
2015	4/24	Coral Gables, Fla.	L	7-8 (17)
2014	3/2	Tallahassee, Fla.	L	6-13
2014	3/1	Tallahassee, Fla.	L	2-10
2014	2/28	Tallahassee, Fla.	W	3-1

TEAM COMPARISON

ı			
	MIAMI		FLORIDA ST.
	.214	AVG	.265
	17	HR	40
	162	RUNS	287
	.332	OBP	.394
	3.83	ERA	3.94
	289	K	366
	.237	B/AVG	.245
ı			

UM IN THE POLLS: PRESEASON

- Collegiate Baseball: #8
- USA Today Coaches Poll: #17
- D1Baseball.com: #21

LAST 5 OPENING DAY STARTERS

2017	Jesse Lepore vs. Rutgers (W)
2016	Thomas Woodrey vs. Rutgers (W) Andrew Suarez vs. Rutgers (ND) Chris Diaz vs. Maine (W)
2015	Andrew Suarez vs. Rutgers (ND)
2014	Chris Diaz vs. Maine (W)
2013	Chris Diaz vs. Rutgers (ND)

WINNINGEST ACTIVE COACHES (4/20)

- 1) Mike Martin (Florida State) 1,922
- 2) Mark Marguess (Stanford) 1,605
- 3) **JIM MORRIS (Miami) 1,553**
- 4) Mike Fox (North Carolina) 1,365
- 5) Paul Mainieri (LSU) 1,350
- 6) John Anderson (Minnesota) 1,230
- 7) Keith Guttin (Missouri St.) 1,200
- 8) Danny Hall (Georgia Tech) 1,187
- 9) Wayne Graham (Rice) 1,127
- 10) Mike Gillespie (UC Irvine) 1,115

USA TODAY: APRIL 17 POLL

- Oregon State
- 2) Louisville
- 3) North Carolina*
- 4) Clemson
- 5) Texas Tech
- 6) Texas Christian
- 7) Arizona
- 8) LSU
- 9) Cal State Fullerton
- 10) Florida*
- 11) Virginia*
- 12) Auburn
- 13) Kentucky
- 14) Arkansas
- 15) Michigan
- 16) Mississippi State
- 17) Wake Forest*
- 18) South Carolina
- 19) Long Beach State
- 20) St. John's
- 21) Southern Mississippi
- 22) Oklahoma
- 23) Houston
- 24) San Diego
- 25) West Virginia

ACC PRESEASON POLL

Atlantic Division

- 1) Florida State (10) 93
- 2) Louisville (2) 79
- 3) Clemson (1) 66
- 4) NC State (1) 64
- 5) Wake Forest 38
- T-6) Boston College 26
- T-6) Notre Dame 26

Coastal Division

- 1) North Carolina (6) 86
 - 2) Virginia (4) 84
 - 3) MIAMI (3) 77
- 4) Georgia Tech (1) 59
 - 5) Duke 40
 - 6) Virginia Tech 26
 - 7) Pittsburgh 20

Overall Champion:

Florida State (10)

Tie - four teams (1)







^{*} indicates 2017 opponent

RIVALRY WEEKEND NEWS & NOTES

SHUT IT DOWN

• In his first season serving as closer, sophomore **Frankie Bartow** ranks **fourth** in the ACC with **eight saves**, including two vs. Pitt.

ROMY POWERING OFFENSE

• Sophomore infielder **Romy Gonzalez** leads Miami in **doubles** (8). home runs (6), RBI (24), slugging percentage (.464) and steals (10)

BARGFELDT SHINING IN YEAR 1 AT MIAMI

- Junior **Jeb Bargfeldt** has been among Miami's top performers this season in his first year as a Hurricane. He transferred to UM after spending 2015 at Wichita State and 2016 at Cisco College (TX).
- Bargfeldt has a **team-best 1.69 ERA** and has made nine starts, all as a member of the weekend rotation. He is holding opponents to a .199 average, allowing just nine earned runs in 48.0 innings, and has **not allowed a run** in the last **18.1 innings** (4th, March 25 at UNC).
- Bargfeldt has been particularly impressive in ACC play; he has compiled a 1.19 ERA and a 3-1 record in six conference starts, surrendering just four earned runs in 30.1 innings.
- The Owasso, Okla., native, whose father is the head softball coach at Tulsa, has the **third-lowest ERA in the ACC** (1.69) and the **lowest ERA** in conference play (1.19).

MIAMI IS #MLBU

• No school in the ACC has had more players drafted than Miami, which has seen 280 players picked into the professional ranks including seven in 2016. Since the 1990 season, Miami has produced **179 draft picks** - 25 more than the next-highest total (154, Clemson).

ONE OF THE GAME'S TOP SKIPPERS

- Jim Morris' 1,553 wins at the Division I level are fifth-most in the history of college baseball and **third-most** among active skippers.
- Morris reached two major milestones in 2016 he became the **fifth coach** to reach **1,500** wins on March 18 against Louisville and won his 1,000th game at Miami on March 26 vs. Clemson.

WELCOME TO THE LIGHT!

- Miami has made College World Series trips in back-to-back seasons (2015 and 2016) thanks in large part to its dominant play inside the confines of Alex Rodriguez Park at Mark Light Field.
- Since the start of the 2015 season, Miami is a whopping 82-17 in its last 99 home games. Miami finished 36-5 at home in 2015 and **34-6** at home in 2016. The Hurricanes went **13-2 in ACC play** at The Light in 2015 and **12-3 at home in ACC** play in 2016.

OFFENSE SPARKS SERIES WIN VS. JACKETS

- Miami had 37 hits against the Yellow Jackets in its first ACC series win. The Hurricanes totaled 23 walks, reached base at a .486 clip as a team, and slugged .532 to win their third straight series against Georgia Tech dating to 2015.
- Miami's 37 hits agains Georgia Tech were more than its combined total in the **previous seven games** (36). UM had double-digit hit totals in each game - 10 in Game 1, 12 in Game 2 and 15 in Game 3.

2016 TEAM LEADERS: RETURNERS

OFFENSE

PITCHING

Average: J. Ruiz (.342) **ERA**: J. Lepore (2.20) **Games Played**: J. Ruiz / C. Chester (64) **Wins**: M. Mediavilla (11) **Games Started**: J. Ruiz / C. Chester (64) **Losses**: M. Mediavilla (2) At Bats: C. Chester (253) **Appearances**: F. Bartow (43) Runs: C. Chester (56) Starts: M. Mediavilla (18) Hits: C. Chester (85) Complete Games: N/A (0) **Doubles**: J. Ruiz (17) Saves: K. Pimentel (2) **Triples**: J. Ruiz / C. Barr (3) Innings: M. Mediavilla (103.1) **Home Runs:** E. Michelangeli (5) Hits Allowed: M. Mediavilla (88) Runs Batted In: J. Ruiz (57) Runs Allowed: M. Mediavilla (42) Total Bases: J. Ruiz (115) Earned Runs Allowed: M. Mediavilla (39) SLG Percent: J. Ruiz (.491)

On Base Percentage: J. Ruiz (.431) Stolen Bases: C. Chester (16)

Walks: J. Ruiz (38)

Walks: M. Mediavilla (43) Strikeouts: M. Mediavilla (85) Wild Pitches: A. Cabezas (5)

B/AVG: J. Lepore (.221)

THE LAST TIME A HURRICANE...

Led Off Game with HR.... **Back-to-Back Games with Leadoff HR...** Charlton Jimerson (6/09/2001, 6/11/2001) Had Six Hits in a Game... Five Hits... Two Hits in One Inning...

Hit Three HR's in a Game...

Two HR's...

Hit Two HR's in One Inning...

Hit Pinch Hit HR... Hit Inside the Park HR... Hit Grand Slam... Hit for the Cycle...

Mark Sobolewski (3/18/2008 vs. Cornell) George Iskenderian (6/12/2015 vs. FAU) Zack Collins (3/6/2016 vs. Manhattan) David Thompson (5/15/2015 vs. Georgia Tech) Romy Gonzalez (2/26/2017 vs. Florida) Kevin Brown (3/16/1999 vs. Ohio State) Johnny Ruiz (4/8/2017 vs. Duke) Paco Figueroa (5/8/2005 vs. Jacksonville) Michael Burns (3/12/2017 vs. Georgia Tech) Gaby Sanchez (5/2/2003 vs. Pace)

Carl Chester (3/21/2015 vs. Wake Forest)

Recorded 10 RBI in One Game... Kevin Brown (5/27/2001 vs. Stetson) Nine RBI... David Thompson (5/15/2015 vs. Georgia Tech) Eight RBI... Danny Valencia (4/9/2005 vs. Virginia) Seven RBI... Michael Burns (3/12/2017 vs. Georgia Tech) Six RBI... Jacob Heyward (5/16/2015 vs. Georgia Tech)

Threw Complete Game Shutout... Thomas Woodrey (5/14/2015 vs. Georgia Tech) Recorded Back-to-Back CG's... David Gil (5/12/2000, 5/27/2000) Recorded CG 1-Hit S/O... Thomas Woodrey (5/14/2015 vs. Georgia Tech) Recorded a Perfect Game... Javi Salas (3/4/2014 vs. Villanova) Recorded a No-Hitter (non-PG)... Alex Fernandez (3/18/1989 vs. Maine)

Struck Out 10 Batters... Jeb Bargfeldt (4/1/2017 vs. Wake Forest) Recorded Three-Pitch Inning... Chris Hernandez (6/2/2010 vs. Florida) Recorded Three Pickoffs in a Game... Brian Walker (3/16/2001 vs. East Carolina)







RIVALRY WEEKEND NEWS AND NOTES

HIGH EXPECTATIONS

• UM was ranked in the **top 25 in three preseason polls**: **#8** by Collegiate Baseball, **#17** in the Coaches Poll and **#21** from D1Baseball.

DESTINATION: OMAHA

- Miami made its second straight trip to the **College World Series** in **2016**. marking the program's 25th all-time trip to Omaha. Neb.
- Miami's 25 College World Series trips are the second-most of any program in the country. The Hurricanes have won 48 games in the College World Series, the fourth-most of any program; Miami's four national championships rank fifth-most.
- Since the NCAA began award national seeds prior to 1999, Miami has been **among the top eight seven seasons: 1999** (#1), **2001** (#2), **2003** (#8), **2004** (#3), **2008** (#1), **2015** (#5) and **2016** (#3).

FOUR TO WATCH

- Four Hurricanes picked up 2017 Preseason All-America honors: junior outfielder **Carl Chester**. junior righthander **Jesse Lepore**, junior lefthander **Michael Mediavilla** and senior infielder **Johnny Ruiz**.
- Chester, a *Baseball America* Preseason All-America third-team selection, was among 55 players named to the initial watch list for the **2017 Golden Spikes Award** by USA Baseball on Feb. 15.
- Sophomore reliever **Frankie Bartow**, who was recognized as a Louisville Slugger Freshman All America last season, was named to the watch list for the **2017 Stopper of the Year Award** by NCBWA; former closer Bryan Garcia won the prestigious award in 2016.
- UM had three All-Americans in 2016: **Zack Collins** (several publications), **Garcia** (NCBWA) & **Mediavilla** (ABCA/Rawlings).

DEATH. TAXES & THE NCAA POSTSEASON

- The Miami Hurricanes extended their own college baseball record with a **44th consecutive trip to the NCAA postseason** in 2016. Miami has made the postseason each year since 1973.
- The Hurricanes' 44 straight trips to the NCAA postseason are the **longest active postseason streak of any Division I program** in any sport nationwide.
- Miami's **25 College World Series trips** are the second-most of any program all-time, trailing only Texas.
- Jim Morris has led teams to the NCAA postseason in **32 straight** years all **23 years at Miami** & final nine years at Georgia Tech.
- Miami is the **only school in the state of Florida** to have won a **national championship**; UM won titles in **1982**, **1985**, **1999** & **2001**.

adidas RELEASES HERITAGE COLLECTION

- To gear up for the 2017 season, adidas Baseball partnered with Arizona State, Louisville, Miami, Mississippi State, Nebraska, N.C. State and Texas A&M to create the **adidas Baseball Heritage Collection**.
- Working with each school, adidas designers dove into the **archives, vaults** and **libraries** to research logos, word marks, styling and materials to create the retro looks.
- Retro Jersey dates for Miami's jersey: **1970s and '80s era Miami teams**. The jersey features iconic old English blocking with a classic fit and design lines along with modern moisture wicking materials. The cap features an old English gray "M" logo to complete the look.

MORRIS ERA: YEAR-BY-YEAR

2017		18-19
2016	College World Series	50-14
2015	College World Series	50-17
2014	NCAA Regional	44-19
2013	NCAA Regional	37-25
2012	NCAA Regional	36-23
2011	NCAA Regional	38-23
2010	NCAA Super Regional	43-20
2009	NCAA Regional	38-22
2008	College World Series	53-11
2007	NCAA Regional	37-24
2006	College World Series	42-24
2005	NCAA Super Regional	41-19-1
2004	College World Series	50-13
2003	College World Series	45-17-1
2002	NCAA Super Regional	34-29
2001	National Champions	53-12
2000	NCAA Super Regional	41-19-1
1999	National Champions	50-13
1998	College World Series	51-12
1997	College World Series	51-18
1996	College World Series	40-14
1995	College World Series	48-17
1994	College World Series	49-14

ACC YEAR-BY-YEAR RECORDS

2017	9-9	Third Place, Coastal
2016	21-7	First Place, Coastal
2015	22-8	First Place, Coastal
2014	24-6	First Place, Coastal
2013	14-16	Fifth Place, Coastal
2012	16-14	Third Place, Coastal
2011	19-10	Fourth Place, Coastal
2010	20-10	Third Place, Coastal
2009	18-12	Third Place, Coastal
2008	23-5	First Place, Coastal
2007	17-13	Third Place, Coastal
2006	17-13	Fourth Place, Coastal
2005	19-10-1	Third Place, ACC*

* no Atlantic / Coastal division split

GAMEWINNING HITS / RBI


2/17 F 2/18 F 3/1 @ 3/10 @ 3/10 @ 3/11 @ 3/15 N 3/15 N 3/19 @ 3/22 F 3/26 @ 4/1 V 4/5 S 4/8 D 4/16 F	Maine @NCST AU @UNC	PLAYER Gonzalez Ruiz Davison N/A Burns Gonzalez Tackett Barr Gomez Burns N/A Sanchez Davidson Ruiz Chester Michelangeli Gonzalez Michelangeli	HIT/RBI 2-R HR 4-3 RBI bunt 1B balk 4-3 RBI 1B E-3 BB RBI 2-RBI 1B RBI 1B E-2 Sac Fly BB RBI 3-R HR 3-R HR 3-R HR solo HR single sac fly	INNING B-2 B-3 T-7 B-9 B-5 B-1 B-2 B-2 B-3 T-1 B-2 B-2 B-7 T-1 B-1 T-5 T-1 B-1
------------------------------------------------------------------------------------------------------------------------------------------------	------------------------------	-----------------------------------------------------------------------------------------------------------------------------------------------	---------------------------------------------------------------------------------------------------------------------------------------------------------------------------------------------------	--------------------------------------------------------------------------------

HOME RUN TRACKER (17)

2/19 Rutgers Gonzalez 2-R 2/26 @Florida Gonzalez solo 3/1 @Florida Gonzalez solo 3/1 @FAU Chester solo 3/12 Ga Tech Gomez solo 3/12 Ga. Tech Michelangeli 2-R 3/12 Ga. Tech Burns slam 3/14 Maine Gonzalez 3-R 3/17 @NCST Ruiz solo	INNING B-2
2/26 @Florida Gonzalez solo 3/1 @FAU Chester solo 3/11 Ga Tech Gomez solo 3/12 Ga. Tech Michelangeli 2-R 3/12 Ga. Tech Burns slam 3/14 Maine Gonzalez 3-R 3/17 @NCST Ruiz solo	T-4
3/1 @FAU Chester solo 3/11 Ga Tech Gomez solo 3/12 Ga. Tech Michelangeli 2-R 3/12 Ga. Tech Burns slam 3/14 Maine Gonzalez 3-R 3/17 @NCST Ruiz solo	Ť-8
3/11 Ğa Tech Gomez solo 3/12 Ga. Tech Michelangeli 2-R 3/12 Ga. Tech Burns slam 3/14 Maine Gonzalez 3-R 3/17 @NCST Ruiz solo	T-3
3/12 Ga. Tech Burns slam 3/14 Maine Gonzalez 3-R 3/17 @NCST Ruiz solo	B-4
3/14 Maine Gonzalez 3-R 3/17 @NCST Ruiz solo	B-3
3/17 @NCST Ruiz solo	B-7
	B-3
7/17 ONCCT Committee and	B-8
3/17 @NCST Gonzalez solo	B-8
3/22 FAU Gomez solo	B-2
3/22 FAU Chester 2-R	B-2
4/5 St. Thomas Gonzalez 2-R	B-6
4/8 Duke Ruiz 3-R	B-9
4/9 Duke Chester 3-R	B-1
4/15 @Pitt (2) Michelangeli solo	T-5
4/16 @Pitt Michelangeli 2-R	T-8







2017 MIAMI HURRICANES BASEBALL

PITCHER PROFILES

52 • FRANKIE BARTOW

- 6-3 200 SO Miami, Fla. TERRA
- Back-to-back saves in series win vs. Pittsburgh (4/14 and 4/15)
- Ranks 4th in the ACC with eight saves: 5 have come in ACC play
- Charged with loss in finale vs. Duke (4/10): 1.2 IP, 5 H, 3 ER Pitched final 1.1 innings to earn 6th save Game 3 vs. UNC (3/27)
- Picked up 1st loss of career (walkoff) in ninth inning at FIU (3/8)
- Earned 1st save of career with 1-2-3 9th in G1 vs. Rutgers (2/18)
- NCBWA Stopper of the Year watch list for nation's top reliever
- Earned Louisville Slugger Freshman All-America honors in 2016 Led nation in appearances as a freshman with 43, all in relief
- Sisters Ashley & Brittany are UM grads; sis Chelsey is UM student

BARTOW	CAREER	STATISTICS
--------	--------	------------

YEAR	ERA	W-L	APP	IΡ	Н	R	ER	BB	SO.	SV	B/AVG
2017	3.26	1-2	17	19.1	19	7	7	5	11	8	.268
YEAR 2017 2016											
CAREER	2.85	7-2	60	75.2	75	28	24	15	40	8	.268

BARTOW CAREER HIGHS

Innings: 3.1, vs. Boston College, 6/12/2016

Hits: 5, vs. Duke, 4/10/2017

Runs: 3, three times (last vs. Duke, 4/10/2017) Earned Runs: 3, three times (last vs. Duke, 4/10/2017)

Strikeouts: 4. vs. Duke. 4/10/2017

Walks: 2, twice (last vs. Georgia Tech, 3/10/2017)

BARTOW GAME-BY-GAME

SOPHOMORE (2017)

DATE	OPPO.	W-L	GS	IP_	<u>H</u>	R	ER	BB	SO_	SV	<u>NP</u>
2/17	Rutgers			1.0	0	0	0	0	0	1	13
2/26	@Florida			1.0	1	0	0	2	1		16
3/1	@FAU			1.0	1	0	0	0	0	2	28
3/4 [Dartmouth	W		1.0	0	0	0	0	0		7
3/8	@FIU	L		0.2	1	1	1	1	0		12
3/10	Ga Tech			1.0	2	1	1	2	1	3	25
3/15	Maine			1.1	2	0	0	0	1	4	14
3/19	@NC ST			1.0	0	0	0	0	0	5	11
3/22	FAU			0.1	1	1	1	0	0		11
3/26	@UNC			1.1	1	0	0	0	0	6	16
3/29	@FGCU			1.1	0	0	0	0	2		19
4/1	Wake			1.0	2	0	0	0	0		11
4/10	Duke	L		1.2	5	3	3	0	4		41
4/12	FGCU			1.2	0	0	0	0	0		15
4/14	@Pitt (2)			1.0	0	0	0	0	0	7	16
4/15	@Pitt			2.0	3	1	1	0	0	8	20

FRESHMAN (2016)

DATE	OPPO.	W-L	GS	IP	Н	R	ER	BB	SO	SV	NP
2/19	Rutgers			2.0	1	0	0	1	0		16
2/20	Rutgers			1.0	1	0	0	0	1		14
2/24	STU	W		2.0	0	0	0	0	0		18
2/27	Florida			2.1	3	1	1	0	1		36
3/2	FGCU			1.1	0	0	0	0	0		11
3/6 1	Manhattan			1.0	4	3	3	0	0		20
3/8	Maine			1.0	1	0	0	0	1		15
3/12	@Va Tech			0.0	3	1	1	0	0		10
3/13	@Va Tech			1.0	0	0	0	0	0		6
3/16	@UCF			1.0	1	0	0	0	0		10
3/19	Louisville			0.2	2	1	1	0	1		17
3/20	Louisville			1.0	0	0	0	1	0		11
3/23	Bethune			1.0	0	0	0	0	0		9
3/25	Clemson			1.0	0	0	0	1	0		21
3/26	Clemson	W		2.0	3	0	0	0	1		30
4/2	Carolina			0.2	0	0	0	0	1		6
4/3	Carolina			1.1	2	1	1	0	1		20
4/5	@FGCU			1.0	1	0	0	0	0		15
4/10	@ND			1.2	0	0	0	1	0		23
4/13	UCF			0.1	4	3	3	0	0		18
4/17	@Duke			1.0	0	0	0	1	0		12
4/20	FAU			1.2	2	0	0	0	2		22
4/22	Virginia			1.0	1	1	1	0	1		19
4/23	Virginia			2.0	2	0	0	0	3		22
5/1	FAMU			1.1	1	0	0	0	2		19
5/5	FAU			1.0	1	0	0	0	1		12
5/8	@GTech			1.0	0	0	0	0	1		9
5/9	@GTech			2.0	1	0	0	1	2		23
5/13	Pitt	W		1.0	1	0	0	0	1		7
5/14	Pitt			1.1	3	0	0	0	0		17

1.0

0

BARTOW GAME-BY-GAME (cont'd)

TRUE FRESHMAN (2016)

DATE	OPPO.	W-L	GS	ΙP	Н	R	ER	BB	SO	SV	NP
5/19	@FSU			2.0	2	0	0	0	0		19
5/21	@FSU (1)			2.0	3	2	0	0	3		36
5/25	GT%			2.0	0	0	0	1	0		19
5/26	NCST%	W		1.0	2	2	2	0	0		10
5/28	FSU%			1.0	1	2	2	1	0		23
6/3	Stetson +	W		0.1	1	0	0	0	0		9
6/4	LBSU +			1.0	0	0	0	0	1		12
6/5	LBSU +			2.0	2	1	0	0	2		29
6/10	BC \$			0.1	0	0	0	0	0		3
6/12	BC \$	W		3.1	4	1	1	1	1		51
6/18	Arizona#			1.0	1	0	0	0	1		16
6/20	UCSB#			2.2	2	2	1	1	0		31

35 • ANDREW CABEZAS

6-0 • 180 • SO • Miami Gardens, Fla. • Coral Gables Sr.

- Tied for the most appearances of any pitcher in the ACC (21)
- Two appearances vs Pitt: 3.1 combined IP. 4 H. 1 R. 0 BB. 3 K
- Impressive in ACC play: 1.86 ERA, 12 APP, 27 K's, 4 BB in 19.1 IP
- Tied career high w/5 Ks in just 2.1 innings vs. Duke (4/10)
- Electric fastball and wipeout slider make him a key asset in pen Recorded first career save vs. Maine (3/14), 2.0 scoreless, 3 Ks
- Started G3 of Super Regional vs. BC to help send UM to Omaha
- Coaches considered him best pitcher in Dade County senior year
- Drafted in 34th round of 2015 MLB Draft by Cleveland Indians

CABEZAS CAREER STATISTICS

YEAR	ERA	W-L	APP	IP	Н	R	ER	BB	S0	SV	B/AVG
2017	2.73	0-2	21	33.0	30	15	10	11	43	1	.236
2016	5.07	3-1	28	55.0	45	31	31	24	54	0	.227
CAREER	4.19	3-3	49	88.0	75	46	41	35	97	1	.231

CABEZAS CAREER HIGHS

Innings: 4.2, twice (last vs. Florida State, 5/19/2016) Hits: 4, five times (last at Pittsburgh, 4/15/2017) Runs: 4, twice (last vs. Pittsburgh, 5/13/2016)
Earned Runs: 4, twice (last vs. Pittsburgh, 5/13/2016) Strikeouts: 5, five times (last vs. Duke, 4/10/2017) Walks: 3, twice (last vs. Florida State, 5/19/2016)

CABEZAS GAME-BY-GAME

SOPHOMORE (2017)

DATE	OPPO.	W-L	GS	IP	Н	R	ER	BB	SO	SV	N
2/17	Rutgers			2.0	1	0	0	1	2		3
2/19	Rutgers			1.1	4	3	3	1	1		2
2/25	@Florida			2.0	0	0	0	1	3		3.
3/1	@FAU			2.0	0	0	0	0	1		2
3/3 D	artmouth			1.0	1	0	0	1	1		2
3/8	@FIU			2.0	2	1	1	0	3		2
3/10	Ga Tech			1.0	1	0	0	0	3		14
3/11	Ga Tech	L		3.0	1	2	0	1	5		3
3/14	Maine			2.0	1	0	0	0	3	1	2
3/17	@NC ST	L		1.0	2	2	2	2	1		2
3/19	@NC ST			3.0	2	1	1	0	3		3
3/25	@UNC			1.0	0	0	0	0	0		7
3/26	@UNC			1.1	4	0	0	0	1		3
3/29	@FGCU			0.1	3	2	2	1	0		2
3/31	Wake			2.0	0	0	0	0	5		2
4/1	Wake			0.1	0	0	0	0	0		4
4/9	Duke			1.0	1	0	0	0	1		1
4/10	Duke			2.1	1	0	0	1	5		4
4/12	FGCU			1.0	2	3	0	2	2		3
4/15	@Pitt			1.1	4	1	1	0	1		2

TRUE FRESHMAN (2016)

IIIOL	I ILLOIII IA	(201	٠,								
DATE	OPPO.	W-L	GS	IP	Н	R	ER	BB	SO	SV	NP
2/21	Rutgers			1.0	0	0	0	1	0		16
2/24	STU			3.2	4	4	4	1	2		47
2/28	Florida			1.2	3	3	1	1	1		36
	Manhattan			1.0	2	2	2	2	2		34
3/9	Stetson			1.1	3	2	2	1	3		35
3/12	@Va Tech	W		3.0	1	0	0	1	5		42
3/16	@UCF			2.0	0	0	0	1	2		36
3/18	Louisville			2.1	1	0	0	1	3		34
3/20	Louisville			3.0	1	0	0	0	2		31
3/25	Clemson			0.2	2	3	3	1	1		22
3/26	Clemson			3.0	2	0	0	0	3		42
4/3	Carolina	W		2.1	2	0	0	0	4		38
4/10	@ND			0.1	2	1	1	1	0		16
4/13	UCF			1.0	1	0	0	1	2		18
4/15	@Duke			2.0	0	0	0	0	3		23
4/20	FAU	L		1.0	0	2	2	1	1		25
4/22	Virginia			3.1	1	0	0	0	3		43
4/24	Virginia			1.1	3	1	1	1	1		25

CABEZAS GAME-BY-GAME (cont'd)

TRUE FRESHMAN (2016)

DATE	OPPO.	W-L	GS	IP	Н	R	ER	BB	SO	SV	NP
5/1	FAMU			0.1	2	0	0	0	0		9
5/9	@Ga Tech			1.0	1	1	1	0	2		14
5/13	Pitt		Χ	4.2	4	4	4	3	5		68
5/19	@FSU		Χ	4.2	3	2	2	3	3		99
5/26	NCST %			1.2	1	0	0	0	0		28
6/4	LBSU +	W		1.2	0	0	0	0	1		23
5/5	LBSU +			0.0	1	3	3	2	0		11
6/11	BC \$			2.1	2	1	1	0	2		37
6/12	BC \$		Χ	2.2	2	2	2	2	1		47
6/18	Arizona #			2.0	0	0	0	0	2		31

27 • DANIEL EPSTEIN

LHP

6-0 • 175 • R-SO • Weston, Fla. • University School

- Tossed one scoreless inning in Game 1 of DH at Pitt (4/14)
- Went career-long 2.0 scoreless innings in Game 1 at UNC (3/24)
- Pitched scoreless inning against FIU (3/7) in season debut
- Did not see any game action in first season, redshirted
- Four-year letterwinner at University School in Weston

EPSTEIN CAREER STATISTICS

RHP

YEAR	ERA	W-L	APP	IP	Н	R	ER	ВВ	SO	SV	B/AV
2017	2.08	0-0	4	4.1	3	1	1	2	2	0	.176
2016	5.40	0-0	5	3.1	6	2	2	1	1	0	.400
CAREER	3.52	0-0	9	7.2	9	3	3	3	3	0	.281

EPSTEIN CAREER HIGHS

Innings: 2.0, at North Carolina, 3/24/2017 Hits: 2, twice (last vs. Florida A&M, 4/30/2016) Runs: 1. three times (last vs. Wake Forest, 4/2/2017) Earned Runs: 1, three times (last vs. Wake Forest, 4/2/2017 Strikeouts: 1, three times (last at Pittsburgh, 4/14/2017 [1]) Walks: 1, three times (last at Pittsburgh, 4/14/2017 [1])

EPSTEIN GAME-BY-GAME

REDSHIRT SOPHOMORE (2017)

DAIL	OPPO.	W-L	GS	IP.	н	R	ER	BB	50	SV	NP
3/7	FIU			1.0	1	0	0	0	1		17
3/24	@UNC			2.0	0	0	0	1	0		36
4/2	Wake			0.1	1	1	1	0	0		7
4/14	@Pitt			1.0	1	0	0	1	1		24

REDSHIRT FRESHMAN (2016)

DATE O	PPO. V	N-L	GS	IP	Н	R	ER	BB	SO.	SV	NP
3/4 Manha	attan			1.0	1	0	0	0	0		12
3/11 @Va	Tech			0.1	2	1	1	1	0		17
4/16 @	Duke			0.2	1	0	0	0	0		10
4/23 Vir	ginia			0.1	0	0	0	0	0		4
4/30 F	AMU			1.0	2	1	1	0	1		21

45 • RYAN GUERRA

RHP

6-1 • 220 • SR • Miami, Fla. • Broward • Columbus

- Named team captain prior to 2017 team along with Johnny Ruiz
- Went season-long 3.0 IP in G1 at UNC (3/24), allowing 1 R, 2 Ks Tossed ninth inning in finale vs. Georgia Tech (3/12), allowed 1 R
- NCAA Regional Champ. vs. Long Beach: struck out side, got W
- Played at Broward College in 2014-15, led team to state tourney
- Older brother Rene Guerra played at Miami in 2008-2009

GUERRA CAREER STATISTICS

YEAR	ERA	W-L	APP	IΡ	Н	R	ER	BB	SO.	SV	B/AVG
2017	6.48	0-0	7	8.1	11	6	6	3	3	0	.324
2016	7.36	2-1	10	11.0	12	9	9	6	9	0	.267
CAREER	6.98	2-1	17	19.1	23	15	15	9	12	0	.290

GUERRA CAREER HIGHS

Innings: 3.2, at Virginia Tech, 3/11/2016

Hits: 3, three times (last at North Carolina, 3/24/2017) **Runs:** 4, twice (last vs. FIU, 3/7/2017)

Earned Runs: 4. twice (last vs. FIU. 3/7/2017) Strikeouts: 3, twice (last vs. Long Beach State, 6/5/2016) Walks: 3, vs. Boston College, 6/10/2016

GUERRA GAME-BY-GAME

SENIUR (2017)										
DATE OPPO.	W-L	GS	IP	Н	R	ER	BB	SO	SV	NP
2/19 Rutgers			1.2	2	0	0	0	0		13
3/5 Dartmouth			1.0	0	0	0	1	0		17
3/7 FIU			0.0	3	4	4	0	0		12



5/15





PLAYER PROFILES

GUERRA GAME-BY-GAME (cont'd) SENIOR (2017)

OPPO.	W-L	GS	ΙP	Н	R	ER	BB	SO	SV	NP
Ga Tech			1.0	2	1	1	2	1		25
@NC ST			1.0	1	0	0	0	1		14
@UNC			3.0	3	1	1	2	2		46
Wake			0.2	1	0	0	0	0		6
Va Tech			3.2	1	1	1	2	3		58
@Duke			1.0	1	1	1	0	0		14
FAMU			1.0	3	1	1	0	0		21
	Ga Tech @NC ST @UNC Wake Wa Tech @Duke	Ga Tech @NC ST @UNC Wake @Va Tech @Duke	Ga Tech @NC ST @UNC Wake @Va Tech @Duke	Ga Tech 1.0 @NC ST 1.0 @UNC 3.0 Wake 0.2 Va Tech 3.2 @Duke 1.0	Ga Tech 1.0 2 @NC ST 1.0 1 @UNC 3.0 3 Wake 0.2 1 @VA Tech 3.2 1 @Duke 1.0 1	Ga Tech 1.0 2 1 @NC ST 1.0 1 0 @UNC 3.0 3 1 Wake 0.2 1 0 @Va Tech 3.2 1 1 @Duke 1.0 1 1	Ga Tech 1.0 2 1 1 1 (@NC ST 1.0 1 0 0 0 (@NC ST 3.0 3 1 1 Wake 0.2 1 0 0 0) 20/4 Tech 3.2 1 1 1 (@Duke 1.0 1 1 1 1	Ga Tech 1.0 2 1 1 2 @NC ST 1.0 1 0 0 0 @NC 3.0 3 1 1 2 Wake 0.2 1 0 0 0	Ga Tech 1.0 2 1 1 2 1 @NC ST 1.0 1 0 0 0 1 1 @NC Make 0.2 1 0 0 0 0 0 0 0 0 0 0 0 0 0 0 0 0 0 0	Ga Tech 1.0 2 1 1 2 1 @NC ST 1.0 1 0 0 0 1 @NNC 3.0 3 1 1 2 2 Wake 0.2 1 0 0 0 0

JUNIOR (2016)

DATE	OPPO.	W-L	GS	IP	Н	R	ER	BB	SO	SV	NP
5/7	@GTech			1.1	1	1	1	0	1		11
5/8	@GTech			1.0	1	0	0	0	1		11
5/10	Bethune			1.0	2	0	0	0	1		14
5/14	Pitt	W		0.1	0	0	0	0	0		1
5/21	@FSU (2)	L		0.1	1	1	1	0	0		3
6/5	LBSU +	W		1.0	0	0	0	1	3		18
6/10	BC\$			0.1	2	4	4	3	0		33

22 • ALBERT MAURY, JR.

6-2• 205 • FR • Miami, Fla. • Belen Jesuit

- Pitched scoreless ninth inning last time out vs. FAU (4/20)
- Ranks second in appearances in relief (19), totaled 22.0 innings
- Charged with first career loss vs. FGCU (4/12): 0.2 IP, 1 R, 1 BB
- Made 2 appearances vs. Wake, allowed 2 H, 1 R, 2 BB in G2 (4/1)
- Pitched 1.0 scoreless inning in Game 2 at North Carolina (3/25)
- Made two appearances at NC State (Game 1 & 2), 1 ER in 2.0 IP
- · 7th inning go-to pitcher joined the Hurricanes in January 2017
- Finished senior year with Wolverines with 7-3 record & 2.02 ERA
- Earned All-Dade recognition from Miami Herald in final season

MAURY, JR. CAREER STATISTICS

YEAR	ERA	W-L	APP	IP	Н	R	ER	BB	SO.	SV	B/AVG
YEAR 2017	3.27	2-1	19	22.0	20	9	8	12	13	0	.256

MAURY JR. CAREER HIGHS

Innings: 2.2, vs. Georgia Tech, 3/10/2017 Hits: 4, vs. Georgia Tech, 3/11/2017 Runs: 4, vs. Georgia Tech, 3/11/2017 Earned Runs: 4, vs. Georgia Tech, 3/11/2017 Strikeouts: 2, three times (last at NC State, 3/17/2017)
Walks: 2, twice (last vs. Wake Forest, 4/1/2017)

MAURY JR. GAME-BY-GAME

FRESHMAN (2017)

DATE	OPPO.	W-L	GS	IP	Н	R	ER	BB	SO	SV	NP
2/19	Rutgers			2.1	3	0	0	0	0		25
2/24	@Florida			2.0	2	0	0	1	2		36
2/26	@Florida			1.0	1	1	1	0	0		15
3/1	@FAU			1.0	0	0	0	1	0		21
3/4 C	artmouth			2.0	0	0	0	2	2		30
3/8	@FIU			1.0	0	1	0	1	0		18
3/10	Ga Tech	W		2.2	1	0	0	0	4		35
3/11	Ga Tech			0.2	4	4	4	1	0		24
3/14	Maine			0.0	2	0	0	0	0		11
3/17	@NC ST			1.1	0	0	0	1	2		20
3/17	@NC ST			0.2	2	1	1	0	0		10
3/25	@UNC			1.0	0	0	0	0	0		12
3/31	Wake			1.0	1	0	0	1	1		23
4/1	Wake			0.2	2	1	1	2	0		19
4/5 S	t. Thomas			0.2	0	0	0	1	0		12
4/8	Duke	W		2.0	0	0	0	0	2		33
4/10	Duke			0.1	1	0	0	0	0		9
4/12	FGCU	L		0.2	1	1	1	1	0		14
4/20	FAU			1.0	0	0	0	0	0		22

32 • EVAN McKENDRY

RHP

6-3 • 210 • FR • Pembroke Pines, Fla. • North Broward Prep

- In 3 career starts: 2-0, 2.00 ERA, 18.0 IP, 12 H, 4 ER, 4 BB, 18 Ks
- Moved to rotation as midweek in place of Greg Veliz (Sunday)
- Tossed one inning of relief at Pitt (4/14-G2): 1 H, 0 R, 2 BB 1 K
- Struggled in finale vs. Wake: 4.1 IP, 3 H, 3 R but had 6 strikeouts Allowed 2 H, 2 R in relief outing in Game 2 at Carolina (3/25)
- Tossed 7.0 strong innings in 1st home start vs. Maine (3/14)
- Dominant 1st career start at FIU (3/8): 5.0 IP, 3 H, 0 R, 6 K (ND) Ranked No. 236 high school player in class by Perfect Game
- Finished senior year of high school w/1.50 ERA and 74 strikeouts
- Named to 2016 All-Broward First Team by Herald & Sun Sentinel

McKENDRY CAREER STATISTICS

YEAR	ERA	W-L	APP	IΡ	Н	R	ER	BB	SO	SV	B/AVG
2017	3.82	3-1	11	35.1	30	19	15	13	31	0	.229

McKENDRY CAREER HIGHS

Innings: 7.0. vs. Maine, 3/14/2017 Hits: 5, vs. Maine, 3/14/2017 Runs: 4, at NC State, 3/18/2017 Earned Runs: 4. at NC State, 3/18/2017 Walks: 3, vs. Rutgers, 2/19/2017

Strikeouts: 6, four times (last vs. FAU, 4/19/2017)

McKENDRY GAME-BY-GAME

FRESHMAN (2017)

DATE	OPPO.	W-L	GS	IP	Н	R	ER	BB	SO	SV	NP
2/19	Rutgers			1.2	3	3	3	3	0		39
2/26	@Florida			2.0	2	2	0	1	0		34
3/1	@FAU	W		1.0	1	0	0	1	0		17
3/8	@FIU		Χ	5.0	3	0	0	1	6		82
3/14	Maine	W	Х	7.0	5	3	2	2	6		99
3/18	@NC ST	L		4.0	4	4	4	1	3		60
3/25	@UNC			1.0	2	2	1	1	0		25
4/2	Wake			4.1	3	3	3	0	6		63
4/8	Duke			2.1	2	0	0	0	3		29
4/14	@Pitt (2)			1.0	1	0	0	2	1		22
4/19	FAU	W	Χ	6.0	4	2	2	1	6		78

37 • KEVEN PIMENTEL RHP

6-3 • 225 • R-SO • Huntington Station, N.Y. • Montverde

- Pitched two scoreless innings last time out vs. FAU (4/20)
- Has served as team's long reliever, logged 19.1 innings this year
- 5 H, 3 ER, 2 BB in relief outing at Pitt (3.1 IP) (4/14 DH, Game 1)
- 2.1 scoreless innings of relief in W vs. FAU (3/22), just 23 pitches
- Key outing in Game 3 vs. Ga Tech: 2.0 IP w/depleted bullpen Served as team's primary long relief pitcher in first year in 2016

PIMENTEL CAREER STATISTICS

YEAR	ERA	W-L	APP	IΡ	н	R	ER	BB	SO	SV	B/AVG
2017	4.64	0-0	11	21.1	19	11	11	12	19	0	.244
2016	3.67	2-0	18	34.1	45	18	14	13	20	2	.315
CAREER	4.04	2-0	29	55.2	64	29	25	25	39	2	.293

PIMENTEL CAREER HIGHS

Innings: 5.2. vs. Stetson. 3/9/2016

Hits: 5, four times (last at Pittsburgh, 4/14/2017 [1]) Runs: 5, vs. Georgia Tech, 5/7/2016

Earned Runs: 4, vs. Georgia Tech, 5/7/2016 Strikeouts: 3, three times (last vs. Dartmouth, 3/5/2017) Walks: 2, five imes (last vs. Georgia Tech, 3/12/2017)

PIMENTEL GAME-BY-GAME

DEDCLIDT CODUOMODE (2017)

KLDS	HIIKI JOF I	OFION	L (20	.,,							
DATE	OPPO.	W-L	GS	IP	Н	R	ER	BB	SO	SV	NP
3/5 [Dartmouth			3.0	0	0	0	1	3		34
3/7	FIU			1.2	3	2	2	2	1		33
3/11	Ga Tech			1.1	1	0	0	0	1		16
3/12	Ga Tech			2.0	2	2	2	2	4		39
3/15	Maine			2.2	4	2	2	0	3		46
3/22	FAU			2.1	1	0	0	0	1		23
4/5 9	St. Thomas			1.0	0	0	0	0	1		16
4/9	Duke			2.0	1	0	0	2	1		31
4/14	@Pitt (1)			3.1	5	3	3	2	3		55
4/19	FAU			2.0	1	0	0	2	1		35

KEDSHIKI FRESHIMAN (2010)													
DATE	OPPO.	W-L	GS	IP	Н	R	ER	BB	SO	SV	NP		
2/21	Rutgers			1.0	1	1	1	2	3		28		
2/28	Florida			1.0	1	0	0	0	0		18		
3/9	Stetson	W	Χ	5.2	4	0	0	0	2		81		
3/23	Bethune	W		3.0	4	2	2	0	2		42		
3/26	Clemson			2.0	3	2	2	0	2		33		

PIMENTEL GAME-BY-GAME (cont'd)

REDSHIRT FRESHMAN (2016)

DATE	OPPO.	W-L	GS	IP	Н	R	ER	BB	SO	SV	NP
3/27	Clemson			1.2	5	2	2	1	0		32
4/1	Carolina			2.0	3	1	1	2	3		38
4/3	Carolina			0.1	0	0	0	0	0		2
4/12	Nova			3.2	3	3	0	1	1		59
4/16	@Duke			1.1	3	2	2	2	2		35
4/24	Virginia			0.1	0	0	0	0	0		3
4/29	FAMU			3.0	5	0	0	1	1	1	52
5/1	FAMU			0.1	2	0	0	0	0		13
5/7	@Ga Tech			1.2	5	5	4	1	2		41
5/10	Bethune			0.1	0	0	0	0	0		3
5/17	FGCU			3.0	3	0	0	0	1	2	31
5/21	@FSU (2)			3.0	3	0	0	2	1		46
6/5	LBSU +			1.0	0	0	0	1	0		15

34 • DANIEL RIVERO

6-3 • 200 • FR • Davie, Fla. • Pembroke Pines Charter

- Allowed 3 H, 2 R in last relief outing in Game 1 at Pitt (4/14)
- Immaculate inning vs. St. Thomas (8th): K'd the side / 9 pitches
- 1st UM immaculate inn. since Cesar Carrillo in '05 vs. Oral Roberts
- Totaled five strikeouts vs. Bobcats, has nine strikeouts this year
- Allowed 3 ER in 0.2 innings in appearance against FAU (3/22) Struck out 171 batters and recorded 12 career wins on the mound
- All-Broward by Herald and Sun Sentinel final year: 7-3, 2.00 ERA
- Father David Rivero is Chief of Police at University of Miami

RIVERO CAREER STATISTICS

YEAR	ERA	W-L	APP	IP	Н	R	ER	BB	SO	SV	B/AVG
2017	10.57	0-0	6	7.2	9	9	9	5	12	0	.290

RIVERO CAREER HIGHS Innings: 1.0, twice (last vs. FIU, 3/7/2017)

Hits: 2 vs. Rutgers, 2/19/2017 Runs: 3, twice (last vs. FAU, 3/22/2017) Earned Runs: 3, twice (last vs. FAU, 3/22/2017)

Strikeouts: 2, vs. FIU, 3/7/2017 **Walks**: 2, twice (last vs. FAU, 3/22/2017)

RIVERO GAME-BY-GAME

FRESHMAN (2017)

DATE	OPPO.	W-L	GS	IP	Н	R	ER	BB	SO	SV	NP
2/19	Rutgers			1.0	2	3	3	2	1		28
3/7	FIU			1.0	1	0	0	0	2		14
3/22	FAU			0.2	1	3	3	2	1		19
4/5 St	. Thomas			2.0	0	0	0	0	5		19
4/10	Duke			1.0	2	1	1	0	1		17
4/14	@Pitt (1)			2.0	3	2	2	1	2		37

14 • MASON STUDSTILL

RHP

- 6-2 205 FR Titusville, Fla. Rockledge Senior Selected in 22nd round of 2016 MLB Draft by Cleveland Indians
- Ranked No. 455 Draft-eligible prospect by Baseball America
- Ranked No. 234 player in high school class by Perfect Game

STUDSTILL CAREER STATISTICS

YEAR	ERA	W-L	APP	IΡ	Н	R	ER	BB	SO.	SV	B/AVG
2017	18.00	0-0	1	1.2	3	3	3	3	0	0	.429

STUDSTILL CAREER HIGHS

Hits: 1, vs. Rutgers, 2/18/2017 Runs: 2, vs. Rutgers, 2/18/2017 Earned Runs: 2, vs. Rutgers, 2/18/2017 Strikeouts: 2. vs. Rutgers, 2/18/2017 Walks: 1, vs. Rutgers, 2/18/2017

STUDSTILL GAME-BY-GAME

FRESHMAN (2017)

DATE	OPPO.	W-L	GS	IP	Н	R	ER	BB	SO	SV	NP
2/19	Rutgers			1.0	1	2	2	1	2		17





2017 MIAMI HURRICANES BASEBALL

HITTER PROFILES

24 • MICHAEL AMDITIS

5-11 • 190 • FR • Boca Raton, Fla.• Boca Raton

- · Hurt lower leg (3/1) at FAU, expected to miss rest of season
- Ranked 1st on UM with .357 AVG, 2nd w/5 hits at time of injury
- Selected in 37th round of 2016 MLB Draft by Cleveland Indians
- Ranked No. 295 Draft-eligible player by Perfect Game
- · Under Armour All-America Game selection during junior season
- Led Palm Beach County with 8 HR and 33 RBI junior year in 2015

AMDITIS CAREER STATISTICS

YEAR	AVG	GP-GS	AB	R	Н	2B	3B	HR	RBI	SB-A 0-0
2017	.357	6-5	14	1	5	1	0	0	3	0-0

AMDITIS CAREER HIGHS

At Bats: 4, vs. Rutgers, 2/19/2017 Runs: 1, vs. Rutgers, 2/19/2017 Hits: 3, vs. Rutgers, 2/19/2017 RBI: 3, vs. Rutgers, 2/19/2017

43 • NICO BALDOR

OF

6-1 • 190 • FR • Tampa, Fla.• Jesuit

- Started final 2 games vs. Pitt (4/14-15): had 2 H & 1 RBI (2-for-6)
- Started midweek vs. FGCU (4/12) went 1-for-2 with one walk
- Had first career RBI in Game 3 win at Carolina (3/26), sac fly
- Made first start at FAU (3/1) in RF; went 1-for-3 w/key 2B in rally
- Had first career hit on infield single in Game 3 vs. Rutgers (2/19)
- Four-year letterwinner at Jesuit; known for big arm & good bat
- Batted .350 with 25 RBI in final year at Jesuit in Tampa

DAI DOD CADEED STATISTICS

	DALDON CARLER STATISTICS											
YEAR	AVG	GP-GS	AB	R	Н	2B	3B	HR	RBI	SB-A		
2017	.222	20-5	27	1	6	1	0	0	2	0-0		

BALDOR CAREER HIGHS

At Bats: 3, at FAU, 3/1/2017 **Hits:** 1, four times (last vs. FGCU, 4/12/2017)

RBI: 1, at North Carolina, 3/26/2017 **Walks**: 1, three times (last vs. FGCU, 4/12/2017)

17 • CHRISTOPHER BARR

- 6-1 200 R-SR Royal Palm Beach, Fla.• Royal Palm Beach
- · Has reached base in 10 straight games entering Friday's opener
- Batted .300 (3-for-10) with .417 on-base in series win vs. Pitt Led team with four RRI in team's series win over Duke (4/8-10)
- First multi-hit game of season vs. Wake (4/2) 2-for-3, 2 2Bs
- Standout defensive player at first has been starter since 2013
- Among team's most veteran contributors & key team leaders
- Missed most of fall w/ back surgery, regaining strength & timing
- Father Jim Barr won college title w/Florida Southern in 1985
- Returned in 2015 after one-year hiatus due to shoulder injury

BARR CAREER STATISTICS

YEAR	AVG	GP-GS	AB	R	Н	2B	3B	HR	RBI	SB-A
2017 2016 2015	.160	32-25	81	14	13	5	0	0	9	0-0
2016	.256	61-61	234	44	60	6	3	0	25	14-15
2015	.306	61-58	206	44	63	7	5	1	32	14-14
2014	.217	55-29	115	27	25	1	1	0	6	7-10
CADEED	253	200_173	636	120	161	10	a	1	73	7570

BARR CAREER HIGHS

At Bats: 6. vs. Florida State. 4/24/2015

uns: 3, three times (last vs. Florida A&M, 4/30/2016) Hits: 3, four times (last vs. Florida A&M, 4/30/2016) RBI: 3, four times (last vs. Pittsburgh, 5/15/2016) Walks: 2, four times (last at Georgia Tech, 5/8/2016) teals: 2, three times (last vs. FGCU, 5/17/2016)

Hitting Streak: 11 (2015-2016)

2 • RANDY BATISTA

- 5-11 195 SR Kissimmee, Fla. Indian River Gateway Has reached base in his last 16 games entering Friday's opener
- Batted .556 vs. FSU in 2016 (5-for-9) with 3 runs, 2 2Bs, 3 RBI
- Set career high with three runs, had 3rd multi-hit game vs. FAU
- Had 3 hits (3-for-11) and .273 average in series win at Pittsburgh
- Batted .300 with three runs, four RBI in team's series vs. Duke
- Came up with clutch 2-out, 2-RBI double in G1 vs. Duke in 9th
- Had pinch hit at bats in all 3 games vs. UF; drew walk in Game 3
- Saw action in Game 3 vs. Rutgers, had one pinch hit at bat
- Will challenge for starting spot in infield; can play second or SS
- First Cane since Frank Fleizach ('98) w/1st HR to be a grand slam
- Batted .333 at College World Series (3-for-9) with 12B, 1RBI

BATISTA CAREER STATISTICS

YEAR	AVG	GP-GS	AB	R	Н	2B	3B	HR	RBI	SB-A
2017	.254	26-18	63	13	16	3	0	0	10	0-1
2016	.272	54-42	147	29	40	3	2	2	26	7-10
CAREER	.267	80-60	210	42	56	6	2	2	36	7-11

BATISTA CAREER HIGHS

At Bats: 6, at Georgia Tech, 5/9/2016

Runs: 2, eight times (last vs. Bethune-Cookman, 5/10/2016)

Hits: 4, twice (last at Georgia Tech, 5/9/2016) RBI: 4, vs. Florida A&M, 5/1/2016

Walks: 3, vs. Bethune-Cookman, 5/10/2016

31 • BARRY BUCHOWSKI

6-3 • 230 • SR • Moorestown, NJ • Indian River • Tulane • St. Augustine

- Started & had one at bat (0-for-1) vs. FAU; started last 4 games
- One pinch hit appearance, drew BB in road win at UNC (3/26)
- Made first start of career at C vs. Maine (3/15), went 1-for-4, 1 R
- Started both games vs. FIU at DH, had RBI 2B in 3-2 loss (3/8)
- Saw action in 11 games in first season and totaled nine at bats.
- Totaled two hits and three RBI and scored one run
- Has as much raw player as any player on team; puts on BP show

BUCHOWSKI CAREER STATISTICS

YEAR	AVG	GP-GS	AB	R	Н	2B	3B	HR	RBI	SB-A	
2017	.133	17-8	30	3	4	1	0	0	1	1-1	
2016	.222	11-0	9	1	2	1	0	0	3	0-0	
CAREER	.154	28-8	39	4	6	2	0	0	4	1-1	

BUCHOWSKI CAREER HIGHS

RBI: 1, four times (last at FIU, 3/8/2017)

At Bats: 4, vs. Maine, 3/15/2017

Runs: 1, three times (last at North Carolina, 3/26/2017) Hits: 1, five times (last vs. Maine, 3/15/2017)

44 • MICHAEL BURNS

0F 5-9 • 180 • JR • Littleton, Colo. • Cisco JC • Wichita State • Columbine

- Started vs. FAU in right field, went 0-for-3 with a sacrifice fly
- Big game vs. St. Thomas 2-for-3, 2 runs, 1 walk in victory
- Third with seven multi-hit games, t-third w/3 multi-RBI games
- Had three hits and two RBI in team's series at North Carolina
- Career-best 7 RBI including grand slam in finale vs. GTech (3/12) Said after game that grand slam was first at any level for him
- Infield single in G1 vs. UF was one of just two hits by Miami
- Spent freshman year at Wichita St. wih teammate Jeb Bargfeldt
- Diagnosed w/sarcoma in 2016 at Cisco College, now cancer-free
- Missed Junior College World Series while undergoing treatment
- Played in 41 games freshman year at Wichita St. with 21 starts

BURNS CAREER STATISTICS

YEAR	AVG	GP-GS	AB	R	Н	2B	3B	HR	RBI	SB-A	
2017	.234	33-29	107	10	25	2	1	1	18	3-7	

BURNS CAREER HIGHS

At Bats: 5, vs. Rutgers, 2/19/2017 **Hits:** 3, vs. Georgia Tech, 3/11/2017 RBI: 7, vs. Georgia Tech, 3/12/2017 Walks: 2, vs. Georgia Tech, 3/10/2017 Steals: 1, three times (last vs. Florida, 2/24/2017)

9 • CARL CHESTER

INF

OF

0F

6-0 • 205 • JR • Longwood, Fla. • Lake Brantley

- Has reached in nine straight games, four-game hitting streak
- Batted .400 (4-for-10) with .500 OBP in series win at Pittsburgh
- Totaled three hits in series vs. Wake; leads UM w/38 total hits
- Went 2-for-3 w/ 2-R HR, two runs scored in win over FAU (3/22)
- Streak of 15 straight games reaching base ended vs. NCST (3/19) Named Preseason All-America Third Team by Baseball America
- 1 of 55 players on 2017 Golden Spikes watch list by USA Baseball
- Took big leap from Year 1 to Year 2; started all 64 games in CF
- Led team with 15 sacrifice hits, 16 steals, 19 HBPs as sophomore
- Dealt with nagging foot injury during fall, early parts of spring
- Fastest player on team will start in CF, hit leadoff for Miami
- Selected in 38th round of 2014 MLB Draft by Milwaukee Brewers

CHESTER CAREER STATISTICS

YEAR	AVG	GP-GS	AB	R	Н	2B	3B	HR	RBI	SB-A
2017	.273	37-37	139	21	38	6	0	3	22	8-12
2016	.336	64-64	253	56	85	9	0	2	29	16-26
2015	.267	64-47	191	37	51	10	1	5	25	11-14
CAREER	.298	165-148	583	114	174	25	1	10	76	35-52

CHESTER CAREER HIGHS

At Bats: 6, vs. Wake Forest, 3/21/2015 Runs: 3, twice (last vs. Georgia Tech, 3/10/2017) Hits: 4, vs. Georgia Tech, 3/10/2017

RBI: 3, seven times (last vs. Pittsburgh, 5/13/2016) Walks: 3, vs. Clemson, 3/26/2016

Steals: 3, vs. Pittsburgh, 5/15/2016 Hitting Streak: 9 (2017)

51 • JAMES DAVISON

5-7 • 150 • JR • Chicago, Ill. • Howard Coll.• Morgan Park

- Reached in eight straight games heading into Friday's opener
- Batted .286 with .500 on-base percentage in series at Pitt
- Had multi-hit performances in first two games vs. Wake Forest
- Big diving catch in 9th inning helped seal win vs. NCST (3/19)
- Reached base all six plate appearances in finale vs. GTech (3/12) Scored five runs in finale and scored seven runs against Jackets
- 1st multi-hit game of career in G2 vs. Florida (2-for-3) w/2 SBs
- Spent two seasons at Howard College in Big Spring, Texas
- Ended career at Howard w/.419 AVG, 14 HR, 36 SB, 69 RBI, 86 RS
- Named Chicago Public Schools' Player of the Year senior year Selected in 39th round of 2014 MLB Draft by Chicago White Sox

DAVIS	<u>UN CA</u>	KEEK S	IAIIS	1102						
YEAR	AVG	GP-GS	AB	R	Н	2B	3B	HR	RBI	SB-A
2017	.242	34-27	99	14	24	2	1	0	9	8-11

DAVISON CAREER HIGHS At Bats: 5, vs. Georgia Tech, 3/12/2017 Hits: 3, twice (last at North Carolina, 3/25/2017) Runs: 5, vs. Georgia Tech. 3/12/2017

RBI: 1, twice (last at FAU, 3/1/2017) Walks: 2, vs. Rutgers, 2/19/2017 Steals: 2, at Florida, 2/24/2017

7 • BRANDON GALI

INF


- 5-11 170 JR Louisville, Ky. Polk State Eastern Played in all 3 games at Pittsburgh, made one start & had 1 RBI
- Started Game 1 at SS vs. Duke, but did not start final two games
- Had a 1B in 7th inning rally that tied the game 2-2 at FAU (3/1)
- Spent two seasons at Polk State before joining UM this past fall
- Replaced Johnny Ruiz at shortstop early due to elbow injury Started at short and had one hit, one run scored in Alumni Game

Helped lead Eagles to conference championships in 2015/2016 CALL CADEED STATISTICS

GALI	AKEE	KOIAIIS	1110							
YEAR	AVG	GP-GS	AB	R	Н	2B	3B	HR	RBI	SB-A
2017	.217	27-20	69	7	15	2	1	0	10	3-4

GALI CAREER HIGHS At Bats: 5, vs. Rutgers, 2/19/2017

Runs: 2, twice (last at North Carolina, 3/26/2017) Hits: 2, three times (last at North Carolina, 3/26/2017) RRI: 1 seven times (last at North Carolina 3/26/2017)







PLAYER PROFILES

6-0 • 190 • SR • Wellington, Fla. • Indian River • King's

Started and had two walks, scored two runsin win vs. FAU (4/19)

Has started 33 games at catcher; hit first HR vs. Ga Tech (3/11)

Scored one run, drew two walks in win over St. Thomas (4/5)

Expected to see majority of time at catcher w/Amditis injury

Was team's primary backup catcher behind Zack Collins in '16

Helped lead high school to back-to-back district titles in '12/'13

Н 2B 3B HR RBI

> 1 2 13

12 13 8

12

Hit second home run of career in win over FAU (3/22), solo to LF

2-RBI single in finale vs. NC State proved to be game-winning H

40 · JOE GOMEZ

GOMEZ CAREER STATISTICS

AVG GP-GS

GOMEZ CAREER HIGHS At Bats: 5, Georgia Tech, 3/12/2017 Runs: 3, vs. Georgia Tech, 3/11/2017 Hits: 2, twice (last Georgia Tech, 3/11/2017)

RBI: 3. at NC State. 3/19/2017

33-31

CAREER .191 49-36 110 24 21 5

2017

2016 .308 16-5 26

SB-A

0-0

INF

4 • JOHNNY RUIZ

- 5-11 195 JR Coral Gables, FL Westminster Chr. • Named team captain prior to 2017 season with Ryan Guerra
 - Third multi-hit game of year vs. FGCU (4/12): 2-for-4, 1 R, 1 RBI
- Hit game-winning, walk-off HR in Game 1 vs. Duke in 9th inning
- Made first two starts of season at shortstop in final 2 vs. Duke
- Streak of 21 straight games reaching base ended in G3 vs. Wake
- Slow start at plate in senior season but will be top contributor
- Could be starting shortstop but began vr at DH with elbow nag
- Key hit in 7th inning rally a FAU: two-RBI 1B to deep left field
- 28th round pick in MLB Draft by Houston, returned for senior yr
- Second-team All-ACC 2B batted .342 with 4 HR, 57 RBI in 2016
- Senior leader will be relied upon as Miami's top returning player

RUIZ CAREER STATISTICS

YEAR	AVG	GP-GS	AB	R	Н	2B	3B	HR	RBI	SB-A
2017	.210	32-31	105	16	22	5	1	2	11	2-3
2016	.342	64-64	234	46	80	17	3	4	57	3-7
2015	.315	47-21	108	16	34	3	1	0	19	0-0
2014	.229	45-38	131	22	30	7	0	0	11	2-4
CAREER	.287	188-154	578	100	166	32	5	6	98	7-14

RUIZ CAREER HIGHS

At Bats: 5, seven times (last at Duke, 4/17/2016)

Runs: 3, at Duke, 4/15/2016 Hits: 4, vs. Rutgers, 2/21/2016 RBI: 4. at Virginia Tech. 3/12/2016 Walks: 4, at Duke, 4/15/2016 Steals: 1. five times Hitting Streak: 10 games (2016)

Walks: 1, twice (last vs. Florida A&M, 4/30/2016)

10 • ROMY GONZALEZ

- 6-2 200 SO Miami, Fla. American Senior
- Made 6 starts at 1B, 15 starts at 2B, 5 starts at 3B, 11 starts at SS
- Had three hits (3-for-11) with .385 on-base in series at Pittsburgh • Leads team with six home runs and 24 RBI through 36 games
- Drove in six RBI in team's series win over Georgia Tech (3/10-12)
- Had first multi-HR game (2 solo) of career in Game 3 at Florida
- Has been counted on to replace some offense lost from 2016
- Crushed 3rd pitch he saw of year over fence for 2-R HR vs. Rutg.
- Known for power bat, had 5 doubles, one HR, 10 RBI in 2016
- Full name is Roman, goes by "Romy"; played 2 seasons of HS FB

GONZALEZ CAREER STATISTICS

YEAR	AVG	GP-GS	AB	ĸ	н	ZB	3B	HK	KRI	2R-Y	
2017	.261	37-37	138	25	36	8	1	6	24	10-11	
2017 2016											
CAREER	.230	64-55	213	36	49	13	1	7	34	10-11	

GONZALEZ CAREER HIGHS

At Bats: 5, several times (last vs. St. Thomas, 4/5/2017) Runs: 3, vs. Manhattan, 3/5/2016

Hits: 3, vs. Bethune-Cookman, 5/10/2016 RBI: 2, nine times (last vs. Georgia Tech, 3/12/2017) Walks: 2, vs. St. Thomas, 2/24/2016

16 • EDGAR MICHELANGELI INF

- 6-1 210 R-SR Miami, Fla Florida Christian
- Batted .286 (4-for-14) with three RBI in four games vs. FSU in '16
- · Led team with .417 average in series win at Pitt: 2 HR, 4 RBI
- Solo HR led team to 1-0 win in G2; 2-R HR 8th insurance in G3 Hit first home run of season in Game 3 win over GTech (3/12)
- Had one of Miami's two hits in Game 1 loss at Florida (2/24)
- Started all 3 games at 3B vs. Rutgers, led UM w/4 runs scored
- Key member of nation's #1 defense in 2016; just 3 errors at 3B
- .269 w/5 HR & 40 RBI in '16; epic 2-HR, 7 RBI G3 vs. BC in Supers

MICHELANGELI CAREER STATISTICS

YEAR	AVG	GP-GS 33-33 62-61 36-10 18-10	AB	R	Н	2B	3B	HR	RBI	SB-A
2017	.187	33-33	107	16	20	1	0	3	13	2-3
2016	.269	62-61	219	35	59	8	1	5	40	1-3
2015	.231	36-10	65	10	15	4	0	0	6	1-1
2014	.196	18-10	46	4	9	3	0	0	9	0-1
CADEED	236	149-114	137	65	103	16	1	Ω	68	1_8

MICHELANGELI CAREER HIGHS

At Bats: 6, vs. Clemson, 3/26/2016 Runs: 3, vs. Manhattan, 3/5/2016 Hits: 4, vs. Clemson, 3/26/2016 BI: 7, vs. Boston College, 6/12/2016 Walks: 2, vs. Wright State, 2/26/2015

28 • ALEX SANCHEZ

5-9 • 198 • JR • Harlem, N.Y. • Galveston • MCSM

- · Has made three starts at DH; career-high 4 walks vs. St. Thomas
- Sacrifice fly against Wake (4/1) was game-winning RBI
- Struck out in first at bat of career in Game 1 at Carolina (3/24)
- Spent two seasons at Galveston College in Galveston, Texas
- Four-year player at Manhattan Center for Science & Mathematics 2014 batting champ as senior in Public Schools Athletic League

SANCHEZ CAREER STATISTICS

YEAR	AVG	GP-GS	AB	R	Н	2B	3B	HR	RBI	SB-A
2017	.000	12-3	12	3	0	0	0	0	2	1-1

21 • HUNTER TACKETT

OF

6-3 • 186 • JR • Knoxville, Tenn. • NW Fla. St. • Auburn

- Recorded first career RBI on sac fly to right vs. St. Thomas (4/5)
- Started in LF vs. FAU (3/22), has made 13 starts this season
- Streak of six straight games reaching base ended vs. Maine G1
- Started Game 1 & 3 vs. UF; had one walk in series finale (2/27)
- Started first two games of career in left vs. Rutgers (2/17-18)
- Had pinch hit at bat in Game 3 and drew a walk in 9th inning
- Named 2016 Florida Junior College Player of the Year at NWFSC
- Batted .434 with 10 home runs, 59 RBI and 21 stolen bases in '16
- Spent 2015 at Auburn; drafted in 36th round by MIL out of HS
- Expected to compete for starting spot in outfield; big-time bat

TACKETT CAREER STATISTICS

YEAR	AVG	GP-GS	AB	R	Н	2B	3B	HR	RBI	SB-A
2017	.163	18-13	43	5	7	0	0	0	2	1-1

TACKETT CAREER HIGHS

Steals: 1, vs. Rutgers, 2/18/2017

At Bats: 3, six times (last at FIU, 3/8/2017) Runs: 1, vs. Rutgers, 2/18/2017 Hits: 2, vs. Dartmouth, 3/5/2017 Walks: 1, six times (last at FIU, 3/8/2017)

0 • GREGORY VELIZ

INF

1B/RHP

6-2 • 205 • FR • Key West, Fla. • North Broward Prep

- · Took no-hit bid into sixth inning, no-decision last time vs. FGCU
- Tied career high with seven strikeouts in win over FAU (3/22)
- Went career-long 6.1 innings in last start on the hill at FGCU
- · Has hit ball very hard when in lineup, unlucky offensively
- First career triple and first career RBI in win over Carolina (3/26)
- Picked up first career win on hil in midweek W vs. Maine (3/15)
- Had first career hit on single against UF in series finale (2/27) Nearly had first home run of career in G2 at UE; warning track E8
- Started Game 1 and 2 vs. Rutgers at 1B; also midweek starter
- · Was slated to make debut on mound vs. FIU on 3/22, postponed
- · Did not record any hits in six at bats agains Scarlet Knights
- Ranked No. 304 '16 Draft-eligible prospect by Baseball America
- Ranked No. 127 high school player in class by Perfect Game
- · Ranked No. 19 HS player in state of Florida by Perfect Game

YEAR	AVG	GP-GS	AB	R	Н	2B	3B	HR	RBI	SB-A
2017	.108	15-11	37	1	4	0	1	0	1	0-0

VELIZ CAREER HIGHS At Bats: 3, four times (last vs. Dartmouth, 3/3/2017) Hits: 1, four times (last at North Carolina, 3/26/2017)

RBI: 1, at North Carolina, 3/26/2017








Career ERA: 1.69



19 JEB BARGFELDT JR LHP OWASSO, OKLA. 6-0, 175 LB.



The Bargfeldt Profile
B/T: L/L
Favorite Pitch: Changeup
B/T: L/L
Favorite Sport (non-baseball): Football
High School: Owasso
Favorite Movie: Lone Survior

Junior College: Cisco (TX)
Favorite Actor: Matt Damon

Other College: Wichita State
Favorite Music Type: Country

Career Record: 4-2
Favorite Athlete (non-baseball): Russell Wilson

Favorite Baseball Player: Madison Bumgarner

Major: Criminology / Minors: Communications, History

Junior (2017)...

Made first start of Miami career against Rutgers (2/18), tossing 5.2 impressive innings...Scattered five hits and two runs (one earned) with five strike-outs... Father John, head coach of Tulsa softball team, and members of Golden Hurricanes softball were in town for tournament at nearby FAU and watched Jeb make Miami debut...Picked up hard-luck loss at Florida (2/25), tossing six innings and allowing just two runs in 2-0 shutout... Exited with no-decision but pitched six strong innings in eventual 3-2 win over Dartmouth (3/4)...Struck out career-best eight batters against Big Green... Has been teammate and roommate of fellow Hurricane Michael Burns for three years - first at Wichita State, then at Cisco College, now at Miami...Had start at NC State (3/18) cut short due to lightning and weather delay that listed over 90 minutes...Tossed 2.1 scoreless innings before delay hit in third inning...Gave up career-high four runs (three earned) on career-high five walks in 75-pitch performance at No. 8 North Carolina (3/25).

Best start of career in win over Wake Forest (4/1), striking out career-best 10 batters over career-long 7.0 innings...Allowed just one runner to reach as far as second base in victory...Tossed five shutout innings in win over Duke (April 9)...On four days' rest, extended shutout streak to 18.1 innings with five more shutout innings in the second game of a doubleheader at Pittsburgh (April 14).

Before Miami...

Helped lead Cisco College to Junior College World Series in 2016...Finished only season with Wranglers with 12-1 record...Pitched at Wichita State in 2015 and finished 3-4 in 12 starts...Recorded 4.45 ERA in 58.2 innings with Shockers.

High School/Prep...

Four-year letterwinner at Owasso...Helped lead team to 2013 state championship and perfect 36-0 record...Earned 2014 Rawlings Gold Glove...Named 2013 Louisville Slugger All-American.

Personal...

Parents are John and Barbara...Has one brother and one sister...Father played professional baseball in Chicago Cubs organization and is current head softball coach at Tulsa...Mother works for Oklahoma Heart Institute

BARGFELDT CAREER STATISTICS

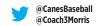
YEAR	ERA	W-L	APP	IP	Н	R	ER	BB	SO	SV	B/AVG
2017	1.69	4-2	9	48.0	35	11	9	21	43	0	B/AVG .199
CAREE	R 1.69	4-2	9	48.0	35	11	9	21	43	0	.199

BARGFELDT CAREER HIGHS

Innings: 7.0, vs. Wake Forest, 4/1/2017 Hits: 6, three times (last vs. Duke, 4/9/2017) Runs: 4, at North Carolina, 3/25/2017 Earned Runs: 3, at North Carolina, 3/25/2017 Strikeouts: 10, vs. Wake Forest, 4/1/2017 Walks: 5, at North Carolina, 3/25/2017

DATE	OPPON.	W/L	IP	н	R	ER	ВВ	К	NP
2/18	Rutgers	W	5.2	5	2	1	2	5	86
	_								
2/25	@Florida	L	6.0	3	2	2	3	3	89
3/4	Dartmouth	ND	6.0	6	2	2	2	8	95
3/11	Ga Tech	MD	6.0	6	1	1	3	6	106
3/18	@NC State	ND	2.1	3	0	0	1	0	28
3/25	@UNC	L	5.0	2	4	3	5	2	75
4/1	Wake	W	7.0	3	0	0	1	10	101
4/9	Duke	W	5.0	6	0	0	2	3	101
4/14	@Pitt (2)	W	5.0	1	0	0	2	6	83








18 **MICHAEL MEDIAVILLA** JR LHP HIALEAH, FLA. 6-5. 225 LB.

Favorite Baseball Player: Derek Jeter

Favorite Pitch: Fastball



The Mediavilla Profile

*2016 RAWLINGS ALL-AMERICA

B/T: R/L

Favorite Sport (non-baseball): Football

High School: Mater Academy Favorite Movie: Benchwarmers Career Record: 18-8 Favorite Actor: The Rock

Career ERA: 3.27 Favorite Band: Zac Brown Band

*2017 PRESEASON ALL-AMERICA Favorite Athlete (non-baseball): Tom Brady

*2016 ALL-ACC SECOND TEAM Major: Sports Administration / Minors: Education

Junior (2017)...

Started series finale against Rutgers (2/19) and allowed six runs (three earned) in 3.1 innings...Made second start of season at Florida (2/26) and allowed three runs in 4.0 innings...Struck out six batters but walked four in 82-pitch outing... Allowed two earned runs in 5.0+ innings vs. Darmouth (3/5)...Picked up first win of season with six strong innings vs. Georgia Tech (3/12)...Set career mark with 11 strikeouts, all swinging, vs. Yellow Jackets...Earned second straight win with five effective innings at NC State (3/19)...Struck out three batters and allowed four runs (two earned) across 86 pitches against Wolfpack... Delivered best performance of season in win at No. 8 North Carolina (3/26), allowing just two runs in 6.1 innings across 97 pitches...Picked up win for third straight start in victory over Tar Heels...Struggled in last start vs. Wake Forest (4/2), lasted just 3.2 innings and allowed three runs...Threw 83 pitches and allowed three walks and scattered five hits...Tossed 5.2 innings allowing two runs and five walks against Duke (4/10), exiting with no decision...Picked up win to clinch series at Pittsburgh in finale (4/15), allowing one run in 5.2 innings...Struck out four baters and walked two across 76 pitches against Panthers.

Sophomore (2016)...

Recognized with second-team All-America honors from ABCA/Rawlings after shining in first season as membe of weekend rotation...Earned third-team All-ACC honors...Recorded 11-2 record and 3.40 ERA in 18 starts...Led all pitchers with 85 strikeouts in team-high 103.1 innings...Walked 43 batters...Held opponents to .233 average, lowest among weekend starters...Became Miami's first 11-game winner since 2008...Finished home regular season schedule with 7-0 record and 1.70 ERA in regular season...Tossed at least six innings in 12 of 18 starts, and went seven innings in five starts...Earned wins over six ranked teams in regular season...Struck out career-high nine batters in start at Virginia Tech (March 12)...Helped clinch first series victory over Florida State in Tallahassee since 2008 with six innings in Game 1 of doubleheader (May 21)...Allowed just two runs in six innings in start against Seminoles at ACC Championship in Durham, N.C. (May 28)...Exited with nodecision but tossed seven strong innings with six strikeouts against Long Beach State (June 4) in NCAA Coral Gables Regional start...Struck out seven batters in career-long 7.2 innings in NCAA Super Regional start vs. Boston College (June 10)...Started College World Series opener vs. Arizona (June 18), pitched five innings

True Freshman (2015)...

Served as team's top lefthanded reliever in first season and turned in dominant campaign...Recognized with Louisville Slugger Freshman All-America honors from Collegiate Baseball Newspaper...Recorded 1.94 ERA in team-leading 37 appearances (lowest among qualifying relievers), totaling 53 strikeouts in 41.2 innings...Held opponents to paltry .182 batting average and finished with 3-2 record...53 strikeouts were most among all relievers and fifth-most on staff...Struck out more than one batter in 13 of 37 appearances...Made career debut on Opening Day vs. Rutgers (Feb. 13), tossing 0.2 innings with one strikeout...Made two relief appearances in team's series at Florida (Feb. 20-22) with three strikeouts...Set career high with four strikeouts in 2.0 clean innings of relief at North Carolina (March 28)... Tossed 2.0 innings in back-to-back NCAA Coral Gables Super Regional games vs. VCU (June 5-6) and combined to strike out five batters...Saw action in all three games of team's run at College World Series, tossing 3.2 combined innings with three combined strikeouts.

High School/Prep...

Selected by Cincinnati Reds in 40th Round of 2014 MLB First-Year Player Draft...Ranked No. 240 national high school prospect by Perfect Game...Four-year letterwinner at Mater Academy...Helped lead Mater to 2014 state championship and back-to-back district championships...Finished career with 25-4 record and 237 strikeouts.


MEDIAVILLA CAREER STATISTICS

YEAR	ERA	W-L	APP	IP	Н	R	ER	ВВ	SO	SV	B/AVG
2017	4.23	4-4	9	44.2	48	30	21	24	37	0	.271
2016	3.40	11-2	18	103.1	88	42	39	43	85	0	.233
2015	1.94	3-2	37	41.2	26	13	9	19	53	0	.182
CAREEI											

MEDIAVILLA CAREER HIGHS

Innings: 7.2, vs. Boston College, 6/10/2016 **Hits**: 9, vs. Georgia Tech, 3/12/2017 **Runs**: 8, at Duke, 4/16/2016 **Earned Runs**: 8, at Duke, 4/16/2016 **Strikeouts**: 11, vs. Georgia Tech, 3/12/2017 **Walks**: 5, twice (last vs. Duke, 4/10/2017)

DATE	OPPON.	W/L	IP	Н	R	ER	BB	K	NI
2/19	Rutgers	L	3.1	4	6	3	2	2	88
2/26	@Florida	L	4.0	5	3	3	4	6	82
3/5	Dartmouth	L	5.0+	7	5	2	2	3	90
3/12	Ga Tech	W	6.0	9	4	4	0	11	10
3/19	@NC State	W	5.0	3	4	2	4	3	86
3/26	@UNC	W	6.1	6	2	2	2	2	97
4/2	Wake	L	3.2	5	3	2	3	3	83
4/10	Duke	ND	5.2	4	2	2	5	3	97
4/15	@Pitt	W	5.2	5	1	1	2	4	76










O GREG VELIZ FR RHP KEY WEST, FLA. 6-5, 225 LB



<u>The Veliz Profile</u> Favorite Pitch: Fastball

B/T: L/R **Favorite Sport (non-baseball):** Basketball

High School: Key West / North Broward

Career Record: 3-2

Career ERA: 2.41

Favorite Movie: Hands of Stone

Favorite Actor: Will Ferrell

Favorite Music: Rap

*2015 UNDER ARMOUR ALL-AMERICA Favorite Athlete (non-baseball): Johnny Manziel

Favorite Baseball Player: Yordano Ventura

Major: Pre-Medicine Track / Minors: Sports Admin

True Freshman (2017)...

Making first start as member of weekend rotation against Florida State...Has served as team's midweek starter...Has lowest opponent batting average (.152) of any pitcher in ACC...Made career debut at FAU (3/1), striking out five batters across four innings...Picked up first loss of career in seven-strikeout performance against FIU (3/7)...Earned first win of career with five shutout innings against Maine, striking out six batters...Won against FAU (3/22), striking out seven across 5.2 innings...Went career-long 6.1 innings despite picking up loss at FGCU (3/29)...Struck out six across 5.1 innings in win over St. Thomas (4/5)...No decision against FGCU (4/12), striking out four in 5.2 innings.

High School/Prep...

Four-year baseball letterwinner...Ranked No. 304 Draft-eligible prospect by Baseball America...Ranked No. 127 player in high school class and No. 19 player in state of Florida by Perfect Game...2015 Under Armour All-America Game selection.

Personal...

Parents are Greg and Teri...Has two brothers, Eddie and Matthew, and two sisters, Ashley and Jordan...Undecided on intended major.

VELIZ CAREER STATISTICS

YEAR	ERA	W-L	APP	IP	Н	R	ER	BB	SO	SV	B/AVG
2017	2.41	3-2	7	37.1	20	10	10	18	39	0	B/AVG .152
CAREER	2.41	3-2	7	37.1	20	10	10	18	39	0	.152

VELIZ CAREER HIGHS

Innings: 6.1, at FGCU, 3/29/2017

Hits: 5, twice (last vs. St. Thomas, 4/5/2017)

Runs: 3, vs. FIU, 3/7/2017

Earned Runs: 3, vs. FIU, 3/7/2017

Strikeouts: 7, twice (last vs. FAU, 3/22/2017)

Walks: 4, vs. Maine, 3/15/2017

DATE	OPPON.	W/L	IP	н	R	ER	BB	K	NP
3/1	@FAU	ND	4.0	5	2	2	2	5	79
3/7	FIU	L	5.1	2	3	3	3	7	83
3/15	Maine	W	5.0	1	0	0	4	6	99
3/22	FAU	W	5.2	3	1	1	2	7	91
3/29	@FGCU	L	6.1	3	1	1	3	4	101
4/5	St. Thomas	W	5.1	5	2	2	1	6	93
4/12	FGCU	ND	5.2	1	1	1	3	4	87







2017 Miami Hurricanes Baseball Overall Statistics for Miami (FL) (as of Apr 19, 2017) (All games Sorted by Batting avg)



Record: 18-19 Home: 13-9 Away: 5-10 ACC: 9-9

Player	avg	gp-gs	ab	r	h	2b	3b	hr	rbi	tb	slg%	bb	hp	so (gdp	ob%	sf	sh	sb-att	ро	а	е	fld%
Carl Chester	.273	37-37	139	21	38	6	0	3	22	53	.381	15	5	13	3	.363	1	3	8-12	82	2	1	.988
Romy Gonzalez	.261	37-37	138	25	36	8	1	6	24	64	.464	17	0	32	1	.338	2	1	10-11	80	81	7	.958
Randy Batista	.254	26-18	63	13	16	3	0	0	10	19	.302	15	1	18	1	.405	0	2	0-1	11	13	0	1.000
James Davison	.242	34-27	99	14	24	2	1	0	9	28	.283	12	8	30	1	.370	0	9	8-11	72	0	1	.986
Michael Burns	.234	33-29	107	10	25	2	1	1	18	32	.299	10	2	17	0	.308	1	2	3-7	59	1	4	.938
Brandon Gali	.217	27-20	69	7	15	2	1	0	10	19	.275	4	1	16	1	.270	0	2	3-4	38	50	5	.946
Johnny Ruiz	.210	32-31	105	16	22	5	1	2	11	35	.333	25	0	45	2	.362	0	3	2-3	40	60	4	.962
Edgar Michelangeli	.187	33-33	107	16	20	1	0	3	13	30	.280	19	2	35	1	.318	1	0	2-3	19	46	6	.915
Christopher Barr	.160	32-25	81	14	13	5	0	0	9	18	.222	18	3	20	3	.333	0	3	0-0	218	14	2	.991
Joe Gomez	.155	33-31	84	12	13	1	0	2	7	20	.238	10	7	26	2	.297	0	4	0-0	227	29	4	.985
Michael Amditis	.357	6-5	14	1	5	1	0	0	3	6	.429	2	0	2	0	.438	0	0	0-0	33	1	2	.944
Nico Baldor	.222	20-5	27	1	6	1	0	0	2	7	.259	4	0	8	2	.313	1	1	0-0	6	0	0	1.000
Hunter Tackett	.163	18-13	43	5	7	0	0	0	2	7	.163	8	1	14	0	.308	0	1	1-1	16	1	0	1.000
Barry Buchowski	.133	17-8	30	3	4	1	0	0	1	5	.167	3	5	14	0	.316	0	0	1-1	8	1	0	1.000
Gregory Veliz	.108	15-11	37	1	4	0	1	0	1	6	.162	3	3	14	0	.233	0	0	0-0	39	7	4	.920
Alex Sanchez	.000	12-3	12	3	0	0	0	0	2	0	.000	5	0	6	0	.278	1	0	1-1	20	1	0	1.000
Michael Perez	.000	5-0	5	0	0	0	0	0	1	0	.000	0	0	0	0	.000	0	0	0-0	0	0	2	.000
Totals	.214	37	1160	162	248	38	6	17	145	349	.301	170	38	310	17	.332	7	31	39-55	980	359	45	.967
Opponents	.237	37	1223	166	290	54	6	27	150	437	.357	150	31	289	21	.332	14	18	38-44	972	388	43	.969

LOB - Team (272), Opp (291). DPs turned - Team (25), Opp (25). CI - Team (1), Gomez, J. 1.

(All games Sorted by Earned run avg)

Player	era	w-l	app gs	cg	sho	sv	ip	h	r	er	bb	so	2b	3b	hr l	b/avg	wp	hp	bk s	fa :	sha
Jeb Bargfeldt	1.69	4-2	9 9	0	0/2	0	48.0	35	11	9	21	43	5	1	6	.199	1	3	0	0	0
Gregory Veliz	2.41	3-2	7 7	0	0/0	0	37.1	20	10	10	18	39	5	1	1	.152	1	8	0	1	1
Michael Mediavilla	4.23	4-4	9 9	0	0/0	0	44.2	48	30	21	24	37	11	0	5	.271	3	2	3	1	4
Jesse Lepore	5.08	1-5	9 9	0	0/1	0	44.1	42	31	25	21	34	10	2	2	.256	6	7	1	2	2
	_																				
Daniel Epstein	2.08	0-0	4 0	0	0/0	0	4.1	3	1	1	2	2	0	0	1	.176	0	1	0	0	0
Andrew Cabezas	2.73	0-2	21 0	0	0/3	1	33.0	30	15	10	11	43	4	1	0	.236	3	3	0	0	3
Frankie Bartow	3.26	1-2	17 0	0	0/3	8	19.1	19	7	7	5	11	2	0	1	.268	1	1	0	3	1
Albert Maury Jr.	3.27	2-1	19 0	0	0/0	0	22.0	20	9	8	12	13	1	1	0	.256	2	1	0	3	3
Evan McKendry	3.82	3-1	11 3	0	0/1	0	35.1	30	19	15	13	31	7	0	6	.229	1	4	0	3	4
Keven Pimentel	4.64	0-0	11 0	0	0/1	0	21.1	19	11	11	12	19	4	0	1	.244	3	0	0	0	0
Ryan Guerra	6.48	0-0	7 0	0	0/0	0	8.1	11	6	6	3	3	1	0	2	.324	0	1	0	1	0
Daniel Rivero	10.57	0-0	6 0	0	0/0	0	7.2	9	9	9	5	12	2	0	1	.290	3	0	0	0	0
Mason Studstill	18.00	0-0	1 0	0	0/0	0	1.0	1	2	2	1	2	0	0	1	.250	0	0	0	0	0
Michael Perez	99.00	0-0	2 0	0	0/0	0	0.0	3	5	5	2	0	2	0	0	1.000	0	0	0	0	0
Totals	3.83	18-19	37 37	0	3/3	9	326.2	290	166	139	150	289	54	6	27	.237	24	31	4	14	18
Opponents	3.89	19-18	37 37	1	6/5	9	324.0	248	162	140	170	310	38	6	17	.214	28	38	4	7	31

PB - Team (9), Gomez, J. 5, Buchowski, B 2, Amditis, M. 1, Sanchez, A. 1, Opp (4). Pickoffs - Team (6), Mediavilla 2, Bargfeldt, J 2, Cabezas, A. 1, Lepore, J. 1, Opp (2).











2017 Miami Hurricanes Baseball Conference statistics for Miami (FL) (as of Apr 15, 2017) (ACC games only Sorted by Batting avg)



Record: 9-9 Home: 5-4 Away: 4-5 ACC: 9-9

Player	avg	gp-gs	ab	r	h	2b	3b	hr	rbi	tb	slg%	bb	hp	so	gdp	ob%	sf	sh	sb-att	ро	а	e	fld%
Carl Chester	.324	18-18	71	12	23	6	0	1	15	32	.451	5	2	5	2	.380	1	3	5-6	37	0	0	1.000
Romy Gonzalez	.286	18-18	70	10	20	2	1	1	9	27	.386	8	0	13	0	.350	2	0	4-5	39	34	5	.936
James Davison	.283	18-16	60	12	17	2	1	0	3	21	.350	6	5	14	0	.394	0	6	5-8	41	0	1	.976
Randy Batista	.263	13-11	38	8	10	1	0	0	4	11	.289	7	1	11	0	.391	0	1	0-0	1	1	0	1.000
Michael Burns	.260	16-14	50	5	13	0	1	1	12	18	.360	5	1	8	0	.339	0	2	0-2	34	0	2	.944
Johnny Ruiz	.234	15-14	47	10	11	2	0	2	7	19	.404	15	0	21	1	.419	0	2	0-0	29	41	2	.972
Brandon Gali	.222	14-10	36	4	8	1	1	0	5	11	.306	2	1	11	0	.282	0	1	1-1	19	28	3	.940
Christopher Barr	.209	16-13	43	9	9	5	0	0	5	14	.326	8	2	10	3	.358	0	3	0-0	106	11	2	.983
Edgar Michelangeli	.208	14-14	48	7	10	0	0	3	8	19	.396	8	1	14	1	.333	0	0	0-0	14	12	3	.897
Joe Gomez	.191	18-18	47	5	9	1	0	1	6	13	.277	4	5	14	1	.321	0	4	0-0	128	13	1	.993
Hunter Tackett	.250	6-3	12	4	3	0	0	0	1	3	.250	1	1	3	0	.357	0	1	0-0	2	0	0	1.000
Nico Baldor	.231	10-2	13	0	3	0	0	0	2	3	.231	1	0	4	2	.267	1	1	0-0	5	0	0	1.000
Gregory Veliz	.158	8-5	19	1	3	0	1	0	1	5	.263	1	2	6	0	.273	0	0	0-0	4	0	2	.667
Barry Buchowski	.063	11-4	16	1	1	0	0	0	0	1	.063	2	4	10	0	.318	0	0	1-1	0	0	0	.000
Alex Sanchez	.000	8-2	11	0	0	0	0	0	1	0	.000	1	0	5	0	.077	1	0	0-0	12	0	0	1.000
Michael Perez	.000	4-0	4	0	0	0	0	0	0	0	.000	0	0	0	0	.000	0	0	0-0	0	0	1	.000
Totals	.239	18	585	88	140	20	5	9	79	197	.337	74	25	149	10	.347	5	24	16-23	480	163	23	.965
Opponents	.253	18	625	89	158	31	3	13	81	234	.374	73	14	140	9	.341	7	6	19-22	482	189	25	.964

LOB - Team (143), Opp (157). DPs turned - Team (10), Opp (13). CI - Team (1), Gomez, J. 1.

(ACC games only Sorted by Earned run avg)

Player	era	w-l	app gs	cg	sho	sv	ip	h	r	er	bb	so	2b	3b	hr	b/avg	wp	hp	bk s	sfa s	sha
Jeb Bargfeldt	1.19	3-1	6 6	0	0/2	0	30.1	21	5	4	14	27	4	1	1	.184	1	1	0	0	0
Andrew Cabezas	1.86	0-2	12 0	0	0/2	0	19.1	16	6	4	4	27	2	0	0	.222	1	2	0	0	2
Michael Mediavilla	3.62	4-1	6 6	0	0/0	0	32.1	32	16	13	16	26	7	0	4	.256	1	2	1	0	4
Jesse Lepore	8.51	0-3	6 6	0	0/0	0	24.1	30	29	23	16	15	8	1	2	.303	6	5	1	2	0
Daniel Epstein	2.70	0-0	3 0	0	0/0	0	3.1	2	1	1	2	1	0	0	1	.154	0	1	0	0	0
Ryan Guerra	3.18	0-0	4 0	0	0/0	0	5.2	6	2	2	2	3	1	0	1	.273	0	0	0	1	0
Frankie Bartow	4.50	0-1	8 0	0	0/2	5	10.0	13	5	5	2	7	1	0	0	.317	1	1	0	2	0
Albert Maury Jr.	5.23	2-0	9 0	0	0/0	0	10.1	11	6	6	5	9	1	1	0	.282	1	0	0	2	0
Evan McKendry	5.68	0-1	5 0	0	0/1	0	12.2	12	9	8	4	13	4	0	3	.231	1	2	0	0	0
Keven Pimentel	7.27	0-0	5 0	0	0/1	0	8.2	10	7	7	7	9	2	0	1	.286	2	0	0	0	0
Daniel Rivero	9.00	0-0	2 0	0	0/0	0	3.0	5	3	3	1	3	1	0	0	.385	3	0	0	0	0
Totals	4.28	9-9	18 18	0	2/2	5	160.0	158	89	76	73	140	31	3	13	.253	17	14	2	7	6
Opponents	4.20	9-9	18 18	1	1/0	4	160.2	140	88	75	74	149	20	5	9	.239	15	25	1	5	24

PB - Team (2), Sanchez, A. 1, Gomez, J. 1, Opp (2). Pickoffs - Team (2), Lepore, J. 1, Mediavilla 1.










2017 Miami Hurricanes Baseball Game Results for Miami (FL) (as of Apr 20, 2017) (All games)



Date	Opponent		Score	Inns	Overall	ACC	Pitcher of record	Attend	Time
Feb 17, 2017	RUTGERS	W	3-0	9	1-0-0	0-0-0	Lepore, J. (W 1-0)	3135	2:29
Feb 18, 2017	RUTGERS	W	8-4	9	2-0-0	0-0-0	Bargfeldt, J (W 1-0)	3109	3:01
Feb 19, 2017	RUTGERS	L	6-17	9	2-1-0	0-0-0	Mediavilla (L 0-1)	2614	4:00
Feb 24, 2017	at #2 Florida	L	0-1	9	2-2-0	0-0-0	Lepore, J. (L 1-1)	5385	2:36
Feb 25, 2017	at #2 Florida	L	0-2	9	2-3-0	0-0-0	Bargfeldt, J (L 1-1)	6160	2:28
Feb 26, 2017	at #2 Florida	L	2-6	9	2-4-0	0-0-0	Mediavilla (L 0-2)	5262	2:43
03/01/17	at Florida Atlantic	W	5-2	9	3-4-0	0-0-0	McKendry, E. (W 1-0)	1729	3:31
Mar 03, 2017	DARTMOUTH	L	0-1	9	3-5-0	0-0-0	Lepore, J. (L 1-2)	2113	2:14
Mar 04, 2017	DARTMOUTH	W	3-2	9	4-5-0	0-0-0	Bartow, F. (W 1-0)	3088	2:50
Mar 05, 2017	DARTMOUTH	L	0-5	9	4-6-0	0-0-0	Mediavilla (L 0-3)	2627	2:41
Mar 07, 2017	FIU	L	1-12	9	4-7-0	0-0-0	Veliz, G. (L 0-1)	2440	2:58
Mar 08, 2017	at FIU	L	2-3	9	4-8-0	0-0-0	Bartow, F. (L 1-1)	1564	2:50
* Mar 10, 2017	#23 GEORGIA TECH	W	10-8	9	5-8-0	1-0-0	Maury Jr., A (W 1-0)	2546	3:18
* Mar 11, 2017	#23 GEORGIA TECH	L	5-7	(11)	5-9-0	1-1-0	Cabezas, A. (L 0-1)	2577	4:17
* Mar 12, 2017	#23 GEORGIA TECH	W	17-7	9	6-9-0	2-1-0	Mediavilla (W 1-3)	2957	3:23
Mar 14, 2017	MAINE	W	4-3	9	7-9-0	2-1-0	McKendry, E. (W 2-0)	2327	2:16
Mar 15, 2017	MAINE	W	7-2	9	8-9-0	2-1-0	Veliz, G. (W 1-1)	2431	3:02
* Mar 17, 2017	at NC State	L	3-5	9	8-10-0	2-2-0	Cabezas, A. (L 0-2)	2463	2:47
* Mar 18, 2017	at NC State	L	2-5	9	8-11-0	2-3-0	McKendry, E. (L 2-1)	2511	4:24
* Mar 19, 2017	at NC State	W	7-5	9	9-11-0	3-3-0	Mediavilla (W 2-3)	2897	2:50
Mar 22, 2017	FLORIDA ATLANTIC	W	7-5	9	10-11-0	3-3-0	Veliz, G. (W 2-1)	2375	2:50
* Mar 24, 2017	at #8 North Carolina	L	2-7	9	10-12-0	3-4-0	Lepore, J. (L 1-3)	1063	3:08
* Mar 25, 2017	at #8 North Carolina	L	3-6	9	10-13-0	3-5-0	Bargfeldt, J (L 1-2)	2476	3:05
* Mar 26, 2017	at #8 North Carolina	W	6-2	9	11-13-0	4-5-0	Mediavilla (W 3-3)	1110	3:05
Mar 29, 2017	at #9 FGCU Eagles	L	0-3	9	11-14-0	4-5-0	Veliz, G. (L 2-2)	2074	2:26
* Mar 31, 2017	WAKE FOREST	L	1-2	9	11-15-0	4-6-0	Lepore, J. (L 1-4)	2844	2:56
* Apr 01, 2017	WAKE FOREST	W	5-1	9	12-15-0	5-6-0	Bargfeldt, J (W 2-2)	2880	2:52
* Apr 02, 2017	WAKE FOREST	L	0-9	9	12-16-0	5-7-0	Mediavilla (L 3-4)	2431	2:31
Apr 05, 2017	ST. THOMAS	W	14-2	9	13-16-0	5-7-0	Veliz, G. (W 3-2)	2446	3:24
* Apr 08, 2017	DUKE	W	9-7	9	14-16-0	6-7-0	Maury Jr., A (W 2-0)	2839	2:53
* Apr 09, 2017	DUKE	W	7-0	9	15-16-0	7-7-0	Bargfeldt, J (W 3-2)	2772	3:20
* Apr 10, 2017	DUKE	L	2-5	(10)	15-17-0	7-8-0	Bartow, F. (L 1-2)	2458	3:19
Apr 12, 2017	FGCU EAGLES	L	4-5	9	15-18-0	7-8-0	Maury Jr., A (L 2-1)	2474	4:35
* Apr 14, 2017	at Pittsburgh-1	L	3-10	9	15-19-0	7-9-0	Lepore, J. (L 1-5)	338	3:21
* Apr 14, 2017	at Pittsburgh-2	W	1-0	9	16-19-0	8-9-0	Bargfeldt, J (W 4-2)	737	2:50
* Apr 15, 2017	at Pittsburgh	W	5-3	9	17-19-0	9-9-0	Mediavilla (W 4-4)	817	2:57
Apr 19, 2017	FLORIDA ATLANTIC	W	8-2	9	18-19-0	9-9-0	McKendry, E. (W 3-1)	2335	2:46

^{* =} Conference game







⁽⁾ extra inning game





2017 Miami Hurricanes Baseball Games Summary for Miami (FL) (as of Apr 20, 2017) (All games)



Score Miami Oppone		ngs	1 18 9	2 18 19	3 25 9	4 18 25	5 19 19	6 11 23	7 23 25	8 21 16	9 9 16	EX 0 5		otal 162 166
	F	Non-Co Hon Awa Ne Da Nig vs Le	Overa onference onference on game ay game outral sir ay game of game of starte	all ce ce es te es es es	18-19 9-9-10 13-9 5-10 0-0 6-8 12-11	9 9 0 0 3 1				Afte	t t t t r 8 le	eadin railin tie eadin railin railin tie	9 9 9 9 9 9	15-3 2-15 1-1 16-0 1-17 1-2 16-0 1-16 1-3
		1-Ří 2-Rí 5+Rí	ht starte in game in game in game a inning Shutou	es es es Js	13-10 3-5 5-6 5-6 0-2 3-6	5 3 5 2		Oni		Hit 0 1 2+ ent 0	hon hom	ne ru e run	n IS	8-16 8-1 2-2 9-13
		Scoring		าร	1-13 6-5	3		Орі		1	hon		n	5-2 4-4
			6-9 rur 10+ rur	ns ns	8-1 3-0	1)					1	error error	r	9-6 7-2 2-11
	Ор		0-2 rur 3-5 rur 6-9 rur 10+ rur	าร าร	10-4 5-7 3-5 0-3	7 5				o. mad	1	erro	r	5-9 3-6 10-4
	0	ored in 1 pp. sco Sc Opp. sc	red in 1 cores fir	st st	7-2 2-5 12-5 6-14	5 5		(ut-hit hit by Hi	opp		nţ	12-5 5-13 1-1
Record Runs W-L	d when 0 0-6	team s 1 1-2	scores: 2 0-5	3 2-3	4 1-		5 3-1	6 1-		7 4-0		3 -0	9 1-0	10+ 3-0
Record Runs W-L	0	oppon 1 1-2	2	3	4 1-		5 2-5	6 0-		7 2-2		3 -0	9 0-1	10+ 0-3
Record Inn. W-L	1	leadin 2 11-2	g afte r 3 13-2	4	5 15		6 15-3	7 16		8 16-0				
Record Inn. W-L	1	trailin 2 1-11	3	4	5 2-1	; 14	6 2-15		, 17	8 1-16				
Record Inn. W-L	1	tied a f 2 6-6	3	4 2-3		2	6 1-1		, 2	8 1-3				









2017 Miami Hurricanes Baseball Miscellaneous Stats for Miami (FL) (as of Apr 20, 2017) (All games)



Multiple Hit Games	2	3	4	5+	Total
Romy Gonzalez	9	1	-	-	10
Carl Chester	8	-	1	-	9
Michael Burns	6	1	-	-	7
James Davison	4	2	-	-	6
Edgar Michelangeli	5	-	-	-	5
Johnny Ruiz	2	1	-	-	3
Randy Batista	3	-	-	-	3
Brandon Gali	3	-	-	-	3
Christopher Barr	2	-	-	-	2
Joe Gomez	2	-	-	-	2
Hunter Tackett	1	-	-	-	1
Michael Amditis	-	1	-	-	1
TEAM	45	6	1	0	52

Multiple RBI Games	2	3	4	5+	Total
Romy Gonzalez	7	1	-	-	8
Carl Chester	6	-	1	-	7
Edgar Michelangeli	3	-	-	-	3
Michael Burns	-	2	-	1	3
Johnny Ruiz	2	1	-	-	3
Randy Batista	3	-	-	-	3
Michael Amditis	-	1	-	-	1
James Davison	1	-	-	-	1
Joe Gomez	-	1	-	-	1
Christopher Barr	-	1	-	-	1
Brandon Gali	1	-	-	-	1
TEAM	23	7	1	1	32

Hitting Streaks	Longest	Current
Carl Chester	9	4
Randy Batista	7	2
Romy Gonzalez	6	2
Johnny Ruiz	5	1
James Davison	4	2
Brandon Gali	4	-
Michael Burns	4	-
Edgar Michelangeli	4	4
Christopher Barr	3	-
Joe Gomez	3	-
Hunter Tackett	2	-
Nico Baldor	2	-
Michael Amditis	2	2
Gregory Veliz	1	-
Barry Buchowski	1	-

Reached Base Streaks	Longest	Current
Johnny Ruiz	21	1
Randy Batista	16	16
Carl Chester	15	9
Romy Gonzalez	12	5
Christopher Barr	10	10
James Davison	8	8
Michael Burns	7	-
Edgar Michelangeli	6	4
Hunter Tackett	6	1
Brandon Gali	6	-
Joe Gomez	5	1
Gregory Veliz	5	-
Barry Buchowski	5	-
Michael Amditis	2	2
Nico Baldor	2	-
Alex Sanchez	2	-





2017 Miami Hurricanes Baseball Team Game-by-Game for Miami (FL) (as of Apr 20, 2017) Batting (All games)

_ Date	Opponent	ab	r	h	rbi	2b	3b	hr	tb	bb	ibb	sb	CS	hbp	sac	sf	gdp	k	ро	а	е	lob	avq
Feb 17	RUTGERS	30	3	4	2	1	0	1	8	3	0	0	0	0	0	0	1	9	27	8	0	6	.133
Feb 18	RUTGERS	31	8	8	8	3	0	0	11	4	0	3	0	0	0	0	0	5	27	10	1	3	.197
Feb 19	RUTGERS	34	6	8	6	2	0	0	10	10	0	3	1	2	0	0	0	9	27	14	6	13	.211
Feb 24	at Florida	30	0	2	0	1	0	0	3	1	0	1	0	0	0	0	0	9	24	6	0	4	.176
Feb 25	at Florida	30	0	5	0	0	0	0	5	3	0	2	1	0	0	0	1	13	24	8	1	6	.174
Feb 26	at Florida	30	2	5	2	0	0	2	11	5	0	0	0	1	1	0	1	11	24	15	3	8	.173
03/01/17	at Florida Atlantic	31	5	7	5	1	0	1	11	5	0	1	1	1	1	0	0	11	27	10	1	6	.181
Mar 03	DARTMOUTH	28	0	2	0	1	0	0	3	1	0	0	0	0	0	0	0	12	27	14	0	2	.168
Mar 04	DARTMOUTH	30	3	8	2	1	0	0	9	2	1	1	0	1	0	0	1	5	27	11	0	5	.179
Mar 05	DARTMOUTH	35	0	8	0	0	0	0	8	1	0	0	0	1	0	0	0	8	27	12	3	10	.184
Mar 07	FIU	29	1	3	1	1	0	0	4	4	0	0	1	0	0	0	0	11	27	14	2	5	.178
Mar 08	at FIU	29	2	3	2	1	0	0	4	5	0	0	1	1	1	0	0	12	26	12	0	7	.172
*Mar 10	GEORGIA TECH	30	10	10	9	2	3	0	18	7	0	2	0	2	3	1	0	11	27	5	1	9	.184
*Mar 11	GEORGIA TECH	42	5	12	5	2	0	1	17	7	3	1	2	4	1	1	0	10	33	11	3	17	.194
*Mar 12	GEORGIA TECH	37	17	15	15	2	0	2	23	9	1	3	0	4	2	0	1	7	27	3	2	11	.210
Mar 14	MAINE	24	4	3	3	1	0	1	7	5	0	1	2	1	1	0	0	6	27	16	1	3	.206
Mar 15	MAINE	30	7	8	6	1	0	0	9	13	0	1	0	1	0	0	2	5	27	10	1	13	.209
*Mar 17	at NC State	28	3	5	3	0	0	2	11	5	0	0	1	0	2	1	1	13	24	9	0	6	.208
*Mar 18	at NC State	29	2	6	2	1	1	0	9	5	0	1	0	0	2	0	2	6	24	11	0	7	.208
*Mar 19	at NC State	35	7	6	5	0	0	0	6	6	0	1	0	1	0	0	0	9	27	11	2	8	.206
Mar 22	FLORIDA ATLANTIC	31	7	9	7	0	1	2	17	5	0	1	1	1	0	0	0	5	27	7	0	6	.210
*Mar 24	at North Carolina	30	2	5	1	0	0	0	5	5	0	0	0	0	0	0	2	11	24	7	2	6	.208
*Mar 25	at North Carolina	35	3	10	3	0	0	0	10	2	0	0	0	1	1	0	1	7	24	8	4	9	.212
*Mar 26	at North Carolina	35	6	7	5	0	1	0	9	2	0	1	0	1	1	1	0	5	27	8	0	7	.211
Mar 29	at FGCU Eagles	29	0	2	0	0	0	0	2	1	0	0	0	0	0	0	1	10	24	6	0	3	.206
*Mar 31	WAKE FOREST	32	1	7	1	2	0	0	9	1	0	2	0	2	2	0	0	12	27	10	3	9	.206
*Apr 01	WAKE FOREST	30	5	8	4	2	0	0	10	1	0	4	0	2	2	1	0	8	27	11	0	7	.209
*Apr 02	WAKE FOREST	30	0	3	0	2	0	0	5	0	0	0	0	0	0	0	0	5	27	11	2	3	.205
Apr 05	ST. THOMAS	33	14	8	12	1	0	1	12	16	0	5	0	1	0	0	0	4	27	4	0	12	.206
*Apr 08	DUKE	35	9	9	8	3	0	1	15	3	0	0	0	0	0	0	0	10	27	11	1	3	.208
*Apr 09	DUKE	32	7	9	7	1	0	1	13	6	0	0	0	1	3	0	0	3	27	8	0	11	.210
*Apr 10	DUKE	33	2	5	2	1	0	0	6	1	0	0	0	1	1	0	1	9	30	12	1	4	.209
Apr 12	FGCU EAGLES	33	4	9	3	1	0	0	10	5	0	4	0	0	3	0	0	11	27	11	2	10	.211
*Apr 14	at Pittsburgh	32	3	9	3	1	0	0	10	5	0	1	2	4	1	0	1	8	24	8	2	12	.213
*Apr 14	at Pittsburgh	27	1	4	1	0	0	1	7	5	0	0	1	2	1	0	1	8	27	5	0	7	.211
*Apr 15	at Pittsburgh	33	5	10	5	1	0	1	14	4	0	0	1	0	2	0	0	7	27	14	0	7	.214
Apr 19	FLORIDA ATLANTIC	28	8	6	7	2	0	0	8	7	0	0	1	2	0	2	0	5	27	8	1	7	.214
Totals		1160	162	248	145	38	6	17	349	170	5	39	16	38	31	7	17	310	980	359	45	272	.214





2017 Miami Hurricanes Baseball Team Game-by-Game for Miami (FL) (as of Apr 20, 2017) Pitching (All games)

Date	Opponent	ip	h	r	er	bb	SO	2b	3b	hr	wp	bk	hbp	dp	ibb	score	w-l	SV	era
Feb 17	RUTGERS	9.0	3	0	0	1	9	0	0	0	1	0	0	1	0	3-0	1-0	1	0.00
Feb 18	RUTGERS	9.0	9	4	3	3	7	0	0	2	0	0	1	2	0	8-4	2-0	1	1.50
Feb 19	RUTGERS	9.0	16	17	14	9	4	5	0	1	0	1	0	2	1	6-17	2-1	1	5.67
Feb 24	at Florida	8.0	8	1	1	3	8	0	1	0	0	0	1	1	0	0-1	2-2	1	4.63
Feb 25	at Florida	8.0	3	2	2	4	6	1	0	2	0	0	0	1	0	0-2	2-3	1	4.19
Feb 26	at Florida	8.0	9	6	4	7	7	3	0	0	1	0	0	1	0	2-6	2-4	1	4.24
03/01/17	at Florida Atlantic	9.0	7	2	2	4	6	2	0	0	0	0	2	1	0	5-2	3-4	2	3.90
Mar 03	DARTMOUTH	9.0	5	1	1	4	7	2	1	0	0	0	1	2	1	0-1	3-5	2	3.52
Mar 04	DARTMOUTH	9.0	6	2	2	4	10	0	0	2	0	0	1	2	0	3-2	4-5	2	3.35
Mar 05	DARTMOUTH	9.0	7	5	2	4	6	0	0	1	2	1	0	0	0	0-5	4-6	2	3.21
Mar 07	FIU	9.0	12	12	12	6	11	3	0	2	0	0	3	0	0	1-12	4-7	2	4.03
Mar 08	at FIU	8.2	6	3	2	3	9	1	0	0	0	0	0	0	1	2-3	4-8	2	3.87
*Mar 10	GEORGIA TECH	9.0	12	8	8	3	10	3	0	1	1	1	1	0	0	10-8	5-8	3	4.20
*Mar 11	GEORGIA TECH	11.0	12	7	5	5	12	4	0	0	0	0	1	0	1	5-7	5-9	3	4.19
*Mar 12	GEORGIA TECH	9.0	12	7	7	2	15	4	0	4	1	0	0	0	0	17-7	6-9	3	4.38
Mar 14	MAINE	9.0	8	3	2	2	9	1	0	1	0	0	2	0	0	4-3	7-9	4	4.23
Mar 15	MAINE	9.0	7	2	2	4	10	1	0	0	1	0	2	0	0	7-2	8-9	5	4.09
*Mar 17	at NC State	8.0	9	5	5	4	9	4	0	0	3	0	0	0	0	3-5	8-10	5	4.17
*Mar 18	at NC State	8.0	10	5	5	2	4	2	1	0	1	0	0	1	0	2-5	8-11	5	4.24
*Mar 19	at NC State	9.0	5	5	3	4	6	1	0	1	0	0	1	1	0	7-5	9-11	6	4.18
Mar 22	FLORIDA ATLANTIC	9.0	6	5	5	4	9	1	0	2	0	0	3	0	0	7-5	10-11	6	4.22
*Mar 24	at North Carolina	8.0	10	7	6	8	2	0	0	0	0	0	2	0	0	2-7	10-12	6	4.32
*Mar 25	at North Carolina	8.0	4	6	4	6	2	1	1	2	0	0	1	0	0	3-6	10-13	6	4.33
*Mar 26	at North Carolina	9.0	11	2	2	2	3	0	0	0	0	0	1	1	0	6-2	11-13	7	4.23
Mar 29	at FGCU Eagles	8.0	6	3	3	4	6	1	0	0	0	0	0	0	0	0-3	11-14	7	4.20
*Mar 31	WAKE FOREST	9.0	2	2	2	6	10	0	0	0	1	0	1	2	0	1-2	11-15	7	4.11
*Apr 01	WAKE FOREST	9.0	7	1	1	3	10	1	0	0	1	0	0	1	0	5-1	12-15	7	3.99
*Apr 02	WAKE FOREST	9.0	11	9	8	4	9	1	0	4	2	0	1	0	0	0-9	12-16	7	4.14
Apr 05	ST. THOMAS	9.0	5	2	2	2	12	2	1	0	0	0	0	0	0	14-2	13-16	7	4.06
*Apr 08	DUKE	9.0	8	7	7	2	8	4	0	1	4	0	2	0	0	9-7	14-16	7	4.16
*Apr 09	DUKE	9.0	8	0	0	4	7	0	0	0	0	0	0	1	0	7-0	15-16	7	4.03
*Apr 10	DUKE	10.0	11	5	5	6	12	2	0	0	0	0	1	0	0	2-5	15-17	7	4.04
Apr 12	FGCU EAGLES	9.0	4	5	2	6	6	0	0	0	1	0	1	1	0	4-5	15-18	7	3.98
*Apr 14	at Pittsburgh	8.0	12	10	5	6	7	2	1	0	2	0	1	1	0	3-10	15-19	7	4.02
*Apr 14	at Pittsburgh	9.0	2	0	0	4	9	0	0	0	1	0	0	0	0	1-0	16-19	8	3.91
*Apr 15	at Pittsburgh	9.0	12	3	3	2	5	2	0	0	0	1	1	2	0	5-3	17-19	9	3.88
Apr 19	FLORIDA ATLANTIC	9.0	5	2	2	3	7	0	0	1	1	0	0	1	0	8-2	18-19	9	3.83
Totals		326.2	290	166	139	150	289	54	6	27	24	4	31	25	4	162-166	18-19	9	3.83









2016 Miami Hurricanes Baseball #3 Miami (FL) at #12 Florida State



bf np

2

7

17 779 33

May 19, 2016 at Tallahassee, Fla. (Dick Howser)

Miami (FL) 4 (42-9,20-6 ACC)

Florida State 2 (33-18,15-9 ACC)

Player	ab	r	h	rbi	bb	so	ро	а	lob
Carl Chester cf	3	0	1	0	0	0	0	0	0
Christopher Barr 1b	4	0	0	0	0	1	11	0	0
Zack Collins c	3	1	0	0	1	2	5	1	0
Brandon Lopez ss	3	2	0	0	0	0	1	3	0
Johnny Ruiz 2b	2	1	1	1	1	1	4	5	0
Willie Abreu rf	3	0	1	1	1	0	2	0	0
Randy Batista dh	4	0	1	2	0	2	0	0	0
Jacob Heyward If	3	0	0	0	1	1	4	0	2
Edgar Michelangeli 3b	3	0	0	0	0	2	0	2	2
Andrew Cabezas p	0	0	0	0	0	0	0	2	0
Devin Meyer p	0	0	0	0	0	0	0	0	0
Frankie Bartow p	0	0	0	0	0	0	0	1	0
Bryan Garcia p	0	0	0	0	0	0	0	0	0
Totals	28	4	4	4	4	9	27	14	4

Player	ab	r	h	rbi	bb	so	ро	a	lob
Walls, Taylor ss	3	0	0	0	2	1	3	4	1
Sansone, John 3b	4	0	1	0	0	0	1	2	3
Lueck, Jackson If	4	0	0	0	0	2	0	1	1
Raleigh, Cal c	4	0	1	0	0	0	9	3	1
Nieporte, Quincy dh	3	1	1	0	0	0	0	0	0
Graganella, Nick pr/rf	0	0	0	0	0	0	1	0	0
Busby, Dylan 1b	4	1	2	0	0	0	6	0	1
Petrey, Donovan rf	2	0	1	1	0	0	1	0	0
Wells Jr., Steven rf	1	0	0	0	1	0	2	0	0
DeLuzio, Ben cf	2	0	0	0	1	1	4	0	1
Henderson, Matt 2b	3	0	0	1	1	0	0	0	2
Carlton, Drew p	0	0	0	0	0	0	0	0	0
Voyles, Jim p	0	0	0	0	0	0	0	0	0
Haney, Chase p	0	0	0	0	0	0	0	0	0
Kinney, Matthew p	0	0	0	0	0	0	0	0	0
Byrd, Alec p	0	0	0	0	0	0	0	0	0
Totals	30	2	6	2	5	4	27	10	10

Score by Innings	1	2	3	4	5	6	7	8	9	R	Н	<u>E</u>
Miami (FL)	0	0	0	0	1	0	2	0	1	4	4	0
Florida State	0	2	0	0	0	0	0	0	0	2	6	1

E - Raleigh, C(7). DP - UM 2. LOB - UM 4; Seminoles 10. 2B - Batista, R.(1); Sansone, J(22); Raleigh, C(14); Nieporte, Q(10); Busby, D 2(12). 3B - Ruiz, J.(2); Abreu, W.(2). HBP - Chester, C.; Lopez, B.; Sansone, J; Lueck, J; Nieporte, Q; DeLuzio, B. SH - Ruiz, J.(3). SB - DeLuzio, B(12). CS - Chester, C. 2(7).

Miami (FL)	ip	h	r	er	bb	so	ab	bf	np	Florida State	ip	h	r	er	bb	so	ab	
Andrew Cabezas	4.2	3	2	2	3	3	16	22	99	Carlton, Drew	5.0	2	1	1	0	6	16	1
Devin Meyer	1.1	1	0	0	1	1	4	5	26	Voyles, Jim	1.2	1	2	1	3	1	5	
Frankie Bartow	2.0	2	0	0	0	0	7	8	19	Haney, Chase	0.1	0	0	0	0	1	1	
Bryan Garcia	1.0	0	0	0	1	0	3	4	17	Kinney, Matthew	1.0	0	0	0	0	0	2	
										Byrd, Alec	1.0	1	1	1	1	1	4	

Win - Meyer, D. (1-0). Loss - Voyles, Jim (6-1). Save - Garcia, B. (13). WP - Meyer, D.(2); Garcia, B.(3). HBP - by Cabezas, A. (Nieporte, Q); by Cabezas, A. (DeLuzio, B); by Carlton, D (Lopez, B.); by Cabezas, A. (Sansone, J); by Bartow, F. (Lueck, J); by Haney, C (Chester, C.). Pitches/strikes: Cabezas, A. 99/58; Meyer, D. 26/13; Bartow, F. 19/14; Garcia, B. 17/9; Carlton, D 77/53; Voyles, Jim 33/16; Haney, C 9/4; Kinney, M 7/6; Byrd, A 18/11.

Umpires - HP: Bryant Woodall 1B: Gregory Street 2B: Darren Spagnardi 3B: Chris Ward

Start: 7:03 pm Time: 3:07 Attendance: 4156

Haney, C faced 1 batter in the 8th.









2016 Miami Hurricanes Baseball #3 Miami (FL) at #12 Florida State (Game 1)



May 21, 2016 at Tallahassee, Fla. (Dick Howser)

Miami (FL) 8 (43-9,21-6 ACC)

Player ab r h rbi bb so po a lob Carl Chester cf Christopher Barr 1b Zack Collins c Brandon Lopez ss n Johnny Ruiz 2b Willie Abreu rf Randy Batista dh Ryan Alvarez ph 1 0 Romy Gonzalez ph Jacob Heyward If Edgar Michelangeli 3b Michael Mediavilla p 0 0 0 0 Frankie Bartow p Bryan Garcia p Totals 8 13 2 10

Florida State 5 (33-19,15-10 ACC)

Player	ab	r	h	rbi	bb	so	ро	а	lob
Walls, Taylor ss	4	0	0	0	1	1	0	0	7
Sansone, John 3b	4	0	0	0	1	1	0	2	0
Raleigh, Cal c	2	0	0	0	0	1	5	0	0
Bussey, Bryan c	2	0	0	0	1	0	6	1	0
Busby, Dylan 1b	5	0	0	0	0	4	5	0	1
Nieporte, Quincy dh	3	0	1	0	0	0	0	0	0
Graganella, Nick pr/dh	2	2	1	0	0	1	0	0	0
Lueck, Jackson If	5	2	3	1	0	2	3	0	2
DeLuzio, Ben cf	1	0	0	0	2	0	2	0	0
Truluck, Hank ph/dh	1	0	0	0	0	0	0	0	0
Henderson, Matt 2b	3	1	1	0	1	0	0	2	0
Wells Jr., Steven rf	2	0	1	2	0	0	3	2	0
Petrey, Donovan ph/rf	1	0	1	1	0	0	1	0	0
Sands, Cole p	0	0	0	0	0	0	1	0	0
Compton, Mike p	0	0	0	0	0	0	0	0	0
Zirzow, Will p	0	0	0	0	0	0	0	0	0
Karp, Andrew p	0	0	0	0	0	0	1	0	0
Kinney, Matthew p	0	0	0	0	0	0	0	0	0
Totals	35	5	8	4	6	10	27	7	10

Score by Innings	1	2	3	4	5	6	7	8	9	R	Н	E
Miami (FL)	1	1	2	4	0	0	0	0	0	8	13	2
Florida State	Λ	1	Λ	1	Λ	1	Λ	2	Λ	5	R	1

E - Chester, C.(2); Michelangeli(3); Raleigh, C(8). DP - Seminoles 1. LOB - UM 8; Seminoles 10. 2B - Barr, C.(5); Lopez, B.(13); Ruiz, J.(12); Nieporte, Q(11). HR - Collins, Z.(11); Abreu, W.(10). HBP - Chester, C.; Ruiz, J.. SF - Lopez, B.(3); Wells Jr., S(1). SB - Batista, R.(7). Reached on CI - Barr, C..


Miami (FL)	ip	h	r	er	bb	so	ab	bf	np
Michael Mediavilla	6.0	5	3	3	4	4	23	28	112
Frankie Bartow	2.0	3	2	0	0	3	9	9	36
Bryan Garcia	1.0	0	0	0	2	3	3	5	23

Florida State	ip	h	r	er	bb	so	ab	bf	np
Sands, Cole	3.1	6	5	5	1	4	15	17	85
Compton, Mike	0.2	3	3	2	0	0	4	6	30
Zirzow, Will	3.0	1	0	0	1	3	9	10	45
Karp, Andrew	1.1	3	0	0	0	2	7	7	26
Kinney, Matthew	0.2	0	0	0	0	1	2	3	7

Win - Mediavilla (10-1). Loss - Sands, C (4-6). Save - Garcia, B. (14). WP - Sands, C(7). HBP - by Compton, M (Chester, C.); by Kinney, M (Ruiz, J.). PB - Raleigh, C(14); Bussey, B(5). CI - Raleigh, C. Pitches/strikes: Mediavilla 112/68; Bartow, F. 36/22; Garcia, B. 23/14; Sands, C 85/48; Compton, M 30/19; Zirzow, W 45/26; Karp, A 26/17; Kinney, M 7/5.

Umpires - HP: Gregory Street 1B: Darren Spagnardi 2B: Chris Ward 3B: Bryant Woodall

Start: 11:03pm Time: 3:24 Attendance:











2016 Miami Hurricanes Baseball #3 Miami (FL) at #12 Florida State (Game 2) May 21, 2016 at Tallahasse, Fla. (Dick Howser)



Miami (FL) 2 (43-10,21-7 ACC)

Florida State 3 (34-19,16-10 ACC)

Player	ab	r	h	rbi	bb	so	ро	а	lob
Carl Chester cf	3	0	0	0	0	2	3	0	0
Christopher Barr 1b	4	0	0	0	0	3	6	2	0
Zack Collins dh	3	0	1	0	0	1	0	0	2
Romy Gonzalez ph	1	0	0	0	0	0	0	0	0
Brandon Lopez ss	4	0	0	0	0	1	0	1	1
Johnny Ruiz 2b	3	0	0	0	1	2	1	3	0
Willie Abreu rf	4	1	1	1	0	0	4	0	0
Jacob Heyward If	4	1	2	0	0	0	4	0	0
Edgar Michelangeli 3b	3	0	1	0	0	1	0	4	0
Joe Gomez c	4	0	0	1	0	1	6	1	1
Danny Garcia p	0	0	0	0	0	0	0	1	0
Keven Pimentel p	0	0	0	0	0	0	2	0	0
Devin Meyer p	0	0	0	0	0	0	0	0	0
Thomas Woodrey p	0	0	0	0	0	0	1	1	0
Ryan Guerra p	0	0	0	0	0	0	0	0	0
Totals	33	2	5	2	1	11	27	13	4

Player	ab	r	h	rbi	bb	so	ро	а	lob
Walls, Taylor ss	5	0	1	0	0	2	1	1	0
Sansone, John 3b	4	1	1	0	1	0	0	3	0
Raleigh, Cal c	4	0	3	1	1	1	10	1	1
Nieporte, Quincy dh	5	0	0	0	0	1	0	0	5
Lueck, Jackson If	3	2	2	1	2	0	0	0	0
Graganella, Nick cf	1	0	0	0	0	0	2	0	0
Petrey, Donovan ph/rf	1	0	0	0	1	0	1	0	0
Wells Jr., Steven rf	1	0	0	1	0	0	0	0	0
DeLuzio, Ben ph/cf	3	0	1	0	0	0	3	0	0
Henderson, Matt 2b	2	0	0	0	0	1	2	4	2
Busby, Dylan 1b	4	0	1	0	0	0	8	3	3
Holton, Tyler p	0	0	0	0	0	0	1	0	0
Byrd, Alec p	0	0	0	0	0	0	0	1	0
Voyles, Jim p	0	0	0	0	0	0	0	0	0
Kinney, Matthew p	0	0	0	0	0	0	1	0	0
Warmoth, Tyler p	0	0	0	0	0	0	1	0	0
Totals	33	3	9	3	5	5	30	13	11

Score by Innings	1	2	3	4	5	6	7	8	9	10	R	Н	<u>E</u>
Miami (FL)	0	0	1	0	0	0	1	0	0	0	2	5	0
Florida State	0	1	0	0	0	0	1	0	0	1	3	9	0

DP - Seminoles 1. LOB - UM 4; Seminoles 11. 2B - Heyward, J.(10); Raleigh, C(15). 3B - Lueck, J(2); Busby, D(4). HR - Abreu, W.(12); Lueck, J(2). HBP - Chester, C.; Henderson, M 2. SH - Petrey, D(2). SF - Michelangeli(4). SB - Lueck, J(2).

Miami (FL)	ip	h	r	er	bb	so	ab	bf	np	Florida State	ip	h	r	er	bb	so	ab	bf	np
Danny Garcia	3.0	2	1	1	1	2	10	12	55	5 Holton, Tyler	6.0	2	1	1	1	8	19	22	95
Keven Pimentel	3.0	3	0	0	2	1	11	14	46	Byrd, Alec	1.0	1	1	1	0	1	4	4	14
Devin Meyer	1.0	2	1	1	0	1	5	5	17	7 Voyles, Jim	1.0	0	0	0	0	2	3	3	16
Thomas Woodrey	1.2	1	0	0	2	1	5	8	22	2 Kinney, Matthew	1.1	0	0	0	0	0	4	4	21
Ryan Guerra	0.1	1	1	1	0	0	2	2	3	Warmoth, Tyler	0.2	2	0	0	0	0	3	3	8

Win - Warmoth, T (1-1). Loss - Guerra, R. (1-1). Save - None.

HBP - by Garcia, D. (Henderson, M); by Holton, T (Chester, C.); by Pimentel, K. (Henderson, M). PB - Gomez, J.(1). Pitches/strikes: Garcia, D. 55/32; Pimentel, K. 46/27; Meyer, D. 17/12; Woodrey, T. 22/12; Guerra, R. 3/3; Holton, T 95/62; Byrd, A 14/10; Voyles, Jim 16/9; Kinney, M 21/13; Warmoth, T 8/5.

Umpires - HP: Darren Spagnardi 1B: Chris Ward 2B: Bryant Woodall 3B: Gregory State

Start: 3:13pm Time: 3:05 Attendance: 5024

