

# 2014 MIAMI BASEBALL GAME NOTES

Miami Athletic Communications • 5821 San Amaro Drive • Coral Gables, FL 33146

HurricaneSports.com • Facebook: Facebook.com/TheUBaseball • Twitter: @CanesBaseball • Instagram: @TheUBaseball Home to Four National Championships (1982, 1985, 1999, 2001) and 41 Consecutive NCAA Postseason Appearances

# **GAME INFORMATION**

Dates: Wednesday, April 23, 2014

Game Times: 6:30 p.m.

Site: Boca Raton, Fla. / FAU Baseball Stadium (2,000)

Student Radio: WVUM 90.5 FM | WVUM.org
• Talent: Oliver Redsten, Dan Kane

Live Stats: HurricaneSports.com

Twitter Updates: @CanesBaseball / @HurricaneSports

Postgame Recap: HurricaneSports.com

Series: Miami leads, 54-12 Miami: Miami leads, 46-10 Boca Raton: Miami leads, 7-2 Neutral Site: Miami leads, 1-0

First Meeting: March 14, 1973 — Miami lost, 1-3 Last Meeting: April 16, 2014 · Miami won, 2-1

Streak: Miami, one win

### #11 MIAMI

28-13, 16-5 ACC

**2013:** 37-25, 14-16 ACC (fifth, Coastal) **Last Game:** April 21, 2014 (Coral Gables, Fla.)

6-3 win, Notre Dame

Head Coach: Jim Morris (Elon, 1973)
DI Career: 1,419-625-4 (33rd season)
at UM: 915-358-3 (21st season)

vs FAU: 36-8-0

Starting Pitcher: SR RHP Javi Salas (2-3, 3.18 ERA)

### **FAU** 21-18, 9-12 C-USA

**2013:** 42-22, 19-10 Conference USA **Last Game:** April 20, 2014 (Miami, Fla.)

6-1 win, FIU

Head Coach: John McCormack (Lynn, 1990)
Career: 194-137 (sixth season)
194-137 (sixth season)

Twitter: @FAU\_Baseball

Starting Pitcher: FR LHP Sean Labsan (0-1, 3.78 ERA)

### GAME 42

### BOCA RATON, Fla. (FAU Baseball Stadium)



#11 MIAMI HURRICANES (28-13, 16-5 ACC)

Head Coach: Jim Morris (Elon, 1973)

Career Record: 1.419-625-4 (33rd season) | Record at Miami: 915-358-3 (21st season)

PLONIDA ATLANTIC

FAU OWLS (21-18, 9-12 Conference USA)


Head Coach: John McCormack (Lynn, 1990)

Career Record: 194-137 (sixth season) | Record at FAU: 194-137 (sixth season)

## MIDWEEK STORY LINES

- After wrapping up a seven-game homestand, No. 11 Miami will make the short trip to Boca Raton for the season series
  rubber match against FAU. The Hurricanes captured a 2-1 win last Wednesday against FAU, but fell 5-2 in game one.
- . Miami leads the all-time series over the Owls by a 54-12 record, including seven of the last 10 head-to-head match-ups.
- Miami is ranked in the top 25 in every major college baseball poll. The Hurricanes check in at No. 11 in Collegiate
   Baseball Newspaper's rankings, No. 15 in Baseball America, No. 19 in the USA Today Coaches Poll and No. 19 by NCBWA.
- Bolstered by their recent 14-game winning streak, Miami has already surpassed their 2013 ACC win total (14) with a 16-5 record in league play. Miami is in a three-way tie for the best record in the ACC with No. 1 Virginia and No. 4 FSU.
- Miami is rated No. 23 in the latest WarrenNolan.com RPI projections (April 22), and the team boasts nine wins against teams in the top 100 RPI. The Hurricanes' strength of schedule is rated No. 39 by Warren Nolan with three ACC series left.
- Head coach Jim Morris won his 900th game as Hurricanes skipper in the team's series-opening victory over No. 3 Virginia (March 22). He also won his 1,400th game as Division I coach during Miami's sweep of Boston College (March 8).
- The Hurricanes have not lost a game started by junior lefthander Chris Diaz dating back to May 24, 2013 a stretch of 11 consecutive starts, including his first 10 of the 2014 season. Diaz is 6-0 and ranks 14th in the ACC with a 2.48 ERA

# **PROJECTED STARTERS**



Miami: **Javi Salas** 3-3, 2.70 ERA



FAU: Sean Labsan 0-1, 3.78 ERA

# ATHLETICS COMMUNICATIONS

Camron Ghorbi Assistant Communications Director



	POTENTIAL STARTING LINEUP Pos. # Player AVG AB R H 2B 3B HR RBI SB-SBA														
POS.	#	Player	AVG	AD	n	п	ZD	JB	пп	KDI	2D-2DA				
C	40	Garrett Kennedy	.196	92	12	18	3	0	2	13	1-1				
1B	27	<b>Brad Fieger</b>	.224	147	16	33	9	0	1	26	0-1				
2B	7	Alex Hernandez	.221	141	17	29	6	0	0	17	3-5				
3B	42	Edgar Michelangeli	.250	28	2	7	3	0	0	7	0-1				
SS	51	<b>Brandon Lopez</b>	.220	109	12	24	3	1	0	18	3-6				
LF	9	Tyler Palmer	.275	149	29	41	8	3	2	22	13-17				
CF	36	Dale Carey	.306	160	38	49	12	1	5	15	10-16				
RF	13	Willie Abreu	.291	141	23	41	5	1	1	21	3-4				
DH	0	<b>Zack Collins</b>	.281	128	19	36	10	2	6	32	0-0				











#### 2014 SCHEDULE (28-12, 16-5 ACC) DATE DAY OPPONENT TIME (ET) Feb. 14 Friday MAINE (W. 6-1) 7:00 p.m. Feb. 15 MAINE (L, 1-3) 7:00 p.m. Saturday 12:00 p.m. Feh 16 MAINE (W, 11-2) Sunday Feb. 19 Wednesday FLORIDA ATLANTIC (L, 2-5) 6:00 p.m. Feb. 21 Friday FLORIDA (W, 6-4) 7:00 p.m. Feb. 22 FLORIDA (W. 5-2) Saturday 7:00 p.m. FLORIDA (L, 4-6) 1:00 p.m. Feb. 23 Sunday Feb. 26 Wednesday at Miami Marlins (exhibition) (L, 2-5) 1:05 p.m. Feb. 28 4:00 p.m. Friday at Florida State (W, 3-1) March 1 at Florida State (L, 2-10) 2:00 p.m. Saturday March 2 Sunday at Florida State (L. 6-13) 1:00 p.m. March 4 Tuesday VILLANOVA (W, 17-0) 6:00 p.m. VILLANOVA (W, 7-2) March 5 Wednesday 6:00 p.m. 7:00 p.m. March 7 Friday **BOSTON COLLEGE\* (W, 6-2)** March 8 Saturday **BOSTON COLLEGE\* (W, 5-2)** 7:00 p.m. March 9 Sunday **BOSTON COLLEGE\* (W. 4-3)** 1:00 p.m. March 11 6:00 p.m. Tuesday BETHUNE-COOKMAN (L, 3-7) March 12 Wednesday at Stetson (L, 3-7) 6:00 p.m. at Georgia Tech\* (W, 10-8) March 14 7:00 p.m. Friday March 15\* Saturday at Georgia Tech\* (L, 7-13) 3:00 p.m. March 15\* 7:30 p.m. Saturday at Georgia Tech\* (L, 2-3) (10 inn.) March 18 Tuesday UCF (L, 2-9) 6:00 p.m. March 19 Wednesday at Florida Gulf Coast (W, 5-2) (10 inn.) 6:30 p.m. VIRGINIA\* (W, 7-1) 7:00 p.m. March 22 Saturday VIRGINIA\* (L, 3-8) (11 inn.) March 23 Sunday 7:00 p.m. March 24 Monday VIRGINIA\* (L, 5-3) 7:00 p.m. FLORIDA GULF COAST (W, 4-0) March 26 Wednesday 6:00 p.m. March 28 6:00 p.m. Friday at North Carolina State\* (W, 2-1) March 29 at North Carolina State\* (W, 2-1) Saturday 1:00 p.m. March 30 at North Carolina State\* (W, 12-5) 1:00 p.m. Sunday 6:00 p.m. BETHUNE-COOKMAN (W, 10-1) April 2 Wednesday April 4 at Virginia Tech\* (W, 8-7) 5:30 p.m. Friday April 5 Saturday at Virginia Tech\* (W, 4-3) 2:00 p.m. April 6 at Virginia Tech\* (W, 9-2) Sunday 1:00 p.m. April 9 Wednesday at UCF (W, 6-5) 6:30 p.m. PITTSBURGH\*(W, 12-2) April 11 Friday 7:00 p.m. April 12 PITTSBURGH\* (W. 1-0) 7:00 p.m. Saturday April 13 PITTSBURGH\* (W. 7-2) 1:00 p.m. Sunday FLORIDA ATLANTIC (W, 2-1) April 16 Wednesday 6:00 p.m. April 19 NOTRE DAME\* (W, 3-2) 7:00 p.m. Saturday April 20 NOTRE DAME\* (L, 4-7) 7:00 p.m. Sunday April 21 NOTRE DAME\* (W, 6-3) 7:00 p.m. Monday April 23 Wednesday at Florida Atlantic 6:00 p.m. April 25 Friday at Clemson\* 6:30 p.m. April 26 at Clemson\* 7:00 p.m. Saturday April 27 Sunday at Clemson\* 1:00 p.m. May 2 **ALABAMA STATE** 7:00 p.m. Friday May 3 Saturday **ALABAMA STATE** 7:00 p.m. May 4 Sunday **ALABAMA STATE** 1:00 p.m. May 7 Wednesday FLORIDA GULF COAST 7:00 p.m. May 9 6:00 p.m. Friday at Duke\* May 10 Saturday at Duke\* 1:00 p.m. May 11 Sunday at Duke\* 12:00 p.m. May 15 Thursday **NORTH CAROLINA\*** 7:30 p.m. 7:30 p.m. NORTH CAROLINA\* May 16 Friday May 17 Saturday **NORTH CAROLINA\*** 12:00 p.m.

May 20-25 2014 ACC Championship (Greensboro, N.C)
May 30 - June 25 2014 NCAA Baseball Championship

Home games in **BOLD CAPS**, played at Mark Light Field in Coral Gables, Fla.





# **UNIVERSITY INFORMATION**

01 01
Coral Gables, Fla.
15,629
1925
Hurricanes
Orange (PMS 1665), Green (PMS 3435) and White
Donna E. Shalala
Blake James
Atlantic Coast Conference
Alex Rodriguez Park at Mark Light Field / 4,999
305-284-2263

# **BASEBALL COACHING / SUPPORT STAFF**

Head Coach	Jim Morris					
Record at Miami / Seasons	915-358-3 (.717) / 20+					
Career Division I Record / Seasons	1,419-625-4 (.693) / 32+					
Career Coaching Record / Seasons	1,550-665-4 (.698) / 36+					

Assistant Coach / Recruiting Coordinator / Hitting
Assistant Coach / Pitching
Assistant Coach / Catchers
Gino DiMare (Miami, 1998)
J.D. Arteaga (Miami, 2002)
Rich Witten (Coastal Carolina, 2011)

Strength & Conditioning Coach
Athletic Trainer

Brian Gabriel (Incarnate Word, 1996)
Kenny Johnson (FIU, 2009)

Director of Baseball Operations / Camps Robert "G.M." McDaniel (FIU, 2003)

# PROGRAM HISTORY

First Year of Baseball	1940
All-Time Program Record	2,389-966-18 (.708)
College World Series Appearances / Last	23 / 2008
College World Series Record	47-38 (.553)
NCAA Regional Appearances/ Last	42 / 2013
NCAA Regional Record	116-41 (.739)
NCAA Super Regional Appearances / Last	10 / 2010
NCAA Super Regional Record	14-10 (.583)
Last Postseason Opponent	Oklahoma State / 2013
	Louisville (Ky.) Regional
Result	Lost, 1-7

# **POSTSEASON HISTORY**

National Championships: 4 (1982, 1985, 1999, 2001)

**College World Series Appearances: 23** (1974, 1978, 1979, 1980, 1981, 1982, 1984, 1985, 1986, 1988, 1989, 1992, 1994, 1995, 1996, 1997, 1998, 1999, 2001, 2003, 2004, 2006, 2008)


**Super Regional Appearances: 10** (1999, 2000, 2001, 2002, 2003, 2004, 2005, 2006, 2008, 2010)

Super Regional Titles: 6 (1999, 2001, 2003, 2004, 2006, 2008)

NCAA Regional Appearances: 42 (1971, 1973, 1974, 1975, 1976, 1977, 1978, 1979, 1980, 1981, 1982, 1983, 1984, 1985, 1986, 1987, 1988, 1989, 1990, 1991, 1992, 1993, 1994, 1995, 1996, 1997, 1998, 1999, 2000, 2001, 2002, 2003, 2004, 2005, 2006, 2007, 2008, 2009, 2010, 2011, 2012, 2013)

**NCAA Regional Titles: 27** (1974, 1978, 1979, 1980, 1981, 1982, 1984, 1985, 1986, 1988, 1989, 1992, 1994, 1995, 1996, 1997, 1998, 1999, 2001, 2002, 2003, 2004, 2005, 2006, 2008, 2010)





<sup>\*</sup> indicates Atlantic Coast Conference game



# **2014 UNIVERSITY OF MIAMI BASEBALL ROSTER**

No.	Name	Pos.	B/T	HT.	WT.	Year	Hometown / High School / Previous School
0	Zack Collins	С	L/R	6-3	220	Fr.	Pembroke Pines, Fla. / American Heritage
2	Laz Rivera	INF	R/R	6-0	180	Fr.	Miami, Fla. / Christopher Columbus
4	Johnny Ruiz	INF	L/R	5-11	195	Fr.	Coral Gables, Fla. / Westminster Christian
7	Alexander Hernandez	2B	R/R	5-8	170	Sr.	West Palm Beach, Fla. / Palm Beach Central / PBSC
8	David Thompson	3B	R/R	6-2	207	Soph.	Miami, Fla. / Westminster Christian
9	Tyler Palmer	OF	R/R	5-11	189	Sr.	Pembroke Pines, Fla. / University /Florida
10	John Lawroski	OF	R/R	5-10	180	Sr.	Ocala, Fla. / Trinity Catholic / Birmingham Southern
13	Willie Abreu	OF	L/L	6-3	225	Fr.	Hialeah, Fla. / Mater Academy
14	Danny Garcia	LHP	L/L	6-1	195	Fr.	Miami, Fla. / Westwood Christian
16	AJ Salcines	LHP	L/L	6-0	202	Sr.	Miami, Fla. / Florida Christian School
18	Chris Diaz	LHP	L/L	6-0	195	Jr.	Florida City, Fla. / Gulliver Prep
19	Bryan Garcia	RHP	R/R	6-1	195	Fr.	Miami, Fla. / Christopher Columbus
22	Javi Salas	RHP	R/R	6-4	227	Sr.	Coral Gables, Fla. / Christopher Columbus
24	Brad Zunica	1B/RHP	L/R	6-6	254	Fr.	Bradenton, Fla. / Lakewood Ranch
27	Brad Fieger	1B	R/R	6-1	193	Sr.	Naples, Fla. / Naples
28	Jacob Heyward	OF	R/R	6-1	201	Fr.	McDonough, Ga. / Eagle's Landing Christian
30	Andrew Suarez	LHP	L/L	6-0	205	R-Soph.	Miami, Fla. / Christopher Columbus
31	Sam Abrams	RHP	R/R	5-9	175	R-Jr.	Miami, Fla. / Killian
32	Adam Sargent	RHP	R/R	5-11	195	Sr.	Miami, Fla. / Miami Palmetto Senior
34	Derik Beauprez	RHP	L/R	6-5	233	Fr.	Cherry Hills Village, Colo. / Cherry Creek
36	Dale Carey	OF	R/R	6-2	207	Sr.	Marietta, Ga. / Wheeler
38	Ryan Otero	RHP	R/R	6-3	195	R-Soph.	Coral Gables, Fla. / Ransom Everglades School
39	Cooper Hammond	RHP	R/R	6-2	195	Fr.	Venice, Fla. / Venice Senior
40	Garrett Kennedy	С	L/R	6-1	205	Jr.	Davie, Fla. / Archbishop McCarthy
41	Ricky Eusebio	OF	R/R	5-10	175	Soph.	Homestead, Fla. / Gulliver Prep
42	Edgar Michelangeli	INF	R/R	6-0	205	R-Fr.	Miami, Fla. / Florida Christian
43	Thomas Woodrey	LHP	L/L	6-3	205	Soph.	Lighthouse Point, Fla. / Cardinal Gibbons
44	Sebastian Diaz	INF	R/R	6-1	170	Fr.	Southwest Ranches, Fla. / University
45	Chase Hodson	RHP	R/R	6-1	200	Jr.	Richmond, Texas / Travis / Alvin Community College
47	Enrique Sosa	RHP	R/R	5-8	180	Soph.	Panama City, Panama / Acad. Interamericana de Panama
48	Dylan White	LHP	L/L	6-5	230	Fr.	Sarasota, Fla. / Sarasota
49	Carlos Diaz	С	R/R	5-10	185	Fr.	Bayamon, Puerto Rico / Grandview Preparatory
51	Brandon Lopez	SS	R/R	6-1	170	Soph.	Miramar, Fla. / American Heritage
52	Daniel Sayles	LHP	L/L	6-4	212	Jr.	Wauwatosa, Wisc / Wauwatosa E / Sac. City College
77	Bryan Radziewski	LHP	L/L	5-9	195	R-Jr.	Miami, Fla. / Florida Christian School

Head Coach: Jim Morris, Elon (1973), 21st season

Assistant Coaches: Gino DiMare, Miami (1998), 15th season

J.D. Arteaga, Miami (2002), 12th season

Rich Witten, Coastal Carolina (2011), first season

Strength & Conditioning Coach: Brian Gabriel, Incarnate Word (1996), first season **Director of Baseball Operations & Camps:** Robert McDaniel, FIU (2003), 14th season

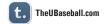
Athletic Trainer: Kenny Johnson, FIU (2009), second season Communications: Camron Ghorbi, Miami (2011), third season

### PRONUNCIATION GUIDE

John Lawroski Luh-RAW-skee uh-BRAY-oo Willie Abreu **AJ Salcines** sal-SEE-ness Brad Zunica Z00-nick-uh FEE-ger Brad Fieger boh-PRAY Derik **Beauprez** Ricky Eusebio you-SAY-bee-oh Edgar Michelangeli my-cuh-LANJ-uh-lee Bryan Radziewski rad-Z00-skee J.D. Arteaga are-tee-AH-gah











# **JIM MORRIS**

# **HEAD COACH**

## THE HURRICANES SKIPPER

1999 & 2001 National Coach of the Year (*Collegiate Baseball*)
1999 & 2001 National Coach of the year (*ABCA*)
1994 Coach of the Year (*Baseball America*)
2008 ACC Coach of the Year

In his 21st season at Miami, few programs have qualified for the College World Series as much as Jim Morris and his Hurricanes. Miami, which has qualified for the NCAA Tournament an NCAA-record 41 consecutive years, has made it to Omaha in 11 of Morris' 20 seasons in Coral Gables. Morris set an NCAA record for guiding a program to the CWS in each of his first six years at UM. In addition, Morris won a record 13 consecutive NCAA Regionals from 1994-2006.

Morris has directed the Hurricanes to a 915-358-3 (.717) mark since arriving in 1994. Including his 12 seasons at Georgia Tech (1982-93), Morris has forged a 1,419-625-4 (.693) Division I record in 32 years as a head coach. Overall, Morris has been the head coach at the collegiate level for 36 seasons, spending the first four at DeKalb (Ga.) C.C. (now Georgia Perimeter College) from 1976-79, and has recorded a 1,550-665-4 (.698) mark.

In addition to carrying on Miami's great baseball reputation in the last 20 years, Morris personally led the charge in the construction of Alex Rodriguez Park, and logged hundreds of hours raising funds for the stadium project.

# MORRIS IS A REGIONAL REGULAR

Jim Morris earned his 29th consecutive NCAA regional bid in 2013 when he guided the Canes to a No. 2 seed in the Louisville [Ky.] Regional. He has led Miami to a regional in each of his 20 seasons (1994-2013), winning 15 of those appearances. The 13 consecutive regional championships (94-06) was an NCAA record. He also went to nine straight regionals from 1985-93 with Georgia Tech. Additionally, Miami has advanced to nine Super Regionals under Morris.

Affectionately known as "3" by those surrounding the UM program, Morris led the 2013 Hurricanes to their 41st-straight NCAA Tournament. Despite six signees being drafted in the 2013 MLB Draft, the Hurricanes reeled in a top 5 recruiting class by national publications.

### MORRIS IN 36th SEASON AS HEAD COACH

Morris entered 2014 as the fifth-winningest active coach in Division I baseball with 1,391 wins. His impressive win total ranks him No. 12 all-time for any coach, regardless of division. Including his time at DeKalb C.C., Morris won his 1,500th game as a head coach in Miami's 4-1 upset of No. 1 North Carolina on March 15, 2013 in Chapel Hill, N.C.

Morris reached two coaching milestones in the first half of the 2014 season. He became just the eighth Division I coach to reach 1,400 wins in a 5-2 win over Boston College on March 8, and won his 900th game at Miami in a 7-1 upset of No. 3 Virginia on March 22.

Morris notched his milestone 1,000th win against his former school, Georgia Tech, with a 16-13 win on April 4, 2004. Thirteen days later, he notched win No. 500 at Miami with a 7-3 win against Florida State on April 17. Morris' 1,000th win as a head coach, including four years at DeKalb Junior College, came in a 5-3 win over Northeastern in March 2001



# **MAJOR LEAGUE GUIDANCE**

Over 150 professional baseball players have played under Morris during their college careers at Miami, Georgia Tech and DeKalb.

Among the players Morris coached at Miami that went on to play in the Major Leagues were Yonder Alonso (San Diego), Ryan Braun (Milwaukee), Pat Burrell (Tampa Bay), Alex Cora (New York Mets), Yasmani Grandal (San Diego), Bobby Hill (San Diego), Aubrey Huff (Detroit), Ryan Jackson (St. Louis), Chris Perez (Cleveland), Cesar Carrillo (San Diego), Brian Barton (St. Louis), Eddy Rodriguez (San Diego), Gaby Sanchez (Florida), Blake Tekotte (Chicago White Sox), Charlton Jimerson (Houston), Jay Tessmer (New York Yankees), Danny Valencia (Minnesota Twins), Jon Jay (St. Louis), Danny Graves (Cincinnati) and Jason Michaels (Houston).

Standout players under Morris from his days at Georgia Tech were Nomar Garciaparra (Los Angeles Dodgers), Jay Payton (Oakland A's) and Jason Varitek (Boston Red Sox).

Morris has also enjoyed success on the International scene. From 1989-90, Morris served as head coach of the USA Baseball team that won a Silver Medal in the 1989 Presidential Cup (Taiwan), Bronze Medal at the Goodwill Games and the 1990 International Baseball Association (IBA) World All-Star Game in Atlanta. At the Goodwill Games, his USA squad won two of three games against Cuba, marking the first time in history a senior-level team won a series with Cuba. In 1987, Morris served as pitching coach under Ron Fraser at the Pan American Games (Silver Medal).

## **FAMILY MAN**

Coach Morris and his wife Nhan live in Miami with their two-year old son, Will.











# **MIDWEEK NEWS & NOTES**

## **ROAD TRIPPING...**

- After capturing their fourth straight ACC series by taking two
  of three games against Notre Dame, Miami will open a brief fourgame road swing with a trip to nearby FAU Wed., April 23.
- Wednesday's matchup against the Owls will represent the **rubber** match of the season series. Miami dropped the opener 5-2 on Feb. 19 at Mark Light Field but won last week's matchup (April 16) at home by the final score of 2-1.
- Though their recent 14-game overall winning streak was snapped this past weekend, the Hurricanes are tied for the nation's longest road winning streak (eight games). Miami has a 16-5 record in league play - tied for the best mark in the ACC.

# STREAKING SUCCESS...

- By capturing its series finale 7-2 against Pittsburgh (April 13), Miami completed its third consecutive three-game ACC sweep · the first time the Hurricanes have accomplished the feat since joining the conference in 2004.
- Miami ran its winning streak to 14 consecutive games, but lost to Notre Dame in game two of it ACC series (April 20). The streak, which help propel Miami to a tie for first place in the ACC, was the program's longest since a similar 14-game stretch in 2008.
- Miami set a new program record with 10 consecutive ACC wins during the 14-game winning streak, besting the previous long (nine consecutive) by one win. The Hurricanes have already topped their 2013 conference win total (14) with three ACC weekends remaining.

# **HEATING UP...**

- Since the start of Miami's winning streak on March 24, freshman slugger Zack Collins has turned it up a notch. Collins is hitting at a .383 clip over the past 16 games since, and leads all hitters with 21 RBI over that span. The next highest RBI total during Miami's streak is 9 (Brad Fieger).
- Senior Dale Carey has moved his season average above .300
   (.306) by hitting .346 (22-for-63) over the team's past 16 games. He is reaching base at a .453 clip and slugging .476 since March 24, where Miami has gone an impressive 15-1.
- Another hitter who has impressed over recent stretch is senior Tyler Palmer (.300 over his last five games), who knocked in the game-tying run on an RBI triple against Notre Dame (April 21) and scored the game-winning run in the bottom of the eighth.

# **MILESTONES FOR MORRIS...**

- Head coach Jim Morris became just the eighth coach in the history of Division I baseball to accumulate 1,400 wins when Miami beat Boston College 5-2 on March 8.
- Two weeks later, **Morris won his 900th game** with the Hurricanes in a 7·1 upset of No. 3 Virginia on March 22. Morris ranks second in wins in Miami history **behind the late Ron Fraser (1,267)**.
- Morris ranks fourth among active Division I coaches in career victories (1,419) and eighth all-time in the category. He is also the second-winningest coach in ACC history.

# Warren Nolan Top 25 RPI

- 1) Florida (SEC)
- 2) *Florida State* (ACC)\*
- 3) Houston (American)
- 4) South Carolina (SEC)
- 5) *Virginia* (ACC)\*
- 6) Indiana (Big 10)
- 7) Texas (Big 12)
- 8) Ole Miss (SEC)
- 9) Rice (Conference USA)
- 10) Cal Poly (Big West)
- 11) Kentucky (SEC)
- 12) Texas Tech (Big 12)
- 13) Lousiana State (SEC)
- 14) Louisiana-Lafayette (Sun Belt)
- 15) Vanderbilt (SEC)
- 16) Alabama (SEC)
- 17) Washington (Pac 12)
- 18) TCU (Big 12)
- 19) Marvland (ACC)\*
- 20) Liberty (Big South)
- 21) Indiana State (Missouri Valley)
- 22) Oregon (Pac 12)
- 23) Miami (ACC)
- 24) Louisville (American)
- 25) Tennessee (SEC)

\*bold italics indicates 2014 opponent\*

# **MAJOR LEAGUE PLAYERS**

1	) Arizona	State 1	ľ	1
ц,	/ Alizulia	Otate		ı

2) Long Beach St. 10

T-3) Miami (FL) 9

T-3) North Carolina 9

T-5) California 8

1-5) Gairiottila G

T-5) Nebraska 8

T-5) Stanford

# IN THE POLLS

8

# @CanesBaseball National Rankings

Collegiate Baseball Newspaper: #11 Baseball America: #15 Perfect Game: #16

USA Today Coaches Poll: #19

# NCBWA: #19

# **GAMEWINNING HITS / RBI**

- 2/14 David Thompson (BB)
- 2/16 N/A (error by pitcher)
- 2/21 Willie Abreu (HR)
- 2/22 Zack Collins (HR)
- 2/28 N/A (error by shortstop)
- 3/4 **David Thompson** (1B)
- 3/5 **Brad Fieger** (1B)
- 3/7 Brandon Lopez (3B)
- 3/8 **Brandon Lopez** (*f-choice*)
- 3/9 Alex Hernandez (E-4)
- 3/14 Tyler Palmer (1B)
- 3/19 Willie Abreu (1B)
- 3/19 Willie Abreu (18
- 3/22 Zack Collins (HR)
- 3/26 **Zack Collins** (2B)
- 3/28 **Zack Collins** (sac fly)
- 3/29 Dale Carey (HR)
- 3/30 Tyler Palmer (2B)
- 4/2 Willie Abreu (1B)
- 4/4 Zack Collins (1B)
- 4/5 **Zack Collins** (1B)
- 4/6 Brad Fieger (groundout)
- 4/9 Alex Hernandez (sac fly)
- 4/11 N/A (wild pitch)
- 4/12 Willie Abreu (1B)
- 4/13 Willie Abreu (sac flv)
- 4/14 **Johnny Ruiz** (2B)
- 4/19 **Brad Fieger** (sac fly)
- 4/21 **Zack Collins** (sac fly)

# ON THE AIRWAVES

### **WQAM 560**

5/15 **UNC\*** 7:30 p.m. 5/16 **UNC\*** 7:30 p.m.

5/17 UNC\* Noon

WVUM 90.5 FM | WVUM.org (all games - H&A)

# WHERE TO WATCH

1		
4/25	@Clemson*	CSS/ESPN3
4/26	@Clemson*	CSS/ESPN3
4/27	@Clemson*	CSS/ESPN3

5/11 @Duke\* RSN

5/15 North Carolina\* ESPN3

5/16 North Carolina\* ESPN3 5/17 North Carolina\* ESPNU

Miami Hurricanes









# **MIDWEEK NEWS & NOTES**

### **BUILDING A RESUME...**

- Miami used its recent 14-game winning streak, including four consecutive ACC sweeps, to vault to No. 23 in the latest Warren Nolan Top 25 RPI (April 22).
- Miami has nine wins against teams in the Warren Nolan Top 100 RPI, including a a series victory over No. 1 Florida, road win over No. 2 Florida State, a win over No. 5 Virginia, a road win against No. 27 Georgia Tech, a road sweep of No. 58 NC State.
- With a challenging ACC slate remaining including weekends against No. 32 Clemson and No. 48 North Carolina, Miami's strength of schedule is rated No. 39 by Warren Nolan.

## FRESHMEN PHENOMS...

- Six freshmen saw the field in Miami's 2-1 victory against FAU on April 16: Zack Collins (catcher), Willie Abreu (right field), Johnny Ruiz (third base) and Sebastian Diaz (designated hitter) in the field, as well as pitchers Bryan Garcia and Cooper Hammond.
- The four field freshmen combined for all four of Miami's hits in the game, including a two-RBI double from Ruiz that proved to be the gamewinner. The rest of the team (non-freshmen) went 0-for-13.
- Garcia reeled in his 11th save of the spring in the victory, while Hammond made an appearance out of the bullpen for the eighth straight game. Garcia ranks second in the ACC with 11 saves.

## **DIAZ DOMINATING...**

- The Hurricanes have won every one of Chris Diaz' starts in 2014, including victories over No. 6 Florida (2/14), No. 4 FSU (2/28), No. 1 Virginia (3/22) and No. 25 NC State (3/28). Miami has not lost a game started by Diaz since the 2013 ACC Tournament in a 7-1 loss to NC State (May 24).
- Diaz picked up his third win over a ranked opponent this season in a 7-1 victory over No. 1 Virginia (March 22). Diaz has earned a win in six of his 10 starts and is tied for third in the ACC with six wins. He ranks 14th in the ACC with a 2.48 ERA.
- Diaz, who ranked second in the ACC in ERA in 2013 (1.64), did not pick up his sixth win of the 2013 season until May 17 against Georgia Tech. He finished 2013 with a 7-5 record.

# CALLED UP CANES...

- Miami's current nine Major League players are tied for the most of any school in the ACC (North Carolina) and the third-most of any program nationwide. The Hurricanes trail only Arizona State (11) and Long Beach State (10) in Major League players.
- Seven former Miami Hurricanes found themselves on 2014 MLB Opening Day rosters: Yonder Alonso (San Diego), Ryan Braun (Milwaukee), Yasmani Grandal (San Diego), Jon Jay (St. Louis), Chris Perez (Los Angeles Dodgers), Gaby Sanchez (Pittsburgh) and Danny Valencia (Kansas City).
- Jemile Weeks (Baltimore) and Chris Herrmann (Minnesota) opened the season on their respective team's 40-man rosters, and were called up from AAA within the first two weeks of the season.

# **2013 TEAM LEADERS: RETURNERS**

# **OFFENSE**

Average: David Thompson (.286) Games Played: Alex Hernandez (62) Games Started: Alex Hernandez (62) At Bats: Alex Hernandez (225) Runs: Alex Hernandez (42) Hits: Alex Hernandez (60)

**Doubles:** Alex Hernandez (16)

Triples: Dale Carey (2) **Home Runs:** David Thompson (6) Runs Batted In: David Thompson (46) Total Bases: David Thompson (84)

**SLG Percent.**: David Thompson (.462) Walks: Garrett Kennedy (27) **OB Percent.:** Garrett Kennedy (.417) Stolen Bases: Dale Carey (12)

# **PITCHING**

ERA: Chris Diaz (1.64) Wins: Bryan Radziewski (9) Losses: Andrew Suarez (6) Appearances: AJ Salcines (28) Games Started: Chris Diaz (16) Complete Games: Bryan Radziewski (2) Saves: AJ Salcines (2)

Innings Pitched: Chris Diaz (109.2) Hits Allowed: Chris Diaz (101)

Runs Allowed: Andrew Suarez (47) Earned Runs Allowed: Andrew Suarez (38)

Walks: Bryan Radziewski (30) Strikeouts: Bryan Radziewski (109) Wild Pitches: C. Diaz/T. Woodrev (4) B/AVG Against: Bryan Radziewski (.175)

# THE LAST TIME A HURRICANE...

Led Off Game with HR.... Had Six Hits in a Game... Five Hits... Two Hits in One Inning... Hit Three HR's in a Game... Two HR's... Hit Two HR's in One Inning... Hit Pinch Hit HR... Hit Inside the Park HR... Hit Grand Slam... Hit for the Cycle... Record 10 RBI in One Game...

Nine RBI... Eight RBI... Seven RBI... Six RBI...


Zeke DeVoss (4/3/2011 vs. Boston College) Back-to-Back Games with Leadoff HR ... Charlton Jimerson (6/09/2001, 6/11/2001) Mark Sobolewski (3/18/2008 vs. Cornell) Nathan Melendres (4/23/2011 vs. North Carolina) Jason Hagerty (3/7/2008 vs. Boston College) Scott Lawson (6/5/2010 vs. Texas A&M) Zack Collins (3/30/2014 vs. NC State) Kevin Brown (3/16/1999 vs. Ohio State) Cade Kreuter (4/3/2011 vs. Boston College) Paco Figueroa (5/8/2005 vs. Jacksonville) Michael Broad (4/22/2012 vs. Florida) Gaby Sanchez (5/2/2003 vs. Pace) Kevin Brown (5/27/2001 vs. Stetson) Chad Rupp (4/25/1998 vs. FSU) Danny Valencia (4/9/2005 vs. Virginia) Blake Tekotte (4/12/2008 vs. Georgia Tech) Zack Collins (3/30/2014 vs. NC State)

Recorded Back-to-Back CG's... Recorded CG 1-Hit S/O... Recorded a Perfect Game... Recorded a No-Hitter (non-PG)... Struck Out 10 Batters... Recorded Three-Pitch Inning... Threw Four Wild Pitches... Hit Four Batters... Balked Twice...

Threw Complete Game Shutout... Bryan Radziewski (4/27/2013 vs. Virginia Tech) David Gil (5/12/2000, 5/27/2000) J.D. Cockroft (5/31/2003 vs. FAU) Javi Salas (3/4/2014 vs. Villanova) Alex Fernandez (3/18/1989 vs. Maine) Andrew Suarez (2/16/2014 vs. Maine) Chris Hernandez (6/2/2010 vs. Florida) **Recorded Three Pickoffs in a Game...** Brian Walker (3/16/2001 vs. East Carolina) Chris Sheffield (5/5/2011 vs. Jacksonville) Iden Nazario (3/15/2009 vs. Duke) Enrique Garcia (6/8/2008 vs. Arizona)







# **MIDWEEK NEWS & NOTES**

# **#CARDIACCANES...**

- Miami is 9-1 in one-run games in 2014, including wins in a road sweep of Virginia Tech (April 4+5), a 6-5 victory decided in the ninth at UCF (April 9), an extra-innings win over Pittsburgh (April 12) and its most recent 3-2 walk-off win over Notre Dame (April 19).
- Through their first 41 games (28-13), the Hurricanes have scored 106 of their 222 runs (47.7%) in the sixth inning or later. Miami is 8-7 when its opponent scores first and have played four extra inning games (2-2).
- Freshman slugger Zack Collins has had the game-winning hit in three of Miami's one-run games, including both of Miami's first two wins over Virginia Tech (April 4+5). Freshman Willie Abreu delivered a walk-off single a win against Pittsburgh (April 12), while Brad Fieger delivered a walk-off sacrifice fly against Notre Dame (April 19)

### **POWER SURGE...**

- Miami is tied for sixth in the ACC with 17 home runs after hitting just 14 in all of 2013. Freshman Zack Collins leads the team and is tied for fourth in the ACC with six homers, while Dale Carey is tied for eighth in the conference with five.
- The Hurricanes (74) are one of just five teams in the ACC that will enter the week with **70 or more doubles**, joining **Clemson** (83), Florida State (77), Georgia Tech (75) and Maryland (71).
- The offense already has four multi-homerun games this season (after recording just two in all of 2013); games one and two against Florida (Feb. 21 & 22), game one against Georgia Tech (March 14) and game three against NC State (March 30). Miami is 4-0 when hitting more than one home run.
- Zack Collins recorded the first multi-home run game for the Hurricanes since Peter O'Brien accomplished the feat in 2012 in Miami's 12-5 win over NC State (March 30). He drove in six runs in the win.

## SIMPLY PERFECT ...

- Senior RHP Javi Salas hurled just the second perfect game in program history and the 23rd in modern NCAA Division I history (since 1957) in a 17-0 shutout of Villanova on March 4.
- Salas needed just 113 pitches to get through his outing, scattering six strikeouts across his night of perfection. His perfect game was the first for a Miami pitcher since Kevin Sheary accomplished the feat on March 4, 1987.
- Miami's two perfect games are tied with Auburn and lowa for the second- most of any program all-time behind Washington State.

# **CANES LEGENDS RECOGNIZED...**

- Alex Fernandez and Mike Fiore will be among the seven-member Class of 2014 to be inducted into the College Baseball Hall of Fame, the College Baseball Foundation announced.
- They will join Ron Fraser (2006), Skip Bertman (2006) and Neal **Heaton** (2009) as College Baseball Hall of Fame inductees from Miami.
- Fernandez was named Freshman of the Year and a first-team All-American in 1989, where he won 15 games with a 2.01 ERA and 177 strikeouts in 147 innings. A four-year UM starter, Fiore set 12 UM career batting marks, including hits (341) and runs (258).

### **ACTIVE WINS LEADERS - Division I**

- 1) Augie Garrido (Texas) 1,903
- 2) Mike Martin (Florida State) 1,800
- 3) Mark Marguess (Stanford) 1,509
- 4) Jim Morris (Miami) 1,419
- 5) Jim Gilligan (Lamar) 1,290

# **NCAA PERFECT GAMES**

Division I (since 1957)

- 2014 Javi Salas (Miami)
- 2011 Will Roberts (Virginia)
- 2003 **Greg Prenger** (Ohio State)
- 2002 Eric Brandon (Auburn)
- 2000 Chad Blackwell (lowa)
- 1997 John Stewart (West. Mich.)
- 1996 Chris McConnell (St. Francis)
- 1991 Jason Johnson (Auburn)
- 1987 Mark Bowlan (Memphis)
- 1987 **Kevin Sheary** (Miami) 1980 Cliff Faust (Nebraska)
- 1980 Joe Housey (New Orleans)
- 1973 Joe McIntosh (Wash. State)
- 1972 Jim Jacobsen (Okla, State)
- 1971 Bill Balfoort (Buffalo)
- 1971 Larry Angell (Wash. State)
- 1968
- Rick Austin (Wash. State)
- 1967 **Bruce Baudier** (LSU)
- 1967 Larry Gonsalves (Fresno St)
- 1965 **Bob Schauenberg** (lowa)
- 1965 George Dugan (Murray St.)
- 1963 Don Woeltjen (Georgia)
- 1959 Dick Reitz (Maryland)

### **HOME RUN TRACKER**

- Game 1 Tyler Palmer (solo, Maine)
- Game 5 Dale Carey (solo, Florida)
- Game 5 Willie Abreu (solo, Florida)
- Game 5 Garrett Kennedy (solo, Florida)
- Game 6 Garrett Kennedy (solo, Florida)
- Game 6 Zack Collins (3-R, Florida)
- Game 7 Dale Carev (solo, Florida)
- Game 10 Zack Collins (2-R, FSU)
- Game 11 Brad Fieger (2-R, Villanova)
- Game 12 Dale Carey (solo, Villanova)
- Game 18 Dale Carey (solo, GTech)
- Game 18 Tyler Palmer (2-R, GTech)
- Game 21 Zack Collins (solo, UCF)
- Game 23 Zack Collins (2-R, Virginia)
- Game 28 Dale Carey (solo, NC State)
- Game 29 Zack Collins (solo, NC State) Game 29 Zack Collins (3-R, NC State)

# The UBaseball.com

# **ACC LEADERS**

# **OFFENSIVE**

# **Batting Average**

- 1) DJ Stewart (FSU) .364
- l2) Andrew Knizner (NCSU) .355
- 3) Michael Russell (UNC) .348
- 21) Dale Carey (Miami) .306

# **Home Runs**

- T-1) Chris Marconcini (Duke) 7
- T-1) Will Craig (Wake) 7
- T-1) DJ Stewart (FSU) 7
- T-4) Zack Collins (Miami) 6
- T-4) Mike Papi (UVa) 6
- T-4) Brendon Hayden (VT) 6
- T-4) Trea Turner (NCSU) 6

# **Runs Batted In**

- 1) Chris Marconcini (Duke) 39
- 2) John Nogowski (FSU) 38
- 3) Chris Okey (CU) 36
- 8) Zack Collins (Miami) 29

# **PITCHING**

# **Earned Run Average**

- 1) Nathan Kirby (UVA) 1.36
- 2) Gage Smith (FSU) 1.71
- 3) Trent Thornton (UNC) 1.75
- 14) Chris Diaz (Miami) 2.48
- 18) Andrew Suarez (Miami) 2.73

### Wins

- T-1) Nathan Kirby (UVa) 8
- T-2) Trent Thornton (UNC) 7
- T-2)Mike Shawaryn (MD) 7
- T-4) Chris Diaz (Miami) 6
- T-4) Matthew Crownover (CU) 6
- T-4) Luke Weaver (FSU) 6

# **Strikeouts**

- 1) Jake Stinnett (MD) 84
- 2) Carlos Rodon (NCSU) 79
- 3) Trent Thornton (UNC) 73
- 4) Bryan Radziewski (Miami) 70
- T-9) Chris Diaz (Miami) 54



# **2014 MIAMI HURRICANES BASEBALL**

# PITCHER PROFILES

# 31 • SAM ABRAMS

RHP

5-9 • 185 • JR • Miami, FL • Killian

- Made season debut against UCF (March 18)
- · Provides different look out of bullpen with sidearm delivery
- Saw action in three games in 2013, totaling 1.2 innings
- Local product, who carried a perfect 4.0 GPA in high school

### CAREER STATISTICS

YEAR	ERA	W-L	APP	ΙP	Н	R	ER	BB	SO	B/AVG
2014	10.80	0.0	3	1.2	2	2	2	0	1	.333
2013	10.80	0.0	3	1.2	1	2	2	2	2	.200
2011	3.72	0.0	7	9.2	9	5	4	4	5	.333 .200 .243
CAREER	5.53	n.n	13	13 0	12	a	Q	6	Q	

### CAREER HIGHS

Innings: 3.2, vs. Florida, 3/26/2011

Hits: 2. four times

Runs: 4, vs. Georgia Tech, 3/26/2011

Earned Runs: 4, vs. Georgia Tech, 3/26/2011

Strikeouts: 2, twice Walks: 2, twice

# 34 • DERIK BEAUPREZ

RHP

6-5 • 233 • FR • Cherry Hills Vill., CO • Cherry Creek

- Made career-first start against FGCU (March 19), throwing 3.0 IP
- Made career debut against Bethune-Cookman (March 11)
- Drafted in 25th round of 2013 MLB Draft by Boston Red Sox
- Ranked No. 128 high school senior nationwide by Perfect Game
- Hit .468 with five home runs and 26 RBI senior season
- Back-to-back first-team All-Colorado from Denver Post (2012-13)

### ADEED CTATICTICS

OANEEN OTATIOTIO												
YEAR	ERA	W-L	APP	IP	Н	R	ER	BB	SO	B/AVG		
2014	1 26	1.0	1	1/1 1	11	2	2	5	a	208		

### CAREER HIGHS

Innings: 5.0, vs. FGCU, 3/26/2014 Hits: 5, vs. Bethune-Cookman, 4/2/2014 Runs: 1. twice

Earned Runs: 1. twice Strikeouts: 4, vs. FGCU, 3/26/2014 Walks: 4, vs. Bethune-Cookman, 4/2/2014

# 19 • BRYAN GARCIA

RHP

- 6-1 195 FR Miami, FL Christopher Columbus
- Ranks second in ACC with 11 saves, including seven of 1+ IP
- · Recorded back-to-back saves vs. Florida, Boston College & VT
- Has allowed one eaned run in last eight appearances
- Notched two-inning save in upset of No. 2 FSU (Feb. 28)
- Named 2013 Class 6A-8A Pitcher of the Year by Miami Herald
- Finished senior season with 8-1 record, 82 strikeouts, 1.23 ERA

# CAREER STATISTICS

YEAR	ERA	W-L	APP	IP	Н	R	ER	BB	SO	B/AVG
2014	1.65	4-2	20	32.2	28	7	6	13	36	.241

### CAREER HIGHS

Innings: 3.0, vs. FGCU, 3/19/2014

Hits: 3, four times

Runs: 2, vs. Virginia, 3/24/2014 Earned Runs: 2, vs. Virginia, 3/24/2014

Strikeouts: 4, vs. Pittsburgh, 4/13/2014

Walks: 2, three times

# 14 • DANNY GARCIA

LHP

- 6-1 195 FR Miami, FL Westwood Christian • Made career-first start versus Villanova (3/5), striking out eight
- Shifted from team's midweek starter into bullpen lefthander
- Earned first-team All-Dade from *Miami Herald* last two seasons

#### CARFER STATISTICS

YEAR	ERA	W-L	APP	IP	Н	R	ER	BB	SO	B/AVG		
2014	5.60	0-1	9	17.2	18	12	11	10	16	.265		

#### **CAREER HIGHS**

Innings: 4.2. vs. Stetson, 3/12/2014 Hits: 9, vs. UCF, 3/18/2014

Farned Runs: 3 vs. IICE 3/18/2014

Strikeouts: 8, vs. Villanova, 3/5/2014

Walks: 2, twice

#### 39 • COOPER HAMMOND RHP

6-2 • 196 • FR • Venice, FL • Venice

- . Leads team with 23 appearances out of the pen totaling 21.0 IP
- Has allowed just one earned run in last 15 appearances combined Named 2013 Sarasota-Herald Tribune 7A Player of the Year
- Registered 9-0 record with 0.13 ERA in 56 innings as HS senior

### CAREER STATISTICS

YEAR	ERA	W-L	APP	IP	Н	R	ER	BB	SO	B/AVG
2014	2.14	5-0	23	21.0	19	8	5	5	24	.247

### **CAREER HIGHS**

Innings: 2.0, twice

Hits: 3, vs. Stetson, 3/12/2014

Runs: 2, twice

Earned Runs: 1, five times

Strikeouts: 3, vs. Georgia Tech, 3/14/2014

Walks: 1, four times

# 38 • RYAN OTERO

6-3 • 195 • SO • Coral Gables, FL • Ransom Everglades

- Made season debut against UCF (March 18)
- Redshirt freshman season (2012) and made career debut in 2013

### CAREER STATISTICS

YEAR	ERA	W-L	APP	ΙP	Н	R	ER	BB	SO	B/AVG
2014	0.00	0-0	1	0.1	1	0	0	0	1	.333
2013	13.50	0-0	4	3.1	4	7	5	5	2	.267
CAREER	12.27	0.0	5	3.2	5	7	5	5	2	

### CAREER HIGHS

Innings: 1.0, three times Hits: 3. vs. Virginia, 3/29/2013 Runs: 4, vs. Virginia, 3/29/2013 Earned Runs: 3, twice Strikeouts: 1, three times Walks: 2, vs. Illinois State, 3/12/2013

# 16 • AJ SALCINES

6-0 • 202 • SR • Miami, FL • Christopher Columbus

- Tied for seventh in program history in appearances (96)
- . Named one of 30 Senior CLASS Award Candidates in March
- Finished 2013 first in appearances (28), second in wins (three), first in strikeouts (30) and first in innings (29.2) among relievers

### **CAREER STATISTICS**

YEAR	ERA	W-L	APP	IP	Н	R	ER	BB	SO	B/AVG
2014	8.64	0-1	11	8.1	12	9	8	9	11	.353
2013	7.28	3-3	28	29.2	35	27	24	14	30	.292
2012	1.40	3-0	39	38.2	26	10	6	11	44	.193
2011	5.27	1-0	18	27.1	33	18	16	13	27	.306

### CAREER 4.72 7-4 96 103.0 106 64 54 47 112

### **CAREER HIGHS**

Innings: 4.0. vs. FGCU, 3/23/2011 Hits: 5, vs. Virginia, 3/30/2013 Runs: 7, vs. Florida State, 3/2/2014 Earned Runs: 6, vs. Florida State, 3/2/2014

Strikeouts: 4, twice Walks: 2, four times

# 32 • ADAM SARGENT

RHP

- 5-11 195 SR Miami, Fla. Palmetto Senior
- · Tied for fifth on team with nine appearances out of bullpen
- Missed first half of 2013 with arm tightness
- Served as one of team's most reliable relievers in 2012
- Allowed just eight runs in 25.2 innings as sophomore, striking out 24 batters and allowing just 13 walks

### CAREER STATISTICS

YEAR	ERA	W-L	APP	IP	Н	R	ER	BB	SO	B/AVG
2014	5.68	0-0	9	6.1	11	4	4	5	7	.379
2013	4.50	0-0	4	2.0	2	4	1	4	2	.250
2012	2.81	0-2	27	25.2	28	11	8	13	24	.267
2011	4.40	2-2	29	30.2	25	16	15	15	25	.227

CAREER 3.90 2-4 68 64.2 66 35 28 37

#### CARFER HIGHS

Innings: 3.0, vs. Appalachian State, 2/24/2011

Hits: 5, vs. Virginia, 4/30/2012 Runs: 4, twice

Earned Runs: 4, twice Strikeouts: 3, four times Walks: 2. twice

### 52 • DANIEL SAYLES

LHP

6-4 • 212 • Jr. • Wauwatosa, Wisc. • Sacra. City Coll.

- Made career debut with scoreless inning in win over Villanova (3/5)
- Spent two seasons at Sacramento City College
- Named 2012-13 Male Scholar-Athlete of the Year in final season
- Threw 76.1 innings with 49 strikeouts and 3.77 ERA in 2013

### CAREER STATISTICS

RHP

LHP

YEAR	ERA	W-L	APP	IP	Н	R	ER	BB	SO	B/AVG
2014	7.36	0-1	5	3.2	5	4	3	2	3	.385

# 47 • ENRIQUE SOSA

RHP

LHP

5-10 • 180 • SO • Panama City, Panama

- Made five appearances freshman year in 2013, all out of bullpen
- Allowed five earned runs in 7.0 innings (6.40 ERA) Went career-high 2.2 innings against Illinois State (March 12)

CAREER 7.00 0-1 13 18.0 17 16 14 14 12

### CAREER STATISTICS

UNILLII STATISTICS													
YEAR	ERA	W-L	APP	IP	Н	R	ER	BB	SO	B/AVG			
2014	7.36	0-1	8	11.0	9	11	9	8	9	.214			
2013	6.43	0-0	5	7.0	8	5	5	6	3	.296			

### **CAREER HIGHS**

Innings: 2.2. twice Hits: 3, vs. Duke, 3/9/2013 Runs: 4, vs. Virginia, 3/23/2014 Earned Runs: 23, vs. Virginia, 3/23/2014 Strikeouts: 4, vs. Bethune-Cookman, 3/11/2014

# 43 • THOMAS WOODREY

6-3 • 205 • SO. • Lighthouse Point, FL • Card. Gibbons

- Ranks third on team with 19 appearances out of bullpen
- . Has seven appearances of two or more innings most of any RP
- Totaled 40.1 innings in 2013, fifth-most of any pitcher on staff
- Ended 2013 with 4-0 record and 3.12 ERA

# Finished with 30 K's compared to just 14 walks as freshman


CAREE	RSTA	TISTI	CS							
YEAR	ERA	W-L	APP	IP	Н	R	ER	BB	SO	B/AVG
2014	3.29	1-0	19	27.1	19	10	10	7	22	.196
2013	3.12	4-0	19	40.1	35	18	14	14	30	.230

### CAREER 3.19 5-0 38 67.2 54 28 24 21 52


### CAREER HIGHS

Innings: 8.0. vs. Maine, 3/5/2013 Hits: 7, vs. FAU, 2/20/2013 Runs: 4, vs. Florida State, 3/1/2014 Earned Runs: 4, vs. Florida State, 3/1/2014 Strikeouts: 5, vs. FAU, 2/20/2013

Walks: 5, vs. FAU, 2/20/2013







# **PLAYER PROFILES**

# **HITTER PROFILES**

## 13 • WILLIE ABREU

0F

### 6-4 • 225 • FR • Hialeah, FL • Mater Academy

- Ranks second on team with .291 batting average
- Recorded career-first walk-off hit against Pittsburgh (4/12)
- . Registered career-first homer solo shot against Florida (2/21)
- Drafted in 14th round of 2013 MLB Draft by Cincinnati Reds
- Earned Miami Herald first-team All-Dade recognition in 2013
- Ranked No. 175 Draft-eligible prosect in 2013 by Perfect Game

### CAREER STATISTICS

YEAR	AVG	GP-GS	AB	R	Н	2B	3B	HR	RBI	SB-A
2014	.291	41-39	141	23	41	5	1	1	21	3-4

### CAREER HIGHS

At Bats: 5, three times

Hitting Streak: 7 games

Runs: 3, twice

Hits: 3, vs. Florida State, 3/2/2014 RBI: 3, vs. Virginia, 3/24/2014 Steals: 1, three times

# 0 • ZACK COLLINS

DH/C

### 6-3 • 220 • FR • Pembroke Pines, Fla. • Amer Heritage

- Finished series against Notre Dame with 7 hits in 12 at bats
- Hitting .471 over the last five games with .706 slugging percent. • Became first Hurricane since Yonder Alonso (2006) to record home
- run as career-first hit three-run blast against UF (2/22) Drafted by Cincinnati Reds in 27th round of 2013 MLB Draft
- Selected to All-Broward first team by Sun-Sentinel final two years
- Named to All-Broward first team by Miami Herald in 2012 & 2013

### CAREER STATISTICS

YEAR	AVG	GP-GS	AB	R	Н	2B	3B	HR	RBI	SB-A
2014	.281	39-36	128	19	36	10	2	6	32	<b>SB-A</b> 0-0

### CAREER HIGHS

At Bats: 6, vs. NC State, 3/30/2014

Runs: 2, three times Hits: 3. four times

**RBI:** 6, vs. NC State, 3/30/2014 Walks: 2, twice

Steals: N/A Hitting Streak: 6 games

# 36 • DALE CAREY

### 6-2 • 207 • SR • Marietta, Ga. • Wheeler

- . Tied for eighth in ACC with five home runs this season
- Tied for seventh in ACC and leads team with 12 doubles
- Only Hurricane to start all 41 games so far this season
- Rated No. 8 senior in nation by Baseball America prior to 2014
- Serves as one of team's most veteran players, having made 173 appearances and 151 starts in first three seasons (2011-13)

### CAREER STATISTICS

YEAK	AVG	GP-GS	AB	K	н	2B	3B	HK	KBI	SB-A
2014	.306	41-41	160	38	49	12	1	5	15	10-16
2013	.192	57-49	146	22	28	5	2	1	12	12-17
2012	.271	58-58	214	42	58	11	2	2	20	9-14
2011	.271	41-41 57-49 58-58 58-44	155	30	42	8	0	1	24	5-7
		214-192								35-53
LANCEN	.202	214-192	0/0	132	1//	30	ິວ	ฮ	71	აე.ეა

### CAREER HIGHS

At Bats: 6, twice Runs: 3, four times RRI: 3 three times

Walks: 3, vs. Maryland, 3/23/2012

Steals: 2, three times Hitting Streak: 10 games

## 49 • CARLOS DIAZ

5-10 • 185 • FR • Bayamon, Puerto Rico

- Played at Grandview Preparatory School
- Selected to Rawlings Preseason All-America (Canada/Puerto Rico) Region Team in 2013
- Earned 2012 Perfect Game Underclass All-America honorable mention honors after junior season

### CAREER STATISTICS

YEAR	AVG	GP-GS	AB	R	Н	2B	3B	HR	RBI	SB-A
2014	.000	8-0	5	1	0	0	0	0	0	0-0

## 44 • SEBASTIAN DIAZ

0F

C

6-1 • 170 • FR • Southwest Ranches, FL • University

- Saw first four starts of career during 14-game winning streak
- Earned 2012 second-team All-Broward honors from Miami Herald
- Named All-Broward honorable mention by Miami Herald in 2011
- All-Broward honorable mention from Sun-Sentinel in 2011-12

### CAREER STATISTICS

YEAR	AVG	GP-GS	AB	R	Н	2B	3B	HR	RBI	SB-A
2014	.174	12-6	23	7	4	2	0	0	1	0-0

# 41 • RICKY EUSEBIO

0F

### 5-10 • 175 • SO • Homestead, FL • Gulliver Prep

- Considered among team's best defensive outfielders
- Saw action in 47 games in his first season, including 23 starts
- Finished 2013 with 21 hits in 95 AB's (.221 average) and 14 runs
- Drove in career-high three runs in win over Va Tech on March 22
- Named to first team All-Dade senior season by Miami Herald

### CAREER STATISTICS

YEAR	AVG	GP-GS	AB	R	Н	2B	3B	HR	RBI	SB-A	_
2014	.167	33-5	24	7	4	0	0	0	2	2-2	
2013	.221	47-23	95	14	21	3	0	0	8	8-9	
CAREEI	<b>R</b> .210	80-28	119	21	25	3	0	0	10	10-11	

### CAREER HIGHS

At Bats: 5, twice Runs: 2, twice Hits: 2, twice

RBI: 3, vs. Virginia Tech, 3/22/2013 Walks: 2, vs. Virginia Tech, 3/22/2013 Steals: 2, vs. North Carolina, 3/17/2013

Hitting Streak: 5 games

## 27 • BRAD FIEGER

1B

### 6-1 • 193 • SR • Naples, FL • Naples

- . Ranks fourth among ACC's active all-time leaders in hits with 213
- · Also ranks among ACC all-time active leaders in games started (213, second), doubles (50, fourth) and RBI (128, fourth)
- Led team with five hits and five RBI in sweep of Nova (3/4-3/5)
- Ranked among team's offensive leaders in 2013, including hits (50, fifth), batting average (.279, fourth), doubles (13, third) and RBI (34, second).

### CAREER STATISTICS

YEAR	AVG	GP-GS	AB	R	Н	2B	3B	HR	RBI	SB-A
2014	.224	40-39	147	16	33	9	0	1	26	0-1
2013	.279	56-55	179	14	50	13	0	0	34	2-4
2012	.295	59-59	224	29	66	14	0	4	39	3-4
2011	.280	61-60	225	28	64	14	0	2	29	1-1
CAREE	3 .276	216-213	772	87	213	50	0	7	128	6-10

### CAREER HIGHS

At Bats: 7. twice Runs: 4, vs. FGCU, 4/29/2011 Hits: 4. twice RBI: 5, vs. Illinois State, 3/13/2013 Steals: 1, six times

Hitting Streak: 14 games

# 7 • ALEX HERNANDEZ

INF

### 5-8 • 170 • SR • West Palm Beach, FL • PB Central

- Ranks fifth among all Hurricanes with six doubles this season
- · Has played in all 103 games during his two-year career
- Moved from shortstop back to second base ahead of FSU series
- Led team with .455 average in series against UF (5-for-11)
- Ranked as the leader in multiple offensive categories in 2013, including at bats (225), hits (60) & runs (42)

### **CAREER STATISTICS**

YEAR	AVG	GP-GS	AB	R	Н	2B	3B	HR	RBI	SB-A
2014	.221	41-39	131	17	29	6	0	0	17	3-5
2013	.267	62-62	225	42	60	16	0	1	31	4-11

CAREER .250 103-101 356 59 89 22 0 1 48 7-16

### **CAREER HIGHS**

At Bats: 5, seven times Runs: 3, twice Hits: 3. three times

RBI: 3, vs. St. John's, 5/3/2013

Walks: 3, twice Steals: 1. six times Hitting Streak: 9 games

### 28 • JACOB HEYWARD

0F

### 6-3 • 201 • FR • McDonough, GA • Eagle's Landing

- Recorded career-first hit in team's win over Villanova (3/4)
- Drafted in the 38th round of the 2013 MLB Draft by Atlanta
- Ranked No. 196 senior overall (No. 11 in Georgia) by Perfect Game
- . Batted .331 with nine homers and 42 RBI senior year, guiding Eagle's Landing Christian Academy to Class A championship

### **CAREER STATISTICS**

YEAR	AVG	GP-GS	AB	R	Н	2B	3B	HR	RBI	SB-A
2014	167	9.2	12	2	2	1	Π	Π	Π	N-N

# **40 • GARRETT KENNEDY**

C

INF/OF

- 6-1 205 JR Davie, Fla. Archbishop McCarthy
- · Serves as team's primary catcher, where he impresses defensively
- Connected for two home runs in series against Florida (2/21-2/23)
- Finished with .282 average in 2013 third-best among starters
- 417 on-base percentage and 27 walks ranked second on team Named to 2013 Louisville Regional All-Tournament Team
- · Led team with seven hits in 20 postseason at bats (.350 AVG)

### CAREER STATISTICS

YEAR	AVG	GP-GS	AB	R	Н	2B	3B	HR	RBI	SB-A
2014	.196	33-30	92	12	18	3	0	2	13	1-1
2013	.282	45-39	124	17	35	4	0	3	16	0-2
2012	.165	40-31	85	6	14	0	0	0	4	0-1
CAREER	.222	118-100	301	35	67	7	0	5	33	1-3

### CAREER HIGHS

At Bats: 5, vs. St. Thomas, 3/28/2012 Runs: 3, twice Hits: 3, vs. Oklahoma State, 5/31/2013 RBI: 3, vs. Oklahoma State, 5/31/2013

Walks: 3, vs. St. John's, 3/5/2013

Hitting Streak: 4 games

## 10 • JOHN LAWROSKI

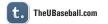
- 5-10 180 SR Ocala, FL Trinity Catholic
- . Scored gamewinning run against UCF in ninth inning (April 9) . Serves as one of team's primary pinch-runners
- Made career-first start at Virginia (March 30, 2013)
- Dual-sport athlete (baseball/football) at Birmingham Southern

### CAREER STATISTICS

YEAR	AVG	GP-GS	AB	R	Н	2B	3B	HR	RBI	SB-A
2014	.000	17-0	2	5	0	0	0	0	0	1-2
2013	.000	16-2	12	2	0	0	0	0	0	4-4
CARFFE	R NNN	33-2	14	7	n	n	n	Π	Λ	5-6









# PLAYER PROFILES

# 51 • BRANDON LOPEZ

SS

INF

6-1 • 170 • SO • Miramar, FL • American Heritage

- Has started past 34 games at shortstop since injury to knee
- · Tied career high with four RBI in team's series opener with BC
- Registered 10 multi-hit games in 2013 fifth-most on team
- Hit career-first home run at Wake Forest (May 10, 2013)
- Drafted in 34th round of 2012 MLB Draft by Toronto

### CAREER STATISTICS

YEAR	AVG	GP-GS	AB	R	Н	2B	3B	HR	RBI	SB-A
2014	.220	34-34	109	12	24	2	1	0	18	3-6
YEAR 2014 2013	.243	59-58	181	17	44	1	0	1	15	5-7
CARFER	234	93.92	290	29	68	1	1	1	33	8.13

#### CAREER HIGHS

At Bats: 5, vs. St. John's, 5/5/2013

Runs: 2, twice Hits: 3. four times RBI: 4, twice

Walks: 2, vs. Duke, 3/10/2013 Steals: 1, five times Hitting Streak: 7 games

# 42 • EDGAR MICHELANGELI

6-2 • 205 • SO • Miami, FL • Florida Christian

- . Could see regular time at third base after Johnny Ruiz injury
- Recorded career-first hit in 11-1 win over Maine (2/16)
- Sat out 2013 season due to NCAA transfer regulations
- Named second-team All-Dade by Miami Herald after junior season (2011) and senior season (2012)
- Hit .413 with six homeruns and 32 RBI as junior

### CAREER STATISTICS

										SB-A
2014	.250	11-7	28	2	7	3	0	0	7	0-1

## 9 • TYLER PALMER

5-11 • 189 • SR • Pembroke Pines, FL • University

- . Connected on clutch 3B to key G3 comeback against ND (4/21) • Knocked in two-RBI single in ninth to clinch win over GT (3/14)
- Named team captain prior to 2014 season
- . Saw action in 48 games in 2013, including starts in 36 games
- Named to 2013 Louisville Regional All-Tournament Team

# CAREER STATISTICS

YEAK	AVG	GP-GS	AB	К	н	2B	3B	HK	KBI	SB-A	
2014	.275	40-40	149	29	41	8	3	2	22	13-17 11-15 10-13	
2013	.268	48-36	142	24	38	4	0	0	6	11-15	
2012	.250	46-44	152	30	38	8	0	4	20	10-13	

CAREER .264 134-120 443 83 117 20 3 6 48 34-45

### CAREER HIGHS

At Bats: 6, vs North Carolina, 4/17/2012

Runs: 3. twice Hits: 3, four times

RBI: 4, vs. Georgia Tech, 3/14/2014

Walks: 3, vs. Boston College, 3/10/2012

Steals: 2, four times Hitting Streak: 7 games

# 2 • LAZ RIVERA

6-0 • 180 • FR • Miami, FL • Christopher Columbus

- Named to 2013 All-Dade second team by Miami Herald
- . Hit .373 with one home run, 13 RBI and 10 steals senior year
- · Selected to compete for 6A-8A at 2013 All-Dade All-Star Game
- Earned 2012 All-Dade honorable mention from Miami Herald

### CAREER STATISTICS

YEAR	AVG	GP-GS	AB	R	Н	2B	3B	HR	RBI	SB-A
2014	.286	7-2	7	2	2	0	0	0	1	1-1

# 4 • JOHNNY RUIZ

3B

5-11 • 195 • FR • Coral Gables, FL • Westminster Chr.

- Suffered partially torn labrum against Notre Dame (4/19)
- . Hit .455 in team's series against Pitt (5-for-11) with three runs
- Named 2013 4A-2A Player of the Year by Miami Herald
- . Hit .564 with five home runs and 40 RBI during senior season Selected first-team All-Dade as junior by Miami Herald, hitting .505 with five home runs and 21 RBI

### CAREER STATISTICS

AVG GP-GS AB H 2B 3B HR RBI .250 30-24 76 17 19 5 0

#### CARFER HIGHS

At Bats: 4, eight times Runs: 2, four times Hits: 3, twice RBI: 2, three times Walks: 2, six times

Steals: 1, twice Hitting Streak: 5 games (current)

# 8 • DAVID THOMPSON

INF

6-2 • 207 • SO • Miami, FL • Westminster Christian

- Underwent surgery for arm swelling on March 24 timetable for return is uncertain, missed past six games due to swelling
- Hitting an impressive .579 in conference play this season
- Earned Freshman All-America honors from Perfect Game in 2013 · Led team in several offensive categories, including home runs (six),
- RBI (46), total bases (84) and multi-RBI games (14)
- Was the first three-time Miami Herald Athlete of the Year winner
- . State home run leader for single season (19) and career (55)

### CAREER STATISTICS

YEA	R AVG	GP-GS	AB	R	Н	2B	3B	HR	RBI	SB-A
2014	.328	19-19	64	10	21	5	1	0	10	0-1
2013	.286	52-51	182	22	52	14	0	6	46	3-5
CAR	FFR 298	71.70	246	32	73	19	1	6	56	3-6

### **CAREER HIGHS**

At Bats: 5, five times

Runs: 3, vs. Georgia Tech, 5/17/2013 Hits: 3, vs. Georgia Tech, 3/14/2014 RBI: 5, vs. Georgia Tech, 5/17/2013

Walks: 2 three times Steals: 1, three times Hitting Streak: 9 games

# 24 • BRAD ZUNICA

6-6 • 254 • FR • Brandeneton, FL • Lakewood Ranch

- Career-first start against FSU (3/2): went 2-for-4, 2B and 2 RBI
- Skipped senior year of high school to enroll full year early
- Named 2013 Bradenton Herald All-Area Player of the Year Batted .468 with eight home runs, 29 RBI and 27 runs in 2013
- Finished year 4-4 as nitcher with 2.60 ERA and 44 strikeouts

### CARFER STATISTICS

YEAR	AVG	GP-GS	AB	R	Н	2B	3B	HR	RBI	SB-A
2014	.171	17-7	35	3	6	2	0	0	5	0-0

### CAREER HIGHS

At Bats: 4, three times Runs: 1. three times

Hits: 2, vs. Florida State, 3/2/2014 RBI: 2, vs. Florida State, 3/2/2014 Walks: 1, vs. Villanova, 3/4/2014

Steals: N/A

INF

# PITCHER PROFILES START-BY-START

18 •	CHR				Lŀ	ΗP				
DATE	OPP.	W-L	IP	Н	R	ER	ВВ	SO	NP	
2/14	Maine	W	5.0	6	1	1	3	7	94	
2/21	Florida	W	7.0	8	3	3	0	3	99	
2/28	FSU	W	7.0	4	1	0	2	6	99	
3/7	BC	W	7.1	5	2	2	1	7	100	
3/14	GT	ND	4.2	9	5	4	4	4	99	
3/22	UVa	W	7.1	5	1	1	3	3	103	
3/28	NCSU	ND	5.1	1	1	0	2	4	71	
4/4	VT	ND	4.0	5	4	2	4	5	100	
4/11	PITT	W	6.0	6	2	2	1	10	102	
4/19	ND	ND	8.0	6	2	2	3	5	108	

77 •	BRY	AN	RAD	Z	ΕV	VSK			Lŀ	ΙP
DATE	OPP.	W-L	IP	Н	R	ER	ВВ	SO	NP	
2/15	Maine	L	5.0	4	2	1	2	10	86	
2/22	Florida	ND	5.2	6	2	2	2	6	92	
3/1	FSU	L	4.1	3	5	5	5	5	103	
3/8	BC	W	7.0	3	2	0	3	8	114	
3/15	GT	ND	5.0	7	6	4	4	3	95	
3/24	UVa	ND	7.0	4	3	3	6	7	123	
3/30	NCSU	ND	6.0	7	5	5	5	7	108	
4/6	VT	W	7.0	8	2	2	1	7	103	
4/13	PITT	W	6.2	1	2	1	3	8	104	
4/21	ND	ND	7.0	4	3	3	5	9	120	

30 <b>•</b>	AND	RE	N S	UA	lil:	Z			Lŀ	ΙP
DATE	OPP.	W-L	IP	Н	R	ER	ВВ	SO	NP	
2/16	Maine	W	5.0	4	2	1	0	10	87	
2/23	Florida	L	7.0	11	6	4	1	5	100	
3/2	FSU	ND	5.0	7	6	6	3	5	103	
3/9	BC	W	7.0	4	1	0	2	3	107	
3/15	GT	ND	9.0	4	2	2	2	7	109	
3/23	UVa	ND	6.2	9	2	2	0	3	95	
3/29	NCSU	W	8.0	5	1	1	0	3	105	
4/5	VT	W	7.2	8	3	3	2	3	98	
4/12	PITT	ND	9.0	3	0	0	1	9	93	
4/20	ND	L	5.0	8	6	2	1	5	69	


22 •	JAV	I SA	\LA	S					RH	ΙP
DATE	OPP.	W-L	IP	Н	R	ER	BB	SO	NP	
2/19	FAU	L	6.0	6	3	3	0	7	81	
3/4	NOVA	W	9.0	0	0	0	0	6	113	
3/11	B-CU	L	1.0	6	6	5	1	0	35	
4/9	UCF	ND	5.0	5	0	0	0	3	67	
4/16	FAU	W	5.0	4	0	0	0	4	75	

										_
DATE	OPP.	W-L	IP	Н	R	ER	BB	SO	NP	
3/19	FGCU	ND	3.0	4	1	1	0	1	51	
3/26	FGCU	W	5.0	1	0	0	1	4	65	
4/2	B-CU	ND	4.0	5	1	1	4	3	83	

34 • DERIK BEAUPREZ









RHP

# STARTING PITCHER PROFILES



### Sophomore (2013)...

Ranked among ACC leaders in several statistical categories after dominant campaign...Selected semifinalist for inaugural Gregg Olson Award honoring college baseball's breakout player... Earned 2013 All-ABCA second team recognition...Named Opening Day starter prior to team's series with Rutgers... Ended regular season ranked second in conference in ERA and innings pitched... Finished year with lowest ERA (1.64) and most innings (109.2) of any pitcher on staff... Delivered 14 quality starts (at least six innings, three earned runs or less) in 16 chances, including nine straight to end season...Held hitters to .250 average with 78 strikeouts, allowing just 20 earned runs... Allowed just two earned runs over six starts (44.1 innings) from April 5 through May 10, combining for 0.41 ERA...Recorded career-first double-digit strikeout game (10) in 7-0 win over Oklahoma State (May 31) at Louisville Regional.

### Freshman (2012)...

Served as one of team's key arms out of bullpen in first year as a Hurricane, registering 23 appearances...Made two starts on year, finishing with 4.18 ERA and 2-1 record...Struck out 20 batters in 32.1 innings of work while walking 13 batters...Allowed only four extra-base hits (all doubles) all season...

Registered then-career best six-inning scoreless streak stretching across six appearances from March 30 to April 18...Went three innings in first career start against Florida Atlantic, striking out two bat- ters in three scoreless frames...

### **CAREER HIGHS**

Innings: 8.0, four times
Hits Allowed: 11, vs. Duke, 3/8/2013
Runs Allowed: 6, vs. Virginia, 3/29/2013
Earned Runs Allowed: 5, vs. Virginia, 3/29/2013
Strikeouts: 10, vs. Oklahoma State, 5/31/2013
Walks: 5, vs. Oklahoma State, 5/31/2013

### CAREER STATISTICS

YEAR										
2014	2.48	6-0	10	61.2	55	22	17	23	54	.242
2013	1.64	7-5	16	109.2	101	29	20	27	78	.250
2012										
CAREER	2.29	15-6	49	203.2	191	68	52	63	152	



### Redshirt Sophomore (2013)...

Recovered from 2012 season-ending shoulder surgery to deliver one of most dominant campaigns nationwide...Became program's first All-American since 2010, earning second-team Louisville Slugger honors (Collegiate Baseball)... Recognized as All-ACC first-team selection...Named to 2013 Golden Spikes Award Midseason Watch List by USA Baseball...Captured one of four nods on ABCA All-Atlantic Region first team...Earned third-team Rawlings All-America honors...Finished with a 9-3 record and 1.78 ERA in 14 starts...Struck out career-high 109 batters in 91.0 innings... Marked return to weekend rotation with complete game shutout of Virginia Tech (March 23), striking out career-best 16 batters - three shy of conference single-game record...

## Sophomore (2012)...

Recorded five starts before missing rest of year to season-ending surgery... Finished with 2-0 record and 3.08 ERA in limited action...Struck out 21 batters in 26.1 innings of work...

### Freshman (2011)...

Named to the 2011 Baseball America Freshman All-America Second Team... Finished the 2011 campaign with a team-leading nine wins, amassing a 9-2 record with a team third-lowest 3.35 earned run average... The Florida Christian School product started a team-high matching 16 games for the Hurricanes, and was the first freshman in over 20 years to start a season-opener on the hill.

### **CAREER HIGHS**

Innings: 9.0, twice
Hits Allowed: 9, twice
Runs Allowed: 8, vs. Florida, 3/4/2011
Earned Runs Allowed: 5, twice
Strikeouts: 16, vs. Virginia Tech, 3/23/2013

Walks: 6, twice


### CAREER STATISTICS

2013 1.78 9-3 15 91.0 53 24 18		
	ER BB SO	B/AVG
	25 36 70	.221
	18 30 109	.175
2012 3.08 2-0 5 26.1 24 10 9		
2011 3.35 9-2 16 91.1 87 48 3	34 37 92	.252
CAREER 2.82 23-7 51 269.1 203 114 8	86 117 292	









# U

# STARTING PITCHER PROFILES



### Sophomore (2013)...

Recovered from shoulder surgery and made 15 starts as member of weekend rotation...Finished with 3-5 record and 3.95 ERA...Threw 86.2 innings, third-most of any pitcher on staff...Struck out 57 batters and issued 19 walks... Went 5.0 shutout innings in first career start against Rutgers (Feb. 17)... Allowed one earned run in 7.0 innings in 5-3 win over Duke (March 10)... Struck out career-high seven in 6.2 innings at North Carolina (March 17)... Named ACC Pitcher of the Week for complete-game shutout of Clemson (April 22)...Matched career high with seven strikeouts in 8.0 innings against Boston College (April 28)...Yielded one earned in 6.2 innings in 6-4 win over St. John's (May 5)...Totaled 12.0 innings in two postseason starts against North Carolina (May 23) and Oklahoma State (June 2) with eight strikeouts and one walk.

### Freshman (2012)...

Missed nearly entire season rehabbing from surgery...Started and pitched thre impressive innings against the Miami Marlins in the team's stadium-opening exhibition at Marlins Park...

### High School/Prep...

Played at Christopher Columbus High School under head coach Joe Weber...
Played club league for the Florida Legends and coaches Angel Herrera and
Carlos Marts... As a senior, helped Columbus to an 18-7 record... Tossed 34
complete innings, striking out 58 and collecting an ERA of 1.65 and a record of
5-3 on the campaign...

### **CAREER HIGHS**

Innings: 9.0, three times Hits Allowed: 11, twice

Runs Allowed: 7, vs. North Carolina, 5/23/2013
Earned Runs Allowed: 7, vs. North Carolina, 5/23/2013

**Strikeouts:** 10, vs. Maine, 2/16/2014 **Walks:** 5, vs. Wake Forest, 5/12/2013

•	A 4	п	FF	n	S.	ГΛ	TI	CT	ГΙ	CC

OWNER										
YEAR	ERA	W-L	APP	IP	Н	R	ER	BB	SO	B/AVG
2014	2.73	4-2	10	69.1	63	29	21	12	53	.238
2013	3.95	3-6	15	86.2	94	47	38	19	57	.282
2012	19.29	0-0	3	2.1	6	5	5	1	1	.462
CAREER	3.64	7-8	28	158.1	163	81	64	32	102	



### Junior (2013)...

Drafted by Minnesota Twins in 38th round of 2013 Major League Baseball First-Year Player Draft (No. 1130 overall)...Named team captain...Opened season in weekend rotation before shifting to bullpen late in year...Made 11 starts in 17 total appearances, finishing season with 5-5 record and 3.18 ERA... Delivered three straight quality starts (six innings or more, three earned runs or less) to open season...Threw six shutout innings in season debut against Rutgers (Feb. 16)...Yielded just one earned run in six innings at Florida (March 2)...Twirled career-first complete game against Stetson (April 10), scattering seven hits...

### Sophomore (2012)...

Served as the team's fourth starter for the final four midweek match-ups of the regular season...Made 19 appearances on the year, including five starts...Tied for second on the team with six wins, finishing with a 6-3 record...Recorded a 3.21 ERA in 47.2 innings pitched, allowing 17 earned runs...Ranked fourth on the team with 48 strikeouts..Registered the only double-digit strikeout performance of the year for Miami

### Freshman (2011)...

Saw action in 21 games out of the bullpen as a freshman for the Hurricanes... Picked up a 0-2 record on the year with an ERA of 5.59... Combined for one shutout... Tossed 29 complete innings, allowing 22 runs (18 earned)...

### **CAREER HIGHS**

Innings: 9.0, vs. Stetson, 4/10/2013 Hits Allowed: 8, twice

Runs Allowed: 7, vs. North Carolina, 3/16/2013

Earned Runs Allowed: 7, vs. North Carolina, 3/16/2013

**Strikeouts:** 10, vs. FAU, 4/24/2012 **Walks:** 3, twice

### CARFER STATISTICS

OAIILLII	JIAIIC	, , , , ,								
YEAR	ERA	W-L	APP	IP	Н	R	ER	BB	SO	B/AVG
2014	2.70	3-3	8	33.1	28	11	10	4	26	.228
2013	3.18	5-5	17	70.2	68	36	25	19	44	.256
2012	3.21	6-3	19	47.2	48	26	17	16	48	.261
2011	5.59	0-2	21	29.0	31	22	18	8	13	.279
CAREER	3.49	14-13	66	180.2	175	95	70	47	131	

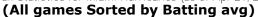








Overall Statistics for Miami Hurricanes (as of Apr 21, 2014)





Record: 28-13 Home: 18-8 Away: 9-5 Neutral: 1-0 ACC: 16-5

Player	avg	gp-gs	ab	r	h	2b	3b	hr	rbi	tb	slg%	bb	hp	so	gdp	ob%	sf	sh	sb-att	ро	а	е	fld%
Dale Carey	.306	41-41	160	38	49	12	1	5	15	78	.488	20	6	28	0	.403	0	5	10-16	76	1	0	1.000
Willie Abreu	.291	41-39	141	23	41	5	1	1	21	51	.362	27	0	34	0	.400	2	0	3-4	42	3	1	.978
Zack Collins	.281	39-36	128	19	36	10	2	6	32	68	.531	20	3	32	1	.386	2	0	0-0	113	16	1	.992
Tyler Palmer	.275	40-40	149	29	41	8	3	2	22	61	.409	14	4	21	0	.353	0	12	13-17	69	5	1	.987
Johnny Ruiz	.250	30-24	76	17	19	5	0	0	10	24	.316	19	1	16	1	.402	1	5	2-4	12	52	7	.901
Brad Fieger	.224	40-39	147	16	33	9	0	1	26	45	.306	7	1	13	2	.259	3	3	0-1	236	44	3	.989
Alex Hernandez	.221	41-39	131	17	29	6	0	0	17	35	.267	14	2	24	2	.302	2	5	3-5	69	123	4	.980
Brandon Lopez	.220	34-34	109	12	24	3	1	0	18	29	.266	14	2	17	6	.315	2	5	3-6	51	101	8	.950
Garrett Kennedy	.196	33-30	92	12	18	3	0	2	13	27	.293	13	4	17	0	.318	1	1	1-1	239	21	4	.985
Ricky Eusebio	.167	33-5	24	7	4	0	0	0	2	4	.167	1	0	7	0	.200	0	1	2-2	9	0	0	1.000
David Thompson	.328	19-19	64	10	21	5	1	0	10	28	.438	8	1	9	1	.405	1	3	0-1	125	21	5	.967
Laz Rivera	.286	7-2	7	2	2	0	0	0	1	2	.286	1	1	2	0	.444	0	0	1-1	3	5	2	.800
Edgar Michelangeli	.250	11-6	28	2	7	3	0	0	7	10	.357	2	0	5	1	.300	0	0	0-1	3	17	3	.870
Sebastian Diaz	.174	12-5	23	7	4	2	0	0	1	6	.261	7	0	10	0	.367	0	0	0-0	4	11	0	1.000
Brad Zunica	.171	17-7	35	3	6	2	0	0	5	8	.229	3	0	11	2	.237	0	0	0-0	7	0	0	1.000
Jacob Heyward	.167	9-2	12	2	2	1	0	0	0	3	.250	2	0	6	0	.286	0	0	0-0	1	0	0	1.000
Carlos Diaz	.000	8-0	5	1	0	0	0	0	0	0	.000	0	1	1	0	.167	0	0	0-0	18	1	0	1.000
Derik Beauprez	.000	1-1	2	0	0	0	0	0	0	0	.000	1	0	1	0	.333	0	0	0-0	1	1	0	1.000
John Lawroski	.000	17-0	2	5	0	0	0	0	0	0	.000	0	1	2	0	.333	0	0	1-2	1	0	1	.500
Totals	.252	41	1335	222	336	74	9	17	200	479	.359	173	27	256	16	.346	14	40	39-61	1108	496	50	.970
Opponents	.240	41	1366	163	328	62	6	8	149	426	.312	139	29	342	27	.321	11	36	29-43	1071	415	58	.962

LOB - Team (296), Opp (310). DPs turned - Team (32), Opp (19). IBB - Team (7), Abreu, W. 3, Lopez, B. 1, Thompson, D. 1, Collins, Z. 1, Carey, D. 1, Opp (6). Picked off - Carey, D. 4, Fieger, B. 2, Palmer, T. 2, Thompson, D. 1, Hernandez, A 1, Ruiz, J. 1.


# (All games Sorted by Earned run avg)

Player	era	w-l	app gs	cg	sho	sv	ip	h	r	er	bb	so	2b	3b	hr	b/avg	wp	hp	bk s	sfa s	sha
Chris Diaz	2.48	6-0	10 10	0	0/0	0	61.2	55	22	17	23	54	11	0	1	.242	4	6	0	1	7
Andrew Suarez	2.73	4-2	10 10	0	0/1	0	69.1	63	29	21	12	53	8	4	3	.238	7	1	0	3	7
Bryan Radziewski	3.71	3-2	10 10	0	0/0	0	60.2	47	32	25	36	70	8	0	2	.221	5	6	0	4	7
Ryan Otero	0.00	0-0	1 0	0	0/0	o	0.1	1	0	0	0	1	0	0	0	.333	0	0	0	0	0
Derik Beauprez	1.26	1-0	4 3	0	0/1	0	14.1	11	2	2	5	9	2	0	0	.208	1	0	0	0	0
Bryan Garcia	1.65	4-2	20 0	0	0/0	11	32.2	28	7	6	13	36	7	0	0	.241	3	1	0	1	5
Cooper Hammond	2.14	5-0	23 0	0	0/2	1	21.0	19	8	5	5	24	3	1	0	.247	0	4	0	0	1
Javi Salas	2.70	3-3	8 5	1	1/0	0	33.1	28	11	10	4	26	5	0	1	.228	2	2	0	0	2
Thomas Woodrey	3.29	2-0	19 0	0	0/1	0	27.1	19	10	10	7	22	3	0	0	.196	1	2	1	0	2
Danny Garcia	5.60	0-1	9 3	0	0/0	0	17.2	18	12	11	10	16	2	0	1	.265	1	3	0	1	1
Adam Sargent	5.68	0-0	9 0	0	0/0	0	6.1	11	4	4	5	7	5	0	0	.379	0	1	0	0	0
Daniel Sayles	7.36	0-1	5 0	0	0/0	0	3.2	5	4	3	2	3	2	0	0	.385	2	0	0	0	0
Enrique Sosa	7.36	0-1	8 0	0	0/0	0	11.0	9	11	9	8	9	2	0	0	.214	1	1	0	0	1
AJ Salcines	8.64	0-1	11 0	0	0/0	1	8.1	12	9	8	9	11	3	0	0	.353	0	1	0	1	2
Sam Abrams	10.80	0-0	3 0	0	0/0	0	1.2	2	2	2	0	1	1	1	0	.333	0	1	0	0	1
Totals	3.24	28-13	41 41	1	3/2	13	369.1	328	163	133	139	342	62	6	8	.240	27	29	1	11	36
Opponents	4.76	13-28	41 41	1	0/0	7	357.0	336	222	189	173	256	74	9	17	.252	28	27	6	14	40

PB - Team (5), Kennedy, G. 5, Opp (12). Pickoffs - Team (10), Radziewski 4, Woodrey, T. 2, Suarez, A. 1, Beauprez, D. 1, Diaz, C. 1, Hammond, C. 1, Opp (11). SBA/ATT - Kennedy, G. (17-22), Collins, Z. (7-10), Radziewski (7-8), Suarez, A. (5-7), Hammond, C. (5-6), Garcia, B. (3-5), Salas, J. (1-4), Diaz, C. (1-3), Woodrey, T. (1-3), Sosa, E. (2-3), Diaz, Ca. (2-2), Sargent, A. (1-1), Otero, R. (1-1).











Conference statistics for Miami Hurricanes (as of Apr 21, 2014)



(ACC games only Sorted by Batting avg)

Record: 16-5 Home: 9-3 Away: 7-2 ACC: 16-5

Player	avg	gp-gs	ab	r	h	2b	3b	hr	rbi	tb	slg%	bb	hp	so	gdp	ob%	sf	sh	sb-att	ро	а	e	fld%
Dale Carey	.326	21-21	86	21	28	7	1	2	8	43	.500	10	2	16	0	.408	0	2	4-7	34	1	0	1.000
Zack Collins	.304	19-19	69	14	21	3	2	3	17	37	.536	9	1	17	0	.383	2	0	0-0	42	8	0	1.000
Willie Abreu	.288	21-21	73	9	21	3	1	0	14	26	.356	18	0	19	0	.419	2	0	2-2	26	2	1	.966
Tyler Palmer	.256	21-21	78	16	20	5	2	1	9	32	.410	9	3	13	0	.356	0	6	6-8	33	3	0	1.000
Ricky Eusebio	.250	18-0	4	5	1	0	0	0	0	1	.250	0	0	2	0	.250	0	0	0-0	2	0	0	1.000
Johnny Ruiz	.244	13-13	45	7	11	3	0	0	8	14	.311	6	1	9	1	.340	1	1	1-2	4	26	4	.882
Brandon Lopez	.211	21-21	71	6	15	2	1	0	15	19	.268	8	0	11	4	.288	1	4	2-2	33	71	2	.981
Brad Fieger	.205	21-21	78	10	16	3	0	0	12	19	.244	6	1	6	1	.264	2	1	0-1	156	22	0	1.000
Garrett Kennedy	.152	16-15	46	6	7	2	0	0	6	9	.196	8	2	8	0	.298	1	1	0-0	117	13	1	.992
Alex Hernandez	.149	21-19	67	9	10	1	0	0	5	11	.164	6	0	13	2	.219	0	1	1-2	28	64	2	.979
											·					·							
David Thompson	.579	6-6	19	5	11	0	1	0	3	13	.684	4	1	2	1	.667	0	2	0-1	68	4	0	1.000
Jacob Heyward	.500	2-0	2	1	1	0	0	0	0	1	.500	1	0	1	0	.667	0	0	0-0	0	0	0	.000
Laz Rivera	.500	2-0	2	1	1	0	0	0	0	1	.500	0	0	0	0	.500	0	0	0-0	1	0	0	1.000
Edgar Michelangeli	.250	7-5	20	1	5	1	0	0	6	6	.300	2	0	3	1	.318	0	0	0-1	3	11	3	.824
Sebastian Diaz	.200	6-3	15	3	3	2	0	0	0	5	.333	1	0	4	0	.250	0	0	0-0	3	11	0	1.000
Brad Zunica	.133	6-3	15	0	2	1	0	0	3	3	.200	1	0	5	0	.188	0	0	0-0	1	0	0	1.000
Carlos Diaz	.000	2-0	2	0	0	0	0	0	0	0	.000	0	0	0	0	.000	0	0	0-0	6	0	0	1.000
Derik Beauprez	.000	1-1	2	0	0	0	0	0	0	0	.000	1	0	1	0	.333	0	0	0-0	0	0	0	.000
John Lawroski	.000	8-0	0	3	0	0	0	0	0	0	.000	0	0	0	0	.000	0	0	0-1	1	0	0	1.000
Totals	.249	21	694	117	173	33	8	6	106	240	.346	90	11	130	10	.341	9	18	16-27	574	273	19	.978
Opponents	.233	21	690	80	161	34	3	6	74	219	.317	78	17	172	15	.322	9	22	15-20	555	237	35	.958

LOB - Team (150), Opp (162). DPs turned - Team (18), Opp (12). IBB - Team (5), Abreu, W. 3, Collins, Z. 1, Carey, D. 1, Opp (3). Picked off - Carey, D. 2, Palmer, T. 1, Ruiz, J. 1, Thompson, D. 1.

# (ACC games only Sorted by Earned run avg)

Player	era	w-l	app g	s	cg	sho	sv	ip	h	r	er	bb	so	2b	3b	hr	b/avg	wp	hp	bk s	sfa :	sha_
Andrew Suarez	1.72	3-1	7	7	0	0/1	0	52.1	41	15	10	8	33	6	2	3	.215	1	0	0	3	5
Chris Diaz	2.74	3-0	7	7	0	0/0	0	42.2	37	17	13	18	38	8	0	1	.239	4	5	0	1	5
Bryan Radziewski	3.55	3-0	7	7	0	0/0	0	45.2	34	23	18	27	49	6	0	2	.215	4	5	0	3	5
Cooper Hammond	0.00	3-0	11 (	)	0	0/1	1	9.2	6	0	0	2	11	1	0	0	.188	0	2	0	0	0
Daniel Sayles	0.00	0-0	1 (	)	0	0/0	o	0.2	1	0	0	1	0	0	0	0	.500	0	0	0	0	0
Bryan Garcia	1.45	2-2	12 (	)	0	0/0	기	18.2	15	4	3	8	23	4	0	0	.231	0	1	0	1	3
AJ Salcines	3.38	0-0	6 (	)	0	0/0	o	5.1	5	2	2	4	7	2	0	0	.278	0	1	0	1	2
Thomas Woodrey	4.05	2-0	7 (	)	0	0/0	o	6.2	7	3	3	3	2	1	0	0	.269	0	0	0	0	0
Javi Salas	7.71	0-1	1 (	)	0	0/0	0	2.1	2	2	2	2	1	1	0	0	.222	1	1	0	0	0
Enrique Sosa	9.00	0-1	3 (	)	0	0/0	0	4.0	3	5	4	2	3	0	0	0	.200	0	1	0	0	1
Sam Abrams	13.50	0-0	2 (	)	0	0/0	0	0.2	2	1	1	0	0	1	1	0	.667	0	0	0	0	1
Adam Sargent	21.60	0-0	4 (	)	0	0/0	0	1.2	6	4	4	1	3	4	0	0	.545	0	1	0	0	0
Danny Garcia	36.00	0-0	2 (	)	0	0/0	0	1.0	2	4	4	2	2	0	0	0	.400	0	0	0	0	0
Totals	3.01	16-5	21 2	1	0	1/1	8	191.1	161	80	64	78	172	34	3	6	.233	10	17	0	9	22
Opponents	4.86	5-16	21 2	1	1	0/0	3	185.0	173	117	100	90	130	33	8	6	.249	16	11	3	9	18

PB - Team (3), Kennedy, G. 3, Opp (4). Pickoffs - Team (3), Radziewski 2, Suarez, A. 1, Opp (5). SBA/ATT - Kennedy, G. (9-11), Collins, Z. (5-7), Suarez, A. (4-6), Radziewski (5-5), Hammond, C. (2-3), Garcia, B. (1-2), Diaz, C. (0-1), Sosa, E. (1-1), Woodrey, T. (1-1).









Games Summary for Miami Hurricanes (as of Apr 22, 2014) (All games)



Score by innings	1	2	3	4	5	6	7	8	9	EX	Total
Miami Hurricanes	17	20	40	22	17	36	20	30	15	5	222
Opponents	26	8	18	10	23	18	29	17	7	7	163

Орропс	1103		20	U	10 1	0 25	10 2	J 17	, ,		105
Орропс		Connection Non-Connection Non-Connec	when Overonferen onferen ay gam eutral si ay gam ht gam eft start un gam un gam ra innin Shutou	all ce ce ces es es es er es es es es	28-13 16-5 12-8 18-8 9-5 1-0 8-4 20-9 10-7 18-6 9-1 3-3 9-5 2-2 3-0	0 23	Oppo	After After After Hit 0 h 1 2+ h		ing ing ing ing ing ing ing ins ins	23-2 3-9 2-2 20-2 3-9 5-2 22-0 2-10 4-3 19-10 5-3 4-0
	Scoring 0-2 runs			4-5			Opponent 0 home runs 1 home run 2+ HRs				
3-5 runs 6-9 runs 10+ runs			8-6 10-2 6-0			Made 0 errors 1 error 2+ errors					
	ηO		: 0-2 ru : 3-5 ru : 6-9 ru :10+ ru	ns ns	19-0 7-4 2-6 0-3		Oį	op. mad 		ors ror	6-7 6-4 11-7 11-2
		pp. sco So	1st innii red in 1 cores fir cores fir	st st	8-4 4-6 20-6 8-7		Ou	Out-hit t-hit by Hit		ent	17-2 8-10 3-1
<b>Record</b> Runs W-L	<b>when</b> 0 0-0	1 1-1	scores 2 3-4	3 2-4	4 3-2	5 3-0	6 5-1	7 3-1	8 1-0	9 1-0	10+ 6-0
<b>Record</b> Runs W-L	<b>when</b> 0 3-0	oppor 1 6-0	nent sc 2 10-0	ores: 3 4-2	4 1-0	5 2-2	6 0-1	7 1-3	8 1-1	9 0-1	10+ 0-3
<b>Record</b> Inn. W-L	<b>whe</b> n 1 8-1	l <b>eadi</b> n 2 12-2	3	<b>:</b> 4 22-3	5 20-2	6 23-2	7 20-2	8 22-0			
<b>Record</b> Inn. W-L	<b>when</b> 1 4-5	trailin 2 6-7	<b>g afte</b> r 3 3-9	4 2-9	5 2-9	6 3-9	7 3-9	8 2-10			
			c-								



Record when tied after:

1 2 3 16-7 10-4 5-1

Inn. W-L



4 4-1

5 6-2



6 7 8 2-2 5-2 4-3







Miscellaneous Stats for Miami Hurricanes (as of Apr 22, 2014)





Multiple Hit Games	2	3	4	5+	Total
Dale Carey	12	2	-	-	14
Willie Abreu	11	1	-	-	12
Tyler Palmer	9	2	-	-	11
Alex Hernandez	8	1	-	-	9
Zack Collins	4	4	1	-	9
Brandon Lopez	6	-	-	-	6
David Thompson	4	2	-	-	6
Brad Fieger	4	2	-	-	6
Johnny Ruiz	2	2	-	-	4
Garrett Kennedy	2	-	-	-	2
Brad Zunica	1	-	-	-	1
TEAM	63	16	1	0	80

<b>Multiple RBI Games</b>	2	3	4	5+	Total
Zack Collins	6	3	-	1	10
Brandon Lopez	5	-	1	-	6
Alex Hernandez	6	-	-	-	6
Tyler Palmer	5	-	1	-	6
Brad Fieger	5	1	-	-	6
Dale Carey	3	-	-	-	3
Willie Abreu	2	1	-	-	3
Johnny Ruiz	3	-	-	-	3
Brad Zunica	2	-	-	-	2
Edgar Michelangeli	1	-	-	-	1
Garrett Kennedy	1	-	-	-	1
David Thompson	-	1	-	-	1
TEAM	39	6	2	1	48

Hitting Streaks	Longest	Current
Dale Carey	10	3
Willie Abreu	7	1
Zack Collins	6	4
Tyler Palmer	6	3
David Thompson	5	3
Johnny Ruiz	5	5
Brad Fieger	5	2
Edgar Michelangeli	4	1
Alex Hernandez	4	-
Brandon Lopez	3	-
Garrett Kennedy	3	-
Sebastian Diaz	2	2
Jacob Heyward	1	1
Ricky Eusebio	1	-
Laz Rivera	1	-
Brad Zunica	1	-

Reached Base Streaks	Longest	Current
Zack Collins	13	13
Dale Carey	12	3
Willie Abreu	10	1
Tyler Palmer	9	3
Brad Fieger	8	2
Brandon Lopez	8	4
David Thompson	7	3
Johnny Ruiz	7	7
Sebastian Diaz	5	2
Garrett Kennedy	5	4
Alex Hernandez	4	-
Brad Zunica	4	-
Edgar Michelangeli	4	1
Jacob Heyward	3	1
Laz Rivera	2	-
Ricky Eusebio	1	-
John Lawroski	1	1
Carlos Diaz	1	-
Derik Beauprez	1	1





