GAME 26 | at Maryland

CONTACT: Amy Woodruff, Assistant Communications Director 0: (305) 284-3241 | C: (813) 410-1194 A.Woodruff@miami.edu | @CanesHoops

PRINTED GUIDES ARE IN THE PAST FOR UM

The University of Miami Athletics Web Services department has developed a first-of-a-kind Digital Guide on the Canes athletic programs. Built for web browsers, as well as iPad and Xoom tablets. the digital guide is a living preview of the UM basketball program. Filled with vivid photography, exclusive videos and a ton of historical perspective, it will quickly become a valuable resource for die-hard Hurricanes fans.

UM MEN'S BASKETBALL DIGITAL GUIDE http://mbbguide.theusports.com/mbb1.html

2011-12 SCHEDULE

DATE	OPPONENT	TV	TIME/SCORE
11/03	Florida Southern (W, 88-78
11/05	Tennessee Tech	TheACC.com	W, 69-58
11/15	Rutgers	ESPN3	W, 09-38 W, 72-57
11/19	North Florida	TheACC.com	W, 72-37 W, 75-62
11/22	Florida Gulf Coast	RSN	W, 60-50
11/25	at Ole Miss	FSN	L, 64-61 (0T)
11/29	at Purdue !	ESPN2	L, 76-65
12/03	Massachusetts	ESPNU	W, 83-75
12/05	No. 21/20 Memphis	ESPN2	L, 71-54
12/10	at West Virginia	ESPN2	L, 77-66
12/17	vs. Florida Atlantic +		V, 93-90 (20T)
12/22	at Charlotte		W, 76-61
12/30	Appalachian State	TheACC.com	W, 84-54
01/02	UNC Greensboro	RSN	W, 99-89
01/07	at No. 21/23 Virginia *	ESPNU/ESPN3	L, 52-51
01/10	at No. 3/3 North Carolina *	Raycom/ESPN3	
01/18	Clemson *	RSN/ESPN3	W, 73-70
01/22	NC State *	ACCN/ESPN3	L, 78-73
01/24	at Georgia Tech *	ESPNU	W, 64-49
01/29	at Boston College *	Raycom/ESPN3	3 W, 76-54
02/01	Maryland *	Raycom/ESPN3	W, 90-86 (20T)
02/05	at No. 7/5 Duke *	ESPNU	W, 78-74 (OT)
02/09	Virginia Tech	ESPN2/ESPN3	W, 65-49
02/11	at No. 15/17 FSU*	Raycom/ESPN3	L, 64-59
02/15	No. 8/7 UNC	ESPN	L, 73-64
02/18	Wake Forest *	RSN	W, 74-56
02/21	at Maryland *	Raycom/ESPN3	8 8 p.m.
02/26	Florida State *	ESPNU	6 p.m.
02/29	at NC State *	RSN/ESPN3	9 p.m.
03/03	Boston College	Raycom/ESPN	3 2:30 p.m.
NATEC.			

NOTES:

All home games are played at the BankUnited Center Game times are subject to change

* ACC game

+MetroPCS Orange Bowl Basketball Classic, Sunrise, Fla. Big Ten/ACC Challenge

All games can be heard on WQAM 560 and Canes All-Access on HurricaneSports.com

UM RADIO - WQAM 560

Joe Zagacki, play-by-play Josh Darrow, analyst

SOCIAL MEDIA

Website: HurricaneSports.com Twitter: @CanesHoops | @CanesCoachL Facebook: / MiamiHurricanes | / MiamiBasketball



ΜΙΑΜΙ HURRICANES (16-9, 7-5)

NATIONAL RANKING --/--

LAST TIME OUT W, 74-56 vs. Wake Forest

LEADERS Scoring per Game Durand Scott - 12.9 Kenny Kadii - 12.8 **Rebounds per Game** Reggie Johnson - 7.1 Assists per Game Durand Scott - 3.3 **HEAD COACH** Jim Larranaga Overall: 486-343 (28th) Division I: 459-317 (26th) At UM: 16-9 (1st)

MARYLAND TERRAPINS (15-11, 5-7) NATIONAL RANKING --/--

L, 71-44 at No. 22 Virginia

LAST TIME OUT

LEADERS Scoring per Game Terrell Stoglin - 21.4 Sean Mosley - 10.0 **Rebounds per Game** James Padgett - 5.7 **Assists per Game** Nick Faust - 2.0

HEAD COACH **Mark Turgeon**

Overall: 265-169 (14th) At MD: 15-10 (1st)

SETTING THE SCENE

Feb. 21, 2012 | Comcast Center | College Park | 8 p.m. TV: Raycom | ESPN Full Court | ESPN3 Radio: 560 WOAM Webcast: WQAM.com

Series: UM is 12-7 against Maryland Last Meeting: Feb. 1, 2012 Miami won, 90-86 (2ot) in Coral Gables

COACH LARRANAGA

Jim Larranaga came to Miami after serving as the head coach at George Mason for 14 seasons. He guided the program to five NCAA Tournament appearances (2011, 2008, 2006, 2001, 1999) - including an unprecedented run to the 2006 Final Four that captured the nation's attention. Following that run, he was selected the 2006 Clair Bee Coach of the Year.

THE GAME

Miami (16-9, 7-5) travels to College Park to face Maryland (15-11, 5-7) on Feb. 21 at the Comcast Center. The Canes defeated the Terrapins 90-86 in double over time on Feb. 1 in Coral Gables.

THE SERIES

Miami leads the all-time series with Maryland 12-7, winning six of the last eight meetings. The Canes most recently downed the Terps, 90-86 in double OT on Feb. 1, 2012 and 80-66, last March in Coral Gables.

THE BROADCASTS

Catch the game on Raycom and ESPN Full Court with Tim Brant and Dan Bonner making the call. Check out Raycom affiliates here: http://bit.ly/yaXgWR. The game will also be carried live by 560 WQAM Radio with Joe Zagacki (play-by-play) and Josh Darrow (analyst).

THE COACH

Head coach Jim Larranaga is in his 28th season as a head coach and first at Miami. He has a 485-343 overall record and holds a 458-317 record in D-I games. Coach L was also the head coach of D-II American International (27-26) for two years.

THE WEATHER

Projected high and low temperatures on game day: Coral Gables - 74 / 60 | College Park - 50 / 40

GAME 26 | at Maryland - Page 2

2011-12 ROSTER

# Name	Yr.	Pos.	Ht.	Wt.	Hometown Previous School (s)
0 Shane Larkin	Fr.	G	5-11	160	Orlando, Fla. Dr. Phillips (Fla.)
UM was 5-0 in Larkin's first fi	ve straight			assists an	d 18 steals in the past nine games Hit a trio of threes against VT.
1 Durand Scott	Jr.	G	6-5	202	The Bronx, N.Y. Rice
Double-digit scoring in five of	of last six ga	ames Fl	irted with	a triple-do	ouble vs. MD (Feb. 1) with 24 points, 8 rebounds and 7 assists.
3 Malcolm Grant	Sr.	G	6-1	188	Brooklyn, N.Y. Robeson Winchendon (Mass.) Villanova
Notched three 16-point outings against BC, Georgia Tech and Clemson Hit a trio of threes vs. Wake after being in a shooting slump.					
4 Trey McKinney Jones	R-Jr.	G	6-5	216	Milwaukee, Wis. South Milwaukee UMKC
Hit a trio of threes vs. UNC ar	nd BC Sco	red 48 po	ints in the	past sever	n games after two-straight games without scoring.
5 DeQuan Jones	Sr.	G/F	6-8	221	Stone Mountain, Ga. Wheeler
Nine points and eight reboun	ds at Duke .	Blocked	three VT sh	ots Sho	oting 50.7 percent this season.
10 Raphael Akpejiori	So.	F	6-10	230	Lagos, Nigeria Sunrise Christian Academy (Kan.)
Is 12-of-22 from the field with	th 9 blocks	Has onl	y played 1	8 minutes	since the return of Johnson Averaged 11.9 min. in first 9 games.
11 Ryan Quigtar	Sr.	G	5-11	180	Skyway, Wash. Renton
Saw limited action in five ga	mes last se	ason Ha	as played ir	i 18 game	s in his three-year career , scoring eight total points.
12 Justin Heller	So.	G	6-2	185	Boca Raton, Fla. West Boca Raton Community
Played 1 min. at BC and 2 mi	n. vs. ASU .	Walked	onto the te	am last se	eason Among top 30 three-point scorers in Palm Beach Co.
15 Rion Brown	So.	G	6-6	194	Hinesville, Ga. Liberty County
Notched 11 points along wit	h a season-	high six re	ebounds ar	nd three a	ssists vs. Wake Forest Has hit a three in past 14 of 16 games.
21 Erik Swoope	So.	F	6-6	230	Lake Elsinore, Calif. Harvard-Westlake
Averaged 22.9 minutes per ga	ame until D	ec. 17 N	ow at 4.5 n	npg in pas	t nine games Has scored 52 points - only scored 40 last season.
25 Garrius Adams	Jr.	G	6-6	200	Apex, N.C. Middle Creek
Knee surgery on Jan. 19, retu	irned Feb. 1	8 with 6	points Ki	nocked do	wn 4-of-6 threes at WVU on his way to 15 pts, 3 rebounds, 2 assists.
35 Kenny Kadji	Jr.	F/C	6-11	251	Douala, Cameroon Pendleton IMG Academy Florida
Four double-doubles this sea	son Ave	raging 15.	5 points ar	nd 6.3 reb	ounds in ACC play Has 12-straight double-digit scoring games.
42 Reggie Johnson	Jr.	C	6-10	284	Winston-Salem, N.C. Winston-Salem Prep
Notched 11 points and 9 reb	nunds vs. 11	NC (Feh 1	5) Name	A ACC Pla	yer of the Week after 27 points, 12 rebounds at No. 7/5 Duke.

 2
 Bishop Daniels
 Fr.
 G
 6-3
 175
 Raleigh, N.C. | Word of God Christian Academy

 Will redshirt this season ... Rated the No. 4 dunker in the 2011 class by Rivals ... As a senior, averaged 18 ppg, 5 rpg, 4 apg.

 45
 Julian Gamble
 Sr.
 F/C
 6-10
 265
 Durham, N.C. | Southern Durham

 Will not play in the 2011-12 season due to a torn left ACL in a pickup game over the summer ... Averaged 4.0 points and 3.4 rebounds.

LARRANAGA BY THE NUMBERS

1 Coach Jim Larranaga is the only ACC coach not at UNC or Duke with a Final Four appearance to his credit.

4 In 2006, Coach Jim Larranaga became the first coach at a mid-major school to take his team to the NCAA Final Four in 27 years.

7 Larranaga is no stranger to the ACC. In his seven seasons as an assistant coach at Virginia, the Cavaliers participated in the NCAA Final Four in 1981 and 1984, won three ACC Championships and finished in the Top 5 of the AP rankings.

8 In all there are eight ACC coaches with three or fewer years' experience in the league, including Larranaga.

12 Larranaga has made 12 postseason appearances in the past 22 years, including five NCAA Tournaments.

28 Larranaga is in his 28th year as a head coach and has successfully transitioned two institutions into successful programs: Bowling Green and George Mason.

MIAMI QUICK HITS

The Canes are 12-7 against the Terrapins overall. Miami was picked to finish fifth in the ACC preseason poll and Maryland was predicted to finish ninth in the league.

UM is 3-2 and Maryland is 2-3 in their last five games.

Miami is 3-3 in conference games on the road this season, the first time the Canes have won three ACC road games in a season since the 2005-06 campaign, when the team was 3-5. UM was 3-5 in league games on the road in its inaugural season in the ACC, 2004-05, too.

UM is 11-3 at home and 5-6 away from the BankUnited Center this season. In ACC play, Miami is 4-2 in Coral Gables and 3-3 on the road.

UNC is the only ACC team Miami has not defeated in Coral Gables since joining the ACC for the 2004-05 season.

After the victory at Duke, the Canes have defeated 10 of 11 ACC teams on the road since joining the league for the 2004-05 season. Miami has yet to beat NC State in its home arena, and face the Wolfpack on Feb. 29.

PRONUNCIATIONS Players

1 Durand

	dur-RAND						
10 Akpejiori	AHK-peh-jour-ee						
11 Quigtar	KWIG-tar						
15 Rion	Ryan						
25 Garrius	GARY-us						
31 DeQuan	duh-KWAN						
21 Swoope	Swope						
35 Kadji	KAHD-gee						
Coaches							
Larranaga	LARE-uh-NAY-guh						
Huger	HUE-gur						
CLASS BREAK							
Seniors							
	Gamble, Malcolm Grant						
	an Jones, Ryan Quigtar						
Juniors	all Jolles, Ryall Quigtar						
	dams, Reggie Johnson						
	Kinney Jones, Durand Scott						
Sophomores	Mininey Jones, Durand Scott						
Raphael Akpejiori, Rion Brown							
	stin Heller, Erik Swoope						
Freshmen							
Freshmen							
	n Daniels, Shane Larkin						
	p Daniels, Shane Larkin						
	o Daniels, Shane Larkin						
Bishoj							
Bishop GEOGRAPHIC I							
Bishop GEOGRAPHIC I CAMEROON	BREAKDOWN						
Bishop GEOGRAPHIC I CAMEROON Douala NIGERIA Lagos	BREAKDOWN						
Bishop GEOGRAPHIC I CAMEROON Douala NIGERIA	BREAKDOWN Kenny Kadji						
Bishop GEOGRAPHIC I CAMEROON Douala NIGERIA Lagos UNITED STATES California	BREAKDOWN Kenny Kadji Raphael Akpejiori Erik Swoope						
Bishop GEOGRAPHIC I CAMEROON Douala NIGERIA Lagos UNITED STATES California Florida Jusi	BREAKDOWN Kenny Kadji Raphael Akpejiori Erik Swoope tin Heller, Shane Larkin						
Bishop GEOGRAPHIC I CAMEROON Douala NIGERIA Lagos UNITED STATES California Florida Just Georgia Rior	BREAKDOWN Kenny Kadji Raphael Akpejiori Erik Swoope tin Heller, Shane Larkin Brown, DeQuan Jones						
Bishop GEOGRAPHIC I CAMEROON Douala NIGERIA Lagos UNITED STATES California Florida Just Georgia Rior New York Malco	SREAKDOWN Kenny Kadji Raphael Akpejiori Erik Swoope tin Heller, Shane Larkin Brown, DeQuan Jones Im Grant, Durand Scott						
Bishop GEOGRAPHIC I CAMEROON Douala NIGERIA Lagos UNITED STATES California Florida Just Georgia Rior New York Malco North Carolina	SREAKDOWN Kenny Kadji Raphael Akpejiori Erik Swoope tin Heller, Shane Larkin Brown, DeQuan Jones Im Grant, Durand Scott Garrius Adams,						
Bishop GEOGRAPHIC I CAMEROON Douala NIGERIA Lagos UNITED STATES California Florida Jusi Georgia Rior New York Malco North Carolina Julian Gamble, Bisho	SREAKDOWN Kenny Kadji Raphael Akpejiori Erik Swoope tin Heller, Shane Larkin Brown, DeQuan Jones Im Grant, Durand Scott Garrius Adams, ppDaniels, Reggie Johnson						
Bishop GEOGRAPHIC I CAMEROON Douala NIGERIA Lagos UNITED STATES California Florida Just Georgia Rior New York Malco North Carolina	SREAKDOWN Kenny Kadji Raphael Akpejiori Erik Swoope tin Heller, Shane Larkin Brown, DeQuan Jones Im Grant, Durand Scott Garrius Adams,						

2011-12 ACC STANDINGS

North Carolina10-2.83323-4.852Florida State10-2.83319-7.731
Duke 9-2 .818 22-4 .846
Virginia 7-5 .583 20-6 .769
NC State 7-5 .583 18-9 .667
Miami 7-5 .583 16-9 .640
Maryland 5-7 .417 15-11.577
Clemson 5-7 .417 13-13.500
Virginia Tech 4-8 .333 15-12.556
Boston College 3-9 .250 8-18 .308
Wake Forest 3-10.231 12-15.444
Georgia Tech 2-10.167 9-17 .346

IIAMIS'S TOP	NINE	PLAYERS VS.	MARYLAND	

MIAMIS'S TO								
GP S		FG A PCT	3FG 3A 3PCT	FTFTA PCT	OFF DEFTOT AVG	PF FO	AST TO BLK STL	PTS AVG
ADAMS 2 1 2009-10 1 0	41 20.5	3 8 .375	0 2 .000 0 1 .000	2 3 .667 2 2 1.000	2 3 5 2.5 0 1 1 1.0	<u>30</u>	4 2 0 2 1 1 0 2	<u>8 4.0</u> 4
2010-11 1 1	23	2 5 .400	0 1 .000	0 1 .000	2 2 4 4.0	3 0	$\frac{1}{3}$ 1 0 0	4
2010 11 1 1	25	2 5 .100	0 1 .000	0 1 .000	2 2 7 7.0	5 0	5 1 0 0	1
AKPEJIORI 2 0	12 6.0	2 2 1.000	0 0 .000	0 1 .000	1 0 1 0.5	40	0 0 0 0	4 2.0
2010-11	2	0 0 .000	0 0 .000	0 0 .000	0 0 0 0.0	0 0	0 0 0 0	0
02-01-12	10	2 2 1.000	0 0 .000	0 1 .000	1 0 1 1.0	40	0 0 0 0	4
BROWN 2 0	50 25.0 30		7 10 .700	3 3 1.000	1 5 6 3.0	4 0	4 4 1 0	24 12.0
2010-11 1 0 02-01-12	20	6 7 .857 1 4 .250	6 7 .857 1 3 .333	1 1 1.000 2 2 1.000	0 3 3 3.0 1 2 3 3.0	3 0	$\begin{array}{cccccccccccccccccccccccccccccccccccc$	19
02-01-12	20	1 4 .230	CCC. C I	2 2 1.000	1 2 3 3.0	1 0		2
GRANT 3 3	91 30.3	10 31 .323	8 24 .333	8 9 .889	0 11 11 3.7	30	6 10 0 4	36 12.0
2009-10 1 1	21	2 7 .286	2 4 .500	0 0 .000	0 1 1 1.0	10	1 2 0 0	6
2010-11 1 1	31	5 11 .455	3 8 .375	3 3 1.000	0 4 4 4.0	1 0	2 4 0 2	16
02-01-12 *	39	3 13 .231	3 12 .250	5 6 .833	0 6 6 6.0	1 0	3 4 0 2	14
JOHNSON 3 3	67 22.3		1 1 1.000	2 3 .667	7 16 23 7.7	10 1	<u>4712</u>	<u>25 8.3</u>
2009-10 1 1 2010-11 1 1	8 34	0 1 .000 5 8 .625	0 0 .000 0 0 0	0 0 .000 2 3 .667	1 1 2 2.0 4 12 16 16.0	1 0	$ \begin{array}{ccccccccccccccccccccccccccccccccc$	0
02-01-12 *	25	<u> </u>	1 1 1.000	2 3 .007	4 12 16 16.0 2 3 5 5.0	5 1	$\frac{3401}{1311}$	12
02 01 12	25	0 13 .402	1 1 1.000	0 0 .000	2 3 3 3.0	7 1	1 2 1 1	15
JONES 4 1	70 17.5	7 21 .333	0 4 .000	6 10 .600	4 4 8 2.0	50	1422	20 5.0
01-14-09 1 0	9	1 4 .250	0 0 .000	0 0 .000	0 1 1 1.0	0 0	0 1 1 0	2
01-31-09 1 0	8	3 4 .750	0 1 .000	1 2 .500	1 0 1 1.0	1 0	0 0 0 0	7
2009-10 1 0	22	2 6 .333	0 2 .000	2 2 1.000	1 1 2 2.0	1 0	0 2 0 0	6
02-01-12 *	31	1 7 .143	0 1 .000	3 6 .500	2 2 4 4.0	30	1 1 1 2	5
LARKIN								
02-01-12 *	41	3 11 .273	0 2 .000	6 6 1.000	2 5 7 7.0	1 0	2 2 1 3	12 12.0
02-01-12	41	5 11 .2/5	0 2 .000	0 0 1.000	2 3 7 7.0	1 0	2 2 1 3	12 12.0
MCKINNEY JONES								
02-01-12	38	4 7 .571	2 5 .400	3 4 .750	1 4 5 5.0	0 0	2 1 0 0	13 13.0
SCOTT 3 3		22 34 .647	1 3 .333	7 12 .583	4 9 13 4.3	11 1	15 6 1 3	<u>52 17.3</u>
2009-10 1 1	29	5 9 .556	0 0 .000	3 5 .600	2 2 4 4.0	30	2 2 0 2	13
2010-11 1 1 02-01-12 *	36 40	6 11 .545 11 14 .786	0 0 .000	3 5 .600 1 2 .500	0 1 1 1.0 2 6 8 8.0	3 0	$ \begin{array}{rrrrr} 6 & 2 & 0 & 1 \\ 7 & 2 & 1 & 0 \end{array} $	15
02-01-12 °	40	11 14 ./80	1 3 .333	1 2 .500	2 6 8 8.0	51	/ 2 0	24

Miami	2011-12 Stats	Maryland	Miami	2011-12 Stats	Maryland
71.3	Points Per Game	68.3	35.1	Rebounds per game	36.5
43.7	Field Goal Percentage	42.8	12.4	Assists per game	10.4
35.5	3-Point Percentage	33.6	12.2	Turnovers per game	13.5
7.5	3-Point made per game	5.2	6.4	Steals per game	4.2
72.9	FT Percentage	66.0	3.8	Blocks per game	4.3
13.9	FT made per dame	17 3			

MIAMI VS. MARYLAND (12-7)						
	01/28/49	L	43-42	(H)	##	
	01/29/49	W	58-48	(H)	30	
	02/01/54	L	63-57	(H)	05 I 12	
	01/22/62	L	71-68	(H)	14 10	
	12/29/64	W	80-73	(H)	11 15	
	01/30/68	W	93-73	(H)	21	
	12/21/68	W	92-85	(N)	25	
	12/29/70	L	111-77	(H)	FC	
	02/05/05 (OT)	W	75-73	(H)	3F0 F	
	01/07/06	W	84-70	(H)	Mian	
	03/01/06	L	65-61	(A)	## 05	
	01/10/07	W	63-58	(A)	42 00	
	03/08/07	W	67-62	(N)	01 03	
	02/23/08	W	78-63	(H)	04 10	
	01/14/09	W	62-60	(H)	11 15	
	01/31/09	L	73-68	(A)	21	
	01/26/10	L	59-81	(A)	FC	
	03/02/11	W	80-66	(H)	3F0 F	
	02/01/12 (20T)	W	90-86	(H)	Officia Techn Attend	
					Score Maryla Miami	

Sti 0 1 3 1 1 0 0	22
0 1 3 1 1 0	22
1 3 1 1 0	22
3 1 1 0	
1 1 0	24
1	
0	44
	44
0	5
0	0+
2	43
0	0+
0	31
8	250
% F	Deadba Reboun 5,1
Sti	Min
	-
0	
	20
0	0
0	6
0	_
0	250
0 8 %	_
9	0 0 8 % % % % % % % % % % % % % % % % %

GAME 26 | at Maryland - Page 3

THINGS TO KNOW ABOUT **CANES HOOPS**

3 The Hurricanes have made a threepoint basket in 336-straight games and have made at least one trey in 793 of 796 games since the NCAA adopted the three-point shot in 1986.

4 A Hurricane has led the ACC in three-point field goal percentage in four of the last five seasons — Malcolm Grant in 2011 (.428), Adrian Thomas in 2010 (.421) and Jack McClinton in 2009 (.453, with an ACC-high 3.2 threes per game) and 2007 (.440, with an ACChigh 2.9 threes per game).

5 The Hurricanes have advanced to the postseason five times in seven seasons, with four NIT appearances and one NCAA appearance.

8 UM is in its eighth season in the ACC.

10 Miami trails only Duke with 10 All-ACC Academic Men's Basketball Team selections over the last six years.

12 UM has played in the postseason 12 of the past 17 years, five of which were in the NCAA Tournament.

14 In 14 years at George Mason, Larranaga led the Patriots to five NCAA Tournament appearances (2011, 2008, 2006, 2001, 1999), including the 2006 Final Four.

650 Miami has held 650 of its last 651 opponents to less than 100 points. UNC was the last team to score 100+, defeating UM 105-64 on Jan. 31, 2007.

AT THE BA	NKUNITED	CENTER
Year	Season C	<u>umulative</u>
2002-03	4-5	
2003-04	10-8	14-13
2004-05	11-5	25-18
2005-06	11-5	36-23
2006-07	8-7	44-30
2007-08	14-2	58-32
2008-09	12-4	70-36
2009-10	12-4	82-40
2010-11	13-4	95-44
2011-12	11-3	106-47

UM Communications Assoc. AD for Communications c.freet@miami.edu

MBB Conta	ct Amy Woodruff
Assist	ant Director of Communications
Work/Cell	(305) 284-3241 / (813) 410-1194
Email	a.woodruff@miami.edu
Website	www.HurricaneSports.com

Chris Freet

2011-12 UM Quick Facts

Location	Coral Gables, Fla.
Stadium	BankUnited Center
Press Row	305-284-2111
Capacity	7,200
Enrollment	14,078
Founded	1925
Colors	Orange, Green, White
Nickname	Hurricanes
Mascot	Sebastian the Ibis
Conference	Atlantic Coast
President	Dr. Donna E. Shalala
Director of Athletic	s Shawn Eichorst
Address	5821 San Amaro Drive
	Coral Gables, Fla. 33146

Head Coach	Jim Larranaga
Alma Mater	Providence, 1971
Record at UM	15-9 / First season
Overall Record	485-343 / 28th season
UM 2010-11 Overa	I Record 21-15
UM 2010-11 ACC Re	ecord 6-10
UM 2010-11 ACC Fi	nish 9th

STAFF

Eric Konkol (Wisconsin-Eau Claire, '00) Michael Huger (Bowling Green, '94) Chris Caputo (Westfield (Mass.) State, '02) Director of Operations: Mike Summey Assoc. Director of Operations: Jaime Vathielil Athletic Trainer: Wes Brown Strength & Conditioning Coach: Jim Krumpos

HISTORY

First Season of Basketball	1926		
Overall All-Time Record	887-679		
Year UM Joined ACC	2004-05		
NCAA Appearances	Six		
1960, 1998, 1999, 2000, 2	2002, 2008		
Last NCAA Appearance L, 75-72			
Second Round vs. Texas, 2008			
NIT Appearances	10		
1961, 1963, 1964, 1	995, 1997,		
2001, 2005, 2006, 2009, 2011			
Last NIT Appearance	L, 79-64		
Quarterfinals vs. Alabama, 2011			

COMMUNICATIONS POLICIES

All interview requests for assistant coaches or athletics department staff members must also be approved and cleared by the UM Communications office and/or basketball contact Amy Woodruff.

Credential requests are taken via e-mail to Amy Woodruff (A. Woodruff@miami.edu). Any misuse of credentials will result in removal from the BankUnited Center and the permanent voiding of the credential.

The UM locker room is closed at all times. For home games, Coach Larranaga and a handful of Hurricane players will report to the media room for interviews following the opposing team's postgame press conference.

KEY BENCH POINTS ADDING UP

Miami's bench continues to be productive, scoring 129 points in the past seven games. The reserves have notched 22 points in a pair of those games - UNC and Maryland. In those seven games, Trey McKinney Jones leads the bench scorers averaging 6.9 ppg, followed by Rion Brown at 5.9 and DeQuan Jones with 5.0 ppg.

THE BIG REGG EFFECT

Center Reggie Johnson adds a 6-10, 284-lb presence in

the paint, but also has given the Canes an offensive boost in 16 games. With defenses focusing on Big Regg inside, the perimeter has opened up for UM.

In the first nine games, UM shot 39.9 from the field, but since Johnson's return, the team has hit 45.7 percent.

In 16 games with the big man, junior Kenny Kadji has improved from 7.3 points and 4.7 rebounds to 16.1 points and 6.4 rebounds per game. Durand Scott has improved from 30.2 percent shooting to 50.9 percent and Rion Brown improved from 3.3 points at 20.0 percent to 6.9 ppg to 48.1 percent. For a complete comparison of the Reggie Johnson Effect, see page 10 of the notes.

COMING UP FOR THE CANES

Miami is in a stretch of facing four ranked teams in seven games. The Canes faced No. 7/5 Duke on Feb. 5, matched up with No. 15/17 Florida State Feb. 5 and No. 8/7 UNC on Feb. 15, and will battle now-No. 20/21 FSU again on Feb. 26.

STREAKING CANES

Prior to the game at FSU the Hurricanes were on their first five-game ACC winning streak in school history and won three consecutive ACC road games for the first time ever, after starting 1-3 in the league in 2011-12.

This season is the first time Miami has won three ACC road games in a season since the 2005-06 campaign when UM won at UNC, FSU and GT.

From Jan. 18- Feb. 9, Miami won six of eight league games for the first time since Feb. 9-23, 2008.

Since joining the ACC in 2004-05, Miami has won 15+ total games in seven of eight seasons, has 6+ league wins in six of those eight years and has 10+ wins at home in seven campaigns.

RECAPPING MIAMI VS. WAKE FOREST

Starters for the game were Shane Larkin, Malcolm Grant, Durand Scott, Kenny Kadji and Reggie Johnson. That lineup is now 5-2 this season ... Head Coach Jim Larranaga said during pregame that he wanted to see the Canes make at least 10 three-pointers and score around 72 points. Mission accomplished as the Canes went 12-of-31 from distance and scored 74 points ... Second half adjustments worked to perfection as Wake Forest, who shot 13-of-25 (52.0%) in the first half was held to 7-of-23 (30.4%) in the second half, the lowest by a Canes opponent this season ... WFU also only scored 22 points and grabbed just 10 rebounds, both second-half lows for the opponent ... Miami notched a season-high 20 assists in the game, the 11th-straight game with double-digit assists. Malcolm Grant recorded a season high six assists ... Miami was 2-for-3 at the free throw line for the game, and didn't attempt a foul shot in the first half ... The Canes outrebounded the Demon Deacons by 15, the second-best rebounding margin of the season. The best was +16 against Tennessee Tech the first game of the season ... Malcolm Grant hit multiple treys against the Demon Deacons, the first time since his last multiple three point performance on Feb. 1 versus Maryland ... After successful knee surgery on Jan. 19, junior Garrius Adams made his return to the court against Wake Forest. Adams played 16 minutes shooting 2-of-5, including two three-point shots for six total points ... Multiple players notched season-highs against the Demon Deacons as Durand Scott recorded three steals, Grant's six assists and Rion Brown's six rebounds, three assists and five field goals made.

SHARING THE SCORING LOAD

Six Canes have led the team in scoring in a game, and in 11 games, four or more players have scored in double digits. In eight other games, at least three players notched at least 10 points. Four Canes are currently averaging at least 10 points per game overall, and three are in league play.

GAME 26 | at Maryland - Page 4

Miami's RPI

74

60

60

67

52

38

35

47

Jan. 2

Jan. 9

Jan. 16

Jan. 23

Jan. 30

Feb. 6

Feb. 13

Feb. 18

MIAMI'S LARGEST IN 2011-12

_	Lead 34, vs. A	ppalachian State, 12/30
_	Deficit	23, at UNC, 1/10
_	Margin of Victory	30, App. State, 12/30
_	Margin of Defeat	17, vs. Memphis, 12/6
_		17, at UNC, 1/10
_	Halftime Lead	18, vs. FGCU, 11/22
_	Halftime Deficit	15, at UNC, 1/10
	Deficit in Win	9, vs. Tenn. Tech, 11/11
	Halftime Deficit in Win	5, vs. TTU, 11/11
	Lead in Loss	9, vs. UNC, 2/15
<u>-</u>	Halftime Lead in Loss	5, vs. UNC, 2/15

STATS BY HALF

MOST PO	INTS
UM 1st	49 vs. UNCG, 1/2
Opp 1st	49 UNCG, 1/2
UM 2nd	50 vs. UNCG, 1/2
Opp 2nd	46 Maryland, 2/1

LEAST POINTS

UM 1st	17 at Virginia, 1/7
Opp 1st	22 Virginia Tech, 2/10
	Georgia Tech, 1/24
UM 2nd	18 vs. FGCU, 11/22
Opp 2nd	22 Wake Forest, 2/18

MOST REBOUNDS

UM 1st	26 vs. Memphis, 12/6
Opp 1st	27 Memphis, 12/6
UM 2nd	22 at Charlotte, 12/22
Opp 2nd	26 UNC, 2/15

LEAST REBOUNDS

UM 1st	13 vs. FAU, 12/17
Opp 1st	11 Clemson, 1/18/
UM 2nd	6 vs. FAU, 12/17
Opp 2nd	10 Wake Forest, 2/18

FG SHOOTING (BEST)

UM 1st	57.1 (16-28) vs. Clemson, 1/18
Opp 1st	55.2 (16-29) UNCG, 1/2
ÚM 2nd	70.6 (12-17) vs. FAU, 12/17
Opp 2nd	69.6 (16-23) Memphis, 12/6

FG SHOOTING (WORST)

24.0 (6-25) at Virginia, 1/7 UM 1st Opp 1st 26.9 (7-26) Charlotte, 12/22 UM 2nd 16.7 (4-24) vs. FGCU, 11/22 **Opp 2nd** 30.4 (7-23) Wake Forest, 2/18

FT SHOOTING (BEST)

UM 1st 100.0 (6-6) vs. Clemson, 1/18 Opp 1st UM 2nd 100.0 (4-4) Boston College, 1/29 92.9 (13-14) at BC, 1/29 Opp 2nd 100.0 (2-2) FAU, 12/17

FT SHOOTING (WORST)

UM 1st 0.0 (0-2) vs. Rutgers, 11/15 0.0 (0-4) Rutgers, 11/15 Opp 1st UM 2nd 45.5 (5-11) vs. Memphis, 12/6 **Opp 2nd** 0.0 (0-3) UNC, 1/10

3-POINT SHOOTING (REST)

, , ,,,,,,,	
UM 1st	66.7 (6-9) vs. FAU, 12/17
Opp 1st	66.7 (9-12) UNCG, 1/2
UM 2nd	83.3 (5-6) vs. FAU, 12/17
Opp 2nd	61.5 (8-13) FAU, 12/17

3-POINT SHOOTING (WORST)

UM 1st	11.1 (1-9) vs. NC State, 1/22
Opp 1st	0.0 (0-8) Maryland, 2/1
ÚM 2nd	9.1 (1-11) vs. NC State, 1/22
Opp 2nd	0.0 (0-8) Clemson, 1/18

2011-12 BREAKDOWN

<u>Record</u>	Overall	ACC
All Games	16-9	7-5
Home	11-3	4-2
Away	4-6	3-3
Neutral	1-0	

RECORD BY MONTH

	Overall	ACC
November	4-2	
December	4-2	
January	4-3	3-3
February	4-2	4-2

MIAMI'S RECORD WHEN

Leading at nantime:	13-2
Trailing at halftime:	1-7
Tied at halftime:	2-0
Single Overtime:	1-1
Double Overtime:	2-0
	16-0
Trailing with 2:00 left in regulation:	0-9
Tied with 2:00 left in regulation:	
UM shoots 50% or better from field:	5-0
UM shoots 40-49% from field:	9-3
UM shoots under 40% from field:	2-6
Opp. shoots 50% or better from field:	0-2
Opp. shoots 40-49% from field:	8-4
Opp. shoots under 40% from field:	8-3
UM outrebounds opponent:	8-4
Opp. outrebounds UM:	8-5
Tied in rebounds:	
UM records 10 or more steals:	3-2
UM records 15 or more assists:	5-0
	13-5
UM commits 15 or more turnovers:	3-4
	<u>11-1</u>
UM commits more turnovers than opp.:	5-6
Tied in turnovers:	0-2
UM shoots 70% or better from the line:	11-6
UM shoots less than 70% from the line:	5-3
UM scores 59 points or less:	0-4
UM scores between 60-69 points:	4-4
UM scores between 70-79 points:	7-1
UM scores between 80-89 points:	2-0
UM scores between 90-99 points:	3-0
UM scores 100 or more points:	
Two or less Canes score in double figures:	2-2
Three Canes score in double figures:	5-5
Four or more Canes in double figures:	9-2
Playing on Saturday:	4-3
Playing on Sunday:	2-1
Playing on Monday:	1-0
Playing on Tuesday:	3-3
	2-1
Playing on Wednesday:	
Playing on Thursday:	2-0
Playing on Friday:	2-1
Playing during the afternoon:	5-3
Playing in the evening (5 p.m. or later):	11-6
Games decided by three points or less:	2-2
Games decided by four to 10 points:	5-3
Games decided by 11-20 points:	7-4
Games decided by more than 20 points:	2-0
dumes accided by more than 20 points.	2-0

CANES VS. RPI TOP 56 TEAMS

All nine of Miami's losses this season have come against schools with an RPI of 56 or better. Miami is 1-2 against teams with an RPI of 20 or better.

Without Reggie Johnson or DeQuan Jones, Miami lost by 11 points to RPI No. 41 West Virginia, 26 points to No. 19 Memphis, three points in overtime at No. 50 Ole Miss and by 11 points at No. 56 Purdue. With the two frontcourt players, the Canes were defeated by RPI-No. 8 North Carolina, and lost by five to No. 28 Florida State and a combined six points to No. 34 Virginia and No. 51 NC State.

Team	Score vs. UM	RPI as of Feb. 13
at North Carolina *	L, 73-56	8
vs. North Carolina *	L, 73-64	8
Memphis	L, 71-54	19
at Florida State	L, 64-59	28
at Virginia *	L, 52-51	34
at West Virginia	L, 77-66	41
at Ole Miss	L, 64-61 (OT)	50
NC State *	L, 78-73	51
at Purdue	L, 76-65	56

GRANT AND SCOTT TOP MILESTONES

Senior Malcolm Grant notched his 200th career threepointer in the game at Florida State on Feb. 11. With a trio of threes against Wake Forest, Grant moved into a tie with Adrian Thomas for fifth on Miami's all-time three-pointers made list with 204.

Junior Durand Scott notched his 400th rebound against UNC on Feb. 15, his 400th field goal against Wake Forest, and he is looking in on 300 made freethrows. Entering the game against Maryland, he has 289 made FTs.

Grant and Scott have both topped the 1,100-point plateau after joining the 1,000-point club earlier this season.

TEN PLAYERS WITH STARTS; EIGHT LINEUPS

Ten Miami players have earned at least one start this season, with Durand Scott as the only Cane to be on the court at tip off in all 20 games.

Coach Jim Larranaga has used eight starting lineups in 23 games so far this season. *See all of the lineups at the bottom of page seven of the notes.*

AGAINST RANKED TEAMS

Miami downed No. 7/5 Duke on Feb. 5 in Cameron Indoor Stadium for the first win over a ranked team since the 2009-10 season, when UM beat No. 20/20 Georgia Tech.

Miami is 43-125 against ranked teams overall and 12-60 on the road. This season, UM is 1-5 against ranked teams, 0-12at home and 1-3 on the road. Since joining the league for the 2004-05 campaign, the Canes are 14-29 vs. ranked ACC teams, 9-13 at home and 4-16 on the road.

HOLDING OFF COMEBACKS

Against No. 7/5 Duke and Maryland, Miami led by 16 points in the second half, but both games went into overtime after a comeback by the opponent. Against Duke, UM held the 16-point margin with 19:04 remaining and with 7:09 remaining against Maryland, Miami held the 16-point lead.

CANES IN THE POLLS

Following the Feb. 5 overtime upset of No. 7/5 Duke, the Miami Hurricanes received a vote in the Feb. 6 AP Poll. The last time Miami was in the polls was Jan. 11, 2010 when the

"Miami made a great decision by giving coach Jim Larranaga a three-year extension. Larranaga is an excellent leader who will make a difference in ACC country." - Dick Vitale

Canes were ranked No. 23 in the AP Poll and were receiving votes in the USA Today/ESPN Poll.

CANES & COACH L MAKE COMMITMENT

The University of Miami and Coach Jim Larranaga have agreed to terms on a three-year contract extension that will run through April 30, 2019. Larranaga's extension adds three years to his existing five-year contract which began in April 2011.

CANES LOCK DOWN ON DEFENSE

The Canes' goal is to hold each of their opponents to less than 40 percent shooting from the field and 30 percent from distance and Miami did just that in its 78-74 overtime win at Duke. The Blue Devils shot 38.2 percent from the field and 29.0 percent from long range, along with 59.1 percent at the stripe. Duke entered the game shooting 48.8 FG percentage, 40.0 3FG and 70.5 FT.

CANES FANS PACK THE BUC

Canes fans packed the BankUnited Center Feb. 15 when Miami faced No. 8/7 North Carolina, making it the fourthhighest attended home game since 2005-06 with 7,071. The three top-attended games since 2005-06 were against Duke (7,972 on Feb. 13, 2011), 7,200 vs. UNC (Feb. 15, 2009) and 7,189 against Virginia Tech on Jan. 31, 2010.

WRAPPING UP MIAMI AT DUKE

Miami earned its first victory ever at Cameron Indoor Stadium and just its second win over Duke since joining the ACC for the 2004-05 season. The Canes are now 3-15 all-time against the Blue Devils ... The last time the Miami Hurricanes had defeated a team ranked No. 7 in the Associated Press Poll was on Feb. 4, 2009 by a score of 79-52 over Wake Forest at the BankUnited Center in Coral Gables. The Canes defeated No. 5 Duke (96-93) on Feb. 20, 2008 at the BankUnited Center. Duke was ranked No. 4 in the Coaches Poll at that time ... The win over No. 7/5 Duke was Miami's highest ranked ACC win in school history ... Miami was only the sixth unranked team since the 1997-98 season to win in Cameron Indoor Stadium ... Miami was the second school from the Sunshine State to defeat Duke in Cameron this season, and just the second to defeat the Blue Devils at home since Feb. 11, 2009. Florida State also won in Durham this season, ending Duke's 45-game home win streak, which was the second longest streak in the nation and the second longest in Duke history ... Miami is also the second unranked team to defeat Duke at home this season. The Duke loss to Florida State was the first to an unranked team in 64 games and the first to an unranked ACC team in 20 games. Prior to the game against FSU, the last time Duke lost to an

LED (TIED) THE TEAM IN....

	Points	Rebounds	Assists	Steals	Blocks
Adams	1	1	(1)	(3)	-
Akpejiori	-	1	-	-	2
Brown	-	-	-	-	-
Grant	4 (2)	-	1 (5)	1 (5)	-
Johnson	2	7 (2)	(2)	-	2 (5)
Jones	-	(1)	-	-	(4)
Kadji	9 (1)	7 (2)	1	(4)	10 (6)
Larƙin	(1)	1	6 (3)	5 (5)	-
McKinney Jones	-	2(1)	1 (1)	3 (3)	(1)
Scott	5 (2)	1 (1)	9 (5)	5 (2)	-
Swoope	-	1	(1)	1 (2)	1 (1)

GAME 26 | at Maryland - Page 5

unranked team at home was on Feb. 4, 2007 against Florida State ... With Miami's victory, the Blue Devils lost two of their last three games (at the time) at Cameron Indoor Stadium and had dropped multiple home games for the first time since going 15-4 there in 2006-07 ... Miami outrebounded the Blue Devils 48-43 and outscored them 38-26 in the paint. The Canes also forced Duke into 14 turnovers ... Miami shot 42 percent from the field and mauled Duke's high-octane offense to just .382 percent shooting. Duke set a season low for field goal percentage and the bench recorded more points (40) than the starters (34) ... The Hurricanes took a 16-point lead, lost all of it, and then went back and forth with the Blue Devils in the final three minutes, trading the lead four times. DeQuan Jones extended Miami's lead to 77-74 on two foul shots with 12.9 seconds left. Reggie Johnson scored the first basket of overtime, putting the Hurricanes ahead for good. Johnson scored five of his career-high 27 points in overtime.

PLAYERS ON A ROLL

Malcom Grant has made multiple threes in 14 games, including seven-straight games to start the season. Until the game at UNC, he had hit a three in 35-straight games, which is 11th in the ACC and ties UM's school record for consecutive games making a trey.

Durand Scott has shot 50.9 percent from the field in the past 16 games after starting the year 26of-86 (30.2%) in the first nine games. He has scored doubledigit points in 20-of-25 games and has at least three assists in 17 games.

Trev McKinnev Jones is shooting 43.8 percent from the field in the past 16 games. He has hit at least two threes in 11 games.

Kenny Kadji has scored more than 11 points 17 times. He has 33 blocks in the past 18 games and has two or more blocks in 12 games this season. Since Johnson's return, Kadji has averaged 16.1 points, 6.4 rebounds, 1.7 blocks, 55.6 field goal percent and 46.3 three-point percent.

Reggie Johnson has scored in double digits in 11 games and pulled down at least seven rebounds in 12 of 16 games. He has eight assists in the past four games.

Shane Larkin has a steal in 18 of his 23 games, including 25 in the past 14 outings, six of which were at UNC. He is third in the ACC in steals as a freshman and has knocked down a three in 16-of-24 games. He has 16 assists in the past six games. Larkin is 25-of-27 at the line the past 14 games, including two to seal the win against Clemson.

Rion Brown has shot 48.1 percent from the field and 43.8 percent from three in his past 16 games. He shot 20 percent FG (5-25) and 21.4 percent 3FG (3-14) in his first seven games. He has hit 21 threes in the past 16 games after only knocking down three in the first seven games.

DeQuan Jones has scored more than four points in 10 outings and grabbed more than three rebounds seven times despite only averaging 16.1 minutes per game.

JOHNSON ACC PLAYER OF THE WEEK

Reggie Johnson was named the ACC Player of the Week (Feb. 6) after leading Miami to a pair of overtime victories this week, including the Canes' first-ever win over No. 7/5 Duke at Cameron Indoor, and a double-overtime victory against Maryland.

Johnson averaged 20 points, shooting 56.7 percent from the field, and averaged 8.5 rebounds, 10 of which were offensive. He also had a pair of steals, a block and an assist in 30 minutes per game. Johnson notched 27 points, 12 rebounds

and a steal in 35 minutes against No. 7/5 Duke on Sunday. He was 11-of-17 from the field (56.7%) and eight of his 12 boards were offensive. Against Maryland, Johnson scored 13 points and grabbed five boards. He drained his first-career three-point attempt, a shot from the top of the key, and had an assist, a block and a steal against the Terps.

lowa State 1

CANES FIRE UP THE NETS

In Miami's past 16 games, the Canes have averaged a 45.7 percent clip from the field. In those 16 games, UM has averaged 73.6 ppg, up from the 67.2 average in their first nine outinas.

Against FAU, Miami hit 31-of-50 (62%) from the field and 14-of-20 (70%) from beyond the arc. At Charlotte, the Canes shot 54.0 percent (27-50) from the field and 42.1 percent (8-19) from distance. Versus Appalachian State, Miami was 54.9 percent (28-51) from the field and 43.8 percent (7-16) from the three-point line. Against UNCG, hit 31-of-59 (52.5%) from the field and 7-of-20 (35.0) from long range.

NEW LINEUP SPARKS REBOUNDING NUMBERS

With the addition of big men Reggie Johnson and DeQuan Jones, the Canes have outrebounded 10 of their past 15 opponents after coming up short in the rebounding battle in eight of the first 10 games. Miami outrebounded Charlotte 38-30, the first time the Canes outrebounded an opponent since the game at Purdue. The +15 against Wake Forest was the second-highest differential of the season, behind UM's +16 (42-26) against Tennessee Tech in the season opener.

GRANT TIES RECORD IN THREES; 11TH IN ACC

Malcolm Grant made a three-pointer in 35-straight games from the Dec. 30, 2009 outing against Pepperdine until the Jan. 7, 2012 game at Virginia. His 35 tied the Miami school record with former Cane Jack McClinton. The 35 makes are the 11th-best in ACC history, tying Grant with J.J. Redick (Duke) and McClinton.

GAME 26 | at Maryland - Page 6

2011-12 Record Chasers

CAREER 3-POINT LEADERS

1.	Jack McClinton	(2006-09)	286		
2.	Steven Edwards	(1992-96)	265		
3.	Darius Rice	(2000-04)	260		
4.	Robert Hite	(2002-06)	228		
5.	Adrian Thomas	(2005-11)	204		
	Malcolm Grant	(2009-pres.)	204		
Note	: 3-point FGs were a	dopted in 1986-87			
CAREER ASSISTS					

CU		
1.	Vernon Jennings, 1996-00	520
2.	Kevin Norris, 1994-98	493
3.	John Salmons, 1998-02	429
4.	Kevin Presto, 1985-89	412
5.	Thomas Hocker, 1987-90	384
6.	Anthony Harris, 2002-07	330
7.	Michael Gardner, 1991-94	319
8.	Steven Edwards, 1992-96	312
9.	Durand Scott, 2009-pres.	309
10.	Malcolm Grant, 2009-pres.	280

ACC ALL-TIME 3-POINT FIELD GOAL CONSECUTIVE GAMES STREAK

69	Dennis Scott, Georgia Tech	1988 & 1989 & 1990
51	Justin Gray, Wake Forest	2004 & 2005
50	Curtis Staples, Virginia	1995 & 1996 & 1997
45	Cliff Hammonds, Clemson	2006 & 2007 & 2008
43	Rodney Monroe, NC State	1990 & 1991
42	Matt Harpring, Georgia Tech	1995 & 1996
41	Anthony Morrow, Georgia Tech	2007 & 2008
38	Travis Best, Georgia Tech	1992 & 1993
37	Sean Singletary, Virginia	2007 & 2008
37	Trajan Langdon, Duke	1995 & 1996
25	Malcolm Crant Miami	2011 & 2012
22	Malcolm Grant, Miami	2011&2012
35	J.J. Redick, Duke	2011 & 2012
	•	
35	J.J. Redick, Duke	2006 2008 & 2009
35 35	J.J. Redick, Duke Jack McClinton, Miami	2006 2008 & 2009 a 2004 & 2005
35 35 34	J.J. Redick, Duke Jack McClinton, Miami Rashad McCants, North Carolin	2006 2008 & 2009 a 2004 & 2005
35 35 34 34	J.J. Redick, Duke Jack McClinton, Miami Rashad McCants, North Carolin Shammond Williams, N. Carolin	2006 2008 & 2009 a 2004 & 2005 na 1997 & 1998

MIAMINS THE CONFERENCES

Atlantic Sun (UNF, FGCU)	2-0
A-10 (UMass, Charlotte)	2-0
BIG EAST (Rutgers, West Virginia)	1-1
BIG 10 (Purdue)	0-1
Conference USA (Memphis)	0-1
Ohio Valley (Tennessee Tech)	1-0
SEC (Ole Miss)	0-1
SoCon (Appalachian State, UNCG)	2-0
Sun Belt (FAU)	1-0

ACC PRESEASON POLL, 2011-12

- North Carolina (57), 706 1.
- 2. Duke (2), 649
- 3. Florida State, 560
- 4. Virginia, 463
- 5. Miami, 455
- 6. Virginia Tech, 411
- 7. Clemson, 403
- 8. NC State, 316
- 9. Maryland, 264 10. Georgia Tech, 176
- Wake Forest, 109 11.
- 12. Boston College, 90

PRESEASON ALL-ACC

Harrison Barnes, UNC, 59*, John Henson, UNC, 47, Tyler Zeller, UNC, 46, Malcolm Grant, Miami, 32, Seth Curry, Duke, 20 (t), Mike Scott, Virginia, 20 (t) *denotes unanimous

SCOTT JOINS GRANT IN 1,000 POINT CLUB

With 17 points against UNCG, junior Durand Scott joined teammate Malcolm Grant in the 1,000 Point Club, the 33rd player in Canes history to top the mark. Scott entered the game needing 15 points to reach the milestone. Malcolm Grant scored nine points against FAU to become the Canes' 32nd player to top the mark. Grant entered that game with 992 points in three seasons with the Hurricanes. In his first season, Grant notched 318 points in 33 games (8 starts), then drained 532 points last season in 36 games.

ADDING RETURNERS TO THE LINEUP

When Coach L took over the team in April, he planned on having nine returning scholarship players that accounted for 85.9 percent of the team's scoring and 88.1 of the squad's rebounds in 2010-11. But as of the first game in November, only six scholarship returners were available to play and only four played more than 15 minutes per game a season ago. Coach L also looked forward to four newcomers, but only three of those players are available this season.

When the season began in November, only six returners were available as Reggie Johnson, DeQuan Jones and Julian Gamble were sidelined. Coach L started the new year with eight scholarship returners.

After last season's NIT run, Miami had lost just one player in sixth-year forward Adrian Thomas and looked to return 85.9 percent of its scoring - including 93.7 percent of free throws and 67.1 percent of three-pointers - 93.0 percent of assists, 92.7 percent of blocked shots, 91.6 percent of steals and 88.1 percent of rebounding.

See the chart below for the percentage of statistics the 2010-11 returning scholarship players bring to the 2011-12 Canes.

	April '11	Nov. '11	Jan. '12
Scholarship returners	9	6	8
Scoring	85.9	58.6	80.3
Field goals made	86.5	54.5	79.5
Three pointers made	67.1	66.4	67.1
Free throws made	93.7	67.8	89.9
Assists	93.0	76.9	88.7
Steals	91.6	67.0	84.7
Rebounds	88.1	36.8	78.7
Blocks	92.7	22.6	68.5

CANES INCOMPLETE ROSTER

Prior to the game against UNC, Miami had a complete roster of uninjured players for only five practices to that point in the season. The Canes were without center Reggie Johnson for the first nine games this season, then DeQuan Jones joined the team for the 11th game of the year, but Malcolm Grant missed two games due to a death in the family. Since Dec. 17, Garrius Adams missed five games due to a lower extremity injury, had surgery on Jan. 19 and returned for the Feb. 18 game. Julian Gamble is out for the season with a knee injury and Bishop Daniels will redshirt this season.

Games Missed		Reason
DeQuan Jones	10	Ineligible
Reggie Johnson	9	Knee surgery
Garrius Adams	14+	Surgery on Jan. 19, 2012
Malcolm Grant	2	Death in the family
Rion Brown	2	Illness
Shane Larkin	1	Ineligible
Kenny Kadji	1	Head injury
Durand Scott	0	Wrist injury 1/7
		Groin injury 1/18
Shane Larkin	0	Hip injury 1/7
Julian Gamble	all	Knee surgery
Bishop Daniels	all	Toe injury - redshirt

LEARNING THE SYSTEM

Along with understanding the expectations of the new coaching staff, the Canes are learning an entirely new system under Coach Larranaga. Miami is playing man-to-man a majority of this season's possessions after playing 2-3 zone primarily in the 2009-10 season. Larranaga has also added his Scramble defense to the Canes' playbook, which has been used multiple times this season. With injuries to the big men early in the season, the team also worked without a true back-to-the-basket center, and has played many possessions with a smaller, four-guard lineup.

CANE HOOPER NAMED TO PRO BOWL

Former Cane hooper Jimmy Graham (2005-09) was one of five New Orleans Saints to be named to the 2012 NFL Pro Bowl.

Graham, a tight end, had 12 receptions for 158 yards and three touchdowns in the postseason for the Saints. In two years with New Orleans, Graham has 142 receptions for 1,824 yards and 19 touchdowns.

With 1,310 regular season receiving yards, Graham broke Kellen Winslow's 31-year-old NFL record of 1,290 receiving yards in a season by a tight end. But New England Patriots tight end Rob Gronkowski, notched 1,327 yards this season to put his name atop the record listing.

At Miami, Graham played basketball from 2005-2009, graduated with a double major in marketing and management, then joined the 2009 football team while taking graduate classes. That season he totaled 17 receptions for 213 yards and five touchdowns. Graham averaged 4.2 ppg, shooting 49.5 percent from the field, and 4.2 rpg in 120 games in his four years with the Miami men's basketball team.

CANES WEARING LEBRON COL-ORWAYS

The University of Miami was one of three university basketball teams to hit the court on October 14 in their own colorways of the new Nike LEB-RON 9. The Hurricanes are playing in white/white/gorge green/total orange this season. Miami's colorway shoe became available on retail on Nov. 29. Light yet powerful, like its namesake, LeBron James -- and designed in conjunction with his insight -- the LEBRON 9 is the first shoe to integrate Flywire technology and Hyperfuse construction in the upper for superior support. The shoe also combines Max Air 180 and a Nike Zoom unit for comfort and responsiveness.

MIAMI IS A TOP ACADEMIC IN-STITUTION

Already the top academic institution in the state of Florida and a world-renowned research institution, the University of Miami and its Department of Athletics are building upon its reputation for developing world-class students. In the 2012 edition of the U.S. News & World Report's annual issue, the University of Miami rose to number 38 - up from 47 last year, a nine-point rise. UM remains the highest ranked school in the state of Florida.

GAME 26 | at Maryland - Page 7

MIAMI SHOOTS 70 PERCENT FROM LONG RANGE

The Canes hit 70 percent (14-20) from long range against FAU, topping their previous season high of 47.1 percent (8-17) against UMass on Dec. 3, 2011. Since the 2005-06 season, Miami's top three-point percentage was 63.2 (12-19) against Maryland on Jan. 7, 2006.

Miami drained 14 three pointers in the game, the most since the 2009-10 season when the Canes hit 14 against Nova Southeastern (11/16/09), then 15 against South Carolina State (12/12/09).

CANES POST SECOND-BEST TEAM GPA

In the spring of 2011, the men's basketball team posted its second-best spring team GPA in the history of the program. Senior Julian Gamble earned a 4.0 GPA for the fall 2010 semester while Eric Swoope, Adrian Thomas, Justin Heller and Ryan Quigtar registered a 3.0 or better to be named to the 55th Annual ACC Honor Roll. Swoope and Thomas were also listed on the 2011 All-ACC Academic Men's Basketball Team.

2010-11 REVIEW

The Hurricanes closed the 2010-11 season with a 21-15 overall record, having won nine of their last 15 games, and advancing to the quarterfinals of the National Invitation Tournament for the second time in program history. T h e 2011 Canes finished at No. 69 in the final NCAA RPI with a strength of schedule ranked No. 41 by RealTimeRPI.com and No. 43 by CollegeRPI.com. Last season, Miami registered wins over NCAA Tournament teams West Virginia and Akron, as well as NIT teams Boston College (twice), McNeese State, Florida Atlantic and Missouri State.

STARTI	RS RY	′ G∆MF	:		
TTU	Grant	Scott	Adams	Swoope	Kadji
RU	Grant	Scott	Adams	Swoope	Kadji
UNF	Grant	Scott	Adams	Swoope	Kadji
FGCU	Grant	Scott	Adams	Swoope	Kadji
Ole Miss	Grant	Scott	Adams	Swoope	Kadji
Purdue	Grant	Scott	Adams	McKinney Jones	Swoope
UMass	Grant	Scott	Larkin	McKinney Jones	Akpejiori
Memphis	Grant	Scott	Larkin	McKinney Jones	Akpejiori
WVU	Grant	Scott	McKinney Jones	Swoope	Kadji
FAU	Grant	Scott	McKinney Jones	Swoope	Kadji
UNC-C	Larkin	Scott	McKinney Jones	Kadji	Johnson
ASU	Larkin	Scott	McKinney Jones	Kadji	Johnson
UNC-G	Grant	Scott	McKinney Jones	Kadji	Johnson
Virginia	Grant	Scott	McKinney Jones	Kadji	Johnson
UNC	Grant	Scott	McKinney Jones	Kadji	Johnson
Clemson	Grant	Scott	McKinney Jones	Kadji	Johnson
NC State	Grant	Scott	McKinney Jones	Kadji	Johnson
Ga. Tech	Grant	Scott	Larkin	Kadji	Johnson
BC	Grant	Scott	Larkin	Kadji	Johnson
MD	Grant	Scott	Larkin	Jones	Johnson
Duke	Grant	Scott	Larkin	Kadji	Johnson
VT	Grant	Scott	Larkin	Kadji	Johnson
FSU	Grant	Scott	Larkin	Kadji	Johnson
UNC	Grant	Scott	Larkin	Kadji	Johnson
WF	Grant	Scott	Larkin	Kadji	Johnson

RECORD BY STARTING LINEUP

Grant, Scott, Adams, Swoope, Kadji	4-1
Grant, Scott, Adams, McKinney Jones , Swoope	0-1
Larkin, Grant, Scott, McKinney Jones, Akpejiori	1-1
Grant, Scott, McKinney Jones, Swoope, Kadji	1-1
Larkin, Scott, McKinney Jones, Kadji, Johnson	2-0
Grant, Scott, McKinney Jones, Kadji, Johnson	2-3
Larkin, Grant, Scott, Kadji, Johnson	5-2
Larkin, Grant, Scott, Jones, Johnson	1-0

3-POINT FIELD GOALS ATTEMPTED, GAME FREE THROW PERCENTAGE, GAME SINGLE-GAME UM RECORDS Darius Rice vs. Virginia Tech, 2001 (Since 1985-86) 15 Jack McClinton vs. NC State, 2009 (16-16) 1.000 **POINTS SCORED, GAME 3-POINT FIELD GOAL PERCENTAGE, GAME** Rick Barry vs. Rollins, 1965 59 (Minimum 4 Attempts) **REBOUNDS, GAME** Five players, last was. Rick Barry vs. Oklahoma City, 1965 FIELD GOALS MADE, GAME Malcolm Grant vs. NC State, 2011 (5-5) 1.000 Rick Barry vs. Houston, 1965 21 ASSISTS, GAME FREE THROWS MADE, GAME Michael Gardner vs. Pittsburgh, 1993 FIELD GOALS ATTEMPTS, GAME Rick Barry vs. Florida Southern, 1965 22 (Since 1985-86) Ron Godfrey vs. Oklahoma City, 1960 22 STEALS, GAME Johnny Hemsley vs. North Carolina, 1999 30 Jerome Scott vs. FIU, 1991 FREE THROWS ATTEMPTED, GAME FIELD GOAL PERCENTAGE, GAME **BLOCKED SHOTS, GAME** (Since i ig, 1989 19 Anthony King vs. Florida Atlantic, 2004 Raymo

3-POIN Johnny

MIAMI IN NCAA STATS As of Feb. 20

<i>(Since 1985-86)</i> Raymond Hicks vs. NC A	&T, 2008 (7-7) 1.000		5th 2.1 22nd 11.6 5th 30.2 16th 12.9 22nd 5.0									
3-POINT FIELD GOAL Johnny Hemsley vs. Laf	S MADE, GAME ayette, 1999 9											
CANES IN THE ACC - after games on Feb. 19												
Malcolm Grant	3pt FG Made/Game	5th	2.1									
	Scoring	22nd	11.6									
	3pt FG Percent	5th	30.2									
Durand Scott	Scoring	16th	12.9									
	Rebounding	22nd	5.0									
	Assists	6th	3.4									
Fre	e Throw Percentage	10th	80.6									
A	ssist/Turnover Ratio	6th	1.9									
	Minutes Played	5th	34.0									
Shane Larkin	Steals	4th	1.6									
Kenny Kadji	Rebounds	15th	5.8									
	Blocks	6th	1.7									
	Scoring	17th	12.8									

GAME 26 | at Maryland - Page 8

MILESTONES ON THE HORIZON

300

29

14

9

13

UNC

UVA

UNC

Duke

UVA

Duke

UVA

UNC

UNC

UNC

FSU

UNC

UNC

UNC

Duke

Actual

96.4

83.1

<u>51.1</u>

19.7

51.1

36.2

10.3

45.4

Clemson

NC State Durand Scott - 289 FT made

DOUBLE-DOUBLES in 2011-12 Konny Kadii

Relilly Rat	սյո		
12/22/11	at Charlotte	18 pts.	10 reb.
01/02/12	vs. UNCG	30 pts.	12 reb.
01/07/12	at Virginia	14 pts.	10 reb.
01/22/12	vs. NČ State	20 pts.	11 reb.

Reggie Johnson

02/05/12 at Duke 27 pts. 12 reb.

30-POINT GAMES

Kenny Kadji 30 01/02/12 vs. UNC Greensboro

20-POINT GAMES

Ma	icolm Grant	
26	12/04/10	vs. West Virginia
25	12/22/10	vs. Rice
23	03/16/11	vs. FAU
23	01/23/11	at NC State
23	11/12/10	vs. Jacksonville
22	12/30/10	vs. Pepperdine
22	11/25/11	at Ole Miss
21	11/22/11	vs. FGCU
20	01/19/11	vs. Florida State
20	11/27/10	at FGCU

Reggie Johnson

ney	yie Juilisuli	
27	02/05/12	at Duke
25	02/09/11	at Wake Forest
22	03/11/10	vs. Wake Forest
22	01/02/11	at Duke
21	12/23/10	vs. Akron
20	01/23/11	at NC State

Kenny Kadji 30

21 21 20

01/02/12 01/24/12 12/17/11 01/22/12	vs. UNC Greensboro at Georgia Tech vs. FAU vs. NC State
• .,,	

Durand Scott

29	03/02/10	at North Carolina
27	11/30/10	vs. Ole Miss
24	02/01/12	vs. Maryland
24	01/08/11	at Clemson
21	01/30/11	at Virginia Tech
21	03/13/10	vs. Duke
20	03/21/11	vs. Missouri State
20	11/15/10	at Memphis
20	11/12/10	vs. Jacksonville
20	12/02/09	vs. Minnesota

Category Rank Actual Won-Lost Percentage (338 ranked) 98 64.0 97 Scoring Offense (338 ranked) 71.3 Scoring Defense (338 ranked) Scoring Margin (338 ranked) 167 66.6 107 4.7 Field-Goal Percentage (338 ranked) 159 43.7 Field-Goal Percentage Defense (338 ranked) 101 41.5 Three-Point Field Goals Per Game (338 ranked) 61 7.5 Three-Point Field-Goal Percentage (338 ranked) 121 35.5

122	33.1	Wisconsin	26.4
59	72.9	Weber St.	80.9
186	0.0	North Carolina	11.6
211	12.4	lona	19.4
122	1.02	Syracuse	1.56
118	3.8	Kentucky	9.3
183	6.4	East Tenn. St.	10.5
58	12.2	Purdue	8.7
139	0.8	Syracuse	6.6
64	16.7	Missouri	13.7
	59 186 211 122 118 183 58 139	59 72.9 186 0.0 211 12.4 122 1.02 118 3.8 183 6.4 58 12.2 139 0.8	59 72.9 Weber St. 186 0.0 North Carolina 211 12.4 Iona 122 1.02 Syracuse 118 3.8 Kentucky 183 6.4 East Tenn. St. 58 12.2 Purdue 139 0.8 Syracuse

HURRICANES IN NCAA STATS As of Feb. 20												
Category	Player	Rank	Actual	National Leader	Actual							
Three-Point FG Per Game (250 ranked)	Malcolm Grant	156	2.1	John Jenkins, Vandy	3.9							
Free-Throw Percentage (250 ranked)	Durand Scott	127	80.6	Robby Ptacek, CConSt	92.7							
Assists Per Game (250 ranked)	Durand Scott	243	3.4	Scott Machado, Iona	10.1							
Blocked Shots Per Game (250 ranked)	Kenny Kadji	80	1.7	Anthony Davis, Ky	4.9							
Steals Per Game (250 ranked)	Shane Larkin	132	1.6	T.J. McConnell, Dugsne	3.0							
Assist Turnover Ratio (250 ranked)	Durand Scott	100	1.87	Randy Davis, BallSt	3.45							
Assist Turnover Ratio (250 ranked)	Durand Scott	100	1.87	Kendall Marshall, UNC	3.45							

UM Rank Actual ACC Leader 4th 71.3 7th 66.6 6th +4.7

72.9

33.1

35.5

33.3

0.0

12.4

6.4

+0.8

11.1

24.0

7.5 2nd

5th

6th 43.7

7th

4th

8th

9th 3.8

6th

7th

5th

6th 1.0

7th

8th

National Leader

Syracuse

Wisconsin

Kentucky

Creighton Kentucky

Northern Colo.

Florida

lona

MIAMI IN THE ACC - after games on Feb. 19

Scoring Offense Scoring Defense Scoring Margin Free Throw Percentage Field Goal Percentage FG Percentage Defense 3-Pt FG Percentage 3-Pt FG Pct. Defense Reb Margin 10th **Blocked Shots** Assists Steals **Turnover Margin** Assist / Turnover Ratio

Off Rebounds

Def Rebounds

3-Pt Made

GAME 26 | at Maryland - Page 9

CANES VISIT LORRAINE MOTEL WHERE MLK WAS ASSASSINATED

On Nov. 26, the University of Miami men's basketball team visited the Lorraine

Miami stayed in Memphis after Friday's game at Ole Miss. The players and staff

Motel in Memphis, Tenn., where Martin Luther King, Jr. was assassinated on April 4,

made an earlý pit stop to visit the motel ón their way to the airport, receiving a quick history lesson on its way to West Lafayette, Ind., for a Tuesday matchup with Purdue.

GRAHAM RECIPIENT OF THE 2011 ED BLOCK COURAGE AWARD

been voted by his teammates as the 2011 recipient of the Ed Block Courage Award. Graham, a 6-6, 260 pound native of Goldsboro, N.C., graduated from the University

of Miami with degrees in both marketing and management in 2009. He was selected

by the Saints in the third round of the 2010 NFL Draft after playing just one year of

college football. Prior to that, Graham was a four-year letterman for the Hurricanes in basketball. Graham spent portions of his childhood living in a group home before being taken in by a legal guardian, Rebecca Vinson. Despite putting herself through

nursing school and overcoming financial struggles of her own, Vinson helped mentor

and stress the importance of education to Graham while providing him with a caring

home. The Ed Block Courage Award Foundation is dedicated to improving the lives of

neglected children and ending the cycle of abuse. The purpose is to raise Awareness

UM ALUM WILL ALLEN RECEIVES NCAA'S HIGHEST HONOR Former University of Miami basketball player Will Allen has been recognized as a

Theodore Roosevelt Award winner by the NCAA. Allen graduated from the University of Miami with a B.A. in physical education and went on to be drafted No. 60 overall in

the fourth round of the 1971 NBA Draft by the Baltimore Bullets. After a short career in the ABA and playing professionally in Belgium, Allen started a career in market-ing with Proctor and Gamble. In 1993, he left Proctor and Gamble and purchased

Growing Power, a plant nursery on the north side of Milwaukee, Wis. The Rockville, Md., native has since been recognized as a leader in the industry of urban farming

and sustainable food production. The "Teddy" award is the highest honor the NCAA

is given to an individual "for whom competitive athletics in college and attention to physical well-being thereafter have been important factors in a distinguished career

Named after President Theodore Roosevelt, whose concern for the conduct of intercollegiate athletics led to the formation of the NCAA in 1906, this annual award

The New Orleans Saints announced that second-year tight end Jimmy Graham has

1968. The building is now attached to the National Civil Rights Museum.

TWO HIGH SCHOOL SENIORS SIGN NLI WITH CANES

High school seniors Melvin Johnson and Tonye Jekiri have each signed a National Letter of Intent with the University of Miami men's basketball program, head coach Jim Larranaga announced. Jekiri, a 6-11, 220-pound center from Nigeria, is a local product from Hialeah's Champagnat Catholic School. Johnson is a 6-3, 188-pound

guard from the Bronx, N.Y., who plays high school ball at St. Benedict's Prep (N.J.). Jekiri is rated the 17th-best center in the country by ESPN.com and No. 13 by Scout.com. The big man can play with his back to the basket or step out for a 10-12-foot shot, and he can run the floor like a guard. A native of Nigeria, Jekiri moved to South Florida in September 2010 to begin his basketball career. He averaged 14 points and 10 rebounds per game last season with Champagnat, his first year of or-ganized hoops. On the AAU circuit, he played with Team Breakdown over the summer, where he dominated at the Source Hoops Elite Camp and led Team Breakdown to championships in the Breakdown Hoops Festival and the Big Shots Myrtle Beach I. Jekiri chose Miami over considerations from Virginia Tech, Clemson, Florida State, Auburn, Vanderbilt and Alabama.

Also complementing Miami for the 2012-13 season will be Melvin Johnson, a senior guard at St. Benedict's Prep in Newark, N.J. Johnson is rated by ESPN.com as the 44th-best shooting guard in the country in 2012 and ESPNU ranks him No. 51 nationally, and ninth in New York, at the point guard position. He is a deadly spot-up shooter who can stretch opposing defenses and will contribute to Miami's uptempo offensive attack as a combo guard. Johnson traveled the AAU circuit with the Long Island Lightning, earning the MVP of the Hoop Group Elite Camp Session I. Johnson began his prep career with current Cane Durand Scott at Rice High in Harlem, but when the school closed last year, Johnson moved to St. Benedict's. Johnson chose Miami over Virginia Tech, Georgetown, South Florida, Dayton and College of Charleston.

LARRANAGA INDUCTED INTO NYC HALL OF FAME

Coach Jim Larranaga was inducted into the New York City Basketball Hall of Fame on Sept. 22, 2011, in a ceremony held at the New York Athletic Club on Central Park South at 59th Street. Born in the Bronx, N.Y., Larranaga built the George Mason Patriots' program into a perennial contender in the highly-regarded Colonial Athletic Association, winning more games than any other coach in program and conference history (273) en route to three conference titles (2008, 2001, 1999). Larranaga was joined at the 2011 induction ceremony by Donnie Walsh, former New York Knicks President; longtime Knicks trainer Mike Saunders; former Knick John Warren; a member of the Knicks 1969-70 NBA championship team, the late Lloyd "Sonny" Dove; Debbie Mason, the former All-America from Queens College known as "Lady Pearl"; Tom Henderson, an all-city performer from DeWitt Clinton H.S. in the Bronx; and former Fordham All-America Kenny Charles.



BANKUNITED CENTER

Opened in 2003, the BankUnited Center, which seats 7,200 fans for basketball games, is located on the University of Miami's beautiful Coral Gables campus. The venue also hosts concerts, trade shows, lecture series and sporting events, in addition to serving as the home to the Hurricanes' men's and women's basketball teams.

Over the last three seasons, the Hurricanes have established home court dominance, winning 51 games at the "BUC" — including a school-record 14-2 mark in 2007-08 and memorable victories over No. 4/5 Duke, No. 6/7 Wake Forest and No. 20/20 Georgia Tech.

With its grand opening in January of 2003 — a 64-61 overtime win over North Carolina, the BankUnited Center became the University's first on-campus venue with seating to accommodate large events offering an ideal capacity for concerts, conferences, lecture series, banquets and more. It significantly increases the University of Miami's collegiate experience for its students by allowing on-campus events such as commencements, sports, convocations and pep rallies. The community also benefits from the venue's utilization as a showcase for a host of family shows and other special activities.

The BankUnited Center has 25 suites. Each suite is equipped with 12 box seats with three additional bar stools, a lounge area, television and phones, along with a kitchen

and Prevention of child abuse.

bestows upon individuals.

of national significance and achievement."

area with a bar and refrigerator. The BankUnited Center is managed by Global Spectrum. The Philadelphia-based company is part of one of the world's largest sports and entertainment companies, Comcast-Spectacor, which also owns the Philadelphia 76ers (NBA) and the Philadelphia Flyers (NHL).

THE FIELDHOUSE

The newest addition to Miami athletics opened in March of 2009, with the debut of the Hurricanes' on-campus practice facility. The 29,000-square foot facility is conveniently located immedi-ately adjacent to the BankUnited Center, alongside the Hurricanes 100 Room north of the arena. The new facility houses several full-size practice courts, as well as a multi-purpose room to host a variety of events — including the Miami Heat's 2010 Media Day. Miami basketball players have access to the secure facility 24 hours a day, allowing the Hurricanes court time at any time all-year round. UM players use the facility for both conditioning and practice

sessions, as well as for individual workouts and pick-up games.

The Fieldhouse was also honced for its sustainability components, earning the LEED[®] Gold des-ignation established by the U.S. Green Building Council and verified by the Green Building Certification Institute (GBCI). The facility achieved the certification specifically for its energy use, lighting, water and material use as well as incorporating a variety of other sustainable strategies. By using less energy and water, LEED certified buildings save money for businesses and taxpayers; reduce greenhouse gas emissions; and contribute to a healthier environment for residents, workers and the larger community.



CONSECUTIVE WINS TO START CAREER AS ACC HEAD COACH

(Current Coaches Only)

Wins Starting

In Row	Head Coach	School	Season
6	Roy Williams	UNC	2004
4	Jim Larranaga	Miami	2012
3	Brad Brownell	Clem	2011
3	Leonard Hamilton	FSU	2003
3	Mark Gottfried	NCS	2012
2	Steve Donahue	BC	2011
2	Mike Krzyzewski	D	1981
2	Brian Gregory	GT	2012
2\$	Seth Greenberg	VT	2004
1	Mark Turgeon	Md	2012
1	Tony Bennett	UVa	2010
0	Jeff Bzdelik	WF	2011
S Year p	rior to school joining	g ACC.	

MOST CONSECUTIVE WINS

TO START ACC COACHING CAREER

(School ACC Member At Time Of Debut)

Starti	ng	Starting
Wins	Coach, School	<u>Season</u>
17	Bill Guthridge, NC	1998
10	Rick Barnes, C	1995
6	Roy Williams, NC	2004
6	Bucky Waters, D	1970
5	Sidney Lowe, NCS	2007
5	Herb Sendek, NCS	1997
4	Jim Larranaga, Miam	i 2011
4	Steve Robinson, FSU	1998
4	Dino Gaudio, WF	2008
4	Skip Prosser, WF	2002

	Without Reggie Johnson - 5-4 (first nine games)																					
					Total		3-Poir	nt	F-Thro	W		Rebou	unds									
##	Player	gp-gs	min	avg	fg-fga	fg%	3fg-fga	3fg%	ft-fta	ft%	off	def	tot	avg	pf	dq	а	to	blk	stl	pts	avg
03	Malcolm Grant	9-9	301	33.4	46-120	.383	26-71	.366	24-32	.750	1	24	25	2.8	14	0	12	13	0	7	142	15.8
01	Durand Scott	9-9	310	34.4	26-86	.302	6-19	.316	49-64	.766	11	34	45	5.0	18	0	33	13	4	5	107	11.9
00	Shane Larkin	8-2	183	22.9	22-54	.407	10-24	.417	12-13	.923	4	16	20	2.5	14	0	17	15	1	12	66	8.3
04	Trey McKinney Jones	9-4	228	25.3	27-63	.429	11-34	.324	7-8	.875	7	37	44	4.9	24	1	15	13	0	6	72	8.0
35	Kenny Kadji	9-6	187	20.8	26-54	.481	3-5	.600	11-24	.458	14	28	42	4.7	18	1	6	13	14	5	66	7.3
25	Garrius Adams	8-6	199	24.9	17-43	.395	11-29	.379	9-16	.563	8	23	31	3.9	13	1	9	10	1	8	54	6.8
21	Erik Swoope	9-7	219	24.3	21-36	.583	0-1	.000	5-12	.417	18	15	33	3.7	33	2	7	6	8	8	47	5.2
15	Rion Brown	7-0	91	13.0	5-25	.200	3-14	.214	10-12	.833	5	9	14	2.0	3	0	2	7	1	1	23	3.3
10	Raphael Akpejiori	9-2	107	11.9	9-18	.500	0-0	.000	10-16	.625	16	7	23	2.6	20	0	2	6	9	2	28	3.1
	Team										19	16	35					4				
	Total	9	1825		199-499	.399	70-197	.355	137-197	.695	103	209	312	34.7	157	5	103	100	38	54	605	67.2
	Opponents	9	1825		210-491	.428	55-169	.325	115-174	.661	105	220	325	36.1	178	5	104	118	39	41	590	65.6

With Reggie Johnson - 11-5

					Total		3-Poir	nt	F-Thrc	W		Rebou	unds									
##	Player	gp-gs	min	avg	fg-fga	fg%	3fg-fga	3fg%	ft-fta	ft%	off	def	tot	avg	pf	dq	а	to	blk	stl	pts	avg
35	Kenny Kadji	15-15	474	31.6	89-160	.556	19-41	.463	45-62	.726	33	63	96	6.4	36	2	9	26	26	6	242	16.1
01	Durand Scott	16-16	541	33.8	87-171	.509	11-33	.333	30-34	.882	25	56	81	5.1	33	2	51	32	1	23	215	13.4
42	Reggie Johnson	16-15	437	27.3	67-131	.511	3-6	.500	40-56	.714	38	76	114	7.1	53	1	25	26	17	11	177	11.1
03	Malcolm Grant	14-14	407	29.1	38-132	.288	23-91	.253	25-31	.806	2	29	31	2.2	15	0	36	29	0	12	124	8.9
15	Rion Brown	16-0	326	20.4	38-79	.481	21-48	.438	13-20	.650	13	28	41	2.6	27	0	11	11	0	8	110	6.9
00	Shane Larkin	16-10	426	26.6	28-86	.326	17-52	.327	28-31	.903	10	30	40	2.5	24	0	45	35	1	27	101	6.3
04	Trey McKinney Jones	16-8	381	23.8	35-80	.438	19-50	.380	10-12	.833	10	42	52	3.3	33	0	25	23	2	12	99	6.2
05	DeQuan Jones	15-1	242	16.1	36-71	.507	2-5	.400	16-28	.571	21	34	55	3.7	22	0	3	13	8	7	90	6.0
25	Garrius Adams	3-0	30	10.0	3-7	.429	3-6	.500	0-0	.000	0	4	4	1.3	3	0	3	2	0	0	9	3.0
10	Raphael Akpejiori	8-0	18	2.3	3-4	.750	0-0	.000	0-1	.000	1	1	2	0.3	5	0	0	0	0	0	6	0.8
21	Erik Swoope	10-1	38	3.8	1-7	.143	0-1	.000	3-4	.750	1	3	4	0.4	9	0	0	1	2	1	5	0.5
11	Ryan Quigtar	6-0	3	0.5	0-0	.000	0-0	.000	0-0	.000	0	0	0	0.0	0	0	0	0	0	0	0	0.0
12	Justin Heller	5-0	2	0.4	0-1	.000	0-0	.000	0-0	.000	0	2	2	0.4	0	0	0	1	0	0	0	0.0
	Team										20	24	44					7				
	Total	16	3325		425-929	.457	118-333	.354	210-279	.753	174	392	566	35.4	260	5	208	206	57	107	1178	73.6
	Opponents	16	3325		384-940	.409	106-317	.334	201-291	.691	198	354	552	34.5	256	9	207	208	51	124	1075	67.2

GAME 26 | at Maryland - Page 11

	Last Five Games 3-2																					
					Total		3-Poir	nt	F-Thro	WC		Rebou	inds									
##	Player	gp-gs	min	avg	fg-fga	fg%	3fg-fga	3fg%	ft-fta	ft%	off	def	tot	avg	pf	dq	а	to	blk	stl	pts	avg
35	Kenny Kadji	5-5	153	30.6	26-52	.500	9-16	.563	10-15	.667	11	19	30	6.0	12	1	2	7	5	0	71	14.2
42	Reggie Johnson	5-5	144	28.8	25-46	.543	2-5	.400	11-18	.611	19	23	42	8.4	14	0	8	7	3	3	63	12.6
01	Durand Scott	5-5	154	30.8	23-54	.426	4-11	.364	8-10	.800	10	17	27	5.4	9	0	12	11	0	9	58	11.6
15	Rion Brown	5-0	104	20.8	14-28	.500	5-14	.357	1-4	.250	7	11	18	3.6	10	0	5	2	0	3	34	6.8
25	Garrius Adams	1-0	16	16.0	2-5	.400	2-4	.500	0-0	.000	0	2	2	2.0	0	0	1	0	0	0	6	6.0
00	Shane Larkin	5-5	144	28.8	9-33	.273	6-20	.300	5-7	.714	6	6	12	2.4	8	0	14	9	0	2	29	5.8
03	Malcolm Grant	5-5	131	26.2	9-44	.205	5-32	.156	4-4	1.000	1	10	11	2.2	4	0	16	12	0	3	27	5.4
04	Trey McKinney Jones	5-0	94	18.8	10-26	.385	6-17	.353	0-0	.000	4	9	13	2.6	9	0	5	8	0	3	26	5.2
05	DeQuan Jones	5-0	81	16.2	11-21	.524	0-0	.000	4-6	.667	8	11	19	3.8	6	0	1	3	5	2	26	5.2
10	Raphael Akpejiori	3-0	2	0.7	0-0	.000	0-0	.000	0-0	.000	0	0	0	0.0	0	0	0	0	0	0	0	0.0
11	Ryan Quigtar	2-0	1	0.5	0-0	.000	0-0	.000	0-0	.000	0	0	0	0.0	0	0	0	0	0	0	0	0.0
12	Justin Heller	2-0	0	0.0	0-1	.000	0-0	.000	0-0	.000	0	0	0	0.0	0	0	0	0	0	0	0	0.0
21	Erik Swoope	2-0	1	0.5	0-0	.000	0-0	.000	0-0	.000	0	0	0	0.0	1	0	0	1	0	0	0	0.0
	Team										9	11	20					1				
	Total	5	1025		129-310	.416	39-119	.328	43-64	.672	75	119	194	38.8	73	1	64	61	13	25	340	68.0
	Opponents	5	1025		114-288	.396	31-101	.307	57-84	.679	67	115	182	36.4	72	1	60	63	23	36	316	63.2

Home Games Only 11-3

					Total		3-Poir	nt	F-Thro	W		Rebou	unds									
##	Player	gp-gs	min	avg	fg-fga	fg%	3fg-fga	3fg%	ft-fta	ft%	off	def	tot	avg	pf	dq	а	to	blk	stl	pts	avg
01	Durand Scott	14-14	465	33.2	63-139	.453	12-30	.400	49-59	.831	20	56	76	5.4	26	2	53	24	5	17	187	13.4
35	Kenny Kadji	13-11	346	26.6	61-123	.496	4-16	.250	32-52	.615	32	48	80	6.2	28	1	8	14	25	8	158	12.2
03	Malcolm Grant	13-13	375	28.8	41-140	.293	29-98	.296	35-46	.761	2	33	35	2.7	15	0	28	25	0	11	146	11.2
42	Reggie Johnson	8-8	197	24.6	30-59	.508	3-4	.750	18-23	.783	15	35	50	6.3	30	1	12	11	9	6	81	10.1
00	Shane Larkin	13-7	321	24.7	32-76	.421	15-38	.395	30-30	1.000	6	31	37	2.8	16	0	35	26	2	22	109	8.4
04	Trey McKinney Jones	14-6	351	25.1	42-89	.472	18-49	.367	14-16	.875	10	47	57	4.1	29	0	21	22	0	11	116	8.3
15	Rion Brown	12-0	256	21.3	27-67	.403	13-38	.342	18-24	.750	13	25	38	3.2	14	0	8	12	1	5	85	7.1
05	DeQuan Jones	8-1	128	16.0	20-39	.513	0-3	.000	7-16	.438	11	14	25	3.1	11	0	3	9	6	6	47	5.9
25	Garrius Adams	8-4	146	18.3	13-33	.394	10-25	.400	6-9	.667	6	18	24	3.0	10	1	8	10	1	4	42	5.3
21	Erik Swoope	12-4	171	14.3	16-32	.500	0-2	.000	8-16	.500	16	12	28	2.3	28	1	4	4	7	7	40	3.3
10	Raphael Akpejiori	11-2	89	8.1	10-15	.667	0-0	.000	7-13	.538	10	4	14	1.3	18	0	1	3	9	1	27	2.5
12	Justin Heller	3-0	2	0.7	0-1	.000	0-0	.000	0-0	.000	0	2	2	0.7	0	0	0	1	0	0	0	0.0
11	Ryan Quigtar	4-0	3	0.8	0-0	.000	0-0	.000	0-0	.000	0	0	0	0.0	0	0	0	0	0	0	0	0.0
	Team										26	20	46					8				
	Total	14	2850		355-813	.437	104-303	.343	224-304	.737	167	345	512	36.6	225	6	181	169	65	98	1038	74.1
	Opponents	14	2850		333-813	.410	88-267	.330	177-260	.681	177	317	494	35.3	265	11	176	195	52	96	931	66.5

Road Games Only 4-6 (Neutral not included)

					Total		3-Poir	nt	F-Thro	W		Rebou	inds									
##	Player	gp-gs	min	avg	fg-fga	fg%	3fg-fga	3fg%	ft-fta	ft%	off	def	tot	avg	pf	dq	а	to	blk	stl	pts	avg
35	Kenny Kadji	10-9	278	27.8	47-80	.588	15-27	.556	20-29	.690	15	40	55	5.5	25	2	7	23	12	1	129	12.9
03	Malcolm Grant	9-9	291	32.3	41-107	.383	18-62	.290	11-11	1.000	1	17	18	2.0	12	0	15	12	0	6	111	12.3
01	Durand Scott	10-10	341	34.1	43-107	.402	3-17	.176	28-37	.757	16	33	49	4.9	22	0	29	17	0	11	117	11.7
42	Reggie Johnson	7-7	204	29.1	33-66	.500	0-2	.000	15-23	.652	21	34	55	7.9	20	0	8	13	3	4	81	11.6
25	Garrius Adams	3-2	83	27.7	7-17	.412	4-10	.400	3-7	.429	2	9	11	3.7	6	0	4	2	0	4	21	7.0
05	DeQuan Jones	7-0	114	16.3	16-32	.500	2-2	1.000	9-12	.750	10	20	30	4.3	11	0	0	4	2	1	43	6.1
00	Shane Larkin	10-5	261	26.1	17-61	.279	11-36	.306	10-14	.714	8	13	21	2.1	19	0	23	22	0	16	55	5.5
04	Trey McKinney Jones	10-5	232	23.2	16-49	.327	10-32	.313	3-4	.750	7	29	36	3.6	26	1	15	12	1	7	45	4.5
15	Rion Brown	10-0	134	13.4	11-30	.367	7-19	.368	4-6	.667	5	12	17	1.7	14	0	5	5	0	4	33	3.3
21	Erik Swoope	6-3	76	12.7	5-9	.556	0-0	.000	0-0	.000	3	5	8	1.3	13	1	3	3	2	1	10	1.7
10	Raphael Akpejiori	6-0	36	6.0	2-7	.286	0-0	.000	3-4	.750	7	4	11	1.8	7	0	1	3	0	1	7	1.2
12	Justin Heller	2-0	0	0.0	0-0	.000	0-0	.000	0-0	.000	0	0	0	0.0	0	0	0	0	0	0	0	0.0
11	Ryan Quigtar	2-0	0	0.0	0-0	.000	0-0	.000	0-0	.000	0	0	0	0.0	0	0	0	0	0	0	0	0.0
	Team										12	18	30					3				
	Total	10	2050		238-565	.421	70-207	.338	106-147	.721	107	234	341	34.1	175	4	110	119	20	56	652	65.2
	Opponents	10	2050		229-547	.419	58-190	.305	128-191	.670	110	238	348	34.8	151	2	114	115	35	59	644	64.4



HEAD COACH JIM LARRANAGA

Hometown: Bronx, N.Y. | Head Coach: American International, 1977-79 | Bowling Green, 1986-97 | George Mason, 1997-2011 | Miami, 2011-present

LARRANAGA'S CAREER

Head Coach2011-pres.University of Miami1997-2011George Mason University1986-97Bowling Green State University1977-79American International CollegeAssistantUniversity of Virginia1979-86University of Virginia1971-76Davidson CollegePlayer / CoachSeronemo Basketball Club (Belgium)

EDUCATION

Providence College, 1971 B.A. Economics Archbishop Malloy High School, 1967

NCAA APPEARANCES

2011 - George Mason 2008 - George Mason 2006 - George Mason (Final Four) 2001 - George Mason 1999 - George Mason

NIT APPEARANCES

2009 - George Mason 2004 - George Mason 2002 - George Mason 1997 - Bowling Green 1991 - Bowling Green 1990 - Bowling Green

PLAYING CAREER

Geronemo Basketball Club (Belgium) 1976-77 Providence College, 1967-71 Archbishop Molloy, 1963-67

MISCELLANEOUS

Clair Bee Coach of the Year, 2006 CAA Coach of the Year, 2011 CAA Coach of the Year, 1999

PERSONAL

Hometown: Bronx, N.Y. Born: Oct. 2, 1949 Wife: Liz Sons: Jay and Jon

COACH LARRANAGA ON TWITTER

Follow Coach Larranaga @CanesCoachL on Twitter as he provides news from inside the program walls, insights on his life away from the court and regular updates about his appearances at camps with Dwyane Wade, Erik Spoelstra and many others. Jim Larranaga was named the 12th head coach of the University of Miami men's basketball program on April 22, 2011. Larranaga comes to Miami after serving as the head coach at George Mason for 14 seasons. He guided the program to five NCAA Tournament appearances (2011, 2008, 2006, 2001, 1999) – including an unprecedented run to the 2006 Final Four that captured

the nation's attention, defeating Michigan State, North Carolina, Wichita State and Connecticut along the way. Following that run, he was selected the 2006 Clair Bee Coach of the Year.

Larranaga built the Patriots' program into a perennial contender in the highlyregarded Colonial Athletic Association, winning more games than any other coach in program and conference history (273) en route to three conference titles (2008, 2001, 1999).

A two-time CAA Coach of the Year honoree, Larranaga earned the accolade in 2011, leading the Patriots to a 27-7 overall record and 16-2 conference mark en route to the CAA regular-season title and their fifth NCAA Tournament appearance under his leadership. Seeded a program-best eighth in the NCAA Tournament, George Mason rallied from a double-digit deficit to defeat ninth-seeded Villanova, 61-57, before falling to overall No. 1 seed Ohio State in the third round.

Larranaga's teams are known for their offensive efficiency and a frenetic defense dubbed the "Scramble." Last season, his Patriots — who were ranked 24th in the final RPI — finished the season 11th in the nation in three-point field goal percentage (39.5), 18th in scoring margin (10.3), 22nd in turnovers (11.1), 26th in assist-to-turnover ratio (1.28) and 37th in scoring defense (62.5). During its 16-game win streak — which catapulted Mason to No. 25 in the ESPN/USA Today Coaches Poll on Feb. 28 — all but four victories came by a double-digit margin. That streak included the 71-51 win at VCU on Feb. 15, with Mason holding the Rams to a season-low offensive output.

He became Mason's all-time leader in men's basketball victories with his 131st win on January 22, 2005, with a 77-58 decision at James Madison. He became the CAA's all-time leader in wins on February 4, 2006, when the Patriots defeated UNC Wilmington. His Mason teams went 182-89 in CAA play.

In 2006, Larranaga became the first coach at a mid-major school to take his team to the Final Four in 27 years and

earned an at-large berth for a CAA team for the first time in 20 years. Along the way, he led Mason to a school record in wins, the program's first-ever national ranking, George Mason's first-ever appearance in the Top 10 and the school's first wins over Top 10 teams.

The Patriots finished the year with a 27-8 record and a No. 8 ranking in the final USA Today/ESPN Coaches Poll. Earlier that season, Mason cracked the polls at No. 25, but NCAA tournament wins over Michigan State, No. 10 North Carolina, Wichita State and No. 2 Connecticut vaulted Mason up the poll, and into the national conscience, making Larranaga a household name.

The remarkable run at George Mason began just two years into Larranaga's tenure. After going 9-18 in his first year with the Patriots in 1997-98, Larranaga guided the 1999 Patriots'

DIV	ISION I HEAD CO	ACHES*
	Name	Wins
1.	Mike Krzyzewski	900-284
2.	Jim Boeheim	856-301
3.	Jim Calhoun	855-367
4.	Roy Williams	643-163
5.	Bob Huggins	620-227
6.	Cliff Ellis	614-384
7.	Mike Montgomery	611-281
8.	Rick Pitino	597-220
9.	Bobby Cremins	567-367
10.	Stew Morrill	542-241
<u>11.</u>	Rick Barnes	524-257
12.	Rick Majerus	491-208
13.	Lon Kruger	479-304
14.	John Calipari	467-150
15.	Tubby Smith	467-198
16.	Bill Self	444-151
17.	Jim Larranaga	443-308

LARRANAGA'S CAREER RECORDS

School	Years	Overall	Conference
American Internati	onal1977-1979	27-26	none
Bowling Green	1986-1997	170-144	101-85
George Mason	1997-2011	273-164	165-79
Miami	2011-pres.	16-9	7-5
Overall		486-343	272-169

COACH JIM LARRANAGA AT A GLANCE

2006 Clair Bee Coach of the Year 2001 CAA Coach of the Year 1999 CAA Coach of the Year 1997 MAC Coach of the Year Six 20-win seasons Five NCAA Tournament appearances 2011, 2008, 2006, 2001, 1999 Six postseason NIT appearances 2009, 2004, 2002, 1997, 1991, 1990

28 All-Colonial Athletic Conference selections

Coached George Evans, who was a three-time CAA Player of the Year, the CAA Rookie of the Year, a three-time CAA Defensive Player of the Year and on the CAA All-Defensive Team three times.

Two AP All-America (honorable mention) players

Nine CAA All-Defensive Team selections

Eight CAA All-Rookie Team selections

Three Dean Ehlers Award winners - given to the CAA player who best meets the criteria of academic achievement, leadership and community service.

12 All-MAC Conference selections

Coached Antonio Daniels - MAC Player of the Year and MAC Freshman of the Year Two MAC Freshman of the Year selections Four MAC All-Freshman Team selections

GAME 26 | at Maryland - Page 13

COACH LARRANAGA'S MILESTONE VICTORIES

Victor	y Date	Opponent	Score	School
50	02/10/88	Miami (Ohio)	65-59	Bowling Green
100	02/23/91	Kent State	84-57	Bowling Green
150	12/22/94	at Ohio State	59-50	Bowling Green
200	12/27/97	Northeastern	66-60	George Mason
250	12/20/00	Coastal Carolina	81-65	George Mason
300	12/02/03	East Carolina	76-65	George Mason
350	01/26/06	William & Mary	81-58	George Mason
400	02/27/08	William & Mary	68-59	George Mason
450	12/08/10	Loyola (Md.)	66-52	George Mason

squad to a 19-11 overall record and a 13-3 CAA mark. That season, he earned his first Coach of the Year accolades in the CAA and NABC District 4 after making a 10-game improvement and leading the program to its first-ever conference regular season championship, its second CAA Tournament title and first NCAA Tournament appearance since 1989.

The Patriots followed that with another 19-11 overall mark in 1999-2000, tying for first place in the CAA at 12-4 and earning the top seed in the conference tournament. In 2000-01, the Patriots finished 18-12 overall and 11-5 in the CAA, good for a tie for second place, and they won the CAA Tournament title and advanced to the NCAA Tournament for the second time in three years. The Patriots produced another solid campaign with a 19-10 overall record (13-5 in the CAA) and a NIT berth in 2001-02. Mason's 2002-03 roster was hampered by injuries, but managed to pull together a 16-12 record (11-7 in the CAA), and a fourth-place CAA finish.

In 2003-04, Larranaga led the Patriots to a 7-2 non-conference record and to a school-record 23-win season, as Mason finished 23-10 on the year, its first 20-or-more win campaign in 14 years. Gaining an NIT berth (the Patriots fourth postseason appearance in six years), Larranaga led Mason to two consecutive postseason

victories for the first time in school history, and in the process, earned his first postseason.

Under Larranaga, the Patriots won three CAA titles, including the 2008 championship when Mason went 23-11. The Patriots have appeared in the postseason each of the past four seasons for the first time in Mason history, advancing to the NCAA Tournament in 2008, the NIT in 2009, the CollegeInsider.com Postseason Tournament in 2010 and back to the NCAA Tournament in 2011.

With 28 years of head coaching experience, the native of Bronx, N.Y., previously served as the head coach at Bowling Green for 11 seasons (1986-1997) and at Division II American International for two seasons (1977-79).

At Bowling Green, he made an immediate impact in his first season. In 1986-87, the Falcons were the nation's most improved team under a first-year head coach that took over a program with a losing record, posting a 15-14 record for an eight-game improvement over the previous season. Larranaga went on to record a 170-144 mark in 11 years at Bowling Green, earning the 1997 Mid-American Conference Coach of the Year honors after leading Bowling Green to a 22-10 record, a conference regular season co-championship and a berth in the National Invitation Tournament. The 22 victories were the most by a Bowling Green team in 47 years and the 13 conference wins were the second-highest total in Falcon history.

Larranaga's 170 victories at Bowling Green ranked second all-time on the Falcons' coaching list and he was only the second coach in the program to record consecutive postseason appearances. Larranaga led his squad to NIT berths in 1990 (18-11) and again in 1991 (17-13), the first time the Falcons enjoyed back-to-back postseason appearances since the early '60s. Bowling Green won better than 61 percent of its games in Larranaga's last four years, recording a 70-44 mark during that stretch. The Falcons finished fourth or better in the MAC in five of Larranaga's 11 seasons and he is among the winningest coaches in MAC history.

Larranaga received his first head coaching position in 1977 when he was named to the post at American International, a Division II program in Springfield, Mass. Taking over a team that had suffered through five consecutive losing seasons prior to his arrival, Larranaga turned AIC into a winning program in his first year and compiled a 28-25 mark in two seasons.

A 1971 graduate of Providence College with a degree in economics, Larranaga was a four-year letterman for the Friars. As the team captain in his senior season, he led Providence to a 20-8 record and an NIT appearance. He graduated as the school's fifth all-time leading scorer with 1,258 points and was selected in the sixth round of the draft by the Detroit Pistons of the National Basketball Association. He was the team's top scorer as a sophomore and junior and was named New England's Division I Sophomore of the Year in 1969. He was inducted into the Providence College Hall of Fame in 1991.

His first coaching opportunity came at Davidson College, where he served as an assistant coach to Terry Holland. Davidson captured three Southern Conference regular-season championships and an NIT berth in his five years there, and he compiled a 47-12 record doubling as the freshman team coach. In 1976, he left Davidson and spent one season as player-coach for the Geronemo Basketball Club in Belgium.

After his two-year stint at American International, Larranaga was reunited with Holland at the University of Virginia in April 1979. An assistant coach under Holland for seven seasons from 1979-86, he helped the Cavaliers reach the NCAA Final Four on two occasions (1981, 1984), finish in the top five of the AP and UPI polls and average more than 24 victories per season. The Cavaliers were 169-62, won three regular-season Atlantic Coast Conference championships and made four NCAA Tournament appearances. Virginia also made a pair of NIT appearances, winning the NIT Championship in 1980. Larranaga was on the staff during the careers of three-time National Player of the Year Ralph Sampson and NBA first-round draft choice Olden Polynice.

Larranaga, 62, and his wife, Liz, have two sons – Jay, who played for his father at Bowling Green and is the head coach of the NBDL's Erie Bayhawks, and Jon, who was a member of his father's George Mason teams from 1999-2003 – and four grandchildren.

		Overall	Confe	erence	Post-
Year	School	W-L	W-L	Finish	Season
1977-78	American International	14-13			
1978-79	American International	13-13			
1986-87	Bowling Green	15-14	10-6	3	
1987-88	Bowling Green	12-16	7-9	t-5	
1988-89	Bowling Green	13-15	6-10	t-6	
1989-90	Bowling Green	18-11	9-7	t-3	NIT 0-1
1990-91	Bowling Green	17-13	9-7	t-4	NIT 0-1
1991-92	Bowling Green	14-15	8-8	5	
1992-93	Bowling Green	11-16	8-10	t-6	
1993-94	Bowling Green	18-10	12-6	t-2	
1994-95	Bowling Green	16-11	10-8	t-5	
1995-96	Bowling Green	14-13	9-9	t-6	
1996-97	Bowling Green	22-10	13-5	t-1	NIT 0-1
1997-98	George Mason	9-18	6-10	6	
1998-99	George Mason	19-11	13-3	1	NCAA 0-
1999-00	George Mason	19-11	12-4	t-1	
2000-01	George Mason	18-12	11-5	3	NCAA 0-
2001-02	George Mason	19-10	13-5	2	NIT 0-1
2002-03	George Mason	16-12	11-7	4	
2003-04	George Mason	23-10	12-6	3	NIT 2-1
2004-05	George Mason	16-13	10-8	6	
2005-06	George Mason	27-8	15-3	t-1	NCAA 4-
2006-07	George Mason	18-15	9-9	5	
2007-08	George Mason	23-11	12-6	2	NCAA 0-
2008-09	George Mason	22-11	13-5	2	NIT 0-1
2009-10	George Mason	17-15	12-6	4	CIT 0-1
2010-11	George Mason	27-7	16-2	1	NCAA 1-
2011-12	Miami	16-9	7-5		
	Overall	486-343	272-1	68	

GAME 26 | at Maryland - Page 14

UNIVERSITY OF MIAMI



Assistant coaches Michael Huger, Eric Konkol and Chris Caputo have aided Coach Larranaga for a combined 26 seasons.

Michael Huger Defensive Coordinator

Michael Huger enters his first season at the University of Miami and his fifth season as an assistant coach for head coach Jim Larranaga assisting in all aspects of the program. He brings six seasons of collegiate coaching experience and nearly a dozen years of professional basketball experience to Coral Gables.

In four seasons at George Mason, Huger helped lead the Patriots to the postseason every year, including NCAA berths in 2008 and 2011. In 2011, the team defeated Villanova to advance to the third round of the NCAA Tournament, earned a regular-season CAA title and posted a school-record tying 27 wins. In 2009, he helped Mason to an NIT bid and its secondstraight 20-win season. In 2008, Huger helped the Patriots to their second-highest win total in school history as they beat nationally-ranked Kansas State and won the CAA title for the first time since 2001.

Huger began his coaching career at Longwood University (Va.) under Mike Gillian, a former Mason assistant coach under Larranaga, where he spent two seasons.

Before joining the coaching ranks, Huger played professional basketball in Europe, spending two years in Holland (1994-96) and nine in Belgium (1996-2005). He was selected Dutch League MVP in 1996 after averaging 25.3 points and 5.8 assists, and went on to earn First Team All-Belgium honors in 2000 and 2004 after leading his clubs to Belgium Cup championships in both seasons.

A native of New York City, Huger is a 1994 graduate of Bowling Green State University with a bachelor's degree in education. There he played for Larranaga from 1989-93, helping the Falcons to a pair of NIT appearances. He earned Mid-American Conference honors in his final two seasons, and was a Naismith Award nominee and the runner-up for conference player of the year as a senior. As a prep player, he helped lead Stevenson High School (Bronx) to back-to-back PSAL City Championships in 1988 and 1989.

Huger and his wife, Tonya, have a son, Michael Anthony II.

Eric Konkol Offensive Coordinator

Eric Konkol enters his first season at the University of Miami and eighth as a member of head coach Jim Larranaga's staff. He assists in all aspects of the program including recruiting, practices, individual player workouts and game preparation.

Konkol previously worked with Larranaga at George Mason from 2002-03 through 2004-05 and 2007-08 through last season, helping to develop 12 All-CAA selections, five CAA All-Rookie honorees and 16 professional players. In the interim, he spent two years coaching at national power Hopkins High School in Minnesota under Ken Novak, Jr. - who was named 2011 ESPN RISE National Boy's Basketball Coach of the Year - and had a short stint on the coaching staff at North Dakota State.

He served as Mason's scouting director from 2002-05 and helped recruit the top non-BCS recruiting class in 2009 according to ESPN.com. Additionally, he monitored the academic progress of the men's basketball student-athletes, graduating 20-of-22 student-athletes who completed their eligibility - with two more students graduating in May 2011. In both 2009 and 2010, the program was recognized by the NCAA with an Academic Progress Rate in the nation's top 10 percent.

Konkol previously worked on Buzz Peterson's staff as a student assistant for NIT champion Tulsa in 2000-01 and as a graduate administrative assistant at Tennessee in 2001-02, earning a master's degree in sport management.

A native of Amherst, Wis., Konkol is a 2000 graduate of the University of Wisconsin at Eau Claire with a bachelor's degree in kinesiology, with an emphasis in exercise management. He played three seasons of basketball for the Division III program - advancing to the national championship game in 2000. He received the team's inspiration award after his junior and senior seasons with the Blugolds, and was an honorary captain as a senior.

He spent his first two years, including one redshirt season, at the University of Wisconsin at Platteville playing for current Wisconsin head coach Bo Ryan. A 1995 graduate of Amherst High School, he was a three-sport athlete (basketball, baseball and cross country) and closed his prep career as the school's all-time leading scorer with 1,871 points.

Konkol and his wife Meagan, have two sons, Ethan and Ryan.

Chris Caputo Scout Team Coordinator

Chris Caputo enters his first season with the Hurricanes and his 10th season on head coach Jim Larranaga's staff. Entering his seventh season as an assistant coach, his primary responsibilities include recruiting and scouting the opposition.

Caputo played a major role in George Mason's run to the Final Four in 2006, putting together scouting reports to prepare the Patriots as they played nationally-ranked teams and future NBA players in nearly every round.

He has also helped lead the Patriots to the postseason for a Mason-record four-straight seasons, including NCAA berths in 2008 and 2011. In 2011, the team defeated Villanova to advance to the third round of the NCAA Tournament, earned a regular-season CAA title and posted a school-record tying 27 wins. In 2009, he helped Mason to an NIT bid and its second-straight 20win season. In 2008, Caputo helped the Patriots to their second-highest win total in school history as they beat nationally-ranked Kansas State and won the CAA title for the first time since 2001.

As an assistant at Mason, Hoopscoop.com named him one of the Top 25 non-BCS assistant coaches in the nation. In 2010, Caputo attended the Villa 7 Consortium, an educational symposium and networking opportunity for some of the nation's top assistants. In 2011 alone, 19 alumni of Villa 7 have been hired as head coaches.

Prior to becoming an assistant coach, Caputo worked on Larranaga's staff as the video coordinator, coordinated the staff recruiting database and mailing system, as well as serving in other administrative capacities.

A native of Elmhurst, N.Y., Caputo is a 2002 graduate of Westfield (Mass.) State College with a degree in finance and economics. He was a four-year letterwinner as a point guard for the Division III Owls, and served as captain and earned the team's Outstanding Contributor Award as a senior. A 1998 graduate of Archbishop Molloy High School - Larranaga's alma mater, he too played for legendary head coach Jack Curran.

Caputo and his wife Julie married in May.

THE LAST TIME A ...

Player Scored 30 Po Miami	Kenny Kadji (30), UNC Greensboro, 1/2/12
Opponent	Terrell Stoglin (33), Maryland, 2/1/12
Player Scored 35 Po	
Miami	Jack McClinton (35) vs. North Carolina, 3/15/09
Opponent Player Scored 40 Po	Sean Singletary (41), Virginia, 3/1/08
Miami	Darius Rice (43) vs. Connecticut, 1/20/03
Opponent	Sean Singletary (41), Virginia, 3/1/08
Two Players Scored	
Miami	Malcolm Grant (23), Reggie Johnson (20) at NC State, 1/23/11
Opponent	Omari Grier (27), Raymond Taylor (20) FAU, 12/17/11
Three Players Score	
Miami	Dwayne Colins (23), Brian Asbury (21), Jack McClinton (20) vs. Virginia Tech, 1/25/09
Opponent	Travis Mays (40), Alvin Heggs (22), Lance Blanks (21), Texas, 2/22/89
Five Players Scored Miami	Durand Scott (24), Malcolm Grant (14), Trey McKinney Jones (13), Reggie Johnson (13), Shane Larkin (12) vs.Maryland, 2/1/12
Opponent	Jon Scheyer (27), DeMarcus Nelson (19), Kyle Singler (12), Greg Paulus (12), Lance Thomas (10) Duke, 2/20/08
Six Players Scored i	
Miami	Durand Scott (17), Rion Brown (15), Reggie Johnson (11), Shane Larkin (11), Trey McKinney Jones (11), DeQuan Jones (11) vs. Appalachian State, 12/30/11
Player Grabbed 15	Rebounds
Miami	Reggie Johnson (20) vs. Florida Atlantic, 3/16/11
Opponent	Gani Lawal (18), Georgia Tech, 2/10/10
Two Players Grabbo	
Miami	Dwayne Collins (14) and Reggie Johnson (10) vs. Florida Atlantic, 12/19/09
Opponent Three Players Grab	Marcus Ginyard (12), John Henson (12), North Carolina, 3/2/10
Miami	Mark Richardson (11), Eric Brown (10), Joe Wylie (10) vs. FIU, 3/6/89
Opponent	Matt Harpring (12), Dion Glover (10), Michael Maddox (10), Georgia Tech, 12/2/7/97
Player Had 10 Assis	
Miami	Durand Scott (10) vs. North Carolina Central, 11/14/09
Opponent	Kendall Marshall (10), North Carolina, 3/11/11
Player Had 10 Bloc	
Miami	Anthony King (10) vs. Florida Atlantic, 11/29/04
Opponent	Jarvis Varnado (10), Mississippi State, 12/13/07
Player Had a Doubl Miami	Reggie Johnson (27 pts, 12 reb), at Duke 2/5/12
Opponent	John Henson (10 pts, 13 rebs), North Carolina, 3/11/11
Player Had a Triple	
Miami	Anthony King (11 pts, 10 reb, 13 blks) vs. Florida Atlantic, 11/29/04
Opponent	Brendan Haywood (18 pts, 14 reb, 10 blks), North Carolina, 12/4/00
Two Players Had Do	
Miami	Brian Asbury (16 pts, 15 reb), Dwayne Collins (10 pts, 15 reb) at Georgia Tech, 3/4/09
Opponent	Hasheem Thabeet (19 pts, 14 reb), A.J. Price (13 pts, 11 reb), Connecticut, 11/23/08
Team Scored 100 P	
Miami	108 vs. Nova Southeastern, 11/16/09
Opponent	105, North Carolina, 1/31/07
Team Scored 50 Po	
Miami	50, (2nd half) UNC Greensboro, 1/2/12
Opponent Team Shot 50 Perce	51 (2nd half), UCF, 12/18/10
Miami	.500 (16-32) / .556 (15-27) vs. UNC Greensboro, 1/2/12
Opponent	.500 (16-32)/.500 (12-24), Duke, 2/13/11
Team Shot 60 Perce	
Miami	.609 (14-23), second half, vs. Appalachian State, 12/30/11 .706 (12-17), second half vs. FAU, 12/17/11
Opponent	.600 (12-20), second half, Virginia, 2/5/11
Team Shot 60 Perce	ent in a Game
Miami	.620 (31-50), vs. FAU, 12/17/11
Opponent	.622 (23-37), Clemson, 12/21/08
	in 30 Percent in a Game
Miami	.292 (14-48) at Rutgers, 11/21/10
Opponent	.274 (17-62), Georgia Tech, 2/3/11

Florida Southern vs. Miami Exhibition											
11-03-11			at Bankl	Jnited Center							
00 CAPERS, Kevin g 05 LANE, Dominic g	fg fga 3 6 5 7 2 7 3 9	0022 0000 0192 2752	0 1 1 2 12 0 2 2 5 2 7 9	3 8 2 2 0 1 27 3 10 2 1 0 3 21 5 13 3 3 1 0 24 3 13 1 1 1 0 31							
21 EVANS, Seth g 01 VINES, Cameron 11 HUBBLE, Jay 14 KELLY, Tyler 32 HAWKINS, Andre 33 TAZIOLI, Kyle 34 BURTON, Michael 44 GARDNER, Jon		2 9 0 2 4 3 0 0 0 1 1 0 0 0 0 0 1 0 0 0 0 0 0 0 0 0	7 0 4 4 0 0 0 0 0 1 0 1 0 1 0 1 0 0 3 3 0 0 0 0	$ \begin{array}{cccccccccccccccccccccccccccccccccccc$							
TEAM Totals	• •	7 23 19	4 4	29 78 13 18 4 6 200							
TOTAL FG%1st Half:3-Pt. FG%1st Half:F Throw %1st Half:	3-14 21.	4% 2nd	Half: 13-26 50. Half: 4-9 44.4% Half: 10-16 62.	Game: 30.4%							
Miami ## Playor	tot	3-pt	rebounds ta of de tot	nftn a tah cmin							
01 Durand Scott g 03 Malcolm Grant g 25 Garrius Adams g 04 Trey McKinney Jone 11 Ryan Quigtar 12 Justin Heller 15 Rion Brown TEAM Totals	1 4 2 3 7 10 8 12 3 6 54 10 0 0 3 8 28 53	0 0 0 0 0 0 0 1 9 2 4 8 3 6 0 0 4 3 0 0 0 0 0 0 0 4 7 5 19 27	$\begin{array}{cccccccccccccccccccccccccccccccccccc$	$ \begin{array}{cccccccccccccccccccccccccccccccccccc$							
TOTAL FG% 1st Half: 3-Pt. FG% 1st Half: F Throw % 1st Half:	2-11 18.	2% 2nd	Half: 17-25 68. Half: 3-8 37.5% Half: 18-24 75.	Game: 26.3%							
Score by Periods 1st 2nd Total Florida Southern 38 40 78 Miami 33 55 88 Officials: J.B. Caldwell, Sean Corbin, Frank Raposo Points in the paint-FSM 22,UM 36. Points off turnovers-FSM 22,UM 28. Znd chance points-FSM 12,UM 6. Fast break points-FSM 6,UM 4. Bench points-FSM 28,UM 24. Score tied-6 times. Lead changed-8 times.											

 Terminister feat of 1
 for a fignar fign 18 0 1 2 4 3 1 39 34

 19
 5
 5
 0
 1

 3
 1
 3
 0
 0

 11
 2
 0
 0
 2

 2
 0
 0
 0
 2

 5
 0
 1
 0
 0

 0
 1
 0
 0
 0

 g 0 3 g 4 10 25 DILLARD Jud 6 3 2 2 0 2 3 1 2 1 2 4 0 3 0 2 1 1 0 0 42 BAILEY, Zach 05 MCKAY, Javon 31 24 DUNN, Chase 33 OGBE, Dennis 15 55 MURPHY, Kevin 5 15 1 5 2 4 0 3 3 1 13 0 3 0 0 33 TFAM 19 47 8 17 12 19 5 21 26 22 58 7 15 5 5 200 Totals
 TOTAL FG%
 1st Half: 11-26 42.3%
 2nd Half: 8-21 38.1%

 3-Pt. FG%
 1st Half: 6-10 60.0%
 2nd Half: 2-7 28.6%

 F Throw %
 1st Half: 4-6 66.7%
 2nd Half: 8-13 61.5%
 Game: 40.4% Game: 47.1% Game: 63.2%
 Miami 1-0
 tot
 3-pt
 rebounds

 ## Player
 fg ga fg fg af t fta
 of de tot pf tp
 a
 to
 s
 min

 21
 Fik Śwoope
 f
 5
 8
 0
 1
 2
 3
 6
 3
 11
 1
 3
 3
 3
 1
 1
 1
 1
 3
 3
 0
 0
 0
 0
 1
 1
 4
 5
 2
 0
 1
 2
 0
 1
 2
 0
 0
 0
 0
 0
 0
 1
 4
 5
 2
 0
 1
 2
 0
 0
 0
 0
 0
 0
 0
 0
 0
 0
 0
 0
 0
 0
 0
 0
 0
 0
 0
 0
 0
 0
 0
 0
 0
 0
 0
 0
 0
 0
 0
 0
 0
 0
 0
 0
 0
 0
 0
 0
 TFAM 21 54 7 22 2025 14 28 42 18 69 10 14 3 7 200 Totals
 TOTAL FG%
 1st Half: 11-29 37.9%
 2nd Half: 10-25 40.0%

 3-Pt. FG%
 1st Half: 3-10 30.0%
 2nd Half: 4-12 33.3%

 F Throw %
 1st Half: 2-5 40.0%
 2nd Half: 18-20 90.0%
 Game: 38.9% Game: 31.8% Game: 80.0% Score by Periods 1st 2nd Total Tennessee Tech 32 27 26 42 Miami 69 Officials: Karl Hess, Tony Dawkins, Tim Ebersole Technical fouls: Tennessee Tech-None. Miami-None. Attendance: 3.600

Tennessee Tech 58 vs. Miami 69

tot 3-pt

11-11-11

Tennessee Tech 0-1

Game 1

6

4

at BankUnited Center

rebounds

Attendance: 3,600 Points in the paint-TTU 17,UM 24. Points off turnovers-TTU 13,UM 21. 2nd chance points-TTU 3,UM 13. Fast break points-TTU 9,UM 0. Bench points-TTU 20,UM 26. Score tied-1 time. Lead changed-2 times. Last FG-TTU 2nd-02:07, UM 2nd-00:36. Largest lead-TTU by 9 2nd-11:49, UM by 11 2nd-00:15.

Game 3 FGCU 50 vs. Miami 60 Game 4 11-22-11 at BankUnited Center FGCU 2-3 tot 3-pt FGCU 2-3 tot 3-pt rebounds ## Player fg ga fg fg t fta of de tot pf law tot b s min 00 FLELER, Chase f 0 0 1 2 4 3 4 0 2 2 8 3 4 0 2 0 1 2 0 2 2 4 3 4 0 1 2 0 2 8 3 4 0 1 2 0 2 3 4 0 1 2 0 2 4 3 4 0 1 2 0 2 4 3 4 0 1 2 0 2 1 6 4 0 0 2 2 1 6 4 0 0 2 2 0 0 0 0 0 0 0 0 0 0 0 0 0 0 0 2 0< rebounds 23 17 15 TFAM 20 49 3 15 7 11 9 28 37 22 50 7 17 5 1 200 Totals TOTAL FG% 1st Half: 11-29 37.9% 2nd Half: 9-20 45.0% Game: 40.8% 3-Pt. FG% 1st Half: 0-7 0.0% 2nd Half: 3-8 37.5% F Throw % 1st Half: 2-4 50.0% 2nd Half: 5-7 71.4% Game: 20.0% Game: 63.6% Miami tot 3-pt rebounds Mamin for 3-pr Trebolunds ## Player forga frga frag frag forga frag forga frag 21 Erik Swoope f 2 5 0 0 0 3 0 3 4 4 0 1 0 0 22 35 Kenny Kadji c 2 6 0 2 3 2 5 1 6 0 2 0 2 3 2 5 1 6 0 2 0 2 3 2 5 1 6 0 2 0 2 3 2 5 1 6 0 2 0 2 3 2 5 1 6 0 2 0 2 3 2 5 1 6 0 2 0 2 3 2 5 1 1 1 2 3 0 1 1 1 33 30 33 25 Garrius Adams g 2 8 2 7 1 2 0 4 4 O Shane Larkin 2 6 1 3 3 3 1 5 6 04 Trey McKinney Jones 3 9 0 3 3 4 2 3 5 29 22 16 7 8 9 1 2 4 1 0 2 0 1 1 1 4 1 0 1 2 1 0 0 2 10 Raphael Akpejiori 0 0 0 0 0 0 0 0 0 1 0 0 0 1 0 15 22 TEÀM Totals 18 56 7 27 17 23 12 24 36 12 60 12 7 4 7 200 00 TOTAL FG% 1st Half: 14-32 43.8% 2nd Half: 4-24 16.7% 3-Pt. FG% 1st Half: 5-15 33.3% 2nd Half: 2-12 16.7% F Throw% 1st Half: 9-11 81.8% 2nd Half: 8-12 66.7% Game: 32.1% Game: 25.9% Game: 73.9% Officials: Doug Sirmons, Ron Groover, J.B. Caldwell Technical fouls: Florida Gulf Coast-None. Miami-None. Attendance: 3,316 Score by Periods 1st 2nd Tota Florida Gulf Coast 24 26 50 Miami 42 18 60 Points in the paint-FGCU 26,UM 12. Points off turnovers-FGCU 4,UM 17. 2nd chance points-FGCU 10,UM 6. Fast break points-FGCU 2,UM 7. Bench points-FGCU 16,UM 17. Score tied-6 times. Lead changed-2 times. Last FG-FGCU 2nd-00:55, UM 2nd-02:04. Largest lead-FGCU by 4 1st-13:53, UM by 18 1st-01:01.

GAME 26 | at Maryland - Page 16

1	IE 26	at	Ma	ary	lar	ld	- ŀ	'ag	je '	16	
	Rutgers	57 v	s. M	iam	i 72				Ga	me	2
	11-13-17	I			a	t Ba		nite	ed C	ent	er
		lvydas f es g ine g Jerome Austin ke Derrick ick st Half:	1 4 4 9 3 9 4 14 3 9 1 7 4 4 2 5 0 0 2 4 24 65 11-28	0 0 2 6 2 7 1 2 0 4 3 3 1 1 0 0 0 0 5 9 23 39.3%	2nd Ha	of d 2 7 4 0 2 0 0 4 3 2 0 4 3 2 0 0 1 0 0 2 2 5 2 22 1	11 2 0 (7 2 1 2 1 3 0 4 7 39 87 35.1	3 2 3 8 1 8 0 10 2 7 3 2 1 11 3 5 0 0 1 4 17 57 %	0 1 3 1 2 2 1 3 0 1 1 3 3 0 1 3 0 0 1 0 1 0 12 1 ⁴ Gam	e: 36.9	17 33 19 23 30 22 17 19 4 16 200
	F Throw % 1	st Half: st Half:	0-40.0	1%	2nd Ha 2nd Ha		0.0%	6		e: 39.1 e: 0.09	
	Miami 2-0 ## Player 21 Erik Swoop 35 Kenny Kad 01 Durand Sci 03 Malcolm G 25 Garrius Ad 00 Shane Lark 04 Trey McKim 10 Raphael Ai 15 Rion Brow TEAM Totals	ji c ott g rant g ams g cin ney Jone kpejiori	2 2 6 11 7 12 5 14 3 5 1 1	0 0 0 1 2 3 4 11 3 5 1 1 0 0 0 0 0 2	0 1 0 0 0 0 1 2 0 0		8 5 2 3 1 2 1 4 3	pf tp 3 6 2 13 0 19 1 19 0 3 0 0 3 3 1 0 3 3 1 0 11 72	a tc 1 0 1 1 4 0 2 3 1 3 0 0 1 1 2 3 1 3 0 0 1 1 2 13	b s 2 3 2 0 0 0 1 0 0 1 0 0 0 0 0 0 0 0 0 0 0 7	min 33 30 33 27 24 22 16 7 8 200
	3-Pt. FG% 1	st Half: st Half: st Half:	7-13 5	3.8%	2nd Ha	lf: 11-2 lf: 3-1(lf: 12-2	0 30.09	6	Gam	e: 49.0 e: 43.5 e: 57.7	5%
	Score by Peri Rutgers Miami Officials: Bryar Technical fouls Attendance: 3, Points in the p 2nd chance po Bench points- Last FG-RUTGE Largest lead-R	n Kersey :: Rutger :180 aint-RU ints-RU RUTGER :RS 2nd-	rs-Non TGERS TGERS S 22,UN 00:34,	32 37 Ayers, e. Mian 16,UM 13,UM 13,UM M 6. Sco UM 2n	2 5 7 7 Brian O ni-None 26. Poir 15. Fast ore tied d-00:42	2 'Conne its off t break 1 time	urnove points-	RUTGE	RS 3,U	M 8.	22.
	Miami 6		0le	Miss	64 (me	
	11-25-1 Miami 4-1		tot	3-pt			t Sm unds	ith	Coli	seu	m
	## Player 21 Erik Swoop 35 Kenny Kad 01 Durand Sci 03 Malcolm G 25 Garrius Ad. 00 Shane Lark 04 Trey McKinm 10 Raphael AI 15 Rion Browu TEAM Totals	ji f ott g rant g ams g cin ey Jones kpejiori n	fg fg 3 4 1 4 3 9 8 18	a fg fg 0 0 1 3 6 12 0 2 0 3 2 5 0 0 0 1	$\begin{array}{cccc} 2 & 4 \\ 0 & 0 \\ 0 & 0 \\ 0 & 0 \\ 0 & 0 \end{array}$		e tot 3 1 6 3 7 2 9 1 0 5	pf tp 4 6 1 2 3 13 2 22 2 4 4 2 5 12 0 0 0 0 21 61	a to 0 2 0 1 4 6 1 0 1 2 4 2 3 2 0 0 0 1 13 16	b s 1 0 2 0 0 1 0 0 0 3 0 6 0 0 0 1 0 1	min 36 11 43 41 30 29 31 2 2 1225
	TOTAL FG% 1 3-Pt. FG% 1	st Half: st Half: st Half:	9-28 32 4-9 44.	2.1% .4%	2nd Ha	lf: 11-2 lf: 4-14	25 44.0 1 28.69	%	Gam Gam	e: 36.7 e: 34.6 e: 61.5	7% 5%
	Ole Miss 5-1 ## Player 01 Henry,Terr, 04 Cox, Demar 20 Williams,N 23 Summers,Jam 05 Nelson,Dur 12 Aniefiok,N 15 Short,Stea 34 Jones,Aaro TEAM Totals	lurphy f rco c lick g larvis g al adrecous laurice dman m	2 9 5 10 1 2 2 7 3 8 0 0	1 3 0 1 0 0 1 4 1 4 0 0 4 8 0 1 0 0 0 0	a ft fta 7 8 3 6 0 0 2 2 6 10 0 0 1 4 0 0 0 0 0 0 0 0		6 2 17 3 3 1 0 0 2 1 2 4	pf tp 2 12 1 13 2 2 3 7 4 13 0 0 4 17 2 0 1 0 0 0 1 0 0 0	a to 1 1 1 3 1 3 2 1 3 1 1 0 0 6 2 1 0 0 0 0 11 16	b s 1 0 1 0 0 2 0 1 0 0 3 3 0 0 1 0 0 0 5 7 6	<u>min</u> 40- 41 19 33 22 28 18 4 8 225
	3-Pt. FG% 1	st Half: st Half: st Half:	5-10 5	0.0%	2nd Ha	lf: 9-23 lf: 2-9 lf: 5-1	22.2%		Gam	e: 38.0 e: 33.3 e: 63.3	3%

F Throw % 1st Half: 6-9 66.7% 2nd Half: 5-11 45.5% Game: 63.3%

Officials: Tony Greene, Bert Smith, Chuck Jones Technical fouls: Miami-None. Ole Miss-None. Attendance: 4 721

32 28 22

6

Score by Periods	1st	2nd	OT	Total
Miami	25	29	7	61
Ole Miss	29	25	10	64

Points in the paint-UM 20,0LEMISS 20. Points off turnovers-UM 11,0LEMISS 18. 2nd chance points-UM 4,0LEMISS 9. Fast break points-UM 2,0LEMISS 2. Bench points-UM 14,0LEMISS 17. Score tied-6 times. Lead changed-4 times. Last FG-UM 01-00:23, 0LEMISS 01-03:10. Largest lead-UM by 5 2nd-04:50, OLEMISS by 17 1st-12:42.

Score by Periods	1st	2nd	Total	
Florida Southern	38	40	78	
Miami	33	55	88	
Officials: J.B. Caldwell,	Sean Co	rbin, Frar	k Raposo	
Points in the paint-FSI				2.UN
2nd chance points-FSI	M 12, UM	6. Fast bi	eak points-FSM 6,UM	i 4.
Bench points-FSM 28,	UM 24. S	core tied-	6 times. Lead change	d-81
Last FG-FSM 2nd-00:5				
Largest lead-FSM by 1	0 2nd-11	:13, UM	ov 12 2nd-01:12.	

North Florida 62 vs. Miami 75

TEAM Totals	24 54 7 1	2 2 8 2026 15 20 35 15 75	13 8 8 5 20
3-Pt. FG%		2nd Half: 11-20 55.0% 2nd Half: 3-6 50.0% 2nd Half: 19-24 79.2%	Game: 44.4% Game: 38.9% Game: 76.9%

Officials: Brian Dorsey, Tony Greene, Ray Natili Technical fouls: UNF-None. Miami-None. Attendance: 3,483

Score by Periods	1st	2nd	Total	
UNF	25	37	62	
Miami	31	44	75	

Points in the paint-UNF 28,UM 24. Points off turnovers-UNF 11,UM 16. Points in the paint-our 26,000 24, coints on conversion r 11,000 to 20 chance points-UNF 15,0UM 17. Fast break points-UNF 0,0UM 12. Bench points-UNF 35,0UM 20. Score tied-1 time. Lead changed-3 times. Last FG-UNF 2nd-01:24, UM 2nd-06:47. Largest lead-UNF by 4 1st-14:53, UM by 18 2nd-13:35.

Miami 65 at	Game 6			
11-29-11	at Mac	key Arena		
		a to s min 1 1 1 19 2 1 0 32 1 3 0 2 1 0 0 2 1 0 0 2 1 0 0 2 1 0 0 2 1 0 0 2 1 0 0 2 1 0 0 2 1 0 0 2 1 0 0 2 1 0 0 2		
3-Pt. FG% 1st Half:	8-29 27.6% 2nd Half: 13-25 52.0% 3-12 25.0% 2nd Half: 5-11 45.5% 6-8 75.0% 2nd Half: 9-12 75.0%	Game: 38.9% Game: 34.8% Game: 75.0%		
3-Pt. FG% 1st Half: F Throw % 1st Half: Officials: Mike Sanzere Technical fouls: Miami Attendance: 13,927 Score by Periods Miami Purdue Points in the paint-UN	$ \begin{array}{cccccccccccccccccccccccccccccccccccc$			
Bench points-UM 21,P Last FG-UM 2nd-01:00 Largest lead-UM by 2	UR 27. Score tied-3 times. Lead changed-			
12-10-11		Coliseum		
35 Kenny Kadji 01 Durand Scott	3-pt rebounds fg fga fg fga ft fta of de tot pf tp f 0 2 0 0 0 0 1 2 3 2 0 c 4 6 3 3 4 6 0 3 3 5 15 g 10 0 0 0 0 0 3 3 6 3 5 g 7 14 1 6 2 2 0 2 2 1 17 g 7 5 0 3 0 0 0 1 1 4 2	2 0 0 0 14 1 3 0 0 30 2 1 0 0 30		

03 Malcolm Grant og 04 TreyMdKiney Jones 2 00 Shane Larkin 10 Raphael Akpejiori 15 Rion Brown TEAM Totals TOTAL FG% 1st Half: 3-Pt. FG% 1st Half: Throw % 1st Half:	1 3 1 0 5 24 15- 6-1	2 50	1 0 4 9 0.0	0 0 6 23 %	1 0 1 9 2nd 2nd	0 3 15	1 0 1 8 f: 9 f: 3	0 2 3 18 -25 -11	2 0 3 4 26 36.0 27.3	0 1 20 %	17 2 8 3 0 15 66	0 2 10 Ga Ga	0 0 0	0 0 0 0 0 0 0 0 0 0 0	9.1	5% 1%
WEST VIRGINIA 6-2 ## Player 05 JONES, Kevin f 13 KILCLI, Deniz 55 MILES, Keaton f 04 HINDS, Jabarie 25 BRYANT, Darryl Q 28 BROWN, Aaron 14 BROWNE, Gary 34 NOREEN, Kevin TEAM Totals	fg 4 7 0 9 3 3 1	fga 12 11 1 2 12 6	0 0 0 0 5 1 2 0	4 0 2 7 3 4 0	a ft 4 0 0 4 0 1	4 0 0 4 0 2 2	2 1 0 0 0 1	de 7 7 1 1 4 1	9 1 4 2 4 2 4 2	pf 1 1 1 2 1 3 3	12 18 0 27 7 9	2 5 0 1 4 1 6 0	0 2 0 4 1 3 0 1	1 1 0 0 0 0	1 0 0 1 0 1	min 40 33 6 19 39 28 28 7 200
TOTAL FG%1st Half:3-Pt. FG%1st Half:F Throw %1st Half:Officials: Jim Burr, JohTechnical fouls: Miam	4-1 5-6 n Ga	2 33 83.3	.39 3%	6 Jam	2nc 2nc nie L	l Hal I Hal I Hal I Hal Ucki	f: 4 f: 1 e	-85 0-12	0.09	6		Ga	amo amo amo	e: 4	0.0	0%

Technical fouls: Miami-None. WEST VIRGINIA-None.								
Attendance: 12,257	1.4	2	Tetal					
Score by Periods	1st	2nd	Total					
Miami	37	29	66					
WEST VIRGINIA	35	42	77					
Kadji (UM) fouled out	with 2:19) left in th	ne game.					

Points in the paint-UM 14, WVU 24. Points off turnovers-UM 11, WVU 19. 2nd chance points-UM 5, WVU 7. Fast break points-UM 4, WVU 0. Bench points-UM 26, WVU 20. Score tied-2 times. Lead changed-1 time. Last FG-UM 2nd-00:29, WVU 2nd-02:18. Largest lead-UM by 8 1st-13:48, WVU by 20 2nd-11:27.

GAME 26 | at Maryland - Page 17

01112337343	. Miami 83	Game 7	
12-03-11		BankUnited Center	
01 ESHO, Maxie 05 MORGAN, Jesse 10 LALANNE, Cady 34 PUTNEY, Raphiael TEAM	4 8 0 0 4 7 1 6 1 2 2 2	$ \begin{array}{cccccccccccccccccccccccccccccccccccc$	
3-Pt. FG% 1st Half:	5-13 38.5% 2nd H	alf: 13-36 36.1% Game: 36.4% alf: 2-11 18.2% Game: 29.2% alf: 16-20 80.0% Game: 74.1%	
01 Durand Scott 03 Malcolm Grant (15 Rion Brown 21 Erik Swoope 35 Kenny Kadji TEAM Totals 10TAL FG% 1st Half: 3-Pt. FG% 1st Half: FThrow % 1st Half: 0fficials: Brian 0'Conr Technical fouls: UMAS Attendance: 3,653 <u>Score by Periods</u> UMass Miami	$\begin{array}{cccccccccccccccccccccccccccccccccccc$	$\begin{array}{cccccccccccccccccccccccccccccccccccc$	
2nd chance points-UN	1ASS 14,UM 10. Fast I 25,UM 22. Score tied 2:36, UM 2nd-00:23.	s off turnovers-UMASS 11,UM 19. preak points-UMASS 7,UM 11. -6 times. Lead changed-3 times. 13 1st-01:46.	
Miami 93 E			
12-17-11	AU 90 (2ot)	Game 10 BankAtlantic Center	
12-17-11 FAU 4-7 ## Player 52 White, Kore 02 Taylor, Raymond	tot 3-pt fg fga fg fga ft f f 8 13 2 3 0 0 g 7 17 4 9 2 2 0 0 0 0 0 0 0 0 2 2 1 1 2 2 0 1 2 1 1 2 2 0 0 0 0 0 2 2 1 1 2 2 1 2 1 2 1 2 2 1 1 2 2 1 1 2 2 1 2 1 1 2 2 1 1 2 2 1 1 1 2 1 1 1 2 1 1 1 2 2 1 1 1 1 1 1 1 1 1 1 1 1 1 1 1 1 <td>$\begin{array}{c} \textbf{BankAtlantic Center} \\ \hline \textbf{rebounds} \\ \textbf{ta of de tot pf tp} & \textbf{a} & \textbf{to b s min} \\ 4 & 2 & 6 & 0 & 18 & 0 & 2 & 0 & 3 & 32 \\ 1 & 2 & 3 & 2 & 20 & 9 & 4 & 0 & 0 & 44 \\ 1 & 1 & 2 & 1 & 0 & 1 & 2 & 0 & 0 & 12 \\ 1 & 5 & 6 & 4 & 6 & 2 & 2 & 2 & 44 \\ 0 & 3 & 3 & 2 & 27 & 2 & 1 & 0 & 1 & 47 \\ 0 & 0 & 0 & 1 & 1 & 0 & 1 & 0 & 0 & 44 \\ 0 & 5 \\ 1 & 1 & 2 & 3 & 13 & 7 & 3 & 0 & 6 & 41 \\ 3 & 3 & 6 & 5 & 5 & 0 & 1 & 0 & 0 & 21 \\ \end{array}$</td>	$\begin{array}{c} \textbf{BankAtlantic Center} \\ \hline \textbf{rebounds} \\ \textbf{ta of de tot pf tp} & \textbf{a} & \textbf{to b s min} \\ 4 & 2 & 6 & 0 & 18 & 0 & 2 & 0 & 3 & 32 \\ 1 & 2 & 3 & 2 & 20 & 9 & 4 & 0 & 0 & 44 \\ 1 & 1 & 2 & 1 & 0 & 1 & 2 & 0 & 0 & 12 \\ 1 & 5 & 6 & 4 & 6 & 2 & 2 & 2 & 44 \\ 0 & 3 & 3 & 2 & 27 & 2 & 1 & 0 & 1 & 47 \\ 0 & 0 & 0 & 1 & 1 & 0 & 1 & 0 & 0 & 44 \\ 0 & 0 & 0 & 0 & 0 & 0 & 0 & 0 & 0 & 5 \\ 1 & 1 & 2 & 3 & 13 & 7 & 3 & 0 & 6 & 41 \\ 3 & 3 & 6 & 5 & 5 & 0 & 1 & 0 & 0 & 21 \\ \end{array}$	
12-17-11 FAU 4-7 ## Player 52 White, Kore 02 Taylor, Raymond 10 Mavin, Dennis 25 Bertone, Pablo 31 Grier, Omari 10 Richardson, Shav 04 Mattison, Andre 05 Tucker, Alex 21 McCoy, Jordan TEAM Totals TOTAL FG% 1st Half	$\begin{array}{cccccccccccccccccccccccccccccccccccc$	$\begin{array}{c} \textbf{BankAtlantic Center} \\ \textbf{rebounds} \\ \textbf{ta} \ \textbf{of de tot pf tp} \ \textbf{a} \ \textbf{to b s min} \\ 4 \ 2 \ 6 \ 0 \ 18 \ 0 \ 2 \ 0 \ 3 \ 52 \\ 1 \ 2 \ 3 \ 2 \ 20 \ 9 \ 4 \ 0 \ 0 \ 4 \\ 1 \ 1 \ 2 \ 3 \ 2 \ 20 \ 9 \ 4 \ 0 \ 0 \ 4 \\ 1 \ 1 \ 2 \ 1 \ 0 \ 1 \ 2 \ 0 \ 0 \ 1 \\ 1 \ 5 \ 6 \ 4 \ 6 \ 2 \ 2 \ 2 \ 0 \ 4 \\ 0 \ 3 \ 3 \ 2 \ 27 \ 2 \ 1 \ 0 \ 1 \ 4 \ 2 \ 0 \ 1 \ 0 \ 4 \\ 0 \ 0 \ 0 \ 0 \ 1 \ 1 \ 0 \ 1 \ 0 \ 4 \\ 0 \ 0 \ 0 \ 0 \ 0 \ 0 \ 0 \ 0 \ 0 \ 1 \ 0 \ 4 \\ 0 \ 0 \ 0 \ 0 \ 0 \ 0 \ 0 \ 0 \ 0 \ 1 \ 0 \ 4 \\ 0 \ 0 \ 0 \ 0 \ 0 \ 0 \ 0 \ 0 \ 0 \ 1 \ 0 \ 4 \\ 0 \ 0 \ 0 \ 0 \ 0 \ 0 \ 0 \ 0 \ 0 \ 0$	
12-17-11 FAU 4-7 ## Player 52 White, Kore 02 Taylor, Raymond Officient Colspan="2">Officient Colspan="2">Colspan="2">Colspan="2">Colspan="2">Colspan="2">Colspan="2" Sertone, Pablo 31 Grier, Omari Officient Colspan="2">Colspan="2">Colspan="2" Totals TOTAL FG% Ist Half Fhrow % Ist Half Miami 6-4 ## Payer 21 Erik Swoope S Kenny Kadji Durand Scott Of Share Larkin TEAM TEAM TEAM TOTAL FG% S Kenny Kadji OT Share Larkin Totals	$\begin{array}{c ccccccccccccccccccccccccccccccccccc$	BankAtlantic Center rebounds ta of de tot pf tp to b s min 4 2 0 18 0 0 3 2 1 2 1 0 1 0 0 3 2 1 2 1 1 1 1 0 0 0 1 1 </td	
12-17-11 FAU 4-7 ## Player 52 White, Kore 02 Taylor, Raymond 10 Michardson, Raymond 10 Michardson, Shav 04 Mattison, Andre 10 Richardson, Shav 04 Mattison, Andre 10 Richardson, Shav 04 Mattison, Andre 10 Rickows, Jordan TEAM TOTAL FG% 1st Half Microw 164 Ter MicKowope Stenny Kadji Durand Scott O Shane Larkin 15 Rion Brown TEAM TOTAL FG% 1st Half Stenay Kadji DITAL FG% 1st Half Ter MicKinney Jones	tot 3-pt fg $ga fg fga ft ff f 8 13 2 0 0 g 7 17 49 2 0 0 0 g 17 7 2 2 1 1 1 2 2 1 1 1 2 2 0 0 0 0 0 0 0 1 1 0 0 0 0 0 1 1 0 0 0 0 0 0 0 1 1 0 0 0 0 0 0 0 0 0 0 0 0 0 0 0 0 0 1 1 1 0 0 0 0 1 $	BankAtlantic Center rebounds ta of de tot pf tp to b s min 4 2 0 18 0 2 0 3 3 1 2 1 0 1 0 1 0 1 0 1 0 1 </td	
12-17-11 FAU 4-7 ## Player 52 White, Kore 02 Taylor, Raymond 10 Main, Dennis 25 Bertone, Pablo 11 Grie, Comari 01 Richardson, Shav 04 Mattison, Andre 05 Increa, Alex 21 McCoy, Jordan TEAM TOTAL FG% 1st Half Mine You 21 Erik Swoope 25 Kenny Kadji O Shane Larkin 15 Rik Swoope 35 <kenny kadji<="" td=""> O Shane Larkin TERK Swoope 35<kenny kadji<="" td=""> O Shane Larkin TERK Swoope 35 Kenny Kadji O Shane Larkin TERK Swoope TERK Swoope S Kenny Kadji O Shane Larkin TERK Swoope TERK Swoope S Kenny Kadji <td colspane"2"<="" td=""><td>tot 3-pt fg fga fg fga ft ff f8 13 2 0 0 g 7 7 9 2 0 0 g 7 7 9 2 0<</td><td>BankAtlantic Center rebounds ta of de tot pf tp tot bs min 4 2 0 18 0 2 0 3 3 1 2 1 0 1 0 1 0 1 0 1 0 1<!--</td--></td></td></kenny></kenny>	<td>tot 3-pt fg fga fg fga ft ff f8 13 2 0 0 g 7 7 9 2 0 0 g 7 7 9 2 0<</td> <td>BankAtlantic Center rebounds ta of de tot pf tp tot bs min 4 2 0 18 0 2 0 3 3 1 2 1 0 1 0 1 0 1 0 1 0 1<!--</td--></td>	tot 3-pt fg fga fg fga ft ff f8 13 2 0 0 g 7 7 9 2 0 0 g 7 7 9 2 0<	BankAtlantic Center rebounds ta of de tot pf tp tot bs min 4 2 0 18 0 2 0 3 3 1 2 1 0 1 0 1 0 1 0 1 0 1 </td

Memphis 71 12-06-11	vs. Mi		Game 8 Wnited Center
Memphis 5-2 ## Player 11 WIHERSPOON,Weskeyf 32 SIMPSON, Stan f 01 JACKSON, Joe g 03 CRAWFORD, Chris g	0 6 0 3 3 0 1 7 1 4 6 0 12 20 0 2 3 0 3 4 0 3 11 0	3-pt reg fga ft fta of de tr 2 0 1 3 4 1	ebounds a to b s min 2 0 2 0 15 3 8 0 1 0 12 1 8 3 0 1 0 25 4 9 5 2 1 4 39 3 1 1 2 4 39 3 4 1 1 1 2 4 39 3 4 1 1 1 2 4 39 1 1 0 24 4 9 0 1 1 0 24 4 9 0 1 1 0 24 4 9 0 1 1 0 24 4 9 0 1 1 0 1 1 2 1 1 1 1 1 2 1 1 1 1 1 1 1 1 1
TOTAL FG% 1st Half: 1 3-Pt. FG% 1st Half: 1 F Throw % 1st Half: 2		2nd Half: 1-5 20.0	0% Game: 8.3%
01 Durand Scott g	$\begin{array}{cccccccccccccccccccccccccccccccccccc$	jrga ft fta of de ti 0 2 4 1 1 2 2 1 1 3 3 2 1 1 5 6 5 0 0 0 2 2 6 0 0 2 2 2 3 4 0 1 1 0 0 0 3 1 4 0 0 0 0 1 4 0 0 0 0 0 1 4 0 0 0 0 0 0 1 1 4 4	$\begin{array}{cccccccccccccccccccccccccccccccccccc$
TOTAL FG% 1st Half: 9 3-Pt. FG% 1st Half: 4 F Throw % 1st Half: 4		6 2nd Half: 1-8 12.	5% Game: 27.8%
Officials: Randy Heime Technical fouls: Mempl Attendance: 4,500 Score by Periods Memphis Miami Points in the paint-ME 2nd chance points-ME	his-None. 1st 27 26 M 42,UM 1	Miami-None. 2nd Total 44 71 28 54 18. Points off turnover	rs-MEM 17,UM 6.

Points in the paint-meth 42,000 18. Points on turnovers-Meth 17,000 6. 2nd chance points-MEM 17,000 9. Fast break points-MEM 12,000 10. Bench points-MEM 19,000 20. Score tied-6 times. Lead changed-7 times. Last FG-MEM 2nd-00:56, UM 2nd-01:31. Largest lead-MEM by 17 2nd-01:46, UM by 7 1st-17:16.

Miami 76, Charlotte 61 Game 11 12-22-11 Halton Arena

12-22-11					Па	lu	II AI	ella
Miami 7-4 ## Plaver	tot fa faa	3-pt fa faa	aft fta	rebou of de	unds tot pf t	o a	to b	s min
35 Kenny Kadji f 42 Reggie Johnson c 00 Shane Larkin g 01 Durand Scott g 04 Trey McKinney Jones 10 Raphael Akpejiori 11 Ryan Quiqtar 12 Justin Heller 15 Rion Brown 21 Erik Swoope TEAM	7 9 3 7 2 7 7 12	$\begin{array}{cccccccccccccccccccccccccccccccccccc$	$\begin{array}{cccccccccccccccccccccccccccccccccccc$	$\begin{array}{cccccccccccccccccccccccccccccccccccc$	$\begin{array}{cccccccccccccccccccccccccccccccccccc$	8 0 1 3 2 4 4 2 0 0 0 0 0 1 0	$\begin{array}{cccccccccccccccccccccccccccccccccccc$	0 32 0 26 1 34 0 35 1 33 0 18 0 1 0 0+ 0 0+
Totals TOTAL FG% 1st Half: 1 3-Pt. FG% 1st Half: 5 F Throw % 1st Half: 4	12-24 5 3-9 33.3	0.0% %	2nd Hal 2nd Hal	f: 15-2 f: 5-10		G	ame: 4 ame: 4 ame: 7	54.0% 12.1%
Charlotte 7-3	tot	3-pt		rebo	unds			
## Player			a ft fta		tot pf t	pa	to b	
00 BARNETT, Javarris f		13	22	3 1	4 1 9		1 0	0 29
11 MAYFIELD, DeMario f 35 BRASWELL, Chris c		13 26	13 44	03 34	3 5 6 7 1 1		00	1 26 2 32
	2 7	24	0 0	2 1	3 0 6		1 0	
15 HENRY, Pierria g	37	01	23	21	3 5 8		1 0	3 34
02 SHERRILL, KJ	0 1	0 0	34 23	0 0	0 0 3		1 1	
05 NICKERSON, Victor 10 BRISCOE, Jamar	25 38	0014	23 00	2 1 0 1	3 2 6 1 0 7	1	00	
14 WILLIAMS, Terrence		0 1	12	0 2	2 3 1	1	2 0	
20 LEWIS, Colby	11	11	0 0	0 0	0 0 3	0	0 0	0 0+
TEAM Totals 1	9 59	8 23	1521	1 3 13 17	4 30 17 6	1 10	081	9 200
TOTAL FG% 1st Half: 7	7-26.26	9%	2nd Hal	f· 12-3	3 36.4%	G	ame: 3	32.2%
3-Pt. FG% 1st Half: 2	2-12 16	.7%	2nd Hal	f:6-11	54.5%	G	ame: 3	34.8%
F Throw % 1st Half: 8	3-9 88.9	1%	2nd Hal	f: 7-12	58.3%	G	ame: 7	71.4%
Officials: Jeff Clark, Sea Technical fouls: Miami- Attendance: 7281								
Score by Periods	1st	2n	d Ta	tal				
Miami	31	45	76					
Charlotte	24	37	61					
Points in the paint-UM	32.CHA	20 Pr	oints off	turnov	ers-UM 14	CHA	12	

Points in the paint-UM 32,CHA 20. Points off turnovers-UM 14,CHA 12. 2nd chance points-UM 15,CHA 16. Fast break points-UM 5,CHA 4. Bench points-UM 18,CHA 20. Score tied-3 times. Lead changed-3 times. Last FG-UM 2nd-02:50, CHA 2nd-00:72. Largest lead-UM by 18 2nd-00:24, CHA by 4 1st-18:02.

Miami 84, Ap 12-30-11	opala	chian S		Game 12 ted Center			
Appalachian St 5-7	tot	3-pt	rebounds				
11 HEALY, Nathan 13 TRICE, Jamaal 24 OKAM, Brian 33 WOODS, Mitch TEAM	2 9 8 11	fg fga ft ft fg ga ft ft ft	$\begin{array}{cccccccccccccccccccccccccccccccccccc$	$\begin{array}{cccccccccccccccccccccccccccccccccccc$			
TOTAL FG%1st Half:3-Pt. FG%1st Half:F Throw %1st Half:	3-12 25.	0% 2nd H	alf: 11-26 42.3% alf: 3-10 30.0% alf: 5-9 55.6%	Game: 35.1% Game: 27.3% Game: 50.0%			
Miami 8-4 <u>## Player</u>	tot fa faa	3-pt fg fga ft ft	rebounds a of de tot pf tr	<u>a tobsmin</u>			
35 Kenny Kadji f 42 Reggie Johnson G 00 Shane Larkin G 01 Durand Scott O 40 Trey McKney Jones G 05 DeQuan Jones 06 DeQuan Jones 07 Baphael Akpejiori 11 Ryan Quigtar 12 Justin Heller 15 Rion Brown 21 Erik Swoope 25 Garrius Adams TEAM Totals 2 TOTAL FG% 1st Half:	4 8 3 6 7 9 4 6 4 8 0 1 0 0 4 5 0 1 1 2 8 51 14-28 50	0 0 3 3 2 4 3 3 1 2 2 2 0 0 3 7 0 0 0 0 0 0 0 0 2 3 5 0 0 2 2 1 2 0 0 7 16 2127 0.0% 2nd H	alf: 14-23 60.9%	1 0 0 2 25 3 0 3 32 7 4 1 0 25 3 0 0 25 3 0 0 27 1 0 4 1 21 0 0 0 2 2 0 0 0 2 2 0 0 0 2 2 0 0 0 2 2 0 0 0 2 2 0 0 0 2 2 0 0 1 5 1 0 0 11 4 12 9 3 8 200 Game: 54.9% 54.9%			
3-Pt. FG% 1st Half: F Throw % 1st Half:			alf: 1-4 25.0% alf: 16-18 88.9%	Game: 43.8% Game: 77.8%			
Last FG-ASU 2nd-00:3 Largest lead-ASU by 3	5, UM 2r 1st-14:0	core tied-2 t 1d-02:26. 19, UM by 34	2nd-02:26.	1-5 unies.			
Largest lead-ASU by 3	1st-14:0	19, UM by 34	2nd-02:26.	Game 15			
No. 3 UNC 73 01-10-12	1st-14:0	mi 56	2nd-02:26. Dean E. Sm	Game 15			
No. 3 UNC 73 01-10-12 Miami 9-6, 0-2	, Mia	19, UM by 34 1 mi 56 3-pt	Dean E. Sm rebounds	Game 15 ith Center			
Largest lead-ASU by 3 No. 3 UNC 73 01-10-12 Miami 9-6,0-2 ## Player 35 Kenny Kadji f 42 Reggie Johnson f 10 Durand Scott g 03 Malcolm Grant g 04 Treyl McMiney Jones 10 Raphael Akpejiori 15 Rion Brown 15 Rion Brown 21 Erik Swoope TEAM Totals	tot fg fga 7 11 6 10 4 12 1 5 1 4 1 1 0 1 23 55 10-29 3: 1-8 12.5	ip: (MM by 34 imi 56 imi 56 3-pt fg fg ft ft 13 13 0 0 0 2 0 0 0 2 0 0 0 2 0 0 1 0 0 1 0 0 1 0 0 0 1 0 0 0 1 0 0 0 1 0 0 0 1 0 1 0 0 0 1 0 1 0 1 0 1 0 1 0 1 1 1 1 1 1 1 1 1 1	Image: Constraint of the system rebounds a of de tot pf tr 1 1 2 1 1 2 1 2 1 2 1 2 1 2 1 3 1 4 1 3 1 4 1 3 1 4 1 3 1 4 2 2 0 2 2 2 0 2	Game 15 ith Center a to b s min 5 0 4 2 0 1 3 2 0 3 2 0 3 2 0 3 2 0 3 2 0 3 2 0 3 2 0 3 2 0 4 5 0 4 5 0 4 5 0 0 0 0 0 0 0 0 0 0 0 0 0			
Largest lead-ASU by 3 No. 3 UNC 73 01-10-12 Miami 9-6, 0-2 ## Player 35 Kenny Kadji f 42 Reggie Johnson f 10 Durand Scott c 03 Malcolm Grant c 44 Teyl Mčmey Jones 10 Raphael Akpejiori 15 Rion Brown 10 Raphael Akpejiori 15 Rion Brown 11 Erik Swoope TEAM Totals 10 TAL FG% 1st Half: 3-Pt. FG% 1st Half: UNC 15-2, 2-0	tot fg fga 7 11 6 10 14 12 2 8 10 2 1 5 1 4 1 1 1 1 23 55 10-29 3 1-8 12.5 4-4 100 ^o tot	3-pt fg fga ft ft 3-pt fg fga ft ft 1 3 1 0 0 0 0 1 1 1 0 0 0 1 0 1 0 1 0 1 0 1 0 1 0 1 0 1 0 1 0 1 0 0 1 0 0 1 1 1 1 1 1 1 1 1 1 1 1 1	Image: constraint of the system rebounds a of de tot pf tr 1 2 1 4 1 4 1 4 1 4 1 4 0 1 0 2 0 1 1 3 1 4 3 4 1 1 0 2 0 1 2 2 3 0 1 1 2 2 0 0 2 2 3 0 1 1 2 2 3 0 1 1 2 2 3 0 1 2 2 2 3 1 4 1 5 2 </td <td>Game 15 ith Center a to b smin 5 0 4 1 0 33 2 0 2 0 1 30 2 0 2 0 1 30 2 1 0 1 19 4 5 0 6 24 0 1 0 0 10 0 0 0 0 2 0 1 0 0 10 0 0 0 0 2 0 1 0 0 0 12 0 1 0 0 0 2 6 10 17 1 8 200 Game: 18.8% Game: 70.0%</td>	Game 15 ith Center a to b smin 5 0 4 1 0 33 2 0 2 0 1 30 2 0 2 0 1 30 2 1 0 1 19 4 5 0 6 24 0 1 0 0 10 0 0 0 0 2 0 1 0 0 10 0 0 0 0 2 0 1 0 0 0 12 0 1 0 0 0 2 6 10 17 1 8 200 Game: 18.8% Game: 70.0%			
Largest lead-ASU by 3 No. 3 UNC 73 01-10-12 Miami 9-6, 0-2 ## Player 35 Kenny Kadji f 42 Reggie Johnson f 01 Durand Scott c 03 Malcolm Grant C 03 Malcolm Grant C 04 Treyt McKimey Jones C 00 Shane Larkin 05 DeQuan Jones 10 Raphael Akpejiori 15 Rion Brown 21 Erik Swoope TEAM Totals 11 Henson, John f 43 Henson, John f 13 Henson, John f 14 Stickland, Dexter c 15 Marshal, Dexter C 11 White, Stilman 14 Hubert, Desmon, Jakin 15 Haifston, PJ. 21 Simmons, Jackson 15 Mians, Jakendal C 11 White, Stilman 14 Hubert, Desmon, John f 14 Jailert, David 24 Watts, Justin 30 Crouch, Patrick 34 McAdoa, James Michar TeAM Totals	tot fg fga fga 7 11 6 10 2 2 8 1 4 12 2 8 1 6 4 12 2 8 1 6 4 12 2 8 1 6 4 12 2 8 1 6 12 1 7 9 1 5 1 4 12 2 8 1 0 23 5 1 4 12 2 8 1 0 1 7 9 1 5 7 0 0 0 1 2 1 7 9 1 5 7 0 0 0 1 2 1 1 1 0 1 2 3 55 5 7 13 2 6 11 1 1 1 1 1 1 1 1 1 1 1 2 3 55 5 7 0 0 0 0 1 2 1 1 2 6 1 1 1 1 1 1 1 1 0 0 0 0 0 0 0 0 0 0 0 0	app. (JM by 34 mi 56 apt. fg fga ft ft 1 3 1 3 0 0 0 0 2 4 4 0 5 1 1 0 1 0 0 0 1 0 0 0 1 0 0 0 1 0 0 1 1 0 0 1 1 0 0 0 0 0 0 1 1 0 0 1 1 0 0 1 1 0 0 3 16 7 10 1.5% 2nd H % 2nd H 3 2 0 0 1 0 0 0 1 0 0 0 2 0 0 4 4 0 0 0 0 0 0 0 0 0 0 0 0 0 0 0 0 0 0 0 0 0 0 0 0 0 0 0 0 0 0 0 0 0 0 0 0 0 0 0 0 0 0 0 0 1 4 0 0 1 4 0 0 1 4 0 0 1 4 0 0 1 4 0 0 0 0 0 1 1 1 4 0 1	$\begin{array}{c} \textbf{22.06-02:26.}\\ \hline \textbf{Peean E. Sm}\\ \hline \textbf{rebounds}\\ \textbf{a} \ \textbf{of de tot pf tr}\\ \hline 1 & 2 & 2 & 11\\ \hline 1 & 8 & 9 & 4 & 12\\ \hline 1 & 1 & 2 & 3 & 12\\ \hline 1 & 4 & 5 & 3 & 12\\ \hline 0 & 1 & 1 & 0 & 5\\ \hline 0 & 2 & 2 & 2 & 3\\ \hline 0 & 1 & 1 & 1 & 2\\ \hline 0 & 2 & 2 & 2 & 3\\ \hline 0 & 0 & 1 & 1 & 1 & 2\\ \hline 0 & 2 & 2 & 2 & 3\\ \hline 0 & 0 & 1 & 1 & 1 & 2\\ \hline 0 & 2 & 2 & 2 & 2 & 3\\ \hline 0 & 0 & 1 & 1 & 1 & 2\\ \hline 0 & 2 & 2 & 2 & 2 & 3\\ \hline 0 & 0 & 1 & 1 & 3\\ \hline 1 & 3 & 4 & 1 & 6\\ \hline \textbf{a} \ \textbf{c} \ \textbf$	Game 15 ith Center a to b smin 5 0 4 1 0 33 2 0 2 0 1 30 2 0 2 0 1 30 2 3 2 0 0 38 1 1 0 0 27 2 1 0 1 19 4 5 0 6 24 0 1 0 0 10 0 0 0 0 2 0 1 0 0 0 2 0 1 0 0 0 2 0 1 0 0 0 2 6 10 17 1 8 200 Game: 18.8% Game: 70.0% a to b smin 1 1 0 2 26 2 8 4 0 2 32 0 0 0 0 1 0 2 0 0 5 1 1 1 0 2 44 5 1 20 0 15 0 0 0 0 1 0 0 0 0 1 0 0 0 0 1 0 0 0 0 1 0 0 0 0 1 0 0 0 0 1 0 0 0 0 1 0 0 0 0 1 0 0 0 0 1 0 0 0 0 1 0 0 0 1 12			
Largest lead-ASU by 3 No. 3 UNC 73 01-10-12 Miami 9-6, 0-2 ## Player 35 Kenny Kadji f 42 Reggie Johnson f 10 Durand Scott c 03 Malcolm Grant c 40 Tey MKmey kones 10 Shane Larkin 05 DeQuan Jones 10 Raphael Akpejiori 15 Rion Brown 21 Erik Swoope 15 Rion Brown 15 Rion Brown 16 Risting 17 Rift Statt 16 Risting 10 Strickland, Dexter c 10 Strickland, Dexter c 11 White, Stilman 14 Hubert, Desmond 15 Half: 30 Crouch, Patrick 30 Crouch, Patrick 30 Crouch, Patrick 30 Crouch, Reggie 31 Medaoa, James Michae TEAM Totals 10 TAL FG% 1st Half: 3-Pt FG% 1st Half: 3	Ist-14:X Mia tot fg fga 7 11 0 1 1 1 0 2 1 1 1 1 0 1 1 1 0 1 1 1 0 1 1 1 0 1 1 1 0 1 1 1 0 1 1 1 0 1 1 1 0 1 2 15 5 7 0 0 2 1 1 7 1 7 1 7 1 7 1 7 1 7 1 7 1 7	imi 56 3-pt fafga ft ft 1 3 1 3 0 0 0 0 0 0 2 4 4 0 5 1 1 0 1 0 0 0 0 0 1 4 0 0 0 0 0 0 1 1 4 0 0 0 0 0 0 0 1 4 0 0 0 0 0 0 0 3 16 7 10 1 5 0 0 0 1 1 5 0 0 0 1 5 0 0 0 1 5 0 0 0 0 0 0 0 0 0 3 16 7 10 1 5 0 0 0 1 5 0 0 0 0 0 0 0 0 0 0 0 0 0 0 0 0 0 0 0	$\begin{array}{c} \textbf{22.06-02:26.}\\ \hline \textbf{Pecan E. Sm}\\ \hline \textbf{rebounds}\\ \textbf{a} \ \textbf{of de tot } \textbf{pf tr}\\ \hline 1 \ 1 \ 2 \ 2 \ 1 \ 1 \\ \textbf{a} \ \textbf{a} \ \textbf{d} \ \textbf{d} \ \textbf{a} \ \textbf{d} \ \textbf{a} \ \textbf{a} \ \textbf{d} \ \textbf{a} \ \textbf{a} \ \textbf{a} \ \textbf{d} \ \textbf{a} \ $	Game 15 ith Center a to b smin 5 0 4 1 0 33 2 0 2 0 1 33 2 0 2 0 1 33 2 0 2 0 1 33 2 0 1 30 2 0 1 30 2 1 0 1 19 4 5 0 6 24 0 1 0 0 15 0 0 0 0 2 0 1 0 0 15 0 0 0 0 2 1 1 0 0 2 31 a to b smin 1 1 0 0 2 31 1 1 1 0 0 2 31 1 1 1 0 2 24 5 1 3 1 1 25 0 2 0 0 5 1 1 0 1 22 0 0 0 0 2 0 2 0 1 3 1 1 1 1 1 24 5 1 3 1 1 25 0 0 0 0 1 0 0 0 0 1 0 0 0 0 1 0 0 0 1 1 0 0 0 0 1 0 0 0 1 1 0 0 0 1 12 3 1 12 2 10200 Game: 44.9% Game: 44.9% Game: 44.9% Game: 44.9% Game: 44.9%			

Points in the paint-UM 36,NC 48. Points off turnovers-UM 9,NC 14. 2nd chance points-UM 11,NC 15. Fast break points-UM 8,NC 14. Bench points-UM 11,NC 14. Score tied-2 times. Lead changed-6 times. Last FG-UM 2nd-00:32, NC 2nd-00:24. Largest lead-UM by 1 1st-18:21, NC by 23 2nd-17:05.

Miami 99, UNCG 89 Game 13 No. 21/23 Virginia 52, Miami 51 **BankUnited Center** 01-07-12 rebounds Miami 9-5, 0-1 3-pt

Totals 32 66 1121 1418 11 18 29 28 89 21 20 0 13 201 Game: 48 5%

 TOTAL FG%
 1st Half: 16-29 55.2%
 2nd Half: 16-37 43.2%

 3-Pt. FG%
 1st Half: 8-12 66.7%
 2nd Half: 3-9 33.3%

 F Throw %
 1st Half: 9-11 81.8%
 2nd Half: 5-7 71.4%
 Game: 52.4% Game: 77.8% *** 2 m* Minuel 0.4

Miami 9-4	το		3-					inas							
## Player	fq	fga	fq	fga	ft fta	of	de	tot	pf	tp	а	to	b	S I	min
	f 10	15	0	2	1013	5	7	12	3	30	0	3	2	0	33
42 Reggie Johnson	c 2	5	0	0	24	1	1	2	4	6	0	1	2	1	15
01 Durand Scott	q 5	10	0	0	78	3	4	7	0	17	3	5	0	3	36
03 Malcolm Grant	ά3	9	1	6	12	0	1	1	3	8	2	0	0	1	19
04 Trey McKinney Jones	ğ 4	7	1	4	22	1	1	2	3	11	2	1	0	1	28
00 Shane Larkin	4	6	3	4	77	0	6	6	1	18	3	3	0	4	28
05 DeQuan Jones	1		0	1	12	1	1	2	1	3	0	1	0	0	8
15 Rion Brown	2	5	2	3	00	1	1	2	1	6	1	2	0	1	27
21 Erik Swoope	0	0	0	0	00	0	0	0	1	0	0	0	0	0	3
25 Garrius Adams	0	0	0	0	00	0	1	1	0	0	1	2	0	0	3
TEAM						1	2	3							
Totals	31	59	7	20	30 38	13	25	38	17	99	12	18	4	11	200
	10					c 1			~~/		~				0/
TOTAL FG% 1st Half:					nd Ha							ame			

3-Pt. FG% 1st Half: 1-7 14.3% 2nd Half: 6-13 46.2% FThrow % 1st Half: 16-22 72.7% 2nd Half: 14-16 87.5% Game: 35.0% Game: 78.9%

Officials: William Humes, Louie Andrakakos, Sean Casady Technical fouls: UNCG-None. Miami-Reggie Johnson. Attendance: 2900 Store by Periods 1st 2nd Total

Score by Perious	150	znu	IULA
UNCG	49	40	89
Miami	49	50	99

01-02-12

tot

UNCG 2-13

Points in the paint-UNCG 40,UM 38. Points off turnovers-UNCG 25,UM 33. 2nd chance points-UNCG 10,UM 13. Fast break points-UNCG 24,UM 13. Bench points-UNCG 33,UM 27. Score tied-7 times. Lead changed-4 times. Last FG-UNCG 2nd-00:09, UM 2nd-02:34. Largest lead-UNCG by 7 2nd-18:17, UM by 13 2nd-04:17.

Miami 76, Clemson 73 Game 16 01-18-12 **BankUnited Center**
 is
 topf tp
 a
 tob s
 min

 1
 2
 0
 0
 1
 19

 2
 3
 5
 0
 0
 36

 1
 2
 2
 0
 0
 36

 1
 8
 4
 2
 0
 4
 37

 2
 9
 0
 2
 2
 27
 3
 7
 0
 1
 2
 2
 27

 3
 7
 0
 2
 2
 2
 27
 3
 7
 0
 1
 2
 2
 27

 3
 7
 0
 2
 0
 1
 1
 1
 1
 1
 1
 1
 1
 1
 1
 1
 1
 1
 1
 1
 1
 1
 1
 1
 1
 1
 1
 1
 1
 1
 1
 1
 1
 1
 1
 1
 1
 1
 1
 1
 1
 1 10 Baciu, Catalin 21 Narcisse, Bryan 32 McDaniels, K.J. TEAM 27 57 6 20 1320 9 17 26 13 73 12 11 5 10200 Totals
 TOTAL FG%
 1st Half: 13-27 48.1%
 2nd Half: 14-30 46.7%

 3-Pt. FG%
 1st Half: 6-12 50.0%
 2nd Half: 0-8 0.0%

 F Throw %
 1st Half: 7-11 63.6%
 2nd Half: 6-9 66.7%
 Game: 47.4% Game: 30.0% Game: 65.0%
 a
 to
 b
 s min

 4
 2
 0
 2
 32

 5
 4
 2
 0
 2
 34

 2
 3
 4
 0
 2
 31

 4
 0
 1
 1
 2
 2
 9

 3
 2
 2
 0
 2
 31

 3
 1
 0
 3
 12
 29

 3
 1
 0
 3
 12
 29

 3
 1
 0
 3
 12
 29

 3
 1
 0
 3
 12
 29

 3
 1
 0
 3
 12
 29

 1
 1
 0
 0
 24
 24
 05 DeQuan Join 15 Rion Brown TEAM 27 52 9 20 13 14 7 23 30 16 76 19 14 3 10 200 Totals
 TOTAL FG%
 1st Half: 16-28 57.1%
 2nd Half: 11-24 45.8%

 3-Pt. FG%
 1st Half: 4-9 44.4%
 2nd Half: 5-11 45.5%

 F Throw %
 1st Half: 6-6 100%
 2nd Half: 7-8 87.5%
 Game: 51.9% Game: 4 Game: 92.9% Officials: Bryan Kersey, Mike Eades, Raymond Styons Technical fouls: Clemson-None. Miami-None. Attendance: 4,420 **2nd** 34 34 Score by Periods Clemson Total 1st 30 42 75 76 Miami Points in the paint-CU 36, UM 24. Points off turnovers-CU 11, UM 10. 2nd chance points-CU 8, UM 7. Fast break points-CU 16, UM 8. Bench points-CU 24, UM 17. Score tied-5 times. Lead changed-11 times. Last FG-CU 2nd-00:05, UM 2nd-01:31. Largest lead-CU by 4 2nd-07:03, UM by 11 1st-13:36.

05 DeQuan Jones 15 Rion Brown TEAM 18 51 5 17 1013 13 24 37 14 51 5 12 1 4 200 Total TOTAL FG% 1st Half: 6-25 24.0% 2nd Half: 12-26 46.2% 3-Pt. FG% 1st Half: 2-8 25.0% 2nd Half: 3-9 33.3% F Throw % 1st Half: 3-5 60.0% 2nd Half: 7-8 87.5% Game: 35.3% Game: 29.4% Virginia 14-1,1-0 tot 3-pt rebounds ## Player fg fga fg ga ft fta of de tot pf tp a to b s min 23 Scott/Mike f9 20 0 5 3 S 2 3 0 0 2 23 Scott/Mike f9 20 0 1 7 3 S 2 23 0 0 0 2 4 0 0 2 3 0 0 0 2 1 0 2 3 0 0 0 2 3 0 0 0 2 3 0 0 0 2 3 0 0 0 2 3 0 0 0 2 3 0 0 0 2 3 0 0 0 2 3 0 0 0 0 0 0 0 0 0 0 0 0 0 0 0 0 Game: 76.9% 21 55 4 13 6 10 11 22 33 15 52 10 7 1 5 200 Totals TOTAL FG% 1st Half: 11-29 37.9% 2nd Half: 10-26 38.5% 3-Pt. FG% 1st Half: 1-8 12.5% 2nd Half: 3-5 60.0% F Throw % 1st Half: 3-5 60.0% 2nd Half: 3-5 60.0% Game: 38.2% Game: 30.8% Game: 60.0% Officials: Karl Hess, Ray Natili, Sean Hull Technical fouls: Miami-None. Virginia-None.

Score by Periods Miami 1st 2nd Total 17 34 26 26 52 Virginia Points in the paint-UM 18, VA 16. Points off turnovers-UM 2, VA 8. 2nd chance points-UM 7, VA 12. Fast break points-UM 2, VA 0. Bench points-UM 10, VA 11. Score tied-3 times. Lead changed-5 times.

Last FG-UM 2nd-00:33, VA 2nd-00:49. Largest lead-UM by 6 1st-13:19, VA by 10 2nd-16:02.

Attendance: 11 283

NC State 78, Mia		Game 17
01-22-12	BankU	nited Center
05 Leslie, U f 3 7 15 Wood, Scott f 5 9 02 Brown, Lorenzo g 3 8 21 Williams, U g 4 10 00 Painter, DeShawn 5 12 03 Johnson, Alex 1 1 13 Thaez, Thomas de 0 0 TEAM Totals 24 52 TOTAL FG% 1st Half: 12-27 3-Pt. FG% 1st Half: 3-5 60.	0 0 2 2 0 2 2 0 0 0 0 0 0 2 2 0 2 1 3 6 10 2431 8 24 32 1 4.4% 2nd Half: 12-25 48.09	$ \begin{array}{cccccccccccccccccccccccccccccccccccc$
Miami 10-7 (1-3) tot ## Player fg fg; 35 Kenny Kadji f 8 35 Kenny Kadji f 8 15 42 Reggie Johnson c 4 5 10 11 13 Malcolm Grant g 0 7 14 Tey MGimey Jones g 0 2 00 Shane Larkin 3 7 05 DeQuan Jones 4 4 5 Rion Brown 4 9 12 Erik Swoope 0 1	3-pt rebounds a fg fga ff fta of de tot p 0 1 4 0 2 4 0 2 4 0 2 0 1 5 6 0 2 4 0 2 0 0 5 5 0 0 1 0 5 5 0 0 1 0 5 2 0 1 1	$\begin{array}{cccccccccccccccccccccccccccccccccccc$
TOTAL FG% 1st Half: 7-25 28 3-Pt. FG% 1st Half: 1-9 11. F Throw % 1st Half: 12-17 7		
Officials: Les Jones, Roger Aye Technical fouls: NC STATE-Lesl Attendance: 4371 Score by Periods 1st NC STATE 39 Miami 27 Points in the paint-ST 26,UM. 2nd chance points-ST 9,UM 1. Bench points-ST 22,UM 28. Sc Last FG-ST 2nd-00:38, UM 2n. Largest lead-ST by 16 1st-01:	ie,CJ. Miami-None. <u>2nd Total</u> 39 78 46 73 34. Points off turnovers-ST 21 2. Fast break points-ST 10,UN core tied-3 times. Lead chang 4-00:02.	18.

GAME 26 | at Maryland - Page 18

Game 14

John Paul Jones Arena

rebounds

Miami 64, Ge 01-24-12	orgia Tech 49	Game 18 Philips Arena
Miami 11-7, 2-3 ACC	tot 3-pt rebounds	
## Player 35 Kenny Kadji f 42 Reggie Johnson c 00 Shane Larkin g 01 Durand Scott g 03 Malcolm Grant g 04 Trey McKinney Jones 15 DeQuan Jones 15 Rion Brown TEAM	$ \begin{array}{cccccccccccccccccccccccccccccccccccc$	
TOTAL FG% 1st Half: 1- 3-Pt. FG% 1st Half: 7- F Throw % 1st Half: 0-	4-26 53.8% 2nd Half: 12-28 42 -12 58.3% 2nd Half: 2-5 40.09 -0 0.0% 2nd Half: 3-3 100%	9% Game: 48.1% 6 Game: 52.9% 6 Game: 100%
24 Holsey,Kammeon f OS Miller,Daniel c OD Udofia,Mfon g 14 Miorris,Jason g 41 Rice,Glen g 41 Rice,Glen g 21 Jordan,Pierre 23 Reed,Brandon 42 Hicks, Nate TEAM Totals TOTAL FG% 1st Half: 9 3-Pt.FG% 1st Half: 9	$ \begin{array}{cccccccccccccccccccccccccccccccccccc$	$\begin{array}{c ccccccccccccccccccccccccccccccccccc$
F Throw % 1st Half: 1 Officials: Ed Corbett, Joe Technical fouls: Miami- Attendance: 5,009 <u>Score by Periods</u> Miami Georgia Tech		6 Game: 45.5%
Points in the paint-UM 2 2nd chance points-UM (Bench points-UM 7,GT	28,GT 22. Points off turnovers-UI 6,GT 14. Fast break points-UM 5, 14. Score tied-3 times. Lead char	N 8,GT 8. GT 7. 1ged-2 times.
Last FG-UM 2nd-01:01, Largest lead-UM by 17 :	14. Score tied-3 times. Lead char GT 2nd-00:48. 2nd-01:01, GT by 3 1st-17:18.	
Last FG-UM 2nd-01:01, Largest lead-UM by 172 Miami 78, No		Game 21
	. 7/5 Duke 74	
Miami 78, No 02-05-12 Miami 14-7, 5-3 ACC	. 7/5 Duke 74 Cameron In tot 3-pt rebound	Game 21 door Stadium
Miami 78, No 02-05-12 Miami 14-7, 5-3 ACC ## Player 35 Kenny Kadji f 42 Reggie Johnson c 00 Shane Larkin g 01 Durand Scott g 03 Malcolm Grant g 04 Trey McKinney Jones 05 DeQuan Jones 15 Rion Brown TEAM	. 7/5 Duke 74 Cameron In tot 3-pt rebounds for face for face for face for face for 5 & 4 5 1 3 2 6 8 117 0 1 5 10 8 4 12 8 2 6 1 2 1 2 3 3 12 0 1 5 6 4 2 6 1 9 0 5 0 0 0 3 3	Game 21 door Stadium
Miami 78, No 02-05-12 Miami 14-7, 5-3 ACC ## Player 35 Kenny Kadji f 42 Reggie Johnson c 00 Shane Larkin g 01 Durand Scott g 03 Malcolm Grant g 04 Trey McKinney Jones 05 DeQuan Jones 15 Rion Brown TEAM Totals 10 TAL FG% 1st Half: 1 3-Pt. FG% 1st Half: 5	Tot 3-pt rebound for fag for fat fut of de tot 8 1 3 2 6 8 11 17 0 1 5 10 3 2 6 8 12 1 2 2 6 1 2 3 2 0 1 5 6 1 2 3 3 12 1 2 3 1 9 0 5 0 0 3 1 4 0 3 0 0 1 1 3 5 0 3 4 2 6 8 1 3 2 0 1 0 3 1 0 3 0 0 1 1 2 4 2 0 1 1 2 4 1 2 0 1 1 2 4 6 3 1 2 2 4 1 2 2 4 1 2 0 1	$\begin{array}{c} \textbf{Game 21} \\ \textbf{door Stadium} \\ \hline \textbf{5} \\ \textbf{5}$
Miami 78, No. 02-05-12 Miami 14-7, 5-3 ACC ## Player 35 Kenny Kadji f 42 Reggie Johnson c 00 Shane Larkin g 01 Durand Scott g 03 Malcolm Grant g 04 Trey McKinney Jones 05 DeQuan Jones 15 Rion Brown TEAM Totals 10TAL FG% 1st Half: 1 3-Pt. FG% 1st Half: 5 F Throw % 1st Half: 5 Duke 19-4, 6-2 ACC ## Player	. 7/5 Duke 74 Cameron In tot 3-pt rebound: fog fog aft fa of det tol 5 8 4 5 13 2 6 8 10 7 0 1 5 10 8 4 12 2 8 2 6 1 2 1 2 3 12 0 1 5 6 4 2 6 19 0 5 0 0 0 1 1 3 5 0 0 3 4 2 6 8 2 4 1 2 0 0 1 0 1 4 2 6 2 4 7 23 1525 20 28 48 6-34 47.1% 2nd Half: 10-28 35 6-34 47.1% 2nd Half: 2-10 20. - 71.4% 2nd Half: 5-10 50. tot 3-pt rebound:	Game 21 door Stadium 5 1 3 0 32 3 27 0 0 32 1 7 4 0 0 32 2 7 0 0 135 1 2 1 0 30 2 2 1 0 0 32 3 27 0 0 0 32 3 27 0 0 0 32 3 27 0 0 0 32 3 27 0 0 0 32 3 27 0 0 0 32 3 1 0 0 0 32 3 1 0 0 0 3 2 1 0 0 0 3 3 1 1 0 0 0 3 3 1 1 0 0 0 3 3 3 <t< td=""></t<>
Miami 78, No. 02-05-12 Miami 14-7, 5-3 ACC ## Player 35 Kenny Kadji f 42 Reggie Johnson c O Shane Larkin g 01 Durand Scott g 03 Malcolm Grant g 04 Trey McKinney Jones 05 DeQuan Jones 15 Rion Brown TEAM Totals 10TAL FG% 1st Half: 1 3-Pt. FG% 1st Half: 5 FThrow % 1st Half: 5 Duke 19-4, 6-2 ACC ## Player 05 Mason Plumlee f 15 Josh Hairston f 00 Austin Rivers g 03 Tyler Thornton g 20 Andre Dawkins g 02 Quinn Cook 21 Miles Plumlee 30 Seth Curry 34 Ryan Kelly TEAM	Tot 3-pt rebound tot 3-pt rebound for fag of ta ft ta of de tot 6 28 2 1 10 1 5 10 28 2 1 2 2 10 1 5 10 8 4 10 1 5 0 0 3 14 0 0 0 1 1 2 4 1 0 1 1 2 4 1 0 1 1 2 1 5 2 2 4 2 1 1 2 2 4 2 1 5 2 2 8 634 7 7 3 15 2 2 2 4 1 2 0 1 1 2 2 1 5 2 2 8	Game 21 door Stadium 5 15 1 0 32 2 7 0 0 32 3 27 0 0 32 7 4 0 38 4 11 2 4 0 23 2 1 0 0 32 32 32 3 30 38 1 7 4 0 23 32 1 0 33 32 3 2 1 0 0 32 3 2 1 0 33 1 1 1 4 <td< td=""></td<>
Miami 78, No 02-05-12 Miami 14-7, 5-3 ACC ## Player 35 Kenny Kadji f 42 Reggie Johnson c 00 Shane Larkin g 01 Durand Scott g 03 Malcolm Grant g 03 Malcolm Grant g 04 Trey McKinney Jones 05 DeQuan Jones 15 Rion Brown TEAM TOTAL FG% 1st Half: 1 3-Pt. FG% 1st Half: 5 Fuhrow % 1st Half: 5 Fuhrow % 1st Half: 5 Duke 19-4, 6-2 ACC ## Player 05 Mason Plumlee f 15 Josh Hairston f 00 Austin Rivers g 03 Ayler Thornton g 20 Andre Dawkins g 03 Ost Curry 34 Ryan Kelly TEAM Totals	Tot 3-pt rebound: fora of foga ff fta of de toi 5 8 4 5 1 2 6 117 0 1 5 0 8 4 2 3 117 0 5 10 8 4 2 3 12 0 5 6 4 2 3 12 0 3 1 1 0 5 0 0 3 1 1 0 5 0 0 3 1 1 0 3 0 0 1 1 3 1 0 0 0 1 3 1 0 0 0 1 1 3 1 0 0 1	
Miami 78, No 02-05-12 Miami 14-7,5-3 ACC #Player 35 Kenny Kadji f 42 Reggie Johnson C 0 Shane Larkin g 01 Durand Scott g 03 Malcolm Grant g 04 Trey McKinney Jones 05 DeQuan Jones 15 Rion Brown TEAM Totals 10TAL FG% 1st Half: 5 Duke 19-4, 6-2 ACC #Player 05 Mason Plumlee f 15 Josh Hairston f 00 Austin Rivers g 03 Tyler Thorton g 20 Andre Dawkins g 02 Quinn Cook 21 Miles Plumlee 30 Seth Curry 3 Ryan Kelly TEAM Totals	7/5 Duke 74 Cameron In tot 3-pt rebounds 5 8 4 5 1 3 2 6 8 11 7 0 1 5 10 8 4 12 2 8 2 6 1 2 1 2 1 2 3 12 0 1 5 6 4 2 6 9 0 5 0 0 0 3 3 1 4 0 3 0 0 0 1 1 3 5 0 0 3 4 2 6 8 4 1 2 0 0 1 6 6 2 4 1 2 0 0 1 0 1 2 4 0 2 0 1 0 1 2 4 1 2 0 0 2 0 4 8 6-34 47.1% 2 nd Half: 10-28 35 -12 41.7% 2 nd Half: 2-10 20.7 77.1.4% 2 nd Half: 2-10 20.7 77.1.4% 2 nd Half: 2-10 20.7 77.1.4% 2 nd Half: 2-10 20.7 7 15 1 7 5 9 2 7 9 1 3 1 0 0 0 0 1 1 4 0 0 0 1 2 3 7 6 13 7 4 0 0 0 0 2 2 4 7 9 1 3 1 3 0 0 0 0 1 1 3 0 0 0 0 1 1 3 0 0 0 0 2 2 4 7 1 3 4 7 4 6 1 2 3 3 10 2 7 0 0 3 4 7 3 10 2 7 0 0 3 4 7 3 10 2 7 0 0 3 4 7 3 3 10 2 7 0 1 3 4 1 1-3308% 2nd Half: 1-314 1 1-3308% 2nd Half: 1-1-1	
Miami 78, No. 02-05-12 Miami 14-7, 5-3 ACC ## Player 35 Kenny Kadji f 42 Reggie Johnson c O Shane Larkin g 01 Durand Scott g 03 Malcolm Grant g 04 Trey McKinney Jones 05 DeQuan Jones 15 Rion Brown TEAM Totals 10TAL FG% 1st Half: 1 3-Pt. FG% 1st Half: 5 FInrow % 1st Half: 5 Duke 19-4, 6-2 ACC ## Player 05 Mason Plumlee f 15 Josh Hairston f 00 Austin Rivers g 03 Tyler Thornton g 20 Andre Dawkins g 02 Andre Dawkins g 02 Ouinn Cook 21 Miles Plumlee 30 Seth Curry 34 Ryan Kelly TEAM Totals 10TAL FG% 1st Half: 1 3-Pt. FG% 1st Half: 1 3-Pt. FG% 1st Half: 1 3-Pt. FG% 1st Half: 1 3-Pt. FG% 1st Half: 2 Ufficials: Karl Hess, Ray	7/5 Duke 74 Cameron In tot 3-pt rebounds fg fg fg ft fta of de toi 5 & 4 5 1 3 2 6 8 11 17 0 1 5 10 8 4 12 2 2 6 1 2 1 2 1 2 3 12 0 1 5 6 4 2 6 1 0 5 0 0 3 4 2 6 8 1 17 0 3 5 0 0 3 4 2 6 8 1 4 0 3 0 0 0 1 1 3 2 4 1 2 0 0 1 0 1 2 4 6 2 6 7 7 23 1525 20 28 48 6 634 47.1% 2nd Half: 10-28 35 -1241.7% 2nd Half: 2-1020.0 7 7 0 2 3 7 6 13 7 6 13 7 0 0 2 3 7 6 13 7 6 13 1 4 0 0 0 0 2 0 2 2 7 0 0 2 3 7 6 13 1 3 0 0 0 0 7 15 1 7 5 9 2 7 9 1 1 3 0 0 0 0 0 0 2 3 4 1 1 1 3 0 0 0 0 0 2 2 4 1 1 1 3 0 0 0 0 0 2 3 4 3 2 7 0 0 3 2 4 1 1 2 9 0 3 2 4 1 1 3 10 2 7 0 0 3 4 3 2 6 68 9 31 1322 17 26 43 1-30 36.7% 2nd Half: 13-31 41 -13 308% 2nd Half: 13-31 41 -13 30 7% 2nd Half: 13-31 41	$\begin{array}{c c} \hline \textbf{Game 21} \\ \hline \textbf{door Stadium} \\ \hline \textbf{spf tp} & \textbf{a} & \textbf{to b s min} \\ \hline \textbf{5} & 13 & 0 & 0 & 32 \\ \hline \textbf{3} & 27 & 0 & 0 & 0 & 1 & 35 \\ \hline \textbf{17} & \textbf{4} & 3 & 0 & 0 & 38 \\ \hline \textbf{17} & \textbf{4} & 3 & 0 & 0 & 38 \\ \hline \textbf{17} & \textbf{4} & 3 & 0 & 0 & 38 \\ \hline \textbf{17} & \textbf{4} & 0 & 0 & 0 & 33 \\ \hline \textbf{2} & \textbf{2} & 1 & 0 & 0 & 30 \\ \hline \textbf{2} & \textbf{2} & 1 & 0 & 0 & 30 \\ \hline \textbf{2} & \textbf{2} & 1 & 0 & 0 & 0 & 23 \\ \hline \textbf{2} & \textbf{2} & 1 & 0 & 0 & 0 & 0 & 23 \\ \hline \textbf{2} & \textbf{5} & 1 & 0 & 0 & 1 & 16 \\ \hline \textbf{19} & \textbf{78} & \textbf{11} & \textbf{14} & \textbf{0} & \textbf{4} & 226 \\ \hline \textbf{7\%} & \textbf{Game: 41.8\%} \\ \hline \textbf{Game: 60.0\%} \\ \hline \textbf{5pf tp} & \textbf{a} & \textbf{to b s min} \\ \hline \textbf{4} & \textbf{6} & 0 & \textbf{4} & 2 & 0 & 28 \\ \hline \textbf{2} & 0 & 1 & 1 & 0 & 13 \\ \hline \textbf{3} & 1 & 0 & 0 & 14 \\ \hline \textbf{18} & \textbf{4} & 1 & 0 & 1 & 28 \\ \hline \textbf{2} & 1 & 0 & 1 & 24 \\ \hline \textbf{12} & \textbf{2} & \textbf{4} & 0 & 0 & 3 & 39 \\ \hline \textbf{4} & \textbf{8} & 1 & \textbf{2} & \textbf{2} & 12 & 115 & \textbf{8} & 225 \\ \hline \textbf{9\%} & \textbf{Game: 59.1\%} \\ \hline \end{array}$
Miami 78, No 02-05-12 Miami 14-7, 5-3 ACC ## Player 35 Kenny Kadji f 42 Reggie Johnson c 00 Shane Larkin g 01 Durand Scott g 03 Malcolm Grant g 04 Trey McKinney Jones 05 DeQuan Jones 15 Rion Brown TEAM Totals 10TAL FG% 1st Half: 1 3-Pt. FG% 1st Half: 5 Duke 19-4, 6-2ACC ## Player 05 Mason Plumlee f 15 Josh Hairston f 10 Austin Rivers g 03 Tyler Thornton g 20 Andre Dawkins d 17 Miles For Statalistic 10TAL FG% 1st Half: 4 4 Ryan Kelly TEAM Totals	7/5 Duke 74 Cameron In tot 3-pt rebound 58 4 1 3 2 6 10 3-pt rebound 4 1 2 6 28 2 1 2 6 8 1 2 6 28 2 1 2 1 2 3 1 2 1 2 3 19 0 5 0 3 4 2 6 3 1 4 0 0 0 1 1 3 1 0 3 0 0 1 1 2 4 2 0 1 1 2 4 6 2 6 3 1 1 0 1 1 2 4 6 2 2 2 4 6 2 1 1 1 1 1 1 1 1	$\begin{array}{c c} \hline \textbf{Game 21} \\ \hline \textbf{door Stadium} \\ \hline \textbf{spf tp} & \textbf{a} & \textbf{to b s min} \\ \hline \textbf{5} & 13 & 0 & 0 & 32 \\ \hline \textbf{3} & 27 & 0 & 0 & 0 & 1 & 35 \\ \hline \textbf{17} & \textbf{4} & 3 & 0 & 0 & 38 \\ \hline \textbf{17} & \textbf{4} & 3 & 0 & 0 & 38 \\ \hline \textbf{17} & \textbf{4} & 3 & 0 & 0 & 38 \\ \hline \textbf{17} & \textbf{4} & 0 & 0 & 0 & 33 \\ \hline \textbf{2} & \textbf{2} & 1 & 0 & 0 & 30 \\ \hline \textbf{2} & \textbf{2} & 1 & 0 & 0 & 30 \\ \hline \textbf{2} & \textbf{2} & 1 & 0 & 0 & 0 & 23 \\ \hline \textbf{2} & \textbf{2} & 1 & 0 & 0 & 0 & 0 & 23 \\ \hline \textbf{2} & \textbf{5} & 1 & 0 & 0 & 1 & 16 \\ \hline \textbf{19} & \textbf{78} & \textbf{11} & \textbf{14} & \textbf{0} & \textbf{4} & 226 \\ \hline \textbf{7\%} & \textbf{Game: 41.8\%} \\ \hline \textbf{Game: 60.0\%} \\ \hline \textbf{5pf tp} & \textbf{a} & \textbf{to b s min} \\ \hline \textbf{4} & \textbf{6} & 0 & \textbf{4} & 2 & 0 & 28 \\ \hline \textbf{2} & 0 & 1 & 1 & 0 & 13 \\ \hline \textbf{3} & 1 & 0 & 0 & 14 \\ \hline \textbf{18} & \textbf{4} & 1 & 0 & 1 & 28 \\ \hline \textbf{2} & 1 & 0 & 1 & 24 \\ \hline \textbf{12} & \textbf{2} & \textbf{4} & 0 & 0 & 3 & 39 \\ \hline \textbf{4} & \textbf{8} & 1 & \textbf{2} & \textbf{2} & 12 & 115 & \textbf{8} & 225 \\ \hline \textbf{9\%} & \textbf{Game: 59.1\%} \\ \hline \end{array}$

Points in the paint-UW 38,00 26. Points off turnovers-UW 15,00 17. 2nd chance points-UW 21,00 14. Fast break points-UW 6,00 5. Bench points-UW 31,00 40. Score tied-6 times. Lead changed-9 times. Last FG-UW 01-02:11, DU 01-01:16. Largest lead-UW by 16 2nd-19:04, 0U by 3 1st-08:15.

Miami 76, Boston College 54 Game 19 01-29-12 **Conte Forun** 15 Rion Brown 21 Erik Swoope TEAM 27 63 7 21 1517 12 18 30 14 76 13 5 5 102 Totals TOTAL FG% 1st Half: 14-36 38.9% 2nd Half: 13-27 48.1% Game: 42.9% 3-Pt. FG% 1st Half: 4-16 25.0% 2nd Half: 3-5 60.0% Game: 33.3% F Throw % 1st Half: 2-3 66.7% 2nd Half: 13-14 92.9% Game: 88.2% 17 43 7 19 13 17 8 24 32 15 54 10 17 2 3 2 Totals TOTAL FG% 1st Half: 11-26 42.3% 2nd Half: 6-17 35.3% 3-Pt. FG% 1st Half: 5-9 55.6% 2nd Half: 2-10 20.0% F Throw % 1st Half: 44 100% 2nd Half: 9-13 69.2% Game: 39.5% Game: 36.8% Game: 76 5% Officials: Bernard Clinton, Karl Hess, Les Jones Technical fouls: Miami-None. Boston College-Jackson, Lonnie. Attendance: 5874 <u>Score by Periods</u> Miami 1st 2nd Total 34 42 76 31 23 54 Boston College Points in the paint-UM 34,BC 16. Points off turnovers-UM 23,BC 4. 2nd chance points-UM 13,BC 7. Fast break points-UM 10,BC 2. Bench points-UM 15,BC 9. Score tied-11 times. Lead changed-17 times. Last EG_IIM 2nd_00:21 BC 2nd_07:50 Largest lead-UM by 22 2nd-00:10, BC by 2 1st-18:10. RV Miami 65, Virginia Tech 49 Game 22 02-09-12 **BankUnited Cente** <u>to</u> 2 6 8 1 3 4 L 1 4 5 1 7 7 3 3 3 4 . 0 1 1 2 1 1 0 8 2 0 0 3 40 1² 05 Dorenzo Hudson 42 C.J. Barksdale TEAM 3 3 2 1954 5 15 6 9 12 28 40 13 49 10 17 3 6 20 Totals TOTAL FG% 1st Half: 9-26 34.6% 2nd Half: 10-28 35.7% 3-Pt. FG% 1st Half: 2-5 40.0% 2nd Half: 3-10 30.0% F Throw % 1st Half: 2-2 100% 2nd Half: 4-7 57.1% Game: 35.2% Game: 33.3% Game: 66.7% 10 nu 11 Ryan uu 12 Justin Heller 15 Rion Brown 21 Erik Swoope TEAM Totals 24 58 7 20 1015 9 23 32 7 65 13 9 7 6 2 TOTAL FG% 1st Half: 12-31 38.7% 2nd Half: 12-27 44.4% 3-Pt. FG% 1st Half: 3-11 27.3% 2nd Half: 4-9 44.4% F Throw % 1st Half: 3-6 50.0% 2nd Half: 7-9 77.8% Game: 41.4% Game: 35.0% Game: 66.7% Officials: Sean Corbin, Doug Sirmons, Bernard Clinton Technical fouls: Virginia Tech-None. Miami-None. Attendance: 4292 Score by Periods 1st 2nd Total 22 27 49 30 35 65 'irginia Tech Miami Points in the paint-VT 14,UM 24. Points off turnovers-VT 14,UM 13. 2nd chance points-VT 12,UM 8. Fast break points-VT 8,UM 6. Bench points-VT 13,UM 19. Score tied-0 times. Lead changed-0 times. Last FG-VT 2nd-93:03, UM 2nd-00:26. Largest lead-VT None, UM by 16 1st-02:48.

GAME 26 | at Maryland - Page 19

9 n	Miami (02-01-1		ary	lan	d 8	б	Baı	nkU	nite		am Cei		
	Maryland 1	3-8 (3-4)) tot	3-	pt		rebou	unds					
nin 36 28 19 32 29 26 13 1 0+ 0+ 15 1	## Player 30 Ashton P 35 James Pa 05 Nick Faus 12 Terrell St 14 Sean Mo 10 Berend V 11 Mychal P 15 Spencer 21 Pe'Shon 24 Jonathar 25 Alex Len TEAM Totals	adgett f st c oglin c sley g Veijs Parker Barks Howard	46	0 0 0 0 0 0 0 0 0 0 0 0 0 0 0 0 0 0 0	ifga fi 0 0 1 3 20 9 3 5 0 1 0 20 3 5 0 1 0 2 0 0 4 2 0 0 0 3 28 2	1 2 4 9 6 2 4 0 3 0	of de 4 3 1 4 2 2 0 3 0 9 1 0 1 0 0 3 0 0 2 5 2 13	/ 5 4 3 9 1 1 0 3 0 7 2	pf tp 3 2 0 9 5 9 3 33 5 7 0 3 1 6 0 0 3 6 0 0 2 11 1 23	a 0 0 1 1 0 1 0 8 0 0 1	to b 1 0 2 0 3 0 2 0 0 1 2 0 0 1 2 0 0 0 5 0 0 0 1 4 19 5	0 1 3 1 1 0 0 2 0 0	min 22 22 24 44 5 15 0+ 31 250
200 %	TOTAL FG% 3-Pt. FG% F Throw %	1st Half: 1st Half: 1st Half:	8-27 0-80 7-11	29.69 .0% 63.69	6 2n 2n 6 2n	d Half d Half d Half	: 14-2 : 4-13 : 14-1	7 51.9 30.89 8 77.8	9% 6 8%	Ga	ime: ime: ime:	21.4	.%
6	Miami 13-7 ## Player	(4-3)	tot fg f	3- iga fo	pt I fga f	t fta	rebou of de	unds tot	pf tp	a	to b	s	<u>min</u>
nin 35 24 30 32 33 17 1 4 13 2 1 8	05 DeQuan, 42 Reggie JD, 00 Shane La 01 Durand S 03 Malcolm 04 Trey AKB 10 Raphael 11 Ryan Qui 15 Rion Bro 21 Erik Swo TEAM Totals	ohnson o arkin o Grant o Grant o Akpejiori igtar wn ope	6 1 9 3 1 9 11 1 9 3 1 9 3 1 9 3 1 9 4 7 9 7 9 4 7 9 7 9 7 9 7 9 7 9 7 9 7 9 7 9	13 3 7 2 2 0 0 0 4 1 2 0 73 8		0 6 2 6 4 1 0 2 0 0	2 2 2 3 2 5 2 6 0 6 1 4 1 0 0 0 1 2 1 1 1 1 13 30	7 8 5 1 0 3 2 2 43	3 5 5 13 1 12 5 24 1 14 0 13 4 4 0 0 1 5 2 0 22 90	1 2 7 3 2 0 0 1 0 17	$\begin{array}{cccccccccccccccccccccccccccccccccccc$	1 3 0 2 0 0 0 0 0 0 8	31 25 41 40 39 38 10 0+ 20 6 250
200 %	TOTAL FG% 3-Pt. FG% F Throw %	1st Half: 1st Half: 1st Half:						0 40.0 30.09 80.09	1% 16 16	Ga	ime: ime: ime:	28.6	%
%	Officials: Jan Technical fou Attendance: <u>Score by Pe</u> Maryland Miami	uls: Maryl 4611	e, Mik and-T 19 23 34	EAM St	es, Bria (2). Mi <u>2nd</u> 46 35	an Dor ami-R OT 7 7 7	eggie	Johns DT2 10 14	on; Ra <u>Tota</u> 86 90		el Ak	peji	ori.
	Points in the 2nd chance Bench point: Last FG-MD	points-Mi s-MD 26,l	J 10,U JM 22	IM 12 . Scor	. Fast t e tied-	oreak p	Doints	-MD 1	5,UM (b.		i.	
	Largest leau	-MD by 3	1st-0	9:06,	UM by	16 2n	d-07:()9.					
2	No. 15/	-MD by 3	1st-0	9:06,	UM by			9			am		
2 er	No. 15/ 02-11-1	-MD by 3 (17 FS 12	1st-0 U 6	9:06, 4, F	UM by	liar	ni 5	9 T	uck				
nin 22 32 21 39 24 13 18 25 6	No. 15/ 02-11-1 Miami 15-8 ## Player 35 Kenny Ka 42 Regie Ju 00 Shane La 01 Durand 3 03 Malcolm	-MD by 3 (17 FS 12 (6-4 ACC adji f ohnson c irkin c cott c Grant c Jones wn	U 6 ig 1 i 2 i 1 i 5 i 2 i 1 i 5 i 2 i 3 i 4 i	4, f 3 - 3 - 4 , 1 3 - 1 4 0 1 1 1 1 1 1 1 1 1 1	UM by Pt fga f f a b b b b b b b b	rebo t fta 3 0 4 2 2 0 2	ni 5	9 T tot 6 6 5 5 0 3 5 3 2		a 1 1 1 3 3 1 0 0		s 0 1 1 2 1 0 1 0	
nin 22 32 21 39 24 13 18 25 6 200	No. 15/ 02-11-1 Miami 15-8 ## Player 35 Kenny Ka 42 Reggie Ji 00 Shane La 10 Durand 3 03 Malcolm 44 Trey McK 05 DeQuan 15 Rion Bro TEAM	-MD by 3 (17 FS 12 (6-4 ACC adji f ohnson c irkin c cott c Grant c Jones wn	U 6 :) tot fg f : 2 4 : 4	4, F 3. 3. 3. 4, F 3. 4. 1. 5. 1. 5. 1. 1. 1. 1. 1. 1. 1. 1. 1. 1. 1. 1. 1. 1. 1. 1. 1. 1. 1. 1. 1. 1. 1. 1. 1. 1. 1. 1. 1. 1. 1. 1. 1. 1. 1. 1. 1. 1. 1. 1. 1. 1. 1. 1. 1. 1. 1. 1. 1. 1. 1. 1. 1. 1. 1. 1. 1. 1. 1. 1. 1. 1. 1. 1. 1. 1. 1. 1. 1. 1. 1. 1. 1. 1. 1. 1. 1. 1. 1. 1. 1. 1. 1. 1. 1. 1. 1. 1. 1. 1. 1. 1. 1. 1. 1. 1. 1. 1. 1. 1. 1. 1. 1. 1. 1. 1. 1. 1. 1. 1. 1. 1. 1. 1. 1. 1. 1. 1. 1. 1. 1. 1. 1. 1. 1. 1. 1. 1. 1. 1. 1. 1. 1. 1. 1. 1. 1. 1. 1. 1. 1. 1. 1. 1. 1. 1. 1. 1. 1. 1. 1. 1. 1. 1. 1. 1. 1. 1. 1. 1. 1. 1. 1. 1. 1. 1. 1. 1. 1. 1. 1. 1. 1. 1. 1. 1. 1. 1. 1. 1. 1. 1. 1. 1. 1. 1. 1. 1. 1. 1. 1. 1. 1. 1. 1. 1. 1. 1. 1. 1. 1. 1. 1. 1. 1. 1. 1. 1. 1. 1. 1. 1. 1. 1. 1. 1. 1. 1. 1. 1. 1. 1. 1. 1. 1. 1. 1. 1. 1. 1. 1. 1. 1. 1. 1. 1. 1. 1. 1. 1. 1. 1. 1. 1. 1. 1. 1. 1. 1. 1. 1. 1. 1. 1. 1. 1. 1. 1. 1. 1. 1. 1. 1. 1. 1. 1. 1. 1. 1. 1. 1. 1. 1. 1. 1. 1. 1. 1. 1. 1. 1. 1. 1. 1. 1. 1. 1. 1. 1. 1. 1. 1. 1. 1. 1. 1. 1. 1. 1. 1. 1. 1. 1. 1. 1. 1. 1. 1. 1. 1. 1. 1. 1. 1. 1. 1. 1. 1. 1. 1. 1. 1. 1. 1. 1. 1. 1. 1. 1. 1	pt fga f 1 fga f 3 3 3 1 3 0 1 2 0 1 2 0 2 % 2n 2n % 2n 2n	tiar rebo tifta 3 0 4 2 0 2 0 0 13 d Half d Half	ni 5 ounds of de 2 4 1 5 4 1 1 4 0 0 3 2 1 2 1 1 1 3 22	9 T tot 6 5 5 5 0 3 5 3 2 35 941.4 27.39	pf tp 4 14 1 5 1 12 1 9 2 3 2 7 2 5 15 59	er 1 1 1 3 1 0 0 10 Ga Ga	to b 3 1 3 0 2 0 2 0 1 0 1 0 1 0	nt 0 1 1 2 1 0 1 0 6 39.3 22.7	er <u>min</u> 32 28 34 28 34 27 17 18 16 200 % %
nin 22 32 21 39 24 13 18 25 6 200 %	No. 15/ 02-11-1 Miami 15-8 ## Player 35 Kenny K& 42 Reggie Ji 00 Shane La 10 Durand S 03 Malcolm 04 Trey McK 05 DeQuan. 15 Rion Bro TEAM Totals TOTAL FG% 3-Pt. FG% 8-Pt. FG% Fhrow % FSU 17-7 (8 ## Player	-MD by 3 117 FS 12 a (6-4 ACC adji f obnson c arkin c cott c Grant c inney Jones wn 1st Half: 1st Half: 1st Half: -2 ACC)	U 6 1 st-0 1 st-0	4, f 3 - 3 - 5 1 4 0 9 0 1 1 1 1 1 1 1 1	OWN by Pt Ifga fi 4 3 3 3 6 2 3 0 2 0 22 1 % 2nn 22 1 % 2nn 2n	rebo t fta 3 0 2 0 0 13 d Half d Half d Half t fta	ni 5 ounds of de 2 4 1 5 4 1 1 4 0 0 0 3 2 2 1 1 1 1 1 1 1 1 2 2 : 12-2: : 3-11 : 6-96 ounds	9 tot 6 5 5 0 3 5 3 2 35 9 41.4 27.3% 6.7%	pf tp 4 14 2 4 1 5 1 12 2 3 2 7 2 5 15 59 15 59 16 6 pf tp	er 1 1 1 3 1 0 0 10 Ga Ga Ga Ga Ga Ga	to b to b 3 1 3 0 2 0 2 0 2 0 2 0 2 0 2 0 1 0 1 0 1 5 1 me: to b	nt 0 1 2 1 0 1 0 1 0 6 39.3 22.7 76.9 s	er min 32 28 34 28 34 27 17 18 16 200 % % % % % % % % % % % % %
nin 22 32 21 39 24 39 24 39 24 39 24 39 24 39 24 32 21 32 24 32 25 6 000 % <	No. 15/ 02-11-1 Miami 15-8 ## Player 35 Kenny Kc 42 Reggie Ji 00 Shane La 10 Durand 3 01 D	-MD by 3 177 FS 12 4 (6-4 ACC orbital of the second se	U 6 1 st-00 U 6 1 st-00 1 st-0	4, F 3- 3- 3- 5- 5- 5- 5- 5- 5- 5- 5- 5- 5- 5- 5- 5- 5- 5- 5- 5- 5- 5- 5- 5- 5- 5- 5- 5- 5- 5- 5- 5- 5- 5- 5- 5- 5- 5- 5- 5- 5- 5- 5- 5- 5- 5- 5- 5- 5- 5- 5- 5- 5- 5- 5- 5- 5- 5- 5- 5- 5- 5- 5- 5- 5- 5- 5- 5- 5- 5- 5- 5- 5- 5- 5- 5- 5- 5- 5- 5- 5- 5- 5- 5- 5- 5- 5- 5- 5- 5- 5- 5- 5- 5- 5- 5- 5- 5- 5- 5- 5- 5- 5- 5- 5- 5- 5- 5- 5- 5- 5- 5- 5- 5- 5- 5- 5- 5- 5- 5- 5- 5- 5- 5- 5- 5- 5- 5- 5- 5- 5- 5- 5- 5- 5- 5- 5- 5- 5- 5- 5- 5- 5- 5- 5- 5- 5- 5- 5- 5- 5- 5- 5- 5- 5- 5- 5- 5- 5- 5- 5- 5- 5- 5- 5- 5- 5- 5- 5- 5- 5- 5- 5- 5- 5- 5- 5- 5- 5- 5- 5- 5- 5- 5- 5- 5- 5- 5- 5- 5- 5- 5- 5- 5- 5- 5- 5- 5- 5- 5- 5- 5- 5- 5- 5- 5- 5- 5- 5- 5- 5- 5- 5- 5- 5- 5- 5- 5- 5- 5- 5- 5- 5- 5- 5- 5- 5- 5- 5- 5- 5- 5- 5- 5- 5- 5- 5- 5- 5- 5- 5- 5- 5- 5- 5- 5- 5- 5- 5- 5- 5- 5- 5- 5- 5- 5- 5- 5- 5- 5- 5- 5- 5- 5- 5- 5- 5- 5- 5- 5- 5- 5- 5- 5- 5- 5- 5- 5- 5- 5- 5- 5- 5- 5- 5- 5- 5- 5- 5- 5- 5- 5- 5- 5- 5- 5- 5- 5- 5- 5- 5- 5- 5- 5- 5- 5- 5- 5- 5- 5- 5- 5- 5- 5- 5- 5- 5- 5- 5- 5- 5- 5- 5- 5- 5- 5- 5- 5- 5- 5- 5- 5- 5- 5- 5- 5- 5- 5- 5- 5-	UM by Pt ifga f 4 3 3 3 3 1 4 3 3 3 2 0 2 0 2 0 2 0 2 0 2 2 1 % 2n pt ifga f 1 0 2 2 1 % 2n pt ifga f 4 3 3 3 2 0 2 0 2 0 2 0 2 0 2 0 2 0 2 0	reb fta 3 0 4 2 0 0 1 0 1 0 0 0 0 0 0 0 0 0 0 0 0 0	ni 5 ounds of de 2 4 1 5 4 1 1 4 0 0 0 3 2 2 1 1 1 1 1 1 1 1 2 2 : 12-2: : 3-11 : 6-96 ounds	9 1 1 1 1 1 1 1 1 1 1	pf tp 4 14 2 4 1 5 1 12 1 9 2 3 2 7 2 5 15 59 1% 6	er 1 1 1 1 1 3 1 0 0 10 Ga Ga Ga Ga 0 0 0 1 2	to b 3 1 3 0 2 0 2 0 1 0 1 0 1 5 1 me: me:	s 0 1 1 2 1 0 1 0 1 0 39.3 22.7 76.9 s 0 2 2 2 0 0 0 1 1 0 s s 0 1 1 0 s s s s s s s s	er min 32 28 34 27 17 18 16 200 % % %
nin 22 32 221 39 24 13 18 25 6 200 % % % % % % % % % % % % % % % % % %	No. 15/ 02-11-1 Miami 15-8 ## Player 35 Kenny Kc 42 Reggie J 03 Malcolm 44 Trey McK 05 DeQuan. 15 Rion Bro TEAM Totals TOTAL FG% 5-Pt. FG% F Throw % FSU 17-7 (8 ## Player 01 Gibson.) 05 James, B 03 Loucks, I 04 Dulkys, I 21 Snaer, M 10 White, 0 21 Peterson 30 Miller, Ja 50 Kreft, Jon 12 Peterson 30 Miller, Ja	-MD by 3 177 FS 12 4 (6-4 ACC orbital of the second se	U 6 : tot fg 1 5 c 1 c 5 c : 1 c : 2 c	3 : 3 : 3 : 3 : 5 : 5 : 7 :	UM by Pt fga f f f f f f f f	rebo rebo ffa 3 0 2 0 0 13 d Half rebo 4 2 0 0 13 d Half rebo 4 2 0 0 13 d Half 6 2 2 0 13 d Half d Half 1 0 4 2 0 0 2 0 13 d Half 1 1 1 1 1 1 1 1 1 1 1 1 1	ni 5 bunds 2 4 1 5 2 4 1 4 1 4 0 0 3 2 1 2 2 3-11 1 3 22 2 12-22 3 -11 1 13 22 2 -12-2 2 -11 3 3 2 0 1 1 2 -9 6 1 1 3 2 2 -1 2 -	9 1 tot 6 5 5 0 3 5 3 2 3 5 3 2 3 5 3 2 3 5 3 2 3 5 3 2 3 5 3 2 3 5 3 2 3 5 3 2 3 5 3 2 3 5 3 5 5 1 1 1 1 2 2 3 5 2 2 3 5 2 3 5 1 1 1 2 2 3 3 5 2 3 5 1 1 1 1 1 2 2 3 3 5 2 3 5 1 1 1 1 1 2 2 3 3 5 2 3 5 1 1 1 1 1 1 1 1 1 1	pf tp 4 14 2 4 1 1 2 3 2 3 2 7 2 7 2 7 2 7 1 559 19% 6 pf tp 1 4 2 3 3 1 2 3 1 7 2 3 1 7 2 3 4 1 0 0 1 11 0 4 13 64	er a 1 1 1 3 3 1 0 0 10 Ga Ga Ga a 0 0 6 1 2 0 0 0 9 Ga Ga Ga Ga Ca Ca Ca Ca Ca Ca Ca Ca Ca C	to b 3 11 3 02 00 2 00 2 00 1	s 0 1 1 2 1 0 1 0 39.3 22.7 76.9 s 0 2 2 2 0 0 0 1 0 5 s 46.0 31.3 s s s s s s s s	er min 32 28 34 28 27 17 18 16 200 % % % % % min 200 % % % % % % % % % % % % %
nin 22 32 21 39 24 13 18 25 6 200 % % % % % % % % % % % % % % % % % %	No. 15/ 02-11-1 Miami 15-8 ## Player 35 Kenny Kc 42 Reggie Ji 00 Shane La 10 Durand 3 03 Malcolim 04 Trey McK 05 DeQuan. 15 Rion Bro TEAM Totals TOTAL FG% 3-Pt. FG% F Throw % FSU 17-7 (8 ## Player 01 Gibson, 7 05 James, B 03 Loucks, I 04 Dulkys, 0 10 White, 0 12 Peterson 00 Miller, Ia 50 Kreft, Jon 00 Miller, Ia 50 Kreft, Jon 50 Kreft,	-MD by 3 (17 FS 12 (6-4 ACC adji f (6-4 ACC (7-4) (7-5) (7-	U 6 () tot 1 5 2 2 2 3 3 4 3 4 2 2 1 0-22 2 10-22 2 10-22 2 10-22 2 10-22 2 10-22 2 10-22 2 10-22 2 11-22 3 4 2 2 4 3 4 2 4 2 4 1 1 1 1 2 4 3 4 2 4 1 1 1 1 2 4 3 4 2 4 1 1 1 1 2 4 1 1 1 1 2 4 1 1 1 1 2 4 1 1 1 1 1 1 2 4 1 1 1 1 1 1 1 1 1 1 1 1 1 1 1	4 , F 3 - 3 - 5 - 6 - 7 - 1	UM by RV N pt figa fi 4 3 0 3 3 1 4 3 0 2 0 2 0 2 2 0 2 0	Aiar rebb tfta 3 0 4 2 0 0 13 d Half d Half	Dunds of de 2 4 1 5 4 1 1 5 4 1 1 4 0 0 3 2 1 2 2 4 1 1 1 3 2 4 1 1 1 3 2 2 1 2 2 3-11 1 3 3 3 2 4 1 1 1 5 6-96 of de 1 1 2 4 0 0 0 3 3 2 1 2 2 4 1 5 1 5 1 5 1 5 1 5 1 5 1 5 1 5	9 tot 6 5 9 41 4 27 3 5 5 1 1 2 29 3 52 2 5 1 1 2 29 3 5 2 3 5 1 1 1 2 29 3 3 5 1 1 1 1 1 2 1 1 1 1 1 1 1 1	pf tp 4 14 2 4 1 1 2 3 2 3 2 7 2 7 2 7 2 7 1 559 19% 6 pf tp 1 4 2 3 3 1 2 3 1 7 2 3 1 7 2 3 4 1 0 0 1 11 0 4 13 64	er a 1 1 1 3 3 1 0 0 10 Ga Ga Ga a 0 0 6 1 2 0 0 0 9 Ga Ga Ga Ga Ca Ca Ca Ca Ca Ca Ca Ca Ca C	to b 3 13 00 2 00 1 00 1 00 1 00 1 00 1 00 1	s 0 1 1 2 1 0 1 0 39.3 22.7 76.9 s 0 2 2 2 0 0 0 1 0 5 s 46.0 31.3 s s s s s s s s	er min 32 28 34 28 27 17 18 16 200 % % % % % min 200 % % % % % % % % % % % % %
nin 22 322 21 324 13 125 6 200 % % % 0 10+ 00+ 18 0+ 0+ 0% %	No. 15/ 02-11-1 Miami 15-8 ## Player 35 Kenny Kc 42 Reggie Jr 00 Shane La 10 Durand 3 03 Malcolm 43 Trey McK 05 DeQuan 15 Rion Brov TEAM Totals TOTAL FG% 3-Pt. FG% F Throw % FSU 17-7 (8 ## Player 01 Gibson, 7 05 James, B 03 Loucks, L 44 Dulkys, L 21 Snaer, M 10 White, 0 12 Peterson 30 Miller, 1a 50 Kreft, Jon TEAM Totals TOTAL FG% 3-Pt. FG% F Throw % Officials: Rov Technical foi Attendance:	-MD by 3 (17 FS 12 4(6-4 ACC adji f (6-4 ACC (6-4 ACC (7-6 ACC (7-6 ACC (7-6 ACC (7-7	U 6 : tot fig1 5 2 4 5 2 2 5 5 1 4 5 2 2 2 5 5 1 4 5 2 2 2 2 5 5 1 4 5 2 2 4 5 2 4	4 , F 3 , 6 3 , 6 3 , 7 4 , 7 4 , 7 5 4 , 7 5 7 7 7 7 7 7 7 7	UM by RV N pt figa fi 4 3 3 3 3 3 3 3 3 3 3 3 3 3 3 2 0 2 2 0 0 2 2 0 2 2 0 0 2 2 0 2 2 0 2 3 3 3 3 3 6 - - - - - - - - - - - - -	Viar rebo t fa 3 0 4 2 0 0 1 0 4 1 0 4 1 0 4 1 0 4 1 0 2 0 0 1 1 0 1 1 1 1 1 1 1 1 1 1 1 1 1	ni 5 bunds of de 1 5 4 1 5 4 1 4 0 0 3 2 1 1 4 0 3 2 2 1 1 4 0 3 3 2 1 1 1 3 22 bunds of de 3 3 2 0 1 2 -2 -12-23 0 1 0 0 2 4 -1 1 -3-11 -3-11 0 0 0 2 -2 -2 -9 6 bunds of de 0 1 0 2 -9 6 bunds 0 1 2 -9 6 bunds 0 1 2 -9 6 bunds 0 1 2 -9 20 0 1 2 -9 20 -12-22	9 1 1 1 1 1 1 1 1	pf tp 4 1 2 4 1 5 1 12 2 2 3 2 7 15 59 19/2 2 5 15 59 16 6 pf tp 1 4 2 2 3 12 2 3 12 2 3 12 2 2 3 12 2 2 3 12 2 2 3 12 2 2 3 12 2 2 3 12 2 2 3 12 2 2 3 6 0 1 1 1 0 4 13 64 19% 13 64 19% 13 64 19% 16 16 16 16 16 16 16 16 16 16 16 16 16 16 16 16 16 16	a 1 1 1 3 3 1 0 0 10 Gaa Ga Ga Ga Ga Ga Ga Ga Ga Ga Ga Ga Ga	to b 3 13 00 2 00 1 00 1 00 1 00 1 00 1 00 1	s 0 1 1 2 1 0 1 0 39.3 22.7 76.9 s 0 2 2 2 0 0 0 1 0 5 s 46.0 31.3 s s s s s s s s	er min 32 28 34 28 27 17 18 16 200 % % % % % min 29 31 200 % % % % % % % % % % % % %

GAME 26 | at Maryland - Page 20

No. 8/7 UNC 73, Miami 64 Game 24 02-15-12 BankUnited Center	Miami - Wake ForestGame 2502-18-12BankUnited Center	
UNC 22-4 (9-2 ACC) tot 3-pt rebounds ## Player fg fga fg fga ft fta of de tot pf tp a to b s min 31 Henson, John f 6 14 0 2 2 4 7 11 0 14 2 13 36 40 Barnes, Harrison f 9 19 37 2 2 2 0	Wake Forest 12-15,3-10 tot 3-pt rebounds 25 Mescheniakov,Nikitaf 2 4 0 2 2 4 0 2 0 0 2 2 4 0 2 0 0 2 2 4 0 2 0 0 2 2 4 0 2 0 0 2 0 0 2 0 0 2 0 0 2 2 1 1 1 1 1 1 1 1 1 1 1 1 2 1 1 1 1 2 1 1 1 1 2 1 1 1 1 2 1	


2011-12 Photo Roster



25 Garrius Adams Jr. | G | 6-6 | 193 Apex, N.C. Middle Creek




3 Malcolm Grant Sr. | G | 6-1 | 188 Brooklyn, N.Y. Robeson/Winchendon/Villanova



0 Shane Larkin Fr. | G | 5-11 | 160 Orlando, Fla. Dr. Phillips (Fla.)



Jim Larranaga



10 Raphael Akpejiori So. | F | 6-10 | 230 Lagos, Nigeria Sunrise Christian Academy (Kan.)



12 Justin Heller So. | G | 6-2 | 185 Boca Raton, Fla. West Boca Raton Community



4 Trey McKinney Jones R-Jr. |G|6-5 | 216 Milwaukee, Wis. South Milwaukee/UMKC



Eric Konkol



15 Rion Brown So. | G | 6-6 | 194 Hinesville, Ga. Liberty County



42 Reggie Johnson Jr. | C | 6-10 | 284 Winston-Salem, N.C. Winston-Salem Prep




11 Ryan Quigtar Sr. |G | 5-11 | 180 Skyway, Wash. Renton




Michael Huger



2 Bishop Daniels Fr. | G | 6-3 | 175 Raleigh, N.C. Word of God Christian Academy



5 DeQuan Jones Sr. | G/F | 6-8 | 221 Stone Mountain, Ga. Wheeler



1 Durand Scott Jr. | G | 6-5 | 202 The Bronx, N.Y. Rice High



Chris Caputo



45 Julian Gamble Sr. | F/C | 6-10 | 265 Durham, N.C. Southern Durham



35 Kenny Kadji Jr. | F/C | 6-11 | 251 Douala, Cameroon Pendleton/IMG/Florida



21 Erik Swoope So. |F|6-6|230 Lake Elsinore, Calif. Harvard-Westlake



Mike Summey



GARRIUS ADAMS



5 10 0

13

6 9

10

9

4

6 0

14

12 2 2

12

11 11 8

89

16

4 12

10 0 5 3

8

4

2 3 4

3 2

04 ō

41035282323946456841

0

6

5 0 0

3

2 0

2 2

2

2

2010-11 Opposition P Jacksonville 3

at Memphis N.C. Central

at Rutgers McNeese St.

West Virginia

Oral Roberts

Pepperdine at Duke

at Clemson

BC Florida St.

at NC State

at Virginia Tech

Georgia Tech Virginia at Wake Forest

Duke

at BC

at UNCG

Clemson

Virginia UNC

Missouri St.

at Alabama

FAU

at Florida St. Maryland

at Géorgia Tech

at FGCU Ole Miss

Stetson UCF

Rice

Akron

Junior | Guard | 6-6 | 193

Apex, N.C. | Middle Creek

As a Junior (2011-12): Season-high 15 points at West Virginia, including 4-of-6 from long distance ... Team-high 14 points against UNF ... Hit a trio of threes in win against Rutgers ... Grabbed a team-high eight rebounds vs. Tennessee Tech in the season opener.

As a Sophomore (2010-11): Played in all 36 games, with 24 starts including a stretch of 15 straight during ACC play (1/15-3/6)... Averaged 7.3 points, 3.7 rebounds, 1.8 assists and 1.0 steal in 28.2 minutes per game... Played at least 20 minutes in 33-of-36 games this season, with his 1,014 minutes on the hardwood ranking 17th in program history... Scored in double-figures 12 times, including seven times versus ACC opponents... Grabbed five-plus boards 11 times this season, including a season-high nine in the overtime win over Virginia (2/5)

As a Freshman (2009-10): Averaged 3.8 points and 2.1 rebounds per game, playing in 32 games as a true freshman -- tying Reggie Johnson for the second-most appearances among UM freshmen in 2009-10... Started seven-straight games in ACC play -- also second most among UM freshmen, posting 3.9 points and 1.7 boards per outing versus conference opponents... Knocked down a three-pointer in seven of his last 12 games... Scored in double figures twice, including season- and game-high 13 points at Wake Forest (2/2) on a season-best 4-of-8 shooting from the field -- including a season-best 3-for-5 from beyond the arc -- with three rebounds and a steal.

High School: Ranked among the top 20 shooting guards by ESPN and among top 30 by Scout... Averaged 21.8 points per game as a senior en route to setting a new Middle Creek High School scoring record in career points... In 2009, named to N.C. Basketball Coaches Association District 5 All-District First Team and NCPreps.com All-State Boys Basketball Team... Competed in the North Carolina/South Carolina All-Star Classic... As a junior, averaged 18.2 points and 7.8 rebounds per game en route to NCHSAA

4-A All-State honors... Coached by David Kushner... Averaged 20.1 points per game with his AAU team -- Garner Road, and was named to the all-tournament team at the Bob Gibbons Tournament of Champions in May 2008... Also recruited by Wake Forest, NC State, Virginia Tech and South Carolina.

Personal: First name is pronounced GARY-us ... Born Nov. 15, 1990 ... Son of Valerie and Gary Ad-

ams ... Brother to Devon, Ashley and Destiny ... A sports administration major with aspirations of becoming the general manager of an NBA team... Off the court, enjoys music.

2009-10 Opposition P NC Central Nova Service

Nova Southeastern10

UNC Wilmington

at Boston College SC State at Stetson FAU

NC A&T 1 Bethune-Cookman 6

at Pepperdine Wake Forest

at Virginia Tech

at Virginia Boston College

Virginia Tech at Wake Forest

at Maryland

at Florida St. Georgia Tech at Clemson

at North Carolina

Duke

Duke

Virginia NC State

Florida St.

Wake Forest

South Carolina FGCU

USC Upstate

Minnesota

Tulane

22 0

3

3

1 1 5 0

6 0

2

4 3 13

۵

0

0

٥

0

0

2

Ó

0

2 0

1

ò

3

ò

Õ

0

0

0

0

0

Ó 02 Ó

CAREER	R STA	TIS	TICS			Total			3-Point		F	ree Thr	ows		Rebo	ounds								Scoring
Season	GP	GS	Min.	Avg.	FG	FGA	Pct.	FG	FGA	Pct.	FT	FTA	Pct.	Off.	Def.	Tot.	Avg.	PF	FO	Ast.	T0	Blk	Stl	Pts. Avg.
2009-10	32	7	540	16.9	38	118	.322	26	89	.292	19	29	.655	19	47	66	2.1	20	0	19	25	б	23	121 3.8
2010-11	36	24	1014	28.2	88	227	.388	35	114	.307	51	75	.680	37	95	132	3.7	68	0	66	60	6	37	262 7.3
2011-12	11	6	229	20.8	20	50	.400	14	35	.400	9	16	.563	8	27	35	3.2	16	1	12	12	1	8	63 5.7
TOTAL	79	37	1783	22.6	146	395	.370	75	238	.315	79	120	.658	64	169	233	2.9	104	1	97	97	13	68	446 5.6

ADAMS 2011-	12			TOTA	L		3-PTS			FRI	ETHR	ows		REBOL	INDS									
Opponent	Date	GS	Min	FG	FGA	Pct	3FG	FGA	Pct	FT	FTA	Pct	0ff	Def	Tot	Avg	PF	FO	A	TO	Blk	Stl	Pts	Avg
TENNESSEE TECH	11-11-11	*	26	1	5	.200	0	2	.000	1	2	.500	2	6	8	8.0	5	1	0	1	0	1	3	3.0
RUTGERS	11-15-11	*	24	3	5	.600	3	5	.600	0	1	.000	1	2	3	5.5	1	0	2	3	1	0	9	6.0
UNF	11-19-11	*	29	4	8	.500	2	5	.400	4	4	1.000	3	2	5	5.3	0	0	2	1	0	1	14	8.7
FLORIDA GULF COAS	T 11-22-11	*	32	2	8	.250	2	7	.286	1	2	.500	0	4	4	5.0	1	0	1	2	0	2	7	8.3
at Ole Miss	11-25-11	*	30	1	5	.200	0	2	.000	2	4	.500	1	6	7	5.4	2	0	1	2	0	3	4	7.4
at Purdue	11-29-11	*	21	1	5	.200	0	2	.000	0	0	.000	0	1	1	4.7	3	0	1	0	0	0	2	6.5
UMASS	12-03-11		DNP -	- Lower	r extremi	ty injury																		
MEMPHIS	12-06-11		5	0	0	.000	0	0	.000	0	0	.000	0	0	0	4.0	0	0	0	1	0	0	0	5.6
at West Virginia	12-10-11		32	5	7	.714	4	6	.667	1	3	.333	1	2	3	3.9	1	0	2	0	0	1	15	6.8
<u>vs FAU</u>	12-17-11		DNP -	- Lower	r extremi	ty injury																		
at Charlotte	12-22-11		DNP -	- Lower	r extremi	ty injury																		
APPALACHIAN STATI	12-30-11		11	1	2	.500	1	2	.500	0	0	.000	0	1	1	3.6	3	0	1	0	0	0	3	6.3
UNCG	01-02-12		3	0	0	.000	0	0	.000	0	0	.000	0	1	1	3.3	0	0	1	2	0	0	0	5.7
Virginia	01-07-12		DNP -	- Lower	r extremi	ty injury																		
UNC	01-11-12		DNP -	Lowei	r extremi	ty injury																		
CLEMSON	01-18-12		DNP -	- Lower	r extremi	ty injury																		
NC State	01-22-12		Out u	ntil Feb	. 18 due	to knee s	urgery																	
WAKE FOREST	02-18-12		16	2	5	.400	2	4	.500	0	0	.000	0	2	2	3.2	0	0	1	0	0	0	6	5.7
Totals		6	229	20	50	.400	14	35	.400	9	16	.563	8	27	35	3.2	16	1	12	12	1	8	63	5.7

Adams Season / Career Highs Points

Points
Season: 15, at West Virginia 12/10/11
Career: 16, at UNGC 02/15/11
Rebounds
Season: 8, vs. Tennessee Tech 11/11/11
Career: 9, vs. Virginia 2/5/11
Assists
Season: 2 (3x), last at West Virginia 12/10/11
Career: 6, vs. McNeese State 11/24/10
Steals
Season: 3, at Ole Miss 11/25/11
Career: 3, (4x) last at Ole Miss 11/25/11
Blocked Shots
Season: 1, vs. Rutgers 11/15/11
Career: 2, (2x) last vs. Boston College 1/19/10
Field Goals
Season: 5, at West Virginia 12/10/11
Career: 6, at UNCG 2/15/11
Field Goal Attempts
Season: 8, (2x) last vs. FGCU 11/22/11
Career: 11, at UNCG 2/15/11
Free Throws
Season: 4, vs. UNF 11/19/11
Career: 7, vs. UCF 12/18/10
Free Throw Attempts
Season: 4 (2x) last at Ole Miss 11/25/11
Career: 12, vs. UCF 12/18/10
3-Point Field Goals
Season: 4, at West Virginia 12/10/11
Career: 4 (2x) last at West Virginia 12/10/11
3-Point Field Goal Attempts
Season: 7, vs. FGCU 11/22/11
Career: 7 (4x) last vs. FGCU 11/22/11
Foul Disqualifications
Season: 1, vs. Tennessee Tech 11/11/11
Career: 1, vs. Tennessee Tech 11/11/11
Minutes
Season: 32 (2x) last at West Virginia 12/10/11
Career: 40, vs. Virginia 2/5/11





Lagos, Nigeria | Sunrise Christian Academy (Kan.)

As a Sophomore (2011-12): Blocked four shots to go along with five points and five rebounds against UNF ... Scored seven points, pulled down three rebounds and blocked a pair of shots in season opener against Tennessee Tech.

As a Freshman (2010-11): Saw action in 20 games as a true freshman, averaging 1.6 points and 1.6 rebounds in 4.9 minutes per game ... Productive during his time on the hardwood, with his 12 blocks tying for third most on the squad... UM's second most active player on the glass, pulling down 18.5 percent of the rebounds when he's in the game - including 20.8 percent of the defensive boards... Hit both free throws at UNC Greensboro (2/15), converting five of his last six attempts from the charity stripe during the season... Registered at least one block in four-straight games - including a careerhigh four blocks in the win over McNeese State (11/24), for the second-most blocks in a game by a Cane in 2011.

High School: Kansas All-State Class 1-A Honorable Mention selection... Rated as the No. 64 power forward by ESPN... Helped his team finish with just two losses in 2009-10, with one of those to nationally-ranked power Providence School (Fla.) who won the 2-A FHSAA state title... Poured in a game-high 23 points (including three dunks) and 12 rebounds in a win over Liberal... Added another

double-double with 14 points and 10 rebounds against Dodge City... Named to the Fantasy of Lights All-Tournament Team after helping his team to a championship game win over Mansfield Timberview... Sat out the 2008-09 season with an injury... Named to the Hawk Challenge All-Tournament Team following back-to-back double-digit scoring performances in the state of Florida... Played AAU basketball for Baltimore Elite... Played in the international game during the 2008 Jordan Brand Basketball Classic in New York City... Coached by Kyle Lindsted at Sunrise Christian.

Personal: Full name is Ethasor Raphael Akpejiori ... Goes by Raphael ... First name is pronounced A-tha-saur ... Last name is pronounced AHK-peh-jour-ee ... Born Oct. 10, 1990 ... A standout in the classroom as well as on the court, majoring in mechanical engineering... Also recruited by Texas A&M, Colorado, USF and UCF.

cirgineering.		uncu by	Tenus	nam, c	bioiddoj	051 01	iu o ci.											'	Career:	22, vs. l	JNF 11,	/19/11		
CAREER STA Season GP 2010-11 20 2011-12 17 TOTAL 37	ISTICS GS Min. 0 98 2 125 2 223	Avg. 4.9 7.4 6.0	FG 5 12 17	Total FGA 10 22 32	Pct. .500 .545 .531	FG 0 0	B-Point FGA 0 0 0	Pct. .000 .000 .000	FT 21 10 31	F 3	7.588	5 }	Off. 13 17 30	Rebo Def. 18 8 26	ounds Tot. 31 25 56	Avg. 1.6 1.5 1.5	PF 16 25 41	FO 0 0	Ast. 0 2 2	TO 5 6 11	Bik 12 9 21	Stl 2 2 4		ring Avg. 1.6 2.0 1.8
AKPEJIORI 20)11-12		TO	TAL		3-PT	s		FRE	ETHR	ows		REBO	OUNDS										
Opponent	Date	GS Mi	n FG	i FGA	Pct	3FG	FGA	Pct	FT	FTA	Pct	0ff	Def	Tot	Avg	PF	FO	A	TO	Blk	St		Pts	Avg
TENNESSEE TECH	11-11-11	12	3	3	1.000	0	0	.000	1	1	1.000	3	0	3	3.0	1	0	0	0	2	1		7	7.0
RUTGERS	11-15-11	7	1	2	.500	0	0	.000	1	2	.500	0	1	1	2.0	3	0	1	0	0	0		3	5.0
UNF	11-19-11	22	2	4	.500	0	0	.000	1	2	.500	3	1	4	2.7	3	0	0	0	4	0		5	5.0
FLORIDA GULF COA	ST11-22-11	6	0	0	.000	0	0	.000	0	0	.000	0	0	0	2.0	1	0	0	0	1	0		0	3.8
at Ole Miss	11-25-11	2	0	1	.000	0	0	.000	0	0	.000	1	0	1	1.8	0	0	0	0	0	0		0	3.0
at Purdue	11-29-11	14	0	2	.000	0	0	.000	2	2	1.000	5	2	7	2.7	3	0	1	3	0	1		2	2.8
UMASS	12-03-11	* 15	2	2	1.000	0	0	.000	2	3	.667	2	1	3	2.7	4	0	0	0	1	0		6	3.3
MEMPHIS	12-06-11	* 13	0	1	.000	0	0	.000	2	4	.500	1	1	2	2.6	2	0	0	3	1	0		2	3.1
at West Virginia	12-10-11	16	1	3	.333	0	0	.000	1	2	.500	1	1	2	2.6	3	0	0	0	0	0		3	3.1
vs FAU	12-17-11	DN	IP																					
at Charlotte	12-22-11	1	0	0	.000	0	0	.000	0	0	.000	0	0	0	2.3	0	0	0	0	0	0		0	2.8
APPALACHIAN STAT	E 12-30-11	2	0	1	.000	0	0	.000	0	0	.000	0	0	0	2.1	0	0	0	0	0	0		0	2.5
UNCG	01-02-12	DN	P																					
<u>at Virginia</u>	01-07-12	DN	IP																					
at North Carolina	01-10-12	2	1	1	1.000	0	0	.000	0	0	.000	0	1	1	2.0	1	0	0	0	0	0		2	2.5
<u>CLEMSON</u>	01-18-12	DN	P																					
<u>at Georgia Tech</u>	01-24-12	DN	P																					
at Boston College	01-29-12	1	0	0	.000	0	0	.000	0	0	.000	0	0	0	1.8	0	0	0	0	0	0		0	2.3

.000

.000

.000

.000

.588

0

0

10 17

0

0

0 0

0 0

0 0 0

0

0

17 8 1.8

1.7

1.6

1.5

25 1.5 5

0 0 0 0

0 0 0 0

0 0 0 0 0 0

25 0 0 0 0

Assists 2010-11 Opposition P Steals acksonville at Memphis 0 N.C. Central 8 5 0 at Rutgers Õ McNeese St. 4 Ō 0 West Virginia 0 0 **Field Goals** ŏ 0 0 **Oral Roberts** 4 0 ŏ Pepperdine at Duke 0 3 0 0 at Clemson 0 **Free Throws** Ō Florida St. 0 at Virginia Tech at UNCG Maryland 0 0 0 0 2 0 0 Õ at Alabama 0 Ō

at FGCU

Stetson

UCF

Rice

UNC

Akpejiori Season / Career Highs Points

Season: 7, vs. Tennessee Tech 11/11/11 Career: 8, vs. NC Central 11/19/10 Rebounds Season: 7, at Purdue 11/29/11 Career: 7, at Purdue 11/29/11 Season: 1 (2x), last at Purdue 11/29/11 Career: 1 (2x), last at Purdue 11/29/11 Season: 1 (2x), last at Purdue 11/29/11 Career: 1, 3x, last at Purdue 11/29/11 Blocked Shots Season: 4 vs. UNF 11/19/11 Career: 4 (2x), last vs. UNF 11/19/11 Season: 3, vs. Tennessee Tech 11/11/11 Career: 3(2x) last vs. Tennessee Tech 11/11/11 **Field Goal Attempts** Season: 4, UNF 11/19/11 Career: 4, UNF 11/19/11 Season: 2 (3x), last vs. Memphis 12/06/11 Career: 4, at Rutgers 11/21/10 Free Throw Attempts Season: 4, vs. Memphis 12/06/11 Career: 4 (4x), last vs. Memphis 12/06/11 3-Point Field Goals Season: Career: **3-Point Field Goal Attempts** Season: Career: **Foul Disqualifications** Season: Career: Minutes Season: 22, vs. UNF 11/19/11

2.4

2.3

2.1

2.0

2.0

0

0

0 0

0

9

6

4

0

0

0

34

0 0

0 0

10

DNP

DNP

0 0 0

2

0

125 12 1.000

.000 0 0

.000 0 0

.000

545

22

0 0

0 0

0

0

.000 0

.000 0

.000 0 0

.000

.000

MARYLAND

VIRGINIA TECH

at Florida State

WAKE FOREST

Totals

NORTH CAROLINA

<u>at Duke</u>

02-01-12


02-05-12

02-09-12

02-11-12

02-15-12

02-18-12



Sophomore | Guard | 6-6 | 194



Hinesville, Ga. | Liberty County

As a Sophomore (2011-12): Productive night at Charlotte with 11 points in 17 minutes ... Notched a season-high 15 points vs. FAU, hitting 4-of-5 from long range ... Did not play against UNF due to illness ... Scored seven points and pulled down three rebounds in the season opener against Tennessee Tech.

As a Freshman (2010-11): Played in all 36 games, starting all five contests in the postseason - two in ACC Tournament play and three in the NIT... Averaged 4.4 points and 2.0 rebounds in 16.9 minutes per game... Saw 15-plus minutes on the hardwood in each of the final 18 games, including a personal ACC-high 30 minutes in a breakout game versus Maryland (3/2)... Versus the Terps, registered career highs in points (19), field goals made (6), three-pointers made (6) and assists (3)... Finished 6-of-7 from long range, becoming the third Cane to convert six threes in a single game this season (Adrian Thomas and Malcolm Grant each did it twice)... His six three-pointers are the most by a Miami freshman in a decade -- since Darius Rice went 7-for-15 from downtown versus Virginia Tech on Jan. 10, 2001... Also had a big game versus Virginia (2/5) - with the Canes trailing five points with 30 seconds remaining in regulation, sank a deep three-pointer from the U logo, and then with Miami down by three, converted all three free throws with just 13 seconds on the clock to send the game into overtime... Finished with eight points -- with those five in the final 30 seconds of regulation, three rebounds and a block in 24 minutes.

High School: Selected the Class 3-A South Player of the Year by the Georgia Athletic Coaches Association... Listed as a four-star recruit by Rivals and Scout.com... Rated as the No. 15 shooting guard by Scout, No. 47 shooting guard by ESPN and No. 61 nationally by Rivals... Selected as a GHSA State Senior All-Star... As a senior, averaged 22.8 points per game, while shooting 55 percent from the field and 38 percent from beyond the arc... Set school records with a single-game high of 42 points and the single-season record of 660 points... Selected as the WTOC-TV Player of the Week (1/11/10) after that career-high 42-point performance in a win over Burke County... Helped lead his team to the second round of the Georgia 3-A High School State Playoffs... Scored a game-high 28 points (including 10 in the fourth quarter) in a win over West Laurens... Dropped in 28 points for Liberty County in a win over Metter and added 26 points against Bradwell as part of the Gentlemen's Classic Tournament in Statesboro, Ga... Finished with 25 points in Liberty County's win over Thomson... Teammate of Tennessee signee Jordan McRae... Coached by Willie Graham... Played AAU basketball for the Worldwide Renegades.

2010-11 Opposition P Jacksonville 3 at Memphis N.C. Central at Rutgers McNeese St. at FGCU Ole Miss West Virginia 0 Stetson UCF 0 0 Oral Roberts Rice 0 1 Akron 0 Pepperdine at Duke ó Ó at Clemson 0 0 Florida St. 0 at NC State UNC Ò at Virginia Tech 3 8 3 2 3 Georgia Tech Virginia at Wake Forest Duke at UNCG Clemson 2 1 7 3 3 at BC at Florida St. Maryland 19 at Géorgia Tech Virginia UNC 3 3 9 5 FAU 6 7 1 Missouri St. 3

5

2

at Alabama

Brown Season / Career Highs


5	Points
	Season: 15 (2x) last vs. App State 12/30/11
	Career: 19, vs. Maryland 3/2/11
	Rebounds
	Season: 6, last vs. Wake Forest, 2/18/12
	Career: 8, vs. Georgia Tech 2/3/11
	Assists
	Season: 3 (2x), last vs. Wake Forest, 2/18/12
	Career: 3 (4x), last vs. Wake Forest, 2/18/12
A	Steals
1	Season: 2 (2x) last , at BC, 1/29/12
0	Career: 3, vs. NC Central 11/19/10
2	Blocked Shots
ŏ	Season: 1, vs. UMass 12/3/11
1	Career: 1, (4x) last vs. UMass 12/3/11
1	Field Goals
1	Season: 5 (2x), last vs. Wake Forest, 2/18/12
0	Career: 6, vs. Maryland 3/2/11
0	Field Goal Attempts
0	Season: 9 (2x), last vs. Wake Forest, 2/18/12
0	Career: 10, at Florida State 2/26/11
0	Free Throws
0	Season: 5, vs. Appalachian State 12/30/11
1	Career: 5 (2x) last vs. App State 12/30/11
1	Free Throw Attempts
0	Season: 6, vs. Appalachian State 12/30/11
0	Career: 6 (2x) last vs. App State 12/30/11
1 0	3-Point Field Goals
2	Season: 4, vs. FAU 12/17/11
0	Career: 6, vs. Maryland 3/2/11
0	3-Point Field Goal Attempts
0	Season: 6, vs. NC State 1/22/12
1	Career: 7, vs. Maryland 3/2/11
3 3	Foul Disqualifications
3	Season: -
0	Career: -
0	Minutes
2	Season: 28, vs. UNC 2/16/12
1	Career: 31, vs. NC Central 11/19/10

Personal: First name is pronounced Ryan ... Born Sept. 3, 1991 ... Son of Lisa Brown and Tico Brown,

who played basketball at Georgia Tech, in the Continental Basketball Association and overseas. When he retired, Tico was the CBA's all-time leading scorer (8,538 points) and was voted to the All-Time CBA Team ... Brother to Tico Brown II ... Majoring in sports administration... Also recruited by Georgia, Alabama and Virginia.

CAREER	R STA	TIS	FICS			Total			3-Point		F	ree Thr	ows		Rebo	ounds								Scol	ring
Season	GP	GS	Min.	Avg.	FG	FGA	Pct.	FG	FGA	Pct.	FT	FTA	Pct.	Off.	Def.	Tot.	Avg.	PF	FO	Ast.	T0	Blk	Stl	Pts.	Avg.
2010-11	36	5	607	16.9	51	141	.362	32	90	.356	23	33	.697	13	59	72	2.0	54	0	22	33	3	10	157	4.4
2011-12	23	0	417	18.1	43	104	.413	24	62	.387	23	32	.719	18	37	55	2.4	30	0	13	18	1	9	133	5.8
TOTAL	59	5	1024	17.4	94	245	.384	56	152	.368	46	65	.708	31	96	127	2.2	84	0	35	51	4	19	290	4.9

	17																							
BROWN 2011		~~		TOTA		D-4	3-PTS		D-4		ETHR			REBOU		A				то	DII.	64	D4-	A
Opponent	Date	GS	Min	FG	FGA	Pct	3FG	FGA	Pct	<u>FT</u>	FTA	Pct	0ff	Def	Tot	Avg	PF	FO	<u>A</u>	<u></u>	Blk	Stl	<u>Pts</u>	Avg
TENNESSEE TECH	11-11-11		17	1	6	.167	1	4	.250	4	4	1.000	1	2	3	3.0	2	0	1	2	0	0	/	7.0
<u>RUTGERS</u> UNF	11-15-11		<u>8</u> DNP -	0	4	.000	0	2	.000	0	0	.000	2	2	4	3.5		0			0	0	0	3.5
FLORIDA GULF COAS	<u>11-19-11</u>			Illness																				
			<u>DNP -</u>	<u>Illness</u>	1	000	0	1	000	^	•	000	0	0	0		•	0	•	1	•	1	•	2.2
at Ole Miss	11-25-11			0	1	.000	0	2	.000	0	0	.000	0	0	0	2.3	0	0	0	1	0	1	0	2.3
at Purdue	11-29-11		24	1	4	.250	0	3	.000		2	.500	1	3	4	2.8	0	0	0	0	0	0	3	2.5
UMASS	12-03-11		19	2	6	.333	1	2	.500			1.000		1	2	2.6	0	0	0	3		0		3.4
MEMPHIS	12-06-11		19	1	4	.250	1	2	.500	3	4	.750	0			2.3	0	0	0	0	0	0	6	3.8
at West Virginia	12-10-11		2	0	0	.000	0	0	.000	0	0	.000	0	0	0	2.0	0	0	0	0	0	0	0	3.3
vs FAU	12-17-11		27	5		.714	4	5	.800		2	.500	0	0	0	1.8	2	0	0	<u> </u>	0	0	15	4.8
at Charlotte	12-22-11		17	3	5	.600	3	5	.600		2	1.000	0	2	2	1.8	3	0	0	2	0	0		5.4
APPALACHIAN STAT			27	4	5	.800		3	.667		6	.833	0	3	3	1.9	1	0	0	0	0	2	15	6.4
UNCG	01-02-12		27	2	5	.400	2	3	.667	0	0	.000	1	1	2	1.9	1	0	1	2	0	1	6	6.4
<u>at Virginia</u>	01-07-12		12	1	3	.333	1	2	.500	1	2	.500	0	1	1	1.8	0	0	0	0	0	0	4	6.2
at North Carolina	01-10-12		15	1	1	1.000	1	1	1.000	0	0	.000	0	2	2	1.8	2	0	0	1	0	0	3	5.9
CLEMSON	01-18-12		24	2	5	.400	1	3	.333	0	0	.000	1	1	2	1.9	1	0	0	2	0	0	5	5.9
NC STATE	01-22-12		23	4	9	.444	1	6	.167	1	2	.500	1	3	4	2.0	1	0	0	0	0	0	10	6.1
<u>at Georgia Tech</u>	01-24-12		15	0	3	.000	0	2	.000	0	0	.000	1	0	1	1.9	3	0	1	0	0	0	0	5.8
MARYLÂND	02-01-12		20	1	4	.250	1	3	.333	2	2	1.000	1	2	3	2.1	1	0	1	1	0	0	5	5.5
<u>at Duke</u>	02-05-12		16	2	4	.500	1	2	.500	0	0	.000	1	0	1	2.0	2	0	1	0	0	1	5	5.5
VIRGINIA TECH	02-09-12		18	3	3	1.000	1	1	1.000	1	2	.500	2	1	3	2.1	0	0	0	1	0	1	8	5.6
<u>at Florida State</u>	02-11-12		16	2	5	.400	1	2	.500	0	0	.000	1	2	3	2.1	2	0	0	1	0	0	5	5.6
NORTH CAROLINA	02-15-12		28	2	7	.286	1	5	.200	0	2	.000	1	4	5	2.2	4	0	1	0	0	0	5	5.5
WAKE FOREST	02-18-12		26	5	9	.556	1	4	.250	0	0	.000	2	4	6	2.4	2	0	3	0	0	1	11	5.8
Totals		0	417	43	104	.413	24	62	.387	23	32	.719	18	37	55	2.4	30	0	13	18	1	9	133	5.8



BISHOP DANIELS Freshman | Guard | 6-3 | 175



Raleigh, N.C. | Word of God Christian Academy

As a Freshman (2011-12): Will redshirt after missing most of the fall semester with a foot injury.

High School: A speedy combo guard, known for his high-flying dunks... Has shown improved range after working on his three-point shot... Rated the No. 4 dunker in the 2011 class by Rivals... Also ranked among the nation's top shooting guards - at No. 29 by Scout and No. 46 by ESPN... As a senior, averaged 18 points, 5 rebounds and 4 assists per game en route to a state semifinals appearance and a 23-3 record... Averaged 13 points, 5 assists and 4 rebounds per game as a junior... Played for the same high school as John Wall, the No. 1 draft pick in 2010 by the Washington Wizards.... Played AAU ball for the CP3 All-Stars... Reconfirmed his commitment to the University of Miami after meeting with Coaches Larranaga and Huger.... Also recruited by Purdue, Tennessee, NC State, Rutgers, Colorado, DePaul and Charlotte.

Personal: Born Nov. 2, 19992 ... Given name is DeLante Bishop Daniels ... Son of Bonnie and Eugene Daniels ... The fourth North Carolina native on the roster, joining Reggie Johnson, Garrius Adams and Julian Gamble.



JULIAN GAMBLE



Senior | Forward/Center | 6-10 | 265

Durham, N.C. | Southern Durham

As a Senior (2011-12): Will sit after injuring his left ACL in the s

As a Junior (2010-11): Played in all 36 games this season, with 13 starts - including six in ACC play Averaged 4.0 points, 3.4 rebounds and 0.8 blocks per game, converting 59.8 percent of his field goals Scored in 33-of-36 games, averaging 7.0 points and 4.8 rebounds over the last six outings, converting 73.9 percent of his field goals In three NIT games, averaged 7.3 points and 5.7 rebounds while shooting 88.9 percent from the field (8-9).	Southern Miss Connecticut San Diego Stetson at Kentucky FlU Robert Morris Clemson at St. John's UNF NC Central FAU UNF NC Central FAU Maryland at North Carolina at Maryland North Carolina at Forida Stat at Virginia NC State
	INC State

GAMBLE CAREER STATISTICS

GS

179

440

546

24

33

36

93 24 1165 Ava

7.5

13.3

15.2

12.5

Season

2008-09

2009-10 2010-11

TOTAL

										_									_
t out this year	2008	8-09			2009	-10			201	0-11		11	Gambl	le Sea	son /	' Care	er Hi	ahs	
summer.	Opposition	ΡI	R A	Орро	sition	P	<u>R A</u>	Oppos	ition	P	<u>R</u> A		Points					J	•
	Florida Southern		6 0	NC Cer			3 1	Jackson		10	5 0	Ш.,	Career:	13. (2x) last vs	. Virain	ia 2/23	/10	
	Southern Miss Connecticut		00 10	Tulane	Southeaster		4 0 1 0	at Men N.C. Ce	nphis	4 2	3 0 4 1		Reboun		,				
yed in all 36	San Diego		5 3		: /ilmington			at Ruto		0	1 0		Career:) vs. Wa	ike Fore	st 3/11	/10	
arts - includ-	Stetson	1	2 0		Carolina		õ õ	McNee		2	5 Õ		Assists	137 (21	, 15.110		.50 57 11	/ 10	•
	at Kentucky		3 1	FGCU			1 0	at FGCI		2	0 0		Career:	4 vs 11	SC IInst	tate 11	/28/09		
4.0 points, 3.4	FIU Debent Mensie		3 1	USC U	pstate		5 4	Ole Mis		4	4 1		Steals	7, 13. 0	50 0 0 50		20/07		•
ame, convert-	Robert Morris Clemson		0030	Minne	sota ton College		1 0 0 0	West V Stetsor		2	3 0 7 1		Career:	2 (7v)	lact at (lomco	n 1/0/1	1	
als Scored in	at St. John's		3 1	SC Sta			4 3	UCF	1	4	1 0		Blocked				1 1/0/1	1	·
	UNF	13 1	3 1	at Stet		4	2 0	Oral Ro	berts	2	o ŏ		Gareer:		orth Cou	olina 2	/2/10		
points and 4.8	NC Central		7 0	FAU	_		1 0	Rice		4	31		Field Go		Ji tii Cai		/2/10		
gs, converting	FAU Maryland		00	NC A&	rT ne-Cookma		4 3 0 1	Akron		3	3 0					<u>ו / ר ר / ר</u>	`		
In three NIT	at North Carolina				perdine		0 1 3 0	Pepper at Duke		2 7	0 0 3 0		Career:			2/23/10)		-
	at NC State		3 0		Forest		2 0	at Clem		2	0 1		Field Go				2 /2 /4 0		
l 5.7 rebounds	at Maryland		ŌŌ		inia Tech	0	0 0	BC		4	7 0		Career:		North Ca	arolina	3/2/10		
rom the field	North Carolina		50	at Virg			0 0	Florida		2	4 0		Free Th						
ioni ne netu	at Florida State		2 1 1 0	Bostor at Mar	n College		1 0 1 0	at NC S	tate	4 0	6 2		Career:						
	at Virginia NC State		2 0		ia Tech		0 0	UNC at Virgi	nia Tech	0 4	2 0 5 0		Free Th						
	Virginia Tech		ōŏ		ke Forest		3 0	Georgi		5	6 0		Career:			/31/08			
	at Providence	2	1 0	at Flor		9	3 1	Virginia	a	õ	ĭ ŏ	11 -	3-Point	Field G	ioals				
	at Florida	0	1 0	Georg			7 2		e Forest	4	7 1		Career:						_
				at Cler Duke	mson		5 1 1 1	Duke at UNC	~	4	2 2	11 -	3-Point	Field G	ioal At	tempt	s		
				Virain	ia		12 3	Clemso		8	5 2 4 0		Career:	2, at No	orth Car	rolina 3	/2/10		_
				NC Sta			4 0	at BC		2	3 0		Foul Dis	qualifi	cation	s			
				at Nor	th Carolina		7 2	at Flori	da St.	ī	Õ Õ	11	Career:	5x, last	at Wak	e Fores	t 2/9/1	1	
				Florida			1 0	Maryla		2	1 1		Minutes	;					
				Wake			13 1		rgia Tech	7	4 2	Ш.,	Career:	28 vs. V	Vake Fo	rest 3/	11/10		
				Duke	ia Tech		5 1 2 0	Virginia UNC	a	11 2	50 31	н.							
				Dukc		т	2 0	FAU		8	8 2	н.							
								Missou		7	3 Ō	н.							
								at Alab	ama	7	60	Ш.							
S Total		Point			ree Throv			Dob	ounds					_	_	_	5.00	ring	
		FGA	Pct.	FT		vs Pct.	Off.	Def.		Avg.	PF	FO	Ast.	то	Blk	Stl		ring Avq.	
)	.000	17		.586	22	39	61	2.5	23	0	8	4	14	3	57	<u>2.4</u>	
		4	.250	24		.706	39	57	96	2.9	59	2	24	37	25	17		3.5	
	.598 0	1	.000	21		.429	41	83	124	3.4	92	3	18	33	30	14	143	4.0	
		5	.200	62		.554	102	179	281	3.0	174	5	50	74	69	34		3.4	

As a Sophomore (2009-10): Among five Hurricanes to play in all 33 games, including 11-straight starts to close the season... Averaged 6.6 points on 52.6 percent shooting from the field and 6.3 rebounds over his last seven starts... For the season, posted 3.5 points, 2.9 rebounds and 0.8 blocks per game, while converting 70.6 percent from the line... Posted multiple blocks in four games, including a career-high four at North Carolina (3/2)... Versus the Tar Heels, added eight points -- including his first career three-pointer to beat the halftime buzzer, seven boards, a career-high tying two steals and two assists in 26 minutes... Grabbed double-figure rebounds twice and five-plus boards seven times, including six times versus conference opponents... Honored with team's "Outstanding Student-Athlete Award" at the 2010 postseason banquet for his efforts on the court and in the classroom.

As a Redshirt Freshman (2008-09): Saw action in 24 games in his first campaign as a Hurricane, including 10 games versus ACC opponents... Among just six ACC freshmen to record a double-double during the season, posting a career-high 13 points and a career-high 13 rebounds in the win over North Florida (12/31), converting 3-of-5 field goals and a season-high 7-of-10 free throws... Also scored in double figures in the win at St. John's (12/27), finishing with 10 points on perfect 4-of-4 shooting from the field and 2-of-2 shooting from the line in 12 minutes... Grabbed five-or-more rebounds five times, including a four-point, five-board effort in 15 minutes versus then-No. 3/3 North Carolina (2/15).

High School: Three-year letterwinner at Southern Durham High School, the same high school as former UM teammate Anthony King... Averaged 18 points, 10 rebounds and five blocks per game as a senior... A two-time all-conference selection... Rated the No. 27 center in the class of 2007 by Scout.com and the No. 4 overall player in the state of North Carolina by Rivals.com... Coached by David Pyper.

Personal: Born Sept. 15, 1989 ... Son of Sarah Gamble ... Brother to Talonny, Javon, William and Raguel ... A sports administration major with a minor in business administration... Off the court, enjoys playing video games... Traveled to Africa during the summer of 2008 with Athletes in Action, getting the opportunity to play basketball with other collegians from across the country, as well as hold basketball clinics for local children... Big body... Great inside game-- team's best post passer... Strong basketball IQ and good skill level... Has shown tremendous growth through his redshirt season in 2007-08 up until the present... Nicknames include "Jules" and "JG".



MALCOLM GRANT Senior | Guard | 6-1 | 188



Points

Concone 22 at Olo Micc 11/25/11

Brooklyn, N.Y. | Paul Robeson High | Winchendon Academy (Mass.) | Villanova


<text>Carder Nucl. 2Carder Nucl. 2Carder

Grant Season / Career Highs

Season: 22, at Ole Miss 11/25/11
Career: 26, vs. West Virginia 12/4/10
Rebounds
Season: 6, vs. Maryland 2/1/12
Career: 7, at Memphis 11/15/10
Assists
Season: 6, vs. Wake Forest, 2/18/12
Career: 9, vs. McNeese State 11/24/10
Steals
Season: 2 (7x), last vs. Virginia Tech 2/9/12
Career: 4, vs. North Carolina 3/11/11
Blocked Shots
Season: -
Career: 1 (3x), last at Memphis 11/15/10
Field Goals
Season: 8, at Ole Miss 11/25/11
Career: 9, at NC State 1/23/11
Field Goal Attempts
Season: 18, at Ole Miss 11/25/11
Career: 18, at Ole Miss 11/25/11
Free Throws
Season: 7, vs. FGCU 11/22/11
Career: 13, vs. West Virginia 12/4/10
Free Throw Attempts
Season: 10, vs. FGCU 11/22/11
Career: 14, vs. West Virginia 12/4/10
3-Point Field Goals
Season: 6, at Ole Miss 11/25/11
Career: 6 (3x), last at Ole Miss 11/25/11
3-Point Field Goal Attempts
Season: 12(2x), last vs. Maryland 2/1/12
Career: 12(2x), last vs. Maryland 2/1/12
Foul Disqualifications
Season: -
Career: -
Minutes
Season: 42, vs. FAU 12/17/11
Career: 42, vs. FAU 12/17/11

s Scoring
. Avg. PF FO Ast. TO Blk Stl Pts. Avg.
1.9 43 0 117 66 2 20 318 9.6
1.8 49 0 115 92 1 31 532 14.8
2.4 29 0 48 42 0 19 266 11.6
2.0 121 0 280 200 3 70 1116 12.1

GRANT 2011-12		TOTAL		3-PTS			FRE	THRO	ws	F	EBOUN	DS									
Opponent Date GS		FG FG/		3FG	FGA	Pct	FT	FTA	Pct	Off	Def	Tot	Avg	PF	FO	Α	TO	Blk	Stl	Pts	Avg
TENNESSEETECH 11-11-11 *	36	4 11	.364	2	7	.286	4	5	.800	0	4	4	4.0	3	0	2	5	0	0	14	14.0
RUTGERS 11-15-11 *	27	5 14	.357	4	11	.364	5	6	.833	1	1	2	3.0	1	0	2	0	0	0	19	16.5
UNF 11-19-11 *	30	4 11	.364	3	6	.500	2	3	.667	0	3	3	3.0	0	0	2	0	0	1	13	15.3
FLORIDA GULF COAST 11-22-11 *	32	5 14	.357	4	11	.364	7	10	.700	0	4	4	3.3	1	0	0	0	0	2	21	16.8
at Ole Miss 11-25-11 *	41	8 18	.444	6	12	.500	0	0	.000	0	3	3	3.2	2	0	1	0	0	0	22	17.8
at Purdue 11-29-11 *	35	6 15	.400	2	6	.333	2	2	1.000	0	3	3	3.2	2	0	1	3	0	2	16	17.5
UMASS 12-03-11 *	34	5 14	.357	3	7	.429	2	4	.500	0	2	2	3.0	3	0	2	2	0	1	15	17.1
Memphis 12-06-11 *	29	29	.222	1	5	.200	0	0	.000	0	2	2	2.9	1	0	0	2	0	0	5	15.6
at West Virginia 12-10-11 *	37	7 14	.500	1	6	.167	2	2	1.000	0	2	2	2.8	1	0	2	1	0	1	17	15.8
vs FAU 12-17-11 *	42	2 5	.400	2	2	1.000	3	6	.500	0	3	3	2.8	2	0	5	5	0	2	9	15.1
at Charlotte 12-22-11		Death in the																			
APPALACHIAN STATE 12-30-11		Death in the																			
UNCG 01-02-12 *	19	39	.333	1	6	.167	1	2	.500	0	1	1	2.6	3	0	2	0	0	1	8	14.5
at Virginia 01-07-12 *	35	<u>3 12</u>	.250	2	8	.250	0	0	.000	1	4	5	2.8	3	0	1	2	0	0	8	1 <u>3.9</u> 13.2
at North Carolina 01-10-12 *	27	<u>28</u>	.250	0	5	.000	1	1	1.000	0	1	1	2.7	0	0	1	1	0	0	5	13.2
CLEMSON 01-18-12 *	34	5 12	.417	4	7	.571	2	2	1.000	0	3	3	2.7	0	0	4	2	0	2	16	13.4
NC_STATE01-22-12 *	21	0 7	.000	0	5	.000	5	6	.833	0	0	0	2.5	0	0	0	1	0	0	5	12.9 13.1
at Georgia Tech 01-24-12 *		<u>6 10</u>	.600	4	6	.667	0	0	.000	0	0	0	2.4	1	0	2	1	0	0	16	13.1
at Boston College 01-29-12 *	29	<u>5 12</u>	.417	2	8	.250	4	4	1.000	0	1	1	2.3	1	0	2	1	0	2	16	13.2
MARYLAND 02-01-12 *	39	<u>3 13</u>	.231	3	12	.250		6	.833	0	6	6	2.5	1	0	3	4	0	2	14	1 <u>3.3</u> 12.7
at Duke 02-05-12 *	30	1 9	.111	0	5	.000	0	0	.000	0	3	3	2.5	1	0	2	1	0	0	2	12./
VIRGINIATECH 02-09-12 *	28	<u>19</u>	.111	0	5	.000	2	2	1.000	0	2	2	2.5	0	0	4	2	0	2	4	12.3
at Florida State 02-11-12 *		<u>39</u>	.333	1	6	.167	2	2	1.000	0	0	0	2.4	1	0	3	2	0	1	9	12.1
NORTH CAROLINA 02-15-12 *	19	1 6	.167	1	6	.167	Ŭ	0	.000	0	3	3	2.4	2	0	Ţ	4	<u> 0</u>	<u> </u>	3	11.7
WAKE FOREST 02-18-12 *	27	3 11	.273	3	10	.300	0	0	.000	1	2	3	2.4	0	0	6	3	0	0	9	11.6
T / 1 22	700	04 353		- 10	1/2	202	40	()	770	-			2.4	20		10	42		10	200	11.0
Totals 23	708	<u>84 252</u>	.333	49	162	.302	49	63	.778	5	53	56	2.4	29	0	48	42	0	19	266	11.6



JUSTIN HELLER Sophomore | Guard | 6-2 | 185



Heller Season / Career Highs Points Career: Rebounds Career: 2, vs. Appalachian State 12/30/11 Assists Career: Steals Career: **Blocked Shots** Career: **Field Goals** Career: **Field Goal Attempts** Career: 1, vs. Wake Forest, 2/18/12 Free Throws Career: Free Throw Attempts Career: **3-Point Field Goals** Career: **3-Point Field Goal Attempts** Career **Foul Disqualifications** Career:

Career: 2, vs. Appalachian State 12/30/11

Minutes

Boca Raton, Fla. | West Boca Raton Community

As a Sophomore (2011-12): Saw first-career playing time at Charlotte.

As a Freshman (2010-11): Walked onto the team... Practiced, but did not see any game time.

High School: After transferring to West Boca, played one year of varsity basketball for the Bulls... Among top 30 three-point scorers in Palm Beach County in 2009-10... The Bulls were the only team to beat powerhouse Dwyer, the top-ranked high school in the county, with an 82-73 victory.

Personal: Born on Dec. 26, 1991 ... Son of Neal Heller and Liz Heller ... Brother to Anthony Anderson ... Majoring in business, with aspirations of becoming a CEO... Recruited by American and North Florida ... Nickname is J-Hell.

CAREER Season		GS Min		vq.	FG	Total FGA	Pct.	3 FG	-Point FGA	Pct.	FT	Free F	Throws TA Pc	•	Off.	Rebo Def.	unds Tot.	Ava.	PF	FO	Ast.	то	Bik	Stl	Scor Ptc	ing Avg.
2011-12		0 2	0.		0	1	.000	0	0	.000	0	0	.00		0	2	2	0.4	0	0	0	1	0	0	0	0.0
HELLER 2	011-	12			TOT	AL		3-PT	s		FR	E THR	ows		REBO	DUNDS	;									
Opponent		Date	GS	Min	FG	FGA	Pct	3FG	FGA	Pct	FT	FTA	Pct	0ff	Def	Tot	Avg	PF	FO	A	TO	Blk	S	tl	Pts	Avg
at Charlotte	2	12-22-1	1	0	0	0	.000	0	0	.000	0	0	.000	0	0	0	0.0	0	0	0	0	0	0		0	0.0
APPALACHIAN	VSTATE	12-30-1	1	2	0	0	.000	0	0	.000	0	0	.000	0	2	2	1.0	0	0	0	1	0	0		0	0.0
at Boston C	ollege	e 01-29-1	2	0	0	0	.000	0	0	.000	0	0	.000	0	0	0	0.7	0	0	0	0	0	0		0	0.0
VIRGINIA TE	ECH	02-09-1	2	0	0	0	.000	0	0	.000	0	0	.000	0	0	0	0.5	0	0	0	0	0	0		0	0.0
WAKE FORE	ST	02-18-1	2	0	0	1	.000	0	0	.000	0	0	.000	0	0	0	0.4	0	0	0	0	0	0		0	0.0
Totals			0	2	0	1	.000	0	0	.000	0	0	.000	0	2	2	0.4	0	0	0	1	0	0		0	0.0



Reggie Johnson Junior | Center | 6-10 | 284



6

9

7 20 11

6 9 10 10 2

16

25 16

27

15 17 12

4

8 12 6 4

14

9

14

Ó

Ō

Ó

0

ŏ

0 0

0

0 14 13

2

2

03

0

1

3

0

8 7 7

4 9 0

2010-11 Opposition P

cksonville

at Memphis

N.C. Central

at Rutgers McNeese St.

West Virginia

Oral Roberts

at FGCU

Ole Miss

Stetson UCF

Rice

Akron Pepperdine

at Duke

at Clemson

Florida St.

at NC State

at Virginia Tech

Georgia Tech

Virginia at Wake Forest Duke

at UNCG

Clemson

at Florida St.

at Géorgia Tech

Maryland

Virginia UNC

Missouri St.

at Alabama

FAU

Winston-Salem, N.C. | Winston-Salem Prep

2011 All-ACC Honorable Mention | 2010 ACC All-Tournament Second Team College Sports Madness ACC Men's Basketball Player of the Week - Dec. 19, 2011 ACC Player of the Week - Feb. 6, 2011

As a Junior (2011-12): In season debut against FAU, recorded 15 points, 9 rebounds, 5 assists, 5 blocked shots and 1 steal ... Sat out the first nine games of the season after injuring his knee in the summer of 2011.

As a Sophomore (2010-11): Earned All-ACC honorable mention accolades... Appeared in all 36 games, making 34 starts – tying for the third most in program history. Averaged nearly a double-double with 11.9 points, a team-high 9.6 rebounds and a team-best 1.3 blocks per game, while shooting 59.1 percent from the field - the third-highest percentage in a season in UM history (minimum 200 field goal attempts)... His 347 season boards are the most for a Cane since Rick Barry notched a school-record 475 in 1964-65 and rank sixth in UM history... Grabbed a team-high 21.7 percent of the available rebounds while on the court -- 26.8 percent of the defensive boards (12th in the nation) and 16.3 percent of the offensive boards (7th in the nation)... Among the ACC's leaders in several categories, ranking fourth in rebounding (28th in the nation), second in offensive rebounds (3.5 pg), fourth in defensive rebounds (6.1 pg) and 20th in scoring... Among the ACC's most improved players in both scoring and rebounding, with his scoring average increasing 5.5 points per game and his rebounding jumping 5.0 boards an output, with averaged 12.3 points and 12.0 rebounds, shooting 70.6 percent from the field (17-24) and 100 percent from the line (3-3) over three NIT games... Scored in double figures in 23 games, with four 20-point outings - including a career-high 25 points in the road win at his hometown Wake Forest (2/9)... Pulled down double-figure rebounds 16 times, with 15-plus boards three times - including a career-high 20 in the NIT opening-round win over FAU (3/16)... Those 20 boards are the most for an ACC player this season and most for a Cane since the return of Miami basketball in 1985-86... Added 14 points versus the Owls to register his 13th double -double of the season - the fourth-most in the ACC and tied with All-American Tim James for third-most by a Hurricane in a single season (since the return of the program in 1985-86).

As a Redshirt Freshman (2009-10): Appeared in 32-of-33 games -- tying Garrius Adams for the second-most games played by a freshman in 2009-10... Averaged 6.4 points and 4.6 rebounds per game, while converting 52.2 percent from the field and a team-best 78.5 percent from the foul line... Among ACC freshmen, tied for third in rebounds and ninth in scoring... Hit 23 of his last 27 free throws and 66 of his last 80, shooting 82.4 percent from the line versus conference opponents -- best among the ACC's big men, to rank ninth in the league... Scored in double figures in seven games, including in three of the season's last four, and grabbed 10-plus boards three times... Came on strong at the end of the season, averaging 13.7 points on 66.7 percent shooting from the floor (12-18) -- including 85.0 percent from the charity stripe (17-20) -- 8.0 boards and 1.7 blocks per game over three outings in the ACC Tournament en route to ACC All-Tournament Second Team honors... Turned in a season-high 22 points (tying former Hurricane Guillermo Diaz for most points in an ACC Tournament game) on a perfect 8-of-8 effort from the field, while

(3/11)... This performance established a new ACC Tournament freshman record, becoming the first rookie to finish 100 percent from the field in a tourney game (minimum seven field goals made), breaking the previous freshman high of 81.8 percent (9-11) set by Maryland's Ernest Graham in 1978... His 8-for-8 field goals against Wake Forest also tied a school-record for field goal percentage in a game, matching teammate Dwayne Collins' 8-of-8 effort against Tulane (11/19)... Selected "Most Improved Player" and recognized as the team's leading free throw shooter at UM's 2010 postseason banquet.

High School: Competed in basketball and track & field at Winston-Salem Prep... Helped guide the Phoenix to the North Carolina 1-A state championship in basketball, finishing with 25 points and a state championship record 23 rebounds en route to the title and MVP honors... Two-time All-Northwest selection, led the league with 24.1 points per game, 16.1 rebounds per game and 7.1 blocks per game as a senior in 2007-08... Other individual honors included NC Preps.com 1-A Player of the Year, NC Preps.com All-State Team, Triad Sports Weekly County Player of the Year and Triad Sports Weekly All-Forsyth County Basketball Team... Considered a four-star recruit by Scout.com, which ranked him 17th among centers...

2009-10 Opposition

Nova Southeastern 2 UNC Wilmington 3

South Carolina

at Boston College

Bethune-Cookman 7

at Pepperdine

at Virginia Tech

Boston College

at Maryland

Virginia Tech

at Florida St.

Georgia Tech

at Clemson

Duke

Virginia

NC State

Florida St.

Wake Forest

Virginia Tech

Duke

at North Carolina

at Wake Forest

Wake Forest

at Virginia

FGCU USC Upstate

Minnesota

SC State

FAU

NC A&T

at Stetson

2 0

1 0

2 0

10

8

7 7 0 0

10

4 6 1 UNC

4 12

0 6

> 1 Ò

Ò

1

1

ò

1

0

0 0

0

2

13

2

11 6 0

0

8

8

0 3 0

8

6 15 8 9 1 BC

10

5 0

Ō Ó Ō

6 4

2 3 3 0 0 at BC

12

22

5

14 8 0

NC Central

Coached by Andre Gould.... Played AAU basketball for Boo Williams. Personal: Born Dec. 16, 1989 ... Son of Erika Johnson ... Brother to Chrisalyn Boston ... A liberal arts major... Nickname is Big Reg... Also recruited by Wake Forest, Virginia Tech, Xavierand VCU... Off the court, enjoys playing video games... Played basketball in China during the summer of 2010 with Athletes in Action... Did not play in 2008-09, but worked hard in practice, on conditioning and in the weight room... Lost approximately 40 pounds since arriving on campus in the summer of 2008... Provides a big body inside with a 7-2 wingspan... Has great hands, as well as good agility and foot speed... Has a younger sister.


CAREER	R STA	TIS	FICS			Total			3-Point		Fi	ree Thr	ows		Rebo	ounds								Scol	ring
Season	GP	GS	Min.	Avg.	FG	FGA	Pct.	FG	FGA	Pct.	FT	FTA	Pct.	Off.	Def.	Tot.	Avg.	PF	F0	Ast.	T0	Blk	Stl	Pts.	Avg.
2009-10	32	6	434	13.6	60	115	.522	0	0	.000	84	107	.785	59	89	148	4.6	70	1	13	24	21	16	204	6.4
2010-11	36	34	935	26.0	165	279	.591	0	0	.000	100	150	.667	126	221	347	9.6	116	4	33	69	45	22	430	11.9
2011-12	16	15	437	27.3	67	131	.511	3	6	.500	40	56	.714	38	76	114	7.1	53	1	25	26	17	11	177	11.1
TOTAL	84	55	1806	21.5	292	525	.556	3	6	.500	224	313	.716	223	386	609	7.3	239	6	71	119	83	49	811	9.7

JOHNSON 201	1-12			тота	L		3-PTS			FRE	E THRO	WS		REBOU	INDS									
Opponent	Date	GS	Min	FG	FGA	Pct	3FG	FGA	Pct	FT	FTA	Pct	0ff	Def	Tot	Avg	PF	FO	Α	T0	Blk	Stl	Pts	Avg
vs FAU	12-17-11		36	4	6	.667	0	0	.000	7	10	.700	2	7	9	9.0	3	0	5	2	5	1	15	15.0
at Charlotte	12-22-11	*	26	3	7	.429	0	0	.000	5	6	.833	2	5	7	8.0	2	0	3	4	2	0	11	13.0
APPALACHIAN STATE	12-30-11	*	25	4	8	.500	0	0	.000	3	3	1.000	1	7	8	8.0	4	0	1	0	0	2	11	12.3
UNCG	01-02-12	*	15	2	5	.400	0	0	.000	2	4	.500	1	1	2	6.5	4	0	0	1	2	1	6	10.8
<u>at Virginia</u>	01-07-12	*	33	3	9	.333	0	0	.000	1	2	.500	6	3	9	7.0	3	0	1	2	0	0	7	10.0
at North Carolina	01-10-12	*	30	6	10	.600	0	0	.000	0	0	.000	1	8	9	7.3	4	0	0	2	0	1	12	10.3
CLEMSON	01-18-12	*	29	2	3	.667	0	0	.000	3	4	.750	1	6	7	7.3	4	0	3	2	2	0	7	9.9
NC STATE	01-22-12	*	22	4	5	.800	0	0	.000	4	4	1.000	0	4	4	6.9	4	0	0	1	1	1	12	10.1
at Georgia Tech	01-24-12	*	24	4	11	.364	0	0	.000	0	0	.000	0	7	7	6.9	4	0	2	1	0	0	8	9.9
at Boston College	01-29-12	*	28	4	8	.500	0	0	.000	4	5	.800	3	2	5	6.7	2	0	1	1	1	1	12	10.1
MARYLAND	02-01-12	*	25	6	13	.462	1	1	1.000	0	0	.000	2	3	5	6.5	5	1	1	3	1	1	13	10.4
at Duke	02-05-12	*	35	11	17	.647	0	1	.000	5	10	.500	8	4	12	7.0	3	0	0	0	0	1	27	11.8
VIRGINIA TECH	02-09-12	*	31	6	11	.545	1	2	.500	2	4	.500	3	4	7	7.0	3	0	4	2	1	0	15	12.0
at Florida State	02-11-12	*	28	2	4	.500	0	1	.000	0	0	.000	1	5	6	6.9	2	0	1	3	0	1	4	11.4
NORTH CAROLINA	02-15-12	*	26	3	7	.429	1	1	1.000	4	4	1.000	6	3	9	7.1	3	0	1	1	1	0	11	11.4
WAKE FOREST	02-18-12	*	24	3	7	.429	0	0	.000	0	0	.000	1	7	8	7.1	3	0	2	1	1	1	6	11.1
Totals		15	437	67	131	.511	3	6	.500	40	56	.714	38	76	114	7.1	53	1	25	26	17	11	177	11.1

Johnson Season / Career Highs

Points

Points
Season: 27, at Duke 2/5/12
Career: 27, at Duke 2/5/12
Rebounds
Season: 12, at Duke 2/5/12
Career: 20, vs. FAU 3/16/11
Assists
Season: 5, vs. FAU 12/17/11
Career: 5, vs. FAU 12/17/11
Steals
Season: 2, vs. Appalachian State 12/30/11
Career: 2 (4x), last vs. Georgia Tech 2/3/11
Blocked Shots
Season: 5, vs. FAU 12/17/11
Career: 5 (2x) last vs. FAU 12/17/11
Field Goals
Season: 11, at Duke 2/5/12 Career: 11, at Duke 2/5/12
Field Goal Attempts
Season: 17, at Duke 2/5/12
Career: 17 (2x), last at Duke 2/5/12
Free Throws
Season: 7, vs. FAU 12/17/11
Career: 9, at Wake Forest 2/9/11
Free Throw Attempts
Season: 10 (2x), last at Duke 2/5/12
Career: 12, at Wake Forest 2/9/11
3-Point Field Goals
Season: 1 (3x), last vs. UNC 2/16/12
Career: 1 (3x), last vs. UNC 2/16/12
3-Point Field Goal Attempts
Season: 2, vs. Virginia Tech 2/9/12
Career: 2, vs. Virginia Tech 2/9/12
Foul Disqualifications
Season: 1, last vs. Maryland, 2/1/12
Career: 6x, last vs. Maryland, 2/1/12
Minutes
Season: 36, vs. FAU 12/17/11
Career: 36, vs. FAU 12/17/11



DEGUAN JONES Senior | Guard/Forward | 6-8 | 221



Jones Season / Career Highs Points

Season: 11, vs. Appalachian State 12/30/11 Career: 16, vs. FGCU 11/25/09 Rebounds Season: 8 (2x) last at Duke 2/5/12 Career: 8 (3x) last at Duke 2/5/12 Assists Season: 1(2x), last vs. UNC 2/16/12 Career: 3, vs. USC Upstate 11/28/09 Steals Season: 2 (2x), last vs. Maryland 2/1/12 Career: 3, at Alabama 3/23/11 **Blocked Shots** Season: 3, vs. Virginia Tech 2/9/12 Career: 4, vs. FIU 12/12/08 **Field Goals** Season: 5, vs. Clemson 1/18/12 Career: 6 (2x), last vs. Virginia Tech 3/12/10 **Field Goal Attempts** Season: 8, vs. Appalachian State 12/30/11 Career: 11, vs. Virginia Tech 3/12/10 Free Throws Season: 3(3x), last at Duke 2/5/12 Career: 4 (2x), last at Alabama 3/23/11 Free Throw Attempts Season: 7, vs. Appalachian State 12/30/11 Career: 7, vs. Appalachian State 12/30/11 **3-Point Field Goals** Season: 1 (2x), last at Georgia Tech 1/24/12 Career: 2, vs. Wake Forest 3/11/10 **3-Point Field Goal Attempts** Season: 1 (2x), last vs. Georgia Tech1/24/12 Career: 3 (2x), last vs. Wake Forest 3/11/10 **Foul Disqualifications** Season: --Career: --Minutes Season: 31, vs. Maryland 2/1/12 Career: 32, vs. Virginia Tech 3/12/10

Stone Mountain, Ga. | Wheeler

As a Senior (2011-12): Season debut was a sevenpoint, six-rebound night at Charlotte ... Became eligible to play on Dec. 21 ... In September was told he would not participate in competition during the 2011-12 men's basketball season as the NCAA and University continue their joint investigation.

As a Junior (2010-11): Played in 28 games with 10 starts, averaging 4.5 points and 2.5 rebounds per game, converting 41.9 percent from the field... Grabbed five-ormore boards five times, including in NIT quarterfinal effort at Alabama (3/23)... Versus the Crimson Tide, poured in a season-high 12 points on 4-of-8 shooting from the field - including a few highlight-reel dunks, with five rebounds and a career-high three steals in a season-high 30 minutes... Put up a season-high three blocks and grabbed a pair of steals in the NIT second-round win over Missouri State (3/21)... Returned to the hardwood on Feb. 13 versus No. 5/5 Duke after missing seven games after sustaining a broken right hand during the Jan. 15 win over Boston College... Back in the starting lineup at UNC Greensboro (2/15) for the first time since returning to the hardwood after the injury, posting four points, five rebounds and an assist in 18 minutes.

As a Sophomore (2009-10): Played in 28 games, starting 20, as a sophomore... Came on strong during the ACC Tournament, averaging 11.7 points -- on 48.1 percent shooting from the field and a team-high 50.0 percent from beyond the arc, with 3.3 boards and 1.0 block through Miami's three-game run... Registered his fourth consecutive start in the ACC semifinal against Duke (3/13), finishing with seven points, two rebounds and a blocked shot... Posted his second-straight 14-point scoring effort on a career-high tying 6-for-11 shooting

2008-	.09			2009	-10			2010)-11		
Opposition	ř	R	A	Opposition	P	R	Α	Opposition	- 11 P	R	Α
Florida Southern	7	1	A 2	NC Central	5	1	0	Jacksonville	5	8	1
Southern Miss	0	2	1	Nova Southeaste	rn 9	6	1	at Memphis	0	2	0
Connecticut	4	1	0	Tulane	4	2	0	N.C. Central	9	2 3 2	1
San Diego	4	4	1	UNC Wilmington	4	3	0	at Rutgers	8	2	0
Stetson	2	2 1	0	South Carolina	8	5	2	McNeese St.	10	2	1
OHIO STATE	4		0	FGCU	16	5	1	at FGCU	2	0	0
at Kentucky	2 3	2 3	0	USC Upstate	4	1	3	Ole Miss	6	4	0
FIU		3	1	Minnesota	0	3	0	West Virginia	2	1	0 2
Robert Morris	0	0	0	at Boston College		4	1	Stetson	8	6 2	
Clemson	2	4	0	SC State	8	2	1	UCF	9	2	1
at St. John's	4	4	0	at Stetson	9	2	0	Oral Roberts	8	3	0
UNF	8	5	2	Bethune-Cookm		2	1	Rice	5	2	1
NC Central	11	5	1	at Pepperdine	7	1	1	Akron	4	1	0
FAU	6	0	0	Wake Forest	0	1	1	Pepperdine	3	1	0
at Boston College	0	0	1	at Virginia Tech	8	3	0	at Duke	4	3	1
Maryland	2	1	0	at Virginia	2	0	0	at Clemson	2	0	0
at North Carolina	8	5	1	Boston College	1	0	0	BC	4	3	1
FLORIDA STATE	0	0 1	0	at Maryland	6	2	0	Duke	2	1	1
VIRGINIA TECH	3		0	Virginia Tech	4	1	0	at UNCG	4	5	1
at NC State	0	0	1	at Wake Forest	2	2	0	Clemson	2	0	0
at Maryland	7	1	0	at Florida St.	0	0	0	at BC	8	3	2
WAKE FOREST	3	2 6	0 0	at Clemson	4	1	2	at Florida St.	0	0	0
at Duke	0	6 1	0	Duke	5	2	0	at Georgia Tech	2	3	1
North Carolina	0			Virginia	0	0	0	Virginia	2	6	0
at Florida State	0	1	0	Florida St.	6	1	0	UNČ	0	1	0
BOSTON COLLEGE	0	0	0	Wake Forest	14	4	0	FAU	2	0	0
at Virginia	0	1	1	Virginia Tech	14	4	1	Missouri St.	4	3	0
at Georgia Tech	0	0	0	Duke	7	2	0	at Alabama	12	5	0
NC State	2	0	1								
Virginia Tech	2	1	0								
at Providence	2	1	0								
at Florida	0	0	2								

from the field with four rebounds and a block versus Virginia Tech (3/12) in the ACC Tournament quarterfinal... It marked the first back-to-back double-digit scoring performances of his career... Finished with 14 points, connecting on 5-of-7 field goals - including a career-high two three-pointers, with four rebounds, a block and a steal in the ACC Tournament win over Wake Forest (3/11)... Scored 12 first-half points -- including both three-pointers -- to set a career high for points in a half... For the season, averaged 5.7 points and 2.1 rebounds per game, while shooting 53.3 percent from the field.

As a Freshman (2008-09): Played in all 32 games, making three starts as a true freshman -- including back-to-back ACC contests at then- No. 5/6 North Carolina (1/17) and versus Florida State (1/21)... Had an electrifying reverse dunk in the first half at then- No. 5/6 North Carolina (1/17) that landed at No. 1 on ESPN's Top 10 Plays of the day... Finished with eight points, a then- season-high tying five rebounds, a blocked shot and an assist versus the Tar Heels in a career-high 27 minutes... Posted four-or-more rebounds seven times... Grabbed a season-high six boards, a blocked shot and a steal in 11 minutes at then- No. 3/4 Duke (2/7)... Converted his first three-pointer as a Hurricane versus Virginia Tech (1/25).

High School: Averaged 15.2 points, 6.7 rebounds and 4.0 blocks per game as a senior en route to Class 5-A Player of the Year honors by the Atlanta Journal-Constitution and Northwest Player of the Year accolades... Also named to EA Sports' All-America Second Team and to the Parade All-America Fourth Team... Ranked as the nation's fifth-best small forward and 28th-best overall player by ESPN.com... Considered a five-star recruit by both Scout.com and Rivals.com... Ranked fourth among small forwards by Rivals.com... Helped Wildcats finish 30-3 with a No. 18 national ranking by USA Today... Team advanced to the state title game, where the Wildcats lost by just three points... Scored 17 points in the semifinal win over Hiram to help Wheeler advance to the finals... Region 6A champions in 2008... Participated in the iS8/Nike Spring High School Classic, earning second team honors... Played three years of varsity basketball... Competed in first two seasons of prep basketball at Stone Mountain... Coached at Wheeler by Doug Lipscomb... Played AAU basketball for the Worldwide Renegades.

Personal: Born June 20, 1990... Son of Irene Bell and Clady Jones ... Brother to Camron ... Majoring in liberal arts ... Nickname is "DJ"... The most explosive athlete on the squad with dynamic hops... Also recruited by schools including Oregon, Memphis, Florida and Georgia.

		-	-			-																		_	
CAREER	STAT	IST	ics			Total			3-Point			Free Th	rows		Rehr	ounds								Scol	ring
Season		GS	Min.	Avg.	FG	FGA	Pct.	FG	FGA	Pct.	FT	FTA	Pct.	Off.	Def.	Tot.	Avg.	PF	FO	Ast.	TO	Blk	Stl		Avg.
2008-09	32	<u>רט</u>		11.0	33		.337	1		.077	19		.633			55			0		30	-			
		2	353			98			13			30		20	35		1.7	33	v	15		12	10	86	2.7
2009-10	28	20	466	16.6	65	122	.533	6	26	.231	24	36	.667	16	44	60	2.1	31	0	15	40	16	15	160	5.7
2010-11	28	10	389	13.9	52	124	.419	1	12	.083	22	36	.611	28	42	70	2.5	32	0	14	32	12	14	127	4.5
2011-12	15	1	242	16.1	36	71	.507	2	5	.400	16	28	.571	21	34	55	3.7	22	0	3	13	8	7	90	6.0
TOTAL		34	1450	14.1	186	415	.448	10	56	.179	81	130	.623	85	155	240	2.3	118	0	47	115	48	46	463	4.5
TOTAL	105	<u>J</u>	1430	17.1	100			10		.177	01	150	.025	05	155	270	2.5	110	0	יד	115	0	<u> </u>	UJ	т.Ј
JONES 2						TAL	•	3-P1		•		THROV			BOUNDS										-
Opponent		Dat		GS M		FGA	Pct	<u>3FG</u>		Pct	<u></u>		Pct	Off D	<u>ef Tot</u>		PF	<u> </u>		<u></u> 1	Blk	St		<u>Pts</u>	Avg
at Charlott APPALACHI			22-11	<u>18</u> 21	3	<u>6</u> 8	<u>.500</u>	0	0	.000	2		<u>1.000</u> .429	2 4	<u>6</u> 8	<u>6.0</u> 7.0	4	0	0	1	0	1		11	<u>7.0</u> 9.0
UNCG	ANJIAI		02-12	8	4	2	.500	0	1	.000	1		.500	2 0	2	5.3	1	0	0	4	0	- 1		2	7.0
at Virginia			07-12	10	2	2	1.000	1	1	1.000	1		1.000	0 1	1	4.3	1	0	0	0	0	- 0		6	6.8
at North Ca	rolina		10-12	10		4	.250	0	0	.000	1		500	1 3	4	4.2	1	0	ŏ	1	0	0		3	6.0
CLEMSON	Tonna		18-12	14		7	.714	ŏ	1	.000	Ö		.000	1 1	2	3.8	Ó	Ő	1	1	Ő	Ő		10	6.7
NC STATE			22-12	14		4	1.000	Ő	Ö	.000	Ő		.000	2 1	3	3.7	3	Ő	Ö	Ö	Ŏ	2		8	6.9
at Georgia	Tech	01-2	24-12	22	3	5	.600	1	1	1.000	0	0	.000	1 3	4	3.8	0	0	0	1	1	0		7	6.9
at Boston C			29-12	13	1	5	.200	0	0	.000	2		1.000	1 1	2	3.6	2	0	0	0	0	0		4	6.6
MARYLAND)		01-12	<u>* 31</u>	1	7	.143	0	1	.000	3		.500	2 2	4	3.6	3	0	1	1	1	2		5	6.4
at Duke			05-12	23	3	5	.600	0	0	.000	3		.750	2 6	8	4.0	1	0	0	0	0	0		9	6.6
VIRGINIA T			09-12	16		5	.400	0	0	.000	0		.000	1 1	2	3.8	1	0	0	0	3	1		4	6.4
at Florida S			<u>11-12</u>	18		5	.600	0	0	.000			.500	3 2	5	3.9	2	0	0	1	0	1		1	6.5
NORTH CAP WAKE FORE			15-12	17	<u> </u>	5	.600	0	0	.000	0		.000	<u>2 1</u> 0 1	<u>5</u>	3.9 3.7	2	0	0	2	1	0		0	<u>6.4</u> 6.0
WAKE FURE	201	02-	18-12	/	0		.000	U	U	.000	0	0	.000	0 1		3./	0	0	0	0		0		0	0.0
Totals				1 24	2 36	71	.507	2	5	.400	16	28	.571	21 34	55	3.7	22	0	3	13	8	7		90	6.0
Totals				1 24	2 50	/1	.307	2	5		10	20		21 J.	r JJ	5.7	22	0	J	IJ	0	/		70	0.0



KENNY KADJI Junior | Forward/Center | 6-11 | 251



Douala, Cameroon | Pendleton | IMG Academy | Florida

2011 Orange Bowl Basketball Classic Game MVP

As a Junior (2011-12): Notched first double-double with 18 points and 10 rebounds at Charlotte ... Scored a season-high 21 points against FAU ... Drained 3-of-3 shots from beyond the arc on his way to his season-high 15 points at West Virginia ... Swatted four shots by the Memphis Tigers on Dec. 6 ... Ten rebounds, nine points, three assists against UNF ... Broke out with 13 points, five rebounds, three steals and two blocks against Rutgers ... Earned his first Miami start in the season opener against Tennessee Tech, pulling down five rebounds.

As a Redshirt (2010-11): After transferring to Miami from Florida, the big man sat out the 2010-11 season... Expected to provide front-court depth with his size and shot-blocking ability... After a promising freshman campaign at UF, played in just eight games as a sophomore before having surgery on his back on Feb. 10... Was granted a medical hardship for the 2009-10 season and has three years of eligibility for the Hurricanes.

As a Sophomore at Florida (2009-10): Played in 42 games with Florida over two seasons, before his 2009-10 season was cut short ... As a sophomore in 2009-10, scored a season-high five points and grabbed a season-best three rebounds in 10 minutes of action versus Florida A&M.

As a Freshman at Florida (2008-09): Averaged 4.4 points, 2.7 rebounds and 0.7 blocks in 12.5 minutes per game over 34 appearances... Scored in double figures four times, including a season-high 15 points on 6-of-10 shooting from the field and 3-of-3 shooting from the line, with seven boards versus UCF, and a season-high four blocked shots versus Vanderbilt... Hit 2-of-4 from the field to contribute four points versus UMKC (and future teammate Trey McKinney Jones) in Orlando... Made his first career start and grabbed a then- career-high six rebounds vs. Florida Gulf Coast... Was a perfect 3-for-3 from the field and finished with seven points and seven rebounds in the win over Georgia Southern... Scored 14 points on a career-high 7-of-10 shooting in 19 minutes vs. Longwood... Crashed the boards for a career-high rebounds in the win over Auburn, also dishing out a season-high tying two assists and two blocked shots, while contributing 11 points... Played a career-high 23 minutes versus Arkansas, scoring 10 points and collecting four rebounds... Scored four points and tallied five rebounds against Arkansas in the first round of the SEC Tournament... Posted four points in seven minutes of action versus Miami in the second round of the NIT.

Kadji Season / Career Highs Points UM Career: 30, vs. UNCG 01/02/12 Rebounds UM Career: 12, vs. UNCG 01/02/12 Assists UM Career: 3, vs. UNF 11/19/11 Steals UM Career: 3, vs. Rutgers 11/15/11 **Blocked Shots** UM Career: 4 (3x) last at BC 1/29/12 **Field Goals** UM Career: 10, vs UNCG 01/02/12 **Field Goal Attempts** UM Career: 16, vs. UNC 2/15/12 **Free Throws** UM Career: 10, vs. UNCG 01/02/12 **Free Throw Attempts** UM Career: 13, vs UNCG_01/02/12 **3-Point Field Goals** UM Career: 4, at Duke 2/5/12 **3-Point Field Goal Attempts** UM Career: 5, at Duke 2/5/12 Foul Disqualifications UM Career: 1 (2x), last vs. Clemson 1/18/12 Minutes UM Career: 37, vs. FAU 12/17/11


High School: The fifth-ranked center in the class of 2008 by both Rivals.com and Scout.com and was rated in the top half of the ESPNU 100... Averaged 28.0 points, 12.0 rebounds and 4.0 blocks per game at Pendleton/IMG Academy, playing for coach Mike Moreau... Participated in the 2008 adidas All-America All-Star game and in the 2008 adidas Kentucky Derby Festival basketball classic... Played AAU basketball with the Florida Rams.

Personal: Last name is pronounced Kaad-jee ... Born May 19, 1988 ... Majoring in sociology with a minor in business administration... Has three brothers... Trained with current NBA player Jared Jeffries during the summer of 2009 at IMG Academy... Played the piano for five years.

STATIS						Total			3-Point			ree Thr		Reb	ounds							Sco	ring
Season	GP	GS	Min.	Avg.	FG	FGA	Pct.	FG	FGA	Pct.	FT	FTA	Pct.	Tota	I Avg.	PF	FO	Ast	. TO	Blk	Stl	Pts.	Avg.
2008-09	34	1	426	12.5	62	128	.484	0	1	.000	24	47	.511	93	2.7	48	0	4	28	24	6	148	4.4
2009-10	8	0	45	5.6	3	8	.375	0	0	.000	2	4	.500	6	0.7	8	0	0	5	3	1	8	1.0
TOTAL	42	1	471	11.2	65	136	.445	0	1	.000	26	51	.509	99	2.3	56	0	4	33	27	7	156	3.7

STATIST	ICS	AT N	ΙΙΑΜΙ			Total			3-Point		F	ree Thr	ows	Re	bound	s								Scorin	g
Season	GP	GS	Min.	Avg.	FG	FGA	Pct.	FG	FGA	Pct.	FT	FTA	Pct.	Off.	Def.	Tot.	Avg.	PF	FO	Ast.	T0	Blk	Stl	Pts. /	Āvg.
2011-12	24	21	661	27.5	115	214	.537	22	46	.478	56	86	.651	47	91	138	5.8	54	3	15	39	40	11	308 1	12.8

KADJI 2011-1	2			тота	L		3-PTS			FRE	E THRO	WS		REBOU	INDS									
Opponent	Date	GS	Min	FG	FGA	Pct	3FG	FGA	Pct	FT	FTA	Pct	0ff	Def	Tot	Avg	PF	FO	Α	T0	Blk	Stl	Pts	Avg
TENNESSEE TECH	11-11-11	*	19	0	3	.000	0	0	.000	0	1	.000	1	4	5	5.0	2	0	1	2	0	0	0	0.0
RUTGERS	11-15-11	*	30	6	11	.545	0	1	.000	1	4	.250	2	3	5	5.0	2	0	1	1	2	3	13	6.5
UNF	11-19-11	*	22	4	7	.571	0	0	.000	1	2	.500	4	6	10	6.7	2	0	3	3	1	1	9	7.3
FLORIDA GULF COAS	11-22-11	*	23	2	6	.333	0	0	.000	2	2	1.000	3	2	5	6.3	1	0	0	0	2	0	6	7.0
at Ole Miss	11-25-11	*	11	1	4	.250	0	0	.000	0	0	.000	0	1	1	5.2	1	0	0	1	2	0	2	6.0
at Purdue	11-29-11		2	0	0	.000	0	0	.000	0	0	.000	0	0	0	4.3	0	0	0	1	0	0	0	5.0
UMASS	12-03-11		25	4	7	.571	0	0	.000	1	3	.333	2	5	7	4.7	3	0	0	1	3	0	9	5.6
MEMPHIS	12-06-11		25	5	10	.500	0	1	.000	2	6	.333	2	4	6	4.9	2	0	0	1	4	1	12	6.4
<u>at West Virginia</u>	12-10-11	*	30	4	6	.667	3	3	1.000	4	6	.667	0	3	3	4.7	5	1	1	3	0	0	15	7.3
vs FAU	12-17-11	*	37	7	11	.636	3	3	1.000	4	5	.800	0	3	3	4.5	1	0	0	2	3	2	21	8.7
at Charlotte	12-22-11	*	32	7	9	.778	2	2	1.000	2	3	.667	1	9	10	5.0	1	0	0	1	2	0	18	9.5
APPALACHIAN STATI		*	21	1	5	.200	0	2	.000	1	2	.500	1	1	2	4.8	2	0	0	0	2	0	3	9.0
UNCG	01-02-12	*	33	10	15	.667	0	2	.000	10	13	.769	5	7	12	5.3	3	0	0	3	2	0	30	10.6
<u>at Virginia</u>	01-07-12	*	36	5	10	.500	1	2	.500	3	4	.750	4	6	10	5.6	3	0	0	3	1	0	14	10.9
at North Carolina	01-10-12	*	33	7	11	.636	1	3	.333	1	3	.333	1	1	2	5.4	2	0	0	4	1	0	16	11.2
CLEMSON	01-18-12	*	24	5	8	.625	0	2	.000	4	4	1.000	0	1	1	5.1	5	1	1	0	1	1	14	11.4
NC STATE	01-22-12	*	35	8	15	.533	0	1	.000	4	6	.667	5	6	11	5.5	3	0	2	2	4	2	20	11.9
at Georgia Tech	01-24-12	*	34	8	15	.533	2	4	.500	3	3	1.000	2	6	8	5.6	2	0	_2	3	1	0	21	12.4
at Boston College	01-29-12	*	36	5	9	.556	1	4	.250	3	4	.750	3	4	7	5.7	2	0	2	1	4	1	14	12.5
MARYLAND	02-01-12		DNP -	- head	injury			_			-		-	-	-					-		-		
at Duke	02-05-12	*	32	5	8	.625	4	5	.800	1	3	.333	2	6	8	5.8	5	1	1	3	0	0	15	12.6
VIRGINIA TECH	02-09-12	*	29	3	8	.375	1	3	.333	4	6	.667	0	4	4	5.7	0	0	0	0	3	0	11	12.5
at Florida State	02-11-12	*	32	5	8	.625	1	4	.250	3	3	1.000	2	4	6	5.7	4	0	1	3	1	0	14	12.6
NORTH CAROLINA	02-15-12	*	35	5	16	.313	1	2	.500	2	2	1.000	4	3	_/	5.8	2	0	0	0	0	0	13	12.6
WAKE FOREST	02-18-12	*	25	8	12	.667	2	2	1.000	0	1	.000	3	2	5	5.8	1	0	0	1	1	0	18	12.8
T . I		24		445	244	527	22	16	470	57	0.6		47	01	120	5.0	54	2	45	20	40			- 12.0
Totals		21	661	115	214	.537	22	46	.478	56	86	.651	47	91	138	5.8	54	3	15	39	40	11	308	12.8



SHANE LARKIN Freshman | Guard | 5-11 | 160



Larkin Career Highs Points

Career:	18, vs. UNCG 01/02/12
Reboui	nds
Career:	7 vs. Maryland 2/01/12
Assists	
Career:	5 (3x) vs. Georgia Tech 1/24/12
Steals	
Career:	6 (2x) last at UNC 1/10/12
Blocke	d Shots
Career:	1, vs. UMass 12/03/11
Field G	oals
Career:	5, at Purdue 11/29/11
Field G	oal Attempts
Career:	11, vs. Maryland 2/01/12
Free Th	irows
Career:	7, vs. UNCG 01/02/12
Free Th	row Attempts
Career:	7, vs. UNCG 01/02/12
3-Point	t Field Goals
Career:	4, at Purdue 11/29/11
3-Point	t Field Goal Attempts
Career:	5 (3x), last vs. NC State 1/22/12
Foul Di	squalifications
Career:	
Minute	IS
	41, vs. Maryland 2/01/12

Orlando, Fla. | Dr. Phillips (Fla.)

As a Freshman (2011-12): Started in place of Malcolm Grant at Charlotte, scoring eight points and recording a pair of handouts ... Scored 14 points with four rebounds and two assists against UMass in first-career start ... Came off the bench to go 4-of-4 from long range with two assists in 21 minutes at Purdue ... Scored three points in his first possession in his third-straight game with a three against FGCU ... He had an and-one layup against UNF and a trey against Rutgers ... Team-high six rebounds against FGCU ... Received transfer waiver from the NCAA on Nov. 15 and played 22 minutes that night against Rutgers ... Was 1-of-1 from long range and had one rebound, assist and steal in Miami debut.

High School: Averaged 18.8 points, 6.4 rebounds, 6.3 assists and 3.5 steals per game as a senior at Dr. Phillips High in Orlando, Fla. ... Ended high school career with a school record 320 steals and was second in career scoring behind 2010-11 All-SEC selection Chris Warren (Ole Miss) ... Two-time all-state player ... Twice was 6A Player of the Year runner up ... Ranked among the Top 20 point guards in the country by Scout.com ... The No. 72 overall player in the nation, according to Scout.com ... Led his team to a 27-6 record his senior season, advancing to the state championship game for the second consecutive year ... Three-time district champions ... Regional champion.

Personal: Born DeShane Larkin on Oct. 2, 1992, but goes by Shane ... Son of Lisa and Barry Larkin, the former Cincinnati Reds

12-time All-Star shortstop ... Brother to Cymber and Brielle ... Enjoys listening to music and playing video games ... Deion Sanders, Larkin's favorite athlete growing up, gave him the nickname SugaShane ... Comes from a long lineage of athletes, including his father as well as his uncles Byron Larkin (Xavier basketball), Mike Larkin (Notre Dame football) and Steve Larkin (Texas baseball) ... Larkin originally committed to DePaul in 2010, but was granted a release from the school in August 2011 ... He was also recruited by Boston College, George Mason, Colorado and Florida State.

CAREER STA Season GP	GS Min	. A	vg.	FG	Total FGA	Pct.	FG	3-Point FGA	Pct.	FT	Free T	Throws A Pct.	. (Off.	Rebo Def.	unds Tot.	Avg.	PF	FO	Ast.	TO	Blk	Stl	Scori Pts.	ing Avg.
2011-12 24	12 609	2	5.4	50	140	.357	27	76	.355	40	44	.909) .	14	46	60	2.5	38	0	62	50	2	39	167	7.0
LARKIN 2011-1	-	~~		TOT			3-P1		.		ETHR		~"		DUNDS					70		c		n .	
Opponent	Date	GS			FGA	Pct	3FG		Pct	FT	FTA	Pct	0ff	Def	Tot	Avg	PF	FO	A	TO	Blk	St		Pts	Avg
TENNESSEE TECH				- Sat o	ut due t	ONCAA	transfe	r rules	1 000	_	•	000	•	1	1	1.0	•		1	`	•	1		2	2.0
RUTGERS	11-15-1		22			1.000	1		1.000	0	0	.000	0	<u>ו</u>		1.0	0	0	<u> </u> 2	3	0			3	3.0
	<u>11-19-1</u>		16	3	5	.600	1	3	.333		<u> </u>	1.000	0	2	2	1.5	1	0		<u> </u>	0	1		8	5.5
FLORIDA GULF COAS			28	2	6	.333		3	.333	3	3	1.000	1	5	6	3.0		0			0			8	6.3
at Ole Miss	11-25-1		29	1	8	.125	0	3	.000	0	0	.000	1		2	2.8	4	0	4	<u></u>	0	6		2	5.3
at Purdue	11-29-1		21	5	9	.556	4	4	1.000	2	2	1.000	0	<u>0</u> 3	0	2.2	4	0	2	<u> </u> 3	0	0		16	7.4
UMASS	12-03-1		22	4	-	.444	2	3	.667	4	4	1.000		5	4	2.5	5	0		<u> </u>		1		14	8.5
MEMPHIS	12-06-1		26	3	8	.375	0	2	.000	1	<u>ו</u>	1.000	0	3	3	2.6	0	0	0	<u> </u> 2	0	1		1	8.3
at West Virginia	12-10-1		19	3	<u>8</u> 3	.375	1		.200		2	.500		<u> </u>	2	2.5	1	0		2	0	1		8	8.3
vs FAU	12-17-1		27	<u>ו</u>	<u> </u>	.333	1	2	.500	0	0	.000	0	2	2	2.4	3	0	4	2	0	1		3	7.7
at Charlotte	12-22-1		34	2	/	.286	2	5	.200	3	4	.750	0	2	2	2.4	1	0		2	0			8	7.7
APPALACHIANSTATI			32	5	6	.500	2	4	.500	<u> </u>	3	1.000	0	2	2	2.4	1	0	<u> </u>	3	0	3		11	8.0
UNCG	01-02-12	_	28	4	6	.667	3	4	.750	/	/	1.000	0	6	6	2.7	1	0	<u> </u>	3	0	4		18	8.8
at Virginia	01-07-12		12	0		.000	0		.000	0	0	.000	0	4	4	2.8	1	0	0	2	0	0		0	8.2
at North Carolin			24		5	.200		4	.250	0	0	.000	1	0	1	2.6	1	0	4	5	0	<u>6</u> 3		3	7.8
CLEMSON	01-18-12	_	12	0	7	.000	0	0	.000	2	2	1.000		0	1	2.5	1	0	3		0	<u> </u>		2	7.4
NC STATE	01-22-12	_	22	3	/	.429	1	5	.200	2	2	1.000	0	1	1	2.4	1	0	5	3	0	3		9	7.5
at Georgia Tech	01-24-12		31	2	3	.667	2	3	.667	0	0	.000	0	0	0	2.3	3	0	5	<u> </u>	0	0		6	7.4
at Boston Colleg			19	0	3	.000	0	2	.000	0	0	.000	0	2	2	2.3	2	0	0	2	0	1		0	7.0
MARYLAND	02-01-12		41	3		.273	0	2	.000	6	6	1.000	2	5	/	2.5	1	0	Ζ.		1	3		12	7.3
at Duke	02-05-12	_	38	2	8	.250	2	6	.333	1	2	.500	1	2	3	2.6	1	0	4	3	0	0		7	7.3
VIRGINIA TECH	02-09-12	_	31	5	9	.556	3	5	.600	1	1	1.000	0	2	2	2.5	2	0	4	1	0	1		14	7.6
at Florida State	02-11-12		34	1	9	.111	0	3	.000	3	4	.750	4	1	5	2.6	1	0	1	2	0	1		5	7.5
NORTH CAROLIN			11	0	2	.000	0	1	.000	0	0	.000	0	0	0	2.5	2	0	2	1	0	0		0	7.1
WAKE FOREST	02-18-12	<u>/ *</u>	30	1	5	.200	1	5	.200	0	0	.000	1	1	2	2.5	2	0	3	2	0	0		3	7.0
Tetals		12	(00	- F A	140	257	77	70	255	40	4.4	000	14	10	<u> </u>	2 5	20							1(7	7.0
Totals		12	609	50	140	.357	27	76	.355	40	44	.909	14	46	60	2.5	38	0	62	50	2	39		167	7.0

TREY MCKINNEY JONES #4

R-Junior | Guard | 6-5 | 216

Milwaukee, Wis. | South Milwaukee | UMKC

As a Junior (2011-12): Pulled down eight rebounds against UMass to lead (or tie) the team in boards in three-straight games ... Scored 10 points, grabbed seven rebounds and dished out four assists at Purdue in front of 30+ friends and family who came to watch live in West Lafayette ... McKinney Jones hit 4-of-6 from the field in his debut for the Hurricanes against Tennessee Tech ... He was the third leading scorer with a total of 12 points, along with four rebounds and one steal.

2010-11: After transferring to Miami from UMKC, the combo guard sat out the 2010-11 season.

At UMKC (2008-10): Played basketball for two seasons at Missouri-Kansas City, appearing in 30 games and starting 25 as a sophomore in 2009-10 ... Averaged 10.9 points and 3.8 rebounds in 28.5 minutes per game, shooting a team-best 47.6 percent (110-231) from the field to rank eighth in the Summit League ... Dished out 60 assists -- second most on squad ... First half dunk was the "No. 1 Top Play of the Day" on ESPN SportCenter's Top-10 plays on Feb. 25 ... Named to the Summit League Winter/Spring Academic All-League Team.

High School: First Team All-Southeast Conference and high honorable mention all-suburban team honoree... Averaged 15.0 points, 6.0 assists and 5.7 rebounds per game as a senior... Helped Rockets to first North Division Championship in 22 years... Highest scoring point guard in the league, converting 49 percent from the field... Four games with more than 20 points, five rebounds and five assists... Two-year starter at point guard... Scored 545 points and shot 84.8 percent from the line over prep career... 2007 adidas Double Pump Camp All-Star... Played for Southeast Wisconsin All-Stars... Wendy's High School Heisman Trophy winner for Wisconsin... Won back-to-back Wisconsin state triple jump titles in 2007 and `08... State runner-up in the long jump in 2008, after

McKinney Jones UM Career Highs Points UM Career: 12, (2x) last at Ole Miss 11/25/11 Rebounds UM Career: 9, at Ole Miss 11/25/11 Assists UM Career: 4 (3x), last vs. Clemson 2/18/12 Steals UM Career: 3 (3x) last at UNC 2/16/12 **Blocked Shots** UM Career: 1 (2x), last at Georgia Tech 1/24/12 Field Goals UM Career: 5, at Ole Miss 11/25/11 **Field Goal Attempts** UM Career: 11, Clemson 1/18/12 **Free Throws** UM Career: 3(2x), last vs. Maryland 2/01/12 Free Throw Attempts UM Career: 4(2x), last vs. Maryland 2/01/12 3-Point Field Goals UM Career: 3 vs. UNC 2/16/12 **3-Point Field Goal Attempts** UM Career: 6 (2x) last vs. Memphis 12/06/11 **Foul Disqualifications** UM Career: 1, at Ole Miss 11/25/11 Minutes UM Career: 38, vs. Maryland 2/01/12

finishing sixth at state meet as a junior... Offered track scholarships by Marquette and Minnesota... Achieved high honors in the classroom for having better than a 3.5 grade point average... Named to honor roll from his sophomore through senior years.

Personal: Born August 27, 1990 ... Son of Dwight Jones, and Luann McKinney & Ed Schmitt ... Brother to Laine, Mariel and Dwight ... An economics major with a minor in marketing... From an athletic family - his uncle, Mark Jones, played in the NBA for the Orlando Magic and professionally overseas and his aunt, Esther Jones, was a national champion in track and field at LSU in 1990 in the 100- and 200-meters and an Olympic gold medalist in 1992 as a member of the 4x100-meter relay.

STATIS	ICS	AT U	МКС			Total			3-Point		F	ree Thr	ows		Rebo	ounds								Scor	ring
Season	GP	GS	Min.	Avg.	FG	FGA	Pct.	FG	FGA	Pct.	FT	FTA	Pct.	Off.	Def.	Tot.	Avg.	PF	FO	Ast.	T0	Blk	Stl	Pts.	Avg.
2008-09	31	13	581	18.7	40	98	.408	7	33	.212	24	42	.571	15	79	94	3.0	69	2	39	26	1	14	111	3.6
2009-10	30	25	855	28.5	110	231	.476	18	52	.346	89	120	.742	22	92	114	3.8	94	3	60	69	3	19	327	10.9
TOTAL	61	38	1436	23.5	150	329	.456	25	85	.294	113	162	.698	37	171	208	3.4	163	5	99	95	4	33	438	7.2

STATIS	ICS.	AT N	IIAMI			Total			3-Point		F	ree Thr	ows		Rebo	ounds								Scoring
Season	GP	GS	Min.	Avg.	FG	FGA	Pct.	FG	FGA	Pct.	FT	FTA	Pct.	Off.	Def.	Tot.	Avg.	PF	FO	Ast.	T0	Blk	Stl	Pts. Avg.
2011-12	25	12	609	24.4	62	143	.434	30	84	.357	17	20	.850	17	79	96	3.8	57	1	40	36	2	18	171 6.8

MCKINNEY JO	NES 2011	-12		тота	L		3-PTS			FRE	E THRO)WS		REBOL	JNDS									
Opponent	Date	GS	Min	FG	FGA	Pct	3FG	FGA	Pct	FT	FTA	Pct	0ff	Def	Tot	Avg	PF	FO	A	T0	Blk	Stl	Pts	Avg
TENNESSEE TECH	11-11-11		24	4	6	.667	2	3	.667	2	2	1.000	0	4	4	4.0	2	0	0	2	0	1	12	12.0
RUTGERS	11-15-11		16	0	0	.000	0	0	.000	0	0	.000	0	2	2	3.0	0	0	0	0	0	0	0	6.0
UNF	11-19-11		15	3	6	.500	1	3	.333	0	0	.000	1	2	3	3.0	1	0	2	1	0	0	7	6.3
FLORIDA GULF COAST	11-22-11		22	3	9	.333	0	3	.000	3	4	.750	2	3	5	3.5	2	0	2	1	0	0	9	7.0
at Ole Miss	11-25-11		31	5	10	.500	2	5	.400	0	0	.000	2	7	9	4.6	5	1	3	2	0	0	12	8.0
at Purdue	11-29-11	*	32	3	10	.300	2	6	.333	2	2	1.000	2	5	7	5.0	2	0	4	1	0	0	10	8.3
UMASS	12-03-11	*	32	4	9	.444	2	5	.400	0	0	.000	0	8	8	5.4	4	0	3	1	0	3	10	8.6
MEMPHIS	12-06-11	*	36	4	8	.500	2	6	.333	0	0	.000	0	5	5	5.4	4	0	1	3	0	1	10	8.8
<u>at West Virginia</u>	12-10-11	*	20	1	5	.200	0	3	.000	0	0	.000	0	1	1	4.9	4	0	0	2	0	1	2	8.0
vs FAU	12-17-11	*	26	4	5	.800	2	3	.667	0	0	.000	0	3	3	4.7	2	0	4	2	1	0	10	8.2
at Charlotte	12-22-11	*	33	2	4	.500	2	4	.500	1	2	.500	2	4	6	4.8	4	0	2	1	0	1	7	8.1
APPALACHIAN STATE		*	27	4	6	.667	1	3	.333	2	2	1.000	0	3	3	4.7	2	0	3	0	0	0	11	8.3
UNCG	01-02-12	*	28	4	7	.571	1	4	.250	2	2	1.000	1	1	2	4.5	3	0	2	1	0	1	11	8.5
<u>at Virginia</u>	01-07-12	*	28	0	2	.000	0	1	.000	0	0	.000	0	3	3	4.4	2	0	0	2	0	3	0	7.9
at North Carolina	01-10-12	*	19	0	2	.000	0	1	.000	0	0	.000	0	2	2	4.2	2	0	2	1	0	1	0	7.4
CLEMSON	01-18-12	*	31	4	11	.364	2	5	.400	2	2	1.000	0	6	6	4.3	3	0	3	4	0	2	12	7.7
NC STATE	01-22-12	*	21	0	2	.000	0	1	.000	0	0	.000	1	4	5	4.4	3	0	0	3	0	0	0	7.2
at Georgia Tech	01-24-12		10	0	1	.000	0	1	.000	0	0	.000	1	0	1	4.2	1	0	1	0	1	1	0	6.8
at Boston College	01-29-12		26	3	7	.429	3	5	.600	0	0	.000	0	3	3	4.1	2	0	1	0	0	0	9	6.9
MARYLAND	02-01-12		38	4	7	.571	2	5	.400	3	4	.750	1	4	5	4.2	0	0	2	1	0	0	13	7.3
<u>at Duke</u>	02-05-12		16	1	4	.250	0	3	.000	0	0	.000	0	1	1	4.0	2	0	1	2	0	0	2	7.0
VIRGINIA TECH	02-09-12		19	3	6	.500	1	3	.333	0	0	.000	1	2	3	4.0	0	0	0	0	0	0	7	7.0
at Florida State	02-11-12		17	1	4	.250	1	3	.333	0	0	.000	0	3	3	3.9	2	0	1	1	0	0	3	6.8
NORTH CAROLINA	02-15-12		29	4	9	.444	3	5	.600	0	0	.000	1	2	3	3.9	3	0	2	4	0	3	11	7.0
WAKE FOREST	02-18-12		13	1	3	.333	1	3	.333	0	0	.000	2	1	3	3.8	2	0	1	1	0	0	3	6.8
T . I		12	(00	(2)	1.12	42.4	20		257	47	20	050	47	70	07	2.0		-	40	24	-	10	174	
Totals		12	609	62	143	.434	30	84	.357	17	20	.850	17	79	96	3.8	57		40	36	2	18	171	6.8

RYAN QUIGTAR Senior | Guard | 5-11 | 180



Skyway, Wash. | Renton

As a Senior (2011-12): Saw first playing time of the year at Charlotte.

As a Junior (2010-11): Saw limited action in five games, knocking down his first career three-pointer in the final minutes versus Pepperdine (12/30).

2008 Opposition	-09 P	R	A	2009-10 Opposition F) ' R	A	201 Opposition	0-11 P	R	A
Florida Southern	0	0	0	NC Central C	0	0	N.C. Central	0	0	1
UNF	0	0	0	Nova Southeastern 2	0	0	McNeese St.	0	0	0
WAKE FOREST	0	0	0	SC State 3	2	0	Stetson	0	0	0
				at Pepperdine C	0	2	Pepperdine	3	0	1
				Wake Forest C	0	0	Maryland	0	0	0
							,			

As a Sophomore (2009-10): Came off the bench for his first action in an ACC Tournament game versus Wake Forest (3/11)... Hit his first field goal as a Hurricane versus Nova Southeastern (11/16).

As a Freshman (2008-09): Saw time on the court in three games for the Hurricanes... Got his first ACC action in the win over then-No. 6/7 Wake Forest (2/4).

High School: Three-time basketball letterwinner at Renton... Earned First Team All-Seamount League and Team MVP honors, as the point guard helped all five starters to double-figure scoring averages... Three-time Seamount League champions... As a senior, averaged 10.5 points, 4.1 rebounds, 4.0 assists and 2.1 steals per game.

Personal: Last name is pronounced KWIG-tar ... Born on Dec. 22, 1989 ... Son of Raymond and Christina Quigtar ... A business management major with a minor in sports administration... Has one younger brother, Jordan ... Off the court, interests include God, family, video games, bowling and shoes.

																					- (,,, -				
CAREER	STA	TIST	ГICS			Total			3-Point		F	ree Thr	ows		Rebo	ounds								Sco	ring
Season	GP	GS	Min.	Avg.	FG	FGA	Pct.	FG	FGA	Pct.	FT	FTA	Pct.	Off.	Def.	Tot.	Avg.	PF	FO	Ast.	T0	Blk	Stl	Pts.	Avg.
2008-09	3	0	3	1.0	0	1	.000	0	0	.000	0	0	.000	0	0	0	0.0	1	0	0	0	0	0	0	0.0
2009-10	5	0	9	1.8	2	5	.400	0	1	.000	1	2	.500	2	0	2	0.4	3	0	2	1	0	1	5	1.0
2010-11	5	0	8	1.6	1	1	1.000	1	1	1.000	0	0	.000	0	0	0	0.0	0	0	2	1	0	0	3	0.6
2011-12	6	0	3	0.5	0	0	.000	0	0	.000	0	0	.000	0	0	0	0.0	0	0	0	0	0	0	0	0.0
TOTAL	19	0	23	1.2	3	7	.429	1	2	.500	1	2	.500	2	0	2	0.1	4	0	4	2	0	1	8	0.4

QUIGTAR 201	1-12			TOTA	L		3-PTS	;		FRE	E THR	ows		REBOL	INDS									
Opponent	Date	GS	Min	FG	FGA	Pct	3FG	FGA	Pct	FT	FTA	Pct	0ff	Def	Tot	Avg	PF	FO	A	T0	Blk	Stl	Pts	Avg
at Charlotte	12-22-11		0+	0	0	.000	0	0	.000	0	0	.000	0	0	0	0.0	0	0	0	0	0	0	0	0.0
APPALACHIAN STATE	12-30-11		2	0	0	.000	0	0	.000	0	0	.000	0	0	0	0.0	0	0	0	0	0	0	0	0.0
at Boston College	01-29-12		0+	0	0	.000	0	0	.000	0	0	.000	0	0	0	0.0	0	0	0	0	0	0	0	0.0
MARYLAND	02-01-12		0+	0	0	.000	0	0	.000	0	0	.000	0	0	0	0.0	0	0	0	0	0	0	0	0.0
VIRGINIA TECH	02-09-12		0	0	0	.000	0	0	.000	0	0	.000	0	0	0	0.0	0	0	0	0	0	0	0	0.0
WAKE FOREST	02-18-12		1	0	0	.000	0	0	.000	0	0	.000	0	0	0	0.0	0	0	0	0	0	0	0	0.0
Totals		0	3	0	0	.000	0	0	.000	0	0	.000	0	0	0	0.0	0	0	0	0	0	0	0	0.0

Steals
Season: -
Career: 1, vs. South Carolina St. 12/12/09
Blocked Shots
Season: -
Career: -
Field Goals
Season: -
Career: 1 (2x), last vs. Pepperdine 12/30/10
Field Goal Attempts
Season: -
Career: 3, vs. Nova Southeastern 11/16/09
Free Throws

Quigtar Season / Career Highs

Career: 3 (2x), last vs. Pepperdine 12/30/10

Career: 2, vs. South Carolina St. 12/12/09

Career: 2, vs. South Carolina St. 12/12/09

Points Season:

Rebounds Season: -

Assists Season:

Season: -<u>Career: 1, vs. South Carolina St. 12/12/09</u> Free Throw Attempts

Season: -Career: 2, vs. South Carolina St. 12/12/09

3-Point Field Goals

Season: -Career: 1, vs. Pepperdine 12/30/10

3-Point Field Goal Attempts


Season: -Career: 1 (2x), last vs. Pepperdine 12/30/10

Foul Disqualifications

Season: -Career: -

Minutes

Season: 2, vs. Appalachian State 12/30/11 Career: 3 (3x), last vs. Pepperdine 12/30/10



DURAND SCOTT Junior | Guard | 6-5 | 202



Scott Season / Career Highs Points

Season: 24, vs. Maryland 2/01/12 Career: 29, at North Carolina 3/2/10 Rebounds Season: 8, vs. Maryland 02/01/12 Career: 12, at UNCG 02/15/11 Assists Season: 7, vs. Maryland 2/01/12 Career: 10, at NC Central 11/14/09 2010-11 Opposition P Steals Season: 3 (5x), vs. Wake Forest, 2/18/12 20 4 Career: 4, vs. Minnesota 12/02/09 3 5 4 2 3 5 1 **Blocked Shots** Season: 2, vs. Rutgers 11/15/11 12 15 27 11 5 Career: 2, at Pepperdine 1/3/10 6 8 6 4 Field Goals 6 2 2 5 3 Season: 11, vs. Maryland, 2/01/12 9 16 14 4 Career: 11(2x), vs.Maryland 2/01/12 4 3 **Field Goal Attempts** 10 2 3 Season: 15, at Boston College, 1/29/12 12 15 10 9 Career: 17, vs. Minnesota 12/2/09 5 5 2 2 0 **Free Throws** Season: 16, vs. UMass 12/03/11 24 3 7 19 3 Career: 16, vs. UMass 12/03/11 8 10 5 1 **Free Throw Attempts** 3 3 4 5 2 Season: 18, vs. UMass 12/03/11 18 4 5 4 Career: 18, vs. UMass 12/03/11 21 3-Point Field Goals 1 6 Season: 2 (5x), last vs. Wake Forest, 2/18/12 17 10 3 3 2 Career: 4, vs. North Carolina 1/26/11 8 2 12 12 **3-Point Field Goal Attempts** 16 10 2 4 2 Season: 5 (2x), last vs. FAU 12/17/11 3 4 Career: 5 (4x), last , vs. FAU 12/17/11 6 15 3 **Foul Disqualifications** 1 6 Season: 1, vs. Maryland 2/01/12 13 2 10 12 Career: 8x, last vs Maryland 2/01/12 6 5 2 5 3 Minutes 19 442 Season: 45, vs. FAU 12/17/11 20 Career: 45, vs. FAU 12/17/11 19

The Bronx, N.Y. | Rice

2010 ACC All-Rookie Team | 2010 ACC All-Tournament First Team 2010 Four-time ACC Rookie of the Week

As a Junior (2011-12): Scored all of his team-high 16 points against UMass at the free throw line ... Handed out five assists to go along with five rebounds and two steals against FGCU ... Scored 19 points against Rutgers, added to five rebounds, four assists and two blocks ... Led all Miami scorers with 15 points in the Hurricanes' season opener against Tennessee Tech ... Also had five assists and six rebounds.

As A Sophomore (2010-11): Played in all 36 games, with 35 starts - the second most in program history, averaging 13.6 points -- second-best on the squad, 4.2 rebounds, 3.1 assists and a team-high 1.2 steals in a team-high 32.8 minutes per game, while shooting 44.5 percent from the field, 83.7 percent from the line and 39.1 percent from long range... Ranked among the ACC's leaders in scoring (12th), free throw percentage (3rd, 76th in the nation) and minutes played (6th)... His 1,182 minutes on the hardwood rank second-most in program history - just 14 minutes shy of the school record... Averaged a team-high 19.3 points, 3.3 assists and 3.3 rebounds over three NIT games, converting 50 percent from the field and 89 percent from the line... Registered 100 assists for the second-straight season, becoming the first Cane to do so since John Salmons in 2001-02... Malcolm Grant went on to dish out 100 assists as well, with the duo becoming the first teammates to notch consecutive 100-assists seasons since Thomas Hocker and Kevin Presto achieved the feat in both 1987-88 and 1988-89... His 225 career assists rank 15th in program history... Major improvement in his shooting percentage from the charity stripe (.670 to .837) and from beyond the arc (.276 to .391) between his first two seasons... Scored 10-plus points 29 times as a sopho-more, with six performances of at least 20 points -- including back-to-back 20-point games to open his second campaign as a Cane and a season-high 27 points in the win over Ole Miss (11/30)... Played at least 30 minutes in 29 games, including 20 straight (11/27-2/13)... Carries a seven-game double-figure scoring streak into next season... Pulled down five-or-more rebounds 14 times, including a career-high 12 boards at UNC Greensboro (2/15) to go with 12 points and a season-high tying three steals to notch his first career double-double.

As A Freshman (2009-10): Played in all 33 games with 28 starts, averaging 10.3 points, 4.0 rebounds, 3.4 assists and a team-high 1.2 steals per game... Earned ACC All-Rookie Team, ACC All-Tourna-ment First Team and Sporting News ACC All-Rookie Team honors... Four-time ACC Rookie of the Week -- the first Hurricane to earn the honor more than once... Became the first Miami rookie since Guillermo Diaz (2003-04) to score 20 points in multiple games as a freshman... His season-high 29 points at North Caro-lina marked the most points by a Miami freshman in over nine years... Tied an ACC freshman record with To assists and zero turnovers in his UM debut... Named "Outstanding Defender" at team's 2010 postseason banquet... Just the second freshman and fifth player in UM history to amass 100 points, 100 boards and 100 assists in a single season... With 113 assists, became first UM rookie in 15 years – since Kevin Norris posted 102 assists (1994-95) -- and the fifth UM rookie to top the century mark in assists... First Hurricane of any class to achieve this since Anthony Harris registered 133 assists as a sophomore (2004-05)... Led all freshmen and ranked 10th in the ACC in assist-to-turnover ratio (1.55:1)... Among the ACC's freshmen rookie in 2009-10... ACC freshmen leader in assists per game (3.4), and among the top six in scoring (10.3 ppg) and rebounding (4.0 rpg)... Averaged 14.7 points on 48.6 percent shooting from the field, with 5.0 boards and 3.0 assists over three games

his the ACC fournament... The only ACC freshman with two games of 10 points, five rebounds and five assists -- eighth best among all ACC players... His 29 points at UNC were the second-highest point production by an ACC rookie this season, the most points by a Hurricane since Jack McClinton's 35 versus North Carolina (2/15/09) and the most points by a Miami freshman in over nine years (since Darius Rice scored 31 versus Virginia Tech on 1/10/01).

High School: Ranked fifth in the nation among shooting guards by Scout, eighth by Rivals and 11th by ESPN... Af we-star recruit, also ranked among the top 25 overall players by Scout... Selected to play in the 2009 Jordan Brand Classic... As a senior, led Rice High School to the State Federation Class 2-A championship, earning tournament MVP honors after scoring 23 points in the title game -- including a three-pointer with 14.5 seconds left in regulation to send the game into overtime... As a junior, averaged 12.7 points, 5.4 rebounds, 2.9 assists and 1.6 steals per game en route to a 19-5 record and playoff run... Shot 89.7 percent from long range (26-29), 63.6 from the field and 75.6 from the charity stripe... Over his high school career, won two state championships and four city championships... Coached by Maurice Hicks... Played AAU basketball for the New York Gauchos who finished the 2008 season as the No. 1 ranked AAU program in the New York metropolitan area... Recruited by many of the nation's top basketball programs, including UConn, Pittsburgh, St. John's, Memphis, UCLA, Tennessee and West Virginia.

2009-10 Opposition P NC Central Nova South

Nova Southeastern14

UNC Wilmington

at Boston College

NC A&T 13 Bethune-Cookman 8

at Pepperdine

at Virginia Tech

Boston College

at Maryland

Virginia Tech

at Florida St

Georgia Tech at Clemson

at North Carolina

Duke

Virginia NC State

lorida St.

Wake Forest

Virginia Tech Duke

at Wake Forest

Wake Forest

at Virginia

South Carolina

USC Unstate

Minnesota

SC State at Stetson

FAU

Tulane

FGCU

<u>А</u> 10

32

6 4

4

8

4 3

2 0 BC

5 1 at BC

4

10

2 8

20

4

13 5 2 4

4 10 4 2

8 7 3 1

9 6

19

11

13 29

14

6

17

21

3 3

4 4

6 4 23 cksonville

at Memphis N.C. Central

at Rutgers McNeese St.

West Virginia

Oral Roberts

Pepperdine at Duke

at Clemson

Florida St.

at NC State

at Virginia Tech

Georgia Tech

Virginia at Wake Forest Duke

at UNCG

Clemson

at Florida St.

at Géorgia Tech

Maryland

Virginia UNC

Missouri St.

at Alabama

FAU

at FGCU

Ole Miss

Stetson UCF

Rice

Akron

Personal: Born Feb. 22, 1990 ... Brother to Alve, Rushell, Shemet and Lacey ... Majoring in business management ... Off the court, enjoys playing video games... Has two older brothers and two older sisters... Nickname is "Durand Durand".

CAREER	STA	TIST	ICS			Total			3-Point		Fi	ree Thr	ows		Rebo	ounds								Scor	ing
Season	GP	GS	Min.	Avg.	FG	FGA	Pct.	FG	FGA	Pct.	FT	FTA	Pct.	Off.	Def.	Tot.	Avg.	PF	FO	Ast.	T0	Blk	Stl	Pts.	Avg.
2009-10		28	917	27.8	126	277	.455	16	58	.276	71	106	.670	29	102	131	4.0	69	2	113	73	6	41	339	10.3
2010-11	36	35	1182	32.8	162	364	.445	27	69	.391	139	166	.837	42	110	152	4.2	93	4	112	100	4	43	490	13.6
2011-12	25	25	851	34.0	113	257	.440	17	52	.327	79	98	.806	36	90	126	5.0	51	2	84	45	5	28	322	12.9
TOTAL	94	88	2950	31.4	401	898	.447	60	179	.335	289	370	.781	107	302	409	4.4	213	8	309	218	15	112	1151	12.2

SCOTT 2011-1	2			TOTA	L		3-PT	5		FRE	E THR	ows		REBOL	JNDS									
Opponent	Date	GS	Min	FG	FGA	Pct	3FG	FGA	Pct	FT	FTA	Pct	0ff	Def	Tot	Avg	PF	FO	A	TO	Blk	Stl	Pts	Avg
TÉŇNESSEE TECH	11-11-11	*	36	3	12	.250	2	5	.400	7	8	.875	1	5	6	6.0	0	0	5	1	0	1	15	15.0
RUTGERS	11-15-11	*	33	7	12	.583	2	3	.667	3	4	.750	2	3	5	5.5	0	0	4	0	2	0	19	17.0
UNF	11-19-11	*	33	1	10	.100	0	1	.000	9	10	.900	0	3	3	4.7	4	0	1	0	1	0	11	15.0
FLORIDA GULF COAS	T 11-22-11	*	35	2	8	.250	0	3	.000	1	2	.500	1	4	5	4.8	1	0	4	1	1	2	5	12.5
at Ole Miss	11-25-11	*	43	3	9	.333	1	3	.333	6	9	.667	0	6	6	5.0	3	0	4	6	0	1	13	12.6
at Purdue	11-29-11	*	32	3	7	.429	0	2	.000	6	10	.600	1	1	2	4.5	3	0	2	1	0	0	12	12.5
UMASS	12-03-11	*	36	0	6	.000	0	0	.000	16	18	.889	2	4	6	4.7	3	0	6	1	0	1	16	13.0
MEMPHIS	12-06-11	*	32	4	12	.333	1	2	.500	1	3	.333	1	5	6	4.9	1	0	5	2	0	0	10	12.6
at West Virginia	12-10-11	*	30	3	10	.300	0	0	.000	0	0	.000	3	3	6	5.0	3	0	2	1	0	0	6	11.9
vs FAU	12-17-11	*	45	7	11	.636	2	5	.400	2	2	1.000	0	1	1	4.6	3	0	2	4	0	0	18	12.5
at Charlotte	12-22-11	*	35	7	12	.583	0	3	.000	0	0	.000	2	2	4	4.5	1	0	4	1	0	0	14	12.6
APPALACHIAN STATI		*	25	7	9	.778	1	2	.500	2	2	1.000	0	2	2	4.3	1	0	4	1	0	0	17	13.0
UNCG	01-02-12	*	36	5	10	.500	0	0	.000	7	8	.875	3	4	7	4.5	0	0	3	5	0	3	17	13.3
at Virginia	01-07-12	*	34	4	12	.333	0	2	.000	4	4	1.000	1	2	3	4.4	1	0	3	0	0	1	12	13.2
at North Carolina	01/10/12	*	38	4	12	.333	0	2	.000	4	4	1.000	1	4	5	4.5	3	0	3	2	0	0	12	13.1
CLEMSON	01-18-12	*	32	4	5	.800	2	2	1.000	0	0	.000	1	5	6	4.6	2	0	4	2	0	2	10	12.9
NC STATE	01-22-12	*	36	4	11	.364	0	2	.000	0	0	.000	2	4	6	4.6	5	1	3	4	0	3	8	12.6
at Georgia Tech	01-24-12	*	34	3	6	.500	0	0	.000	0	0	.000	0	6	6	4.7	2	0	2	0	0	2	6	12.3
at Boston College	01-29-12	*	32	8	15	.533	1	1	1.000	2	2	1.000	3	3	6	4.8	1	0	4	0	0	3	19	12.6
MARYLAND	02-01-12	*	40	11	14	.786	1	3	.333	1	2	.500	2	6	8	5.0	5	1	7	2	1	0	24	13.2
at Duke	02-05-12	*	35	3	12	.250	0	1	.000	5	6	.833	4	2	6	5.0	4	0	2	4	0	2	11	13.1
VIRGINIA TECH	02-09-12	*	28	1	7	.143	0	1	.000	0	0	.000	1	5	6	5.0	1	0	1	3	0	1	2	12.6
at Florida State	02-11-12	*	28	5	12	.417	1	3	.333	1	2	.500	1	4	5	5.0	1	0	3	2	0	2	12	12.6
NORTH CAROLINA	02-15-12	*	33	7	12	.583	1	3	.333	0	0	.000	1	2	3	5.0	3	0	2	2	0	1	15	12.7
WAKE FOREST	02-18-12	*	30	7	11	.636	2	3	.667	2	2	1.000	3	4	7	5.0	0	0	4	0	0	3	18	12.9
Totals		25	851	113	257	.440	17	52	.327	79	98	.806	36	90	126	5.0	51	2	84	45	5	28	322	12.9



ERIK SWODPE Sophomore | Forward | 6-6 | 230



Lake Elsinore, Calif. | Harvard-Westlake

As a Sophomore (2011-12): Grabbed a team-high eight rebounds to go along with six points, three steals, two blocks and assist against Rutgers ... Nearly passed his career high of 13 points with 11, and matched his career high in steals with three in the season opener ...He finished game with six rebounds and shot 62.5 percent (5-8) from the field.

As a Freshman (2010-11): Played in 29 games, making nine starts as a true freshman... Named to the 2011 ACC All-Academic Basketball Team... Averaged 1.4 points and 1.0 rebound in 6.5 minutes per game... After averaging just 3.8 minutes per game over the first 11 games this season, started eight-straight outings (12/22-1/23) - including five ACC games - for the Hurricanes with 14.6 minutes per game over that span, including a season-high 23 minutes versus Pepperdine (12/30).

High School: Named Mission League Most Valuable Player... The L.A. Daily News referred to him as the "most dominant boys' basketball player" in the San Fernando Valley... Rated as the No. 41 power forward by ESPN... As a senior, averaged 21.8 points, 8.9 rebounds, 1.6 assists and 1.5 blocks per game, converting 74 percent from the field and 71 percent from the foul line... Registered 16 games of 20-or-more points, including eight games with 30-plus points... Scored in double-figures in all but two games as a senior... Averaged 26.2 points per outing over his last six games... Picked up 12 double-doubles as a senior, including a 30-point, 21-rebound effort against South Hills... Turned in a seasonbest 40 points on 14-of-17 shooting from the field - adding a 12-of-13 touch at the charity stripe - in a win over Notre Dame Prep... Collected three-straight games of 30 points against Palos Verdes, South Hills and Calabasas... Picked up 2.8 steals per game... As a sophomore, helped his team to the runner-up title of the Mission League... Selected as an ESPN Rise California State Stat Star of the Week (Feb. 11, 2010)... Coached by Greg Hilliard... Played AAU basketball for Pump N' Run Elite... Attended the same high school that produced NBA players Jason Collins (Atlanta Hawks) and Jarron Collins (Phoenix Suns).

2009		_	-
Opposition	P	<u>R</u>	<u>A</u>
Jacksonville	0	0	0
at Memphis	1	0	0
N.C. Central	4	6	1
at Rutgers	0	0	0
McNeese St.	0	0	0
at FGCU	0	1	0
UCF	0	0	0
Oral Roberts	0	0	0
Rice	4	1	1
Akron	3	3	0
Pepperdine	13	4	1
at Duke	6	2 2	0
at Clemson	0	2	1
BC	4	1	0
Florida St.	5	2 0	1
at NC State	0		0
UNC	0	0	0
at Virginia Tech	0	0	0
Georgia Tech	0	1	0
Virginia	0	1	0
at Wake Forest	0	1	0
Duke	0	0	0
at UNCG	0	1	0
at Florida St.	0	1	0
at Georgia Tech	0	2	0
Virginia	0	0	0
FAŬ	0	0	0
Missouri St.	0	0	0
at Alabama	0	0	0

Swoope Season / Career Highs

Delate
Points
Season: 11, vs. Tennessee Tech 11/11/11
Career: 13, vs. Pepperdine 12/30/10
Rebounds
Season: 8, vs. Rutgers 11/15/11
Career: 6, vs. NC Central 11/19/10
Assists
Season: 2, at West Virginia 12/10/11
Career: 2, at West Virginia 12/10/11
Steals
Season: 3 (2x) , last vs. Rutgers 11/15/11
Career: 3 (3x) , last vs. Rutgers 11/15/11
Blocked Shots
Season: 2 (2x), last vs. UNF 11/19/11
Career: 2 (2x), last vs. UNF 11/19/11
Field Goals
Season: 5, vs. Tennessee Tech 11/11/11
Career: 4, vs. Pepperdine 12/30/10
Field Goal Attempts
Season: 8, vs. Tennessee Tech 11/11/11
Career: 8, at Duke 1/2/11
Free Throws
Season: 2 (3x), last vs. App State 12/30/11
Career: 5, vs. Pepperdine 12/30/10
Free Throw Attempts
Season: 4 (2x) last vs. UNF 11/19/11
Career: 7, vs. Pepperdine 12/30/10
3-Point Field Goals
Season:
Career:
3-Point Field Goal Attempts
Season: 1, vs. Tennessee Tech 11/11/11
Career: 1, vs. Tennessee Tech 11/11/11
Foul Disqualifications
Season: 2, last vs. Memphis 12/06/11
Career: 2 - 1 in 2010-11, 1 in 2011-12
Minutes
Season: 36, at Ole Miss 11/25/11
Career: 36, at Ole Miss 11/25/11

Personal: Last name is pronounced Swope ... Born May 8, 1992 ... Son of Denise and Gerald Swoope ... Brother to Devin Swoope ... Majoring in business marketing ... Attacks the basket with reckless abandon, and has the ability to finish plays in traffic ... Actor Astron Kutcher was his freshman football coach at Harvard-Westleke ... Has been practicing your for three years

Ashton	Ashton Kutcher was his freshman football coach at Harvard-Westlake Has been practicing yoga for three years.																								
CAREER STATISTICS Season GP GS Min. Avg				Δυσ	Total FG FGA Pct.			3-Point			Free Throws			0#	DE	PF FO Ast. TO				C+I		ring Avq.			
Season 2010-11	<u>ur</u> 29	9	<u>Min.</u> 189	<u>Avg.</u> 6.5	<u>- ru</u> 11	<u>rua</u> 25	.440	FG	FGA 0	Pct. .000	<u>FT</u> 18	FTA 30	Pct. .600	<u> </u>	<u>Dei.</u> 17	29	<u>avg.</u> 1.0	26	1	<u>451.</u> 5	7	2 DIK	<u>30</u> 13		<u>Avg.</u> 1.4
2010-11	19	8	257	13.5	22	43	.512	0	2	.000	8	16	.500	19	18	37	1.9	42	2	7	7	10	9	52	
TOTAL	48	17	446	9.3	33	68	.485	0	2	.000	26	46	.565	31	35	66	1.4	68	3	12	14	12	22	92	1.9

SWOOPE 201		TOTAL				3-PTS			FREE THROWS			REBOUNDS												
Opponent	Date	GS	Min	FG	FGA	Pct	3FG	FGA	Pct	FT	FTA	Pct	0ff	Def	Tot	Avg	PF	FO	A	T0	Blk	Stl	Pts	Avg
TENNESSEE TECH	11-11-11	*	30	5	8	.625	0	1	.000	1	2	.500	3	3	6	6.0	3	0	1	1	1	3	11	11.0
RUTGERS	11-15-11	*	33	2	2	1.000	0	0	.000	2	4	.500	3	5	8	7.0	3	0	1	0	2	3	6	8.5
UNF	11-19-11	*	33	3	3	1.000	0	0	.000	2	4	.500	2	1	3	5.7	4	0	1	1	2	1	8	8.3
FLORIDA GULF COAS	T11-22-11	*	22	2	5	.400	0	0	.000	0	0	.000	3	0	3	5.0	4	0	0	1	0	0	4	7.3
at Ole Miss	11-25-11	*	36	3	4	.750	0	0	.000	0	0	.000	2	1	3	4.6	4	0	0	2	1	0	6	7.0
at Purdue	11-29-11	*	19	2	2	1.000	0	0	.000	0	0	.000	0	1	1	4.0	5	1	1	1	1	1	4	6.5
UMASS	12-03-11		17	3	6	.500	0	0	.000	0	2	.000	1	1	2	3.7	3	0	1	0	1	0	6	6.4
MEMPHIS	12-06-11		15	1	4	.250	0	0	.000	0	0	.000	3	1	4	3.8	5	1	0	0	0	0	2	5.9
at West Virginia	12-10-11	*	14	0	2	.000	0	0	.000	0	0	.000	1	2	3	3.7	2	0	2	0	0	0	0	5.2
vs FAU	12-17-11	*	10	1	2	.500	0	0	.000	0	0	.000	0	1	1	3.4	1	0	0	0	1	1	2	4.9
at Charlotte	12-22-11		4	0	0	.000	0	0	.000	0	0	.000	0	1	1	3.2	1	0	0	0	0	0	0	4.5
APPALACHIAN STATE	12-30-11		5	0	1	.000	0	0	.000	2	2	1.000	0	0	0	2.9	0	0	0	0	1	0	2	4.3
UNCG	01-02-12		3	0	0	.000	0	0	.000	0	0	.000	0	0	0	2.7	1	0	0	0	0	0	0	3.9
at Virginia	01-07-12		DNP																					
at North Carolina	01-10-12		2	0	1	.000	0	0	.000	0	0	.000	0	0	0	2.5	1	0	0	0	0	0	0	3.6
CLEMSON	01-18-12		DNP																					
NC STATE	01-22-12		6	0	1	.000	0	0	.000	1	2	.500	0	0	0	2.3	2	0	0	0	0	0	1	3.5
at Georgia Tech	01-24-12		DNP																					
at Boston College	01-29-12		1	0	0	.000	0	0	.000	0	0	.000	0	0	0	2.2	0	0	0	0	0	0	0	3.3
MARYLAND	02-01-12		6	0	2	.000	0	1	.000	0	0	.000	1	1	2	2.2	2	0	0	0	0	0	0	3.1
at Duke	02-05-12		DNP																					
VIRGINIA TECH	02-09-12		0	0	0	.000	0	0	.000	0	0	.000	0	0	0	2.1	0	0	0	0	0	0	0	2.9
at Florida State	02-11-12		DNP																					
NORTH CAROLINA	02-15-12		DNP																					
WAKE FOREST	02-18-12		1	0	0	.000	0	0	.000	0	0	.000	0	0	0	1.9	1	0	0	1	0	0	0	2.7
Totals		8	257	22	43	.512	0	2	.000	8	16	.500	19	18	37	1.9	42	2	7	7	10	9	52	2.7

Fast Breaks: Garrius Adams

They are stories of perseverance. Stories about growing up, becoming men and being a part of a family. One-by-one, we hear from them. These are the Miami Hurricanes...

I was raised in Raleigh, NC. I was born and raised there. I was the only child and I had a lot of family to support me. When I was growing up I played basketball and soccer. Soccer was actually my first love. I played soccer until I was 13 or 14. It got way too hot in North Carolina, it's like a dry heat, so I just stuck with an indoor sport.

I started playing basketball when I was five or six. Probably because that's when those Fisher Price goals started coming out and I was dunking and all of your friends were talking about how high you could dunk on your Fisher Price goal.

I secretly wish I was five inches taller. I wish I was 7 feet. I feel like everything in basketball would be so much better if I was 7 feet.

I'm a Miami Hurricane because of my teammates, because of how they treated me so well on my visit. Also because I have a grandmother here and she always wanted me to visit more and it was awkward because I did not know I would be going here. Since I was an only child and really close to my family I thought I would stay in the state of North Carolina. But after taking a visit, I met my grandmother and just seeing her again here, I knew I would have another time here outside of school. She comes to games and tries to be the loudest one in the stands.

When I played basketball as a kid, I pretended to be Kobe Bryant, that was my favorite player. He still is, hands down. There was nobody else I imitated. I always watched Michael Jordan but Kobe was more of my time and he was doing all of the dunks and he was athletic and I stuck with him.

Playing basketball has given me something to do to keep me occupied and it is what I've been doing since I was a little kid. It's one of the best things I know how to do. It's kept me out of a lot of trouble.

My family is mostly from the East Coast. I probably have a family member in every state on the East Coast which is good because I always have support. My family is really strong and really close so my family is really big to me.

Competition is hard work and fun. Being born and raised in North Carolina, the ACC is everything. Competition is the most fun I've had, just being in this conference every night in and out.

The U is very family orientated and a really nice community. It's pretty much a small community and city and I really like it. I've been here for three years now. I haven't had any problems.

When I was introduced to Coach L I was very nervous and excited. I was excited to see what he had to say. When we first met him it was right when he had his conference and his excitement to me was just incredible. It was something you just had to be there to see it and you could tell he took his job very seriously from the first day. Ever since then we've had a good time.

The hardest part about being away from home probably family, especially when I have five little nephews and to not see them grow up

and they're growing up with all women. I don't really like that too much. I always wanted to be that male figure since I never had one. I had my father but I never had a brother. You miss a lot of events and stuff like that.

One thing everybody should know about Miami Basketball is it's a different team this year. Coach L is really doing a good job of setting down a great foundation of fundamentals. He's doing a really great job of just building character around the whole program and I think by the end of this year you'll definitely see the change and when you watch us play it's a big change.

I'm closest on the team with Durand and Reggie. Durand and I are in the same year. We're the only two left of our class. Because we're in the same year we're usually in the same housing. For example last year Durand and I were neighbors and we were the only two who were always together and had a lot of time together. Reggie and I are both from North Carolina. I knew him before I came here so we go home, we plan trips together to go home. I go stay with him and he stays with me so we're always together.

I'll never forget my visit to the University of Miami when I was in high school. I took a lot of visits before I committed here. The thing I won't forget is the family atmosphere. I felt coming down here, especially with my team, is kind of like I just fit in which is exactly what I was looking for. In basketball you're always getting better but sometimes with people it doesn't always work or it's just different from you. With this group here, we all fit together and I just felt at home.

Fast Breaks: Raphael Akpejiori

They are stories of perseverance. Stories about growing up, becoming men and being a part of a family. One-by-one, we hear from them. These are the Miami Hurricanes...

Playing basketball has given me the chance to travel to a lot of countries and meet a lot of people. Just have fun in general and get an education. Be in Miami, make a lot of friends.

I was recruited when I was in high school in Kansas by a bunch of different schools. Miami was a good place, I liked the coaches and the school. I liked that it was a small school. It's generally a nice place and they play in the ACC so that's really what drew me closer. I get to play against a pro every night and a good team or a good Hall of Fame coach or Hall of Fame coach in the making.

When I was introduced to Coach L he was a different breed I would say. He's just like my dad, a very straightforward person, a guy who looks you in the eye and tells you how it is. He's not going to be rude to you, but he's going to tell you. He is more fun than his age tells. He's 61 and he sounds like he's really old but he's like a 30 year old.

When I played basketball as a kid I pretended to be Shaq because I was the biggest person on the court and at that time and Shaq was winning all the rings with the Lakers. So I pretended to be Shaq for a while, then I pretended to be Tim Duncan. After that, I pretended to be LeBron James.

Lagos is full of too many people and traffic. That's the first thing that comes to my mind. You wake up in the morning and say you want to go from here to a distance of like South Beach, it would take you like two hours to get there because of the traffic. First thing that comes to mind is the traffic and the second thing is there are a lot of crazy people out there and a lot of fun people. I was back for a while to visit before I came back here for high school. My family still lives in Nigeria, all of them.

I just wanted something new. I had a scholarship to go to high school and I was good at basketball so I figured I would go [to the United States] and experience another world. It wasn't really tough, it was more fun and more of an adventure until I dislocated my ankle. That was really tough. That was in 2008 when I first got here. I couldn't play basketball for a whole year. I was basically useless to a lot of people, but some people were still kind to me until I got back to playing.

I'll never forget what my father told me when I was going to school in Nigeria and he was dropping me off. He told me "never cheat anyone and never allow myself to be cheated by anyone," so that's something I will never forget.

I secretly wish I played football. I see Calvin Johnson and Jimmy Graham and sometimes I think I could do that. On Sundays, everyone is wearing your jersey and you see old people going crazy. I think I can put on a tight end's jersey or a wide receiver's jersey.

My personal goals are to graduate with a mechanical engineering degree, to play in the NBA for a long time, to raise a family, and maybe be a lawyer some day.

When I was growing up I had a lot of fun with my sister. She was like my first best friend. We were together for a long time. Now she's grown and she's about to get married and it's just weird.

In mechanical engineering you just think about everything that works. Every single thing from the design of your spoons that you eat with, your house, your cars, your bridges and everything. Just anything that works. There's a process that makes it work. There's someone who designs it. There's a calculation.

To be an engineer you have to be perfect. Every little thing is in detail. The end of the bottle cap of a bottle is in detail. So in basketball, every little screen set, every angle of the screen, every turn, the way you stand to get a rebound, everything is in detail. There's a place you have to be for that to work. The spin behind the ball, the arc, when you shoot the ball, the form. So that's how mechanical engineering transitions to the court on every play. Everything is in detail.

My dad got married twice. We have six kids in my family and growing up was very fun because there was never a dull moment and there was always something going on. There's always a fight, and after a fight there's always laughter so it was fun. We went to church like three times a day so we grew up being Christians and tried to live life the best way we could and be nice to other people, hoping that people would be nice to us.

At the U I've learned so much from my professors, especially Dr. Rahm. He's a pain in the rear but he's a good guy. He really knows what he's saying. He's someone who is really good at what he does. I also learned a lot from Coach Haith when he was here. He was a nice person and he always took interest in what you did, how your life was. Also from Coach Larranaga. He has a winner's mentality. He knows how to do things the right way from the smallest things to the hardest things. He tells you to try to have class and attitude and be a good person overall.

My favorite thing about being a part of the U family is that everyone knows everyone. I know all the football players, they all know who we are. I know all the swimmers, names and last names. All the rowers, all the athletes. It's like a little family. The U is like a little cult where you go outside and you represent and someone throws the U up and you go hyper.

I am a competitive person. I hate losing. I learned to suck it up when you lose. Sometimes you play really well and you still lose, but being a competitive person gives you an edge to keep going and you know that you can win more than you lose. Everything I do, I do it hard and I try to do it well to the best of my abilities. Competition at the U is good. We have teammates who don't like to lose either so it makes it more fierce while you're competing against each other.

Fast Breaks: Rion Brown

They are stories of perseverance. Stories about growing up, becoming men and being a part of a family. One-by-one, we hear from them. These are the Miami Hurricanes...

The U means great tradition and pride, lots of pride.

My family means the world to me. Everything I do is for them.

Playing basketball has given me great opportunities and a chance to see places I never thought I'd ever see like Arkansas and Vegas, I had never been to Vegas. I went my senior year in high school to an AE tournament. So just basketball has allowed me to see amazing places that I never thought I would ever see in my life. It also allowed me to come to college to get a free education, travel the world. It's just a great experience.

I like to swim. That's the first thing that came to my head. My dad taught me how to swim when I was two years old. So I have always loved water. I love going to the pool and swimming, diving, actually, if I wasn't playing basketball that's probably what I'd be doing. I didn't swim in high school, we didn't have a team in high school, but In middle school I did. My best race was just a regular freestyle.

When I was introduced to Coach L we all met him in the conference room. He came in with a big smile, shook everybody's hand. The look in his eyes was just funny, I could just tell that he was like, 'Okay, this is going to be good'.

I started playing basketball when I was in sixth grade, it was rec basketball, my first time playing organized basketball. The most I remember was, I actually shot one in the wrong goal my very first game. I'll never forget that.

The hardest part of being away from home is not being able to see my son. I have a four-month-old son. So that's probably the hardest part about not being home. I'm always thinking about what he's doing, he might be doing something new today. So that's probably the hardest part.

I've learned from Coach L, that patience is a virtue on the court. Slowing everything down, that's the best thing that I've learned. I was always in a hurry, everything I did. Basically, if I have the ball in a pass or a shot situation, I see it, I look at everybody around me and think 'Okay, is this the right thing to do right now', instead of just rushing into it. It's like "is this the best shot or is this the best pass, is there somebody else open?" So just slowing everything down in my head and just knowing that I don't have to do everything right away. I can take my time and make the right play.

I was raised in Savannah, Ga., for about four or five years then I moved to Hinesville, Ga., and played high school basketball there, and then here at Miami. We had the southern hospitality down there so everything was real respectful with 'Yes ma'am, No ma'am'. You never talked back. Everything that they said that's what happened.

When I was growing up I would actually say that I had a great childhood. My parents were always there. I was their only child, and my parents were always there. My dad was basically like a brother to me, also. We did everything together; football, basketball, everything. We had a real great family and they were always there for me. They did everything for me. They are still there, every step of the way.

When I played basketball as a kid, I pretended to be Tracy McGrady. That was always my favorite player. I just liked his style, just everything about him. He always looked so sleepy, like he wasn't going to do anything and then he has the ball and he's going at you, so it kind of throws you off. And a lot of people say I played like him when I was younger because my face never changed. I had no emotion, so that's probably who I looked up to the most.

I'll never forget when I got chased by a dog and I had to jump on top of a car and my knee went through the windshield. My whole body ended up in-

side the car. My knee just broke and shattered the windshield. I had to get nine staples in my right knee. That's probably why the reason I have tendinitis in both my knees too. I'm sure that didn't help.

I am a Hurricane because I wanted to play in the ACC. I grew up watching my dad play at Georgia Tech and all the ACC teams. I just felt like this would be a great place to live. They had a great coaching staff before and they have a great coaching staff now, so it felt like this is where I belong.

Some of my personal goals include just being successful in life whether that be playing basketball or doing other things. I want to own my own restaurant, so just doing that and just being successful and able to take care of my family. I want to have an Italian restaurant. I just always had it in my mind because the way my name is spelled everybody would call me 'Rion' (Ree-on). And I just thought it sounded Italian. So I could have a restaurant called Rion. I just always had that in my head. But it might not work out like that. My favorite Italian meal is just regular pasta. I like chicken Alfredo and pasta with the meat marinara sauce, basically spaghetti. Those are my two favorites.

At the U, I've learned so much from Reggie Johnson. He was one of those people that when I first got here he was always in my head. I got tired of him, he got on my nerves, but when I really think about it, he was always trying to help me and guide me through the little things. Even off the court stuff that I was going through, like problems with school or personal stuff from home I was letting get to me. He would always talk to me, and tell me 'Hey, you've got to leave that outside for right now, you've got other work to do. If you do this, everything else will take care of itself." I learned a lot from him.

My favorite thing about the U family is that we are very close knit. We do everything together. We go out to eat, everybody goes. We go hang out and play video games, everybody is there. It is just a great family atmosphere. Everyone is laughing and joking, I love these dudes, it's just funny.

In high school I tried to score 40 on this one kid I didn't like. He was just one of those kids that ever since we were little, playing rec ball together, we just always grew up going at each other. So in high school we met one time, and I really wanted to score 40 on him, and I actually scored 42, it was my career high in high school.

I didn't think I would be playing college basketball at around ninth or 10th grade. It got a little frustrating for me. Things weren't working out. In my mind I wasn't the player that I needed to be to get to college. But, of course my dad stayed on me, we worked hard, I worked hard from the 10th to 11th grade - it basically felt like I was in college already. Waking up at six in the morning, I woke up shooting in the gym at the YMCA before I would even go to school, and after school I had to meet my dad over there. He stayed on me, so that's what I have to say about that.

We have great competition in the ACC. The games we play every day. Everything is in the margin of two to three points, so the plays you make at the end determine whether you lose by two or three or win by two or three. And with Pitt and Syracuse coming into it, it's about to be even better.

I secretly wish that I was about 7'2". I just always had it in my head that I was going to be seven feet tall since I was little. My dad is 6'6 and I'm 6'6, too, so it's just my imagination, but I thought was going to be seven feet.

Georgia is home. That's where my family is. That's my love. That's what I do it for, Georgia.

Fast Breaks: Bishop Daniels

They are stories of perseverance. Stories about growing up, becoming men and being a part of a family. One-by-one, we hear from them. These are the Miami Hurricanes...

Playing basketball has given me the opportunity to do many things that my family has never done before. I'm the first in my family to actually go to college and do something better with my life, rather than being on the streets or something like that.

When I was introduced to Coach L, I was at my house. I didn't know too much about him. He came down to try and convince me to stay with my commitment to Miami. I didn't know too much about his background, but he explained a lot, about what he's been through, who he knows, all of that. It made me realize that he's a good man all-around and coaching-wise.

When I played basketball as a kid, I never really pretended to be anybody else. As I was growing up, mostly I was into Michael Jordan. Everybody will say he's the best, if you watched his games and saw what he was doing, so I tried to be like him but I want to be one of the greatest.

The hardest part of being away from home is the food. Being so far away, the food is just not the same down here. I'm not used to eating fast food or any of that. I'm used to home-cooked meals, which I don't have here.

The U is about legacy. The swagger about it, the toughness, the simple fact that it intimidates people when they step on the field or the court, that's what the U is about.

At the U, I've learned so much from everybody. I've learned the same amount from every individual I've encountered. I don't think I've been here long enough to say one person more than another.

Some of my personal goals are to graduate from college and make it past just college basketball. Maybe become a professional, either overseas or in the NBA.

Dunking is in my genes. When he was younger, my dad could do basically the same things I can do and probably even more. Athleticism is in my genes. The reason why it stands out is because it's entertainment. More people like to see a dunk than a jump-shot or lay-up. The more you dunk, the more entertaining it is, and that's just how the hype comes.

I don't think people realize how fast I am until they actually see me on the court or see me play themselves. When Coach L came to me he told me he was looking for a running team, and that's the type of system he liked. To get as many basket attempts as possible, I think it should help a lot, getting up and down the floor as fast as we can. **My pull-up jumper** and decision-making are two of the stronger assets of my game. If you've never seen me play and only seen highlights, you wouldn't know that.

Everybody on the team is equally close. We all hang out, go out together, whether it's to the movies or going out to eat, we're all equal. There are no cliques or anything, we're just one big group.

Word of God was a great experience. I was there for three years, and was there for John Wall's senior year. It was me and Dez Wells (Xavier) carrying on the legacy. There were ups and downs. We were tired from traveling and all that, but at the same time, we got to experience a lot of things kids don't experience. The things we got to do, and the people we played with, are remarkable. There's nothing better than to do something at your best, and that's what we did.

We went hard every day at Word of God, even with each other, just fouling hard and playing physical. We did whatever it took for us to get better. Going out there and doing it on the court, it was a great experience for all of us.

I have everything I want. I'm satisfied with what God gave me. He gave me what He gave me for a reason, so I can't say I wish I had something else. If anything, I wish that, even though I work hard, that I work even harder. There are no physical attributes I wish I could have or anything like that, it happened for a reason.

Family is first. Whatever I do, I always have in my mind that I'm doing it for my family. I haven't always had the best of anything, so I do it for my family back home, my friends, my circle. I don't have a big circle, but I do it for them. I'm just trying to make it like everyone else.

I was raised to never quit. That's one thing my mom and dad instilled in me growing up. Through tough times, when certain situations didn't go my way, they told me to never quit. No matter what it was either. It could be to the point where I'm in the worst situation possible, but they never wanted me to quit. I always take situations like that, put the blame on myself, and see what I can do to make it better.

Fast Breaks: Julian Gamble

They are stories of perseverance. Stories about growing up, becoming men and being a part of a family. One-by-one, we hear from them. These are the Miami Hurricanes...

I was raised in many different places. I moved around a lot as a child and met a lot of different people so that makes me very social, very easy to get along with and very outgoing. It helps me very easily adapt to different situations.

I started playing basketball when I was young. I grew up in North Carolina. It's a basketball state. I grew up around the ACC. I grew up watching North Carolina play. The Tar Heels were my favorite team, obviously not anymore since we play them, but where I grew up definitely influenced me to play basketball. I started young, probably around five.

My favorite holiday is Christmas, not necessarily because of getting gifts and giving gifts but because of the theme of the holiday and being with family and being able to give people gifts. Not necessarily things they can see, like material things, but things they'll remember for a long time and things that will change people's lives.

Nobody knows that I can cook. I've never even cooked for anybody but I can cook for myself. I have to eat, I eat a lot. I learned how to cook at a young age because my mom would travel a lot. I'm really good at making French toast. I lived one week straight off of just French toast.

To be a Miami Hurricane means a lot. I take a lot of pride in it. When I go home that's how people identify me as I'm the guy who went to Miami. Especially where I'm from, not a lot of people made it out. It's definitely a pride thing and I represent it everywhere I go with that in the back of my mind I know that I have to carry myself in the correct manner at all times.

Right now I'm listening to J. Cole. He's from North Carolina so it's like a sense of pride thing and when I listen to music I like lyricists and people who talk about different things in a song. Not something you can just listen to once and get it or just a catchy beat. I like a lot of music with content in it so it's definitely on repeat right now.

If I wasn't playing basketball I would be coaching somewhere or broadcasting or doing something with video. I'm very articulate and it's easy for me to talk to people. I don't get nervous in front of large crowds. I like teaching and I love basketball so all of that helps me to do some stuff now, especially since I started doing it at such a young age.

When I was younger I wanted to be a professional basketball player. I never thought I would make it to this level or have the opportunity to be able to play pro after college. Just to be here is a dream come true but I know I still have a long way to go.

My family is probably the most important thing in my life. My family is my motivation. I do everything for my family. I talk to my mom all the time. I have my mother, my sister and my grandmother's names all tattooed on my arm, I see it every day. Family is definitely a very important part of my life.

Legacy it is what you make it. I think some people put more of a premium on it than others, but I really feel like when it comes to legacy, most of your legacy is made off the court than on the court within your career here. Of course you can make great moments on the court and people will remember that, but I think people remember more so who you were than how you played.

My favorite UM athlete is Jacory just because of the type of person he is. I know him and he's very humble, he's very intelligent and with the type of scrutiny he's under every game, one mistake people turn on him and he's still the same person, he doesn't change. I definitely look up to him in a sense of adversity and I hope our team can do the same.

The U is a special place. I committed to come here before I even saw the campus. I just had a good feeling about the coaching staff and the people here. Once I met the team, it's a real family atmosphere and everyone is so close-knit you can walk around and all of the athletes know each other and speak to each other when we see each other and it's just a very unique place. It's definitely one of a kind.

At The U, I've learned so much from Adrian Thomas. He just left and it's crazy because I'm in a similar situation. He was here for six years because he had two season-ending injuries and now that I have a season-ending injury. I kind of get to go down that same path and I just hope I can be half the person he was because he definitely dealt with adversity and still kept his head high and came out on top.

Before every game I try not to think about the game as much as I try to stay focused on the team and my teammates and go out and do anything possible to help them win. Not go out and score 20 points but if I need to get a block to win the game or a couple rebounds, I'm fine scoring no points and getting two rebounds and a block to win the game. I don't really care about stats.

My favorite movie is I'd have to say Friday After Next. I watch so many movies I don't have one favorite but that's just the one I'm watching the most on Netflix all the time.

Fast Breaks: Malcolm Grant

They are stories of perseverance. Stories about growing up, becoming men and being a part of a family. One-by-one, we hear from them. These are the Miami Hurricanes...

I started playing basketball at the age of four. When I was young and my parents wanted me to stop crying they would put on Michael Jordan "Come Fly with Me" and I would sit on the end of the couch and watch the whole tape.

My family is my whole life. I love them. They've been with me through thick and thin and I don't know where I would be without them.

The U is a family-oriented place. I'm so glad I came here and I'm always going to be a part of the U.

Playing basketball has given me so many experiences. It has shown me that I have truly been blessed and I'm just thankful every day that I'm able to play the game. I've been able to travel around the world. I've been to France because of basketball. I've played in the world's most famous arena in Madison Square Garden, so the game means everything to me. Basketball has given me so much joy. When I'm having problems off the court, those problems go away when I step on the court because it's something I love doing. It's my life. Hopefully, one day when I have kids, I can pass it on to them.

I like to play video games, watch movies, and sing in the house, stuff like that. I play NBA2k the latest one, Uncharted, things like that. When I get my vocals warmed up, I think I can compete at a high level.

When I was introduced to Coach L I started smiling. I was happy to see him. I remember playing against him when I was at Villanova. So I wanted to see if he would remember me and surely he did. He said "I hope you're going to hit as many threes for us as you did against us."

The hardest part of being away from home is missing my family every day, especially my niece and my nephews. I love them so much and I don't get a chance to see them a lot, so when I go home I try to make sure I'm around them and show them how much I miss them.

I can't lie I'm addicted to my phone. Everybody always gets on me. I'm always texting. Always on the phone. I'm just talking to family members and friends or sometimes I'm just on Google looking up stuff. My best Google search is looking at Beyonce's photos.

I've learned how to be a respectful young man, how to carry myself with class and treat others with respect. My family, my mother and my father taught me those things.

I was raised in Brooklyn, N.Y. I love Brooklyn. It's everything that I am because I was born there. It's just fun to be there and I miss all my friends and just the environment.

In my house growing up on Saturdays, early in the morning, like eight o'clock I was bouncing the ball, throwing the ball on the walls. My brothers and my mother would be yelling saying "Sit down, stop dribbling!" But my father would be like "Hey, this is your dream, keep doing it." So that was my house every day, especially on the weekends.

When I was growing up I thought I was a Power Ranger, especially the green one, Tommy. When the show came on and Tommy wasn't on there I was mad because that's who I wanted to see. I used to mimic him in class and at home sometimes.

When I played basketball as a kid, I pretended to be Michael Jordan. I was at the house with my Fisher Price rim dunking with my tongue out, trying all kinds to dunks, breaking plants in the house. I was doing all types of stuff. Then I also thought I was Kenny Anderson. I thought I was my brother Lavar Grant. Every other day I was somebody different. I had everything that Mike had, including the shoes.

I'll never forget the first time I met Michael Jordan. It was after his game, we all took a picture and I was just staring at him because I couldn't believe the man I looked up to for so long was right in front of me. I took a picture with him then I spoke with him and asked him how he used to make those unbelievable shots. He told me he used to practice them all the time, and that's one thing I remembered.

I'm a Hurricane because I wouldn't have it any other way in the world. I bleed the green, the white and the orange so that's where I want to be for life. Some of my personal goals especially this year, I want to be Player of the Year, I want to be first team AlI-ACC. Hopefully, God-willing, I'll be able to make it to the NBA and take care of my family and my neighborhood. I want to be able to come back and give tournaments and show my face and show that just because I made it, I haven't changed. I'm still the same person everyone knew when I was growing up and I appreciate what they all have done for me. The whole neighborhood knew me because they knew my father. Everyone knew my father. Every time I walk around they said "that's pops", they called my father pops. Just growing up, whatever park I went to, everyone knew me and made sure I stayed in line and didn't get in trouble. If I make it, I'll let those people know I remember that.

At the U I've learned so much from my teammates and my peers. Just interacting with them and they're always with me when I'm going through things. Lance Hurdle really took me under his wing. He's a former player on the basketball team. That's my brother and my right hand man. When I got here he definitely took me under his wing and to this day we're still close.

My favorite thing about the U family is how loving it is. When we're playing, you see other sports in the arena cheering us on and vice versa. When those guys are playing football or women's basketball, we're in the stands cheering for them. So I like that and appreciate that.

One thing people need to know about UM hoops is that we're going to be really good this year and we're going to get to the tournament. From this year on, we're going to be an elite basketball team.

I didn't think I would make it this far in basketball. You know I was just playing the game and you never know what happens in life. It just shows that if you work hard and believe in God and just let him take care of it, then anything is possible.

Competition is everything to me. If you ask Durand or Reggie, when I'm in the room playing a game and I'm losing, I've broken plenty of things, punch walls. I can't lose. I can't control it so sometimes I get beside myself and I have to control myself a little bit.

I like to compete against North Carolina and Duke. Everybody looks at them as the standard of success and they're the best team. So anytime I get a chance to compete against them I always want to come out on top.

I'm looking forward to playing against every player. Whoever steps in front of me, I want to make sure they remember that name.

I secretly wish I could fly. I don't know why but sometimes I find myself in the room and I just wish I could get up and fly to this place or that place. I guess it's because I watched Superman when I was younger.

New York is a place where dreams come true. (big smile) The Big Apple. If you can make it there, you can make it anywhere.

Fast Breaks: Justin Heller

They are stories of perseverance. Stories about growing up, becoming men and being a part of a family. One-by-one, we hear from them. These are the Miami Hurricanes...

I was raised in Boca Raton by my mom and dad. I was always brought up to set goals that I wanted to achieve and to try my hardest in everything I do.

Oldest nickname I've ever had is J. Bird from Taurean Green, who was someone I looked up to as a kid and he went on to win two champion-ships at the University of Florida.

Right now I'm listening to J. Cole's first album The Sideline Story because in his music he talks a lot about overcoming obstacles and things that I can relate to.

After college I want to get a law degree to use in the business world.

One thing everyone should know about Miami Basketball is that inside the locker room there are some of the craziest guys you've ever met but outside you wouldn't know it.

At The U, I've learned so much from Malcolm who, as a junior last year when I was a freshman, really taught me a lot about life and always made sure I was okay.

Before every game I'm usually with Durand and we go to the mall or something.

Coach Larranaga is a really old school guy. He knows a lot about basketball and his main thing is he likes to do things the right way and he's a great guy for the program.

Fast Breaks: Reggie Johnson

They are stories of perseverance. Stories about growing up, becoming men and being a part of a family. One-by-one, we hear from them. These are the Miami Hurricanes...

I was raised in Winston-Salem, N.C.

I started playing basketball my sophomore year of high school.

My favorite holiday is Christmas because I think it's time to be with your family and give. I love giving.

Nobody knows that I can sing. Nobody besides my roommates. I sing in the shower.

To be a Miami Hurricane means is a great honor because of the legacy here so I am very proud to be a Hurricane.

The oddest nickname I've ever had is Big Johnson. That's what my teammates made up.

If I wasn't playing basketball I would be I would be in the Worldwide Federation of Wrestling. I would be wrestling right now. I'm like The Rock a little bit mixed with a little bit of Rock Legend.

When I was younger I wanted to be a firefighter. I had a thing for being a firefighter and saving lives.

My family is crazy! They're my biggest fans. They always support me no matter what. They're always going to help me out in my tough times, Winning a game is everything. That's why I play the game of basketball. It means a lot to me.

I secretly wish that Jay-Z didn't have Beyonce and I could marry her.

Legacy something that is important to you as far as what do you want to be known as when you leave. When I leave Miami I want to be known as a guy who worked hard, played hard and brought excitement to the fans.

My favorite current UM athlete is Mike James on the football team. I love the way he plays. He plays with a passion. Mike James is a good dude overall so I'm pulling for him.

Blocking is what I do! I block shots. I swat them. When you go in that lane, expect to go into the stands because I'm blocking that shot!

Becoming a man is something I had to do coming to college. I could have gone to Wake Forest which is a closer school to where I'm from, but I felt like I needed to go away and veer off a little bit. In high school my mother still washed my clothes and cooked for me so I had to learn how to do things in school and now I feel like I'm more prepared for life.

The U is one of the best colleges in America, if not the best. There's a lot of history in the program and it's a well-known institution.

I'm afraid of two things: snakes and spiders. You can put snakes and spiders around me and I'll tell you any type of secret.

After college I want to play in the NBA. Career-wise, I want to do something with kids. I want a Big Brother type of program with kids and get them going in the right direction and get them on the right path to do good things in life.

One thing everybody should know about Miami Basketball is this year the team will be on the rise. Everyone is returning and I really can't wait to get out there and start competing.

At The U I've learned so much from my former coach, Coach Haith, who obviously is not here now. He taught me a lot about on and off the court things. That's the guy I really learned a lot from coming down here and first being away from home.

The most influential person in my life is my mother and grandmother. They're the two I always turn to when I need advice for most things. They always work hard for everything, they were never given anything. My mother supported me and my little sister by herself and sometimes she didn't eat and that right there showed me what type of hunger you need just to survive in life.

In March I want to be dancing. I want to be out of class, dancing. I want to be in the tournament, just making the Hurricane family see excitement for the basketball tournament in March.

I never thought that I could be gone from my mother this long. I've been gone for four years and I'm always calling every day, but I'm adjusting.

Before every game I pray, always to the man above. I go through the same ritual doing the same thing over and over. I get the team going. My favorite quote is "he who works the hardest reaps the greatest rewards." That's from my high school coach. He always used to say that.

Fast Breaks: DeQuan Jones

They are stories of perseverance. Stories about growing up, becoming men and being a part of a family. One-by-one, we hear from them. These are the Miami Hurricanes...

I was raised on the east side of Atlanta, Stone Mountain to be particular. I grew up very involved in sports.

I started playing basketball when I was a kid, like six or seven years old. I always liked the sport but I didn't get serious about basketball until I was 15.

My favorite holiday is Halloween, because you get free candy.

Nobody knows that I can cook. I'm very skilled in the culinary arts. I can make a number of things, like baked chicken, spaghetti, just the usual. Then I can go into steak, depending on how you want it cooked. I just recently learned how to sauté and marinate steak. For Memorial Day, I marinated steak for like three days and baked it, then put it on the grill to give it that smokey taste.

To be a Miami Hurricane means it's always you against the world.

The oddest nickname I've ever had is G-Money. My uncle gave me that nickname.

Right now I'm listening to old Southern blues. I'm a big fan of Sam Cook, Otis Redding, Johnny Taylor. Old school stuff.

If I wasn't playing basketball I would be an entrepreneur. I would be in the beginning stages of starting my own business.

When I was younger I wanted to be either a Power Ranger or an NBA player, so it was pretty cut and dry for me.

My favorite UM athlete is Sean Spence. The kid is phenomenal. He's a beast.

The U is very family-oriented. It's a close-knit community. Everyone is in-tune and close with each other.

I'm afraid of the little lizards you see running around when you're walking to class.

After college I want to start my own business. I'm not really sure in what field or what my expertise would be, but I want to start my own business.

One thing everyone should know about Miami basketball is we work extremely hard and we're extremely dedicated to bringing positive results to the school.

In March I want to still be playing.

I never thought college would be this hard. When I was a kid, I always watched A Different World. I always thought college would be like two or three hours of class and the rest was casual or leisure time.

My favorite quote is "the harder you work during peace, the less you bleed during war." My high school coach used to always tell us that, but he was known for always taking other people's words, so I don't really know where it originated from.

Before every game I like to relax and unwind. Usually I'll go to a movie or do something relaxing to get my mind and my focus off of the game.

My favorite midnight snack is eating cereal. I feel like cereal is the perfect balance of food and hydration (laughs).

Coach Larranaga is probably one of the most upbeat and energetic coaches I've ever played for. He knows exactly how to get the best out of all of his players.

My favorite movie is Antwone Fisher, because it moves you on so many different levels. It really taught me how that you never really know what type of person you are dealing with or other people's experiences until you know what type of obstacles they've overcame to get to where they are now.

The actor I would want to play me in a movie is Soulja Boy (laughs). Just kidding. I would say Denzel Washington probably because he's the greatest actor of my lifetime.

Fast Breaks: Kenny Kadji They are stories of perseverance. Stories about growing up, becoming men and being a part of a family. One-by-one, we hear from them.

They are stories of perseverance. Stories about growing up, becoming men and being a part of a family. One-by-one, we hear from them. These are the Miami Hurricanes...

My family is my number one fan. They always come to the games. They always talk to me when I'm down or if I need advice or something like that. So yeah, number one fans. They live pretty much everywhere: Cameroon, France, Tampa and now West Palm Beach. My mom is here staying in West Palm, and my dad comes back and forth.

Playing basketball has given me an opportunity to travel everywhere. I've been to France, Russia, L.A, and all over America. I feel like I've been on vacation my whole life just traveling everywhere.

I came to the United States from Cameroon after stopping in France first. We came here for a vacation and we actually met Alonzo Mourning on the street in Coconut Grove. I was about 13 years old when I met Alonzo. I was so scared. He was so tall and big. It was funny. He was like "This kid has got to play basketball". So my parents started thinking about it and when we went back home, they put me in a camp in France and I guess the coach liked me. So they were like "All right you have to stay". I went to school there for a year. I went to Russia for a tournament and I did pretty good. There were high school and college scouts and they said I should come to America and play.

The U is a family too. A family away from home. The students, everyone. Everywhere you go you hear about the U. Everybody wants to be a part of this and I'm happy that I am.

I like to play video games and people don't know but I like to read books. I like science fiction, action, Sherlock Holmes books. Intriguing stuff. I like NBA2K12 right now. Still trying to figure it out.

When I was introduced to Coach L I was surprised. He has a lot of energy. I didn't know what to expect when he came here. The guy knows what he is talking about, and he really wants everyone to get better every single day.

The hardest part of being away from home is home food. Especially coming from overseas, the culture is different. I miss my mom's food even though I get it once a week. It's just different. We eat like frog legs. They don't have it here, or I haven't found it yet. I like pasta, chicken carbonara, stuff like that.

I was raised in Africa for half my life, France for another half, and then here. I was raised to be the best kid, the most polite. I have three brothers, all here in Miami. One goes to school here. My littlest brother is going to school in Broward, playing basketball. He's pretty good too.

When I played basketball growing up I pretended to be Magic Johnson. Even though I'm pretty tall, I always liked to handle the ball and give nice passes. I like Magic.

I'll never forget the first time I met Alonzo Mourning. That's really what pushed me to play basketball. He came to me, shook my hand, and said "This kid has to play basketball. He's going to be pretty good". After that, I never stopped watching him. He's just a great player. I'll never forget that. What did he see in me? I think it was my hands. I had the big-

gest hands for a 13-year-old. So it was like "he has to play basketball. He's going to be tall." And he was right. I don't even know if he remembers it. We were just walking around. It was here at the Grove. I got a picture and an autograph. I still have those in a little book in West Palm.

As soon as I came to Florida, I knew I was coming to Miami. Just knowing that the Heat were here, a city with basketball players. I knew I was coming here.

I'm a Hurricane because the family, the atmosphere, just the city of Miami. The students here take a lot of pride in the school and the basketball team. Even though sometimes we have bad seasons and good seasons, they're always here. So that's something I like about the students, they really take pride in the U.

Some of my personal goals are to play professional and just help this team and play well this year for the team.

At the University I've learned so much from Coach L. Everything from being a basketball player to taking care of business off the court and how to approach stuff. Just growing up as a man.

Once thing everyone should know about UM hoops is we are going to be tough minded. We're going to play hard. It's going to be different on defense. We're going to run, it's going to be fun for people. They're going to see a lot of running, layups, dunks, it's going to be fun.

I never thought I would be here. Like I said, basketball took me a lot of places and I would have never thought I would be here

Competition is great. I love it. You have to be competitive in life. From video games to who finishes a meal first, I love competition with anybody.

If I could play against any team, it would be Kentucky because they have a great team and great hype. You always want to play the best. I would have said North Carolina but we're playing them.

I secretly wish that I could dance. I can't. I tried to many times. I got the video and I think I can dance, but I can't. Sometimes, I try to have Malcolm help me, but he moves too fast for me. I tried to Dougie, I tried moonwalking, it's too hard. I'm good with the two steps, but after that I don't really do anything.

Cameroon is a great country. It's my home country, I love it. When I was there, there were really no worries. You know everybody because the country and city is so small. I just love it. The whole city knew me. I was one of the tallest kids. We were always outside with our friends, too, so everyone knew. My parents are from Cameroon. My mom grew up in France. My dad was born in France but raised in Cameroon. I was born in France too, but we're all Cameroonian.

Fast Breaks: Shane Larkin

They are stories of perseverance. Stories about growing up, becoming men and being a part of a family. One-by-one, we hear from them. These are the Miami Hurricanes...

My family is supportive. They've always been behind me with everything that I have done. Even though my dad wasn't always there due to baseball, my mom was always there for me, taking me to all of my games. My dad would talk to me after every game to see how I did and provide information on how I can improve. I have two sisters. My little sister is a young diva. She likes to sing and she's trying to do well in that so I support her with everything she does. My older sister played lacrosse in high school. Now she's at a cosmetology school doing make-up. I have a little brother. He's not my blood brother but he lives with us because he wasn't in such a good situation at home. We became friends my junior year of high school and he just moved in, his senior year and my freshman year of college. We just became best friends. We talk about everything, he's just like my little brother.

I like to joke around and have fun. I like playing video games and listening to music. I like having fun, playing around and having fun with everyone. My favorite videogame is 2k12. Everyone on the team is playing it but I would say I'm the best. I haven't played anybody but they're scared to play me.

I was raised to be humble. My dad played Major League Baseball and always told me people were going to criticize me because of who he was and say "you're spoiled, you're a rich kid" and he told me not to listen to it. I was really good at playing football and one time I scored a touchdown and there was no one within 20 yards of me so I started show-boating and doing my best Deion Sanders impersonation. After the game he pulled me to the side and I thought he was going to be excited but he just yelled at me. He said "don't ever do that again. Be humble. Don't show-boat. Do your best and let that do the talking." In basketball, you'll see me get hyped with the team for a little bit but if I hit a three, you won't see me running down the court with my hand up. I try to stay humble. You can enjoy what you're doing without doing it in a boasting way.

I started playing basketball at five years old. I got a Fisher Price hoop as a kid and I was pretty athletic so I would dunk on it. I started playing basketball at the YMCA. I've never really been a big scorer, always a passer. I was a rebounder and passer, really athletic just like Shawn Marion.

The hardest part about being away from home is being away from my mom simply because my dad wasn't there because he was playing baseball. My mom was there for me. She's been down here to see me a couple of times. We're really close so it's a good thing I'm close to home.

I can't lie I watch Jersey Shore and X-Factor. Those are my two favorite shows. The girl from down here, Melanie Amoro, she can sing. On Jersey Shore, I could see myself hanging out with Pauly D and Vinny because they're crazy.

I've learned how to be more responsible and how to assess a situation before I need to jump into something. I'm living on my own, in my own apartment right now so I can't wake up and ask my mom to wash something for me before school. It's not like when I was at home and can ask her to do something for me. I'm down here on my own, living on my own so there are a lot of responsibilities on me. I have to go to practice, keep my house clean, get groceries when I need them, and not to mention school work.

When I was younger I pretended to be Allen Iverson as best as I could. He was my favorite player, number 3 all the way. I just tried to be A.I. with all of the tricks. I had everything A.I. I had the wrist bands, the headbands, even with the curly hair I tried to braid my hair.

I'll never forget at the Championship game in Lakeland we were down two with 6.7 seconds left and they had the ball. We called a timeout and the coach was looking around trying to figure out who he was going to put in the game. I was already in the game and he said "Shane you need to get a steal". I was young so there was a lot of pressure on me already being in a national champi-

onship game so I was nervous and said I would try. The team tried to throw it over the top and I caught it at half court. Coach calls timeout and we went back to the huddle. I'm not a shooter at all, I'm just a driver who gets to the basket and he says "Shane we need you shoot this three". Coach stressed it was win or go home right now. There were four seconds left, I did my little A.I. move, took a step back and shot a three from three steps behind the line. I hit it and the fans went crazy. My Uncle Joe ran on the court and picked me up. My mom and cousins came out too.

I'm a Miami Hurricane because I love the city of Miami and I think this team can do something special. Coach L is a great coach with a lot of experience but coming from a mid-major school he hasn't had a lot of talent like he can get at this level. I think with him coming here and with his coaching abilities, we'll do great things.

Playing basketball has made me take advantage of plenty of opportunities that have been presented to me. I've been able to travel to different states. It's made me into the person I am. Everyone wanted me to play baseball because of my dad but I never really found baseball exciting. The reason why basketball has been my sport is because it motivates me to succeed in this sport. My dad played baseball and made it in baseball so they say I should have done the same. With me playing basketball I have to work for everything I get and I'm not going to be given anything, so it is my motivation to do better as an athlete.

I've visited about 30 of the 50 states and Hawaii was my favorite. We went to a holiday tournament in Hawaii my senior year of high school. We lost to Oak Hill in the semi-finals but it was a great experience.

The U is very family oriented. All of the athletes know each other. No matter where you are on campus, everyone knows who you are. Everyone is very supportive of the teams and it's just a great environment and in the city of Miami so you can't go wrong.

When I was first introduced to Coach Larranaga this was while he was at George Mason and he told me he really liked my game. He had a lot of energy and passion for the game of basketball. He's very experienced and you could tell he knows his stuff. It's been great playing for him, because I've always wanted to. With the situation going on with my family, he was very supportive. He's been with the same staff for a while now so they're like a family so he told me if I came to Miami it would have been the same for me and they would welcome me and treat me like their son. It's been everything he has said it would be so far.

At The U I've learned so much from Coach L and the rest of the coaching staff. They all have kids and they're always there for me and I love being able to grow up around them. When I first got here I was very structured but once I got comfortable I showed my true colors. They showed me it's time to grow up and this is more than just a game. In practice the other day I got a steal up front and I thought the play was over, so I took the ball to the other end and tossed up a silly shot. Coach got on me about never stopping the play and finishing the shot. I've learned a lot.

One thing everyone should know about UM hoops is we're really athletic and we're going to be a very good defensive team this year. Everyone who plays us should know we're going to be high in defensive stats and we'll make you earn every bucket.

I secretly wish I could sing better. I sing in the car and around my teammates. I'm always dancing but Malcolm, Durand, Bishop, and Julian are the biggest dancers on the team.

Fast Breaks: Trey McKinney Jones They are stories of perseverance. Stories about growing up, becoming men and being a part of a family. One-by-one, we hear from them.

They are stories of perseverance. Stories about growing up, becoming men and being a part of a family. One-by-one, we hear from them. These are the Miami Hurricanes...

I was raised in Milwaukee, Wis.

I started playing basketball in the third grade.

My favorite holiday is Christmas because I get to see my family, all of my family.

Nobody knows that I can cut hair. I cut or line up a few guys on the team when they need it. I cut my own hair.

To be a Miami Hurricane means that you need to put it all on the table for The U.

Oddest nickname I've ever had is Virge, because of what my name was when I was born.

Right now I'm listening to the J. Cole album.

If I wasn't playing basketball I would be I would be playing football somewhere.

When I was younger I wanted to be a professional basketball player, just like my uncle.

I secretly wish I didn't have to take classes and could just be an athlete.

Legacy is the road to the top or the climax of your career.

My favorite current UM athlete is Julian Gamble because I'm probably the closest with him. He's my roommate and after my visit he was the main one who texted me and called me to make sure everything was all right.

Becoming a man is necessary in order to become a college basketball player.

The U is different than any other school.

I'm afraid of sharks. My family came to visit this summer and we rented a boat and we're out in the middle of the ocean and I jumped in. That was probably the scariest thing I've ever done.

After college I want to play professional basketball.

One thing everyone should know about Miami Basketball is that we're all brothers and we like to have fun.

At The U, I've learned so much from my teammates as a whole. I couldn't pick just one person because you learn different things from everyone.

In March I want to still be playing basketball in the tournament.

I never thought I would actually be going here. Growing up I always liked Miami because of the jerseys, I'm not going to lie, but I never thought I would actually be here right now when I was really young.

Before every game I need to pray.

My favorite song lyric is ... I honestly have a problem remembering song lyrics so I can't come up with one on the top of my head. I get that from my mom. She's the same way (laughs.)

My favorite midnight snack is Cheez-Itz

Coach Larranaga is a great coach who I believe is going to take us to that next level.

My favorite movie is The Dark Knight.

The actor I would want to play me in a movie is someone who semi-looks like me to play me. I would have to pick someone who's lightskinned so either Terrence Howard or Will Smith. Maybe Terrence Howard since he has light eyes.

Fast Breaks: Ryan Quigtar They are stories of perseverance. Stories about growing up, becoming men and being a part of a family. One-by-one, we hear from them.

They are stories of perseverance. Stories about growing up, becoming men and being a part of a family. One-by-one, we hear from them. These are the Miami Hurricanes...

I was raised in Seattle, Wash., particularly in Skyway, Wash. It's a smaller city right outside of the city.

I started playing basketball when I was five years old. I started out rec league and just playing in the backyard with my cousin Josh. We would always watch Michael Jordan in the playoffs and go right outside and try to imitate what he did in the games.

My favorite holiday is Christmas. It's right after my birthday and I just like the feeling of everybody giving presents and getting presents. It's good to see everyone smiling.

Nobody knows that I can barbeque. It's something that I've been working on. I'm learning from my dad, he's a great cook and I just love barbeque, too.

To be a Miami Hurricane means to walk around with pride knowing that The U has so much tradition; so many great players have come through this university, not only players but individuals in society as well.

The oddest nickname I've ever had is Ry Guy 3000. It was made up in seventh grade. I don't remember how it came to be but it stuck for the rest of the school year.

Right now I'm listening to Kendrick Lamar. He's a new up-andcoming artist out of LA and he's trying to bring West Coast music back and I'm from the West Coast so I'm excited about that.

If I wasn't playing basketball I would be still at the University of Miami. I was a walk-on but I would be trying to do more as far as with my degree since I had more time on my hands. Probably different internships.

When I was younger I wanted to be a congressman. My grandpa always used to ask me that and I always gave him the same answer. Now I'm nowhere near interested in being one.

My family is really close, from immediate family even to extended family my aunts and uncles on both sides have big families. I always talk to my aunts and uncles all the time and they really support me with everything I do.

My favorite current UM athlete is Jacory Harris because he's been under a lot of scrutiny but he still does what he's supposed to do on and off the field. He's very resilient and carries himself like a young man.

After college I want to hopefully get a good paying job but ultimately I want to open up a youth community center back home and help out all of the youth.

One thing everyone should know about Miami basketball is that we're here to stay. Coach L has created a strong foundation so far and I believe that it will carry on into the future and we'll be a great basketball program as well.

My favorite midnight snack is peanut butter and jelly, strawberry jelly to be exact. I don't just make a regular sandwich, I have to make it double decker because I always end up making two sandwiches in one at the same.

My favorite movie is Apocolyto. It's a great movie its about the Mayans back before pre-Columbus. It's just really captivating to me.

The actor I would want to play me in a movie is Al Pacino. I've grown to like Al Pacino and I've been watching a lot of his movies and I think he's one of the greatest actors ever so I think that would be great.

Fast Breaks: Durand Scott

They are stories of perseverance. Stories about growing up, becoming men and being a part of a family. One-by-one, we hear from them. These are the Miami Hurricanes...

I was raised in the borough of the Bronx with my mother and father and two brothers and two sisters until they got older and left me alone to be the baby.

I started playing basketball when I was nine years old. I was the worst basketball player ever and the only reason I got picked to be on the team was because I was pretty tall.

To be a Miami Hurricane means a lot because it stands for family unity and all of the right things that I've been preached since I was growing up so it was a perfect fit for me.

Nobody knows that I can dance. I dance a lot, all the time.

If I wasn't playing basketball I would be playing football because that was my first sport but then I hurt somebody so my mom believed the same thing could happen to me so I had to pick a new sport.

My favorite holiday is Christmas because you get presents from everybody other than family, family friends, whoever.

Right now I'm listening to a lot of Meek Mills

When I was younger I wanted to be like my father. He meant a lot to me and he paved the road for the man I am today.

My family is the most important thing to me in the world because they're always there for me and supporting me.

Winning a game is very important because I hate to lose. Even though I may not show it as much, I'm a great competitor and I've never lost a lot throughout my life.

My favorite current UM athlete is Sean Spence on the football team because he's always hyped on the football field and I know him personally.

Becoming a man was an easy step for me because of the help I got from my father.

The U is a great school which I don't regret attending and I enjoy my

stay here. I believe it was a perfect fit for me.

After college I want to finish my education and hopefully continue my basketball. Hopefully the NBA, if not, wherever it takes me.

One thing everybody should know about Miami Basketball is we're a great group of guys to be around and we try our hardest every day to do what we have to do.

At The U, I've learned so much from my old coach, Coach Fernandez. He took me under his wing and he's the one who recruited me. He showed me a lot and taught me the focus I need to have during the game, practice and off the court.

In March I want to be playing, which I know I will be playing because I'm going to make sure we'll still be playing.

I never thought I would have a new coach but it's a great experience but he's a great guy and a great coach. I think he's going to do great things for us this year.

Before every game I listen to music and go shoot and buy a new pair of sneakers.

My favorite movie is 'Crybaby' with Johnny Depp, which is a musical, and 'Friday After Next' starring Ice Cube.

My favorite quote is it's not my favorite, but one that just popped into my mind is 'Go Hard or Go Home' because once I step on the court I know I have to leave everything on the court because if not, I'll be disappointed.

My favorite midnight snack is cereal, Cinnamon Toast Crunch and Crunch Berries.

My teammate that would win Dancing With the Stars is me (laughs). I danced when I was younger and still do now to the hip stuff that these little kids call the Dougie and stuff like that. I'm pretty good at that.

Fast Breaks: Erik Swoope

They are stories of perseverance. Stories about growing up, becoming men and being a part of a family. One-by-one, we hear from them. These are the Miami Hurricanes...

I started playing basketball when I was about two years old. I first started playing soccer and kind of mixed the two, but I found my love in about middle school.

My favorite holiday is Christmas, especially because nowadays I don't get to see my family a lot. It's nice because I know everyone that's when everyone takes vacation.

Nobody knows that I can play the guitar. I just started about two months ago, so that's my new hidden talent.

When I was younger I wanted to be a professor. I also wanted to play professional soccer.

I secretly wish I could have a school year abroad.

Legacy represents your family name. I've always had that philosophy, which I think is old school. Everywhere you go you're representing you're family, which is why hopefully this year we have our names on the back of our jerseys.

The U is internationally known. It's something that, no matter where you are, people will respect you or ask about you or how you're affiliated. Either they have an interest, have heard of us or want to be a part of The U.

I'm afraid of spiders (laughs).

After college I want to play professionally. My two other dreams would be to do marketing for Nike or be a doctor.

My favorite quote is from my favorite movie Idlewild, "God don't make no mistakes." I know it's a double negative, but I still like it.

My favorite midnight snack is probably oatmeal raisin cookies.

Coach Larranaga is really influential in my life so far. His new philosophy towards how to approach the game in general is just a new twist compared to last year. His whole general outlook and philosophy that the whole coaching staff follows, I'm buying into it faster and just can't wait for the season to start.

The actor I would want to play me in a movie is Dave Chappelle. Since he just recently got buff I think he could do it (laughs).



Opponents

754 861

32 18

1665

2011-12 Miami Men's Basketball Miami Combined Team Statistics (as of Feb 19, 2012) All games

	RECO				0\		<u> </u>				A	WAY			NEU		L	_				
	ALL G	AMES ERENC	` C			16-9 7-5			11-3 4-2			4-6 3-3				-0 -0						
				F		7-5 9-4			4-2 7-1			3-3 1-3				-0 -0						
	NON-C			L		3-4			7-1			1-5			'	-0						
					Total		3-Poi	nt	F-Thro	W		Rebou	inds									
##	Player	gp-gs	min	avg	fg-fga	fg%	3fg-fga	3fg%	ft-fta	ft%	off	def	tot	avg	pf	dq	а	to	blk	stl	pts	avo
01	Durand Scott	25-25	851	34.0	113-257	.440	17-52	.327	79-98	.806	36	90	126	5.0	51	2	84	45	5	28	322	12.9
35	Kenny Kadji	24-21	661	27.5	115-214	.537	22-46	.478	56-86	.651	47	91	138	5.8	54	3	15	39	40	11	308	12.8
03	Malcolm Grant	23-23	708	30.8	84-252	.333	49-162	.302	49-63	.778	3	53	56	2.4	29	0	48	42	0	19	266	11.6
42	Reggie Johnson	16-15	437	27.3	67-131	.511	3-6	.500	40-56	.714	38	76	114	7.1	53	1	25	26	17	11	177	11.1
00	Shane Larkin	24-12	609	25.4	50-140	.357	27-76	.355	40-44	.909	14	46	60	2.5	38	0	62	50	2	39	167	7.0
04	Trey McKinney Jones	25-12			62-143	.434	30-84	.357	17-20	.850	17	79	96	3.8	57	1	40	36			171	6.8
05	DeQuan Jones	15-1		16.1	36-71	.507	2-5	.400	16-28	.571	21	34	55	3.7	22	0	3	13	8	7	90	6.0
15	Rion Brown	23-0			43-104	.413	24-62	.387	23-32	.719	18	37	55	2.4	30	0	13	18	1	9	133	5.8
25	Garrius Adams	11-6		20.8	20-50	.400	14-35	.400	9-16	.563	8	27	35	3.2	16	1	12	12	1	8	63	5.7
21	Erik Swoope	19-8		13.5		.512	0-2	.000	8-16	.500	19	18	37	1.9	42	2	7		10	9	52	2.7
10	Raphael Akpejiori	17-2	125	7.4	12-22	.545	0-0	.000	10-17	.588	17	8	25	1.5	25	0	2	. 6		2	34	2.0
11	Ryan Quigtar	6-0	3		0-0	.000	0-0	.000	0-0	.000	0	0	0	0.0	0	0	0	0	0	0	0	0.0
12	Justin Heller	5-0	2		0-1	.000	0-0	.000	0-0	.000	0	2	2	0.4	0	0	0	1	0	0	0	0.0
12	Team	00	2	0.1	01	.000	00	.000	00	.000	39	40	79	0.1	U	U	0	11	U	U	0	0.0
_	Total	25	5150		624-1428	437	188-530	355	347-476	.729	277	601		35.1	417	10	311	306	95	161	1783	71.3
	Opponents	25	5150		594-1431		161-486		316-465	.680	303	574		35.1	434			326				66.6
	opponents	25	5150		574-1451	.115	101 400	.551	510 405	.000	505	574	077	55.1	777	17	511	520	70	105	1005	00.0
TF	AM STATISTICS			UM	OF	р			Date	0	ppone	-nt							Scor	-p		Att.
	ORING			783	160				11-11-11				TECH	4			W		69-5			600
	oints per game			71.3	66				11-15-11		UTGE		1201				Ŵ		72-5			180
S	coring margin			⊦4.7		-			11-19-11		NF						W		75-6			483
	ELD GOALS-ATT		624-1		594-14				11-22-11	FL	ORIE)A GU	LF CO	DAST			W		60-5		3	316
	ield goal pct			437	.4				11-25-11		Ole N						Lo		61-6			721
	POINT FG-ATT -point FG pct		188-	530 355	161-48 .3:				11-29-11		Purd						L		65-7			927
	-pt FG made per game			7.5		.4			12-03-11 12-06-11		MASS EMPF						W		83-7 54-7			653 500
	EE THROWS-ATT		347-		316-40				12-10-11		West		ia				L		54-7 66-7			257
F	ree throw pct			729	.68	30			12-17-11		FAU	virgi	iiu				Wo		93-9			262
	-Throws made per game	5		13.9	12				12-22-11		Charl	otte					W		76-6			281
	BOUNDS			878	8				12-30-11			ACHIA	N ST	ATE			W		84-5			363
	ebounds per game			35.1	35	.1			01-02-12		NCG						W		99-8			900
	ebounding margin			+0.0 211	3	-			01-07-12		Virgir		l!				L		51-5			283
	SISTS ssists per game			311 12.4	12				01-10-12 01-18-12		North LEMS		lina				L		56-7 76-7			096 420
	RNOVERS			306		26			01-10-12		C STA						W		73-7			420 371
	urnovers per game			12.2	13				01-24-12		Geor		ch				Ŵ		64-4			009
	urnover margin			⊦0.8		-			01-29-12		Bosto						Ŵ		76-5			874
	ssist/turnover ratio			1.0		.0			02-01-12		ARYL		0				Wo	2	90-8	6	4	611
	EALS			161		55			02-05-12		Duke						Wo		78-7			314
	teals per game			6.4 05		.6			02-09-12		RGIN						W		65-4			292
	OCKS locks per game			95 3.8		90 .6			02-11-12		Florid			`			L		59-6			971 071
	TENDANCE		56	3.0 881	11299				02-15-12 02-18-12		ORTH AKE I		OLINA ST	١			L W		64-7 74-5			071 121
	ome games-Avg/Game		14-4		10-101				UZ-10-1Z	۷V		UKE	51				vv		74-0	U	4	121
	eutral site-Avg/Game			-	1-1120			* =	Conferen	ice gan	ne											
										5												
		<u>1st 2n</u>																				
Mia		323 90			5 178																	



2011-12 Miami Men's Basketball Miami Combined Team Statistics (as of Feb 19, 2012) Conference games

	RECOF				OVERALL			Н	HOME							NEUTRAL						
	ALL GA		_			7-5 7-5			4-2			3-3 3-3			0-0 0-0							
	CONFE NON-C			_		7-5 0-0			4-2 0-0			3-3 0-0				-0 -0						
	NON-C			-		0-0			0-0			0-0			0	-0						
					Total		3-Poir	nt	F-Thro	W		Rebou	nds									
##	Player	gp-gs	min	avg	fg-fga	fg%	3fg-fga	3fg%	ft-fta	ft%	off	def	tot	avg	pf	dq	а	to	blk	stl	pts	avg
35	Kenny Kadji	11-11	351	31.9	64-120	.533	14-32	.438	28-39	.718	26	43	69	6.3	29	2	9	20	17	4	170	15.5
01	Durand Scott	12-12	400	33.3	61-129	.473	8-23	.348	19-22	.864	20	47	67	5.6	28	2	38	21	1	20	149	12.4
42	Reggie Johnson	12-12	335	27.9	54-105	.514	3-6	.500	23-33	.697	32	56	88	7.3	40	1	16	19	8	7	134	11.2
03	Malcolm Grant	12-12	346	28.8	33-118	.280	20-83	.241	21-23	.913	2	25	27	2.3	10	0	29	24	0	9	107	8.9
25	Garrius Adams	1-0	16	16.0	2-5	.400	2-4	.500	0-0	.000	0	2	2	2.0	0	0	1	0	0	0	6	6.0
05	DeQuan Jones	12-1	195	16.3	28-55	.509	2-4	.500	11-18	.611	16	23	39	3.3	16	0	3	7	7	6	69	5.8
15	Rion Brown	12-0	228	19.0	24-57	.421	10-32	.313	5-10	.500	12	22	34	2.8	20	0	10	6	0	5	63	5.3
00	Shane Larkin	12-8	305	25.4	18-64	.281	10-37	.270	15-17	.882	10	18	28	2.3	18	0	33	25	1	18	61	5.1
04	Trey McKinney Jones	12-4	267	22.3	21-58	.362	13-36	.361	5-6	.833	7	31	38	3.2	22	0	14	19	1	10	60	5.0
10	Raphael Akpejiori	6-0	15	2.5	3-3	1.000	0-0	.000	0-1	.000	1	1	2	0.3	5	0	0	0	0	0	6	1.0
21	Erik Swoope	6-0	16	2.7	0-4	.000	0-1	.000	1-2	.500	1	1	2	0.3	6	0	0	1	0	0	1	0.2
12	Justin Heller	3-0	0	0.0	0-1	.000	0-0	.000	0-0	.000	0	0	0	0.0	0	0	0	0	0	0	0	0.0
11	Ryan Quigtar	4-0	1	0.3	0-0	.000	0-0	.000	0-0	.000	0	0	0	0.0	0	0	0	0	0	0	0	0.0
	Team										17	18	35					6				
	Total	12	2475		308-719	.428	82-258	.318	128-171	.749	144	287	431	35.9	194	5	153	148	35	79	826	68.8
	Opponents	12	2475		281-687	.409	66-222	.297	153-222	.689	147	281	428	35.7	172	4	140	152	45	86	781	65.1
TE	AM STATISTICS			UM	OF	P			Date	0	ppone	ent							Scor	е		Att.
	ORING			826		81		*	01-07-12	at	Virgin	ia					L		51-5	2	11	283
	oints per game			8.8	65	.1			01-10-12			Carol	ina				L		56-7			096
	Coring margin			3.8	201 / (-			01-18-12		LEMS						W		76-7			420
	ELD GOALS-ATT ield goal pct		308-	428	281-68 .4(01-22-12		C STA		~ h				L		73-7			371
	POINT FG-ATT		82-2		66-22				01-24-12 01-29-12			gia Teo n Coll					W W		64-4 76-5			009 874
	-point FG pct			318	.29				02-01-12		ARYL		cyc				Wo		70-3 90-8			611
	pt FG made per game			6.8	5	.5			02-05-12		Duke						Wo		78-7			314
	EE THROWS-ATT		128-		153-22			*	02-09-12	V	RGIN	IA TE(СН				W		65-4	9	4	292
	ree throw pct			749	.68				02-11-12			a Stat					L		59-6			971
	-Throws made per game BOUNDS			0.7 431	12 42				02-15-12			CAR		١			L		64-7			071
	ebounds per game			431 15.9	35			*	02-18-12	VV	AKE F	ORE	51				W		74-5	6	4	121
	ebounding margin			0.3	55	-		* _	Conferen	co dan	no											
	SISTS			153	14	40		-	Conicici	ee gan												
	ssists per game			2.8	11																	
	RNOVERS			148		52																
	urnovers per game			2.3	12	2.7																
	urnover margin ssist/turnover ratio			0.3 1.0	0	.9																
	EALS			79		86																
	teals per game			6.6		.2																
	OCKS			35		45																
	locks per game			2.9		.8																
	TENDANČE			886	6354																	
	ome games-Avg/Game		6-48	814	6-1059																	
N	eutral site-Avg/Game			-	0	-0																
	ore by Periods 1	st 2nd	ro b	T OT	2 Totals	ç																
Sco																						
Sco Mia	imi 3	B1 415	5 16																			



2011-12 Miami Men's Basketball Miami Season/Career Statistics (as of Feb 19, 2012) All games

SEASON STATISTICS

CAREER STATISTICS

SUMMARY	ap-as mi	n/a fc	1% 3fa%	ft%	r/q	a/g st	l blk	pts/g	ap-as	min/g	fg%	3fq%	ft%	r/q	a/q	stl blk	pts/q
Durand Scott			40 .327	.806	5.0	3.4 2		12.9	94-88	31.4	.447	.335	.781	4.4		12 15	12.2
Kenny Kadji		7.5 .5		.651	5.8	0.6 1		12.8	24-21	27.5	.537		.651	5.8		11 40	12.8
Malcolm Grant			33 .302	.778	2.4	2.1 1		11.6	92-67	29.2	.387		.810	2.0		70 3	12.1
Reggie Johnson		7.3 .5		.714	7.1	1.6 1		11.1	84-55	21.5	.556		.716	7.3		49 83	9.7
Shane Larkin			57 .355	.909	2.5	2.6 3		7.0	24-12	25.4	.357		.909	2.5		39 2	7.0
Trey McKinney Jones		4.4 .43		.850	3.8	1.6 18		6.8	25-12	24.4	.434		.850	3.8		18 2	6.8
DeQuan Jones	15-1 1	6.1 .50		.571	3.7	0.2	78	6.0	103-34	14.1	.448		.623	2.3		46 48	4.5
Rion Brown		8.1 .4		.719	2.4		9 1	5.8	59-5	17.4	.384		.708	2.2		19 4	4.9
Garrius Adams	11-6 20	0.8 .40		.563	3.2		3 1	5.7	79-37	22.6	.370		.658	2.9		68 13	5.6
Erik Swoope	19-8 1	3.5 .5	12 .000	.500	1.9	0.4	9 10	2.7	48-17	9.3	.485		.565	1.4		22 12	1.9
Raphael Akpejiori			45 .000	.588	1.5		2 9	2.0	37-2	6.0	.531	.000	.633	1.5	0.1	4 21	1.8
Ryan Quigtar	6-0	0.5 .00		.000	0.0		0 0	0.0	19-0	1.2	.429		.500	0.1	0.2	1 0	0.4
Justin Heller		0.4 .00		.000	0.4) 0	0.0	5-0	0.4	.000		.000	0.4	0.0	0 0	0.0
									1								
SCORING	fg-fga	fg%	3fg-fga	3fg%	ft-fta	ft%	pts	pts/g	fg-fga			fg-fga	3fg%	ft-fta	ft		pts/g
Durand Scott	113-257	.440	17-52	.327	79-98	.806	322	12.9	401-89			0-179	.335	289-370	.78		12.2
Kenny Kadji	115-214	.537	22-46	.478	56-86	.651	308	12.8	115-21			22-46	.478	56-86	.65		12.8
Malcolm Grant	84-252	.333	49-162	.302	49-63	.778	266	11.6	341-88	2.3	387 20	04-532	.383	230-284	.81		12.1
Reggie Johnson	67-131	.511	3-6	.500	40-56	.714	177	11.1	292-52		556	3-6	.500	224-313	.71		9.7
Shane Larkin	50-140	.357	27-76	.355	40-44	.909	167	7.0	50-140			27-76	.355	40-44	.90	9 167	7.0
Trey McKinney Jones	62-143	.434	30-84	.357	17-20	.850	171	6.8	62-143	.4		30-84	.357	17-20	.85) 171	6.8
DeQuan Jones	36-71	.507	2-5	.400	16-28	.571	90	6.0	186-41	5.4	148 .	10-56	.179	81-130	.62	3 463	4.5
Rion Brown	43-104	.413	24-62	.387	23-32	.719	133	5.8	94-245			6-152	.368	46-65	.70	3 290	4.9
Garrius Adams	20-50	.400	14-35	.400	9-16	.563	63	5.7	146-39	5.3	370 7	5-238	.315	79-120	.65	3 446	5.6
Erik Swoope	22-43	.512	0-2	.000	8-16	.500	52	2.7	33-68	.4	185	0-2	.000	26-46	.56	5 92	1.9
Raphael Akpejiori	12-22	.545	0-0	.000	10-17	.588	34	2.0	17-32	.5	531	0-0	.000	31-49	.63	3 65	1.8
Ryan Quigtar	0-0	.000	0-0	.000	0-0	.000	0	0.0	3-7	.4	129	1-2	.500	1-2	.50) 8	0.4
Justin Heller	0-1	.000	0-0	.000	0-0	.000	0	0.0	0-1	.(000	0-0	.000	0-0	.00) 0	0.0
TOTALS	o-reb	d-reb	t-reb	pf	fo	ast	to	a/to	o-re		d-reb	t-reb	p		ast	to	a/to
Durand Scott	36	90	126	51	2	84	45	1.9	10		302	409	213		309	218	1.4
Kenny Kadji	47	91	138	54	3	15	39	0.4	4		91	138	54		15	39	0.4
Malcolm Grant	3	53	56	29	0	48	42	1.1	2	-	163	183	121	-	280	200	1.4
Reggie Johnson	38	76	114	53	1	25	26	1.0	22		386	609	239		71	119	0.6
Shane Larkin	14	46	60	38	0	62	50	1.2	1	•	46	60	38		62	50	1.2
Trey McKinney Jones	17	79	96	57	1	40	36	1.1	1		79	96	57		40	36	1.1
DeQuan Jones	21	34	55	22	0	3	13	0.2	8		155	240	118		47	115	0.4
Rion Brown	18	37	55	30	0	13	18	0.7	3		96	127	84		35	51	0.7
Garrius Adams	8	27	35	16	1	12	12	1.0	6		169	233	104		97	97	1.0
Erik Swoope	19	18	37	42	2	7	7	1.0	3		35	66	68		12	14	0.9
Raphael Akpejiori	17	8	25	25	0	2	6	0.3	3		26	56	41		2	11	0.2
Ryan Quigtar	0	0	0	0	0	0	0	0.0		2	0	2	4		4	2	2.0
Justin Heller	0	2	2	0	0	0	1	0.0		0	2	2	C) 0	0	1	0.0



2011-12 Miami Men's Basketball Miami Team Game-by-Game Comparison (as of Feb 19, 2012) All games

Opponent	1st 2	2nd	Score	Mar	Total FG	FG Pct	3-Pointers	3FG Pct	Free Throws	FT Pct	Rebo	unds	Assist	T/Over	Block	Steal	Fouls
TENNESSEE TECH	27/32 42	2/26	69-58	+11	21-54/19-47	.389/.404	7-22/8-17	.318/.471	20-25/12-19	.800/.632	42/26	+16	10/7	14/15	3/5	7/5	18/22
RUTGERS	35/25 37	7/32	72-57	+15	25-51/24-65	.490/.369	10-23/9-23	.435/.391	12-21/0-6	.571/.000	34/39	(5)	13/12	10/14	7/2	7/3	11/17
UNF	31/25 44	4/37	75-62	+13	24-54/23-57	.444/.404	7-18/8-21	.389/.381	20-26/8-14	.769/.571	35/37	(2)	13/14	8/13	8/2	5/3	15/20
FLORIDA GULF COAST	42/24 18	8/26	60-50	+10	18-56/20-49	.321/.408	7-27/3-15	.259/.200	17-23/7-11	.739/.636	36/37	(1)	12/7	7/17	4/5	7/1	12/22
Ole Miss	25/29 29	9/25	61-64	(3)	22-60/19-50	.367/.380	9-26/7-21	.346/.333	8-13/19-30	.615/.633	37/39	(2)	13/11	16/16	3/7	11/6	21/19
Purdue	25/37 40	0/39	65-76	(11)	21-54/26-47	.389/.553	8-23/4-16	.348/.250	15-20/20-29	.750/.690	29/28	+1	12/10	11/10	1/5	4/4	22/17
UMASS	41/31 42	2/44	83-75	+8	24-59/24-66	.407/.364	8-17/7-24	.471/.292	27-36/20-27	.750/.741	40/45	(5)	14/12	11/14	7/3	6/6	23/27
MEMPHIS	26/27 28	8/44	54-71	(17)	20-56/28-60	.357/.467	5-18/1-12	.278/.083	9-18/14-20	.500/.700	33/41	(8)	6/12	14/8	5/7	3/10	15/19
West Virginia	37/35 29	9/42	66-77	(11)	24-55/27-50	.436/.540	9-23/8-20	.391/.400	9-15/15-18	.600/.833	26/33	(7)	10/19	9/11	0/3	4/3	20/15
FAU	34/30 38	8/42	93-90	+3	31-50/32-71	.620/.451	14-20/15-29	.700/.517	17-25/11-14	.680/.786	25/35	(10)	20/21	18/16	10/3	7/10	17/18
Charlotte	31/24 4	5/37	76-61	+15	27-50/19-59	.540/.322	8-19/8-23	.421/.348	14-18/15-21	.778/.714	38/30	+8	11/10	13/8	5/1	2/9	17/17
APPALACHIAN STATE	39/24 4	5/30	84-54	+30	28-51/20-57	.549/.351	7-16/6-22	.438/.273	21-27/8-16	.778/.500	34/30	+4	12/15	9/12	3/2	8/6	15/21
UNCG	49/49 50	0/40	99-89	+10	31-59/32-66	.525/.485	7-20/11-21	.350/.524	30-38/14-18	.789/.778	38/29	+9	12/21	18/20	4/0	11/13	17/28
Virginia	17/26 34	4/26	51-52	(1)	18-51/21-55	.353/.382	5-17/4-13	.294/.308	10-13/6-10	.769/.600	37/33	+4	5/10	12/7	1/1	4/5	14/15
North Carolina	25/40 31	1/33	56-73	(17)	23-55/31-69	.418/.449	3-16/2-16	.188/.125	7-10/9-14	.700/.643	29/45	(16)	10/15	17/12	1/2	8/10	17/11
CLEMSON	42/39 34	4/34	76-73	+3	27-52/27-57	.519/.474	9-20/6-20	.450/.300	13-14/13-20	.929/.650	30/26	+4	19/12	14/11	3/5	10/10	16/13
NC STATE	27/39 40	6/39	73-78	(5)	27-61/24-52	.443/.462	2-20/6-10	.100/.600	17-23/24-31	.739/.774	36/32	+4	10/14	16/15	5/4	11/10	22/16
Georgia Tech	35/22 29	9/27	64-49	+15	26-54/20-56	.481/.357	9-17/4-15	.529/.267	3-3/5-11	1000/.455	32/36	(4)	15/8	7/8	3/3	3/4	16/7
Boston College	34/31 42	2/23	76-54	+22	27-63/17-43	.429/.395	7-21/7-19	.333/.368	15-17/13-17	.882/.765	30/32	(2)	13/10	5/17	5/2	10/3	14/15
MARYLAND	34/23 3	5/46	90-86	+4	31-73/27-67	.425/.403	8-28/6-28	.286/.214	20-27/26-35	.741/.743	43/42	+1	17/11	16/19	4/5	8/8	22/23
Duke	42/28 2	7/41	78-74	+4	28-67/26-68	.418/.382	7-23/9-31	.304/.290	15-25/13-22	.600/.591	48/43	+5	11/12	14/11	0/5	4/8	19/22
VIRGINIA TECH	30/22 3	5/27	65-49	+16	24-58/19-54	.414/.352	7-20/5-15	.350/.333	10-15/6-9	.667/.667	32/40	(8)	13/10	9/17	7/3	6/6	7/13
Florida State	26/28 33	3/36	59-64	(5)	22-56/23-50	.393/.460	5-22/5-16	.227/.313	10-13/13-19	.769/.684	35/29	+6	10/9	15/15	1/6	6/7	15/13
NORTH CAROLINA	35/30 29	9/43	64-73	(9)	25-64/26-68	.391/.382	8-23/5-18	.348/.278	6-8/16-23	.750/.696	40/46	(6)	10/17	14/8	2/6	4/8	21/12
WAKE FOREST	34/34 40	0/22	74-56	+18	30-65/20-48	.462/.417	12-31/7-21	.387/.333	2-3/9-11	.667/.818	39/24	+15	20/12	9/12	3/3	5/7	11/12

Note: Game totals are displayed in the format TEAM/OPPONENT for each category



2011-12 Miami Men's Basketball Miami Team High/Low Analysis (as of Feb 19, 2012) All games

Miami - TEAM GAME HIGHS

POINTS	99		UNCG (01-02-12)
	93		vs FAU (12-17-11)
	90		MARYLAND (02-01-12)
FIELD GOALS MADE	31		MARYLAND (02-01-12)
	31		UNCG (01-02-12)
	31		vs FAU (12-17-11)
FIELD GOAL ATTEMPTS	73		MARYLAND (02-01-12)
FIELD GOAL PERCENTAGE	.620	(31-50)	vs FAU (12-17-11)
3 PT FIELD GOALS MADE	14		vs FAU (12-17-11)
3 PT FG ATTEMPTS	31		WAKE FOREST (02-18-12)
3 PT FG PERCENTAGE	.700	(14-20)	vs FAU (12-17-11)
FREE THROWS MADE	30		UNCG (01-02-12)
FREE THROW ATTEMPTS	38		UNCG (01-02-12)
FREE THROW PERCENTAGE	1.000	(3-3)	at Georgia Tech (01-24-12)
REBOUNDS	48		at Duke (02-05-12)
ASSISTS	20		WAKE FOREST (02-18-12)
	20		vs FAU (12-17-11)
STEALS	11		NC STATE (01-22-12)
	11		UNCG (01-02-12)
	11		at Ole Miss (11-25-11)
BLOCKED SHOTS	10		vs FAU (12-17-11)
TURNOVERS	18		UNCG (01-02-12)
	18		vs FAU (12-17-11)
FOULS	23		UMASS (12-03-11)



2011-12 Miami Men's Basketball Miami High/Low Analysis (as of Feb 19, 2012) All games

Opponent - GAME HIGHS

POINTS	90		vs FAU (12-17-11)
	89		UNCG (01-02-12)
	86		MARYLAND (02-01-12)
FIELD GOALS MADE	32		UNCG (01-02-12)
	32		vs FAU (12-17-11)
FIELD GOAL ATTEMPTS	71		vs FAU (12-17-11)
FIELD GOAL PERCENTAGE	.553	(26-47)	at Purdue (11-29-11)
3 PT FIELD GOALS MADE	15		vs FAU (12-17-11)
3 PT FG ATTEMPTS	31		at Duke (02-05-12)
3 PT FG PERCENTAGE	.600	(6-10)	NC STATE (01-22-12)
FREE THROWS MADE	26		MARYLAND (02-01-12)
FREE THROW ATTEMPTS	35		MARYLAND (02-01-12)
FREE THROW PERCENTAGE	.833	(15-18)	at West Virginia (12-10-11)
REBOUNDS	46		NORTH CAROLINA (02-15-12)
ASSISTS	21		UNCG (01-02-12)
	21		vs FAU (12-17-11)
STEALS	13		UNCG (01-02-12)
BLOCKED SHOTS	7		MEMPHIS (12-06-11)
	7		at Ole Miss (11-25-11)
TURNOVERS	20		UNCG (01-02-12)
FOULS	28		UNCG (01-02-12)



2011-12 Miami Men's Basketball Miami High/Low Analysis (as of Feb 19, 2012) All games

Miami - GAME LOWS

POINTS	51		at Virginia (01-07-12)
	54		MEMPHIS (12-06-11)
	56		at North Carolina (01-10-12)
FIELD GOALS MADE	18		FLORIDA GULF COAST (11-22-11)
	18		at Virginia (01-07-12)
FIELD GOAL ATTEMPTS	50		vs FAU (12-17-11)
	50		at Charlotte (12-22-11)
FIELD GOAL PERCENTAGE	.321	(18-56)	FLORIDA GULF COAST (11-22-11)
3 PT FIELD GOALS MADE	2		NC STATE (01-22-12)
3 PT FG ATTEMPTS	16		APPALACHIAN STATE (12-30-11)
	16		at North Carolina (01-10-12)
3 PT FG PERCENTAGE	.100	(2-20)	NC STATE (01-22-12)
FREE THROWS MADE	2		WAKE FOREST (02-18-12)
FREE THROW ATTEMPTS	3		at Georgia Tech (01-24-12)
	3		WAKE FOREST (02-18-12)
FREE THROW PERCENTAGE	.500	(9-18)	MEMPHIS (12-06-11)
REBOUNDS	25		vs FAU (12-17-11)
ASSISTS	5		at Virginia (01-07-12)
STEALS	2		at Charlotte (12-22-11)
BLOCKED SHOTS	0		at West Virginia (12-10-11)
	0		at Duke (02-05-12)
TURNOVERS	5		at Boston College (01-29-12)
FOULS	7		VIRGINIA TECH (02-09-12)



2011-12 Miami Men's Basketball Miami High/Low Analysis (as of Feb 19, 2012) All games

Opponent - GAME LOWS

POINTS	49		at Georgia Tech (01-24-12)
	49		VIRGINIA TECH (02-09-12)
	50		FLORIDA GULF COAST (11-22-11)
FIELD GOALS MADE	17		at Boston College (01-29-12)
FIELD GOAL ATTEMPTS	43		at Boston College (01-29-12)
FIELD GOAL PERCENTAGE	.322	(19-59)	at Charlotte (12-22-11)
3 PT FIELD GOALS MADE	1		MEMPHIS (12-06-11)
3 PT FG ATTEMPTS	10		NC STATE (01-22-12)
3 PT FG PERCENTAGE	.083	(1-12)	MEMPHIS (12-06-11)
FREE THROWS MADE	0		RUTGERS (11-15-11)
FREE THROW ATTEMPTS	6		RUTGERS (11-15-11)
FREE THROW PERCENTAGE	.000	(0-6)	RUTGERS (11-15-11)
REBOUNDS	24		WAKE FOREST (02-18-12)
ASSISTS	7		TENNESSEE TECH (11-11-11)
	7		FLORIDA GULF COAST (11-22-11)
STEALS	1		FLORIDA GULF COAST (11-22-11)
BLOCKED SHOTS	0		UNCG (01-02-12)
TURNOVERS	7		at Virginia (01-07-12)
FOULS	7		at Georgia Tech (01-24-12)



2011-12 Miami Men's Basketball Miami Player High/Low Analysis (as of Feb 19, 2012) All games

Miami - INDIVIDUAL GAME HIGHS

Points	30		Kenny Kadji vs UNCG (01-02-12)
	27		Reggie Johnson at Duke (02-05-12)
	24		Durand Scott vs Maryland (02-01-12)
Field Goals Made	11		Reggie Johnson at Duke (02-05-12)
	11		Durand Scott vs Maryland (02-01-12)
Field Goal Att.	18		Malcolm Grant at Ole Miss (11-25-11)
FG Pct (min 5 made)	.786	(11-14)	Durand Scott vs Maryland (02-01-12)
3-Point FG Made	.700	(11.1.1)	Malcolm Grant at Ole Miss (11-25-11)
3-Point FG Att.	12		Malcolm Grant vs Maryland (02-01-12)
	12		Malcolm Grant at Ole Miss (11-25-11)
3-Pt FG Pct (min 2 made)	1.000	(4-4)	Shane Larkin at Purdue (11-29-11)
	1.000	(3-3)	Kenny Kadji vs FAU (12-17-11)
	1.000	(3-3)	Kenny Kadji at West Virginia (12-10-11)
	1.000	(2-2)	Kenny Kadji vs Wake Forest (02-18-12)
	1.000	(2-2)	Durand Scott vs Clemson (01-18-12)
	1.000	(2-2)	Kenny Kadji at Charlotte (12-22-11)
	1.000	(2-2)	Malcolm Grant vs FAU (12-17-11)
Free Throws Made	16	(2 2)	Durand Scott vs UMass (12-03-11)
Free Throw Att.	18		Durand Scott vs UMass (12-03-11)
FT Pct (min 3 made)	1.000	(7-7)	Shane Larkin vs UNCG (01-02-12)
	1.000	(6-6)	Shane Larkin vs Maryland (02-01-12)
	1.000	(4-4)	Reggie Johnson vs North Carolina (02-15-12)
	1.000	(4-4)	Malcolm Grant at Boston College (01-29-12)
	1.000	(4-4)	Reggie Johnson vs NC STATE (01-22-12)
	1.000	(4-4)	Kenny Kadji vs Clemson (01-18-12)
	1.000	(4-4)	Durand Scott at North Carolina (01-10-12)
	1.000	(4-4)	Durand Scott at Virginia (01-07-12)
	1.000	(4-4)	Shane Larkin vs UMass (12-03-11)
	1.000	(4-4)	Garrius Adams vs UNF (11-19-11)
	1.000	(4-4)	Rion Brown vs Tennessee Tech (11-11-11)
	1.000	(3-3)	Kenny Kadji at Florida State (02-11-12)
	1.000	(3-3)	Kenny Kadji at Georgia Tech (01-24-12)
	1.000	(3-3)	Shane Larkin vs Appalachian State (12-30-11)
	1.000	(3-3)	Reggie Johnson vs Appalachian State (12-30-11)
	1.000	(3-3)	Shane Larkin vs Florida Gulf Coast (11-22-11)
Rebounds	12	(0 0)	Reggie Johnson at Duke (02-05-12)
Rebounds	12		Kenny Kadji vs UNCG (01-02-12)
Assists	7		Durand Scott vs Maryland (02-01-12)
Steals	6		Shane Larkin at North Carolina (01-10-12)
Stears	6		Shane Larkin at Ole Miss (11-25-11)
Blocked Shots	5		Reggie Johnson vs FAU (12-17-11)
Turnovers	6		Durand Scott at Ole Miss (11-25-11)
Fouls	5		Kenny Kadji at Duke (02-05-12)
	5		Durand Scott vs Maryland (02-01-12)
	5		Reggie Johnson vs Maryland (02-01-12)
	5		Durand Scott vs NC STATE (01-22-12)
	5		Kenny Kadji vs Clemson (01-18-12)
	5		Kenny Kadji vs Clemon (01-10-12) Kenny Kadji at West Virginia (12-10-11)
	5		Erik Swoope vs Memphis (12-06-11)
	5		Erik Swoope at Purdue (11-29-11)
	5		Trey McKinney Jones at Ole Miss (11-25-11)
	5		Garrius Adams vs Tennessee Tech (11-11-11)
	J		



2011-12 Miami Men's Basketball Miami Opponent High/Low Analysis (as of Feb 19, 2012) All games

OPPONENT INDIVIDUAL GAME HIGHS

Points	36		SIMPSON, Trevis vs UNCG (01-02-12)
	33		Terrell Stoglin vs Maryland (02-01-12)
	27		Grier,Omari vs FAU (12-17-11)
	27		BRYANT, Darryl at West Virginia (12-10-11)
	27		BARTON, Will vs Memphis (12-06-11)
Field Goals Made	12		SIMPSON, Trevis vs UNCG (01-02-12)
	12		BARTON, Will vs Memphis (12-06-11)
Field Goal Att.	26		Terrell Stoglin vs Maryland (02-01-12)
FG Pct (min 5 made)	.778	(7-9)	Strickland, Dexter at North Carolina (01-10-12)
3-Point FG Made	.776	(1 1)	SIMPSON, Trevis vs UNCG (01-02-12)
3 Former & Made	7		Grier, Omari vs FAU (12-17-11)
3-Point FG Att.	20		Terrell Stoglin vs Maryland (02-01-12)
3-Pt FG Pct (min 2 made)	1.000	(3-3)	CARROLL, Austin vs Rutgers (11-15-11)
Free Throws Made	9	(3-3)	Terrell Stoglin vs Maryland (02-01-12)
Free Throw Att.	11		Jackson, Lewis at Purdue (11-29-11)
FT Pct (min 3 made)	1.000	(9-9)	Terrell Stoglin vs Maryland (02-01-12)
	1.000	(7-7)	Wood, Scott vs NC STATE (01-22-12)
	1.000	(5-5)	SIMPSON, Trevis vs UNCG (01-02-12)
	1.000	(4-4)	Zeller, Tyler at North Carolina (01-10-12)
	1.000	(4-4)	BRASWELL, Chris at Charlotte (12-22-11)
	1.000	(4-4)	BRYANT, Darryl at West Virginia (12-10-11)
	1.000	(4-4)	JONES, Kevin at West Virginia (12-10-11)
Rebounds	1.000	(4-4)	Holloway, Murphy at Ole Miss (11-25-11)
Assists	10		PARKER, Drew vs UNCG (01-02-12)
Steals	6		Tucker, Alex vs FAU (12-17-11)
Blocked Shots	4		
BIOCKEU STIOLS	4		James, Bernard at Florida State (02-11-12)
Turneyore	7		Alex Len vs Maryland (02-01-12)
Turnovers			James, Bernard at Florida State (02-11-12)
Fouls	5		Chennault, Tony vs Wake Forest (02-18-12)
	5		Sean Mosley vs Maryland (02-01-12)
	5 5		Nick Faust vs Maryland (02-01-12)
			Howell, Richard vs NC STATE (01-22-12)
	5		SIMPSON, Trevis vs UNCG (01-02-12)
	5		HENRY, Aloysius vs UNCG (01-02-12)
	5		HENRY, Pierria at Charlotte (12-22-11)
	5		MAYFIELD, DeMario at Charlotte (12-22-11)
	5		McCoy, Jordan vs FAU (12-17-11)
	5		BROWN, Sherwood vs Florida Gulf Coast (11-22-11)
	5		JEUNE, David vs UNF (11-19-11)
	5		WILLIAMS, Jimmy vs UNF (11-19-11)
	5		INAMETI, Bassey vs Tennessee Tech (11-11-11)
	5		MCMORROW, Liam vs Tennessee Tech (11-11-11)