

2019 MIAMI BASEBALL GAME NOTES

Contact: David Villavicencio • Miami Athletic Communications • 5821 San Amaro Drive • Coral Gables, FL 33146 Website: HurricaneSports.com • Facebook • Twitter • Instagram: @CanesBaseball

Home to Four National Championships (1982, 1985, 1999, 2001) and 45 NCAA Postseason Appearances

ACC CHAMPIONSHIP INFORMATION

Dates: Tuesday, May 21, 2019 - Sunday, May 26, 2019

Game Times (ET):

Game 1 (Virginia) - Thursday, May 23 - 3 p.m. ET

Game 2 (North Carolina) - Friday, May 23 - 3 p.m. ET

Site: Durham, N.C. | Durham Bulls Athletic Park (10,00)

TV: RSN | ACC Network Extra (all pool games)

Flagship Radio: 790 The Ticket (all postseason)

Student Radio: WVUM 90.5 FM | WVUM.org (all games)

Twitter Updates: @CanesBaseball / @MiamiHurricanes Live Stats: The ACC.com Postgame Recap: HurricaneSports.com

Miami in ACC Championship: 22-21 all-time. 1 title (2008)

#9 VIRGINIA 32-22, 14-16 ACC

Last Game:

May 18, 2019 (Blacksburg, Va.) 4-8 loss, at Virginia Tech

Starting Pitcher: TBA

Series History: Miami leads, 31-28 Coral Gables: Miami leads, 15-13 Charlottesville: Miami leads, 14-13 Neutral Site: Miami leads, 1-0 First Meeting: May 26, 1985 - Miami won, 11-6 Last Meeting: April 14, 2019 - Miami won, 3-1 Streak: Miami, six wins

#5 NORTH CAROLINA 38-17. 17-13 ACC

Last Game:

May 18, 2019 (Chapel Hill, N.C.) 0-11 loss, vs. NC State

Starting Pitcher: TBA


Series History: Miami leads, 40-33-1 Coral Gables: Miami leads, 25-12 Chapel Hill: North Carolina leads, 18-12-1 Neutral Site: Tied, 3-3 First Meeting: March 8, 1976 - Miami won, 10-2 Last Meeting: March 17, 2019 - UNC won, 8-5 Streak: UNC, two wins



DURHAM, N.C. (Durham Bulls Athletic Park) POOL D #4 **MIAMI** HURRICANES (38-17, 18-12 ACC) Head Coach: Gino DiMare (Miami, 1992) Career Division I Record: 38-17 (first season) | Record at Miami: 38-17 (first season) #9 **VIRGINIA** CAVALIERS (32-22, 14-16 ACC) Head Coach: Brian O'Connor (Creighton, 1993) Career Division I Record: 700-286-2 (16th season) | Record at UVA: 700-286-2 (16th season) #5 NORTH CAROLINA TAR HEELS (38-17, 17-13 ACC) Head Coach: Mike Fox (North Carolina, 1978) Career Record: 1,467-538-5 (36th season) | Record at UNC: 928-397-1 (21st season) ACC BASEBALL CHAMPIONSHIP: STORYLINES & NEWS No. 4 seed Miami opens its postseason at the 2019 ACC Baseball Championships on May 23 at Durham Bulls Athletic Park. UM is joined in Pool D by No. 5 seed North Carolina & No. 9 seed Virginia; Miami swept UVA and went 1-2 vs. UNC in 2019. Miami is in its first season under the direction of head coach Gino DiMare, who has the Canes ranked in all five major polls. The Canes had four players earn All-ACC recognition: Michael Amditis, Adrian Del Castillo, Brian Van Belle & Raymond Gil. Redshirt junior right-hander Brian Van Belle (8-2, 3.29 ERA) will start against No. 9 seed Virginia on Thursday afternoon.

- Miami wrapped up the regular season second in the Coastal Division, finishing a game behind division winner Georgia Tech. . UM is 22-21 all-time in the ACC Championship and split its pool games in 2018, beating Notre Dame and falling to Clemson.
- Miami has one ACC Championship (2008) all-time and has made two Championship Game appearances (2008, 2012).
- Miami has gualified for the College World Series 25 times the second-most of any program nationwide, trailing only
- Texas (36). The Hurricanes' four national championships (1982, 1985, 1999, 2001) are tied for fifth-most all-time.

POTENTIAL STARTERS



.


•

.

Thursday: RHP Brian Van Belle 8-2, 3.29 ERA, 82.0 IP



RHP Evan McKendry 6-2, 4.58 ERA, 59.0 IP



RHP Chris McMahon 3-2, 3.70 ERA, 56.0 IP

			POTEN	TIAL	STAR	TING	LINEL	JP			
Pos.	#	Player	AVG	AB	R	Н	2B	3B	HR	RBI	SB-SBA
С	24	Michael Amditis	.308	146	26	45	6	0	7	24	1-2
1B	30	Alex Toral	.281	192	41	54	4	0	21	58	1-1
2B	27	Anthony Vilar	.286	210	44	60	12	1	4	35	0-1
SS	16	Freddy Zamora	.293	174	38	51	10	0	6	40	12-15
3B	16	Raymond Gil	.326	190	34	62	14	0	11	39	1-1
LF	43	Gabe Rivera	.271	85	24	23	2	2	5	24	6-6
CF	28	Jordan Lala	.283	187	61	53	7	1	4	16	27-32
RF	44	Adrian Del Castillo	.324	210	50	68	19	0	8	62	3-3
DH	10	JP Gates	.366	123	18	45	9	2	4	29	0-1
INF	9	Willy Escala	.262	65	16	17	5	1	0	8	8-8
OF	35	Chad Crosbie	.203	64	10	13	0	0	1	7	4-6
OF	41	Chet Moore	.167	24	2	4	0	0	0	3	0-0
OF	51	Tony Jenkins	.256	90	26	23	4	1	0	11	9-11

2019 SCHEDULE (38-17, 18-12 ACC)

FEBRUAR	((6-2)		
DATE	DAY	OPPONENT	TIME / RESULT
FEB 9	Saturday	FanFest & Alumni Game (exh.)	W, 4-2
	,		
FEB. 15	Friday	RUTGERS%	W, 19-3
FEB. 16	Saturday	RUTGERS%	W, 7-1
FEB. 17	Sunday	RUTGERS [^]	W, 9-3
FEB. 20	Wednesday	FAU	W, 11-4
-eb. 22	Friday	at #4 Florida	W, 5-2
eb. 23	Saturday	at #4 Florida	L, 3-9
-eb. 24	Sunday	at #4 Florida	L, 1-4
	,		,
eb. 27	Wednesday	at FIU#	W, 10-8
MARCH (12			
DATE	DAY	OPPONENT	TIME / RESULT
MAR. 1	Friday	UMBC%	W, 8-2
MAR. 2	Saturday	UMBC	W, 3-2
MAR. 3	Sunday	UMBC%	W, 20-1
MAR. 6	Wednesday	APPALACHIAN STATE	W, 6-1
MAR. 8	•	GEORGIA TECH*	
	Friday		L, 4-5 (10 inn.)
MAR. 9	Saturday	GEORGIA TECH*%	W, 6-5
MAR. 10	Sunday	GEORGIA TECH*^	W, 9-6
MAR. 12	Tuesday	JACKSON STATE	W, 4-3
MAR. 13	Wednesday	JACKSON STATE	W, 8-1
Mar. 15	Friday	at #8 North Carolina*	W, 6-4
Mar. 16	Saturday	at #8 North Carolina*	L, 3-9
	,		
Mar. 17	Sunday	at #8 North Carolina*	L, 5-8
MAR. 19	Tuesday	COLUMBIA	Cancelled
MAR. 20	Wednesday	COLUMBIA	L, 2-4
MAR. 22	Friday	NC STATE*	L, 3-6
MAR. 23	Saturday	NC STATE*	L, 6-7
MAR. 24	Sunday	NC STATE*%^	L, 4-6
Mar. 27	Wednesday	at FAU	W, 16-6
'lal. Z/			W, 13-10
Mar 20			
	Friday	at Pittsburgh*	,
Mar. 30	Saturday	at Pittsburgh*	L, 10-11
Mar. 30		5	,
Mar. 29 Mar. 30 Mar. 31 APRIL (13-	Saturday Sunday	at Pittsburgh*	L, 10-11
Mar. 30 Mar. 31 APRIL (13-	Saturday Sunday 4)	at Pittsburgh* at Pittsburgh*	L, 10-11 W, 5-3
Mar. 30 Mar. 31 APRIL (13- DATE	Saturday Sunday 4) DAY	at Pittsburgh* at Pittsburgh* OPPONENT	L, 10-11 W, 5-3 TIME / RESULT
Mar. 30 Mar. 31 APRIL (13- DATE APR. 3	Saturday Sunday 4) DAY Wednesday	at Pittsburgh* at Pittsburgh* OPPONENT FAU	L, 10-11 W, 5-3 <u>TIME / RESULT</u> L, 4-6
Mar. 30 Mar. 31 APRIL (13- DATE APR. 3 APR. 5	Saturday Sunday 4) DAY Wednesday Friday	at Pittsburgh* at Pittsburgh* OPPONENT FAU FLORIDA STATE*	L, 10-11 W, 5-3 <u>TIME / RESULT</u> L, 4-6 W, 11-0
Mar. 30 Mar. 31 APRIL (13- DATE APR. 3 APR. 5 APR. 6	Saturday Sunday 4) DAY Wednesday Friday Saturday	at Pittsburgh* at Pittsburgh* OPPONENT FAU FLORIDA STATE* FLORIDA STATE*%	L, 10-11 W, 5-3 TIME / RESULT L, 4-6 W, 11-0 W, 4-0
Mar. 30 Mar. 31 APRIL (13- DATE APR. 3 APR. 3 APR. 5 APR. 6 APR. 7	Saturday Sunday DAY Wednesday Friday Saturday Sunday	at Pittsburgh* at Pittsburgh* OPPONENT FAU FLORIDA STATE* FLORIDA STATE*% FLORIDA STATE*^	L, 10-11 W, 5-3 TIME / RESULT L, 4-6 W, 11-0 W, 4-0 L, 5-6
Mar. 30 Mar. 31 APRIL (13- DATE APR. 3 APR. 3 APR. 5 APR. 6 APR. 7	Saturday Sunday 4) DAY Wednesday Friday Saturday	at Pittsburgh* at Pittsburgh* OPPONENT FAU FLORIDA STATE* FLORIDA STATE*%	L, 10-11 W, 5-3 TIME / RESULT L, 4-6 W, 11-0 W, 4-0
Mar. 30 Mar. 31 APRIL (13- DATE APR. 3 APR. 3 APR. 5 APR. 6 APR. 7 APR. 9	Saturday Sunday DAY Wednesday Friday Saturday Sunday	at Pittsburgh* at Pittsburgh* OPPONENT FAU FLORIDA STATE* FLORIDA STATE*% FLORIDA STATE*^	L, 10-11 W, 5-3 TIME / RESULT L, 4-6 W, 11-0 W, 4-0 L, 5-6
Mar. 30 Mar. 31 APRIL (13- DATE APR. 3 APR. 3 APR. 6 APR. 7 APR. 9 Apr. 10	Saturday Sunday DAY Wednesday Friday Saturday Sunday Tuesday	at Pittsburgh* at Pittsburgh* OPPONENT FAU FLORIDA STATE* FLORIDA STATE*% FLORIDA STATE*^ FGCU	L, 10-11 W, 5-3 TIME / RESULT L, 4-6 W, 11-0 W, 4-0 L, 5-6 W, 13-9
Mar. 30 Mar. 31 APRIL (13- DATE APR. 3 APR. 3 APR. 5 APR. 6 APR. 7 APR. 9 Apr. 10 Apr. 13	Saturday Sunday 4) DAY Wednesday Friday Saturday Sunday Tuesday Wednesday Saturday	at Pittsburgh* at Pittsburgh* FAU FLORIDA STATE* FLORIDA STATE*% FLORIDA STATE*% FLORIDA STATE*^ FGCU at. FGCU at Virginia*	L, 10-11 W, 5-3 TIME / RESULT L, 4-6 W, 11-0 W, 4-0 L, 5-6 W, 13-9 W, 10-1 W, 9-6
Mar. 30 Mar. 31 APRIL (13- DATE APR. 3 APR. 5 APR. 6 APR. 7 APR. 7 APR. 9 Apr. 10 Apr. 13 Apr. 13	Saturday Sunday 4) DAY Wednesday Friday Saturday Sunday Tuesday Wednesday Saturday Saturday	at Pittsburgh* at Pittsburgh* FAU FLORIDA STATE* FLORIDA STATE*% FLORIDA STATE*^ FGCU at. FGCU at. FGCU at Virginia* at Virginia*	L, 10-11 W, 5-3 TIME / RESULT L, 4-6 W, 11-0 W, 4-0 L, 5-6 W, 13-9 W, 10-1 W, 9-6 W, 2-1
Mar. 30 Mar. 31 DATE APR. 3 APR. 5 APR. 6 APR. 7 APR. 9 Apr. 10 Apr. 13 Apr. 13 Apr. 13 Apr. 14	Saturday Sunday DAY Wednesday Friday Saturday Sunday Tuesday Wednesday Saturday Saturday Saturday Sunday	at Pittsburgh* at Pittsburgh* FAU FLORIDA STATE* FLORIDA STATE*% FLORIDA STATE*% FLORIDA STATE*^ FGCU at. FGCU at. FGCU at Virginia* at Virginia* at Virginia*	L, 10-11 W, 5-3 TIME / RESULT L, 4-6 W, 11-0 W, 4-0 L, 5-6 W, 13-9 W, 10-1 W, 9-6 W, 2-1 W, 3-1
Mar. 30 Mar. 31 APRIL (13- DATE APR. 3 APR. 5 APR. 5 APR. 6 APR. 7 APR. 9 APR. 7 APR. 9 Apr. 13 Apr. 14 Apr. 16	Saturday Sunday DAY Wednesday Friday Saturday Sunday Tuesday Wednesday Saturday Saturday Saturday Sunday Tuesday	at Pittsburgh* at Pittsburgh* FAU FLORIDA STATE* FLORIDA STATE*% FLORIDA STATE*% FLORIDA STATE*^ FGCU at. FGCU at Virginia* at Virginia* at Virginia* FGCU	L, 10-11 W, 5-3 TIME / RESULT L, 4-6 W, 11-0 W, 4-0 L, 5-6 W, 13-9 W, 10-1 W, 9-6 W, 2-1 W, 3-1 W, 3-1 W, 13-4
Mar. 30 Mar. 31 APRIL (13- DATE APR. 3 APR. 5 APR. 6 APR. 7 APR. 9 Apr. 10 Apr. 10 Apr. 13 Apr. 14 Apr. 14 Apr. 16 Apr. 18	Saturday Sunday DAY Wednesday Friday Saturday Sunday Tuesday Wednesday Saturday Saturday Saturday Saturday Tuesday Tuesday Tuusday	at Pittsburgh* at Pittsburgh* FAU FLORIDA STATE* FLORIDA STATE*% FLORIDA STATE*^ FGCU at. FGCU at Virginia* at Virginia* at Virginia* FGCU at Louisville*	L, 10-11 W, 5-3 TIME / RESULT L, 4-6 W, 11-0 W, 4-0 L, 5-6 W, 13-9 W, 10-1 W, 9-6 W, 2-1 W, 3-1 W, 13-4 L, 5-7
Mar. 30 Mar. 31 DATE APR. 1 APR. 3 APR. 5 APR. 6 APR. 6 APR. 7 APR. 9 Apr. 10 Apr. 13 Apr. 13 Apr. 14 Apr. 16 Apr. 18 Apr. 19	Saturday Sunday DAY Wednesday Friday Saturday Sunday Tuesday Wednesday Saturday Saturday Saturday Sunday Tuesday Tuusday Thursday Friday	at Pittsburgh* at Pittsburgh* FAU FAU FLORIDA STATE* FLORIDA STATE*% FLORIDA STATE*% FLORIDA STATE*^ FGCU at. FGCU at Virginia* at Virginia* at Virginia* FGCU at Louisville* at Louisville*	L, 10-11 W, 5-3 TIME / RESULT L, 4-6 W, 11-0 W, 4-0 L, 5-6 W, 13-9 W, 10-1 W, 9-6 W, 2-1 W, 3-1 W, 13-4 L, 5-7 W, 16-11
Mar. 30 Mar. 31 DATE APR. 1 APR. 3 APR. 5 APR. 6 APR. 6 APR. 7 APR. 9 Apr. 10 Apr. 13 Apr. 13 Apr. 14 Apr. 16 Apr. 18 Apr. 19	Saturday Sunday DAY Wednesday Friday Saturday Sunday Tuesday Wednesday Saturday Saturday Saturday Saturday Tuesday Tuesday Tuusday	at Pittsburgh* at Pittsburgh* FAU FLORIDA STATE* FLORIDA STATE*% FLORIDA STATE*^ FGCU at. FGCU at Virginia* at Virginia* at Virginia* FGCU at Louisville*	L, 10-11 W, 5-3 TIME / RESULT L, 4-6 W, 11-0 W, 4-0 L, 5-6 W, 13-9 W, 10-1 W, 9-6 W, 2-1 W, 3-1 W, 13-4 L, 5-7
Mar. 30 Mar. 31 DATE APR. 1 APR. 3 APR. 5 APR. 6 APR. 6 APR. 7 APR. 9 Apr. 10 Apr. 10 Apr. 13 Apr. 13 Apr. 14 Apr. 16 Apr. 19 Apr. 20	Saturday Sunday DAY Wednesday Friday Saturday Sunday Tuesday Wednesday Saturday Saturday Saturday Sunday Tuesday Tuusday Thursday Friday	at Pittsburgh* at Pittsburgh* FAU FAU FLORIDA STATE* FLORIDA STATE*% FLORIDA STATE*% FLORIDA STATE*^ FGCU at. FGCU at Virginia* at Virginia* at Virginia* FGCU at Louisville* at Louisville*	L, 10-11 W, 5-3 TIME / RESULT L, 4-6 W, 11-0 W, 4-0 L, 5-6 W, 13-9 W, 10-1 W, 9-6 W, 2-1 W, 3-1 W, 13-4 L, 5-7 W, 16-11
Mar. 30 Mar. 31 APRIL (13- DATE APR. 3 APR. 5 APR. 6 APR. 7 APR. 7 APR. 7 APR. 7 APR. 10 Apr. 13 Apr. 10 Apr. 13 Apr. 13 Apr. 14 Apr. 16 Apr. 19 Apr. 20 APR. 24	Saturday Sunday DAY Wednesday Friday Saturday Sunday Tuesday Wednesday Saturday Saturday Saturday Sunday Tuesday Thursday Friday Saturday	at Pittsburgh* at Pittsburgh* FAU FLORIDA STATE* FLORIDA STATE*% FLORIDA STATE*^ FGCU at. FGCU at. FGCU at Virginia* at Virginia* at Virginia* at Virginia* at Louisville* at Louisville* at Louisville*	L, 10-11 W, 5-3 TIME / RESULT L, 4-6 W, 11-0 W, 4-0 L, 5-6 W, 13-9 W, 10-1 W, 9-6 W, 2-1 W, 3-1 W, 3-1 W, 13-4 L, 5-7 W, 16-11 L, 6-9 W, 18-10
Mar. 30 Mar. 31 Mar. 31 APR. 1 APR. 3 APR. 5 APR. 6 APR. 7 APR. 9 APR. 7 APR. 9 Apr. 13 Apr. 13 Apr. 13 Apr. 13 Apr. 14 Apr. 16 Apr. 18 Apr. 20 APR. 20 APR. 24 APR. 26	Saturday Sunday DAY Wednesday Friday Saturday Sunday Tuesday Wednesday Saturday Sunday Tuesday Thursday Thursday Friday Saturday Wednesday Friday	at Pittsburgh* at Pittsburgh* FAU FLORIDA STATE* FLORIDA STATE*% FLORIDA STATE*% FLORIDA STATE*^ FGCU at. FGCU at Virginia* at Virginia* at Virginia* at Virginia* at Louisville* at Louisville* at Louisville* FIU#^ VIRGINIA TECH*%	L, 10-11 W, 5-3 TIME / RESULT L, 4-6 W, 11-0 W, 4-0 L, 5-6 W, 13-9 W, 10-1 W, 9-6 W, 2-1 W, 3-1 W, 3-1 W, 13-4 L, 5-7 W, 16-11 L, 6-9 W, 18-10 W, 4-3
Mar. 30 Mar. 31 APRIL (13- DATE APR. 3	Saturday Sunday DAY Wednesday Friday Saturday Sunday Tuesday Wednesday Saturday Saturday Sunday Tuesday Thursday Friday Friday Saturday Wednesday	at Pittsburgh* at Pittsburgh* FAU FLORIDA STATE* FLORIDA STATE*% FLORIDA STATE*^ FGCU at. FGCU at. FGCU at Virginia* at Virginia* at Virginia* at Virginia* at Louisville* at Louisville* at Louisville*	L, 10-11 W, 5-3 TIME / RESULT L, 4-6 W, 11-0 W, 4-0 L, 5-6 W, 13-9 W, 10-1 W, 9-6 W, 2-1 W, 3-1 W, 3-1 W, 13-4 L, 5-7 W, 16-11 L, 6-9 W, 18-10
Mar. 30 Mar. 31 APRIL (13- DATE APR. 3 APR. 5 APR. 6 APR. 7 APR. 9 Apr. 10 Apr. 10 Apr. 10 Apr. 10 Apr. 10 Apr. 13 Apr. 14 Apr. 16 Apr. 19 Apr. 20 APR. 20 APR. 20 APR. 26 APR. 27 APR. 28	Saturday Sunday DAY Wednesday Friday Saturday Sunday Tuesday Wednesday Saturday Saturday Sunday Tuesday Thursday Friday Saturday Saturday Saturday Saturday Saturday Saturday Saturday Saturday Saturday Saturday Saturday Saturday	at Pittsburgh* at Pittsburgh* FAU FLORIDA STATE* FLORIDA STATE*% FLORIDA STATE*% FLORIDA STATE*^ FGCU at. FGCU at. FGCU at Virginia* at Virginia* at Virginia* at Virginia* at Louisville* at Louisville*	L, 10-11 W, 5-3 TIME / RESULT L, 4-6 W, 11-0 W, 4-0 L, 5-6 W, 13-9 W, 10-1 W, 9-6 W, 2-1 W, 3-1 W, 9-6 W, 2-1 W, 3-1 W, 13-4 L, 5-7 W, 16-11 L, 6-9 W, 18-10 W, 4-3 W, 1-0
Mar. 30 Mar. 31 MAPRIL (13- DATE APR. 3 APR. 3 APR. 5 APR. 6 APR. 7 APR. 9 APR. 7 APR. 9 APR. 10 Apr. 13 Apr. 10 Apr. 13 Apr. 10 Apr. 13 Apr. 14 Apr. 16 Apr. 19 Apr. 20 APR. 24 APR. 26 APR. 28 MAY (7-3)	Saturday Sunday DAY Wednesday Friday Saturday Sunday Wednesday Saturday Saturday Sunday Tuesday Thursday Friday Saturday	at Pittsburgh* at Pittsburgh* FAU FLORIDA STATE* FLORIDA STATE* FLORIDA STATE*^ FGCU at. FGCU at. FGCU at Virginia* at Virginia* at Virginia* at Virginia* fGCU at Louisville* at Louisville* at Louisville* fIU#^ VIRGINIA TECH*% VIRGINIA TECH*%	L, 10-11 W, 5-3 TIME / RESULT L, 4-6 W, 11-0 W, 4-0 L, 5-6 W, 13-9 W, 10-1 W, 9-6 W, 2-1 W, 3-1 W, 13-4 L, 5-7 W, 16-11 L, 6-9 W, 18-10 W, 4-3 W, 1-0 W, 2-0
Mar. 30 Mar. 31 APRIL (13- DATE APR. 3 APR. 5 APR. 6 APR. 7 APR. 7 APR. 7 APR. 7 APR. 10 Apr. 10 Apr. 10 Apr. 10 Apr. 10 Apr. 13 Apr. 10 Apr. 13 Apr. 14 Apr. 16 Apr. 19 Apr. 20 APR. 24 APR. 26 APR. 28 MAY (7-3) DATE	Saturday Sunday DAY Wednesday Friday Saturday Sunday Wednesday Saturday Saturday Sunday Tuesday Thursday Friday Friday Saturday Saturday Saturday Saturday Saturday Saturday Saturday Saturday Saturday Saturday Saturday Saturday Saturday Saturday Saturday Saturday Saturday Saturday	at Pittsburgh* at Pittsburgh* FAU FLORIDA STATE* FLORIDA STATE* FLORIDA STATE*% FLORIDA STATE*^ FGCU at. FGCU at. FGCU at Virginia* at Virginia* at Virginia* at Virginia* at Louisville* at Louisville* at Louisville* FIU#^ VIRGINIA TECH*% VIRGINIA TECH*% VIRGINIA TECH*%	L, 10-11 W, 5-3 TIME / RESULT L, 4-6 W, 11-0 W, 4-0 L, 5-6 W, 13-9 W, 10-1 W, 9-6 W, 2-1 W, 3-1 W, 13-4 L, 5-7 W, 16-11 L, 6-9 W, 18-10 W, 4-3 W, 1-0 W, 2-0 TIME / RESULT
Mar. 30 Mar. 31 APRIL (13- DATE APR. 3 APR. 5 APR. 6 APR. 7 APR. 7 APR. 9 APR. 7 APR. 9 Apr. 13 Apr. 13 Apr. 13 Apr. 13 Apr. 13 Apr. 13 Apr. 14 Apr. 16 Apr. 19 Apr. 20 APR. 24 APR. 26 APR. 27 APR. 28 MAY (7-3) DATE MAY 3	Saturday Sunday DAY Wednesday Friday Saturday Sunday Tuesday Wednesday Saturday Sunday Tuesday Thursday Friday Saturday Wednesday Friday Saturday Saturday Baturday Saturday Mednesday Friday Saturday Mednesday Friday Saturday Saturday Friday Saturday Saturday Friday Saturday Friday Friday Saturday	at Pittsburgh* at Pittsburgh* FAU FLORIDA STATE* FLORIDA STATE* FLORIDA STATE*% FLORIDA STATE*% FLORIDA STATE*^ FGCU at. FGCU at Virginia* at Virginia* at Virginia* at Virginia* at Louisville* at Louisville* at Louisville* FIU#^ VIRGINIA TECH*% VIRGINIA TECH*% VIRGINIA TECH*%	L, 10-11 W, 5-3 TIME / RESULT L, 4-6 W, 11-0 W, 4-0 L, 5-6 W, 13-9 W, 10-1 W, 9-6 W, 2-1 W, 3-1 W, 13-4 L, 5-7 W, 16-11 L, 6-9 W, 18-10 W, 18-10 W, 1-0 W, 1-0 W, 1-0 W, 1-0 W, 1-0 W, 1-1 L, 6-9 W, 11-0 W, 1-1 L, 6-9 W, 11-0 W, 1-1 L, 6-9 W, 11-0 W, 1-0 W, 1-1 W, 9-3
Mar. 30 Mar. 31 MAPR.1 (13- DATE APR. 3 APR. 5 APR. 6 APR. 7 APR. 9 APR. 7 APR. 9 Apr. 10 Apr. 13 Apr. 13 Apr. 13 Apr. 13 Apr. 13 Apr. 13 Apr. 13 Apr. 13 Apr. 13 Apr. 14 Apr. 16 Apr. 20 APR. 24 APR. 24 APR. 26 APR. 27 APR. 28 MAY (7-3) DATE MAY 3 MAY 4	Saturday Sunday DAY Wednesday Friday Saturday Sunday Tuesday Wednesday Saturday Sunday Tuesday Saturday Sunday Thursday Friday Saturday Wednesday Friday Saturday Sunday Friday Saturday Saturday Mednesday Friday Saturday	at Pittsburgh* at Pittsburgh* FAU FLORIDA STATE* FLORIDA STATE*% FLORIDA STATE*% FLORIDA STATE*% FCOU at. FGCU at Virginia* at Virginia* at Virginia* at Virginia* at Louisville* at Louisville* at Louisville* FIU#^ VIRGINIA TECH*% VIRGINIA TECH*% VIRGINIA TECH*%^	L, 10-11 W, 5-3 TIME / RESULT L, 4-6 W, 11-0 W, 4-0 L, 5-6 W, 13-9 W, 10-1 W, 9-6 W, 2-1 W, 3-1 W, 13-4 L, 5-7 W, 16-11 L, 6-9 W, 18-10 W, 18-10 W, 4-3 W, 1-0 W, 2-0 TIME / RESULT W, 9-3 W, 12-7
Mar. 30 Mar. 31 MAPRIL (13- DATE APR. 3 APR. 5 APR. 6 APR. 7 APR. 9 APR. 7 APR. 9 APR. 7 APR. 9 Apr. 13 Apr. 14 Apr. 13 Apr. 14 Apr. 13 Apr. 14 Apr. 16 Apr. 18 Apr. 10 APR. 20 APR. 2	Saturday Sunday DAY Wednesday Friday Saturday Sunday Tuesday Wednesday Saturday Sunday Tuesday Thursday Friday Saturday Wednesday Friday Saturday Saturday Saturday Saturday Mednesday Friday Saturday Saturday Saturday Saturday Saturday Saturday Saturday Sunday	at Pittsburgh* at Pittsburgh* FAU FLORIDA STATE* FLORIDA STATE*% FLORIDA STATE*% FLORIDA STATE*^ FGCU at. FGCU at Virginia* at Virginia* at Virginia* at Virginia* at Louisville* at Louisville* at Louisville* at Louisville* FIU#^ VIRGINIA TECH*% VIRGINIA TECH*% VIRGINIA TECH*%^ VIRGINIA TECH*%^	L, 10-11 W, 5-3 TIME / RESULT L, 4-6 W, 11-0 W, 4-0 L, 5-6 W, 13-9 W, 10-1 W, 9-6 W, 2-1 W, 3-1 W, 13-4 L, 5-7 W, 16-11 L, 6-9 W, 18-10 W, 4-3 W, 1-0 W, 4-3 W, 1-0 W, 4-3 W, 1-0 W, 4-3 W, 1-0 W, 2-0
Mar. 30 Mar. 31 MAR. 31 MAR. 3 APR. 4 APR. 5 APR. 6 APR. 7 APR. 9 APR. 7 APR. 9 APR. 10 Apr. 20 APR. 22 APR. 22 APR. 22 APR. 28 MAY (7-3) DATE MAY 3 MAY 4 MAY 5 MAY 8	Saturday Sunday DAY Wednesday Friday Saturday Sunday Tuesday Wednesday Saturday Saturday Sunday Tuesday Thursday Friday Saturday Saturday Saturday Saturday Saturday Saturday Saturday Saturday Saturday Saturday Sunday Friday Saturday Sunday Wednesday Friday Sunday Wednesday	at Pittsburgh* at Pittsburgh* FAU FLORIDA STATE* FLORIDA STATE* FLORIDA STATE*% FLORIDA STATE*^ FGCU at. FGCU at. FGCU at. Virginia* at Virginia* at Virginia* at Virginia* at Uirginia* at Louisville* at Louisville* at Louisville* at Louisville* FIU#^ VIRGINIA TECH*% VIRGINIA TECH*% VIRGINIA TECH*%^ OPPONENT BETHUNE-COOKMAN BETHUNE-COOKMAN% BETHUNE-COOKMAN^	L, 10-11 W, 5-3 TIME / RESULT L, 4-6 W, 11-0 W, 4-0 L, 5-6 W, 13-9 W, 10-1 W, 9-6 W, 2-1 W, 3-1 W, 13-4 L, 5-7 W, 13-5 L, 7-8
Mar. 30 Mar. 31 MAR. 31 MAR. 3 APR. 4 APR. 5 APR. 6 APR. 7 APR. 9 APR. 7 APR. 9 APR. 10 Apr. 20 APR. 22 APR. 22 APR. 22 APR. 28 MAY (7-3) DATE MAY 3 MAY 4 MAY 5 MAY 8	Saturday Sunday DAY Wednesday Friday Saturday Sunday Tuesday Wednesday Saturday Sunday Tuesday Thursday Friday Saturday Wednesday Friday Saturday Saturday Saturday Saturday Mednesday Friday Saturday Saturday Saturday Saturday Saturday Saturday Saturday Sunday	at Pittsburgh* at Pittsburgh* FAU FLORIDA STATE* FLORIDA STATE*% FLORIDA STATE*% FLORIDA STATE*^ FGCU at. FGCU at Virginia* at Virginia* at Virginia* at Virginia* at Louisville* at Louisville* at Louisville* at Louisville* FIU#^ VIRGINIA TECH*% VIRGINIA TECH*% VIRGINIA TECH*%^ VIRGINIA TECH*%^	L, 10-11 W, 5-3 TIME / RESULT L, 4-6 W, 11-0 W, 4-0 L, 5-6 W, 13-9 W, 10-1 W, 9-6 W, 2-1 W, 3-1 W, 13-4 L, 5-7 W, 16-11 L, 6-9 W, 18-10 W, 4-3 W, 1-0 W, 4-3 W, 1-0 W, 4-3 W, 1-0 W, 4-3 W, 1-0 W, 2-0
Mar. 30 Mar. 31 MAPRIL (13- DATE APR. 3 APR. 3 APR. 5 APR. 6 APR. 7 APR. 6 APR. 7 APR. 9 APR. 10 Apr. 10 Apr. 10 Apr. 10 Apr. 10 Apr. 13 Apr. 10 Apr. 13 Apr. 10 Apr. 13 Apr. 10 Apr. 20 APR.	Saturday Sunday DAY Wednesday Friday Saturday Saturday Saturday Saturday Saturday Sunday Tuesday Friday Saturday Saturday Friday Saturday Wednesday Friday Saturday Saturday Mednesday Friday Saturday	at Pittsburgh* at Pittsburgh* FAU FLORIDA STATE* FLORIDA STATE* FLORIDA STATE*% FLORIDA STATE*^ FGCU at. FGCU at. FGCU at. Virginia* at Virginia* at Virginia* at Virginia* at Uirginia* at Louisville* at Louisville* at Louisville* at Louisville* FIU#^ VIRGINIA TECH*% VIRGINIA TECH*% VIRGINIA TECH*%^ OPPONENT BETHUNE-COOKMAN BETHUNE-COOKMAN% BETHUNE-COOKMAN^	L, 10-11 W, 5-3 TIME / RESULT L, 4-6 W, 11-0 W, 4-0 L, 5-6 W, 13-9 W, 10-1 W, 9-6 W, 2-1 W, 3-1 W, 13-4 L, 5-7 W, 13-5 L, 7-8
Mar. 30 Mar. 31 MAPR.1 (13- DATE APR. 3 APR. 5 APR. 6 APR. 7 APR. 7 APR. 7 APR. 7 APR. 7 APR. 10 Apr. 13 Apr. 10 Apr. 13 Apr. 13 Apr. 13 Apr. 13 Apr. 13 Apr. 14 Apr. 16 Apr. 19 Apr. 20 APR. 24 APR. 26 APR. 27 APR. 28 MAY (7-3) DATE MAY 3 MAY 4 MAY 5 MAY 8 MAY 10 May 11	Saturday Sunday DAY Wednesday Friday Saturday Sunday Tuesday Saturday Saturday Saturday Sunday Thursday Friday Saturday Wednesday Friday Saturday Saturday Baturday Saturday Friday Saturday Saturday Friday Saturday Saturday Friday Saturday Sunday Friday Saturday Sunday Friday Saturday Saturday Sunday Friday Saturday	at Pittsburgh* at Pittsburgh* FAU FLORIDA STATE* FLORIDA STATE* FLORIDA STATE*% FLORIDA STATE*% FLORIDA STATE*^ FGCU at. FGCU at Virginia* at Virginia* at Virginia* at Virginia* at Louisville* at Louisville* at Louisville* FIU#^ VIRGINIA TECH*% VIRGINIA TECH*% VIRGINIA TECH*% VIRGINIA TECH*% OPPONENT BETHUNE-COOKMAN BETHUNE-COOKMAN% BETHUNE-COOKMAN^ UCF% at Wake Forest* at Wake Forest* at Wake Forest*	L, 10-11 W, 5-3 TIME / RESULT L, 4-6 W, 11-0 W, 4-0 L, 5-6 W, 13-9 W, 10-1 W, 9-6 W, 2-1 W, 3-1 W, 13-4 L, 5-7 W, 16-11 L, 6-9 W, 18-10 W, 4-3 W, 1-0 W, 4-3 W, 1-0 W, 2-0 TIME / RESULT W, 9-3 W, 12-7 W, 9-3 W, 12-7 W, 13-5 L, 7-8 W, 7-3 W, 8-4
Mar. 30 Mar. 31 APRIL (13- DATE APR. 3 APR. 5 APR. 6 APR. 7 APR. 7 APR. 9 APR. 7 APR. 9 APR. 10 Apr. 13 Apr. 13 Apr. 13 Apr. 13 Apr. 13 Apr. 13 Apr. 13 Apr. 13 Apr. 13 Apr. 14 Apr. 16 Apr. 16 Apr. 20 APR. 24 APR. 26 APR. 27 APR. 28 MAY (7-3) DATE MAY 5 MAY 4 MAY 5 MAY 4 MAY 13	Saturday Sunday DAY Wednesday Friday Saturday Sunday Tuesday Wednesday Saturday Sunday Tuesday Thursday Friday Saturday Wednesday Friday Saturday Sunday Friday Saturday Sunday Friday Sunday Friday Sunday Friday Sunday Friday Sunday Friday Sunday Friday Sunday Friday Sunday Friday Saturday Sunday Mednesday Friday Saturday Sunday Friday Saturday Sunday Monday	at Pittsburgh* at Pittsburgh* FAU FLORIDA STATE* FLORIDA STATE* FLORIDA STATE* FLORIDA STATE*^ FGCU at. FGCU at Virginia* at Virginia* at Virginia* at Virginia* at Virginia* at Louisville* at Louisville* FIU#^ VIRGINIA TECH*% VIRGINIA TECH*% VIRGINIA TECH*% VIRGINIA TECH*% VIRGINIA TECH*% At Wake Forest* at Wake Forest*	L, 10-11 W, 5-3 TIME / RESULT L, 4-6 W, 11-0 W, 4-0 L, 5-6 W, 13-9 W, 10-1 W, 9-6 W, 2-1 W, 3-1 W, 3-1 W, 13-4 L, 5-7 W, 13-5 U, 7-8 W, 7-3 W, 8-4 L, 7-9
Mar. 30 Mar. 31 MAPRIL (13- DATE APR. 3 APR. 5 APR. 5 APR. 6 APR. 7 APR. 9 APR. 7 APR. 9 Apr. 10 Apr. 13 Apr. 13 Apr. 13 Apr. 13 Apr. 13 Apr. 13 Apr. 13 Apr. 13 Apr. 13 Apr. 14 Apr. 16 Apr. 20 APR.	Saturday Sunday DAY Wednesday Friday Saturday Sunday Tuesday Wednesday Saturday Sunday Tuesday Thursday Tuesday Thursday Friday Saturday Saturday Wednesday Friday Saturday Sunday Friday Saturday Sunday Friday Saturday Sunday Friday Saturday Sunday Friday Saturday Sunday Thursday Friday Saturday Sunday Thursday Friday Saturday Sunday Thursday	at Pittsburgh* at Pittsburgh* FAU FLORIDA STATE* FLORIDA STATE*% FLORIDA STATE*% FLORIDA STATE*^ FGCU at. FGCU at Virginia* at Virginia* at Virginia* at Virginia* at Virginia* at Louisville* at Louisville* at Louisville* At Louisville* FIU#^ VIRGINIA TECH*% VIRGINIA TECH*% VIRGINIA TECH*% VIRGINIA TECH*% VIRGINIA TECH*% VIRGINIA TECH*% URGINIA TECH*% At Wake Forest* at Wake Forest* at Wake Forest* at Wake Forest* at Wake Forest* at Wake Forest* at Wake Forest*	L, 10-11 W, 5-3 TIME / RESULT L, 4-6 W, 11-0 W, 4-0 L, 5-6 W, 13-9 W, 10-1 W, 9-6 W, 2-1 W, 3-1 W, 13-4 L, 5-7 W, 13-4 L, 5-9 W, 13-10 W, 4-3 W, 1-0 W, 2-0 TIME / RESULT W, 9-3 W, 12-7 W, 13-5 L, 7-8 W, 7-3 W, 8-4 L, 7-9 W, 4-3
Mar. 30 Mar. 31 Mar. 31 APRIL (13- DATE APR. 3 APR. 6 APR. 7 APR. 9 APR. 7 APR. 9 APR. 7 APR. 9 Apr. 14 Apr. 13 Apr. 14 Apr. 13 Apr. 13 Apr. 13 Apr. 14 Apr. 16 Apr. 18 Apr. 20 APR. 2	Saturday Sunday DAY Wednesday Friday Saturday Sunday Tuesday Wednesday Saturday Sunday Tuesday Saturday Sunday Tuesday Thursday Friday Saturday Wednesday Friday Saturday Sunday Friday Saturday Sunday Friday Saturday Sunday Friday Saturday Sunday Friday Saturday Sunday Friday Saturday Sunday Friday Saturday Sunday Friday Saturday Sunday Friday Saturday Friday Sunday Friday Saturday Friday Sunday Friday Saturday Friday Saturday Friday Sunday	at Pittsburgh* at Pittsburgh* FAU FLORIDA STATE* FLORIDA STATE*% FLORIDA STATE*% FLORIDA STATE*% FGCU at. FGCU at Virginia* at Virginia* at Virginia* at Virginia* at Virginia* at Louisville* at Wake Forest* At Wake Forest*	L, 10-11 W, 5-3 TIME / RESULT L, 4-6 W, 11-0 W, 4-0 L, 5-6 W, 13-9 W, 10-1 W, 9-6 W, 2-1 W, 3-1 W, 13-4 L, 5-7 W, 16-11 L, 6-9 W, 13-4 L, 5-7 W, 16-11 L, 6-9 W, 18-10 W, 4-3 W, 1-0 W, 4-3 W, 1-0 W, 2-0 TIME / RESULT W, 9-3 W, 12-7 W, 13-5 L, 7-8 W, 7-3 W, 8-4 L, 7-9 W, 4-3 L, 3-12
Mar. 30 Mar. 31 Mar. 31 APR.1 (13- DATE APR. 5 APR. 6 APR. 7 APR. 9 APR. 7 APR. 9 Apr. 13 Apr. 14 Apr. 13 Apr. 14 Apr. 16 Apr. 18 Apr. 19 Apr. 20 APR. 20 APR. 24 APR. 26 APR. 27	Saturday Sunday DAY Wednesday Friday Saturday Sunday Tuesday Wednesday Saturday Sunday Tuesday Thursday Tuesday Thursday Friday Saturday Saturday Wednesday Friday Saturday Sunday Friday Saturday Sunday Friday Saturday Sunday Friday Saturday Sunday Friday Saturday Sunday Thursday Friday Saturday Sunday Thursday Friday Saturday Sunday Thursday	at Pittsburgh* at Pittsburgh* FAU FLORIDA STATE* FLORIDA STATE*% FLORIDA STATE*% FLORIDA STATE*% FCOU at.FGCU at Virginia* at Virginia* at Virginia* at Virginia* at Virginia* at Louisville* at Louisville* at Louisville* At Louisville* FIU#^ VIRGINIA TECH*% VIRGINIA TECH*% VIRGINIA TECH*% VIRGINIA TECH*% VIRGINIA TECH*% VIRGINIA TECH*% URGINIA TECH*% At Wake Forest* at Wake Forest*	L, 10-11 W, 5-3 TIME / RESULT L, 4-6 W, 11-0 W, 4-0 L, 5-6 W, 13-9 W, 10-1 W, 9-6 W, 2-1 W, 3-1 W, 13-4 L, 5-7 W, 13-5 L, 7-8 W, 7-3 W, 8-4 L, 7-9 W, 4-3 L, 3-12 W, 5-1

Home games in CAPS, played at Mark Light Field in Coral Gables, Fla.

* indicates Atlantic Coast Conference game % indicates game will be carried on 790 The Ticket

@ indicates game will be televised on ESPN U

indicates game will be carried on 990 ESPN Deportes

All games carried on WVUM 90.5 FM

All home games carried on ACC Network Extra

UNIVERSITY INFORMATION

Location	Coral Gables, Fla.
Enrollment	17,348
Founded	1925
Nickname	Hurricanes
Colors	Orange (PMS 1665), Green (PMS 3435) and White
President	Dr. Julio Frenk
Athletics Director	Blake James
Conference	Atlantic Coast Conference
Stadium / Capacity	Alex Rodriguez Park at Mark Light Field / 4,999
Ticket Office Phone	305-284-2263

BASEBALL COACHING / SUPPORT STAFF

Head Coach	Gino DiMare
Record at Miami	38-17 (first season)
Career Overall Record	38-17 (first season)
Associate Head Coach / Pitching	J.D. Arteaga (Miami, 2002)

Associate Head Coach / Pitching	J.D. Arteaga (Miami, 2002)
Assis. Coach / Recruiting / Catchers	Norberto Lopez (Nova Southeastern, 1999)
Assistant Coach / Infielders	Bo Durkac (Virginia Tech, 1995)
Strength & Conditioning Coach	Brian Gabriel (Incarnate Word, 1996)
Athletic Trainer	H.R. Powell (Montclair State, 2013)
Director of Baseball Operations / Cam	ps Robert "G.M." McDaniel (FIU, 2003)

PROGRAM HISTORY

1940
2,637-1,099-18 (.702)
25 / 2016
48-42 (.533)
45 / 2016
125-44 (.740)
12 / 2016
18-11 (.621)
UC Santa Barbara / 2016
College World Series (Omaha, Neb.)
Lost, 3-5

POSTSEASON HISTORY

National Championships: 4 (1982, 1985, 1999, 2001)

College World Series Appearances: 25 (1974, 1978, 1979, 1980, 1981, 1982, 1984, 1985, 1986, 1988, 1989, 1992, 1994, 1995, 1996, 1997, 1998, 1999, 2001, 2003, 2004, 2006, 2008, 2015, 2016)

Super Regional Appearances: 12 (1999, 2000, 2001, 2002, 2003, 2004, 2005, 2006, 2008, 2010, 2015, 2016)

Super Regional Titles: 8 (1999, 2001, 2003, 2004, 2006, 2008, 2015, 2016)

NCAA Regional Appearances: 45 (1971, 1973, 1974, 1975, 1976, 1977, 1978, 1979, 1980, 1981, 1982, 1983, 1984, 1985, 1986, 1987, 1988, 1989, 1990, 1991, 1992, 1993, 1994, 1995, 1996, 1997, 1998, 1999, 2000, 2001, 2002, 2003, 2004, 2005, 2006, 2007, 2008, 2009, 2010, 2011, 2012, 2013, 2014, 2015, 2016)

NCAA Regional Titles: 29 (1974, 1978, 1979, 1980, 1981, 1982, 1984, 1985, 1986, 1988, 1989, 1992, 1994, 1995, 1996, 1997, 1998, 1999, 2001, 2002, 2003, 2004, 2005, 2006, 2008, 2010, 2015, 2016)





3256B2

2019 UNIVERSITY OF MIAMI BASEBALL ROSTER

No.	Name	B/T	POS.	HT.	WT.	Year	Hometown / High School / Previous School
0	Gregory Veliz	RHP	L/R	6-2	200	Jr.	Key West, Fla. / North Broward Prep
2	Freddy Zamora	INF	R/R	6-1	190	So.	Miami, Fla. / Miami Killian
4	Dylan Cloonan	OF/ LHP	L/L	6-2	195	So.	Cutler Bay, Fla. / Westminster Christian
7	Christopher McMahon	RHP	RHP	6-2	205	So.	West Chester, Pa. / West Chester Bayard Rustin
9	Willy Escala	INF	R/R	5-10	185	So.	Miami, Fla. / South Dade
10	JP Gates	LHP/UT	L/L	6-1	210	Fr.	Brooksville, Fla. / Nature Coast
13	Tyler Paige	INF	R/R	5-8	180	So.	Miami, Fla. / Westminster Christian
14	Evan McKendry	RHP	R/R	6-3	200	Jr.	Pembroke Pines, Fla. / North Broward Prep
16	Raymond Gil	INF	R/R	6-0	220	So.	Miami, Fla. / Gulliver Prep
17	Joe Sparber	RHP	R/R	6-1	210	So.	Lincroft, N.J. / Christian Brothers Academy
19	Mark Mixon	RHP	R/R	6-2	180	Jr.	Ponte Vedra Fla. / South Georgia State / Ponte Vedra
21	Slade Cecconi	RHP	R/R	6-4	212	Fr.	Oviedo, Fla. / Trinity Prep
22	Albert Maury, Jr.	RHP	R/R	6-2	200	R-So.	Miami, Fla. / Belen Jesuit
24	Michael Amditis	С	R/R	5-10	190	R-So.	Boca Raton, Fla. / Boca Raton Community
27	Anthony Vilar	INF	L/R	5-10	190	Fr.	Miami, Fla. / Westminster Christian
28	Jordan Lala	OF	L/R	5-10	175	Fr.	Tampa, Fla. / Steinbrenner
30	Alejandro Toral	INF	L/L	6-1	220	So.	Davie, Fla. / Archbishop McCarthy
31	Isaac Quinones	С	R/R	5-9	195	So.	Pembroke Pines, Fla. / West Broward
32	Alex Ruiz	RHP	R/R	6-1	200	R-Fr.	Miami, Fla / Westminster Christian
34	Daniel Rivero	RHP	R/R	6-3	215	Jr.	Davie, Fla. / Pembroke Pines Charter
35	Chad Crosbie	OF	L/R	5-10	195	Jr.	Mission Viejo, Calif. / Saddleback J.C. / Trabuco Hills
36	Jeremy Cook	LHP	L/L	6-1	195	So.	Weston, Fla. / Flanagan
38	Luis Tuero	INF	L/R	5-11	180	Fr.	Hialeah, Fla. / Monsignor Pace
40	Austin Pollak	OF	R/R	5-9	185	Fr.	Miami, Fla. / Miami Country Day
41	Chet Moore	OF	R/R	5-8	180	Fr.	Hattiesburg, Miss. / Satellite Beach
43	Gabe Rivera	OF	R/R	5-11	215	So.	Miami, Fla. / Miami Killian
44	Adrian Del Castillo	С	L/R	5-11	205	Fr.	Miami, Fla. / Gulliver Prep
47	Tyler Keysor	RHP	R/R	6-5	225	Jr.	Windermere, Fla. / Eastern Florida State College / Olympia
51	Tony Jenkins	OF	R/R	6-0	190	So.	Rockledge, Fla. / Holy Trinity Episcopal
53	Brian Van Belle	RHP	R/R	6-2	180	R-Jr.	Pembroke Pines, Fla. / Broward College / Archbishop McCarthy
55	Bailey Mantilla	LHP	L/L	6-1	240	Fr.	Hialeah, Fla. / Plantation American Heritage
99	Daniel Federman	RHP	L/R	6-0	200	So.	Pembroke Pines, Fla. / Archbishop McCarthy

Head Coach: 6 Gino DiMare (1st season, 20th season at Miami, Miami '92) Associate Head Coach: 33 J.D. Arteaga (17th season, Miami '97) Assistant Coaches: 8 Norberto Lopez (4th season, Nova Southeastern '99) 49 Bo Durkac (1st season, Virginia Tech '95) Strength & Conditioning Coach: Brian Gabriel, Incarnate Word (1996), sixth season Director of Baseball Operations & Camps: Robert McDaniel, FIU (2003), 17th season Athletic Trainer: H.R. Powell, Montclair State (2013), fourth season **Communications:** David Villavicencio (1st season, Miami '09)

PRONUNCIATION GUIDE

Michael Amditis J.D. Arteaga Slade Cecconi Adrian Del Castillo Gino **DiMare** Bo Durkac Tyler Keysor Bailey Mantilla Albert Maury, Jr. Isaac Quinones Luis Tuero Gregory Veliz Anthony Vilar

am-DEE-tiss ar-tee-AH-gah sih-CO-nee Del Cas-TEE-yoh duh-MAWR-ee DURR-kack KY-zor man-TEE-yah MAOW-reee keen-YOH-nez loo-EESE too-EH-row vuh-LEEZ vee-LAR







6 GINO DIMARE

HEAD COACH

THE HURRICANES' SKIPPER

UM Associate Head Coach 2011-2018 UM Assistant Head Coach 2008 UM Assistant Coach 1998-2007 UM Outfielder 1989-92



Gino DiMare became the ninth head baseball coach in University of Miami history prior to the 2019 season.

DiMare previously served as associate head coach in charge of hitting, as well as the baseball program's recruiting coordinator. Overall, 2018 marked DiMare's 19th year as a member of the Hurricanes baseball staff. DiMare rejoined the University of Miami baseball program after three years away from the program in 2011. Prior to his exit in 2008, DiMare served as the Canes recruiting coordinator and hitting coach over his final nine seasons. He held the title of assistant head coach during the 2008 season - a year the Canes won the Atlantic Coast Conference championship before advancing to the College World Series.

The Hurricanes qualified for their second straight College World Series berth and 25th in program history in 2016. Under DiMare's guidance as hitting coach, five field players (Zack Collins - first round, Willie Abreu - sixth round, Brandon Lopez - 10th round, Jacob Heyward - 18th round, Johnny Ruiz - 28th round) were selected in the 2016 MLB First-Year Player Draft. Collins was named a first-team All-American by several publications, and became Miami's first first-round draft pick since Yasmani Grandal in 2010 when he was selected by the Chicago White Sox with the No. 10 overall pick.

In 2015, DiMare guided the Hurricanes to the No. 1 national ranking in offense. Miami scored 547 runs over the season, which ranked first nationally at an average of 8.16 runs per game. Miami's offense, which ranked No. 7 nationally in batting average (.307) and No. 2 in on-base percentage (.417), led the way to the team's 24th College World Series appearance in program history and second straight ACC Coastal Division title.

DiMare's impact on the program was felt immediately upon his return in 2012, as the first recruiting class under his watch was ranked among the top 10 by two national publications. Miami's incoming 2012 freshman class was ranked No. 10 by Baseball America, its first top-10 ranking from BA since 2006, and No. 9 by Collegiate Baseball. One of those newcomers, third baseman David Thompson, earned Freshman All-America honors from Perfect Game following the conclusion of the 2013 season.

Previously, DiMare helped recruit and coach players such as Yonder Alonso, Ryan Braun, Jon Jay, Gaby Sanchez, Danny Valencia and Jemile Weeks - all of whom have reached the big leagues in recent years. DiMare's accomplishments on the recruiting scene during his nine years in the capacity of recruiting coordinator are as impressive as the Hurricanes' annual postseason results. His 2001 class was rated among the top five nationally and his 2003 class was ranked among the top 15 nationally.

UM's 2008 recruiting class, which was targeted primarily by DiMare, was ranked second by Collegiate Baseball and fifth by Baseball America prior to the 2007 season. That includes Braun, the 2005 ACC Player of the Year and Cesar Carrillo, the ACC's Pitcher of the Year that same season. Braun and Carrillo were also Miami's two first-round draft picks in 2005. DiMare has also kept Florida's top talent home, including 2006 first-round pick Chris Perez (Holmes Beach) and second-round pick Jay (Miami).

DiMare's offensive teams also proved to be some of the best in the history of the Hurricanes program. UMiami's offense ranked among the top 10 in school history in eight of DiMare's nine seasons as the club's hitting instructor. The 2005 team hit .321, the seventh-best team batting average in school history and the 2004 squad finished the season with a .330 batting average, which ranks fourth in school history. UM's .310 average in 2006 was only bested by five teams that were not under the guidance of DiMare. dating back 62 years.



The 1999 Hurricanes posted the third-best batting average in school history with a .333 mark, while the 2000 team finished with a .323 batting average that ranks sixth all time. Miami batted .315 in 2003 and .314 in 2002 (10th). The 2008 team that advanced to the College World Series and spent much of the season atop the national collegiate baseball polls finished the year hitting at a school eighth-best .320 average, while also ranking tied for second in home runs (106), fourth in slugging percentage (.541), eighth in total bases (1,202) and RBI (517), tied for ninth in doubles (135) and 10th in hits (711).

DiMare has long been associated with the Miami baseball program. First, he was a fan as a kid growing up in South Florida. Then, DiMare was a player for the Hurricanes following a stellar career at Miami Westminster Christian. He was a standout outfielder for the Canes from 1989-92, with a career batting average of .290. He currently ranks among UM's leaders in career games played (243), career stolen bases (93) and total sacrifices (36). In 1991, DiMare led the Hurricanes with a .353 batting average.

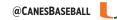
Following his career in Coral Gables, he was signed as a free agent by the Boston Red Sox. He played the 1992-93 seasons in the Red Sox minor league system in Winter Haven and Ft. Lauderdale. Upon returning to Miami, DiMare spent the 1996 season as an assistant coach at Westminster - the 1996 High School National Champions. DiMare then returned to UM in 1997 and was a volunteer coach for three seasons, in charge of outfielders and base running.

DiMare currently resides in Miami with his wife Denise and four daughters: Nicolette, Gianna, Giselle and Gina.









BASEBALL AMERICA TOP 25 - 5/20

1) 2) 3) 4) 5) 6) 7)

8)

9)

hÓ)

11)

12)

13)

14)

15)

16)

17)

18)

19)

20)

21)

22)

23)

24)

25)

1) 2) 3) 4) 5) 6) 7) 8) 9)

1Ó)

11)

12)

13)

14)

15)

16)

17)

18)

19)

20)

21)

22) 23) 24)

25)

UCLA

Vanderbilt

Stanford

Arkansas

Georgia

Mississippi State

East Carolina

Georgia Tech*

Oregon State

UC Santa Barbara

Oklahoma State

Louisiana State

Texas A&M

West Virginia

Dallas Baptist

Brigham Young

* indicates 2019 opponent

D1 BASEBALL TOP 25 - 5/20

Fresno State

Creighton

UCI A

Vanderbilt

Stanford

Arkansas

Georgia

Mississippi State

Georgia Tech*

East Carolina

Oklahoma State

UC Santa Barbara

Louisiana State

West Virginia

Oregon State

Texas A&M

NC State*

Miami

Bavlor

Illinois

Indiana

Mississippi

Creighton

North Carolina*

* indicates 2019 opponent

Dallas Baptist

Louisville*

Texas Tech

Texas Tech

Louisville*

NC State*

Miami

Bavlor

Indiana

Mississippi

ACC BASEBALL CHAMPIONSHIP NEWS & NOTES

No. 16 CANES OPEN ACC CHAMPIONSHIP

• The University of Miami will continue its first season under the direction of head coach **Gino DiMare** with a trip to Durham. N.C., for the 2019 ACC Baseball Championship.

• The Hurricanes are seeded fourth and headline Pool D, which also features No. 5 seed North Carolina (38-17, 17-13 ACC) and No. 9 seed Virginia (32-22, 14-16 ACC).

• Miami will open pool play on Thursday at 3 p.m. against Virginia and closes out pool play Friday at 3 p.m. against North Carolina.

FOUR CANES RECEIVE ALL-ACC HONORS

• Four Miami players were among those recognized by the Atlantic Coast Conference Monday for their outstanding performances during the 2019 season.

• Redshirt sophomore C Michael Amditis, freshman DH/UT Adrian Del Castillo and redshirt junior SP Brian Van Belle were selected to the All-ACC Second Team, while sophomore 3B Raymond Gil was named to the All-ACC Third Team. Del Castillo was also one of 12 players picked for the 2019 ACC All-Freshman Team.

HURRICANES CLIMB INTO TOP 15 IN THE POLLS

• The University of Miami baseball program is ranked for the sixth consecutive week and in all five major polls for the third straight week in 2019.

• The Hurricanes (38-17, 18-12 ACC) held steady in the Baseball America Top 25 at No. 14, moved up one spot to No. 16 in the USA Today Coaches Poll and up one position in the D1Baseball Top 25 to No. 17. The Canes moved down three spots in Collegiate Baseball's NCAA Div. I Baseball Poll to No. 15 and fell one spot in the NCBWA Division I Poll to No. 16.

HURRICANES FLEXING MUSCLE AT THE PLATE

• After a four-homer weekend vs. Duke, the Canes have hit 73 home runs over 55 games in 2019.

• UM, which ended the regular season third in the ACC with 73 homers, matched its 2018 season total of 23 home runs after just 15 games in 2019.

• Miami's 73 homers are the most since they hit 106 in 2010 and more than the combined team home runs from the previous two seasons (58, 35 in 2017 and 23 in 2018).

• 1B Alex Toral is second in the ACC with a team-best 21 home runs, while 3B **Raymond Gil** is second on the team with 11 homers.

• Twelve different Hurricanes have hit at least one home run in 2019.

WELCOME BACK, EVAN, CHRIS AND FREDDY!

• The Hurricanes got a trio of key players back in the final week of the regular season, as ace **Evan McKendry**, No. 2 starter **Chris** McMahon and standout shortstop Freddy Zamora all returned to action after missing extended time due to injury.

 McMahon, who missed a month with a shoulder injury, has allowed just one run on four hits while striking out nine over 7.2 IP.

• Zamora missed 11 games with a shoulder injury, but returned to action on May 16 and turned in a three-hit performance to help Miami beat Duke, 4-3

• On May 17 McKendry pitched for the first time since April 19 and tossed 3.1 strong innings, allowing two runs on one hit vs. Duke.

USA TODAY COACHES POLL - 5/20

- 1) UCLA
- Ź) 3) Vanderbilt
- Mississippi State 4)
 - Stanford
- 5) Arkansas 6) Georgia

17)

8)

- Louisville*
- Georgia Tech*
- 9) East Carolina
- 1Ó) Texas Tech
- 11) UC Santa Barbara
- 12) Oregon State
- 13) Oklahoma State
- 14) NC State*
- 15) Texas A&M
- 16) Miami
- 17) Louisiana State
- 18) Baylor
- 19) North Carolina*
- 20) West Virginia
- 21) Tennessee
- 22) Illinois
- 23) Mississippi 24) Indiana
- 25) **Dallas Baptist**
 - * indicates 2019 opponent

COLLEGIATE BASEBALL POLL - 5/20

- UCLA Vanderbilt
- Stanford
- 1) 2) 3) UC Santa Barbara
 - Arkansas
- 5) 4) 5) 6) Mississippi State
 - Louisville*
- 7) 8) 9) Georgia
 - East Carolina
- 10) Oregon State
- 11) Georgia Tech*
- 12) Texas Tech 13) Oklahoma State
 - NC State*
- 14) 15) Miami
- 16) Bavlor
- 17)
- **Central Michigan** 18)
- 19) Florida State*
- Arizona State
- 2Ó) 21) Louisiana State
- 2Ź) Indiana

* indicates 2019 opponent

CANES IN THE POLLS - 5/20/19

- USA Today Coaches Poll: #16
- Baseball America Top 25: #14
- D1Baseball Top 25: #17
- Collegiate Baseball Top 25: #15
- NCBWA Top 25: #16



@CanesBaseball

@GinoDiMare1

- North Carolina*

23) Texas A&M

24) West Virginia

25) Fresno State



ACC BASEBALL CHAMPIONSHIP NEWS & NOTES

TORAL TORCHING THE COMPETITION

• Sophomore 1B **Alex Toral** is second in the ACC and tied for eighth in Division I with a team-best 21 home runs.

• Toral has been especially hot over the final 10 games of the season, batting .417 (15-for-36) with four homers, a double and a team-leading 13 RBI to go with an impressive 1.254 OPS.

• One of three Hurricanes to start all 55 regular season games, Toral has hit safely in eight of the last 10 games and posted five multihit performances in that span.

• Toral's 17 multi-RBI games are the most by a Hurricane in 2019.

"EL CABALLO" DEL CASTILLO DELIVERING

• Freshman **Adrian Del Castillo** opened his career with a 15-game hit streak and has reached base in 48 of 55 games in 2019.

• Del Castillo has been entrenched in the middle of Miami's lineup, batting third 13 times and cleanup 42 times.

• Del Castillo's 68 hits, 62 RBI and 19 doubles lead the Hurricanes. He has a team-high 19 multi-hit games and 15 multi-RBI outings.

• His 62 RBI are the most by any Hurricane since Zack Collins had 59 in 2016 and are the most by a UM freshman since Yonder Alonso's 69 in 2006.

• Del Castillo's 15 multi-RBI games are tied for the most by a Hurricane freshman since Zack Collins posted 15 in 2014.

• A versatile player, Del Castillo has started double-digit games at catcher (12), right field (25) and designated hitter (16) and made two starts at third base.

FOUR FANTASTIC FRESHMEN FLOURISHING

• Four freshmen have started at least 25 games for Miami, with Adrian Del Castillo (55), Anthony Vilar (55) and Jordan Lala (54) all making over 40 starts and JP Gates starting 32 games.

• As a group, the four freshmen are batting .310 and combining for 226 hits, 173 runs, 47 doubles, 4 triples, 20 homers and 142 RBI.

• Del Castillo ranks in the top 10 in the ACC in doubles (T-4th) and RBI (4th), while Lala is tied for third in runs scored and second in stolen bases.

JP GATES: PITCHER WHO RAKES

• Freshman JP Gates came into the season as a late-inning option in the Miami bullpen, but emerged as a big-time bat for the Canes.

• Gates had a memorable debut as a hitter, going 2-for-3 with a 2B and an RBI vs. UMBC (3/3), and crushed a pinch-hit two-run HR vs. NC State on March 23. He's been Miami's regular DH ever since.

• In the Bethune-Cookman series, Gates hit .615 (8-for-13) with a triple, a homer, seven RBI and three runs scored.

• On May 5, Gates had three hits and a career-best four RBI vs. Bethune-Cookman finishing a double shy of the cycle.

• He also threw a scoreless inning of relief to become the first Hurricane to homer and throw a scoreless inning in the same game since Dennis Raben in 2007.

AMDITIS & McKENDRY LEADING THE WAY

• The University of Miami players and coaches combined to select junior RHP **Evan McKendry** and redshirt sophomore C **Michael Amditis** as team captains for the 2019 season.

2018 RETURNING TEAM LEADERS

<u>OFFENSE</u>

Average: Zamora (.303) Games Played: Zamora (54) Games Started: Zamora (54) At Bats: Zamora (211) Runs: Zamora (32) Hits: Zamora (32) Hits: Zamora (64) Doubles: Zamora (12) Triples: Zamora (12) Home Runs: Gil (3) Runs Batted In: Zamora (28) Total Bases: Zamora (87) Slugging: Zamora (.412) Walks: Zamora (24) On-Base: Paige (.448) Steals: Zamora (20)

PITCHING

ERA: Federman (2.25) Wins: McKendry (7) Losses: McKendry (6) Appearances: Federman (23) Starts: McKendry (14) Complete Games: Federman/McKendry (1) Saves: --- (0) Innings: McKendry (87.0) Hits Allowed: McKendry (79) Runs Allowed: McKendry (79) Runs Allowed: McKendry (79) Barned Runs Allowed: McKendry (34) Walks: McKendry (33) Strikeouts: McKendry (114) Wild Pitches: McKendry (11) B/AVG: Veliz (.188)

THE LAST TIME A HURRICANE...

Led Off Game with HR... Back-to-Back Games with Leadoff HR... Had Six Hits in a Game... Five Hits... Two Hits in One Inning... Hit Three HRs in a Game... Hit Two HRs in a Game... Hit Two HRs in One Inning... Hit Yinch Hit HR... Hit Walk-off HR... Hit Walk-off HR... Hit Inside the Park HR... Hit Grand Slam... Hit for the Cycle...

Recorded 10 RBI in One Game... Nine RBI... Eight RBI... Seven RBI... Six RBI...

Threw Complete Game Shutout... Recorded Back-to-Back CG's... Recorded CG 1-Hit S/O... Recorded a Perfect Game... Recorded a No-Hitter (non-PG)...

Struck Out 10 Batters... Recorded Three-Pitch Inning... Recorded Three Pickoffs in a Game... Jordan Lala (3/27/2019 at FAU) Charlton Jimerson (6/09/2001, 6/11/2001) Mark Sobolewski (3/18/2008 vs. Cornell) Raymond Gil (5/10/2019 at Wake Forest) Raymond Gil (4/19/2019 at Louisville) David Thompson (5/15/2015 vs. Georgia Tech) Raymond Gil (3/27/2019 at FAU) Kevin Brown (3/16/1999 vs. Ohio State) Isaac Quiñones (5/8/2019 vs. UCF) Freddy Zamora (3/9/2019 vs. Georgia Tech) Paco Figueroa (5/8/2005 vs. Jacksonville) Gabe Rivera (4/10/2019 at FGCU) Gaby Sanchez (5/2/2003 vs. Pace)

Kevin Brown (5/27/2001 vs. Stetson) David Thompson (5/15/2015 vs. Georgia Tech) Danny Valencia (4/9/2005 vs. Virginia) Michael Burns (3/12/2017 vs. Georgia Tech) Jacob Heyward (5/16/2015 vs. Georgia Tech)

Jeb Bargfeldt (5/17/2018 vs. Boston College) David Gil (5/12/2000, 5/27/2000) Thomas Woodrey (5/14/2015 vs. Georgia Tech) Javi Salas (3/4/2014 vs. Villanova) Alex Fernandez (3/18/1989 vs. Maine)

Chris McMahon (3/2/2019 vs. UMBC) Chris Hernandez (6/2/2010 vs. Florida) Brian Walker (3/16/2001 vs. East Carolina)



@CanesBaseball @GinoDiMare1





ACC BASEBALL CHAMPIONSHIP NEWS & NOTES

LALA IN THE LEADOFF SPOT

• Freshman OF Jordan Lala began the season as a bottom of the order spark in the Miami lineup, but moved into the leadoff spot against FIU on Feb. 27 and has excelled.

 In 46 games as a leadoff hitter. Lala has 46 hits with a .463 OBP, six doubles, four homers, 53 runs scored, 50 walks, 23 stolen bases and 15 RBI.

• The Tampa, Fla., native's 27 stolen bases are the most stolen bases by a Hurricane since Zeke DeVoss stole 32 bags in 2011.

POWER IN A PINCH

 Sophomore C Isaac Quiñones crushed a pinch-hit two-run homer in the bottom of the ninth inning on May 8 against UCF that marked the fourth pinch-hit home run hit by a Cane this season.

 Sophomore INF Raymond Gil belted a pinch-hit solo homer in the top of the ninth inning on March 30 at Pitt. Sophomore OF Dylan Cloonan (B-7, 3/9 vs GT) and freshman UT JP Gates (B-9, 3/23 vs NC State) also have hit pinch-hit home runs for Miami in 2019.

EXPERIENCED YOUTH

 Miami's roster features 25 underclassmen, tied for most in the ACC with Notre Dame.

- The Canes have zero seniors and seven juniors on the 2019 roster.
- Nine sophomores on the 2019 roster appeared in 20+ games

in 2018, with eight on the current roster starting at least 21 games a year ago.

DIMARE'S HISTORIC HOT START

• After starting the season 12-3, head coach Gino DiMare has the most wins over the first 15 games by a first-year head coach in UM history.

• Perry Moss ('55) and Jim Morris ('94) both won 11 of their first 15 games in their debut seasons at Miami.

• Whitey Campbell ('58) and Ron Fraser ('63) went 10-5 over the first 15 games of their first season at the helm of the program.

MIAMI BASEBALL ENTERS 75TH SEASON

• The 2019 season is the 75th in Miami Hurricanes baseball history. • The Hurricanes enter the season with a new leader, as Gino

DiMare embarks on his first season at the helm of the Canes after spending 20 years as a coach and four years as a player at Miami.

• DiMare, who is the ninth head coach in program history, follows the footsteps of legendary head coaches Ron Fraser and Jim Morris.

• The Hurricanes have accomplished a lot in advance of their 75th season: national championships in 1982, 1985, 1999 and 2001, 25 trips to the College World Series, an NCAA record 44 consecutive NCAA Tournament appearances and an NCAA record 30 NCAA Regional titles.

 Miami's program has also produced 49 All-Americans, while 61 different Hurricanes have gone on to play Major League Baseball.

NEW FACES IN NEW PLACES

• Miami has 13 newcomers on the 2019 roster, with 10 freshmen and three JUCO transfers joining the 18 letterwinners from a year ago.

 Freshmen Slade Cecconi, JP Gates, Adrian Del Castillo, Jordan Lala and Anthony Vilar have been key players, along with JUCO transfer OF Chad Crosbie and RHPs Tyler Keysor and Mark Mixon.



DATE

2/15

2/16

2/17

2/22

2/27

3/1

3/2

3/3

3/6

3/9

3/10

3/12

3/13

3/15

3/27

3/29

4/5

4/6

4/9

4/10

4/13

4/13

4/14

4/24

4/26

4/27

4/28

5/3

5/5

5/10

5/11

5/16

5/18

1)

2) 3)

4)

5)

6)

7)

8)

9)

10)

11)

12)

13)

14)

15)

16)

17)

18)

19)

20)

21)

22)

23)

24)

25)

West Virginia

Louisiana State

North Carolina*

Dallas Baptist

* indicates 2019 opponent

Tennessee

Mississippi

Indiana

Illinois

	HOME R	RUN TR/	ACKER (73)
DATE	OPP.	PLAYER		NNING
2/15	Rutgers	Zamora	2-R	B-2
2/16	Rutgers	Toral	2-R	B-6
2/17 2/20	Rutgers FAU	Toral Toral	2-R solo	B-4 B-6
2/20	FAU	Toral	solo	в-о В-8
2/22	@Florida	Toral	2-R	T-2
2/22	@Florida	Amditis	solo	T-7
2/23 2/24	@Florida @Florida	Gil Del Castillo	3-R solo	T-6 T-4
2/27	@FIU	Toral	solo	T-7
2/27	@FIU	Gil	solo	T-7
3/3 3/3	UMBC UMBC	Vilar Gil	2-R solo	B-2 B-3
3/3 3/3	UMBC	Zamora	GS	в-з В-4
3/3	UMBC	Gil	2-R	B-4
3/3	UMBC	Toral	3-R	B-5
3/6 3/8	App State GT	Lala Gil	solo (leadoff) solo	B-1 B-4
3/9	GT	Amditis	solo	B-4
3/9	GT	Cloonan	solo (PH)	B-7
3/9	GT	Zamora	2-R (walkoff)	B-9
3/10 3/10	GT GT	Zamora Toral	2-R solo	B-1 B-7
3/13	Jackson St	Toral	3-R	B-5
3/16	@UNC	Toral	2-R	T-4
3/17	@UNC	Del Castillo	3-R	T-1
3/17 3/22	@UNC NC State	Zamora Toral	solo solo	B-8 B-8
3/22	NC State	Amditis	2-R	B-9
3/23	NC State	Gates	2-R (PH)	B-9
3/27	@FAU	Lala	solo (leadoff)	T-1
3/27 3/27	@FAU @FAU	Gil Toral	2-R solo	T-1 T-1
3/27	@FAU	Gil	2-R	T-8
3/29	@Pitt	Del Castillo	2-R	T-4
3/30	@Pitt	Del Castillo	3-R	T-6
3/30 4/3	@Pitt FAU	Gil Rivera	solo (PH) solo	T-9 B-2
4/5	FSU	Toral	GS	B-5
4/6	FSU	Rivera	solo	B-3
4/7	FSU	Amditis	2-R	B-4
4/7 4/10	FSU @FGCU	Zamora Vilar	solo 2-R	B-9 T-3
4/10	@FGCU	Toral	solo	T-5
4/10	@FGCU	Rivera	GS	T-7
4/13 4/13	@UVA [G1]	Del Castillo Lala	3-R solo	T-3 T-8
4/13	@UVA [G1] @UVA [G2]	Gil	solo	T-6
4/14	@UVA	Gates	solo	T-4
4/14	@UVA	Amditis	2-R	T-6
4/18 4/19	@Louisville @Louisville	Toral Toral	solo GS	T-5 T-8
4/20	@Louisville	Toral	3-R	T-1
4/24	FIU	Rivera	2-R	B-2
4/24	FIU	Amditis	solo	B-5
4/28 5/3	VT BCU	Del Castillo Lala	2-R 2-R	B-4 B-3
5/3	BCU	Rivera	3-R	B-8
5/5	BGU	Gates	3-R	B-2
5/8 5/0	UCF	Del Castillo	solo	B-1
5/8 5/8	UCF UCF	Gil Gates	3-R solo	B-8 B-8
5/8	UCF	Quiñones	2-R (PH)	B-9
5/11	@Wake	Toral	solo	T-2
5/11 5/11	@Wake	Vilar	2-R	T-5
5/11	@Wake @Wake	Vilar Del Castillo	solo solo	T-8 T-8
5/11	@Wake	Crosbie	3-R	T-8
5/13	@Wake	Toral	2-R	T-2
5/16 5/16	Duke Duke	Toral Toral	solo solo	B-2 B-6
5/16	Duke	Amditis	solo	в-о В-б
5/17	Duke	Gil	solo	B-4



@CanesBaseball @GinoDiMare1





ACC BASEBALL CHAMPIONSHIP NEWS & NOTES

THREE FRESHMEN AMONG NATION'S BEST

 Baseball America rated three Miami freshmen among the Top 50 for the 2019 season: RHP Slade Cecconi was #12, LHP/UT JP Gates ranked #16 and C Adrian Del Castillo came in at #31.

 Cecconi, who was drafted by the Baltimore Orioles in the 38th round, is Miami's midweek starter.

 Gates is a late-inning reliever and will also get at-bats as a designated hitter and pinch hitter.

 Del Castillo, who was a 36th round pick of the White Sox, projects as a middle of the order bat that can play a variety of positions.

THE DESTINATION IS THE SAME: OMAHA

• Miami made its second straight trip to the **College World Series** in 2016, marking the program's 25th all-time trip to Omaha, Neb.

 Miami's 25 College World Series trips are the second-most of any program in the country. The Hurricanes have won **48** games in the College World Series, the fourth-most of any program; Miami's four national championships rank fifth-most.

 Since the NCAA began award national seeds prior to 1999, Miami has been among the top eight seven seasons: 1999 (#1), 2001 (#2). 2003 (#8), 2004 (#3), 2008 (#1), 2015 (#5) and 2016 (#3).

RECRUITING CLASS AMONG NATION'S ELITE

• The University of Miami's recruiting class was ranked among the nation's best by a number of publications heading into 2019.

• Miami's class was ranked as the No. 8 class by DI Baseball and the 10th-best group nationwide by Baseball America in their yearly rankings.

THREE CANES PICK 'THE U' OVER 'THE SHOW'

• Freshmen Adrian Del Castillo (36th round, White Sox), Anthony Vilar (37th round, Cubs) and Slade Cecconi (38th round, Orioles) all spurned professional overtures for a career at Miami after being selected in the 2018 MLB Draft.

• Cecconi (#2). Del Castillo (#8) and Vilar (#48) were among the Top 50 Impact Freshmen in the ACC according to D1Baseball.com. Freshman LHP/UT JP Gates was ranked 10th among ACC freshmen.

MIAMI IS #MLBU

 No school in the ACC has had more players drafted than Miami. which has seen 288 players picked into the professional ranks including six in 2018. Since 1991. UM has produced **185 draft picks** - 22 more than the next-highest ACC total (163, Clemson).

"FROM THE CORNER OF PONCE & SAN AMARO"

• For the fourth consecutive season, every single Miami Hurricanes' home baseball game at Mark Light Field will be broadcast and carried live on ACC Network Extra.

• 790 The Ticket (WAXY-AM) will be carrying 15 regular season games as well as all postseason baseball, including the ACC Championship and NCAA tournament. Joe Zagacki, the Voice of the Hurricanes, will be carrying those games on 790 The Ticket.

• WVUM 90.5 FM, the student radio station at Miami, carries every Hurricanes Baseball game, home and away. They are live on local airwaves and also at WVUM.org.

990 AM ESPN Deportes will carry nine games in Spanish in 2019.

YEAR	RECORD	HOST SITE
2018	1-1	Durham, N.C.
2017	2-1	Louisville, Ky.
2016	2-1	Durham, N.C.
2015	2-1	Durham, N.C.
2014	1-2	Greensboro, N.C.
2013	1-2	Durham, N.C.
2012	2-2	Greensboro, N.C.
2011	2-1	Durham, N.C.
2010	1-2	Greensboro, N.C.
2009	1-2	Durham, N.C.
2008	4-0*	Jacksonville, Fla.
2007	1-2	Jacksonville, Fla.
2006	1-2	Jacksonville, Fla.
2005	0-2	Jacksonville, Fla.
* D	ENOTES ACC	CHAMPION

2019 ACC PRESEASON POLL

Atlantic Division 1. Louisville (7) - 90 2. Florida State (6) - 86 3. Clemson (1) - 71 4. NC State - 53 5. Wake Forest - 49 6. Notre Dame - 24 7. Boston College - 19

Coastal Division 1. North Carolina (13) - 97 2. Virginia (1) - 64 Duke - 64 4. MIAMI - 61 5. Georgia Tech - 59

6. Pitt - 24 7. Virginia Tech - 23

Overall Champion: Louisville

3. North Carolina 38-17 17-13 4. Duke 30-24 15-15 5. Virginia 32-22 14-16 5. Virginia Tech 26-27 9-21 7. Pitt 21-34 8-22 ACC YEAR-BY-YEAR RECORDS 2018 16-13 2017 16-13 Third Place, Coastal 2016 21-7 First Place, Coastal 2015 22-8 First Place, Coastal 2015 22-8 First Place, Coastal 2014 24-6 First Place, Coastal 2013 14-16 Fifth Place, Coastal 2013 14-16 Fifth Place, Coastal 2011 19-10 Fourth Place, Coastal 2012 16-14 Third Place, Coastal 2011 19-10 Fourth Place, Coastal 2010 20-10 Third Place, Coastal 2010 20-10 Third Place, Coastal 2009 18-12 Third Place, Coastal 2007 17-13 Third Place, Coastal 2006 17-13 Fourth Place, Coastal			
1. Louisville 43-13 21-9 2. NC State 41-15 18-12 3. Florida State 35-20 17-13 4. Clemson 33-23 15-15 5. Wake Forest 30-25 14-16 6. Notre Dame 24-28 13-17 7. Boston College 29-26 12-18 Coastal Division Overall ACC 6. Georgia Tech 38-16 19-11 2. MIAMI 38-17 18-12 3. North Carolina 38-17 17-13 4. Duke 30-24 15-15 5. Virginia 32-22 14-16 6. Virginia 32-22 14-16 2017 16-13 Third Place, Coastal 2018 16-13 Third Place, Coastal 2015 22-8 First Place, Coastal 2014 24-6 First Place, Coastal 2013 14-16 Fi	ACC S	TANDINGS	
2. NC State 41-15 18-12 3. Florida State 35-20 17-13 4. Clemson 33-23 15-15 5. Wake Forest 30-25 14-16 6. Notre Dame 24-28 13-17 7. Boston College 29-26 12-18 Coastal Division Overall ACC 8. Georgia Tech 38-16 19-11 2. MIAMI 38-17 18-12 3. North Carolina 38-17 17-13 4. Duke 30-24 15-15 5. Virginia 22-22 14-16 6. Virginia Tech 26-27 9-21 7. Pitt 21-34 8-22 ACC YEAR-BY-YEAR RECORDS 2018 16-13 Third Place, Coastal 2017 16-13 Third Place, Coastal 2016 21-7 First Place, Coastal 2017 16-13 Third Place, Coastal 2018 16-14 Third Place, Coastal 2015 22-8 First Place, Coastal 2014 24-6 First Place, Coastal 2013 14-16 <t< th=""><th></th><th></th><th></th></t<>			
3. Florida State 35-20 17-13 4. Clemson 33-23 15-15 5. Wake Forest 30-25 14-16 5. Notre Dame 24-28 13-17 7. Boston College 29-26 12-18 Coastal Division Overall ACC 1. Georgia Tech 38-16 19-11 2. MIAMI 38-17 18-12 3. North Carolina 38-17 17-13 4. Duke 30-24 15-15 5. Virginia 32-22 14-16 6. Virginia 32-22 14-16 7. Pitt 21-34 8-22 ACC YEAR-BY-YEAR RECORDS 2018 16-13 Third Place, Coastal 2017 16-13 Third Place, Coastal 2016 21-7 First Place, Coastal 2015 22-8 First Place, Coastal 2014 24-6 First Place, Coastal			
4. Clemson 33-23 15-15 5. Wake Forest 30-25 14-16 5. Notre Dame 24-28 13-17 7. Boston College 29-26 12-18 Coastal Division Overall ACC 1. Georgia Tech 38-16 19-11 2. MIAMI 38-17 18-12 3. North Carolina 38-17 17-13 4. Duke 30-24 15-15 5. Virginia 32-22 14-16 5. Virginia 32-22 14-16 5. Virginia 32-22 14-16 5. Virginia 32-22 14-16 6. Virginia Tech 26-27 9-21 7. Pitt 21-34 8-22 ACC YEAR-BY-YEAR RECORDS 2018 16-13 Third Place, Coastal 2017 16-13 Third Place, Coastal 2015 22-8 First Place, Coastal 2015 22-8 First Place, Coastal 2014 24-6 First Place, Coastal 2015 22-8 First Place, Coastal 2011 19-			
5. Wake Forest 30-25 14-16 6. Notre Dame 24-28 13-17 7. Boston College 29-26 12-18 Coastal Division Overall ACC 12. Boston College 29-26 12-18 Coastal Division Overall ACC 12. Boston College 29-26 12-18 Coastal Division Overall ACC 12. MIAMI 38-16 19-11 2. 2. MIAMI 38-17 18-12 3. 3. North Carolina 38-17 17-13 4. Duke 30-24 15-15 5. Virginia 32-22 14-16 6. Virginia Tech 26-27 9-21 7. Pitt 21-34 8-22 ACC YEAR-BY-YEAR RECORDS 2018 16-13 Third Place, Coastal 2017 16-13 Third Place, Coastal 2016 21-7 First Place, Coastal 2013 14-16 Fifth Place, Coastal 2014 24-6 First Place, Coastal 2013 14-16 <			
5. Notre Dame 24-28 13-17 7. Boston College 29-26 12-18 Coastal Division Overall ACC 1. Georgia Tech 38-16 19-11 2. MIAMI 38-17 18-12 3. North Carolina 38-17 17-13 4. Duke 30-24 15-15 5. Virginia 32-22 14-16 6. Virginia Tech 26-27 9-21 7. Pitt 21-34 8-22 ACC YEAR-BY-YEAR RECORDS 2018 16-13 Third Place, Coastal 2017 16-13 Third Place, Coastal 2016 21-7 First Place, Coastal 2015 22-8 First Place, Coastal 2014 24-6 First Place, Coastal 2013 14-16 Fifth Place, Coastal 2013 14-16 Fifth Place, Coastal 2011 19-10 Fourth Place, Coastal 2012 16-14 Third Place, Coastal 2011 19-10 Fourth Place, Coastal 2010 20-10 Third Place, Coastal			
Z. Boston College 29-26 12-18 Coastal Division Overall ACC I. Georgia Tech 38-16 19-11 2. MIAMI 38-17 18-12 3. North Carolina 38-17 17-13 4. Duke 30-24 15-15 5. Virginia 32-22 14-16 5. Virginia Tech 26-27 9-21 7. Pitt 21-34 8-22 ACC YEAR-BY-YEAR RECORDS 2018 16-13 Third Place, Coastal 2017 16-13 Third Place, Coastal 2016 21-7 First Place, Coastal 2015 22-8 First Place, Coastal 2014 24-6 First Place, Coastal 2013 14-16 Fifth Place, Coastal 2014 24-6 First Place, Coastal 2013 14-16 Fifth Place, Coastal 2014 24-6 First Place, Coastal 2013 14-16 Fifth Place, Coastal 2014 24-6 First Place, Coastal 2010 20-10 Third Place, Coastal			
I. Georgia Tech 38-16 19-11 2. MIAMI 38-17 18-12 3. North Carolina 38-17 17-13 4. Duke 30-24 15-15 5. Virginia 32-22 14-16 5. Virginia 32-22 14-16 6. Virginia 22-22 14-16 7. Pitt 21-34 8-22 ACC YEAR-BY-YEAR RECORDS ACC YEAR-BY Place, Coas			
I. Georgia Tech 38-16 19-11 2. MIAMI 38-17 18-12 3. North Carolina 38-17 17-13 4. Duke 30-24 15-15 5. Virginia 32-22 14-16 5. Virginia 32-22 14-16 6. Virginia 22-22 14-16 7. Pitt 21-34 8-22 ACC YEAR-BY-YEAR RECORDS ACC YEAR-BY Place, Coas	Coastal Divisio	on Overall	ACC
3. North Carolina 38-17 17-13 4. Duke 30-24 15-15 5. Virginia 32-22 14-16 5. Virginia Tech 26-27 9-21 7. Pitt 21-34 8-22 ACC YEAR-BY-YEAR RECORDS 2018 16-13 Third Place, Coastal 2017 16-13 Third Place, Coastal 2016 21-7 First Place, Coastal 2015 22-8 First Place, Coastal 2013 14-16 Fifth Place, Coastal 2014 24-6 First Place, Coastal 2013 14-16 Fifth Place, Coastal 2014 24-6 First Place, Coastal 2013 14-16 Fifth Place, Coastal 2011 19-10 Fourth Place, Coastal 2010 20-10 Third Place, Coastal 2011 19-10 Fourth Place, Coastal 2009 18-12 Third Place, Coastal 2007 17-13 Third Place, Coastal 2006 17-13 Fourth Place, Coastal 2005 19-10-1 Third Place, ACC* <td></td> <td></td> <td></td>			
4. Duke 30-24 15-15 5. Virginia 32-22 14-16 6. Virginia Tech 26-27 9-21 7. Pitt 21-34 8-22 ACC YEAR-BY-YEAR RECORDS 2018 16-13 2018 16-13 Third Place, Coastal 2017 16-13 Third Place, Coastal 2016 21-7 First Place, Coastal 2015 22-8 First Place, Coastal 2014 24-6 First Place, Coastal 2013 14-16 Fifth Place, Coastal 2013 14-16 Fifth Place, Coastal 2013 14-16 Fifth Place, Coastal 2011 19-10 Fourth Place, Coastal 2012 16-14 Third Place, Coastal 2010 20-10 Third Place, Coastal 2009 18-12 Third Place, Coastal 2007 17-13 Third Place, Coastal 2006 17-13 Fourth Place, Coastal 2005 19-10-1 Third Place, ACC*	2. MIAMI	38-17	
5. Virginia 32-22 14-16 6. Virginia Tech 26-27 9-21 7. Pitt 21-34 8-22 ACC YEAR-BY-YEAR RECORDS ACC YEAR-BY-YEAR RECORDS 2018 16-13 2017 16-13 Third Place, Coastal 2016 21-7 First Place, Coastal 2015 22-8 First Place, Coastal 2014 24-6 First Place, Coastal 2013 14-16 Fifth Place, Coastal 2011 19-10 Fourth Place, Coastal 2010 20-10 Third Place, Coastal 2009 18-12 Third Place, Coastal 2007 17-13 Third Place, Coastal 2006 17-13 Fourth Place, Coastal 2005 19-10-1 Third Place, Coastal		na 38-17	17-13
5. Virginia Tech 26-27 9-21 7. Pitt 21-34 8-22 ACC YEAR-BY-YEAR RECORDS 2018 16-13 2017 16-13 Third Place, Coastal 2016 21-7 First Place, Coastal 2016 21-7 First Place, Coastal 2015 22-8 First Place, Coastal 2013 14-16 Fifth Place, Coastal 2013 14-16 Fifth Place, Coastal 2012 16-14 Third Place, Coastal 2013 14-16 Fifth Place, Coastal 2011 19-10 Fourth Place, Coastal 2010 20-10 Third Place, Coastal 2010 20-10 Third Place, Coastal 2009 18-12 Third Place, Coastal 2009 18-12 Third Place, Coastal 2007 17-13 Third Place, Coastal 2006 17-13 Fourth Place, Coastal 2005 19-10-1 Third Place, ACC*	4. Duke		
7. Pitt 21-34 8-22 ACC YEAR-BY-YEAR RECORDS 2018 16-13 Third Place, Coastal 2017 16-13 Third Place, Coastal 2016 21-7 First Place, Coastal 2015 22-8 First Place, Coastal 2014 24-6 First Place, Coastal 2013 14-16 Fifth Place, Coastal 2012 16-14 Third Place, Coastal 2011 19-10 Fourth Place, Coastal 2010 20-10 Third Place, Coastal 2010 20-10 Third Place, Coastal 2000 18-12 Third Place, Coastal 2007 17-13 Third Place, Coastal 2007 17-13 Third Place, Coastal 2006 17-13 Fourth Place, Coastal 2005 19-10-1 Third Place, ACC*	5. Virginia		
ACC YEAR-BY-YEAR RECORDS201816-13Third Place, Coastal201716-13Third Place, Coastal201621-7First Place, Coastal201522-8First Place, Coastal201424-6First Place, Coastal201314-16Fifth Place, Coastal201216-14Third Place, Coastal201119-10Fourth Place, Coastal201020-10Third Place, Coastal201020-10Third Place, Coastal200918-12Third Place, Coastal200717-13Third Place, Coastal200617-13Fourth Place, Coastal200519-10-1Third Place, Coastal	-		
201816-13Third Place, Coastal201716-13Third Place, Coastal2016 21-7First Place, Coastal 2015 22-8First Place, Coastal 2014 24-6First Place, Coastal 201314-16Fifth Place, Coastal201216-14Third Place, Coastal201119-10Fourth Place, Coastal201020-10Third Place, Coastal201020-10Third Place, Coastal200918-12Third Place, Coastal200717-13Third Place, Coastal200617-13Fourth Place, Coastal200519-10-1Third Place, Coastal	/. Pitt	21-34	8-22
201716-13Third Place, Coastal2016 21-7First Place, Coastal 2015 22-8First Place, Coastal 2014 24-6First Place, Coastal 201314-16Fifth Place, Coastal201216-14Third Place, Coastal201119-10Fourth Place, Coastal201020-10Third Place, Coastal201020-10Third Place, Coastal200918-12Third Place, Coastal2008 23-5First Place, Coastal 200717-13Third Place, Coastal200617-13Fourth Place, Coastal200519-10-1Third Place, Coastal		BY-YEAR REG	CORDS
201621-7First Place, Coastal201522-8First Place, Coastal201424-6First Place, Coastal201314-16Fifth Place, Coastal201216-14Third Place, Coastal201119-10Fourth Place, Coastal201020-10Third Place, Coastal201020-10Third Place, Coastal200918-12Third Place, Coastal200823-5First Place, Coastal200717-13Third Place, Coastal200617-13Fourth Place, Coastal200519-10-1Third Place, ACC*			
201522-8First Place, Coastal201424-6First Place, Coastal201314-16Fifth Place, Coastal201316-14Third Place, Coastal201119-10Fourth Place, Coastal201020-10Third Place, Coastal201018-12Third Place, Coastal200918-12Third Place, Coastal200717-13First Place, Coastal200717-13Fourth Place, Coastal200617-13Fourth Place, Coastal200519-10-1Third Place, ACC*			
201424-6First Place, Coastal201314-16Fifth Place, Coastal201216-14Third Place, Coastal201119-10Fourth Place, Coastal201020-10Third Place, Coastal200918-12Third Place, Coastal200823-5First Place, Coastal200717-13Third Place, Coastal200617-13Fourth Place, Coastal200519-10-1Third Place, Coastal			
201314-16Fifth Place, Coastal201216-14Third Place, Coastal201119-10Fourth Place, Coastal201020-10Third Place, Coastal200918-12Third Place, Coastal200823-5First Place, Coastal200717-13Third Place, Coastal200617-13Fourth Place, Coastal200519-10-1Third Place, Coastal			
201216-14Third Place, Coastal201119-10Fourth Place, Coastal201020-10Third Place, Coastal200918-12Third Place, Coastal200823-5First Place, Coastal200717-13Third Place, Coastal200617-13Fourth Place, Coastal200519-10-1Third Place, Coastal			
201119-10Fourth Place, Coastal201020-10Third Place, Coastal200918-12Third Place, Coastal200823-5First Place, Coastal200717-13Third Place, Coastal200617-13Fourth Place, Coastal200519-10-1Third Place, ACC*			
201020-10Third Place, Coastal200918-12Third Place, Coastal200823-5First Place, Coastal200717-13Third Place, Coastal200617-13Fourth Place, Coastal200519-10-1Third Place, ACC*			
200918-12Third Place, Coastal200823-5First Place, Coastal200717-13Third Place, Coastal200617-13Fourth Place, Coastal200519-10-1Third Place, ACC*			
200823-5First Place, Coastal200717-13Third Place, Coastal200617-13Fourth Place, Coastal200519-10-1Third Place, ACC*			
200717-13Third Place, Coastal200617-13Fourth Place, Coastal200519-10-1Third Place, ACC*			
2006 17-13 Fourth Place, Coastal 2005 19-10-1 Third Place, ACC*			
2005 19-10-1 Third Place, ACC*			
* no Atlantic / Coastal division split			
	* no Atlantic /	Coastal divis	ion split



@CANESBASEBALL

MIAMI IN THE ACC CHAMPIONSHIP

2005: Jacksonville, Fla. (0-2) Wed., May 25 #6 NC State - 2 (WP: Brackman - 4-0) #3 Miami - 1 (LP: Carrillo - 12-2)

<u>Thurs., May 26</u> #3 Miami - 1 (LP: Touchet - 3-5) #2 Clemson - 9 (WP: Cribb - 7-4)

2006: Jacksonville, Fla. (1-2) <u>Wed., May 24</u> #5 Miami - 1 (LP: Maine - 10-3) #4 Georgia Tech - 2 (WP: Wood - 9-4)

<u>Thurs., May 25</u> #5 **Miami** - 4 (WP: Miguelez - 7-4) #8 Wake Forest - 1 (LP: Keadle - 5-4)

<u>Fri., May 26</u> #4 Georgia Tech - 7 (WP: Hyatt - 3-0) #5 **Miami** - 4 (LP: Albir - 0-1)

2007: Jacksonville, Fla. (1-2) Wed., May 23 #5 Miami - 4 (LP: Housey - 0-3) #4 Clemson - 5 (WP: Farina - 5-3)

<u>Fri., May 25</u> #1 Florida State - 3 (LP: Strauss - 9-3) #5 **Miami** - 9 (WP: Erickson - 10-3)

<u>Sat., May 26</u> #8 Wake Forest - 7 (LP: Garcia - 7-4) #5 **Miami** - 3 (WP: Hunter - 7-6)

2008: Jacksonville, Fla. (4-0)* <u>Wed, May 21</u> #8 Clemson - 1 (LP: Mitchell - 6-5) #1 Miami - 7 (WP: Hernandez - 11-0)

<u>Thurs., May 22</u> #1 **Miami** - 15 (WP: Gutierrez - 4-2) #2 Clemson - 13 (LP: Rulon - 3-1)

<u>Sat., May 24</u> #4 NC State - 2 (LP: Buchanan - 2-2) #1 **Miami** - 5 (WP: Garcia - 6-2)

<u>Sun., May 25 (Championship Game)</u> #1 **Miami** - 8 (WP: Gutierrez - 4-0) #6 Virginia - 4 (LP: McAnanaey - 4-5)

2009: Durham, N.C. (1-2) *Wed., May 20* #5 **Miami** - 8 (WP: D. Gutierrez - 3-6) #4 Georgia Tech - 6 (LP: McGuire - 10-1)

<u>Thurs., May 21</u> #1 Florida State - 4 (WP: Busch - 6-2) #5 **Miami** - 2 (LP: Hernandez - 7-4)

Fri., May 22 #8 Boston College 10 (WP: Dean - 6-4) #5 **Miami** - 1 (LP: Nazario - 6-4)

MIAMI IN THE ACC CHAMPIONSHIP

2010: Greensboro, N.C. (1-2) *Wed, May 26* #4 **Miami** - 9 (WP: Whaley - 6-1) #5 Florida State - 3 (LP: Gilmartin - 6-7)

<u>Thurs., May 27</u> #8 Boston College - 12 (WP: Moran - 8-5) #4 **Miami** - 10 (LP: Miller - 1-1)

<u>Sat., May 29</u> #4 **Miami** - 8 (LP: Encinosa - 1-1) #1 Virginia - 12 (WP: Hultzen - 9-1)

2011: Durham, N.C. (2-1) *Thurs., May 26* #5 Miami - 7 (WP: Salcines - 1-0) #4 North Carolina - 5 (LP: Orlan - 1-1)

Fri., May 27 #1 Virginia - 6 (WP: Thompson - 3-1) #5 Miami - 4 (LP: Miller - 2-1)

<u>Sat., May 28</u> #8 Wake Forest - 2 (LP: Stadler - 2-9) #5 Miami - 4 (WP: Encinosa - 5-5)

2012: Greenboro, N.C. (2-2) *Wed, May 23* #6 **Miami** - 2 (LP: Nedeljkovic - 0-2) #3 NC State - 3 (WP: Williams - 3-3)

Thurs., May 24 #3 North Carolina - 3 (LP: Emanuel - 8-4) #6 **Miami** - 5 (WP: Ewing - 6-2)

Fri., May 25 #4 Wake Forest - 3 (LP: Holmes - 7-3) #6 **Miami** - 6 (WP: Whaley - 4-4)

Sun., May 27 (Championship Game) #8 Georgia Tech - 8 (WP: Didrick - 2-0) #6 **Miami** - 5 (LP: Salas - 6-3)

2013: Durham, N.C. (1-2) *Thurs., May 23* #8 **Miami** - 0 (LP: Suarez - 3-5) #1 North Carolina - 10 (WP: Emanuel - 9-3)

<u>Fri., May 24</u> #4 NC State - 7 (WP: Woeck - 6-1) #8 **Miami** - 1 (LP: Diaz - 6-5)

<u>Sat., May 25</u> #8 **Miami** - 7 (WP: Radziewski - 9-2) #5 Clemson - 0 (LP: Schmidt - 3-4)

2014: Greensboro, N.C. (1-2) *Wed., May 21* #9 Georgia Tech - 6 (WP: Heddinger - 4-4) #1 **Miami** - 3 (LP: Hammond - 5-1)

Fri., May 22 #1 **Miami** - 2 (LP: Garcia - 5-4) #5 Clemson - 3 (WP: Moyer - 5-1)

<u>Sat., May 25</u> #1 **Miami** - 6 (WP: Garcia - 6-4) #4 Duke - 5 (LP: Istler - 8-8)

MIAMI IN THE ACC CHAMPIONSHIP

2015: Durham, N.C. (2-1) *Wed., May 20* #7 Virginia - 5 (LP: Bettinger 4-4) #2 **Miami** - 9 (WP: Garcia 5-2)

Fri., May 22 #2 **Miami** - 4 (LP: Mediavilla 3-2) #6 NC State - 5 (WP: DeJuneas 3-3)

<u>Sat., May 25</u> #3 Notre Dame - 5 (LP: Bass 3-1) #2 **Miami** - 6 (WP: Hammond 5-1)

2016: Durham, N.C. (2-1) *Wed., May 25* #9 Georgia Tech - 0 (LP: Lee 3-3) #1 **Miami** - 4 (WP: Lepore 9-0)

Thurs., May 26 #1 **Miami** - 8 (WP: Bartow 4-0) #5 NC State - 7 (LP: DeJuneas 2-3)

<u>Sat., May 28</u> #1 **Miami** - 4 (LP: Meyer 1-1) #4 Florida State - 5 (WP: Byrd 1-0)

2017: Louisville, Ky. (2-1) <u>Tues., May 23</u> #10 Georgia Tech - 5 (LP: Ryan 3-5) #6 Miami - 6 (WP: Cabezas 5-3)

Fri., May 26 #6 **Miami** - 5 (WP: Veliz 6-4) #3 Wake Forest - 2 (LP: Roberts 1-4)

<u>Sat., May 27</u> #6 **Miami** - 4 (LP: Lepore 1-6) #2 North Carolina - 12 (WP: Hutchison 7-4)

2018: Durham, N.C. (1-1) *Tues., May 22* #11 Notre Dame - 2 (LP: Belcik 2-3) #7 **Miami** - 6 (WP: Bartow 5-0)

Thurs., May 24 #7 **Miami** - 1 (LP: Bargfeldt 4-5) #2 Clemson - 7 (LP: Miller 6-1)







2019 MIAMI HURRICANES BASEBALL

LHP

PITCHER PROFILES

36 • JEREMY COOK

6-1 • 195 • SO • Weston, Fla. • Flanagan

- Returns as left-handed specialist out of the pen in 2019
- Pitched in 22 games as a freshman, posting 4.58 ERA in 19.2 IP .
- Four-year varsity letterwinner at Flanagan, impressive HS career Named first-team all-county during junior year by Sun Sentinel .
- Second-team all-county by Miami Herald in junior & senior year

	(CAREEI	<u> IAIZS</u>	ISTICS								
YEAR	ERA	W-L	APP	IP	н	R	ER	BB	SO	SV	B/AVG
2018	4.58	0-0	22	19.2	21	11	10	20	18	0	.280
2019	4.22	0-1	13	10.2	9	6	5	8	3	0	.225
CAREE	R 4.45	0-1	35	30.1	30	17	15	28	21	0	.261
	CAREE										
	s : 3.0, vs.										
	, twice (las			9/2019)							
	3, vs. FGCl										
	d Runs: 3,				105 10						
	outs: 2, fiv				/25/2	018)					
Walks	: 3, vs. Rut	gers, 2/	17/2018								
DATE	OMORE (2 OPPO.		GS	IP ł	1 F	: E	R	BB	<u>so</u>	sv	NP
3/3	UMBC		1	.0 0		1	0	0	0		16
3/10	Ga Tech			.0 2			0	1	0		
3/17	@UNC		-								19
				.2			0	1	1		19 50
	NC State		0	0.2 () (1	0	1	0		19 50 11
3/27	@FAU		(1	0.2 (.0 1			0	1 0	0		19 50 11 9
3/27 3/29	@FAU @Pitt		0 1 0	0.2 (.0 1 .0 () ((0 0 0	1 0 1	0 0 0		19 50 11 9 4
3/27 3/29 3/30	@FAU @Pitt @Pitt	L	0 1 0 0	0.2 (0 .0 1 .0 (0 .0 (0) (() () 1		0 0 0 1	1 0 1 1	0 0 0 0		19 50 11 9 4 6
3/27 3/29 3/30 4/9	@FAU @Pitt @Pitt FGCU	L	0 1 0 0 0	0.2 (.0 1 .0 (.0 (.0 3) (() () 1 3 3		0 0 0 1 3	1 0 1 1 0	0 0 0 0 0		19 50 11 9 4 6 11
3/27 3/29 3/30 4/9 4/18 @	@FAU @Pitt @Pitt FGCU 2Louisville	L	1 0 0 0	0.2 (0 .0 1 0.0 (0 0.0 (0 1.1 (0) () () () 1 3 3) (0 0 0 1 3 0	1 0 1 1 0 2	0 0 0 0 0 0		19 50 11 9 4 6 11 29
3/27 3/29 3/30 4/9 4/18 @ 5/5	@FAU @Pitt @Pitt FGCU DLouisville Bethune	L		0.2 (0 .0 1 0.0 (0 0.0 3 1.1 (0 0.1 (0) (0 1 (0 2) (0 2) 1 3 3 3 3 2) (0 2) (0		0 0 0 1 3 0	1 0 1 1 0 2 0	0 0 0 0 0 0 0		19 50 11 9 4 6 11 29 4
3/27 3/29 3/30 4/9 4/18 @ 5/5 5/8	@FAU @Pitt @Pitt FGCU DLouisville Bethune UCF	L		0.2 0 0.0 1 0.0 0 0.0 0 0.0 3 1.1 0 0.1 0 0.1 0 0.2 2) (0) (0) 1) 1 3 3) (0) (0) (0) (2) 2		0 0 1 3 0 1	1 0 1 1 0 2 0 1	0 0 0 0 0 0 0 1		19 50 11 9 4 6 11 29 4 27
3/22 3/27 3/29 3/30 4/9 4/18 @ 5/5 5/8 5/13 5/17	@FAU @Pitt @Pitt FGCU DLouisville Bethune	L		0.2 (0 .0 1 0.0 (0 0.0 3 1.1 (0 0.1 (0) ()) ()) 1) 1 3 3) ()) ()) 2 2 2) ()		0 0 0 1 3 0	1 0 1 1 0 2 0	0 0 0 0 0 0 0		19 50 11 9 4 6 11 29 4

FRESH	MAN (20	18)
		W_I

FREJ	nnan (20	10)									
DATE	OPPO.	W-L	GS	IP	Н	R	ER	BB	SO	SV	NP
2/17	Rutgers			1.0	1	2	2	3	1		31
2/18	Rutgers			0.2	0	0	0	2	1		15
2/21	MIzzou			0.2	0	0	0	2	0		21
2/24	Florida			0.2	0	0	0	2	0		23
2/28	@FAU			0.2	0	0	0	0	2		12
3/2	Maine			0.2	1	0	0	0	0		12
3/3	Maine			3.0	2	0	0	1	2		40
3/7	@FIU			0.1	0	0	0	0	0		2
3/17	@Duke			1.0	1	1	1	1	2		19
3/18	@Duke			0.1	1	0	0	0	1		9
3/23	Virginia			2.1	0	0	0	1	1		29
3/25	Virginia			1.1	2	0	0	1	0		21
3/30	@Ga Tech			0.2	2	1	1	0	1		16
3/31	@Ga Tech			0.0	2	1	1	1	0		7
4/6	UNC			0.2	1	0	0	0	0		22
4/7	UNC			1.0	0	0	0	0	2		11
4/21	Pitt (1)			1.1	2	1	1	0	1		24
4/25	FIU			1.1	3	1	1	0	2		27
4/28	@FSU			0.0	0	2	2	2	0		11
5/5	Bethune			0.0	0	0	0	1	0		7
5/6	Bethune			1.0	2	2	1	1	1		18
5/13	@Va Tech			1.0	1	0	0	2	1		23

99 • DANIEL FEDERMAN

6-0 • 200 • FR • Pembroke Pines, Fla. • Archbishop McCarthy

- Will be a key late inning arm for the Canes in 2019 Named 2018 Freshman All-American by Collegiate Baseball .
- Led 2018 Canes with a 2.25 ERA in 60.0 IP with 54 strikeouts
- . Four-year varsity letterwinner at Archbishop McCarthy
- . #348 by Perfect Game in its top-400 freshmen rankings
- . Helped lead team to three state championships & national title

EDERMAN CAREER STATISTICS

YEAR	ERA	W-L	APP	IP	Н	R	ER	BB	S0	SV	B/AVG	
2018	2.25	2-4	23	60.0	45	27	15	22	54	0	.203	
2019	3.35	3-4	31	43.0	40	21	16	17	53	7	.247	
CAREER	2.71	5-8	54	103.0	85	48	31	39	107	7	.221	

FEDERMAN CAREER HIGHS Innings: 8.0, at FGCU, 3/28/2018 Hits: 6, vs. FAU, 3/21/2018

Runs: 5, at Wake Forest, 5/13/2019 Earned Runs: 5, at Wake Forest, 5/13/2019 Strikeouts: 7, at FGCU, 3/28/2018 Walks: 3, vs Bethune-Cookman, 5/4/2019

FEDERMAN GAME-BY-GAME

SOPH	IOMORE (2	019)									
DATE	OPPO.	W-L	GS	IP	Н	R	ER	BB	SO	SV	NP
2/16	Rutgers			1.0	0	0	0	0	1		8
2/17	Rutgers			2.0	4	3	2	1	2		34
2/22	@Florida			2.0	1	0	0	1	2	1	32
2/27	@FIU			1.0	4	2	2	0	1		18
3/2	UMBC			1.0	1	0	0	1	2	2	15
3/6	App State			0.1	0	0	0	0	0	3	3
3/8	Ga Tech	L		2.0	1	1	1	0	3		30
3/10	Ga Tech			1.0	3	1	1	0	2		18
	Jackson St			1.0	0	0	0	0	1	4	8
3/15	@UNC			1.0	1	0	0	0	0	5	7
3/17	@UNC			1.0	2	1	0	2	1		29
3/23	NC State			0.2	0	0	0	0	1		5
3/24	NC State	L		1.1	3	4	1	1	0		37
3/27	@FAU			1.0	0	0	0	0	1		7
3/29	@Pitt	W		1.2	1	0	0	0	2		17
3/29	@Pitt			2.0	3	0	0	1	2		44
4/6	FSU			1.0	1	0	0	0	2		18
4/7	FSU			2.0	1	0	0	1	4		27
4/9	FGCU			1.0	2	0	0	1	2		21
4/13	@UVA			2.2	1	0	0	0	2	6	33
4/14	@UVA			1.0	0	0	0	0	1		8
	@Louisville	L		2.1	4	3	3	1	2		39
4/26	VT	W		2.0	0	0	0	0	2		14
4/28	VT			3.0	1	0	0	1	4	7	46
5/3	Bethune			1.0	0	0	0	0	3		15
5/4`	Bethune			1.2	1	0	0	3	2		37
5/10	@Wake			0.2	2	1	1	1	1		17
5/11	@Wake			1.0	0	0	0	1	0		15
5/13	@Wake	L		0.1	3	5	5	1	0		18
5/16	Duke	W		2.0	0	0	0	0	5		27
5/18	Duke			1.1	0	0	0	0	2		19
FRFS	HMAN (201	181									
DATE			GS	IP	н	R	ER	BB	so	sv	NP
2/16	Rutgers			2.0	0	0	0	2	2		34
2/18	Rutgers			2.2	2	õ	Ő	0	1		48
2/21	Mizzou			1.0	1	Ő	Ő	1	1		25
2/23	Florida			2.0	2	2	ĩ	i	1		40
2/28	@FAU			1.2	0	0	0	0	2		14

2,10	reargers				-	~				10
2/21	MIzzou			1.0	1	0	0	1	1	25
2/23	Florida			2.0	2	2	1	1	1	40
2/28	@FAU			1.2	0	0	0	0	2	14
3/2	Maine			0.2	0	2	0	1	1	14
3/3	Maine			2.0	2	1	1	1	2	41
3/7	@FIU	L		2.2	1	1	1	0	2	30
3/10	ND (2)			2.0	2	0	0	1	3	34
3/14	@UCF	W	*	5.0	3	3	1	2	5	76
3/21	FAU		*	6.0	6	3	2	2	5	96
3/28	@FGCU	L	*	8.0	4	1	0	0	7	93
4/4	FAU	L	*	4.0	5	4	4	2	4	68
4/7	UNC			2.2	3	2	2	1	1	44
4/14	@Clemson	(2)		2.1	2	0	0	1	2	37
4/18	FGCU			1.0	1	0	0	1	2	
4/20	Pitt	L		2.0	1	1	1	0	3	21
4/25	FIU			1.0	0	0	0	0	2	
4/28	@FSU			1.0	2	3	0	0	3	24
5/5	Bethune			2.2	3	2	1	1	1	44
5/6	Bethune			2.1	1	0	0	2	1	41
5/11	@Va Tech	W		2.1	1	0	0	1	0	29
5/13	@Va Tech			3.0	3	2	1	2	3	52
-1/		CAT		-						דוו/חוד

10 • **JP GATES** LHP/UT

- 6-1 210 FR Brooksville, Fla. Nature Coast
- Impressive lefty opened the season late-inning reliever
- Two-way player with a powerful lefty bat that can play 1B & DH
- Named No. 16 freshman nationally by Baseball America .
- Ranked No. 10 Impact Freshman in ACC by D1 Baseball
- 2018 Perfect Game All-American
- Posted 1.05 ERA, nine wins, six CG, 135 K over 14 starts (80 IP) .
- Threw a perfect game in HS in which all 15 outs were strikeouts

GATES CAREER STATISTICS

RHP

YEAR	ERA	W-L	APP	IP	Н	R	ER	BB	S0	SV	B/AVG
2019	5.82	1-1	20	17.0	19	13	11	18	18	0	.292

GATES CAREER HIGHS

Innings: 2.1, at UNC, 3/16/19 Hits: 4, vs FGCU, 4/9/19 Runs: 3. three times (last vs FGCU, 4/9/19) Earned Runs: 3, twice (last vs FGCU, 4/9/19) Strikeouts: 3, vs Rutgers, 2/16/19 Walks: 5, at Pitt. 3/30/19

DATE	OPPO.	W-L	GS	IP	Н	R	ER	BB	SO	SV	NP
2/16	Rutgers			1.0	1	0	0	0	3		18
2/23	@Florida	L		0.0	2	3	3	2	0		19
3/1	UMBC			1.0	0	0	0	0	2		10
3/6	App State			1.0	0	0	0	0	0		15
3/8	Ga Tech			1.0	0	0	0	2	1		24
3/9	Ga Tech			0.2	1	0	0	1	1		18
3/13	Jackson St			1.0	1	0	0	0	1		11
3/15	@UNC			0.1	0	0	0	1	0		9
3/17	@UNC			2.1	2	3	2	3	1		38
3/22	NC State			1.1	1	0	0	0	0		13
3/27	@FAU			0.1	1	0	0	0	0		8
3/30	@Pitt			1.0	0	1	1	5	1		41
4/9	FGCU			0.2	4	3	3	1	1		38
4/16	FGCU			1.0	0	0	0	0	2		12
4/19	@Louisville	W		1.0	0	0	0	0	2		15
4/24	FIU			1.0	3	1	0	0	2		22
4/26	VT			0.1	0	0	0	0	1		10
4/28	VT			0.2	0	0	0	0	0		5
5/5	Bethune			1.0	1	0	0	1	0		17
5/8	UCF			0.1	2	2	2	1	0		19
4	7 • TY	LE R	? K	EY.	SO	R				ŀ	RHP
C F	. 22F . ID .	Mind	0.000		а . Г	octor	o Elori	da Cta	to Col	logo	

6-5 • 225 • JR • Windermere, Fla. • Eastern Florida State College

- Hard-throwing RHP will be in the mix to throw late innings
- Played two seasons at EFSC, appearing in 29 games
- Went 5-5 with a 2.32 ERA and 80 Ks over 14 outings in 2018
- Was ranked a Top 50 JUCO Prospect for the 2018 class

KEYSOR CAREER STATISTICS

YEAR	ERA	W-L	APP	IP	Н	R	ER	BB	S0	SV	B/AVG
2019	3.55	6-0	21	45.2	50	25	18	15	38	0	.267

KEYSOR CAREER HIGHS

GATES GAME-BY-GAME

FRESHMAN (2019)

Innings: 6.0, vs Bethune-Cookman, 5/5/19 Hits: 6, at Wake Forest, 5/13/2019

Runs: 3, four times (last at Wake Forest, 5/13/2019)

Earned Runs: 3, three times (last at Pitt, 3/30/19)

Strikeouts: 7. twice (vs Bethune-Cookman, 5/5/19)

Walks: 2, three times (last at Wake Forest, 5/13/2019)

KEYSOR GAME-BY-GAME

	R (2019)										
DATE	OPPO.	W-L	GS	IP	H	R	ER	BB	<u>S0</u>	SV	NP
2/17	Rutgers			1.0	2	0	0	0	1		15
2/20	FAU			1.0	1	0	0	0	0		10
2/23	@Florida			0.1	2	3	3	1	1		15
2/27	@FIU	W		2.2	3	3	3	1	3		51
3/1	UMBC			1.0	0	0	0	0	0		11
3/9	Ga Tech	W		2.0	3	1	1	1	1		32
3/12 J	ackson St		*	4.0	3	2	2	2	2		60
3/20	Columbia			1.0	1	0	0	0	1		9
3/22	NC State			0.1	0	0	0	1	0		8
3/23	NC State			1.0	1	1	1	0	1		12
3/29	@Pitt			0.1	2	2	0	1	1		19
3/30	@Pitt			1.1	3	3	- 3	1	2		28
4/3	FAU			2.0	4	1	1	1	1		33
4/9	FGCU	W		2.0	0	0	0	2	1		34
4/16	FGCU	Ŵ		3.0	4	1	õ	0	3		46
	@Louisville			3.0	2	0	0	1	2		60
4/24	FIU			3.0	3	2	2	1	1		40
4/28	VT	W		4.2	3	0	0	0	7		74
5/5	Bethune	Ŵ		6.0	4	2	0	0	7		83
5/13	@Wake	vv		3.1	6	3	2	2	2		79
					-		-		-		
5/18	Duke			2.2	3	1	0	0	1		53

55 • BAILEY MANTILLA LHP

6-1 • 240 • FR • Hialeah, Fla. • Plantation American Heritage

- Freshman southpaw will open the season as a lefty reliever .
- Made Miami debut throwing 2.0 scoreless innings vs FSU on 4/5 Had a 2.05 ERA and 141 strikeouts over 116.1 IP in high school.

MANTILLA CADEED STATISTICS

YEAR	ERA	W-L	APP	IP	Н	R	ER	BB	SO	SV	B/AVG
2019	8.79	0-0	14	14.1	22	16	14	9	15	0	.349

MANTILLA CAREER HIGHS

Innings: 2.0, three times (last vs. UCF, 5/8/2019) Hits: 5, vs FIU, 4/24/2019 Runs: 5, vs Duke, 5/17/2019 Earned Runs: 5, vs Duke, 5/17/2019 Strikeouts: 3 vs. FGCU, 4/9/2019 Walks: 2, twice (last vs Duke, 5/17/2019)









RHP

PLAYER PROFILES

MANTILLA GAME-BY-GAME

HMAN (20	19)									
OPPO.	W-L	GS	IP	Н	R	ER	BB	SO	SV	NP
FSU			2.0	1	0	0	1	2		31
FGCU			1.0	2	1	0	0	3		27
@FGCU			1.1	0	0	0	0	2		17
@UVA			1.0	1	1	1	1	1		20
FGCU			2.0	2	0	0	1	0		32
@Louisville			1.0	2	1	1	0	1		18
@Louisville			0.1	2	0	0	1	0		12
FIU			1.0	5	4	3	0	1		18
VT			0.2	1	1	1	0	1		10
Bethune			0.2	2	3	3	2	0		26
UCF			2.0	1	0	0	0	2		21
@Wake			0.0	0	0	0	1	0		4
@Wake			0.2	0	0	0	0	1		7
Duke			0.2	3	5	5	2	1		22
	E OPPO. FSU FGCU @FGCU @Louisville @Louisville FIU VT Bethune UCF @Wake @Wake	FSU FGCU @FGCU @UVA FGCU @Louisville @Louisville FIU VT Bethune UCF @Wake @Wake	OPPO. W-L GS FSU FGCU FGCU<	OPPO. Ŵ-L GS IP FSU 2.0 FGCU 1.0 ØFGCU 1.1 0UVA 1.0 FGCU 2.0 6 1.0 GLouisville 0.1 1.0 1.0 FICU 2.0 1.0 1.0 Bethune 0.1 1.0 0.0 UCF 2.0 0.2 0.2 Wake 0.0 0.2 0.2	OPPO. W-L GS IP H FSU 2.0 1 2 FGCU 1.0 2 2 @FGCU 2.0 1 0 @UVA 1.0 1 0 @UVA 1.0 2 2 @Louisville 0.1 2 2 FIU 1.0 5 VT 0.2 1 Bethune 0.2 2 UCF 2.0 1 @Wake 0.0 0 @Wake 0.2 0	OPPO. W-L GS IP H R FSU 2.0 1 0 FGCU 1.0 2 1 @FGCU 1.0 2 1 @FGCU 1.1 0 0 @UVA 1.0 1 1 FGCU 2.0 2 0 @Louisville 01 2 1 @Louisville 01 2 0 FIU 1.0 5 4 VT 0.2 1 1 Bethune 0.2 2 3 UCF 2.0 1 0 @Wake 0.0 0 0	OPPO. W-L GS IP H R ER FSU 2.0 1 0	OPPO. W-L GS IP H R ER BB FSU 2.0 1 0 0 1 FGCU 1.0 2 1 0 0 0 @FGCU 1.1 0 0 0 0 0 0 @LOUXA 1.0 1 1 1 1 1 0 0 0 @LOuisville 1.0 2 1 1 0 0 0 1 FlU 1.0 2 1 1 0 0 0 1 Bethune 0.2 2 1 1 0	OPPO. W-L GS IP H R ER BB SO FSU 2.0 1 0 0 1 2 FGCU 1.0 2 1 0 0 3 @FGCU 1.1 0 0 0 2 2 @UVA 1.0 1 1 1 1 1 1 FGCU 2.0 2 0 0 1 0 1 @Louisville 0.1 2 1 1 0 1 0 #U 10 2 0 0 1 0 1 @Louisville 0.1 2 0 0 1 0 1 VT 0.2 1 1 0 1 0 1 Bethune 0.2 2 3 3 2 0 UCF 20 1 0 0 0 2	OPPO. W-L GS IP H R ER BB SO SV FSU 2.0 1 0 0 1 2 FGCU 1.0 2 1 0 0 3 3 @FGCU 1.1 0 0 0 0 2 3 3 2 @UVA 1.0 1 1 1 1 1 1 1 FGCU 2.0 2 0 0 1 0 1 0 1 0 1 0 1 0 1 0 1 0 1 0 1 0 1 0 1 0 1 0 1 0 1 0 1 0 1 0 1 1 1 1 1 1 1 1 1 1 1 1 1 1 1 1 1 0 1

22 • ALBERT MAURY, JR.

6-2 • 200 • R-SO • Miami, Fla. • Belen Jesuit

- · Missed first two weeks due to injury but will be key in pen
- Missed all of 2018 season due to Tommy John surgery
- Ranked third on team in appearances with 25 in 2017
- Struck out 16 batters in 27.1 innings, played key role in first year
- Finished senior year with Wolverines with 7-3 record & 2.02 ERA

MAURY, JR. CAREER STATISTICS

YEAR		W-L		IP	н	R	ER	BB	SO	SV	B/AVG
2017	3.62	3-1	25	27.1	26	12	11	15	16	0	.274
2018 2019		D	id not p	lay. Rec	lshirte	ed to j	preser	ve eli	gibilit	y	
2019	5.87	1-0	20	23.0	22	19	15	15	21	0	.253
CAREER	4.65	4-1	45	50.1	48	31	26	30	37	0	.264
MAURY		ARFFR	нісня	:							

AURI JR. CAREER HIGHS

Innings: 3.0, VS. UCF, 5/8/2019
Hits: 6, at Louisville, 4/19/2019
Runs: 5, at Louisville, 4/19/2019
Earned Runs: 5, at Louisville, 4/19/2019
Strikeouts: 3, vs FIU, 4/24/2019
Walks: 2, six times (last at Wake Forest, 5/13/2019)

MAURY JR. GAME-BY-GAME

DATE	HIRT SOPH OPPO.	W-L	GS	IP	н	R	ER	BB	SO	SV	NP
3/1	UMBC			1.0	0	0	0	0	2		10
3/3	UMBC			1.0	0	0	0	0	1		13
3/10	Ga Tech			0.1	1	3	3	2	0		15
3/12 .	Jackson St	W		2.0	1	1	0	0	0		24
3/16	@UNC			1.0	2	0	0	1	1		23
3/20	Columbia			1.0	1	1	1	0	1		14
3/24	NC State			1.0	0	0	0	0	1		12
3/27	@FAU			0.1	0	0	0	1	0		13
3/29	@Pitt			1.0	1	1	1	0	0		17
4/3	FAU			2.0	0	0	0	0	3		26
4/7	FSU			1.1	1	1	0	0	3		25
4/9	FGCU			1.0	1	2	0	1	2		19
4/16	FGCU			1.2	3	3	3	2	0		45
4/18	@Louisville			0.2	0	1	1	2	1		19
4/19	@Louisville			2.0	6	5	5	1	0		50
4/24	FIU			2.0	0	0	0	1	3		30
5.8	UCF		*	3.0	2	0	0	0	2		40
5/11	@Wake			0.1	1	1	1	1	0		13
5/13	@Wake			0.0	0	0	0	2	0		12
5/17	Duke			0.1	1	0	0	1	1		16
TRUE	FRESHMA	N (2017	7)								
DATE	OPPO.	W-L	GS	IP	н	R	ER	BB	SO	SV	NP

DATE	OPPO.	W-L	GS	IP	H	<u>R</u>	ER	BB	<u>SO</u>	SV	NP
2/19	Rutgers			2.1	3	0	0	0	0		25
2/24	@Florida			2.0	2	0	0	1	2		36
2/26	@Florida			1.0	1	1	1	0	0		15
3/1	@FAU			1.0	0	0	0	1	0		21
3/4 C	artmouth			2.0	0	0	0	2	2		30
3/8	@FIU			1.0	0	1	0	1	0		18
3/10	Ga Tech	W		2.2	1	0	0	0	4		35
3/11	Ga Tech			0.2	4	4	4	1	0		24
3/14	Maine			0.0	2	0	0	0	0		11
3/17	@NC ST			1.1	0	0	0	1	2		20
3/17	@NC ST			0.2	2	1	1	0	0		10
3/25	@UNC			1.0	0	0	0	0	0		12
3/31	Wake			1.0	1	0	0	1	1		23
4/1	Wake			0.2	2	1	1	2	0		19
	t. Thomas			0.2	0	0	0	1	0		12
4/8	Duke	W		2.0	0	0	0	0	2		33
4/10	Duke			0.1	1	0	0	0	0		9
4/12	FGCU	L		0.2	1	1	1	1	0		14
4/20	FAU			1.0	0	0	0	0	0		22
4/21	FSU			1.2	1	0	0	1	2		24
4/25	@FIU			1.2	2	2	2	1	0		30
4/26	FIU			1.0	2	1	1	1	1		27
4/29	@BC			0.1	0	0	0	0	0		4

W 0.1 0 0 0 0 0 5/20 VT 19 • MARK MIXON 6-2• 180 • JR • Ponte Vedra, Fla. • South Ga. State

- Sidewinding right-hander will be late inning option in 2019
- Threw a scoreless inning vs. FAU in Hurricane debut on Feb. 20
- . Went 6-1 with 3.09 ERA & 92 Ks over 75.2 IP in 2018
- . Named second team all-conference as sophomore at S. Ga. St.
- Went 2-1 with 15 Ks and one save as freshman in 2017.

MIXON CAREER STATISTICS

4/30

@BC

YEAR	ERA	W-L	APP	IP	Н	R	ER	BB	S0	SV	B/AVG
2019	2.52	3-1	25	25.0	25	15	7	11	25	0	.253

MIXON CAREER HIGHS

RHP

Innings: 2.1, vs FGCU, 4/9/19 Hits: 4, at Louisville, 4/19/19 Runs: 4, vs UCF, 5/8/19 Earned Runs: 2, twice (last vs Duke, 5/17/19) Strikeouts: 3, vs FSU, 4/7/19 Walks: 2, three times (last vs Bethune-Cookman, 5/5/19)

MIXON GAME-BY-GAME

UNIOD (2010)

JUN	OR (2019)										
DATI	E OPPO.	W-L	GS	IP	Н	R	ER	BB	SO	SV	NP
2/20	FAU			1.0	0	0	0	1	10		16
2/23	@Florida			1.0	2	1	1	1	1		25
3/3	UMBC			1.0	1	0	0	0	1		15
3/6	App State			0.2	1	0	0	2	0		19
	Jackson St			1.0	1	0	0	0	2		16
3/22	NC State			0.1	0	0	0	0	1		7
3/27	@FAU			1.0	0	0	0	0	2		15
3/30				2.0	2	0	0	0	1		23
4/7	FSU			1.0	0	0	0	0	3		17
4/9	FGCU			2.1	0	0	0	0	2		26
4/10	@FGCU			1.2	1	0	0	0	2		28
4/13	@UVA	W		1.1	0	0	0	0	1		12
4/14	@UVA			0.1	1	0	0	0	0		7
4/16	FGCU			0.1	1	0	0	0	0		14
4/18	@Louisville			1.0	2	0	0	0	1		17
4/19	@Louisville			1.2	4	3	0	1	2		38
4/24	FIU	W		2.0	2	3	2	2	1		40
4/26	VT			0.0	1	0	0	1	0		7
4/28	VT			0.2	1	0	0	1	1		13
5/4	Bethune			0.1	0	1	1	2	1		16
5/5	Bethune			1.0	0	0	0	0	1		16
5/8	UCF	L		1.2	2	4	1	0	2		36
5/11	@Wake	W		1.0	0	0	0	0	0		12
5/13	@Wake			0.2	0	0	0	0	0		6
5/17	Duke			0.0	3	3	2	0	0		9

32 • ALEX RUIZ

- 6-1• 200 R-FR Miami, Fla. Westminster Christian
- · Missed entire 2018 season due to Tommy John surgery
- · Three-year varsity letterwinner at Westminster Christian
- . Older brother Johnny was four-year player at Miami (2014-17)
- Helped lead team to 2015 state championship at Westminster .

RUIZ CAREER STATISTICS

RUIZ CA	AREER	JIAII	31103									
YEAR	ERA	W-L	APP	IP	н	R	ER	BB	S0	SV	B/AVG	
2019	1.59	0-0	6	5.2	6	1	1	3	6	0	.261	

RUIZ CAREER HIGHS

Innings: 1.0, five times (last vs Duke, 5/17/19)
Hits: 2, at FGCU, 4/10/19
Runs: 1, at FGCU, 4/10/19
Earned Runs: 1, at FGCU, 4/10/19
Strikeouts: 2, three times (last vs Duke, 5/17/19)
Walks: 1, twice (last vs Bethune-Cookman, 5/5/19)

RUIZ GAME-BY-GAME

REDSHIRT FRESHMAN (2019)												
DATE	OPPO.	W-L	GS	IP	Н	R	ER	BB	SO	SV	NP	
3/3	UMBC			1.0	1	0	0	0	0		23	
3/16	@UNC			0.2	1	0	0	0	0		12	
4/10	@FGCU			1.0	2	1	1	1	2		34	
4/16	FGCU			1.0	1	0	0	0	2		13	
5/3	Bethune			1.0	1	0	0	1	0		16	
5/17	Duke			1.0	0	0	0	1	2		15	

0 · GREG VELIZ

5

RHP

RHP

- 6-2 200 JR Key West, Fla. North Broward Prep
- Power right-hander who has experience starting and relieving
- . High-leverage relief arm that has served as set-up man in 2019 .
- Four-pitch mix / arguably has the best "stuff" on the team • Was a 2018 Cape Cod League All-Star as a reliever
- Posted consectuive seasons with BAA below .200

VELIZ CAREER STATISTICS

YEAR	ERA	W-L	APP	IP	Н	R	ER	BB	SO	SV	B/AVG
2017	3.38	6-4	12	61.1	36	23	23	33	66	0	.166
2018	3.12	0-1	5	17.1	12	11	6	14	26	0	.188
2019	2.35	2-1	28	38.1	29	12	10	21	62	9	.204
CAREER	3.00	8-6	45	117.0	77	46	39	68	154	9	.182

VELIZ CAREER HIGHS

Innings: 8.0, vs Virginia Tech, 5/19/2017 Hits: 6, at Virginia, 5/13/2017 [2] Runs: 7, at Virginia, 5/13/2017 [2] **Earned Runs:** 7, at Virginia, 5/13/2017 [2] Strikeouts: 13, vs Virginia Tech, 5/19/2017 Walks: 7, vs. Wake Forest, 5/26/2017

VELIZ GAME-BY-GAME

JUNIOR (2019)										
DATE OPPO.	W-L	GS	IP	H	R	ER	BB	<u>S0</u>	SV	NP
2/16 Rutgers			3.0	1	0	0	3	3	1	51
2/20 FAU			2.0 2.0	3 3	1 1	1	1	3 2		38 37
2/24 @Florida 2/27 @FlU			2.0	5 1	1	1	1	1		57 19
2/27 @FIU 3/2 UMBC	W		2.0	2	1	1	0	4		29
3/2 UMBC 3/6 App State	vv		2.0	1	0	0	1	2		29
3/8 Ga Tech			1.0	0	0	0	1	1		14
3/9 Ga Tech			1.0	2	1	1	1	i		14
3/12 Jackson St			2.0	0	0	0	0	6		26
3/15 @UNC			2.0	0	0	0	2	4		28
3/17 @UNC			1.1	0	0	0	0	2		20
3/20 Columbia			1.2	2	Ő	0	0	3		30
3/23 NC State			1.1	4	1	1	1	3		38
3/24 NC State			0.2	0	ò	0	i	2		13
3/29 @Pitt			1.2	2	3	3	4	3	2	58
3/31 @Pitt			0.2	0	0	0	1	2	3	15
4/6 FSU			1.0	Ő	Ő	Ő	0	1	5	9
4/7 FSU	L		1.0	2	2	Ő	õ	2		26
4/9 FGCU			1.0	1	0	0	0	3		19
4/13 @UVA			2.0	0	0	0	1	3	4	30
4/14 @UVA			1.0	1	0	0	Ó	Ō	5	16
4/20 @Louisville			1.0	1	1	1	0	2		22
4/26 VT			1.0	0	0	0	0	2	6	12
4/27 VT			0.2	0	0	0	0	1	7	7
5/4 Bethune	W		1.1	1	0	0	0	1		11
5/10 @Wake			1.2	1	0	0	1	3	8	29
5/11 @Wake			1.0	0	0	0	1	1		22
5/16 Duke			1.0	1	0	0	0	1	9	5
SOPHOMORE (20	018)									
DATE OPPO.	W-L	GS	IP	Н	R	ER	BB	S0	SV	NP
2/17 Rutgers		*	3.0	2	2	2	5	5		84
2/24 Florida	L	*	5.1	4	4	1	3	5		102
3/3 Maine		*	4.0	3	1	1	5	8		97
3/10 Notre Dame		*	4.0	3	4	2	1	8		79
5/12 @Va Tech			1.0	0	0	0	0	0		9
FRESHMAN (201										
DATE OPPO.	W-L	GS	IP	H	R	ER	BB	<u>so</u>	SV	NP
3/1 @FAU		*	4.0	5	2	2	2	5		79
3/7 FIU	L	*	5.1	2	3	3	3	7		83
3/15 Maine	W		5.0	1	0	0	4	6		99
3/22 FAU	W	*	5.2	3	1	1	2	7		91
3/29 @FGCU	L	*	6.1	3	1	1	3	4		101
4/5 St. Thomas	W	*	5.1	5	2	2	1	6		93
4/12 FGCU		*	5.2	1	1	1	3	4		87
4/30 @BC	L		6.0	4	4	4	3	3		107
			6.0	2	1	1	2	6		96
5/7 Bethune	W									
5/7 Bethune 5/13 @UVA (2)	L	*	1.2	6	7	7	3	1		52
5/7 Bethune 5/13 @UVA (2) 5/19 Va. Tech (2)	L W		1.2 8.0	6 4	7 1	7 1	3 0	1 13		52 105
5/7 Bethune 5/13 @UVA (2)	L	*	1.2	6	7	7	3	1		52







2018 MIAMI HURRICANES BASEBALL

(

OF/LHP

OF

HITTER PROFILES

24 • MICHAEL AMDITIS

- 5-10 190 R-SO Boca Raton, Fla.• Boca Raton
- Team captain is the lone third-year regular on 2019 roster
- Played in 24 games during injury-plagued sophomore season
 Had four multi-bit games and three multi-PBI games in 2018
- Had four multi-hit games and three multi-RBI games in 2018
 Broke bone in left leg in 7th game and missed rest of fresh. year
- Ranked 1st on UM with .357 AVG, 2nd w/5 hits at time of injury
- Selected in 37th round of 2016 MLB Draft by Cleveland Indians
- Under Armour All-America Game selection during junior season

AMDITIS CAREER STATISTICS

YEAR	AVG	GP-GS	AB	R	н	2B	3B	HR	RBI	SB-A
2017	.357	6-5	14	1	5	1	0	0	3	0-0
2018	.225	24-21	80	9	18	5	0	0	14	0-0
2019	.308	45-42	146	26	45	6	0	7	24	SB-A 0-0 0-0 1-2
CAREER										

AMDITIS CAREER HIGHS

At Bats: 5, five times (last at Wake Forest, 5/13/2019) Runs: 3, vs FIU, 4/24/2019 Hits: 4, at Wake Forest, 5/10/2019 28: 2, at Virginia Tech, 5/12/2018 RBI: 3, five times (last at Wake Forest, 5/10/2019)

4 • DYLAN CLOONAN

6-2 • 195 • SO • Cutler Bay, Fla. • Westminster Christian

- Hit game-tying pinch hit HR vs Georgia Tech on March 9, 2019
- Saw action in 34 games, making 24 starts as a freshman hitter
- Hit. 289 with 28 hits, four doubles, 14 RBI and slugged .402
- Four-year letterwinner at Westminster Christian, won states in '15
- Served as team captain in 2017 and won team's slugger award
- Recognized with first-team All-Dade honors senior year

CLOONAN CAREER STATISTICS

YEAR	AVG	GP-GS	AB	R	Н	2B	3B	HR	RBI	SB-A
2018	.289	34-24	97	11	28	9	1	0	14	1-3
2019	.244	16-11	45	5	11	2	0	1	4	SB-A 1-3 1-2
CAREER	.275	53-35	142	16	39	11	1	1	18	2-5

CLOONAN CAREER HIGHS

At Bats: 6, vs. Maine, 3/3/2018 Hits: 3, at Duke, 3/18/2018 HR: 1, vs Georgia Tech, 3/9/19 RBI: 2, three times (last at Virginia Tech, 5/12/2018) Walks: 3, twice (last at Virginia Tech, 5/13/2018) Steals: 1 twice (last, vs. Jackson State, 3/13/2019)

35 • CHAD CROSBIE

5-10 • 195 • JR • Mission Viejo, Calif. • Saddleback JC

- Could see time both in corner outfield spots
- Hit. 277 with 7 2B, 3 HR, 37 BB and .423 OBP at Saddleback in '18
- Spent 2017 at UC San Diego, where he hit .322, 10 2B & 2 HR
- Two-year letterwinner in HS: two-time All-CIF baseball team
- Also standout football player in HS, first team all-CIF
- Played RB and led team with CIF Championship in 2014

CROSBIE CAREER STATISTICS

YEAR	AVG	GP-GS	AB	R	Н	2B	3B	HR	RBI	SB-A
2019	.203	35-14	64	10	13	0	0	1	7	4-6
CAREER	.203	35-14	64	10	13	0	0	1	7	4-6
		REER HI imes (last		ke, 5/	/18/20	019)				
Runs: 2.	vs FIU	4/24/20	19							

At Bats: 4, six times (last vs Duke, 5/18/2019) Runs: 2, vs FIU, 4/24/2019 Hits: 2, twice (last at Wake Forest, 5/11/2019) HR: 1, at Wake Forest, 5/11/2019 HB: 2, vs Bethune-Cookman. 5/4/2019

CanesBaseball

MiamiHurricanes

44 • ADRIAN DEL CASTILLO

5-11 • 205 • FR • Miami, Fla. • Gulliver Prep

- An impact middle of the order bat that can play all over the field
- 15-game hit streak to start career tied for longest since 2013
- Was Miami's top hitter in fall; Orange & Green World Series MVP
- Rated No. 31 freshman nationally by Baseball America
- Ranked No. 8 Impact Freshman in ACC by D1 Baseball
- 36th round pick of Chicago White Sox in 2018 MLB Draft
- First team All-Dade after he hit. 530 with 15 HR and 39 RBI in '18
 Hit .435 with six home runs in '17, Hit .449 with 8 HR in '16

DEL CASTILLO CARLER STATISTICS													
YEAR	AVG	GP-GS	AB	R	н	2B	3B	HR	RBI	SB-A			
2019	.324	55-55	210	50	68	19	0	8	62	3-3			

CAREER	.324	55-55	210	50	68	19	0	8	62	3-3

DEL CASTILLO CAREER HIGHS

At Bats: 6, vs. Rutgers, 2/15/2019 Runs: 2, nine times (last vs FIU, 4/24/2019)

Hits: 4, vs Bethune-Cookman, 5/4/2019 2B: 2, three times (last vs Bethune-Cookman, 5/4/2019) HR: 1, eight times (last at Wake Forest, 5/11/2019)

RBI: 4, five times (last vs FGCU, 4/16/2019)

9 • WILLY ESCALA

- 5-10 185 SO Miami, Fla. South Dade
- Was Opening Day 3B after making 53 starts at 2B in '18
- Hit .280 with 6 2B, 2 HR, 11 RBI, 7 SB and 25 runs scored in '18
- · Ranked third on '18 team with 51 hits, 63 total bases and 22 walks
- Four-year varsity letterwinner at South Dade Senior HS
- Batted .354 in senior year at South Dade; batted .377 as junior
- Helped lead team to state title in 2015 and three district titles
- Intends to major in business management; has three sisters

ESCALA CAREER STATISTICS

YEAR	AVG	GP-GS	AB	R	н	2B	3B	HR	RBI	SB-A	
2018	.280	54-53	182	25	51	6	0	2	11	7-14	
2019	.262	36-15	65	16	17	5	1	0	8	8-8	
CAREER	.275	89-68	247	41	68	11	1	2	19	15-22	

ESCALA CAREER HIGHS

At Bats: 7, at Clemson, 4/13/2018 Runs: 3, vs. Bethune Cookman, 5/6/2018 Hits: 3, twice (last vs. Notre Dame, 5/22/2018) RBI: 3, vs Rutgers, 2/15/19 Walks: 2, four times (last vs. Bethune-Cookman, 5/5/2019) Steals: 2, four times (last vs. Bethune-Cookman, 5/5/2019)

10 · JP GATES

6-1 • 210 • FR • Brooksville, Fla. • Nature Coast

- Two-way player with a powerful lefty bat that can play 1B & DH
- Named No. 16 freshman nationally by Baseball America
- Ranked No. 10 Impact Freshman in ACC by D1 Baseball
- 2018 Perfect Game All-American
- Had 22 extra-base hits, 10 2B, 10 HR and 48 RBI in high school
- Father, Jonathan, played baseball at Flagler College

GATES CAREER STATISTICS

YEAR	AVG	GP-GS	AB	R	н	2B	3B	HR	RBI	SB-A	
2019	.366	46-32	123	18	45	9	2	4	29	0-1	
CAREER	366	46-32	123	18	45	9	2	4	29	0-1	
CAREER	.500	40 52	12.5	10	45	5	2	-	25	01	

GATES CAREER HIGHS

At Bats: 5, three times (last vs Bethune-Cookman, 5/4/2019) Hits: 3, three times, (last vs Bethune-Cookman, 5/5/2019) 2B: 1, nine times, (last vs Duke, 5/18/2019) HR: 1, four times (last vs UCF, 5/8/2019) RBI: 4, vs Bethune-Cookman, 5/5/2019

@CanesBaseball

@GinoDiMare1

16 • RAYMOND GIL

C

INF

LHP/UT

6-0• 220 • SO • Miami, Fla. • Gulliver Prep

- Powerful corner infielder who is Miami's returning HR leader
 - Had two hits and made #SCTop10 catch vs. FAU on Feb. 20
- Played in 46 games, making 34 starts as a freshman
- Hit. 234 with 6 2B, 3 HR, 19 RBI and 19 runs scored in 2018
 Selected in 37th round of 2017 MLB Draft by Oakland
- Ranked #60 by Perfect Game in its top-400 freshmen rankings
- 4-vear letterwinner at Gulliver Prep: led team to 2 district titles

INF

OF

SB-A

13-20

OF

SR-A

27-32

16 27-32

- Played w/Team USA 14U, 15U & 17U teams and won silver medal
- Recognized with *Miami Herald* All-Dade honors senior year
- Finished high school career with .350 average, 13 HRs & 80 RBI

GIL CAREER STATISTICS

UIL CA	NEEN	JIAIIJI	105								
YEAR	AVG	GP-GS	AB	R	н	2B	3B	HR	RBI	SB-A	
2018	.234	46-34	128	19	30	6	1	3	19	3-4	
2019	.326	52-50	190	34	62	14	0	11	39	1-1	

CAREER .289	98-84	318	53	92	20	1	14	58	4-5
--------------------	-------	-----	----	----	----	---	----	----	-----

6-0 • 190 • SO • Rockledge, Fla. • Holy Trinity Episcopa

Had four multi-hit games and three multi-RBI games in 2018

Stole 44 bases to break county record as a HS junior in 2016

Full name is Matey Antonio Jenkins, Jr. but goes by 'Tony'

H 2B 3B HR RBI

3

2 12 4-9

R

101 19 22

CAREER .236 78-51 191 45 45 7 2 2 23

5-10 • 195 • FR • Tampa, Fla. • Steinbrenner

R H 2B 3B HR RBI

61 53

AB

2B: 1, seven times (last vs Bethune-Cookman, 5/5/2019) HR: 1, four times, (last vs Bethune-Cookman, 5/3/2019)

Walks: 3, twice (last vs Bethune-Cookman, 5/5/2019)

First career HR was a leadoff shot vs. App State on 3/6/19

Was team captain in 2018 and team MVP in 2017 and 2018

Missed the fall due to injury, but is ready to play on Opening Day

Played varsity baseball all four years, hitting over. 400 in final 3

7 1 4

CanesBaseball

MiamiHurricanes

1 4 16

Speedy outfielder that can play all three spots

Opening Day CF started 2019 on four-game hit streak

Recorded first career three-hit game vs. FAU on Feb. 20

Played in 35 games with 25 starts as freshman in 2018

GIL CAREER HIGHS

.

YEAR

2018

2019

.

YFAR

2019

At Bats: 5, 16 times (last at Wake Forest, 5/11/2019)

Runs: 3, twice (last at Wake Forest, 5/10/2019)

Hits: 5, at Wake Forest, 5/10/2019 HR: 2, twice, (last at FAU, 3/27/2019)

RBI: 5. at FAU 3/27/2019

Walks: 3, vs Virginia Tech, 4/17/2019

JENKINS CAREER STATISTICS

.218 35-25

.256 43-26 90 26 23 4 1 0 11 9-11

JENKINS CAREER HIGHS

Hits: 3, vs. FAU, 2/20/2019

Runs: 4. at Virginia Tech. 5/12/2018

HR: 2, at Virginia Tech, 5/12/2018

RBI: 4. at Virginia Tech. 5/12/2018

LALA CAREER STATISTICS

LALA CAREER HIGHS

Hits: 3, vs App State, 3/6/2019

AVG GP-GS

.283 54-54 187

At Bats: 6. twice (last at Pitt. 3/30/2019)

Runs: 4, vs Bethune-Cookman, 5/5/2019

SB: 3, twice (last at Virginia, 4/13/2019)

CAREER .283 54-54 187 61 53 7

AVG GP-GS AB

At Bats: 5, four times (last at FGCU, 4/10/2019)

Walks: 3, three times (last at Louisville, 4/19/2019)

28 · JORDAN LALA

51 • TONY JENKINS

OF/INF

PLAYER PROFILES

41 • CHET MOORE

- 5-8 180 FR Hattiesburg, Miss. Satellite Beach
- Versatile outfielder that can play all three spots
- Started all three games in RF vs. Rutgers on opening weekend
- One of the top hitters for the Hurricanes in the fall Team captain and All-Conference in 2017-2018
- Hit. 405 with 10 doubles and five homers as a senior in 2018 Also played soccer and football at Satellite Beach

MOORE CAREER STATISTICS

YEAR	AVG	GP-GS	AB	R	н	2B	3B	HR	RBI	SB-A	
2019	.167	18-5	24	2	4	0	0	0	3	0-0	
CAREER	.167	18-5	24	2	4	0	0	0	3	0-0	

MOORE CAREER HIGHS

At Bats: 3, four times (last vs Georgia Tech, 3/9/2019)
Runs: 1, twice, (last at FAU, 3/27/2019)
Hits: 1, four times (last at FGCU, 4/10/2019)
RBI: 2, vs FIU, 4/24/2019
Walks: 1, vs Rutgers, 2/16/2019

13 • TYLER PAIGE • 180 • S0 • Miami, Fla. • Westminster Christian 5-8

- Versatile infielder that can play all over the diamond
- Saw action in 17 games, making four starts as a freshman
- .
- Reached base at a .588 clip during ACC play in 2018
- Four-year varsity letterwinner at Westminster Christian Batted .330 with four home runs and 25 RBI junior year

DAIGE CADEED STATISTICS

PAIGE	.AKE	ERSIAI	ISTIC:	`						
YEAR	AVG	GP-GS	AB	R	Η	2B	3B	HR	RBI	SB-A
2018	.111	17-4	18	4	2	0	0	0	4	1-2
2019	.111	10-0	9	3	1	1	0	0	1	0-0
CAREER	.111	27-4	27	7	3	1	0	0	5	1-2

PAIGE CAREER HIGHS

At Bats: 4, vs. UCF, 4/11/2018 Runs: 2, at Florida State, 4/29/2018 **RBI**: 2, at Virginia Tech, 5/13/2018 Walks: 2, twice (last vs. FGCU. 4/18/2018) Steals: 1, at Virginia Tech, 5/13/2018

40 • AUSTIN POLLAK

5-9 • 185 • FR • Miami, Fla. • Miami Country Day

- Got first career hit with pinch-hit single vs. Duke on 5/17/19
- Primarily a second baseman, but can also play the outfield
- Played six years of varsity baseball at MCD, four-time captain
- All-Dade honorable mention after hitting .415 with four HR in '18
- Father, Jay, played football at Northwestern

POLLAK CAREER STATISTICS

YEAR 2019										SB-A 0-0	
CAREER	.167	6-0	6	0	1	0	0	0	0	0-0	

POLLAK CAREER HIGHS

At Bats: 1 six times (last vs Duke 5/17/2019) Hits: 1, vs Duke, 5/17/2019

CanesBaseball

MiamiHurricanes

31 • ISAAC QUIÑONES

OF

INF

INF/OF

- 5-9 195 SO Pembroke Pines, Fla. West Broward
- Hit pinch-hit 2-R HR in bottom of ninth vs UCF on May 8
- Freshman All-American by Collegiate Baseball in 2018
- . Hit .291 with 10 2B, 1 HR and 24 RBI while starting 44 at C
- Named 2018 Hurricanes' Rookie of the Year
- Three-year varsity letterwinner at West Broward High School
- Honorable Mention all-county Sun Sentinel & Miami Herald in '17
- Batted .293 with one home run and 19 RBI in final HS season

QUIÑONES CAREER STATISTICS

YEAR	AVG	GP-GS	AB	R	н	2B	3B	HR	RBI	SB-A
2018	.291	45-44	165	20	48	10	0	1	24	1-2
2019	.188	18-1	16	3	3	0	0	1	4	0-0
CAREEF	282.	63-45	181	23	51	10	0	2	28	1-2

QUIÑONES CAREER HIGHS

At Bats: 6, three times (last vs. Bethune, 5/6/2018) Runs: 1, 22 times (last vs UCF, 5/8/2019) Hits: 3. three times (last vs. Bethune, 5/6/2018) HR: 1, twice (last vs. UCF, 5/8/2018) RBI: 5. at Florida State, 4/29/2018 Walks: 2, three times (last at Virginia Tech, 5/11/2018)

43 • GABE RIVERA

5-11 • 215 • SO • Miami, Fla. • Miami Killian

- Powerful corner outfielder that can be a middle of the order bat
- Saw action in 22 games with 14 starts, hitting .224 with 5 XBH
- Had three multi-hit games and three multi-RBI games in 2018
- Three-year varsity letterwinner that led team to state title
- Named Class 9A player of the year and hitter of the year in 2017

RIVERA CAREER STATISTICS

YEAR	AVG	GP-GS	AB	R	н	2B	3B	HR	RBI	SB-A
2018	.224	22-14	58	6	13	2	1	2	9	0-1
2019	.271	32-24	85	24	23	2	2	5	24	6-6
CAREER	.252	54-38	139	30	36	4	3	7	33	6-7

RIVERA CAREER HIGHS

At Bats: 5, twice ((last vs Bethune-Cookman, 5/4/2019) Runs: 3, last vs Bethune-Cookman, 5/3/2019 Hits: 3, three times (last vs. Bethune, 5/6/2018) HR: 1, seven times (last vs Bethune-Cookman, 5/3/2019) **GS**: 1, at FGCU, 4/10/19 RBI: 4, twice (last at FGCU. 4/10/19)

Walks: 2, at Clemson, 4/13/2018

30 • ALEX TORAL

- 6-1 220 SO Davie, Fla. Archbishop McCarthy
- Powerful bat was Opening Day starter at 1B
- Hit four homers over first four games; 2 HR on Feb. 20 vs. FAU
- Saw action in 33 games with 28 starts and three multi-hit games
- First Cane since Zack Collins to homer for first NCAA hit
- Four-year varsity letterwinner at Archbishop McCarthy
- Two-time Under Armour and Perfect Game All-American pick
- #2 overall prospect among college freshmen by Perfect Game
- Ranked No. 199 MLB Draft-eligible prospect by Baseball America
- Ranked No. 198 MLB Draft prospect by MLB Pipeline (MLB.com)
- Honor roll student all four years of high school business major

TORAL CAREER STATISTICS

YEAR	AVG	GP-GS	AB	R	н	2B	3B	HR	RBI	SB-A
2018	.161	33-28	93	9	15	4	0	1	11	3-4
2019	.281	55-55	192	41	54	4	0	21	58	1-1

CAREER	.242	88-83	285	50	69	8	0	22	69	4-5
--------	------	-------	-----	----	----	---	---	----	----	-----

@CanesBaseball

@GinoDiMare1

TORAL CAREER HIGHS

At Bats: 7. vs. Maine. 3/3/2018 Runs: 3, vs FAU, 2/20/2019 Hits: 3, seven times (last at Wake Forest, 5/10/2019) HR: 2, twice (last vs Duke, 5/16/2019) **RBI**: 4, four times (last at Louisville, 4/19/2019) Walks: 3. vs. FGCU. 4/9/2019

38 • LUIS TUERO

5-11 • 180 • FR • Hialeah, Fla. • Monsignor Pace

- Versatile athlete that can play all over the infield and outfield
 - Made first career start vs. FAU on Feb. 20, playing RF
 - Helped Pace win Class 5A State Championship in 2018
- Batted 468 with one homer and 14 RBI as a senior
- Named to Miami Herald All-Dade Class 6A-2A First Team in 2018

TUERO CAREER STATISTICS

0

0F

1B

1	YEAR	AVG	GP-GS	AB	R	н	2B	3B	HR	RBI	SB-A
;	2019	.333	14-11	36	6	12	3	0	0	2	1-2
,	CAREER	.333	14-11	36	6	12	3	0	0	2	1-2

TUERO CAREER HIGHS

At Bats: 4, twice (last vs. Georgia Tech, 3/8/19) Runs: 1. six times (last vs. Georgia Tech. 3/8/19)

Hits: 2, three times (last vs App State, 3/6/2019)

Walks: 1, four times (last vs App State, 3/6/2019)

27 • ANTHONY VILAR INF

5-10 • 190 • FR • Miami, Fla. • Westminster Christian

- Opening Day starter at second base went 7-for-11 vs. Rutgers
- 37th round pick of Chicago Cubs in 2018 MLB Draft
- Team MVP and team captain as junior and senior at WCS .
 - Hit .457 with 12 HR as a senior and .500 with 10 HR as a junior

3B HR RBI

1 4 35 SB-A

0-1

0-1

INF

20-24

12-15

28

- .434 with 10 home runs, 59 RBI and 21 stolen bases in 2016 .
- Member of WCS state championship team in 2015 Father, Henry, played baseball at Miami from 1990-91

AVG GP-GS AB R H 2B .286 55-55 210 44 60 12

CAREER .286 55-55 210 44 60 12 1 4 35

VILAR CAREER STATISTICS

At Bats: 5, 16 times (last vs Duke, 5/17/2019)

RBI: 3, four times (last at Wake Forest, 5/11/2019)

16 • FREDDY ZAMORA

6-1 • 190 • SO • Miami, Fla. • Miami Killian Senior

Named ACC Player of the Week on March 11, 2019

Named to 2018 ACC All-Freshman Team

Opening Day SS with All-America potential; Five-tool player

Started all 54 games as freshman, leading team in most categories

Ranked #53 by Perfect Game in its top-400 freshmen rankings Helped lead team to district title and GMAC title senior year

Earned 2017 and 2016 first-team All-Dade from Miami Herald

Batted .430 during junior season and batted .400 senior year

Father, Freddy, was a professional baseball player in Nicaragua

12

CanesBaseball

MiamiHurricanes

4

4 7 68 32-39

н 2B 3B HR RBI SB-A

51 10 0 6 40

R

Freshman All-American by Collegiate Baseball in 2018

Four-year varsity letterwinner at Miami Killian Senior

Walks: 3. three times (last vs FGCU, 4/16/2019)

Runs: 4, twice (last at FAU, 3/27/2019)

Hits: 4, twice (last at FAU, 3/27/2019)

VILAR CAREER HIGHS

2B: 2. vs Rutgers, 2/17/2019

HR: 2, at Wake Forest, 5/11/2019

ZAMORA CAREER STATISTICS

ZAMORA CAREER HIGHS At Bats: 6, four times (last at Pitt, 3/29/2019) Runs: 3. four times (last at Pitt. 3/29/2019)

RBI: 5, at Pitt, 3/29/2019

AVG GP-GS AB

.303 54-54 211 32 64

.299 96-96 385 70 115 22

.293 44-44 174 38

Hits: 4, three times (last at Pitt, 3/29/2019)

HR: 1, seven times (last vs FSU, 4/7/19)

2B: 2, four times (last vs. Georgia Tech, 3/8/19)

Walks: 2, nine times (last at Louisville, 4/19/19)

YEAR

2019

.

.

.

•

YEAR

2018

2019

2018

14	EVAN McK	ENDRY J	JR	RHP	PEMBROKE PINES, FLA.	6-3, 200 LB.
	M	The McKendry Profile		Favorite Pitch: Change-u		
6		B/T: R/R High School: North Broward Prep		Favorite Sport (non-bas Favorite Movie: 22 Jump		
M G		Career Record: 17-10		Favorite Actor: Kevin Har	rt	
1 in		Career ERA: 3.99		Favorite Band / Aritst: D	rake	
				Favorite Athlete (non-ba	aseball): Mike White	
				Favorite Baseball Player	: Jose Fernandez	
018 411-	ACC THIRD TEAM			Major: Business / Minor:	Sports Administration	
	ACC ACADEMIC					

Sophomore (2018): Enjoyed breakout season on mound serving as one of team's weekend starters...Recognized with third-team All-ACC recognition...Earned three ACC Pitcher of the Week honors over course of season...Posted 7-6 record with 3.52 ERA...Struck out team-high 114 batters in 87.0 innings...Allowed 34 earned runs and held opponents to .239 average...Compiled first 100-strikeout season by Miami pitcher since 2014...Struck out 10 or more batters in four of 14 starts and eight or more batters nine times...Finished 5-5 with 3.25 ERA and 82 strikeouts in 66.2 innings in ACC play...Earned first ACC Pitcher of the Week honor of career with six shutout innings and eight strikeouts vs. Florida (Feb. 25)...Struck out 10 batters and allowed just one run in win over Maine (March 4)...Improved to 3-1 with career-high 12 strikeouts across six innings in Game 1 of doubleheader vs. Notre Dame (March 10), earning ACC Pitcher of the Week honors...Picked up fifth win in first complete game of career in Game 1 of doubleheader at Clemson (April 14)...Allowed just one run and struck out five vs. Tigers...Struck out nine in 6.2 innings at Virginia Tech (May 12) in final road start...Struck out five vs. Tigers...Struck out nine in 6.2 innings at Virginia Tech (May 12) in final road start...Struck out eight Hokies...Shined in final start of season, striking out 11 – one shy of career high – and allowing zero earned runs in 6.2 innings against Boston College (May 18).

2017 ALL-ACC ACADEMIC

True Freshman (2017): Made 18 appearances with seven starts in first season...Posted 4-2 record and 4.10 ERA in 63.2 innings...Compiled 64 strikeouts and held opponents to .236 average in impressive rookie campaign...63.2 innings and 64 strikeouts were third-most on team...Made career debut with 1.2 innings of relief against Rutgers (Feb. 19)...Picked up first win of career with scoreless inning of relief at FAU (March 1)...Totaled 5.0 shutout innings with six strikeouts and no walks in first start of career at FIU (March 8)...Went 7.0 innings, struck out six batters, surrendered two runs and earned second win of career in start against Maine (March 14)...Fanned six batters in 4.1 innings of relief against Wake Forest (April 2)...Threw 6.0 innings and allowed two earned runs with six strikeouts in win over FAU (April 19)...Delivered efficient outing vs. UCF (May 10), striking out seven batters in 6.0 innings, but picked up loss...Compiled career-high 10 strikeouts over career-long-tying 7.0 shutout innings vs. FGCU (May 16) in final midweek start of season...Allowed just two hits and two walks against Eagles...Started ACC Championship opener vs. Georgia Tech (May 23) in Louisville, Ky., and surrendered five runs with four strikeouts in first start against ACC competition.

High School/Prep: Four-year varsity letterwinner...Ranked No. 236 player in high school class by Perfect Game...Finished senior season at North Broward Prep with 1.50 ERA and 74 strikeouts in 56.0 innings...Named to 2016 All-Broward First Team by Miami Herald...Recognized with first-team All-Broward 6A-2A honors by South Florida Sun Sentinel...Recorded 1.85 ERA with 66 strikeouts in 56.2 innings during junior year...2015 All-Broward second-team selection by Herald after junior season...2015 Honorable Mention All-Broward pick by Sentinel...Earned all-district recognition for final three years of high school.

Personal: Parents are Dan and Veronica McKendry...Has one brother, Brendan, who plays baseball at Flagler College...Intends to major in School of Business...Father Dan played collegiate soccer, mother Veronica member of college swimming & diving team

McKENDRY CAREER STATISTICS

YEAR	ERA	W-L	APP	IP	н	R	ER	BB	SO	SV	B/AVG
2017		4-2							64	0	.236
2018	3.52	7-6	14	87.0	79	44	34	33	114	0	.239
2019	4.58	6-2	11	59.0	64	36	30	18	67	0	.266
Career	3.99	17-10	43	209.2	200	117	93	78	245	0	.246

MCKENDRY CAREER HIGHS

Innings: 9.0, at Clemson, 4/14/2018 Hits: 12, vs NC State, 3/22/2019 Runs: 7 (3x), last vs. North Carolina, 4/7/2018 Earned Runs: 7, vs. North Carolina, 4/7/2018 Strikeouts: 12 (2x), last vs. Virginia, 3/24/2018 Walks: 4 (2x), last vs. North Carolina, 4/7/2018

		<u>ric</u>	Kend	<u>I Y I</u>	<u> 11 Z (</u>	<u>JIJ</u>			
DATE	OPPON.	W/L	IP	H	R	ER	BB	K	NP
2/15	Rutgers*	W	6.0	4	3	2	1	8	83
2/22	@Florida*	W	7.0	4	2	2	1	9	91
3/1	UMBC*	W	6.0	3	2	0	2	8	85
3/8	Ga Tech*	ND	6.0	9	4	4	1	5	97
3/15	@UNC*	W	5.2	6	4	3	3	3	94
3/22	NC State*	L	6.1	12	6	6	1	11	109
3/29	@Pitt*	ND	4.1	9	4	4	2	8	84
4/5	Florida St.*	W	7.0	3	0	0	2	9	98
4/13	@UVA*	W	6.1	10	6	4	1	3	101
4/19	@Louisville*	ND	1.0	3	3	3	1	1	25
5/17	Duke*	L	3.1	1	2	2	3	2	46









CHRIS McMAHON SO RHP WEST CHESTER, PA. 6-2. 205 LB. 7 Favorite Pitch: Fastball The McMahon Profile B/T: R/R Favorite Sport (non-baseball): Basketball High School: West Chester Bayard Rustin Favorite Movie: The Sandlot Career Record: 4-3 Favorite Actor: Will Ferrell

Career ERA: 3.94 Favorite Band / Artist: Meek Mill Favorite Athlete (non-baseball): Kobe Bryant Favorite Baseball Player: Chase Utley Major: Business Management

True Freshman (2018): Made six appearances and four starts in first season...Posted 4.44 ERA and 18 strikeouts in 26.1 innings...Finished 1-1 in first year...Missed first month of season due to offseason meniscus surgery...Made career debut with 2.1 innings of relief at Georgia Tech (March 31)...Collected first two strikeouts of career against Yellow Jackets...Allowed three runs in 3.0 innings vs. FAU (April 4)...Made first start of career vs. UCF (April 11), scattering four hits in 4.2 scoreless innings...Delivered best start of career vs. FGCU (April 18), tossing 8.0 dominant frames and allowing just one run to pick up first win...Struck out eight batters vs. Eagles and issued zero walks in 89-pitch outing...Struck out four in 5.1 innings in loss vs. FIU (April 25)...Made final start of season at Virginia Tech (May 13), allowing three earned runs in 3.0 inninas.

High School/Prep: Selected in 33rd round of 2017 Major League Baseball First-Year Player Draft by Atlanta...Three-year letterwinner at West Chester Rustin...Helped lead team to league championships all three seasons of high school...Earned first-team all-conference recognition each year of career...Named conference's "Player of the Year" in 2017...Went 8-0 on hill and finished with 0.77 ERA senior year...Batted .437 in final year and .417 in junior year...Ranked No. 76 overall in Baseball America's list of top 500 MLB Draft prospects...Also played basketball and soccer at West Chester...First-team all-conference selection in final season playing soccer.

Personal: Parents are Jim and Jo Anne...Intends to major in finance...Honor roll student all four years of high school.

McMAHON CAREER STATISTICS YEAR ERA W-L APP IP Н R ER BB **SO** SV **B/AVG** 2018 25 15 13 0 4.44 1-1 6 26.1 9 18 .248 2019 3.70 3-2 11 56.0 43 25 23 22 62 0 .218 CAREER 3.94 4-3 17 82.1 68 40 36 31 80 0 .228

McMAHON CAREER HIGHS

Innings: 8.0, vs. FGCU, 4/18/2018 Hits: 7, twice (last vs Pitt, 3/30/19) **Runs**: 6, twice (last vs Pitt, 3/30/19) Earned Runs: 6, twice (last vs Pitt, 3/30/19) Strikeouts: 10, vs. UMBC, 3/2/2019 Walks: 5, at UNC, 3/16/2019

DATE	OPPON.	W/L	IP	н	R	ER	BB	К	NP
2/16	Rutgers*	W	5.0	3	1	1	2	4	81
2/23	@Florida*	ND	6.2	5	2	2	2	7	97
3/2	UMBC*	ND	6.0	3	1	0	2	10	99
3/9	Ga Tech*	ND	5.1	5	3	3	2	6	94
3/16	@UNC*	L	4.0	5	6	6	5	3	93
3/23	NC State*	L	6.0	6	5	4	1	9	91
3/30	@Pitt*	ND	3.2	7	6	6	3	1	97
4/6	Florida St.*	W	7.0	3	0	0	3	9	95
4/13	@UVA*	ND	4.2	2	0	0	1	4	67
5/13	@Wake*	ND	2.2	3	1	1	1	3	42
5/18	Duke*	٠W	5.0	1	0	0	0	6	60







The Van Belle Profile Favorite Pitch: Circle Change-Up B/T: R/R Favorite Sport (non-baseball): Basketball High School: Archbishop McCarthy Favorite Movie: The Benchwarmers Previous School: Broward College Favorite Actor: Zach Galifianakis	B.
High School: Archbishop McCarthy Favorite Movie: The Benchwarmers Previous School: Broward College Favorite Actor: Zach Galifianakis	
Previous School: Broward College Favorite Actor: Zach Galifianakis	
Career Record: 8-2 Favorite Band / Aritst: Kodak Black	
Career ERA: 3.29 Favorite Athlete (non-baseball): Kobe Bryant	
Favorite Baseball Player: Jacob DeGrom	
Major: Sport Admnistration / Minor: Criminology	

Redshirt Junior (2019): Made collegiate debut vs. Rutgers, earning his first Division I win after scattering five hits over six shutout innings while striking out five and walking just one (Feb. 17).

Prior to Miami: Spent three seasons at Broward College, missing first two due to injury...Named to 2018 FCSAA All-Academic Team...Helped Seahawks win Southern Conference Championship in 2018...Made 11 starts in 2018, going 5-1 with a 4.15 ERA and striking out 48 while walking 11 over 65 innings pitched.

High School: Played for four years at Archbishop McCarthy...Earned three varsity letters...2013 & 2015 FHSAA Class 6A state champions.

Personal: Parents are Mike and Jackie Van Belle...has two sisters, Kimberly and Lindsay...intends to major in sport administration.

VAN BELLE CAREER STATISTICS

YEAR	ERA	W-L	APP	IP	Н	R	ER	BB	SO	SV	B/AVG
2019	3.29	8-2	14	82.0	76	35	30	21	71	0	.243
CAREER	3 29	8-2	14	82.0	76	35	30	21	71	0	.243

VAN BELLE CAREER HIGHS

Innings: 8.1, vs Virginia Tech, 4/27/2019 **Hits**: 7, five times (last vs Duke, 5/16/2019) **Runs**: 7, at UNC, 3/17/2019 Earned Runs: 6, at UNC, 3/17/2019 Strikeouts: 9, vs. UMBC, 3/3/2019 Walks: 5, at Louisville, 4/20/2019

		Va	<u>n Be</u>	lle l	<u>n 20</u>	<u>)19</u>			
DATE	OPPON.	W/L	IP	н	R	ER	BB	к	NP
2/17	Rutgers*	W	6.0	5	0	0	1	5	79
2/24	@Florida*	L	6.0	7	3	2	2	2	92
3/3	UMBC*	W	5.0	2	1	0	1	9	78
3/10	Ga Tech*	W	6.2	6	2	2	2	4	108
3/17	@UNC*	L	3.0	7	7	6	0	5	56
2/24	NC State*	ND	6.0	7	2	2	1	7	91
3/31	@Pitt*	W	6.1	4	3	2	2	9	108
4/7	Florida St.*	ND	3.2	6	3	3	1	6	79
4/14	@UVA*	W	6.2	7	1	1	1	6	78
4/20	@Louisville*	ND	4.2	5	5	5	5	0	91
4/27	Virginia Tech*	W	8.1	4	0	0	2	8	104
5/3	Bethune-Cookman	* W	7.0	4	3	2	0	3	84
5/10	@Wake*	W	6.2	5	2	2	3	2	99
5/16	Duke	ND	6.0	7	3	3	1	5	96









21 SLADE	CECCONI	FR RH	P OVIEDO, FLA.	6-4, 212 LB.
M	<u>The Cecconi Profile</u> B/T: R/R High School: Trinity Prep Career Record: 5-3	Favorite Spo Favorite Mo Favorite Act	 ch: Located Fastball ch: Located Fastball ch: Forrest Gump ch: Johnny Depp 	
	Career ERA: 4.21	Favorite Ath	nd/Artist: J. Cole and Drake Iete (non-baseball): LeBron James seball Player: Max Scherzer clared	

True Freshman (2019): Made collegiate debut vs. Rutgers, allowing just two hits and striking out a pair over two innings of relief (Feb. 16).

High School: Selected in the 38th round of the 2018 Major League Baseball First-Year Player Draft by the Baltimore Orioles...2018 Under Amour All-American, 2018 Perfect Game All-American and 2018 Rawlings First Team All-American...Rated the No. 39 overall 2018 draft prospect by Perfect Game, No. 62 by MLB Pipeline...Fiveyear varsity letterman at Trinity Prep, where he was named Offensive Player of the Year in 2018 and team MVP in 2017.... Member of Team USA development program and 2018 40-man roster.

Personal: Parents are TJ and Kelly Cecconi...Has one brother, Cole...Intends to major in health sciences

CECCONI CAREER STATISTICS

YEAR	ERA	W-L	APP	IP	Н	R	ER	BB	SO	SV	B/AVG
2019	4.21	5-3	14	68.1	69	39	32	11	75	0	B/AVG .252
CAREER	4.21	5-3	14	68.1	69	39	32	11	75	0	.252

CECCONI CAREER HIGHS

Innings: 7.0, vs. Jackson State, 3/13/2019 Hits: 8, vs. Bethune-Cookman, 5/4/2019 **Runs**: 6, twice (last vs. Bethune-Cookman, 5/4/2019) Earned Runs: 6, at FAU, 3/27/2019 **Strikeouts**: 9, twice (last vs. Bethune-Cookman, 5/4/2019) Walks: 4, at FIU, 2/27/2019

		<u>C</u>	eccol	ni In	20	<u>19</u>			
DATE	OPPON.	W/L	IP	н	R	ER	BB	к	NP
2/16	Rutgers	ND	2.0	2	0	0	0	2	38
2/20	FAU*	W	5.0	4	3	2	0	5	74
2/27	@FIU*	ND	4.0	5	2	2	4	4	84
3/6	App State*	W	6.0	4	1	1	1	8	88
3/13	Jackson St.*	W	7.0	7	1	1	2	5	113
3/20	Columbia*	L	5.1	5	3	2	2	3	86
3/27	@FAU*	W	5.1	6	6	6	2	6	89
4/3	FAU*	L	5.0	7	5	5	0	4	98
4/10	@FGCU*	W	5.0	0	0	0	4	7	90
4/18	@Louisville*	L	4.0	7	5	5	0	4	84
4/26	Virginia Tech*	ND	5.0	4	2	2	1	9	101
5/4 E	Bethune-Cookmai	n*ND	5.2	8	6	1	0	9	90
5/11	@Wake*	ND	5.2	6	3	3	1	4	88
5/17	Duke	ND	3.1	4	2	2	1	5	64









2019 Miami Hurricanes Baseball Game Results for Miami (FL) (as of May 21, 2019) (All games)



Date	Opponent		Score	Inns	Overall	ACC	Pitcher of record	Attend	Time
Feb 15, 2019	RUTGERS	W	19-3	9	1-0-0	0-0-0	McKendry, E. (W 1-0)	2785	3:30
Feb 16, 2019	RUTGERS	w	7-1	9	2-0-0	0-0-0	McMahon, C. (W 1-0)	2902	3:21
Feb 17, 2019	RUTGERS	W	9-3	9	3-0-0	0-0-0	Van Belle, B (W 1-0)	2211	3:21
Feb 20, 2019	FAU	w	11-4	9	4-0-0	0-0-0	Cecconi, S. (W 1-0)	2141	3:16
Feb 22, 2019	at #3 Florida	w	5-2	9	5-0-0	0-0-0	McKendry, E. (W 2-0)	4775	3:04
Feb 23, 2019	at #3 Florida	L	3-9	9	5-1-0	0-0-0	Gates, J. (L 0-1)	6206	3:09
Feb 24, 2019	at #3 Florida	L	1-4	9	5-2-0	0-0-0	Van Belle, B (L 1-1)	4398	2:39
Feb 27, 2019	at FIU	w	10-8	9	6-2-0	0-0-0	Keysor, T. (W 1-0)	1923	4:02
Mar 01, 2019	UMBC	W	8-2	9	7-2-0	0-0-0	McKendry, E. (W 3-0)	2353	2:31
Mar 02, 2019	UMBC	W	3-2	9	8-2-0	0-0-0	Veliz, G. (W 1-0)	2434	3:01
Mar 03, 2019	UMBC	W	20-1	9	9-2-0	0-0-0	Van Belle, B (W 2-1)	2101	3:01
Mar 06, 2019	APPALACHIAN STATE	W	6-1	9	10-2-0	0-0-0	Cecconi, S. (W 2-0)	2023	3:12
* Mar 08, 2019	GEORGIA TECH	L	4-5	(10)	10-3-0	0-1-0	Federman, D. (L 0-1)	2729	3:06
* Mar 09, 2019	GEORGIA TECH	W	6-5	9	11-3-0	1-1-0	Keysor, T. (W 2-0)	2801	3:05
* Mar 10, 2019	GEORGIA TECH	W	9-6	9	12-3-0	2-1-0	Van Belle, B (W 3-1)	2320	3:05
Mar 12, 2019	JACKSON STATE	W	4-3	9	13-3-0	2-1-0	Maury Jr., A (W 1-0)	1950	2:33
Mar 13, 2019	JACKSON STATE	W	8-1	9	14-3-0	2-1-0	Cecconi, S. (W 3-0)	1986	2:51
* Mar 15, 2019	at #8 North Carolina	W	6-4	9	15-3-0	3-1-0	McKendry, E. (W 4-0)	1773	3:28
* Mar 16, 2019	at #8 North Carolina	L	3-9	9	15-4-0	3-2-0	McMahon, C. (L 1-1)	2480	3:00
* Mar 17, 2019	at #8 North Carolina	L	5-8	9	15-5-0	3-3-0	Van Belle, B (L 3-2)	2146	2:50
Mar 20, 2019	COLUMBIA	L	2-4	9	15-6-0	3-3-0	Cecconi, S. (L 2-1)	2130	2:54
* Mar 22, 2019	#5 NC STATE	L	3-6	9	15-7-0	3-4-0	McKendry, E. (L 4-1)	2729	3:03
* Mar 23, 2019	#5 NC STATE	L	6-7	9	15-8-0	3-5-0	McMahon, C. (L 1-2)	2868	2:51
* Mar 24, 2019	#5 NC STATE	L	4-6	9	15-9-0	3-6-0	Federman, D. (L 0-2)	2589	3:15
Mar 27, 2019	at FAU	W	16-6	9	16-9-0	3-6-0	Cecconi, S. (W 4-1)	1125	3:04
* Mar 29, 2019	at Pittsburgh	W	13-10	9	17-9-0	4-6-0	Federman, D. (W 1-2)	429	4:12
* Mar 30, 2019	at Pittsburgh	L	-	9	17-10-0	4-7-0	Cook, J. (L 0-1)	440	4:01
* Mar 31, 2019	at Pittsburgh	W	5-3	9	18-10-0	5-7-0	Van Belle, B (W 4-2)	201	3:26
Apr 03, 2019	FAU	L	4-6	9	18-11-0	5-7-0	Cecconi, S. (L 4-2)	2327	2:45
* Apr 05, 2019	FLORIDA STATE	W	11-0	9	19-11-0	6-7-0	McKendry, E. (W 5-1)	3227	2:52
* Apr 06, 2019	FLORIDA STATE	W	4-0	9	20-11-0	7-7-0	McMahon, C. (W 2-2)	4115	2:57
* Apr 07, 2019	FLORIDA STATE	L	5-6	9	20-12-0	7-8-0	Veliz, G. (L 1-1)	2781	3:31
Apr 09, 2019	FLORIDA GULF COAST	W	13-9	9	21-12-0	7-8-0	Keysor, T. (W 3-0)	1849	4:31
Apr 10, 2019	at Florida Gulf Coast	W	10-1	9	22-12-0	7-8-0	Cecconi, S. (W 5-2)	1488	3:31
* Apr 13, 2019	at Virginia-1	W	9-6	9	23-12-0	8-8-0	McKendry, E. (W 6-1)	2989	3:18
* Apr 13, 2019	at Virginia-2	W	2-1	9	24-12-0	9-8-0	Mixon, M. (W 1-0)	3666	3:07
* Apr 14, 2019	at Virginia	W	3-1	9	25-12-0	10-8-0	Van Belle, B (W 5-2)	4209	3:04
Apr 16, 2019	FLORIDA GULF COAST	W	13-4	9	26-12-0	10-8-0	Keysor, T. (W 4-0)	1961	3:50
* Apr 18, 2019	at #7 Louisville	L	5-7	9	26-13-0	10-9-0	Cecconi, S. (L 5-3)	1004	3:08
* Apr 19, 2019	at #7 Louisville		16-11	9	27-13-0	11-9-0	Gates, J. (W 1-1)	486	3:35
* Apr 20, 2019	at #7 Louisville	L		9 9	27-14-0	11-10-0	Federman, D. (L 1-3)	521	3:20
Apr 24, 2019			18-10		28-14-0	11-10-0		2239	3:44
* Apr 26, 2019	VIRGINIA TECH	W	4-3	9	29-14-0		Federman, D. (W 2-3)	2272	3:20
* Apr 27, 2019	VIRGINIA TECH	W	1-0	9	30-14-0		Van Belle, B (W 6-2)	3484	2:41
* Apr 28, 2019	VIRGINIA TECH	W	2-0	9	31-14-0	14-10-0	, , , ,	1988	2:57
May 03, 2019	BETHUNE-COOKMAN	W	9-3	9	32-14-0		Van Belle, B (W 7-2)	1993	2:33
May 04, 2019	BETHUNE-COOKMAN	W	12-7	9	33-14-0		Veliz, G. (W 2-1)	2266	3:45
May 05, 2019	BETHUNE-COOKMAN	W	13-5	9	34-14-0	14-10-0	Keysor, T. (W 6-0)	2244	2:58
May 08, 2019	UCF at Wake Forest	L	7-8 7-3	9	34-15-0	14-10-0		2235	3:19
* May 10, 2019 * May 11, 2019		W	7-3 8-4	9 9	35-15-0 36-15-0		Van Belle, B (W 8-2) Mixon, M. (W 3-1)	924 539	3:35
* May 11, 2019 * May 13, 2019	at Wake Forest at Wake Forest	W	8-4 7-9	9	36-15-0	16-10-0		644	3:01
	DUKE	L	4-3	9	36-16-0	17-11-0	Federman, D. (L 2-4) Federman, D. (W 3-4)	2395	3:43
* May 16, 2019 * May 17, 2019	DUKE	W	4-5 3-12	(10)	37-10-0	17-11-0	McKendry, E. (L 6-2)	2680	2:48 3:40
* May 17, 2019	DUKE	L W	5-12	9	38-17-0	17-12-0	McMahon, C. (W 3-2)	2133	3:11
May 10, 2019	DORL	vv	2-1	9	50-17-0	10-12-0	$(W 3^{-}2)$	2100	5.11

() extra inning game









2019 Miami Hurricanes Baseball Overall Statistics for Miami (FL) (as of May 18, 2019) (All games Sorted by Batting avg)



Record: 38-17 Home: 25-9 Away: 13-8 ACC: 18-12

Player		qp-qs	ab	r	h	26	3b	h r	rbi	th	slg%	bb	hn	~~	qdp	ob%	c.f	ch	sb-att	ро	а	•	fld%
16 Raymond Gil		52-50	190	34	62	14		11	39	109	.574	24	2	61	дир 3	.406	1	0	1-1	36	a 59		.864
44 Adrian Del Castillo		55-55	210	50	68	19	0	8		111	.529	27	8	21	3	.410	6	0	3-3	160	10		1.000
24 Michael Amditis	-	45-42	146	26	45	6	0	7	24	72	.493	22	1	18	4	.402	0	2	1-2	357	33		.985
2 Freddy Zamora		44-44	174	38	51	10	0	6	40	79	.454	26	4	27	4	.391	3		12-15	52	99		.878
27 Anthony Vilar		55-55	210	44	60	12	1	4	35	86	.410	44	3	52	4	.413	2			-	144		.965
28 Jordan Lala		54-54	187	61	53	7	1	4	16	74	.396	56	6	41	4	.458	2		27-32	118	2		.976
30 Alex Toral	.281		192	41	54	4	0 2	21		121	.630	36	2	62	2	.393	4	0	-	403	27		.991
51 Tony Jenkins	-	43-26	90	26	23	4	1	0	11	29	.322		6	15	2	.389		2		68	1		.972
	.200	.0 20			_0	-	-	Ū		_,			•						, 11	00	-	-	
10 JP Gates	.366	36-32	123	18	45	9	2	4	29	70	.569	7	1	28	0	.396	3	0	0-1	7	3	0	1.000
38 Luis Tuero	.333	14-11	36	6	12	3	0	0	2	15	.417	4	0	4	1	.400	0	0	1-2	6	1	1	.875
43 Gabe Rivera	.271	32-24	85	24	23	2	2	5	24	44	.518	8	4	26	2	.357	1	0	6-6	48	0	4	.923
9 Willy Escala	.262	36-15	65	16	17	5	1	0	8	24	.369	7	1	21	1	.342	0	1	8-8	23	47	6	.921
4 Dylan Cloonan	.244	16-11	45	5	11	2	0	1	4	16	.356	2	0	14	1	.271	1	0	1-2	20	1	0	1.000
35 Chad Crosbie	.203	35-14	64	10	13	0	0	1	7	16	.250	6	1	16	0	.278	1	1	4-6	24	0	0	1.000
31 Isaac Quinones	.188	18-1	16	3	3	0	0	1	4	6	.375	3	0	4	0	.316	0	0	0-0	35	2	0	1.000
41 Chet Moore	.167	18-5	24	2	4	0	0	0	3	4	.167	1	2	7	0	.250	1	0	0-0	9	1	0	1.000
40 Austin Pollak	.167	6-0	6	0	1	0	0	0	0	1	.167	0	0	3	0	.167	0	0	0-0	0	0	0	.000
13 Tyler Paige	.111	10-0	9	3	1	1	0	0	1	2	.222	1	0	5	0	.200	0	0	0-0	0	3	0	1.000
7 Chris McMahon	.000	1-1	0	0	0	0	0	0	0	0	.000	0	0	0	0	.000	0	0	0-0	1	11	0	1.000
Totals	.292	55	1872	407	546	98	8	73	367	879	.470	289	41	425	31	.393	27	8	74-91	1464	490	79	.961
Opponents	.250	55	1893	263	474	91	9	36	230	691	.365	197	46	516	22	.333	16	22	37-48	1415	445	52	.973

LOB - Team (415), Opp (447). DPs turned - Team (29), Opp (40).

(All games Sorted by Earned run avg)

Player	era	w-l	app gs	cg	sho	sv	ip	h	r	er	bb	so	2b	3b	hr	b/avg	wp	hp	bk s	fas	ha
53 Brian Van Belle	3.29	8-2	14 14	0	0/1	0	82.0	76	35	30	22	71	15	1	8	.243	3	8	0	1	0
7 Chris McMahon	3.70	3-2	11 11	0	0/1	0	56.0	43	25	23	22	62	10	1	2	.218	0	4	0	1	4
21 Slade Cecconi	4.21	5-3	14 12	0	0/0	0	68.1	69	39	32	18	75	18	1	6	.252	2	6	1	3	1
14 Evan McKendry	4.58	6-2	11 11	0	0/1	0	59.0	64	36	30	18	67	15	1	5	.266	3	5	0	1	1
32 Alex Ruiz	1.59	0-0	60	0	0/0	0	5.2	6	1	1	3	6	2	0	0	.261	0	0	1	0	0
0 Greg Veliz	2.35	2-1	28 0	0	0/2	9	38.1	29	12	10	21	62	5	0	3	.204	3	4	0	0	1
19 Mark Mixon	2.52	3-1	25 0	0	0/1	0	25.0	25	15	7	11	25	5	1	0	.253	2	5	1	1	2
99 Daniel Federman	3.35	3-4	31 0	0	0/2	7	43.0	40	21	16	17	53	5	0	3	.247	2	2	0	4	4
47 Tyler Keysor	3.55	6-0	21 5	0	0/1	0	45.2	50	25	18	15	38	6	0	3	.267	2	4	0	3	2
36 Jeremy Cook	4.22	0-1	13 0	0	0/0	0	10.2	9	6	5	8	3	1	0	2	.225	2	1	0	0	0
10 JP Gates	5.82	1-1	20 1	0	0/1	0	17.0	19	13	11	18	18	2	3	2	.292	6	1	0	0	2
22 Albert Maury, Jr.	5.87	1-0	20 1	0	0/0	0	23.0	22	19	15	15	21	6	1	2	.253	6	5	0	2	3
55 Bailey Mantilla	8.79	0-0	14 0	0	0/1	0	14.1	22	16	14	9	15	1	0	0	.349	3	1	0	0	2
Totals	3.87	38-17	55 55	0	4/4	16	488.0	474	263	210	197	516	91	9	36	.250	34	46	3	16	22
Opponents	6.96	17-38	55 55	0	0/0	13	471.2	546	407	365	289	425	98	8	73	.292	79	41	6	27	8

PB - Team (10), Amditis, M. 5, Del Castillo 5, Opp (7). Pickoffs - Team (6), Van Belle, B 3, Cecconi, S. 2, Veliz, G. 1, Opp (9).







®

2019 Miami Hurricanes Baseball Conference statistics for Miami (FL) (as of May 18, 2019) (ACC games only Sorted by Batting avg)



Record: 18-12 Home: 9-6 Away: 9-6 ACC: 18-12

Player	avg	gp-gs	ab	r	h	2b	3b	hr	rbi	tb	slg%	bb	hp	so	gdp	ob%	sf	sh	sb-att	ро	а	е	fld%
16 Raymond Gil	.321	29-28	106	18	34	11	0	4	17	57	.538	13	0	38	1	.395	0	0	0-0	15	33	7	.873
10 JP Gates	.320	24-21	75	9	24	6	0	2	13	36	.480	7	1	23	0	.376	2	0	0-0	1	2	0	1.000
2 Freddy Zamora	.303	24-24	99	19	30	3	0	4	22	45	.455	12	2	15	3	.383	2	0	8-10	29	52	13	.862
24 Michael Amditis	.295	29-29	105	17	31	5	0	5	16	51	.486	12	1	13	4	.373	0	1	0-0	255	22	6	.979
51 Tony Jenkins	.269	23-8	26	9	7	1	1	0	2	10	.385	7	2	6	0	.457	0	0	1-2	28	0	0	1.000
44 Adrian Del Castillo	.254	30-30	114	23	29	6	0	6	28	53	.465	14	3	19	2	.343	3	0	1-1	46	3	0	1.000
28 Jordan Lala	.252	30-30	111	24	28	3	1	1	4	36	.324	28	4	23	1	.420	0	0	12-17	80	1	2	.976
27 Anthony Vilar	.248	30-30	113	15	28	5	0	2	15	39	.345	25	1	27	4	.388	0	1	0-0	37	83	2	.984
30 Alex Toral	.248	30-30	105	19	26	2	0 1	1	28	61	.581	16	1	37	0	.347	2	0	1-1	226	13	2	.992
40 Austin Pollak	1.000	1-0	1	0	1	0	0	0	0	1	1.000	0	0	0	0	1.000	0	0	0-0	0	0	0	.000
43 Gabe Rivera	.227	18-13	44	9	10	2	1	1	7	17	.386	5	1	14	2	.320	0	0	1-1	23	0	0	1.000
4 Dylan Cloonan	.214	9-8	28	3	6	1	0	1	4	10	.357	2	0	9	0	.258	1	0	0-0	14	1	0	1.000
38 Luis Tuero	.200	2-1	5	1	1	1	0	0	0	2	.400	0	0	1	0	.200	0	0	0-0	0	0	0	.000
9 Willy Escala	.185	18-7	27	4	5	2	0	0	2	7	.259	2	0	8	1	.241	0	1	2-2	12	21	1	.971
35 Chad Crosbie	.167	17-8	30	4	5	0	0	1	4	8	.267	3	0	8	0	.235	1	1	1-2	10	0	0	1.000
31 Isaac Quinones	.167	7-0	6	0	1	0	0	0	1	1	.167	0	0	0	0	.167	0	0	0-0	4	0	0	1.000
41 Chet Moore	.111	7-2	9	1	1	0	0	0	0	1	.111	0	0	3	0	.111	0	0	0-0	1	0	0	1.000
13 Tyler Paige	.000	3-0	1	1	0	0	0	0	0	0	.000	0	0	1	0	.000	0	0	0-0	0	0	0	.000
7 Chris McMahon	.000	1-1	0	0	0	0	0	0	0	0	.000	0	0	0	0	.000	0	0	0-0	0	8	0	1.000
Totals	.266	30	1005	176	267	48	3	38	163	435	.433	146	16	245	18	.364	11	4	27-36	795	266	37	.966
Opponents	.263	30	1039	156	273	55	4	23	137	405	.390	122	27	279	14	.353	7	14	22-28	788	250	19	.982

LOB - Team (218), Opp (258). DPs turned - Team (19), Opp (23).

(ACC games only Sorted by Earned run avg)

Player	era	w-l	app gs	cg	sho	sv	ip	h	r	er	bb	so	2b	3b	hr	b/avg	wp	hp	bk s	sfa s	sha
99 Daniel Federman	3.60	3-4	20 0	0	0/2	3	30.0	27	16	12	10	36	5	0	3	.237	2	2	0	3	2
53 Brian Van Belle	4.03	5-1	10 10	0	0/1	0	58.0	58	28	26	18	52	14	1	7	.253	2	7	0	0	0
7 Chris McMahon	4.70	2-2	88	0	0/1	0	38.1	32	21	20	16	41	7	0	2	.230	0	2	0	0	3
14 Evan McKendry	5.85	3-2	88	0	0/1	0	40.0	53	29	26	14	42	11	0	5	.312	3	5	0	1	1
32 Alex Ruiz	0.00	0-0	20	0	0/0	0	1.2	1	0	0	1	2	0	0	0	.167	0	0	0	0	0
36 Jeremy Cook	1.42	0-1	8 0	0	0/0	0	6.1	3	1	1	7	2	0	0	0	.136	2	1	0	0	0
19 Mark Mixon	1.80	2-0	12 0	0	0/1	0	10.0	14	6	2	3	10	2	1	0	.341	1	0	1	0	2
0 Greg Veliz	2.57	0-1	18 0	0	0/2	8	21.0	14	8	6	14	34	3	0	1	.187	3	3	0	0	1
10 JP Gates	3.12	1-0	90	0	0/1	0	8.2	4	4	3	13	7	0	0	1	.160	0	0	0	0	2
47 Tyler Keysor	3.38	2-0	91	0	0/1	0	18.2	23	11	7	7	17	2	0	1	.280	2	3	0	0	0
21 Slade Cecconi	6.00	0-1	4 3	0	0/0	0	18.0	21	12	12	3	22	6	1	1	.280	1	2	1	2	0
55 Bailey Mantilla	11.37	0-0	8 0	0	0/1	0	6.1	10	8	8	6	7	1	0	0	.385	1	0	0	0	2
22 Albert Maury, Jr.	12.38	0-0	10 0	0	0/0	0	8.0	13	12	11	10	7	4	1	2	.371	3	2	0	1	1
Totals	4.55	18-12	30 30	0	4/4	11	265.0	273	156	134	122	279	55	4	23	.263	20	27	2	7	14
Opponents	5.62	12-18	30 30	0	0/0	8	262.2	267	176	164	146	245	48	3	38	.266	33	16	2	11	4

PB - Team (4), Amditis, M. 4, Opp (6). Pickoffs - Team (2), Van Belle, B 1, Veliz, G. 1, Opp (5).







2019 Miami Hurricanes Baseball Team Game-by-Game for Miami (FL) (as of May 21, 2019) Batting (All games)

Date	Opponent	ab	r	h	rbi	2b	3b	hr	tb	bb	ibb	sb	cs	hbp	sac	sf	gdp	k	ро	а	е	lob	avg
Feb 15	RUTGERS	44	19	20	18	6	1	2	34	5	0	3	0	1	0	0	1	8	27	9	1	7	.455
Feb 16	RUTGERS	33	7	9	6	2	0	1	14	7	0	2	0	0	0	0	0	10	27	12	2	9	.377
Feb 17	RUTGERS	35	9	10	5	4	Ō	0	14	6	Õ	1	Ō	3	Õ	Ō	Ő	11	27	7	1	11	.348
Feb 20	FAU	33	11	12	10	2	Õ	2	20	5	Õ	2	1	2	Ő	2	1	7	27	6	1	7	.352
Feb 22	at Florida	39	5	13	5	1	ŏ	2	20	3	Õ	ō	Ö	ō	1	Ō	Ó	7	27	12	1	11	.348
Feb 23	at Florida	30	3	6	3	1	ŏ	1	10	4	1	2	Ő	3	1	ŏ	2	6	24	4	Ó	8	.327
Feb 24	at Florida	33	1	8	1	Ö	0	1	11	2	Ö	0	1	Ő	Ö	0	1	10	24	8	1	7	.316
Feb 27	at FIU	33	10	11	9	1	0	2	18	7	0	2	1	1	0	2	0	9	27	4	2	6	.318
Mar 01	UMBC	32	8	10	7	3	0	0	13	6	0	2	0	0	0	0	0	3	27	10	4	6	.317
Mar 02	UMBC	34	3	10	1	3	0	0	13	6	1	2	0	1	0	0	0	7	27	6	4	14	.317
			-	10		5 5	1	5				3 1	0	1	-	-	0		27		2	8	
Mar 03		45	20		19			5 1	41	6	0		•		0	0	•	7		8			.327
Mar 06	APPALACHIAN STATE	31	6	11	4	0	0		14	6	0	1	0	0	0	1	1	7	27	11	1	8	.329
*Mar 08	GEORGIA TECH	38	4	10	4	4	0	1	17	1	1	0	1	3	0	0	0	9	30	13	2	8	.324
*Mar 09	GEORGIA TECH	37	6	10	6	1	0	3	20	2	0	2	0	0	0	0	0	8	27	9	0	7	.320
*Mar 10	GEORGIA TECH	36	9	10	7	2	1	2	20	4	1	1	0	1	0	0	0	12	27	10	0	8	.317
Mar 12	JACKSON STATE	26	4	5	4	1	0	0	6	6	0	3	1	1	0	2	0	6	27	11	1	7	.311
Mar 13	JACKSON STATE	30	8	7	8	1	0	1	11	10	1	4	0	2	0	0	2	7	27	12	2	10	.307
*Mar 15	at North Carolina	33	6	10	5	1	0	0	11	6	0	0	0	0	0	2	1	9	27	13	1	8	.307
*Mar 16	at North Carolina	29	3	5	3	1	0	1	9	1	0	0	0	0	0	0	2	7	24	13	1	0	.301
*Mar 17	at North Carolina	33	5	7	5	1	0	2	14	4	0	0	0	0	0	0	2	3	24	7	2	5	.297
Mar 20	COLUMBIA	32	2	6	1	1	0	0	7	3	0	2	0	1	0	0	1	4	27	11	2	7	.292
*Mar 22	NC STATE	31	3	7	3	1	0	1	11	6	0	0	0	2	0	0	0	7	27	10	1	9	.289
*Mar 23	NC STATE	36	6	11	5	1	0	2	18	1	0	4	0	2	0	0	1	10	27	6	2	6	.290
*Mar 24	NC STATE	33	4	9	4	3	0	0	12	4	0	0	1	0	0	2	1	9	27	6	3	8	.289
Mar 27	at FAU	41	16	16	13	2	0	4	30	5	0	1	0	1	0	1	0	7	27	8	0	5	.294
*Mar 29	at Pittsburgh	38	13	14	13	1	0	1	18	13	1	1	0	0	0	1	1	8	27	6	2	12	.297
*Mar 30	at Pittsburgh	42	10	15	10	2	0	2	23	5	0	0	0	0	0	1	1	7	24	11	2	11	.300
*Mar 31	at Pittsburgh	36	5	10	3	3	0	0	13	1	0	1	1	2	0	0	1	6	27	5	1	7	.299
Apr 03	FAU	33	4	11	4	1	0	1	15	4	0	0	1	0	1	1	1	1	27	10	0	8	.300
*Apr 05	FLORIDA STATE	32	11	8	10	1	0	1	12	7	1	0	1	1	0	0	0	9	27	15	0	5	.299
*Apr 06	FLORIDA STATE	30	4	6	4	2	0	1	11	5	0	2	0	0	0	0	Ó	12	27	7	0	7	.296
*Apr 07	FLORIDA STATE	34	5	10	5	3	0	2	19	6	1	0	0	0	0	0	0	10	27	4	3	8	.296
Apr 09	FLORIDA GULF COAST	35	13	13	11	5	0	0	18	11	0	2	0	2	0	2	Ó	11	27	5	2	13	.298
Apr 10	at Florida Gulf Coast	37	10	14	9	Õ	Ō	3	23	6	Õ	2	2	Ō	Õ	0	Ő	8	27	6	1	6	.301
*Apr 13	at Virginia	39		13	9	2	Õ	2	21	5	1	1	0	Õ	Õ	Õ	Õ	8	27	7	2	8	.302
*Apr 13	at Virginia	34	2	6	2	2	Õ	1	11	3	1	3	Õ	ŏ	Õ	Õ	ŏ	8	27	8	Ō	8	.298
*Apr 14	at Virginia	32	3	ő	3	1	ŏ	ż	13	6	1	2	õ	1	1	ŏ	ŏ	3	27	10	1	10	.296
Apr 16	FLORIDA GULF COAST	36	13	10	10	4	Õ	0	14	7	Ó	3	Õ	1	Ó	Õ	ŏ	ğ	27	9	3	7	.295
*Apr 18	at Louisville	35	5	9	4	4	ŏ	1	16	Ó	Õ	Õ	õ	Ó	ŏ	ŏ	ŏ	12	24	10	2	3	.294
*Apr 19	at Louisville	34	16	8	14	3	Õ	1	14	16	1	Õ	Õ	2	Õ	Õ	2	4	27	12	2	9	.293
*Apr 20	at Louisville	31	6	6	6	1	ŏ	1	10	4	ò	1	ž	1	ŏ	ŏ	ō	10	24	11	ō	3	.290
Apr 24	FIU	35	18	13	18	1	2	2	24	7	ŏ	2	Ō	3	Ő	2	1	6	27	11	3	5	.292
*Apr 26	VIRGINIA TECH	28	4	6	4	1	Ō	Õ	7	4	1	0	ŏ	Ő	Ő	1	1	11	27	3	1	5	.291
*Apr 27	VIRGINIA TECH	23	1	5	1	0	0	0	5	10	2	1	0	Ő	0	1	3	5	27	10	0	9	.290
*Apr 28	VIRGINIA TECH	28	2	5	2	1	0	1	9	3	0	1	1	Ő	1	0	0	9	27	7	0	6	.288
May 03	BETHUNE-COOKMAN	33	9	8	8	1	0	2	15	2	0	1	0	2	1	0	0	5	27	17	1	5	.287
May 03	BETHUNE-COOKMAN	39	12	15	10	2	0	2	17	6	1	3	1	2	0	0	0	10	27	6	4	9	.289
	BETHUNE-COOKMAN	39	13	12	13	3	1	1	20	9	0	5	0	0	0	3	1	6	27	10	4	9 7	.209
May 05				12				4		9 4		-	0	0	0		1				-		
May 08	UCF	36	7		7	0	0		22		0	0	0	0	1	0		8	27	11	2	6	.291
*May 10	at Wake Forest	38	7	15	7	4	0	0 5	19	5	1		0	•			0	9	27	12	0	11	.293
*May 11	at Wake Forest	34	8	10	8	0	0 2	5 1	25	6	0	2	0	0	0	0	1	9	27	7	0	5 6	.293
*May 13	at Wake Forest	35	7	9	5	1	_	•	17	4	0		•	0	0	•	0	7	24	10	1	-	.292
*May 16	DUKE	33	4	11	4	0	0	3	20	4	0	1	0	0		0	0	9	27	7	0	10	.293
*May 17	DUKE	32	3	7	3	0	0		10	6	0	0	0	0	0	1	1	5	27	6	3	9	.292
*May 18	DUKE	31	5	9		00	0	0	10	- 4	17	2	17	11	0	0	0	10	27	11	5	7	.292
Totals		1872	407	546	367	98	8	73	879	289	17	74	17	41	8	27	31	425	1464	490	79	415	.292



2019 Miami Hurricanes Baseball Team Game-by-Game for Miami (FL) (as of May 21, 2019) Pitching (All games)

Date	Opponent	ір	h	r	er	bb	so	2b	3b	hr	wp	bk	hbp	dp	ibb	score	w-l	sv	era
Feb 15	RUTGERS	9.0	5	3	2	4	11	2	0	0	0	0	0	0	0	19-3	1-0	1	2.00
Feb 16	RUTGERS	9.0	6	1	1	2	10	0	1	0	0	0	1	1	0	7-1	2-0	1	1.50
Feb 17	RUTGERS	9.0	11	3	2	2	8	0	0	0	0	0	0	1	0	9-3	3-0	1	1.67
Feb 20	FAU	9.0	8	4	3	2	8	4	0	0	0	0	1	0	0	11-4	4-0	1	2.00
Feb 22	at Florida	9.0	5	2	2	2	11	2	1	0	0	0	0	0	0	5-2	5-0	2	2.00
Feb 23	at Florida	8.0	11	9	9	6	9	3	2	0	3	0	1	0	0	3-9	5-1	2	3.23
Feb 24	at Florida	8.0	10	4	3	3	4	1	0	1	1	0	0	1	0	1-4	5-2	2	3.25
Feb 27	at FIU	9.0	13	8	8	6	9	1	0	3	1	0	1	0	0	10-8	6-2	2	3.86
Mar 01	UMBC	9.0	3	2	0	2	12	0	0	0	0	0	0	0	0	8-2	7-2	2	3.42
Mar 02	UMBC	9.0	6	2	1	3	16	1	0	1	0	0	0	0	0	3-2	8-2	3	3.17
Mar 03	UMBC	9.0	5	1	0	1	11	0	0	0	0	0	0	0	0	20-1	9-2	3	2.88
Mar 06	APPALACHIAN STATE	9.0	6	1	1	4	10	1	0	0	0	0	0	1	0	6-1	10-2	4	2.72
*Mar 08	GEORGIA TECH	10.0	10	5	5	4	10	1	0	3	1	0	1	2	1	4-5	10-3	4	2.87
*Mar 09	GEORGIA TECH	9.0	11	5	5	5	9	5	0	0	1	0	0	1	1	6-5	11-3	4	3.02
*Mar 10	GEORGIA TECH	9.0	12	6	6	5	6	1	0	1	1	0	1	3	0	9-6	12-3	4	3.22
Mar 12	JACKSON STATE	9.0	4	3	2	2	9	1	0	1	0	0	0	1	0	4-3	13-3	5	3.15
Mar 13	JACKSON STATE	9.0	9	1	1	2	8	2	0	0	0	0	1	0	0	8-1	14-3	5	3.02
*Mar 15	at North Carolina	9.0	7	4	3	6	7	0	0	1	1	0	1	1	0	6-4	15-3	6	3.02
*Mar 16	at North Carolina	8.0	10	9	8	9	5	0	0	1	0	0	1	3	0	3-9	15-4	6	3.30
*Mar 17	at North Carolina	8.0	10	8	6	3	9	2	0	3	1	0	1	0	2	5-8	15-5	6	3.46
Mar 20	COLUMBIA	9.0	9	4	3	2	8	2	0	0	1	0	1	0	0	2-4	15-6	6	3.44
*Mar 22	NC STATE	9.0	13	6	6	3	12	4	0	1	0	0	0	0	0	3-6	15-7	6	3.55
*Mar 23	NC STATE	9.0	11	7	6	2	14	1	0	2	0	0	Ó	Ó	Ó	6-7	15-8	6	3.66
*Mar 24	NC STATE	9.0	10	6	3	3	10	3	Ó	0	0	0	0	Ó	0	4-6	15-9	6	3.63
Mar 27	at FAU	9.0	8	6	6	3	9	3	0	2	Ó	Ó	1	1	0	16-6	16-9	6	3.73
*Mar 29	at Pittsburgh	9.0	15	10	8	8	14	3	Ó	2	2	0	1	1	Ó	13-10	17-9	7	3.90
*Mar 30	at Pittsburgh	8.0	12	11	11	10	5	3	0	1	1	1	1	0	0	10-11	17-10	7	4.18
*Mar 31	at Pittsburgh	9.0	7	3	2	4	13	Õ	Ō	Ó	1	Ó	3	2	Õ	5-3	18-10	8	4.10
Apr 03	FAU	9.0	11	6	6	1	8	1	Ō	Ō	Ó	Ō	Ō	0	1	4-6	18-11	8	4.17
*Apr 05	FLORIDA STATE	9.0	4	Õ	Õ	3	11	Ó	Õ	Õ	Õ	Õ	1	1	Ó	11-0	19-11	8	4.03
*Apr 06	FLORIDA STATE	9.0	4	Õ	Õ	3	12	Õ	Õ	Õ	Õ	Õ	Ó	0	Õ	4-0	20-11	8	3.89
*Apr 07	FLORIDA STATE	9.0	10	6	3	2	18	3	Õ	2	Õ	Ő	Õ	Õ	1	5-6	20-12	8	3.87
Apr 09	FLORIDA GULF COAST	9.0	13	9	6	5	14	ŏ	1	2	2	Õ	3	Õ	Ó	13-9	21-12	8	3.93
Apr 10	at Florida Gulf Coast	9.0	3	1	1	5	13	2	Ó	0	0	Õ	1	1	Õ	10-1	22-12	8	3.84
*Apr 13	at Virginia	9.0	11	6	4	Ĭ.	5	3	Õ	Õ	1	Õ	Ó	Ó	Õ	9-6	23-12	9	3.85
*Apr 13	at Virginia	9.0	3	1	1	3	9	1	Ő	Ő	Ö	Õ	Õ	1	Õ	2-1	24-12	10	3.77
*Apr 14	at Virginia	9.0	9	1	1	1	7	2	1	Õ	Õ	Õ	1	Ö	Õ	3-1	25-12	11	3.69
Apr 16	FLORIDA GULF COAST	9.0	11	4	3	3	7	2	Ó	Ő	Õ	1	1	1	Õ	13-4	26-12	11	3.67
*Apr 18	at Louisville	8.0	11	7	7	4	7	3	Õ	1	Õ	1	2	1	Õ	5-7	26-13	11	3.77
*Apr 19	at Louisville	9.0	17	11	8	5	7	4	1	2	1	Ó	1	Ó	Õ	16-11	27-13	11	3.88
*Apr 20	at Louisville	8.0	10	9	9	6	4	3	0 0	0	2	Õ	2	Õ	1	6-9	27-14	11	4.02
Apr 24	FIU	9.0	13	10	7	4	8	Õ	Õ	1	1	Õ	2	Õ	Ó	18-10	28-14	11	4.09
*Apr 26	VIRGINIA TECH	9.0	6	3	3	3	15	1	Õ	Ö	1	Õ	1	Õ	Õ	4-3	29-14	12	4.06
*Apr 27	VIRGINIA TECH	9.0	4	Õ	Õ	2	9	1	Õ	Õ	Ó	Õ	2	Õ	Õ	1-0	30-14	13	3.97
*Apr 28	VIRGINIA TECH	9.0	5	Õ	Õ	2	12	0 0	Õ	Õ	1	Õ	1	Õ	Õ	2-0	31-14	14	3.88
May 03	BETHUNE-COOKMAN	9.0	5	3	2	1	6	2	Ŏ	Ŏ	Ö	Õ	1	Ž	Õ	9-3	32-14	14	3.84
May 04	BETHUNE-COOKMAN	9.0	10	7	2	5	13	1	Õ	1	Õ	Õ	1	0	Õ	12-7	33-14	14	3.80
May 05	BETHUNE-COOKMAN	9.0	7	5	3	3	8	1	Ő	Ó	3	Õ	1	Õ	Õ	13-5	34-14	14	3.78
May 08	UCF	9.0	9	8	.2	2	7	4	ŏ	1	2	ŏ	2	ŏ	1	7-8	34-15	14	3.74
*May 10	at Wake Forest	9.0	Ř	3	3	5	6	2	1	0	Ō	Ő	Ō	1	Ó	7-3	35-15	15	3.73
*May 11	at Wake Forest	9.0	8 7	4	4	5	5	3	1	ŏ	1	ŏ	1	ò	ŏ	8-4	36-15	15	3.74
*May 13	at Wake Forest	8.0	12	9	8	6	6	2	Ó	2	2	ŏ	2	Ő	1	7-9	36-16	15	3.83
*May 16	DUKE	9.0	8	3	3	1	11	1	ŏ	1	1	ŏ	1	ŏ	ò	4-3	37-16	16	3.81
*May 17	DUKE	9.0	12	12	11	8	12	3	Ő	Ó	1	Ő	1	1	Ő	3-12	37-17	16	3.95
*May 18	DUKE	9.0	4	1	Ö	ŏ	9	ŏ	ŏ	ŏ	ò	ŏ	1	1	ŏ	5-1	38-17	16	3.87
Totals		488.0	474	263	210	197	516	91	ğ	36	34	<u> </u>	46	29		407-263	38-17	16	3.87
					v		0.0	• •	v		υ.	v			v				0.01





2019 Miami Hurricanes Baseball Games Summary for Miami (FL) (as of May 21, 2019) (All games)



Score by innings Miami (FL) Opponents	45 3	2 36 .3	3 38 20	4 56 32	5 47 41	6 57 38	7 47 32	8 62 42	9 19 21	EX 0 1		otal 407 263
Confi Non-Confi Home Away Neutr Day Night vs Left	Overall erence games games ral site games games starter	1	38-12 20-5 25-9 13-8 0-0 13-7 25-10 11-5	25939				After	t r 7 le t t r 8 le t	eadin railin tie eadin railin tie eadin railin tie		32-2 2-13 4-2 33-1 2-13 3-3 37-1 1-15 0-1
vs Right s 1-Run 2-Run 5+Run Extra i Sh	games games games	2	27-12 7-5 5-5 17-3 0-2 4-(Ор		Hit 0 1 2+ ent 0	hon home	ne ru e run	n IS	13-2 10-10 15-5 26-6
Scoring 0- 3- 6- 10	2 runs 5 runs 9 runs		3-2 9-1(12-4 14-2	2) 1		- F		1 Mac	hom 2 [.] de 0 1	ne ru + HR error . erro	n Ss Sor	7-6 5-5 11-3 13-4
Opponent 0- 3- 6- 10-	5 runs 9 runs		15-0 14-3 6-12 3-2	3 2				o. mac	de 0 1	erro	rs or	14-10 11-9 15-6 12-2
Scored in 1st Opp. scored Score Opp. score	in 1st es first		16-5 9-5 25-8 13-9	5 3			C Out-)ut-hit •hit by Hi	' opp	oner oner e tie	nt	25-2 9-11 4-4
	2	3 -4	4 4-	-	5 3-3	6 3-	5 •2	7 2-2		3 -0	9 4-0	10+ 14-1
		3	4 4-	2	5 2-1	6 3-	5 •4	7 1-2		3 -2	9 1-4	
Record when leading a Inn. 1 2 W-L 13-4 15-6 22	3	4)-6	5 33-		6 32-2		, -1	8 37-1				
Record when trailing a Inn. 1 2 W-L 4-4 4-3 2	3	4 -6	5 2-1	; 11	6 2-13		, 13	8 1-15				
Record when tied afte Inn. 1 2		4	5	i	6	7	7	8				









2019 Miami Hurricanes Baseball Miscellaneous Stats for Miami (FL) (as of May 21, 2019) (All games)



Multiple Hit Games	2	3	4	5+	Total
27 Anthony Vilar	16	1	2	-	19
44 Adrian Del Castillo	15	3	1	-	19
16 Raymond Gil	9	5	1	1	16
24 Michael Amditis	11	2	1	-	14
2 Freddy Zamora	7	6	1	-	14
10 JP Gates	10	3	-	-	13
28 Jordan Lala	11	1	-	-	12
30 Alex Toral	6	6	-	-	12
51 Tony Jenkins	5	1	-	-	6
43 Gabe Rivera	5	-	-	-	5
9 Willy Escala	4	-	-	-	4
38 Luis Tuero	3	-	-	-	3
35 Chad Crosbie	2	-	-	-	2
4 Dylan Cloonan	2	-	-	-	2
TEAM	106	28	6	1	141

Hitting Streaks	Longest	Current
44 Adrian Del Castillo	15	-
10 JP Gates	14	4
2 Freddy Zamora	10	1
28 Jordan Lala	8	1
30 Alex Toral	8	-
27 Anthony Vilar	7	2
16 Raymond Gil	7	2
9 Willy Escala	6	1
51 Tony Jenkins	6	1
24 Michael Amditis	6	1
4 Dylan Cloonan	5	-
38 Luis Tuero	5	-
43 Gabe Rivera	5	-
35 Chad Crosbie	3	-
31 Isaac Quinones	2	-
40 Austin Pollak	1	1
13 Tyler Paige	1	-
41 Chet Moore	1	-

Multiple RBI Games	2	3	4	5+	Total
30 Alex Toral	9	4	4	-	17
44 Adrian Del Castillo	7	3	5	-	15
27 Anthony Vilar	6	4	-	-	10
2 Freddy Zamora	5	1	2	1	9
16 Raymond Gil	3	4	-	1	8
10 JP Gates	3	3	1	-	7
24 Michael Amditis	5	1	-	-	6
43 Gabe Rivera	2	1	2	-	5
28 Jordan Lala	2	-	-	-	2
9 Willy Escala	1	1	-	-	2
41 Chet Moore	1	-	-	-	1
35 Chad Crosbie	-	1	-	-	1
31 Isaac Quinones	1	-	-	-	1
51 Tony Jenkins	1	-	-	-	1
TEAM	46	23	14	2	85

Reached Base Streaks	Longest	Current
28 Jordan Lala	Longest 25	10
44 Adrian Del Castillo	23	1
27 Anthony Vilar	23	6
	17	1
2 Freddy Zamora		
10 JP Gates	17	10
16 Raymond Gil	15	2
30 Alex Toral	13	-
43 Gabe Rivera	13	-
51 Tony Jenkins	10	1
24 Michael Amditis	9	1
9 Willy Escala	6	2
4 Dylan Cloonan	5	-
38 Luis Tuero	5	-
35 Chad Crosbie	4	-
41 Chet Moore	3	-
31 Isaac Quinones	3	-
13 Tyler Paige	1	-
40 Austin Pollak	1	1







2019 Miami Hurricanes Baseball Miscellaneous Stats for Miami (FL) (as of May 21, 2019) (All games)



Starting Lineup By Position (Team W-L record when starter)

PITCHER: 53 Brian Van Belle 21 Slade Cecconi 7 Chris McMahon 14 Evan McKendry 47 Tyler Keysor 10 JP Gates	14 12 11 11 5 1	(9-5) (9-3) (6-5) (8-3) (5-0) (1-0)
22 Albert Maury, Jr. CATCHER:	1	(0-1)
24 Michael Amditis 44 Adrian Del Castillo 31 Isaac Quinones FIRST BASE:	42 12 1	(27-15) (10-2) (1-0)
30 Alex Toral SECOND BASE:	55	(38-17)
27 Anthony Vilar 9 Willy Escala	44 11	(29-15) (9-2)
THIRD BASE: 16 Raymond Gil 9 Willy Escala 44 Adrian Del Castillo SHORTSTOP:	50 3 2	(35-15) (2-1) (1-1)
2 Freddy Zamora 27 Anthony Vilar LEFT FIELD:	44 11	
28 Jordan Lala 43 Gabe Rivera 4 Dylan Cloonan 35 Chad Crosbie	25 15 9 6	(19-6) (11-4) (3-6) (5-1)
CENTER FIELD: 28 Jordan Lala 51 Tony Jenkins RIGHT FIELD:	29 26	(19-10) (19-7)
44 Adrian Del Castillo 43 Gabe Rivera 35 Chad Crosbie 38 Luis Tuero 41 Chet Moore 4 Dylan Cloonan 9 Willy Escala DESIGNATED HITTER: 10 JP Gates 44 Adrian Del Castillo 38 Luis Tuero 7 Chris McMahon 4 Dylan Cloonan	25 9 8 5 1 1 32 16 5 1 1	(4-1) (0-1) (0-1) (22-10) (10-6)

(Team W-L record whe	eup en s	tarter)
LEADOFF:		
28 Jordan Lala 51 Tony Jenkins	46 9	(32-14) (6-3)
2ND SPÓT: 27 Anthony Vilar	52	(37-15)
2 Freddy Zamora	2	(0-2)
28 Jordan Lala 3RD SPOT:	1	(1-0)
2 Freddy Zamora 44 Adrian Del Castillo	42 13	
CLEANUP:		. ,
44 Adrian Del Castillo 16 Raymond Gil	42 11	`(8-3)´
10 JP Gates 24 Michael Amditis	1 1	(1-0) (0-1)
5TH SPOT:		
30 Alex Toral 16 Raymond Gil	25 21	
10 JP Gates 24 Michael Amditis	8 1	(6-2) (1-0)
6TH SPOT:		. ,
16 Raymond Gil 10 JP Gates	18 15	
24 Michael Amditis 30 Alex Toral	10 8	
43 Gabe Rivera	1	(1-0)
4 Dylan Cloonan 27 Anthony Vilar	1 1	(0-1) (0-1)
7 Chris McMahon 7TH SPOT:	1	(1-0)
24 Michael Amditis	13	(8-5)
30 Alex Toral 38 Luis Tuero	10 10	(8-2) (7-3)
4 Dylan Cloonan 51 Tony Jenkins	75	(3-4) (5-0)
28 Jordan Lala	7 5 3 3 1	(3-0)
10 JP Gates 43 Gabe Rivera	3	(3-0) (1-2)
35 Chad Crosbie 8TH SPOT:	1	(0-1)
24 Michael Amditis	16	(8-8)
30 Alex Toral 43 Gabe Rivera	12	(9-3) (6-1)
51 Tony Jenkins 10 JP Gates	5 4	(4-1) (2-2)
35 Chad Crosbie	3	(3-0)
9 Willy Escala 27 Anthony Vilar	12 7 5 4 2 2 2 1 1	(1-1) (1-1)
41 Chet Moore	2	(2-0) (1-0)
4 Dylan Cloonan 31 Isaac Quinones	1	(1-0) $(1-0)$
9TH SPOT: 9 Willy Escala	13	(10-3)
43 Gabe Rivera 35 Chad Crosbie	13 10	
51 Tony Jenkins	7	(4-3)
28 Jordan Lala 41 Chet Moore	4 3	(2-2) (2-1)
4 Dylan Cloonan	3 2	(0-2)
seball		Cane

Starting Lineup By Lineup Spot



@CanesBaseball @GinoDiMare1

CanesBaseball MiamiHurricanes



2019 Miami Hurricanes Baseball Miscellaneous Stats for Miami (FL) (as of May 21, 2019) (All games)



STARTERS SUMMARY

		Position											Batting Order									
Player	GS	р	с	1b	2b		SS	lf	cf	rf	of	dh	1st	2nd				6th	7th	8th	9th	
44 Adrian Del Cas	55		12			2				25		16			13	42					<u> </u>	
30 Alex Toral	55			55									.				25	8	10	12		
27 Anthony Vilar	55				44		11							52				1		2		
28 Jordan Lala	54							25	29				46	1					3		4	
16 Raymond Gil	50					50										11	21	18				
2 Freddy Zamora	44						44							2	42							
24 Michael Amditi	42		42													1	1	10	13	16	1	
10 JP Gates	32	1										32				1	8	15	3	4	1	
51 Tony Jenkins	26								26				9						5	5	7	
43 Gabe Rivera	24							15		9								1	3	7	13	
9 Willy Escala	15				11	3				1										2	13	
53 Brian Van Belle	14	14											· .									
35 Chad Crosbie	14							6		8									1	3	10	
21 Slade Cecconi	12	12											· .									
7 Chris McMahon	12	11										1						1				
38 Luis Tuero	11									6		5							10		1	
4 Dylan Cloonan	11							9		1		1						1	7	1	2	
14 Evan McKendry	11	11											· .									
47 Tyler Keysor	5	5																				
41 Chet Moore	5									5			· .							2	3	
31 Isaac Quinones	1		1										· .							1		
22 Albert Maury, J	1	1					•															

