

Overall: 10 7

UNIVERSITY OF MIAMI SPORTS MEDIA RELATIONS

DEPARTMENT OF INTERCOLLEGIATE ATHLETICS

CORAL GABLES, FLORIDA • TELEPHONE (305) 284-3244 • FAX (305) 284-2807

ASST. SID/VOLLEYBALL CONTACT: Bryan J. Harvey

OFFICE (305) 284-3249 • CELL (305) 301-9826 • E-MAIL: bharvey@miami.edu

2009 Schedule & Results

OV	eran. 10-7	ACC. 3-4					
Hurricane In	Hurricane Invitational - Coral Gables, Fla.						
Aug. 28	FLORIDA GULF COAS	ST	W, 3-0				
Aug. 29	PRAIRIE VIEW A&M		W, 3-0				
	USF		L, 3-1				
Hampton Inn &	Suites Northern Colorado Clas	ssic - Greeley, Co	olo.				

	031	L, 3-1				
Hampton Inn &	Hampton Inn & Suites Northern Colorado Classic - Greeley, Colo.					
Sept. 4	W, 3-0					
Sept. 5	vs. North Dakota State	W, 3-2				
	at Northern Colorado	W, 3-0				
Miami/FIU I	nvitational - Coral Gables, Fla.					
Sept. 10	at FIU	L, 3-0				
Sept. 11	MIDDLE TENNESSEE STATE	W, 3-1				
Sept. 12	ALBANY (N.Y.)	W, 3-0				
Seminole Ti	ri-Match - Tallahassee, Fla.					
Sept. 18	at #19 Florida State*	L, 3-0				

Sept. 19	vs. Notre Dame	L, 3-2
Sept. 25	VIRGINIA*	W, 3-1
Sept. 27	VIRGINIA TECH*	L, 3-2
Oct. 2	CLEMSON*	L, 3-2
Oct. 4	GEORGIA TECH*	W, 3-2
Oct. 8	at Wake Forest*	W, 3-1
Oct. 9	at Duke*	L, 3-0
Oct. 16	at Boston College*	7 p.m.
Oct. 18	at Maryland*	1 p.m.
Oct. 23	NORTH CAROLINA*	7 p.m.

		-
Oct. 30	at Virginia Tech*	7 p.m.
Nov. 1	at Virginia*	Noon
Nov. 6	WAKE FOREST*	7 p.m.
Nov. 8	DUKE*	1 p.m.
Nov. 13	at Georgia Tech*	7 p.m.
Nov. 14	at Clemson*	6 p.m.
Nov. 20	MARYLAND*	7 p.m.
Nov. 22	BOSTON COLLEGE*	1 p.m.

NCAA Championships

Oct. 25

Nov. 25

Dec. 3-6 NCAA First/Second Rounds

FLORIDA STATE*

NC STATE*

Dec. 11-12 NCAA Regionals
Dec. 17 NCAA Semifinals
Dec. 19 NCAA Final

* - Atlantic Coast Conference match

All times are Eastern Standard Time (EST)

BOLD indicates home matches

Rankings according to AVCA/CBS poll at time of match

www.hurricanesports.com

For Release: Oct. 15, 2009

Miami Hurricanes Continue Four-Match Road Swing at Boston College and Maryland

UPCOMING MATCHES



Oct. 16	at Boston College	7 p.m.
Oct 18	at Maryland	1 n m





All UM results will be posted following each match on Hurricanesports.com. You will also find up-to-date stats and releases regarding all University of Miami athletics, as well as UM volleyball.



1:30 p.m.

1 p.m.

Live stats for the match against Boston College and Maryland will be available through Game Tracker on the UM athletic website at www.hurricanesports.com.

_	MIAM	IΡ	RO	BAB	LE S	STAF	RTE	RS_	
No.	Name	Yr.	Pos.	Ht.	kps	pct.	dps	bps	pps
2	Lane Carico	So.	ОН	5-11	4.31	.248	3.38	0.38	4.74
4	Ariell Cooke	Jr.	MB	6-0	0.56	.136	0.25	0.31	0.78
6	Maria Andersson	Sr.	ОН	5-10	0.52	.127	1.75	0.15	0.95
21	Ali Becker	So.	MB	6-1	2.03	.292	0.38	1.00	2.59
23	Nrithya Sundararaman	Fr.	RS/S	5-10	0.91	.243	1.03	0.55	1.26
32	Lici McGee	R-Jr.	MB	6-3	2.00	.236	0.22	1.05	2.65
36	Cassie Loessberg	Sr.	LIB	5-7	0.02	083	5.43	0.00	0.17

Miami Continues Road Swing at Boston College and Maryland...

Miami continues its four-match road stretch this weekend traveling to Boston (Oct. 16) and Maryland (Oct. 18) to close-out the northern road swing. The Hurricanes collected a 1-1 record last weekend with a win at Wake Forest, and tough defeat a night later at Duke. UM has now split an even 3-3 in its last six conference matches, including a thrilling 3-2 win over Georgia Tech just under two weeks ago.

As a team, UM is currently fifth in the league in kills and assists, while sophomore outside hitter Lane Carico leads the league in kills (280 / 4.31 kps). Additionally, Carico is ranked 22nd nationally in kills. Senior libero Cassie Loessberg tops the ACC in digs (353 / 4.53 dps) while also sitting 12th in the nation for digs. As a team, the 'Canes are atop the league in digs. UM holds 1,016 total digs (15.63 dps).

Last week against Wake Forest, Carico became the first player this season in the league to post a 20-20 match with 22 kills and 22 digs in the 3-1 win over the Demon Deacons in Winston-

National Poll AVCA Division I Coaches Top 25

	(October 12, 2009)							
#	School	Record	Last					
1.	Penn State (53)	18-0	1					
2.	Texas (7)	12-0	2					
3.	Hawai'i	15-2	4					
4.	Washington	15-1	3					
5.	Stanford	11-4	7					
6.	Minnesota	14-4	5					
7.	Nebraska	12-4	9					
8.	Kentucky	17-1	10					
9.	Florida	12-3	6					
10.	Illinois	12-3	12					
11.	Michigan	16-3	8					
12.	UCLA	13-5	16					
13.	Iowa State	14-3	14					
14.	California	9-6	15					
15.	Oregon	12-3	11					
16.	Southern California	13-4	13					
17.	Florida State	15-2	19					
18.	Arizona	14-3	22					
19.	Baylor	17-2	17					
20.	Saint Louis	12-5	21					
21.	UC Irvine	14-3	23					
22.	Texas A&M	12-3	NR					
23.	San Diego	11-4	24					
24.	LSU	12-4	NR					
25.	Long Beach State	11-4	20					

Salem, N.C. This came just a days after Carico was announced as last week's ACC and CVU.com Player of the Week.

Miami is also putting down blocks well with the help of sophomore Ali Becker and junior Lici McGee. Together, they have been vital for the Hurricanes up front, leading them to a third place mark in the league for blocks (158 total / 2.44 bps) as a team, and ranking 44th nationally.

Quick Hits on Boston College...

Boston College comes into the weekend sporting an 11-7 overall record, and a mark of 1-6 in the ACC. In their lone conference win of the year, the Eagles took down NC State, 3-0, back on Oct. 3. Boston College opened the year winning 10 of its first 11 matches, including a 10-match winning streak from Aug. 29 through Sept. 19.

The Eagles are led by Mollie Kolosky with 240 kills, while teammates Taylor Williams (192) and Jordan Meredith (158) are also over the 150-kill plateau. The setter for the Eagles is Krissy Mussenden, leading the squad with 659 assists. Brennan Clark leads the squad in digs with 317 digs and Kristen Baader has 172.

Series Against Boston College...

Against Boston College, the Hurricanes of Miami own an all-time record of 8-2. UM has won the last three meetings, including 3-0 scores in each match. The last BC win was a 3-0 count back on Oct. 12, 2007.

2009	2009 UNIVERSITY OF MIAMI NUMERICAL ROSTER						
No.	Name	Pos.	Ht.	Cl.	Hometown/Previous School		
2	Lane Carico	ОН	5-11	So1L	Manhattan Beach, Calif./Mira Costa HS		
4	Ariell Cooke	MB	6-0	Jr2L	Oakland, Calif./Bishop O'Dowd HS		
5	Jenna Berkley	MB	6-2	FrHS	Wildwood, Mo./Eureka HS		
6	Maria Andersson	OH	5-10	Sr2L	Ängelholm, Sweden/Allebergsgymnasiet		
9	Katie Gallagher	S	5-11	Jr2L	Winter Park, Fla./Lake Highland Prep		
11	Genny Mayhew	ОН	5-11	Sr3L	Clovis, Calif./Clovis HS		
12	Lizzie Hale	OH/RS	6-0	FrHS	Menlo Park, Calif./Menlo School		
16	Griffin Udelson	DS	5-7	Sr3L	Attleboro, Mass./Bishop Feehan HS		
17	Christine Williamson	OH/RS	5-11	So1L	Tampa, Fla./Plant HS		
21	Ali Becker	MB	6-1	So1L	Katy, Texas/Cinco Ranch HS		
23	Nrithya Sundararaman	RS/S	5-10	FrHS	Naperville, Ill./Naperville HS		
32	Lici McGee	MB	6-3	Jr2L	Warr Acres, Okla./Putnam City Original HS		
36	Cassie Loessberg	LIB	5-7	Sr3L	Sacramento, Calif./St. Francis HS		

Head Coach – Nicole Lantagne Welch (Maryland, 1994), Ninth Season

Asst. Coach - Felix Hou (Shanghai Physical Education Institute, 1986), Second Season

Asst. Coach - Laura Kuhn (Georgia Tech, 2005), Second Season

PRONUNCIATION GUIDE...

Ali Beckeralley	Cassie Loessberg	LOSS-burg
Lane CaricoCARE-uh-coe	Laura Kuhn	Koon
Ariell CookeARE-ee-uhl	Nrithya	NITH-ee-a
Katie Gallagher GAL-uh-GUR	Sundararaman	Sun-dar-rah-RUH-man
Felix HouHO	Griffin Udelson	You-DELL-son
Nicole Lantagne WelchLan-TANE		

Ouick Hits on Maryland...

The University of Maryland comes into the weekend holding an even 10-10 record while being 2-5 in the ACC. The Terps use Maddi Lee for kills, leading the team with 210 (2.84 kps) and 22 total blocks. Behind her is Katie Usher with 194 kills and 64 total blocks (53 assists).

The setter for the Terrapins is Taylor Jones with a team-best 548 assists, and teammate Sharon Strizak has 219 assists to her credit—second on the squad in that category. Digs are accumulated by libero Sam Rosaio with a team-leading 303, as well as Brittney Grove with 183.

Series Against Maryland...

The University of Maryland leads the all-time series against Miami with a 7-4 count. However, UM swept the Terps last year for the first time in history, but the Terps had previously taken three in a row prior to the 2009 season sweep

for the 'Canes.

Life in the Fast Lane...

Miami sophomore outside hitter Lane Carico recorded 22 kills and 22 digs in a 3-1 win over Wake Forest (Oct. 8), the first 20-20 performance in the ACC this season. Additionally, she recorded another double-double with 15 kills and 13 digs in a 3-0 loss to Duke (Oct. 10) to run her streak to seven straight matches with a double-double. Overall, Carico has a league-leading nine double-doubles.

Fast Noting the 'Canes...

The Hurricanes have out-hit their opponents in nine of their 10 wins in 2009. Junior setter Katie Gallagher (299) is one set assists away from making Miami the third league team to have two players post at least 300 assists this season.

Carico Sets School Records...

Sophomore Lane Carico shattered two school records in two matches for the Hurricanes just under two weeks ago. She eclipsed the UM school record for kills in a match with 36 coming against Clemson on Oct. 2. Carico bested the old mark of 31 previously set by Karla Johnson (vs. Wake Forest – 10/22/05). She also set a new record at UM for points in a match, posting 37.5 against Clemson, adding a service ace and a block assists to go along with her 36 kills.

Carico would also break the school record for attacks

UM Muscle Milk Student-Athlete of the Week						
Student-Athlete Sport D						
Brittney Macdonald	Women's Soccer	Aug. 24				
Kate Howarth	Women's Soccer	Aug. 31				
Cassie Loessberg	Volleyball	Sept. 7				
Jacory Harris	Football	Sept. 14				
Jacory Harris	Football	Sept. 21				
Vikki Alonzo	Women's Soccer	Sept. 28				
Javarris James	Football	Oct. 5				
Damien Berry	Football	Oct. 12				

Nicole Lantagne Welch

Head Coach Ninth Year at Miami Maryland, 1994

Record at Miami: 161-94 Overall Record: Same



This season marks Nicole Lantagne Welch's ninth year at the helm of the University Miami women's volleyball program. Under her guidance since 2001, the team has posted winning records in six

of the last eight seasons, including a secondplace finish in the team's first year in ACC play in 2004.

Last season, Lantagne Welch led the Hurricanes to a tie for third place in the Atlantic Coast Conference (ACC) standings, and the team's best regular season record since 2002. During the year, Lantagne Welch collected her 150th career victory when the 'Canes defeated NC State, 3-0, on November 21, 2008. It was just two seasons ago that she posted her 100th career victory in the 2006 season-opener for UM with a 3-2 win over Alabama.

The 2008 season was special for UM as the team posted a record of 26-6 overall (14-6 ACC), finishing just one match shy of tying for an ACC Championship. Not to be overlooked was Lantagne Welch leading the 'Canes to three inseason tournament titles, including a tournament title at NCAA Tournament participant University of San Francisco as part of the Asics/Coca-Cola Invitational in San Francisco, Calif.

For those achievements and more, Lantagne Welch was tabbed ACC Coach of the Year, as well as American Volleyball Coaches Association (AVCA) East Region Coach of the Year. It was her first ACC coaching honor, while being the second AVCA Regional honor, collecting the award in 2002 during Miami's historic run to the Round of 16 in the NCAA Tournament.



Under her guidance, Lantagne Welch would later see freshman Lane Carico named ACC Freshman of the Year, as well as AVCA East Region Freshman of the Year. Carico would go on to be named to the All-ACC Second Team, as well as teammates Angelica Ellis and Genny Mayhew. Carico would represent the first-ever ACC Freshman of the Year coached by Lantagne Welch, while Ellis and Mayhew would become the seventh and eighth players in school history to be named t the All-ACC Volleyball Team.

Overall, her career at UM is highlighted in part by three seasons with at least 20 wins (2003-04, '08) and a trip to the "Sweet 16" in the Hurricanes' first-ever appearance at the NCAA Tournament in 2002. In her eight years at the helm in Coral Gables, Lantagne Welch has averaged 18.9 wins per seasons with a career record of 151-87.

While new records were set during the 2007 campaign, the 2008 season saw even those records fall as Lantagne Welch and her staff assembled one of the best records in school history. Lantagne Welch led Miami to its best ACC record in school history. It was also the second-best record in school history on the Division I level of athletics.

Katie Gallagher moved in sole possession of second place all-time at UM for assists in a career during the 2008 season, while Cassie Loessberg placed herself in second place for digs in a career. In addition, Loessberg broke her own school record from a year ago for digs in a single-season, upping the new record to 554—besting her old school-record mark by two.

As for Gallagher, she etched her name once again as one of the Top 10 single-season assists leaders in school history. Already sitting at third place in school history from the 2007 season where she collected 1,243 assists, Gallagher added to that total with 1,202 in 2008—good enough for sixth place all-time in school history.

Freshman Lane Carico broke the freshman record for kills in a single-season for UM with 369, adding her name to 10th all-time for single-season kills. Meanwhile, Miami tied a school-record for hitting percentage in a five-set match, collecting a .329 percentage at Florida State on Nov. 26, 2008. The 'Canes would also collect the second-best single-set hitting mark in school history with a .615 clip against Boston College in the third set on Oct. 10, 2008.

Lantagne Welch would see two more student-athletes graduate following the 2008 season. Angelica Ellis and Bridget Bomhack both earned their Bachelor's Degree, while Ashley Woods completed her Master's Degree.

Woods placed her name eighth all-time in sets played (367), as well as eighth place all-time in total attacks (1,764). Ellis now ranks ninth in attacks (1,209), while also collecting the third-highest individual single-season hitting percentage (.350) from the 2008 campaign. Overall, Ellis is third in school history in career hitting percentage with a .275 clip through 318 sets and 1,209 attacks. Woods is tied for fifth in career hitting percentage, holding a .256 clip, sitting alongside Ciara Michel (2004-07).

The eighth-year head coach also coached three All-ACC Second Team members with

Lane Carico, Angelica Ellis and Genny Mayhew. In addition, Carico and Ellis were each named as AVCA All-America honorable mention, while Carico was selected the 2008 AVCA East Region Freshman of the Year. Carico was also the true definition of "student-athlete" as she was named to the All-ACC Academic Team

A native of Encinitas, Calif., Lantagne Welch grew up in a family where volleyball had been a major part of their livelihood. Her parents, Joe and JoAnn, owned and operated a highly regarded volleyball scouting service that evaluated high school players, covering the regions of California, Nevada and Arizona. Lantagne Welch's sister, Jenelle Duvall, was an All-American at the University of Pittsburgh and served as an assistant coach at Northern Arizona and Northern Illinois. She also served as head coach at Metro State College of Denver.

Lantagne Welch played at the University of Maryland from 1990-1993. In her role as a four-year starting setter, she guided the Terrapins to their first-ever Atlantic Coast Conference Championship (ACC) title and an automatic berth to the NCAA Tournament in 1990. As a top collegiate setter, Lantagne Welch garnered First Team All-Atlantic Coast Conference honors in 1992 and '93, and earned Second Team All-ACC accolades in 1991. She would also be named AVCA National Player of the Week (Oct. 12, 1993) following an upset victory over Florida State.

Serving as a team captain through her final two seasons, Lantagne Welch finished her outstanding collegiate career as Maryland's all-time assists, digs and matches played leader. Throughout her career in College Park, Lantagne Welch accumulated various academic honors including ACC Honor Roll and district academic All-America as a senior. She graduated in 1994 with a Bachelor of Science degree in Business Marketing. For her accomplishments as a student-athlete, Lantagne Welch was named to the Atlantic Coast Conference 50th Anniversary Volleyball Team along with five other Terrapins from teams of the 1990s.

Lantagne Welch arrived at Miami after serving as an assistant coach at Texas A&M. During her three seasons there, the Aggies finished ranked in the top 20 and qualified for the NCAATournament each season (1997-99). In 1999, Texas A&M advanced to the elite eight of the NCAATournament, compiling a 28-6 record and a No. 9 final ranking.

In 2002, she married Wesley Paul Welch of Denver City, Texas, in her hometown of Encinitas, Calif. On Dec. 7, 2004, the couple celebrated the birth of their daughter, Riley Jaye and on April 8, 2007, son Ayden Fletcher was born. Lantagne Welch and her family reside in Miami.

- 2002 AVCA/Tachikara All-District I*/Northeast Coach of the Year
- 2008 AVCA East Region Coach of the Year
- 2008 ACC Coach of the Year

Nicole Lantagne Welch's Record at UM

OVERALL				<u> </u>			
YEAR	\mathbf{W}	L	PCT.	\mathbf{W}	L	PCT.	FINISH
2001	17	7	.708	_	_	_	_
2002	27	6	.818	10	3	.769	t-2nd
2003	22	9	.710	9	3	.750	3rd
2004	17	9	.654	11	5	.688	2nd
2005	16	14	.533	11	11	.500	6th
2006	12	19	.387	9	13	.409	t-9th
2007	14	17	.452	8	14	.364	t-8th
2008	26	6	.813	14	6	.700	t-3rd
2009	10	7	.588	3	4	.429	_
TOTAL	161	94	.631	75	59	.560	

Note: Miami was independent from a conference during the 2001 campaign. UM competed in the BIG EAST Conference from 2002-2004. They started in the Atlantic Coast Conference during the 2005 season.

Atlantic Co	ast Confer	ence	Updated Career Records	Miami's Record When
2009 ACC STANDIN	IGS			When Playing at Home
School	ACC	Overall	Kills	On a Neutral Floor
Florida State	6-1	15-2	1. Karla Johnson (2002-05)	
Duke	6-1	16-3	2. Valeria Tipiana (2001-04)	In night matches
			3. Francheska Savage (2002-06)	In day matches 3-2 In Tournament Play 7-2
Georgia Tech	6-1	12-5	4. Elizabeth Tyson (2001-04)	III Tournament Flay
North Carolina	4-2	8-9	5. Genny Mayhew (2006-pres.)	In the Atlantic Coast Conference 3-4
Clemson	4-3	13-5	6. Ciara Michel (2003-07)	ACC Home Record1-1
Wake Forest	4-3	6-12	7. Marcela Gamarra (2001-02)	ACC Away Record1-2
Miami	3-4	10-7	8. Ashley Woods (2004-08)	ACC Night Record 1-2 ACC Day Record 1-1
Virginia Tech	2-4	13-5	9. Lane Carico (2008-pres.)	71CC Day Record1-1
Maryland	2-5	10-10	10. Angelica Ellis (2005-08)	vs. CBS Sports/AVCA Top 250-1
Virginia	2-5	7-11	Assists	vs. Top 25 at Home
Boston College	1-6	11-7	1. Jill Robinson (2003-06)	vs. Top 25 on the Road0-1
_			2. Katie Gallagher (2007-pres.)	When Recording Less than 40 Kills 1-3
NC State	0-5	7-14	3. Mallorey James (2001-04)	When Recording 40-49 Kills
			4. Margie Young (2002-03)	When Recording 50-59 Kills2-3
UPCOMING ACC S	CHEDULE		5. Jamie Grass (2001-04)	MI D II CO CO WIII
Friday, October 16			6. Nrithya Sundararaman (2009-pres.) 389	When Recording 60-69 Kills
Duke at North Carolin			7. Bridget Bomhack (2005-08)	When Recording More than 80 Kills0-0
Miami at Boston Colle	ege	7 p.m.	8. Valeria Tipiana (2001-04)	
Clemson at Virginia _			9. Cassie Loessberg (2006-pres.)	When Recording 1-3 Aces 5-4
Florida State at Maryl			10. Ashley Woods (2005-08)	When Recording 4-6 Aces
Georgia Tech at Virgir			10. Asincy woods (2003-00)	When Recording 7-9 Aces
Wake Forest at NC Sta			Digs	when Recording to or more Aces1-0
			1. Cassie Loessberg (2006-pres.) 1,777	When Recording 0-5 Blocks1-1
Saturday, October 17			2. Jamie Grass (2001-04)	When Recording 6-10 Blocks 4-4
Clemson at Virginia T	ech ech	6 p.m.	3. Jill Robinson (2003-06)	When Recording 11-15 Blocks 5-2
Duke at NC State		6 p.m.	4. Valeria Tipiana (2001-04)	When Recording 16-20 Blocks 0-0
Georgia Tech at Virgin			5. Ann Gallo (2003-06)	When Recording 21-25 Blocks 0-0
		· F	6. Elizabeth Tyson (2001-04)	When Recording More than 25 Blocks0-0
Sunday, October 18			7. Genny Mayhew (2006-pres.) 674	MI D II I 1 20 D; 10
Florida State at Boston	n College	1 n m	8. Lane Carico (2008-pres.)	When Recording Less than 30 Digs
Miami at Maryland			9. Michelle Bruin (2004-07) 633	When Recording 51-70 Digs4-2
Wake Forest at North			10. Katie Gallagher (2007-pres.) 632	
wake Polest at North	Caronna	1 p.m.		When Recording 71-90 Digs3-2
Tuesday, October 20			Total Blocks	When Recording 91-110 Digs
Charlotte at Clemson		7	1. Ciara Michel (2003-07) 573	When Recording More than 110 Digs1-0
Charlotte at Clemson_		/ p.m.	2. Karla Johnson (2002-05)	When No Hurricanes Reach 10+ Kills2-2
E-11 0-4-1 22			3. Francheska Savage (2002-06)	When One 'Cane Reaches 10+ Kills1-2
Friday, October 23		7	4. Valeria Tipiana (2001-04)	When Multiple 'Canes Reach 10+ Kills 7-3
Duke at Clemson		/ p.m.	5. Jill Robinson (2003-06)	Wilson No One county December 10 to William 2.1
NC State at Florida St			6. Angelica Ellis (2005-08)	When No Opponents Reach 10+ Kills2-1 When One Opponent Reaches 10+ Kills1-0
Wake Forest at Georgi			7. Robin Lewullis (2002-03)	When Multiple Opponents Reach 10+ Kills 7-6
Virginia at Maryland_		/ p.m.	8. Ashley Woods (2004-08)	
North Carolina at Mia			9. Lici McGee (2007-pres.) 147	When No Hurricanes Reach 10+ Digs 1-0
Virginia Tech at Bosto	on College	8 p.m.	9. Elizabeth Tyson (2001-04)	When One 'Cane Reaches 10+ Digs4-1 When Multiple 'Canes Reach 10+ Digs5-6
Saturday, October 24			Hurricanes Record vs. Conferences	When No Opponents Reach 10+ Digs 1-0
Wake Forest at Clems			America East	When One Opponent Reaches 10+ Digs2-2
Virginia at Boston Col				When Multiple Opponents Reach 10+ Digs 7-5
Duke at Georgia Tech		7 p.m.	Atlantic Coast	When Miami has more Total Attempts 2-1
			Atlantic Sun1-0	When Opponent has more Total Attempts 8-6
			Big East0-2	When Total Attempts are tied0-0
			Big Sky1-0	777 N. 11
			Mid-American	When Miami has more Assists
				When Assists are Tied
			Southwestern Athletic 1-0	2 0
			The Summit League 1-0	When wearing White Jerseys 4-1
			Sun Belt1-1	When wearing Green Jerseys
				When wearing Black Jerseys2-5

Hurricanes VB Media Policy

KNIGHT SPORTS COMPLEX

Press row for University of Miami volleyball matches is located on the north side of the court at the James L Knight Sports Complex, across from the team benches The media entrance to the arena is from the southwest corner of the Complex, and the southwest entrance is also used for Will Call pick-up of credentials. Parking is located in either the lot for Mark Light Field, or Cobb Stadium directly adjacent to the Knight Sports Complex.

MEDIA & PHOTO PASSES

Credentials for Hurricanes home matches are issued for working media only and must be requested through the sports media relations office at least 24 hours prior to the selected home event you wish to attend. Credentials are issued on a match-by-match basis and a formal request must be issued to the Miami Sports Media Relations Office. Only photographers on assignment from an accredited media agency will be issued credentials. Photographers are required to abide by the guidelines set forth by the NCAA on shooting limitations from the sidelines. Those not complying with the guidelines may be removed.

MEDIA SERVICES

Pregame media supplements including notes, statistics. media guides and gameday programs will be available prior to the start of the first set. Between-game and final statistics, plus a running play-by-play and post game notes will be provided. Final statistics will be emailed and/or faxed via Miami's broadcast system following the conclusion of the match. In-game questions or concerns can be addressed on press row by Assistant Sports Media Relations Director Bryan J. Harvey.

WEBSITES

As a general rule, fan-based web sites containing at least one or more of the following: chat rooms, message boards, recruiting information, scouting reports and links to news sites, as well as other fanbased features shall not be issued credentials to Miami volleyball matches. Local and national organizations that maintain a news-based Web site in connection with their regular newspaper or magazine, as well as radio or television broadcast, shall be issued credentials on a match-by-match basis. Live, real-time updates will not be permitted. Fan-based web sites wishing to discuss coverage and credential options should contact the Miami Sports Media Relations office at (305) 284-3244.

Following home games, Miami head coach Nicole Lantagne Welch will return to the court to handle any media questions, and players will also be available after a brief cooling-off period following the match's conclusion. Miami's locker will be closed at all times.

TELEPHONES

Telephone lines at the Knight Sports Complex are limited to home radio and the visiting teams' "official" sports administrator/media relations contact. All media wishing to files stories should contact Bryan J. Harvey prior to the conclusion of the game in order to make arrangements to be escorted back to the Sports Media Relations Office in order to work in a work-friendly environment. Any and all questions will be addressed in this designated area.

in a match with 83 against the Clemson Tigers. Two days later, Carico set yet another school record in becoming the first player in UM history to register back-to-back 30-kill | MIAMI DOUBLE-DOUBLES performances, picking up an even 30 in a 3-2 victory over Lane Carico (9) Georgia Tech.

Williamson Makes a Career Out of It...

A match after posting a career-high with 14 kills in a win over Georgia Tech, sophomore outside hitter Christine Williamson posted a career-high tying mark in her next match at Wake Forest. The Tampa native hit .300 for the match with 14 kills on 30 attacks, as well as registering two digs and a career-high seven blocks (five assists).

ACC Update...

ACC teams with winning records in 2009. League teams have combined for a 116-78 record and a .598 winning percentage, and seven teams are currently riding win streaks.

Sundararaman Already Moving Up...

Freshman setter/right side hitter Nrithya Sundararaman has quickly made a move on the all-time assists charts at Ali Becker (1) UM, placing herself sixth with 389 assists. She has shared time with Katie Gallagher to quickly vault her way near the middle of the UM all-time list.

On These Dates in History...

On the dates Oct. 16 and 18 throughout history, the Hurricanes have enjoyed great success, holding an overall record of 11-3. In matches played on Oct. 16, the 'Canes are

5-1. In matches played on Oct. 18, UM is 6-2. The last match played on either of these dates occurred last season in UM's thrilling 3-1 victory over North Carolina on Oct. 18, 2008 in Coral Gables.

Mayhew Shooting for 1,000...

Senior outside hitter Genny Mayhew is closing in on 1,000 kills as she now has 997 kills in her career. If she cracks the 1,000-kill plateau, she will be just the fifth UM player all-time to have eclipsed that mark. Currently, she ranks fifth alltime at UM in career kills.

UM Present on All-ACC Preseason Team...

Three student-athletes from Miami are on this year's Preseason All-ACC Team for head coach Nicole Lantagne Welch. Seniors Genny Mayhew and Cassie Loessberg headline the list for UM, while sophomore Lane Carico earns her first Preseason nod as well. For Mayhew, this is her second consecutive ACC Preseason accolade.

Duke Predicted to Win ACC Regular Season...

The Duke University volleyball team is predicted to win the 2009 Atlantic Coast Conference championship and headlines a list of 18 studentathletes selected to the 2009 Preseason All-ACC volleyball team, as announced today by Commissioner John D. Swofford.

Duke takes in 116 of a possible 121 points, including seven of 12 first place votes. Coaches' votes for the predicted order of finish were tallied with 11 points being

applied to a first-place vote, 10 points for a second-place vote, etc. Coaches were not permitted to predict their own team's order of finish.

Individual Marks

- 8/28 vs. Florida Gulf Coast (11 kills, 13 digs)
- 9/5 vs. North Dakota State (19 kills, 22 digs)
- 9/19 vs. Notre Dame (16 kills, 23 digs)
- 9/25 vs. Virginia (21 kills, 17 digs)
- 9/27 vs. Virginia Tech (18 kills, 16 digs)
- 10/2 vs. Clemson (36 kills, 17 digs)
- 10/4 vs. Georgia Tech (30 kills, 16 digs)
- 10/8 vs. Wake Forest (22 kills, 22 digs)
- 10/9 vs. Duke (15 kills, 13 digs)

Nrithya Sundararaman (3)

- 8/29 vs. USF (39 assists, 10 digs)
- 9/25 vs. Virginia (49 assists, 14 digs)
- 9/27 vs. Virginia Tech (44 assists, 11 digs)

Maria Andersson (1)

- 9/25 vs. Virginia (13 kills, 10 digs)

- 10/8 vs. Wake Forest (12 kills, 10 blocks)

Katie Gallagher (1)

- 9/5 vs. North Dakota State (50 assists, 15 digs)

Genny Mayhew (1)

- 9/19 vs. Notre Dame (15 kills, 15 digs)

Sports Imports/AVCA Player of the Week

September

- 1 Kari Pestolesi (Jr., OH) UC Irvine
- 8 Ashley Engle (Sr., S) Texas
- 14 Lauren Cook (Fr., S) UCLA
- 21 Megan Hodge (Sr., OH) Penn State
- 28 Rebecca Saraceno (Sr., OH) UC Santa Barbara

October

- 6 Alix Klineman (Jr., OH) Stanford
- 13 Sam Dabbs (Sr., S) Louisiana State

ACC PLAYER OF THE WEEK

31 - Monique Mead (Fr., OH) - Georgia Tech

September

- 7 Kelsey Murphy (Sr., S) Clemson
- 14 Brittany Roderick (Sr., MB) Georgia Tech
- 21 Kellie Catanach (So., S) Duke
- 28 Rachael Moss (Sr., OH) Duke

October

- 5 Lane Carico (So., OH) Miami
- 12 Jordana Price (Sr., MB) Florida State

Boston College EAGLES



Clemson University TIGERS



Duke University BLUE DEVILS



Florida State University SEMINOLES



University of Maryland TERRAPINS



University of
North
Carolina
TAR HEELS





Virginia Tech HOKIES



Wake Forest University DEMON DEACONS



Just 17 points separate the top-four teams as Florida State, Miami, and North Carolina also take in first-place votes. Florida State follows Duke in second place with 104 points and three first-place votes, while Miami is tabbed to finish in third with 101 points and one first-place vote. North Carolina lands in fourth with 99 points and one first-place vote.

Clemson is tabbed fifth with 75 points, and is followed by Virginia Tech (71), Virginia (62), Georgia Tech (49), Wake Forest (47), Maryland (33), NC State (21), and Boston College (14).

'Canes on the Net...

All Miami home matches this year will feature live stats through Game Tracker on www.hurricanesports.com. All UM home matches will feature radio broadcast through WVUM...the official student radio station for the University of Miami.

Last Time Out - vs. Duke (10/9/09)...

Duke's Rachael Moss stamped 19 kills and Becci Burling supplied another 14 to lead homestanding Duke University past the University of Miami, 3-0 (25-22, 25-17, 25-23) in an ACC volleyball matchup Friday evening at Cameron Indoor Stadium in Durham, N.C.

Miami (10-7, 3-4 ACC) kept the first set close in a frame that saw six ties and three lead changes in its attempt to unseat Duke (16-2, 6-0 ACC) of the final remaining title of ACC-unbeaten. With the Hurricanes trailing, 11-10, following a kill from sophomore Ali Becker, the Blue Devils used a 7-2 momentum swing with kills from Moss and Burling to leap out to a sizeable 18-12 advantage.

UM tied the set late, 21-21, on the strength of blocks by Lane Carico, Lici McGee and Nrithya Sundararaman, as well as a kill from Christine Williamson. Three Duke attack errors were also big for the 'Canes in the comeback attempt. But Duke's Kellie Catanach connected for a kill on an over attempt by Miami to give the Blue Devils the opening set, 25-22.

The Blue Devils ran out to a quick 6-0 margin in the second set, increasing their lead to as large as 12-1 with Nailah Waterfield's service ace. Miami got two kills from Ariell Cooke and McGee to close to within 20-14, but it was as close as the Hurricanes would come. Amanda Robertson and Sophia Dunworth each posted kills down the stretch to help the Blue Devils with the 25-17 win, staking a 2-0 lead in the match.

In the third set, UM fought toe-to-toe with Duke as the set managed six ties—the second time a set saw as many ties on the evening.

With the set tied at 21-all, Burling placed a kill and Moss another to give the Blue Devils a 23-21 edge. The 'Canes came back behind a Duke attack error, followed by a kill from Williamson, to cut the lead at 24-23. But Moss' placement on shots was too good tonight as she posted her 19th kill for the match-winner, 25-23, in the third frame.

Duke was led on the night by Moss' 19-kill, 12-dig

performance, as well as Burling with 14 kills and four blocks (two solo). Setter Catanach handed out 39 assists and libero Claire Smalzer grabbed in a match-high 20 digs.

Miami was led by Carico's 15 kills and 13 digs, continuing her double-double streak to seven consecutive matches in a losing effort. It was her ninth double-double of the year, appropriately.

Williamson continues to swing a hot hand collecting eight kills, while McGee added six kills and four blocks (assisted). Sundararaman had 29 assists and three blocks, and libero Cassie Loessberg pitched in on defense with a team-high 15 digs.



2 CARICO OH, 5-11, So. Manhattan Beach, Calif.



ARIELL COOKE MB, 6-0, Jr. Oakland, Calif.



JENNA BERKLEY MB, 6-2, Fr. Wildwood, Mo.



MARIA
ANDERSSON
OH, 5-10, Sr.
Ängelholm, Sweden



GALLAGHER S, 5-11, Jr. Winter Park, Fla.



GENNY MAYHEW OH, 5-11, Sr. Clovis, Calif.



12 LIZZIE HALE OH/RS, 6-0, Fr. Menlo Park, Calif.



16 GRIFFIN UDELSON DS, 5-7, Sr. Attleboro, Mass.



17 CHRISTINE WILLIAMSON OH/RS, 5-11, So. Tampa, Fla.



21 ALI BECKER MB, 6-1, So. Katy, Texas



NRITHYA SUNDARARAMAN RS/S, 5-10, Fr. Naperville, III.



32 LICI McGEE MB, 6-3, Jr. Warr Acres, Okla.



CASSIE LOESSBERG LIB, 5-7, Sr. Sacramento, Calif.



PRISCILLA DOBBS Athletic Trainer First Season



LAUREN REYNOLDS Student Trainer First Season



NICOLE LANTAGNE WELCH Head Coach Ninth Season



FELIX HOU Asst. Coach Second Season



LAURA KUHN Asst. Coach Second Season





#2 Lane Carico • Outside Hitter • 5-11 • Sophomore • Manhattan Beach, Calif. • Mira Costa HS

Awards: 2009 – Preseason All-ACC Team; Hurricane Invitational All-Tournament Team; Hampton Inn & Suites Northern Colorado Classic - MVP

2009 Match Highs Career Match Highs

Attempts: 83, vs. Clemson (10/2) Same Kills: 36, vs. Clemson (10/2) Same

 Hitting:
 .429, vs. Prairie View A&M (8/29)
 .464, at NC State (11/21/08)

 Digs:
 23, vs. Notre Dame (9/19)
 27, at Virginia (10/24/08)

 Aces:
 3, vs. Florida Gulf Coast (8/28)
 5, vs. VCU (9/6/08)

Blocks: 3, vs. North Dakota State (9/5) 6, at North Carolina (11/20/08)

DATE	OPPONENT	RESULT	MS	SP	K	E	TA	PCT	A	SA	SE	RE	DIG	BS	BA	TOT	BE	BHE	PTS
Aug. 28	Florida Gulf Coast	W, 3-0	*	3	11	3	31	.258	0	3	0	1	13	0	0	0	0	0	14.0
Aug. 29	Prairie View A&M	W, 3-0	*	3	7	1	14	.429	0	1	2	0	8	1	0	1	1	0	9.0
Aug. 29	USF	L, 1-3	*	4	22	7	45	.333	1	0	1	1	7	0	2	2	1	0	23.0
Sept. 4	vs. Eastern Michigan	W, 3-0	*	3	16	7	40	.225	1	1	3	0	6	1	1	2	0	0	18.5
Sept. 5	vs. North Dakota State	W, 3-2	*	5	19	10	51	.176	2	2	1	0	22	1	2	3	0	0	23.0
Sept. 5	at Northern Colorado	W, 3-0	*	3	9	6	27	.111	0	0	4	1	8	0	0	0	0	0	9.0
Sept. 10	at FIU	L, 0-3	*	3	7	5	28	.071	0	0	0	0	9	1	1	2	1	0	8.5
Sept. 11	Middle Tennessee State	W, 3-1	*	4	14	5	32	.281	0	0	6	1	6	1	0	1	1	0	15.0
Sept. 12	Albany (N.Y.)	W, 3-0	*	3	10	4	34	.176	2	0	3	0	9	0	2	2	2	0	11.0
Sept. 18	at #19 Florida State	L, 0-3	*	3	7	5	24	.083	1	1	1	0	8	1	1	2	0	0	9.5
Sept. 19	vs. Notre Dame	L, 2-3	*	5	16	6	36	.278	2	2	0	4	23	0	2	2	0	0	19.0
Sept. 25	Virginia	W, 3-1	*	4	21	7	56	.250	0	0	1	1	17	1	1	2	2	0	22.5
Sept. 27	Virginia Tech	L, 2-3	*	5	18	7	56	.196	3	1	1	0	16	0	2	2	0	0	20.0
Oct. 2	Clemson	L, 2-3	*	5	36	11	83	.301	0	1	3	0	17	0	1	1	0	0	37.5
Oct. 4	Georgia Tech	W, 3-2	*	5	30	8	72	.306	0	0	1	0	16	0	1	1	1	0	30.5
Oct. 8	at Wake Forest	W, 3-1	*	4	22	2	56	.357	0	0	0	1	22	0	1	1	1	0	22.5
Oct. 9	at Duke	L, 0-3	*	3	15	4	48	.229	1	0	0	1	13	0	1	1	0	0	15.5

#4 Ariell Cooke • Middle Blocker • 6-0 • Junior • Oakland, Calif. • Bishop O'Dowd HS



2009 Match Highs Career Match Highs 9, vs. Virginia Tech (9/27) 29, twice

Attempts: 3, vs. Virginia (9/25) 13, vs. UT-Arlington (9/1/07) Kills: .429, vs. Clemson (10/2) Hitting: Same

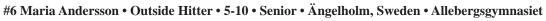
3, vs. Clemson (10/2) Assists: Same Blocks: 4, vs. Clemson (10/2) 5, three times

DATE	OPPONENT	RESULT	MS	SP	K	E	TA	PCT	A	SA	SE	RE	DIG	BS	BA	TOT	BE	BHE	PTS
Aug. 28	Florida Gulf Coast	W, 3-0		2	0	1	3	333	0	0	0	0	0	0	0	0	0	0	0.0
Aug. 29	Prairie View A&M	W, 3-0		3	0	2	6	333	0	0	0	0	1	0	0	0	0	0	0.0
Aug. 29	USF	L, 1-3		0	0	0	0	.000	0	0	0	0	0	0	0	0	0	0	0.0
Sept. 4	vs. Eastern Michigan	W, 3-0	DNP																
Sept. 5	vs. North Dakota State	W, 3-2		2	1	0	1	1.000	0	0	0	0	0	0	0	0	0	0	1.0
Sept. 5	at Northern Colorado	W, 3-0	DNP																
Sept. 10	at FIU	L, 0-3		2	1	1	3	.000	0	0	0	0	0	0	0	0	0	0	1.0
Sept. 11	Middle Tennessee State	W, 3-1		1	0	0	0	.000	0	0	1	0	0	0	0	0	0	0	0.0
Sept. 12	Albany (N.Y.)	W, 3-0	DNP																
Sept. 18	at #19 Florida State	L, 0-3	DNP																
Sept. 19	vs. Notre Dame	L, 2-3		1	0	0	1	.000	0	0	0	0	0	0	0	0	0	0	0.0
Sept. 25	Virginia	W, 3-1		3	3	0	4	.750	2	0	0	0	1	0	1	1	1	0	3.5
Sept. 27	Virginia Tech	L, 2-3		4	2	4	9	222	1	0	0	0	0	0	3	3	1	1	3.5
Oct. 2	Clemson	L, 2-3		5	6	0	14	.429	0	0	0	0	4	3	1	4	1	0	9.5
Oct. 4	Georgia Tech	W, 3-2		5	3	2	10	.100	3	0	0	0	1	1	1	2	0	0	4.5
Oct. 8	at Wake Forest	W, 3-1	*	4	2	0	8	.250	2	0	0	0	2	1	0	1	0	0	3.0
Oct. 9	at Duke	L, 0-3	*	3	2	1	7	.143	0	0	0	0	0	0	0	0	0	0	2.0

#5 Jenna Berkley • Middle Blocker • 6-2 • Freshman • Wildwood, Mo. • Eureka HS

	2009 Match Highs	Career Match Highs
Attempts:	3, at Duke (10/9)	Same
Kills:	N/A	N/A
Hitting:	N/A	N/A
Digs:	N/A	N/A
Aces:	N/A	N/A
Blocks:	1, vs. Prairie View A&M (8/29)	Same

DATE	OPPONENT	RESULT	MS	SP	K	E	TA	PCT	A	SA	SE	RE	DIG	BS	BA	TOT	BE	BHE	PTS
Aug. 28	Florida Gulf Coast	W, 3-0	DNP																
Aug. 29	Prairie View A&M	W, 3-0		3	0	1	2	500	0	0	0	0	0	0	1	1	0	0	0.5
Aug. 29	USF	L, 1-3	DNP																
Sept. 4	vs. Eastern Michigan	W, 3-0	DNP																
Sept. 5	vs. North Dakota State	W, 3-2		1	0	0	1	.000	0	0	0	0	0	0	0	0	0	0	0.0
Sept. 5	at Northern Colorado	W, 3-0	DNP																
Sept. 10	at FIU	L, 0-3	DNP																
Sept. 11	Middle Tennessee State	W, 3-1	DNP																
Sept. 12	Albany (N.Y.)	W, 3-0	DNP																
Sept. 18	at #19 Florida State	L, 0-3	DNP																
Sept. 19	vs. Notre Dame	L, 2-3	DNP																
Sept. 25	Virginia	W, 3-1	DNP																
Sept. 27	Virginia Tech	L, 2-3	DNP																
Oct. 2	Clemson	L, 2-3	DNP																
Oct. 4	Georgia Tech	W, 3-2	DNP																
Oct. 8	at Wake Forest	W, 3-1	DNP																
Oct. 9	at Duke	L, 0-3		2	0	0	3	.000	0	0	0	1	0	0	0	0	0	0	0.0





 Z009 Match Highs

 Assists:
 2, vs. Eastern Michigan (9/4)

 Attempts:
 31, vs. Virginia (9/25)

 Kills:
 13, vs. Virginia (9/25)

Hitting: .267, vs. Virginia (9/25)
Digs: 14, vs. North Dakota State (9/5)
Aces: 7, vs. Prairie View A&M (8/29)

Blocks: 5, vs. Virginia Tech (9/27)

Career Match Highs

4, vs. North Carolina (10/18/08)

40, twice

16, vs. Virginia Tech (10/27/07) .368, at Boston College (10/12/07)

18, vs. Butler (8/25/07)

Same Same

DATE	OPPONENT	RESULT	MS	SP	K	E	TA	PCT	A	SA	SE	RE	DIG	BS	BA	TOT	BE	BHE	PTS
Aug. 28	Florida Gulf Coast	W, 3-0	*	3	1	0	1	1.000	1	0	2	0	9	0	0	0	0	0	1.0
Aug. 29	Prairie View A&M	W, 3-0	*	3	1	0	1	1.000	1	7	1	1	1	0	0	0	0	0	8.0
Aug. 29	USF	L, 1-3	*	3	0	0	1	.000	0	1	0	0	3	0	0	0	0	0	1.0
Sept. 4	vs. Eastern Michigan	W, 3-0	*	3	1	0	1	1.000	2	0	3	0	3	0	0	0	0	0	1.0
Sept. 5	vs. North Dakota State	W, 3-2	*	5	3	0	5	.600	1	0	2	0	14	0	0	0	0	0	3.0
Sept. 5	at Northern Colorado	W, 3-0	*	3	0	1	2	500	1	0	2	1	4	0	0	0	0	0	0.0
Sept. 10	at FIU	L, 0-3	*	3	0	0	1	.000	1	1	0	2	10	0	0	0	0	0	1.0
Sept. 11	Middle Tennessee State	W, 3-1	*	4	0	0	0	.000	0	2	2	0	4	0	1	1	0	0	2.5
Sept. 12	Albany (N.Y.)	W, 3-0	*	3	1	0	1	1.000	1	0	0	1	7	0	0	0	0	0	1.0
Sept. 18	at #19 Florida State	L, 0-3	*	3	0	0	2	.000	0	0	2	1	2	0	0	0	0	0	0.0
Sept. 19	vs. Notre Dame	L, 2-3	*	5	0	0	0	.000	1	0	0	1	5	0	0	0	0	0	0.0
Sept. 25	Virginia	W, 3-1	*	4	13	5	30	.267	1	3	1	1	10	0	1	1	0	0	16.5
Sept. 27	Virginia Tech	L, 2-3	*	5	7	1	31	.194	1	2	0	0	11	2	3	5	1	0	12.5
Oct. 2	Clemson	L, 2-3	*	5	5	5	25	.000	1	3	3	1	12	0	2	2	0	0	9.0
Oct. 4	Georgia Tech	W, 3-2	*	5	2	4	18	111	0	2	3	1	7	0	1	1	0	0	4.5
Oct. 8	at Wake Forest	W, 3-1	*	4	0	0	5	.000	0	0	2	0	4	0	0	0	0	0	0.0
Oct. 9	at Duke	L, 0-3	*	3	0	1	10	100	1	1	1	0	8	0	0	0	0	0	1.0



#9 Katie Gallagher • Setter • 5-11 • Junior • Winter Park, Fla. • Lake Highland Preparatory School

2009 Match Highs	
50, vs. North Dakota State	(9/5)
13, vs. North Dakota State	(9/5)
6, vs. Notre Dame (9/19)	

.556, vs. Middle Tennessee State (9/11) 15, vs. North Dakota State (9/5) 2, vs. Middle Tennessee State (9/11)

Blocks: 5, twice

Career Match Highs

62, at Virginia (9/21/07)

19, twice

9, at San Francisco (9/13/08)

.750, vs. Sacramento State (9/13/08)

23, at Virginia (10/24/08) 11, vs. Jacksonville (8/25/07)

5, twice

100 A																			
DATE	OPPONENT	RESULT	MS	SP	K	E	TA	PCT	A	SA	SE	RE	DIG	BS	BA	TOT	BE	BHE	PTS
Aug. 28	Florida Gulf Coast	W, 3-0	DNP																
Aug. 29	Prairie View A&M	W, 3-0	DNP																
Aug. 29	USF	L, 1-3	DNP																
Sept. 4	vs. Eastern Michigan	W, 3-0	*	3	1	2	5	200	44	0	0	0	5	0	2	2	0	0	2.0
Sept. 5	vs. North Dakota State	W, 3-2	*	5	4	0	13	.308	50	1	3	0	15	0	3	3	0	0	6.5
Sept. 5	at Northern Colorado	W, 3-0	*	3	3	0	8	.375	29	0	2	0	6	0	3	3	0	0	4.5
Sept. 10	at FIU	L, 0-3	*	3	3	0	7	.429	27	0	1	0	7	0	3	3	0	0	4.5
Sept. 11	Middle Tennessee State	W, 3-1	*	4	5	0	9	.556	47	2	0	0	4	0	5	5	0	1	9.5
Sept. 12	Albany (N.Y.)	W, 3-0	*	3	5	1	9	.444	35	0	1	0	8	0	5	5	2	1	7.5
Sept. 18	at #19 Florida State	L, 0-3	*	3	1	0	7	.143	25	0	0	0	5	0	0	0	0	0	1.0
Sept. 19	vs. Notre Dame	L, 2-3	*	5	6	0	12	.500	42	0	1	0	7	0	1	1	1	0	6.5
Sept. 25	Virginia	W, 3-1	DNP																
Sept. 27	Virginia Tech	L, 2-3	DNP																
Oct. 2	Clemson	L, 2-3	DNP																
Oct. 4	Georgia Tech	W, 3-2	DNP																
Oct. 8	at Wake Forest	W, 3-1	DNP																
Oct. 9	at Duke	L, 0-3	DNP																

L, 0-3

DNP



Oct. 9

at Duke

#11 Genny Mayhew • Outside Hitter • 5-11 • Senior • Clovis, Calif. • Clovis HS

Awards: 2009 - Miami/FIU Invitational All-Tournament Team

2009 Match Highs

Attempts: 41, vs. Middle Tennessee State (9/11)
Kills: 15, vs. Notre Dame (9/19)
Hitting: .571, vs. Prairie View A&M (8/29)
Digs: 16, vs. North Dakota State (9/5)
Aces: 2, vs. Prairie View A&M (8/29)

6, vs. USF (8/29)

Career Match Highs

68, at North Carolina (11/20/08) 26, at Virginia Tech (9/20/07) .632, at Wake Forest (11/3/07) 20, at Virginia (9/21/07) 4, at Virginia Tech (10/14/06)

C				
- 5	а	n	n	ϵ

DATE	OPPONENT	RESULT	MS	SP	K	E	TA	PCT	A	SA	SE	RE	DIG	BS	BA	TOT	BE	BHE	PTS
Aug. 28	Florida Gulf Coast	W, 3-0	*	3	13	5	32	.250	1	0	0	0	9	0	1	1	0	0	13.5
Aug. 29	Prairie View A&M	W, 3-0	*	2	4	0	7	.571	2	2	0	0	3	0	2	2	0	0	7.0
Aug. 29	USF	L, 1-3	*	4	9	7	33	.061	1	0	0	1	3	1	5	6	1	1	12.5
Sept. 4	vs. Eastern Michigan	W, 3-0	*	3	9	2	24	.292	1	0	0	1	9	0	0	0	0	0	9.0
Sept. 5	vs. North Dakota State	W, 3-2	*	5	9	4	38	.132	1	0	0	1	16	0	2	2	0	0	2.0
Sept. 6	at Northern Colorado	W, 3-0	*	3	9	6	26	.115	2	0	0	0	3	1	1	2	0	0	10.5
Sept. 10	at FIU	L, 0-3	*	3	8	1	23	.304	1	1	0	1	6	0	0	0	0	0	9.0
Sept. 11	Middle Tennessee State	W, 3-1	*	4	13	4	41	.220	1	0	0	1	4	1	1	2	0	0	14.5
Sept. 12	Albany (N.Y.)	W, 3-0	*	3	8	1	32	.219	0	1	0	0	8	0	1	1	0	0	9.5
Sept. 18	at #19 Florida State	L, 0-3	*	3	4	7	18	167	0	0	0	2	10	0	0	0	1	0	4.0
Sept. 19	vs. Notre Dame	L, 2-3	*	5	15	6	38	.237	2	1	1	2	15	1	2	3	0	0	18.0
Sept. 25	Virginia	W, 3-1	DNP																
Sept. 27	Virginia Tech	L, 2-3	DNP																
Oct. 2	Clemson	L, 2-3	DNP																
Oct. 4	Georgia Tech	W, 3-2	DNP																
Oct. 8	at Wake Forest	W, 3-1	DNP																

#12 Lizzie Hale • Outside Hitter/Right Side • 6-0 • Freshman • Menlo Park, Calif. • Menlo HS



	2009 Match Highs	Career Match Highs
Attempts:	2, vs. Prairie View A&M (8/29)	Same
Kills:	1, twice	Same
Hitting:	1.000, at Northern Colorado (9/5)	Same
Digs:	11, at Wake Forest (10/8)	Same
Aces:	2, vs. Virginia Tech (9/27)	Same
Blocks:	1, vs. Prairie View A&M (8/29)	Same

DATE	OPPONENT	RESULT	MS	SP	K	E	TA	PCT	A	SA	SE	RE	DIG	BS	BA	TOT	BE	BHE	PTS
Aug. 28	Florida Gulf Coast	W, 3-0	DNP																
Aug. 29	Prairie View A&M	W, 3-0		2	1	0	2	.500	0	0	0	0	0	0	1	1	0	0	1.5
Aug. 29	USF	L, 1-3	DNP																
Sept. 4	vs. Eastern Michigan	W, 3-0		2	0	0	0	.000	0	0	1	0	1	0	0	0	0	0	0.0
Sept. 5	vs. North Dakota State	W, 3-2		4	0	0	0	.000	0	1	0	0	1	0	0	0	0	0	1.0
Sept. 5	at Northern Colorado	W, 3-0		3	1	0	1	1.000	0	1	1	0	1	0	0	0	0	0	2.0
Sept. 10	at FIU	L, 0-3		3	0	0	0	.000	0	0	0	0	1	0	0	0	0	0	0.0
Sept. 11	Middle Tennessee State	W, 3-1		3	0	0	0	.000	0	0	1	0	0	0	0	0	0	0	0.0
Sept. 12	Albany (N.Y.)	W, 3-0		3	0	0	0	.000	0	0	0	0	1	0	0	0	0	0	0.0
Sept. 18	at #19 Florida State	L, 0-3		3	0	0	0	.000	0	0	0	0	1	0	0	0	0	0	0.0
Sept. 19	vs. Notre Dame	L, 2-3		5	0	0	0	.000	0	0	0	0	2	0	0	0	0	0	0.0
Sept. 25	Virginia	W, 3-1		4	0	0	0	.000	1	1	0	1	1	0	0	0	0	0	1.0
Sept. 27	Virginia Tech	L, 2-3		5	0	0	0	.000	0	2	2	0	6	0	0	0	0	0	2.0
Oct. 2	Clemson	L, 2-3		5	0	0	1	.000	0	0	0	0	8	0	0	0	0	0	0.0
Oct. 4	Georgia Tech	W, 3-2		5	0	0	1	.000	2	1	1	0	9	0	0	0	0	0	1.0
Oct. 8	at Wake Forest	W, 3-1		4	0	0	1	.000	0	0	1	0	11	0	0	0	0	0	0.0
Oct. 9	at Duke	L, 0-3		3	0	0	1	.000	0	1	0	0	8	0	0	0	0	0	1.0

#16 Griffin Udelson • Defensive Specialist • 5-7 • Senior • Attleboro, Mass. • Bishop Feehan HS

2009 Match Highs Career Match Highs



	2009 Match Highs	Caree
Attempts:	N/A	N/A
Kills:	N/A	N/A
Hitting:	N/A	N/A
Digs:	2, vs. Virginia Tech (9/27)	Same
Aces:	1, vs. Albany (9/12)	Same
Blocks:	N/A	N/A

DATE	OPPONENT	RESULT	MS	SP	K	E	TA	PCT	A	SA	SE	RE	DIG	BS	BA	TOT	BE	BHE	PTS
Aug. 28	Florida Gulf Coast	W, 3-0	DNP																
Aug. 29	Prairie View A&M	W, 3-0		2	0	0	0	.000	0	0	0	0	0	0	0	0	0	0	0.0
Aug. 29	USF	L, 1-3	DNP																
Sept. 4	vs. Eastern Michigan	W, 3-0	DNP																
Sept. 5	vs. North Dakota State	W, 3-2	DNP																
Sept. 5	at Northern Colorado	W, 3-0		1	0	0	0	.000	0	0	0	0	0	0	0	0	0	0	0.0
Sept. 10	at FIU	L, 0-3	DNP																
Sept. 11	Middle Tennessee State	W, 3-1		1	0	0	0	.000	0	0	0	0	0	0	0	0	0	0	0.0
Sept. 12	Albany (N.Y.)	W, 3-0		2	0	0	0	.000	0	1	0	0	0	0	0	0	0	0	1.0
Sept. 18	at #19 Florida State	L, 0-3	DNP																
Sept. 19	vs. Notre Dame	L, 2-3	DNP																
Sept. 25	Virginia	W, 3-1		3	0	0	0	.000	0	0	0	0	0	0	0	0	0	0	0.0
Sept. 27	Virginia Tech	L, 2-3		5	0	0	0	.000	0	0	0	2	2	0	0	0	0	0	0.0
Oct. 2	Clemson	L, 2-3		2	0	0	0	.000	1	0	1	0	0	0	0	0	0	0	0.0
Oct. 4	Georgia Tech	W, 3-2		1	0	0	0	.000	0	0	0	0	0	0	0	0	0	0	0.0
Oct. 8	at Wake Forest	W, 3-1	DNP																
Oct. 9	at Duke	L, 0-3	DNP																



2009 Match Highs Career Match Highs

Attempts: 35, vs. Georgia Tech (10/4) Same Kills: 14, twice Same

Hitting: .333, at Florida State (9/18) .364, at Boston College (11/9/08)

DATE	OPPONENT	RESULT	MS	SP	K	E	TA	PCT	A	SA	SE	RE	DIG	BS	BA	тот	BE	вне	PTS
Aug. 28	Florida Gulf Coast	W, 3-0		2	1	0	3	.333	0	0	0	0	1	1	1	2	0	0	2.5
Aug. 29	Prairie View A&M	W, 3-0		1	1	0	2	.500	0	0	1	0	1	0	0	0	0	0	1.0
Aug. 29	USF	L, 1-3		4	5	3	10	.200	0	0	0	0	2	1	2	3	0	0	7.0
Sept. 4	vs. Eastern Michigan	W, 3-0	DNP																
Sept. 5	vs. North Dakota State	W, 3-2		2	3	1	9	.222	1	0	0	0	2	0	1	1	0	0	1.0
Sept. 5	at Northern Colorado	W, 3-0	DNP																
Sept. 10	at FIU	L, 0-3		2	3	1	7	.286	0	0	0	0	0	0	1	1	0	0	3.5
Sept. 11	Middle Tennessee State	W, 3-1		1	0	3	3	-1.000	1	0	0	0	1	0	0	0	0	0	0.0
Sept. 12	Albany (N.Y.)	W, 3-0	DNP																
Sept. 18	at #19 Florida State	L, 0-3		3	5	1	12	.333	0	0	0	0	1	0	1	1	0	0	5.5
Sept. 19	vs. Notre Dame	L, 2-3		4	1	1	5	.000	0	0	0	1	1	0	1	1	1	0	1.5
Sept. 25	Virginia	W, 3-1	*	4	2	2	8	.000	3	0	2	0	1	0	0	0	0	0	2.0
Sept. 27	Virginia Tech	L, 2-3	*	5	5	3	11	.182	0	0	0	1	0	0	1	1	1	0	5.5
Oct. 2	Clemson	L, 2-3	*	5	10	8	21	.095	2	0	0	0	2	0	0	0	0	0	10.0
Oct. 4	Georgia Tech	W, 3-2	*	5	14	6	35	.229	1	0	0	0	1	1	0	1	2	0	15.0
Oct. 8	at Wake Forest	W, 3-1		4	14	5	30	.300	0	0	0	0	2	2	5	7	2	0	18.5
Oct. 9	at Duke	L, 0-3		3	8	4	23	.174	0	0	0	0	2	0	1	1	0	0	8.5



#21 Ali Becker • Middle Blocker • 6-1 • Sophomore • Katy, Texas • Cinco Ranch HS

Awards: 2009 - Hampton Inn & Suites Northern Colorado All-Tournament Team

2009 Match Highs Career Match Highs

Attempts: 33, vs. Clemson (10/2) Same Kills: 14, at Notre Dame (9/19) Same Hitting: .500, vs. Eastern Michigan (9/4) .500, twice Digs: 5, twice Same Aces: 1, at Wake Forest (10/8) 1, twice Blocks: 10, at Wake Forest (10/8) Same


DATE	OPPONENT	RESULT	MS	SP	K	E	TA	PCT	A	SA	SE	RE	DIG	BS	BA	TOT	BE	BHE	PTS
Aug. 28	Florida Gulf Coast	W, 3-0	*	3	6	2	10	.400	0	0	1	0	1	0	0	0	0	0	6.0
Aug. 29	Prairie View A&M	W, 3-0	*	3	3	0	3	1.000	0	0	1	0	0	1	0	1	0	0	4.0
Aug. 29	USF	L, 1-3	*	4	5	1	12	.333	0	0	0	0	2	0	8	8	2	0	9.0
Sept. 4	vs. Eastern Michigan	W, 3-0	*	3	12	1	22	.500	0	0	2	0	0	0	3	3	0	0	13.5
Sept. 5	vs. North Dakota State	W, 3-2	*	5	11	3	29	.276	1	0	1	0	2	1	2	3	0	0	13.0
Sept. 5	at Northern Colorado	W, 3-0	*	3	6	2	15	.267	0	0	0	0	0	0	6	6	0	0	9.0
Sept. 10	at FIU	L, 0-3	*	3	4	1	9	.333	0	0	0	0	1	0	2	2	0	0	5.0
Sept. 11	Middle Tennessee State	W, 3-1	*	4	8	2	19	.316	1	0	1	1	5	0	5	5	0	0	10.5
Sept. 12	Albany (N.Y.)	W, 3-0	*	3	8	1	19	.368	0	0	1	0	1	0	4	4	1	0	10.0
Sept. 18	at #19 Florida State	L, 0-3	*	3	5	5	13	.000	0	0	1	0	0	1	2	3	0	0	7.0
Sept. 19	vs. Notre Dame	L, 2-3	*	5	14	3	26	.423	0	0	0	0	0	0	4	4	0	0	16.0
Sept. 25	Virginia	W, 3-1	*	4	8	2	20	.300	0	0	3	0	2	1	2	3	0	0	10.0
Sept. 27	Virginia Tech	L, 2-3	*	5	13	6	27	.259	0	0	0	0	4	0	6	6	0	0	16.0
Oct. 2	Clemson	L, 2-3	*	5	10	5	33	.152	0	0	1	0	0	1	3	4	0	0	12.5
Oct. 4	Georgia Tech	W, 3-2	*	5	5	4	12	.083	1	0	2	0	0	1	2	3	0	0	7.0
Oct. 8	at Wake Forest	W, 3-1	*	4	12	1	28	.393	0	1	0	0	5	0	10	10	0	0	18.0
Oct. 9	at Duke	L, 0-3	*	3	2	2	15	.000	0	0	0	0	2	0	0	0	0	0	2.0

#23 Nrithya Sundararaman • Right Side/Setter • 5-10 • Freshman • Naperville, Ill. • Naperville HS



	2009 Match Highs	Career Match Highs
Assists:	58, vs. Clemson (10/2)	Same
Attempts:	14, vs. North Dakota State (9/5)	Same
Kills:	8, twice	Same
Hitting:	.778, vs. Middle Tennessee State (9/11)	Same
Digs:	14, vs. Virginia (9/25)	Same
Aces:	1, four times	Same
Blocks:	6, at Wake Forest (10/8)	Same

DATE	OPPONENT	RESULT	MS	SP	K	E	TA	PCT	A	SA	SE	RE	DIG	BS	BA	TOT	BE	BHE	PTS
Aug. 28	Florida Gulf Coast	W, 3-0	*	3	2	0	8	.250	34	0	2	0	2	0	2	2	0	2	3.0
Aug. 29	Prairie View A&M	W, 3-0	*	3	5	1	6	.667	19	1	1	0	1	0	2	2	0	0	7.0
Aug. 29	USF	L, 1-3	*	4	2	2	8	.000	39	1	2	0	10	0	1	1	0	0	3.5
Sept. 4	vs. Eastern Michigan	W, 3-0		3	8	1	13	.538	0	0	0	0	0	0	0	0	0	1	8.0
Sept. 5	vs. North Dakota State	W, 3-2		5	8	3	14	.357	2	0	0	0	1	0	1	1	0	0	8.5
Sept. 5	at Northern Colorado	W, 3-0		3	5	2	12	.250	2	0	0	0	0	0	4	4	0	0	7.0
Sept. 10	at FIU	L, 0-3		3	1	1	9	.000	3	0	0	0	0	0	1	1	0	0	1.5
Sept. 11	Middle Tennessee State	W, 3-1		4	7	0	9	.778	0	0	0	0	1	0	4	4	0	0	9.0
Sept. 12	Albany (N.Y.)	W, 3-0		3	5	2	12	.250	2	0	0	0	0	0	1	1	0	0	5.5
Sept. 18	at #19 Florida State	L, 0-3		3	1	3	4	500	0	0	0	0	0	0	1	1	0	0	1.5
Sept. 19	vs. Notre Dame	L, 2-3		5	2	1	10	.100	1	0	0	0	1	0	1	1	0	1	2.5
Sept. 25	Virginia	W, 3-1	*	4	2	0	7	.286	49	1	2	0	14	1	0	1	2	0	4.0
Sept. 27	Virginia Tech	L, 2-3	*	5	3	2	8	.125	44	0	0	0	11	0	2	2	0	0	4.0
Oct. 2	Clemson	L, 2-3	*	5	2	0	7	.286	58	1	1	0	7	0	1	1	1	2	3.5
Oct. 4	Georgia Tech	W, 3-2	*	5	2	2	12	.000	54	0	0	0	9	1	4	5	0	1	5.0
Oct. 8	at Wake Forest	W, 3-1	*	4	1	1	4	.000	53	0	0	0	5	0	6	6	0	0	4.0
Oct. 9	at Duke	L, 0-3	*	3	3	1	9	.222	29	0	0	0	5	0	3	3	1	0	4.5



#32 Lici McGee • Middle Blocker • 6-3 • Junior • Warr Acres, Okla. • Putnam City HS

Awards: 2009 – Hurricane Invitational All-Tournament Team; Miami/FIU Invitational All-Tournament Team

2009 Match Highs

Career Match Highs 2, vs. UL-Monroe (8/30/08)

Same

Assists: 1, twice Attempts:

27, vs. Virginia (9/25) 14, at Wake Forest (10/8)


14, twice .778, vs. UT-Pan American (8/30/08)

Hitting: Digs: Blocks: .500, vs. Prairie View A&M (8/29) 3, vs. Virginia Tech (9/27) 9, vs. North Dakota State (9/5)

3, four times

11, vs. Florida State (9/19/08)

DATE	OPPONENT	RESULT	MS	SP	K	E	TA	PCT	A	SA	SE	RE	DIG	BS	BA	TOT	BE	BHE	PTS
Aug. 28	Florida Gulf Coast	W, 3-0	*	3	10	3	19	.368	0	0	0	0	1	1	4	5	1	0	13.0
Aug. 29	Prairie View A&M	W, 3-0	*	3	8	1	14	.500	0	0	0	0	0	0	4	4	1	0	10.0
Aug. 29	USF	L, 1-3	*	4	9	6	21	.143	0	0	0	0	1	0	2	2	1	0	10.0
Sept. 4	vs. Eastern Michigan	W, 3-0	*	3	5	0	13	.385	0	0	0	0	1	0	0	0	0	0	5.0
Sept. 5	vs. North Dakota State	W, 3-2	*	5	9	5	23	.174	0	0	0	0	1	2	7	9	0	0	14.5
Sept. 5	at Northern Colorado	W, 3-0	*	3	9	3	18	.333	1	0	0	0	0	0	2	2	0	0	10.0
Sept. 10	at FIU	L, 0-3	*	3	7	3	15	.267	0	0	0	0	2	0	4	4	1	0	9.0
Sept. 11	Middle Tennessee State	W, 3-1	*	4	9	3	20	.300	0	0	0	0	0	1	3	4	0	0	11.5
Sept. 12	Albany (N.Y.)	W, 3-0	*	3	7	3	18	.222	0	0	0	0	1	2	5	7	1	0	11.5
Sept. 18	at #19 Florida State	L, 0-3	*	3	5	2	10	.300	0	0	0	0	1	1	1	2	0	0	6.5
Sept. 19	vs. Notre Dame	L, 2-3	*	5	3	4	15	067	0	0	0	0	0	0	3	3	1	1	4.5
Sept. 25	Virginia	W, 3-1	*	4	11	3	21	.381	1	0	0	0	1	2	1	3	2	0	13.5
Sept. 27	Virginia Tech	L, 2-3	*	5	6	5	27	.037	0	0	0	0	3	3	4	7	3	0	11.0
Oct. 2	Clemson	L, 2-3	*	2	0	1	4	250	0	0	0	0	0	0	0	0	0	0	0.0
Oct. 4	Georgia Tech	W, 3-2	*	5	12	6	25	.240	0	0	0	0	0	1	5	6	0	0	15.5
Oct. 8	at Wake Forest	W, 3-1	*	4	14	3	26	.423	0	0	0	0	2	0	2	2	4	0	15.0
Oct. 9	at Duke	L, 0-3	*	3	6	2	17	.235	0	0	0	0	1	0	4	4	2	0	8.0



#36 Cassie Loessberg • Libero/Defensive Specialist • 5-7 • Senior • Sacramento, Calif. • St. Francis HS

Awards: 2009 - Hampton Inn & Suites Northern Colorado All-Tournament Team

2009 Match Highs

Career Match Highs

Hitting: Kills: Attempts: Aces: Digs:

.500, vs. Virginia (9/25) 1, vs. Virginia (9/25) 2, three times 2, twice

39, vs. North Dakota State (9/5) 6, vs. USF (8/29)

Blocks: N/A

.364, vs. Virginia (11/11/06) 10 vs. Virginia (11/11/06) 22 vs. Virginia (11/11/06) 6, vs. North Carolina (10/18/08)

49 vs. UT-Arlington (8/25/07)

6, three times 2, twice

DATE	OPPONENT	RESULT	MS	SP	K	E	TA	PCT	A	SA	SE	RE	DIG	BS	BA	TOT	BE	BHE	PTS
Aug. 28	Florida Gulf Coast	W, 3-0	*	3	0	0	1	.000	2	1	1	1	22	0	0	0	0	0	1.0
Aug. 29	Prairie View A&M	W, 3-0	*	3	0	0	0	.000	1	1	1	2	2	0	0	0	0	0	1.0
Aug. 29	USF	L, 1-3	*	4	0	0	0	.000	6	1	1	2	16	0	0	0	0	0	1.0
Sept. 4	vs. Eastern Michigan	W, 3-0	*	3	0	0	0	.000	0	0	0	1	30	0	0	0	0	0	0.0
Sept. 5	vs. North Dakota State	W, 3-2	*	5	0	1	2	500	4	0	1	0	39	0	0	0	0	0	0.0
Sept. 5	at Northern Colorado	W, 3-0	*	3	0	0	0	.000	0	0	0	1	17	0	0	0	0	0	0.0
Sept. 10	at FIU	L, 0-3	*	3	0	0	0	.000	0	0	1	0	12	0	0	0	0	0	0.0
Sept. 11	Middle Tennessee State	W, 3-1	*	4	0	0	0	.000	4	1	0	1	32	0	0	0	0	0	1.0
Sept. 12	Albany (N.Y.)	W, 3-0	*	3	0	0	0	.000	3	1	1	0	17	0	0	0	0	0	1.0
Sept. 18	at #19 Florida State	L, 0-3	*	3	0	1	1	-1.000	2	0	1	0	9	0	0	0	0	0	0.0
Sept. 19	vs. Notre Dame	L, 2-3	*	5	0	0	1	.000	6	2	1	3	20	0	0	0	0	0	2.0
Sept. 25	Virginia	W, 3-1	*	4	1	0	2	.500	2	0	0	2	27	0	0	0	0	0	1.0
Sept. 27	Virginia Tech	L, 2-3	*	5	0	0	1	.000	1	0	1	1	13	0	0	0	0	0	0.0
Oct. 2	Clemson	L, 2-3	*	5	0	0	1	.000	2	2	1	1	28	0	0	0	0	0	2.0
Oct. 4	Georgia Tech	W, 3-2	*	5	0	0	1	.000	2	0	1	0	32	0	0	0	0	0	0.0
Oct. 8	at Wake Forest	W, 3-1	*	4	0	0	0	.000	2	1	1	0	22	0	0	0	0	0	1.0
Oct. 9	at Duke	L, 0-3	*	3	0	0	2	.000	2	0	0	1	15	0	0	0	0	0	0.0



Volleyball Box Score 2009 University of Miami Volleyball Clemson vs Miami (Oct 02, 2009 at Coral Gables, Fla.)



_	

				At	tack			Sei	rve			1	Block	(
##	Clemson	s	K	E	TA	Pct	Ast	SA	SE	RE	Dig	BS	BA	BE	BHE	Pts
2	Adeleye,Sandra	5	18	4	33	.424	0	0	0	0	3	1	6	1	0	22.0
9	Ozdemir,Cansu	5	0	- 1	2	500	- 1	0	0	0	3	0	0	0	0	0.0
13	Proctor,Lia	5	19	8	71	.155	- 1	0	2	0	12	1	4	0	0	22.0
14	Patzin, Natalie	5	9	- 1	23	.348	2	1	4	3	13	0	0	0	0	10.0
15	Murphy,Kelsey	5	1	0	8	.125	56	1	0	0	17	0	3	- 1	1	3.5
16	Rand, Alexa	5	9	4	16	.312	0	0	0	0	2	1	4	- 1	0	12.0
4	Williams, Jessica	4	8	2	16	.375	1	0	- 1	1	6	0	3	2	0	9.5
5	Mirutenko, Tanya	1	0	0	0	.000	0	0	- 1	0	0	0	0	0	0	0.0
6	Yaz,Serenat	2	0	0	0	.000	0	0	0	0	0	0	0	0	0	0.0
7	Ege,Didem	5	0	0	0	.000	0	0	0	2	24	0	0	0	0	0.0
	Team									1						
	Totals	5	64	20	169	260	61	2	8	7	80	3	20	5	1 1	79 N

TOTAL	TEAM	BLOCKS	. 13 (

K	Е	TΑ	Pct	Sideout	Pct							
9	3	27	.222	12-25	47%	SET SCORES	1	2	3	4	5	Team Records:
12	8	43	.093	11-24	45%	Clemson (3)	23	22	25	25	15	11-4, 2-2 ACC
15	1	31	.452	17-22	77%	Miami (2)	25	25	21	22	13	8-6, 1-3 ACC
17	4	40	.325	15-22	68%							
11	4	28	.250	7-14	50%							
	9 12 15 17	9 3 12 8 15 1 17 4	9 3 27 12 8 43 15 1 31 17 4 40	9 3 27 .222 12 8 43 .093 15 1 31 .452 17 4 40 .325	9 3 27 .222 12-25 12 8 43 .093 11-24 15 1 31 .452 17-22 17 4 40 .325 15-22	12 8 43 .093 11-24 45% 15 1 31 .452 17-22 77% 17 4 40 .325 15-22 68%	9 3 27 .222 12-25 47% SET SCORES 12 8 43 .093 11-24 45% Clemson (3) 15 1 31 .452 17-22 77% Miami (2) 17 4 40 .325 15-22 68%	9 3 27 .222 12-25 47% SET SCORES 1 12 8 43 .093 11-24 45% Clemson (3) 23 15 1 31 .452 17-22 77% Miami (2) 25 17 4 40 .325 15-22 68%	9 3 27 .222 12-25 47% SET SCORES 1 2 12 8 43 .093 11-24 45% Clemson (3) 23 22 15 1 31 .452 17-22 77% Miami (2) 25 25 17 4 40 .325 15-22 68%	9 3 27 .222 12-25 47% SET SCORES 1 2 3 12 8 43 .093 11-24 45% Clemson (3) 23 22 25 15 1 13 .452 17-22 77% Miami (2) 25 25 21 17 4 40 .325 15-22 68% 4	9 3 27 .222 12-25 47% SET SCORES 1 2 3 4 12 8 43 .093 11-24 45% Clemson (3) 23 22 25 25 15 1 31 .452 17-22 77% Miami (2) 25 25 25 21 22 17 4 40 .325 15-22 68%	9 3 27 .222 12-25 47% SET SCORES 1 2 3 4 5 12 8 43 .093 11-24 45% Clemson (3) 23 22 25 25 15 15 1 31 452 17-22 77% Miami (2) 25 25 21 22 13 17 4 40 .325 15-22 68%

				At	tack			Se	rve			1	Block	(
##	Miami	s	K	E	TA	Pct	Ast	SA	SE	RE	Dig	BS	BA	BE	BHE	Pts
2	Lane Carico	5	36	11	83	.301	0	1	3	0	17	0	1	0	0	37.5
6	Maria Andersson	5	5	5	25	.000	1	3	3	1	12	0	2	0	0	9.0
17	Christine Williamson	5	10	8	21	.095	2	0	0	0	2	0	0	0	0	10.0
21	Ali Becker	5	10	5	33	.152	0	0	- 1	0	0	1	3	0	0	12.5
23	Nrithya Sundararaman	5	2	0	7	.286	58	1	- 1	0	7	0	- 1	- 1	2	3.5
32	Lici McGee	2	0	1	4	250	0	0	0	0	0	0	0	0	0	0.0
4	Ariell Cooke	5	6	0	14	.429	0	0	0	0	4	3	- 1	- 1	0	9.5
12	Lizzie Hale	5	0	0	1	.000	0	0	0	0	8	0	0	0	0	0.0
16	Griffin Udelson	2	0	0	0	.000	1	0	- 1	0	0	0	0	0	0	0.0
36	Cassie Loessberg	5	0	0	1	.000	2	2	- 1	1	28	0	0	0	0	2.0
	Totals	5	69	30	189	.206	64	7	10	2	78	4	8	2	2	84.0

Team Attack By Set

Set	K	Ε	ŤΑ	Pct	Sideout	Pct
1	16	9	36	.194	12-23	52%
2	13	7	50	.120	12-23	52%
3	15	6	35	.257	16-24	66%
4	16	5	39	.282	15-25	60%
5	9	3	29	.207	6-14	42%

TOTAL TEAM BLOCKS: 8.0

Site: Coral Gables, Fla. (James Knight Complex)
Date: Oct 02, 2009 Attend: 831 Time: 2:22
Referees: Mike Carter, Sue Wainio-Oato
Next UM Match: vs. Georgia Tech (Oct. 4) at 1 p.m.

	1	2	3	4	5	Total
Tie scores	6	8	7	11	4	36
Lead changes	2	4	3	2	2	13



Volleyball Box Score 2009 University of Miami Volleyball Georgia Tech vs Miami (Oct 04, 2009 at Coral Gables, Fla.)



				At	tack			Se	ve			E	Block	(
##	Georgia Tech	s	K	E	TA	Pct	Ast	SA	SE	RE	Dig	BS	BA	BE	BHE	Pts
2	Asia Stawicka	5	4	2	15	.133	0	0	0	0	1	1	3	0	0	6.5
5	Monique Mead	5	18	6	38	.316	0	0	3	0	10	1	2	5	1	20.0
11	Bailey Hunter	5	10	12	52	038	1	0	- 1	0	3	1	- 1	- 1	0	11.5
15	Brittany Roderick	5	12	4	21	.381	0	0	4	0	5	0	1	0	0	12.5
23	Susan Carlson	5	6	1	12	.417	4	2	2	2	13	0	0	0	0	8.0
25	Mary Ashley Tippins	5	2	2	10	.000	60	0	3	0	10	1	1	0	0	3.5
3	Jordan McCullers	5	0	0	0	.000	4	0	0	1	20	0	0	0	0	0.0
9	Hannah Tucci	5	0	0	0	.000	0	0	2	0	8	0	0	0	0	0.0
10	Chrissy DeMichelis	5	17	5	42	.286	0	0	0	0	1	1	0	0	0	18.0
	Totals	5	69	32	190	.195	69	2	15	3	71	5	8	6	1	80.0

Team	Attac	k E	By S	et	
Set	K	Ε	ŤΑ	Pct	Sid

1	9	8	37	.027	11-24	45%
2	20	4	42	.381	17-25	68%
3	21	11	47	.213	16-30	53%
4	14	4	45	.222	16-26	61%
5	5	5	19	.000	7-15	46%

TOTAL TEAM BLOCKS: 9.0

17-25	68%	Georgia Tech (2)	22	26	29	27	9	10-5, 4-1 ACC
16-30	53%	Miami (3)	25	24	31	25	15	9-6, 2-3 ACC
16-26	61%							
7-15	46%							
		1						
		Attack	Ser	ve			l B	lock

				At	tack			Se	rve			1	Block	(
##	Miami	s	K	E	TA	Pct	Ast	SA	SE	RE	Dig	BS	ВА	BE	BHE	Pts
2	Lane Carico	5	30	8	72	.306	0	0	- 1	0	16	0	1	- 1	0	30.5
6	Maria Andersson	5	2	4	18	111	0	2	3	1	7	0	1	0	0	4.5
17	Christine Williamson	5	14	6	35	.229	1	0	0	0	1	1	0	2	0	15.0
21	Ali Becker	5	5	4	12	.083	1	0	2	0	0	1	2	0	0	7.0
23	Nrithya Sundararaman	5	2	2	12	.000	54	0	0	0	9	1	4	0	1	5.0
32	Lici McGee	5	12	6	25	.240	0	0	0	0	0	1	5	0	0	15.5
4	Ariell Cooke	5	3	2	10	.100	3	0	0	0	1	1	1	0	0	4.5
12	Lizzie Hale	5	0	0	1	.000	2	1	- 1	0	9	0	0	0	0	1.0
16	Griffin Udelson	1	0	0	0	.000	0	0	0	0	0	0	0	0	0	0.0
36	Cassie Loessberg	5	0	0	1	.000	2	0	- 1	0	32	0	0	0	0	0.0
	Team									1						
	Totals	5	68	32	186	.194	63	3	8	2	75	5	14	3	1	83.0

TOTAL TEAM BLOCKS: 12.0

	Set	K	Ε	TΑ	Pct	Sideout	Pct
ĺ	1	14	10	47	.085	12-23	52%
	2	17	5	37	.324	16-25	63%
	3	13	8	43	.116	17-30	56%
	4	17	7	46	.217	15-26	57%
	5	7	2	13	.385	7-9	77%

Team Attack By Set

Site: Coral Gables, Fla. (James Knight Complex)
Date: Oct 04, 2009 Attend: 291 Time: 2:35
Referees: Sue Wainio-Oato, Mike Carter

	1	2	3	4	5	Total
Tie scores	8	15	13	10	- 1	47
Lead changes	5	3	7	4	- 1	20



Volleyball Box Score 2009 University of Miami Volleyball



Miami vs Wake Forest (Oct 08, 2009 at Winston-Salem, N.C.)

				At	tack			Se	rve			E	Block			
##	Miami	S	K	Е	TA	Pct	Ast	SA	SE	RE	Dig	BS	ВА	BE	BHE	Pts
2	Lane Carico	4	22	2	56	.357	0	0	0	1	22	0	1	- 1	0	22.5
4	Ariell Cooke	4	2	0	8	.250	2	0	0	0	2	1	0	0	0	3.0
6	Maria Andersson	4	0	0	5	.000	0	0	2	0	4	0	0	0	0	0.0
21	Ali Becker	4	12	1	28	.393	0	1	0	0	5	0	10	0	0	18.0
23	Nrithya Sundararaman	4	1	1	4	.000	53	0	0	0	5	0	6	0	0	4.0
32	Lici McGee	4	14	3	26	.423	0	0	0	0	2	0	2	4	0	15.0
12	Lizzie Hale	4	0	0	1	.000	0	0	- 1	0	11	0	0	0	0	0.0
17	Christine Williamson	4	14	5	30	.300	0	0	0	0	2	2	5	2	0	18.5
36	Cassie Loessberg	4	0	0	0	.000	2	1	- 1	0	22	0	0	0	0	1.0
	Totals	4	65	12	158	.335	57	2	4	1	75	3	24	7	0	82.0

TOTAL TEAM BLOCKS: 15.0

Team	Atta	ck By S	et					TC	OTAL	TEA	M BLOCKS: 15.0
Set	K	E TA	Pct	Sideout	Pct						
1	17	2 43	.349	14-20	69%	SET SCORES	1	2	3	4	Team Records:
2	16	1 33	.455	11-16	68%	Miami (3)	25	25	24	25	10-6 (3-3 ACC)
3	18	6 50	.240	15-25	60%	Wake Forest (1)	20	15	26	18	6-11 (4-2 ACC)
4	1.4	2 22	244	12 10	620/						

				At	tack			Sei	ve				Block	ī		
##	Wake Forest S	3	K	Е	TA	Pct	Ast	SA	SE	RE	Dig	BS	ВА	BE	BHE	Pts
1	Carlin Salmon 4	1	8	5	26	.115	0	0	0	0	3	0	0	0	0	8.0
3	Kadija Fornah 4	1	16	4	39	.308	0	0	0	1	4	0	0	- 1	0	16.0
4	Andrea Beck 4	1	11	5	24	.250	0	0	0	0	1	2	0	0	0	13.0
5	Abby Miller 4	1	0	0	0	.000	2	0	- 1	0	11	0	0	0	0	0.0
12	Kristen White 4	1	17	5	46	.261	0	1	0	0	9	0	0	- 1	0	18.0
16	Kelsey Jones 4	1	2	1	5	.200	43	0	0	0	13	0	0	- 1	1	2.0
6	Lauren McIntyre 4	1	5	7	25	080	0	0	0	0	1	0	0	- 1	0	5.0
21	Cambrey Oehler 4	1	1	1	8	.000	0	0	- 1	0	11	0	0	0	0	1.0
22	Megan Thornberry 4	1	0	0	1	.000	6	0	0	1	16	0	0	0	0	0.0
	Totals 4	1	60	28	174	.184	51	1	2	2	69	2	0	4	1	63.0

Team Attack By Set

Set	K	Ε	ŤΑ	Pct	Sideout	Pct
1	14	8	48	.125	14-25	56%
2	12	6	36	.167	10-24	41%
3	19	5	48	.292	16-25	63%
4	15	9	42	.143	11-24	45%

TOTAL TEAM BLOCKS: 2.0

Site: Winston-Salem, N.C. (Reynolds Gym) Date: Oct 08, 2009 Attend: 253 Time: 1:50 Referees: Ronnie Mutter, Wade Brence

	1	2	3	4	Total
Tie scores	8	4	6	10	28
Lood abangon	2	4	2	c	10



Volleyball Box Score 2009 University of Miami Volleyball Miami vs Duke (Oct 09, 2009 at Durham, N.C.)



		Attack					Serve				E		(
##	Miami	s	K	Е	TA	Pct	Ast	SA	SE	RE	Dig	BS	ВА	BE	BHE	Pts
2	Lane Carico	3	15	4	48	.229	- 1	0	0	1	13	0	1	0	0	15.5
4	Ariell Cooke	3	2	1	7	.143	0	0	0	0	0	0	0	0	0	2.0
6	Maria Andersson	3	0	- 1	10	100	- 1	1	- 1	0	8	0	0	0	0	1.0
21	Ali Becker	3	2	2	15	.000	0	0	0	0	2	0	0	0	0	2.0
23	Nrithya Sundararaman	3	3	- 1	9	.222	29	0	0	0	5	0	3	- 1	0	4.5
32	Lici McGee	3	6	2	17	.235	0	0	0	0	1	0	4	2	0	8.0
5	Jenna Berkley	2	0	0	3	.000	0	0	0	1	0	0	0	0	0	0.0
12	Lizzie Hale	3	0	0	- 1	.000	0	1	0	0	8	0	0	0	0	1.0
17	Christine Williamson	3	8	4	23	.174	0	0	0	0	2	0	- 1	0	0	8.5
36	Cassie Loessberg	3	0	0	2	.000	2	0	0	1	15	0	0	0	0	0.0
	Team						2									
	Totals	3 36 15 135 .156 33			2	1	5	54	0	9	3	0	42.5			

Team	Atta	ck I	By S	et					TC	DTAL	TEAM BLOCKS: 4.5
Set	K	Ε	ŤΑ	Pct	Sideout	Pct					
1	13	5	46	.174	12-24	50%	SET SCORES	1	2	3	Team Records:
2	9	6	46	.065	11-25	43%	Miami (0)	22	17	23	10-7, 3-4 ACC
3	14	4	43	.233	15-24	62%	Duke (3)	25	25	25	16-2, 6-0 ACC

		Attack					Serve		BI		Block	ī.				
##	Duke S	L	K	Е	TA	Pct	Ast	SA	SE	RE	Dig	BS	ВА	BE	BHE	Pts
2	Becci Burling 3	П	14	8	32	.188	- 1	0	2	0	4	2	2	1	0	17.0
9	Rachael Moss 3		19	1	47	.383	- 1	0	2	0	12	0	0	0	0	19.0
10	Kellie Catanach 3		3	- 1	7	.286	39	0	0	0	9	0	0	0	0	3.0
11	Christiana Gray 3		9	0	14	.643	1	0	0	0	2	1	0	0	0	10.0
13	Sophia Dunworth 3		6	3	22	.136	1	0	0	0	0	0	1	0	0	6.5
14	Alex Sall 3	-	0	0	0	.000	2	0	0	0	13	0	0	0	0	0.0
3	Amanda Robertson 3		2	2	14	.000	- 1	1	- 1	0	3	0	1	0	0	3.5
4	Claire Smalzer 3		0	1	2	500	4	1	- 1	2	20	0	0	0	0	1.0
15	Nailah Waterfield 3		0	0	2	.000	0	3	2	0	9	0	0	0	0	3.0
	Totals 3	T	53	16	140	.264	50	5	8	2	72	3	4	1	0	63.0

K	Ε	ŤΑ	Pct	Sideout	P
18	6	52	.231	13-23	56
15	5	42	.238	11-17	64
20	5	46	.326	16-24	66
	18 15	K E 18 6 15 5	K E TA 18 6 52 15 5 42	18 6 52 .231 15 5 42 .238	K E TA Pct Sideout 18 6 52 .231 13-23 15 5 42 .238 11-17

TOTAL TEAM BLOCKS: 5.0

Site: Durham, N.C. (Cameron Indoor) Date: Oct 09, 2009 Attend: 329 Time: 1:34 Referees: Michael H. DeNardo, Fish Gupton

		_ ∠	<u> </u>	Total
Tie scores	6	0	6	12
Lead changes	3	0	2	5



2009 University of Miami Volleyball Miami Overall Team Statistics (as of Oct 12, 2009) All matches



Overall record: 10-7 Conf: 3-4 Home: 6-3 Away: 2-3 Neutral: 2-1

Team Statistics				UM		OPP
ATTACK						
Kills				859		863
Errors				329		378
Total Attacks				2289		2434
Attack Pct				.232		.199
Kills/Set				13.2		13.3
SET						
Assists				790		790
Attempts				2256		2374
Assist Pct				.350		.333
Assists/Set				12.2		12.2
SERVE						
Aces				65		60
Errors				107		134
Attempts				1481		1404
Serve Pct				.928		.905
Aces/Set				1.0		0.9
SERVE RECEPTIONS						
Errors				60		65
Errors/Set				0.9		1.0
Attempts				1268		1371
Reception Pct				.953		.953
DEFENSE				.000		.000
Digs				1016		960
Digs/Set				15.6		14.8
BLOCKING				10.0		1 1.0
Block Solo				44		41
Block Assist				229		155
Total Blocks				58.5		118.5
Blocks/Set				2.4		1.8
Block Errors				49		35
Ball handling errors				12		18
ATTENDANCE				12		10
Total				4241		2959
Dates/Avg Per Date				9/471		5/592
				3/47 1		3/392
Neutral site #/Avg						
Current win streak Home win streak				0		-
Home win streak				1		-
Match wins by #sets	1st	2nd	3rd	4th	5th	Total
Miami	0	0	5	3	2	10
Opponents	0	0	3	1	3	7
орренение	Ū	ŭ		•		•
Sets won by set	1st	2nd	3rd	4th	5th	Total
Miami	12	9	10	4	2	37
Opponents	5	8	7	5	3	28
Points by set	4-4	ا ۔ ۵۰۰	ا د د	441-	E41-	Total
Miami	1st 411	2nd	3rd	4th 211	5th 67	<u>Total</u> 1481
		392	400			
Opponents	367	387	381	199	60	1394



2009 University of Miami Volleyball Miami Overall Individual Statistics (as of Oct 12, 2009) All matches



Overall record: 10-7 Conf: 3-4 Home: 6-3 Away: 2-3 Neutral: 2-1

				Attack						Se	t		Serve					
##	Player	sp	mp-ms	k	k/s	е	ta	pct	а	a/s	ta	pct	sa	sa/s	se	ta	pct	
2	Lane Carico	65	17-17	280	4.31	98	733	.248	13	0.20	84	.155	12	0.18	27	243	.889	
4	Ariell Cooke	36	13-2	20	0.56	11	66	.136	8	0.22	21	.381	0	0.00	1	13	.923	
5	Jenna Berkley	6	3-0	0	0.00	1	6	167	0	0.00	0	.000	0	0.00	0	0	.000	
6	Maria Andersson	65	17-17	34	0.52	17	134	.127	13	0.20	87	.149	22	0.34	24	260	.908	
9	Katie Gallagher	29	8-8	28	0.97	3	70	.357	299	10.31	698	.428	3	0.10	8	100	.920	
11	Genny Mayhew	38	11-11	101	2.66	43	312	.186	12	0.32	52	.231	5	0.13	1	163	.994	
12	Lizzie Hale	54	15-0	2	0.04	0	7	.286	3	0.06	20	.150	7	0.13	7	181	.961	
16	Griffin Udelson	17	8-0	0	0.00	0	0	.000	1	0.06	2	.500	1	0.06	3	38	.921	
17	Christine Williamson	45	14-4	72	1.60	38	179	.190	8	0.18	25	.320	0	0.00	3	8	.625	
21	Ali Becker	65	17-17	132	2.03	41	312	.292	3	0.05	14	.214	1	0.02	13	91	.857	
23	Nrithya Sundararaman	65	17-9	59	0.91	22	152	.243	389	5.98	1060	.367	4	0.06	8	100	.920	
32	Lici McGee	62	17-17	130	2.10	53	306	.252	2	0.03	14	.143	0	0.00	0	0	.000	
36	Cassie Loessberg	65	17-0	1	0.02	2	12	083	39	0.60	178	.219	10	0.15	12	284	.958	
	MIAMI	65	17-17	859	13.22	329	2289	.232	790	12.15	2256	.350	65	1.00	107	1481	.928	
	Opponents	65	17-17	863	13.28	378	2434	.199	790	12.15	2374	.333	60	0.92	134	1404	.905	

				Recept		Di	g	Blocking						Points		
##	Player	sp	re	ta	pct	dig	dig/s	bs	ba	total	blk/s	be	bhe	pts	pts/s	
2	Lane Carico	65	11	302	.964	220	3.38	7	18	25	0.38	10	0	308.0	4.74	
4	Ariell Cooke	36	0	4	1.000	9	0.25	5	6	11	0.31	3	1	28.0	0.78	
5	Jenna Berkley	6	1	1	.000	0	0.00	0	1	1	0.17	0	0	0.5	0.08	
6	Maria Andersson	65	10	258	.961	114	1.75	2	8	10	0.15	1	0	62.0	0.95	
9	Katie Gallagher	29	0	0	.000	57	1.97	0	22	22	0.76	3	2	42.0	1.45	
11	Genny Mayhew	38	9	202	.955	86	2.26	4	15	19	0.50	2	1	117.5	3.09	
12	Lizzie Hale	54	1	86	.988	51	0.94	0	1	1	0.02	0	0	9.5	0.18	
16	Griffin Udelson	17	0	0	.000	2	0.12	0	0	0	0.00	0	0	1.0	0.06	
17	Christine Williamson	45	2	19	.895	17	0.38	5	14	19	0.42	6	0	84.0	1.87	
21	Ali Becker	65	1	2	.500	25	0.38	6	59	65	1.00	3	0	168.5	2.59	
23	Nrithya Sundararaman	65	0	1	1.000	67	1.03	2	34	36	0.55	4	7	82.0	1.26	
32	Lici McGee	62	0	3	1.000	15	0.24	13	51	64	1.03	17	1	168.5	2.72	
36	Cassie Loessberg	65	16	380	.958	353	5.43	0	0	0	0.00	0	0	11.0	0.17	
-	TEAM	-	9	-	-	-	-	-	-	-	-	-		-	-	
	MIAMI	65	60	1268	.953	1016	15.63	44	229	158.5	2.44	49	12	1082.5	16.65	
	Opponents	65	65	1371	.953	960	14.77	41	155	118.5	1.82	35	18	1041.5	16.02	



2009 University of Miami Volleyball Miami Combined Team Statistics (as of Oct 12, 2009) All matches



RECORD:	OVERALL	HOME	AWAY	NEUTRAL
ALL GAMES	10-7	6-3	2-3	2-1
CONFERENCE	3-4	2-2	1-2	0-0
NON-CONFERENCE	7-3	4-1	1-1	2-1

			Attack		Set Serve			Dig			Blocking											
##	Player	sp	k	k/s	е	ta	pct	a	a/s	sa	se	sa/s	re	dig	dig/s	bs	ba	total	blk/s	be	bhe	points
2	Lane Carico	65	280	4.31	98	733	.248	13	0.20	12	27	0.18	11	220	3.38	7	18	25	0.38	10	0	308.0
4	Ariell Cooke	36	20	0.56	11	66	.136	8	0.22	0	1	0.00	0	9	0.25	5	6	11	0.31	3	1	28.0
5	Jenna Berkley	6	0	0.00	1	6	167	0	0.00	0	0	0.00	1	0	0.00	0	1	1	0.17	0	0	0.5
6	Maria Andersson	65	34	0.52	17	134	.127	13	0.20	22	24	0.34	10	114	1.75	2	8	10	0.15	1	0	62.0
9	Katie Gallagher	29	28	0.97	3	70	.357	299	10.31	3	8	0.10	0	57	1.97	0	22	22	0.76	3	2	42.0
11	Genny Mayhew	38	101	2.66	43	312	.186	12	0.32	5	1	0.13	9	86	2.26	4	15	19	0.50	2	1	117.5
12	Lizzie Hale	54	2	0.04	0	7	.286	3	0.06	7	7	0.13	1	51	0.94	0	1	1	0.02	0	0	9.5
16	Griffin Udelson	17	0	0.00	0	0	.000	1	0.06	1	3	0.06	0	2	0.12	0	0	0	0.00	0	0	1.0
17	Christine Williamson	45	72	1.60	38	179	.190	8	0.18	0	3	0.00	2	17	0.38	5	14	19	0.42	6	0	84.0
21	Ali Becker	65	132	2.03	41	312	.292	3	0.05	1	13	0.02	1	25	0.38	6	59	65	1.00	3	0	168.5
23	Nrithya Sundararaman	65	59	0.91	22	152	.243	389	5.98	4	8	0.06	0	67	1.03	2	34	36	0.55	4	7	82.0
32	Lici McGee	62	130	2.10	53	306	.252	2	0.03	0	0	0.00	0	15	0.24	13	51	64	1.03	17	1	168.5
36	Cassie Loessberg	65	1	0.02	2	12	083	39	0.60	10	12	0.15	16	353	5.43	0	0	0	0.00	0	0	11.0
	TEAM	-	-	-	-	-	-	-	-	-	-	-	9	-	-	-	-	-	-	-	-	-
	MIAMI	65	859	13.22	329	2289	.232	790	12.15	65	107	1.00	60	1016	15.63	44	229	158.5	2.44	49	12	1082.5
	Opponents	65	863	13.28	378	2434	.199	790	12.15	60	134	0.92	65	960	14.77	41	155	118.5	1.82	35	18	1041.5

Team Statistics	UM	OPP
ATTACK		
Kills	859	863
Errors	329	378
Total Attacks	2289	2434
Attack Pct	.232	.199
Kills/Set	13.2	13.3
SET		
Assists	790	790
Attempts	2256	2374
Assist Pct	.350	.333
Assists/Set	12.2	12.2
SERVE		
Aces	65	60
Errors	107	134
Attempts	1481	1404
Serve Pct	.928	.905
Aces/Set	1.0	0.9
SERVE RECEPTIONS		
Errors	60	65
Errors/Set	0.9	1.0
Attempts	1268	1371
Reception Pct	.953	.953
DEFENSE		
Digs	1016	960
Digs/Set	15.6	14.8
BLOCKING		
Block Solo	44	41
Block Assist	229	155
Total Blocks	158.5	118.5
Blocks/Set	2.4	1.8
Block Errors	49	35
Ball handling errors	12	18
ATTENDANCE		
Total	4241	2959
Dates/Avg Per Date	9/471	5/592
Neutral site #/Avg	3/101	
Current win streak	0	-
Home win streak	1	-

Date	Opponent		Score	Score by set	Att.
!Aug 28	FLORIDA GULF COAST	W	3-0	25-20,25-17,25-17	471
!Aug 29	PRAIRIE VIEW A&M	W	3-0	25-8,25-17,25-16	329
!Aug 29	USF	L	1-3	18-25,24-26,25-18,22-25	504
\$Sep 04	vs Eastern Michigan	W	3-0	25-19,25-21,25-21	102
\$Sep 05	vs North Dakota State	W	3-2	25-18,22-25,20-25,25-10,15-6	116
\$Sep 05	at Northern Colorado	W	3-0	25-23,26-24,26-24	408
%Sep 10	at FIU	L	0-3	24-26,24-26,17-25	857
%Sep 11	MIDDLE TENNESSEE ST.	W	3-1	23-25,26-24,25-17,25-19	521
%Sep 12	ALBANY	W	3-0	25-22,25-21,25-20	419
*Sep 18	at #19 Florida State	L	0-3	20-25,15-25,17-25	1112
Sep 19	vs Notre Dame	L	2-3	25-17,25-23,21-25,15-25,13-15	86
*Sep 25	VIRGINIA	W	3-1	25-22,18-25,25-21,25-21	571
*Sep 27	VIRGINIA TECH	L	2-3	29-27,21-25,25-22,27-29,11-15	304
*Oct 02	CLEMSON	L	2-3	25-23,25-22,21-25,22-25,13-15	831
*Oct 04	GEORGIA TECH	W	3-2	25-22,24-26,31-29,25-27,15-9	291
*Oct 08	at Wake Forest	W	3-1	25-20,25-15,24-26,25-18	253
*Oct 09	at Duke	L	0-3	22-25,17-25,23-25	329

^{* =} Atlantic Coast Conference match

Record in 3-set matches: 5-3 Record in 4-set matches: 3-1 Record in 5-set matches: 2-3

^{! =} Hurricane Invitational (Coral Gables, Fla.)
\$ = Hampton Inn & Suites Tournament (Greeley, Colo.)
% = Miami/FIU Invitational (Coral Gables, Fla.)



2009 University of Miami Volleyball Miami Team Match-by-Match (as of Oct 12, 2009) All matches



				att	ack			set			sei	ve		1	recept				block	king				
Date	Opponent	sp	k	е	ta	pct	a	ta	pct	sa	se	ta	pct	re	ta	pct	dig	bs	ba	be	total	bhe	points	score
Aug 28, 2009	FLORIDA GULF COAST	3	44	14	108	.278	38	108	.352	4	6	74	.919	2	51	.961	58	2	8	1	6.0	2	54.0	3-0
Aug 29, 2009	PRAIRIE VIEW A&M	3	30	6	57	.421	23	51	.451	12	6	75	.920	4	33	.879	17	2	10	2	7.0	0	49.0	3-0
Aug 29, 2009	USF	4	52	26	130	.200	47	128	.367	3	4	91	.956	5	87	.943	44	2	20	5	12.0	1	67.0	1-3
Sep 04, 2009	vs Eastern Michigan	3	52	13	118	.331	48	120	.400	1	9	74	.878	2	64	.969	55	1	6	0	4.0	1	57.0	3-0
Sep 05, 2009	vs North Dakota State	5	67	27	186	.215	62	193	.321	4	8	108	.926	1	78	.987	113	4	18	0	13.0	0	84.0	3-2
Sep 05, 2009	at Northern Colorado	3	42	20	109	.202	35	105	.333	1	9	76	.882	3	70	.957	39	1	16	0	9.0	0	52.0	3-0
Sep 10, 2009	at FIU	3	34	13	102	.206	32	91	.352	2	2	66	.970	3	67	.955	48	1	12	2	7.0	0	43.0	0-3
Sep 11, 2009	MIDDLE TENNESSEE ST.	4	56	17	133	.293	54	124	.435	5	11	98	.888	5	70	.929	57	3	19	1	12.5	1	73.5	3-1
Sep 12, 2009	ALBANY	3	44	12	125	.256	43	109	.394	3	6	73	.918	3	62	.952	52	2	18	6	11.0	1	58.0	3-0
Sep 18, 2009	at Florida State	3	28	24	91	.044	28	101	.277	1	5	53	.906	3	68	.956	37	3	6	1	6.0	0	35.0	0-3
Sep 19, 2009	vs Notre Dame	5	57	21	144	.250	54	152	.355	5	3	99	.970	11	93	.882	74	1	14	3	8.0	2	70.0	2-3
Sep 25, 2009	VIRGINIA	4	61	19	148	.284	59	149	.396	5	9	92	.902	5	84	.940	74	5	6	7	8.0	0	74.0	3-1
Sep 27, 2009	VIRGINIA TECH	5	54	28	170	.153	50	169	.296	5	6	113	.947	3	99	.970	66	5	21	6	15.5	1	74.5	2-3
Oct 02, 2009	CLEMSON	5	69	30	189	.206	64	188	.340	7	10	107	.907	2	101	.980	78	4	8	2	8.0	2	84.0	2-3
Oct 04, 2009	GEORGIA TECH	5	68	32	186	.194	63	186	.339	3	8	120	.933	2	98	.980	75	5	14	3	12.0	1	83.0	3-2
Oct 08, 2009	at Wake Forest	4	65	12	158	.335	57	154	.370	2	4	98	.959	1	78	.987	75	3	24	7	15.0	0	82.0	3-1
Oct 09, 2009	at Duke	3	36	15	135	.156	33	128	.258	2	1	64	.984	5	65	.923	54	0	9	3	4.5	0	42.5	0-3
		65	859	329	2289	.232	790	2256	.350	65	107	1481	.928	60	1268	.953	1016	44	229	49	158.5	12	1082.5	
Opponents		65	863	378	2434	.199	790	2374	.333	60	134	1404	.905	65	1371	.953	960	41	155	35	118.5	18	1041.5	

Sets played: 65 Kills per set: 13.22 Assists per set: 12.15 Service aces per set: 1.00 Digs per set: 15.63 Blocks per set: 2.44 Points per set: 16.65 Ball handling errors per set: 0.18 Reception errors per set: 0.92



2009 University of Miami Volleyball Miami Opponent Match-by-Match (as of Oct 12, 2009) All matches



OPPONENT STATS

				atta	ack			set			ser	ve		1	ecept				block	king				
Date	Opponent	sp	k	е	ta	pct	a	ta	pct	sa	se	ta	pct	re	ta	pct	dig	bs	ba	be	total	bhe	points	score
Aug 28, 2009	FLORIDA GULF COAST	3	29	19	113	.088	27	111	.243	2	4	55	.927	4	68	.941	44	2	6	1	5.0	2	36.0	3-0
Aug 29, 2009	PRAIRIE VIEW A&M	3	24	21	66	.045	23	72	.319	4	9	42	.786	12	68	.824	20	1	4	0	3.0	2	31.0	3-0
Aug 29, 2009	USF	4	58	25	140	.236	52	137	.380	5	6	94	.936	3	87	.966	45	4	17	4	12.5	2	75.5	1-3
Sep 04, 2009	vs Eastern Michigan	3	35	17	113	.159	33	113	.292	2	2	66	.970	1	64	.984	46	0	4	0	2.0	2	39.0	3-0
Sep 05, 2009	vs North Dakota State	5	44	26	191	.094	41	192	.214	1	5	83	.940	4	100	.960	82	1	8	0	5.0	0	50.0	3-2
Sep 05, 2009	at Northern Colorado	3	37	25	116	.103	35	122	.287	3	3	74	.959	1	67	.985	40	1	10	0	6.0	0	46.0	3-0
Sep 10, 2009	at FIU	3	58	18	132	.303	53	113	.469	3	9	76	.882	2	64	.969	50	1	8	0	5.0	0	66.0	0-3
Sep 11, 2009	MIDDLE TENNESSEE ST.	4	51	18	138	.239	47	133	.353	5	16	86	.814	5	87	.943	50	0	8	0	4.0	2	60.0	3-1
Sep 12, 2009	ALBANY	3	40	23	122	.139	39	113	.345	3	4	66	.939	3	67	.955	62	1	6	1	4.0	1	47.0	3-0
Sep 18, 2009	at Florida State	3	40	17	106	.217	32	99	.323	3	6	74	.919	1	47	.979	34	3	20	1	13.0	0	56.0	0-3
Sep 19, 2009	vs Notre Dame	5	67	22	174	.259	59	169	.349	11	12	105	.886	5	96	.948	59	4	15	1	11.5	0	89.5	2-3
Sep 25, 2009	VIRGINIA	4	56	20	160	.225	48	152	.316	5	6	90	.933	5	83	.940	64	2	13	4	8.5	0	69.5	3-1
Sep 27, 2009	VIRGINIA TECH	5	78	31	190	.247	70	187	.374	3	19	118	.839	5	107	.953	72	8	4	7	10.0	4	91.0	2-3
Oct 02, 2009	CLEMSON	5	64	20	169	.260	61	163	.374	2	8	109	.927	7	97	.928	80	3	20	5	13.0	1	79.0	2-3
Oct 04, 2009	GEORGIA TECH	5	69	32	190	.195	69	188	.367	2	15	113	.867	3	112	.973	71	5	8	6	9.0	1	80.0	3-2
Oct 08, 2009	at Wake Forest	4	60	28	174	.184	51	169	.302	1	2	80	.975	2	94	.979	69	2	0	4	2.0	1	63.0	3-1
Oct 09, 2009	at Duke	3	53	16	140	.264	50	141	.355	5	8	73	.890	2	63	.968	72	3	4	1	5.0	0	63.0	0-3
		65	863	378 2	2434	.199	790	2374	.333	60	134	1404	.905	65	1371	.953	960	41	155	35	118.5	18	1041.5	
Miami		65	859	329 2	2289	.232	790	2256	.350	65	107	1481	.928	60	1268	.953	1016	44	229	49	158.5	12	1082.5	

Sets played: 65 Kills per set: 13.28 Assists per set: 12.15 Service aces per set: 0.92 Digs per set: 14.77 Blocks per set: 1.82 Points per set: 16.02 Ball handling errors per set: 0.28

Reception errors per set: 1.00





INDIVIDUAL MATCH HIGHS

	ATTACK PERCENT (K-E-TA) minimum 12 kills
.500 (12- 1-22)	Ali Becker vs Eastern Michigan (Sep 04, 2009 in Greeley, Colo.)
.423 (14- 3-26)	Lici McGee at Wake Forest (Oct 08, 2009)
.423 (14- 3-26)	Ali Becker vs Notre Dame (Sep 19, 2009 in Tallahassee, Fla.)
.393 (12- 1-28)	Ali Becker at Wake Forest (Oct 08, 2009)
.357 (22- 2-56) .333 (22- 7-45)	Lane Carico at Wake Forest (Oct 08, 2009) Lane Carico vs USF (Aug 29, 2009)
.306 (30- 8-72)	Lane Carico vs Georgia Tech (Oct 04, 2009)
.301 (36-11-83)	Lane Carico vs Clemson (Oct 02, 2009)
.300 (14- 5-30)	Christine Williamson at Wake Forest (Oct 08, 2009)
.281 (14- 5-32)	Lane Carico vs Middle Tennessee St. (Sep 11, 2009)
,	KILLS (K-E-TA)
36 (36-11-83) 5s	Lane Carico vs Clemson (Oct 02, 2009)
30 (30- 8-72) 5s	Lane Carico vs Georgia Tech (Oct 04, 2009)
22 (22- 2-56) 4s	Lane Carico at Wake Forest (Oct 08, 2009)
22 (22- 7-45) 4s	Lane Carico vs USF (Aug 29, 2009)
21 (21- 7-56) 4s	Lane Carico vs Virginia (Sep 25, 2009)
19 (19-10-51) 5s 18 (18- 7-56) 5s	Lane Carico vs North Dakota State (Sep 05, 2009 in Greeley, Colo.) Lane Carico vs Virginia Tech (Sep 27, 2009)
16 (16- 6-36) 5s	Lane Carico vs Notre Dame (Sep 19, 2009) in Tallahassee, Fla.)
16 (16- 7-40) 3s	Lane Carico vs Eastern Michigan (Sep 04, 2009 in Greeley, Colo.)
15 (15- 4-48) 3s	Lane Carico at Duke (Oct 09, 2009)
,	KILLS 3-SETS (K-E-TA)
16 (16- 7-40)	Lane Carico vs Eastern Michigan (Sep 04, 2009 in Greeley, Colo.)
15 (15- 4-48)	Lane Carico at Duke (Oct 09, 2009)
13 (13- 5-32)	Genny Mayhew vs Florida Gulf Coast (Aug 28, 2009)
12 (12- 1-22)	Ali Becker vs Eastern Michigan (Sep 04, 2009 in Greeley, Colo.)
11 (11- 3-31)	Lane Carico vs Florida Gulf Coast (Aug 28, 2009)
	KILLS 4-SETS (K-E-TA)
22 (22- 2-56)	Lane Carico at Wake Forest (Oct 08, 2009)
22 (22- 7-45)	Lane Carico vs USF (Aug 29, 2009)
21 (21- 7-56)	Lane Carico vs Virginia (Sep 25, 2009)
14 (14- 5-32)	Lane Carico vs Middle Tennessee St. (Sep 11, 2009)
14 (14- 3-26)	Lici McGee at Wake Forest (Oct 08, 2009)
	KILLS 5-SETS (K-E-TA)
36 (36-11-83)	Lane Carico vs Clemson (Oct 02, 2009)
30 (30- 8-72)	Lane Carico vs Georgia Tech (Oct 04, 2009)
19 (19-10-51)	Lane Carico vs North Dakota State (Sep 05, 2009 in Greeley, Colo.)
18 (18- 7-56)	Lane Carico vs Virginia Tech (Sep 27, 2009)
16 (16- 6-36)	Lane Carico vs Notre Dame (Sep 19, 2009 in Tallahassee, Fla.)
22 (22 44 22) 7	TOTAL ATTEMPTS (K-E-TA)
83 (36-11-83) 5s	Lane Carico vs Clemson (Oct 02, 2009)
72 (30- 8-72) 5s	Lane Carico vs Georgia Tech (Oct 04, 2009)
56 (18- 7-56) 5s 56 (21- 7-56) 4s	Lane Carico vs Virginia Tech (Sep 27, 2009) Lane Carico vs Virginia (Sep 25, 2009)
56 (22- 2-56) 4s	Lane Carico vs Vilginia (3ep 23, 2009) Lane Carico at Wake Forest (Oct 08, 2009)
51 (19-10-51) 5s	Lane Carico vs North Dakota State (Sep 05, 2009 in Greeley, Colo.)
48 (15- 4-48) 3s	Lane Carico at Duke (Oct 09, 2009)
45 (22- 7-45) 4s	Lane Carico vs USF (Aug 29, 2009)
41 (13- 4-41) 4s	Genny Mayhew vs Middle Tennessee St. (Sep 11, 2009)
40 (16- 7-40) 3s	Lane Carico vs Eastern Michigan (Sep 04, 2009 in Greeley, Colo.)
	TOTAL ATTEMPTS 3-SETS (K-E-TA)
48 (15- 4-48)	Lane Carico at Duke (Oct 09, 2009)
40 (16- 7-40)	Lane Carico vs Eastern Michigan (Sep 04, 2009 in Greeley, Colo.)
34 (10- 4-34)	Lane Carico vs Albany (Sep 12, 2009)
32 (13- 5-32)	Genny Mayhew vs Florida Gulf Coast (Aug 28, 2009)
32 (8- 1-32)	Genny Mayhew vs Albany (Sep 12, 2009)
F0 (00 0 T-)	TOTAL ATTEMPTS 4-SETS (K-E-TA)
56 (22- 2-56)	Lane Carico at Wake Forest (Oct 08, 2009)
56 (21- 7-56)	Lane Carico vs Virginia (Sep 25, 2009)
45 (22- 7-45) 41 (13- 4-41)	Lane Carico vs USF (Aug 29, 2009) Genny Mayhew vs Middle Tennessee St. (Sen 11, 2009)
41 (13- 4-41) 33 (9- 7-33)	Genny Mayhew vs Middle Tennessee St. (Sep 11, 2009) Genny Mayhew vs USF (Aug 29, 2009)
33 (3- 1-33)	
02 (20 44 02)	TOTAL ATTEMPTS 5-SETS (K-E-TA)
83 (36-11-83)	Lane Carico vs Clemson (Oct 02, 2009)
72 (30- 8-72) 56 (18- 7-56)	Lane Carico vs Georgia Tech (Oct 04, 2009) Lane Carico vs Virginia Tech (Sep 27, 2009)
51 (19-10-51)	Lane Carico vs North Dakota State (Sep 05, 2009 in Greeley, Colo.)
38 (15- 6-38)	Genny Mayhew vs Notre Dame (Sep 19, 2009 in Tallahassee, Fla.)
10 (.0 0 00)	, , , , , , , , , , , , , , , , , , ,





POINTS

37.5 (36- 1- 0.5) 5s	Lane Carico vs Clemson (Oct 02, 2009)
30.5 (30- 0- 0.5) 5s	Lane Carico vs Georgia Tech (Oct 04, 2009)
23.0 (22- 0- 1.0) 4s	Lane Carico vs USF (Aug 29, 2009)
23.0 (19- 2- 2.0) 5s	Lane Carico vs North Dakota State (Sep 05, 2009 in Greeley, Colo.)
22.5 (22- 0- 0.5) 4s	Lane Carico at Wake Forest (Oct 08, 2009)
	POINTS 3-SETS
18.5 (16- 1- 1.5)	Lane Carico vs Eastern Michigan (Sep 04, 2009 in Greeley, Colo.)
15.5 (15- 0- 0.5)	Lane Carico at Duke (Oct 09, 2009)
14.0 (11- 3- 0.0)	Lane Carico vs Florida Gulf Coast (Aug 28, 2009)
13.5 (13- 0- 0.5)	Genny Mayhew vs Florida Gulf Coast (Aug 28, 2009)
13.5 (12- 0- 1.5)	Ali Becker vs Eastern Michigan (Sep 04, 2009 in Greeley, Colo.)
	POINTS 4-SETS
23.0 (22- 0- 1.0)	Lane Carico vs USF (Aug 29, 2009)
22.5 (22- 0- 0.5)	Lane Carico at Wake Forest (Oct 08, 2009)
22.5 (21- 0- 1.5)	Lane Carico vs Virginia (Sep 25, 2009)
18.5 (14- 0- 4.5)	Christine Williamson at Wake Forest (Oct 08, 2009)
18.0 (12- 1- 5.0)	Ali Becker at Wake Forest (Oct 08, 2009)
	All Booker at Wake Forest (Out 60, 2005)
	, , ,
37.5 (36- 1- 0.5)	POINTS 5-SETS Lane Carico vs Clemson (Oct 02, 2009)
37.5 (36- 1- 0.5) 30.5 (30- 0- 0.5)	POINTS 5-SETS
,	POINTS 5-SETS Lane Carico vs Clemson (Oct 02, 2009)
30.5 (30- 0- 0.5)	POINTS 5-SETS Lane Carico vs Clemson (Oct 02, 2009) Lane Carico vs Georgia Tech (Oct 04, 2009)





58 (5s)	Nrithya Sundararaman vs Clemson (Oct 02, 2009)
54 (5s)	Nrithya Sundararaman vs Georgia Tech (Oct 04, 2009)
53 (4s)	Nrithya Sundararaman at Wake Forest (Oct 08, 2009)
50 (5s)	Katie Gallagher vs North Dakota State (Sep 05, 2009 in Greeley, Colo.)
49 (4s)	Nrithya Sundararaman vs Virginia (Sep 25, 2009)
10 (10)	
	ASSISTS 3-SETS
44	Katie Gallagher vs Eastern Michigan (Sep 04, 2009 in Greeley, Colo.)
35	Katie Gallagher vs Albany (Sep 12, 2009)
34	Nrithya Sundararaman vs Florida Gulf Coast (Aug 28, 2009)
29	Katie Gallagher at Northern Colorado (Sep 05, 2009)
29	Nrithya Sundararaman at Duke (Oct 09, 2009)
	ASSISTS 4-SETS
53	Nrithya Sundararaman at Wake Forest (Oct 08, 2009)
49	Nrithya Sundararaman vs Virginia (Sep 25, 2009)
47	Katie Gallagher vs Middle Tennessee St. (Sep 11, 2009)
39	Nrithya Sundararaman vs USF (Aug 29, 2009)
6	Cassie Loessberg vs USF (Aug 29, 2009)
	ASSISTS 5-SETS
58	Nrithya Sundararaman vs Clemson (Oct 02, 2009)
54	Nrithya Sundararman vs Gerrison (Oct 02, 2009)
50	Katie Gallagher vs North Dakota State (Sep 05, 2009 in Greeley, Colo.)
44	Nrithya Sundararaman vs Virginia Tech (Sep 27, 2009)
42	Katie Gallagher vs Notre Dame (Sep 19, 2009 in Tallahassee, Fla.)
42	Natie Gallagrier vs Notice Darrie (Gep 19, 2009 in Fallaniassee, Fla.)
	<u>DIGS</u>
39 (5s)	Cassie Loessberg vs North Dakota State (Sep 05, 2009 in Greeley, Colo.)
32 (4s)	Cassie Loessberg vs Middle Tennessee St. (Sep 11, 2009)
32 (5s)	Cassie Loessberg vs Georgia Tech (Oct 04, 2009)
30 (3s)	Cassie Loessberg vs Eastern Michigan (Sep 04, 2009 in Greeley, Colo.)
28 (5s)	Cassie Loessberg vs Clemson (Oct 02, 2009)
	DIGS 3-SETS
30	Cassie Loessberg vs Eastern Michigan (Sep 04, 2009 in Greeley, Colo.)
22	Cassie Loessberg vs Florida Gulf Coast (Aug 28, 2009)
17	Cassie Loessberg at Northern Colorado (Sep 05, 2009)
17	Cassie Loessberg vs Albany (Sep 12, 2009)
15	Cassie Loessberg at Duke (Oct 09, 2009)
	DIGS 4-SETS
32	Cassie Loessberg vs Middle Tennessee St. (Sep 11, 2009)
27	Cassie Loessberg vs Virginia (Sep 25, 2009)
22	Lane Carico at Wake Forest (Oct 08, 2009)
22	Cassie Loessberg at Wake Forest (Oct 08, 2009)
17	Lane Carico vs Virginia (Sep 25, 2009)
20	DIGS 5-SETS Casaia Lassahaurun Narth Dalata Stata (Can 05, 2000 in Casalau Cala)
39	Cassie Leessberg vs North Dakota State (Sep 05, 2009 in Greeley, Colo.)
32	Cassie Loessberg vs Georgia Tech (Oct 04, 2009)
28	Cassie Loessberg vs Clemson (Oct 02, 2009) Lane Carico vs Notre Dame (Sep 19, 2009 in Tallahassee, Fla.)
23 22	Lane Carico vs North Dakota State (Sep 15, 2009 in Tailanassee, Fla.) Lane Carico vs North Dakota State (Sep 05, 2009 in Greeley, Colo.)
22	Lane Canco vs North Dakota State (Sep 05, 2009 in Greeley, Colo.)
	<u>ACES</u>
7	Maria Andersson vs Prairie View A&M (Aug 29, 2009)
3	Lane Carico vs Florida Gulf Coast (Aug 28, 2009)
	\ \ \ \ \ \ \ \ \ \ \ \ \ \ \ \ \ \ \ \
3	Maria Andersson vs Virginia (Sep 25, 2009)
3	Maria Andersson vs Virginia (Sep 25, 2009) Maria Andersson vs Clemson (Oct 02, 2009)
	Maria Andersson vs Virginia (Sep 25, 2009)
3	Maria Andersson vs Virginia (Sep 25, 2009) Maria Andersson vs Clemson (Oct 02, 2009) Maria Andersson vs Virginia Tech (Sep 27, 2009)
3 2	Maria Andersson vs Virginia (Sep 25, 2009) Maria Andersson vs Clemson (Oct 02, 2009) Maria Andersson vs Virginia Tech (Sep 27, 2009) BLOCKS (BS-BA)
3	Maria Andersson vs Virginia (Sep 25, 2009) Maria Andersson vs Clemson (Oct 02, 2009) Maria Andersson vs Virginia Tech (Sep 27, 2009)
3 2 10 (0-10) 9 (2- 7)	Maria Andersson vs Virginia (Sep 25, 2009) Maria Andersson vs Clemson (Oct 02, 2009) Maria Andersson vs Virginia Tech (Sep 27, 2009) BLOCKS (BS-BA) Ali Becker at Wake Forest (Oct 08, 2009) Lici McGee vs North Dakota State (Sep 05, 2009 in Greeley, Colo.)
3 2 10 (0-10)	Maria Andersson vs Virginia (Sep 25, 2009) Maria Andersson vs Clemson (Oct 02, 2009) Maria Andersson vs Virginia Tech (Sep 27, 2009) BLOCKS (BS-BA) Ali Becker at Wake Forest (Oct 08, 2009)
3 2 10 (0-10) 9 (2-7) 8 (0-8)	Maria Andersson vs Virginia (Sep 25, 2009) Maria Andersson vs Clemson (Oct 02, 2009) Maria Andersson vs Virginia Tech (Sep 27, 2009) BLOCKS (BS-BA) Ali Becker at Wake Forest (Oct 08, 2009) Lici McGee vs North Dakota State (Sep 05, 2009 in Greeley, Colo.) Ali Becker vs USF (Aug 29, 2009)
3 2 10 (0-10) 9 (2-7) 8 (0-8) 7 (3-4)	Maria Andersson vs Virginia (Sep 25, 2009) Maria Andersson vs Clemson (Oct 02, 2009) Maria Andersson vs Virginia Tech (Sep 27, 2009) BLOCKS (BS-BA) Ali Becker at Wake Forest (Oct 08, 2009) Lici McGee vs North Dakota State (Sep 05, 2009 in Greeley, Colo.) Ali Becker vs USF (Aug 29, 2009) Lici McGee vs Virginia Tech (Sep 27, 2009)
3 2 10 (0-10) 9 (2-7) 8 (0-8) 7 (3-4) 7 (2-5)	Maria Andersson vs Virginia (Sep 25, 2009) Maria Andersson vs Clemson (Oct 02, 2009) Maria Andersson vs Virginia Tech (Sep 27, 2009) BLOCKS (BS-BA) Ali Becker at Wake Forest (Oct 08, 2009) Lici McGee vs North Dakota State (Sep 05, 2009 in Greeley, Colo.) Ali Becker vs USF (Aug 29, 2009) Lici McGee vs Virginia Tech (Sep 27, 2009) Christine Williamson at Wake Forest (Oct 08, 2009)
3 2 10 (0-10) 9 (2-7) 8 (0-8) 7 (3-4) 7 (2-5) 7 (2-5)	Maria Andersson vs Virginia (Sep 25, 2009) Maria Andersson vs Clemson (Oct 02, 2009) Maria Andersson vs Virginia Tech (Sep 27, 2009) BLOCKS (BS-BA) Ali Becker at Wake Forest (Oct 08, 2009) Lici McGee vs North Dakota State (Sep 05, 2009 in Greeley, Colo.) Ali Becker vs USF (Aug 29, 2009) Lici McGee vs Virginia Tech (Sep 27, 2009) Christine Williamson at Wake Forest (Oct 08, 2009) Lici McGee vs Albany (Sep 12, 2009)
3 2 10 (0-10) 9 (2-7) 8 (0-8) 7 (3-4) 7 (2-5) 7 (2-5) 6 (1-5)	Maria Andersson vs Virginia (Sep 25, 2009) Maria Andersson vs Clemson (Oct 02, 2009) Maria Andersson vs Virginia Tech (Sep 27, 2009) BLOCKS (BS-BA) Ali Becker at Wake Forest (Oct 08, 2009) Lici McGee vs North Dakota State (Sep 05, 2009 in Greeley, Colo.) Ali Becker vs USF (Aug 29, 2009) Lici McGee vs Virginia Tech (Sep 27, 2009) Christine Williamson at Wake Forest (Oct 08, 2009) Lici McGee vs Albany (Sep 12, 2009) Genny Mayhew vs USF (Aug 29, 2009)
3 2 10 (0-10) 9 (2-7) 8 (0-8) 7 (3-4) 7 (2-5) 7 (2-5) 6 (1-5) 6 (1-5)	Maria Andersson vs Virginia (Sep 25, 2009) Maria Andersson vs Clemson (Oct 02, 2009) Maria Andersson vs Virginia Tech (Sep 27, 2009) BLOCKS (BS-BA) Ali Becker at Wake Forest (Oct 08, 2009) Lici McGee vs North Dakota State (Sep 05, 2009 in Greeley, Colo.) Ali Becker vs USF (Aug 29, 2009) Lici McGee vs Virginia Tech (Sep 27, 2009) Christine Williamson at Wake Forest (Oct 08, 2009) Lici McGee vs Albany (Sep 12, 2009) Genny Mayhew vs USF (Aug 29, 2009) Lici McGee vs Georgia Tech (Oct 04, 2009)



2009 University of Miami Volleyball Miami Match Highs (as of Oct 12, 2009) All matches



TEAM MATCH HIGHS

	ATTACK PERCENT (K-E-TA)
.421 (30- 6- 57)	vs Prairie View A&M (Aug 29, 2009)
.335 (65-12-158)	at Wake Forest (Oct 08, 2009)
.331 (52-13-118)	vs Eastern Michigan (Sep 04, 2009 in Greeley, Colo.)
.293 (56-17-133)	vs Middle Tennessee St. (Sep 11, 2009)
.284 (61-19-148)	vs Virginia (Sep 25, 2009)
.278 (44-14-108)	vs Florida Gulf Coast (Aug 28, 2009)
.256 (44-12-125)	vs Albany (Sep 12, 2009)
.250 (57-21-144)	vs Notre Dame (Sep 19, 2009 in Tallahassee, Fla.)
.215 (67-27-186)	vs North Dakota State (Sep 05, 2009 in Greeley, Colo.)
.206 (69-30-189)	vs Clemson (Oct 02, 2009)
,	KILLS (K-E-TA)
69 (69-30-189) 5s	vs Clemson (Oct 02, 2009)
68 (68-32-186) 5s	vs Georgia Tech (Oct 04, 2009)
67 (67-27-186) 5s	vs North Dakota State (Sep 05, 2009 in Greeley, Colo.)
65 (65-12-158) 4s	at Wake Forest (Oct 08, 2009)
61 (61-19-148) 4s	vs Virginia (Sep 25, 2009)
57 (57-21-144) 5s	vs Notre Dame (Sep 19, 2009 in Tallahassee, Fla.)
56 (56-17-133) 4s	vs Middle Tennessee St. (Sep 11, 2009)
54 (54-28-170) 5s	vs Virginia Tech (Sep 27, 2009)
52 (52-26-130) 4s	vs USF (Aug 29, 2009)
52 (52-13-118) 3s	vs Eastern Michigan (Sep 04, 2009 in Greeley, Colo.)
(2 2 2)	
E2 (E2 42 449)	KILLS 3-SETS (K-E-TA)
52 (52-13-118) 44 (44-12-125)	vs Eastern Michigan (Sep 04, 2009 in Greeley, Colo.) vs Albany (Sep 12, 2009)
44 (44-12-123)	vs Florida Gulf Coast (Aug 28, 2009)
42 (42-20-109)	at Northern Colorado (Sep 05, 2009)
36 (36-15-135)	at Duke (Oct 09, 2009)
30 (30 13 133)	
, , , ,,	KILLS 4-SETS (K-E-TA)
65 (65-12-158)	at Wake Forest (Oct 08, 2009)
61 (61-19-148)	vs Virginia (Sep 25, 2009)
56 (56-17-133)	vs Middle Tennessee St. (Sep 11, 2009)
52 (52-26-130)	vs USF (Aug 29, 2009)
	KILLS 5-SETS (K-E-TA)
69 (69-30-189)	vs Clemson (Oct 02, 2009)
68 (68-32-186)	vs Georgia Tech (Oct 04, 2009)
67 (67-27-186)	vs North Dakota State (Sep 05, 2009 in Greeley, Colo.)
57 (57-21-144)	vs Notre Dame (Sep 19, 2009 in Tallahassee, Fla.)
54 (54-28-170)	vs Virginia Tech (Sep 27, 2009)
	TOTAL ATTEMPTS (K-E-TA)
189 (69-30-189) 5s	vs Clemson (Oct 02, 2009)
186 (68-32-186) 5s	vs Georgia Tech (Oct 04, 2009)
186 (67-27-186) 5s	vs North Dakota State (Sep 05, 2009 in Greeley, Colo.)
170 (54-28-170) 5s	vs Virginia Tech (Sep 27, 2009)
150 (GE 12 150) 10	at Woke Forest (Oct 08, 2000)

170 (54-28-170) 5s	vs Virginia Tech (Sep 27, 2009)
158 (65-12-158) 4s	at Wake Forest (Oct 08, 2009)
148 (61-19-148) 4s	vs Virginia (Sep 25, 2009)
144 (57-21-144) 5s	vs Notre Dame (Sep 19, 2009 in Tallahassee, Fla.)
135 (36-15-135) 3s	at Duke (Oct 09, 2009)
133 (56-17-133) 4s	vs Middle Tennessee St. (Sep 11, 2009)
130 (52-26-130) 4s	vs USF (Aug 29, 2009)
	TOTAL ATTEMPTS 3-SETS (K-E-TA)
135 (36-15-135)	at Duke (Oct 09, 2009)
125 (44-12-125)	vs Albany (Sep 12, 2009)
118 (52-13-118)	vs Eastern Michigan (Sep 04, 2009 in Greeley, Colo.)
109 (42-20-109)	at Northern Colorado (Sep 05, 2009)
108 (44-14-108)	vs Florida Gulf Coast (Aug 28, 2009)
	TOTAL ATTEMPTS 4-SETS (K-E-TA)
158 (65-12-158)	at Wake Forest (Oct 08, 2009)
148 (61-19-148)	vs Virginia (Sep 25, 2009)
133 (56-17-133)	vs Middle Tennessee St. (Sep 11, 2009)
130 (52-26-130)	vs USF (Aug 29, 2009)
	TOTAL ATTEMPTS 5-SETS (K-E-TA)
189 (69-30-189)	vs Clemson (Oct 02, 2009)
186 (68-32-186)	vs Georgia Tech (Oct 04, 2009)
186 (67-27-186)	vs North Dakota State (Sep 05, 2009 in Greeley, Colo.)
170 (54-28-170)	vs Virginia Tech (Sep 27, 2009)
144 (57-21-144)	vs Notre Dame (Sep 19, 2009 in Tallahassee, Fla.)





ASSISTS

64 (5s)	Va Clamana (Oat 00, 0000)
	vs Clemson (Oct 02, 2009)
63 (5s)	vs Georgia Tech (Oct 04, 2009)
62 (5s)	vs North Dakota State (Sep 05, 2009 in Greeley, Colo.)
59 (4s)	vs Virginia (Sep 25, 2009)
1 . 1	at Wake Forest (Oct 08, 2009)
57 (4s)	at wake i diest (Oct 06, 2009)
	ASSISTS 3-SETS
48	vs Eastern Michigan (Sep 04, 2009 in Greeley, Colo.)
43	vs Albany (Sep 12, 2009)
38	vs Florida Gulf Coast (Aug 28, 2009)
35	at Northern Colorado (Sep 05, 2009)
33	at Duke (Oct 09, 2009)
00	at 2 at 6 (3 at 3 at 5 at 5 at 5 at 5 at 5 at 5 at
	<u>ASSISTS 4-SETS</u>
59	vs Virginia (Sep 25, 2009)
57	at Wake Forest (Oct 08, 2009)
54	vs Middle Tennessee St. (Sep 11, 2009)
47	vs USF (Aug 29, 2009)
	ACCICTO F CETO
0.4	ASSISTS 5-SETS
64	vs Clemson (Oct 02, 2009)
63	vs Georgia Tech (Oct 04, 2009)
62	vs North Dakota State (Sep 05, 2009 in Greeley, Colo.)
54	vs Notre Dame (Sep 19, 2009 in Tallahassee, Fla.)
50	vs Virginia Tech (Sep 27, 2009)
30	** viiginia 1001 (00p 21, 2000)
	DIGS
113 (5s)	vs North Dakota State (Sep 05, 2009 in Greeley, Colo.)
	· · · · · · · · · · · · · · · · · · ·
78 (5s)	vs Clemson (Oct 02, 2009)
75 (5s)	vs Georgia Tech (Oct 04, 2009)
75 (4s)	at Wake Forest (Oct 08, 2009)
74 (4s)	vs Virginia (Sep 25, 2009)
` ,	
	DIGS 3-SETS
58	vs Florida Gulf Coast (Aug 28, 2009)
55	vs Eastern Michigan (Sep 04, 2009 in Greeley, Colo.)
54	at Duke (Oct 09, 2009)
52	vs Albany (Sep 12, 2009)
48	at FIU (Sep 10, 2009)
40	at 110 (00p 10, 2000)
	<u>DIGS 4-SETS</u>
	
/5	at Wake Forest (Oct 08, 2009)
75 74	at Wake Forest (Oct 08, 2009)
74	vs Virginia (Sep 25, 2009)
74 57	vs Virginia (Sep 25, 2009) vs Middle Tennessee St. (Sep 11, 2009)
74	vs Virginia (Sep 25, 2009)
74 57	vs Virginia (Sep 25, 2009) vs Middle Tennessee St. (Sep 11, 2009) vs USF (Aug 29, 2009)
74 57 44	vs Virginia (Sep 25, 2009) vs Middle Tennessee St. (Sep 11, 2009) vs USF (Aug 29, 2009) DIGS 5-SETS
74 57 44 113	vs Virginia (Sep 25, 2009) vs Middle Tennessee St. (Sep 11, 2009) vs USF (Aug 29, 2009) DIGS 5-SETS vs North Dakota State (Sep 05, 2009 in Greeley, Colo.)
74 57 44 113 78	vs Virginia (Sep 25, 2009) vs Middle Tennessee St. (Sep 11, 2009) vs USF (Aug 29, 2009) DIGS 5-SETS vs North Dakota State (Sep 05, 2009 in Greeley, Colo.) vs Clemson (Oct 02, 2009)
74 57 44 113 78 75	vs Virginia (Sep 25, 2009) vs Middle Tennessee St. (Sep 11, 2009) vs USF (Aug 29, 2009) DIGS 5-SETS vs North Dakota State (Sep 05, 2009 in Greeley, Colo.) vs Clemson (Oct 02, 2009) vs Georgia Tech (Oct 04, 2009)
74 57 44 113 78	vs Virginia (Sep 25, 2009) vs Middle Tennessee St. (Sep 11, 2009) vs USF (Aug 29, 2009) DIGS 5-SETS vs North Dakota State (Sep 05, 2009 in Greeley, Colo.) vs Clemson (Oct 02, 2009)
74 57 44 113 78 75	vs Virginia (Sep 25, 2009) vs Middle Tennessee St. (Sep 11, 2009) vs USF (Aug 29, 2009) DIGS 5-SETS vs North Dakota State (Sep 05, 2009 in Greeley, Colo.) vs Clemson (Oct 02, 2009) vs Georgia Tech (Oct 04, 2009)
74 57 44 113 78 75 74	vs Virginia (Sep 25, 2009) vs Middle Tennessee St. (Sep 11, 2009) vs USF (Aug 29, 2009) DIGS 5-SETS vs North Dakota State (Sep 05, 2009 in Greeley, Colo.) vs Clemson (Oct 02, 2009) vs Georgia Tech (Oct 04, 2009) vs Notre Dame (Sep 19, 2009 in Tallahassee, Fla.) vs Virginia Tech (Sep 27, 2009)
74 57 44 113 78 75 74 66	vs Virginia (Sep 25, 2009) vs Middle Tennessee St. (Sep 11, 2009) vs USF (Aug 29, 2009) DIGS 5-SETS vs North Dakota State (Sep 05, 2009 in Greeley, Colo.) vs Clemson (Oct 02, 2009) vs Georgia Tech (Oct 04, 2009) vs Notre Dame (Sep 19, 2009 in Tallahassee, Fla.) vs Virginia Tech (Sep 27, 2009) ACES
74 57 44 113 78 75 74	vs Virginia (Sep 25, 2009) vs Middle Tennessee St. (Sep 11, 2009) vs USF (Aug 29, 2009) DIGS 5-SETS vs North Dakota State (Sep 05, 2009 in Greeley, Colo.) vs Clemson (Oct 02, 2009) vs Georgia Tech (Oct 04, 2009) vs Notre Dame (Sep 19, 2009 in Tallahassee, Fla.) vs Virginia Tech (Sep 27, 2009)
74 57 44 113 78 75 74 66	vs Virginia (Sep 25, 2009) vs Middle Tennessee St. (Sep 11, 2009) vs USF (Aug 29, 2009) DIGS 5-SETS vs North Dakota State (Sep 05, 2009 in Greeley, Colo.) vs Clemson (Oct 02, 2009) vs Georgia Tech (Oct 04, 2009) vs Notre Dame (Sep 19, 2009 in Tallahassee, Fla.) vs Virginia Tech (Sep 27, 2009) ACES vs Prairie View A&M (Aug 29, 2009)
74 57 44 113 78 75 74 66	vs Virginia (Sep 25, 2009) vs Middle Tennessee St. (Sep 11, 2009) vs USF (Aug 29, 2009) DIGS 5-SETS vs North Dakota State (Sep 05, 2009 in Greeley, Colo.) vs Clemson (Oct 02, 2009) vs Georgia Tech (Oct 04, 2009) vs Notre Dame (Sep 19, 2009 in Tallahassee, Fla.) vs Virginia Tech (Sep 27, 2009) ACES vs Prairie View A&M (Aug 29, 2009) vs Clemson (Oct 02, 2009)
74 57 44 113 78 75 74 66	vs Virginia (Sep 25, 2009) vs Middle Tennessee St. (Sep 11, 2009) vs USF (Aug 29, 2009) DIGS 5-SETS vs North Dakota State (Sep 05, 2009 in Greeley, Colo.) vs Clemson (Oct 02, 2009) vs Georgia Tech (Oct 04, 2009) vs Notre Dame (Sep 19, 2009 in Tallahassee, Fla.) vs Virginia Tech (Sep 27, 2009) ACES vs Prairie View A&M (Aug 29, 2009) vs Clemson (Oct 02, 2009) vs Notre Dame (Sep 19, 2009 in Tallahassee, Fla.)
74 57 44 113 78 75 74 66	vs Virginia (Sep 25, 2009) vs Middle Tennessee St. (Sep 11, 2009) vs USF (Aug 29, 2009) DIGS 5-SETS vs North Dakota State (Sep 05, 2009 in Greeley, Colo.) vs Clemson (Oct 02, 2009) vs Georgia Tech (Oct 04, 2009) vs Notre Dame (Sep 19, 2009 in Tallahassee, Fla.) vs Virginia Tech (Sep 27, 2009) ACES vs Prairie View A&M (Aug 29, 2009) vs Clemson (Oct 02, 2009) vs Notre Dame (Sep 19, 2009 in Tallahassee, Fla.) vs Virginia (Sep 25, 2009)
74 57 44 113 78 75 74 66	vs Virginia (Sep 25, 2009) vs Middle Tennessee St. (Sep 11, 2009) vs USF (Aug 29, 2009) DIGS 5-SETS vs North Dakota State (Sep 05, 2009 in Greeley, Colo.) vs Clemson (Oct 02, 2009) vs Georgia Tech (Oct 04, 2009) vs Notre Dame (Sep 19, 2009 in Tallahassee, Fla.) vs Virginia Tech (Sep 27, 2009) ACES vs Prairie View A&M (Aug 29, 2009) vs Clemson (Oct 02, 2009) vs Notre Dame (Sep 19, 2009 in Tallahassee, Fla.)
74 57 44 113 78 75 74 66	vs Virginia (Sep 25, 2009) vs Middle Tennessee St. (Sep 11, 2009) vs USF (Aug 29, 2009) DIGS 5-SETS vs North Dakota State (Sep 05, 2009 in Greeley, Colo.) vs Clemson (Oct 02, 2009) vs Georgia Tech (Oct 04, 2009) vs Notre Dame (Sep 19, 2009 in Tallahassee, Fla.) vs Virginia Tech (Sep 27, 2009) ACES vs Prairie View A&M (Aug 29, 2009) vs Clemson (Oct 02, 2009) vs Notre Dame (Sep 19, 2009 in Tallahassee, Fla.) vs Virginia (Sep 25, 2009) vs Virginia (Sep 25, 2009) vs Virginia Tech (Sep 27, 2009)
74 57 44 113 78 75 74 66 12 7 5 5	vs Virginia (Sep 25, 2009) vs Middle Tennessee St. (Sep 11, 2009) vs USF (Aug 29, 2009) DIGS 5-SETS vs North Dakota State (Sep 05, 2009 in Greeley, Colo.) vs Clemson (Oct 02, 2009) vs Georgia Tech (Oct 04, 2009) vs Notre Dame (Sep 19, 2009 in Tallahassee, Fla.) vs Virginia Tech (Sep 27, 2009) ACES vs Prairie View A&M (Aug 29, 2009) vs Clemson (Oct 02, 2009) vs Notre Dame (Sep 19, 2009 in Tallahassee, Fla.) vs Virginia (Sep 25, 2009) vs Virginia (Sep 25, 2009) vs Virginia Tech (Sep 27, 2009)
74 57 44 113 78 75 74 66 12 7 5 5	vs Virginia (Sep 25, 2009) vs Middle Tennessee St. (Sep 11, 2009) vs USF (Aug 29, 2009) DIGS 5-SETS vs North Dakota State (Sep 05, 2009 in Greeley, Colo.) vs Clemson (Oct 02, 2009) vs Georgia Tech (Oct 04, 2009) vs Notre Dame (Sep 19, 2009 in Tallahassee, Fla.) vs Virginia Tech (Sep 27, 2009) ACES vs Prairie View A&M (Aug 29, 2009) vs Clemson (Oct 02, 2009) vs Notre Dame (Sep 19, 2009 in Tallahassee, Fla.) vs Virginia (Sep 25, 2009) vs Virginia (Sep 25, 2009) vs Virginia Tech (Sep 27, 2009)
74 57 44 113 78 75 74 66 12 7 5 5 5	vs Virginia (Sep 25, 2009) vs Middle Tennessee St. (Sep 11, 2009) vs USF (Aug 29, 2009) DIGS 5-SETS vs North Dakota State (Sep 05, 2009 in Greeley, Colo.) vs Clemson (Oct 02, 2009) vs Georgia Tech (Oct 04, 2009) vs Notre Dame (Sep 19, 2009 in Tallahassee, Fla.) vs Virginia Tech (Sep 27, 2009) ACES vs Prairie View A&M (Aug 29, 2009) vs Clemson (Oct 02, 2009) vs Notre Dame (Sep 19, 2009 in Tallahassee, Fla.) vs Virginia (Sep 25, 2009) vs Virginia (Sep 25, 2009) vs Virginia Tech (Sep 27, 2009) BLOCKS vs Virginia Tech (Sep 27, 2009) at Wake Forest (Oct 08, 2009)
74 57 44 113 78 75 74 66 12 7 5 5 5 5	vs Virginia (Sep 25, 2009) vs Middle Tennessee St. (Sep 11, 2009) vs USF (Aug 29, 2009) DIGS 5-SETS vs North Dakota State (Sep 05, 2009 in Greeley, Colo.) vs Clemson (Oct 02, 2009) vs Georgia Tech (Oct 04, 2009) vs Notre Dame (Sep 19, 2009 in Tallahassee, Fla.) vs Virginia Tech (Sep 27, 2009) ACES vs Prairie View A&M (Aug 29, 2009) vs Clemson (Oct 02, 2009) vs Notre Dame (Sep 19, 2009 in Tallahassee, Fla.) vs Virginia (Sep 25, 2009) vs Virginia (Sep 25, 2009) vs Virginia Tech (Sep 27, 2009) BLOCKS vs Virginia Tech (Sep 27, 2009) at Wake Forest (Oct 08, 2009) vs North Dakota State (Sep 05, 2009 in Greeley, Colo.)
74 57 44 113 78 75 74 66 12 7 5 5 5 5	vs Virginia (Sep 25, 2009) vs Middle Tennessee St. (Sep 11, 2009) vs USF (Aug 29, 2009) DIGS 5-SETS vs North Dakota State (Sep 05, 2009 in Greeley, Colo.) vs Clemson (Oct 02, 2009) vs Georgia Tech (Oct 04, 2009) vs Notre Dame (Sep 19, 2009 in Tallahassee, Fla.) vs Virginia Tech (Sep 27, 2009) ACES vs Prairie View A&M (Aug 29, 2009) vs Clemson (Oct 02, 2009) vs Notre Dame (Sep 19, 2009 in Tallahassee, Fla.) vs Virginia (Sep 25, 2009) vs Virginia (Sep 25, 2009) vs Virginia Tech (Sep 27, 2009) BLOCKS vs Virginia Tech (Sep 27, 2009) at Wake Forest (Oct 08, 2009)
74 57 44 113 78 75 74 66 12 7 5 5 5 5	vs Virginia (Sep 25, 2009) vs Middle Tennessee St. (Sep 11, 2009) vs USF (Aug 29, 2009) DIGS 5-SETS vs North Dakota State (Sep 05, 2009 in Greeley, Colo.) vs Clemson (Oct 02, 2009) vs Georgia Tech (Oct 04, 2009) vs Notre Dame (Sep 19, 2009 in Tallahassee, Fla.) vs Virginia Tech (Sep 27, 2009) ACES vs Prairie View A&M (Aug 29, 2009) vs Clemson (Oct 02, 2009) vs Notre Dame (Sep 19, 2009 in Tallahassee, Fla.) vs Virginia (Sep 25, 2009) vs Virginia (Sep 25, 2009) vs Virginia Tech (Sep 27, 2009) BLOCKS vs Virginia Tech (Sep 27, 2009) at Wake Forest (Oct 08, 2009) vs North Dakota State (Sep 05, 2009 in Greeley, Colo.)
74 57 44 113 78 75 74 66 12 7 5 5 5 15.5 115.0 13.0 12.5	vs Virginia (Sep 25, 2009) vs Middle Tennessee St. (Sep 11, 2009) vs USF (Aug 29, 2009) DIGS 5-SETS vs North Dakota State (Sep 05, 2009 in Greeley, Colo.) vs Clemson (Oct 02, 2009) vs Georgia Tech (Oct 04, 2009) vs Notre Dame (Sep 19, 2009 in Tallahassee, Fla.) vs Virginia Tech (Sep 27, 2009) ACES vs Prairie View A&M (Aug 29, 2009) vs Clemson (Oct 02, 2009) vs Notre Dame (Sep 19, 2009 in Tallahassee, Fla.) vs Virginia (Sep 25, 2009) vs Virginia (Sep 25, 2009) vs Virginia Tech (Sep 27, 2009) BLOCKS vs Virginia Tech (Sep 27, 2009) at Wake Forest (Oct 08, 2009) vs North Dakota State (Sep 05, 2009 in Greeley, Colo.) vs Middle Tennessee St. (Sep 11, 2009) vs Georgia Tech (Oct 04, 2009)
74 57 44 113 78 75 74 66 12 7 5 5 5 15.5 15.0 13.0 12.5 12.0 12.0	vs Virginia (Sep 25, 2009) vs Middle Tennessee St. (Sep 11, 2009) vs USF (Aug 29, 2009) DIGS 5-SETS vs North Dakota State (Sep 05, 2009 in Greeley, Colo.) vs Clemson (Oct 02, 2009) vs Georgia Tech (Oct 04, 2009) vs Notre Dame (Sep 19, 2009 in Tallahassee, Fla.) vs Virginia Tech (Sep 27, 2009) ACES vs Prairie View A&M (Aug 29, 2009) vs Clemson (Oct 02, 2009) vs Clemson (Oct 02, 2009) vs Notre Dame (Sep 19, 2009 in Tallahassee, Fla.) vs Virginia (Sep 25, 2009) vs Virginia (Sep 25, 2009) vs Virginia Tech (Sep 27, 2009) BLOCKS vs Virginia Tech (Sep 27, 2009) vs North Dakota State (Sep 05, 2009 in Greeley, Colo.) vs Middle Tennessee St. (Sep 11, 2009) vs Georgia Tech (Oct 04, 2009) vs USF (Aug 29, 2009)
74 57 44 113 78 75 74 66 12 7 5 5 5 15.0 13.0 12.5 12.0 12.0 11.0	vs Virginia (Sep 25, 2009) vs Middle Tennessee St. (Sep 11, 2009) vs USF (Aug 29, 2009) DIGS 5-SETS vs North Dakota State (Sep 05, 2009 in Greeley, Colo.) vs Clemson (Oct 02, 2009) vs Georgia Tech (Oct 04, 2009) vs Notre Dame (Sep 19, 2009 in Tallahassee, Fla.) vs Virginia Tech (Sep 27, 2009) ACES vs Prairie View A&M (Aug 29, 2009) vs Clemson (Oct 02, 2009) vs Notre Dame (Sep 19, 2009 in Tallahassee, Fla.) vs Virginia (Sep 25, 2009) vs Virginia (Sep 25, 2009) vs Virginia Tech (Sep 27, 2009) BLOCKS vs Virginia Tech (Sep 27, 2009) at Wake Forest (Oct 08, 2009) vs North Dakota State (Sep 05, 2009 in Greeley, Colo.) vs Middle Tennessee St. (Sep 11, 2009) vs Georgia Tech (Oct 04, 2009) vs Georgia Tech (Oct 04, 2009) vs USF (Aug 29, 2009) vs Albany (Sep 12, 2009)
74 57 44 113 78 75 74 66 12 7 5 5 5 15.0 13.0 12.5 12.0 11.0 9.0	vs Virginia (Sep 25, 2009) vs Middle Tennessee St. (Sep 11, 2009) vs USF (Aug 29, 2009) DIGS 5-SETS vs North Dakota State (Sep 05, 2009 in Greeley, Colo.) vs Clemson (Oct 02, 2009) vs Georgia Tech (Oct 04, 2009) vs Notre Dame (Sep 19, 2009 in Tallahassee, Fla.) vs Virginia Tech (Sep 27, 2009) ACES vs Prairie View A&M (Aug 29, 2009) vs Notre Dame (Sep 19, 2009 in Tallahassee, Fla.) vs Virginia (Sep 25, 2009) vs Notre Dame (Sep 19, 2009 in Tallahassee, Fla.) vs Virginia (Sep 25, 2009) vs Virginia Tech (Sep 27, 2009) BLOCKS vs Virginia Tech (Sep 27, 2009) at Wake Forest (Oct 08, 2009) vs North Dakota State (Sep 05, 2009 in Greeley, Colo.) vs Middle Tennessee St. (Sep 11, 2009) vs Georgia Tech (Oct 04, 2009) vs USF (Aug 29, 2009) vs Albany (Sep 12, 2009) at Northern Colorado (Sep 05, 2009)
74 57 44 113 78 75 74 66 12 7 5 5 5 15.0 13.0 12.5 12.0 11.0 9.0 8.0	vs Virginia (Sep 25, 2009) vs Middle Tennessee St. (Sep 11, 2009) vs USF (Aug 29, 2009) DIGS 5-SETS vs North Dakota State (Sep 05, 2009 in Greeley, Colo.) vs Clemson (Oct 02, 2009) vs Georgia Tech (Oct 04, 2009) vs Notre Dame (Sep 19, 2009 in Tallahassee, Fla.) vs Virginia Tech (Sep 27, 2009) ACES vs Prairie View A&M (Aug 29, 2009) vs Clemson (Oct 02, 2009) vs Notre Dame (Sep 19, 2009 in Tallahassee, Fla.) vs Virginia (Sep 25, 2009) vs Virginia (Sep 25, 2009) vs Virginia Tech (Sep 27, 2009) BLOCKS vs Virginia Tech (Sep 27, 2009) at Wake Forest (Oct 08, 2009) vs North Dakota State (Sep 05, 2009 in Greeley, Colo.) vs Middle Tennessee St. (Sep 11, 2009) vs Georgia Tech (Oct 04, 2009) vs Albany (Sep 12, 2009) vs Albany (Sep 12, 2009) vs Albany (Sep 12, 2009) vs Clemson (Oct 02, 2009) vs Clemson (Oct 02, 2009)
74 57 44 113 78 75 74 66 12 7 5 5 5 15.0 13.0 12.5 12.0 12.0 11.0 9.0	vs Virginia (Sep 25, 2009) vs Middle Tennessee St. (Sep 11, 2009) vs USF (Aug 29, 2009) DIGS 5-SETS vs North Dakota State (Sep 05, 2009 in Greeley, Colo.) vs Clemson (Oct 02, 2009) vs Georgia Tech (Oct 04, 2009) vs Notre Dame (Sep 19, 2009 in Tallahassee, Fla.) vs Virginia Tech (Sep 27, 2009) ACES vs Prairie View A&M (Aug 29, 2009) vs Notre Dame (Sep 19, 2009 in Tallahassee, Fla.) vs Virginia (Sep 25, 2009) vs Vorginia (Sep 25, 2009) vs Virginia Tech (Sep 27, 2009) BLOCKS vs Virginia Tech (Sep 27, 2009) at Wake Forest (Oct 08, 2009) vs North Dakota State (Sep 05, 2009 in Greeley, Colo.) vs Middle Tennessee St. (Sep 11, 2009) vs Georgia Tech (Oct 04, 2009) vs USF (Aug 29, 2009) vs Albany (Sep 12, 2009) at Northern Colorado (Sep 05, 2009)