

CONTACT: Amy (Woodruff) LaBrie, Associate Communications Director 0: (305) 284-3241 | C: (813) 410-1194 A.Woodruff@miami.edu | @CanesHoops

2014-15 SCHEDULE

| DATE | OPPONENT | TV T | IME/SCORE |
|---------|-----------------------|----------------------|-------------|
| Nov. 6 | Eckerd College (exh.) | HurricaneSports.co | m W, 74-58 |
| Nov. 14 | Howard | ESPN3 | W, 84-49 |
| Nov. 17 | at No. 8/7 Florida | ESPNU | W, 69-67 |
| Nov. 20 | vs. Drexel & | ESPNU | W, 66-46 |
| Nov. 21 | vs. Akron & | ESPNU | W, 79-51 |
| Nov. 23 | vs. Charlotte & | ESPN2 | W, 77-58 |
| Nov. 25 | at Charlotte & | FSN | W, 77-74 |
| Nov. 28 | South Alabama | ESPN3 | 7 p.m. |
| Dec. 2 | Illinois! | ESPN2 | 9 p.m. |
| Dec. 6 | UW-Green Bay | ESPN3 | 2 p.m. |
| Dec. 8 | Savannah State | ESPN3 | 7 p.m. |
| Dec. 19 | Eastern Kentucky | ESPN3 | 7 p.m. |
| Dec. 22 | vs. Providence ^ | FOX Sports 1 | 9 p.m. |
| Dec. 30 | College of Charleston | ESPN3 | 7 p.m. |
| Jan. 3 | Virginia * | ESPN2 | 2/4:30 p.m. |
| Jan. 10 | Boston College * | RSN | 4 p.m. |
| Jan. 13 | at Duke * | ESPNU | 9 p.m. |
| Jan. 17 | at Notre Dame * | ESPN/2 | 2 p.m. |
| Jan. 22 | NC State * | ACCN | 8 p.m. |
| Jan. 24 | at Syracuse * | ESPN/2 | 4 p.m. |
| Jan. 28 | Georgia Tech * | RSN | 9 p.m. |
| Feb. 1 | at Florida State * | ESPNU | 12:30 p.m. |
| Feb. 3 | Louisville * | ACCN | 8 p.m. |
| Feb. 8 | Clemson * | ESPNU | 6:30 p.m. |
| Feb. 11 | at Wake Forest * | RSN | 7 p.m. |
| Feb. 15 | at Boston College * | ESPNU | 6:30 p.m. |
| Feb. 18 | Virginia Tech * | RSN | 7 p.m. |
| Feb. 21 | at Louisville * | ESPN/2 | 2 p.m. |
| Feb. 25 | Florida State * | RSN | 9 p.m. |
| Feb. 28 | North Carolina * | CBS | 2 p.m. |
| March 4 | at Pittsburgh * | RSN | 8 p.m. |
| March 7 | at Virginia Tech * | RSN (N.C.) Colinavia | Noon |

ACC Tournament, Greensboro (N.C.) Coliseum

March 10 First Round

March 11 Second Round

March 12 Quarterfinals

March 13 Semifinals

March 14 Finals

All home games are played at the BankUnited Center

Game times are ET and subject to change

* ACC game

! ACC/Big Ten Challenge Presented by DICK'S Sporting Goods

& Gildan Charleston Classic, S.C.

^ Brooklyn Hoops Holiday Invitational, Barclays Center, N.Y. ACCN - ACC Network RSN - Regional Sports Network

All conference games on an ESPN network will also be available on WatchESPN. All conference games carried on ACCN or RSN will also be available on ESPN3. All games can be heard on WQAM 560 and Canes All Access on HurricaneSports.com

SOCIAL MEDIA

Website: HurricaneSports.com

Twitter, Instagram, Facebook: @CanesHoops

MIAMI MEDIA GUIDE

Miami is not printing media guides again this season. The Canes' stats, notes and almanac are online at: http://gocan.es/mbbnotes.





17/20 MIAMI

HURRICANES (6-0)

LEADERS

Points per Game Sheldon McClellan, 16.7 Angel Rodriguez, 16.2

Rebounds per Game Tonye Jekiri, 11.3

Assists per Game Angel Rodriguez, 5.3

SOUTH ALABAMA JAGUARS

(1-2)

LEADERS Points per Game

John Brown, 12.3 Johnson/Williams, 10.3

Abdul Lewis, 6.3

Assists per Game Ken Williams, 2.7

SETTING THE SCENE

Nov. 28, 2014 | 7 p.m. BankUnited Center | Coral Gables, Fla.

TV: ESPN3 - Kevin Corke, Drew Nicholas Radio: 560 WQAM - Joe Zagacki | WVUM 90.5

Web: WatchESPN



2 seed in the NCAA Tournament.

THE GAME

No. 17/20 Miami returns to the BankUnited Center to face South Alabama on Nov. 28 at 7 p.m., following an 11-day road trip that saw the Canes go 5-0, defeating No. 7 Florida and winning four games in the Charleston Classic.

THE **SERIES**

This is the first meeting between the two schools.

THE **BROADCASTS**

Catch the game on ESPN3 with Kevin Corke and Drew Nicholas making the call. Also check out the game on 560 WQAM Radio with Joe Zagacki, the Voice of the Hurricanes, as well as WVUM 90.5 radio, Miami's student station.

THE COACH

Head coach Jim Larrañaga has a 542-370 overall record in his 31st season as a head coach. He is 72-36 in his third season at the University of Miami.

THE **POLLS** (as of Nov. 26)

AP: Miami 17 USA TODAY: Miami - 20 KenPom.com: Miami - 18, South Alabama - 290

THE WEATHER

Projected temperatures on game day: Coral Gables - 73/62. Mobile, Ala. - 45/59.

UP NEXT

Miami hosts five-straight home games, and eight of the next nine games, in the BankUnited Center, beginning with the ACC-Big Ten matchup against Illinois on Dec. 2 at 9 p.m.

2013 ACC Regular Season and Tournament Champions **NCAA Sweet 16**

UNIVERSITY OF MIAMI

2014-15 ROSTER

| # NAME | | POS. | HT. | WT. | YR. | HOMETOWN PREVIOUS SCHOOL (S) |
|--------------------|-------------------|------------|---------------------|------------|-------------|--|
| 0 Ja'Quan Ne | ewton | G | 6-2 | 185 | Fr. | Philadelphia, Pa. / Neumann-Goretti HS |
| All-time leading | scorer (1,972 p |) in Phila | delphia Ca | atholic Sc | hool Leag | ue No. 58 in ESPN Top 100. |
| 1 Deandre B | urnett | G | 6-2 | 195 | RFr. | Miami, Fla. / Massanutten Military (Va.) / Carol City HS |
| Third in nation in | scoring as HS s | senior (37 | ⁷ ppg) 2 | .012 Para | de All-Am | erican Redshirted after injuring wrist prior to opener in 2013-14. |
| 2 Joe Thoma | S | F | 6-7 | 245 | Gr. | Miami, Fla. / Niagara / Dr. Krop HS |
| Career 3.1 ppg, 2 | .9 rpg, 55.4% F | G in 13.0 | mpg at N | iagara | Played HS | ball with Angel Rodriguez Only senior or graduate on the team. |
| 5 Davon Ree | | G | 6-6 | 208 | So. | Ewing, N.J. / Princeton Day School (N.J.) |
| Averaged 6.6 pp | g, 1.7 rpg and 1 | .2 apg in | 20.7 mpg | rookie se | eason Si | idelined until at least Jan. with left lower extremity injury. |
| 10 Sheldon M | cClellan | G | 6-5 | 205 | RJr. | Houston, Texas / Texas / Bellaire |
| Career 12.4 ppg, | 3.6 rpg at Texas | s in 68 ga | mes at Tex | kas Gai | ned 60 lbs | on bench since arrival at Miami Career high 27 pts at Texas Tech. |
| 11 Mike Ferna | ndez | G | 6-1 | 190 | So. | Coral Gables, Fla. / Belen Jesuit |
| Walk-on who pla | yed in three ga | mes as a | rookie | All-Dade | County ho | onorable mention two seasons. |
| 12 James Palr | ner | G | 6-5 | 200 | Fr. | Washington, D.C. / St. John's College HS |
| No. 1 player in D. | C. region by ESI | PN Play | yed AAU fo | or Team T | akeover | Can play positions 1-4 Team-best 68% FG in Spain. |
| 13 Angel Rod | riguez | G | 5-11 | 180 | RJr. | Cupey, P.R. / Kansas State / Dr. Krop HS |
| Cousy Award wa | tch list At K-S | tate: NA | 3C District | 8 second | team A | All-Big 12 second team Big 12 Defensive Team. |
| 20 Manu Leco | | G | 5-11 | 170 | So. | Brussels, Belgium / Athene des Pagodes |
| Averaged 7.7 pp | g, 2.3 apg in 28 | .0 mpg a | s a rookie | FIBA U | 20 Divisio | n B 2014 All-Tournament Team for Belgium. |
| 22 Omar Sher | man | F | 6-8 | 260 | Fr. | Duncanville, Texas / Duncanville HS |
| | | N 17.1 | ppg and 8 | .4 rpg as | a senior | . Smooth-shooting lefty Dropped 20 lbs since June arrival at UM. |
| 23 Tonye Jeki | ri | C | 7-0 | 244 | Jr. | Hialeah, Fla. / Champagnat Catholic / Port Harcourt, Nigeria |
| Only played bask | etball five year | s after m | oving fron | n Nigeria | in 2010 | Only returner from 2013 ACC Championship team. |
| 33 Ivan Cruz l | Jceda | F | 6-10 | 237 | Jr. | Madrid, Spain / Harcum College (Pa.) |
| Averaged 14.6 p | pg, 9.6 rpg and | 2.0 assist | ts in JuCo . | Set sch | ool record | s for rebounds in a game (29) and career (635). |
| 35 Chris Stow | ell | F | 6-7 | 190 | Fr. | Exeter, N.H. / Tilton School (N.H.) / Exeter HS |
| Walk-on Post | grad year at Tilt | on Schoo | I Can co | mmunic | ate in five | languages: English, Spanish, Italian, Russian, Chinese & Hebrew. |

REDSHIRT (Will sit 2014-15 season after transferring from Oklahoma State)

6-9 21 Kamari Murphy * F 216 Jr. Brooklyn, N.Y. / Oklahoma State / IMG / Lincoln HS Led OSU in total rebounds and blocks as a sophomore ... Averaged 6.1 ppg and 6.3 rpg in 25.9 mpg during sophomore campaign.

LARRAÑAGA BY THE NUMBERS

- 5 Coach Jim Larrañaga is one of five ACC coaches with a Final Four appearance to his credit. In 2006, Larrañaga became the first coach at a mid-major school to take his team to the NCAA Final Four in 27 years.
- 7 Larrañaga is no stranger to the ACC. In his seven seasons as an assistant coach at Virginia, the Cavaliers participated in the NCAA Final Four in 1981 and 1984, won three ACC Championships and finished in the Top 5 of the AP rankings.
- 14 Larrañaga has made 14 postseason appearances in the past 24 years, including six NCAA tournaments.
- 31 Larrañaga is in his 31st year as a head coach and has successfully transitioned three institutions into successful programs: Miami, Bowling Green and George Mason.
 - 500 Coach L is one of five ACC coaches with 500 or more wins.

LARRAÑAGA - WHY MIAMI?

Along with returning to the best basketball conference in the country, Coach L had a few personal reasons for accepting the head coaching job at Miami. Coach's grandfather was from Cuba, where he produced the Larrañaga [lare-en-YAH-ga] cigar. Coach's father was raised in Key West before moving to The Bronx, N.Y., getting married and raising six children. Coach L was raised in The Bronx, but vacationed to Florida as a boy. He also has owned a house in Sarasota - which he bought from Dick Vitale's daughter and three of his siblings have retired to Florida.

MIAMI IN ACC STATS Scoring Defense 5

| scoring bereitse | 9 | 37.3 | |
|------------------|-----------|-------|------|
| Scoring Offense | 6 | 75.3 | |
| Free Throw Pct. | 2 | 72.6 | |
| Scoring Margin | 7 | +17.8 | |
| FG Pct. | 4 | 49.7 | |
| FG % Def. | 8 | 39.3 | |
| 3-PT FG% | 1 | 46.0 | |
| 3-PT FG Def. | 13 | 31.8 | |
| Blocked shots | 8 | 4.3 | |
| Assists | 6 | 15.3 | |
| Steals | 9 | 6.7 | |
| | | | |
| Rebounding | Jekiri | 2 | 11.3 |
| | McClellan | 20 | 6.8 |
| Scoring | McClellan | t7 | 16.7 |
| | Rodriguez | 9 | 16.2 |
| Assists | Rodriguez | 7 | 5.3 |
| Steals | Rodriguez | 2 | 2.8 |
| 3-Pt Made | Rodriguez | 4 | 2.8 |
| 3-Pt % | Lecomte | 5 | .500 |
| | Rodriguez | 7 | .486 |
| Blocked Shots | Jekiri | 5 | 2.2 |
| Off Rebounds | Jekiri | 4 | 4.1 |
| Def Rounds | Jekiri | 4 | 7.2 |
| | McClellan | 7 | 5.7 |
| Minutes | McClellan | 9 | 32.2 |
| | | | |
| | | | |

57.5

PRONUNCIATIONS

| Players | |
|--------------------|-------------------------|
| 33 Ivan Cruz Uceda | E-von Cruise Ew-say-duh |
| 23 Tonye Jekiri | Tahn-yay Jah-keer-ee |
| 20 Manu Lecomte | Man-ew La-conn-t |
| 21 Kamari Murphy | Kuh-mar-ee |
| 5 Davon Reed | Dave-on |
| 35 Chris Stowell | Stole |
| Coaches | |
| Jim Larrañaga | lare-uh-nay-guh |
| Michael Huger | hue-gur |
| Chris Caputo | ca-poo-toe |
| Locations | |
| Belen Jesuit | buh-lin |
| Cupey, P.R. | kew-pay |
| Champagnat School | schomp-un-vaht |

CLASS BREAKDOWN

| Graduates | Joe Thomas |
|-----------|---------------------------------|
| Seniors | None |
| Juniors | Ivan Cruz Uceda, Tonye Jekiri, |
| Sh | eldon McClellan, Kamari Murphy, |
| | Angel Rodriguez |
| Sophomore | Mike Fernandez, |
| | Manu Lecomte, Davon Reed |
| Freshmen | Deandre Burnett, |
| | Ja'Quan Newton, James Palmer, |
| | Omar Sherman, Chris Stowell |

Manu Lecomte

GEOGRAPHIC BREAKDOWN

Belgium

| D cigitaiii | | mana zecomice |
|------------------|------------|-------------------------|
| Nigeria | | Tonye Jekiri |
| Puerto Ri | CO | Angel Rodriguez |
| Spain | | Ivan Cruz Uceda |
| United St | ates | |
| Florida | Deandre Bu | ırnett, Mike Fernandez, |
| | | Joe Thomas |
| New Han | npshire | Chris Stowell |
| New Jers | ey | Davon Reed |
| New York | | Kamari Murphy |
| Pennsylv | ania | Ja'Quan Newton |
| Texas | Sheldon Mc | Clellan, Omar Sherman |
| Washing | ton, D.C. | James Palmer |
| | | |

2014-15 ACC PRESEASON POLL

1. Duke (41): 935 2. North Carolina (12): 870 3. Louisville (3): 847 4. Virginia: 824 (7) 5. Syracuse: 706 (2) 6. Pitt: 592 7. Notre Dame: 515 8. Florida State: 506 9. NC State: 478 10. Miami: 442

11. Clemson: 330

12. Wake Forest: 221 13. Georgia Tech: 195

14. Boston College: 184 15. Virginia Tech: 155

SERIES VS. SOUTH ALABAMA

| Overall First | meeting |
|-----------------------------------|---------|
| Games at Miami | 0-0 |
| Games at Mobile | 0-0 |
| Games on neutral courts | 0-0 |
| Current streak | N/A |
| Last meeting | N/A |
| Larrañaga at UM vs. South Alaban | na 0-0 |
| Larrañaga all-time vs. South Alab | ama 0-0 |

DID YOU KNOW

Coach L became the first Miami coach to win 20+ games in his first two seasons at UM and only the fourth of 12 UM coaches to post two 20-win seasons.

Former Cane Rick Barry was named one of the Greatest Players in NBA History.

Miami native and former Cane James Jones won the 2010-2011 NBA All-Star Weekend 3-Point Contest and the NBA Championship in the 2011-2012 season.

Six-time NBA All Star Amar'e Stoudemire enrolled at UM last year and is taking classes to earn his bachelor's degree.

UM is in its 11th season in the ACC.

Coach L led the George Mason Patriots to the Final Four with big wins over some of basketball's elite teams such as Michigan State, UNC, and UConn. He was the first coach to take a mid-major to a Final Four in 27 years when his team advanced in 2006.

In 14 years at George Mason, Larrañaga led the Patriots to five NCAA Tournament appearances (2011, 2008, 2006, 2001, 1999), including the 2006 Final Four.

Miami basketball received APR (academic progress rate) Public Recognition Awards for being among the top 10 percent in APR in their sport. Miami ranks in the top 10 percent NCAA men's basketball with a 990 APR.

The Miami Department of Athletics recorded a Graduation Success Rate (GSR) of 92 percent. Miami's department-wide GSR is tied for third among ACC schools and 10th overall among FBS programs. UM has exceeded the NCAA average GSR in each of the last 10 years.

According to latest US News & World Report rankings, the University of Miami is tied as the top academic institution in the state of Florida and ranks 48th nationally.

The Canes have averaged 20+ wins in each of the last eight seasons.

The Hurricanes have made at least one trey in 873 of 879 games since the NCAA adopted the 3-point shot in 1986.

Miami has held 732 of its last 733 opponents to less than 100 points. UNC was the last team to score 100+, defeating UM 105-64 on Jan. 31, 2007.

BIG GAME CANES

Sheldon McClellan and Angel Rodriguez have each posted exceptional games for the Canes, as McClellan notched 31 points and 11 rebounds at Charlotte after Rodriguez posted 24 points, with three assists and three steals against No. 7 Florida. Manu Lecomte has notched 15+ points three times, adding to Miami's offensive firepower.

At Charlotte, McClellan (21), Lecomte (13) and Rodriguez (5) scored all 39 of Miami's second-half points. Through six games, these three players have scored 15+ points 11 times.

WHAT A DIFFERENCE A YEAR MAKES

Miami's only two returners - Manu Lecomte and Tonye Jekiri - have drastically improved their stats from a season ago. The chart below shows 1) 2013-14 stats through six games 2) 2013-14 overall stats and 3) 2014-15 overall stats.

| | MPG | FG% | 3FG% | FT% | REB | Α | В | S | PTS |
|-------------------|------|------|------|------|------|----|----|----|------|
| Lecomte-13 (6) | 32.3 | .370 | .357 | .929 | 2.3 | 13 | 1 | 5 | 8.7 |
| Lecomte-13-14 all | 28.0 | .425 | .397 | .778 | 2.1 | 77 | 1 | 21 | 7.7 |
| Lecomte-14-15 | 30.2 | .566 | .500 | 1.00 | 1.3 | 13 | 0 | 4 | 12.8 |
| Jekiri-13-14 (6) | 16.3 | .370 | | 1.00 | 3.5 | 2 | 3 | 2 | 3.7 |
| Jekiri-13-14 all | 21.4 | .456 | | .581 | 5.5 | 22 | 29 | 21 | 4.2 |
| Jekiri-14-15 | 30.8 | .459 | | .846 | 11.3 | 8 | 13 | 2 | 7.5 |

MCCLELLAN NOTCHES A DOUBLE-DOUBLE AT CHARLOTTE

At Charlotte, junior guard Sheldon McClellan recorded his first-career double-double with 31 points and 11 rebounds. Through his first five games at the U, McClellan had scored 19 twice, and his rebound high was eight.

In the two games against Charlotte, McClellan averaged 25.0 points, 9.5 rebounds, 3.0 assists and 1.5 steals per game while shooting 62.5 percent (20-32) from the field, 55.6 percent (5-9) from distance and 1.000 percent (5-5) at the line.

CANES COMEBACKS

In two Canes victories, Miami trailed in the game, but made a comeback to win. At No. 7 Florida, UM trailed by 15 with 17:05 left in the second half, and at Charlotte, Miami was down by nine with 7:36 left in the first stanza. At Charlotte, UM used 14 3-pointers, one away from the school record set in 2013, to earn the victory.

MIAMI RANKED IN BOTH POLLS

Fresh off its championship run through the Charleston Classic that successfully concluded Sunday, Miami made its season debut in the top 20 of both major college basketball polls Monday. Miami checked in at No. 17 in the Associated Press top 25, and earned a No. 20 ranking in the USA TODAY Coaches Poll.

The Hurricanes have opened the regular season 5-0 for the first time since 2009, including a road win over No. 7 Florida and three dominant victories in Charleston.

The Hurricanes were last ranked in the final polls of the 2012-13 season, holding the No. 5 spot in the AP poll and No. 10 in USA Today Coaches Poll. The last time Miami was ranked in the month of November was in 2008-09 when the Canes opened the year No. 17/16, then were No. 22/21 in polls released on Nov. 24, 2008.

RODRIGUEZ ON OSCAR ROBERTSON & BOB COUSY AWARD WATCH LISTS

Junior PG Angel Rodriguez is one of 36 players listed on the watch list for the 2015 Bob Cousy Collegiate Point Guard of the Year Award and was one of 24 players named to the early-season watch list for the 2014–15 Oscar Robertson Trophy for national player of the year, the U.S. Basketball Writers Association announced Nov. 24.

CANES SHOOTING 10 PERCENT BETTER IN SECOND HALF

Through six games, the Canes have outscored their opponents 247-173 in the second half. Miami has averaged seven more points per game and is shooting more than 10 percent better from the field, from three and at the free throw line in the second half of the game than the first stanza. Junior Angel Rodriguez' stats are significantly better in the second half, as well.

| | FG% | 3FG% | FT% | PPG | AR-FG% | AR-3FG% | AR-PPG |
|-------------|-------|------|------|------|--------|---------|--------|
| First half | 44.8 | 39.4 | 67.6 | 34.2 | 35.5 | 47.1 | 6.2 |
| Second half | 54.9 | 53.4 | 76.0 | 41.2 | 50.0 | 50.0 | 10.0 |
| Difference | +10.1 | +14 | +8.4 | +7.0 | +14.5 | +2.9 | +3.8 |

SINCE THE ARRIVAL OF COACH LARRAÑAGA IN 2011-12 ...

- Miami has posted the fourth-most wins (31) of all ACC schools in league play, trailing only Duke (40), UNC (39) and Virginia (36).
- Miami has the most wins (6) combined of any ACC school against the two winningest ACC programs - UNC and Duke - in the past three seasons. The next highest is four wins: Virginia is 4-5 against both teams, and Duke is 4-2 against UNC.
- Miami is the only school with a winning record (6-4) over Duke and North Carolina combined in the past tree seasons. Duke is 4-2 against North Carolina.
- Miami is one of three schools with five or more wins in the ACC Tournament.
- Miami is one of four ACC schools with a winning record in the NCAA tournament.
- Miami has the third-most ACC road wins (14) in league play, behind Duke (17) and UNC (17).
- Miami has posted the most overall road wins (21) of all ACC teams the past three seasons. UNC is second with 20 while Duke and Virginia each have 17.
- Miami's seeds in the ACC Tournament have been No. 1, No. 6 and No. 10.
- Miami is one of eight ACC teams to make an NCAA tournament appearance.
- Miami is one of five ACC teams to make an NIT appearance.
- One ACC Coach of the Year, one ACC Player of the Year, ACC Defensive Player of the Year, one ACC Tournament MVP, four ACC All-Tournament, one first-team All-ACC, one second-team All-ACC, three third-team All-ACC, two honorable mention All-ACC, one ACC All-Rookie Team and three ACC All-Defensive Team selections.
- Miami has the most lopsided win over Duke (27 points) and second-most lopsided wins over Boston College (27 points), North Carolina (26 points) and Florida State (24 points) of any ACC team.
- Miami has won seven ACC games by 20 or more points: Boston College (27, 22, 22 and 21), Duke (27), North Carolina (26) and Florida State (24).
- All 13 seniors earned academic degrees from UM: Garrius Adams, Rion Brown, Julian Gamble, Malcolm Grant, Justin Heller, Reggie Johnson, DeQuan Jones, Kenny Kadji, Donnavan Kirk, Trey McKinney Jones, Ryan Quigtar, Durand Scott, Erik Swoope.

IN THE THREE YEARS PRIOR TO THE ARRIVAL OF COACH L (2008-11) ...

- Miami posted the eighth-most ACC wins (17) in the league, ahead of NC State (16), Virginia (16) and Georgia Tech (14).
- Miami recorded 60 overall wins, seventhmost in the ACC.
- Miami's seeds in the ACC Tournament were No. 9 (twice) and No. 12.
- Miami was one of four ACC teams to not play in the NCAA tournament.
- Miami was one of five ACC teams to play in the NIT.
- Miami had one first-team All-ACC, one third-team All-ACC, one honorable mention All-ACC, one ACC All-Rookie Team and one ACC Tournament Team selection.

UNIVERSITY OF MIAMI

GAME 7 | VS. SOUTH ALABAMA - Page 4

UM COMMUNICATIONS

| MBB Conta | ct Amy Woodruff LaBrie |
|-----------|-----------------------------------|
| Ass | ociate Director of Communications |
| Work/Cell | (305) 284-3241 / (813) 410-1194 |
| E-mail | a.woodruff@miami.edu |
| Website | www.HurricaneSports.com |

2014-15 UM OUICK FACTS

| Location | Coral Gables, Fla. |
|-----------------------------|--------------------------|
| Stadium Bai | nkUnited Center (7,972) |
| Press Row | 305-284-2111 |
| Capacity | 7,900 |
| Enrollment | 15,629 |
| Founded | 1925 |
| Colors | Orange, Green, White |
| Nickname | Hurricanes |
| Mascot | Sebastian the Ibis |
| Conference | Atlantic Coast |
| President | Dr. Donna E. Shalala |
| Director of Athletic | s Blake James |
| Address | 5821 San Amaro Drive |
| | Coral Gables, Fla. 33146 |
| | |

| 2013-14 Overall Record | 17-16 |
|-----------------------------------|----------------------|
| Home/Away/Neutral | 8-8 / 7-6 / 2-2 |
| 2013-14 ACC Record / Finis | h 7-11 / 10th |
| Scholarship Players Return | ing/Lost 2/6 |
| Newcomers | 9 |

| Head Coach | Jim Larrañaga |
|----------------|-----------------------|
| Alma Mater | Providence, 1971 |
| Record at UM | 72-36 / 4th season |
| Overall Record | 542-370 / 31st season |

| Eric Konkol | Wisconsi | n-Eau Claire, '00 |
|--------------------|--------------|-------------------|
| Michael Huger | Bov | wling Green, '94 |
| Chris Caputo | Westfield (I | Mass.) State, '02 |
| Director of Opera | tions | Adam Fisher |
| Assoc. Director of | Operations | Jaime Vathielil |
| Athletic Trainer | | Jason Robey |
| Strenath & Condi | tioning Coac | h Steve Felde |

HISTORY

| First Season of Basketball | 1926 |
|------------------------------|--------------|
| Overall All-Time Record | 944-706 |
| Year UM Joined ACC | 2004-05 |
| NCAA Appearances | Seven |
| 1960, 1998, 1999, 2000, 2002 | , 2008, 2013 |
| Last NCAA Appearance | L, 71-61 |
| Sweet 16 vs. Marc | quette, 2013 |
| NIT Appearances | 10 |
| 1961, 1963, 1964, | 1995, 1997, |
| 2001, 2005, 2006 | , 2009, 2011 |
| Last NIT Appearance | L, 79-64 |
| Quarterfinals vs. Ala | bama, 2011 |

COMMUNICATIONS POLICIES

All interview requests for assistant coaches or athletics department staff members must be approved and cleared by Amy Woodruff LaBrie in the UM Communications office. Credential requests are taken via e-mail to LaBrie (A.Woodruff@miami.edu). Any misuse of credentials will result in removal from the BankUnited Center and the permanent voiding of the credential. The UM locker room is closed at all times. For home games, Coach L and a handful of Hurricane players will report to the media room for interviews following the opposing team's postgame press conference.

LED (TIED) THE TEAM IN....

| | Points | Rebounds | Assists | Steals | Blocks |
|-----------|--------|----------|---------|--------|--------|
| Burnett | | | | | |
| Jekiri | | 4 | (1) | | 2 (2) |
| Lecomte | (1) | | (1) | | |
| McClellan | 4 | 2 | 1 | 2 | |
| Newton | | | | | |
| Palmer | | | | | (1) |
| Rodriguez | 1 (1) | | 3 (2) | 4 | 1 (1) |
| Sherman | | | | | |
| Thomas | | | | | 1 |

2014-15 QUICK HITS

- UM has nine scholarship players available. This is the second-straight season the Canes open the campaign with eight or more new players and only nine available scholarship players.
- Miami has 10 new players on the roster for 2014-15: Eight scholarship newcomers, one D-I transfer who must sit out and one walk-on.
- UM opens the 2014-15 campaign with just two players from the 2013-14 season, in sophomore Manu Lecomte and junior Tonye Jekiri. Sophomore Davon Reed is out until at least January with a lower extremity injury.
- Seven of Miami's nine available scholarship players didn't wear a Miami uniform last season.
- Miami's 14-man roster includes players from five countries Belgium, Nigeria, Puerto Rico, Spain, U.S. - six states - Florida, Texas, New York, Pennsylvania, New Jersey, New Hampshire - and Washington, D.C.
- There are no seniors playing for the Canes. Miami has one graduate student, five juniors, three sophomores and five freshmen.
- Three D-I transfers are eligible to play in 2014-15: Sheldon McClellan (Texas), Angel Rodriguez (Kansas State) and Joe Thomas (Niagara).
- The Canes lost six players including three starters and the team's top two scorers from the 2013-14 season, five to graduation and one transferred.
- Miami lost five of its top seven players from 2013-14. To open the 2013-14 season, Miami had lost its top six players from the 2012-13 campaign.
- The Canes return 11.9 points, 7.6 rebounds, 3.0 assists, 1.3 steals and 0.9 blocks per game from the 2013-14 season. A year ago, Miami opened the 2013-14 season returning 9.3 points, 5.1 rebounds, 1.1 assists, 0.8 steals and 0.5 blocks per game.
- For the second-straight season, Miami returns the fewest points per game (18.4) and rebounds per game (9.2) of all ACC schools.
- •The Canes held opponents to just 59.5 points per game in 2013-14, which was ranked No. 11 of 345 teams in Division I. Miami also averaged 61.5 ppg, which was ranked No. 337.
- The Canes lost 10 games by five points or less, or in overtime, during the 2013-14 season, on their way to a 17-16 overall record.
- Sophomore Manu Lecomte is the only returning guard from the 2013-14 season, bringing experience in the form of 7.7 points and 2.3 assists per game as a rookie last year. When he is cleared from injury, Davon Reed will bring his matured, stronger, sophomore body to the court, and look to improve on his 6.6 points, 1.2 assists and 1.7 rebounds per game.
- UM's backcourt could be labeled as one of the best in the ACC, despite the lack of experience in a Miami jersey. An All-Big 12 performer in 2012-13, transfer Angel Rodriguez leads the charge for the Canes after averaging 11.4 points and 5.2 assists at Kansas State. Classmate Sheldon McClellan put up 13.5 points and 3.9 rebounds per night for the University of Texas in 2012-13, adding experienced firepower for Miami. Rookie Ja'Quan Newton was a high-volume prep scorer, recording 1,972 career points at Neumann-Goretti High in Philadelphia and redshirt freshman Deandre Burnett averaged 37 ppg in his final season at Carol City High in Miami. Fellow freshman James Palmer averaged 15.7 ppg for a strong St. John's College HS team.

| Player | 10+ points | 20+ points | 7+ rebounds | 2+ blocks | 4+ assists | 3+ steals |
|-----------|---------------|---------------|----------------|--------------|---------------|--------------|
| Burnett | • | | | | | |
| Jekiri | 1 | | 6 | 4 | 1 | |
| Lecomte | 5 | | | | 1 | |
| McClellan | 4 | 1 | 3 | | 1 | 1 |
| Newton | | | | | | |
| Palmer | 2 | | | | | |
| Rodriguez | 6 | 1 | 1 | 2 | 4 | 4 |
| Sherman | 1 | | | | | |
| Thomas | | | | 1 | | |

| METUNINING LEADER | 13 (Hot ilicidalily Davoli i | neeu) |
|-------------------|-------------------------------------|-------|
| Points/Game | Manu Lecomte | 7.7 |
| Field Goals | Manu Lecomte | 85 |
| Field Goal Pct. | Tonye Jekiri | 45.6 |
| 3-Point FG | Manu Lecomte | 27 |
| 3-Point Pct. | Manu Lecomte | 39.7 |
| Free Throws | Manu Lecomte | 56 |
| Free Throw Pct. | Manu Lecomte | 77.8 |
| Rebounds/Game | Tonye Jekiri | 5.5 |
| Assists/Game | Manu Lecomte | 2.3 |

Lecomte/Jekiri

Tonye Jekiri

0.6

0.9

DETIIDNING LEADEDS (not including Dayon Pood)

FIRSTS UNDER JIM LARRAÑAGA

Steals/Game

Blocks/Game

First game: Nov. 11, 2011 vs. Tennessee Tech. W, 69-58. First starting lineup: Malcolm Grant, Durand Scott, Garrius Adams, Erik Swoope, Kenny Kadji.
First opening tip: Miami – Kenny Kadji.
First UM FG: 18:38, Durand Scott, 3-pointer.
First lead: 18:38, 3-0.
First halftime score: Tennessee Tech 32, Miami 27.
First win: Nov. 11, 2011. Miami 69, Tennessee Tech 58.
Attendance at first game: 3,600.
First loss: Nov. 25, 2011 at Ole Miss, 64-61 (OT).
First road win: Dec. 22, 2011 at Charlotte, 76-61.
First ACC game: Jan. 7, 2012 at Virginia, L, 52-51.
First ACC win: Jan. 18, 2012 vs. Clemson, 76-73.
First ACC regular season title: 2012-13

LARRAÑAGA'S CAREER RECORDS

| School | Years | Overall | Conf. |
|----------------|------------|----------------|---------|
| American Int'l | 1977-1979 | 27-26 | none |
| Bowling Green | 1986-1997 | 170-144 | 101-85 |
| George Mason | 1997-2011 | 273-164 | 165-79 |
| Miami | 2011-pres. | 72-36 | 31-21 |
| Overall | 31 | 542-370 | 297-185 |
| 0.0.0 | J . | 3 3, 0 | |

JIM LARRAÑAGA = PROGRAM CHANGER In Coach L's Three Seasons at Miami ...

- ACC Regular Season and Tournament Championships
- .656 winning percentage
- Two 20-win seasons
- Two postseason appearances with three victories
- 15 ACC wins in 2013
- One All-American

Seven Seasons before Coach L at UM ...

- .561 winning percentage
- Best conference finish was fifth place
- One NCAA Tournament appearance
- Most ACC wins in a season was eight

In Coach L's 14 Seasons at George Mason ...

- .626 winning percentage
- 13 straight winning seasons
- A Final Four appearance
- Five trips to the NCAA tournament
- Nine postseason appearances
- · First national ranking
- First appearance in Top 10
- First wins over Top 10 teams
- Winningest coach in league history

Seven Seasons before Coach L at GMU...

- .340 winning percentage
- Seven straight losing seasons
- Zero postseason appearances
- · Worst team in the CAA

SHARING THE BALL

Through six games, the Hurricanes have averaged 15.3 assists per game on 27.8 made field goals per outing. Miami's high was 19 assists against Akron. Angel Rodriguez leads the way with 5.3 per outing.

UM SHOOTING NEARLY 50 PERCENT

Miami is shooting 49.7 percent from the field and 46.0 percent from three while holding opponents to 39.3 percent and 31.8 percent, respectively.

The Canes have shot better than 50 percent from the field in their last three games, and have made no less than 43.9 percent of their shots in any game. UM has also hit 50.0 percent or better from distance in three games.

Miami has hit 57 shots from long range, with six players knocking down a three, led by 17 from Angel Rodriguez and 16 from Manu Lecomte.

ROAD WARRIORS

On Nov. 16, Miami started an 11-day roadtrip that saw the Canes play five games in nine days in three states. After an in-state matchup with Florida, Miami played three games in the Charleston (S.C.) Classic, then wrapped up the road swing with a Nov. 25 matchup at Charlotte. Miami won all five games.

CANES OPEN 6-0 FOR FIRST TIME SINCE 2009

Miami improved to 6-0 to open the season for the first time of Coach Larrañaga's UM career. The Canes opened 4-1 in 2011-12 and 2012-13, and 3-2 in 2013-14. The last time UM opened 6-0 was in 2009-10, when Miami opened 8-0.

BENCH POINTS KEY FOR THE HURRICANES

The Hurricanes have recorded 19+ points off the bench in five of six games this season. Against Howard, Florida and Akron, the bench players scored 25 points. James Palmer leads the way with 45 bench points, followed by Omar Sherman (40), Ja'Quan Newton (27), Deandre Burnett (11) and Mike Fernandez (2).

JEKIRI CONTROLLING THE BOARDS

Junior forward Tonye Jekiri is controlling the boards for Miami, averaging 11.3 through six games. Jekiri tied his career high of 13 against Drexel, then set his new mark of 16 the next night, against Akron. The last time a Cane grabbed more than 15 rebounds was in 2011, when

Jekiri has secured 8+ rebounds in all six games this season. Jekiri also has 13 blocks and eight assists for the Canes.

Reggie Johnson grabbed 20 against Florida Atlantic.

MIAMI'S LARGEST IN 2014-15

| Lead | 37, vs. Howard, 11/14 |
|-------------------------|-----------------------|
| Deficit | 15, at Florida, 11/17 |
| Margin of Victory | 35, vs. Howard, 11/14 |
| Margin of Defeat | |
| Halftime Lead | 24, vs. Howard, 11/14 |
| Halftime Deficit | 12, at Florida, 11/17 |
| Deficit in Win | 15, at Florida, 11/17 |
| Halftime Deficit in Win | 12, at Florida, 11/17 |
| Lead in Loss | |
| Halftime Lead in Loss | |
| | |

RODRIGUEZ NAMED ACC PLAYER OF THE WEEK

Angel Rodriguez was named Atlantic Coast Conference Player of the Week, the league announced Nov. 24.

Rodriguez opened his week by scoring 22 points in the final nine minutes at No. 8/7 Florida, draining five secondhalf three-pointers to help Miami earn an impressive win. Rodriguez also demonstrated his defensive prowess by drawing a charge with three seconds remaining in the game against the Gators.

He flirted with a triple-double in a semifinal game against Akron, posting 15 points, nine assists and eight rebounds. His stat line also included two blocked shots and a steal, while shooting 66.7-percent (6-for-9) from the field.

For the week, Rodriguez averaged 16.8 points, 5.3 assists, 3.8 rebounds, 3.0 steals and 1.3 blocks per game. He hit 45.8 percent from the field, including 45.5 percent from three, and 76.5 percent from the line. The junior scored 13 plus points in all four games this week, and despite standing 5-foot-11, blocked five shots over four games. He drained a threepointer in every game, including five against UF.

BACK-TO-BACK CHARLESTON CLASSIC CHAMPIONSHIPS

Miami won its second Gildan Charleston Classic in as many tries when the Canes defeated Charlotte, 77-58, on Sunday. In 2009, UM defeated Tulane (74-54), UNC Wilmington (67-60) and South Carolina (85-70) to win the event. Against Charlotte, the Canes won Coach Jim Larrañaga's first bracketed exempt tournament championship since moving to Coral Gables. Miami was 2-1 in the 2013 Wooden Legacy and 1-2 in the 2012 Diamond Head Classic. UM didn't play in an exempt tournament in 2011-12.

RODRIGUEZ MVP; JEKIRI ALL-TOURNAMENT

Angel Rodriguez was named the Gildan Charleston Classic Most Valuable Player and Tonye Jekiri was named to the All-Tournament Team. In three games, Rodriguez averaged 14.3 points, 6.0 assists, 4.3 rebounds, 3.0 steals and 1.7 blocks in 30.0 minutes. Jekiri nearly averaged a double-double with 12.0 rebounds and 9.0 points, along with 2.7 blocks and 1.7 assists per game.

RODRIGUEZ FLIRTS WITH TRIPLE-DOUBLE

Junior guard Angel Rodriguez flirted with a triple-double against Akron, posting 15 points, nine assists and eight rebounds. His stat line also included two blocked shots and a steal, while shooting 66.7 percent from the field.

Rodriguez has scored in double figures in all four games this season for the Hurricanes, with 16, 24, 15 and 15. He scored 10 straight points for the Canes between the 17:01 and 15:13 marks to open the second half against Drexel, pushing the Canes' lead to 11. For the season, he's hit 52.2 percent (12-23) from distance.

Rodriguez is not just a scorer for the Canes, more importantly, he is a bulldog of a defender. In four games at Miami, he has had 11 steals, 21 assists and 16 rebounds. The 5-11 guard also has five blocked shots on the season and took a charge with three seconds remaining against Florida to win the game. He also disrupts passes and shots with his active hands and physical play.

RODRIGUEZ PLAYS D, DRAINS 24 IN WIN OVER GATORS

Junior PG Angel Rodriguez scored 22 his 24 points in the final nine minutes against No. 8/7 Florida, draining five 3-pointers in the last seven minutes to help Miami to the win. Rodriguez also showed his strong defense by drawing a charge with three seconds remaining in the game. In 36 minutes, Rodriguez totaled three assists, three steals and two rebounds with his 7-14 shooting, hitting five from distance, and 5-7 mark at the free throw line.

STARTERS BY GAME

| Howard | Rodriguez | Lecomte | McClellan | Thomas | Jekiri |
|--------------|-----------------|---------|-----------|--------|--------|
| Florida | Rodriguez | Lecomte | McClellan | Thomas | Jekiri |
| Drexel | Rodriguez | Lecomte | McClellan | Thomas | Jekiri |
| Akron | Rodriguez | Lecomte | McClellan | Thomas | Jekiri |
| Charlotte | Rodriguez | Lecomte | McClellan | Thomas | Jekiri |
| at Charlotte | Rodriguez | Lecomte | McClellan | Thomas | Jekiri |
| DECARD DV | CTA DTINIC LINE | THE | | | |

RECORD BY STARTING LINEUP

Rodriguez, Lecomte, McClellan, Thomas, Jekiri

PRO CANES

| James Jones | Cleveland Cavaliers (NBA) |
|----------------------|--|
| Shane Larkin | New York Knicks (NBA) |
| John Salmons | New Orleans Pelicans (NBA) |
| Adrian Thomas | Bakersfield Jam (D-League) |
| Garrius Adams | Liege (Belgium) |
| Brian Asbury | A.E Sao Jose/Unimed/Vinac (Brazil) |
| Rion Brown | Hapoel T-A (Israel) |
| Guillermo Diaz | Arecibo (Puerto Rico) |
| Julian Gamble | Brussels (Belgium) |
| Lawrence Gilbe | rt Manizales (Colombia) |
| Malcom Grant | Renaissance Sportive Tanger (Morocco) |
| Gary Hamilton | Osaka Evessa (Japan) |
| Dequan Jones | AV Cantu (Italy) |
| Kenny Kadji | Trikalla (Greece) |
| Anthony King | Artland Dragons (Germany) |
| Donnavan Kirk | Michelin Etha Engomis Nicosia (Cyprus) |
| Trey McKinney | Jones Gravelines (France) |
| Darrius Rice | Maccabi Ashdod (Israel); |
| Durand Scott | Hapoel T-A (Israel) |
| | |

COACH L COACHING TREE

Jamie Angeli - Women's Basketball HC- City College of New York

Joe Barer — Assistant — Truman St. Scott Cherry - HC - High Point

Bill Courtney - HC - Cornell

Kent Dernbach - Assistant - University of Wisconsin Stephens Point

Brian Ellerbe - Former HC - Michigan. Left DePaul in 2013

Jerry Francis - Former HC - Prairie View Mike Gillian - Assistant — Florida Int'l

Stan Heath - Former HC - University of South Florida, Kent State, Arkansas

Marc lavaroni - Former HC - Memphis Grizzlies. James Johnson - Former HC - Virginia Tech

Derek Kellogg - HC - UMass Scott Lombardi - Director of Men's Basketball Operations - High Point

Steve Merfeld - Assistant to Head Coach at Creighton

Keith Noftz - Assistant - Massillon HS

Jeff Schneider - Former HC - Cal Poly San Luis Obispo

Anthony Solomon - Assistant - Notre Dame Ricky Stokes - Former head coach - Virginia Tech Jeff Westlund — Former HC - Bethel University

Ricky Yahn - HC - Concordia University

NEW SCOREBOARD HUNG IN BANKUNITED CENTER

Miami Hurricanes home basketball games will be more exciting this year as a new state-of-the-art center-hung scoreboard — made possible by a \$1 million Momentum2 campaign gift from FMSbonds, Inc. — will be unveiled for the 2014-15 season.

The gift was made possible by FMSbonds, Inc. President James A. Klotz and Chairman Paul Feinsilver. Klotz is a long-time University of Miami Athletics donor and is a member of the Athletics Visiting Committee.

The center-hung scoreboard is 24 feet wide by 17 feet tall (including ring). The main screen is 10'8.8" in height and the ring is 2'5". The main screen has 2,848 columns of resolution.

ANTHONY LAWRENCE, JR. SIGNS NLI WITH CANES

Anthony Lawrence, Jr. has signed a National Letter of Intent to play basketball for the University of Miami.

Nicknamed "Amp," Lawrence is a 6-7, 200-pound guard/forward from Saint Petersburg, Fla., who led his Lakewood Senior High School team to the Class 5A state championship game as a junior. Lawrence scored 18 points in the championship game and totaled 25 rebounds in two state tournament games.

Lawrence averaged 20 points and 13 rebounds as a junior at Lakewood, and in his sophomore campaign, averaged 21 points, eight rebounds and four steals. Listed as a four-star recruit by ESPN, the long wing can finish on the break or knock down the three. He brings a complete game to the Hurricanes with the ability to handle the ball, pass, shoot, rebound and play defense with great intensity.

Lawrence, who played AAU ball for Each 1 Teach 1 Elite, chose Miami over offers from USC, Clemson and Texas, among others. Anthony's father, Anthony Lawrence Sr. was a two-year letterman at Miami from 1991-93. After college, he played overseas in Portugal, Mexico and the Dominican Republic. His brother, Patrick, also played at Miami from 1991-94.

CANE STRONG: UMBB IN THE WEIGHT ROOM

Under strength Coach Steve Felde (fell-dee), five Canes bench at least 300 pounds and eight bench press more than 250 pounds. Joe Thomas leads the way at 375, followed by Deandre Burnett (315), who is up 85 pounds since arriving at UM. Also in the 300-club are Angel Rodriguez (300/+60), Manu Lecomte (300/+85) and Mike Fernandez (300/+95).

CANES IN SPAIN

- In August, the University of Miami embarked on a 10-day educational and competitive tour to Spain. The Canes were 4-0 against teams from Barcelona, Valencia and Madrid.
- In four games in Spain, Miami outscored its opponent 89.8 to 65.8 ppg and pulled down nearly twice as many rebounds, 51.8 to 27.0 per night. The Canes hit 51.8 percent from the field, 27.8 percent from three and 62.4 percent at the line. UM also averaged 17.8 assists and 13.3 steals per night.
- Individually, four Canes averaged double digits, led by Sheldon McClellan (20.0), followed by Dre Burnett (14.3), Ja'Quan Newton (13.5) and James Palmer (11.5). Spaniard Ivan Cruz Uceda averaged 11.0 rebounds per game while Tonye Jekiri averaged 8.5 rpg. Senior Angel Rodriguez did not play any games in Spain due to injury.

SEASONS OF CHANGE

Miami faces back-to-back seasons with roster turnover after losing six players from the 2012-13 ACC Championship season - five to graduation, one to NBA - then six seniors (5 scholarship) after the 2013-14 campaign.

LARRAÑAGA CONTRACT EXTENDED THROUGH 2022

The University of Miami extended Coach Jim Larrañaga's contract through May 31, 2022, Director of Athletics Blake James announced in September 2014. Larrañaga first signed a five-year contract in April 2011, then was granted a three-year extension in 2012.

COACHING COORDINATORS FOR MIAMI

Miami's assistant coaching staff is set up in a coordinator system, with Eric Konkol as the offensive coordinator, Michael Huger manning the defense and Chris Caputo handling the scout for every opponent.

US NEWS AND WORLD REPORT

According to latest US News & World Report rankings, the University of Miami is tied for the top academic institution in the state of Florida and ranks 48th nationally.

LECOMTE NAMED TO U20 ALL-TOURNAMENT TEAM

Manu Lecomte was named to U20 Men Division B 2014 All-Tournament Team after leading Belgium to the championship game of the FIBA U20 European Championships, Division B, held in Sarajevo, Bosnia & Herzegovina.

The Canes sophomore averaged 20.0 points, 5.0 rebounds, 3.0 assists, 1.1 steals in 30.4 minutes per game in the tournament. In his eight games, he averaged 47.1 percent from the field, including 53.8 percent from 2-point range, and was 79.5 percent at the line. He ranked second in the tournament in points per game, fourth in field goals made and free throw percentage and seventh in free throws made. He posted a 34-point night against Belarus, also recording four assists, three steals and three rebounds in the 21-point win. Against Cyprus, Lecomte hit 11-of-13 from the line. He drained four shots from long distance in two outings and had six or more rebounds in four games.

Lecomte has been part of Belgium's national team program for most of the past decade. He was a member of the U16 team for two years, the U18 team for two years and is in his second year with the U20 squad. With the appearance in the title game, the Belgian team will move from Division B to the top league, Division A.

POSTGAME NOTES: MIAMI DOWNS NO. 8/7 FLORIDA

The Canes snapped Florida's 33 game home winning streak and 25-game home non-conference winning streak at the Stephen C. O'Connell Center. The 33-game streak was the third-longest in the country, behind 34 from both Duke and Stephen F. Austin ... Miami's last road win over a Top 10 team was Feb. 5, 2012 at No. 7/5 Duke (78-74, OT) ... Miami's last road win over a ranked team was Feb. 2, 2013 at No. 19 NC State (79-78) ... Miami is 48-135 overall against ranked teams with a 14-63 mark on the road ... Against ranked teams since the arrival of Coach Larrañaga in 2011, Miami is 6-14 overall, 3-6 on the road and 2-1 in regular season nonconference matchups ... Miami is now 23-45 in the series against Florida, which dates back to the 1927-28 season. The Hurricanes are 7-29 on the road against the Gators. Since the rebirth of UM basketball in 1985, Miami is 3-9 against UF, and

under Coach L, Miami is now 1-0 ... Miami is now 2-2 in the last four matchups with the Gators. The Canes' last win over the Gators was Dec. 4, 2004, a 72-65 victory in Gainesville ... Head coach Jim Larrañaga has a 538-370 overall record in his 31st season as a head coach. He is 68-36 in his third season at the University of Miami ... Starters: Angel Rodriguez, Manu Lecomte, Sheldon McClellan, Joe Thomas and Tonye Jekiri ... Angel Rodriguez scored 24 points his first 20-point game as a Cane, also topping his previous collegiate career-high. His previous career-high was 22 points against Baylor (2/16/13) when he played for Kansas State ... Rodriguez knocked down five 3-pointers in the game, all five in the last 6:21 in the game. He also knocked down three-straight FTs after being fouled on a 3-point attempt ... Rodriguez also notched three assists, three steals and two rebounds in 36 minutes ... Tonye Jekiri tied the game with a free throw and then took a 56-55 lead at the 3:48 mark, which was Miami's first lead of the game. Miami was down by 14 at the 8:29 mark ... Tonye Jekiri grabbed eight rebounds and blocked three shots to lead the Canes on the boards ... Freshman James Palmer had his first double-figure scoring game of his collegiate career with 10 points ... Omar Sherman scored his first points of his collegiate career on a 3-point play at the 10:10 mark in the first half ... Omar Sherman made a 3-point shot, then blocked a Gator shot, which led to a Tonye Jekiri shot, in which he got fouled, then tied and gave Miami the lead with 3:48 left in the game ... Eight different Canes scored in the first half ... Miami was 9-of-11 (81.8 percent) from the free throw line in the last five minutes of the game ... Miami shot 65.2 percent from the field and 70 percent from the 3-point line in the second half ... Miami's game against Florida was the first of an 11-day roadtrip where the Canes play five games in nine days in three states.

MIAMI BASKETBALL - THE EARLY YEARS

The University of Miami basketball program was dormant for 14 years from 1971-1985. In 1983 Director of Athletics Sam Jankovich announced the resurrection of men's basketball at Miami, with the reinstatement vote by the UM Board of Trustees on Oct. 12, 1983. Head coach Bill Foster was hired March 21, 1984, adding assistants Clint Bryant, Seth Greenberg and Cesar Odio by July 1. Tim Harvey was the staff's first recruit, a 6-10, 240-pound center from Plainfield, N.J., who transferred from Georgia Tech. On Oct. 15, 1984 the first men's basketball practice in 12 years was held on the patio in the center of campus, viewed by more than 200 students. Miami defeated The Citadel, 85-77, on Nov. 22, 1985, in the first game of the brand new era of Hurricane basketball.

DIVERSITY AT UM EXTENDS TO COURT

Five Miami players speak English as a second language: Ivan Cruz Uceda - Spanish (Spain); Mike Fernandez - Spanish (Cuba); Tonye Jekiri - African; Manu Lecomte - French; Angel Rodriguez - Spanish (Puerto Rico). UM is the academic home of nearly 1,700 foreign students of all socioeconomic backgrounds, from more than 110 countries as diverse as Peru, Pakistan, and Poland. Miami's diversity also is evident in its full-time faculty, which is nearly 36 percent minority, making UM one of the most diverse major private research universities.

GAME 7 | VS. SOUTH ALABAMA - Page 7

UNIVERSITY OF MIAMI

| MIAMI'S RECORD WHEN RECORD | 2014-15 ALL ACC | CO/ AT UM | ACH L ACC |
|---|--------------------|------------------------|----------------------|
| All games | 6-0 | 72-36 | 31-21 |
| Home | 1-0 | 37-13 | 17-9 |
| Away | 2-0 | 24-17 | 14-12 |
| Neutral | 3-0 | 11-6 | n/a |
| November | 6-0 | 18-6 | n/a |
| December | | 12-6 | 0-1 |
| January | | 14-8 | 12-8 |
| February | | 16-9 | 15-9 |
| March | | 12-7 | 4-3 |
| Vs. Top 10 opponents | 1-0 | 3-6 | 2-5 |
| Vs. Top 25 opponents (includes Top 10) | 1-0 | 6-14 | 4-10 |
| Vs. RV opponents | | 7-2 | 2-0 |
| Vs. teams over .500 on game day | 3-0 | 42-31 | 19-18 |
| Vs. teams under .500 on game day | 1-0 | 18-4 | 8-3 |
| Vs. teams at .500 on game day | 2-0 | 11-1 | 4-0 |
| While UM is in the top 25 | 1-0 | 17-4 | 12-3 |
| While UM is RV (only) | 5-0 | 12-3 | 2-1 |
| Leading at halftime | 5-0 | 58-9 | 25-6 |
| Trailing at halftime | 1-0 | 12-26 | 4-14 |
| Tied at halftime | | 4-1 | 2-1 |
| Single overtime | | 2-6 | 1-2 |
| Double overtime | | 2-0 | 1-0 |
| In overtime games | | 4-6 | 2-2 |
| Leading with 2:00 left in regulation | 5-0 | 65-4 | 29-1 |
| Trailing with 2:00 left in regulation | 1-0 | 6-30 | 2-19 |
| Tied with 2:00 left in regulation | | 1-1 | 0-1 |
| UM shoots 50% or better from field | 3-0 | 23-2 | 8-2 |
| UM shoots 40-49% from field | 3-0 | 42-9 | 21-6 |
| UM shoots under 40% from field | | 7-25 | 2-13 |
| Opp. shoots 50% or better from field | 1-0 | 4-9 | 2-5 |
| Opp. shoots 40-49% from field | 2-0 | 30-16 | 13-9 |
| Opp. shoots under 40% from field | 3-0 | 38-11 | 16-7 |
| UM shoots 70% or better from the line | 4-0 | 38-16 | 14-10 |
| UM shoots less than 70% from the line | 2-0 | 34-20 | 17-10 |
| UM has more 3-point FGs | 5-0 | 31-13 | 16-11 |
| UM has fewer 3-point FGs | | 27-15 | 12-9 |
| 3-point FGs are even | 1-0 | 5-1 | 3-1 |
| Four or more Canes in double figures | 2-0 | 35-6 | 14-5 |
| Three Canes score in double figures | 2-0 | 27-16 | 13-6 |
| Two or less Canes score in double figures | 2-0 | 10-14 | 4-10 |
| UM outrebounds opponent | 4-0 | 48-15 | 19-10 |
| Opp. outrebounds UM | 1-0 | 21-21 | 11-11 |
| Tied in rebounds | 1-0 | 3-0 | 1-0 |
| UM records 10 or more steals | 2-0 | 11-3 | 3-1 |
| UM records 15 or more assists | 3-0 | 21-0 | 10-0 |
| UM commits less than 15 turnovers | 6-0 | 64-29 | 28-17 |
| UM commits 15 or more turnovers | | 8-2 | 3-4 |
| UM commits less turnovers than opp. | 3-0 | 41-14 | 16-6 |
| UM commits more turnovers than opp. | 2-0 | 26-14 | 13-10 |
| Tied in turnovers | 1-0 | 5-7 | 2-5 |
| UM scores 59 points or less | | 7-19 | 4-12 |
| UM scores between 60-69 points | 2-0 | 20-11 | 9-4 |
| UM scores between 70-79 points | 3-0 | 32-6 | 14-5 |
| UM scores between 80-89 points | 1-0 | 9-0 | 2-0 |
| UM scores between 90-99 points | | 4-0 | 2-0 |
| UM scores 100 or more points | | 0-0 | 0-0 |
| Playing during the afternoon | | 25-10 | 12-7 |
| Playing in the evening (5 p.m. or later) | 6-0 | 46-25 | 19-14 |
| Games decided by three points or less | 2-0 | 9-8 | 4-6 |
| | | | 10-10 |
| Games decided by four to 10 points | | 20-15 | |
| | 1-0 3-0 | 20-15 28-11 15-2 | 10-10 10-3 7-2 |

UM SINCE THE ARRIVAL OF JIM LARRAÑAGA IN 2011

- 2013 ACC Regular Season Champions
- 2013 ACC Tournament Champions
- Ranked No. 2/2 Miami's program high Feb. 18, 2013
- No. 1 seed at 2013 ACC Tournament
- No. 2 seed in 2013 NCAA Tournament
- Won school record 29 games in 2013
- Won 15 ACC games in 2013
- 14-game win streak (tied 1946-47 & 2001-02) from Jan. 2 Feb. 19, 2013
- 13-0 start in 2013 conference play, topping school-best nine ACC victories, which was set in 2011-12
- Sophomore Shane Larkin selected No. 18 in the 2013 NBA Draft by Atlanta Hawks, then traded to Dallas Mayericks
- All six seniors from 2013-14 championship season earned academic degree from UM: Garrius Adams, Julian Gamble, Reggie Johnson, Kenny Kadji, Trey McKinney Jones, Durand Scott
- Defeated No. 1 Duke, 90-63, on Jan. 23, 2013 in Coral Gables
- Defeated Duke twice within 12 months, at both Cameron Indoor Stadium and the BankUnited Center
- First team to beat Duke and UNC by 20+ points in the same season since Maryland in '74-75 season
- First team to beat Duke and UNC by 25+ points since the start of ACC play in 1953
- Defeated three teams in The Triangle in the same season: UNC, Duke & NC State
- \bullet In 2012-13 defeated three teams in the Top 20 for the first time since joining the ACC the last time was in 1999-00
- Students camped out for the game vs. Duke more than four hours before tipoff, then did it again for the game vs. Florida State
- Five home sellouts of 7,972 fans vs. Duke, Florida State, North Carolina, Virginia and Clemson
- Set a record for the most games with 1,200 or more students (7)
- Set record student average attendance at 808. The past average attendance was 641 per game
- Set the record for cumulative season student attendance at 12,008. The previous record was 10,269

AWARDS

- 2013 AP Coach of the Year Jim Larrañaga
- 2013 Naismith Coach of the Year Jim Larrañaga
- 2013 ACC Coach of the Year Jim Larrañaga
- 2013 Henry Iba National Coach of the Year Jim Larrañaga
- 2013 Adolph Rupp Cup Coach of the Year Jim Larrañaga
- 2013 ACC Player of the Year (Coaches) Shane Larkin
- 2013 ACC Defensive Player of the Year Durand Scott
- Six All-ACC selections: Shane Larkin 1st team, Kenny Kadji 2nd team & 3rd team, Scott H.M. (twice), Rion Brown 3rd team.
- Three All-ACC Defensive Team players: Shane Larkin, Durand Scott, Julian Gamble
- 2012 ACC All-Rookie Team Shane Larkin
- 2013 ACC All-Academic Team Raphael Akpejiori
- 2013 ACC Tournament MVP Shane Larkin
- Four ACC All-Tournament team nods: Shane Larkin (1st), Durand Scott (1st), Julian Gamble (2nd), Trey McKinney Jones (2nd)
- Four ACC Player of the Week awards: Reggie Johnson (2012), Durand Scott (2012 & 2013) and Shane Larkin (2013)
- One ACC Rookie of the Week: Shane Larkin (2012)
- NABC Honors Court: Raphael Akpejiori
- ACC Academic Honor Roll: Raphael Akpejiori, Justin Heller, Donnavan Kirk.

COACH LARRAÑAGA'S MILESTONE VICTORIES Victory Date Opponent Score School **Bowling Green** 65-59 02/10/88 Miami (Ohio) 100 02/23/91 Kent State 84-57 Bowling Green 12/22/94 at Ohio State 59-50 **Bowling Green** 200 12/27/97 Northeastern 66-60 George Mason 250 12/20/00 Coastal Carolina 81-65 George Mason 300 12/02/03 East Carolina 76-65 George Mason 01/26/06 William & Mary 81-58 George Mason 350 William & Mary 68-59 George Mason 400 02/27/08 450 12/08/10 Loyola (Md.) 66-52 George Mason 500 62-49 Miami 01/05/12 at Georgia Tech

UNIVERSITY OF MIAMI

GAME 7 | VS. SOUTH ALABAMA - Page 8

| MIAMI HIGHS | |
|------------------|----------------------------------|
| Points | 84, vs. Howard, 11/14 |
| Points/Half | 48, at Florida, 11/17 |
| Field Goals Made | 32, vs. Akron, 11/21 |
| Field Goal Att. | 60, vs. Charlotte, 11/23 |
| Field Goal Pct. | 59.3, vs. Akron, 11/21 |
| 3-Point FG Made | 14, at Charlotte, 11/25 |
| 3-Point FG Att. | 23 (2x) last at Charlotte, 11/25 |
| Free Throws Made | 21, vs. Howard, 11/14 |
| Free Throw Att. | 25, vs. Howard, 11/14 |
| Rebounds | 43, vs. Howard, 11/14 |
| Assists | 19, vs. Akron, 11/21 |
| Steals | 12, vs. Howard, 11/14 |
| Blocks | 7, vs. Akron, 11/21 |
| Turnovers | 13 (2x) last at Florida, 11/17 |
| Victory Margin | 35, vs. Howard, 11/14 |
| | |

| OPPONENT HIGHS | |
|------------------|-------------------------------|
| Points | 74, at Charlotte, 11/25 |
| Points/Half | 37 (2x) , at Charlotte, 11/25 |
| Field Goals Made | 29, at Charlotte, 11/25 |
| Field Goal Att. | 63, vs. Howard, 11/14 |
| Field Goal Pct. | 52.0, Florida, 11/17 |
| 3-Point FG Made | 8, Florida, 11/17 |
| 3-Point FG Att. | 22, at Charlotte, 11/25 |
| Free Throws Made | 11, vs. Howard, 11/14 |
| Free Throw Att. | 21, vs. Howard, 11/14 |
| Rebounds | 43, vs. Howard, 11/14 |
| Assists | 17, at Charlotte, 11/25 |
| Steals | 10, vs. Howard, 11/14 |
| Blocks | 5 (2x) last vs. Drexel, 11/20 |
| Turnovers | 19, vs. Charlotte, 11/23 |
| Victory Margin | |
| | |

| MIAMI LOWS | |
|------------------|----------------------------------|
| Points | 66, vs. Drexel, 11/20 |
| Points/Half | 21, at Florida, 11/17 |
| Field Goals Made | 24, at Florida, 11/17 |
| Field Goal Att. | 49, at Florida, 11/17 |
| Field Goal Pct. | 43.9, vs. Drexel, 11/20 |
| 3-Point FG Made | 8, vs. Akron, 11/21 |
| 3-Point FG Att. | 17, vs. Akron, 11/21 |
| Free Throws Made | 5 (2x) last at Charlotte, 11/25 |
| Free Throw Att. | 6, vs. Drexel, 11/20 |
| Rebounds | 27, at Florida, 11/17 |
| Assists | 12, at Charlotte, 11/25 |
| Steals | 4 (2x) last at Charlotte, 11/25 |
| Blocks | 2, at Charlotte, 11/25 |
| Turnovers | 9 (2x) last vs. Charlotte, 11/23 |
| Victory Margin | 2, at Florida, 11/17 |
| | |

| | OPPONENT LOWS | ; |
|---|------------------|----------------------------------|
| | Points | 46, Drexel, 11/20 |
| | Points/Half | 20, Drexel, 11/20 |
| | Field Goals Made | 16, Drexel, 11/20 |
| | Field Goal Att. | 50, Florida, 11/17 |
| | Field Goal Pct. | 28.6, Howard, 11/14 |
| | 3-Point FG Made | 2, Howard, 11/14 |
| | 3-Point FG Att. | 15, vs. Charlotte, 11/23 |
| | Free Throws Made | 4 (2x) last vs. Charlotte, 11/23 |
| | Free Throw Att. | 7, Akron, 11/21 |
| | Rebounds | 24, Florida, 11/17 |
| | Assists | 5, Howard, 11/14 |
| | Steals | 3, Akron, 11/21 |
| | Blocks | 2, at Charlotte, 11/25 |
| | Turnovers | 8, at Charlotte, 11/25 |
| | Victory Margin | |
| _ | | |

| MIAMI INDIVIDUAL HIGHS | 5 |
|------------------------|---|
| Points | 31, Sheldon McClellan, at Charlotte, 11/25 |
| Field Goals Made | 11, Sheldon McClellan, at Charlotte, 11/25 |
| Field Goal Attempts | 17, Shedon McClellan, at Charlotte, 11/25 |
| 3-Point FG Made | 5 (2x) last Sheldon McClelllan, at Charlotte, 11/25 |
| 3-Point FG Attempts | 10, Manu Lecomte, vs. Charlotte, 11/23 |
| Free Throws Made | 5 (3x), last Tonye Jekiri, vs. Charlotte, 11/23 |
| Free Throw Attempts | 7 , Angel Rodriguez, at Florida, 11/17 |
| Rebounds | 16, Tonye Jekiri, vs. Akron, 11/21 |
| Assists | 9, Angel Rodriguez, vs. Akron, 11/21 |
| Blocks | 4, Tonye Jekiri, vs. Akron, 11/21 |

| OPPONENT INDIVIDUAL HIGHS | i |
|---------------------------|--|
| Points | 21, Eli Carter, Florida, 11/17 |
| Field Goals Made | 9, Mike Thorne Jr., Charlotte, 11/23 |
| Field Goal Attempts | 17 (2x) last Mike Thorne Jr., Charlotte, 11/23 |
| 3-Point FG Made | 3, five players |
| 3-Point FG Attempts | 9, Tavon Allen, Drexel, 11/20 |
| Free Throws Made | 4 (2x), last Jon Horford, Florida, 11/17 |
| Free Throw Attempts | 6 (2x), last Willie Clayton, at Charlotte, 11/25 |
| Rebounds | 11, Pierria Henry, at Charlotte, 11/25 |
| Assists | 9, Pierria Henry, at Charlotte, 11/25 |
| Blocks | 3, Jon Horford, Florida, 11/17 |

THE LAST TIME ...

Player Scored 30 Points

Sheldon McClellan (31), at Charlotte, 11/25/14 Miami

Opponent Ryan Kelly (36), at Duke, 3/2/13

Player Scored 35 Points

Jack McClinton (35) vs. North Carolina, 3/15/09

Ryan Kelly (36), at Duke, 3/2/13 Opponent

Player Scored 40 Points

Darius Rice (43) vs. Connecticut, 1/20/03 Miami Sean Singletary (41), Virginia, 3/1/08 Opponent

Two Players Scored 20 Points

Miami Shane Larkin (28), Trey McKinney Jones (20) vs. North Carolina, 3/17/13

T.J. Warren (24), Ralston Turner (22), NC State, 3/13/14

Three Players Scored 20 Points

Dwayne Colins (23), Brian Asbury (21), Jack McClinton (20) vs. Virginia Tech, 1/25/09 Miami

Travis Mays (40), Alvin Heggs (22), Lance Blanks (21), Texas, 2/22/89 Opponent

Five Players Scored in Double Figures

Sheldon McClellan (19), Manu Lecomte (15), Angel Rodriguez (13) Miami

James Palmer (12), Tonye Jekiri (11), vs. Charlotte, 11/23/14

Opponent Jon Scheyer (27), DeMarcus Nelson (19), Kyle Singler (12), Greg Paulus (12),

Lance Thomas (10) Duke, 2/20/08

Six Players Scored in Double Figures

James Kelly (17), Donnavan Kirk (15), Rion Brown (13), Manu Lecomte (12),

Davon Reed (11), Garrius Adams (10) vs. Texas Southern, 11/14/13

Player Grabbed 15 Rebounds

Tonye Jekiri (16), vs. Akron, 11/21/14 Miami Jabari Parker (15), Duke, 1/22/14 Opponent 1

Two Players Grabbed 10 Rebounds

Tonye Jekiri (13), Sheldon McClellan (11), at Charlotte, 11/25/14 Miami Opponent Marcus Ginyard (12), John Henson (12), North Carolina, 3/2/10

Three Players Grabbed 10 Rebounds

Mark Richardson (11), Eric Brown (10), Joe Wylie (10) vs. FIU, 3/6/89 Miami

Opponent Matt Harpring (12), Dion Glover (10), Michael Maddox (10), Georgia Tech, 12/2/7/97

Player Had 10 Assists

Durand Scott (10) vs. North Carolina Central, 11/14/09 Miami Kendall Marshall (10), North Carolina, 3/11/11 Opponent

Player Had 10 Blocks

Miami Anthony King (10) vs. Florida Atlantic, 11/29/04 Opponent Jarvis Varnado (10), Mississippi State, 12/13/07

Player Had a Double-Double

Sheldon McClellan (31 pts, 11 rebs) at Charlotte, 11/25/14

Jabari Parker (17 pts, 15 rebs) Duke, 1/22/14 Opponent

Player Had a Triple-Double

Anthony King (11 pts, 10 reb, 13 blks) vs. Florida Atlantic, 11/29/04 Brendan Haywood (18 pts, 14 reb, 10 blks), North Carolina, 12/4/00 Opponent

Two Players Had Double-Doubles

Miami Reggie Johnson (22 pts, 11 rebs) & Kenny Kadji (12 pts, 12 rebs), vs. Stetson, 11/9/12 Hasheem Thabeet (19 pts, 14 reb), A.J. Price (13 pts, 11 reb), Connecticut, 11/23/08 **Opponent**

Team Scored 100 Points

Miami 108 vs. Nova Southeastern, 11/16/09 105, North Carolina, 1/31/07

Team Scored 50 Points in a Half

51, (2nd half) at Hawaii, 12/22/12 Miami 51 (2nd half), UCF, 12/18/10 Opponent

Team Shot 50 Percent in Both Halves

.583 (14-24) / .600 (18-30) vs. Akron, 11/21/14 Miami **Opponent** .538 (14-26) / .500 (16-32) vs. Georgia Tech, 3/6/13

Team Shot 60 Percent in a Half

.609 (14-23), second half, at Charlotte, 11/25/14 Miami .609 (14-23), first half, Florida, 11/17/14 Opponent

Team Shot 70 Percent in a Half

Miami .739 (17-23), first half, at Florida State, 2/13/13

Team Shot 60 Percent in a Game

.638 (30-47), at Florida State, 2/13/13 Opponent .622 (23-37), Clemson, 12/21/08

Team Shot Less Than 30 Percent in a Game

Miami .261 (12-46), at Virginia, 2/26/14 Opponent .295 (13-44), Georgia Tech, 1/18/14

THE LAST TIME A FRESHMAN ...

| Scored 26+ Points: | Durand Scott, 29, vs. North Carolina, 3/02/10 |
|----------------------------|---|
| Scored 20-25 Points: | Durand Scott, 21, vs. Duke, 03/13/10 |
| Perfect from the Field: | Reggie Johnson (RS), 8-of-8, vs. Wake Forest, 3/11/10 |
| Perfect from 3-Point Line: | Shane Larkin, 4-of-4, vs. Purdue, 11/29/11 |
| 10+ Rebounds: | Reggie Johnson (RS), 12, vs. Virginia Tech, 03/12/10 |
| 10+ Assists: | Durand Scott, 10, vs. North Carolina Central, 11/14/09 |
| 5-9 Assists: | Davon Reed, 7, vs. Loyola, 12/30/13 |
| 5+ Steals: | Shane Larkin, 6, vs. North Carolina, 01/10/12 |
| 4+ Blocks: | Raphael Akpejiori, 4, McNeese State, 11/24/10 |
| Double-Double: | Julian Gamble (RS), 13 points, 13 rebounds, North Florida, 12/31/08 |

IINIVERSITY OF MIAMI

GAME 7 | VS. SOUTH ALABAMA - Page 9

| UNIVERSITTOF | MINIM | | GAME / | V3. 3001H ALADAMA |
|--|--|--|---|--|
| Miami 74, Eckerd 58 11-06-14 | Exhibition BankUnited Center | -/RV Miami 84, Howard 49 11-14-14 | Game 1 BankUnited Center | -/RV Miami 69, 8/7 Florida 67 11-17-14 0' |
| 23 STEVENSON, Jerrick, f 6 13 2 6 5 9 40 DARNELL, Ray f 3 8 0 0 0 0 50 YOUNG, Trevon c 2 10 0 0 3 0 51 YOUNG, Trevon c 2 10 0 0 3 0 50 YOUNG, Trevon c 2 10 0 0 3 4 51 MOODY, E.J. g 0 5 0 4 2 4 51 ROBERTS, Kendallg 0 2 0 1 0 0 51 BENEDUCI, Matt 4 5 3 1 2 51 ORIGHAM, Keshawn 0 1 0 1 0 0 51 WALSH, Kevin 2 2 2 2 2 0 0 52 COBB, Brian 1 1 0 0 0 0 53 COBB, Brian 1 1 0 0 0 0 53 COBB, Brian 1 1 0 0 0 0 54 CARTER, Altavious 1 3 0 1 0 0 55 COBB, Brian 1 1 0 0 0 0 56 COBB, Brian 1 1 0 0 0 0 57 COBB, Brian 1 1 0 0 0 0 58 COBB, Brian 1 1 0 0 0 0 59 COBB, Brian 1 1 0 0 0 0 50 COBB, Brian 1 0 0 0 0 50 COBB, Brian 1 0 0 0 0 50 COBB, Brian 1 0 0 0 0 50 COBB, Brian 1 0 0 0 0 50 C | 6 4 10 1 6 2 3 0 0 30 0 4 4 3 7 0 1 1 1 25 1 1 2 1 2 4 1 0 1 33 0 3 3 4 0 0 0 0 1 21 0 0 0 3 2 0 2 0 0 6 0 1 1 1 1 12 1 0 0 0 19 0 0 0 1 0 0 1 0 0 1 0 0 4 0 0 0 0 6 0 1 0 0 1 11 3 0 3 3 2 1 1 0 0 1 11 3 0 3 3 2 2 58 9 13 1 4 200 alf: 8-25 32.0% Game: 36.8% a of de tot pf tp 3 1 4 4 10 1 3 3 26 1 4 5 4 2 1 0 1 3 2 6 3 4 5 4 2 1 0 1 1 3 0 26 1 4 5 4 2 1 0 1 0 0 3 0 1 2 3 1 24 3 3 0 0 33 0 3 3 3 11 6 2 0 5 30 0 1 1 1 5 3 0 0 0 19 1 0 1 2 4 1 1 0 0 15 0 3 3 1 8 0 1 0 0 1 17 2 6 8 1 10 0 1 0 1 24 1 2 3 1 2 4 1 0 0 1 17 2 6 8 1 10 0 1 0 1 24 1 2 3 1 2 4 1 1 0 0 15 0 3 3 1 8 0 1 0 0 15 0 3 3 1 8 0 1 0 0 1 17 2 6 8 1 10 0 1 0 1 17 2 6 8 1 10 0 1 0 1 17 2 6 8 1 10 0 1 0 1 17 2 6 8 1 10 0 1 0 1 17 2 6 8 1 10 0 1 0 1 17 2 6 8 1 10 0 1 0 1 17 2 6 8 1 10 0 1 0 1 17 2 6 8 1 10 0 1 0 1 17 2 6 8 1 10 0 1 0 0 1 17 2 6 8 1 10 0 1 0 0 1 17 3 14 3 3 3 5 5 6 3 3 3 3 3 1 1 6 2 0 5 30 3 3 3 1 6 0 1 0 0 1 17 3 6 8 1 10 0 1 0 0 1 17 3 6 8 1 10 0 1 0 0 1 17 3 6 8 1 10 0 1 0 0 1 17 3 6 8 1 10 0 1 0 0 1 17 3 6 8 1 10 0 1 0 0 1 17 3 6 8 1 10 0 1 0 0 1 17 3 6 8 1 1 10 0 1 1 0 0 1 16 3 6 8 1 10 0 1 0 0 1 17 3 6 8 1 1 10 0 1 1 0 0 1 16 3 6 8 1 10 0 1 1 0 0 1 17 3 6 8 3 7.5% 3 6 6 6 6 6 6 6 6 6 6 6 6 6 6 6 6 6 6 6 | ## Player fg fg3 ft fg3 ft fta 15 COLLINS, Damon f 4 8 0 0 0 4 4 33 MILLER,James f 1 6 0 0 0 0 0 22 BOYD,Marcel c 2 3 0 0 0 0 10 CARITON, James g 2 1 0 0 3 0 1 11 DANIEL, James g 3 15 1 8 3 4 00 MINGO,Dalique 0 2 0 2 0 2 0 00 4 MADISON,Ausar 0 2 0 1 0 0 0 10 HILL,Keon 0 1 0 0 0 0 21 MANGHAN, Solomon 0 4 0 2 0 2 22 1 NORSWORTHY, Jared 2 3 1 2 2 6 25 BOYOMO, Theodore 1 2 0 0 0 0 32 STONE, Tyler 3 4 0 0 2 2 44 ELISON, Oliver 0 3 0 0 0 2 44 ELISON, Tyler 1 2 0 0 0 0 35 STONE, Tyler 1 2 0 0 0 0 0 37 ETAM TOTAL FG% 1st Half: 3-7 42.9% 2nd Half 3-Pt. FG% 1st Half: 3-7 42.9% 2nd Half Throw % 1st Half: 3-7 42.9% 2nd Half Throw % 1st Half: 3-7 42.9% 2nd Half 12 3 Tonye Jekiri c 2 6 0 0 2 1 23 Tonye Jekiri c 2 6 0 0 2 1 23 Tonye Jekiri c 2 6 0 0 2 1 23 Tonye Jekiri c 2 6 0 0 2 1 24 Tangara fy 1 1 3 6 5 7 20 Manu Leconte g 5 9 3 6 1 1 23 Lames Palmer 2 5 2 0 0 0 0 21 James Palmer 2 5 5 0 0 0 22 Omar Sherman 0 0 0 0 0 0 25 Chris Stowell 0 0 0 0 0 0 0 | 0 0 0 3 2 1 1 0 0 1 18 3 1 4 2 4 1 1 0 0 15 1 4 5 5 4 1 1 2 0 18 0 2 2 1 1 10 0 3 0 5 25 1 1 2 0 0 0 0 0 0 0 9 0 0 0 2 0 2 1 0 1 13 1 1 2 1 0 0 1 0 0 3 0 5 25 1 1 2 1 0 0 1 0 1 0 0 7 1 2 3 1 2 0 0 0 0 0 0 9 1 2 3 3 8 0 0 1 0 1 0 14 2 2 4 0 0 0 1 0 0 1 0 17 7 2 9 2 2 4 0 0 0 1 0 0 1 0 10 2 2 3 3 8 0 0 1 0 14 2 2 4 0 0 1 0 0 17 7 2 9 2 2 4 0 5 17 3 10200 5 10-29 34.5% Game: 11.196 6 3 2 5 1 4 0 2 2 1 27 6 6 11 5 6 1 1 1 1 2 26 6 4 4 1 1 9 2 2 0 1 25 6 1 1 5 6 1 1 1 1 2 26 0 4 4 1 1 9 2 2 0 1 26 0 4 4 1 1 9 2 2 0 1 25 1 2 3 0 16 3 2 1 4 26 1 1 2 4 14 3 1 0 2 21 0 0 0 0 0 2 8 0 0 0 0 1 1 2 3 1 3 4 20 9 1 2 0 1 20 0 0 0 0 2 8 0 0 0 0 1 17 0 0 0 1 0 1 0 2 1 1 3 3 4 20 84 1 31 3 5 12200 1 1 2 2 8 0 0 0 0 1 17 1 3 30 43 20 84 1 31 3 5 12200 1 1 2 2 8 0 0 0 0 1 17 1 3 30 43 20 84 1 31 3 5 12200 1 1 2 2 8 0 0 0 0 0 1 17 3 3 3 4 3 20 84 1 31 3 5 12200 6 3 3 4 3 20 84 1 31 3 5 12200 6 3 4 3 4 3 8 6 6 6 6 6 6 6 6 6 6 6 6 6 6 6 6 6 6 | ## Player fg fga fg fga ft fta of de t 02 Joe Thomas f 0 0 0 0 0 0 0 0 0 0 23 Tonye Jekiri c 2 4 0 0 4 4 3 5 8 10 Sheldon McClellang 4 10 0 1 1 3 3 2 5 7 13 Angel Rodriguez g 7 1 4 5 8 5 7 0 2 2 20 Manu Lecomte g 1 3 1 3 0 0 0 1 1 00 Ja Quan Newton 2 3 0 0 1 2 0 1 1 01 Deandre Burnett 1 2 0 1 0 0 0 0 0 12 James Palmer 4 9 2 3 0 0 0 0 0 0 12 James Palmer 4 9 2 3 0 0 0 0 0 0 12 James Palmer 4 9 2 1 1 0 4 4 1EAM Totals 24 49 9 18 1217 7 20 2 10 TAL FG% 1st Half: 2-8 25.0% 2nd Half: 15-23 (3 - 2 1 1 1 1 1 1 1 1 1 1 1 1 1 1 1 1 1 1 |

Points in the paint-ECM 22,UM 28. Points off turnovers-ECM 13,UM 19. 2.7 2nd chance points-ECM 16,UM 7. Fast break points-ECM 0,UM 13.

Bench points-ECM 24,UM 22. Score tied-6 times. Lead changed-11 times. Last FG-ECM 2nd-02:41, UM 2nd-00:14. Largest lead-ECM by 5 1st-05:18. UM by 16 2nd-00:14.

29 45 74

University of Miami

RV Miami 79, Akron 51 Game 4 11-21-14 **TD Arena**

a to b s min 0 0 1 0 20 1 0 0 1 12 3 0 2 0 30 20 12 30

0 0 2 11 1 1 0 1 18 0 4 1 1 1 0 18 1 3 1 0 0 0 21

0 0 0 0 0 1 3 1 0 19 23

Game: 59.3%

Game: 47 1%

Game: 58.3%

12

0 0 2 11

2 4 1 1 0 4 4 0 13 1 0 0 0

32 54 8 17 7 12 12 28 40 13 79 19 11 7 5 200

34 FORSYTHE, Pat c 5 15 0 0 1 2 1 5 6
35 EVANS, Nyles g 1 3 0 1 0 0 0 0 0 0
14 ROBOTHAM, Noah g 4 9 2 3 0 0 0 3 3
364 IBITAYO, Deji 1 2 0 0 0 0 0 1 1
10 WALTERS, Malcolm 0 1 0 0 0 0 0 0 0
11 JACKSON, Aaron 0 0 0 0 0 0 0 1 1
15 KRETZER, Jake 4 8 3 4 0 0 6 0 6
23 JOHNSON, Isaiah 2 5 0 0 0 1 0 0 0
55 JACKSON, Antino 1 6 1 4 0 0 1 1 2
TEAM

Points in the paint-HOW-M 28, JM 32. Points off turnovers-HOW-M 16, JM 21. 2nd chance points-HOW-M 15, JUM 15. Fast break points-HOW-M 10, JUM 16. Bench points-HOW-M 17, JUM 25. Score tied-0 times. Lead changed-0 times. Last FG-HOW-M 2nd-00:01, JUM 2nd-01:25. Largest lead-HOW-M None, JUM by 37 2nd-02:29. HOW-M led for 00:00. UM led for 39:26. Game was tied for 00:34.

| ECM led for 08:28. UM | led for 26 | :27. Game v | vas tied for 04:30. | | | | | | | | | | | |
|--|--|---|---|---|--|--|--|--|--|--|--|--|--|--|
| RV Miami 66, Drexel 46 Game 3 11-20-14 TD Arena | | | | | | | | | | | | | | |
| TV Arena | | | | | | | | | | | | | | |
| 24 Williams, Rodney f 11 Allen, Tavon g 13 London, Rashann g | 2 5 0 1 8 0 4 17 2 2 2 0 2 6 2 10 0 0 5 12 2 0 0 0 0 1 0 | g fga ft fta 0 0 0 0 1 2 9 3 4 0 0 0 4 3 4 0 0 0 | rebounds of de tot pf tp 2 2 4 0 0 4 3 5 8 1 3 0 2 2 1 13 0 3 3 3 1 4 0 1 2 2 4 6 0 9 1 0 1 2 0 0 2 2 3 12 0 1 1 1 1 2 2 4 10 22 32 10 46 | a to b s min 0 1 2 0 32 1 3 0 1 34 1 2 1 1 38 1 1 0 1 1 19 2 0 2 0 0 6 1 1 0 0 1 21 1 0 0 0 0 5 0 0 0 0 8 1 7 11 5 4 200 | | | | | | | | | | |
| TOTAL FG% 1st Half: 6-23 26.1% 2nd Half: 10-28 35.7% 3-Pt. FG% 1st Half: 3-10 30.0% 2nd Half: 3-10 30.0% Game: 30.0% FThrow% 1st Half: 5-6 83.3% 2nd Half: 3-6 50.0% Game: 66.7% | | | | | | | | | | | | | | |
| | 1 3 0 4 9 0 2 7 1 5 13 3 6 9 3 2 3 0 2 3 2 3 10 2 | griga ft fta 0 0 0 0 0 0 3 0 0 6 2 3 5 0 0 0 3 3 2 0 0 | rebounds of de tot pf tp 0 3 3 2 2 2 3 10 13 3 8 1 4 5 0 5 0 3 3 3 0 15 0 1 1 1 7 0 0 0 0 6 3 3 3 6 3 1 26 3 7 10 66 | a to b s min 0 0 0 0 0 21 4 2 2 0 29 3 1 0 1 32 4 1 2 3 31 1 1 0 0 34 3 4 0 1 19 0 0 0 0 12 0 0 1 0 22 | | | | | | | | | | |
| | 4-9 44.4% 4-5 80.0% | 2nd Hal 2nd Hal | f: 7-12 58.3% f: 1-1 100% | Game: 43.9% Game: 52.4% Game: 83.3% | | | | | | | | | | |
| Attendance: 1131 Score by Periods Drexel Miami | 20 28 | | tal | | | | | | | | | | | |
| Points in the paint-DR | | | | | | | | | | | | | | |

2nd chance points-DREXEL 6,UM 13. Fast break points-DREXEL 2,UM 6. Bench points-DREXEL 13,UM 21. Score tied-1 time. Lead changed-5 times. Last FG-DREXEL 2nd-00:34, UM 2nd-00:52. Largest lead-DREXEL by 4 1st-16:50, UM by 22 2nd-00:52. DREXEL led for 08:05. UM led for 31:10. Game was tied for 00:45.

| iotais | | JZ J4 | 0 1/ | / | 12 | 12 20 | 40 | 13 | / |
|---------------|-----------|----------|------|-----------|-------|-------|------|----|---|
| TOTAL FG% | 1st Half: | 14-245 | 8.3% | 2nd | Half: | 18-30 | 60. | 0% | |
| 3-Pt. FG% | 1st Half: | 4-9 44.4 | % | 2nd | Half: | 4-850 | 0.0% | ó | |
| F Throw % | 1st Half: | 3-7 42.9 | % | 2nd | Half: | 4-580 | 0.0% | ó | |
| Officials: Do | 855 | | , | | | | | | |
| Score by Pe | eriods | 1st | 2r | <u>ıd</u> | Tot | al | | | |
| Akron | | 30 | 21 | | 51 | | | | |
| Miami | | 35 | 44 | | 79 | | | | |
| | | | | | | | | | |

Totals

| Miami 4-0 | Total 3-pt | Tota

Points in the paint-AKRON 20,UM 42. Points off turnovers-AKRON 9,UM 9. 2nd chance points-AKRON 12,UM 10. Fast break points-AKRON 0,UM 14. Bench points-AKRON 24,UM 25. Score tied-0 times. Lead changed-3 times. Last FG-AKRON 2nd-01:29, UM 2nd-00:55. Largest lead-AKRON by 5 1st-16:58, UM by 29 2nd-01:40. AKRON led for 07:25. UM led for 30:49. Game was tied for 01:37.

| Miami 2-0 | tot-fg 3-pt | | | | | | rebounds | | | | | | | | | |
|------------------------|-------------|------|----|-----|-----|-----|----------|------|-----|----|----|----|----|-----|-----|-----|
| ## Player | fg | fga | fg | fga | ft | fta | of | de | tot | pf | tp | a | to | b | s | min |
| 02 Joe Thomas f | 0 | 0 | 0 | 0 | 0 | 0 | 0 | 0 | 0 | Ö | 0 | 0 | 0 | 0 | 0 | 10 |
| 23 Tonye Jekiri c | 2 | 4 | 0 | 0 | 4 | 4 | 3 | 5 | 8 | 4 | 8 | 1 | 2 | 3 | 1 | 28 |
| 10 Sheldon McClellan g | 4 | 10 | 0 | 1 | 1 | 3 | 2 | 5 | 7 | 1 | 9 | 5 | 1 | 0 | 0 | 39 |
| 13 Angel Rodriguez g | 7 | 14 | 5 | 8 | 5 | 7 | 0 | 2 | 2 | 0 | 24 | 3 | 3 | 0 | 3 | 36 |
| 20 Manu Lecomte g | 1 | 3 | 1 | 3 | 0 | 0 | 0 | 1 | 1 | 4 | 3 | 1 | 3 | 0 | 0 | 22 |
| 00 Ja'Quan Newton | 2 | 3 | 0 | 0 | 1 | 2 | 0 | 1 | 1 | 0 | 5 | 3 | 1 | 0 | 0 | 12 |
| 01 Deandre Burnett | 1 | 2 | 0 | 1 | 0 | 0 | 0 | 0 | 0 | 0 | 2 | 0 | 0 | 0 | 0 | 6 |
| 12 James Palmer | 4 | 9 | 2 | 3 | 0 | 0 | 0 | 0 | 0 | 2 | 10 | 0 | 3 | 0 | 0 | 27 |
| 22 Omar Sherman | 3 | 4 | 1 | 2 | 1 | 1 | 0 | 4 | 4 | 1 | 8 | 1 | 0 | 1 | 0 | 20 |
| TEAM | | | | | | | 2 | 2 | 4 | | | | | | | |
| Totals | 24 | 49 | 9 | 18 | 12 | 17 | 7 | 20 | 27 | 12 | 69 | 14 | 13 | 4 | 4 | 200 |
| | | | | | | | | | | | | | | | | |
| TOTAL FG% 1st Half: | 9-26 | 534. | 6% | 5 2 | 2nd | Hal | f: 1: | 5-23 | 65. | 2% | | Ga | me | : 4 | 9.0 |)% |

Game 2

O'Connell Center

2nd Half: 7-10 70.0% Game: 50.0% 2nd Half: 11-16 68.8% Game: 70.6%

| Florida | | | | | tot-fg 3-pt | | | | | | | rebounds | | | | | | | |
|---------|----|------------------|----|----|-------------|----|-----|----|-----|----|----|----------|----|----|----|----|---|---|-----|
| | ## | Player | | fg | fga | fg | fga | ft | fta | of | de | tot | pf | tp | a | to | b | s | min |
| | 30 | Kurtz, Jacob | f | 3 | 6 | 0 | 0 | 0 | 0 | 3 | 5 | 8 | 4 | 6 | 2 | 2 | 0 | 0 | 36 |
| | 21 | Horford, Jon | C | 5 | 9 | 3 | 6 | 4 | 4 | 0 | 7 | 7 | 2 | 17 | 0 | 2 | 3 | 1 | 31 |
| | 00 | Hill, Kasey | g | 1 | 9 | 0 | 1 | 0 | 0 | 1 | 1 | 2 | 3 | 2 | 8 | 2 | 0 | 1 | 33 |
| | 01 | Carter, Eli | g | 8 | 9 | 3 | 4 | 2 | 2 | 0 | 1 | 1 | 5 | 21 | 2 | 3 | 0 | 1 | 29 |
| | | Frazier, Michael | g | 6 | | | 2 | 0 | 0 | 0 | 2 | 2 | 0 | 13 | 1 | 1 | 1 | 2 | 36 |
| | | Robinson, Devin | - | 1 | 3 | 1 | 3 | 1 | 2 | 0 | 1 | 1 | 2 | 4 | 1 | 2 | 1 | 2 | 16 |
| | 11 | Chiozza, Chris | | 2 | 3 | 0 | 1 | 0 | 1 | 0 | 0 | 0 | 1 | 4 | 1 | 1 | 0 | 1 | 19 |
| | 14 | Edwards, Lexx | | 0 | 0 | 0 | 0 | 0 | 0 | 0 | 0 | 0 | 1 | 0 | 0 | 0 | 0 | 0 | 0+ |
| | | TEAM | | | | | | | | 1 | 2 | 3 | | | | | | | |
| | | Totals | 26 | 5 | 50 | 8 | 17 | 7 | 9 | 5 | 19 | 24 | 18 | 67 | 15 | 13 | 5 | 8 | 200 |
| | | | | | | | | | | | | | | | | | | | |

% 2nd Half: 12-27 44.4% Game: 52.0% 2nd Half: 5-9 55.6% 2nd Half: 5-6 83.3% Game: 47.1% Game: 77.8%

Points in the paint-UM 22,UF 30. Points off turnovers-UM 12,UF 18. 2nd chance points-UM 7,UF 2. Fast break points-UM 8,UF 6. Bench points-UM 25,UF 8. Score tied-3 times. Lead changed-5 times. Last FG-UM 2nd-00:16, UF 2nd-01:01. Largest lead-UM by 3 2nd-03:25, UF by 15 2nd-17:05 UM led for 01:29. UF led for 37:42. Game was tied for 00:47

RV Miami 77, Charlotte 58 Game 5 11-23-14 **TD Arena**

| | Mi | ami 5-0 | to | t-fg | 3- | pt | | | rebounds | | | | | | | | | | |
|---|----|-------------------|----|------|-----|----|-----|----|----------|----|----|-----|----|----|----|----|---|---|------|
| ı | ## | Player | | fg | fga | fg | fga | ft | fta | of | de | tot | pf | tp | a | to | b | s | min |
| ı | 02 | Joe Thomas | f | 0 | 1 | 0 | 0 | 0 | 0 | 2 | 1 | 3 | 0 | 0 | 2 | 0 | 0 | 1 | 11 |
| ı | 23 | Tonye Jekiri | C | 3 | 5 | 0 | 0 | 5 | 5 | 2 | 5 | 7 | 2 | 11 | 1 | 0 | 2 | 0 | 36 |
| ı | 10 | Sheldon McClellan | g | 9 | 15 | 0 | 2 | 1 | 1 | 3 | 5 | 8 | 3 | 19 | 3 | 3 | 0 | 1 | 36 |
| ı | 13 | Angel Rodriguez | g | 4 | 12 | 1 | 5 | 4 | 5 | 0 | 2 | 2 | 4 | 13 | 5 | 3 | 1 | 5 | 30 |
| ı | 20 | Manu Lecomte | g | 6 | 13 | 3 | 10 | 0 | 0 | 0 | 0 | 0 | 0 | 15 | 2 | 0 | 0 | 1 | 36 |
| ı | 00 | Ja'Quan Newton | - | 1 | 3 | 0 | 0 | 1 | 4 | 1 | 2 | 3 | 0 | 3 | 3 | 2 | 0 | 1 | 14 |
| ı | 12 | James Palmer | | 5 | 7 | 2 | 3 | 0 | 0 | 1 | 1 | 2 | 0 | 12 | 1 | 1 | 0 | 1 | 23 |
| ı | 22 | Omar Sherman | | 2 | 4 | 0 | 2 | 0 | 0 | 1 | 2 | 3 | 2 | 4 | 0 | 0 | 0 | 0 | 14 |
| ı | | TEAM | | | | | | | | 1 | 3 | 4 | | | | | | | |
| | | Totals | | 30 | 60 | 6 | 22 | 11 | 15 | 11 | 21 | 32 | 11 | 77 | 17 | 9 | 3 | 1 | 0200 |
| | | | | | | | | | | | | | | | | | | | |

TOTAL FG% 1st Half: 15-31 48.4% 2nd Half: 15-29 51.7% Game: 50.0% 3-Pt. FG% 1st Half: 4-14 28.6% 2nd Half: 2-8 25.0% FThrow % 1st Half: 4-6 66.7% 2nd Half: 7-9 77.8% Game: 27.3% Game: 73.3%

| C | narlotte 3-1 | to | t-fg | 3- | pt | | | re | bou | ınds | , | | | | | | |
|----|-------------------|-----|------|----|-----|----|-----|----|-----|------|----|----|---|----|---|---|-----|
| ## | Player | fg | fga | fg | fga | ft | fta | of | de | tot | pf | tp | a | to | b | s | min |
| | CLAYTON, Willie f | 0 | 5 | 0 | 0 | 0 | 0 | 4 | 3 | 7 | 4 | 0 | 2 | 2 | 1 | 0 | 29 |
| | THORNE JR., M | 9 | 17 | 0 | 0 | 1 | 4 | 3 | 3 | 6 | 1 | 19 | 0 | 1 | 1 | 1 | 33 |
| 01 | OGBUEZE, Brax | 0 | 0 | 0 | 0 | 0 | 0 | 0 | 1 | 1 | 0 | 0 | 0 | 0 | 0 | 0 | 5 |
| | | 2 | 5 | 0 | 1 | 2 | 2 | 4 | 3 | 7 | 2 | 6 | 2 | 3 | 0 | 0 | 23 |
| 15 | HENRY, Pierria | 5 | 12 | 1 | 4 | 0 | 0 | 0 | 5 | 5 | 2 | 11 | 2 | 6 | 1 | 1 | 34 |
| 02 | DORN, Torin | 2 | 4 | 0 | 1 | 1 | 2 | 0 | 4 | 4 | 1 | 5 | 2 | 2 | 0 | 1 | 25 |
| 05 | WOODS, Keyshawi | 1 3 | 7 | 2 | 4 | 0 | 0 | 0 | 2 | 2 | 0 | 8 | 0 | 4 | 0 | 2 | 29 |
| 11 | BENKOVIC, İvan | | | 3 | 4 | 0 | 0 | 0 | 0 | 0 | 2 | 9 | 0 | 0 | 0 | 0 | 18 |
| 20 | BLAKLEY, Cameror | 0 | 1 | 0 | 1 | 0 | 0 | 0 | 0 | 0 | 1 | 0 | 0 | 1 | 1 | 0 | 4 |
| | TEAM | | | | | | | 1 | | 1 | | | | | | | |
| | Totals | 24 | - 55 | 6 | 15 | 4 | 8 | 12 | 21 | 33 | 13 | 58 | 8 | 19 | 4 | 5 | 200 |
| | | | | | | | | | | | | | | | | | |

TOTAL FG% 1st Half: 12-26 46.2% 2nd Half: 12-29 41.4% Game: 43.6% 3-Pt. FG% 1st Half: 4-8 50.0% 2nd Half: 2-7 28.6% FThrow % 1st Half: 3-6 50.0% 2nd Half: 1-2 50.0% Game: 40.0% Game: 50.0%

Officials: John Higgins, Kelly Self, Tony Greene Attendance: 1532

| Score by Periods | 1st | 2nd | Total |
|------------------------|----------|-----|-------|
| Miami | 38 | 39 | 77 |
| Charlotte | 31 | 27 | 58 |
| Charleston Classic Cha | mpionshi | ip | |

Points in the paint-UM 44,CHA 30. Points off turnovers-UM 27,CHA 7. 2nd chance points-UM 21,CHA 10. Fast break points-UM 8,CHA 4. Bench points-UM 19,CHA 22. Score tied-6 times. Lead changed-6 times. Last FG-UM 2nd-00:14, CHA 2nd-02:49. Largest lead-UM by 23 2nd-08:12, CHA by 2 1st-13:13. UM led for 31:31. CHA led for 05:12. Game was tied for 03:03.

| UNIVERSITY OF MIAMI | | | GAME 7 | VS. SOUTH ALABAM | A - Page 10 |
|---|---|-------------------------------------|---------------------------|--------------------------------------|----------------------------------|
| #17/20 Miami 77, Charlotte 74 11-25-14 Halton Arena, Charlo | | Aiami vs. South Alabama 1-28-14 | Game 7 BankUnited Center | Miami vs. Illinois 12-02-14 | Game 8 BankUnited Center |
| Miami 6-0 tot-fg 3-pt rebounds ## Player fg fga fg fga ft fta of de tot pf tp 02 Joe Thomas f 0 0 0 0 0 0 0 0 0 1 0 23 Tonye Jekiri c 2 3 0 0 0 2 5 8 13 5 4 10 Sheldon McGellang g 11 17 5 7 4 4 1 10 11 1 31 13 Angel Rodriguez g 5 12 4 7 0 1 0 2 2 3 14 20 Manu Lecomte g 7 13 4 5 0 0 1 0 1 1 18 | a to b s min 0 1 0 0 13 1 1 1 0 32 3 3 0 2 34 6 2 0 1 37 1 2 0 1 36 0 0 0 0 7 0 2 1 0 21 1 0 0 0 0 20 | | | | |
| TOTAL FG% 1st Half: 15-34 44.1% 2nd Half: 14-23 60.9% 3-Pt. FG% 1st Half: 7-14 50.0% 2nd Half: 7-9 77.8% FThrow % 1st Half: 1-2 50.0% 2nd Half: 4-7 57.1% | Game: 50.9% Game: 60.9% Game: 55.6% | | | | |
| 15 HENRY, Pierria g 1 10 0 6 2 2 3 8 11 4 4 4 | 0 0 0 0 27 2 2 0 0 0 28 3 0 0 0 28 9 2 1 0 36 2 2 0 3 26 1 0 0 0 0 9 0 0 1 0 5 178 2 4 200 | | | | |
| TOTAL FG% 1st Half: 16-28 57.1% 2nd Half: 13-31 41.9% 3-Pt. FG% 1st Half: 4-11 36.4% 2nd Half: 2-11 18.2% FThrow % 1st Half: 1-4 25.0% 2nd Half: 9-15 60.0% | Game: 49.2% Game: 27.3% Game: 52.6% | | | | |
| Officials: Bryan Kersey, Karl Hess, Bill Covington Jr. Technical fouls: Miami-None. Charlotte-None. Attendance: 7163 Score by Periods 1st 2nd Total Miami 38 39 77 Charlotte 37 37 74 | | | | | |
| Points in the paint-UM 24,CHA 44. Points off turnovers-UM 10,CH 2nd chance points-UM 9,CHA 12. Fast break points-UM 6,CHA 10 Bench points-UM 10,CHA 25. Score tied-0 times. Lead changed- Last FG-UM 2nd-05:20, CHA 2nd-01:04. Largest lead-UM by 13 2nd-05:20, CHA by 9 1st-07:36. UM led for 21:50. CHA led for 17:54. Game was tied for 00:15. |). | | | | |
| Miami vs. UW-Green Bay 12-06-14 BankUnite | | Aiami vs. Savannah Stato 2-08-14 | Game 11 BankUnited Center | Miami vs. Eastern Kentud 12-19-14 | cky Game 12 BankUnited Center |
| | | | | | |



lead Coach Jim Larrañaga

Hometown: The Bronx, N.Y. | Head Coach: American International, 1977-79 | Bowling Green, 1986-97 | George Mason, 1997-2011 | Miami, 2011-present

LARRAÑAGA'S CAREER

Head Coach

2011-pres. Miami 1997-2011 George Mason

1986-97 Bowling Green

American International 1977-79

Assistant

1979-86 Virginia

Davidson 1971-76 Player / Coach

Geronemo Basketball Club (Belgium)

EDUCATION

Providence College, 1971, B.A. Economics Archbishop Malloy High School, 1967

NCAA APPEARANCES

1999 - George Mason

2001 - George Mason

2006 - George Mason (Final Four)

2008 - George Mason

2011 - George Mason

2013 - Miami (Sweet 16)

NIT APPEARANCES

1990 - Bowling Green 1991 - Bowling Green

1997 - Bowling Green

2002 - George Mason 2004 - George Mason

2009 - George Mason

2012 - Miami

PLAYING CAREER

Geronemo Basketball Club (Belgium) 1976-77 Providence College, 1967-71 Archbishop Molloy, 1963-67

MISCELLANEOUS

AP, Naismith, Henry Iba Coach of the Year, 2013 ACC Coach of the Year, 2013 Clair Bee Coach of the Year, 2006 CAA Coach of the Year, 2011, 1999

PERSONAL

Born: Oct. 2, 1949 Hometown: The Bronx, N.Y. Wife: Liz Sons: Jay and Jon

Jim Larrañaga was named the 12th head coach of the University of Miami men's basketball program on April 22, 2011.

After leading UM to the 2013 NCAA Sweet 16, and winning the school's first ACC regular season and tournament championships, Larrañaga was honored as the AP, Naismith, USBWA Henry Iba and ACC Coach of the Year. The Bronx native helped Miami to a No. 2 national ranking by both the AP and USA TODAY, and a No. 2 seed in the NCAA tournament. He is the 10th

coach in the last 10 years to lead two top-10 programs, as Miami was No. 2 on Feb. 18, 2013, and George Mason was No. 8 in the final Top 25 poll in 2006.

Larrañaga directed the Canes to a 27-point win over No. 1 Duke and three other 20+ point wins over ACC opponents that season, including North Carolina (+26), Florida State (+24) and Boston College (+22). UM's 29 overall and 15 ACC wins in 2012-13 were program-bests, as was the 14game winning streak and 13-0 start in conference play. Other program firsts include defeating all three teams in the North Carolina Triangle in the same season, beating a trio of teams in the Top 20 since joining the ACC and hosting five home sellouts at the BankUnited Center.

Individually, Coach L saw Shane Larkin earn the ACC Player of the Year and Lute Olson National Player of the Year awards, as well as All-American status and finalist nods for the Bob Cousy, John Wooden and James Naismith player of the year honors before declaring early for the 2013 NBA Draft. Larkin was also the ACC Tournament MVP, on the All-ACC Defensive team and a defensive All-American. Durand Scott was the ACC Defensive Player of the Year, three players - Larkin, Scott and Kenny Kadji - were listed on all-conference teams and four were on the ACC All-Tournament Team — Larkin, Scott, Julian Gamble and Trey McKinney Jones. All six seniors on the Sweet 16 team earned academic degrees from the University of Miami and one player was listed on the All-ACC Academic Team.

Larrañaga came to Miami after serving as the head coach at George Mason for 14 seasons. He guided that program to five NCAA Tournament appearances (1999, 2001, 2006, 2008, 2011) - including an unprecedented run to the 2006 Final Four that captured the nation's attention, defeating Michigan State, North Carolina, Wichita State and UConn along the way. Following that run, he was selected the 2006 Clair Bee Coach of the Year. Larrañaga built the GMU Patriots' program into a perennial contender in the highly-regarded Colonial Athletic Association, winning more games (273) than any other coach in program and conference history en

route to three conference titles (1999, 2001, 2008). A two-time CAA Coach of the Year honoree, Larrañaga earned the accolade in 2011, leading the Patriots to a 27-7 overall record and 16-2 conference mark en route to the CAA regularseason title and their fifth NCAA Tournament appearance under his leadership. Seeded a program-best eighth in the NCAA Tournament, George Mason rallied from a double-digit deficit to defeat ninth-seeded Villanova, 61-57, before falling to overall No. 1 seed Ohio State in the third round. In 2006, Larrañaga became the first coach at a mid-major school to take his team to the Final Four in 27 years and earned an at-large berth for a CAA team for the first time in 20 years. Along the way, he led Mason to a school record in wins, the school's first national ranking, George Mason's first appearance in the Top 10 and the school's first wins over Top 10 teams.

With 29 years of head coaching experience, the native of The Bronx, N.Y., previously served as the head coach at Bowling Green for 11 seasons (1986-1997) and at Division II American International for two seasons (1977-79). His first coaching opportunity came at Davidson College, where he served as an assistant coach to Terry Holland. Davidson captured three Southern Conference regular-season championships and an NIT berth in his five years there, and he compiled a 47-12 record doubling as the freshman team coach. In 1976, he left Davidson and spent one season as player-coach for the Geronemo Basketball Club in Belgium. A 1971 graduate of Providence College with a degree in economics, Larrañaga was a four-year letterman for the Friars. As the team captain in his senior season, he led Providence to a 20-8 record and an NIT appearance. He graduated as the school's fifth all-time leading scorer with 1,258 points and was selected in the sixth round of the draft by the Detroit Pistons of the National Basketball Association. He was the team's top scorer as a sophomore and junior and was named New England's Division I Sophomore of the Year in 1969. He was inducted into the Providence College Hall of Fame in 1991.

Larrañaga, 65, and his wife, Liz, have two sons - Jay, who played for his father at Bowling Green and is an assistant coach with the Boston Celtics, and Jon, who was a member of his father's George Mason teams from 1999-2003 - and four grandchildren.

LARRAÑAGA'S CAREER RECORDS School Years American International 1977-1979 Conference **Overall** 27-26 none 1986-1997 170-144 101-85 Bowling Green

1997-2<u>011</u> 273-164 165-79 George Mason Miami 2011-pres. 542-370 297-185 Overall

COACH JIM LARRAÑAGA AT A GLANCE

2013 AP Coach of the Year 2006 Clair Bee Coach of the Year 2013 ACC Coach of the Year 2013 NABC All-District II Coach 2001 & 1999 CAA Coach of the Year

1999 CAA Coach of the Year 1997 MAC Coach of the Year Eight 20-win seasons

2013 Naismith Coach of the Year 2013 Henry Iba Coach of the Year 2013 Adolph Rupp Cup Coach of the Year 2013 USBWA District IV Coach of the Year Six NCAA tournament appearances 2013, 2011, 2008, 2006, 2001, 1999 Seven postseason NIT appearances 2012, '09, '04, '02, '97, '91, '90

Coached Shane Larkin - ACC Player of the Year, ACC Tournament MVP, USBWA All-District, Sporting News All-American, finalist for Cousy, Naismith & Wooden awards, All-ACC First Team and All-ACC Defensive Team

Coached Durand Scott - ACC Defensive Player of the Year, ACC Tournament First Team, All-ACC Third Team

Coached George Evans, who was a three-time CAA Player of the Year, the CAA Rookie of the Year, a three-time CAA Defensive Player of the Year and on the CAA All-Defensive Team three times.

Six All-Atlantic Coast Conference selections

Four ACC All-Tournament team selections
Three coaches and two media ACC All-Defensive Team selections

28 All-Colonial Athletic Conference selections

Three AP All-America players

Nine CAA All-Defensive Team selections

Eight CAA All-Rookie Team selections

Three Dean Ehlers Award winners - given to the CAA player who best meets the criteria of academic achievement, leadership and community service. 12 All-MAC Conference selections

Coached Antonio Daniels - MAC Player of the Year and MAC Freshman of the Year Two MAC Freshman of the Year selections

Overall

Conference

Post-

Four MAC All-Freshman Team selections

LARRAÑAGA YEAR-BY-YEAR

| Year | School | W-L | W-L | Finish | Season |
|---------|------------------------|---------|-------|--------|----------|
| 1977-78 | American International | 14-13 | | - | |
| 1978-79 | American International | 13-13 | | | |
| 1986-87 | Bowling Green | 15-14 | 10-6 | 3 | |
| 1987-88 | Bowling Green | 12-16 | 7-9 | t-5 | |
| 1988-89 | Bowling Green | 13-15 | 6-10 | t-6 | |
| 1989-90 | Bowling Green | 18-11 | 9-7 | t-3 | NIT 0-1 |
| 1990-91 | Bowling Green | 17-13 | 9-7 | t-4 | NIT 0-1 |
| 1991-92 | Bowling Green | 14-15 | 8-8 | 5 | |
| 1992-93 | Bowling Green | 11-16 | 8-10 | t-6 | |
| 1993-94 | Bowling Green | 18-10 | 12-6 | t-2 | |
| 1994-95 | Bowling Green | 16-11 | 10-8 | t-5 | |
| 1995-96 | Bowling Green | 14-13 | 9-9 | t-6 | |
| 1996-97 | Bowling Green | 22-10 | 13-5 | t-1 | NIT 0-1 |
| 1997-98 | George Mason | 9-18 | 6-10 | 6 | |
| 1998-99 | George Mason | 19-11 | 13-3 | 1 | NCAA 0-1 |
| 1999-00 | George Mason | 19-11 | 12-4 | t-1 | |
| 2000-01 | George Mason | 18-12 | 11-5 | 3 | NCAA 0-1 |
| 2001-02 | George Mason | 19-10 | 13-5 | 2 | NIT 0-1 |
| 2002-03 | George Mason | 16-12 | 11-7 | 4 | |
| 2003-04 | George Mason | 23-10 | 12-6 | 3 | NIT 2-1 |
| 2004-05 | George Mason | 16-13 | 10-8 | 6 | |
| 2005-06 | George Mason | 27-8 | 15-3 | t-1 | NCAA 4-1 |
| 2006-07 | George Mason | 18-15 | 9-9 | 5 | |
| 2007-08 | George Mason | 23-11 | 12-6 | 2 | NCAA 0-1 |
| 2008-09 | George Mason | 22-11 | 13-5 | 2 | NIT 0-1 |
| 2009-10 | George Mason | 17-15 | 12-6 | 4 | CIT 0-1 |
| 2010-11 | George Mason | 27-7 | 16-2 | 1 | NCAA 1-1 |
| 2011-12 | Miami | 20-13 | 9-7 | t-4 | NIT 1-1 |
| 2012-13 | Miami | 29-7 | 15-3 | 1 | NCAA 2-1 |
| 2013-14 | Miami | 17-16 | 7-11 | 10 | |
| 2014-15 | Miami | 6-0 | | | |
| | Overall | 542-370 | 297-1 | 85 | 10-14 |

Burnett Season Highs

Points





DEANDRE BURNETT Redshirt Freshman | Guard | 6-2 | 195

1

Miami, Fla. | Carol City HS

"There's basketball terminology to describe Deandre to a tee — two words: Bucket getter. He gets buckets. He just knows how to score." — Coach L

- Name is Deandre, but goes by Dre.
- · Scorer's DNA.
- · Attack mentality off the dribble.
- A pure scorer who can fill it up from deep, knock down medium range jumpers, drive to the basket, hit floaters, and also finish in transition.
- Loves the gym and working on his game; wants to be a great player.
- · Coachable.
- Throws his body into gaps and creates contact. Crafty and strong.
- Possesses an array of shots layup, floater, pull up jumper, 3-pointer.
- Max bench: 315, up 85 pounds since his arrival. 185 Bench: 20x.
- Took advantage of redshirt year, and made both himself and others better.
- 2012 Parade All-American.
- Red shirted 2013-14 season after injuring wrist between exhibition game and first regular season game, so will be a 20-year-old freshman in 2014-15. Scored 16 points in 22 minutes in the exhibition game.
- In Spain in August 2014, was the team's second-leading scorer at 14.3 ppg in four contests.
- As a high school senior, averaged 37 ppg, 5 apg and 6 rpg.
- Dropped 25 points and dished 11 assists against Hialeah, when Coach L was watching in the stands.
- Notched 45 points three times in his final prep season.
- Brother Dalvin Cook is a freshman football player at Florida State.
- Favorites: Food: Chicken Ramen Noodles. Pro athlete: Dwyane Wade. Cuban dish: Rice and beans. Quote: Only the strong survive. Ice cream: Vanilla.
- Best advice received: Never give up. Why UM: To stay close to my family in Miami. Started playing basketball: Ninth grade. Dream job: Basketball analyst. Favorite UM athlete: Sean Taylor.

As a Freshman (2013-14): Injured left wrist in early November and redshirted freshman season.

High School: A 2012 *Parade All-American*, one of only two players from the state of Florida and one of five Atlantic Coast Conference recruits to earn the honor ... Third in the nation in scoring as a high school senior ... As a senior, averaged 37 ppg, 5 apg, and 6 rpg ... Notched 45 points three times in his final prep season ... Recorded 25 points and 11 assists in first game Coach L saw him play ... Class AA Player of the Year ... All-state ... First team Miami-Dade County ... As a junior, averaged 28 ppg ... Played for Barry Robinson at Carol City High School ... Earned varsity letters all four years ... On academic honor roll ... Played final year at Massanutten Military Academy in Virginia.

Personal: Name is Deandre, but goes by Dre ... Born Deandre Jammal Burnett on January 29, 1994 in Miami ... Son of Varondria Burnett and James Cook ... Brother to Dalvin, James, Daneisha, Jamiya, and Jameisha ... Brother Dalvin Cook is a freshman football player at Florida State ... Grew up a Canes fan ... Also recruited by South Carolina, Ole Miss, Marshall, Virginia, and La Salle ... Majoring in sports administration ... Played AAU for Team U ... Larrañaga's third signee from the state of Florida, joining former Hurricane Shane Larkin (Dr. Phillips) and current junior Tonye Jekiri (Champagnat).

| Politics | |
|-------------|--------------------------|
| Season: | 9, vs. Howard, 11/14/14 |
| ACC: | |
| Reboun | ds |
| Season: | 4, vs. Howard, 11/14/14 |
| ACC: | |
| Assists | |
| Season: | 1, vs. Howard, 11/14/14 |
| ACC: | |
| Steals | |
| Season: | 1, vs. Howard, 11/14/14 |
| ACC: | |
| Blocked | Shots |
| Season: | |
| ACC: | |
| Field Go | oals |
| Season: | 2, vs. Howard, 11/14/14 |
| ACC: | |
| Field Go | oal Attempts |
| | 11, vs. Howard, 11/14/14 |
| ACC: | |
| Free Th | rows |
| | 4, vs. Howard, 11/14/14 |
| ACC: | |
| | row Attempts |
| | 4, vs. Howard, 11/14/14 |
| ACC: | |
| | Field Goals |
| | 1, vs. Howard, 11/14/14 |
| ACC: | |
| | Field Goal Attempts |
| | 3, vs. Howard, 11/14/14 |
| ACC: | |
| | qualifications |
| Season: | |
| ACC: | |
| Minute | |
| | 20, vs. Howard, 11/14/14 |
| $ACC \cdot$ | |

| BUR | RNET | T C | AREE | R ST | ATIS | TIC | S | | | 3-Po | int | | Fre | ee Thr | ows | | | Rebo | unds | | | | | | | | Sco | ring |
|--------|--------|-------|------------|----------------------|------|------|------|-----------|------|-------------|----------|------|-----------|--------|------------|---------|----------------|------|------|------|----|----|------|-----|---------|-----|------|-------------------|
| Seas | on | GP | GS | Min. | Ave | g. 🗆 | FG | FGA | Pct. | FG | FGA | Pct. | FT | F | TA P | ct. | Off. | Def. | Tot. | Avg. | PF | F0 | Ast. | TO | Blk | Stl | Pts. | Avg. |
| 2014 | -15 | 2 | 0 | 26 | 13. | 0 : | 3 | 13 | .231 | 1 | 4 | .250 | 4 | 4 | 1 | .000 | 1 | 3 | 4 | 2.0 | 2 | 0 | 1 | 2 | 0 | 1 | 11 | 5.5 |
| | NETT 2 | 2014- | 15 Date | • | GS | Min | TOT. | AL FGA | Pct | 3-PT 3FG | S FGA | Pct | FRE FT | E THRO | OWS Pct | R Of | EBOUN f Def | | Ava | PF | FO | Λ. | TO | Blk | St | | Pts | Ava |
| HOW | | | | 2 4-14 | u3 | 20 | 2 | 11 | .182 | 1 | 3 | .333 | 4 | 4 | 1.000 | 1 | 3 | 4 | 4.0 | 2 | 0 | 1 | 2 | 0 | <u></u> | | 9 | Avg 9.0 |
| at Flo | rida | | 11-1 | 7-14 | | 6 | 1 | 2 | .500 | 0 | 1 | .000 | 0 | 0 | .000 | 0 | 0 | 0 | 2.0 | 0 | 0 | 0 | 0 | 0 | 0 | | 2 | 5.5 |



IVAN CRUZ UCEDA Junior | Forward | 6-10 | 237

33

Madrid, Spain | Harcum College (Pa.)

- First name Ivan is pronounced E-von. Born in Madrid, Spain. First language is Spanish.
- European style game; Vlade Divac type of player.
- Inside-outside threat.
- · Clever player. Will beat guys with his intelligence and skill.
- · Very good passer.
- Transforming his body, getting leaner and stronger. Never consistently lifted weights before coming to Miami.
- Max bench: 235. 185 Bench: 9x.
- Good instincts for offensive situations.
- Did not speak English before attending Harcum College.
- All-American (H.M.) and All-National Tournament Team at Harcum.
- Set school record for rebounds in game (29) and career (635) at Harcum.
- Averaged 14.6 points, 9.6 rebounds, 2.0 assists, 1.1 steals and 1.1 blocks per game at Harcum.
- Helped lead Harcum to the junior college national semifinals.
- Holds season record for 3-point percentage (45.5%).
- Favorites: Food: Cocido (chickpea-based stew from Madrid, Spain). Music: 80s Music, Otis Redding, Marvin Gaye. Movie: Gladiator. Book: Drazen Petrovic book. Pro athlete: Larry Bird. Cuban dish: Rice and beans with fried plantains.
- Biggest fear: Insects. Best advice received: Believe in yourself. Why UM: Coaches and location. Started playing basketball: 12 years old.

Harcum College

Ranked No. 55 overall by ESPN ... All-American (H.M.) ... All-National Tournament Team ... Averaged 14.6 points, 9.6 rebounds, 2.0 assists, 1.1 steals and 1.1 blocks in 23.3 minutes per game in second season ... Hit 62.5 percent from field, 45.5 percent from long range and 72.4 percent at line ... Advanced to NJCAA Division I National Semifinals in Hutchinson, Kan., marking first final four appearance in school history ... In NJCAA Region XV Championship, hit 15 of team-best 21 points from behind 3-point line, making five of 10 tries, and grabbed 12 rebounds ... Set school record for rebounds in game (29) and career (635) ... Fourth-highest scorer in Harcum history with 957 points, sixth in blocked shots (76) ... Holds season record for 3-point percentage (45.5%) ... Honors Society.

Personal

First name Ivan is pronounced E-von ... Born Oct. 24, 1991 in Madrid, Spain ... Son of Jose Gabriel Cruz and Pilar Uceda ... Brother to Maria ... Father played pro basketball for Club Deportivo Cajamadrid in Spain ... Majoring in sports management ... Attended Giner de los Rios high school ... Played basketball for Estudiantes in Spain where he averaged 12 points and seven rebounds per game ... Also played for Club Baloncesto Alcobendas, Colegio Brains, Club Baloncesto Las Rozas ... Also recruited by Marquette, Ohio State, Penn State and Villanova.





Tonye Jekiri

Junior | Center | 7-0 | 244

Hialeah, Fla. | Champagnat Catholic School (Fla.) | Port Harcourt, Nigeria

"Tonye is playing with a lot more confidence than he did last season" — Coach L

- Only remaining player from the 2013 ACC Championship and NCAA Sweet 16 team, after 10 graduated and one player jumped to the NBA.
- Has only played basketball for five years after moving from Nigeria to South Florida in September 2010 to begin hoops career. Previously played soccer in Africa, but his height
- Gained 30 pounds from arrival on campus freshman year.
- Terrific learner who picks up concepts quickly.
- Good passer for his size.
- One of three players returning from the 2013-14 squad.
- Rebounder and shot blocker who is developing his offensive game.
- Can play with back to basket or step out for a 15-17-foot jump shot.
- 185 Bench: 14x.
- Runs the floor like a guard and has unstoppable motor. Exceptionally fast and athletically gifted for a big man.
- Saints fan because of former Hurricane Jimmy Graham.
- Second Florida recruit in Larrañaga era, following Shane Larkin.
- First time he saw snow was on a roadtrip to UMass on Dec. 1, 2012, during freshman season.
- Acclimated himself well from Nigeria to U.S. culture.
- Chose jersey number 23 because July 23 is birthday.
- · Approach vertical: 37.
- Favorites: Food: Rice and chicken. Basketball movie: Love and Basketball. Sport besides basketball: Soccer.
- Why UM: The coaching staff.
- Jekiri on his arrival in the United States: "I remember I took a shower, was wondering where

the water was coming from. In Africa you go fetch it with a bucket, or you see a tank that stores the water at the back of the house. Over here I was asking where the water was coming from. I kept looking because I'd been in the shower for so long and the water just kept coming out, didn't run out. That was one thing I was shocked about it."

As a Sophomore (2013-14): In ACC stats: No. 17 rebounding (6.1) ... Played 33 games, starting 16 ... Averaged 4.2 points, 5.5 rebounds, 0.9 blocks, 0.7 assists and 0.6 steals in 21.4 minutes ... Totaled 139 points, 180 rebounds, 29 blocks, 22 assists, 21 steals in 705 minutes ... In ACC play averaged 4.1 points, 6.1 rebounds and 0.9 blocks in 22.5 minutes ... Totaled 73 points, 110 rebounds and 16 blocks in 405 minutes ... In two ACC Tournament games averaged 5.5 points, 10.5 rebounds and 2.0 blocks in 33.0 minutes ... Totaled 11 points, 21 rebounds and four blocks in 66 minutes ... Led team in rebounding 10 times ... Recorded first double-double with 14 points and 13 rebounds at NC State (3/1) ... Scored in double digits three times ... Grabbed 10+ rebounds three times, 7+ 12 times, including four of last five games ... Recorded multiple blocks in six outings, and three-straight to end season ... Started eight-straight games from 1/5 to 2/8 ... Season highs: 15 points at Florida State, 2/10; 13 rebounds at NC State, 3/1; 4 assists vs. Syracuse, 1/25; 2 steals, six times, last at NC State, 3/1; 3 blocked shots, two times, last vs. Wake Forest, 3/8; 37 minutes vs. Virginia Tech, 3/12.

As a Freshman (2012-13): Two blocked shots vs. Pacific, tied for second-most by a Cane in an NCAA tournament game ... Averaged 3.3 points,

3.3 rebounds, 0.7 blocks and 10.3 minutes in three NCAA tournament games ... Hit 5-of-10 from the field ... Notched 1.0 points and 1.7 rebounds in 5.7 minutes in the three ACC tournament outings ... Played all 18 ACC games, posting 1.7 points, 1.7 rebounds 0.3 blocks in 6.9 minutes ... Saw time in 34 of 36 total games, averaging 1.4 points and 1.6 rebounds in 6.9 minutes ... 11 blocks were fourth-most on the team ... Hit 51.4 percent (18-of-35) of his shots ... Led (or tied) the Canes in blocks three times ... Season highs: 6 points vs. Pacific; 4 free throws made vs. Virginia Tech; 5 rebounds vs. Pacific; 1 assist four times; 1 steal seven times; 2 blocked shots three times; 16 minutes vs. Pacific.

High School: Rated the 17th-best center in the country by ESPN.com and No. 13 by Scout.com ... Averaged 20 points, 12 rebounds and 5 blocks per game as a senior ... Notched 45 points and 20 rebounds in regional semifinals and 18 points, 14 rebounds and six blocks in regional finals ... Led his team to the 2A state title game ... First team 2011-12 Boys Class 2A All-State Team ... First Team All-FHSAA Tournament at state championships ... Orlando Sentinel's 2011-12 All-Florida boys basketball team ... Averaged 14 points and 10 rebounds per game as a junior with Champagnat, his first year of organized hoops ... Team MVP ... Team captain ... On the AAU circuit, played for Team Breakdown ... Dominated at the Source Hoops Elite Camp and led Team Breakdown to championships in the Breakdown Hoops Festival and the Big Shots Myrtle Beach I ... Can play with his back to the basket or step out for a 10-12-foot shot ... Runs the floor like a guard and has an unstoppable motor.

Personal: Born July 23, 1994 in Nigeria ... Given name is Tonye Frank Jekiri (TAHN-yay Ja-KEER-EE) ... Son of Emilinia and Frank ... Brother to Tammie, Omiebi and Boma ... Majoring in sports administration ... Chose his jersey number 23 because July 23 is his birthday ... Originally from Nigeria, Jekiri moved to South Florida in September 2010 to begin his basketball career ... Previously played soccer ... Chose Miami over considerations from Virginia Tech, Clemson, Florida State, Auburn, Vanderbilt and Alabama ... Jekiri was Larrañaga's second recruit from the state of Florida, joining former Canes PG Shane Larkin from Orlando, Fla.

| JEKIRI | CARI | EER: | STATI: | STICS | | | | 3-Pc | int | | Free | Throws | 5 | | Rebo | unds | | | | | | | | Sco | ring |
|---------------|------|------|--------|-------|----|-----|------|------|-----|------|------|--------|------|------|------|------|------|-----|----|------|----|-----|-----|------|------|
| Season | GP | GS | Min. | Avg. | FG | FGA | Pct. | FG | FGA | Pct. | FT | FTA | Pct. | Off. | Def. | Tot. | Avg. | PF | F0 | Ast. | TO | Blk | Stl | Pts. | Avg. |
| 2012-13 | 34 | 0 | 235 | 6.9 | 18 | 35 | .514 | 0 | 0 | .000 | 11 | 20 | .550 | 28 | 27 | 55 | 1.6 | 35 | 0 | 4 | 11 | 11 | 7 | 47 | 1.4 |
| 2013-14 | 33 | 16 | 705 | 21.4 | 57 | 125 | .456 | 0 | 0 | .000 | 25 | 43 | .581 | 67 | 113 | 180 | 5.5 | 87 | 5 | 22 | 31 | 29 | 21 | 139 | 4.2 |
| 2014-15 | 6 | 6 | 185 | 30.8 | 17 | 37 | .459 | 0 | 0 | .000 | 11 | 13 | .846 | 25 | 43 | 68 | 11.3 | 23 | 2 | 8 | 8 | 13 | 2 | 45 | 7.5 |
| TOTAL | 73 | 22 | 1125 | 15.4 | 92 | 197 | .467 | 0 | 0 | .000 | 47 | 76 | .618 | 120 | 183 | 303 | 4.2 | 145 | 7 | 34 | 50 | 53 | 30 | 231 | 3.2 |

| JEKIRI 2014-15 | | | | TOTA | L | | 3-PTS | ; | | FRE | E THR | OWS | REE | BOUND | S | | | | | | | | | |
|-----------------|----------|----|-----|------|-----|------|-------|-----|------|-----|-------|-------|-----|-------|-----|------|----|----|---|----|-----|-----|-----|-----|
| Opponent | Date | GS | Min | FG | FGA | Pct | 3FG | FGA | Pct | FT | FTA | Pct | Off | Def | Tot | Avg | PF | F0 | Α | TO | Blk | Stl | Pts | Avg |
| HÖWARD | 11-14-14 | * | 26 | 2 | 6 | .333 | 0 | 0 | .000 | 2 | 2 | 1.000 | 5 | 6 | 11 | 11.0 | 5 | 1 | 1 | 1 | 1 | 1 | 6 | 6.0 |
| at Florida | 11-17-14 | * | 28 | 2 | 4 | .500 | 0 | 0 | .000 | 4 | 4 | 1.000 | 3 | 5 | 8 | 9.5 | 4 | 0 | 1 | 2 | 3 | 1 | 8 | 7.0 |
| vs Drexel | 11-20-14 | * | 29 | 4 | 9 | .444 | 0 | 0 | .000 | 0 | 0 | .000 | 3 | 10 | 13 | 10.7 | 3 | 0 | 4 | 2 | 2 | 0 | 8 | 7.3 |
| vs Akron | 11-21-14 | * | 34 | 4 | 10 | .400 | 0 | 0 | .000 | 0 | 0 | .000 | 7 | 9 | 16 | 12.0 | 4 | 0 | 0 | 2 | 4 | 0 | 8 | 7.5 |
| vs Charlotte | 11-23-14 | * | 36 | 3 | 5 | .600 | 0 | 0 | .000 | 5 | 5 | 1.000 | 2 | 5 | 7 | 11.0 | 2 | 0 | 1 | 0 | 2 | 0 | 11 | 8.2 |
| at Charlotte | 11-25-14 | * | 32 | 2 | 3 | .667 | 0 | 0 | .000 | 0 | 2 | .000 | 5 | 8 | 13 | 11.3 | 5 | 1 | 1 | 1 | 1 | 0 | 4 | 7.5 |
| | | | | | | | | | | | | | | | | | | | | | | | | |

| | 2013-1 | 4 | | | | 2012-1 | 3 | | |
|---|----------------------------------|-----------------------|----------------------------|------------------|---|----------------------------------|--|---|---|
| ١ | Opposition St. Francis (NY) | P | R | Α | П | Opposition at FGCU | P | R | Α |
| , | St. Francis (NY) | 6 | 9 | 1 | 1 | at FGCU | 1 | 2 | 0 |
| | Ga. Southern | 2 | 1 | 0 | Ш | Jacksonville | 0 | 0 2 0 0 2 0 2 0 1 2 | 0 |
| | Texas Southern | 4 | 4 | 0 | Ш | Michigan State at Massachusetts | 0 | 2 | 0 |
| ı | at C of Charleston | 6 | 3 | 0 | Ш | at Massachusetts | 0 | 0 | 0 |
| t | UCF | 2 | 3 | 0 | Ш | Charlotte | 0 | 0 | 0 |
| | vs Geo. Wash. | 6 2 2 4 | 3 1 4 3 7 | 1 | Ш | at UCF | 0 3 1 | 2 | 0 |
| | at CS Fullerton | 4 | 4 | 0 | Ш | at Hawai`i | 1 | 0 | 0 |
| | vs Arizona State | 0 2 2 | 3 | 0 | Ш | vs. Arizona | 0 | 2 | 0 |
| | at Nebraska | 2 | 7 | 1 | Ш | vs. Indiana State | 0 | 0 | 0 |
| | Virginia Tech | 2 | 7 | 0 | Ш | La Salle | 0 | 1 | 0 |
| | Virginia Tech at Savannah St. | 4 | 1 | 1 | Ш | at Georgia Tech | 2 | 2 | 0 |
| | La Salle | 9 | 7 | 0 | Ш | at North Carolina | 0 | 1 | 0 |
| | Loyola | 10 | 4 | 2 | Ш | Maryland | 2 | 4 | 0 |
| | at Syracuse | 5 | 3 | 0 2 2 1 | Ш | at Boston College | 0 | 1 | 1 |
| | at Syracuse at North Carolina | 2 | 10 | | Ш | Duke | 2 | 2 | 0 |
| | Florida State | 5 2 2 0 | 7 | 1 | Ш | Florida State | 0 2 0 2 0 2 4 2 0 2 2 2 0 2 2 0 2 0 2 0 | 2 | 0 |
| | at Georgia Tech | 0 | 3 9 5 6 2 4 | 0 | Ш | at Virginia Tech at NC State | 2 | 1 | 0 |
| | Duke - | 8 3 0 4 3 | 9 | 0 | Ш | at NC State | 0 | 2 | 1 |
| 1 | Syracuse | 3 | 5 | 4 | Ш | Boston College North Carolina | 2 | 4 | 0 |
| | at Maryland Norfolk State | 0 | 6 | 0 | Ш | North Carolina | 2 | 2 | 0 |
| | Norfolk State | 4 | 2 | 1 | Ш | at Florida State | 2 | 2 | 0 |
| | Pittsburgh NC State | | 4 | 0 | Ш | at Clemson | 0 | 0 | 0 |
| | NC State | 0 | 4 | 0 | Ш | Virginia | 2 | 0 | 0 |
| | at Florida State | 15 | 6 | 0 | Ш | at Wake Forest | 2 | 3 | 0 |
| | at Virginia Tech Notre Dame | 0 | 3 6 7 | 0 2 1 | Ш | Virginia Tech | 4 | 2 | 0 |
| • | Notre Dame | 2 | 6 | 2 | Ш | at Duke | 2 | 0 | 0 |
| | Boston College | | | | Ш | Georgia Tech | 0 | 0 | 0 |
| | at Virginia at NC State | 4 | 6 | 0 | Ш | Clemson | 2 | 3 | 0 |
| | at NC State | 14 | 13 | 0 | Ш | vs. Boston College | 0 | 1 | 0 |
| | at Clemson | 2 | 2 | 0 | П | vs. NC State | 0 2 0 2 1 | 1 2 2 1 2 4 2 2 0 0 3 2 0 0 3 1 5 2 3 1 5 2 3 | 0 0 0 1 0 0 0 0 0 0 0 0 0 0 0 0 0 |
| : | Wake Forest | 6 | 9 | 1 | П | vs. North Carolina | 1 | 1 | 0 |
| • | vs Virginia Tech | 5 | 12 | 2 | П | vs. Pacific | 6 | 5 | 0 |
| | vs NC State | 6 | 9 | 1 | П | vs. Illinois | 4 | 2 | 1 |
| | | | | | П | vs. Marquette | 0 | 3 | 0 |

| Jekiri | Season | / | Career | Highs |
|--------|--------|---|--------|-------|
| D | | | | |

Points

Season: 11, vs. Charlotte, 11/23/14 Career: 15, at Florida State, 2/10/14 15, at Florida State, 2/10/14

Rebounds

Season: 16, vs. Akron, 11/21/14 Career: 16, vs. Akron, 11/21/14 13, at NC State, 3/1/14

Season: 4, vs. Drexel, 11/20/14 Career: 4 (2x) last vs. Drexel, 11/20/14 4, vs. Syracuse, 1/25/14

Season: 1 (2x) last at Florida, 11/17/14 Career: 2 (6x) last at NC State, 3/1/14 2 (5x) last at NC State, 3/1/14

Blocked Shots

Season: 4, vs. Akron, 11/21/14 Career: 4, vs. Akron, 11/21/14 3 (2x) last vs. Wake Forest, 3/8/14

Field Goals

Season: 4 (2x), last vs. Akron, 11/21/14 Career: 5 (2x) last at NC State, 3/1/14 5 (2x) last at NC State, 3/1/14

Field Goal Attempts

Season: 10, vs. Akron, 11/21/14 Career: 10, vs. Akron, 11/21/14 7 (3x) last at NC State, 3/1/14

Free Throws

Season: 5, vs. Charlotte, 11/23/14 Career: 5 (2x) last vs. Charlotte, 11/23/14

5, at Florida State, 2/10/14

Free Throw Attempts Season: 5, vs. Charlotte, 11/23/14 Career: 7, at Florida State, 2/10/14

ACC: 7, at Florida State, 2/10/14 3-Point Field Goals

Season: --Career: --ACC:


3-Point Field Goal Attempts

Career: --

Foul Disqualifications

Season: 2, last at Charlotte, 11/25/14 Career: 5, last vs. Howard, 11/14/14 4, last at NC State, 3/1/14

Season: 36, vs. Charlotte, 11/23/14 Career: 37, vs. Virginia Tech, 3/12/14 35, at Maryland, 1/29/14



Manu Lecomte Sophomore | Guard | 5-11 | 170

Brussels, Belgium | Athene des Pagodes

- Manu Lecomte pronounced Man-ew La-conn-t (French).
- Increased strength since arriving at UM in 2013.
- Competed in Belgium's U16, U18 and U20 championships, leading Belgian team to championship game of FIBA U20 European Championships, Division B. Named to U20 Men Division B 2014 All-Tournament Team after averaging 20.0 points, 5.0 rebounds, 3.0 assists, 1.1 steals in 30.4 minutes per game.
- Can shoot the three or pull up for jumpers.
- Max bench: 300, up 85 pounds since his arrival. 185 Bench: 18x.
- One of three players returning from the 2013-14 squad.
- Played as an amateur at the pro level in Belgium since he was 16.
- Head coach Larrañaga and assistant coach Michael Huger both played pro ball in Belgium.
- Young collegiate player, turning 18 in August of his freshman year at Miami.
- Very good shooter who averages in upper 60s in five minutes of threes drill.
- Adjusted well to American culture and has acclimated himself well to Miami.
- Did not visit campus before attending UM.
- · Improved strength in short amount of time.
- Approach vertical: 35.5 | Bench max: 245 | 185 test: 11
- Very professional about his game, wants to improve, spends a lot of time working at it.
- First language is French. Mother is Cameroonian and father is Belgian.
- Played for second division Mons-Hainant Belfius in Belgium where he averaged 12.4 points, 2.8 rebounds, and 3.2 assists per game
- Favorites: Food: Spaghetti. Movie: Space Jam. Pro athlete: Tony Parker. Ice cream flavor: Strawberry.

253

• Biggest fear: Spiders. Best advice given: Visualize how you want to play. Why UM: Coaching staff. Started playing basketball: Age 4.

Summer of 2014: Led Belgian team to championship game of FIBA U20 European Championships, Division B, held in Sarajevo, Bosnia & Herzegovina ... Named to U20 Men Division B 2014 All-Tournament Team ... Averaged 20.0 points, 5.0 rebounds, 3.0 assists, 1.1 steals in 30.4 minutes per game ... In eight games, averaged 47.1 percent from the field, including 53.8 percent from 2-point range, and was 79.5 percent at the line ... Ranked second in the tournament in points per game, fourth in field goals made and free throw percentage and seventh in free throws made ... Posted a 34-point night against Belarus, also recording four assists, three steals and three rebounds in the 21-point win ... Against Cyprus hit 11-of-13 from the line ... Drained four shots from long distance in two outings ... Six or more rebounds in four games.

As a Freshman (2013-14): Started 17 of 33 games ... Averaged 7.7 points, 2.3 assists, 2.1 rebounds, 0.6 steals in 28.0 minutes ... Totaled 253 points, 77 assists, 70 rebounds, 21 steals and 924 minutes ... Made 85-200 (42.5%) from field, 27-68 (39.7%) from long range and 56-72 (77.8%) at free throw line ... Started eight of 18 ACC games ... In ACC averaged 8.2 points, 2.4 assists, 2.2 rebounds in 28.9 minutes ... Totaled 147 points, 44

assists and 39 rebounds in 520 minutes ... Knocked down 43.1 percent (50-116) of shots from field, 38.5 percent (15-39) from distance and 74.4 percent (32-43) at free throw line ... In two ACC Tournament games averaged 4.5 points, 1.5 assists and 1.0 rebound in 27.0 minutes ... Shot 33.3 percent (3-9) from field, 20.0 percent (1-5) from distance and 100.0 percent (2-2) at free throw line ... Led team in scoring once ... Led team at free throw line with 77.8 percent (56-72) shooting ... Second on team in assists (77) ... Tallied multiple assists in 21 games, 3+ in 12 outings ... Scored in double digits 11 times, six times in ACC play ... Hit multiple 3-pointers in eight games ... Season highs: 19 points at Maryland, 1/29; 5 rebounds, three times, last vs. Wake Forest, 3/8; 7 assists at North Carolina, 1/8; 3 steals vs. Wake Forest, 3/8; 38 minutes vs. North Carolina, 1/8.

| | Personal: Full name is Emmanuel Lecomte Goes by Manu [man-ew] Last name pronounced La-conn-t Born Aug. 16, 1995 Son of Philippe and Marie Brother to Christina Played | | | | | | | | | | | | | | | | | | | | | | | | |
|----------|---|-------|-----------|----------|-----------|-----------|----------|-----------|-----------|----------|----------|-----------|------------|---------------|----------|-----------------|---------|---------|--------|----------|--------|--------|---------|-----------|------|
| Person | al: Ful | l nan | ne is Emi | manuel I | .ecomt | e Goe | s by Man | u [man- | -ew] L | ast name | pronoi | unced La | a-conn-t . | Born <i>A</i> | lug. 16, | 1995. | Son of | Philip | oe and | d Marie | Brot | her to | Christ | ina Pl | ayed |
| for seco | nd div | ision | Mons-H | ainant B | elfius ir | n Belgiur | n Majo | oring in | econom | cs Also | played | for Dex | ia Mons-F | lainaut v | where h | ne has a | veraged | 12.4 p | oints, | 2.8 reb | ounds, | and 3 | .2 assi | sts per g | ame |
| A true | | | | | | | | | | | | | | | | | | | | | | | | | |
| | | | | | | | | | | | | | | | | | | | | | | | | | |
| where h | A true point guard who can also shoot the three or pull up for jumpers Competed in Belgium's U16, U18 and U20 championships, most recently playing in the U18 European Championship, where he led his country in scoring with 12.0 ppg and 2.9 assists in eight outings Also recruited by Gonzaga, Creighton and UAB. | | | | | | | | | | | | | | | | | | | | | | | | |
| | | | | scoring | with 12 | | | ssists ir | n eight o | | Also red | cruited b | oy Gonzag | | hton an | nd UAB. | | cccitti | piayi | ng in ai | 10 10 | Luiopi | can ch | • | |
| where h | | | | scoring | with 12 | | | | int | | Also red | cruited b | oy Gonzag | ja, Creig | hton an | nd UAB. unds | | | | | | | | Scor | ing |
| | E CA | REI | | scoring | with 12 | | | ssists ir | n eight o | | Also red | cruited b | oy Gonzag | ja, Creig | hton an | nd UAB. unds | | | | Ast. | | Blk | | • | ing |

| LECOMTE 2014-1 | 15 | | | TOTA | L | | 3-PTS | ; | | FRE | E THRO | OWS | REB | BOUNDS | 5 | | | | | | | | | |
|----------------|----------|----|-----|------|-----|------|-------|-----|------|-----|--------|-------|-----|--------|-----|-----|----|----|---|----|-----|-----|-----|------|
| Opponent | Date | GS | Min | FG | FGA | Pct | 3FG | FGA | Pct | FT | FTA | Pct | 0ff | Def | Tot | Avg | PF | F0 | Α | TO | Blk | Stl | Pts | Avg |
| HÖWARD | 11-14-14 | * | 21 | 5 | 9 | .556 | 3 | 6 | .500 | 1 | 1 | 1.000 | 1 | 1 | 2 | 2.0 | 4 | 0 | 3 | 1 | 0 | 2 | 14 | 14.0 |
| at Florida | 11-17-14 | * | 22 | 1 | 3 | .333 | 1 | 3 | .333 | 0 | 0 | .000 | 0 | 1 | 1 | 1.5 | 4 | 0 | 1 | 3 | 0 | 0 | 3 | 8.5 |
| vs Drexel | 11-20-14 | * | 34 | 6 | 9 | .667 | 3 | 5 | .600 | 0 | 0 | .000 | 1 | 2 | 3 | 2.0 | 0 | 0 | 1 | 1 | 0 | 0 | 15 | 10.7 |
| vs Akron | 11-21-14 | * | 32 | 5 | 6 | .833 | 2 | 3 | .667 | 0 | 0 | .000 | 1 | 0 | 1 | 1.8 | 2 | 0 | 5 | 0 | 0 | 0 | 12 | 11.0 |
| vs Charlotte | 11-23-14 | * | 36 | 6 | 13 | .462 | 3 | 10 | .300 | 0 | 0 | .000 | 0 | 0 | 0 | 1.4 | 0 | 0 | 2 | 0 | 0 | 1 | 15 | 11.8 |
| at Charlotte | 11-25-14 | * | 36 | 7 | 13 | .538 | 4 | 5 | .800 | 0 | 0 | .000 | 1 | 0 | 1 | 1.3 | 1 | 0 | 1 | 2 | 0 | 1 | 18 | 12.8 |

2013-14 Opposition St. Francis (NY) Ga. Southern Texas Southern UCF vs Geo. Wash. at CS Fullerton vs Arizona State at Nebraska Virginia Tech at Savannah State La Salle Lovola La Salle Loyola at Syracuse at North Carolina Florida State at Georgia Tech Duke Syracuse at Maryland Norfolk State Pittsburgh NC State at Florida State at Florida State 0 16 4 19 13 8 13 6 0 8 11 at Virginia Tech Notre Dame Boston College at Virginia at NC State at Clemson Wake Forest 0 vs Virginia Tech vs NC State Ó

Lecomte Season Highs

Points

Season: 18, at Charlotte, 11/25/14 Career: 19, at Maryland, 1/29/14 19, at Maryland, 1/29/14

Season: 3, vs. Drexel, 11/20/14

Career: 5 (3x), last vs. Wake Forest, 3/8/14 5 (3x), last vs. Wake Forest, 3/8/14

Assists

Season: 5, vs. Akron, 11/21/14 Career: 7, at North Carolina, 1/8/14 ACC: 7, at North Carolina, 1/8/14

Steals

Season: 2, vs. Howard, 11/14/14 Career: 3, vs. Wake Forest, 3/8/14 ACC: 3, vs. Wake Forest, 3/8/14

Blocked Shots

Season:

Career: 1, vs. Ga. Southern, 11/11/13

Field Goals

Season: 7 at Charlotte, 11/25/14 Career: 8, at Maryland, 1/29/14 8, at Maryland, 1/29/14

Field Goal Attempts

Season: 13 (2x) last at Charlotte, 11/25/14 Career: 13 (2x) last at Charlotte, 11/25/14 12, at Georgia Tech, 1/18/14

Free Throws

Season: 1, vs. Howard, 11/14/14 Career: 6 (3x) last at Georgia Tech, 1/18/14 6 (2x) last at Georgia Tech, 1/18/14

Free Throw Attempts

Season: 1, vs. Howard, 11/14/14 Career: 8, at North Carolina, 1/8/14 8, at North Carolina, 1/8/14

3-Point Field Goals

Season: 4, at Charlotte, 11/25/14 Career: 4, at Charlotte, 11/25/14 3, (2x) last at NC State, 3/1/14 3-Point Field Goal Attempts

Season: 10, vs. Charlotte, 11/23/14 Career: 10, vs. Charlotte, 11/23/14 4, (2x) last at Maryland, 1/29/14

Foul Disqualifications

Season: -Career: --ACC: Minutes

Season: 36 (2x) last at Charlotte, 11/25/14 Career: 38, at North Carolina, 1/8/14 38, at North Carolina, 1/8/14

23 1105 28.3





SHELDON McCLELLAN

Redshirt Junior | Guard | 6-5 | 205

Houston, Texas | Texas | Bellaire

Double-double: 31 points, 11 rebounds at Charlotte, Nov. 25, 2014

"He's an extremely gifted athlete. Running, jumping, changing directions, balance. He's as high a level an athlete as I've coached in 43 years. He has a certain way of playing that's very, very good. Sheldon is very good at driving to the basket. He is terrific in the open court, is very good at drawing fouls and is a very good free throw shooter. He is also one of the best guys we've ever had at shooting three-pointers in practice in the drills. But he rarely shoots the three (in games). If my coaching staff can convince him that about one-third of your shots are three-pointers you're going to be really hard to guard." — Coach L

"No question, he's been one of the most talented guys we've ever been around." — Assistant Coach Eric Konkol

- · Nickname is Mac.
- Tremendous redshirt year, making himself more of an offensive threat. A volume scorer.
- Good in transition, making a wide assortment of layups, both left and right handed.
- Now a proficient 3-point shooter, and worked on perimeter jump shot.
- Strength numbers are at highest levels of his career, including a 60-pound gain in bench press.
- Ability to get fouled a lot due to his attack mentality.
- Max bench: 285, up 80 pounds since his arrival. 185 Bench: 13x.
- Entertaining personality with a quick wit.
- Coaches want him to be the Carmelo Anthony of the team.
- Grew up working on his game with John Lucas.
- Transferred from University of Texas in fall of 2013, sitting out 2013-14 due to NCAA transfer rules.
- Averaged 13.5 points and 3.9 rebounds as a sophomore for the Longhorns.
- Favorites: Food: Sloppy Joe and Chipotle. Movie: Chuckie. Pro athlete: Kyrie Irving. Quote: Elite. Ice cream flavor: Vanilla.
- Why UM: Coach L. Started playing basketball: Age 3.
- McClellan after watching Miami play in the 2013 NCAA Tournament games in Austin, Texas: "I liked the plays they ran, the open-court stuff, and the way they all seemed to be playing for each other. They seemed to be having fun, and the coaches seemed positive on the bench. I wish I had come here as a freshman."
- "At UM, everything is positive, never any negative energy. Coach L is like a father on the court. I love him to death. I like how positive he is, whether after a bad shot or reminding us to move on to the next play. That's how I liked to be pushed, not by negative reinforcement." Sheldon McClellan As a Junior at Miami (2013-14): Transferred from Texas ... Sat out season due to NCAA transfer rules.

As a Sophomore at Texas (2012-13): Played in 34 games with 15 starts ... Averaged 13.5 points, 3.9 rebounds, 0.9 assists, 0.8 steals ... Shot 38.2 percent from the field, 27.3 percent from distance and 83.3 percent at the line ... Season-high 27 points scored at Texas Tech on March 9.

As a Freshman at Texas (2011-12): Played in all 34 games with nine starts ... Second on the team in scoring (11.3 ppg) while converting 44.8 percent from the floor (129-of-288) and 75.6 percent from the free throw line (90-of-119) ... Topped the 20-point mark twice ... Double figures in scoring in 21 games ... Averaged 12.5 points in 26.1 minutes per game while hitting 54-of-118 (.458) field goals over the last 12 contests of the season.

High School: No. 47 prospect nationally in the ESPNU 100 and No. 60 prospect by Rivals.com following senior season ... Averaged a team-best

25.6 points, 7.2 rebounds, 5.0 assists and 2.0 steals per game while helping Bellaire to a 20-9 mark and the first round of the Class 5A state playoffs ... Career-high 56 points in the season-opening win against Booker T. Washington ... Averaged 20 points per game while leading Bellaire to a 35-2 record and a trip to the Class 5A regional finals in his junior season ... Coached by Bruce Glover.

Personal: Born Dec. 21, 1992 in Houston, Texas ... Full name is Sheldon Reeves McClellan ... Son of Angel Johnson (mother) ... Brother to Justin Jones ... Majoring in liberal arts ... Played AAU for Houston Select ... Cousin Jawaan McClellan played basketball for Arizona and professionally overseas ... Favorite food is a homemade sloppy joe.

| | Opposition Boston Univ. | P | R | Α | П | Opposition Fresno State | P | R | A |
|---|--------------------------------|-------------|---|-----------------------|---|---------------------------------------|--------|----------------------------|--|
| | Boston Univ. | 6 | 1 | 2 | 1 | Fresno State | 20 | 2 | 0 |
| | Rhode Island | 10 | 2 | 0 | П | Coppin State vs Chaminade | 25 | 2 | 1 |
| , | vs Oregon State vs NC State | 12 | 5 | 1 | П | vs Chaminade | 14 | 1 | 1 |
| | vs NC State | 16 | 3 | 0 | П | vs USC | 11 | 7 | 1 |
| 1 | Sam Houston St. | 12 | 6 | 0 | П | vs Mississippi St. Sam Houston St. | 19 | 5 | 0 |
| | North Texas | 8 | 1 | 0 | П | Sam Houston St. | 16 | 8 | 0 |
| • | at UCLA | 8 | 2 | 0 | П | UT Arlington | 14 | 5 | 1 |
| | UT Arlington | 23 | 6 | 0 | П | vs Georgetown vs UCLA | 12 | 5 4 2 | 0 |
| | lexas State | 13 | 6 | 1 | П | vs UCLA | 12 | 2 | 3 |
| | Nichols State | 12 | 3 | 1 | П | Texas State | 10 | 8 | 2 |
| | Temple | 6 | 8 | 0 | П | North Carolina | 18 | 6 | 3 |
| | at North Carolina | 16 | 2 | 0 | П | at Michigan St. | 13 | 2 | 0 |
| | Rice | 19 | 2 | 0 | П | Rice | 14 | 9 | 0 |
| | at Iowa State | 14 | 4 | 0 | П | at Baylor West Virginia | 21 | 5 | 2 |
| | Oklahoma State | 6 | 4 | 1 | П | West Virginia | 9 | 9 5 5 0 | 0 |
| | Texas A&M | 7 | 0 3 3 5 2 0 3 3 7 | 1 1 2 2 1 | П | at Iowa State | 0 | 0 | 0 3 2 3 0 0 2 0 0 1 2 0 |
| | at Missouri | 6 | 3 | 2 | П | Kansas | 18 | 1 | 1 |
| | at Kansas State | 19 | 3 | 2 | П | at Oklahoma | 25 | 4 3 4 3 8 2 | 2 |
| | Kansas | 11 | 5 | 1 | П | Texas Tech | 10 | 3 | 0 |
| | Iowa State | 5 2 2 | 2 | 1 | П | at Kansas State | 15 | 4 | 1 |
| | at Baylor | 2 | 0 | 1 | П | TCU | 15 | 3 | 0 |
| | Missóuri | 2 | 3 | 0 | П | at West Virginia | 14 | 8 | 1 |
| | Texas Tech | 17 | 3 | 1 | П | Oklahoma State | 4 | 2 | 0 |
| | at Texas A&M | 15 | 3 | 0 | П | Iowa State | 18 | 8 | 0 |
| | Kansas State | 11 | / | 0 | П | at Kansas | 7 | 4 | 0 |
| | at Oklahoma | 13 | 5 | 0 | П | at TCU | 0 | 0 | 0 |
| | at Oklahoma St. | 15 | Ž | 0 | П | Kansas State | 15 | 5 | |
| | Baylor | 13 | 5 | 0 | П | Oklahoma | 18 | 8 | 3 |
| | at Texas Tech | 7 | 5 2 5 3 3 2 2 | | П | at Oklahoma St. | 0 | 1 | 0 1 3 0 0 2 |
| | Oklahoma | 24 | 3 | 0 | П | Baylor | 23 | 4 | 0 |
| | at Kansas | 6 | 2 | | П | at Texas Tech | 27 | 4 | 4 |
| | vs Iowa State | 9 | | 0 | | vs TCU | 12 | 1 | 1 |
| | vs Missouri | 10 | 4 | 0 | | vs Kansas State | 5 6 | 1 | 2 |
| | vs Cincinnati | 10 | 2 | 3 | | at Houston | 0 | 2 | 2 |

2011-12

McClellan Season / Career Highs

Points

Season: 31, at Charlotte, 11/25/14 Career: 31, at Charlotte, 11/25/14 ACC:

Rebounds

Season: 11, at Charlotte, 11/25/14 Career: 11, at Charlotte, 11/25/14 ACC:

Assists

2012-13

Season: 5, at Florida, 11/17/14 Career: 5, at Florida, 11/17/14 ACC:

Steals

Season: 3, vs. Akron, 11/21/14 Career: 4, at Kansas, 2/16/13

Blocked Shots

Season: --

Career: 1 (6x), last at Houston 3/20/13 ACC:

Field Goals

Season: 11, at Charlotte, 11/25/14 Career: 11, at Charlotte, 11/25/14

Field Goal Attempts

Season: 17, at Charlotte, 11/25/14 Career: 20, at Oklahoma, 1/21/13 ACC:

Free Throws

Season: 4, at Charlotte, 11/25/14 Career: 14, vs. Fresno State, 11/9/12

Free Throw Attempts

Season: 4 (2x) last at Charlotte, 11/25/14 Career: 14, vs. Fresno State, 11/9/12 ACC:

3-Point Field Goals

Season: 5, at Charlotte, 11/25/14 Career: 5, at Charlotte, 11/25/14

3-Point Field Goal Attempts

Season: 7, at Charlotte, 11/25/14 Career: 9, vs. Oklahoma 2/29/12

ACC: Minutes

Season: 39, at Florida, 11/17/14 Career: 41, at Baylor 1/5/13

ACC:

| MCCLEL | LAN | CAF | REER S | STATIS | TICS | | | 3-Po | int | | Free | Throws | | | Rebo | unds | | | | | | | | Scoring |
|----------|-------|-----|--------|--------|------|------|------|------|-----|------|--------|--------|------|--------|------|------|------|----|----|------|----|-----|-----|-----------|
| Texas | GP | GS | Min. | Avg. | FG | FGA | Pct. | FG | FGA | Pct. | FT | FTA | Pct. | Off. | Def. | Tot. | Avg. | PF | F0 | Ast. | TO | Blk | Stl | Pts. Avg. |
| 2011-12 | 34 | 9 | 879 | 25.9 | 129 | 288 | .448 | 35 | 113 | .310 | 90 | 119 | .756 | 39 | 73 | 112 | 3.3 | 34 | 0 | 21 | 30 | 3 | 35 | 383 11.3 |
| 2012-13 | 34 | 15 | 929 | 27.3 | 136 | 356 | .382 | 33 | 121 | .273 | 155 | 186 | .833 | 36 | 96 | 132 | 3.9 | 28 | 0 | 29 | 57 | 3 | 28 | 460 13.5 |
| TOTAL | 68 | 24 | 1808 | 26.6 | 265 | 644 | .411 | 68 | 234 | .291 | 245 | 305 | .803 | 75 | 169 | 244 | 3.6 | 62 | 0 | 50 | 87 | 6 | 63 | 843 12.4 |
| Miami | GP | GS | Min. | Avg. | FG | FGA | Pct. | FG | FGA | Pct. | FT | FTA | Pct. | Off. | Def. | Tot. | Avg. | PF | F0 | Ast. | TO | Blk | Stl | Pts. Avg. |
| 2014-15 | 6 | 6 | 193 | 32.2 | 41 | 72 | .569 | 7 | 19 | .368 | 11 | 15 | .733 | 7 | 34 | 41 | 6.8 | 8 | 0 | 19 | 13 | 0 | 8 | 100 16.7 |
| MCCLELLA | N 201 | 115 | | | TO | TA I | | 2_D1 | ·c | | EDEE 1 | nbumc | | DEBUIN | ınc | | | | | | | | | |

| MCCLELLAN 201 | 14-15 | | | TOT/ | ۱L | | 3-PTS | 5 | | FRE | E THR | ows - | REI | BOUND | S | | | | | | | | | |
|---------------|----------|----|-----|------|-----|------|-------|-----|------|-----|-------|-------|-----|-------|-----|-----|----|----|---|----|-----|-----|-----|------|
| Opponent | Date | GS | Min | FG | FGA | Pct | 3FG | FGA | Pct | FT | FTA | Pct | 0ff | Def | Tot | Avg | PF | F0 | Α | TO | Blk | Stl | Pts | Avg |
| HÖWARD | 11-14-14 | * | 25 | 8 | 12 | .667 | 0 | 3 | .000 | 3 | 4 | .750 | 0 | 4 | 4 | 4.0 | 1 | 0 | 2 | 2 | 0 | 1 | 19 | 19.0 |
| at Florida | 11-17-14 | * | 39 | 4 | 10 | .400 | 0 | 1 | .000 | 1 | 3 | .333 | 2 | 5 | 7 | 5.5 | 1 | 0 | 5 | 1 | 0 | 0 | 9 | 14.0 |
| vs Drexel | 11-20-14 | * | 32 | 2 | 7 | .286 | 1 | 3 | .333 | 0 | 0 | .000 | 1 | 4 | 5 | 5.3 | 0 | 0 | 3 | 1 | 0 | 1 | 5 | 11.0 |
| vs Akron | 11-21-14 | * | 27 | 7 | 11 | .636 | 1 | 3 | .333 | 2 | 3 | .667 | 0 | 6 | 6 | 5.5 | 2 | 0 | 3 | 3 | 0 | 3 | 17 | 12.5 |
| vs Charlotte | 11-23-14 | * | 36 | 9 | 15 | .600 | 0 | 2 | .000 | 1 | 1 | 1.000 | 3 | 5 | 8 | 6.0 | 3 | 0 | 3 | 3 | 0 | 1 | 19 | 13.8 |
| at Charlotto | 11-25-14 | * | 34 | 11 | 17 | 647 | 5 | 7 | 714 | 4 | Δ | 1 000 | 1 | 10 | 11 | 6.8 | 1 | 0 | 3 | 3 | 0 | 2 | 31 | 16.7 |



KAMARI MURPHY

Junior | Forward | 6-9 | 216

21

Brooklyn, N.Y. | Oklahoma State | IMG | Lincoln HS

- Transferred from Oklahoma State in fall of 2014. Sitting out 2014-15 season due to NCAA transfer rules.
- Explosive athlete with pogo-stick type hops.
- Takes pride in defense can guard positions 1-5.
- Treats practice like games, competing hard and wanting to win drills.
- Focused on increasing skill level to become a consistent perimeter shooter and gain a proficient inside-outside game.
- Led Cowboys in total rebounds and total blocks as a sophomore.
- Spent post-graduate year at IMG Academy in Bradenton, Fla.
- Graduated from Lincoln High School in Brooklyn, N.Y., same school that produced Stephon Marbury, Sebastian Telfair and Lance Stephenson.
- Also played football for two seasons in high school.
- Favorites: Food: Baked mac and cheese. Movies: Gone in 60 Seconds and Friday Night Lights. Pro athlete: LeBron James, Tiger Woods. Advice received: Life is not a sprint, it is a marathon. Ice cream flavor: Strawberry.
- Biggest fear: Bugs. Why UM: Coach L. Started playing basketball: Age 10.

As a Sophomore at Oklahoma State (2013-14)

Led Cowboys in total rebounds pulling down 199 for the season, as well as blocks with total of 40, despite missing the season opener vs MVSU ... Pulled down six rebounds and blocked two shots in first game of the season vs. Utah Valley ... Grabbed six rebounds and blocked career high four shots vs. Delaware State ... Recorded first career double-double with 10

| 2013-1 | | _ | | 2012-1 | | _ | |
|------------------------------|---------|----------------------------|-------------|--------------------------------|------------------|-------------|------------------|
| Opposition Utah Valley | P | R | A | Opposition UC Davis | <u>P</u> | R | A |
| Utah Valley | 2 | 6 | 1 | UC Davis | 7 | 6 | 0 |
| Arkansas-Pine-Bluf | | 6 | 0 | vs Akron | 1 | 6 | 0 |
| Memphis at USF | 5 | 7 | 1 | vs Tennessee | 4 | 7 | 1 |
| at USF | 0 | 5 | 2 | vs NC State | 4 | 10 | 1 |
| vs Purdue | 6 | 6 | 0 | Portland State | 9 | 5 | 0 |
| vs Butler | 10 | 8 | 2 | at Virginia Tech USF | 13 | 5 7 | 1 |
| vs Memphis South Carolina | 6 | 6 | 0 | USF Missouri State | 8 | | 2 2 1 |
| vs Louisiana Tech | 8 10 | / | 1 | Central Arkansas | 9 | 9 | 4 |
| Delaware State | 5 | 3 | 1 | | 2 | 1 | |
| vs Colorado | 4 | / | | UT Arlington Tennessee Tech | 12 | 5 | 0 2 |
| Robert Morris | 10 | ٥ | 0 3 1 | Gonzaga | 0 | 1 | 0 |
| at Kansas State | 2 | 3 | 1 | at Kansas State | 6 | ί | |
| Texas | | 5 | i | TCII | 4 | | 3 |
| at West Virginia | 4 | 5 | ó | at Oklahoma | Õ | 3 | 0 |
| at West Virginia TCU | 8 | 5 8 3 5 5 8 | ŏ | Texas Tech | 5 | 6 3 5 | 0 3 0 2 |
| at Kansas | 12 | ĭ | ĭ | at Baylor | Õ | Õ | ō |
| | 0 | ż | | West Virginia | ŏ | Ŏ | ŏ |
| West Virginia at Oklahoma | 4 | 9 | 0 | Iowa State | Ō | 1 | 0 |
| Baylor | 9 | 9 5 6 | 0 | at Kansas | 4 | 5 4 | 1 |
| Iowa State | | | 0 | Baylor | 8 | 4 | 1 |
| at Texas Tech | 4 | 6 | 1 | at Texas | 8 5 4 | 6 | 1 |
| at Texas | 10 | 10 | 0 | at Texas Tech | 4 | 4 | 0 |
| Oklahoma | 7 | 13 | 1 | Oklahoma | 2 | 4 | 0 |
| at Baylor Texas Tech | 3 | 9 | 2 | Kansas | 0 | 0 | 0 |
| Texas Tech | 10 | 6 | 2 | at West Virginia | 2 | 2 | 1 |
| at TCU | 6 | 11 | 1 | at TCU | 2 2 1 | 1 | 0 |
| Kansas | 8 | 4 | 0 | Texas | 1 | 4 | 0 |
| Kansas State | 4 | 6 | 0 | at Iowa State | 2 0 2 2 | 2 | 1 |
| at Iowa State | 6 | 9 | 0 | Kansas State | 0 | | 0 |
| vs Texas Tech | | 1 | 0 | vs Baylor | 2 | Ó | 1 |
| vs Kansas | 6 | 6 | 0 | vs Kańsas State | | 6 | 0 |
| vs. Gonzaga | 8 | 8 | 0 | Oregon | 4 | 6 | 0 |

| Murph | y Season / Career Highs |
|---------|---|
| Points | - |
| Career: | 13 at Virginia Tech, 12/1/12 |
| Reboui | nds |
| Career: | 13 vs. Oklahoma, 2/15/14 |
| Assists | |
| Career: | 3 (2x) last vs. Robert Morris, 12/30/13 |
| Steals | |
| Career: | 3 vs. Texas, 1/8/14 |
| Blocke | d Shots |
| Career: | 4 (3x) last vs. Texas, 1/8/14 |
| Field G | oals |
| Career: | 6 at Virginia Tech, 12/1/12 |
| Field G | oal Attempts |
| | 11 vs. Gonzaga, 3/21/14 |
| Free Th | rows |
| | 4 (2x) last vs. Kansas State, 3/3/14 |
| | row Attempts |
| | 6 vs. Texas Tech, 1/19/13 |
| | t Field Goals |
| | 1 (2x) last vs. Central Ark., 12/16/12 |
| 3-Point | t Field Goal Attempts |
| | 1 (4x) last vs. Central Ark., 12/16/12 |
| | squalifications |
| | 12 total |
| Minute | |
| Career: | 41 at Iowa State, 3/8/14 |

points and 10 rebounds at Texas ... Scored season high 12 points at Kansas ... Established career high with three steals and matched career high with four blocked shots vs. Texas ... Recorded second 10-point, eight-rebound effort of season against Robert Morris ... Perfect 5-of -5 from floor for 10 points vs. Louisiana Tech ... Ten points and eight rebounds vs. Butler ... Seven points, six boards and two shots vs. Arkansas-Pine Bluff ... Grabbed team-leading, season high 13 rebounds vs. Oklahoma (2/15) ... Eighth in blocks per game (1.3 bpg) and 15th in rebounding in Big 12.

As a Freshman at Oklahoma State (2012-13)

Grabbed six rebounds in semifinal game against Kansas State at Big 12 Championship ... Scored eight points, including six in first half, and grabbed four boards against Baylor ... Extremely efficient at Kansas, scoring four points, grabbing five rebounds and dishing out an assist in eight minutes ... Came off bench last five games after starting first 15 contests of season ... Careerhigh six trips to charity stripe vs Texas Tech ... Dished out career-best three assists vs TCU ... Scored 12 points against Tennessee Tech ... Scored career-high 13 points at Virginia Tech ... Recorded first collegiate double-figure rebounding game with career-high 10 boards vs sixth-ranked N.C. State ... Started first game as collegian in season opener against UC Davis ... Blocked four shots against the Aggies, tying for ninth-most by a Cowboy freshman in school history.

High School

Ranked No. 10 on HoopScoop's list of top fifth-year players in 2012 ... Spent post-graduate year at IMG Academy in Bradenton, Fla., and was starting forward for IMG ... Averaged 20 points, 10 rebounds and three assists for team that finished 28-2 against prep schools and was ranked among the top-five nationally ... Graduated from Lincoln High School in Brooklyn, N.Y. -- same school that produced Stephon Marbury, Sebastian Telfair and Lance Stephenson ... Team captain junior and senior seasons under head coach Dwayne Marton ... Averaged 17 points and more than 10 rebounds per game as senior ... Helped lead Railsplitters to PSAL Class-AA title game as senior and Brooklyn regular-season crown and borough title ... Ranked as No. 6 player in state of New York in 2011 according to HoopScoop ... Listed as one of four "standout players" at Super 16 Showcase in Hartford, Conn., in July of 2011 ... Also played football for two seasons in high school ... Recruited by UConn, Miami, Missouri, Louisville, Virginia, Virginia Tech, St. Johns, Rutgers, Florida and Florida State out of high school.

Personal

Born Kamari Michael Murphy on Dec. 14, 1993 ... Son of Michael Murphy and Kemel and Kaheem Draper ... Second oldest of six boys: Jacori, Kusamae, Maalik, Mikwan and Kieron ... Enjoys swimming, playing volleyball and football, and playing video games in his spare time.

| MURPH | IY O | KL <i>I</i> | HOM | A ST | ATE S | STAT | ISTIC | S 3-F | Point | | Fre | e Throv | NS | | Reb | ounds | | | | | | | | Scoring |
|---------|------|-------------|------|------|-------|------|-------|-------|-------|------|-----|---------|------|------|------|-------|------|-----|----|------|----|-----|-----|-----------|
| Season | GP | GS | Min. | Avg. | FG | FGA | Pct. | FG | FGA | Pct. | FT | FTA | Pct. | Off. | Def. | Tot. | Avg. | PF | FO | Ast. | TO | Blk | Stl | Pts. Avg. |
| 2012-13 | 33 | 15 | 596 | 18.1 | 53 | 115 | .461 | 2 | 4 | .500 | 18 | 35 | .514 | 52 | 78 | 130 | 3.9 | 73 | 2 | 21 | 35 | 20 | 8 | 126 3.8 |
| 2013-14 | 33 | 21 | 855 | 25.9 | 82 | 153 | .536 | 0 | 0 | .000 | 36 | 63 | .571 | 63 | 144 | 207 | 6.3 | 113 | 10 | 23 | 38 | 41 | 17 | 200 6.1 |
| Totals | 66 | 36 | 1451 | 22.0 | 135 | 268 | .504 | 2 | 4 | .500 | 54 | 98 | .551 | 115 | 222 | 337 | 5.1 | 186 | 12 | 44 | 73 | 61 | 25 | 326 4.9 |





Ja'Quan Newton Freshman | Guard | 6-2 | 185



- Favorites: Food: Fried chicken. Movie: Friday. Pro athlete: LeBron James. Subject in school: Math. Ice cream flavor: Vanilla. Cartoon: Tom and Jerry. Player when I was a kid: Allen Iverson.

3-Point

• Why UM: Style of play and city of Miami. Ideal job after hoops: Coach.

High School

Ranked No. 58 in ESPN's Top 100 ... Ranked No. 1 in the state and is the 12th-best PG in the country by ESPN ... Catholic League MVP ... All-Catholic First Team ... Led team with 21.7 points Scored 1,972 career points in high school ... Guided the Saints to 22-4 record and sixth-straight Catholic League Championship ... Scored 15 of his 23 points in second half to seal the victory ... Started four-straight years in Catholic League Championship game ... Leading scorer in both the history of the Catholic School League in Philadelphia and in Neumann-Goretti history ... Secured a double-double with 14 points and 10 rebounds in first round of the Pennsylvania Interscholastic Athletic Association playoffs ... Scored 33 points and go-ahead bucket in overtime to win PIAA Class AAA Championship ... Consensus Top 60 player ... Averaged 18.0 points as a junior.

Personal

NEWTON CAREER STATISTICS

Born Ja'Quan Naasir Newton on August 23, 1995 in Philadelphia ... Son of the late Lisa Brown, and Joe Newton ... Brother to Cary Rudd and Miing Newton ... Mother passed away March 2014 after 3-year battle with breast cancer, one day prior to state championship game in which Newton scored 33 points ... NBPA Top 100 Camp ... LeBron James Skills Academy ... Played AAU ball for Team Final, the same squad as Miami teammate Davon Reed ... Also recruited by UCLA, Texas A&M and Minnesota.

Free Throws

Rebounds

| Philadelphia, Pa. Neumann-Goretti HS |
|--|
| "One of the things about Ja'Quan, is that he played in a very competitive league in high school and is versatile, so he can play with a lot of different type of guys. He knows how to score." — Coach L |
| • Competitor with a real feel for the game. Fearless and relentless. Passionate and energetic. |
| • Knack for getting in the lane off the dribble, then makes good decisions in the lane: floater, pass, dribble. |
| • Improved defensively and can play multiple positions, on and off of the ball. |
| Getting stronger daily. |
| • Tremendous ability to finish 8-feet and in. Working to become a better 3-point shooter. |
| • Max bench: 236, up 60 pounds since his arrival. 185 Bench: 7x. |
| • Ranked No. 58 in ESPN's Top 100. |
| • Ranked No. 1 in the state and is the 12th-best PG in the country by ESPN. |
| • Scored 1,972 career points in high school. |
| • Leading scorer in both the history of the Catholic School League in Philadelphia and in Neumann-Goretti history. Owns three PIAA state titles. |
| • Mother passed away March 2014 after 3-year battle with breast cancer, one day prior to state championship game in which Newton scored 3 |
| points. |
| Played on Cherashore Playground basketball court at 10th and Olney in Philadelphia. Played in the Chosen League. |
| • Played on Cherashole Playground basketball court at 10th and offiely in Philadelphila. Played in the Chosen League. • Dad, Joe Newton, was NABC Division II national player of the year out of the University of Central Oklahoma. |
| • Day, Jue Newton, was inade division in national player of the year out of the University of Central Okidholila. |

| Newton Season Highs |
|--|
| Points |
| Season: 8, vs. Howard, 11/14/14 |
| ACC: |
| Rebounds |
| Season: 1 (2x), last vs. Drexel, 11/20/14 |
| ACC: |
| Assists |
| Season: 3 (3x), last vs. Charlotte, 11/23/14 |
| ACC: |
| Steals |
| Season: 1 (3x), last vs. Charlotte, 11/23/14 |
| ACC: |
| Blocked Shots |
| Season: |
| ACC: |
| Field Goals |
| Season: 2 (2x) last vs. Drexel, 11/20/14 |
| ACC: |
| Field Goal Attempts |
| Season: 5, vs. Akron, 11/21/14 |
| ACC: |
| Free Throws |
| |
| Season: 6, vs. Howard, 11/14/14 |
| ACC: |
| Free Throw Attempts |
| Season: 6, vs. Howard, 11/14/14 |
| ACC: |
| 3-Point Field Goals |
| Season: |
| ACC: |
| 3-Point Field Goal Attempts |
| Season: |
| ACC: |
| Foul Disqualifications |
| Season: |
| ACC: |
| Minutes |
| Season: 19 (2x) last vs. Akron, 11/21/14 |
| ACC: |
| |

| Season | GP | GS MIN | . AVQ | . F | G | FGA | PCT. | 10 | FGA | PCT. | <u>rı</u> | r. | IA PCT. | . (| UΠ. | ver. | IOT. | Avg. | <u>rr</u> | FU | AST. | 10 | RIK | Sti | Pts. | Avg. |
|--------------|-------|----------|-------|-----|------|-----|------|-------|-----|------|-----------|--------|---------|-----|-------|------|------|------|-----------|----|------|-----|-----|-----|------|------|
| 2014-15 | 6 | 0 87 | 14.5 | 5 7 | | 17 | .412 | 0 | 0 | .000 | 13 | 19 | .684 | ļ · | 1 | 4 | 5 | 0.8 | 5 | 0 | 10 | 7 | 0 | 3 | 27 | 4.5 |
| NEWTON 2 | 014-1 | 15 | | | TOTA | L | | 3-PTS | | | FRE | E THRO | | | BOUND | s | | | | | | | | | | |
| Opponent | | Date | GS | Min | FG | FGA | Pct | 3FG | FGA | Pct | FT | FTA | Pct | 0ff | Def | Tot | Avg | PF | F0 | Α | TO | Blk | St | | Pts | Avg |
| HÖWARD | | 11-14-14 | | 16 | 1 | 2 | .500 | 0 | 0 | .000 | 6 | 6 | 1.000 | 0 | 0 | 0 | 0.0 | 2 | 0 | 0 | 0 | 0 | 0 | | 8 | 8.0 |
| at Florida | | 11-17-14 | | 12 | 2 | 3 | .667 | 0 | 0 | .000 | 1 | 2 | .500 | 0 | 1 | 1 | 0.5 | 0 | 0 | 3 | 1 | 0 | 0 | | 5 | 6.5 |
| vs Drexel | | 11-20-14 | | 19 | 2 | 3 | .667 | 0 | 0 | .000 | 3 | 3 | 1.000 | 0 | 1 | 1 | 0.7 | 1 | 0 | 3 | 4 | 0 | 1 | | 7 | 6.7 |
| vs Akron | | 11-21-14 | | 19 | 1 | 5 | .200 | 0 | 0 | .000 | 2 | 4 | .500 | 0 | 0 | 0 | 0.5 | 0 | 0 | 1 | 0 | 0 | 1 | | 4 | 6.0 |
| vs Charlotte | | 11-23-14 | | 14 | 1 | 3 | .333 | 0 | 0 | .000 | 1 | 4 | .250 | 1 | 2 | 3 | 1.0 | 0 | 0 | 3 | 2 | 0 | 1 | | 3 | 5.4 |
| at Charlotte | : | 11-25-14 | | 7 | 0 | 1 | .000 | 0 | 0 | .000 | 0 | 0 | .000 | 0 | 0 | 0 | 0.8 | 2 | 0 | 0 | 0 | 0 | 0 | | 0 | 4.5 |
| | | | | | | | | | | | | | | | | | | | | | | | | | | |

Scoring



JAMES PALMER Freshman | Guard | 6-5 | 200

Washington, D.C. | St. John's College HS

"Not necessarily as a freshman, but during the course of his career he could be one of our best players. James has size, he has skill, can pass, dribble, shoot, can shoot threes. He's very good. As he matures he's going to be a terrific player." — Coach L

- Intelligent with a high basketball IQ after playing at a high level in high school and AAU due to good coaching.
- Maturing physically and growing into his long limbs.
- Young player turned 18 in late July, prior to freshman year.
- · Can play positions 1-4.
- · Makes tough left- and right-handed layups.
- Good pull-up jumper and can make 3-pointers.
- Max bench: 240, up 35 pounds since his arrival. 185 Bench: 7x.
- In Spain in August 2014, shot team best 68 percent from the floor and hit 57 percent (8-15) from distance en route to 11.5 ppg.
- Enjoys life and has a good sense of humor.
- Ranked No. 1 player in the D.C. region, by ESPN.
- Played AAU ball for Team Takeover.
- Favorites: Food: Shrimp. Movie: Friday. Pro athletes: Kobe Bryant and Michael Jordan. Ice cream: Cookies and cream.
- Best advice received: Stay humble, stay hungry. Why UM: Great coaches, playing style and weather. Started playing basketball: Age 7.

High School

Ranked No. 1 player in the D.C. region, by ESPN ... Senior year averaged team-high 15.7 points per game ... Played in D.C. State Athletic Association semifinal ... Led Cadets to 27-4 record ... Helped squad to a 20-win season by averaging 12 points, five rebounds and two assists as a junior ... First team all-conference ... Team captain ... Coached by Sean McAloon at St. John's College HS.

Points Season: 12, vs. Charlotte, 11/23/14

Rebounds

Season: 3, vs. Akron, 11/21/14

Palmer Season Highs

Assists

Season: 2, vs. Howard, 11/14/14

Steals

Season: 1 (2x) last vs. Charlotte, 11/23/14

Blocked Shots Season: 1 (3x) last at Charlotte, 11/25/14

Field Goals Season: 5, vs. Charlotte, 11/23/14

Field Goal Attempts

Season: 9, at Florida, 11/17/14

Free Throws

Season: 1, at Charlotte, 11/25/14

Free Throw Attempts

Season: 2, at Charlotte, 11/25/14

3-Point Field Goals

Season: 2 (5x) last vs. Charlotte, 11/23/14

3-Point Field Goal Attempts

Season: 5, vs. Howard, 11/14/14

Foul Disqualifications Season:

Minutes

Season: 27, at Florida, 11/17/14

Born James Alfred Palmer, Jr., on July 31, 1996 in Washington, D.C. ... Son of Diane McFadden and the late James Palmer, Sr. ... Brother to Tijree and Tijisha ... Played AAU ball for Team Takeover ... Also recruited by Memphis, Wake Forest, Rutgers, Cincinnati and Maryland.

| PALMEI | R CA | REE | R STAT | TISTIC | S | | | 3-P | oint | | Free | e Throw | S | | Rebo | unds | | | | | | | | Sco | ring |
|---------|------|-----|--------|---------------|----|-----|------|-----|------|------|------|---------|------|------|------|------|------|----|----|------|----|-----|-----|------|------|
| Season | GP | GS | Min. | Avg. | FG | FGA | Pct. | FG | FGA | Pct. | FT | FTA | Pct. | Off. | Def. | Tot. | Avg. | PF | F0 | Ast. | TO | Blk | Stl | Pts. | Avg. |
| 2014-15 | 6 | 0 | 124 | 20.7 | 17 | 33 | .515 | 10 | 19 | .526 | 1 | 2 | .500 | 2 | 7 | 9 | 1.5 | 6 | 0 | 3 | 11 | 3 | 2 | 45 | 7.5 |

| PALMER 2014-1 | 5 | | | TOTA | L | | 3-PTS | 5 | | FRI | EE THR | ows | REI | BOUND | S | | | | | | | | | |
|---------------|----------|----|-----|------|-----|------|-------|-----|-------|-----|--------|------|-----|-------|-----|-----|----|----|---|----|-----|-----|-----|-----|
| Opponent | Date | GS | Min | FG | FGA | Pct | 3FG | FGA | Pct | FT | FTA | Pct | 0ff | Def | Tot | Avg | PF | F0 | Α | TO | Blk | Stl | Pts | Avg |
| HÖWARD | 11-14-14 | | 18 | 2 | 5 | .400 | 2 | 5 | .400 | 0 | 0 | .000 | 0 | 2 | 2 | 2.0 | 1 | 0 | 2 | 2 | 1 | 1 | 6 | 6.0 |
| at Florida | 11-17-14 | | 27 | 4 | 9 | .444 | 2 | 3 | .667 | 0 | 0 | .000 | 0 | 0 | 0 | 1.0 | 2 | 0 | 0 | 3 | 0 | 0 | 10 | 8.0 |
| vs Drexel | 11-20-14 | | 12 | 2 | 3 | .667 | 2 | 2 | 1.000 | 0 | 0 | .000 | 0 | 0 | 0 | 0.7 | 0 | 0 | 0 | 0 | 0 | 0 | 6 | 7.3 |
| vs Akron | 11-21-14 | | 23 | 3 | 5 | .600 | 2 | 4 | .500 | 0 | 0 | .000 | 1 | 2 | 3 | 1.3 | 1 | 0 | 0 | 3 | 1 | 0 | 8 | 7.5 |
| vs Charlotte | 11-23-14 | | 23 | 5 | 7 | .714 | 2 | 3 | .667 | 0 | 0 | .000 | 1 | 1 | 2 | 1.4 | 0 | 0 | 1 | 1 | 0 | 1 | 12 | 8.4 |
| at Charlotte | 11-25-14 | | 21 | 1 | 4 | .250 | 0 | 2 | .000 | 1 | 2 | .500 | 0 | 2 | 2 | 1.5 | 2 | 0 | 0 | 2 | 1 | 0 | 3 | 7.5 |





DAVON REED Sophomore | Guard | 6-6 | 208

Ewing, N.J. | Princeton Day School (N.J.)

"I really like the progress he's made. Everything he did last year he's doing better." — Coach L

- Focused. Structured. Determined. Competitive. True student of the game. Will do whatever it takes to win.
- A 3 guard who played out of position at the point his freshman season for Miami.
- One of three players returning from the 2013-14 squad.
- Can guard multiple positions, has long arms and a fierce tenacity.
- Mostly a catch-and-shoot guy.
- Improved both his ability to attack the basket and his layup-making skills.
- Improved bench 175 to 250 pounds in four months as a freshman.
- Good student. Professional approach to life and everything he does. Mature for his age.
- Approach vertical: 40.5 | Bench max: 250 | 185 test: 15x.
- Four-star swingman listed as a Top 100 player (No. 97) by Rivals.com and No. 78 in the Class of 2013 by ESPN
- Third-best talent in New Jersey and 18th best nationally at the shooting guard position, according to ESPN.com.
- Kevin Durant Skills Academy. McDonald's All-American candidate.
- 2,000 point scorer. Averaged 24 points and 10 rebounds as a senior.
- Youth Role Model Award from Join-Effort Princeton for both dedication to his community and excellence in his
- Favorites: Food: Italian. Movie: I am Legend. Book: Great Gatsby. Pro athlete: LeBron James. Quote: Dreams don't work unless you do. Subject in school: Science. Ice cream flavor: Chocolate chip cookie dough. Cuban dish: Pechuga de pollo (chicken breast).
- Best advice received: Do what makes you happy. Why UM: ACC basketball, Coach L and sunny south Florida. Started playing basketball: Age 5.

As a Sophomore (2014-15)

Underwent surgery on left lower extremity Sept. 4 after being injured Sept. 2 ... Expected to be sidelined until January.

As a Freshman (2013-14)

Started 10 of 33 games ... Averaged 6.6 points, 1.7 rebounds, 1.2 assists in 20.7 minutes ... Totaled 217 points, 55 rebounds, 38 assists and 683

minutes ... Hit 34.3 percent (71-207) of shots from field, 35.7 percent (40-112) from three and 66.0 percent (35-53) at free throw line ... Started four of 18 ACC games ... In ACC play averaged 4.8 points and 1.5 rebounds in 15.9 minutes ... Totaled 86 points, 27 rebounds and 287 minutes ... Connected on 30.1 percent (28-93) from field, 30.4 percent (14-46) from three and 69.6 percent (16-23) at free throw line ... In two ACC Tournament games, averaged 11.5 points off bench ... Shot 50 percent (5-11) from field, 45.5 percent (5-11) from three and 100.0 percent (2-2) at free throw line ... Led team in scoring two games ... Scored in double digits seven games ... Hit multiple 3-pionters in seven games ... Notched 3-pointer in 13-straight games from 11/11 to 1/4 ... Season highs: 19 points vs. Arizona State, 12/1; 5 rebounds, twice, last vs. Virginia Tech, 12/8; 7 assists vs. Loyola, 12/30; 5 3-pointers vs. Arizona State, 12/1; 36 minutes, twice, last vs. Arizona State, 12/1 ... Book Buster (3.0 spring semester GPA) ... Athletic Director's Honor Roll (3.2 spring semester GPA) ... Dean's List (3.5 spring semester GPA).

High School

position, according to ESPN.com ... Rivals ranks him as 24th among shooting quards ... Kevin Durant Skills Academy ... 2,000 point scorer ... Averaged 24 points and 10 rebounds as a senior ... McDonald's All-American candidate ... Prep B Player of the Year in New Jersey .. All-area player of the year twice ... Averaged 27 points and nine rebounds per game for Princeton Day School (N.J.) junior season ... Coached by Paris McClean ... Youth Role Model Award from Join-Effort Princeton for both dedication to his community and excellence in his personal life.

Name is pronounced Day-von ... Born Davon Malcolm Reed on June 11, 1995 ... Son of David and Rose Reed ... Brother to Miles ... Majoring in sports administration ... Played AAU ball with Team Final ... Chose Miami over offers from Wake Forest, Cincinnati, Xavier and Memphis ... Student-Athlete Advisory Committee representative at UM.

2013-14 Opposition
St. Francis (NY)
Ga. Southern
Texas Southern
at C of Charleston
UCF
UCF UCF vs Geo. Wash. at CS Fullerton vs Arizona State at Nebraska Virginia Tech at Savannah State La Salle Lovola 2 2 2 0 19 La Salle Loyola at Syracuse at North Carolina Florida State at Georgia Tech Duke Syracuse Syracuse at Maryland Norfolk State Pittsburgh NC State at Floring Toch at Virginia Tech Notre Dame Boston College at Virginia at NC State at Clemson Wake Forest 14 9 vs Virginia Tech vs NC State

Reed 2013-14 Season Highs

Points

Season: 19 vs. Arizona State, 12/1/13 ACC: 16, vs. Syracuse, 1/25/14

Rebounds

Season: 5 (2x) last vs. Virginia Tech, 12/8/13 ACC: 5, vs. Virginia Tech, 12/8/13

Season: 7, vs. Loyola, 12/30/13

ACC: 2, at Florida State, 2/10/14

Steals

Assists

Season: 2 (4x) last vs. Loyola, 12/30/13 ACC: 1 (5x) last at Virginia, 2/26/14

Blocked Shots

Season: 1 (4x) last at Florida State, 2/10/14 ACC: 1 (2x) last at Florida State, 2/10/14

Season: 7, vs. UCF, 11/21/13 5, vs. Syracuse, 1/25/14

Field Goal Attempts

Season: 12, at Cal State Fullerton, 11/29/13 10 (2x) last vs. Notre Dame, 2/19/14

Free Throws

Season: 5, vs. Loyola, 12/30/13 ACC: 4, vs. Notre Dame, 2/19/14

Free Throw Attempts

Season: 6, vs. Arizona State, 12/1/13 4 (2x) last vs. Notre Dame, 2/19/14

3-Point Field Goals

Season: 5, vs. Arizona State, 12/1/13 3, vs. Syracuse, 1/25/14

3-Point Field Goal Attempts

Season: 8, vs. Arizona State, 12/1/13 6, at Virginia Tech, 2/15/14

Foul Disqualifications

Season: --ACC:

Minutes

Season: 36 (2x) last vs. Arizona State, 12/1/13 32, vs. Virginia Tech, 12/8/13

Four-star swingman listed as a Top 100 player (No. 97) by Rivals.com and No. 78 in the Class of 2013 by ESPN ... Third-best talent in New Jersey and 18th best nationally at the shooting quard



ANGEL RODRIGUEZ

Redshirt Junior | Guard | 5-11 | 180

Cupey, P.R. | Kansas State | Miami Krop HS

2012-13

Lamar Ala. Huntsville

North Florida vs Delaware vs Michigan USC Upstate

Kansas at Iowa State Texas at Oklahoma

at Texas Tech lowa State at Kansas Baylor West Virginia at Texas Texas Tech

at Baylor TCU at Oklahoma State

vs Texas vs Oklahoma State vs Kansas vs La Salle

USC Upstate 1 at George Washington 17 vs Gonzaga 14 Texas Southern 9 FLORIDA 4 Oklahoma State 3 at West Virginia 9 at TCU 3 Oklahoma 12

19 10

2011-12

Opposition
Charleston So

Charleston So. Loyola Chicago UMES

UMES George Washington at Virginia Tech vs West Virginia North Florida Alabama vs So. Illinois vs UTEP vs. Long Beach State

vs UTEP vsLong Beach State Howard at Kansas Missouri Baylor Texas

at Oklahoma State at Texas Tech Oklahoma

at Iowa State Texas A&M

Texas Tech at Texas

Kansas at Baylor at Missouri

lowa State at Texas A&M Oklahoma State

vs Baylor vs Southern Miss vs Syracuse

0

14 8 10

233254335668552

2015 Bob Cousy Collegiate Point Guard of the Year Award Watch List 2015 Oscar Robertson Trophy Watch List ACC Player of the Week - Nov. 24

"He can get other people shots, he can score, but what he's really great at is directing traffic. He loves to direct traffic. When you watch him play you'll think to yourself 'You know, one day he's probably going to be a coach. His court presence is outstanding. He does it at the defensive end of the floor, offensive end of the floor, just has a great all-around game." — Coach L

"He's not affaid to bark out directions and motivate his teammates. His best attribute is his ability to generate confidence in his teammates."—Coach L

"Angel is a bulldog on defense, he's one of those guys that clenches his teeth, sinks his teeth into you and doesn't let you go. You've got to try and shake free from him. It's a great characteristic for a point guard and a great way for a coach to build the team defense." — Coach L

Floor general. Vocal and physical leader.

- Ultra competitive. A bulldog. Very physical. Will use his strength on defensive and to go to the rim.
- High energy. Quick side-to-side.
 Defensive mindset. Takes pride in his D.
- Gets the best out of others. Can create for teammates and score off the dribble.

- dets the best out of others. Can create for teammates and score on the dribble.

 Makes an array of layups, floaters and pull-up jumpers.

 Max bench: 300, up 60 pounds since his arrival. 185 Bench: 15x.

 Played high school ball with teammate Joe Thomas at Miami Krop High School.

 Transferred from Kansas State in fall of 2013, sitting out 2013-14 due to NCAA transfer rules.

 As a sophomore at K-State (2012-13): NABC District 8 second team. All-Big 12 Second Team. Big 12 All-Defensive Team. Phillips 66 All-Championship Team. Big 12 Co-Champions.

 Ranked third in the Big 12 in assists, fourth in steals and fifth in assist-to-turnover ratio during his sophomore season in 2012-13.
- Born in San Juan, Puerto Rico. First language is Spanish. Left Puerto Rico at age 15 to come to the U.S. to play basketball. Transferred to Miami to be closer to home so his mother can watch his games.

Despite baseball being a pastime in Puerto Rico, never played because the action was too slow.

"Coming to Miami was the best decision | ever made in my life. There are just so many positive things ever since | came here. | got healthy. | met the great staff that we have, from top to bottom. | m close to my family. | see my friends. | have a life other than basketball. | So my mind is not just stuck in bottom. | m close to my family is not just stuck in bottom. | m close to my family because it's something lador it want to take for granted any more. | m enjoying every single moment that I cased with them. | the production of the produ

too. And at the same time it motivates me to get to be close to my family because it's something I don't want to take for granted any more. I'm enjoying every single moment that I spend with them. It motivates me to do good, and make them proud, because finally they're going get to see me at the games."

As a Junior (2013-14): Transferred from Kansas State ... Sat out season due to NCAA transfer rules.

As a Sophomore at Kansas State (2012-13): NABC District 8 second team ... All-Big 12 Second Team ... Big 12 All-Defensive Team ... Phillips 66 All-Championship Team ... Big 12 Co-Champions ... Phillips 66 co-Big 12 Player of the Week (Feb. 18) ... Averaged 11.4 points on 36.1 percent shooting, including 34.4 percent from 3-point range, to go with 5.2 assists, 2.1 rebounds and 1.5 steals in 28.2 minutes per game ... Started all 33 games ... Hit 82.6 percent at the free throw line and posted a 2.2 assist to turnover ratio ... Led the Wildcats in 3-point field goals (55), assists (173) and steals (50) ... Second on team in scoring (11.4 ppg.), double-digit scoring games (23) and minutes per game (28.2) ... Among Top 5 in the Big 12 in assist-to-turnover ratio (second), assists (third), free throw percentage (third) and steals (fourth) ... 173 assists are second-most in a single-season at K-State ... 5.24 assists per game average and 2.22 assist-to-turnover ratio rank fifth in school history ... Earned Jack Hartman Top Defensive Player and the Emie Barrett Play Hard team awards.

As A Freshman at Kansas State (2011-12): Saw action in 32 games with 17 starts as a true freshman... 17 starts all came in the last 17 games. Fall 2011 Rig

Earned Jack Hartman Top Defensive Player and the Emie Barrett Play Hard team awards.

As A Freshman at Kansas State (2011-12): Saw action in 32 games with 17 starts as a true freshman ... 17 starts all came in the last 17 games ... Fall 2011 Big 12 Commissioner's Honor Roll ... Averaged 8.3 points on 36 percent shooting (80-of-222), including 31.7 percent (32-of-101) from 3-point range, with 3.2 assists, 2.5 rebounds and 1.3 steals in 21.7 minutes per game ... Ranked among the Top 5 in seven categories, first in assists and steals, third in field goal attempts, 3-point field goals, free throws and fourth in scoring and minutes ... First freshman to pace the team in both assists and steals since Steve Henson in 1986-87 ... Ranked 11th in the Big 12 in assists, steals and assist-to-turnover ratio (1.2) ... One of just two freshmen in the league to rank in Top 15 in all three categories ... 14 double-digit points of packed in assists, steals and assist-to-turnover ratio (1.2) ... One of just two freshmen in the league to rank in Top 15 in all three categories ... 14 double-digit points on in 1986-87 ... Ranked 11th in the Big 12 in assists, steals and assist-to-turnover ratio (1.2) ... One of just two freshmen in the league to rank in Top 15 in all three categories ... 14 double-digit points on season-best 17 points vis. Southern Illinois (12/22/11) ... Connected on at least two 3-point field goals in nine games, including a season-best 17 points vis. Southern Illinois (12/22/11) ... Had a season-high six rebounds in a win at Oklahoma State (1/21/12)... Paced the squad in assists in a team-best 13 games, including 12 play ... Dished out a season-best eight vs. lowa State (2/25/12) ... Had at least five assists in eight games ... Nabbed at least one steal in 21 games, including a season-best four at Baylor (2/18/12) and lowa State (2/25/12) ... Averaged 8.2 points on 39.1 percent shooting (45-of-115), including 31.1 percent (14-of-45), with 3.8 assists, 2.6 rebounds and 1.6 steals per game in Big 12 play ... Ranked

Season: 24, at Florida, 11/17/14 Career: 24, at Florida, 11/17/14

Rodriguez Season / Career Highs

ACC: Rebounds

Season: 8, vs. Akron, 11/21/14 Career: 8, vs. Akron, 11/21/14

ACC:

Assists

Season: 9, vs. Akron, 11/21/14

Career: 10, twice

Steals

Season: 5, vs. Charlotte, 11/23/14 Career: 5, vs. Charlotte, 11/23/14

ACC:

Blocked Shots

Season: 2 (2x), last vs. Akron, 11/21/14 Career: 2 (2x) last vs. Akron, 11/21/14

ACC:

Field Goals

Season: 7, at Florida, 11/17/14 Career: 8, vs. TCU, 3/5/13

ACC:

Field Goal Attempts

Season: 14, at Florida, 11/17/14 Career: 19, vs. Lamar, 11/12/12

Free Throws

Season: 5 (2x) last at Florida, 11/17/14 Career: 8, at Texas, 2/23/13

Free Throw Attempts

Season: 7 (2x) last at Florida, 11/17/14 Career: 11, at Oklahoma State, 1/21/12

ACC:

3-Point Field Goals

Season: 5. at Florida, 11/17/14 Career: 5, (3x) last at Florida, 11/17/14

3-Point Field Goal Attempts Season: 8, at Florida, 11/17/14 Career: 10, vs. TCU, 3/5/13

ACC: Minutes

Season: 37. at Charlotte, 11/25/14 Career: 39, at Baylor, 2/18/12

ACC:

12 Championship Quarterfinal game vs. Baylor (3/8/12) and both NCAA Tournament games, the only freshman to do so on the squad ... Finished the year with double-digit points in five of the last six games ... Coached by Frank Martin.

High School: No. 4 prospect in the state of Florida by FloridaHoops.com... A three-year letterman at Dr. Michael Krop High School in Miami, Fla. ... Averaged 23 points and six assists as a senior ... Named first team All-Class 6A by the Florida Association of Basketball Coaches (FABC) ... All-Dade County team by the Miami Herald ... Had the steal and game-winning basket in a 57-55 win over Hialeah-Miami Lakes and future Kansas State teammate Adrian Diaz to capture the District 13-6A title ... Posted 32 points against Carol City (2/10/11) in the District 13-6A semifinals ... Helped the Lightning to a 26-6 record and its first trip to the Class 6A state final four as a junior in 2009-10. Lass 6A poptor of the Year ... First team MI-Florida (all classifications) ... First team All-Class 6A by FloridaHoops.com as a junior ... Collected a team-high 23 points and eight rebounds in the loss to Orlando Dr. Phillips in the state semifinals ... Posted 39 points in the Regional Final win over Columbus ... 38 points in a win over Arlington Country Day ... Led the team in scoring and assists as a sophomore en route to guiding the Lightning to district title ... First team All-Dade County by the Miami Herald ... Injured knee during the summer after senior year of high school ... Coached by Marcos "Shakey" Rodriguez.

Personal: Angel Daniel Rodriguez Tricoche was born Dec. 5, 1992, in San Juan, Puerto Rico ... Left Puerto Rico at age 15 to come to the U.S. to play basketball ... Mother is Jacqueline Tricoche ... Has two younger brothers, Luis Rivera and Yaniel Rivera... Cousin, Javi Gonzalez, played three seasons (2007-10) at NC State ... Received scholarship offers from a number of schools, including Louisville, Florida and N.C. State... Major is sports administration ... Enjoys singing and watch

| RODRIG | UE | Z C <i>i</i> | AREEF | R STA | TIST | ICS | | 3-P | oint | | Free | Throv | vs | | Reb | ounds | | | | | | | | Sco | oring |
|---------|----|--------------|-------|-------|------|-----|------|-----|------|------|------|-------|------|------|------|-------|------|-----|----|------|-----|-----|-----|------|-------|
| K-State | GP | GS | Min. | Avg. | FG | FGA | Pct. | FG | FGA | Pct. | FT | FTA | Pct. | Off. | Def. | Tot. | Avg. | PF | FO | Ast. | TO | Blk | Stl | Pts. | Avg. |
| 2011-12 | 32 | 7 | 694 | 21.7 | 80 | 222 | .360 | 32 | 101 | .317 | 73 | 106 | .689 | 18 | 61 | 79 | 2.5 | 89 | 4 | 101 | 85 | 1 | 41 | 265 | 8.3 |
| 2012-13 | 33 | 33 | 930 | 28.2 | 115 | 319 | .361 | 55 | 160 | .344 | 90 | 109 | .826 | 18 | 51 | 69 | 2.1 | 70 | 1 | 173 | 78 | 0 | 50 | 375 | 11.4 |
| Totals | 65 | 40 | 1,624 | 25.0 | 195 | 541 | .360 | 87 | 261 | .333 | 163 | 215 | .758 | 36 | 112 | 148 | 2.3 | 159 | 5 | 274 | 163 | 1 | 91 | 640 | 9.8 |
| | | | | | | | | | | | | | | | | | | | | | | | | | |
| Miami | GP | GS | Min. | Avg. | FG | FGA | Pct. | FG | FGA | Pct. | FT | FTA | Pct. | Off. | Def. | Tot. | Avg. | PF | F0 | Ast. | TO | Blk | Stl | Pts. | Avg. |
| 2014-15 | 6 | 6 | 189 | 31.5 | 31 | 71 | .437 | 17 | 35 | .486 | 18 | 25 | .720 | 4 | 16 | 20 | 3.3 | 11 | 0 | 32 | 14 | 6 | 17 | 97 | 16.2 |

| | RODRIGUEZ 2014 | -15 | | | TOTA | L | | 3-PT | 5 | | FRE | E THR | ows | REE | BOUND | S | | | | | | | | | |
|-----|----------------|----------|----|-----|------|-----|-------------|------|-----|------|-----|-------|-------|-----|-------|-----|-----|----|----|---|----|-----|-----|-----|------|
| (| Opponent | Date | GS | Min | FG | FGA | Pct | 3FG | FGA | Pct | FT | FTA | Pct | Off | Def | Tot | Avg | PF | F0 | Α | TO | Blk | Stl | Pts | Avg |
| Ī | HÕWARD | 11-14-14 | * | 26 | 4 | 11 | .364 | 3 | 6 | .500 | 5 | 7 | .714 | 1 | 2 | 3 | 3.0 | 0 | 0 | 5 | 2 | 1 | 4 | 16 | 16.0 |
| ā | at Florida | 11-17-14 | * | 36 | 7 | 14 | .500 | 5 | 8 | .625 | 5 | 7 | .714 | 0 | 2 | 2 | 2.5 | 0 | 0 | 3 | 3 | 0 | 3 | 24 | 20.0 |
| ١ | s Drexel | 11-20-14 | * | 31 | 5 | 13 | .385 | 3 | 6 | .500 | 2 | 3 | .667 | 0 | 3 | 3 | 2.7 | 3 | 0 | 4 | 1 | 2 | 3 | 15 | 18.3 |
| ١ | /s Akron | 11-21-14 | * | 29 | 6 | 9 | .667 | 1 | 3 | .333 | 2 | 2 | 1.000 | 3 | 5 | 8 | 4.0 | 1 | 0 | 9 | 3 | 2 | 1 | 15 | 17.5 |
| ١ | s Charlotte | 11-23-14 | * | 30 | 4 | 12 | .333 | 1 | 5 | .200 | 4 | 5 | .800 | 0 | 2 | 2 | 3.6 | 4 | 0 | 5 | 3 | 1 | 5 | 13 | 16.6 |
| ء ا | at Charlotte | 11-25-14 | * | 37 | 5 | 12 | ∆ 17 | 4 | 7 | 571 | Λ | 1 | 000 | Λ | 2 | 2 | 3 3 | 3 | Λ | 6 | 2 | Λ | 1 | 14 | 16.2 |





OMAR SHERMAN Freshman | Forward | 6-8 | 260

Duncanville, Texas | Duncanville HS

"Omar has great hands and a great shooting touch, a beautiful jump hook inside and an outstanding 3-point shot." - <code>Coach L</code>

- · Smooth-shooting lefty.
- Inside-outside player who can drain a three or drop a baby hook.
- Dropped 20 pounds and has added strength since arriving on UM campus summer of 2014.
- Max bench: 275, up 50 pounds since his arrival. 185 Bench: 13x.
- Easy-going, steady personality with no highs or lows emotionally.
- Will play the power forward, possibly the four on offense and five on defense.
- No. 10 recruit in Texas and No. 19 center in the country, according to ESPN.
- No. 20 power forward in the country by Scout.com, No. 94 player overall.
- Favorites: Food: Asian or steak. Movie: Friday. Pro athlete: Kobe Bryant and Kareem Abdul Jabbar. Quote: Hard work beats talent when talent falls to hard work. Subject in school: History. Ice cream flavor: Orange sherbet.
- Best advice received: If you don't fall, how are you going to know what getting up is like. Why UM: Great opportunity, atmosphere, tradition and culture. Started playing basketball: Age 3. Plays the trombone.

High School

Four-star prospect by ESPN and Scout.com ... No. 20 power forward in the country by Scout.com, No. 94 player overall ... No. 10 recruit in Texas and No. 19 center in the country, says ESPN ... Helped Duncanville to 20-12 season, and berth in the regional quarterfinals of the Texas UIL Boys State Basketball Championships ... Led team with 17.1 points per game and 8.4 rebounds per game ... Coached by Kenny Boren.

at Florida

vs Drexel

vs Akron

vs Charlotte

at Charlotte

11-17-14

11-20-14

11-21-14

11-25-14

Born Omar Rivas Sherman on November 14, 1995 in Dallas, Texas ... Son of Maricela Herron and Alphonso Sherman ... Has seven siblings with three brothers: D'Anthony, Alphonso Jr., Ja'mall and four sisters: Monique, Antecia, Christina and Geneva ... Majoring in business marketing and entrepreneurship ... Played AAU with Deron Williams Elite ... Chose Miami over Wichita State, North Texas and Weber State ... Cousin to Mergerson basketball family: Laramie (Navy), Mariana (Texas), Veronica (UT Arlington) and Luke (Texas State/Mid-America Christian).

.000

Points ACC:

Sherman Season Highs

Season: 13, vs. Akron, 11/21/14

Rebounds

Season: 6, vs. Drexel, 11/20/14 ACC:

Assists

Season: 1 (3x) last at Charlotte, 11/25/14

ACC:

Steals Season: 1, vs. Howard, 11/14/14

Blocked Shots

Season: 1 (2x) last vs. Drexel, 11/20/14

Field Goals

Season: 5, vs. Akron, 11/21/14

Field Goal Attempts

Season: 7 (2x), last at Charlotte, 11/25/14

Free Throws

Season: 1 (2x), last vs. Akron, 11/21/14

Free Throw Attempts Season: 1 (2x) last vs. Akron, 11/21/14

3-Point Field Goals

Season: 2 (2x) last vs. Akron, 11/21/14

3-Point Field Goal Attempts Season: 5, vs. Drexel, 11/20/14

ACC: Foul Disqualifications

Season: ACC:

Minutes

Season: 24, vs. Akron, 11/21/14

| 9 | SHERM | AN (| ARE | ER S | ΓΑΤΙ | ISTIC | :S | | | 3-Pc | oint | | Fr | ee Thro | ws | | | Rebo | unds | | | | | | | | Sco | ring |
|---|------------|--|-----|-----------|------|-------|-----|-----|------|------|------|------|-----------|-------------|-------|-----|------|------------|------|------|----|----------|------|-----|-----|-----|------|------|
| 2 | Season | GP | GS | Min. | A۱ | /g. | FG | FGA | Pct. | FG | FGA | Pct. | FT | FT <i>F</i> | l Pci | | Off. | Def. | Tot. | Avg. | PF | F0 | Ast. | TO | Blk | Stl | Pts. | Avg. |
| 4 | 2014-15 | 6 | 0 | 117 | 19 |).5 | 16 | 32 | .500 | 6 | 15 | .400 | 2 | 2 | 1.0 | 00 | 6 | 21 | 27 | 4.5 | 9 | 0 | 3 | 0 | 2 | 1 | 40 | 6.7 |
| | SHERMAN | | | | | | T01 | | _ | 3-PT | - | | | E THROV | | | BOUN | | | | | | | | | | | _ |
| | Opponent 1 | <u>t </u> | Dat | <u>te</u> | GS | Min | FG | FGA | Pct | 3FG | FGA | Pct | <u>FT</u> | FTA | Pct | Off | Det | <u>Tot</u> | Avg | PF | F0 | <u> </u> | T0_ | Blk | St | 1 | Pts | Avg |
| 1 | HUMADU | | 11_ | 1/1_1/ | | 17 | Λ | Λ | በበበ | Λ | Λ | በበበ | Λ | Λ | በበበ | 1 | 1 | 5 | 5.0 | 3 | Λ | Λ | Λ | Λ | 1 | | Λ | 0.0 |

1.000

.000

1.000

.000

4.8



JOE THOMAS Graduate | Forward | 6-7 | 245

Miami, Fla. | Niagara | Miami Krop HS

- Strongest player on the current team and in program history for a Coach Larrañaga team. Benched 370 pounds on his first day, topping former record-holder Erik Swoope's 365 pounds.
- Coaches would like Thomas to model his game after Kenneth Faried with high energy, rebounding, screening and the dirty work.
- Scores primarily from dump offs and putbacks.
- Coachable player who works hard and is a hustle guy.
- Provides needed collegiate experience in the front court.
- Max bench: 375. 185 Bench: 23x.
- Played high school ball with teammate Angel Rodriguez at Miami Krop High School.
- Favorites: Food: Chicken alfredo. Movie: Antwone Fisher. Pro athlete: Charles Barkley and Scottie Pippen. Subject in school: Art. Ice cream flavor: Cookies and cream. Thing to do in Miami: Beach and fish. TV channel: Discovery.
- Why UM: Always wanted to be here, since I was a little kid. It's all about the U.

As a Redshirt Junior at Niagara (2013-14): Started 10 games ... Saw action in 33 games ... Set a career-high in blocks with a game-high four, had a then-season-high seven rebounds and played in a then-season-high 17 minutes vs. Siena (12/6) ...

Recorded first-career double-double with a season-high 13 points and career high 11 rebounds at Rider (1/2) ... Tied career highs in field goals (six) and field goal attempts (nine) vs. Quinnipiac (2/22) ... Led/tied team in blocks 13 times ... Led/tied team in rebounds three times ... Led/tied team

As a Redshirt Sophomore at Niagara (2012-13): Saw action in 28 games while starting eight ... Tied career high with eight rebounds in win vs. St. Francis (11/13) ... Scored season-high five points at Fairfield (1/13) ... Set new season high in points with seven vs. Rider (2/28) ... Led team

As a Redshirt Freshman at Niagara (2011-12): Played in every game ... Started last four games ... First career start at Saint Peter's (2/24) ... Career-high night in his first-ever game. Scored 13 points, three blocks, five field goals and three free throws versus Central Connecticut State (11/14) ... Tied career-high three blocks at Marist (2/26) ... Set new career-highs in points, assists, field goals and minutes in Niagara's win over Canisius (3/2) at the MAAC Tournament.

As a Freshman at Niagara (2010-11): Redshirt season.

High School: Averaged 12 points, 10 rebounds and four assists as a senior ... Led Krop High School to the Florida Class 6A semifinals in 2010 ... Coached by Marcos "Shakey" Rodriguez. Personal: Full name is Joseph Emory Thomas ... Born Sept. 6, 1991 in Miami, Fla. ... Son of Nicole Wells ... Has a brother, Tracelyn, and a sister, Kahaila ... Favorite athlete is Amar'e Stoudemire ... Earned degree in criminal justice from Niagara in May 2014 ... Pursuing a masters in community and social change at Miami ... Bench presses 370 pounds, topping former Canes record of 365 pounds, held by UM hooper turned Indianapolis Colt, Erik Swoope ... Student-Athlete Advisory Committee representative at UM.

| Opposition | г_ | n | M | Opposition | г_ | n | H | Opposition | г_ | n | М |
|---------------------------------------|---------------------------------|-----------------------|--------|--|----------------------------|---------------------------------|---|---------------------------------------|------------------|------------------------|---|
| at Seton Hall | 2 | 1 | 0 | at Oregon State | 4 | 4 | 1 | Central Conn. | 13 | 5 | 0 |
| Buffalo | 4 | 2 | 0 | St. Francis (Pa.) | 8 | 8 | 0 | at Missouri | 6 | 5 | 0 |
| vs USC Upstate | 4 | 1 | 0 | Bucknell | 6 | 5 | 0 | vs South Dakota St. | 2 | 2 | 0 |
| vs USC Upstate vs Western Carolina | 0 | 0 | 0 | New Mexico State | 0 | 1 | 0 | at Mercer | 3 | 3 | ĭ |
| at Kent State | 2 | 0 | 1 2 | vs St. Bonaventure | 2 | 4 2 3 5 | 0 | vs Sam Houston St. | 6 | 5231863085234350838654 | 0 |
| at Penn | 1 | 1 | 2 | at Iona College at Central Michigan | 0 | 2 | 0 | at Saint Francis | 2 | 8 | 1 |
| at Northwestern St. | 2 | 2 | ī | at Central Michigan | 4 | 3 | 0 | Fairfield | 2 2 2 | 6 | 0 |
| at Arkansas State | 0 | 0 | 0 | at Loyola Maryland | 4 | 5 | 0 | lona | | 3 | 1 |
| Siena | 4 | 7 | 1 | | 2 | 1 | 0 | Buffalo | 0 5 4 | 0 | 0 |
| Saint Peter's | 4 | 3 | 0 | Hartford Vermont | 0 | 0 | 0 | at Hartford | 5 | 8 | 1 |
| Davidson | 0 | 3 | 0 3 | at Notre Dame | 0 | 3 | 1 | Drexel | 4 | 5 | 0 |
| St. Bonaventure | 4 | 0 | 0 | Marist | 0 | 0 | 0 | at Quinnipiac | 0 | 2 | 0 |
| Brown | 4 | 7 | 0 | at Brown | 0 | 1 | 0 | UMBC | 4 | 3 | 1 |
| at Rider University | 13 | 11 | 0 | at Saint Peter's | 0 | 0 | 0 | St. Bonaventure | 4 | 4 | 1 |
| at Iona College | 4 | 3 | 1 | at Fairfield | 5 | 2 | 0 | at Loyola Maryland | 2 | 3 | Ó |
| Monmouth | 0 | 3 | 0 | Siena | 0 5 0 0 2 2 | 0 2 3 0 2 3 2 | 0 | at Loyola Maryland at Iona College | 2 0 2 0 | 5 | Ō |
| Rider | 6 4 0 2 7 | 3 7 2 1 2 | 0 | Manhattan | 0 | 0 | 0 | at Siena | 0 | 0 | 0 |
| at Fairfield | 4 | 2 | 0 | at Siena | 2 | 2 | 0 | Saint Peter's | 2 | 8 | 1 |
| at Quinnipiac | 0 | 1 | 0 | Loyola | 2 | 3 | 0 | Marist | 0 | 3 | 0 |
| at Canisius | 2 | 2 | 0 | at Rider | 4 | | 0 | at Canisius | 6 2 6 | 8 | 1 |
| | 7 | 3 | 0 | at Marist | ó | 0 | 0 | at Manhattan | 2 | 6 | 0 |
| at Siena | 0 | 1 | 0 | at Manhattan | 3 | 0 | 0 | Loyola | 6 | 5 | 0 |
| at Marist | 4 | 4 | 1 | Northwestern State | 2 | 1 | 0 | Mánhattan | 1 | 4 | 0 |
| lona | 6 | 2 | 1 | Rider | 7 | 6 | 0 | at Fairfield | 2 | 0 | 0 |
| Manhattan | 4 | 2 | 0 | Saint Peter's | 4 | 1 6 3 3 | 0 | at Rider | 1 2 0 | | 0 |
| Canisius | 0 | 2 | 0 | vs Siena | 6 | 3 | 0 | Siena | 0 | 1 | 0 |
| at Manhattan | 0 4 6 4 0 0 2 | 1 | 0 | vs Iona | 0 | 1 | 0 | Rider | 2 | 1 | 0 |
| Fairfield | 2 | 3 | 1 | Maryland | 0 | 4 | 2 | Canisius | 2 | 6 | 0 |
| Qunnipiac | 12 | 4 | 0 | , , , , | | | | at Vermont | 0 2 2 3 5 2 | 1 6 1 3 3 | 1 |
| at Monmouth | 12 2 9 0 5 | 1 | 0 | | | | | at Saint Peter's | 5 | 3 | 0 |
| at Saint Peter's | 9 | 4 | Ō | | | | | at Marist | 2 | 3 | Ō |
| vs Marist | 0 | 1 | Ō | | | | | vs Canisius | 15 | 6 | Ō |
| vs Quinnipiac | 5 | 3 | Ō | | | | | Loyola | 9 | 6 | 1 |
| | | | | | | | | , | | | |
| | | | | | | | | | | | |

2013-14 2012-13 2011-12

Thomas Season / Career Highs Points

Season: 4, vs. Howard, 11/14/14

Career: 15 vs. Canisius, 3/2/12 Rebounds

Season: 5, vs. Howard, 11/14/14 Career: 11 vs. Rider, 1/2/14

Assists

Season: 2, vs. Charlotte, 11/23/14 Career: 3 vs. Davidson, 12/11/13

Steals

Season: 1(2x) last vs. Charlotte, 11/23/14 Career: 2 (2x) last vs. Qunnipiac, 2/22/14

Blocked Shots

Season: 2, vs. Howard, 11/14/14 Career: 4 vs. Siena, 12/6/13

Field Goals

Season: 2, vs. Howard, 11/14/14 Career: 6 (3x), last time vs. Quinnipiac, 2/2/14

Field Goal Attempts

Season: 3, vs. Drexel, 11/20/14 Career: 9 (2x), last time vs. Quinnipiac, 2/2/14

Free Throws Season:

Career: 3 (2x) last time vs. Canisius, 3/2/12

Free Throw Attempts Season: 2, vs. Drexel, 11/20/14 Career: 6 vs. Canisius, 3/2/12

3-Point Field Goals Season: Career:

3-Point Field Goal Attempts

Season: Career:

Foul Disqualifications Season: Career: 8 total

Minutes

Season: 27, vs. Howard, 11/14/14 Career: 33 vs. Canisius, 3/2/12

| THOMA | AS C | ARI | EER S | TATIS | STIC | S | | 3-Po | int | | Fre | e Throv | vs | | Rebo | ounds | | | | | | | | Scoring |
|---------|------|-----|-------|-------|------|-----|------|------|-----|------|-----|---------|------|------|------|-------|------|-----|----|------|----|-----|-----|-----------|
| Niagara | GP | GS | Min. | Avg. | FG | FGA | Pct. | FG | FGA | Pct. | FT | FTA | Pct. | Off. | Def. | Tot. | Avg. | PF | FO | Ast. | TO | Blk | Stl | Pts. Avg. |
| 2011-12 | 33 | 4 | 507 | 15.4 | 51 | 95 | .537 | 0 | 0 | .000 | 12 | 31 | .387 | 56 | 65 | 121 | 3.7 | 86 | 4 | 10 | 28 | 26 | 15 | 114 3.5 |
| 2012-13 | 28 | 8 | 263 | 9.4 | 31 | 52 | .596 | 0 | 0 | .000 | 5 | 19 | .263 | 28 | 39 | 67 | 2.4 | 52 | 1 | 4 | 12 | 15 | 7 | 67 2.4 |
| 2013-14 | 33 | 10 | 452 | 13.7 | 51 | 93 | .548 | 0 | 0 | .000 | 9 | 35 | .257 | 37 | 50 | 87 | 2.6 | 80 | 3 | 14 | 23 | 27 | 7 | 111 3.4 |
| TOTAL | 94 | 22 | 1222 | 13.0 | 133 | 240 | .554 | 0 | 0 | .000 | 26 | 85 | .306 | 121 | 154 | 275 | 2.9 | 218 | 8 | 28 | 63 | 68 | 29 | 292 3.1 |
| Miami | GP | GS | Min. | Avg. | FG | FGA | Pct. | FG | FGA | Pct. | FT | FTA | Pct. | Off. | Def. | Tot. | Avg. | PF | FO | Ast. | TO | Blk | Stl | Pts. Avg. |
| 2014-15 | 6 | 6 | 94 | 15.7 | 4 | 7 | .571 | 0 | 0 | .000 | 0 | 3 | .000 | 5 | 8 | 13 | 2.2 | 7 | 0 | 2 | 3 | 2 | 2 | 8 1.3 |

| THOMAS 2014-1 | 15 | | | TOTA | \L | | 3-PT | 5 | | FRI | EE THR | 0WS | REI | BOUND | S | | | | | | | | | |
|---------------|----------|----|-----|------|-----|-------|------|-----|------|-----|--------|------|-----|-------|-----|-----|----|----|---|----|-----|-----|-----|-----|
| Opponent | Date | GS | Min | FG | FGA | Pct | 3FG | FGA | Pct | FT | FTA | Pct | Off | Def | Tot | Avg | PF | F0 | Α | TO | Blk | Stl | Pts | Avg |
| HÖWARD | 11-14-14 | * | 27 | 2 | 2 | 1.000 | 0 | 0 | .000 | 0 | 1 | .000 | 3 | 2 | 5 | 5.0 | 1 | 0 | 0 | 2 | 2 | 1 | 4 | 4.0 |
| at Florida | 11-17-14 | * | 10 | 0 | 0 | .000 | 0 | 0 | .000 | 0 | 0 | .000 | 0 | 0 | 0 | 2.5 | 0 | 0 | 0 | 0 | 0 | 0 | 0 | 2.0 |
| vs Drexel | 11-20-14 | * | 21 | 1 | 3 | .333 | 0 | 0 | .000 | 0 | 0 | .000 | 0 | 3 | 3 | 2.7 | 2 | 0 | 0 | 0 | 0 | 0 | 2 | 2.0 |
| vs Akron | 11-21-14 | * | 12 | 1 | 1 | 1.000 | 0 | 0 | .000 | 0 | 2 | .000 | 0 | 2 | 2 | 2.5 | 3 | 0 | 0 | 0 | 0 | 0 | 2 | 2.0 |
| vs Charlotte | 11-23-14 | * | 11 | 0 | 1 | .000 | 0 | 0 | .000 | 0 | 0 | .000 | 2 | 1 | 3 | 2.6 | 0 | 0 | 2 | 0 | 0 | 1 | 0 | 1.6 |
| at Charlotte | 11-25-14 | * | 13 | 0 | 0 | .000 | 0 | 0 | .000 | 0 | 0 | .000 | 0 | 0 | 0 | 2.2 | 1 | 0 | 0 | 1 | 0 | 0 | 0 | 1.3 |

Fernandez Career Highs

Season: 2, vs. Howard, 11/14/14

Points





MIKE FERNANDEZ

Sophomore | Guard | 6-1 | 190

11

Coral Gables, Fla. | Belen Jesuit

- Local Coral Gables product. Walk on.
- Hard working. Plays hard on defense in practice, making others better.
- Dedicated to improving his game.
- Tremendous increase in strength since arriving in 2013.
- Max bench: 300, up 95 pounds since his arrival.
- Cuban descent. First language is Spanish.
- Despite an offer from Cornell, stayed in Miami to be close to cousin who has leukemia.
- Favorites: Food: Cuban. Cuban dish: Vaca frita (crispy beef), arroz con frijoles (rice and beans) y tres leches (three milks dessert). Movies: Godfather and Will Ferrell movies. Book: Mediations by Marcu Aurelius. Athlete: Rudy Garcia-Tolson (Paralympic runner). Quote: "Ubuntu" Nguni Bantu African for I am because we are. Ice cream flavor: Fish Food.
- Ideal profession: Business magnate and investor. Best piece of advice: Never take no for an answer. Started playing basketball: Fifth grade. Why UM: Why not?

As a Freshman (2013-14)

Walk on ... Played in three games, including one ACC game against Boston College (2/22) ... Season highs: 2 minutes vs. Loyola 12/30.

High School

All-Dade county team honorable mention two years ... Dade vs. Palm Beach County all-star game ... Averaged 8.0 ppg senior year ... Hit 40 percent of field goals senior year ... Three-year varsity letterman ... Two-year starter at guard ... Coached by Jose Roca ... Honor roll ... Played water polo, winning second place at state ... Also on track team.

Personal

Born Michael Brandon Fernandez April 5, 1995 ... Son of Ilena and Joaquin Novoa and Mike and Constance Fernandez ... Brother to George, Alexander, Cristofer and Michelle Fernandez, and Joaquin Novoa ... Majoring in finance ... First language is Spanish ... Played AAU for Gold Coast: Team Miami ... Recruited by Cornell University.



CHRIS STOWELL Freshman | Forward | 6-7 | 190

35

Exeter, N.H. | Tilton School (N.H.) | Exeter HS

- Last name is pronounced Stoll.
- Walk on from New Hampshire who played postgraduate year at Tilton School.
- Foote Fellow at UM a program that is offered to a select number of incoming freshmen who have a record of curricular and co-curricular distinction in high school and exhibit an interest in and capacity for independent and self-motivated learning.
- Good athleticism and is improving his strength.
- Max bench: 260, up 70 pounds since his arrival. 185 Bench: 11x.
- Looking to expand his offensive game to shoot 3-pointers.
- Brother, Bill, played basketball at Plymouth State University.
- $\bullet \ Speaks \ English, Spanish, some \ Italian, \ a \ little \ Russian, and \ is \ learning \ Chinese \ and \ Hebrew. \\$
- Favorites: Food: Pasta with Italian meatballs. Movie: Transformers and Hoosiers. Book: Mind Gym by Gary Mack. Pro athlete: Derek Jeter. Quote: Winners never quit and quitters never win. Actor: Mark Harmon. Subject in school: Math. Ice cream flavor: Peanut butter. Cuban dish: Dulce de Ieche (caramel dessert).
- Biggest fear: Clowns. Ideal profession: Entrepreneur. Why UM: Best combination of academics and athletics. Started playing basketball: Age 4.

Tilton School

During post graduate year in 2013-14, won postseason coaches award ... Coached by Marcus O'Neil ... Honor roll.

Eexter High School

Helped Blue Hawks to state playoffs in both the 2011-12 and 2012-13 seasons ... Reached quarter-finals senior year ... In 2012-13 assisted team to championship game of the 50th Annual Queen City Invitational by scoring 10 points and going 6-for-6 from line in semi-final game ... Coached by Jeff Holmes at Exeter ... Twice earned scholar-athlete award ... Honor roll.

Persona

Born Christopher Michael Stowell on Dec. 29, 1994 in Exeter, N.H. ... Last name is pronounced Stoll ... Son of Bill and Maria ... Brother to Bill, Jr., who played basketball at Plymouth State University ... One of 560 students (out of 10,000 undergrads) to be named a Foote Fellow at UM - a program that is offered to select incoming freshmen who have a record of curricular and co-curricular distinction in high school and exhibit an interest in and capacity for independent and self-motivated learning ... Student-Athlete Advisory Committee representative at UM.



1 **DEANDRE BURNETT** RFr. | G | 6-2 | 195 Miami, Fla. | Carol City HS



33 IVAN CRUZ UCEDA Jr. | F | 6-10 | 237 Madrid, Spain | Harcum College (Pa.)




11 MIKE FERNANDEZ So. | G | 6-1 | 190 Coral Gables, Fla. | Belen Jesuit



23 TONYE JEKIRI Jr. | C | 7-0 | 244 Hialeah, Fla. | Champagnat Catholic



20 MANU LECOMTE So. | G | 5-11 | 170 Brussels, Belgium | Athene des Pagodes




10 SHELDON McCLELLAN RJr. | G | 6-5 | 205 Houston, Texas | Texas | Bellaire



21 KAMARI MURPHY

Jr. | F | 6-9 | 216

Brooklyn, N.Y. | Oklahoma St | IMG | Lincoln HS



JA'QUAN NEWTON
Fr. | G | 6-2 | 185
Philadelphia, Pa. | Neumann-Goretti



JAMES PALMER
Fr. | G | 6-5 | 200
Washington, D.C. | St. John's College HS



DAVON REED
So. | G | 6-6 | 208
Ewing, N.J. | Princeton Day



13
ANGEL RODRIGUEZ
RJr. | G | 5-11 | 180
San Juan, P.R. | Kansas State | Miami Krop



22
OMAR SHERMAN
Fr. | F | 6-8 | 260
Duncanville, Texas | Duncanville HS



35 CHRIS STOWELL Fr. | F | 6-7 | 190 Exeter, N.H. | Tilton School | Exeter HS



2 JOE THOMAS Gr. | F | 6-7 | 245 Miami, Fla. | Niagara | Miami Krop HS



JIM LARRAÑAGA Head Coach



ERIC KONKOL Assistant Coach



MICHAEL HUGER
Assistant Coach



CHRIS CAPUTO
Assistant Coach



ADAM FISHER Director of Operations

2014-15 Miami Men's Basketball Miami Combined Team Statistics (as of Nov 25, 2014) All games

| RECORD: | OVERALL | HOME | AWAY | NEUTRAL |
|----------------|---------|------|------|---------|
| ALL GAMES | 6-0 | 1-0 | 2-0 | 3-0 |
| CONFERENCE | 0-0 | 0-0 | 0-0 | 0-0 |
| NON-CONFERENCE | 6-0 | 1-0 | 2-0 | 3-0 |

| | | | | | Total | | 3-Poi | nt | F-Thre | OW | | Rebou | nds | | | | | | | | | |
|----|-------------------|-------|------|------|---------|-------|---------|------|--------|-------|-----|-------|-----|------|----|----|----|----|-----|-----|-----|------|
| ## | Player | gp-gs | min | avg | fg-fga | fg% | 3fg-fga | 3fg% | ft-fta | ft% | off | def | tot | avg | pf | dq | a | to | blk | stl | pts | avg |
| 10 | Sheldon McClellan | 6-6 | 193 | 32.2 | 41-72 | .569 | 7-19 | .368 | 11-15 | .733 | 7 | 34 | 41 | 6.8 | 8 | 0 | 19 | 13 | 0 | 8 | 100 | 16.7 |
| 13 | Angel Rodriguez | 6-6 | 189 | 31.5 | 31-71 | .437 | 17-35 | .486 | 18-25 | .720 | 4 | 16 | 20 | 3.3 | 11 | 0 | 32 | 14 | 6 | 17 | 97 | 16.2 |
| 20 | Manu Lecomte | 6-6 | 181 | 30.2 | 30-53 | .566 | 16-32 | .500 | 1-1 | 1.000 | 4 | 4 | 8 | 1.3 | 11 | 0 | 13 | 7 | 0 | 4 | 77 | 12.8 |
| 12 | James Palmer | 6-0 | 124 | 20.7 | 17-33 | .515 | 10-19 | .526 | 1-2 | .500 | 2 | 7 | 9 | 1.5 | 6 | 0 | 3 | 11 | 3 | 2 | 45 | 7.5 |
| 23 | Tonye Jekiri | 6-6 | 185 | 30.8 | 17-37 | .459 | 0-0 | .000 | 11-13 | .846 | 25 | 43 | 68 | 11.3 | 23 | 2 | 8 | 8 | 13 | 2 | 45 | 7.5 |
| 22 | Omar Sherman | 6-0 | 117 | 19.5 | 16-32 | .500 | 6-15 | .400 | 2-2 | 1.000 | 6 | 21 | 27 | 4.5 | 9 | 0 | 3 | 0 | 2 | 1 | 40 | 6.7 |
| 01 | Deandre Burnett | 2-0 | 26 | 13.0 | 3-13 | .231 | 1-4 | .250 | 4-4 | 1.000 | 1 | 3 | 4 | 2.0 | 2 | 0 | 1 | 2 | 0 | 1 | 11 | 5.5 |
| 00 | Ja'Quan Newton | 6-0 | 87 | 14.5 | 7-17 | .412 | 0-0 | .000 | 13-19 | .684 | 1 | 4 | 5 | 8.0 | 5 | 0 | 10 | 7 | 0 | 3 | 27 | 4.5 |
| 11 | Mike Fernandez | 1-0 | 2 | 2.0 | 1-1 | 1.000 | 0-0 | .000 | 0-0 | .000 | 0 | 0 | 0 | 0.0 | 0 | 0 | 0 | 0 | 0 | 0 | 2 | 2.0 |
| 02 | Joe Thomas | 6-6 | 94 | 15.7 | 4-7 | .571 | 0-0 | .000 | 0-3 | .000 | 5 | 8 | 13 | 2.2 | 7 | 0 | 2 | 3 | 2 | 2 | 8 | 1.3 |
| 35 | Chris Stowell | 1-0 | 2 | 2.0 | 0-0 | .000 | 0-0 | .000 | 0-0 | .000 | 0 | 0 | 0 | 0.0 | 1 | 0 | 1 | 0 | 0 | 0 | 0 | 0.0 |
| | Team | | | | | | | | | | 7 | 12 | 19 | | | | | 1 | | | | |
| | Total | 6 | 1200 | | 167-336 | .497 | 57-124 | .460 | 61-84 | .726 | 62 | 152 | 214 | 35.7 | 83 | 2 | 92 | 66 | 26 | 40 | 452 | 75.3 |
| | Opponents | 6 | 1200 | | 133-338 | .393 | 35-110 | .318 | 44-76 | .579 | 70 | 120 | 190 | 31.7 | 89 | 2 | 65 | 77 | 23 | 34 | 345 | 57.5 |

| UM | OPP |
|---------|---|
| 452 | 345 |
| 75.3 | 57.5 |
| +17.8 | - |
| 167-336 | 133-338 |
| .497 | .393 |
| 57-124 | 35-110 |
| .460 | .318 |
| 9.5 | 5.8 |
| 61-84 | 44-76 |
| .726 | .579 |
| 10.2 | 7.3 |
| 214 | 190 |
| 35.7 | 31.7 |
| +4.0 | - |
| 92 | 65 |
| 15.3 | 10.8 |
| 66 | 77 |
| 11.0 | 12.8 |
| +1.8 | - |
| 1.4 | 0.8 |
| 40 | 34 |
| 6.7 | 5.7 |
| 26 | 23 |
| 4.3 | 3.8 |
| 4544 | 21837 |
| 1-4544 | 2-9160 |
| - | 3-1173 |
| | 452 75.3 +17.8 167-336 .497 57-124 .460 9.5 61-84 .726 10.2 214 35.7 +4.0 92 15.3 66 11.0 +1.8 1.4 40 6.7 26 4.3 |

| Score by Periods | 1st | 2nd | Totals |
|------------------|-----|-----|--------|
| Miami | 205 | 247 | 452 |
| Opponents | 172 | 173 | 345 |

| | Date | Opponent | | Score | Att. |
|---|----------|--------------|---|-------|-------|
| | 11-14-14 | HOWARD | W | 84-49 | 4544 |
| | 11/17/14 | at Florida | W | 69-67 | 11156 |
| & | 11/20/14 | vs Drexel | W | 66-46 | 1131 |
| & | 11/21/14 | vs Akron | W | 79-51 | 855 |
| & | 11/23/14 | vs Charlotte | W | 77-58 | 1532 |
| | 11/25/14 | at Charlotte | W | 77-74 | 7163 |

[&]amp; = Gildan Charleston Classic, S.C. * = Conference game