

2016 MIAMI BASEBALL GAME NOTES

Miami Athletic Communications • 5821 San Amaro Drive • Coral Gables, FL 33146

HurricaneSports.com • Twitter & Instagram: @CanesBaseball • Facebook: Facebook.com/TheUBaseball

Home to Four National Championships (1982, 1985, 1999, 2001) and 43 Consecutive NCAA Postseason Appearances

GAME INFORMATION

Date: Wednesday, Feb. 24, 2016

Game Time: 6 p.m.

Site: Coral Gables, Fla. / Alex Rodriguez Park (4,999)

TV: ESPN3 / WatchESPN

• Talent: Kyle Sielaff (pxp), Wicho Hernandez (color)

Flagship Radio: 560 WQAM | WQAM.com

• Talent: Joe Zagacki (pxp)

Student Radio: WVUM 90.5 FM | WVUM.org (all games)

Live Stats: HurricaneSports.com

Twitter Updates: @CanesBaseball / @MiamiHurricanes

Postgame Recap: HurricaneSports.com

Series History: Miami leads, 22-2 Coral Gables: Miami leads, 22-2

First Meeting: February 20, 1985 - Miami lost, 1-4 Last Meeting: February 26, 2013 - Miami won, 5-4

Streak: Miami, 22 wins

#6 MIAMI

3-0, 0-0 ACC

2015: 50-17, 22-8 ACC (first place, Coastal)
Last Game: February 21, 2016 (Coral Gables, Fla.)

8-1 win, Rutgers

Head Coach: Jim Morris (Elon, 1973)
DI Career: 1,488-649-4 (35th season)
at UM: 984-405-3 (23rd season)

vs STU: 11-0

Starter: SO RHP Jesse Lepore (0-0, 0.00 ERA)

ST. THOMAS

7-6, 0-0 The Sun

2015: 48-18, NAIA World Series runner-up

Last Game: Feb. 23, 2016 (Miami, Fla.)

vs. FIU

Head Coach: Jorge Perez (Rollins, 1993)
Career at STU: 247-178 (sixth season)

Twitter: @STU_Athletics

Starter: FR RHP Alex Sarmiento (1-0, 7.11 ERA)



GAME 4

CORAL GABLES, FLA. (Alex Rodriguez Park at Mark Light Field)



#6 MIAMI HURRICANES (3-0, 0-0 ACC)

Head Coach: Jim Morris (Elon, 1973)

Career Division I Record: 1,488-649-4 (35th season) | Record at Miami: 984-405-3 (23rd season)



ST. THOMAS BOBCATS (7-6, 0-0 The Sun)


Head Coach: Jorge Perez (Rollins, 1993)

Career Record at St. Thomas: 247-178 (sixth season)


MIDWEEK STORY LINES & NEWS

- The Miami Huricanes play their first midweek game of 2016 on Wednesday, Feb. 24 against nearby NAIA foe St. Thomas.
- Miami is ranked in the top 10 of every major college baseball poll. The Hurricanes check in at No. 4 in Collegiate
 Baseball Newspaper, No. 5 in NCBWA and No. 6 in the USA Today Coaches Poll, Baseball America & D1Baseball.
- The Hurricanes made their 24th trip to the College World Series in 2015, finishing with a 50-17 record and a 22-8 mark
 in ACC play. Miami was the No. 5 national seed for the postseason, and won its second straight ACC Coastal Division title.
- The Hurricanes' rotation combined for a 0.50 ERA on Opening Weekend, allowing one earned run in 18 combined innings.
- Miami returns several hitters from an offense that ranked No. 1 nationwide in scoring in 2015, including Preseason All-America Zack Collins, two-time All-ACC outfielder Willie Abreu and CWS All-Tournament selection Jacob Heyward.
- Head coach Jim Morris enters 2016 with the sixth-most wins in Division I history (1,485) and the fourth-most among
 active skippers. With 23 more wins in 2016, Morris will move into fifth place in all-time Division I wins (Larry Hays, 1.508).
- Miami leads the all-time series against the Bobcats by a 22-2 margin; UM last played the Bobcats in 2013 and won 5-4.
- · Miami has won nine straight Opening Day games dating back to 2008. Jim Morris is 20-3 on Opening Day at Miami.
- In a preseason poll of ACC head coaches, the Hurricanes were picked to win the ACC Coastal Division in 2016.

PROJECTED STARTERS



Miami: RHP **Jesse Lepore** 0-0, 1.93 ERA (2015)



STU: RHP **Alex Sarmiento** 1-0, 7.11 ERA

	POTENTIAL STARTING LINEUP												
Pos.	#	Player	AVG	AB	R	Н	2B	3B	HR	RBI	SB-SBA		
С	0	Zack Collins	.286	7	2	2	0	0	0	0	0-0		
1B	17	Christopher Barr	.364	11	1	4	0	1	0	3	1-1		
2B	2	Randy Batista	.000	5	0	0	0	0	0	0	0-1		
SS	4	Johnny Ruiz	.667	9	1	6	1	0	0	5	1-1		
3B	10	Romy Gonzalez	.273	11	2	3	2	0	0	0	0-0		
LF	24	Jacob Heyward	.125	8	3	1	0	0	0	1	0-0		
CF	9	Carl Chester	.273	11	2	3	0	0	0	1	0-0		
RF	13	Willie Abreu	.333	9	2	3	1	0	1	3	0-0		
DH	16	Edgar Michelangeli	i .182	11	1	2	0	0	0	0	0-0		



2016 SCHEDULE (3-0, 0-0 ACC) DATE OPPONENT TIME / RESULT DAY eb. 13 Saturday FanFest & Alumni Game** W. 17-4 Feb. 19 Friday **RUTGERS** W, 4-1 W. 2-0 Feb. 20 Saturday RUTGERS Feb. 21 Sunday RUTGERS W, 8-1 ST. THOMAS (FL) Feb. 24 Wednesday 6:00 p.m. Feb. 26 **FLORIDA** Friday 7:00 p.m. **FLORIDA** Feb. 27 Saturday 7:00 p.m. Feb. 28 Sunday FINRIDA 1:00 p.m. March 1 Tuesday at Miami Marlins (exhibition) 1:05 p.m. 6:00 p.m. March 2 Wednesday **FGCU** March 4 Friday MANHATTAN 7:00 p.m. March 5 Saturday MANHATTAN 7:00 p.m. MANHATTAN 1:00 p.m. March 6 Sunday 6:00 p.m. March 8 Tuesday MAINE March 9 Wednesday STETSON 6:00 p.m. March 11 Friday at Virginia Tech* 5:30 p.m. March 12 1:00 p.m. Saturday at Virginia Tech* March 13 Sunday at Virginia Tech* 1:00 p.m. March 16 at UCF 6:30 p.m. Wednesday March 18 LOUISVILLE* 7:00 p.m. Friday LOUISVILLE* 8:00 p.m. March 19 Saturday March 20 LOUISVILLE* 2:30 p.m. Sunday March 23 Wednesday BETHUNE-COOKMAN 6:00 p.m. March 25 7:00 p.m. CLEMSON* Friday March 26 Saturday **CLEMSON*** 7:00 p.m. March 27 Sunday **CLEMSON*** 1:00 p.m. March 30 Wednesday at FAU 6:30 p.m. April 1 **NORTH CAROLINA*** 7:00 p.m. Friday April 2 **NORTH CAROLINA*** 7:00 p.m. Saturday April 3 Sunday **NORTH CAROLINA*** 1:00 p.m. April 5 Tuesday at FGCU 6:30 p.m. April 8 at Notre Dame* 6:05 p.m. Friday April 9 Saturday at Notre Dame* 4:05 p.m. April 10 at Notre Dame^{*} 1:05 p.m. Sunday April 13 Wednesday UCF 6:00 p.m. April 15 Friday at Duke* 6:00 p.m. April 16 at Duke* 1:00 p.m. Saturday April 17 at Duke* 1:00 p.m. Sunday April 20 6:00 p.m. Wednesday FAU April 22 VIRGINIA* 7:00 p.m. Friday April 23 Saturday **VIRGINIA*** 7:00 p.m. April 24 Sunday **VIRGINIA*** 1:00 p.m. April 29 Friday FLORIDA A&M 7:00 p.m. April 30 Saturday FLORIDA A&M 7:00 p.m. FLORIDA A&M May 1 Sunday 1:00 p.m. May 4 Wednesday FAU 7:00 p.m. May 7 7:00 p.m. Saturday at Georgia Tech* May 8 Sunday at Georgia Tech* 4:00 p.m. May 9 Monday at Georgia Tech* 7:00 p.m. May 10 Tuesday BETHUNE-COOKMAN 7:00 p.m. May 13 PITTSBURGH* 7:00 p.m. Friday May 14 PITTSRIIRGH* 7:00 p.m. Saturday May 15 PITTSBURGH* 1:00 p.m. Sunday May 17 Tuesday **FGCU** 7:00 p.m. at Florida State* May 19 Thursday 6:00 p.m. May 20 Friday at Florida State* 6:00 p.m. May 21 Saturday at Florida State* 1:00 p.m. May 24-29 Tues.-Sun. 2016 ACC Championship (Durham, N.C)

Home games in CAPS, played at Mark Light Field in Coral Gables, Fla. * indicates Atlantic Coast Conference game



Location	Coral Gables, Fla.
Enrollment	15,629
Founded	1925
Nickname	Hurricanes
Colors	Orange (PMS 1665), Green (PMS 3435) and White
President	Dr. Julio Frenk
Athletics Director	Blake James
Conference	Atlantic Coast Conference
Stadium / Capacity	Alex Rodriguez Park at Mark Light Field / 4,999
Ticket Office Phone	305-284-2263

BASEBALL COACHING / SUPPORT STAFF

Head Coach	Jim Morris
Record at Miami / Seasons	984-405-3 (.719) / 22
Career Division I Record / Seasons	1,488-649-4 (.695) / 34
Career Coaching Record / Seasons	1,619-688-4 (.700) / 38

Associate Head Coach / Recruiting Coor. / Hitting Gino DiMare (Miami, 1998)
Assistant Coach / Pitching J.D. Arteaga (Miami, 2002)
Assistant Coach / Catchers Norberto Lopez (Nova Southeastern, 1999)

Strength & Conditioning Coach
Athletic Trainer

Brian Gabriel (Incarnate Word, 1996)
H.R. Powell (Montclair State, 2013)

Director of Baseball Operations / Camps Robert "G.M." McDaniel (FIU, 2003)

PROGRAM HISTORY

1940
2,455-990-18 (.708)
24 / 2015
48-40 (.545)
44 / 2015
122-44 (.735)
11 / 2015
16-10 (.615)
Florida / 2015
College World Series (Omaha, Neb.)
Lost, 2-10

POSTSEASON HISTORY

National Championships: 4 (1982, 1985, 1999, 2001)

College World Series Appearances: 24 (1974, 1978, 1979, 1980, 1981, 1982, 1984, 1985, 1986, 1988, 1989, 1992, 1994, 1995, 1996, 1997, 1998, 1999, 2001, 2003, 2004, 2006, 2008, 2015)

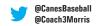
Super Regional Appearances: 11 (1999, 2000, 2001, 2002, 2003, 2004, 2005, 2006, 2008, 2010, 2015)

Super Regional Titles: 7 (1999, 2001, 2003, 2004, 2006, 2008, 2015)

NCAA Regional Appearances: 44 (1971, 1973, 1974, 1975, 1976, 1977, 1978, 1979, 1980, 1981, 1982, 1983, 1984, 1985, 1986, 1987, 1988, 1989, 1990, 1991, 1992, 1993, 1994, 1995, 1996, 1997, 1998, 1999, 2000, 2001, 2002, 2003, 2004, 2005, 2006, 2007, 2008, 2009, 2010, 2011, 2012, 2013, 2014, 2015)

NCAA Regional Titles: 28 (1974, 1978, 1979, 1980, 1981, 1982, 1984, 1985, 1986, 1988, 1989, 1992, 1994, 1995, 1996, 1997, 1998, 1999, 2001, 2002, 2003, 2004, 2005, 2006, 2008, 2010, 2015)







^{*} indicates Atlantic Coast Conference game



2016 UNIVERSITY OF MIAMI BASEBALL ROSTER

No. Name Pos. B/T HT. WT. Year Hometown / High School / Previous School 0 **Zack Collins** L/R 6-3 Pembroke Pines, Fla. / American Heritage C 220 Jr. 2 Randy Batista INF S/R 6-0 185 Jr. Kissimmee, Fla. / Gateway / Indian River St. 4 INF L/R 5-11 195 Coral Gables, Fla. / Westminster Christian Johnny Ruiz Jr. 7 **Justin Smith** 0F R/R 6-2 205 Soph. St. John's, Fla. / Bartram Trail 9 0F 200 Carl Chester R/R 6-0 Soph. Longwood, Fla. / Lake Brantley 10 Romy Gonzalez INF R/R 6-2 200 Fr. Miami, Fla. / American Senior 13 Willie Abreu 0F 6-4 225 Hialeah, Fla. / Mater Academy L/L Jr. 14 Danny Garcia Miami, Fla. / Westwood Christian LHP L/L 6-1 195 Jr. R/R 16 Edgar Michelangeli INF 6-1 210 R-Jr. Miami, Fla. / Florida Christian 17 Christopher Barr 1B L/L 6-1 200 R-Jr. Royal Palm Beach, Fla. / Royal Palm Beach 18 Michael Mediavilla LHP L/L 6-5 225 Soph. Hialeah, Fla. / Mater Academy 19 **RHP** Miami, Fla. / Christopher Columbus Bryan Garcia R/R 6-1 205 Jr. 21 RHP R/R 170 Miami, Fla. / Westminster Christian Isaiah Musa 6-0 Fr. 24 **Jacob Heyward** 0F R/R 6-3 210 Jr. McDonough, Ga. / Eagle's Landing Christian 27 **Daniel Epstein** R-Fr. Weston, Fla. / University School LHP L/L 6-0 160 31 Barry Buchowski Moorestown, N.J. / St. Augustine / Indian River St. 0F R/R 6-3 215 Jr. **Devin Meyer** 35 L/R 6-3 190 Coral Springs, Fla. / Coral Springs Christian RHP R-Fr. 36 Miami, Fla. / Christopher Columbus Rvan Alvarez 0F L/R 6-1 185 Fr. 37 Keven Pimentel 6-3 Huntington Station, N.Y. / Montverde Academy RHP R/R 225 R-Fr. 39 **RHP** Cooper Hammond R/R 6-3 205 Jr. Venice, Fla. / Venice Senior 40 C S/R 190 Joe Gomez 6-0 Jr. Wellington, Fla. / King / Indian River St.

177

205

205

220

180

190

180

180

210

Fr.

Sr.

Soph.

R-Jr.

Sr.

Sr.

Fr.

Fr.

Soph.

Milton, Mass. / Milton Academy

Miami, Fla. / Christopher Columbus

Miramar, Fla. / American Heritage

Miami, Fla. / Coral Gables Senior

Beverly Hills, Fla. / Trinity Catholic

Palm City, Fla. / South Fork

Miami, Fla / TERRA

Lighthouse Point, Fla. / Cardinal Gibbons

Panama City, Panama / Academia Interamericana

Head Coach: Jim Morris, Elon (1973), 23rd season

Alex MacDonagh

Thomas Woodrey

Peter Crocitto

Ryan Guerra

Enrique Sosa

Brandon Lopez

Frankie Bartow

Jesse Lepore

Andrew Cabezas

Assistant Coaches: Gino DiMare, Miami (1998), 17th season

J.D. Arteaga, Miami (2002), 14th season

Norberto Lopez, Nova Southeastern (1999), first season

C

LHP

C/1B

RHP

RHP

RHP

RHP

RHP

SS

R/R

L/L

R/R

R/R

R/R

R/R

R/R

R/R

R/R

6-0

6-3

6-0

6-1

5-10

6-1

6-3

6-0

6-4

Strength & Conditioning Coach: Brian Gabriel, Incarnate Word (1996), third season Director of Baseball Operations & Camps: Robert McDaniel, FIU (2003), 14th season

Athletic Trainer: H.R. Powell, Montclair State (2013), first season Communications: Camron Ghorbi, Miami (2011), fifth season

PRONUNCIATION GUIDE

Willie Abreu uh-BRAY-oo Barry Buchowski buh-KOW-skee Frankie Bartow bar-TOE kuh-BAY-suss Andrew Cabezas Peter Crocitto cruh-SHEE-toe Jesse Lepore leh-POR-ee Michael Mediavilla med-EE-uh-VEE-uh Edgar Michelangeli my-cuh-LANJ-uh-lee MOOSE-uh Isaiah Musa Keven Pimentel PIM-in-tell J.D. Arteaga are-tee-AH-gah



41

43

44

45

47

51

52

53

55







JIM MORRIS

HEAD COACH

THE HURRICANES SKIPPER

1999 & 2001 National Coach of the Year (*Collegiate Baseball*)
1999 & 2001 National Coach of the year (*ABCA*)
1994 Coach of the Year (*Baseball America*)
2008 ACC Coach of the Year

It doesn't matter if his roster is full of rookies or veterans, University of Miami head coach Jim Morris continues to produce some of college baseball's most consistent and dominant teams in his 23rd season in Coral Gables. With a talented staff around him, Morris' Hurricanes are continually the class of collegiate baseball, having won national titles in 1999 and 2001 and the ACC Baseball Regular Season Championship in both 2008 and 2014.

In his 22-season tenure at Miami, no program has qualified for the College World Series as much as Morris and his Hurricanes. Miami, which has qualified for the NCAA Tournament a college baseball-record 43 consecutive years, has made it to Omaha in 12 of Morris' 22 seasons in Coral Gables - including most recently in 2015, when Miami was awarded the No. 5 national seed heading into the NCAA postseason.

Morris set an NCAA record for guiding a program to the CWS in each of his first six years at UM. In addition, Morris has won 16 of 22 NCAA Regional appearances at UM, including a record 13-straight to start his tenure in Coral Gables. His teams have qualified for NCAA Regionals for the last 31 years - 22 at Miami and nine at Georgia Tech.

A three-time national coach of the year and 2008 Atlantic Coast Conference Coach of the Year, Morris has directed the Hurricanes to a 984-405-3 (.706) mark since arriving in 1994. Including his 12 seasons at Georgia Tech (1982-93), Morris has forged a 1,488-649-4 (.694) Division I record in 33 years as a head coach. Overall, Morris has been the head coach at the collegiate level for 37 seasons, spending the first four at DeKalb (Ga.) C.C. from 1976-79, and has recorded a 1,619-690-4 (.698) mark.


In addition to carrying on Miami's great baseball reputation in the last 22 years, Morris personally led the charge in the construction of Alex Rodriguez Park, and logged hundreds of hours raising funds for the stadium's renovation prior to its reopening in 2009.

In 2015, Morris led the Hurricanes to their second straight ACC Coastal Division title, the 24th College World Series appearance in program history, and reached the 50-win mark for the 12th time in his 22 seasons.

Morris entered 2015 as among the winningest active coaches in Division I baseball with 1,435 wins. He wasted little time in moving up the record books, moving into sole possession of eighth place in all-time wins (1,439) on Feb. 15 with a 25-4 win over Rutgers and then seventh place with a 9-5 win over Louisville on March 7 (1,445).

Miami captured the 2014 ACC Regular Season Championship under his watch, recording 24 wins in conference play for the first time in program history. The conference win total set a new record for the program and tied the ACC's all-time single-season win total.

Morris reached two coaching milestones in the first half of the 2014 season. He became just the eighth Division I coach to reach 1,400 wins in a 5-2 win over Boston College on March 8, and won his 900th game at Miami in a 7-1 upset of No. 3 Virginia on March 22. The Hurricanes, who have never missed the Atlantic Coast Conference Championship since joining the ACC in 2004, qualified for their 10th straight conference tournament under Morris and earned a Regional host spot for their 42nd consecutive postseason trip.



Morris has reached a number of other coaching milestones in his time in Coral Gables. His 1,000th Division-I game on April 4, 2004, at his old stomping grounds at Georgia Tech. He also achieved another milestone during the 2004 season, winning his 500th game at the helm of the Miami program. Morris' 500th win came just a few weeks following his 1,000th overall win as a Division-I head coach by beating Florida State 7-3 on April 17.

Over 150 professional baseball players have played under Morris during their college careers at Miami, Georgia Tech and DeKalb.

Among the players Morris coached at Miami that went on to play in the Major Leagues were Ryan Braun (Milwaukee), Pat Burrell (Tampa Bay), Alex Cora (New York Mets), Bobby Hill (San Diego), Aubrey Huff (Detroit), Chris Perez (Cleveland), Cesar Carrillo (San Diego), Brian Barton (St. Louis), Gaby Sanchez (Florida), Charlton Jimerson (Houston), Jay Tessmer (New York Yankees), and Danny Graves (Cincinnati) and Jason Michaels (Houston). Several more Hurricanes during the Morris tenure are right on the cusp of making the show, including Mike Rodriguez (Houston), David Gil (Cincinnati) and Jon Jay (St. Louis). Standout players under Morris from his days at Georgia Tech were Nomar Garciaparra (Los Angeles Dodgers), Jay Payton (Oakland A's) and Jason Varitek (Boston Red Sox).

Morris has also enjoyed success on the International scene. From 1989-90, Morris served as head coach of the USA Baseball team that won a Silver Medal in the 1989 Presidential Cup (Taiwan), Bronze Medal at the Goodwill Games and the 1990 International Baseball Association (IBA) World All-Star Game in Atlanta.

FAMILY MAN

Coach Morris and his wife Nhan live in Miami with their four-year old son, James W. Morris IV (Will).







MIDWEEK MATCHUP NEWS & NOTES

MIDWEEK MATCHUP WITH BOBCATS

- The Canes open their 2016 season midweek schedule Wednesday with St. Thomas at Alex Rodriguez Park at Mark Light Field at 6 p.m.
- Miami opened its season with a three-game sweep of Rutgers. Miami is 20-3 on Opening Day under head coach Jim Morris, and have a 14-game winning streak against Rutgers.
- The Bobcats, under the direction of head coach Jorge Perez, were NAIA runner-up in 2015. St. Thomas is 7-6 and ranked No. 1 by Perfect Game & No. 2 in the NAIA Baseball Coaches' Poll.
- Miami last played St. Thomas in 2013 and won 5-4. The Hurricanes are 22-2 all-time against St. Thomas

OPENING WEEKEND SWEEP

- Led by dominant performances from the starting rotation, Miami opened its 2016 season with a sweep of visiting Rutgers.
- Lefthanders Thomas Woodrey (5 IP, 1 ER), Michael Mediavilla (6 IP, O R, 7 K) and Danny Garcia (7 IP, O R, 4 K) combined for a 0.50 ERA with two walks and 15 strikeouts in 18 innings of work.
 - Junior **Johnny Ruiz** led the offense with a .667 (6-for-9) average.

HIGH EXPECTATIONS

- Miami was ranked in the top 10 in preseason polls from nearly every major college baseball outlet, including a No. 4 ranking from Collegiate Baseball Newspaper and a No. 6 ranking from Baseball America, D1Baseball.com, NCBWA and the USA Today Coaches Poll.
- The Hurricanes, who have won back-to-back ACC Coastal Division titles, were projected to once again win the division in 2016 in a preseason poll of ACC head coaches.
- Miami's preseason ranking of No. 4 from Collegiate Baseball Newspaper is its highest from the publication since 2005; its No. 6 ranking from Baseball America is its highest from BA since 2007.

DESTINATION: OMAHA

- Miami made its return to the College World Series in 2015, marking the program's first trip to Omaha, Neb., since 2008. Miami's 24 College World Series trips are the second-most of any program in the country.
- The Hurricanes have won 48 games in the College World Series, the fourth-most of any program nationwide; Miami's four national championships (1982, 1985, 1999, 2001) rank fifth-most.
- Since the NCAA began award national seeds prior to the 1999 season, Miami has been among the top eight six seasons: 1999 (#1), 2001 (#2), 2003 (#8), 2004 (#3), 2008 (#1) and 2015 (#5),

LOOKING FOR A THREE-PEAT

- Miami won its second straight ACC Coastal Division title in 2015, posting a 22-8 record in ACC play to earn the division crown.
- The Hurricanes, who were picked to win the ACC Coastal Division once again in 2016, have won 46 ACC games over the past two seasons - the second-best two-year stretch by any program since ACC expanded to a 30-game conference schedule prior to 2005.
- Miami has won the ACC Regular Season Championship twice, most recently in 2014 when the Canes finished 24-6; the Hurricanes won the ACC regular season crown & ACC Tournament in 2008.

OPENING DAY RESULTS

Jim Morris Era (20-3)

2016	Rutgers	W, 4-1
2015	Rutgers	W, 5-2
2014	Maine	W, 6-3
2013	Rutgers	W, 6-2
2012	Rutgers	W, 6-2
2011	Rutgers	W, 2-1 (11)
2010	Rutgers	W, 12-1
2009	Rutgers	W, 6-1
2008	Cincinnati	W, 3-1
2007	Mercer	L, 5-6
2006	FIU	W, 17-3
2005	FIU	W, 7-0
2004	Florida	L, 0-3
2003	FIU	W, 12-7
2002	Tennessee	W, 5-4
2001	FAU	W, 9-3
2000	Lynn	W, 5-4
1999	Barry	W, 8-3
1998	Barry	W, 9-0
1997	Hawai'i	L, 2-3
1996	Barry	W, 25-0
1995	FAU	W, 5-2
1994	Barry	W, 8-0
I		

IN THE POLLS: WEEK 1

- Collegiate Baseball Newspaper: #4
- NCBWA: #5
- Baseball America: #6
- USA Today Coaches Poll: #6
- D1Baseball.com: #6

OPENING DAY STARTERS

- 2016 Thomas Woodrey vs. Rutgers (W)
- 2015 Andrew Suarez vs. Rutgers (ND)
- 2014 Chris Diaz vs. Maine (W)
- 2013 Chris Diaz vs. Maine (W)
- 2012 Eric Erickson vs. Rutgers (W)

WINNINGEST ACTIVE COACHES

- 1) Augie Garrido (Texas) 1,952
- 2) Mike Martin (Florida State) 1,860
- 3) Mark Marquess (Stanford) 1,557
- 4) JIM MORRIS (Miami) 1,488
- 5) Jim Gilligan (Lamar) 1,322 6) Mike Fox (North Carolina) - 1,304
- 7) Pete Dunn (Stetson) 1,284
- l8) Paul Mainieri (LSU) 1,282
- 9) John Anderson (Minnesota) 1,175
- 10) Keith Guttin (Missouri State) 1,141

BASEBALL AMERICA TOP 25

- 1) Florida*
- 2) Louisville*
- 3) Texas A&M
- 4) Virginia*
- **l**5) Oregon State
- 6) MIAMI
- 7) Vanderbilt
- Louisiana State
- Houston
- 10) Louisiana-Lafayette
- 11) California
- 12) Oregon
- 13) Oklahoma State
- 14) Michigan
- 15) UCLA
- 16) Florida State*
- 17) Texas Christian
- 18) North Carolina State
- 19) Coastal Carolina
- 20) North Carolina*
- 21) Mississippi
- 22) Kentucky
- 23) Georgia Tech*
- Mississippi State
- 25) Oklahoma

ACC PRESEASON POLL

Atlantic Division

- 1) Louisville (14) 98
- 2) Florida State 74
- 3) NC State 72
- 4) Notre Dame 50
- 5) Clemson 46
- 6) Wake Forest 35
- 7) Boston College 17

Coastal Division

1) MIAMI (13) - 97

- 2) Virginia (1) 80
- 3) North Carolina 71
- 4) Georgia Tech 58
 - 5) Duke 38
- 6) Virginia Tech 30
- 7) Pittsburgh 18

Overall Champion:

Louisville (14)







indicates 2016 opponent

MIDWEEK MATCHUP NEWS & NOTES

ONES TO WATCH

- Two Hurricanes have picked up 2016 Preseason All-America honors: junior catcher Zack Collins and junior closer Bryan Garcia.
- Collins, a unanimous Preseason All-America candidate, was among the 50 players named to the initial watch list for the **Golden Spikes** Award by USA Baseball. He was also named to last year's list.
- · Garcia, who was recognized by Louisville Slugger and Perfect Game, was named to the watch list for the Stopper of the Year Award by NCBWA for the second straight year.
- Both players have earned All-America recognition in their two-year Hurricane careers; Collins was a third-team ABCA/Rawlings All America choice last season, while Garcia was a NCBWA third-team All American after his freshman year in 2014.
- UM had three All-Americans in 2015: David Thompson (unanimous), George Iskenderian (NCBWA) & Collins (ABCA).

MIAMI ADDS ANOTHER MAJOR LEAGUER

- Arizona Diamondbacks slugger Peter O'Brien became the 53rd former University of Miami player to play in Major League Baseball when he was called up late in 2015.
- O'Brien joined a 2015 group that included now Oakland A's teammates Yonder Alonso and Danny Valencia, new San Diego Padres outfielder Jon Jay, Dodgers All-Star catcher Yasmani Grandal, new D-Backs catcher/outfielder Chris Herrmann, infielders Rvan Jackson and Jemile Weeks and Milwaukee All-Star Ryan Braun.
- Miami had five players selected in the 2015 MLB Draft: lefthander Andrew Suarez, third baseman David Thompson, infielder George Iskenderian, catcher Garrett Kennedy and outfielder Ricky Eusebio.

ESPN NETWORK TO CARRY HOME SCHEDULE

- All 37 of Miami's home games will be carried on the ESPN Networks in 2016; 35 games will be broadcast on ESPN3, while a pair of games against Louisville are tentatively slated for ESPNU.
- In total, 46 of Miami's 55 games are tentatively slated for broadcast on ESPN Networks.
- 560 WQAM, the flagship radio station for Miami Athletics, is tentatively slated to carry 15 regular season games throughout the 2016 season. WVUM 90.5 FM carries every game, home and away.

HURRICANES TOP ALUMNI IN EXHIBITION

- In its annual exhibition against the program's alumni, the 2016 Hurricanes won 17-4 on Saturday, Feb 13.
- Roughly 2,000 fans made their way thorugh the gates for Fan Fest and the Alumni Game, which featured a number of Hurricane greats taking part in pregame ceremonies.
- MLB All-Star Yasmani Grandal, former Marlins first-round Draft pick and retired number honoree Charles "CJ" Johnson and 2015 Miami staff ace Andy Suarez, with about 50 others, were introduced.
- Alumni taking part in the game included "Downtown" Kevin Brown, former MLB outfielder Brian Barton, fan favorite Jose Trujillo and sidewinder Sam Abrams, who was a key member of Miami's 2015 CWS team.
- Sophomore Carl Chester finished the Alumni game 3-for-6 with four RBI, while junior Johnny Ruiz went 3-for-4 with four runs scored.

2015 TEAM LEADERS: RETURNERS

OFFENSE

Average: Jacob Heyward (.327) Games Played: Z. Collins / W. Abreu (66) Games Started: Z. Collins / W. Abreu (66)

At Bats: Zack Collins (242) Runs: Zack Collins (61) Hits: Zack Collins (73) Doubles: Zack Collins (14) Triples: Z. Collins/C. Barr (5) Home Runs: Zack Collins (15) Runs Batted In: Zack Collins (70) Total Bases: Zack Collins (142) SLG Percent.: Zack Collins (.587)

OB Percent.: Zack Collins (.445) Stolen Bases: Christopher Barr (14)

Walks: Zack Collins (57)

PITCHING

ERA: Thomas Woodrey (2.88)

Wins: T Woodrey / D Garcia / E Sosa (7)

Losses: Enrique Sosa (5)

APP: C. Hammond / M. Mediavilla (37) Starts: T. Woodrey / E. Sosa (17) Complete Games: Thomas Woodrey (1)

Saves: Bryan Garcia (10) Innings: Thomas Woodrey (103.0) Hits Allowed: Thomas Woodrev (90) **Runs Allowed:** Thomas Woodrey (50) E. Runs Allowed: Enrique Sosa (39)

Walks: Enrique Sosa (31) Strikeouts: Danny Garcia (80) Wild Pitches: Enrique Sosa (8) B/AVG: Thomas Woodrey (.234)

THE LAST TIME A HURRICANE...

Led Off Game with HR.... Had Six Hits in a Game... Five Hits... Two Hits in One Inning... Hit Three HR's in a Game...

Two HR's... Hit Two HR's in One Inning... Hit Pinch Hit HR...

Hit Grand Slam... Hit for the Cycle...

Hit Inside the Park HR...

Nine RBI...

Recorded 10 RBI in One Game... Eight RBI... Seven RBI... Six RBI...

Recorded Back-to-Back CG's... Recorded CG 1-Hit S/O... Recorded a Perfect Game... Recorded a No-Hitter (non-PG)...

Struck Out 10 Batters... Recorded Three-Pitch Inning...

Carl Chester (3/21/2015 vs. Wake Forest) Back-to-Back Games with Leadoff HR ... Charlton Jimerson (6/09/2001, 6/11/2001) Mark Sobolewski (3/18/2008 vs. Cornell) George Iskenderian (6/12/2015 vs. FAU) Jason Hagerty (3/7/2008 vs. Boston College) David Thompson (5/15/2015 vs. Georgia Tech) Zack Collins (5/3/2015 vs. Pittsburgh) Kevin Brown (3/16/1999 vs. Ohio State) Sebastian Diaz (5/2/2014 vs. Alabama St.) Paco Figueroa (5/8/2005 vs. Jacksonville) David Thompson (5/15/2015 vs. Georgia Tech) Gaby Sanchez (5/2/2003 vs. Pace)

> Kevin Brown (5/27/2001 vs. Stetson) David Thompson (5/15/2015 vs. Georgia Tech) Danny Valencia (4/9/2005 vs. Virginia) David Thompson (3/20/2015 vs. Wake Forest) Jacob Heyward (5/16/2015 vs. Georgia Tech)

Threw Complete Game Shutout... Thomas Woodrey (5/14/2015 vs. Georgia Tech) David Gil (5/12/2000, 5/27/2000) Thomas Woodrey (5/14/2015 vs. Georgia Tech) Javi Salas (3/4/2014 vs. Villanova) Alex Fernandez (3/18/1989 vs. Maine)

Andrew Suarez (4/4/2015 vs. Duke) Chris Hernandez (6/2/2010 vs. Florida) Recorded Three Pickoffs in a Game... Brian Walker (3/16/2001 vs. East Carolina)

TheUBaseball

MiamiHurricanes





2016 MIAMI HURRICANES BASEBALL

PITCHER PROFILES

52 • FRANKIE BARTOW

RHP

RHP

6-3 • 180 • FR • Miami, FL • TERRA

- Made first two appearances of career vs. Rutgers 3.0 IP, 0 R
- Described by pitching coach Arteaga as having "no fear on mound"
- Was second-team All-Dade honoree by Miami Herald in final year
- Finished final season with 6-3 record and 3.05 ERA on the mound
- Sisters Ashley & Brittany are UM grads; sis Chelsey is UM student

CAREER STATISTICS

YEAK	EKA	W-L	APP	IΡ	н	K	ĿК	BB	SU	SV
YEAR 2016	0.00	0-0	2	3.0	2	0	0	1	1	0

53 • ANDREW CABEZAS

6-0 • 180 • FR • Miami Gardens, FL • Coral Gables Sr.

- . Made debut against Rutgers in G3 and tossed one scoreless IP
- Drafted in 34th round of 2015 MLB Draft by Cleveland Indians
- Earned All-Dade recognition from Miami Herald in final three years
- Transferred to Coral Gables from Mater Academy before junior vr
- · Expected to compete for midweek starter role bright future
- Finished senior season at Gables with 84 strikeouts and 0.39 ERA

CAREER STATISTICS

YEAR										
2016	0.00	0-0	1	1.0	0	0	0	1	0	0

27 • DANIEL EPSTEIN

6-0 • 160 • R-FR • Weston, FL • University School

- Did not see any game action in first season, redshirted
- · Four-year letterwinner at University School in Weston
- · Finished senior season with 1.40 ERA and .321 batting average
- Only lefthander in pen could be relied on to get lefties out

19 • BRYAN GARCIA RHP

- 6-1 205 JR Miami, FL Christopher Columbus
- · Picked up back-to-back saves in first two games vs. Rutges
- · Preseason All-America pick by Perfect Game & Louisville Slugger
- Preseason Watch List for Stopper of the Year Award (top closer)
- Ranks fifth all-time at Miami with 27 career saves; had 10 in 2015
- Pitched in all three UM games at CWS in 2015: 2.2 IP, 0 R, 4 K's
- Refined his changeup in offseason, coaches call it "out" pitch
- 3rd-team All-ACC relief nitcher in back-to-back years (2014/2015) Two-year team captain, two-time ACC All-Academic Team pick
- Named 2013 Class 6A-8A Pitcher of the Year by Miami Herald

CAREER STATISTICS

YEAR	ERA	W-L	APP	IP	Н	R	ER	BB	SO	SV
YEAR 2016 2015 2014	0.00	0-0	2	2.0	0	0	0	1	3	2
2015	2.50	6-2	35	39.2	29	12	11	20	38	10
2014	1.75	7-4	31	51.1	40	12	10	19	56	15
l										
CAREER	2.03	13-6	68	93.0	69	24	21	40	97	27

CAREER HIGHS

nnings: 3.0, three times (last vs. Texas Tech, 6/1/2014)

Hits: 3, 10 times (last vs. Virginia, 4/18/2015)

Runs: 4, vs. Virginia, 4/18/2015

Earned Runs: 4, vs. Virginia, 4/18/2015

Strikeouts: 4, three times (last vs. Duke, 5/24/2015)

Walks: 3, four times (last vs. NC State, 5/22/2015)

45 • RYAN GUERRA

RHP

6-1 • 220 • JR • Miami, FL • Christopher Columbus

- Played at Broward College in 2014-15, led team to state tourney
- Finished 12th in nation with 1.55 ERA in 40.2 innings at Broward
- · Played two seasons at Columbus had 1.75 ERA in last year
- Older brother Rene played at Miami in 2008-2009
- Described by coaches as having "great makeup" locker room guy

39 • COOPER HAMMOND

RHP

6-3 • 205 • JR • Venice, FL • Venice

- Pitched in back-to-back games vs. Rutgers in eighth inning of G1/2
- Has served as Miami's top righthanded reliever for both years
- Tied for team lead with 37 total appearances in 2015
- Sidewinder who has been hard to hit in first two years at Miami
- Added changeup in offseason that should be tough on lefties
- Made six postseason appearances last year, including two in CWS
- Named 2013 Sarasota-Herald Tribune 7A Player of the Year
- Registered 9-0 record with 0.13 ERA in 56 innings as HS senior

CAREER STATISTICS

		-							
ERA	W-L	APP	IP	Н	R	ER	BB	SO	SV
0.00	0-0	2	2.0	0	0	0	0	2	0
2.25	5-1	37	40.0	40	12	10	9	30	2
2.29	5-2	35	35.1	32	14	9	11	37	2
	ERA 0.00 2.25	ERA W-L 0.00 0-0 2.25 5-1	ERA W-L APP 0.00 0.0 2 2.25 5.1 37	ERA W-L APP IP 0.00 0.0 2 2.0 2.25 5.1 37 40.0	ERA W-L APP IP H 0.00 0.0 2 2.0 0 2.25 5.1 37 40.0 40	ERA W-L APP IP H R 0.00 0-0 2 2.0 0 0 2.25 5-1 37 40.0 40 12	ERA W-L APP IP H R ER 0.00 0-0 2 2.0 0 0 0 2.25 5-1 37 40.0 40 12 10	ERA W-L APP IP H R ER BB 0.00 0-0 2 2.0 0 0 0 0 2.25 5-1 37 40.0 40 12 10 9	0.00 0.0 2 2.0 0 0 0 0 2 2.25 5.1 37 40.0 40 12 10 9 30

CAREER 2.21 10-3 74 77.1 72 26 19 20 69

CARFER HIGHS

Innings: 2.1, vs. Texas Tech, 6/2/2014 Hits: 4, twice (last at Wake Forest, 3/21/2015) Runs: 3 vs Florida 6/13/2015

Earned Runs: 2, four times (last vs. Florida, 6/13/2015)

Strikeouts: 4, at Pittsburgh, 5/3/2015 Walks: 2. vs. Florida State, 4/24/2015

55 • JESSE LEPORE

RHP

6-4 • 210 • SO • Beverly Hills, FL • Trinity Catholic

- . Saw action in 10 games in first season and recorded 1.93 ERA
- Will factor into rotation likely midweek starter to open year
- Ranked No. 65 2017 MLB Draft college prospect by D1Baseball
- Prototypical righthander with good downhill plane on fastball
- No. 210 national high school prospect by Perfect Game in 2014
- 2014 Pitcher of the Year by Ocala Star-Banner as SR 8-1 record

LEPORE CAREER STATISTICS

YEAR	ERA	W-L	APP	IP	Н	R	ER	BB	SO	SV
2015	1.93	0-0	10	14.0	13	5	3	7	10	0
CAREER	1.93	0-0	10	14.0	13	5	3	7	10	0

CAREER HIGHS

Innings: 2.0, three times (last vs. NYIT, 5/8/2015) Hits: 4, vs. Wright State, 3/1/2015 Runs: 3, vs. Rutgers, 2/14/2015 (G2) Earned Runs: 2, vs. Florida, 2/20/2015 Strikeouts: 4, vs. NYIT, 5/8/2015

Walks: 2, twice (last at FGCU, 3/10/2015)

35 • DEVIN MEYER

RHP

- 6-3 190 R-FR Coral Springs, FL Cor. Sp. Christian
- · Was progressing well in spring 2015 before suffering nerve injury Coaching staff has worked on regaining arm strength & velo
- Has not given up a run in Miami's intrasquad scrimmages either yr
- All-County first-team recognition by Miami Herald junior season

21 • ISAIAH MUSA RHP

- 6-0 170 FR Miami, FL Westminster Christian
- · Ranked No. 255 nationally in Perfect Game's senior rankings Four-year letterwinner at nearby Westminster Christian
- Coaching staff has worked on lowering arm slot
- Sister Kaitlyn plays softball at FIU, also has sister Katrina

37 • KEVEN PIMENTEL

- 6-3 225 R-FR Huntington Station, N.Y. Montverde
- Made career debut vs. Rutgers, allowed one run but K'd the side
- Ranked No. 105 national high school prospect by Perfect Game Broke arm in high school that caused loss of velocity
- Has been clocked at 93 MPH recently, regaining arm strength
- Had run fastball up to 97 MPH in high school before arm break

CAREER STATISTICS

YEAR	ERA	W-L	APP	ΙP	Н	R	ER	BB	SO	SV
2016	9.00	0-0	1	1	1	1	1	2	3	0

HITTER PROFILES

13 • WILLIE ABREU

0F

6-4 • 225 • JR • Hialeah, FL • Mater Academy

- HR against Rutgers G1 was GWH; went 3-for-9 (.333) in series
- Two-year team captain, described as "heart & soul" of Hurricanes
- Two-time All-ACC outfielder: started 66 of 67 games in 2015
- Toolset stacks up among nation's best; rocket arm & big LH power
- Ninth-inning double vs. Arkansas at CWS helped key walkoff win
- Summer ball in Cape Cod League for Orleans; 2nd in CCL HR Derby
- Ranked No. 70 Draft-eligible college prospect by D1Baseball.com
- Drafted in 14th round of 2013 MLB Draft by Cincinnati Reds

CARFER STATISTICS

YEAR	AVG	GP-GS	AB	R	Н	2B	3B	HR	RBI	SB-A				
2016	.333	3-3	9	2	3	1	0	1	3	0-0				
2015	.288	66-66	229	44	66	10	1	6	47	4-4				
2014	.277	61-59	220	29	61	8	1	1	28	4-5				
CAREEI	3 .284 °	130-128	458	75	130	19	2	8	78	8-9				

CAREER HIGHS

At Bats: 7, vs. North Carolina, 5/16/2014 Runs: 3, three times (last vs. Columbia, 6/1/2015)

Hits: 4, twice (last at Virginia, 4/19/2015) RBI: 5, vs. Columbia, 6/1/2015

Walks: 2, nine times (last vs. Bethune-Cookman, 4/1/2015)

Steals: 1, eight times (last vs. Virginia Tech, 4/11/2015) Hitting Streak: 13 games (2015)

36 • RYAN ALVAREZ

0F

1B

6-1 • 185 • FR • Miami, FL • Christopher Columbus

- First official season with team did not play in 2015 due to injury
- Four-year letterman and two-time Miami Herald All-Dade honoree
- Known for his bat, hit .392 with four HR and 46 RBI senior year

17 • CHRISTOPHER BARR

- 6-1 200 R-JR Royal Palm Beach, FL R. Palm Beach
- Batted .364 vs. Rutgers (4-for-11) had two-RBI triple in Game 3
- Athletic first baseman who was pivotal to Miami's CWS run in '15 Started 58 games in 2015, hit second in order: .306 w/ .397 OBP
- Terrific defensively & one of best bunters on team 14-for-14 SB
- Rated No. 37 first baseman in country by D1Baseball.com
- Father Jim won college championship w/Florida Southern in 1985 Dramatic HR against Notre Dame in ACC Tourney tied game in 8th
- Returned in 2015 after one-year hiatus due to shoulder injury

CARE	:K 51/	1112110	5							
YEAR	AVG	GP-GS	AB	R	Н	2B	3B	HR	RBI	SB-A
2016	.364	3-3	11	1	4	0	1	0	3	1-1
2015	.306	61-58	206	44	63	7	5	1	32	14-14
2013	.217	55-29	115	27	25	1	1	0	6	7-10

CAREER .277 119-90 332 72 92 8 7 1 41 22-25

Hitting Streak: 8 (2015)

CARFER HIGHS At Rats: 6 vs. Florida State 4/24/2015 Runs: 3, twice (last vs. NYIT, 5/10/2015) Hits: 3, twice (last vs. Bethune-Cookman, 5/6/2015) RBI: 3. three times (last vs. Columbia, 6/1/2015) Walks: 2, three times (last vs. UCF, 4/1/2015) Steals: 2 vs. North Carolina, 3/17/2013

2 • RANDY BATISTA

INF

5-11 • 170 • JR • Kissimmee, FL • Indian River State

- · Started final two games against Rutgers did not record a hit
- Switch-hitting infielder is talented hitter can play both 2B and SS
- Coaches say he is a "spray" hitter; battled light elbow inj. in spring Brother Roman Jr. played four years college and some pro baseball

CAREER STATISTICS

H 2B 3B HR RBI SR-A AVG GP-GS ΔR 0 0 0 0 2-2





0F

PLAYER PROFILES

31 • BARRY BUCHOWSKI

6-3 • 215 • JR • Moorestown, NJ • Indian River State

- · Made Miami debut Sunday vs. Rutgers as replacement leftfielder
- Played for Indian River State for one season before moving to UM
- Four-year high school letterman started college career at Tulane
- · Coaches think his right-handed power bodes well at Mark Light

9 • CARL CHESTER

0F

- 6-0 200 SO Longwood, FL Lake Brantley • Started all three games vs. Rutgers in CF; went 3-for-11 w/1 RBI
- Showed power with five HRs; spent offseason in weight room
- Ranked No. 59 prospect for 2017 MLB Draft by D1Baseball.com
- Scored game-winning run as pinch runner vs. Arkansas at CWS
- Fastest player on team will start in CF, hit leadoff for Miami
- Selected in 38th round of 2014 MLB Draft by Milwaukee Brewers
- Ranked No. 69 high school prospect by Baseball America in 2014

CAREER STATISTICS

YEAR	AVG	GP-GS	AB	R	Н	2B	3B	HR	RBI	SB-A
2016	.273	3-3	11	2	3	0	0	0	1	0.0
										SB-A 0-0 11-14
CAREE	R 267	64.47	101	37	51	10	1	5	25	11.14

CAREER HIGHS

At Bats: 6, vs. Wake Forest, 3/21/2015

Runs: 2. nine times (last vs. Bethune-Cookman, 5/6/2015).

Hits: 3, twice (last at Wake Forest, 3/21/2015) RBI: 2, twice (last vs. Virginia Tech, 4/11/2015)

Walks: 2, twice (last at Wake Forest, 3/20/2015)

litting Streak: 7 (2015)

0 • ZACK COLLINS C/DH

6-3 • 220 • JR • Pembroke Pines, Fla. • Amer Heritage

- Posted .583 on-base percentage vs. Rutgers, including five walks
- 1 of just 50 on Golden Spikes Award Watch List by USA Baseball
- Rawlings 3T All-America in 2015; tied for sixth in nation w/70 RBI
- Rated No. 2 catcher in country entering 2016 by D1Baseball.com
- Ranked No. 17 Draft-eligible college prospect by D1Baseball.com • Returning leader in H, 2B, 3B, HR, RBI, OBP, SLG, BB, TB, Runs
- . Became 1st Cane since Y. Alonso (2006) w/HR as career-first hit
- · Drafted by Cincinnati Reds in 27th round of 2013 MLB Draft

CAREER STATISTICS

ITEAR	AVG	6P-63	AB	ĸ	п	ZB	3B	пĸ	KBI	2B-A	
2016	.286	3-3	7	2	2	0	0	0	0	0.0	
2015	.302	66-66	242	61	73	14	5	15	70	7-8	
2014	.298	61-58	205	32	61	14	3	11	54	0.0 7.8 0.0	
CAREE	300	130-127	454	95	136	28	8	26	124	7-8	

CAREER HIGHS

At Bats: 8, vs. Florida State, 4/24/2015

Runs: 4, vs. NYIT, 5/8/2015

Hits: 4, twice (last vs. NYIT, 5/8/2015) RBI: 6, at NC State, 3/30/2014

Walks: 3, five times (last at Wake Forest, 3/20/2015)

litting Streak: 15 games (2015)

44 • PETER CROCITTO 1B/3B

6-0 • 205 • SO • Palm City, FL • South Fork

- Will see increased role in 2016 after hitting .389 in 2015
- Swung bat well in fall and spring, impressed in practices
- Started Alumni Game at DH; saw action in 14 games in 2015
- Four-year letterman at South Fork; named team MVP in final year

CARFER STATISTICS

YEAR	AVG	GP-GS	AB	R	Н	2B	3B	HR	RBI	SB-A
2016	.500	1-1	4	0	2	0	0	0	0	0.0
2015	.389	GP-GS 1-1 14-0	18	4	7	4	0	0	4	0-0
CARFFE	R 409	15-1	22	4	9	4	n	n	4	0-0

CAREER HIGHS

At Bats: 4, vs. Rutgers, 2/19/2016

Runs: 1, three times (last vs. Florida State, 4/25/2015)

Hits: 2. vs. Rutgers, 2/19/2016

RBI: 1, four times (last at Pittsburgh, 5/2/2015)

litting Streak: 3 games

40 • JOE GOMEZ

6-0 • 190 • JR • Wellington, FL • Indian River State

- Made Miami debut in Sunday G3 vs. Rutgers late replacement
- Played two seasons at Indian River State before moving to Miami
- Will serve as primary backup catcher to Zack Collins in 2016 Helped lead team to back-to-back district title at King's Academy
- Described by coaches as "grinder" who toughs out at bats

10 • ROMY GONZALEZ

6-2 • 200 • FR • Miami, FL • American Senior

- Had one hit in each game vs. Rutgers, including two doubles
- Only freshman in Opening Day lineup will start at third base
- Heralded recruit w/RH power Miami Herald All-Dade (2013-15)
- Checked in at No. 44 in D1Baseball's college freshman rankings
- Batted .420 with four HRs and 36 RBI senior season at American
- Full name is Roman, goes by "Romy"; played 2 seasons of HS FB

CANEL	-n 31 <i>1</i>	1113116	3							
YEAR	AVG	GP-GS	AB	R	Н	2B	3B	HR	RBI	SB-A
2016	.273	3-3	11	2	3	2	0	0	0	0-0

24 • JACOB HEYWARD

6-3 • 210 • JR • McDonough, GA • Eagle's Landing Christian

- Had one hit in Opening Weekend vs. Rutgers but had four walks
- Had breakout season in second year, emerging as starting LF
- Was 3rd with .327 average started 17 straight in LF to end year
- Coaches think his toolset stacks up against nation's best
- Ranked No. 65 Draft-eligible college prospect by D1Baseball.com
- 2015 CWS All-Tourney pick; hero w/walkoff hit & HR vs. Arkansas
- Had 5 hits in 3 games in Omaha, including two multi-hit games
- Older brother is new Chicago Cubs outfielder Jason Heyward
- Played in 57 games in 2015 after playing just 24 in 2014

CAREER STATISTICS

YEAR	AVG	GP-GS	AB	R	Н	2B	3B	HR	RBI	SB-A
2016	.125	3-3	8	3	1	0	0	0	1	0-0
2015	.327	56-22	110	37	36	4	0	4	24	7-9
2014	.205	24-11	44	8	9	2	0	0	4	0-1
CAREER	.284	83-36	162	48	46	6	0	4	29	7-10

CARFER HIGHS

At Bats: 5, three times (last vs. Columbia, 6/1/2015) Runs: 3, three times (last vs. Georgia Tech. 5/16/2015) Hits: 3, three times (last vs. Arkansas, 6/15/2015) RBI: 6, vs. Georgia Tech, 5/16/2015

Walks: 2, three times (last vs. Georgia Tech. 5/15/2015)

Steals: 2 vs. VCU, 6/6/2015 Hitting Streak: 8 games (2015)

51 • BRANDON LOPEZ

SS

- 6-3 210 JR McDonough, GA Eagle's Landing Christian Had big season for Miami in CWS run in 2015, hitting .303
- Has started 161 games at SS since freshman season in 2013
- Ranked No. 37 shortston nationwide by D1Baseball.com
- Finished 3-for-3 at the plate in CWS debut against Florida in 2015 Known for highlight-reel plays in infield and powerful arm at SS
- Has delivered a number of clutch hits over his career
- Will start 2016 season on bench due to suspension

CARFER STATISTICS

YEAR	AVG	GP-GS	AB	R	Н	2B	3B	HR	RBI	SB-A
2015	.303	49-47	165	29	50	9	2	0	23	1-2
2014	.233	56-56	189	23	44	6	1	0	29	6-11
2013	.243	59-58	181	17	44	1	0	1	15	5-7
20.0		00 00		• • •		·	•			
CAREE	R .258	164-161	545	69	138	16	3	1	67	12-19

CAREER HIGHS

At Bats: 7, vs. North Carolina. 5/16/2014 Runs: 2, eight times (last at Pittsburgh, 5/3/2015) Hits: 3, four times (last vs. Florida, 6/13/2015) RBI: 4, twice (last vs. Boston College, 3/7/2014) Walks: 3, twice (last at Clemson, 4/27/2014) Steals: 2, at Clemson, 4/27/2014 Hitting Streak: 7 games (2013)

41 • ALEX MACDONAGH

6-0 • 177 • FR • Milton, MA • Milton Academy

- Two-year letterwinner in baseball at Milton Academy
- Joined team in spring as walk-on will add to catcher depth
- Intends to major in biochemistry

C

3B

16 • EDGAR MICHELANGELI

6-1 • 210 • R-JR • Miami, FL • Florida Christian

- Started all three games vs. Rutgers (2 DH, 1 2B) hit .182 (2-11)
- Saw action in 36 games in 2015; could start 2016 at second
- Can play both third base and second base will be factor in INF
- Hit .231 with four doubles and six RBI in 65 at bats in 2015
- · Saw action in two postseason games, including CWS debut vs. UF
- · Sat out 2013 season due to NCAA transfer rules (Miami-Dade Coll)

CARE	ER ST <i>i</i>	ATISTIC	S							
YEAR	AVG	GP-GS	AB	R	Н	2B	3B	HR	RBI	SB-A
2016	.182	3-3	11	1	2	0	0	0	0	0-0
2015	.231	36-10	65	10	15	4	0	0	6	1-1
2014	.196	18-10	46	4	9	3	0	0	9	0-1
CAREE	R .213	57-23	122	15	26	7	0	0	15	1-2

CAREER HIGHS

At Bats: 5, at FGCU, 3/10/2015 Runs: 2. twice (last vs. NYIT, 5/10/2015) Hits: 2, vs. FAU, 2/17/2015 RBI: 2, twice (last vs. Rutgers, 2/14/2015) Walks: 2 vs Wright State 2/26/2015 Hitting Streak: 4 games (2015)

4 • JOHNNY RUIZ

3B

3.5

C

INF

5-11 • 195 • JR • Coral Gables, FL • Westminster Chr.

- Led UM with .667 AVG vs. Rutgers, including 4 hits in Sunday G3
- Will start in infield after serving as top bat off bench in 2015
- Hit .315 sophomore year in 21 starts had 19 RBI and 16 runs
- Started at SS on Opening Day, has seen most time at second Delivered game-winning hit last year on Opening Day - 2-RBI 1B
- Named 2013 4A-2A Player of the Year by Miami Herald
- Hit .564 with five home runs and 40 RBI during senior season
- Selected first-team All-Dade as junior by Miami Herald

CAREER STATISTICS

YEAR	AVG	GP-GS	AB	R	Н	2B	3B	HR	RBI	SB-A
2016	.667	3-3	9	1	6	1	0	0	5	1-1
2015	.315	47-21	108	16	34	3	1	0	19	0-0
2014	.229	45-38	131	22	30	7	0	0	11	2-4

CAREER .282 95-62 248 39 70 11 1 0 35

CAREER HIGHS At Bats: 5. vs. Rutgers, 2/15/2015 Runs: 2, five times (last vs. Duke, 5/10/2014) Hits: 4, vs. Rutgers, 2/21/2016

RBI: 3, vs. Rutgers, 2/13/2015 Walks: 2, eight times (last vs. Duke, 4/5/2015) Steals: 1 twice (last at Virginia Tech, 4/6/2014)


Hitting Streak: 6 games (2014)







STARTING PITCHER PROFILES



Senior (2016)...

Made first career start on Opening Day and struck out four batters over five innings to earn a victory over Rutgers (Feb. 19).

Junior (2015)...

Stepped up in first season as starting pitcher, tossed at least 6.0 innings in every regular season start but one and earned second-team All-ACC recognition... Second among all pitchers with seven wins and first with 103.0 innings...2.88 ERA was lowest among weekend starters...Tossed first completegame, one-hit shutout by Miami pitcher since J.D. Cockroft in 2003 in final regular season start vs. Georgia Tech...Had best control of any starter...Moved up to Friday night role after Florida series, beginning vs Wright State (Feb. 20).

Sophomore (2014)...

Served as one of team's most reliable relievers, finishing with 31 appearances totaling 49.2 innings...Recorded 2.54 ERA – third-lowest among bullpen regulars...Struck out 36 batters compared to just 11 walks...19 of 31 appearances were of more than one inning...Made six postseason appearances: three in ACC Championship (May 21-24), and three in Coral Gables Regional (May 31-June 2).

Freshman (2013)...

Saw action in 19 games including three starts...Totaled 40.1 innings, fifth-most of any pitcher on staff...Ended season with 4-0 record and 3.12 ERA...Opened season as midweek starter before shifting to bullpen.

CAREER HIGHS

Innings: 9.0, vs. Georgia Tech, 5/14/2015 Hits Allowed: 11, vs. Louisville, 3/7/2015 Runs Allowed: 7, twice (last vs. Louisville, 3/7/2015) Earned Runs Allowed: 5, vs. Louisville, 3/7/2015 Strikeouts: 7, twice (last vs. Georgia Tech, 5/14/2015) Walks: 5, vs. FAU, 2/20/2013

CAREER STATISTICS

YEAR	ERA	W-L	APP	IP	Н	R	ER	BB	SO	B/AVG
2016	1.80	1-0	1	5.0	4	1	1	1	4	.235
2015	2.88	7-2	17	103.0	90	50	33	24	62	.234
2014	2.54	4-0	31	49.2	38	14	14	11	36	.221
2013	3.12	4-0	19	40.1	35	18	14	14	30	.230
CAREER	2.81	16-2	68	198.0	167	83	62	50	132	



Sophomore (2016)...

Dazzled in first career start at Miami, striking out seven batters over six shutout innings to earn a win over Rutgers (Feb. 19).

True Freshman (2015)...

Served as team's top lefthanded reliever in first season and turned in dominant campaign...Recognized with Louisville Slugger Freshman All-America honors from *Collegiate Baseball Newspaper*...Recorded 1.94 ERA in team-leading 37 appearances (lowest among qualifying relievers), totaling 53 strikeouts in 41.2 innings...Held opponents to paltry .182 batting average and finished with 3-2 record...53 strikeouts were most among all relievers and fifth-most on staff... Made two relief appearances in team's series at Florida (Feb. 20-22) with three strikeouts...Had four strikeouts in 2.0 clean innings of relief at North Carolina (March 28)...Totaled four strikeouts in ACC Baseball Championship outing vs. Notre Dame (May 23), where he pitched 2.1 innings...Tossed 2.0 innings in back-to-back NCAA Coral Gables Super Regional games vs. VCU (June 5-6) and combined to strike out five batters...Saw action in all three games of team's run at College World Series, tossing 3.2 combined innings with three combined strikeouts.

High School/Prep...

Selected by Cincinnati Reds in 40th Round of 2014 MLB First-Year Player Draft...Ranked No. 240 national high school prospect by Perfect Game...Helped lead Mater to 2014 state championship...Finished pitching career with 25-4 record and 237 strikeouts...Hit seven home runs with 143 RBI over four seasons, including three home runs and 41 RBI in final year...

CAREER HIGHS

Innings: 6.0, vs. Rutgers, 2/20/2016

Hits Allowed: 3, twice (last vs. Rutgers, 2/20/2016)

Runs Allowed: 2, three times (last vs. Virginia, 5/20/2015)

Earned Runs Allowed: 2, twice (last vs. Virginia, 5/20/2015)

Strikeouts: 6, vs. Rutgers, 2/20/2016

Walks: 2, four times (last vs. Notre Dame, 5/23/2015)

CAREER STATISTICS

CANEEN 3	DIAIIS	1163								
YEAR	ERA	W-L	APP	IP	Н	R	ER	BB	SO	B/AVG
2016	0.00	1-0	1	6.0	3	0	0	0	7	.158
YEAR 2016 2015	1.94	3-2	37	41.2	26	13	9	19	53	.182
CAREER	1.70	4-2	38	47.2	29	13	9	19	60	





STARTING PITCHER PROFILES



Junior (2016)...

Made first start as member of weekend rotation against Rutgers (Feb. 21) and tossed seven shutout innings...Struck out four batters with one walk.

Sophomore (2015)...

Served as one of team's top pitchers in second season, ending year as No. 4 starter and primary left-handed long reliever...Made 23 appearances with 11 starts...Recorded 3.69 ERA and led all pitchers with 80 strikeouts...83.0 innings were third-most among all pitchers...Walked 17 batters...Tied for second on team with seven wins (7-1)...Tossed 7.2 innings with one earned run and nine strikeouts vs. Barry to pick up first win of his season (Feb. 25)...Struck out career-best 11 batters in 7.0 scoreless innings against Stetson (March 11).. Earned sixth win of season with 1.2 innings of relief at Pittsburgh (May 3)... Helped clinch NCAA Coral Gables Regional with 6.0 innings in finale vs. Columbia (June 1)... Made three relief appearances in College World Series (June 13-17), including 2.0 innings in CWS finale vs. Florida (June 17).

Freshman (2014)...

Saw action in 11 games, including three starts...Finished with 18 strikeouts... Recorded career-first start against Villanova (March 5), allowing two runs while striking out career-high eight...Struck out 11 batters in three starts.

High School/Prep...

Earned first-team All-Dade recognition from *Miami Herald* for final two seasons at Westwood Christian...Recorded 5-2 record with 1.85 ERA as senior, guiding WC to first state championship history...Program's all-time record in strikeouts.

CAREER HIGHS

Innings: 7.2, vs. Barry, 2/25/2015 Hits Allowed: 11, vs. FGCU, 3/25/2015 Runs Allowed: 7, vs. FGCU, 3/25/2015 Earned Runs Allowed: 5, vs. FGCU, 3/25/2015 Strikeouts: 11, vs. Stetson, 3/11/2015 Walks: 2, three times

CAREER STATISTICS

OMILE LII	J 1 / 1 1 1 0									
YEAR	ERA	W-L	APP	IP	Н	R	ER	BB	SO	B/AVG
2016	0.00	1-0	1	7.0	2	0	0	1	4	.087
2015	3.69	7-1	23	83.0	88	37	34	17	80	.275
2016 2015 2014	6.30	0-1	11	20.0	22	16	14	10	18	.282
CAREER	3.93	8-2	35	110.0	112	53	48	28	102	









2016 Miami Hurricanes Baseball Overall Statistics for Miami (FL) (as of Feb 21, 2016) (All games Sorted by Batting avg)



Record: 3-0 Home: 3-0 Away: 0-0 ACC: 0-0


Player	avg	gp-gs	ab	r	h	2b	3b	hr	rbi	tb	slg%	bb	hp	so g	gdp	ob%	sf	sh	sb-att	ро	а	e fld%
Johnny Ruiz	.667	3-3	9	1	6	1	0	0	5	7	.778	2	0	0	0	.667	1	0	1-1	5	4	0 1.000
Christopher Barr	.364	3-3	11	1	4	0	1	0	3	6	.545	0	1	2	0	.385	1	0	1-1	22	4	0 1.000
Willie Abreu	.333	3-3	9	2	3	1	0	1	3	7	.778	2	0	3	0	.455	0	1	0-0	7	0	0 1.000
Zack Collins	.286	3-3	7	2	2	0	0	0	0	2	.286	5	0	2	1	.583	0	0	0-0	20	2	1 .957
Romy Gonzalez	.273	3-3	11	2	3	2	0	0	0	5	.455	0	0	3	0	.273	0	0	0-0	1	5	1 .857
Carl Chester	.273	3-3	11	2	3	0	0	0	1	3	.273	1	0	3	0	.333	0	1	0-0	11	0	0 1.000
Edgar Michelangeli	.182	3-3	11	1	2	0	0	0	0	2	.182	0	0	4	2	.182	0	1	0-0	1	5	0 1.000
Jacob Heyward	.125	3-3	8	3	1	0	0	0	1	1	.125	4	0	3	0	.417	0	0	0-0	5	0	1 .833
Peter Crocitto	.500	1-1	4	0	2	0	0	0	0	2	.500	0	0	1	0	.500	0	0	0-0	0	0	0 .000
Randy Batista	.000	2-2	5	0	0	0	0	0	0	0	.000	0	1	2	1	.167	0	1	0-1	4	3	0 1.000
Joe Gomez	.000	1-0	1	0	0	0	0	0	0	0	.000	0	0	1	0	.000	0	0	0-0	3	0	0 1.000
Ryan Alvarez	.000	1-0	0	0	0	0	0	0	0	0	.000	0	0	0	0	.000	0	0	0-0	0	0	0 .000
Barry Buchowski	.000	1-0	0	0	0	0	0	0	0	0	.000	0	0	0	0	.000	0	0	0-0	0	0	0 .000
Totals	.299	3	87	14	26	4	1	1	13	35	.402	14	2	24	4	.400	2	4	2-3	81	29	3 .973
Opponents	.136	3	88	2	12	2	0	1	1	17	.193	7	2	24	1	.216	0	2	1-2	72	26	5 .951

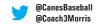
LOB - Team (23), Opp (16). DPs turned - Team (1), Opp (4).

(All games Sorted by Earned run avg)

Player	era	w-l	app gs	сg	sho	sv	ip	h	r	er	bb	so	2b	3b	hr	b/avg	wp	hp	bk s	sfa s	<u>sha</u>
Danny Garcia	0.00	1-0	1 1	0	0/0	0	7.0	2	0	0	1	4	0	0	0	.087	0	0	0	0	0
Michael Mediavilla	0.00	1-0	1 1	0	0/1	0	6.0	3	0	0	0	7	0	0	0	.158	0	1	0	0	0
Frankie Bartow	0.00	0-0	2 0	0	0/1	0	3.0	2	0	0	1	1	1	0	0	.222	0	0	0	0	1
Thomas Woodrey	1.80	1-0	1 1	0	0/0	0	5.0	4	1	1	1	4	1	0	1	.235	0	1	0	0	1
Cooper Hammond	0.00	0-0	2 0	0	0/1	0	2.0	0	0	0	0	2	0	0	0	.000	0	0	0	0	0
Bryan Garcia	0.00	0-0	2 0	0	0/1	2	2.0	0	0	0	1	3	0	0	0	.000	0	0	0	0	0
Andrew Cabezas	0.00	0-0	1 0	0	0/0	0	1.0	0	0	0	1	0	0	0	0	.000	0	0	0	0	0
Keven Pimentel	9.00	0-0	1 0	0	0/0	0	1.0	1	1	1	2	3	0	0	0	.250	1	0	0	0	0
Totals	0.67	3-0	3 3	0	1/1	2	27.0	12	2	2	7	24	2	0	1	.136	1	2	0	0	2
Opponents	2.62	0-3	3 3	0	0/0	0	24.0	26	14	7	14	24	4	1	1	.299	0	2	0	2	4

Pickoffs - Team (2), Mediavilla 1, Woodrey, T. 1.















Player	С с	ро	а	е	fld%	dp	sba	csb	sba%	pb	ci
Christopher Barr	26	22	4	0	1.000	1	0	0		0	0
Carl Chester	11	11	0	0	1.000	0	0	0		0	0
Johnny Ruiz	9	5	4	0	1.000	1	0	0		0	0
Randy Batista	7	4	3	0	1.000	0	0	0		0	0
Willie Abreu	7	7	0	0	1.000	0	0	0		0	0
Edgar Michelangeli	6	1	5	0	1.000	1	0	0		0	0
Joe Gomez	3	3	0	0	1.000	0	0	0		0	0
Frankie Bartow	2	1	1	0	1.000	0	0	0		0	0
Thomas Woodrey	2	0	2	0	1.000	0	0	1	.000	0	0
Michael Mediavilla	2	0	2	0	1.000	0	1	0	1.000	0	0
Danny Garcia	1	0	1	0	1.000	0	0	0		0	0
Andrew Cabezas	1	1	0	0	1.000	0	0	0		0	0
Zack Collins	23	20	2	1	.957	0	1	0	1.000	0	0
Romy Gonzalez	7	1	5	1	.857	0	0	0		0	0
Jacob Heyward	6	5	0	1	.833	0	0	0		0	0
Bryan Garcia	0	0	0	0	.000	0	0	0		0	0
Ryan Alvarez	0	0	0	0	.000	0	0	0		0	0
Peter Crocitto	0	0	0	0	.000	0	0	0		0	0
Barry Buchowski	0	0	0	0	.000	0	0	0		0	0
Cooper Hammond	0	0	0	0	.000	0	0	0		0	0
Keven Pimentel	0	0	0	0	.000	0	0	0		0	0
Totals	113	81	29	3	.973	1	1	1	.500	0	0
Opponents	103	72	26	5	.951	4	2	1	.667	0	0

Hitting minimums - 3 Games 3 AB Pitching minimums - 1 Games 1.0 IP/Game







2015 Miami Hurricanes Baseball Overall Statistics for Miami (FL) (as of Jun 18, 2015) (All games Sorted by Batting avg)



Record: 50-17 Home: 36-5 Away: 11-9 Neutral: 3-3 ACC: 23-8


Player	avg	gp-gs	ab	r	h	2b	3b	hr	rbi	tb	slg%	bb	hp	so	gdp	ob%	sf	sh	sb-att	ро	а	е	fld%
George Iskenderian	.364	67-67	250	71	91	15	2	3	55	119	.476	40	7	41	4	.458	4	4	23-25	113	167	18	.940
David Thompson	.328	67-67	253	59	83	18	2	19	90	162	.640	43	9	29	9	.434	6	3	1-4	128	111	13	.948
Jacob Heyward	.327	56-22	110	37	36	4	0	4	24	52	.473	20	3	32	1	.440	1	2	7-9	49	3	1	.981
Garrett Kennedy	.320	64-59	222	53	71	11	1	7	51	105	.473	39	8	28	5	.435	2	4	1-1	254	28	2	.993
Christopher Barr	.306	61-58	206	44	63	7	5	1	32	83	.403	25	8	43	4	.397	3	16	14-14	500	27	4	.992
Brandon Lopez	.303	49-47	165	29	50	9	2	0	23	63	.382	29	4	26	1	.417	1	5	1-2	54	138	11	.946
Zack Collins	.302	66-66	242	61	73	14	5	15	70	142	.587	57	8	64	4	.445	3	0	7-8	255	31	2	.993
Willie Abreu	.288	66-66	229	44	66	10	1	6	47	96	.419	27	8	41	5	.381	1	5	4-4	111	8	0	1.000
Ricky Eusebio	.286	67-67	231	70	66	15	2	2	29	91	.394	52	21	40	3	.454	2	7	19-27	152	1	0	1.000
Carl Chester	.267	64-47	191	37	51	10	1	5	25	78	.408	18	9	45	3	.355	2	6	11-14	72	4	5	.938
Peter Crocitto	.389	14-0	18	4	7	4	0	0	4	11	.611	1	0	4	0	.421	0	0	0-0	14	1	0	1.000
Sebastian Diaz	.364	7-3	11	3	4	0	0	0	3	4	.364	1	0	6	0	.385	1	0	1-1	7	5	3	.800
Johnny Ruiz	.315	47-21	108	16	34	3	1	0	19	39	.361	8	0	21	1	.356	2	3	0-0	50	79	3	.977
Malik Rosier	.294	14-0	17	3	5	0	0	1	3	8	.471	1	1	4	1	.368	0	0	0-0	4	0	1	.800
Justin Smith	.237	24-3	38	6	9	1	0	0	1	10	.263	5	3	14	0	.370	0	0	0-0	8	0	0	1.000
Edgar Michelangeli	.231	36-10	65	10	15	4	0	0	6	19	.292	11	0	17	2	.338	1	2	1-1	28	28	3	.949
Totals	.307	67	2356	547	724	125	22	63	482	1082	.459	377	89	455	43	.417	29	57	90-110	1824	726	76	.971
Opponents	.238	67	2255	264	537	85	10	30	227	732	.325	210	48	517	44	.314	16	42	38-62	1750	640	109	.956

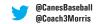
LOB - Team (614), Opp (483). DPs turned - Team (52), Opp (53). CI - Team (0), Opp (3).

(All games Sorted by Earned run avg)

	I					- 1		_				- 1			_	1		_		_	_
Player	era	w-l	app gs	cg	sho	sv	ip	h	r	er	bb	so	2b	<u>3b</u>	hr	b/avg	wp	hp	bk s	sfa :	<u>sha</u>
Thomas Woodrey	2.88	7-2	17 17	1	1/1	0	103.0	90	50	33	24	62	15	5	11	.234	0	9	2	3	9
Andrew Suarez	3.48	9-2	16 15	0	0/2	0	85.1	87	44	33	22	78	11	0	4	.264	2	4	1	2	5
Danny Garcia	3.69	7-1	23 11	0	0/2	0	83.0	88	37	34	17	80	11	2	6	.275	4	6	0	1	3
Enrique Sosa	4.35	7-5	17 17	0	0/2	0	80.2	79	43	39	31	71	11	1	7	.256	8	8	0	4	3
Andy Honiotes	0.00	0-0	7 0	0	0/1	0	8.1	4	0	0	6	8	0	0	0	.154	0	1	0	0	0
Daniel Briggi	1.76	1-0	22 0	0	0/2	0	30.2	13	6	6	15	26	5	0	1	.130	1	1	0	0	1
Jesse Lepore	1.93	0-0	10 0	0	0/3	0	14.0	13	5	3	7	10	1	0	0	.236	1	0	1	0	0
Michael Mediavilla	1.94	3-2	37 0	0	0/1	0	41.2	26	13	9	19	53	9	0	0	.182	5	3	0	2	4
Cooper Hammond	2.25	5-1	37 0	0	0/2	2	40.0	40	12	10	9	30	4	0	0	.260	1	5	0	0	4
Sam Abrams	2.38	2-0	16 0	0	0/2	0	22.2	19	6	6	11	19	5	0	0	.241	0	3	0	2	3
Bryan Garcia	2.50	6-2	35 0	0	0/1	10	39.2	29	12	11	20	38	5	0	0	.212	5	3	0	0	6
Daniel Sayles	4.50	0-0	7 1	0	0/1	0	4.0	5	3	2	1	1	0	1	0	.313	0	0	0	0	0
Ryan Otero	4.70	0-0	14 2	0	0/1	1	23.0	19	13	12	7	12	4	1	0	.218	2	4	0	2	0
Derik Beauprez	5.62	3-2	19 4	0	0/2	0	32.0	25	20	20	21	29	4	0	1	.216	6	1	1	0	3
Totals	3.15	50-17	67 67	1	8/7	13	608.0	537	264	213	210	517	85	10	30	.238	35	48	5	16	41
Opponents	6.93	17-50	67 67	1	1/1	5	583.1	724	547	449	377	455	125	22	63	.307	87	89	2	29	56

PB - Team (6), Collins 4, Kennedy, G. 2, Opp (20). Pickoffs - Team (17), Garcia, D. 4, Collins 4, Suarez, A. 3, Kennedy, G. 2, Woodrey, T. 2, Mediavilla 1, Abrams, S. 1, Opp (13).











2015 Miami Hurricanes Baseball Overall Statistics for Miami (FL) (as of Jun 18, 2015) (All games Sorted by Fielding pct)



Player	С	ро	а	е	fld%	dр	sba	csb	sba%	pb	ci
Ricky Eusebio	153	152	1	0	1.000	1	0	0		0	0
Willie Abreu	119	111	8	0	1.000	1	0	0		0	0
Thomas Woodrey	19	5	14	0	1.000	0	1	4	.200	0	0
Peter Crocitto	15	14	1	0	1.000	0	0	0		0	0
Cooper Hammond	9	1	8	0	1.000	0	10	2	.833	0	0
Michael Mediavilla	9	2	7	0	1.000	0	1	3	.250	0	0
Justin Smith	8	8	0	0	1.000	0	0	0		0	0
Sam Abrams	6	1	5	0	1.000	0	2	0	1.000	0	0
Ryan Otero	5	3	2	0	1.000	0	2	0	1.000	0	0
Daniel Briggi	4	1	3	0	1.000	0	0	0		0	0
Daniel Sayles	2	0	2	0	1.000	1	2	0	1.000	0	0
Jesse Lepore	1	0	1	0	1.000	0	0	0		0	0
Andy Honiotes	1	0	1	0	1.000	0	0	2	.000	0	0
Zack Collins	288	255	31	2	.993	1	26	8	.765	4	0
Garrett Kennedy	284	254	28	2	.993	0	12	11	.522	2	0
Christopher Barr	531	500	27	4	.992	41	0	0		0	0
Jacob Heyward	53	49	3	1	.981	0	0	0		0	0
Johnny Ruiz	132	50	79	3	.977	15	0	0		0	0
Edgar Michelangeli	59	28	28	3	.949	10	0	0		0	0
David Thompson	252	128	111	13	.948	12	0	0		0	0
Brandon Lopez	203	54	138	11	.946	27	0	0		0	0
George Iskenderian	298	113	167	18	.940	30	0	0		0	0
Carl Chester	81	72	4	5	.938	0	0	0		0	0
Danny Garcia	25	2	21	2	.920	1	1	4	.200	0	0
Enrique Sosa	9	2	6	1	.889	0	4	5	.444	0	0
Andrew Suarez	18	2	13	3	.833	1	7	3	.700	0	0
Derik Beauprez	11	5	4	2	.818	0	7	0	1.000	0	0
Bryan Garcia	11	1	8	2	.818	1	1	1	.500	0	0
Sebastian Diaz	15	7	5	3	.800	2	0	0		0	0
Malik Rosier	5	4	0	1	.800	0	0	0		0	0
Totals	2626	1824	726	76	.971	52	38	24	.613	6	0
Opponents	2499	1750	640	109	.956	53	90	20	.818	20	3

Hitting minimums - 49 Games 3 AB Pitching minimums - 1 Games 1.0 IP/Game







2016 Miami Hurricanes Baseball Rutgers at #6 Miami (FL)



Feb 19, 2016 at Coral Gables, Fla. (Alex Rodriguez Park)

Rutgers 1 (0-1)

Miami (FL) 4 (1-0)

Player	ab	r	h	rbi	bb	so	ро	а	lob	Player	ab	r	h	rbi	bb	so	ро	а	lob
Devish, R.J. c	2	0	0	0	1	0	9	0	0	Carl Chester cf	2	0	0	0	1	1	4	0	0
Carter, Mike cf	2	0	1	0	0	0	1	0	0	Christopher Barr 1b	2	1	1	1	0	0	9	2	0
Harris, Jawuan cf	1	0	0	0	0	1	1	0	2	Zack Collins c	4	0	0	0	0	2	5	0	1
Martinez, Mike ph/cf	1	0	0	0	0	0	1	0	0	Jacob Heyward If	3	1	1	0	1	1	2	0	0
Marcinczyk, Tom rf	4	0	0	0	0	0	0	0	2	Willie Abreu rf	3	1	2	2	0	1	3	0	0
Freeman, Milo 3b	4	0	1	0	0	1	0	0	1	Edgar Michelangeli 2b	3	0	2	0	0	0	1	5	2
Suseck, Chris 1b	4	0	1	0	0	0	3	1	0	Johnny Ruiz ss	2	0	0	1	1	0	2	2	0
Matera, Nick dh	3	0	0	0	0	1	0	0	1	Peter Crocitto dh	4	0	2	0	0	1	0	0	1
Walker, Kyle ph	1	0	0	0	0	0	0	0	0	Romy Gonzalez 3b	3	1	1	0	0	2	0	2	0
Jennings, John 2b	2	1	2	1	2	0	3	1	0	Thomas Woodrey p	0	0	0	0	0	0	0	2	0
Rosa, Gaby ss	3	0	0	0	0	2	2	2	1	Frankie Bartow p	0	0	0	0	0	0	1	0	0
Bowerbank, Luke If	3	0	0	0	0	0	3	1	0	Cooper Hammond p	0	0	0	0	0	0	0	0	0
Brey, Howie p	0	0	0	0	0	0	1	2	0	Bryan Garcia p	0	0	0	0	0	0	0	0	0
Herrmann, Max p	0	0	0	0	0	0	0	0	0	Totals	26	4	9	4	3	8	27	13	7
Brito, Serafino p	0	0	0	0	0	0	0	1	0										
Totals	30	1	5	1	3	5	24	8	7										

Score by Innings	1	2	3	4	5	6	7	8	9	R	Н	_ <u>E</u>
Rutgers	0	0	1	0	0	0	0	0	0	1	5	2
Miami (FL)	1	0	0	1	1	0	0	1	Χ	4	9	1

E - Marcinczyk(1); Herrmann(1); Heyward, J.(1). DP - Rutgers 1; Miami (FL) 1. LOB - Rutgers 7; Miami (FL) 7. 2B - Freeman(1); Jennings(1); Gonzalez, R.(1). HR - Jennings(1); Abreu, W.(1). HBP - Devish; Barr, C.. SH - Rosa(1); Chester, C.(1); Abreu, W.(1); Michelangeli(1). SF - Barr, C.(1); Ruiz, J.(1). CS - Suseck(1).

Rutgers	ip	h	r	er	bb	so	ab	bf	np	Miami (FL)	ip	h	r	er	bb	so	ab	bf	np
Brey, Howie	6.0	8	3	3	1	7	23	26	97	Thomas Woodrey	5.0	4	1	1	1	4	17	20	91
Herrmann, Max	1.0	0	1	0	2	1	2	6	23	Frankie Bartow	2.0	1	0	0	1	0	6	7	16
Brito, Serafino	1.0	1	0	0	0	0	1	3	7	Cooper Hammond	1.0	0	0	0	0	0	4	4	14
										Bryan Garcia	1.0	0	0	0	1	1	3	4	22

Win - Woodrey, T. (1-0). Loss - Brey (0-1). Save - Garcia, B. (1). HBP - by Woodrey, T. (Devish); by Herrmann (Barr, C.). Pitches/strikes: Brey 97/65; Herrmann 23/11; Brito 7/6; Woodrey, T. 91/54; Bartow, F. 16/9; Hammond, C. 14/10; Garcia, B. 22/14.

Umpires - HP: Matthew Hensel 1B: Ryan Additon 3B: Arthur Thigpen

Start: 7:05 p.m Time: 2:28 Attendance: 3299

Herrmann faced 2 batters in the 8th.











2016 Miami Hurricanes Baseball Rutgers at #6 Miami (FL)



Feb 20, 2016 at Coral Gables, Fla. (Alex Rodriguez Park)

Rutgers 0 (0-2)

Miami (FL) 2 (2-0)

Player	ab	r	h	rbi	bb	so	ро	а	lob	Player	ab	r	h	rbi	bb	so	ро	а	lob
Devish, R.J. c	3	0	1	0	0	2	9	2	0	Carl Chester cf	4	0	1	1	0	1	2	0	0
Marcinczyk, Tom rf	4	0	0	0	0	2	3	0	0	Christopher Barr 1b	4	0	1	0	0	2	8	1	0
Freeman, Milo dh	3	0	1	0	0	1	0	0	0	Zack Collins c	1	1	1	0	3	0	11	2	0
Martinez, Mike pr/dh	1	0	0	0	0	0	0	0	0	Jacob Heyward If	3	0	0	0	1	1	1	0	3
Suseck, Chris 3b	2	0	0	0	0	0	0	2	1	Willie Abreu rf	3	0	0	0	1	1	2	0	2
Jennings, John 2b	3	0	0	0	0	1	3	3	0	Johnny Ruiz ss	3	0	2	1	1	0	1	1	0
Harris, Jawuan cf	3	0	0	0	0	2	1	0	1	Edgar Michelangeli dh	4	0	0	0	0	2	0	0	0
Rosa, Gaby ss	3	0	2	0	0	0	1	1	0	Romy Gonzalez 3b	4	1	1	0	0	0	0	1	3
Walker, Kyle 1b	3	0	0	0	0	2	6	1	1	Randy Batista 2b	1	0	0	0	0	1	2	2	1
Bowerbank, Luke If	3	0	0	0	0	2	1	1	0	Michael Mediavilla p	0	0	0	0	0	0	0	2	0
Driscoll, Kyle p	0	0	0	0	0	0	0	0	0	Frankie Bartow p	0	0	0	0	0	0	0	1	0
Scafidi, Dante p	0	0	0	0	0	0	0	0	0	Cooper Hammond p	0	0	0	0	0	0	0	0	0
Shuttle, Reed p	0	0	0	0	0	0	0	0	0	Bryan Garcia p	0	0	0	0	0	0	0	0	0
Totals	28	0	4	0	0	12	24	10	3	Totals	27	2	6	2	6	8	27	10	9

Score by Innings	1	2	3	4	5	6	7	8	9	R	Н	<u>E</u>
Rutgers	0	0	0	0	0	0	0	0	0	0	4	1
Miami (FL)	0	0	0	0	1	0	0	1	Χ	2	6	0

E - Harris(1). DP - Rutgers 1. LOB - Rutgers 3; Miami (FL) 9. 2B - Gonzalez, R.(2). HBP - Devish; Batista, R.. SH - Suseck(1); Batista, R.(1). SB - Devish(1); Barr, C.(1); Ruiz, J.(1). CS - Batista, R.(1).

Rutgers	ip	h	r	er	bb	so	ab	bf	np	Miami (FL)	ip	h	r	er	bb	so	ab	bf	np
Driscoll, Kyle	5.0	5	1	1	4	4	17	22	88	Michael Mediavilla	6.0	3	0	0	0	7	19	20	88
Scafidi, Dante	2.1	1	1	0	2	3	8	11	39	Frankie Bartow	1.0	1	0	0	0	1	3	4	14
Shuttle, Reed	0.2	0	0	0	0	1	2	2	9	Cooper Hammond	1.0	0	0	0	0	2	3	3	17
										Brvan Garcia	1.0	0	0	0	0	2	3	3	11

Win - Mediavilla (1-0). Loss - Driscoll (0-1). Save - Garcia, B. (2).

HBP - by Mediavilla (Devish); by Scafidi (Batista, R.). Pitches/strikes: Driscoll 88/47; Scafidi 39/22; Shuttle

9/5; Mediavilla 88/56; Bartow, F. 14/8; Hammond, C. 17/12; Garcia, B. 11/7.

Umpires - HP: Ryan Additon 1B: Arthur Thigpen 3B: Matthew Hensel

Start: 7:02 p.m Time: 2:23 Attendance: 3047









2016 Miami Hurricanes Baseball Rutgers at #6 Miami (FL)



Feb 21, 2016 at Coral Gables, Fla. (Alex Rodriguez Park)

Rutgers 1 (0-3)

Miami (FL) 8 (3-0)

Player	ab	r	h	rbi	bb	so	ро	а	lob	avg	Player		r	h	rbi	bb	so	ро	a	ob	avg
Suseck, Chris 1b	4	0	0	0	0	2	6	1	2	.100	Carl Chester cf	5	2	2	0	0	1	5	0	0	.273
Marcinczyk, Tom rf	3	1	0	0	1	0	2	0	0	.000	Christopher Barr 1b	5	0	2	2	0	0	5	1	0	.364
Freeman, Milo 3b	3	0	0	0	1	2	1	1	0	.200	Zack Collins c	2	1	1	0	2	0	4	0	0	.286
Matera, Nick c	4	0	1	0	0	0	8	0	0	.143	Joe Gomez ph/c	1	0	0	0	0	1	3	0	1	-
Martinez, Mike cf	4	0	1	0	0	1	3	0	0	.167	Jacob Heyward If	2	2	0	1	2	1	2	0	1	.125
Jennings, John 2b	3	0	0	0	1	1	0	1	1	.250	Barry Buchowski If	0	0	0	0	0	0	0	0	0	-
Rosa, Gaby ss	4	0	0	0	0	1	2	3	2	.200	Willie Abreu rf	3	1	1	1	1	1	2	0	3	.333
Sclafani, Carmen dh	3	0	0	0	0	0	0	0	1	-	Ryan Alvarez rf	0	0	0	0	0	0	0	0	0	-
Harris, Jawuan If	2	0	1	0	0	0	1	1	0	.167	Johnny Ruiz ss	4	1	4	3	0	0	2	1	0	.667
Bowerbank, Luke ph/lf	0	0	0	0	1	0	0	0	0	.000	Edgar Michelangeli dh	4	1	0	0	0	2	0	0	1	.182
O'Reilly, John p	0	0	0	0	0	0	1	1	0	-	Romy Gonzalez 3b	4	0	1	0	0	1	1	2	0	.273
Fleming, Ryan p	0	0	0	0	0	0	0	0	0	-	Randy Batista 2b	4	0	0	0	0	1	2	1	0	.000
Brito, Serafino p	0	0	0	0	0	0	0	0	0	-	Danny Garcia p	0	0	0	0	0	0	0	1	0	-
Romero, Kevin p	0	0	0	0	0	0	0	0	0	-	Andrew Cabezas p	0	0	0	0	0	0	1	0	0	-
Baxter, Kevin p	0	0	0	0	0	0	0	0	0		Keven Pimentel p	0	0	0	0	0	0	0	0	0	
Totals	30	1	3	0	4	7	24	8	6		Totals	34	8	11	7	5	8	27	6	7	

Score by Innings	1	2	3	4	5	6	7	8	9	R	Н	E
Rutgers	0	0	0	0	0	0	0	0	1	1	3	2
Miami (FL)	2	0	0	0	0	2	1	3	Χ	8	11	2

E - Freeman(1); Jennings(1); Collins, Z.(1); Gonzalez, R.(1). DP - Rutgers 2. LOB - Rutgers 6; Miami (FL) 7. 2B - Abreu, W.(1); Ruiz, J.(1). 3B - Barr, C.(1).

Rutgers	ip	h	r	er	bb	so	ab	bf	np	era	Miami (FL)	ip	h	r	er	bb	so	ab	bf	np	era
O'Reilly, John	5.1	4	2	0	2	3	18	20	80	-	Danny Garcia	7.0	2	0	0	1	4	23	24	92	-
Fleming, Ryan	0.1	2	2	2	1	0	3	4	16	-	Andrew Cabezas	1.0	0	0	0	1	0	3	4	16	-
Brito, Serafino	1.1	2	1	1	2	3	6	8	34	3.86	Keven Pimentel	1.0	1	1	1	2	3	4	6	28	-
Romero, Kevin	0.2	3	3	0	0	1	6	6	29	-											
Baxter, Kevin	0.1	0	0	0	0	1	1	1	6	-											

Win - Garcia, D. (1-0). Loss - O'Reilly (0-1). Save - None.

WP - Pimentel, K.. Pitches/strikes: O'Reilly 80/49; Fleming 16/9; Brito 34/20; Romero 29/16; Baxter 6/3; Garcia, D. 92/57; Cabezas, A. 16/10; Pimentel, K. 28/13.

Umpires - HP: Arthur Thigpen 1B: Matthew Hensel 3B: Ryan Additon

Start: 12:02 pm Time: 2:52 Attendance: 2888





