#Ca	anesVB	ATHLETIC OFFICE (30	CS CON 05) 284	UNIVERSITY OF MIAMI ATHLETIC COMMUNICATIONS FLORIDA • PHONE (732) 284-3244 • FAX (305) 284-2807 MMUNICATIONS DIRECTOR (VOLLEYBALL) • JIMMY GILL 4-3249 • CELL (786) 422-4029 • E-MAIL: jgill@miami.edu ricanesports.com • @CanesVB • @hurricanesports
For Rele	ease: Sept. 27, 2012			NCAA Appearances: 2002, 2009, 2010, 2011; All-Time Record: 403-240-1 (.626)
SCHED August	DULE/RESULTS Overall: 10-3	ACC: 2-1		RV <b>MIAMI HURRICANES</b> (10-3, 2-1 ACC) Head Coach: Nicole Lantagne Welch (Maryland, 1994) Career Record: 228-117 (12th season), Record at UM: Same,
Hurrican	ne Invitational - Coral			** Record vs. DU: 5-10, Record vs. WF: 10-4
Fri. 24	WOFFORD	Coral Gables, Fla.	W, 3-0	
Fri. 24	MISSISSIPPI	Coral Gables, Fla.	W, 3-2	2
Sat. 25	RUTGERS	Coral Gables, Fla.	W, 3-0	
Sat. 25	SAMFORD	Coral Gables, Fla.	W, 3-1	L Head Coach: Jolene Nagel (14th season), Record vs. UM: 10-5 Series Record: Duke leads, 10-5
	Classic - Normal, Ill.	N 1 11		Last Masting Miami 2, Duke 0 (Neu 10, 2011 at Dukem N.C.)
Fri. 31	vs. Oregon State	Normal, III.	W, 3-1	Broadcast: Canes All Access (premium); Radio: WVUM
Septem		Normal	1 2 4	
Sat. 1	at Illinois State	Normal, III.	L, 3-1	
Sat. 1 Fri. 7	vs. Presbyterian	Normal, III.	W, 3-0	
	6 FLORIDA STATE*	Coral Gables, Fla.	W, 3-1	Head Coach: Heather Kahl Holmes (Eighth season), Record vs. UM: 4-9
	e Tournament - Louisv		W/ 2 1	Series Becard: Migmi loads 10.4
Fri. 14 Sat. 15	vs. UNLV	Louisville, Ky.	W, 3-1	Last Meeting: Miami 3, Wake Forest 1 (Nov. 12, 2011 at Winston-Salem, N.C.)
	vs. Middle Tenn.	Louisville, Ky.	W, 3-1	
Sat. 15 Fri. 21	at 12 Louisville at Virginia*	Louisville, Ky. Charlottesville, Va.	L, 3-1 W, 3-0	
Sun. 23	at Virginia at Virginia Tech*	Blacksburg, Va.	L, 0-3	
Fri. 28	DUKE*	Coral Gables, Fla.	7 p.m.	
	WAKE FOREST*	Coral Gables, Fla.	1 p.m.	· last five matches
October	r		-	<ul> <li>Last weekend, UM defeated Virginia behind a balanced attack with Caitilin Donahoe registering 27</li> </ul>
Fri. 5	NC STATE*	Coral Gables, Fla.	7 p.m.	The Upperior of the second and 20 periors in each and how fall at Vieniais. Task to second an eight protok prime in a
Sun. 7	NORTH CAROLINA*	,	1 p.m.	streak over the Hokies
Fri.12	at Maryland*	College Park, Md.	7 p.m.	• The Canes won both home and away against the Blue Devils and Demon Deacons last season, only
	at Boston College*	Chestnut Hill, Mass.		
Fri. 19	at Clemson*	Clemson, S.C.	7 p.m.	• Miami ranks in the ton 1() nationally in both assists (sixth 13.81) and kills (seventh 11.75) ner set
	at Georgia Tech*	Atlanta, Ga.	1 p.m.	• NC State and Georgia Tech are both 3-0 in the ACC, while UM and three other teams are right behind
Fri. 26		Coral Gables, Fla.	6 p.m.	
	VIRGINIA*	Coral Gables, Fla.	1 p.m.	<ul> <li>This is the second of 10 straight weekends in conference play, as the team went 8-2 against non- conference opponents</li> </ul>
Novemb			7	• UM is ranked first in the ACC in kills (14.75/set), digs (17.79/set) and assists (13.81/set) - also second
Fri. 2	at North Carolina*	Chapel Hill, N.C.	7 p.m.	
Sun. 4	at NC State*	Raleigh, N.C.	1 p.m.	
Fri. 9	at Wake Forest*	Winston-Salem, N.C.6:	-	The Canes started ACC play with arguably the best regular win in program history over thep-No. 6
Sat. 10	at Duke*	Durham, N.C.	7 p.m.	Florida State, the highest ranked team it has ever defeated - the match set a new attendance record
Fri. 16	BOSTON COLLEGE*		7 p.m.	
Sun. 18		Coral Gables, Fla.	1 p.m.	Alox Johnson was named the ACC Player of the Week on Sent. 10 after posting 16 kills and 16 digs
Fri. 23 Decemb	at Florida State*	Tallahassee, Fla.	1 p.m.	in the 3-1 win over FSU - she was also honored nationally as a Top Performer by the Collegiate Vol-
TBD	NCAA Tournament		TBD	
				<ul> <li>set (171 total)</li> <li>Nrithya Sundararaman and Ryan Shaffer are second in the ACC with 10.84 assists/set and 4.77 digs/</li> </ul>
	s Eastern			set, respectively, while Alexis Mourning ranks third at 1.28 blocks/set
	APS indicates home m	natches		• The Hurricanes have won their last 14 neutral site contests, but are 1-3 in true road contests this
* - ACC I	Match			season (UM went 10-4 on the road in 2011)
				<ul> <li>UM is 40-24 (.625) all-time against teams from the state of North Carolina</li> <li>The Canes won two of three at the Redbird Classic, as Taylor Hollins (43 kills, 37 digs) and Ryan Shaf-</li> </ul>
Ranking	s according to AVCA/0	CBS poll at time of ma	atch	fer (65 digs) were named to the all-tournament team
				• Miami started the season winning all four matches at the Hurricane Invitational, including coming
				<ul> <li>back to defeat Ole Miss after trailing 2-0</li> <li>Alex Johnson won MVP at the Hurricane Invitational after racking up 48 kills on a 421 hitting per-</li> </ul>
				<ul> <li>Alex Johnson won MVP at the Hurricane Invitational after racking up 48 kills on a .421 hitting per- centage; Taylor Hollins and Alexis Mourning were named all-tournament</li> </ul>
				<ul> <li>Miami was predicted to finish fifth by the ACC coaches in a preseason poll</li> </ul>

- Miami was predicted to finish fifth by the ACC coaches in a preseason poll Alex Johnson and Emani Sims were selected Preseason All-ACC ٠
- •
- The recruiting class was ranked No. 27 in the nation according to PrepVolleyball.com Miami has received votes in every AVCA Coaches Poll this season, moving to as high as the first spot • out of the Top 25

# **AVCA DIVISION I COACHES POLL**

	(Sept	. 24)		
<u>#</u>	<u>School</u>	Points	<u>Record</u>	<u>Last</u>
1	Penn State (34)	1447	12-1	4
2	Oregon (16)	1370	11-0	8
3	USC (3)	1363	13-1	2
4	UCLA (3)	1314	9-2	1
5	Washington (3)	1288	11-0	5
6	Nebraska	1048	9-2	3
7	Stanford (1)	1177	10-2	6
8	Hawai'i	1049	10-2	7
9	Texas	1023	9-3	9
10	Minnesota	943	11-2	12
11	BYU	850	14-0	16
12	Florida	791	9-2	13
13	Purdue	689	11-2	17
14	Florida State	681	10-2	15
15	Kansas State	656	13-1	11
16	Sandiego	617	10-2	18
17	Louisville	595	12-2	10
18	Pepperdine	554	10-4	14
19	Iowa State	391	7-4	19
20	Dayton	305	10-4	22
21	Illinois	272	7-5	20
22	Ohio State	223	10-4	23
23	Western Kentucky	188	16-3	24
24	Michigan State	112	13-1	25
25	Tennessee	94	9-4	21

# NUMERICAL ROSTER

#	Name	Pos.	Ht.	Yr.	Hometown/HS/College
1	Alex Johnson	RS	6-0	JR	Tallahassee, Fla./Leon
3	Taylor Hollins	ОН	5-9	JR	Long Beach, Calif./Lakewood
4	Alexis Mourning	MB	6-1	SO	Arlington, Texas/Martin
5	Eryn Croft	ОН	5-8	R-FR	Gainesville, Fla./Gainesville
6	Julia Giampaolo	DS	5-8	JR	Torrington, Conn./Torrington
7	Mariel Schofield	DS	5-6	JR	Monrovia, Md./Urbana
8	Awele Nwaeze	MB	6-1	FR	Raleigh, N.C./Millbrook
9	Kelsie Groot	OH	6-1	FR	Irvine, Calif./Northwood
10	Ryan Shaffer	L	5-7	JR	San Jose, Calif./Archbishop Mitty
<u>11</u>	Blair Fuentez	S/H	6-0	SO	Ridgewood, N.J./Ridgewood
14	Misty Ma'a	OH	6-1	FR	Kaneohe, Hawaii/Kamehameha
15	Caitilin Donahoe	S	6-0	FR	Pompano Beach, Fla./Cardinal Gibbons
16	Emani Sims	MB	5-11	R-SO	Glenview, Ill./Glenbrook South
21	Savanah Leaf	ОН	6-0	SO	San Anselmo, Calif./Marin Academy/San Jose St.
23	Nrithya Sundararaman	S	A5-10	SR	Naperville, Ill./Naperville

Head Coach - Nicole Lantagne Welch (Maryland, 1994), 12th Season Asst. Coach - Kolby O'Donnell (Lees-McRae, 2006), First Season Asst. Coach - Lee Nelson (UC Santa Barbara, 1991), First Season Volunteer Asst. - Joe Cameron (Pittsburgh, 2009), First Season

**PRONUNCIATION GUIDE...** 

#6	Gi-amp-pau	l-o
#8	A-way-le Na	-waz-ee
#10	Shaff-er	
#11	Fu-went-ez	
#14	Ma-ah	Hometown: Con-o-hey
#23	Nith-e-uh Su	ın-da-ra-ra-man

## THE LAST TIME

### NOV. 10, 2011: UM 3, DU 0

DURHAM, N.C. - The University of Miami volleyball team eclipsed the .300 hitting mark for the eighth time this season Thursday night as the Hurricanes took down homestanding Duke by a 3-0 count inside Cameron Indoor Stadium. UM took the win on scores of 25-12, 25-16 and 25-15.

Miami (22-3, 13-3 Atlantic Coast Conference) hit .333 in the match and limited the Blue Devils to just a .074 clip on the night. For the Blue Devils, the hitting percentage was a season-low mark in ACC play.

Duke (17-8, 11-5 ACC) did not put a single player in double figures for kills as it was Jeme Obeime leading the way for the Blue Devils with seven, followed by Amanda Robertson with six.

In earning their seventh consecutive win, the Hurricanes trailed for a total of four service points on the night, all of them early-on in the first and second set.

Senior middle blocker Ali Becker registered a team season-best .700 hitting percentage, also a careerhigh for the Katy, Texas native, in placing a matchhigh 15 kills on 20 swings against just a single error. She would go on to add two digs and three blocks. Senior All-America outside hitter Lane Carico posted a season-high .433 clip in collecting her teamhigh 19th double-double - and upping her career total to a school-best 89 double-double performances for her career - by putting down 14 kills and sprawling out for 13 digs.

Redshirt freshman middle blocker Emani Sims also eclipsed the .400 hitting mark for the Hurricanes, recording seven kills on 14 attacks for a .429 hitting percentage. Redshirt senior setter Katie Gallagher, this week's Co-ACC Player of the Week, also notched a double-double effort with a match-high 34 assists and bringing in 10 digs.

Sophomore right side Alex Johnson sparked the UMiami defense with 14 digs as classmates Ryan Shaffer (12) and Taylor Hollins (11) also added solid defensive performances from the back row.

#### NOV. 12, 2011: UM 3, WF 1

WINSTON-SALEM, N.C. - Five University of Miami players reached double figures in kills to help lead the Hurricanes past homestanding Wake Forest, 3-1, inside Reynolds Gymnasium in an Atlantic Coast Conference volleyball matchup on Saturday.

Miami (23-3, 14-3 Atlantic Coast Conference) picked up its eighth consecutive win with scores of 22-25, 25-16, 25-23, 25-17 and its fourth consecutive victory on the road.

Wake Forest (7-20, 4-13 ACC) took the opening set before the Hurricanes rolled off three straight set wins to retain sole possession of second place in the ACC standings behind in-state rival Florida State.

UMiami senior All-America outside hitter Lane Carico picked up her 20th double-double of the year - eighth consecutive - while hitting at a season-high .457 clip. For Carico, it marked the second consecutive match in which the Manhattan Beach. Calif. native has secured a plus-400 hitting percentage, also doing so against Duke on Friday night.

Carico, a finalist for the Lowe's Senior CLASS Award, led all performers on the night with a match-high tying 16 kills on 35 attacks without committing an error. She also brought in 13 digs while serving out an ace. Redshirt senior outside hitter Christine Williamson registered double digit kills for the fourth time on the campaign with 14, also managing four blocks and two digs.

Sophomore right side Alex Johnson recorded her sixth double-double of the year as she placed 10 kills and sprawled out for 11 digs, all while adding four assists, two service aces and three blocks for the Canes. Also touching double figures were redshirt freshman middle blocker Emani Sims and senior middle blocker Ali Becker each staking 10. Redshirt senior setter Katie Gallagher picked up the third double-double of the night for UMiami with a match-high 52 assists and 11 digs.

For Gallagher, the match represented the fifth time on the year the Winter Park, Fla. native has produced 50-plus assists. Sophomore libero Ryan Shaffer led all players for the Canes with 18 digs. Sims would go on to add a match-high five blocks.

Wake Forest was led by Andrea Beck's 16 kills and three blocks, while teammate Kadija Fornah added 15 kills, 10 digs and two blocks. Carlin Salmon also had 11 kills for the Demon Deacons. Libero Dani Thompson collected 19 digs and teammate Kylie Hargreaves brought in 22 digs.



NICOLE LANTAGNE WELCH 12TH SEASON 228-117 OVERALL 95-70 ACC ALMA MATER: MARYLAND '94

Nicole Lantagne Welch is in her 12th season as head coach of the University of Miami volleyball program. Under her guidance since 2001, the team has posted winning records in nine of the last 11 seasons, including ending the 2010 campaign ranked No. 26 in the RPI polls and No. 28 in the Pablo rankings.

Last season Lantagne Welch guided the Hurricanes to a 26-5 overall record and a 16-4 league mark to finish second in the Atlantic Coast Conference. The Canes spent several weeks in the AVCA Top 25. UM qualified for the NCAA Tournament for the third-straight year, defeating Northern Illinois to advance to the Second Round of the Ames [lowa] Regional. At the end of the campaign, numerous players earned recognition, including Lane Carico becoming the first Hurricane to win ACC Player of the Year. The senior also earned AVCA All-America honors to cap one of the best careers in Miami history.

This past summer, Lantagne Welch traveled to Ohio to work with the A2 program as part of development for Team USA. In addition, two players associated with the program - Ciara Michel and Savanah Leaf - both competed in the Olympic Games for Team GB.

In 2010, Lantagne Welch helped guide the Canes to their second 20-win season in the last three years, and the second consecutive year in which UMiami advanced to the NCAA Tournament. Miami ended the season with a 23-9 overall mark (13-7 Atlantic Coast Conference) and finished third in the conference regular season standings. Along the way, the Hurricanes defeated NCAA Tournament participants Florida State, Middle Tennessee State, Georgia Southern, Wichita State and North Carolina. At the end of the year, Lantagne Welch saw her first-ever AVCA All-American honored in the form of Carico, collecting third team accolades following a record-breaking year. Carico became the first player in school history with 1,000 kills and 1,000 digs in a career, as well as leading the ACC in double-doubles - and later being the only player in the league to amass at least 400 kills and 400 digs on the campaign. Carico and teammate Katie Gallagher each claimed AVCA All-East Region Team honors, while freshman libero Ryan Shaffer set a new school record for digs by a freshman (539 / 4.53 per set). As for Carico, she would also earn her third consecutive All-ACC Team nod and All-East Region honor.

In 2009, Lantagne Welch helped the Hurricanes to their second NCAA Tournament appearance, competing in the Gainesville [Fla.] Regional. UM earned an at-large bid to the NCAA Tournament after holding the 33rd toughest schedule in the nation according to the end-of-year RPI rankings. Earlier in the season, Lantagne Welch guided the Hurricanes to the Hampton Inn & Suites Northern Colorado Classic championship. She would add to her growing list of All-Atlantic Coast Conference student-athletes, as well as All-America honorable mention performers, seeing senior libero Cassie Loessberg and sophomore outside hitter Lane Carico named to both lists. Carico and Loessberg each collected AVCA All-America Honorable Mention selections, while both were tabbed to the AVCA All-East Region Team. During the 2008 campaign, Lantagne Welch led the Hurricanes to a tie for third place in the Atlantic Coast Conference (ACC) standings, and the team's best regular season record since 2002.

During the year, Lantagne Welch collected her 150th career victory when the `Canes defeated NC State, 3-0, on November 21, 2008. It was just two seasons ago that she posted her 100th career victory in the 2006 season-opener for UM with a 3-2 win over Alabama. The 2008 season was special for UM as the team posted a record of 26-6 overall (14-6 ACC), finishing just one match shy of tying for an ACC Championship. Not to be overlooked was Lantagne Welch leading the 'Canes to three in-season tournament titles, including a tournament title at NCAA Tournament participant University of San Francisco as part of the Asics/Coca-Cola Invitational in San Francisco, Calif. For those achievements and more. Lantagne Welch was tabbed ACC Coach of the Year, as well as American Volleyball Coaches Association (AVCA) East Region Coach of the Year. It was her first ACC coaching honor, while being the second AVCA Regional honor, collecting the award in 2002 during Miami's historic run to the Round of 16 in the NCAA Tournament.

Under her guidance, Lantagne Welch would later see freshman Lane Carico named ACC Freshman of the Year, as well as AVCA East Region Freshman of the Year. Carico would go on to be named to the All-ACC Second Team, as well as teammates Angelica Ellis and Genny Mayhew. Carico would represent the firstever ACC Freshman of the Year coached by Lantagne Welch, while Ellis and Mayhew would become the seventh and eighth players in school history to be named to the All-ACC Volleyball Team. Overall, her career at UM is highlighted in part by four seasons with at least 20 wins (2003-04, '08, `10) and a trip to the "Sweet 16" in the Hurricanes' first-ever appearance at the NCAA Tournament in 2002. In her 10 years at the helm in Coral Gables, Lantagne Welch has averaged 19.2 wins per seasons with a career record of 192-109.

#### PIONEERING THE FIRST SEASON

On Feb. 28, 2000, then University of Miami Athletic Director Paul Dee proclaimed the return of women's volleyball as the Hurricanes newest fully funded varsity sport at UM. On Sept. 12, 2000, Dee took the next major step in the evolution of the program by announcing the hiring of Lantagne Welch as head coach of the Hurricanes.

#### A WINNING HISTORY

A native of Encinitas, Calif., Lantagne Welch grew up in a family where volleyball had been a major part of their livelihood. Her parents, Joe and JoAnn, owned and operated a highly regarded volleyball scouting service that evaluated high school players, covering the regions of California, Nevada and Arizona. Lantagne Welch's sister, Jenelle Duvall, was an All-American at the University of Pittsburgh and served as an assistant coach at Northern Arizona and Northern Illinois. She also served as head coach at Metro State College of Denver.

Lantagne Welch played at the University of Maryland from 1990-1993. In her role as a four-year starting setter, she guided the Terrapins to their first-ever Atlantic Coast Conference Championship (ACC) title and an automatic berth to the NCAA Tournament in 1990. As a top collegiate setter, Lantagne Welch garnered First Team All-Atlantic Coast Conference honors in 1992 and '93, and earned Second Team All-ACC accolades in 1991. She would also be named AVCA National Player of the Week (Oct. 12, 1993) following an upset victory over Florida State.

Serving as a team captain through her final two seasons, Lantagne Welch finished her outstanding collegiate career as Maryland's all-time assists, digs and matches played leader. Throughout her career in College Park, Lantagne Welch accumulated various academic honors including ACC Honor Roll and district academic All-America as a senior. She graduated in 1994 with a Bachelor of Science degree in Business Marketing. For her accomplishments as a studentathlete, Lantagne Welch was named to the Atlantic Coast Conference 50th Anniversary Volleyball Team along with five other Terrapins from teams of the 1990s.

Lantagne Welch began her coaching career in 1994 as an assistant coach on the Maryland staff before becoming a graduate assistant coach at Ohio University in 1995. At Ohio, she developed training sessions for setters and assisted in the scouting of opponents and in the development of game plans. Lantagne Welch arrived at Miami after serving as an assistant coach at Texas A&M. During her three seasons there, the Aggies finished ranked in the top 20 and qualified for the NCAA Tournament each season (1997-99). In 1999, Texas A&M advanced to the elite eight of the NCAA Tournament, compiling a 28-6 record and a No. 9 final ranking. Under Lantagne Welch's training, Aggie setter Jenna Moscovic was named the 1999 Big 12 Conference Freshman of the Year and named to the All-American Freshman Team by Volleyball Magazine. As a sophomore, Moscovic was selected to the 2000 All-Big 12 Team and All-District 5 Team. Lantagne Welch also played a major role in bringing the Aggies back-to-back Top 10 recruiting classes. The 1999 class was ranked in the Top 10 by Student Sports Magazine and the 1998 class was ranked sixth by Volleyball Magazine.

In 2002, she married Wesley Paul Welch of Denver City, Texas, in her hometown of Encinitas, Calif. On Dec. 7, 2004, the couple celebrated the birth of their daughter, Riley Jaye and on April 8, 2007, son Ayden Fletcher was born. Lantagne Welch and her family reside in Miami.

<b>RESUME</b> 1994 1995 1997-99 2000-	Asst. Coach Graduate Ass Asst. Coach Head Coach	t. Coach 🤅	Maryland Ohio Texas A&M Miami (FL)		
RECORD					
Year	<u>School</u>	Record	Overall		
2001	Miami	17-7	17-7		
2002	Miami	27-6	44-13		
2003	Miami	22-9	66-22		
2004	Miami	17-9	83-31		
2005	Miami	16-14	99-45		
2006	Miami	12-19	111-64		
2007	Miami	14-17	125-81		
2008	Miami	26-6	151-87		
2009	Miami	18-13	169-100		
2010	Miami	23-9	192-109		
2011	Miami	26-5	218-114		
2012	Miami	10-3	228-117		

### ACC STANDINGS

As of 9/25	С	onf	erence	0	Overall		
School	W	L	PCT.	W	L	PCT.	
NC State	3	0	1.000	13	1	.929	
Georgia Tech	3	0	1.000	11	2	.846	
North Carolina	2	1	.667	11	2	.846	
Florida State	2	1	.667	10	2	.833	
Miami	2	1	.667	10	3	.769	
Virginia Tech	2	1	.667	9	4	.692	
Clemson	1	2	.333	10	4	.714	
Maryland	1	2	.333	9	5	.643	
Boston College	1	2	.333	7	8	.467	
Duke	0	2	.000	9	5	.643	
Wake Forest	0	2	.000	6	8	.429	

# QUICK FACTS

University	
LocationCoral	Gables, Fla./33146
Enrollment	
Founded	
Nickname	Hurricanes
Colors Orange (PMS 1665), Green	(PMS 3435), White
President	Donna E. Shalala
Athletics Director	Shawn Eichorst
Conference	Atlantic Coast
Ticket Office Phone 1-800-GC	-CANES (462-2637)

### Coaching Staff

Head Coach	Nicole Lantagne Welch
Alma Mater	Maryland, 1994
Record at UM	
Career Record	Same
Assistant Coach	Kolby O'Donnell (First Season)
Alma Mater	Lees-McRae, 2006
Assistant Coach	Lee Nelson (First Season)
Alma Mater	UC Santa Barbara, 1991

#### Теат

2011 Record	
ACC Record	16-4 (2nd)
Starters Returning/Lost	3 + libero/4
Lettterwinners Returning/Lost	
Newcomers	5

#### Athletic Communications

Director Volleyball Contact	
Office	
Cell Phone	(786) 422-4029
E-Mail	jgill@miami.edu
Twitter	@jgill027
Mailing Address	5821 San Amaro Drive
	Coral Gables, FL 33146
Volleyball Website	QR Code below



# PROGRAM RECORDS

Kills	5	
1.	Lane Carico (2008-11)1,74	19
2.	Karla Johnson (2002-05) 1,48	34
3.	Valeria Tipiana (2001-04)1,41	1
4.	Francheska Savage (2002-06) 1,32	25
5.	Genny Mayhew (2006-09) 1,01	18
6.	Elizabeth Tyson (2001-04) 1,00	)2
7.	Ciara Michel (2003-07)	52
8.	Marcela Gamarra (2001-02) 84	ł5
9.	Ali Becker (2008-11)83	39
10.	Christine Williamson (2007-11) 80	)8

### Assists

1.	Katie Gallagher (2007-11)5,173
2.	Jill Robinson (2003-06) 4,937
3.	Mallory Jones (2001-04) 2,025
4.	Nrithya Sundararaman (2009-present) 1,645
5.	Margie Young (2002-03) 634
6.	Jamie Gross (2001-04) 554
7.	Bridget Bomhack (2005-08)
8.	Valeria Tipiana (2001-04)254
9.	Cassie Loessberg (2006-09) 217
10.	Alex Johnson (2010 - present) 203

#### Digs

1.	Cassie Loessberg (2006-09)	
2.	Lane Carico (2008-11)	1,715
3.	Jamie Gross (2001-04)	1,621
4.	Ryan Shaffer (2010-present).	1,252
5.	Katie Gallagher (2007-11)	1,221
6.	Jill Robinson (2003-06)	
7.	Valeria Tipiana (2001-04)	
8.	Ann Gallo (2003-06)	
9.	Elizabeth Tyson (2001-04)	808
10.	Genny Mayhew (2006-09)	727

#### Total Blocks

1.	Ciara Michel (2003-07)	573
2.	Karla Johnson (2002-05)	358
3.	Francheska Savage (2002-06)	348
4.	Ali Becker (2008-11)	315
5.	Valeria Tipiana (2001-04)	299
6.	Jill Robinson (2003-06)	270
7.	Angelica Ellis (2005-08)	264
8.	Robin Lewullis (2002-03)	254
9.	Ashley Woods (2004-08)	238
10.	Lici McGee (2006-10)	234

Atlantic Coast2-1BIG EAST2-0BIG South1-0Missouri Valley0-1Mountain West1-0PAC-121-0Southeastern1-0Southern2-0Sun Belt1-0	MIAMI RECORD VS. CONFERENCES	
BIG South1-0Missouri Valley0-1Mountain West1-0PAC-121-0Southeastern1-0Southern2-0	Atlantic Coast2-1	
Missouri Valley.0-1Mountain West1-0PAC-121-0Southeastern1-0Southern2-0	BIG EAST2-0	
Mountain West1-0PAC-121-0Southeastern1-0Southern2-0	BIG South1-0	
Mountain West1-0PAC-121-0Southeastern1-0Southern2-0	Missouri Valley0-1	
Southeastern1-0 Southern2-0		
Southern2-0	PAC-121-0	
	Southeastern1-0	
Sun Belt1-0	Southern2-0	
	Sun Belt1-0	

# **BY THE NUMBERS**

BY THE NUMBERS
At home
In night matches6-2 In day matches4-1 At a tournament8-2
August
In the ACC
Against ranked opponents1-1Top 5 opponents0-0Top 10 opponents1-0Against unranked opponents8-1
Leading in kills
Leading in blocks
Leading in digs7-3 Trailing in digs3-0 Tied in digs0-0
Leading in attack percentage10-0 Trailing in attack percentage0-3
Leading in service aces7-1 Trailing in service aces2-1 Tied in service aces1-1
Hitting .400 or better
Opponents hit below .100
In three games4-1 In four games5-2 In five games1-0
When winning game one
When losing game one4-2When losing game two1-3When losing game three2-2When losing game four0-2When losing game five0-0

### **MIAMI SEASON PREVIEW**

The Hurricanes, who are receiving votes in the Preseason AVCA Division I Coaches Poll, return 10 letterwinners, including three starters and the libero, from a team that went 26-5 with a 16-4 mark in the Atlantic Coast Conference a season ago. Miami gualified for the NCAA Tournament for the third-straight season, defeating Northern Illinois to advance to the Second Round of the Ames Regional.

"Although many outsiders see that we have lost several starters from our team a year ago, we know that our current team is strong, has depth, and we have very capable players ready to step in and have a strong season. Every position is a battle right now and this team has a lot of depth, which will really help us."

The Canes were predicted to finish fifth in the ACC in a preseason vote of the league's head coaches.

The 2012 schedule is expected to be challenging once again with nine matches against teams that made last season's NCAA Tournament and 20 contests within the ACC. After hosting the Hurricane Invitational, UM will take part in two other weekend tournaments at Illinois State and Louisville.

"Tournaments are a great chance to showcase yourself nationally in comparison to other conferences," Lantagne Welch continued. "It becomes an important factor in earning bids into the NCAA Tournament. We need to take care of business and treat every match with the utmost importance."

The first home conference match will take place against Florida State in a contest that will be televised nationally on ESPNU. Overall, there will be nine home league matches and 11 on the road. Lantagne Welch commented on the how the competiveness of the ACC has risen in recent years.

"Over the last few years the ACC has really taken a step up," she remarked. "There are a lot of strong players in our conference. There are a lot of seniors on the Preseason All-ACC Team so you can tell there are a lot of returning impact players around the league. Many freshman classes were ranked, so there is a lot of great young talent around as well. Every match matters and you have to be on top of your game each match to win in the ACC."

UM had two players earn nods on the Preseason All-ACC team, with junior Alex Johnson and sophomore Emani Sims selected. Johnson, who has started every match of her career, led all returning players with 390 kills a season ago while also recording 108 assists and 340 digs. Sims emerged in her rookie season with 105

blocks in the middle, finishing with the ninthbest hitting percentage in the ACC (.316).

Johnson, along with senior Nrithya Sundararaman and junior Taylor Hollins, have been named team captains for the season.

"All three are new to this role but they have been embracing it and we hope they will continue to develop and grow to help lead our team on and off the court," Lantagne Welch said.

In addition to the experienced returning talent on the roster, the program is excited to see the impact of the five newcomers on the team. The recruiting class was ranked No. 27 in the nation according to PrepVolleyball.com and features four freshmen and one transfer. The transfer, Savanah Leaf, joins UM after spending her summer competing for Great Britain at the Olympics in London.

"The newcomers are a very hard-working group and are very serious about volleyball," Lantagne Welch pointed out. "They all came in ready to go and are pushing for spots at all positions. We are excited about seeing what they can do this season and how they develop throughout the year."

In addition to the home FSU match, the Hurricanes were selected for six other broadcast matches by ACC rights-holders. UM was chosen more than any other program in the league.

### ACC PLAYER OF THE WEEK

<u>Aug.</u> 27 - Ashley Neff, Florida State (MB)

Sept.

- 4 Chaniel Nelson, North Carolina (RS)
- 10 Alex Johnson, Miami (RS)
- 17 Fatma Yildirim, Florida State (OH)
- Bailey Hunter, Georgia Tech (OH) 24 - Megan Cyr, NC State (S)

#### ACC FRESHMAN OF THE WEEK

Aug. 27 - Emily Sklar, Duke (OH)

Sept.

- 4 Emily Sklar, Duke (OH)
- 10 Katty Workman, Boston College (OH)
- 17 Morgan Cormier, NC State (MB)
- 24 Kelly Workman, Boston College (OH)

#### **AVCA PLAYER OF THE WEEK**

Aug. 28 - Saitaua Iosia, UMES (OH)

Sept.

- 5 Kelsie Wills, Hofstra (OH)
- 11 Megan Plourde, Colorado State (MB) 17 - Kaitlynn Pelger, Kansas State (MB)
- 25 Lauren Plum, Oregon (S)

#### **CVU.COM PLAYER OF THE WEEK**

<u>Aug.</u> 28 - Megan Bober, Creighton (S)

Sept.

- 4 Kelsie Wills, Hofstra (OH)
- 11 Kaitlynn Pelger, Kansas State (MB)
- 17 Melanie Stutsman, Western Kentucky (S)
- 25 Jessica Adams, Tulsa (L)

# MATCH-BY-MATCH STARTING LINEUPS

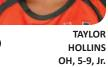
Date	Opponent	W/L	Score	Setter	<b>Right Side</b>	Outside Hitter	Outside Hitter	Middle Blocker	Middle Blocker	Libero
<u>Aug 24</u>	Wofford	W	3-0	Sundararaman	Johnson	Hollins	Leaf	Mourning	Sims	Shaffer
<u>Aug 24</u>	Ole Miss	W	3-2	Sundararaman	Johnson	Hollins	Leaf	Mourning	Sims	Shaffer
Aug 25	Rutgers	W	3-0	Sundararaman	Johnson	Hollins	Leaf	Mourning	Sims	Shaffer
Aug 25	Samford	W	3-1	Sundararaman	Johnson	Hollins	Leaf	Mourning	Sims	Shaffer
<u>Aug 31</u>	Oregon State	W	3-1	Sundararaman	Johnson	Hollins	Leaf	Mourning	Sims	Shaffer
<u>Sep 1</u>	Illinois State	L	3-1	Sundararaman	Johnson	Hollins	Leaf	Mourning	Sims	Shaffer
<u>Sep 1</u>	Presbyterian	W	3-0	Sundararaman	Johnson	Hollins	Leaf	Mourning	Sims	Shaffer
<u>Sep 7</u>	#6 Florida State	W	3-1	Sundararaman	Johnson	Hollins	Groot	Mourning	Sims	Shaffer
<u>Sep 14</u>	UNLV	W	3-1	Sundararaman	Johnson	Hollins	Groot	Mourning	Sims	Shaffer
<u>Sep 15</u>	Middle Tenn. St.	W	3-1	Sundararaman	Johnson	Hollins	Groot	Mourning	Sims	Shaffer
<u>Sep 15</u>	#12 Louisville	L	3-1	Sundararaman	Johnson	Hollins	Groot	Mourning	Sims	Shaffer
<u>Sep 21</u>	Virginia	W	3-0	Donahoe	Johnson	Hollins	Groot	Mourning	Sims	Shaffer
<u>Sep 23</u>	Virginia Tech	L	3-0	Sundararaman	Johnson	Hollins	Groot	Mourning	Sims	Shaffer
<u>Sep 28</u>	Duke									
<u>Sep 30</u>	Wake Forest									
Oct 5	NC State									
Oct 7	North Carolina									
<u>Oct 12</u>	Maryland									
<u>Oct 14</u>	Boston College									
<u>Oct 19</u>	Clemson									
<u>Oct 21</u>	Georgia Tech									
<u>Oct 26</u>	Virginia Tech									
<u>Oct 28</u>	Virginia									
Nov 2	North Carolina									
Nov 4	NC State									
Nov 9	Wake Forest									
<u>Nov 10</u>	Duke									
<u>Nov 16</u>	Boston College									
<u>Nov 18</u>	Maryland									
<u>Nov 23</u>	Florida State									

			Mia	mi (FL)		2012 Miar atch-by-Ma All		npariso		Sep 2	6, <b>2012)</b>				(	ACC
Date	Opponent	Score	Kills	Errors	ТА	Hit%	Assists	SA	SE	RE	Digs	Blocks	BS	BA	BE	BHE
Aug 24, 2012	WOFFORD	3-0	47 / 32	4 / 15	93 / 95	.462 / .179	41/31	9/2	7/4	2/9	39/37	5.0/0.0	0/0	10/0	0/6	0/0
Aug 24, 2012	OLE MISS	3-2	65/54	24/36	189 / 189	.217 / .095	58 / 52	5/4	5/2	4/5	93 / 86	11.0/9.0	3/2	16/14	0/5	2/1
Aug 25, 2012	RUTGERS	3-0	46 / 29	11/17	104 / 112	.337 / .107	43/27	9/3	6/2	3/9	60/43	9.0/5.0	1/2	16/6	1/2	1/0
Aug 25, 2012	SAMFORD	3-1	56/42	14/25	111 / 127	.378/.134	52 / 40	4/5	12/9	5/4	48/36	9.0/5.0	0/1	18/8	0/3	1/0
Aug 31, 2012	vs Oregon State	3-1	60 / 50	32/30	199 / 187	.141 / .107	57/40	2/3	7/2	3/2	92/93	11.0 / 13.0	0/6	22/14	0/5	3/1
Sep 01, 2012	at Illinois State	1-3	47/52	30/28	149/154	.114 / .156	46 / 50	1/4	5/3	4/1	63 / 59	13.0/9.0	5/2	16/14	0/0	1/2
Sep 01, 2012	vs Presbyterian	3-0	51/34	12/16	108 / 122	.361 / .148	46/32	5/3	3/2	3/5	63/41	8.0/6.0	2/1	12/10	2/2	1/0
Sep 07, 2012	FLORIDĂ STATE	3-1	59/49	22/25	162 / 155	.228 / .155	56/44	4/1	8/3	1/4	66 / 69	11.0/9.0	4/5	14/8	0/4	0/0
Sep 14, 2012	vs UNLV	3-1	61 / 58	23/25	186 / 170	.204 / .194	61/52	5/4	4/1	4/5	77/84	15.0/7.0	4/1	22/12	0/0	2/0
Sep 15, 2012	vs MIDDLE TENNESSEE	3-1	66 / 60	26/29	164 / 172	.244 / .180	61/53	2/2	4/3	2/2	75 / 60	13.5 / 15.5	4/5	19/21	2/3	1/2
Sep 15, 2012	at LOUISVILLE	1-3	60 / 62	27 / 15	167 / 161	.198 / .292	58 / 56	4/2	3/6	2/4	75 / 71	9.0/13.0	2/5	14/16	3/3	1/0
Sep 21, 2012	at UVA	3-0	48/35	16/19	108 / 123	.296 / .130	44 / 32	4/3	5/4	3/4	55 / 39	13.5/5.0	2/1	23/8	2/2	3/1
Sep 23, 2012	at Virginia Tech	0-3	42 / 46	21/16	116 / 117	.181 / .256	40/42	2/2	3/3	2/2	48 / 46	9.0/10.0	0/4	18 / 12	1/2	2/1

Note: Match totals are displayed in the format TEAM/OPPONENT for each category



ALEX JOHNSON RS, 6-0, Jr. Tallahassee, Fla.



3

OH, 5-9, Jr. Long Beach, Calif.



4

ALEXIS MOURNING S, 5-9, So. Arlington, Texas



ERYN CROFT OH, 5-8, RFr. Gainesville, Fla.



JULIA GIAMPAOLO DS, 5-7, Jr. Torrington, Conn.



BLAIR FUENTEZ S/H, 6-0, So. Ridgewood, N.J.



SHAFFER DS, 5-7, Jr. San Jose, Calif.



10




5

GROOT



23 NRITHYA SUNDARARAMAN S/H, 5-10, Sr. Naperville, Ill.



EMANI MB, 5-11, RSo. Glenview, Ill.



9



16



AWELE

NWAEZE

MB, 6-1, Fr.

Raleigh, N.C.

CAITILIN DONAHOE S, 6-0, Fr. Pompano Beach, Fla.



8

MARIEL

SCHOFIELD

DS, 5-5, Jr.

Monrovia, Md.

7

14

15 MISTY MA'A OH, 6-1, Fr.



NICOLE LANTAGNE WELCH Head Coach 12th Season



KOLBY O'DONNELL Asst. Coach **First Season** 



LEE NELSON Asst. Coach **First Season** 



JOE CAMERON Volunteer Asst. **First Season** 



San Anselmo, Calif.

21 SIMS

### #1 Alex Johnson • Right Side • 6-0 • Junior • Tallahassee, Fla. • Leon

1 miles		#1 AICA JOIIII30			
	1		2012 Match Highs	Career Match Highs	Career Total
6-1		Assists:	5, Rutgers (8/25)	9, vs. two opponents	241
		Attempts:	39, vs. Oregon State (8/31)	43, at Pepperdine (9/3/11)	1,779
Section 1		Kills:	16, v. two opponents	21, at Pepperdine (9/3/11)	629
(ment)		Hitting:	.550, Rutgers (8/25)	.625, FAU (8/31/10)	.237
	0	Digs:	17, vs. Oregon State (8/31)	23, Virginia (9/26/10)	742
		Aces:	5, Rutgers (8/25)	Same	68
Ale Marcall	IIN	Blocks:	4, vs. Presbyterian (9/1)	6, at NC State (10/7/11)	157

- Match-high 12 kills at Virginia Tech
- Named ACC Player of the Week (Sept. 10) and a Collegiate Volleyball Update Top Performer (Sept. 11) after totaling 16 kills and 16 digs in win over No. 6 FSU
- Named Hurricane Invitational MVP after totaling 48 kills in tournament
- Four double-doubles this season
- Leads team with 18 service aces
- Third on team with 113 kills (2.69 k/s)
- Has started every match of her career
- Preseason All-ACC selection
- Accounting major

### #3 Taylor Hollins • Outside Hitter • 5-9 • Junior • Long Beach, Calif. • Lakewood

1		2012 Match Highs	Career Match Highs	Career Total
	Assists:	2, vs. two opponents	5, Boston College (11/19/2	LO) 80
	Attempts:	62, Ole Miss (8/24)	Same	824
	Kills:	20, Oregon State (8/31)	Same	253
and a start of the	Hitting:	.414, Wofford (8/24)	Same	.165
	Digs:	19, Samford (8/25)	19, vs. two opponents	694
	Aces:	1, vs. four opponents	3, vs. two opponents	35
	Blocks:	5, Ole Miss (8/24)	Same	26

- Leads the team with 171 kills (3.56 k/s)
- Has started all 13 matches
- Named to Redbird Classic All-Tournament Team after notching 43 kills and 37 digs in three matches
- Notched a career-best 20 kills against Oregon State
- Has posted 11 double-doubles in 13 matches this season
- Named to Hurricane Invitational All-Tournament Team
- Moved to outside hitter after primarily playing in the back row as an underclassman
- Public Relations major, Sociology minor



### #4 Alexis Mourning • Middle Blocker • 6-1 • Sophomore • Arlington, Texas • Martin

all and the		2012 Match Highs	Career Match Highs	Career Total
	Assists:	1, vs. three opponents	1, vs. four opponents	4
0	Attempts:	31, Ole Miss (8/24)	Same	308
25	Kills:	16, Middle Tennessee (9/15)	Same	150
THEFT.	Hitting:	.722, Wofford (8/25)	Same	.312
A	Digs:	4, Ole Miss (8/24)	Same	22
100	Aces:	N/A	N/A	0
	Blocks:	7, vs. four opponents	Same	70

- Named to Hurricane Invitational and Louisville All-Tournament Teams
- Leads team with 60.0 total blocks (1.28 b/s)
- Notched a career-high 16 kills against Middle Tennessee
- Has started all 13 matches

### #5 Eryn Croft • Outside Hitter • 5-8 • Redshirt Freshman • Gainesville, Fla. • Gainesville

1	· · · · ·	2012 Match Highs	Career Match Highs
The State	Assists:	N/A	N/A
100	Attempts:	N/A	N/A
	Kills:	N/A	N/A
THE	Hitting:	N/A	N/A
	Digs:	N/A	N/A
11 1/1	Aces:	N/A	N/A
Marca M	Blocks:	N/A	N/A
K 4			

• Spent her summer in Vietnam teaching English and volleyball

Exercise Physiology/Pre-Medicine major

	2012 Match Highs	Career Match Highs
Assists:	1, Wofford (8/24)	Same
Attempts:	N/A	1, vs. two opponents
Kills:	N/A	N/A
Hitting:	N/A	N/A
Digs:	2, vs. Presbyterian (9/1)	1, at Pepperdine (9/3/12
Aces:	N/A	N/A
Blocks:	N/A	N/A

- Saw action in the opener against Wofford, recording one assist
- Recorded two digs against Presbyterian
- Athletic training major

	2012 Match Highs	Career Match Highs
Assists:	1, vs. two opponents	1, vs. three opponents
Attempts:	N/A	1, vs. four opponents
Kills:	N/A	N/A
Hitting:	N/A	N/A
Digs:	3, vs. two opponents	5, at Maryland (10/23/10)
Aces:	1, vs. four opponents	1, vs. nine opponents
Blocks:	N/A	N/A

- Has seen action in 11 matches off the bench, playing 38 sets
- Exercise Physiology/Pre-Physical Therapy major

		#0 Awele Iww	#8 Awele Nwaeze • Midule blocker • 6-1 • Freshman • Kaleigh, N.C. • Millibrook					
			2012 Match Highs	Career Match Highs	Career Total			
		Assists:	1, at Illinois State (9/1)	Same	1			
		Attempts:	10, at Virginia Tech (9/23)	Same	30			
	Part 1	Kills:	4, at Illinois State (9/1)	Same	11			
7		Hitting:	N/A	N/A	.100			
		Digs:	2, at Virginia Tech (9/23)	Same	3			
1		Aces:	N/A	N/A	0			
		Blocks:	6, at Illinois State (9/1)	Same	11			

- Has appeared in 14 sets off the bench
- Picked up four kills against Illinois State
- Marketing major

100	2012 Match Highs	Career Match Highs	Career Total
Assists:	1, vs. Oregon State (8/31)	Same	1
Attempts:	36, at Louisville (9/15)	Same	160
Kills:	15, at Louisville (9/15)	Same	51
Hitting:	.286, Wofford (8/24)	Same	.181
Digs:	13, vs. two opponents	Same	64
Aces:	2, vs. two opponents	Same	6
Blocks:	1, vs. three opponents	Same	3

- Picked up first career double-double (15 kills, 13 digs) against No. 12 Louisville
- Set a career high in attempts (36) against No. 12 Louisville
- Collected 29 kills in three matches at the Louisville Tournament
- Made first career start against No. 6 Florida State
- Physical Therapy major

Alle	#10 Ryan Sha	iffer • Defensive Specialist • 5-7 •	Junior • San Jose, Calif. • Arc	hbishop Mitty
		2012 Match Highs	Career Match Highs	Career Total
1	Assists:	4, vs. two opponents	4, vs. three opponents	88
-	Attempts:	2, vs. three opponents	3, vs. two opponents	43
	Kills:	1, vs. Oregon State (8/31)	1, vs. five opponents	5
	Hitting:	N/A	N/A	.070
	Digs:	28, vs. Oregon State (8/31)	32, vs. two opponents	1252
IA VA	Aces:	2, Wofford (8/24)	6, Florida A&M (9/8/11)	49
	Blocks:	N/A	N/A	0

- Has started all 11 matches at libero
- Fourth-most digs in program history (1,252)
- Named to Redbird Classic all-tournament team after posting 65 digs in three matches
- Leads team with 229 digs (4.77 d/s) this season, second in the ACC
- Racked up a season-high 28 digs against Oregon State
- Sports Administation major

### #11 Blair Fuentez • Setter/Hitter • 6-0 • Sophomore • Ridgewood, N.J. • Ridgewood

		2012 Match Highs	Career Match Highs	Career Tota
As	sists:	9, at Virginia Tech (9/23)	Same	37
Att	tempts:	N/A	4, at NC State (10/7/11)	7
Kil	ls:	N/A	1, vs. two opponents	2
Hit	tting:	N/A	N/A	.000
Dig	gs:	4, at Virginia Tech (9/23)	Same	16
Active Ac	es:	2, at Virginia Tech (9/23)	Same	6
Blo	ocks:	N/A	N/A	2

Has seen action in 36 sets this season •

- Picked up six assists a career high off the bench as a setter against UNLV •
- Sister, Bridget, played collegiate volleyball at Alabama (2004-07) •
- **Business** major •

	2012 Match Highs	Career Match Highs	Career Tota
Assists:	N/A	N/A	0
Attempts:	28, vs. UNLV (9/14)	Same	28
Kills:	8, vs. UNLV (9/14)	Same	8
Hitting:	.250, vs. UNLV (9/14)	Same	.250
Digs:	3, vs. UNLV (9/14)	Same	3
Aces:	N/A	N/A	0
Blocks:	2, vs. UNLV (9/14)	Same	2

- 2010 Gatorade State Player of the Year in Hawai'i
- Helped lead high school team to three state championships and a runner-up finish
- Recorded eight kills and three digs in her first career match against UNLV
- Communications major

#15 Caitilin D	onahoe • Setter • 6-0 • Freshmai	n • Pompano Beach, Fla. • Cardinal Gibbon		
	2012 Match Highs	Career Match Highs	Career Total	
Assists:	19, at Virginia Tech (9/23)	Same	53	
Attempts:	1, at Illinois State (9/1)	Same	10	
Kills:	6, at Virginia (9/21)	Same	7	
Hitting:	.857, at Virginia (9/21)	Same	.600	
Digs:	4, at Virginia Tech (9/23)	Same	13	
Aces:	N/A	N/A	0	
Blocks:	3, at Virginia (9/21)	Same	3	

Made first career start at Virginia, recording 27 assists and six kills on seven attempts (.857 hitting percentage)

- Saw action in two matches at the Redbird Classic
- Granddaughter of Miami Dolphins legendary quarterback Earl Morrall

### #16 Emani Sims • Middle Blocker • 5-11 • Redshirt Sophomore • Glenview, Ill. • Glenbrook South

			· · · · ·	
		2012 Match Highs	Career Match Highs	Career Total
	Assists:	N/A	1, vs. four oppponents	4
-	Attempts:	43, vs. UNLV (9/14)	Same	767
1	Kills:	18, vs. Middle Tennessee (9/15)	Same	331
(marting)	Hitting:	.636, Samford (8/25)	Same	.314
	Digs:	3, vs. two opponents	3, vs. three opponents	39
	Aces:	N/A	N/A	0
2-11	Blocks:	6, vs. two opponents	9, vs. two opponents	162
	Res of the second secon	Attempts: Kills: Hitting: Digs: Aces:	Assists:N/AAttempts:43, vs. UNLV (9/14)Kills:18, vs. Middle Tennessee (9/15)Hitting:.636, Samford (8/25)Digs:3, vs. two opponentsAces:N/A	Assists:N/A1, vs. four opponentsAttempts:43, vs. UNLV (9/14)SameKills:18, vs. Middle Tennessee (9/15)SameHitting:.636, Samford (8/25)SameDigs:3, vs. two opponents3, vs. three opponentsAces:N/AN/A

- Named all-tournament at Louisville Tournament
- Preseason All-ACC selection
- Set career highs in attempts (43) and kills (18) at Louisville Tournament
- Recorded 45 kills at Louisville Tournament
- Has started all 13 matches
- Returned home to play in Redbird Classic
- Led team with 105 blocks last season
- Played volleyball, basketball and track & field in high school
- Advertising major

	2012 Match Highs	Career Match Highs	Career Tota
Assists:	1, vs. two opponents	3 (SJSU), vs. three opponents	30
Attempts:	32, Samford (8/25)	57 (SJSU), at Pacific (9/15/11)	1016
Kills:	17, Samford (8/25)	21 (SJSU), vs. two opponents	331
Hitting:	.438, Samford (8/25)	Same	.134
Digs:	22, Ole Miss (8/24)	Same	309
Aces:	3, Ole Miss (8/24)	Same	22
Blocks:	3, Rutgers (8/25)	7 (SJSU), vs. UC Riverside (9/17/11)	53

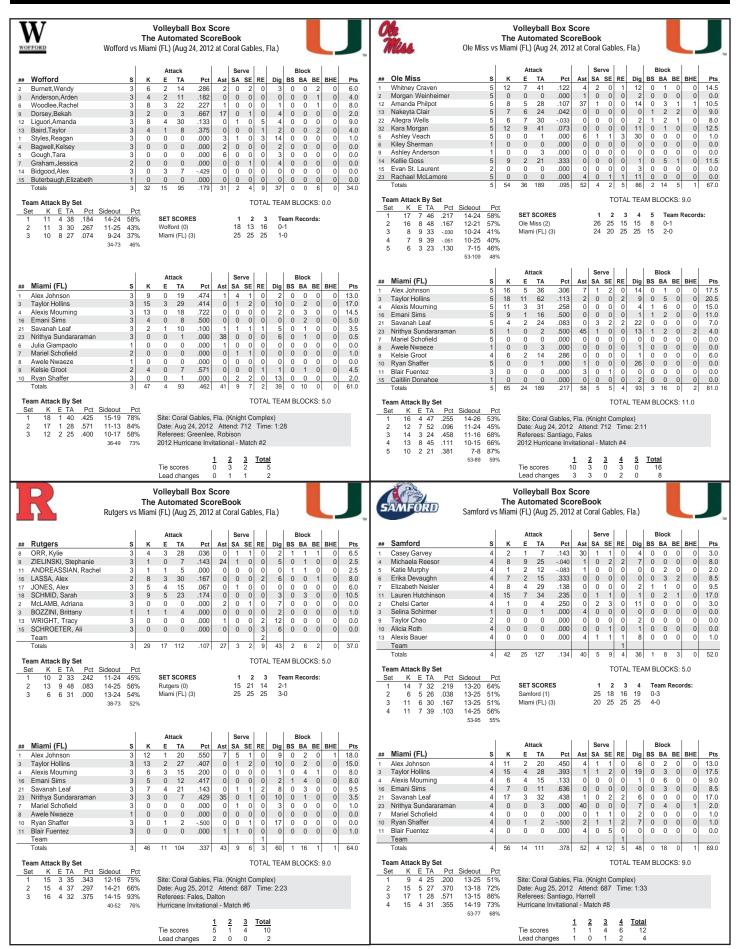
- Played in the Olympics for Team Great Britain over the summer
- Transferred from San Jose State, with 14 matches having at least 10 kills last season
- Recorded 17 kills to help UM defeat Samford

0	
-	
	1

#23 Nrithva Sundararaman (	• Setter/Hitter • 5-10 • Seni	or • Naperville, Ill. • Naperville
#25 Nitunya Sunuarahaman Y	• Setter/Initier • 3-10 • Setti	or • wapervine, in. • wapervine

	2012 Ma	tch Highs	Career Ma	atch Highs	Career Total
Assist	s: 51, vs. M	iddle Tennesse (9/15)	63 <i>,</i> vs. UT-	Arlington (8/27/10)	1,645
Attem	pts: 7, vs. two	o opponents	14, vs. Noi	rth Dakota State (9/5/09)	368
Kills:	3, vs. Rut	gers (8/25)	8, vs. two	opponents	120
Hitting	g: N/A		.538, vs. E	astern Michigan (9/4/09)	.168
Aces:	1, vs. two	o opponents	3, vs. UT-A	rlington (8/27/10)	14
Blocks	:: 7, vs. UN	LV (9/14)	Same		109

- Fourth all-time in assists in program history
- Has started all 11 matches at setter
- Notched 51 assists against Middle Tennesee (a season high)
- Neuroscience major



Volleyball Box Score 2012 Miami (FL) Volleyball Oregon State vs Miami (FL) (Aug 31, 2012 at Normal, III.)	Volleyball Box Score 2012 Miami (FL) Volleyball Miami (FL) vs Illinois State (Sep 01, 2012 at Normal, III.)
##         Oregon State         Stack         Attack         Serve         Block         Block           3         Saxton, Camille         4         17         10         64         .109         0         1         0         1         4         4         2         2           19         Massey, Martie         4         0         0         0.00         0         1         1         4         2         2         1.25         0         0         1         1         4         2         2         1.25         0         0         1         1         1         4         2         2         1.25         0         0         0         1         1         1         1         2         2         2         1.0         1         1         1         1         2         2         2         1.0         1         1         1         0<	##         Miami (FL)         S         K         E         TA         Pct         Ast         SA         SE         PL         Dig         BS         BA         BE         PHE           1         Alex Johnson         4         12         2         32         .312         6         0         2         2         12         1         2         0         14.0           3         Taylor Hollins         4         11         6         39         .128         1         0         1         1         0         0         6.0
Total TEAM BLOCKS: 13.0           Set         K         E TA         Pct         Sideout         Pct         TOTAL TEAM BLOCKS: 13.0           1         1         6         46         174         13-24         54%         SET SCORES         1         2         3         4         Team Records:           2         14         8         47         .128         15-26         57%         Oregon State (1)         23         24         25         23         2-2           3         14         6         48         .167         12-19         63%         Miami (FL) (3)         25         26         19         25         5-0           4         8         10         46         .043         13-25         51%         53-94         56%	Total TEAM BLOCKS: 13.0           Set         K         TA         Pct.         TOTAL TEAM BLOCKS: 13.0           1         17         2 35         429         12-18         66%         SET SCORES         1         2         3         4         Team Records:           2         14         9 45         .111         13-24         54%         Miami (FL) (1)         25         23         21         1         5-1           3         10         10         40         .000         13-25         51%         Illinois State (3)         17         25         25         3-2           4         6         9         29         .103         9-24         37%         47-91         51%
##         Miami (FL)         S         K         E         TA         Pet         Ast         Serve         Biock         Biock           1         Alex Johnson         4         11         5         33         .154         1 <th>##         Illinois State         K         E         TA         Pct         Ast         SA         SE         PE         Dig         BS         BA         BE         PHE         Pts           1         Burris, Sierra         4         0         0         0         0.000         2         1         1         0         4         0         0         0         0.000         2         1         1         0         4         0         0         0         1.0           2         Hranka, LeighAnn         4         9         2         19         .368         0         2         0         4         1         4         0         14.0         13.5           15         Rosch, Ashley         4         8         8         35         .000         1         0         1         0         1.3.5           16         McGlaughin, Shannon         4         7         3         .121         1         0         1         0         0         2.3.5         6         Hlafka, Brooklyn         4         15         5         .31         .323         0         0         0         0         0         0         0</th>	##         Illinois State         K         E         TA         Pct         Ast         SA         SE         PE         Dig         BS         BA         BE         PHE         Pts           1         Burris, Sierra         4         0         0         0         0.000         2         1         1         0         4         0         0         0         0.000         2         1         1         0         4         0         0         0         1.0           2         Hranka, LeighAnn         4         9         2         19         .368         0         2         0         4         1         4         0         14.0         13.5           15         Rosch, Ashley         4         8         8         35         .000         1         0         1         0         1.3.5           16         McGlaughin, Shannon         4         7         3         .121         1         0         1         0         0         2.3.5         6         Hlafka, Brooklyn         4         15         5         .31         .323         0         0         0         0         0         0         0
TOTAL TEAM BLOCKS: 11.0           Set         K         E TA         Pct         Sideout         Pct           1         15         8         46         152         14-24         58%           2         18         6         53         226         15-24         62%         Date: Aug 31, 2012         Attend: 212         Time: 1:10           3         13         9         9.082         12-25         47%         Referees: Mike Gibbs, Nancy Nester           4         14         9         51         .098         13-23         56%         Tie scores         1         2         3         4         1         54-96         56%         Lead changes         3         2         14	Set         K         E         TA         Pct         Sideout         Pct           1         13         8         39         .128         11-24         45%         Site: Normal, Ill. (Redbird Arena)           2         14         6         47         .170         14-24         58%         Date: Sep 01, 2012         Attend: 427         Time: 1:49           3         13         10         44         .068         13-23         56%         Referees: Nancy Nester, Mike Gibbs           4         12         4         24         .333         10-12         83%           4         12         4         24         .333         10-12         83%           4         12         4         24         .333         10-12         83%           4         12         4         24         .333         10-12         83%           4         12         4         24         .333         10-12         3           11         1         0         23         Lead changes         0         7         3         0         10
Volleyball Box Score 2012 Miami (FL) Volleyball Presbyterian vs Miami (FL) (Sep 01, 2012 at Normal, IL)	Volleyball Box Score 2012 Miami (FL) Volleyball #6 Florida State vs Miami (FL) (Sep 07, 2012 at Coral Gables, Fla.)
##         Presbyterian         K         E         TA         Pet         Ast         Serve         Block         Block         Pets           2         HALL, Rachel         3         6         1         18         278         0         0         0         0         2         0         0         7         MABREY, Presley         3         6         3         28         .107         1         2         1         3         11         0         3         0	##         Florida State         K         E         TA         Pct         Ass         SA         SE         PL         Block         Pts           7         Fatma Yildirim         4         8         9         37         -027         3         0         1         3         0         0         0         0         8.0           12         Marija Milosavijevic         4         8         9         37         -027         3         0         1         3         0         0         0         0         8.0           12         Marija Milosavijevic         4         8         3         28         179         0         0         1         0         3         0         2         1         0         9.0           14         Ashley Neff         4         2         0         3         667         16         0         0         0         0         2         1         0         5.0           20         Duygu Duzceler         4         12         5         29         2.41         0         0         0         0         0         0         0         0         0         0         0
##         Miami (FL)         S         K         E         TA         Pct         Ast         SA         SE         RE         Dig         BS         BA         BE         BHE         Pts           1         Alex Johnson         3         8         2         21         .286         1         1         0         2         10         0         4         0         0         11.0           3         Taylor Hollins         3         12         4         31         .258         1         0         0         1         1         0         0         0         12.0           4         Alexis Mourning         3         13         3         18         .556         1         0         0         1         1         0         1         1         0.3         13.0         13.0         10.5         1         0         0         1         1         0.5         1         0.0         1         1         0.5         1         0.0         1         1.0         5.5         1         0         0.0         1.0.5         1         0.0.5         1         0.0         1.0         5.1         0         1.0	4         10         11         46         -022         11-25         43% 51-92         55%           ##         Miami (FL)         S         K         E         TA         Pct         Ast         SA         SE         RE         Dig         BS         BA         BE         Ptts           1         Alex Johnson         4         16         3         38         .342         2         0         3         0         16         1         2         0         18.0           3         Taylor Hollins         4         10         4         32         .188         0         0         1         10         1         0         10.5           4         Alexis Mourning         4         14         5         23         .391         0         0         1         0         0         17.0           9         Kelsis Groot         4         6         3         29         .103         0         2         0         0         0         8.0           16         Emani Sims         4         13         4         32         .281         0         0         0         0         3         1
7         Mariel Schöfeld         3         0         0         0         0         1         0         1         0         0         1         0         0         1         0         0         1         0         0         1         0         0         1         0         0         1         0         0         1         0         0         1         0         0         1         0         0         1         0	23         Nrithya Sundararaman         4         0         3         7         -429         50         1         0         12         0         4         0         3.0           7         Mariel Schofield         4         0         0         0.00         0         1         1         0         0         0         0         0         1.0           10         Ryan Shaffer         4         0         0         1         00         0         0         0         0         0.00           11         Blair Fuentez         2         0         0         0.000         0

Volleyball Box Score 2012 Miami (FL) Volleyball Miami (FL) vs UNLV (Sep 14, 2012 at Louisville, Ky.)	Volleyball Box Score           2012 Miami (FL) Volleyball           Miami (FL) vs MIDDLE TENNESSEE (Sep 15, 2012 at Louisville, KY)
##         Miami (FL)         S         K         E         TA         Pet         Ast         SA         SE         RE         Dig         BS         BA         BE         PHE           1         Alex Johnson         4         7         4         26         .115         0         4         1         1         1         0         2         0         0         12.0           3         Taylor Hollins         4         12         5         39         .179         3         1         1         0         1         0         0         0         14.0           4         Alexis Mourning         4         12         6         28         .214         0         0         0         0         1         0         7         0         0         15.5           9         Kelsie Groot         4         17         4         3         .000         0 </th <th>##         Miami (FL)         S         K         E         TA         Pct         Ast         SA         SE         RE         Dig         BS         BA         BHE         Pts           1         Alex Johnson         4         4         6         22         -091         2         1         1         1         9         0         2         1         0         6.0           3         Taylor Hollins         4         16         6         49         2.04         0         1         1         15         0         3         0         0         1.7.5           4         Alexis Mourning         4         16         6         2.9         2.61         0         1         0         0         2         2         5         1         0         0.0         1.0         0         1.0         0         1         0         0         1         0         0         0         0         0         0         0         0         1         0         0         0         0         0         0         0         0         1         0         0         0         0         0         0         0</th>	##         Miami (FL)         S         K         E         TA         Pct         Ast         SA         SE         RE         Dig         BS         BA         BHE         Pts           1         Alex Johnson         4         4         6         22         -091         2         1         1         1         9         0         2         1         0         6.0           3         Taylor Hollins         4         16         6         49         2.04         0         1         1         15         0         3         0         0         1.7.5           4         Alexis Mourning         4         16         6         2.9         2.61         0         1         0         0         2         2         5         1         0         0.0         1.0         0         1.0         0         1         0         0         1         0         0         0         0         0         0         0         0         1         0         0         0         0         0         0         0         0         1         0         0         0         0         0         0         0
$ \begin{array}{c c c c c c c c c c c c c c c c c c c $	##         MIDDLE TENNESSEE         K         Attack         Serve         Block         Block           1         Anderton, Shelby         4         2         0         3         .667         .451         1         0         0         8         1         3         0         2         5.5           4         Waller, Brandi         4         6         4         22         .091         1         0         0         8         1         3         0         2         5.5           10         Ross, Chelsea         4         20         13         66         1.2         1         1         1         1         0         0         1         1         1         0         0         2         0         0         0         1         1         1         0
Volleyball Box Score 2012 Miami (FL) Volleyball Miami (FL) vs #12 LOUISVILLE (Sep 15, 2012 at Louisville, KY)	Volleyball Box Score 2012 Miami (FL) Volleyball Miami (FL) vs UVA (Sep 21, 2012 at Charlottesville, Va.)
$ \begin{array}{c c c c c c c c c c c c c c c c c c c $	##         Miami (FL)         s         K         E         TA         Pct         Ast         Sa         Se         Re         Dig         BS         BA         BE         Pts           1         Alex Johnson         3         9         4         22         227         4         2         1         0         4         0         0         10         0.0         0         10         10         0.3         0         1         0         10         10         0.3         10         13.5           3         Taylor Hollins         3         2         1         0         10         0         0         10         10         0.3         1         0         13.5           4         Alexis Mourning         3         7         2         10         500         1         0
$ \begin{array}{c c c c c c c c c c c c c c c c c c c $	##         UVA         S         K         E         TA         Pet         Ast         SA         SE         RE         Dig         BS         BA         BE         PHs           3         Sydney Shelton         2         0         <

4       Alexis Mourning       3       4       3       13       .077       0	#         Miami (FL)         S         K         E         TA         Pec         Alex S         SE         Rel         Dig         SS         As         E         Dig         SS         As         E         Dig         SS         As         E         Dig         SS         As         E         Dig         SS         As         SS         E         Relis         O         C         O         O         O         Dis         Taylor Holins         SS         TA         Pec         SS         As         SS         E         Relis         O         Dis         TA         Pec         Dis         SS         C         O <tho< th=""></tho<>	$\frac{\mathbf{P}}{\mathbf{P}} \underbrace{Maran}{\mathbf{P}} (\mathbf{P}) = \mathbf{S}  \mathbf{S}  \mathbf{K} \in \mathbf{P}  \mathbf{P}  \mathbf{P} \\ \mathbf{A}  \mathbf{S}  \mathbf{S}  \mathbf{R}  \mathbf{E}  \mathbf{P}  \mathbf{P} \\ \mathbf{A}  \mathbf{A}  \mathbf{S}  \mathbf{N}  \mathbf{R}  \mathbf{P}  \mathbf{P} \\ \mathbf{A}  \mathbf{A}  \mathbf{S}  \mathbf{N}  \mathbf{N}$	##         Mami (FL)         s         K         E         TA         Prod.         Asis Save E         Dig Dis Save Ave E         Prod.         Prod.	Miami (FL	Volleyball Box Score 2012 Miami (FL) Volleyball vs Virginia Tech (Sep 23, 2012 at Blacksburg, Va.)	
##         Virginia Tech         S         K         E         TA         Pet         Ass         SA         SE         RE         Dig         BS         BA         BE         PHE         PHS           2         Kenedy McGrath         3         0         0         0         0         1         1         0         0         1         0         0         0         0         0         0         1         1         0         0         1         0         0         0         0         0         0         0         0         0         0         1         3         0         2         0         1         1         0         0         1         0         0         1         0         0         1         0         0         1         0         0         1         0         0         1         3         0 <td>##         Virginia Tech         s         K         E         TA         Pet         Ass         SA         SE         RE         Dig         BS         BA         BE         BHE         Pts           2         Kenedy McGrath         3         0         0         0         0         0         1         1         0         12         0         0         0         1         3           4         Jordan Fish         3         2         0         2         1.00         3         0         0         1         3         0         1         3         0         1         3         0         1         3         0         1         0         0         1         0         1         0         1         3         0         1         0         1         0         1         0         1         0         1         0         1         0         1         0         1         0         1         0         1         0         1         0         1         0         1         0         1         0         0         0         0         0         0         0         0         0</td> <td>##         Virginia Tech         s         K         E         TA         Pct         Ass         SA         SE         RE         Dig         BS         BA         BE         BHE         Pts           2         Kenedy McGrath         3         0         0         0         0         0         1         1         0         12         0         0         0         1.0           4         Jordan Fish         3         2         0         2         1.00         3         0         0         1         3.0         1.0         3.0         2.0         1         3.0           13         Jeordan Fish         3         10         1         18         5.00         0         1         0         1.4         0         0         1.4         0         0         1.4         0         0         1.4         0         0         1.4         0         0         1.4         0         0         1.4         0         0         1.4         0         0         1.4         0         0         1.4         0         0         0         0         0         0         0         0         0         0         <t< td=""><td>##         Virginia Tech         s         K         E         TA         Pct         Ast         SA         SE         RE         Dig         BS         BA         BE         Pts           2         Kenedy McGrath         3         0         0         0         0.000         1         1         0         0         1         0         0         1         1         0         0         1         1         0         0         1         1         0         0         1         1         0         0         1         0         0         1         1         0         0         1         1         0         0         1         0         0         1         1         0         0         1         1         0         1         1         0         1         1         0         1         1         0         1         1         0         1         1         1         1         1         1         1         1         1         1         1         1         0         1         1         0         1         1         0         0         1         1         0         0         0&lt;</td><td>1         Alex Johnson           3         Taylor Hollins           4         Alexis Mourning           9         Kelsie Groot           16         Emani Sims           23         Nirthya Sundararaman           8         Awele Nwaeze           10         Ryan Shaffer           11         Blair Fuentez           14         Misty Ma'a           15         Caitilin Donahoe           21         Savanah Leaf           Team         Totals           Team Attack By Set           Set         K         E           1         11         9 33         .061         12-25           2         14         5         41         .203         13-24           3         3         7         7         42         .238         16-25</td><td>K         E         TA         Pet         Ast         SA         SE         RE         Dig         BS         BA         BE         PHE         PIS           3         12         3         26         .346         0         0         2         0         5         0         2         0         1         0         0         1         0         0         1         0         0         1         0         0         1         0         0         1         0         0         1         0         0         0         0         1         0</td><td></td></t<></td>	##         Virginia Tech         s         K         E         TA         Pet         Ass         SA         SE         RE         Dig         BS         BA         BE         BHE         Pts           2         Kenedy McGrath         3         0         0         0         0         0         1         1         0         12         0         0         0         1         3           4         Jordan Fish         3         2         0         2         1.00         3         0         0         1         3         0         1         3         0         1         3         0         1         3         0         1         0         0         1         0         1         0         1         3         0         1         0         1         0         1         0         1         0         1         0         1         0         1         0         1         0         1         0         1         0         1         0         1         0         1         0         1         0         0         0         0         0         0         0         0         0	##         Virginia Tech         s         K         E         TA         Pct         Ass         SA         SE         RE         Dig         BS         BA         BE         BHE         Pts           2         Kenedy McGrath         3         0         0         0         0         0         1         1         0         12         0         0         0         1.0           4         Jordan Fish         3         2         0         2         1.00         3         0         0         1         3.0         1.0         3.0         2.0         1         3.0           13         Jeordan Fish         3         10         1         18         5.00         0         1         0         1.4         0         0         1.4         0         0         1.4         0         0         1.4         0         0         1.4         0         0         1.4         0         0         1.4         0         0         1.4         0         0         1.4         0         0         1.4         0         0         0         0         0         0         0         0         0         0 <t< td=""><td>##         Virginia Tech         s         K         E         TA         Pct         Ast         SA         SE         RE         Dig         BS         BA         BE         Pts           2         Kenedy McGrath         3         0         0         0         0.000         1         1         0         0         1         0         0         1         1         0         0         1         1         0         0         1         1         0         0         1         1         0         0         1         0         0         1         1         0         0         1         1         0         0         1         0         0         1         1         0         0         1         1         0         1         1         0         1         1         0         1         1         0         1         1         0         1         1         1         1         1         1         1         1         1         1         1         1         0         1         1         0         1         1         0         0         1         1         0         0         0&lt;</td><td>1         Alex Johnson           3         Taylor Hollins           4         Alexis Mourning           9         Kelsie Groot           16         Emani Sims           23         Nirthya Sundararaman           8         Awele Nwaeze           10         Ryan Shaffer           11         Blair Fuentez           14         Misty Ma'a           15         Caitilin Donahoe           21         Savanah Leaf           Team         Totals           Team Attack By Set           Set         K         E           1         11         9 33         .061         12-25           2         14         5         41         .203         13-24           3         3         7         7         42         .238         16-25</td><td>K         E         TA         Pet         Ast         SA         SE         RE         Dig         BS         BA         BE         PHE         PIS           3         12         3         26         .346         0         0         2         0         5         0         2         0         1         0         0         1         0         0         1         0         0         1         0         0         1         0         0         1         0         0         1         0         0         0         0         1         0</td><td></td></t<>	##         Virginia Tech         s         K         E         TA         Pct         Ast         SA         SE         RE         Dig         BS         BA         BE         Pts           2         Kenedy McGrath         3         0         0         0         0.000         1         1         0         0         1         0         0         1         1         0         0         1         1         0         0         1         1         0         0         1         1         0         0         1         0         0         1         1         0         0         1         1         0         0         1         0         0         1         1         0         0         1         1         0         1         1         0         1         1         0         1         1         0         1         1         0         1         1         1         1         1         1         1         1         1         1         1         1         0         1         1         0         1         1         0         0         1         1         0         0         0<	1         Alex Johnson           3         Taylor Hollins           4         Alexis Mourning           9         Kelsie Groot           16         Emani Sims           23         Nirthya Sundararaman           8         Awele Nwaeze           10         Ryan Shaffer           11         Blair Fuentez           14         Misty Ma'a           15         Caitilin Donahoe           21         Savanah Leaf           Team         Totals           Team Attack By Set           Set         K         E           1         11         9 33         .061         12-25           2         14         5         41         .203         13-24           3         3         7         7         42         .238         16-25	K         E         TA         Pet         Ast         SA         SE         RE         Dig         BS         BA         BE         PHE         PIS           3         12         3         26         .346         0         0         2         0         5         0         2         0         1         0         0         1         0         0         1         0         0         1         0         0         1         0         0         1         0         0         1         0         0         0         0         1         0	
Total TEAM BLOCKS: 10.0           Set         K         E         TA         Pct         TOTAL TEAM BLOCKS: 10.0           1         14         8         34         176         12-22         54%         Site: Blacksburg, Va. (Cassell Coliseum)           2         16         5         38         .289         14-23         60%         Date: Sep 23, 2012         Attend: 975         Time: 1:37           3         16         3         45         .289         16-22         72%         Referees: Wayne Clark, Charles Fish Gupton				2         Kenedy McGrath           4         Jordan Fish           8         Samantha Gostling           10         Cara Baarendse           13         Jennifer Wiker           14         Victoria Hamsher           9         Liz Trinchere           19         Morgan O'Neill           20         Kathryn Caine           Totals         Totals           5         Xet           1         14         8 34           1         14         8 34           2         16         5 38         289           3         16         3 45         289	K         E         TA         Pet         Ast         SA         SE         RE         Dig         BS         BA         BE         PHE         Pts           3         0         0         0.000         1         1         0         0         12         0         0         0         0         1.00         1         1         0         0         12         0         0         0         1         3.00         2         0         1         0         1         0         3         0         2         0         0         1         0         3         0         1         0         3         0         1         0         3         0         2         0         0         1         0         3         1         0         1         0         1         0         1         0         1         1         1         1         0         1         0         1         1         1         1         0         1         0         1         0         1         0         0         0         0         0         0         0         0         0         0         0         0 <td< td=""><td></td></td<>	



Block Assist

**Total Blocks** 

Blocks/Set

Block Errors

ATTENDANCE

Total

Ball handling errors

Dates/Avg Per Date Neutral site #/Avg

Current win streak

Home win streak

220

2.9

11

18

3927

5/785

4/1202

0

5

137.0

143

2.2

37

4286

4/1072

8

.

-

106.5

### 2012 Miami (FL) Volleyball Miami (FL) Combined Team Statistics (as of Sep 23, 2012) All matches



RECORD:	OVERALL	HOME	AWAY	NEUTRAL
ALL GAMES	10-3	5-0	1-3	4-0
CONFERENCE	2-1	1-0	1-1	0-0
NON-CONFERENCE	8-2	4-0	0-2	4-0

					Attack			S	et		Serve			D	ig ,		В	locking				
##	Player	sp	k	k/s	e	ta	pct	а	a/s	sa	se	sa/s	re	dig	dig/s	bs	ba	total	blk/s	be	bhe	points
15	Caitilin Donahoe	10	7	0.70	1	10	.600	53	5.30	0	0	0.00	0	13	1.30	1	2	3	0.30	1	4	9.0
16	Emani Sims	48	116	2.42	31	273	.311	0	0.00	0	0	0.00	0	16	0.33	8	49	57	1.19	1	0	148.5
4	Alexis Mourning	47	126	2.68	49	259	.297	3	0.06	0	1	0.00	0	19	0.40	7	53	60	1.28	6	0	159.5
1	Alex Johnson	48	134	2.79	39	348	.273	38	0.79	20	16	0.42	7	129	2.69	3	28	31	0.65	1	2	171.0
14	Misty Ma'a	4	8	2.00	1	28	.250	0	0.00	0	0	0.00	2	3	0.75	1	1	2	0.50	0	0	9.5
3	Taylor Hollins	48	171	3.56	65	476	.223	15	0.31	4	12	0.08	7	159	3.31	2	22	24	0.50	1	0	188.0
21	Savanah Leaf	32	74	2.31	33	212	.193	5	0.16	9	7	0.28	9	79	2.47	2	16	18	0.56	0	1	93.0
9	Kelsie Groot	31	51	1.65	22	160	.181	1	0.03	6	6	0.19	5	64	2.06	0	3	3	0.10	0	0	58.5
8	Awele Nwaeze	14	11	0.79	8	30	.100	1	0.07	0	0	0.00	0	3	0.21	1	10	11	0.79	0	1	17.0
7	Mariel Schofield	38	0	0.00	0	0	.000	2	0.05	4	5	0.11	0	14	0.37	0	0	0	0.00	0	0	4.0
6	Julia Giampaolo	5	0	0.00	0	0	.000	1	0.20	0	1	0.00	0	2	0.40	0	0	0	0.00	0	0	0.0
11	Blair Fuentez	36	0	0.00	0	0	.000	34	0.94	5	12	0.14	0	16	0.44	0	2	2	0.06	0	2	6.0
23	Nrithya Sundararaman	45	9	0.20	11	44	045	488	10.84	2	2	0.04	0	108	2.40	2	34	36	0.80	1	8	30.0
10	Ryan Shaffer	48	1	0.02	2	16	062	22	0.46	6	10	0.12	4	229	4.77	0	0	0	0.00	0	0	7.0
	TĚAM	-	-	-	-	-	-	-	-	-	-	-	4	-	-	-	-	-	-	-	-	-
	MIAMI (FL)	48	708	14.75	262	1856	.240	663	13.81	56	72	1.17	38	854	17.79	27	220	137.0	2.85	11	18	901.0
	Opponents	48	603	12.56	296	1884	.163	551	11.48	38	44	0.79	56	764	15.92	35	143	106.5	2.22	37	8	747.5

Team Statistics	UM	OPP	Date	Opponent		Score	Score by set	Att.
ATTACK			Aug 24	WOFFORD	W	3-0	25-18,25-13,25-16	712
Kills	708	603	Aug 24	OLE MISS	W	3-2	24-26,20-25,25-15,25-15,15-8	712
Errors	262	296	Aug 25	RUTGERS	W	3-0	25-15,25-21,25-14	687
Total Attacks	1856	1884	Aug 25	SAMFORD	W	3-1	20-25,25-18,25-16,25-19	687
Attack Pct	.240	.163	Aug 31	vs Oregon State	W	3-1	25-23,26-24,19-25,25-23	212
Kills/Set	14.8	12.6	Sep 01	at Illinois State	L	1-3	25-17,23-25,23-25,11-25	427
SET			Sep 01	vs Presbyterian	W	3-0	25-15,25-18,25-21	167
Assists	663	551	*Sep 07	#6 FLORIDA STATE	W	3-1	18-25,25-17,25-22,25-18	1129
Attempts	1865	1855	Sep 14	vs UNLV	W	3-1	26-24,25-19,17-25,25-23	2548
Assist Pct	.355	.297	Sep 15	vs MIDDLE TENNESSEE	W	3-1	26-28,25-19,25-22,26-24	1881
Assists/Set	13.8	11.5	Sep 15	at #12 LOUISVILLE	L	1-3	24-26,19-25,25-19,17-25	2483
SERVE			*Sep 21	at UVA	W	3-0	25-22,25-19,27-25	401
Aces	56	38	*Sep 23	at Virginia Tech	L	0-3	22-25,22-25,22-25	975
Errors	72	44		-				
Attempts	1113	1015	Record in 3-	set matches: 4-1				
Serve Pct	.935	.957	Record in 4-	set matches: 5-2				
Aces/Set	1.2	0.8	Record in 5-	set matches: 1-0				
SERVE RECEPTIONS								
Errors	38	56						
Errors/Set	0.8	1.2						
Attempts	970	1041						
Reception Pct	.961	.946						
DEFENSE								
Digs	854	764						
Digs/Set	17.8	15.9						
BLŐCKING								
Block Solo	27	35						



4 sets:

5 sets:

5-2

1-0

# 2012 Miami (FL) Volleyball Miami (FL) Match Results (as of Sep 27, 2012) All matches



	Date	Opponent		Score	Score-by-set	Overall	Conf	Time	Att.
	Aug 24	WOFFORD	W	3-0	25-18,25-13,25-16	1-0	0-0	1:28	712
	Aug 24	OLE MISS	W	3-2	24-26,20-25,25-15,25-15,15-8	2-0	0-0	2:11	712
	Aug 25	RUTGERS	W	3-0	25-15,25-21,25-14	3-0	0-0	2:23	687
	Aug 25	SAMFORD	W	3-1	20-25,25-18,25-16,25-19	4-0	0-0	1:33	687
	Aug 31	vs Oregon State	W	3-1	25-23,26-24,19-25,25-23	5-0	0-0	1:10	212
	Sep 01	at Illinois State	L	1-3	25-17,23-25,23-25,11-25	5-1	0-0	1:49	427
	Sep 01	vs Presbyterian	W	3-0	25-15,25-18,25-21	6-1	0-0	1:23	167
*	Sep 07	#6 FLORIDA STATE	W	3-1	18-25,25-17,25-22,25-18	7-1	1-0	2:06	1129
	Sep 14	vs UNLV	W	3-1	26-24,25-19,17-25,25-23	8-1	1-0	1:46	2548
	Sep 15	vs MIDDLE TENNESSEE	W	3-1	26-28,25-19,25-22,26-24	9-1	1-0	1:52	1881
	Sep 15	at #12 LOUISVILLE	L	1-3	24-26,19-25,25-19,17-25	9-2	1-0	1:57	2483
*	Sep 21	at UVA	W	3-0	25-22,25-19,27-25	10-2	2-0	1:30	401
*	Sep 23	at Virginia Tech	L	0-3	22-25,22-25,22-25	10-3	2-1	1:37	975

Team Record	W-L-T	Attend	Dates	Total	Avg.
Overall:	10-3	Total:	13	13021	1002
Conference:	2-1	Home:	5	3927	785
Home:	5-0	Away:	4	4286	1072
Away:	1-3	Neutral:	4	4808	1202
Neutral:	4-0				
3 sets:	4-1				





### **INDIVIDUAL MATCH HIGHS**

	ATTACK PERCENT (K-E-TA) minimum 12 kills
.722 (13- 0-18)	Alexis Mourning vs Wofford (Aug 24, 2012)
.556 (13- 3-18)	Alexis Mourning vs Presbyterian (Sep 01, 2012 in Normal, IL)
.550 (12- 1-20)	Alex Johnson vs Rutgers (Aug 25, 2012)
.471 (18- 2-34)	Emani Sims vs MIDDLE TENNESSEE (Sep 15, 2012 in Louisville, KY)
.438 (17- 3-32)	Savanah Leaf vs Samford (Aug 25, 2012)
.414 (15- 3-29)	Taylor Hollins vs Wofford (Aug 24, 2012)
.407 (13- 2-27)	Taylor Hollins vs Rutgers (Aug 25, 2012)
.393 (15- 4-28)	Taylor Hollins vs Samford (Aug 25, 2012)
.391 (14- 5-23)	Alexis Mourning vs Florida State (Sep 07, 2012)
.385 (16- 6-26)	Alexis Mourning vs MIDDLE TENNESSEE (Sep 15, 2012 in Louisville, KY)
	KILLS (K-E-TA)
20 (20- 4-55) 4s	Taylor Hollins vs Oregon State (Aug 31, 2012 in Normal, III.)
18 (18- 2-34) 4s	Emani Sims vs MIDDLE TENNESSEE (Sep 15, 2012 in Louisville, KY)
18 (18-11-62) 5s	Taylor Hollins vs Ole Miss (Aug 24, 2012)
17 (17- 3-32) 4s	Savanah Leaf vs Samford (Aug 25, 2012)
17 (17- 4-43) 4s	Emani Sims vs UNLV (Sep 14, 2012 in Louisville, Ky.)
16 (16- 3-38) 4s	Alex Johnson vs Florida State (Sep 07, 2012)
16 (16- 5-36) 5s	Alex Johnson vs Ole Miss (Aug 24, 2012)
16 (16- 6-26) 4s	Alexis Mourning vs MIDDLE TENNESSEE (Sep 15, 2012 in Louisville, KY)
16 (16- 6-49) 4s	Taylor Hollins vs MIDDLE TENNESSEE (Sep 15, 2012 in Louisville, KY)
15 (15- 5-36) 4s	Kelsie Groot at LOUISVILLE (Sep 15, 2012)
	KILLS 3-SETS (K-E-TA)
15 (15- 3-29)	Taylor Hollins vs Wofford (Aug 24, 2012)
13 (13- 2-27)	Taylor Hollins vs Rutgers (Aug 25, 2012)
13 (13- 0-18)	Alexis Mourning vs Wolfford (Aug 24, 2012)
13 (13- 3-18)	Alexis Mourning vs Presbyterian (Sep 01, 2012 in Normal, IL)
12 (12- 4-31)	Taylor Hollins vs Presbyterian (Sep 01, 2012 in Normal, IL)
· · · · · · · · · · · · · · · · · · ·	
20 (20 4 55)	KILLS 4-SETS (K-E-TA)
20 (20- 4-55)	Taylor Hollins vs Oregon State (Aug 31, 2012 in Normal, III.) Emani Sims vs MIDDLE TENNESSEE (Sep 15, 2012 in Louisville, KY)
18 (18- 2-34) 17 (17- 3-32)	Savanah Leaf vs Samford (Aug 25, 2012)
17 (17- 3-32)	Emani Sims vs UNLV (Sep 14, 2012 in Louisville, Ky.)
16 (16- 3-38)	Alex Johnson vs Florida State (Sep 07, 2012)
10 (10-5-56)	
	KILLS 5-SETS (K-E-TA)
18 (18-11-62)	Taylor Hollins vs Ole Miss (Aug 24, 2012)
16 (16- 5-36)	Alex Johnson vs Ole Miss (Aug 24, 2012)
11 (11- 3-31)	Alexis Mourning vs Ole Miss (Aug 24, 2012)
9 ( 9- 1-16)	Emani Sims vs Ole Miss (Aug 24, 2012)
6 ( 6- 2-14)	Kelsie Groot vs Ole Miss (Aug 24, 2012)
	TOTAL ATTEMPTS (K-E-TA)
62 (18-11-62) 5s	Taylor Hollins vs Ole Miss (Aug 24, 2012)
55 (20- 4-55) 4s	Taylor Hollins vs Oregon State (Aug 31, 2012 in Normal, III.)
49 (16- 6-49) 4s	Taylor Hollins vs MIDDLE TENNESSEE (Sep 15, 2012 in Louisville, KY)
43 (17- 4-43) 4s	Emani Sims vs UNLV (Sep 14, 2012 in Louisville, Ky.)
39 (11- 5-39) 4s	Alex Johnson vs Oregon State (Aug 31, 2012 in Normal, III.)
39 (12- 5-39) 4s	Taylor Hollins vs UNLV (Sep 14, 2012 in Louisville, Ky.)
39 (11- 6-39) 4s	Taylor Hollins at Illinois State (Sep 01, 2012)
38 (16- 3-38) 4s	Alex Johnson vs Florida State (Sep 07, 2012)
37 (13- 7-37) 4s	Taylor Hollins at LOUISVILLE (Sep 15, 2012)
36 (15- 5-36) 4s	Kelsie Groot at LOUISVILLE (Sep 15, 2012)
	TOTAL ATTEMPTS 3-SETS (K-E-TA)
31 (12- 4-31)	Taylor Hollins vs Presbyterian (Sep 01, 2012 in Normal, IL)
30 (12- 4-30)	Taylor Hollins at UVA (Sep 21, 2012)
29 (15- 3-29)	Taylor Hollins vs Wofford (Aug 24, 2012)
27 (13- 2-27)	Taylor Hollins vs Rutgers (Aug 25, 2012)
26 (12- 3-26)	Alex Johnson at Virginia Tech (Sep 23, 2012)
	TOTAL ATTEMPTS 4-SETS (K-E-TA)
55 (20- 4-55)	Taylor Hollins vs Oregon State (Aug 31, 2012 in Normal, III.)
49 (16- 6-49)	Taylor Hollins vs MIDDLE TENNESSEE (Sep 15, 2012 in Louisville, KY)
43 (17- 4-43)	Emani Sims vs UNLV (Sep 14, 2012 in Louisville, Ky.)
39 (11- 5-39)	Alex Johnson vs Oregon State (Aug 31, 2012 in Normal, III.)
39 (12- 5-39)	Taylor Hollins vs UNLV (Sep 14, 2012 in Louisville, Ky.)
60 (40 44 60)	Total Attempts 5-SETS (K-E-TA)
62 (18-11-62)	Taylor Hollins vs Ole Miss (Aug 24, 2012)
36 (16- 5-36)	Alex Johnson vs Ole Miss (Aug 24, 2012) Alexis Mourning vs Ole Miss (Aug 24, 2012)
31 (11- 3-31) 24 ( 4- 2-24)	Savanah Leaf vs Ole Miss (Aug 24, 2012)
24 (4-2-24)	ouvariant Loar vo Olo 19100 (Aug 27, 2012)

 24 (4-2-24)
 Savanah Leaf vs Ole Miss (Aug 24, 2012)

 16 (9-1-16)
 Emani Sims vs Ole Miss (Aug 24, 2012)





### POINTS

21.5 (18- 0- 3.5) 4s	Emani Sims vs MIDDLE TENNESSEE (Sep 15, 2012 in Louisville, KY)
21.0 (17- 0- 4.0) 4s	Emani Sims vs UNLV (Sep 14, 2012 in Louisville, Ky.)
20.5 (16- 0- 4.5) 4s	Alexis Mourning vs MIDDLE TENNESSEE (Sep 15, 2012 in Louisville, KY)
20.5 (18- 0- 2.5) 5s	Taylor Hollins vs Ole Miss (Aug 24, 2012)
20.0 (20- 0- 0.0) 4s	Taylor Hollins vs Oregon State (Aug 31, 2012 in Normal, III.)
	POINTS 3-SETS
18.0 (12- 5- 1.0)	Alex Johnson vs Rutgers (Aug 25, 2012)
17.0 (15- 1- 1.0)	Taylor Hollins vs Wofford (Aug 24, 2012)
15.0 (13- 1- 1.0)	Taylor Hollins vs Rutgers (Aug 25, 2012)
15.0 ( 9- 4- 2.0)	Savanah Leaf vs Presbyterian (Sep 01, 2012 in Normal, IL)
14.5 (13- 0- 1.5)	Alexis Mourning vs Wofford (Aug 24, 2012)
	POINTS 4-SETS
21.5 (18- 0- 3.5)	Emani Sims vs MIDDLE TENNESSEE (Sep 15, 2012 in Louisville, KY)
21.0 (17- 0- 4.0)	Emani Sims vs UNLV (Sep 14, 2012 in Louisville, Ky.)
20.5 (16- 0- 4.5)	Alexis Mourning vs MIDDLE TENNESSEE (Sep 15, 2012 in Louisville, KY)
20.0 (20- 0- 0.0)	
· · · /	Taylor Hollins vs Oregon State (Aug 31, 2012 in Normal, III.)
18.0 (16- 0- 2.0)	Alex Johnson vs Florida State (Sep 07, 2012)
	POINTS 5-SETS
20.5 (18- 0- 2.5)	Taylor Hollins vs Ole Miss (Aug 24, 2012)
17.5 (16- 1- 0.5)	Alex Johnson vs Ole Miss (Aug 24, 2012)
15.0 (11- 0- 4.0)	Alexis Mourning vs Ole Miss (Aug 24, 2012)
11.0 ( 9- 0- 2.0)	Emani Sims vs Ole Miss (Aug 24, 2012)
7.0 (4-3-0.0)	Savanah Leaf vs Ole Miss (Aug 24, 2012)





#### **ASSISTS**

- 51 (4s) Nrithya Sundararaman vs MIDDLE TENNESSEE (Sep 15, 2012 in Louisville, KY)
- 50 (4s) Nrithya Sundararaman vs Oregon State (Aug 31, 2012 in Normal, III.)
- 50 (4s) Nrithya Sundararaman vs Florida State (Sep 07, 2012)
- 49 (4s) Nrithya Sundararaman vs UNLV (Sep 14, 2012 in Louisville, Ky.)
- Nrithya Sundararaman at LOUISVILLE (Sep 15, 2012) 48 (4s)

#### ASSISTS 3-SETS

- Nrithya Sundararaman vs Presbyterian (Sep 01, 2012 in Normal, IL) 39
  - Nrithya Sundararaman vs Wofford (Aug 24, 2012) 38
  - 35 Nrithya Sundararaman vs Rutgers (Aug 25, 2012)
  - Caitilin Donahoe at UVA (Sep 21, 2012) 27
  - Caitilin Donahoe at Virginia Tech (Sep 23, 2012) 19

#### ASSISTS 4-SETS

- Nrithya Sundararaman vs MIDDLE TENNESSEE (Sep 15, 2012 in Louisville, KY) 51
- 50 Nrithya Sundararaman vs Oregon State (Aug 31, 2012 in Normal, III.)
- 50 Nrithya Sundararaman vs Florida State (Sep 07, 2012)
- 49 Nrithya Sundararaman vs UNLV (Sep 14, 2012 in Louisville, Ky.)
- 48 Nrithya Sundararaman at LOUISVILLE (Sep 15, 2012)

#### ASSISTS 5-SETS

- Nrithya Sundararaman vs Ole Miss (Aug 24, 2012) 45
- Alex Johnson vs Ole Miss (Aug 24, 2012) 7
- 3 Blair Fuentez vs Ole Miss (Aug 24, 2012)
- 2 Taylor Hollins vs Ole Miss (Aug 24, 2012)
- 1 Ryan Shaffer vs Ole Miss (Aug 24, 2012)

### DIGS

- Ryan Shaffer vs Oregon State (Aug 31, 2012 in Normal, III.) 28 (4s)
- 26 (5s) Ryan Shaffer vs Ole Miss (Aug 24, 2012)
  - Ryan Shaffer vs UNLV (Sep 14, 2012 in Louisville, Ky.)
- 23 (4s) 22 (5s) Savanah Leaf vs Ole Miss (Aug 24, 2012)
- Ryan Shaffer at Illinois State (Sep 01, 2012) 19 (4s)

#### DIGS 3-SETS

- Ryan Shaffer vs Presbyterian (Sep 01, 2012 in Normal, IL) 18
- 17 Ryan Shaffer vs Rutgers (Aug 25, 2012)
- Ryan Shaffer at UVA (Sep 21, 2012) 15
- 13 Ryan Shaffer vs Wofford (Aug 24, 2012)
- 11 Ryan Shaffer at Virginia Tech (Sep 23, 2012)

- DIGS 4-SETS Ryan Shaffer vs Oregon State (Aug 31, 2012 in Normal, III.) 28
- Ryan Shaffer vs UNLV (Sep 14, 2012 in Louisville, Ky.) 23
- Ryan Shaffer at Illinois State (Sep 01, 2012) 19
- 19 Ryan Shaffer vs MIDDLE TENNESSEE (Sep 15, 2012 in Louisville, KY)
- 19 Taylor Hollins vs Samford (Aug 25, 2012)

#### DIGS 5-SETS

- 26 Ryan Shaffer vs Ole Miss (Aug 24, 2012)
- 22 Savanah Leaf vs Ole Miss (Aug 24, 2012)
- 14 Alex Johnson vs Ole Miss (Aug 24, 2012)
- 13 Nrithya Sundararaman vs Ole Miss (Aug 24, 2012)
- Taylor Hollins vs Ole Miss (Aug 24, 2012) 9

#### ACES

- 5 Alex Johnson vs Rutgers (Aug 25, 2012)
- Savanah Leaf vs Presbyterian (Sep 01, 2012 in Normal, IL) 4
- 4 Alex Johnson vs UNLV (Sep 14, 2012 in Louisville, Ky.)
- Alex Johnson vs Wofford (Aug 24, 2012) 4
  - Savanah Leaf vs Ole Miss (Aug 24, 2012)

#### **BLOCKS (BS-BA)**

- Alexis Mourning vs MIDDLE TENNESSEE (Sep 15, 2012 in Louisville, KY) 7 (2-5) 7 (1-6)
- Alexis Mourning vs Ole Miss (Aug 24, 2012)
- 7 (1-6) Emani Sims at UVA (Sep 21, 2012)

3

- 7 (0-7) Alexis Mourning vs UNLV (Sep 14, 2012 in Louisville, Ky.)
- 7 (0-7) Nrithya Sundararaman vs UNLV (Sep 14, 2012 in Louisville, Ky.)
- 7 (0-7) Alexis Mourning vs Oregon State (Aug 31, 2012 in Normal, III.)
- Emani Sims vs UNLV (Sep 14, 2012 in Louisville, Ky.) 6 (2-4)
- 6 (1-5) Emani Sims vs Florida State (Sep 07, 2012)
- 6(1-5) Awele Nwaeze at Illinois State (Sep 01, 2012)
- 6 (0-6) Emani Sims at Virginia Tech (Sep 23, 2012)





### **TEAM MATCH HIGHS**

#### ATTACK PERCENT (K-E-TA)

· · · · ·	
378 (56-14-111)	vs Wofford (Aug 24, 2012)
.0/0(00 14 111)	vs Samford (Aug 25, 2012)
.361 (51-12-108)	vs Presbyterian (Sep 01, 2012 in Normal, IL)
	vs Rutgers (Aug 25, 2012)
	at UVA (Sep 21, 2012)
, , ,	vs MIDDLE TENNESSEE (Sep 15, 2012 in Louisville, KY)
	vs Florida State (Sep 07, 2012)
.217 (65-24-189)	vs Ole Miss (Aug 24, 2012)
.204 (61-23-186)	vs UNLV (Sep 14, 2012 in Louisville, Ky.)
.198 (60-27-167) a	at LOUISVILLE (Sep 15, 2012)
	<u>KILLS (K-E-TA)</u>
66 (66-26-164) 4s	vs MIDDLE TENNESSEE (Sep 15, 2012 in Louisville, KY)
	vs Ole Miss (Aug 24, 2012)
	s UNLV (Sep 14, 2012 in Louisville, Ky.)
· /	
· · · · · · · · · · · · · · · · · · ·	at LOUISVILLE (Sep 15, 2012)
	vs Oregon State (Aug 31, 2012 in Normal, III.)
59 (59-22-162) 4s 🛛 🗤	vs Florida State (Sep 07, 2012)
56 (56-14-111) 4s 🛛 🗤	vs Samford (Aug 25, 2012)
51 (51-12-108) 3s	vs Presbyterian (Sep 01, 2012 in Normal, IL)
	at UVA (Sep 21, 2012)
	at Illinois State (Sep 01, 2012)
1 (1 00 110) 15	
	KILLS 3-SETS (K-E-TA)
51 (51-12-108)	vs Presbyterian (Sep 01, 2012 in Normal, IL)
	at UVA (Sep 21, 2012)
· · · · · · · · · · · · · · · · · · ·	vs Wofford (Aug 24, 2012)
· · · · · · · · · · · · · · · · · · ·	vs Rutgers (Aug 25, 2012)
42 (42-21-116) a	at Virginia Tech (Sep 23, 2012)
	KILLS 4-SETS (K-E-TA)
CC (CC 0C 4C4)	
	vs MIDDLE TENNESSEE (Sep 15, 2012 in Louisville, KY)
	vs UNLV (Sep 14, 2012 in Louisville, Ky.)
	at LOUISVILLE (Sep 15, 2012)
60 (60-27-167) a	
60 (60-32-199)	vs Oregon State (Aug 31, 2012 in Normal, III.)
60 (60-32-199)	
60 (60-32-199)	vs Oregon State (Aug 31, 2012 in Normal, III.)
60 (60-32-199) 59 (59-22-162)	vs Oregon State (Aug 31, 2012 in Normal, III.) vs Florida State (Sep 07, 2012) <u>KILLS 5-SETS (K-E-TA)</u>
60 (60-32-199) 59 (59-22-162)	vs Oregon State (Aug 31, 2012 in Normal, III.) vs Florida State (Sep 07, 2012) <u>KILLS 5-SETS (K-E-TA)</u> vs Ole Miss (Aug 24, 2012)
60 (60-32-199) 59 (59-22-162)	vs Oregon State (Aug 31, 2012 in Normal, III.) vs Florida State (Sep 07, 2012) <u>KILLS 5-SETS (K-E-TA)</u>
60 (60-32-199) 59 (59-22-162) 65 (65-24-189)	vs Oregon State (Aug 31, 2012 in Normal, III.) vs Florida State (Sep 07, 2012) <u>KILLS 5-SETS (K-E-TA)</u> vs Ole Miss (Aug 24, 2012)
60 (60-32-199) 59 (59-22-162) 65 (65-24-189) 199 (60-32-199) 4s	vs Oregon State (Aug 31, 2012 in Normal, III.) vs Florida State (Sep 07, 2012) vs Ole Miss (Aug 24, 2012) vs Oregon State (Aug 31, 2012 in Normal, III.)
60 (60-32-199) 59 (59-22-162) 65 (65-24-189) 199 (60-32-199) 4s 189 (65-24-189) 5s	vs Oregon State (Aug 31, 2012 in Normal, III.) vs Florida State (Sep 07, 2012) vs Ole Miss (Aug 24, 2012) <u>TOTAL ATTEMPTS (K-E-TA)</u> vs Oregon State (Aug 31, 2012 in Normal, III.) vs Ole Miss (Aug 24, 2012)
60 (60-32-199) 59 (59-22-162) 65 (65-24-189) 199 (60-32-199) 4s 189 (65-24-189) 5s 186 (61-23-186) 4s	vs Oregon State (Aug 31, 2012 in Normal, III.) vs Florida State (Sep 07, 2012) <u>KILLS 5-SETS (K-E-TA)</u> vs Ole Miss (Aug 24, 2012) <u>TOTAL ATTEMPTS (K-E-TA)</u> vs Oregon State (Aug 31, 2012 in Normal, III.) vs Ole Miss (Aug 24, 2012) vs UNLV (Sep 14, 2012 in Louisville, Ky.)
60 (60-32-199) 59 (59-22-162) 65 (65-24-189) 199 (60-32-199) 4s 189 (65-24-189) 5s 186 (61-23-186) 4s 167 (60-27-167) 4s	vs Oregon State (Aug 31, 2012 in Normal, III.) vs Florida State (Sep 07, 2012) <u>KILLS 5-SETS (K-E-TA)</u> vs Ole Miss (Aug 24, 2012) <u>TOTAL ATTEMPTS (K-E-TA)</u> vs Oregon State (Aug 31, 2012 in Normal, III.) vs Ole Miss (Aug 24, 2012) vs UNLV (Sep 14, 2012 in Louisville, Ky.) at LOUISVILLE (Sep 15, 2012)
60 (60-32-199) 59 (59-22-162) 65 (65-24-189) 199 (60-32-199) 4s 189 (65-24-189) 5s 186 (61-23-186) 4s 167 (60-27-167) 4s 164 (66-26-164) 4s	vs Oregon State (Aug 31, 2012 in Normal, III.) vs Florida State (Sep 07, 2012) <u>KILLS 5-SETS (K-E-TA)</u> vs Ole Miss (Aug 24, 2012) <u>TOTAL ATTEMPTS (K-E-TA)</u> vs Oregon State (Aug 31, 2012 in Normal, III.) vs Ole Miss (Aug 24, 2012) vs UNLV (Sep 14, 2012 in Louisville, Ky.) at LOUISVILLE (Sep 15, 2012) vs MIDDLE TENNESSEE (Sep 15, 2012 in Louisville, KY)
60 (60-32-199) 59 (59-22-162) 65 (65-24-189) 199 (60-32-199) 4s 189 (65-24-189) 5s 186 (61-23-186) 4s 167 (60-27-167) 4s 164 (66-26-164) 4s 162 (59-22-162) 4s	vs Oregon State (Aug 31, 2012 in Normal, III.) vs Florida State (Sep 07, 2012) <u>KILLS 5-SETS (K-E-TA)</u> vs Ole Miss (Aug 24, 2012) vs Oregon State (Aug 31, 2012 in Normal, III.) vs Ole Miss (Aug 24, 2012) vs Ole Miss (Aug 24, 2012) vs UNLV (Sep 14, 2012 in Louisville, Ky.) at LOUISVILLE (Sep 15, 2012) vs MIDDLE TENNESSEE (Sep 15, 2012 in Louisville, KY) vs Florida State (Sep 07, 2012)
60 (60-32-199) 59 (59-22-162) 65 (65-24-189) 199 (60-32-199) 4s 189 (65-24-189) 5s 186 (61-23-186) 4s 167 (60-27-167) 4s 164 (66-26-164) 4s 162 (59-22-162) 4s 149 (47-30-149) 4s 26	vs Oregon State (Aug 31, 2012 in Normal, III.) vs Florida State (Sep 07, 2012) <u>KILLS 5-SETS (K-E-TA)</u> vs Ole Miss (Aug 24, 2012) <u>TOTAL ATTEMPTS (K-E-TA)</u> vs Oregon State (Aug 31, 2012 in Normal, III.) vs Ole Miss (Aug 24, 2012) vs Ole Miss (Aug 24, 2012) vs UNLV (Sep 14, 2012 in Louisville, Ky.) at LOUISVILLE (Sep 15, 2012) vs MIDDLE TENNESSEE (Sep 15, 2012 in Louisville, KY) vs Florida State (Sep 07, 2012) at Illinois State (Sep 01, 2012)
60 (60-32-199) 59 (59-22-162) 65 (65-24-189) 199 (60-32-199) 4s 189 (65-24-189) 5s 186 (61-23-186) 4s 167 (60-27-167) 4s 164 (66-26-164) 4s 162 (59-22-162) 4s 149 (47-30-149) 4s 26	vs Oregon State (Aug 31, 2012 in Normal, III.) vs Florida State (Sep 07, 2012) <u>KILLS 5-SETS (K-E-TA)</u> vs Ole Miss (Aug 24, 2012) vs Oregon State (Aug 31, 2012 in Normal, III.) vs Ole Miss (Aug 24, 2012) vs Ole Miss (Aug 24, 2012) vs UNLV (Sep 14, 2012 in Louisville, Ky.) at LOUISVILLE (Sep 15, 2012) vs MIDDLE TENNESSEE (Sep 15, 2012 in Louisville, KY) vs Florida State (Sep 07, 2012)
60 (60-32-199) 59 (59-22-162) 65 (65-24-189) 199 (60-32-199) 4s 189 (65-24-189) 5s 186 (61-23-186) 4s 167 (60-27-167) 4s 164 (66-26-164) 4s 162 (59-22-162) 4s 149 (47-30-149) 4s 116 (42-21-116) 3s 25	vs Oregon State (Aug 31, 2012 in Normal, III.) vs Florida State (Sep 07, 2012) <u>KILLS 5-SETS (K-E-TA)</u> vs Ole Miss (Aug 24, 2012) <u>TOTAL ATTEMPTS (K-E-TA)</u> vs Oregon State (Aug 31, 2012 in Normal, III.) vs Ole Miss (Aug 24, 2012) vs Ole Miss (Aug 24, 2012) vs UNLV (Sep 14, 2012 in Louisville, Ky.) at LOUISVILLE (Sep 15, 2012) vs MIDDLE TENNESSEE (Sep 15, 2012 in Louisville, KY) vs Florida State (Sep 07, 2012) at Illinois State (Sep 01, 2012)
60 (60-32-199) 59 (59-22-162) 65 (65-24-189) 199 (60-32-199) 4s 189 (65-24-189) 5s 186 (61-23-186) 4s 167 (60-27-167) 4s 164 (66-26-164) 4s 162 (59-22-162) 4s 149 (47-30-149) 4s 116 (42-21-116) 3s 111 (56-14-111) 4s	vs Oregon State (Aug 31, 2012 in Normal, III.) vs Florida State (Sep 07, 2012) <u>KILLS 5-SETS (K-E-TA)</u> vs Ole Miss (Aug 24, 2012) <u>TOTAL ATTEMPTS (K-E-TA)</u> vs Oregon State (Aug 31, 2012 in Normal, III.) vs Ole Miss (Aug 24, 2012) vs Ole Miss (Aug 24, 2012) vs UNLV (Sep 14, 2012 in Louisville, Ky.) at LOUISVILLE (Sep 15, 2012) vs MIDDLE TENNESSEE (Sep 15, 2012 in Louisville, KY) vs Florida State (Sep 07, 2012) at Illinois State (Sep 01, 2012) at Virginia Tech (Sep 23, 2012)
60 (60-32-199) 59 (59-22-162) 65 (65-24-189) 199 (60-32-199) 4s 189 (65-24-189) 5s 186 (61-23-186) 4s 167 (60-27-167) 4s 164 (66-26-164) 4s 162 (59-22-162) 4s 149 (47-30-149) 4s 116 (42-21-116) 3s 111 (56-14-111) 4s	vs Oregon State (Aug 31, 2012 in Normal, III.) vs Florida State (Sep 07, 2012) <u>KILLS 5-SETS (K-E-TA)</u> vs Ole Miss (Aug 24, 2012) <u>TOTAL ATTEMPTS (K-E-TA)</u> vs Oregon State (Aug 31, 2012 in Normal, III.) vs Ole Miss (Aug 24, 2012) vs Ole Miss (Aug 24, 2012) vs UNLV (Sep 14, 2012 in Louisville, Ky.) at LOUISVILLE (Sep 15, 2012) vs MIDDLE TENNESSEE (Sep 15, 2012 in Louisville, KY) vs Florida State (Sep 07, 2012) at Illinois State (Sep 01, 2012) at Virginia Tech (Sep 23, 2012) vs Samford (Aug 25, 2012) vs Presbyterian (Sep 01, 2012 in Normal, IL)
60 (60-32-199)       1         59 (59-22-162)       1         65 (65-24-189)       1         199 (60-32-199)       4         189 (65-24-189)       1         189 (65-24-189)       1         189 (65-24-189)       1         189 (65-24-189)       1         189 (65-24-189)       1         189 (65-24-189)       1         189 (65-24-189)       1         186 (61-23-186)       4s         167 (60-27-167)       4s         162 (59-22-162)       4s         162 (59-22-162)       4s         149 (47-30-149)       4s         116 (42-21-116)       3s         111 (56-14-111)       4s         108 (51-12-108)       3s	vs Oregon State (Aug 31, 2012 in Normal, III.) vs Florida State (Sep 07, 2012) <u>KILLS 5-SETS (K-E-TA)</u> vs Ole Miss (Aug 24, 2012) <u>TOTAL ATTEMPTS (K-E-TA)</u> vs Oregon State (Aug 31, 2012 in Normal, III.) vs Ole Miss (Aug 24, 2012) vs UNLV (Sep 14, 2012 in Louisville, Ky.) at LOUISVILLE (Sep 15, 2012) vs MIDDLE TENNESSEE (Sep 15, 2012 in Louisville, KY) vs Florida State (Sep 07, 2012) at Illinois State (Sep 01, 2012) at Virginia Tech (Sep 23, 2012) vs Samford (Aug 25, 2012) vs Presbyterian (Sep 01, 2012 in Normal, IL) <u>TOTAL ATTEMPTS 3-SETS (K-E-TA)</u>
60 (60-32-199)       1         59 (59-22-162)       1         65 (65-24-189)       1         199 (60-32-199)       1         189 (65-24-189)       1         189 (65-24-189)       1         189 (65-24-189)       1         189 (65-24-189)       1         189 (65-24-189)       1         189 (65-24-189)       1         189 (65-24-189)       1         186 (61-23-186)       4s         167 (60-27-167)       4s         162 (59-22-162)       4s         162 (59-22-162)       4s         149 (47-30-149)       4s         116 (42-21-116)       3s         111 (56-14-111)       4s         108 (51-12-108)       3s	vs Oregon State (Aug 31, 2012 in Normal, III.) vs Florida State (Sep 07, 2012) <u>KILLS 5-SETS (K-E-TA)</u> vs Ole Miss (Aug 24, 2012) <u>TOTAL ATTEMPTS (K-E-TA)</u> vs Oregon State (Aug 31, 2012 in Normal, III.) vs Ole Miss (Aug 24, 2012) vs Ole Miss (Aug 24, 2012) vs UNLV (Sep 14, 2012 in Louisville, Ky.) at LOUISVILLE (Sep 15, 2012) vs MIDDLE TENNESSEE (Sep 15, 2012 in Louisville, KY) vs Florida State (Sep 07, 2012) at Illinois State (Sep 01, 2012) at Virginia Tech (Sep 23, 2012) vs Samford (Aug 25, 2012) vs Presbyterian (Sep 01, 2012 in Normal, IL)
60 (60-32-199) 59 (59-22-162) 65 (65-24-189) 199 (60-32-199) 4s 189 (65-24-189) 5s 186 (61-23-186) 4s 167 (60-27-167) 4s 164 (66-26-164) 4s 162 (59-22-162) 4s 149 (47-30-149) 4s 216 (42-21-116) 3s 111 (56-14-111) 4s 108 (51-12-108) 3s 116 (42-21-116) 5a	vs Oregon State (Aug 31, 2012 in Normal, III.) vs Florida State (Sep 07, 2012) <u>KILLS 5-SETS (K-E-TA)</u> vs Ole Miss (Aug 24, 2012) vs Oregon State (Aug 31, 2012 in Normal, III.) vs Ole Miss (Aug 24, 2012) vs UNLV (Sep 14, 2012 in Louisville, Ky.) at LOUISVILLE (Sep 15, 2012) vs MIDDLE TENNESSEE (Sep 15, 2012 in Louisville, KY) vs Florida State (Sep 07, 2012) at Illinois State (Sep 01, 2012) vs Samford (Aug 25, 2012) vs Presbyterian (Sep 01, 2012 in Normal, IL) <u>TOTAL ATTEMPTS 3-SETS (K-E-TA)</u> at Virginia Tech (Sep 23, 2012)
60 (60-32-199) 59 (59-22-162) 65 (65-24-189) 199 (60-32-199) 4s 189 (65-24-189) 5s 186 (61-23-186) 4s 167 (60-27-167) 4s 164 (66-26-164) 4s 162 (59-22-162) 4s 149 (47-30-149) 4s 116 (42-21-116) 3s 111 (56-14-111) 4s 108 (51-12-108) 3s	vs Oregon State (Aug 31, 2012 in Normal, III.) vs Florida State (Sep 07, 2012) <u>KILLS 5-SETS (K-E-TA)</u> vs Ole Miss (Aug 24, 2012) vs Oregon State (Aug 31, 2012 in Normal, III.) vs Ole Miss (Aug 24, 2012) vs UNLV (Sep 14, 2012 in Louisville, Ky.) at LOUISVILLE (Sep 15, 2012) vs MIDDLE TENNESSEE (Sep 15, 2012 in Louisville, KY) vs Florida State (Sep 07, 2012) at Illinois State (Sep 01, 2012) vs Samford (Aug 25, 2012) vs Presbyterian (Sep 01, 2012 in Normal, IL) <u>TOTAL ATTEMPTS 3-SETS (K-E-TA)</u> at Virginia Tech (Sep 23, 2012) vs Presbyterian (Sep 01, 2012 in Normal, IL)
60 (60-32-199) 59 (59-22-162) 65 (65-24-189) 199 (60-32-199) 4s 189 (65-24-189) 5s 186 (61-23-186) 4s 167 (60-27-167) 4s 164 (66-26-164) 4s 162 (59-22-162) 4s 149 (47-30-149) 4s 116 (42-21-116) 3s 111 (56-14-111) 4s 108 (51-12-108) 3s 116 (42-21-116) 3s 108 (51-12-108) 3s 108 (48-16-108) 4s 108 (48-16-108) 4s 108 (48-16-108) 4s 109 (48-16-108) 4s	vs Oregon State (Aug 31, 2012 in Normal, III.) vs Florida State (Sep 07, 2012) <u>KILLS 5-SETS (K-E-TA)</u> vs Ole Miss (Aug 24, 2012) vs Oregon State (Aug 31, 2012 in Normal, III.) vs Ole Miss (Aug 24, 2012) vs UNLV (Sep 14, 2012 in Louisville, Ky.) at LOUISVILLE (Sep 15, 2012) vs MIDDLE TENNESSEE (Sep 15, 2012 in Louisville, KY) vs Florida State (Sep 07, 2012) at Ulinois State (Sep 07, 2012) at Virginia Tech (Sep 23, 2012) vs Presbyterian (Sep 01, 2012 in Normal, IL) <u>TOTAL ATTEMPTS 3-SETS (K-E-TA)</u> at Virginia Tech (Sep 23, 2012) vs Presbyterian (Sep 01, 2012 in Normal, IL) at UVA (Sep 21, 2012)
60 (60-32-199) 59 (59-22-162) 65 (65-24-189) 199 (60-32-199) 4s 189 (65-24-189) 5s 186 (61-23-186) 4s 167 (60-27-167) 4s 164 (66-26-164) 4s 162 (59-22-162) 4s 164 (22-21-116) 3s 111 (56-14-111) 4s 108 (51-12-108) 3s 116 (42-21-116) 3s 116 (42-21-116) 3s 116 (42-21-116) 3s 116 (42-21-116) 3s 108 (51-12-108) 3s 108 (48-16-108) 3s 104 (46-11-104)	vs Oregon State (Aug 31, 2012 in Normal, III.) vs Florida State (Sep 07, 2012) <u>KILLS 5-SETS (K-E-TA)</u> vs Ole Miss (Aug 24, 2012) vs Oregon State (Aug 31, 2012 in Normal, III.) vs Ole Miss (Aug 24, 2012) vs UNLV (Sep 14, 2012 in Louisville, Ky.) at LOUISVILLE (Sep 15, 2012) vs MIDDLE TENNESSEE (Sep 15, 2012 in Louisville, KY) vs Florida State (Sep 07, 2012) at Ullinois State (Sep 07, 2012) at Virginia Tech (Sep 23, 2012) vs Presbyterian (Sep 01, 2012 in Normal, IL) <u>TOTAL ATTEMPTS 3-SETS (K-E-TA)</u> at Virginia Tech (Sep 23, 2012) vs Presbyterian (Sep 01, 2012 in Normal, IL) at Virginia Tech (Sep 23, 2012) vs Presbyterian (Sep 01, 2012 in Normal, IL) at Virginia Tech (Sep 23, 2012) vs Presbyterian (Sep 01, 2012 in Normal, IL) at UVA (Sep 21, 2012) vs Rutgers (Aug 25, 2012)
60 (60-32-199)       59 (59-22-162)         59 (59-22-162)       59 (59-22-162)         65 (65-24-189)       58         189 (65-24-189)       58         189 (65-24-189)       58         186 (61-23-186)       48         167 (60-27-167)       48         164 (66-26-164)       48         162 (59-22-162)       48         162 (59-22-162)       48         163 (42-21-116)       38         116 (42-21-116)       38         116 (42-21-116)       38         116 (42-21-116)       38         116 (42-21-116)       38         116 (42-21-116)       38         116 (42-21-116)       38         116 (42-21-116)       38         108 (51-12-108)       38         116 (42-11-104)       40	vs Oregon State (Aug 31, 2012 in Normal, III.) vs Florida State (Sep 07, 2012) <u>KILLS 5-SETS (K-E-TA)</u> vs Ole Miss (Aug 24, 2012) vs Oregon State (Aug 31, 2012 in Normal, III.) vs Ole Miss (Aug 24, 2012) vs UNLV (Sep 14, 2012 in Louisville, Ky.) at LOUISVILLE (Sep 15, 2012) vs MIDDLE TENNESSEE (Sep 15, 2012 in Louisville, KY) vs Florida State (Sep 07, 2012) at Ulinois State (Sep 07, 2012) at Virginia Tech (Sep 23, 2012) vs Presbyterian (Sep 01, 2012 in Normal, IL) <u>TOTAL ATTEMPTS 3-SETS (K-E-TA)</u> at Virginia Tech (Sep 23, 2012) vs Presbyterian (Sep 01, 2012 in Normal, IL) at UVA (Sep 21, 2012)
60 (60-32-199) 59 (59-22-162) 65 (65-24-189) 199 (60-32-199) 4s 189 (65-24-189) 5s 186 (61-23-186) 4s 167 (60-27-167) 4s 164 (66-26-164) 4s 162 (59-22-162) 4s 164 (22-21-116) 3s 111 (56-14-111) 4s 108 (51-12-108) 3s 116 (42-21-116) 3s 116 (42-21-116) 3s 116 (42-21-116) 3s 116 (42-21-116) 3s 108 (51-12-108) 3s 108 (48-16-108) 3s 104 (46-11-104)	vs Oregon State (Aug 31, 2012 in Normal, III.) vs Florida State (Sep 07, 2012) <u>KILLS 5-SETS (K-E-TA)</u> vs Ole Miss (Aug 24, 2012) vs Oregon State (Aug 31, 2012 in Normal, III.) vs Ole Miss (Aug 24, 2012) vs UNLV (Sep 14, 2012 in Louisville, Ky.) at LOUISVILLE (Sep 15, 2012) vs MIDDLE TENNESSEE (Sep 15, 2012 in Louisville, KY) vs Florida State (Sep 07, 2012) at Ulinois State (Sep 01, 2012) vs Samford (Aug 25, 2012) vs Presbyterian (Sep 01, 2012 in Normal, IL) <u>TOTAL ATTEMPTS 3-SETS (K-E-TA)</u> at Virginia Tech (Sep 23, 2012) vs Presbyterian (Sep 01, 2012 in Normal, IL) <u>TOTAL ATTEMPTS 3-SETS (K-E-TA)</u> at Virginia Tech (Sep 23, 2012) vs Presbyterian (Sep 01, 2012 in Normal, IL) at UVA (Sep 21, 2012) vs Rutgers (Aug 25, 2012) vs Rutgers (Aug 25, 2012) vs Wofford (Aug 24, 2012)
60 (60-32-199)         59 (59-22-162)         65 (65-24-189)         199 (60-32-199) 4s         189 (65-24-189)         189 (65-24-189)         189 (65-24-189)         189 (65-24-189)         189 (65-24-189)         189 (65-24-189)         189 (65-24-189)         189 (65-24-189)         186 (61-23-186)         167 (60-27-167)         48         164 (66-26-164)         162 (59-22-162)         48         162 (59-22-162)         48         149 (47-30-149)         45         116 (42-21-116)         38         116 (42-21-116)         408 (51-12-108)         108 (51-12-108)         108 (48-16-108)         104 (46-11-104)         93 (47-4-93)	vs Oregon State (Aug 31, 2012 in Normal, III.) vs Florida State (Sep 07, 2012) KILLS 5-SETS (K-E-TA) vs Ole Miss (Aug 24, 2012) TOTAL ATTEMPTS (K-E-TA) vs Oregon State (Aug 31, 2012 in Normal, III.) vs Ole Miss (Aug 24, 2012) vs UNLV (Sep 14, 2012 in Louisville, Ky.) at LOUISVILLE (Sep 15, 2012) vs MIDDLE TENNESSEE (Sep 15, 2012 in Louisville, KY) vs Florida State (Sep 07, 2012) at Illinois State (Sep 01, 2012) at Virginia Tech (Sep 23, 2012) vs Samford (Aug 25, 2012) vs Presbyterian (Sep 01, 2012 in Normal, IL) TOTAL ATTEMPTS 3-SETS (K-E-TA) at Virginia Tech (Sep 23, 2012) vs Presbyterian (Sep 01, 2012 in Normal, IL) TOTAL ATTEMPTS 4-SETS (K-E-TA) vs Rutgers (Aug 25, 2012) vs Wofford (Aug 24, 2012) <i>TOTAL ATTEMPTS 4-SETS (K-E-TA)</i>
60 (60-32-199) 59 (59-22-162) 65 (65-24-189) 199 (60-32-199) 4s 189 (65-24-189) 5s 186 (61-23-186) 4s 167 (60-27-167) 4s 164 (66-26-164) 4s 162 (59-22-162) 4s 149 (47-30-149) 4s 2116 (42-21-116) 3s 111 (56-14-111) 4s 108 (51-12-108) 3s 116 (42-21-116) 2s 108 (51-12-108) 3s 108 (48-16-108) 2s 104 (46-11-104) 3s 199 (60-32-199)	vs Oregon State (Aug 31, 2012 in Normal, III.) vs Florida State (Sep 07, 2012) <u>KILLS 5-SETS (K-E-TA)</u> vs Ole Miss (Aug 24, 2012) <u>TOTAL ATTEMPTS (K-E-TA)</u> vs Oregon State (Aug 31, 2012 in Normal, III.) vs Ole Miss (Aug 24, 2012) vs UNLV (Sep 14, 2012 in Louisville, Ky.) at LOUISVILLE (Sep 15, 2012) vs MIDDLE TENNESSEE (Sep 15, 2012 in Louisville, KY) vs Florida State (Sep 07, 2012) at Illinois State (Sep 01, 2012) at Virginia Tech (Sep 23, 2012) vs Samford (Aug 25, 2012) vs Presbyterian (Sep 01, 2012 in Normal, IL) <u>TOTAL ATTEMPTS 3-SETS (K-E-TA)</u> at Virginia Tech (Sep 23, 2012) vs Presbyterian (Sep 01, 2012 in Normal, IL) at UVA (Sep 21, 2012) vs Rutgers (Aug 25, 2012) vs Rutgers (Aug 25, 2012) vs Wofford (Aug 24, 2012) vs Wofford (Aug 24, 2012) vs Oregon State (Aug 31, 2012 in Normal, III.)
60 (60-32-199)         59 (59-22-162)         65 (65-24-189)         199 (60-32-199) 4s         189 (65-24-189)         189 (65-24-189)         189 (65-24-189)         186 (61-23-186) 4s         167 (60-27-167) 4s         164 (66-26-164) 4s         162 (59-22-162) 4s         149 (47-30-149) 4s         116 (42-21-116) 3s         111 (56-14-111) 4s         108 (51-12-108) 3s         116 (42-21-116) 4s         108 (51-12-108) 3s         108 (48-16-108) 4s         109 (60-32-199)         199 (60-32-199)         186 (61-23-186)	vs Oregon State (Aug 31, 2012 in Normal, III.) vs Florida State (Sep 07, 2012) <u>KILLS 5-SETS (K-E-TA)</u> vs Ole Miss (Aug 24, 2012) <u>TOTAL ATTEMPTS (K-E-TA)</u> vs Oregon State (Aug 31, 2012 in Normal, III.) vs Ole Miss (Aug 24, 2012) vs Ole Miss (Aug 24, 2012) vs UNLV (Sep 14, 2012 in Louisville, Ky.) at LOUISVILLE (Sep 15, 2012) vs MIDDLE TENNESSEE (Sep 15, 2012 in Louisville, KY) vs Florida State (Sep 07, 2012) at Illinois State (Sep 07, 2012) at Virginia Tech (Sep 23, 2012) vs Presbyterian (Sep 01, 2012 in Normal, IL) <u>TOTAL ATTEMPTS 3-SETS (K-E-TA)</u> at Virginia Tech (Sep 23, 2012) vs Presbyterian (Sep 01, 2012 in Normal, IL) <u>TOTAL ATTEMPTS 4-SETS (K-E-TA)</u> vs Oregon State (Aug 31, 2012 in Normal, III.) vs Oregon State (Aug 31, 2012 in Normal, III.) vs Oregon State (Aug 31, 2012 in Normal, III.) vs UNLV (Sep 14, 2012 in Louisville, Ky.)
60 (60-32-199)         59 (59-22-162)         65 (65-24-189)         199 (60-32-199) 4s         189 (65-24-189)         189 (65-24-189)         189 (65-24-189)         189 (65-24-189)         189 (65-24-189)         189 (65-24-189)         189 (65-24-189)         189 (65-24-189)         186 (61-23-186) 4s         167 (60-27-167) 4s         164 (66-26-164) 4s         162 (59-22-162) 4s         164 (66-26-164) 4s         162 (59-22-162) 4s         149 (47-30-149) 4s         162 (59-22-162) 4s         149 (47-30-149) 4s         116 (42-21-116) 3s         111 (56-14-111) 4s         108 (51-12-108) 3s         116 (42-21-116) 4s         108 (51-12-108) 3s         108 (48-16-108) 4s         108 (48-11-104) 4s         109 (60-32-199) 4s         199 (60-32-199) 4s         186 (61-23-186) 4s         167 (60-27-167) 4s	xs Oregon State (Aug 31, 2012 in Normal, III.) xs Florida State (Sep 07, 2012) KILLS 5-SETS (K-E-TA) xs Ole Miss (Aug 24, 2012) TOTAL ATTEMPTS (K-E-TA) xs Oregon State (Aug 31, 2012 in Normal, III.) xs Ole Miss (Aug 24, 2012) xs Ole Miss (Aug 24, 2012) xs UNLV (Sep 14, 2012 in Louisville, Ky.) at LOUISVILLE (Sep 15, 2012) xs MIDDLE TENNESSEE (Sep 15, 2012 in Louisville, KY) xs Florida State (Sep 07, 2012) at Virginia Tech (Sep 23, 2012) xs Samford (Aug 25, 2012) xs Presbyterian (Sep 01, 2012 in Normal, IL) TOTAL ATTEMPTS 3-SETS (K-E-TA) at Virginia Tech (Sep 23, 2012) xs Presbyterian (Sep 01, 2012 in Normal, IL) TOTAL ATTEMPTS 4-SETS (K-E-TA) at UVA (Sep 21, 2012) xs Rutgers (Aug 25, 2012) xs Wofford (Aug 24, 2012) xs Wofford (Aug 24, 2012) xs Oregon State (Aug 31, 2012 in Normal, III.) xs UNLV (Sep 14, 2012) xs UNLV (Sep 14, 2012 in Louisville, Ky.) at LOUISVILLE (Sep 15, 2012)
60 (60-32-199)         59 (59-22-162)         65 (65-24-189)         199 (60-32-199) 4s         189 (65-24-189) 5s         186 (61-23-186) 4s         167 (60-27-167) 4s         164 (66-26-164) 4s         162 (59-22-162) 4s         149 (47-30-149) 4s         116 (42-21-116) 3s         111 (56-14-111) 4s         108 (51-12-108) 3s         116 (42-21-116) 3s         108 (51-12-108) 3s         108 (48-16-108) 4s         109 (60-32-199) 4s         199 (60-32-199) 4s         199 (60-32-199) 4s         167 (60-27-167) 4s	xs Oregon State (Aug 31, 2012 in Normal, III.) xs Florida State (Sep 07, 2012) KILLS 5-SETS (K-E-TA) xs Ole Miss (Aug 24, 2012) TOTAL ATTEMPTS (K-E-TA) xs Oregon State (Aug 31, 2012 in Normal, III.) xs Oregon State (Aug 31, 2012 in Normal, III.) xs Oregon State (Aug 24, 2012) xs UNLV (Sep 14, 2012 in Louisville, Ky.) at LOUISVILLE (Sep 15, 2012) xs MIDDLE TENNESSEE (Sep 15, 2012 in Louisville, KY) xs Florida State (Sep 07, 2012) tal Illinois State (Sep 07, 2012) xs Samford (Aug 25, 2012) xs Samford (Aug 25, 2012) xs Presbyterian (Sep 01, 2012 in Normal, IL) TOTAL ATTEMPTS 3-SETS (K-E-TA) at Virginia Tech (Sep 23, 2012) xs Presbyterian (Sep 01, 2012 in Normal, IL) at UVA (Sep 21, 2012) xs Rutgers (Aug 25, 2012) xs Rutgers (Aug 25, 2012) xs Wofford (Aug 24, 2012) TOTAL ATTEMPTS 4-SETS (K-E-TA) xs Oregon State (Aug 31, 2012 in Normal, II.) xs Oregon State (Aug 31, 2012 in Normal, II.) xs Oregon State (Aug 31, 2012 in Normal, II.) xs UNLV (Sep 14, 2012 in Louisville, Ky.) at LOUISVILLE (Sep 15, 2012) xs MIDDLE TENNESSEE (Sep 15, 2012 in Louisville, KY)
60 (60-32-199)         59 (59-22-162)         65 (65-24-189)         199 (60-32-199) 4s         189 (65-24-189) 5s         186 (61-23-186) 4s         167 (60-27-167) 4s         164 (66-26-164) 4s         162 (59-22-162) 4s         149 (47-30-149) 4s         116 (42-21-116) 3s         111 (56-14-111) 4s         108 (51-12-108) 3s         116 (42-21-116) 3s         108 (51-12-108) 3s         108 (48-16-108) 4s         109 (60-32-199) 4s         199 (60-32-199) 4s         199 (60-32-199) 4s         167 (60-27-167) 4s	xs Oregon State (Aug 31, 2012 in Normal, III.) xs Florida State (Sep 07, 2012) KILLS 5-SETS (K-E-TA) xs Ole Miss (Aug 24, 2012) TOTAL ATTEMPTS (K-E-TA) xs Oregon State (Aug 31, 2012 in Normal, III.) xs Ole Miss (Aug 24, 2012) xs Ole Miss (Aug 24, 2012) xs UNLV (Sep 14, 2012 in Louisville, Ky.) at LOUISVILLE (Sep 15, 2012) xs MIDDLE TENNESSEE (Sep 15, 2012 in Louisville, KY) xs Florida State (Sep 07, 2012) at Virginia Tech (Sep 23, 2012) xs Samford (Aug 25, 2012) xs Presbyterian (Sep 01, 2012 in Normal, IL) TOTAL ATTEMPTS 3-SETS (K-E-TA) at Virginia Tech (Sep 23, 2012) xs Presbyterian (Sep 01, 2012 in Normal, IL) TOTAL ATTEMPTS 4-SETS (K-E-TA) at UVA (Sep 21, 2012) xs Rutgers (Aug 25, 2012) xs Wofford (Aug 24, 2012) xs Wofford (Aug 24, 2012) xs Oregon State (Aug 31, 2012 in Normal, III.) xs UNLV (Sep 14, 2012) xs UNLV (Sep 14, 2012 in Louisville, Ky.) at LOUISVILLE (Sep 15, 2012)
60 (60-32-199)         59 (59-22-162)         65 (65-24-189)         199 (60-32-199) 4s         189 (65-24-189) 5s         186 (61-23-186) 4s         167 (60-27-167) 4s         164 (66-26-164) 4s         162 (59-22-162) 4s         149 (47-30-149) 4s         116 (42-21-116) 3s         111 (56-14-111) 4s         108 (51-12-108) 3s         116 (42-21-116) 3s         108 (51-12-108) 3s         108 (48-16-108) 4s         109 (60-32-199) 4s         199 (60-32-199) 4s         199 (60-32-199) 4s         167 (60-27-167) 4s	xs Oregon State (Aug 31, 2012 in Normal, III.) xs Florida State (Sep 07, 2012) <u>KILLS 5-SETS (K-E-TA)</u> xs Ole Miss (Aug 24, 2012) <u>DTAL ATTEMPTS (K-E-TA)</u> xs Oregon State (Aug 31, 2012 in Normal, III.) xs Oregon State (Aug 31, 2012 in Normal, III.) xs Ole Miss (Aug 24, 2012) xs Ole Miss (Aug 24, 2012) xs UNLV (Sep 14, 2012 in Louisville, Ky.) at LOUISVILLE (Sep 15, 2012) xs MIDDLE TENNESSEE (Sep 15, 2012 in Louisville, KY) xs Florida State (Sep 07, 2012) at Uriginia Tech (Sep 23, 2012) xs Samford (Aug 25, 2012) xs Presbyterian (Sep 01, 2012 in Normal, IL) <u>TOTAL ATTEMPTS 3-SETS (K-E-TA)</u> at Virginia Tech (Sep 23, 2012) xs Presbyterian (Sep 01, 2012 in Normal, IL) at UVA (Sep 21, 2012) xs Rutgers (Aug 25, 2012) xs Rutgers (Aug 25, 2012) xs Wolford (Aug 24, 2012) xs Oregon State (Aug 31, 2012 in Normal, III.) xs UNLV (Sep 14, 2012 in Louisville, Ky.) at LOUISVILLE (Sep 15, 2012) xs MIDDLE TENNESSEE (Sep 15, 2012 in Louisville, KY) xs Florida State (Sep 07, 2012)
$\begin{array}{c} 60\ (60-32-199) \\ 59\ (59-22-162) \\ \\ 65\ (65-24-189) \\ \\ \\ 199\ (60-32-199) \ 4s \\ \\ 189\ (65-24-189) \ 5s \\ \\ 186\ (61-23-186) \ 4s \\ \\ 167\ (60-27-167) \ 4s \\ \\ 164\ (66-26-164) \ 4s \\ \\ 162\ (59-22-162) \ 4s \\ \\ 149\ (47-30-149) \ 4s \\ \\ 162\ (59-22-162) \ 4s \\ \\ 116\ (42-21-116) \ 3s \\ \\ 111\ (56-14-111) \ 4s \\ \\ 108\ (51-12-108) \ 3s \\ \\ \\ 108\ (51-12-108) \ 3s \\ \\ \\ 108\ (48-16-108) \ 4s \\ \\ 108\ (48-16-108) \ 4s \\ \\ 108\ (48-16-108) \ 4s \\ \\ 109\ (60-32-199) \\ \\ 199\ (60-32-199) \\ \\ 186\ (61-23-186) \\ \\ 167\ (60-27-167) \ 4s \\ \\ 162\ (59-22-162) \\ \\ \end{array}$	xs Oregon State (Aug 31, 2012 in Normal, III.) xs Florida State (Sep 07, 2012) <u>KILLS 5-SETS (K-E-TA)</u> xs Ole Miss (Aug 24, 2012) <u>TOTAL ATTEMPTS (K-E-TA)</u> xs Oregon State (Aug 31, 2012 in Normal, III.) xs Ole Miss (Aug 24, 2012) xs UNLV (Sep 14, 2012 in Louisville, Ky.) at LOUISVILLE (Sep 15, 2012) xs MIDDLE TENNESSEE (Sep 15, 2012 in Louisville, KY) xs Florida State (Sep 01, 2012) at Illinois State (Sep 01, 2012) at Illinois State (Sep 01, 2012) xs Autor (Sep 23, 2012) xs Presbyterian (Sep 01, 2012 in Normal, IL) <u>TOTAL ATTEMPTS 3-SETS (K-E-TA)</u> at Virginia Tech (Sep 23, 2012) xs Rutgers (Sup 21, 2012) xs Rutgers (Sup 21, 2012) xs Rutgers (Sup 22, 2012) xs Rutgers (Sup 23, 2012) xs Rutgers (Sup 24, 2012) xs Rutgers (Sup 25, 2012) xs Wolford (Aug 24, 2012) xs Volford (Aug 24, 2012) xs Volford (Aug 24, 2012) xs Volford (Aug 24, 2012) xs Oregon State (Aug 31, 2012 in Normal, III.) xs UNLV (Sep 14, 2012 in Louisville, Ky.) at LOUISVILLE (Sep 15, 2012) xs Mutpers (Sep 07, 2012) xs Interset (Sep 07, 2012) xs Interset (Sep 07, 2012) xs Florida State (Sep 07, 2012) xs Florida State (Sep 07, 2012) <u>TOTAL ATTEMPTS 5-SETS (K-E-TA)</u> <u>TOTAL ATTEMPTS 5-SETS (K-E-TA)</u>
$\begin{array}{c} 60\ (60-32-199) \\ 59\ (59-22-162) \\ \\ 65\ (65-24-189) \\ \\ \\ 199\ (60-32-199) \ 4s \\ \\ 189\ (65-24-189) \ 5s \\ \\ 186\ (61-23-186) \ 4s \\ \\ 167\ (60-27-167) \ 4s \\ \\ 164\ (66-26-164) \ 4s \\ \\ 162\ (59-22-162) \ 4s \\ \\ 149\ (47-30-149) \ 4s \\ \\ 162\ (59-22-162) \ 4s \\ \\ 116\ (42-21-116) \ 3s \\ \\ 111\ (56-14-111) \ 4s \\ \\ 108\ (51-12-108) \ 3s \\ \\ \\ 108\ (51-12-108) \ 3s \\ \\ \\ 108\ (48-16-108) \ 4s \\ \\ 108\ (48-16-108) \ 4s \\ \\ 108\ (48-16-108) \ 4s \\ \\ 109\ (60-32-199) \\ \\ 199\ (60-32-199) \\ \\ 186\ (61-23-186) \\ \\ 167\ (60-27-167) \ 4s \\ \\ 162\ (59-22-162) \\ \\ \end{array}$	xs Oregon State (Aug 31, 2012 in Normal, III.) xs Florida State (Sep 07, 2012) <u>KILLS 5-SETS (K-E-TA)</u> xs Ole Miss (Aug 24, 2012) <u>DTAL ATTEMPTS (K-E-TA)</u> xs Oregon State (Aug 31, 2012 in Normal, III.) xs Oregon State (Aug 31, 2012 in Normal, III.) xs Ole Miss (Aug 24, 2012) xs Ole Miss (Aug 24, 2012) xs UNLV (Sep 14, 2012 in Louisville, Ky.) at LOUISVILLE (Sep 15, 2012) xs MIDDLE TENNESSEE (Sep 15, 2012 in Louisville, KY) xs Florida State (Sep 07, 2012) at Uriginia Tech (Sep 23, 2012) xs Samford (Aug 25, 2012) xs Presbyterian (Sep 01, 2012 in Normal, IL) <u>TOTAL ATTEMPTS 3-SETS (K-E-TA)</u> at Virginia Tech (Sep 23, 2012) xs Presbyterian (Sep 01, 2012 in Normal, IL) at UVA (Sep 21, 2012) xs Rutgers (Aug 25, 2012) xs Rutgers (Aug 25, 2012) xs Wolford (Aug 24, 2012) xs Oregon State (Aug 31, 2012 in Normal, III.) xs UNLV (Sep 14, 2012 in Louisville, Ky.) at LOUISVILLE (Sep 15, 2012) xs MIDDLE TENNESSEE (Sep 15, 2012 in Louisville, KY) xs Florida State (Sep 07, 2012)





### ASSISTS

61 (4s)	vs MIDDLE TENNESSEE (Sep 15, 2012 in Louisville, KY)
61 (4s)	vs UNLV (Sep 14, 2012 in Louisville, Ky.)
58 (5s)	vs Ole Miss (Aug 24, 2012)
58 (4s)	at LOUISVILLE (Sep 15, 2012)
57 (4s)	vs Oregon State (Aug 31, 2012 in Normal, III.)
01 (10)	
	ASSISTS 3-SETS
46	vs Presbyterian (Sep 01, 2012 in Normal, IL)
44	at UVA (Sep 21, 2012)
43	vs Rutgers (Aug 25, 2012)
41	vs Wofford (Aug 24, 2012)
40	at Virginia Tech (Sep 23, 2012)
	ASSISTS 4-SETS
61	vs MIDDLE TENNESSEE (Sep 15, 2012 in Louisville, KY)
61	vs UNLV (Sep 14, 2012 in Louisville, Ky.)
58	at LOUISVILLE (Sep 15, 2012)
57	vs Oregon State (Aug 31, 2012 in Normal, III.)
56	vs Florida State (Sep 07, 2012)
	ASSISTS 5-SETS
58	vs Ole Miss (Aug 24, 2012)
	DIGS
93 (5s)	vs Ole Miss (Aug 24, 2012)
92 (4s)	vs Oregon State (Aug 31, 2012 in Normal, III.)
77 (4s)	vs UNLV (Sep 14, 2012 in Louisville, Ky.)
75 (4s)	vs MIDDLE TENNESSEE (Sep 15, 2012 in Louisville, KY)
75 (4s)	at LOUISVILLE (Sep 15, 2012)
	DIGS 3-SETS
63	vs Presbyterian (Sep 01, 2012 in Normal, IL)
60	vs Rutgers (Aug 25, 2012)
55	at UVA (Sep 21, 2012)
48	at Virginia Tech (Sep 23, 2012)
39	vs Wofford (Aug 24, 2012)
00	vs wohord (Aug 24, 2012)
	DIGS 4-SETS
92	vs Oregon State (Aug 31, 2012 in Normal, III.)
77	vs UNLV (Sep 14, 2012 in Louisville, Ky.)
75	vs MIDDLE TENNESSEE (Sep 15, 2012 in Louisville, KY)
75	at LOUISVILLE (Sep 15, 2012)
66	vs Florida State (Sep 07, 2012)
	DIGS 5-SETS
93	vs Ole Miss (Aug 24, 2012)
	ACES
9	vs Wofford (Aug 24, 2012)
9	vs Rutgers (Aug 25, 2012)
5	vs Presbyterian (Sep 01, 2012 in Normal, IL)
5	
	vs UNLV (Sep 14, 2012 in Louisville, Ky.)
5	vs Ole Miss (Aug 24, 2012)
	BLOCKS
15.0	vs UNLV (Sep 14, 2012 in Louisville, Ky.)
13.5	at UVA (Sep 21, 2012)
13.5	vs MIDDLE TENNESSEE (Sep 15, 2012 in Louisville, KY)
13.0	at Illinois State (Sep 01, 2012)
11.0	vs Ole Miss (Aug 24, 2012)
11.0	vs Florida State (Sep 07, 2012)
11.0 9.0	vs Oregon State (Aug 31, 2012 in Normal, III.) at LOUISVILLE (Sep 15, 2012)
9.0	

- at Virginia Tech (Sep 23, 2012) vs Rutgers (Aug 25, 2012) 9.0
- 9.0