

La Salle Explorers (6-5) at Miami Hurricanes (6-5)

NOTEWORTHY

• This is the seventh meeting this season of teams from last year's Sweet 16. The others were Duke-Kansas, Duke-Arizona, Duke-Michigan, Michigan-Arizona, Florida-Kansas and Indiana-Syracuse.



- La Salle is beginning and ending the 2013 calendar year at the University of Miami. That unique scheduling has happened just once before in program history. The Explorers started 1972 on January 5 vs. Saint Joseph's and ended it on December 30 vs. the Hawks.
- The Blue and Gold are 14-3 in December since 2011 including 7-0 at Gola Arena.
- Tyreek Duren has an impressive starting streak going. Duren has started all but three games in his career. The 83 game streak is second in the A-10 behind Dwayne Evans of Saint Louis (96) and ranks fourth nationally.
- La Salle guard Sam Mills played high school basketball in South Florida. A Sunrise, Fla. native, Mills played at Cardinal Gibbons HS (45 minutes north of Miami).
- Steve Zack had a career-high 17 rebounds vs. Wagner on December 19, the most by an Explorers since Rasual Butler had 20 on November 18, 2001 vs. Morris Brown University.
- La Salle's three turnovers vs. Wagner were the second most committed in a game in Division I this season.

THE OPPONENT

Miami enters Sunday's game with a 6-5 record after a 68-51 victory at Savannah State on Thursday. The Hurricanes, the defending ACC Champions and Sweet 16 participants, are led by Rion Brown, who averages 13.3 ppg. and 6.0 rpg. Garrius Adams is the only other Hurricane player in double-figures at 11.1 ppg. Miami allows just 61.6 ppg. defensively which ranks 21st nationally.

LAST TIME OUT

The La Salle men's basketball sprinted to a 21-7 lead right out of the gate and cruised to an 80-54 victory over Wagner on Thursday evening at Tom Gola Arena. The frontcourt tandem of junior Jerrell Wright (17 points, 7 rebounds) and junior Steve Zack (12 points, 17 rebounds, four blocks) paced the Explorers, who outrebounded the visitors 50-29. "The big guys that we've recruited and coach get the message very clearly that we want them to be true big guys. It's one of the things that helps our role definition and our guys embrace being big guys and they embrace being tough." - Coach Giannini

Game 12: Miami December 22, 2013

BankUnited Center • 3:00 PM

TV: ESPN3

(pbp: Mike Levine; color: Drew Nicholas)
Radio: WNTP 990 AM

SCHEDULE & RESULTS (6-5, 0-0 A-10)					
NOVEMBER Sat. 9 Tues. 12 Sat. 16 Tues. 19 Fri. 22 Sun. 24 Mon. 25 MANHATTAN (20T)90-99, L QUINNIPIAC [ESPN2]73-67, W step November Siena					
DECEMBER Wed. 4 HARTFORD					
Sat. 4					
FEBRUARY Sat. 1 * DUQUESNE [SNY, TCN]4:00 PM Wed. 5 * at Massachusetts [CBSSN]7:00 PM Sat. 8 * SAINT LOUIS [ESPN2]5:00 PM Sat. 15 * SAINT JOSEPH'S [ESPNU]11:00 AM Wed. 19 * at Dayton [CBSSN]9:00 PM Sat. 22 * at Richmond [CBSSN]4:00 PM Wed. 26 * ST. BONAVENTURE7:00 PM					
MARCH Sat. 1					
Home games in CAPS and at Tom Gola Arena. % Big 5 Game; * Atlantic 10 Conference Game; ** Atlantic 10 Championship, Barclays Center, Brooklyn, N.Y.; # Madison Square Garden Holiday Festival					

\$ Paradise Jam, St. Thomas, ÚSVI

All Times EST and Subject to Change.

PROBABLE STARTERS	(BASED ON	LAST GAME)
--------------------------	-----------	------------

POS	5.#	NAME	YR	HT	WŤ	PPG	RPG	APG	NOTES
G	1	D.J. Peterson	Jr.	6-5	190	5.5	4.3	2.4	Top rebounding guard at 4.5 rpg.
G	3	Tyreek Duren	Sr.	6-0	190	12.5	3.8	3.7	Six assists versus no turnovers vs. Wagner
G	10	Sam Mills	Sr.	6-2	200	7.5	2.3	2.1	Fourth in La Salle history in 3P FG%
F	25	Jerrell Wright	Jr.	6-8	255	13.5	6.3	0.9	Averaging 19.3 ppg. over last three
C	0	Steve Zack	Jr.	6-11	245	9.6	9.6	2.1bpg	Six double-doubles leads A-10
G	21	Tyrone Garland	Sr.	6-1	185	14.7	1.9	2.3	Leads team in scoring at 14.7 ppg.
G	2	Amar Stukes	Fr.	6-2	180	0.0	0.0	0.0	Freshman point guard from La Salle College HS
G	5	Taylor Dunn	R-Sr.	6-2	205	1.3	0.8	0.2	Started versus Penn State in homecoming game
G	23	Khalid Lewis	RSo.	6-3	195	4.8	1.0	0.3	Played season best 23 minutes vs. Hartford
С	30	Jermaine Davis	R-Fr.	6-9	280	0.5	0.5	0.0	Redshirt last season
F	35	Rohan Brown	R-So.	6-6	220	2.1	2.4	0.2	Seven points in 13 minutes vs. Hartford

HEAD COACH DR. JOHN GIANNINI



Year	Record	School	Postseason
1989-90	17-11	Rowan	NJAC Tournament, ECAC Tournament
1990-91	20-8	Rowan	NJAC Tournament, NCAA Tournament
1991-92	21-7	Rowan	NJAC Tournament, ECAC Tournament
1992-93	29-2	Rowan	NJAC Tournament, NCAA Tournament
1993-94	26-2	Rowan	NJAC Tournament, NCAA Tournament
1994-95	27-4	Rowan	NJAC Tournament, NCAA Tournament
1995-96	28-4	Rowan	NJAC Tournament, NCAA Champions
1996-97	7-20	Maine	America East Tournament
1997-98	11-20	Maine	America East Tournament
1998-99	19-9	Maine	America East Tournament, Semifinals
1999-00	24-7	Maine	America East Tournament, Semifinals
2000-01	18-11	Maine	America East Tournament, Semifinals
2001-02	12-18	Maine	America East Tournament, Final
2002-03	14-16	Maine	America East Tournament, Quarterfinals
2003-04	20-10	Maine	America East Tournament, Final
2004-05	10-19	La Salle	Atlantic 10 Tournament, Quarterfinals
2005-06	18-10	La Salle	Atlantic 10 Tournament, Quarterfinals
2006-07	10-20	La Salle	
2007-08	15-17	La Salle	Atlantic 10 Tournament, Quarterfinals
2008-09	18-13	La Salle	Atlantic 10 Tournament
2009-10	12-18	La Salle	
2010-11	15-18	La Salle	Atlantic 10 Tournament, Quarterfinals
2011-12	21-13	La Salle	Atlantic 10 Quarterfinals, NIT First Round
2012-13	24-10	La Salle	Atlantic 10 Quarterfinals, NCAA Sweet 16
2013-14	6-5	La Salle	
TOTAL	446-292	(.604)	
AT LA SALLE	1/0-1//3	(.510) -	

Record breaking success and consistent winning. Those two phrases can sum up the career of La Salle head coach Dr. John Giannini, who completed his ninth season at the school in 2012-13.

Giannini is La Salle's all-time winningest coach in Atlantic 10 play and has produced the program's only winning A-10 records since joining the league in 1995-96. He is also the winningest coach in the University of Maine's history. When he left Rowan University, Giannini was the winningest active NCAA Division III head coach.

This past season, Giannini guided the Explorers to a NCAA Tournament Sweet 16 appearance with three wins in five days and a #24 national ranking in the final USA Today/Coaches Poll. La Salle's 24 wins were the seventh most in the program's rich 82-year history and the most since 1990.

The Blue and Gold knocked off three nationally-ranked teams during the 2012-13 season, including #9/9 Butler, #19/16 VCU and #12/14 Kansas State. A program-record 11 Atlantic 10 wins tied for third in the nation's seventh-best conference.

Giannini was named the Big 5 Coach of the Year in 2013 after leading the Explorers to a share of the Big 5 title.

In 2011-12, Giannini led La Salle to its first postseason appearance in 20 years with an appearance in the NIT. The 21 wins were the most in 22 years.

The recent back-to-back 20-win seasons, however, have not been the only success for the Explorers during Giannini's tenure. After accepting what most observers believed would be a major rebuilding job, Giannini's Explorers have finished in the top half of the Atlantic 10 five of the past eight years. This established a new level of consistent success for a program that previously had experienced no winning A-10 records since joining the highly-regarded league.

Academic success is also a major emphasis of Giannini's coaching philosophy. La Salle's Yves Mekongo was a two-time Academic All-American and 2010 NACDA I-AAA Scholar Athlete of the Year. Steve Weingarten also earned Academic All-District recognition in 2009-10. Mekongo and Weingarten were also the A-10 Student-Athletes of the Year in 2010 and 2011, respectively. The team's APR (Academic Progress Rate) has improved each season under Giannini and 100% of seniors recruited by the head coach have graduated.

Giannini is involved in many leadership activities. He is a member of the board of trustees at his alma mater, North Central College, and served on the National Association of Basketball Coaches (NABC) Congress and on the NABC Committee for Recruiting Rules and Access. At Rowan University, he was a member of the faculty senate.

He authored Court Sense: Winning Basketball's Mental Game, published by Human Kinetics in 2008 and published articles for academic research journals and practical coaching publications. He has also taught courses at the University of Maine and Rowan University.

Giannini was introduced as the 18th head coach in the history of Explorer men's basket-ball on August 23, 2004.

He came to Philadelphia after an impressive eight year run at the University of Maine where he built the Black Bears into a perennial force in the America East Conference. During his tenure, Giannini compiled the best record of any coach in UMaine history. His teams made five

AT A GLANCE

Head Coach: Rowan (1989-96) Head Coach: Maine (1996-04) Head Coach: La Salle (2004-present)

Education

B.A., Psychology, North Central (1984) M.Ed, Physical Education, North Texas (1986)

Ph.D., Illinois, Kinesiology, (1992)

trips to the America East semifinals or better in his final six seasons and made appearances in the AEC's championship in game two of his last three seasons in Orono. Giannini's two 20-win campaigns are the only two in program history.

Giannini's knack for winning began much closer to the Philadelphia area, however, having spent seven seasons as head coach at Rowan University in nearby Glassboro, NJ. During his run as the Profs head coach, he amassed a 168-38 record and a Division III National Championship in 1996 with a team that went 28-4. He left Rowan with the best winning percentage in the nation (.814) among all active NCAA coaches. He was inducted into the Rowan Sports Hall of Fame in 2004.

Before becoming the head coach at Rowan, Giannini served on Lou Henson's staff at the University of Illinois from 1987-89. In his two seasons as a graduate assistant, the Illini made two trips to the NCAA Tournament including a Final Four appearance in 1989 with a team that went 31-5 in the regular season. He also assisted at Parkland Community College (Champaign, IL) and North Texas.

The Chicago, IL native (Fenwick High) earned his bachelor of arts degree in psychology from North Central College (Naperville, IL) in 1984 and his master of science degree in physical education with a specialization in sports psychology from North Texas in 1986. "Dr. John" also earned a Ph.D. in kinesiology with a specialization in sports psychology from Illinois in 1992.

Giannini was a two-time all-conference player at North Central and remains sixth on the school's all-time rebounding list. He is the all-time leader in games played and his 21 rebounds in a game remain fifth in program history.

2013-14 LA SALLE EXPLORERS

No.	Name	Cl.	Pos.	Ht.	Wt.	Hometown/Last School
0	Steve Zack	Jr.	С	6-11	245	New Cumberland, Pa. / Red Land
1	D.J. Peterson	Jr.	G	6-5	190	Burnsville, Minn. / Lee Academy (Maine)
2	Amar Stukes	Fr.	G	6-2	180	Philadelphia, Pa. / La Salle College HS
3	Tyreek Duren	Sr.	G	6-0	190	Philadelphia, Pa. / Neumann-Goretti
4	Hank Davis	Fr.	G	5-10	155	Cherry Hill, N.J./Cherry Hill East
5	Taylor Dunn	R-Sr.	G	6-2	205	State College, Pa. / Winthrop
10	Sam Mills	Sr.	G	6-2	200	Sunrise, Fla. / Cardinal Gibbons
11	O.J. Lewis	So.	G	6-0	170	Mitchellville, Md. / Riverdale Baptist
21	Tyrone Garland	Sr.	G	6-1	185	Philadelphia, Pa. / Virginia Tech
23	Khalid Lewis	R-So.	G	6-3	195	Trenton, N.J. / Delaware
25	Jerrell Wright	Jr.	F	6-8	255	Philadelphia, Pa. / Dobbins Tech
30	Jermaine Davis	R-Fr.	C	6-9	280	Garfield Heights, Ohio / Garfield Heights
35	Rohan Brown	R-So.	G/F	6-6	225	Hartford, Conn. / East Catholic
	Cleon Roberts*	So.	G	6-5	180	Miami, Fla. / Georgia Southern
	Jordan Price*	So.	G	6-5	230	Decatur, Ga. / Auburn

^{*} Will sit out 2013-14 season due to NCAA transfer regulations

Explorers by Class: Seniors (4), Juniors (3), Sophomores (5), Freshmen (3)

Head Coach: Dr. John Giannini (North Central '84) - 10th season Assistant Coach: Horace Owens (Rhode Island '83) - 10th season Assistant Coach: Harris Adler (University of Sciences '98) - 10th season Assistant Coach: Will Bailey (Alabama Birmingham '98) - 4th season Director of Basketball Operations: Sean Neal (La Salle '07) - 6th season Video Coordinator: Matt Bloom (Penn '04) - 2nd season



Pronunciation Guide:

Rohan Brown – RO-hahn Tyreek Duren – DURR-in John Giannini – juh-nee-nee

CONNECTIONS

- La Salle guard Sam Mills played high school basketball in South Florida. A Sunrise, Fla. native, Mills played at Cardinal Gibbons HS (45 minutes north of Miami).
- Sophomore Cleon Roberts, who is redshirting after transferring from Georgia Southern, is a Miami Norland graduate.

SOCIAL MEDIA

La Salle is active on all social media platforms. Follow live tweets in game at @ExplorerGameDay for game notes and score updates.

Facebook: www.facebook.com/GoExplorers Twitter: @goexplorers or @ExplorerGameDay Youtube: Youtube.com/LaSalleAthletics

LIVE STATISTICS

La Salle will offer free live statistics to members of the working media at **www.goexplorers.com/mbbstats** for home games. Wireless internet is also available. Contact a member of the La Salle Athletic Communications staff for more information.

MEDIA GUIDE

The 2013-14 La Salle men's basketball media guide is also available at www.goexplorers.com/mbbmediaguide.

SERIES HISTORY

Series vs. Miami: La Salle leads 9-5 Streak: Miami has won three At Miami: Miami leads, 5-3 At BankUnited Center: 1-0, Miami

Last La Salle win: 96-71, at La Salle, 12/11/68 Last Miami win: 76-59, Miami, at Miami, 1/2/13 First Meeting: 95-84, La Salle, at Miami, 2/5/51

Notes: The two teams met 13 times between 1951 and 1970...La Salle is 3-5 on the road in the series and 6-0 in Philadelphia...The winning team scored at least 88 points in 10 of the 14 meetings...The teams played on consecutive days on February 5 and 6 in 1951.

Last Meeting: La Salle took a 36-30 lead into the locker room at halftime but Miami controlled play in the second half to win, 76-59, at the BankUnited Center. Junior Tyrone Garland had 20 points to lead all scorers.

Senior Ramon Galloway scored 12 points, all in the first half, and tied sophomore Steve Zack with a team-best eight rebounds.

Miami (9-3) was paced by Shane Larkin and Durand Scott, who each scored 18 points. Trey McKinney Jones and Kenny Kadji (11 rebounds) each had 14.

Miami scored the final five points of the first half and took that momentum into the first few minutes of the second. A 10-2 spurt to open the half gave the Hurricanes a 40-38 advantage. La Salle would rally to tie it at 45-45 at 11:52 to play but would not regain the lead the rest of the contest.

Larkin had 10 points in a 14-2 run that put the game out of reach for the Explorers.

HEAD TO HEAD: LA SALLE VS. MIAMI													
	PPG	Opp PPG	FG%	FG Def	FT%	3P%	3P Def	RPG	Reb+-	APG	SPG	BPG	TO/G
La Salle Miami	70.5 63.9	69.1 61.6	.405 .410			.295 .318	.342 .352		+1.5 +3.2				

STARTING-ENDING 2013 WITH MIAMI

La Salle is beginning and ending the 2013 calendar year at the University of Miami. That unique scheduling has happened just once before in program history. The Explorers started 1972 on January 5 vs. Saint Joseph's and ended it on December 30 vs. the Hawks.

ZACK'S DOUBLE-DOUBLES

Steve Zack has recorded double-doubles in five of his last six games. He is averaging 10.7 ppg. and 11.0 rpg. during that stretch. He leads the A-10 in double-doubles (six).

CLEANING THE GLASS

Steve Zack had a career-high 17 rebounds vs. Wagner on December 19, the most by an Explorers since Rasual Butler had 20 on November 18, 2001 vs. Morris Brown University.

CLEANING THE GLASS - PART II

La Salle's 50 rebounds vs. Wagner were the most since grabbing 56 on March 2, 2011. The +21 rebound differential was the most since outrebounding UMass by 24 on February 27, 2011.

GOOD COMPANY

Senior Tyreek Duren is close to joining select company in Big 5/A-10 history of guards with 1,400 points, 400 assists and 200 steals. He needs four more points and three more steals to join Doug Overton as the only Explorers in the elusive club. Here is the complete lists.

Big 5 (nine players)

Name (Years)	School	Points	Assists	Steals
Overton (1987-91)	LAS	1,795	671	277
Duren (2010-)	LAS	1,396	433	197
Rick Brunson	TU	1,493	470	253
Howard Evans	TU	1,459	748	268
Kerry Kittles	VU	2,243	408	277
Scottie Reynolds	VU	2,222	482	207
Alvin Williams	VU	1,423	553	200
Jameer Nelson	SJU	2,094	713	256
Mo Martin	SJU	1,726	415	248

Atlantic 10 (ten players)

Name (Years)	School	Points	Assists	Steals
Duren (2010-)	LAS	1,385	427	196
Tyson Wheeler	URI	1,918	712	205
Marques Green	SBU	1,734	657	325
David Vanterpool	SBU	1,474	401	247
Kevin Anderson	UR	2,165	410	217
Shawnta Rogers	GW	1,701	634	310
Rick Brunson	TU	1,493	470	253
Howard Evans	TU	1,459	748	268
Jameer Nelson	SJU	2,094	713	256
Mo Martin	SJU	1,726	415	248

STARTING STREAK

Tyreek Duren has an impressive starting streak going. Duren has started all but three games in his career. The 83 game streak is second in the A-10 behind Dwayne Evans of Saint Louis (96) and ranks fourth nationally.

Frantz Massenat	Drexel	108
Marshall Bjorklund	North Dakota State	106
Dwayne Evans	Saint Louis	96
Tyreek Duren	La Salle	83
Trevor Gruis	South Dakota	83
Cameron Ayers	Bucknell	80
Chris Udofia	Denver	77
Brett Olson	Denver	73

PROTECT THE BALL

La Salle's three turnovers versus Wagner are the second lowest committed by a team in Division I this season. Saint Francis (Pa.) committed one vs. Duquesne on 12/17/13. It is also the lowest by the Explorers under Coach John Giannini.

SHARING THE BALL

The Explorers are 16-2 when dishing at least 15 assists as a team since the beginning of the 2012-13 season.

NINE THREES=WINS

La Salle has won its past 16 games when making at least nine three-pointers.

LA SALLE IN THE ATLANTIC 10/NATION						
Cooring	Atlantic	10	Nationally			
Scoring Tyrone Garland Jerrell Wright	12th 19th	15.4 13.2				
Rebounding Steve Zack Jerrell Wright	3rd 18th	8.9 6.2				
FG Pct. Jerrell Wright	7th	.548				
FT Pct. Tyrone Garland Tyreek Duren	7th 9th	.792 .784				
Steals/Game Tyreek Duren	4th	2.0				
Blocks/Game Steve Zack	4th	1.9				
Assist/Turnover R Tyreek Duren	adio 7th	1.9				
Minutes Tyreek Duren	2nd	37.2	15th			

OFF THE BENCH

La Salle is 4-1 with Tyrone Garland coming off the bench this season and was 18-9 with him off the bench last season.

DECEMBER SUCCESS

The Blue and Gold is 14-3 in December over the since 2011, including 8-0 at Gola Arena.

RECORD AFTER A LOSS

La Salle is 11-2 since the beginning of the 2012-13 season after a loss, including 7-1 last season.

KHALID ON THE MEND

After fighting injuries (broken finger in the preseason), Khalid Lewis is in the playing rotation. He played 23 minutes and scored nine points vs. Hartford after having just two full practices in the past seven weeks.

THE WRIGHT STUFF

Jerrell Wright has made 44 of his last 66 shots (.667) over the last six games after starting the season shooting 13-for-38 (.342).

DOUBLE-DOUBLES

Junior Steve Zack has six double-doubles, which leads the A-10 and ranks 14th nationally. Jerrell Wright has three double-doubles.

1000-POINT CLUB

Tyreek Duren is third among active A-10 players in career scoring behind Chaz Williams and Langston Galloway. He is rising up the La Salle chart as well.

21. Larry Cannon (1966-96)	1, 430
22. Frank Corace (1961-64)	1,411
T I B / \	
23. Tyreek Duren (2010-)	1,396

1,000-POINT WATCH

Player	Points	To Go For 1,000
Sam Mills	866	134
Jerrell Wright	851	149

NO FOULS

La Salle is leading the A-10 and ranks eighth nationally in fewest fouls per game (15.8).

IN GOOD HANDS

The Explorers are ranked 41st nationally and first in the A-10 in fewest turnovers per game (9.9).

WINNINGEST CLASS

Seniors Taylor Dunn, Tyreek Duren, Tyrone Garland and Sam Mills alread rank among the winningest classes in the past 25 years, with most of the 2013-14 season yet to play.

Senior Class	Wins	Players
1990	100	Simmons, Johnson
1991	99	Overton, President, Stock
1992	95	Woods, Hurd, Lieverst,
		Holland, Morris
1989	84	Conlin
1988	73	Legler, Tarr, Lee, Palczewski
2014	66	Dunn, Duren, Mills, Garland
2012	66	Pettis, White

The Explorers When...

Scoring 60-69 points	0-2
3comis 00 09 pomis	1-1
Scoring 70-79 points	
Scoring 80-89 points	1-0
Scoring 90 or more points	
Scoring 100 or more points	
Allowing less than 60 points	1-0
Allowing 60-69 points	4-1
Allowing 70-79 points	1-3
Allowing 80-89 points	0-0
Allowing 90 points or more	0-1
Field goal percentage 50% or better	1-0
Field goal percentage worse than 50%	5-5
Field goal % better than opponent	3-2
Shooting more free throws than opponent	6-1
Shooting fewer free throws than opponent	
Shooting same amount of free throws	0-0
Leading at halftime	4-2
Trailing at halftime	
Tied at halftime	
Leading with 5:00 remaining	
Trailing with 5:00 remaining	0-5
Tied with 5:00 remaining	
Playing single overtime	
Playing double-overtime	0-1
Playing triple overtime	0-0
Outrebounding opponent	5-1
Being outrebounded	
Equal amount of rebounds as opponent	1-0
Committing fewer turnovers than opponent	6-1
Committing more turnovers than opponent	0-2
Committing same amount of turnovers as	
opponent	0-2
DI : II AII II	
Playing the Atlantic 10	
Playing the Big 5	0-1
Playing the Big 5In non-conference play	0-1 6-5
Playing the Big 5In non-conference playPlaying the America East	0-1 6-5 2-0
Playing the Big 5	0-1 6-5 2-0
Playing the Big 5	0-1 6-5 2-0 0-1
Playing the Big 5	0-1 6-5 2-0 0-1 0-1
Playing the Big 5	0-16-52-00-10-11-0
Playing the Big 5	0-16-52-00-10-11-0
Playing the Big 5	0-16-52-00-10-11-0
Playing the Big 5	0-16-52-00-12-11-0
Playing the Big 5	0-16-52-00-12-11-01-0
Playing the Big 5	0-16-52-00-12-11-01-0
Playing the Big 5	0-16-52-00-11-01-01-2
Playing the Big 5	0-10-10-10-11-01-01-2
Playing the Big 5	0-10-10-10-11-01-01-11-1
Playing the Big 5	0-10-10-11-01-01-11-11-1
Playing the Big 5	0-10-10-11-01-01-01-11-11-1
Playing the Big 5	0-11-00-15-00-1-00-11-1-00-11-1-00-11-1-1-00-11-1-1-00-11-1-1-0
Playing the Big 5	0-11-00-15-30-11-00-11-00-11-100-11-11-00-11-11-00-11-11-00-11-11-00-11-0
Playing the Big 5 In non-conference play	0-11-0
Playing the Big 5 In non-conference play	0-11-01-02-11-01-01-11-1 .
Playing the Big 5	0-11-01-02-11-01-01-11-1 .
Playing the Big 5 In non-conference play	0-11-01-01-02-11-01-11-01-11-01-11-01-11-01-11-01-11-01-11-01-11
Playing the Big 5 In non-conference play	0-11-0 .
Playing the Big 5 In non-conference play	0-10-11-0
Playing the Big 5 In non-conference play	0-10-11-0
Playing the Big 5 In non-conference play	0-10-11-01-
Playing the Big 5 In non-conference play	0-10-11-01-
Playing the Big 5 In non-conference play	0-16-52-00-11-01-01-11-1
Playing the Big 5 In non-conference play	0-16-52-00-11-01-11-1
Playing the Big 5 In non-conference play	0-16-52-00-11-01-01-11-1
Playing the Big 5 In non-conference play	0-16-52-00-11-01-01-11-01-11-01-11-01-11-01-11-01-11-01-11-01-11-01-11-01-11-01-11-01-11-01-11-01-11-01-11-01-11-01-11-01-11-

QUICK FACTS

School: La Salle University **Location:** Philadelphia, PA

Enrollment: 7,300 Founded: 1863 President:

Brother Michael J. McGinniss, F.S.C., Ph.D.

Web Site: www.lasalle.edu

Athletic Web Site: www.goexplorers.com Colors: Blue (540) and Gold (7406) Home Court: Tom Gola Arena (3,400) Athletic Director: Dr. Thomas Brennan

DOUBLE-DOUBLES

Player	2013-14	Career
Jerrell Wright	3	7
Steve Zack	6	6
Rohan Brown	0	1

DOUBLE-FIGURE SCORING

Player	13-14	Career	Consecutive
Garland	9	31	
Duren	8	75	1
Wright	9	49	3
Zack	7	11	1
Mills	4	40	1
Peterson	0	2	
Brown	0	2	
Dunn	О	1	

WEEKLY AWARDS

Tyreek Duren

Philadelphia Big 5 Player of the Week Nov. 18

HOME COOKING

- La Salle has won 31 of its last 37 in Gola Arena, including 14 of last 16.
- The Explorers were 11-2 at Gola in 2012-13 and 14-3 in 2011-12.
- La Salle has won 18 of its last 20 non-conference regular season games at Gola, with the only losses being Central Connecticut State (11/18/12) and Manhattan (11/9/13).
- La Salle is 25-6 since installing video boards in Gola Arena.

REPLACING RAMON

La Salle is looking to replace the overall contribution of first team All-A-10 performer Ramon Galloway, who is now playing in Germany. In addition to his 17.2 ppg., Galloway also was the top rebounder among guards at 4.3 rpg. and led the team in assists (3.7 apg.). He was also the top defender, leading the team in steals (65).

SHULER SIGNS NLI

Johnnie Shuler (Washington, D.C. / Roosevelt) has signed a National Letter of Intent to play men's basketball at La Salle, head coach Dr. John Giannini announced. "Johnnie is a high character person who brings a high level of energy and toughness," Giannini said. "He has outstanding quickness and instincts. He fits our style of play and our philosophy of winning with chemistry and character. We are very excited about Johnnie joining us." Shuler (6-0, 160) averaged 11.6 ppg. in leading Roosevelt High School to a 26-4 record and a spot in the DCIAA championship game last season. He was named to Second Team All-Met as a junior and spent his sophomore year at DeMatha Catholic High School.

PRESEASON PROGNOSTICATIONS

La Salle was picked to finish third in the Atlantic 10 by the coaches and media at Media Day at the Barclays Center in October. In addition, Tyreek Duren was named to the Preseason All-A-10 First Team and Tyrone Garland and Jerrell Wright were named to the third team.

NEW COURT

The floor at Gola Arena was sanded down and repainted with a new design in the offseason.

SUMMER TUTOR

Tyreek Duren has spent the past three summers working with NBA All-Star and former Saint Joseph's great Jameer Nelson. This summer he was joined by teammate Tyrone Garland.

COACH'S CORNER

Head Coach Dr. John Giannini is in his tenth season, the second longest tenure by an Explorer coach behind Speedy Morris who coached for 15 years from 1986-2001. Giannini is second all-time at La Salle in wins.

238	1986-01
149	2004-
145	1949-55
142	1970-79
	149 145

STARTERS BY GAME						
Opponent Manhattan Quinnipiac Siena Penn State Morgan St. Providence Northern Iowa Hartford Stony Brook Villanova Wagner	G Duren	Garland Mills Garland Garland Garland Garland Mills Mills Mills	G Mills Peterson Mills Dunn Mills Mills Mills Peterson Peterson Peterson Peterson	F Wright Wright Wright Wright Wright Wright Peterson Wright Wright Wright Wright Wright Wright Wright	C Zack Zack Zack Zack Zack Zack Zack Zack	Record with lineup 0-1 1-0 1-1 0-1 2-1 2-2 0-1 2-0 3-0 3-1 4-1

WELCOME ABOARD

Dr. John Giannini has had recent success with transfers Earl Pettis and Ramon Galloway, along with current seniors Taylor Dunn and Tyrone Garland and sophomore Khalid Lewis. This offseason, sophomore transfers Jordan Price (Auburn) and Cleon Roberts (Georgia Southern) joined the team. Both were highly touted players coming out of high school.

LOCKED UP

Following last season, Dr. John Giannini signed a long-term agreement to remain the Explorers' head coach for years to come. Details were not disclosed.

TOP 15 LEAST APPRECIATED PLAYERS

Jon Rothstein of CBS Sports called Tyreek Duren one of the 15 least appreciated players in the country. "Cool, calm, and beyond confident, the 6-foot Duren is one of the main reasons for the Explorers' turnaround during the past few seasons," Rothstein said.

ROHAN ON CAMERA

Sophomore communications major Rohan Brown hosts a segment on the La Salle TV show "SportsLine" where he interviews a fellow student-athlete.

HALL OF FAME EXPLORERS

Former head coach Ken Loeffler (145-30 from 1949-55) and National Player of the Year and All-American Tom Gola are both enshrined in the National Basketball Hall of Fame in Springfield, Mass.

PHILLY FILE

La Salle has four Philadelphia players (Duren, Garland, Stukes, Wright) on the roster, the most in the city.

MOVING ON UP

Tyreek Duren, Sam Mills and Jerrell Wright are moving up on the all-time lists at La Salle.

CAREER 3P FG% LIST

1. Tim Legler (1984-88)	.456
2. Ramon Galloway (2011-13)	.424
3. Rich Tarr (1984-88)	.415
4. Sam Mills (2010-13)	.404
5. Darnell Harris (2004-08)	.402

ALL-TIME ASSIST LIST

5. Chip Greenberg (1982-86)	461
6. Tyreek Duren (2010-)	433
7. Rich Tarr (1984-88)	429

SINGLE-GAME RECORDS

	•	•	•	"
Dointe		c.	a m	

INDIVIDUAL	
Points, Game	
52	Kareem Townes vs. Loyola (III.) Feb. 4, 1995
Points, Half	
33	Hubie Marshall at Albright Dec. 1, 1965
Opponent Points	
52	Calvin Murphy, Niagara Dec. 16, 1967
Field Goals	
24 (36 atts.)	Michael Brooks at BYU Dec. 15, 1979
Percentage (Game)	
100.0% (10-10)	Victor Thomas vs. Duquesne Jan 6, 1999
Field Goal Attempts	
36	Michael Brooks at BYU (30T) Dec 15, 1979
Three-Point FG	
	Kareem Townes vs. Loyola (III.)

Three-Point FG Percentage	
100.0% (7-7)	Darnell Harris vs.

Three-Point FG Attempts	
20	Kareem Townes vs. Detroit
	Jan. 14, 1993,vs. Loyola (Ill.)
	Feb. 4, 1995

Feb. 4, 1995

St. Bonaventure, Jan. 30, 2008

Free Throws

18 (18 atts.)	Lionel Simmons, vs.
	American, Feb. 2, 1988

Free Throws Attempted

21	Bob Fields at Rider
	Mar. 1, 1971
Rebounds	;
37	Tom Gola at L Lebanon

sists		
18	Doug Overton vs.	Holy Cross Fe

13, 1989

Valley Jan. 15, 1955

8	Doug Overton vs. Army Feb. 3, 1989
	Paul Burke vs. Detroit Jan. 29, 1994
	Shawn Smith vs. Virginia Tech Jan. 27, 1998

Blocks

9
Nov. 20, 2010

SCORING BREAKDOWN (LA SALLE VS. OPPONENT) Pts in Pts off 2nd ch. Fast 1st 2nd										
Opponent	Paint	TOs	Pts.	Break	Half Pts.	Half Pts.	ОТ	FT	Starters	Bench
Manhattan	40/32	20/9	9/20	12/10	32/30	41/43	17/26	30/21	81/68	9/31
Quinnipiac	40/26	9/5	14/10	10/2	35/31	38/36	_	20/17	54/46	19/21
Siena '	34/34	13/7	16/5	8/4	38/42	40/32	_	24/5	64/47	14/27
Penn State	36/36	6/15	16/12	11/10	42/40	30/39	_	14/12	62/76	10/3
Morgan State	28/36	14/10	10/10	14/8	32/25	46/34	_	13/11	69/48	9/11
Providence	40/24	8/11	11/18	10/2	26/30	37/41	_	7/20	59/64	4/7
Northern Iowa	20/26	14/13	3/9	8/4	26/29	24/36	_	8/12	42/36	8/29
Hartford	30/22	21/6	10/2	6/o	33/26	42/36	_	25/12	42/34	33/28
Stony Brook	26/30	10/9	2/10	2/4	22/31	43/26	_	25/7	48/51	17/6
/illanova	30/30	10/18	6/7	6/8	34/38	18/35	_	13/17	37/44	15/29
Wagner	34/24	8/3	19/5	10/6	38/23	42/31	_	13/6	58/52	22/2

ALL-TIME STEALS LIST

5. Jack Hurd (1988-92)	205
6. Ralph Lewis (1981-85)	200
7. Tyreek Duren (2010-)	197
8. Kareem Townes (1992-95)	196
ALL TIME DLOCKE LIST	

ALL-TIME BLOCKS LIST

7. Devon White (2009-12)	83
8. Steve Zack (2011-)	76
9. Jerrell Wright (2011-)	<i>7</i> 5
10. Lewis Fadipe (2002-06)	75

THE WRIGHT STUFF

Jerrell Wright shot 22-for-47 (.814) in the NCAA Tournament, the best percentage of any player ever to play at least three games and average four field goals per game. He averaged 14.5 ppg. and 5.8 rpg. in four NCAA contests.

HOLD THAT LEAD

La Salle is 26-0 when leading with five minutes to play since the beginning of the 2012-13 season.

NO ONE BETTER

According to statsheet.com, D.J. Peterson finished third in the country in assist/turnover ratio at 3.6:1 last season. He had 51 assists to 14 turnovers.

TWO STRAIGHT 20-WIN SEASONS

La Salle won 20-games in back-to-back seasons for the first time since 1988-89 (26-6) and 1989-90 (30-2).

LA SALLE HIGH TO LA SALLE UNIVERSITY

Freshman guard Amar Stukes is one of a few players to go from La Salle High School to La Salle University. The most famous? Tom Gola. Chip Greenberg and Craig Conlin are two notable others.

ESPN GAMEDAY

On January 18, La Salle and Temple will meet at the Palestra with ESPN GameDay in the building for the pre-game show. Tipoff is at noon but the show begins at 10 AM on ESPNU.

MOST A-10 WINS

La Salle set a new program record last year for most A-10 victories with 11. The 2005-06 team won 10 games.

TELEVISION EXPOSURE

La Salle could have as many as 23 games on television this season, including 20 national games and seven on the ESPN Family of Networks (ESPN3 included).

HEADED IN RIGHT DIRECTION

Dr. John Giannini's teams own four of the highest win totals at La Salle in the past 23 years.

1989-90	30-2	Speedy Morris
2012-13	24-10	Dr. John Giannini
2011-12	21-13	Dr. John Giannini
1991-92	20-11	Speedy Morris
1990-91	19-10	Speedy Morris
2005-06	18-10	Dr. John Giannini
2008-09	18-13	Dr. John Giannini

PHILADELPHIA BIG 5

The Explorers are a proud member of the Philadelphia Big 5, which is comprised of La Salle, Penn, Saint Joseph's, Temple and Villanova. The annual round-robin series is one of the great traditions in Philadelphia sports and college basketball.

La Salle (3-1 Big 5) shared the City Series title with Temple last season. Below is a list of La Salle's Big 5 titles.

2012-13	3-1*	1998-99	1-1*%
1997-98	1-1*%	1991-92	1-1*%
1989-90	4-0	1988-89	3-1*
1983-84	3-1*	1980-81	2-2*
1974-75	4-0	1968-69	4-0
1963-64	3-1	1956-57	3-1*
*shared:			

[%] Five-way tie for 1st place with 1-1 record, not full round-robin

BIG 5 CHAMP = NCAA?

"I think being able to win the Big 5 in the best college basket-ball city in America will always be a big deal. I like it as a measuring stick — because the champion of the Big 5 is going to go to the NCAA tournament almost all of the time." - head coach Dr. John Giannini

Since the full round robin format was revived in 1999-00, every Big 5 champion has gone to the NCAA Tournament (13 straight years). In three of those seasons, the title was shared and at least one of the co-champions made the NCAA Tournament.

Since the creation of the Big 5 in 1955-56, the Big 5 champion (shared or outright) advanced to the NCAAs in all but 10 seasons. Only one of those years (1998) was in the past 32.

WINNINGEST ACTIVE A-10 COACHES

Dr. John Giannini is first among active A-10 coaches in career wins with 446 (Rowan, Maine and La Salle).

GIANNINI ON GARLAND

"Tyrone's a born scorer. If you see Tyrone score a lot of points, it's not because he was good offensively. It's because he was good enough on defense and ball handling to stay in the game. His offense is a lock."

CLOSE CALLS

La Salle was 7-1 last season in games decided by three points or less.

COUSY WATCH LIST, AGAIN

La Salle junior Tyreek Duren has been named to the Bob Cousy Collegiate Point Guard of the Year Award Watch List for the third straight year, the Naismith Basketball Hall of Fame announced. Duren is one of two Big 5 point guards (Ryan Arcidiacono, Villanova) and two A-10 guards (Chaz Williams, UMass) on the list.

MAKING HIS MARK

With 65 Atlantic 10 wins Dr. John Giannini has more Atlantic 10 Conference wins than any other La Salle coach.

COACH'S SON

Junior Taylor Dunn is the son of long-time college coach Jerry Dunn, who was the head coach at Penn State from 1995-03. He was an assistant coach at George Mason, PSU, West Virginia and Michigan. Dunn now is an assistant with the New York Knicks.

TRIPLE-DOUBLE?

The last La Salle triple-double was on January 4, 1992 when Randy Woods had 30 points, 14 assists and 11 rebounds versus Iona.

DOCTORS OF BASKETBALL

Head coach Dr. John Giannini is one of two Division I head basketball coaches to own doctorates joining Lehigh's Brett Reed (Ph.D., instructional technology). Giannini earned his doctorate in kinesiology with a specialization in sports psychology from Illinois in 1992.

WHY ARE WE THE EXPLORERS?

La Salle University's nickname—the Explorers—was announced by *the Collegian* in March 1932 as the winning entry to a student contest. However, in the fall of 1931, a Baltimore sportswriter covering the La Salle/St. John's (Md.) football game erroneously alluded to La Salle as being named for the French explorer La Salle, not St. John Baptist de La Salle. Were the two events related? We'll never know for sure.

GIANNINI AUTHORS BOOK

Court Sense, written by Explorers head coach Dr. John Giannini, was released by Human Kinetics, the worldwide leader in publishing books on sports and fitness. HK's catalogue also features other titles from the likes of John Wooden, Pete Newell and others. The book has been released worldwide. The impetus for the book grew from a series of conversations Giannini had with Human Kinetics Vice President Ted Miller, about the poor performance of United States national teams in international competition and the general decline of fundamentals and team play. Notre Dame's Mike Brey wrote the foreword.

NEXT UP:

La Salle will have nearly two week lay-off before its next game, a Big 5 contest at Penn on January 4.



THE LAST TIME LA SALLE...

Scored 100 points

12/22/12 vs. Sacred Heart (100)

Scored 90 points

11/9/13 vs. Manhattan (90)

Scored 50 or fewer points

11/25/13 vs. Northern Iowa (50)

Allowed 100 points

2/22/11 at Xavier (100)

Allowed 90 points

11/9/13 vs. Manhattan (99)

Allowed less than 50 points

2/8/06 at Massachusetts (44)

Won by 20 points

12/22/12 vs. Sacred Heart (100-71)

Won by 30 points

3/2/13 vs. Duquesne (97-64)

Won eight straight games

1989-90 (1/9/90 - 3/15/90)

Won seven straight games

2005-06 (1/29/06 - 2/18/06)

Won six straight games

2011-12 (12/22/11 - 1/10/12)

Won five straight games

2012-13 (11/20/12 - 12/8/12)

Won four straight games

2012-13 (2/2/13 - 2/16/13)

Played an overtime game

2/13/13 at St. Bonaventure (69-66)

Played a double-overtime game

11/9/13 vs. Manhattan

Played a triple-OT game

1/9/08 vs. Richmond

Played a quadruple-OT game

12/18/05 at Central Connecticut St.

THE LAST TIME AN EXPLORER...

Scored 40+ points

12/18/05, Steven Smith at CCSU (41)

Scored 30+ points

1/26/13, Ramon Galloway at VCU (31)

Grabbed 15+ rebounds

12/19/13, Steve Zack vs. Wagner (17)

Had 10+ assists

12/20/12, Ramon Galloway vs. Iona (10)

Had five+ steals

1/16/13, Tyreek Duren vs. Dayton (6)

Had seven+ blocks

11/20/10, Aaric Murray vs. Morgan State (9)

Made five or more threes

3/20/13, Sam Mills vs. Boise State (5)

Shot 100% FG (minimum 6 made)


3/22/13, Jerrell Wright vs. Kansas State (6-6)

Shot 100% 3FG (minimum 4 made)

1/11/09, Ruben Guillandeaux vs. Temple (4-4)

Shot 100% FT (minimum 8 made)

2/2/13, Ramon Galloway at GW (10-10)



ROHAN BROWN R-Sophomore • Guard/Forward 6-6 • 225 Hartford, Conn./East Catholic



"Rohan is a winner that gives us great effort, toughness and energy. We need him to defend tough match-ups against outstanding opponents in his size range." - head coach Dr. John Giannini

2013-14: Had four points and four rebounds off bench vs. Quinnipiac (11/12).

2012-13 (1.6 ppg./1.5 rpg.): Appeared in 31 games off the bench...Averaged 1.6 ppg. and 1.5 rpg...Shot 20-for-45 (.444) from the field...Made collegiate debut, scoring two points in 15 minutes vs. Delaware (11/10)...Set career-highs in points (10) and rebounds (12) in homecoming game in hometown of Hartford (11/20)...Had career-high 16 points and added seven rebounds in win over Sacred Heart (12/22)...Had three points in 15 minutes vs. Fordham (2/9)...Scored two points in nine minutes vs. Duquesne (3/2)...Played 15 minutes in NCAA Second Round win over Kansas State, scoring five points and grabbing three boards (3/22)...Played 12 minutes in NCAA Third Round win over Ole Miss (3/24)...Played 17 minutes in NCAA Sweet 16 game versus Wichita State (3/28).

2011-12: Redshirt.

High School: All-state selection after averaging 20 points and 12 rebounds per game...Also named to the Hartford Courant Fab 15 team...MVP of the annual Connecticut High School Coaches Association All-Star game...Earned All-Central Connecticut North honors..Averaged 16 ppg. and 12 rpg. as a junior to earn honorable mention all-state recognition.

Major: Communication.

2013-14	Game	by Game
---------	------	---------

Opponent Min FG-A 3P-A Reb PF TO Blk Stl Pts Manhattan 10 1-2 0-0 0-0 1 0 0 0 0 0 0 Quinnipiac 0 0 20 1-3 0-1 2-2 0 0 0 4 4 4 1 Siena 2 0-0 0-0 0-0 0 0 0 O 0 0 0 0 0 Penn State 0-0 0-0 0-0 0 1 0 0 0 1 0 0 Morgan State 22 0-0 0-0 3 3 6 1 0 0 0 0 4 Providence 0-1 Northern Iowa 6 0 0 0 0-0 0-0 0-0 0 3 3 1 0 1 Hartford 13 2-3 0-1 3-6 3 2 1 1 1 0 1 7 Stony Brook 8 0-2 0-1 0-0 0 1 0 0 0 0 1 0 Villanova 1-1 0-0 0-0 1 1 2 1 0 3 0 2 2 Wagner 0-0

Miami Penn

G. Washington Duquesne R. Island

Temple St. Bona. VCU

G. Washington Duquesne

UMass Saint Louis Saint Joseph's

Dayton Richmond St. Bona.

Fordham George Mason Saint Joseph's

SEASON/CAREER HIGHS

Points:

Minutes

FGM:

FGA:

зРМ:

3PA:

FTM:

FTA:

Rebound

Assists:

Steals:

Blocks:

	Season	Career
	7 vs. Hartford (12/4/13)	16 vs. Sacred Heart (12/22/12)
5:	22 vs. Morgan State (11/22/13)	26 at Hartford (11/20/12)
	2, three times	6 vs. Sacred Heart (12/22/12)
	5 vs. Morgan State (11/22/13)	9 vs. Sacred Heart (12/22/12)
		1 vs. Sacred Heart (12/22/12)
	1, three times	2 vs. Sacred Heart (12/22/12)
	2 vs. Quinnipiac (11/12/13)	4 at Hartford (11/20/12)
	2 vs. Quinnipiac (11/12/13)	5 at Hartford (11/20/12)
ds:	6 vs. Morgan State (11/22/13)	12 at Hartford (11/20/12)
	1 vs. Hartford (12/4/13)	1, twice
	1 vs. Hartford (12/4/13)	2 vs. Fordham (2/9/13)
		1, three times



JERMAINE DAVIS R-Freshman • Center 6-9 • 280 Garfield Heights, Ohio/Garfield Heights



"Jermaine gives us good depth in the post position and allows us more flexibility to use big line-ups. He is extremely strong and skilled. As he gets more comfortable with game experience he will get better and better." - head coach Dr. John Giannini

2013-14: Made first collegiate appearance vs. Quinnipiac (11/12).

2012-13: Redshirt.

High School: Helped lead Garfield Heights to 24-2 record and state semifinal appearance as a junior...Team went 18-5 as a senior and reached district championship game...Played in Greater Cleveland Basketball Coaches Association's Boys All-Star Game.

Personal: Attended same high school as former Saint Joseph's guard Carl Jones...Major is integrated science, business and technology.

2013-14 Gam	e by Ga	ame												Season/Career Hig	iHS
Opponent	Min	FG-A	3P-A	FT-A	0	D	Reb	PF	Ast	TO	Blk	Stl	Pts	,	
Manhattan		Did not play - coach's decision										Season /Career			
Quinnipiac	1	0-0	0-0	0-0	0	0	0	0	0	0	0	0	0	Points 2 vs. Wagner (12/19/13)	
Siena				Did	not pl	av - co	ach's de	ecision						Minutes 4 vs. Morgan State (11/22/13)	
Penn State				Did	not pl	av - co	ach's de	ecision						FGM	
Morgan State	4	0-0	0-0	0-0	o'	1	1	0	0	0	0	0	0	FGA	
Providence						ecision						3PM			
Northern low	a 1	0-0	0-0	0-0	0	0	0	0	0	0	0	0	0	3PA	
Hartford				Did	not pl	av - co	ach's de	ecision						FTM 2 vs. Wagner (12/19/13)	
Stony Brook						,	ach's de							FTA 2 vs. Wagner (12/19/13)	
Villanova						,	ach's de							Rebounds 1, twice	
Wagner	2	0-0	0-0	2-2	0	1	1	0	0	0	1	0	0	Assists	
Miami	_				-	_	=	-	-	•	_	-	-	Steals	
Penn														Blocks 1 vs. Wagner (12/19/13)	
G. Washingto	n														
o. wasiiiigto	11														

G. Washington Duquesne UMass Saint Louis Saint Joseph's Dayton Richmond St. Bona. Fordham George Mason Saint Joseph's

Duquesne R. Island Temple St. Bona. VCU



TAYLOR DUNN
R-Senior • Guard
6-2 • 205
State College, Pa. / Morgantown (W.V.)/
Mercersburg Academy/Winthrop

5

"Taylor is a trustworthy, veteran player who continues to get better through effort and dedication. We will call on him at important times. His leadership and example makes our team better." - head coach Dr. John Giannini

2013-14: Hit three-pointer vs. Quinnipiac (11/12).

2012-13 (1.0 ppg./o.7 rpg./o.2 apg.): Appeared in 24 games off the bench...Averaged 1.0 ppg...Shot 7-for-24 (.292) from three-point range...Hit three-pointer in season-high 10 minutes of action at Rider (11/30)...Made a pair of three-pointers for six points in win over Penn State (12/5)...Had three points and three rebounds in win over Sacred Heart (12/22)...Hit a three-pointer at Siena (12/29)...Played 16 minutes vs. Fordham (2/9)...Hit two big free throws with 34 seconds left to seal win at Rhode Island (2/24)...Had three-pointer vs. Duquesne (3/2)...Nailed three-pointer in loss to Butler in A-10 quarterfinals (3/15)...Played four minutes in NCAA Third Round win over Ole Miss (3/24).

2011-12 (1.3 ppg./o.6 rpg./o.2 apg.): Appeared in 30 games off the bench...Averaged 1.3 ppg...Shot 11-for-31 (.355) from three-point range...Played career-high 27 minutes in La Salle debut vs. Lafayette (11/11), scoring career-high 12 points on three three-pointers...Played 24 minutes at Villanova (11/15), scoring three points...Had five points vs. James Madison (11/19)...Scored three points in four straight games vs. Robert Morris (11/25), Rider (11/26), Northeastern (11/30) and Bucknell (12/3)...Played 18 minutes vs. Central Connecticut State (12/22)...

2010-11: Sat out due to NCAA transfer rules.

2009-10 (at Winthrop University): Appeared in four games off the bench... Averaged 1.0 points and 0.3 rebounds per game.

2008-09 (at Mercersburg Academy): Spent one season at Mercersburg Academy (PA), earning first team All-Mid Atlantic Prep League honors...Averaged 18.8 points, 4.5 rebounds and 2.0 assists.

High School: Averaged 13.3 points, 3.5 rebounds and 2.0 assists as a junior at Morgantown (WV) High School, earning third team all-state and first team all-conference honors...Missed senior year due to injury.

Personal: Father, Jerry, is an assistant with the New York Knicks and was the head men's basketball coach for Penn State from 1995-03 and has been an assistant coach at George Mason, PSU, West Virginia and Michigan...Major is biology.

2013-14 Gam	e by Ga	ame													SEASON/CAR	EED HIGHS
Opponent	Opponent Min FG-A 3P-A			FT-A	0	D	Reb	PF	Ast	TO	Blk	Stl	Pts		SLASON/ CAR	LLK IIIGIIS
Manhattan	7	0-2	0-1	0-0	0	1	1	1	0	0	0	0	0		Season	Career
Quinnipiac	7	1-1	1-1	0-0	1	1	2	1	0	0	0	0	3	Points:	6 at Penn State (11/19/13)	12 vs. Lafayette (11/11/11)
Siena	5	0-3	0-3	0-0	0	0	0	0	0	1	0	0	0	Minutes:	10 vs. Hartford (12/4/13)	27 vs. Lafayette (11/11/11)
*Penn State	7	2-2	2-2	0-0	0	0	0	2	0	0	0	0	6	FGM:	2 at Penn State (11/19/13)	4 vs. Lafayette (11/11/11)
Morgan State	e 6	0-1	0-1	0-0	0	0	0	0	1	0	0	0	0	FGA:	2, three times	6 vs. Lafayette (11/11/11)
Providence				Did	not pl	ay - co	ach's de	cision						3PM:	2 at Penn State (11/19/13)	3 vs. Lafayette (11/11/11)
Northern low	a 10	1-2	1-2	0-0	0	1	1	1	0	0	0	0	3	3PA:	3 vs. Siena (11/16/13)	4 vs. Lafayette (11/11/11)
Hartford				Did	not pl	ay - co	ach's de	cision						FTM:		1 vs. Lafayette (11/11/11)
Stony Brook	4	0-1	0-1	0-0	0	1	1	1	1	0	0	0	0	FTA:		1 vs. Lafayette (11/11/11)
Villanova	3	0-0	0-0	0-0	0	1	1	0	0	0	0	0	0	Rebounds:	2 vs. Quinnipiac (11/12/13)	3 vs. Sacred Heart (12/22/12)
Wagner	3	0-1	0-1	0-0	0	1	1	0	0	0	0	0	0	Assists:		2 vs. Sacred Heart (12/22/12)
Miami														Steals:		1, five times
Penn														Blocks:		Yet to come
C 14/ 1: /																

G. Washington Duquesne R. Island Temple St. Bona. VCU G. Washington Duquesne **UMass** Saint Louis Saint Joseph's Davton Richmond St. Bona. Fordham George Mason Saint Ioseph's



G. Washington Duquesne UMass Saint Louis Saint Joseph's Dayton Richmond St. Bona. Fordham George Mason Saint Joseph's

TYREEK DUREN Senior • Guard 6-0 • 190 Philadelphia, Pa./Neumann-Goretti

3

Tyreek is an elite player who is poised for a great senior year. We have outstanding guards but there is no one better with the ball than Tyreek. He must lead by example defensively and I know he will." - head coach Dr. John Giannini

Has started 72 straight games and all but three during his career at La Salle...Enters 2013-14 season ranked ninth in La Salle history in assists (392) and steals (176) and 27th in points (1,259).

2012-13 (14-3 ppg./2.9 rpg./3.3 apg.): Second Team All-Atlantic 10...First Team All-Philadelphia Big 5...Second Team All-NABC District IV...Named to Bob Cousy Collegiate Point Guard of the Year Watch List for second straight year...Only Explorer to start all 34 games for the second straight year...Second on team in assists (111) and steals (56)...Fifth in Atlantic 10 in assist/turnover ratio (1.65:1)...Scored 12 points and was 8-for-8 from the foul line vs. Delaware (11/10)...Had 12 points and four assists vs. CCSU (11/18)...Scored team-high 15 points on 7-for-9 from the line at Hartford (11/20)...Big 5 Player of the Week after scoring 19 of his 23 points after halftime in a overtime win over Villanova. Hit gametying three-pointer at the end of regulation and go-ahead layup with 18 seconds left in regulation...Scored game-high 20 points on 6-6 FG and dished six assists at Rider (11/30)...Scored career-high 29 points on 9-for-13 shooting with career-best four three-pointers vs. Penn State (12/5)...Hit game-winning shot with 1.2 seconds left to beat Northeastern, 66-64 (12/8)...Had 13 points and four assists in win over lona (12/20)...Hit four three's on the way to 14 points in Sacred Heart win (12/22)...Scored 17 points in Big 5 win over Penn (1/5)...Had 12 points and five assists at Charlotte (1/9)...Filled stat sheet with 15 points, seven rebounds, seven assists (one turnover) and four steals vs. Richmond (1/12)...Scored 16 points at VCU?(1/26)...Had 16 points and season-high eight assists vs. Fordham (2/9)...Tied career-high with 29 points vs. St. Joe's (2/16) at the Palestra...Scored 16 points vs. Temple (2/21)...Led Explorers with 19 points in loss to Butler in A-10 quarterfinals (3/15)...Scored 19 points in NCAA Third Round win over Ole Miss (3/24).

2011-12 (13.2 ppg./3.4 rpg./4.0 apg.): Second Team All-NABC District IV...Second Team All-Philadelphia Big 5...Named to Bob Cousy Collegiate Point Guard of the Year Watch List...Only Explorer to start all 34 games...Led team in assists for second straight year with 135...Has most assists by an Explorer after first two seasons since Doug Overton from 1987-89...Sixth in Atlantic 10 in steals per game (1.7), and seventh in assists per game (4.0)...Shot .810 (102-for-126) from foul line, good for eighth in league...Third on team in scoring at 13.2 ppg...Scored 20 points or more seven times...Had 17 points and six assists in opener vs. Lafayette (11/11)...Scored career-high 24 points in career-best 44 minutes in overtime loss at Villanova (11/15)...Added 23 points vs. James Madison (11/19)...Had 23 points and seven rebounds vs. Boston University (12/29)...Tallied 19 points in next game vs. Hartford (12/31)...Had 21 points and four steals in Big 5 win over Penn (1/10)...Scored 21 points in victory over Rhode Island (1/21)...Had 22 points vs. Charlotte (2/1)...Hit fadeaway jumper with 50 seconds left to beat UMass (2/18)...Added 21 points in regular season finale vs. St. Bonaventure (3/3).

2010-11 (9.8 ppg./2.8 rpg./4.4 apg.): Atlantic 10 All-Rookie Team...Set school record for steals by a freshman (62)...Second most assists (146) by a freshman and most by an Explorer since Julian Blanks had 164 in 2001-02...Third in A-10 in steals/game (1.9) and fourth in assists/game (4.4)...Also was ninth in free throw percentage in league (.779)...Three-time A-10 Rookie of the Week (11/15, 12/6, 1/3)...Had 14 points in career-high 46 minutes in A-10 First Round win at St. Bonaventure...Had 18 points on 5-for-6 FG at #25 Xavier (2/22)...Tied career-high with five steals and added 12 points vs. Dayton (2/5)...Had 12 points in 44 minutes at Charlotte (1/29)...Posted career-best seven rebounds and five steals, while dishing seven assists vs. Saint Joseph's (1/27)...Had 13 points and seven assists versus Villanova (12/12)...Named Atlantic 10 Rookie of the Week (11/15) after dishing nine assists versus Columbia (11/12), tying Julian Blanks for the most by a La Salle freshman in his debut (11/20/99 vs. Mount St. Mary's).

High School: First Team Class AAA All-State...Philadelphia Daily News First Team All-City and First Team All-Catholic League...Led Neumann-Goretti to the PIAA Class AAA State Championship with a 30-1 record...The Saints also captured the Philadelphia Catholic League and District 12 championships...Averaged 14.1 points and five assists per game as a senior...Three-star recruit by Scout.com and #37 ranked point guard...#46 ranked point guard by ESPNU, receiving a 90 grade...Selected La Salle over Massachusetts and Temple...Scored 1,045 points in his career...Averaged 12 points and seven assists as a junior, earning Philadelphia Daily News Second Team All-Catholic League and Third Team All-City...Named fifth best Neumann-Goretti player of past 35 years by Ted Silary of Philadelphia Daily News.

Personal: Major is marketing...Second cousin of former Villanova standout Maalik Wayns...High school teammate of Rider's Danny Stewart and Villanova's Tony Chennault.

2013-14 Game by	y Gai	me				_									SEASON AND CAL	SEED LICUS	
Opponent M			3P-A	FT-A	0	D	Reb	PF	Ast	TO	Blk	Stl	Pts		SEASON AND CAREER HIGHS		
*Manhattan 4	9	4-14	1-5	8-11	0	5	5	4	9	3	0	3	17		Season	Career	
*Quinnipiac 3	9	5-17	0-2	7-8	1	4	5	3	6	0	0	3	17	Points:	20 vs. Siena (11/16/13)	29, twice	
*Siena 3	3	7-13	2-5	4-6	2	2	4	1	0	0	1	1	20				
*Penn State 3		5-12	2-6	4-4	0	2	2	1	4	3	0	1	16	Minutes:	49 vs. Manhattan (11/9/13)	49 vs. Manhattan (11/9/13)	
*Morgan State 3	7	5-10	1-4	4-6	1	4	5	2	3	1	0	2	15	FGM:	7 vs. Siena (11/16/13)	9, four times	
*Providence 3		6-10	1-1	3-3	1	5	6	5	2	3	1	2	16	FGA:	17 vs. Quinnipiac (11/12/13)	17, twice	
*Northern Iowa3	37	1-9	0-6	1-1	0	4	4	2	1	2	0	4	3	3PM:	3 vs. Wagner (12/19/13)	5 vs. St. Joe's (2/16/13)	
*Hartford 3		3-7	0-3	4-6	0	2	2	0	4	0	1	1	10	3PA:	6, three times	8 vs. Villanova (11/25/12)	
*Stony Brook 3	6	1-6	1-4	5-6	1	3	4	2	3	0	0	2	8	FTM:	8 vs. Manhattan (11/9/13)	8, four times	
*Villanova 3:	2	2-6	0-3	0-0	0	3	3	2	3	6	0	1	4	FTA:	11 vs. Manhattan (11/9/13)	11, twice	
*Wagner 2	9	4-12	3-6	0-0	2	0	2	2	6	0	0	1	11			7, five times	
Miami														Assists:	9 vs. Manhattan (11/9/13)	9, twice	
Penn																· ·	
G. Washington														Steals:	4 vs. N. lowa (11/25/13)	6 vs. Dayton (1/16/13)	
Duquesne														Blocks:	1, twice	2, three times	
R. Island																	
Temple																	
St. Bona.																	
VCU																	



TYRONE GARLAND Senior • Guard 6-1 • 185 Philadelphia, Pa./Bartram/Virginia Tech

"This is Tyrone's first and only full season for us. We expect him to be an excellent scorer and passer. Like Tyreek, he must lead by example defensively for us to be successful." - head coach Dr. John Giannini

2012-13 (13.0 ppg./2.1 rpg./2.0 apg.): Sat out the fall semester due to NCAA transfer regulations...Appeared in 27 games, starting one...Averaging 13.0 ppg., third on the team...Shot .422 from the field...His "Southwest Philly Floater" with two seconds left help lead La Salle past Ole Miss and into NCAA Sweet 16...Scored doubledigits in 19 of 27 games...Made Explorer debut in 22 minutes at Bucknell, scoring nine points (12/15)...Had career-high 26 points in Gola Arena debut in win over lona (12/20)...Scored 12 points and dished career-high six assists while playing career-best 31 minutes vs. Sacred Heart (12/22)...Grabbed seven boards in Siena win (12/29)...Scored 20 points on 10-for-16 shooting at Miami (1/2)...Had 15 points and six assists off the bench vs. Penn (1/5)...Scored nine points at Charlotte (1/9)...Tallied 17 points off bench vs. Richmond (1/12)...Scored 11 points off bench in win over Dayton (1/16)...Netted 17 points vs. Fordham (2/9)...Had 16 points at St. Bonaventure (2/13)...Scored 14 points at Temple (2/21)...Scored 14 points and had six assists at Rhode Island (2/24)...Scored 20 points vs. Duquesne (3/2)...Posted fourth straight double-figure scoring night with 12 vs. GW (3/6)...Had 15 points at Saint Louis (3/9)...Scored 14 points in A-10 quarterfinal loss to Butler...Scored 22 points on 9-for-11 shooting to lead team in NCAA First Round victory over Boise State (3/20)...Had 17 points in career-best 34 minutes in NCAA Third Roud win over Ole Miss (3/24)...Scored 16 points in 31 minutes in NCAA Sweet 16 game vs. Wichita State.

2011-12 (at Virginia Tech): Averaged 4.6 ppg. in 10.8 mpg. in eight games before transferring...Shot 50% from the field (13-for-26)...Was 9-for-12 from the foul line (75%)...Scored 13 points in first career start, also adding three assists in the season opener against East Tennessee State ... Missed just one shot and tallied a career-high 18 points against Monmouth ... Dished out a career-high five assists against FIU...Transferred to La Salle in December and sat out the spring semester.

2010-11 (at Virginia Tech): Appeared in 30 games as a freshman ... Averaged 2.7 points in 6.6 minutes per game ... Recorded 80 points, 13 assists, 10 three-pointers, eight rebounds and five steals in 197 total minutes played ... Named to the All-ACC Academic team ... Made his first collegiate appearance against Campbell ... Notched his first career assist at UNC-Greensboro ... Scored his first career points against Oklahoma State, registering six ... Scored a career-high nine points off the bench against Penn State, going three-for- four both in the field and at the line, while adding one assist ... Notched a career-high 16 points against Mount St. Mary's, going seven-for-nine in the field, while adding two assists and his first career steal ... Was perfect from the field, draining two threes in eight minutes on the court versus Miami ... Scored seven points, sinking three-of-three at the line, in a career-high 23 minutes of play against Bethune-Cookman in the first round of the NIT.

High School: Four-year letter winner at John Bartram High School under coach James Brown ... First team All-City selection by the Philadelphia Daily News and a first team All-State selection in Class AAAA by the Associated Press as a junior and senior ... Leading scorer in Philadelphia and the Philadelphia Public League as a junior and senior ... Team captain as a senior ... Scored 2,198 career points, third-most in Philadelphia Public League history... Named to All-Public League Second Team in Ted Silary's review of the past 35 years of Philadelphia basketball in the Daily News...Silary also named him the best player at Bartram in the past 35 years.

Major: Sociology.


2013-14 (Jame	by (Jame
Opponer	ıt	Min	FG

FG-A 3P-A Reb TO Blk Stl Pts Opponent *Manhattan 7-20 2-6 12-14 o 0 0 2 1 28 44 5 4 Quinnipiac 0 0 12 4-11 0-2 0 27 4-4 3 3 0 1 *Siena 28 4-15 1-5 2-4 O 2 2 2 3 0 O 0 11 *Penn State 32 6-18 2-5 0 2 2 1 0 0 18 *Morgan State 30 8-18 4-10 5-6 0 1 3 0 2 25 *Providence 24 6-14 1-3 3 14 *Northern Iowa29 0 4-15 1-2 1 2 2 1 10 1-5 1 3 Hartford 29 5-10 1-2 6-7 0 0 0 3 0 17 Stony Brook 25 4-11 0-2 4-6 0 1 1 0 0 1 12 Villanova 28 2-12 0-4 3-4 0 1 2 0 0 1 Wagner Miami

SEASON AND CAREER HIGHS

Points: Minutes: FGM: FGA: 3PM: 3PA: FTM: FTA: Rebounds: Assists: Steals:	Season 32 vs. Penn State (11/19/13) 44 vs. Manhattan (11/9/13) 8 vs. Morgan State (11/22/13) 20 vs. Manhattan (11/9/13) 4 vs. Morgan State (11/22/13) 10 vs. Morgan State (11/22/13) 12 vs. Manhattan (11/9/13) 14 vs. Manhattan (11/9/13) 5 vs. Wagner (12/19/13) 5 vs. Wagner (12/19/13) 2 . twice	Career 32 vs. Penn State (11/19/13) 44 vs. Manhattan (11/9/13) 10, twice 22 vs. Iona (12/20/12) 4 vs. Morgan State (11/22/13) 10 vs. Morgan State (11/22/13) 12 vs. Manhattan (11/9/13) 14 vs. Manhattan (11/9/13) 7 at Siena (12/29/12) 6, twice 4 at Xayier (1/10/12)
	3 0 1 7 7 3	
	,	4 at Xavier (1/19/13)
Blocks:	2 vs. Manhattan (11/9/13)	2, twice

Penn G. Washington Duquesne R. Island Temple St. Bona. VCU G. Washington Duquesne **UMass** Saint Louis Saint Joseph's Davton Richmond St. Bona. Fordham George Mason Saint Ioseph's



KHALID LEWIS R-Sophomore • Guard 6-3 • 195 Trenton, N.J. / Trenton Catholic Academy / Delaware



"Khalid gives us another high level guard which is our team strength. His quickness and toughness will define him and make our team better. I would love for him to be our first All-A-10 defender in a long time." - head coach Dr. John Giannini

Transfer from Delaware...Sat out the 2012-13 season due to NCAA transfer regulations.

2012-13: Redshirt.

2011-12 (at Delaware) (5.2 ppg./1.8 rpg./2.6 apg.): Started all 32 games for Delaware as a freshman point guard, helping team to CBI and first postseason appearance in 12 years...Averaged 5.2 ppg. and team best 2.6 apg...83 assists ranked 13th in the CAA...Played 30 minutes in first start at Radford (11/11)...Had nine points and four assists vs. Lafayette (11/26)...Played career-high 40 minutes vs. Boston University (11/30)...Scored 10 points and dished career-high seven assists at Penn (12/7)...Had career-high 18 points on 5-for-6 FG vs. La Salle (12/19)...Reached double-figures with 111 points at William and Mary (1/7)...Tied career-high with seven assists at James Madison (2/4)...Scored 12 points at Hofstra (2/14).

High School: Four-year starter on the Trenton Catholic Academy basketball team...Led squad to three South Jersey Championships...Named All-State as a senior...First team Burlington County All-League...MVP of the Primetime Shootout...Averaged a double-double during his senior year, including 16 points per game...2009-10 team went 28-3 and won the New Jersey Tournament of Champions...Posted 15 points and five rebounds during a 57-56 triple overtime win over nationally-ranked St. Anthony's in the New Jersey Non-Public B championship...Selected MVP of the state championship game during junior year.

Personal: Uncle-in-law is Ken Griffey, Jr. and grandfather-in-law is Ken Griffey, Sr...Major is sociology.

Reb

1

PF

0

3

2

2

Ast

0

0

0

0

TO

1

Blk Stl

0

0

0 Ω

0 0 3

9

6

201) 14 Ouiii		
Opponent	Min	FG-A
Manhattan		
Quinnipiac		
Siena	8	1-2
Penn State	12	1-3
Morgan State		
Providence	11	0-2
Northern low	a 9	1-2
Hartford	23	2-6
Stony Brook	11	1-3
Villanova	19	3-8
Wagner	21	2-8
Miami		
Penn		
G. Washingto	n	
Duquesne		
R. Island		
Temple		
St. Bona.		
VCU		
G. Washingto	n	
Duquesne		
UMass		
Saint Louis		
Saint Joseph's	5	
Dayton		
Richmond		
St. Bona.		
Fordham		
George Maso	n	

Saint Ioseph's

2013-14 Game by Game

3P-A

1-2

0-0

0-0

1-1

1-2

1-2

0-2

0 D

1

Ω Did not play - injury

1

0 0 0

2 0

0 1

2-2

2-2

0-0

4-4

2-2

0-2


Did not play - injury Did not play - injury 1

0

SEASON AND CAREER HIGHS

	JEASON AND C	AKEEK IIIOIIS
	Season	Career
Points:	9 vs. Hartford (12/4/13)	18 vs. La Salle (12/19/11)*
Minutes:	23 vs. Hartford (12/4/13)	40 at Boston Univ. (11/30/11)*
FGM:	2, twice	5, twice*
FGA:	8, twice	10 at Hofstra (2/14/12)*
3PM:	1, four times	2, three times*
3PA:	3 vs. Wagner (12/19/13)	4, twice*
FTM:	4 vs. Hartford (12/4/13)	6, twice*
FTA:	4 vs. Hartford (12/4/13)	8 vs. La Salle (12/19/11)*
Rebounds:	2, twice	5, twice*
Assists:	2 vs. Penn State (11/19/13)	7, twice*
Steals:	2 vs. Hartford (12/4/13)	4, vs. Hofstra (1/4/12)*
Blocks:		2, at Penn (12/7/11)*

^{*} at Delaware



O.J. LEWIS
Sophomore • Guard
6-0 • 170
Mitchellville, Md. / Riverdale Baptist

11

"O.J. gives us depth not only in games but also in highly competitive practices where his quickness and intensity challenge everyone. He makes our team better in many ways." - head coach Dr. John Giannini

2012-13 (1.7 ppg./o.3 rpg.): Appeared in seven games off the bench...Scored in first five appearances...Hit three-pointer for first career points in first appearance vs. Penn State (12/5)...Had one point in five minutes vs. Sacred Heart (12/22)...Also had two points vs. Siena (12/29) and Penn (1/5)...Had career-high four points in career-best 10 minutes vs. Fordham (1/5)...

High School: Helped Riverdale Baptist to a 35-3 record and a CCAC Championship as a senior after averaging 14 points and six assists per game...All-Tournament team at the Boo Williams Classic playing for DC Assault AAU team.

Personal: Majoring in accounting...First name is Olajuwon.

Manhatta Quinnipia Siena Penn Stat Morgan S Providence Northern Hartford Stony Bro Villanova Wagner Miami Penn G. Washington Duquesne R. Island Temple St. Bona. VCU G. Washington Duquesne **UMass** Saint Louis Saint Joseph's Davton Richmond St. Bona. Fordham George Mason

Saint Joseph's

2013-14 Game by Game

SEASON AND CAREER HIGHS

Opponent	Min	FG-A	3P-A	FT-A	0	D	Reb	PF	Ast	TO	Blk	Stl	Pts		Season	Career			
Manhattan				Did not play - coach's decision										Points:	1 vs. Morgan State (11/22/13) 4 vs. Fordham (2/9/13)				
Quinnipiac				Did	not pla	ay - co	ach's de	ecision						Minutes:	4 vs. Morgan State (11/22/1	2, 1			
Siena				Did	not pla	ay - co	ach's de	ecision						FGM:	1 vs. Morgan State (11/22/1				
Penn State				Did	not pla	ay - co	ach's de	ecision						FGA:	1, twice	6 vs. Fordham (2/9/13)			
Morgan State	1	1-1	1-1	0-0	0	1	1	0	0	1	0	0	3	3PM:	1 vs. Morgan State (11/22/1				
Providence						,	ach's de							3PA:	1 vs. Morgan State (11/22/1	<i>3</i> , ,			
Northern low	a					,	ach's de							FTM:	, , ,	1, twice			
Hartford				Did	not pla	ay - co	ach's de	ecision						FTA:		2 vs. Fordham (2/9/13)			
Stony Brook	0+	0-0	0-0	0-0	0	0	0	0	0	0	0	0	0	Rebounds:		2 vs. Fordham (2/9/13)			
Villanova				Did	not pla	ay - co	ach's de	ecision						Assists:	1 vs. Wagner (12/19/13)	1 vs. Wagner (12/19/13)			
Wagner	2	0-1	0-0	0-0	0	0	0	0	1	0	1	0	0	Blocks:	1 vs. Wagner (12/19/13)	1 vs. Wagner (12/19/13)			
Miami														Steals:	3 3 4 7 77 37	2 vs. Fordham (2/9/13)			
Penn																(1), 3			
C 14/1-1																			



SAM MILLS Senior • Guard 6-2 • 200 Sunrise, Fla./Cardinal Gibbons

"Sam has been a cornerstone for our program. He follows the formula of playing great defense, making shots and limiting turnovers to be a winning player. He should build on his experience and have his most productive year this season." - head coach Dr. John Giannini

Enters 2012-13 season fourth on La Salle's all-time three-point percentage list (.406).

0 D

0 3

1 2

0

3-4

5-5

0-0

1

2

Reb

3

3

PF

3

3

0

2

0

3

2012-13 (8.0 ppg./2.6 rpg./2.2 apg.): Appeared in and started 33 games...Averaged 8.0 ppg...Made 50 three-pointers, good for second on the team...Shot 50-for-132 (.379) from three-point distance...Posted 1.9 assist/turnover ratio...Second on team in minutes per game (33.6)...Made three-pointer in final 11 contests...Shot 27-for-51 (.529) from three-point range in final 13 games...Scored 10 points in win over Delaware (11/10), committing one turnover in 38 minutes...Made four threes to score 16 points vs. Central Connecticut (11/18). Did not committ turnover in 40 minutes...Tied career-high with seven rebounds at Rider (11/30)...Had 14 points vs. Penn State (12/5)...Scored 11 points and dished four assists in win over #9/9? Butler (1/23)...Hit career-high seven three's on the way to career-high 21 points vs. Fordham. Most three's by an Explorer since Darnell Harris had eight on February 20, 2008...Scored 11 points at Temple (2/21)...Had 10 points vs. Duquesne (3/2)...Scored 12 points at Saint Louis (3/9)...Scored 15 points on 5-for-6 three-point shooting in NCAA First Round win over Boise State (3/20)...Added 10 points in NCAA Second Round win over Kansas State (3/22).

2011-12 (10.6 ppg./2.4 rpg./2.6 apg.): Appeared in 33 games, starting 32... Averaged 10.6 ppg., fourth on the team... Led team in minutes per game (35.5) and ranked fifth in the Atlantic 10... Was seventh in the A-10 in three-point field goal percentage (.417) and eighth in three-pointers per game (2.0)... Had careerhigh 19 points at Villanova (11/15) and added 18 vs. James Madison (11/19)...Scored 15 points vs. Robert Morris (11/25)...Had career-high seven assists vs. Bucknell (12/3)...Hit career-high five three's on way to 18 points at Towson (12/7)...Scored double-figures in next nine games, including 17 in 40 minutes at Dayton (1/14)...Scored 16 points at Richmond (2/8).

2010-11 (5.4 ppg./2.7 rpg./1.7 apg.): Appeared in 32 games, starting nine...Shot 43.5% from three-point range (30-for-65)...Scored seven points at Temple (3/5) and at St. Bonaventure (3/8)...Had nine points at St. Bonaventure (2/12)...Scored 10 points vs. Binghamton (1/2)...Played career-best 43 minutes vs. Towson (12/29)...Scored 10 points vs. Rider (12/22)...Hit four three[apos]s on the way to career-high 14 points vs. Villanova (12/12)...Set career-high with nine points vs. Prairie View (11/18)...Had four points in 26 minutes versus Columbia (11/12)...Held Noruwa Agho to five second half-points after he scored 21 in the

High School: First Team All-State Class 4A-6A by the Sun-Sentinel...First Team All-State Class 4A by the Florida Sportswriters...First team all-Broward County by the Miami Herald...Averaged 22 points and six assists per game in leading Cardinal Gibbons to the Florida Class 4A semifinals...Scored 35 points against Pine Crest and Gatorade National Player of the Year Brandon Knight (Kentucky/Detroit Pistons)... Averaged 17 points and seven assists as a junior to earn honorable mention all-county honors...Three-star recruit by Scout.com and the #30 ranked point guard...Received an 87 grade from ESPNU.

Blk

0

0

0

0 1

0 Ω 12

0

0

0

1 2

0 0

Stl Pts

1 13

1

0

15

6

2

8

5

2

4

то

3

0

2

2

1

3

0

Ast

4

3

1

3

0

Personal: Major is psychology.

FG-A

5-8

1-3

3-8

1-6

Min

48

27

35

27

2013-14 Game by Game

Opponent

*Manhattan

*Quinnipiac

Penn State

Saint Ioseph's

*Siena

	-,				-	_	_
*Morgan State	33	4-11	3-8	1-2	0	1	1
*Providence	36	1-6	0-1	0-0	1	4	5
*Northern low	a35	3-8	2-5	0-0	0	3	3
*Hartford	25	2-6	1-3	0-0	0	3	3
*Stony Brook	28	0-4	0-1	2-2	0	1	1
*Villanova	19	2-5	0-2	0-0	1	0	1
*Wagner	22	5-10	3-5	0-0	1	1	2
Miami		-					
Penn							
G. Washington	ı						
Duquesne							
R. Island							
Temple							
St. Bona.							
VCU							
G. Washington	ı						
Duquesne							
UMass							
Saint Louis							
Saint Joseph's							
Dayton							
Richmond							
St. Bona.							
Fordham							
George Mason	ı						

3-5


1-1

2-6

0-2

SEASON AND CAREER HIGHS

	Season	Career
Points:	15 vs. Manhattan (11/9/13)	21 vs. Fordham (2/9/13)
Minutes:	48 vs. Manhattan (11/9/13)	48 vs. Manhattan (11/9/13)
FGM:	5, twice	7, twice
FGA:	10 vs. Wagner (12/19/13)	15 at Villanova (11/15/11)
3PM:	3, three times	7 vs. Fordham (2/9/13)
3PA:	6 vs. Siena (11/16/13)	8, three times
FTM:	5 vs. Siena (11/16/13)	5 vs. Siena (11/16/13)
FTA:	5 vs. Siena (11/16/13)	6 vs. Morgan St. (11/20/10)
Rebounds:	3 vs. Siena (11/16/13)	7, twice
Assists:	6 vs. Providence (11/24/13)	7 vs. Bucknell (12/3/11)
Steals:	2, vs. Stony Brook (12/7/13)	4, twice
Blocks:		1 vs. Fordham (2/9/13)



D.J. PETERSON Junior • Guard 6-5 • 190 **Burnsville, Minn./Lee Academy (Maine)**

"D.J. has been a big reason for our success the last two seasons. He defends, makes shots and takes care of the ball. Those qualities are critical to winning games." - head coach Dr. John Giannini

2013-14: Scored seven points in 29 minutes vs. Manhattan (11/9)...Had five points and six boards vs. Quinnipiac (11/12).

2012-13 (3.9 ppg./2.4 rpg./1.5 apg.): Appeared in 34 games, starting 18... Averaged 3.9 ppg. and 2.4 rpg... Shot 32-for-80 (.400) from three-point range...Committed only 14 turnovers in 872 minutes...Made 12-of-13 free throws (.923)...Posted 3.6:1 assist/turnover ratio...Tied career-high with nine points in win over Delaware (11/10)...Had seven points and six boards vs. CCSU (11/18)...Played career-high 34 minutes and had eight points vs. Penn State (12/5)...Scored six points on a pair of three's at Northeastern (12/8)...Had career-high 11 points on three three-pointers at Siena (12/29)...Started and scored six points vs. Richmond (1/12)...Hit five three's on his way to career-high 15 points at GW (2/2)...Played career-high 42 minutes at St. Bonaventure (2/13)...Dished career-high six assists vs. Duquesne (3/2)...Had five points in 32 minutes vs. Boise State in NCAA First Round (3/20)...Scored three points in 24 minutes in NCAA Second Round win over Kansas State (3/22).

2011-12 (3.0 ppg./2.0 rpg./0.8 apg.): Appeared in all 34 games, starting two...Shot 30-for-67 (.448) from the field, including 25-for-52 (.481) from three-point range...In Atlantic 10 play, made 13-for-20 (.650) from long range...Made his final four three-point shots of the season...Shot 18-for-22 (.818) from the foul line...Played 26 minutes in collegiate debut vs. Lafayette (11/11)...Scored five points at #17/16 Pitt (11/22)...Made first start vs. Northeastern (11/30)...Hit three three's for nine points at Towson (12/7)...Played career-high 32 minutes vs. Boston University (12/29)...Had eight points in win over Massachusetts (1/8)...Scored eight points in 20 minutes at Richmond (2/8)...Had five points in 31 minutes in A-10 Tournament win over RIchmond (3/6)...Had three points in 25 minutes against hometown rival Minnesota in NIT (3/14).

Prep (at Lee Academy): Averaged 15 points, six rebounds and four assists a game...Shot 40% from three-point range.

High School: Led Hopkins High School to two straight Class 4A State Championships and a combined 61-2 record during his junior and senior seasons...Earned all-state and all-Metro honors as a senior after averaging 14 points, six rebounds and five assists...McDonald's All-America nominee.

Personal: Major is criminal justice...Sister, Kylie, is an All-Big Ten sprinter at Minnesota.

2013-14	Game	by G	ame

Opponent	MIN	FG-A	3P-A	FI-A	U	ע	Keb	PF	AST	10	BIK	Sτι	Pts
Manhattan	29	3-6	0-2	1-1	2	2	4	1	5	0	0	0	7
*Quinnipiac	26	2-2	1-1	0-0	3	3	6	3	3	1	0	1	5
Siena	26	3-7	0-2	3-3	1	2	3	3	4	0	0	2	9
Penn State	26	1-3	0-1	2-4	2	1	3	2	0	0	1	0	4
Morgan State	26	1-5	0-4	0-0	4	3	7	2	2	0	0	1	2
Providence	24	1-3	0-1	2-2	0	1	1	0	1	3	1	1	4
Northern low	a 38	3-10	1-5	1-2	4	4	8	3	2	5	1	1	8
*Hartford	33	1-3	1-2	0-0	0	6	6	3	2	1	0	0	3
*Stony Brook	27	2-6	2-6	0-0	0	3	3	0	2	3	0	3	6
*Villanova	33	1-3	1-2	4-4	1	3	4	3	2	2	0	1	7
*Wagner	21	1-3	1-3	2-2	0	2	2	0	3	0	0	0	5
Miami													

wagne
Miami
Penn

G. Washington Duquesne

R. Island Temple St. Bona.

VCU G. Washington

Duquesne **UMass**

Saint Louis Saint Joseph's


Davton Richmond

St. Bona. Fordham

George Mason Saint Ioseph's

SEASON/CAREER HIGHS

	•	
	Season	Career
Points:	9 vs. Siena (11/16/13)	15 at GW (2/2/13)
Minutes:	38 vs. N. lowa (11/25/13)	42 at St. Bona (2/13/13)
FGM:	3, twice	5 at GW (2/2/13)
FGA:	7 vs. Siena (11/16/13)	7 vs. Siena (11/16/13)
3PM:	2 vs. Stony Brook (12/7/13)	5 at GW (2/2/13)
3PA:	6 vs. Stony Brook (12/7/13)	6, three times
FTM:	4 at Villanova (12/15/13)	4, twice
FTA:	4, twice	4, three times
Rebounds:	8 vs. N. lowa (11/25/13)	8 vs. N. lowa (11/25/13)
Assists:	5 vs. Manhattan (11/9/13)	6 vs. Duquesne (3/2/13)
Steals:	3 vs. Stony Brook (12/7/13)	3, twice
Blocks:	1, twice	1, three times



JERRELL WRIGHT Junior • Forward 6-8 • 255 Philadelphia, Pa./Dobbins Tech

25

"Jerrell looks stronger and more confident this year. His low post scoring is at a very high level and we trust his defense and rebounding. He should be an all-A-10 level performer." - head coach Dr. John Giannini

2012-13 (10.8 ppg./6.7 rpg./1.0 bpg.): Appeared in all 34 games, starting 33...Averaged 10.8 ppg. and 6.7 rpg...Shot .579 from the field (146-for-252), good for sixth on La Salle's all-time list...Shot 22-for-47 (.814) in the NCAA Tournament, the best percentage of any player ever to play at least three games and average four field goals per game...Averaged 14.5 ppg. and 5.8 rpg. in four NCAA contests...Led team in rebounding and field goal percentage...Second on team in blocks and fourth in scoring...Had double-double with 14 points, 10 rebounds vs. Delaware (11/10)...Scored team-high 18 points, grabbed six boards and had career-high four assists vs. CCSU (11/18)...Scored 14 points, all in the first half, and had nine rebounds at Hartford (11/20)...Had 13 points and tied career-high with three steals at Northeastern (12/8)...Had 10 points and six boards at Bucknell (12/15)...Scored 13 points and added eight rebounds in win over lona (12/20)...Scored 16 points and added seven rebounds in Sacred Heart win (12/22)...Blocked career-high four shots at Siena (12/29)...Posted second career double-double with 10 points, 11 rebounds vs. Penn (1/5)...Just missed double-double with 11 points, nine rebounds at Charlotte (1/9)...Had 12 points and six boards vs. Richmond (1/12)...Scored 16 points in 22 minutes vs. Dayton (1/16)...Scored 16 points vs. UMass (1/30)...Had 10 points and seven rebounds vs. St. Joe's (2/16)...Posted double-double with 12 points and career-high 15 rebounds at Rhode Island (2/24)...Had 16 points in 16 minutes vs. Duquesne (3/15)...Had 13 points on 6-for-7 shooting and grabbed six rebounds in NCAA First Round win over Boise State (3/20)...Shot 6-for-6 from the field and 9-for-10 from the foul line, including 4-for-4 in the final minute, to score 21 points in NCAA Second Round win over Kansas State (3/22)...Scored 16 points in 22 minutes in NCAA Sweet 16 game vs. Wichita State (3/28).

2011-12 (9.8 ppg./5.6 rpg./1.1 bpg.): Philadelphia Big 5 Rookie of the Year...Atlantic 10 All-Rookie Team...Led all Big 5 freshmen in scoring (9.8 ppg.) and rebounding (5.6 rpg.)...Second among A-10 freshmen in rebounding and third in scoring...Shot .573 from the field (130-for-227), third best in the A-10 and sixth all-time at La Salle...Scored six points and grabbed four rebounds in collegiate debut vs. Lafayette (11/11)...Posted first career double-double with 14 points and 12 rebounds vs. James Madison (11/19)...Had eight points, six boards and three blocks at #16/15 Pitt (11/22)...Set new career-high with 21 points in career-best 26 minutes at Central Connecticut State (12/22)...Grabbed 11 rebounds vs. Hartford (12/31)...Tied career-high with 12 boards vs. UMass (1/8)...Scored 17 points and grabbed eight rebounds vs. Rhode Island (1/21), beginning stretch of four-straight double-figure scoring games...Had 18 points on 8-for-10 FG vs. Charlotte (2/1)...Had 18 points and nine rebounds vs. Saint Louis (2/11)...Scored 14 points in 12 minutes in A-10 First Round win over Richmond (3/6)...Had 12 points and seven rebounds in NIT First Round vs. Minnesota (3/14).

High School: First team Class AAA all-state...Philadelphia Daily News and Markward Club Philadelphia Player of the Year...First team all-city by the Daily News...Averaged 19.9 points, 14.0 rebounds and 5.0 blocks per game...First team all-Public League Player of the Year by the Herb Good Club...Second team All-Southeastern Pennsylvania by the Philadelphia Inquirer...McDonald's All-American nominee...Second team all-state as a junior after averaging 21.7 ppg...First team all-Public League and second team all-city by the Daily News...Finished career with 1,303 points, third all-time at Dobbins behind Bo Kimble and La Salle assistant coach Horace Owens.

Personal: Attended same high school as assistant coach Horace Owens...Major is sociology.

2013-14 Game by Game

Орронені	/4/111	ru-A	3P-A	FI-M	U	ע	Ken	PF	ASI	10	DIK	วแ	PLS	
*Manhattan	33	5-10	0-0	6-10	1	3	4	3	1	2	0	0	16	
*Quinnipiac	32	4-17	0-0	3-7	3	9	12	1	2	2	2	1	11	
*Siena	30	4-11	0-0	7-10	8	3	11	0	0	2	1	0	15	
*Penn State	24	5-6	0-0	0-0	4	6	10	2	0	3	1	0	10	
*Morgan State	15	5-5	0-0	2-4	1	2	3	3	2	1	0	0	12	
*Providence	28	8-11	0-0	0-2	3	3	6	1	0	0	1	0	16	
Northern Iowa	۱6	1-4	0-0	0-1	0	0	0	0	0	0	0	0	2	
*Hartford	11	4-8	0-0	1-3	3	1	4	5	1	2	0	0	9	
*Stony Brook	29	8-11	0-0	5-9	1	4	5	2	1	1	0	0	21	
*Villanova	31	7-10	0-0	6-9	2	5	7	2	0	1	0	1	20	
*Wagner	26	6-11	0-0	5-6	4	3	7	2	2	0	0	0	17	
Miami														

SEASON/CAREER HIGHS

Points: Minutes: FGM: FGA: 3PM:	Season 21 vs. Stony Brook (12/7/13) 33 vs. Manhattan (11/9/13) 8, twice 17 vs. Quinnipiac (11/12/13)	Career 21, three times 33 at Bucknell (12/15/12) 9 at C. Connecticut (12/22/11) 17 vs. Quinnipiac (11/12/13) Yet to come
3PA: FTM: FTA: Rebounds: Assists: Steals: Blocks:	7 vs. Siena (11/16/13) 10, twice 12 vs. Quinnipiac (11/12/13) 2, twice 1, twice 2 vs. Quinnipiac (11/12/13)	Yet to come 9 vs. Kansas St. (3/22/13) 10, three times 15 at R. Island (2/24/13) 4 vs. CCSU (11/18/12) 3, three times 4, three times

Miami Penn G. Washington Duquesne R. Island Temple St. Bona. VCU G. Washington Duquesne **UMass** Saint Louis Saint Joseph's Davton Richmond St. Bona. Fordham George Mason Saint Joseph's



STEVE ZACK Junior • Center 6-11 • 245 New Cumberland, Pa./Red Land



"Steve is an experienced, highly motivated big man with excellent mobility for his size. He is capable of scoring, rebounding and defending well. We have great confidence in him. " - head coach Dr. John Giannini

2013-14: Scored 15 points and grabbed six boards vs. Quinnipiac (11/12).

2012-13 (6.4 ppg./6.4 rpg./1.3 bpg.): Appeared in 27 games, starting 18... Missed final seven games due to foot injury... Averaged 6.4 ppg. and 6.4 rpg...Led team with 36 blocks...Second on team in rebounding...Shot .545 (73-for-134) from the field...Scored career high 19 points on 8-for-14 FG and tied career-high with eight rebounds in win over Delaware (11/10)...Grabbed career-high 14 rebounds in career-high 42 minutes in overtime win over Villanova (11/25)...Pulled down 10 rebounds vs. Iona (12/20)...Had 16 points and eight rebounds in Sacred Heart win (12/22)...Blocked career-high four shots at Siena (12/29)...Had eight rebounds in 16 minutes at Miami (1/2)...Came off the bench to score 11 points and grab six boards vs. Richmond (1/12)...Scored 13 points and grabbed four boards at Xavier (1/19)...Had 11 rebounds at VCU (1/26)...Scored seven points and had nine boards vs. UMass (1/30)...Grabbed 10 boards at St. Bonaventure (2/13)...Sprained left foot in nine minutes at Duguesne (3/2).

2011-12 (1.4 ppg./2.3 rpg./0.5 bpg.): Appeared in 32 games off the bench... Averaged 1.4 ppg. and 2.3 rpg... Shot 16-for-44 (.364) from the field...Blocked 17 shots, good for third on the team...Scored first collegiate points in 18 minutes of action at Villanova (11/15)...Played career-high 21 minutes vs. Robert Morris (11/25), setting career-high with six rebounds...Had four points at Central Connecticut State (12/22)...Set new career-high with eight rebounds at Dayton (1/14)...Had five points in A-10 Quarterfinal vs. Saint Louis (3/9).

High School: A two-time Patriot News All-Big 15 team selection...First team Mid-Penn as a senior after averaging 15.0 points and 10.0 rebounds per game...Led team to District finals and elite eight of state tournament...Second-team Mid-Penn Keystone Division all-star as a junior...Helped Red Land (23-5) to the Mid-Penn Keystone Division title... Averaged 13.8 points, 10.1 rebounds and 2.0 blocks per game as a junior.

Major: Marketing.

2013-14	Game	by Game	

FG-A 3P-A 0 Reb TO Blk Stl Pts Opponent *Manhattan 2-3 0-0 1-2 6 0 30 3 5 3 3 3 *Quinnipiac 6 21 2 0 1 0 7-11 0-1 1-4 1 15 *Siena 33 2-5 0-0 1-2 2 8 10 2 2 1 2 0 5 *Penn State 5-10 30 0-0 2-2 6 10 0 0 3 0 12 *Morgan State 25 2-6 0-0 1-1 3 5 8 3 2 2 5 *Providence 34 2 11 5-12 0-0 1-3 3 5 *Northern Iowa29 8 0-0 0 0 0 13 13 4-7 5-9 5 4 3 *Hartford 7-8 31 4-8 0-0 2 8 10 2 0 2 2 0 15 *Stony Brook 32 2-7 0-0 7-8 2 8 10 2 0 1 5 2 11 *Villanova 28 1-4 0-0 0-0 0 2 0 0 0 2 *Wagner 0-0

Miami Penn

G. Washington

Duquesne

R. Island

Temple

St. Bona.

VCU G. Washington

Duquesne

UMass

Saint Louis Saint Joseph's

Davton

Richmond

St. Bona. Fordham

George Mason

Saint Ioseph's

SEASON/CAREER HIGHS

<u>-</u>		Season	Career
:	Points:	15, twice	19 vs. Delaware (11/10/12)
	Minutes:	34 vs. Wagner (12/19/13)	42 vs. Villanova (11/25/12)
,	FGM:	7 vs. Quinnipiac (11/12/13)	8 vs. Delaware (11/10/12)
-	FGA:	13 vs. Wagner (12/19/13)	14 vs. Delaware (11/10/12)
1	3PM:		Yet to come
2	3PA:	1 vs. Quinnipiac (11/12/13)	1 vs. Quinnipiac (11/12/13)
	FTM:	7, twice	7, twice
, 1	FTA:	8, twice	8, twice
,	Rebounds:	17 vs. Wagner (12/19/13)	17 vs. Wagner (12/19/13)
- >	Assists:	3 vs. Wagner (12/19/13)	4 vs. Dayton (1/16/13)
	Steals:	1 vs. Quinnipiac (11/12/13)	1 four times
	Blocks:	5 vs. Stony Brook (12/7/13)	5 vs. Stony Brook (12/7/13)




HANK DAVIS
Freshman • Guard
5-10 • 155
Cherry Hill, N.J. / Cherry Hill East

4

Walked onto the team in fall of 2013.

High School: Three-year letterwinner at Cherry Hill East and team MVP and captain as a senior...Second team all-Olympic Conference American Division after averaging 10.9 ppg...Selected to Al Carino All-Star Game...Also four-year letterwinner in tennis, playing #1 singles for two seasons...First team all-Olympic Conference as a senior in tennis.

Personal: Major is biology...Father, Steve, was a four-year letterwinner in tennis at La Salle.



AMAR STUKES
Freshman • Guard
6-2 • 180
Philadelphia, Pa./La Salle College HS

2

"Amar has exceptional point guard qualities. He can penetrate and find open people. We also believe he can be a good defender and scorer. He is a big part of our future." - head coach Dr. John Giannini

High School: Third team All-State, Class AAAA after averaging 19.6 ppg as a senior...Also First Team All-Catholic League and Philadelphia Daily News All-City as a senior....Times Herald Player of the Year...Third team Philadelphia Inquirer All-Area...First team All-Catholic League selection as a junior, averaging 13.4 ppg. last season...Two-time team captain...Third team All-Catholic League pick as a sophomore...Played AAU basketball for the Jersey Shore Warriors.

Major: Business.



JORDAN PRICE Sophomore • Guard 6-5 • 230 Decatur, Ga./Southwest DeKalb/Auburn

"Jordan is an outstanding scorer and has been working very hard. He fits our style of play and we have great confidence in our future with him playing a very important role." - head coach Dr. John Giannini

Transfer from Auburn... Will sit out the 2013-14 season due to NCAA transfer regulations.

Career Highs*

Points: 19 vs. Rhode Island (11/25/12)*
Minutes: 26 at Georgia (1/30/13)*
FGM: 7 vs. Rhode Island (11/25/12)*
FGA: 11 vs. Rhode Island (11/25/12)*
3PM: 5 vs. Rhode Island (11/25/12)*
3PA: 8 vs. Rhode Island (11/25/12)*
FTM: 5 vs. Arkansas (2/13/13)*
FTA: 6 vs. Arkansas (2/13/13)*
Rebounds: 5 at Missouri (2/2/13)*
Assists: 3 vs. DePaul (11/30/12)*

Blocks: 1 twice* Steals: 2 twice* *at Auburn

2012-13 (at Auburn, 5.4 ppg./1.8 rpg./o.8 apg.):

Appeared in 27 games, starting five as a freshman...Averaged 5.4 ppg. and 1.8 rpg...Made 30 three-pointers, third on the team...Shot 30-for-77 (.390) from three-point distance...Made 11 straight three-pointers from December 11-18 over three games, tying an SEC record...Scored three points in collegiate debut vs. IPFW (11/9)...Had nine points vs. Murray State (11/15)...Posted career-high 19 points vs. Rhode Island (11/25)...Added 14 points vs. Grambling State (12/11) and Furman (12/15)...Was named SEC Freshman of the Week on December 17...Scored 12 points vs. Tennessee Tech (12/18)...Missed five games due to injury...Had 12 points vs. Florida (2/16).

High School: Ranked 71st nationally by Rivals.com ... averaged 22 points, 7 rebounds and 6 assists in being named Class 4A first-team All-State for Southwest DeKalb High under coach Dwayne McKinney in 2011-12 ... shot 50 percent from the field, 45 percent from 3-point range and 70 percent from the foul line ... four-year letterman ... helped lead Southwest DeKalb to a 21-12 record and to the 2012 Class 4A State Championship game where it lost to Miller Grove and Tony Parker, 63-57 ... scored a career-high 43 points in an 82-62 victory over Chamblee that sent third-ranked Southwest DeKalb to the finals of the Class 4A Region 6 Tournament scored 32 points against La Verne Lutheran of California at the Chick-fil-A Classic in Columbia, S.C. ... participated in the High School 3-point Championship in New Orleans during the 2012 Final Four ... attended the NBA Camp in Virginia for college prospects in the summer of 2011 and was one of the outstanding scorers ... averaged 19 points, 6.5 rebounds and 3.8 assists per game as a junior leading Southwest DeKalb to a 25-5 record in 2010-11 ... as a sophomore, he played at Chattanooga McCallie where he was named Tennessee's Mr. Basketball in 2009-10.

Major: Liberal arts.



CLEON ROBERTS Sophomore • Guard 6-5 • 180 Miami, Fla./Miami Norland/Georgia Southern

"Cleon has shown the complete game we want from our guards with excellent size for his position. He has good intangibles and skills. He will make our practices better this year and will be a major contributor when he is playing." - head coach Dr. John Giannini

 $Transfer\ from\ Georgia\ Southern...Will\ sit\ out\ the\ 2013-14\ season\ due\ to\ NCAA\ transfer\ regulations.$

Career Highs*

Points: 20, twice*
Minutes: 37, twice*

FGM: 7 at Virginia Tech (12/15/12)* **FGA:** 12 at Virginia Tech (12/15/12)*

3PM: 4, three times*

3PA: 8 at Virginia Tech (12/15/12)* **FTM:** 9 vs. Valparasio (11/9/12)* **FTA:** 9 vs. Valparasio (11/9/12)* **Rebounds:** 8 vs. Wofford (3/8/13)*

Assists: 3, three times * Blocks: 1, six times*

Steals: 3, vs. The Citadel (2/14/13)

*at Georgia Southern

2012-13 (at Georgia Southern, 8.6 ppg./2.5 rpg./1.0 apg.): Started all 33 games as a freshman...Averaged 8.6 ppg., good for fourth on the team...Was second on the team with 42 three-pointers...Shot .385 (42-for-109) from long distance...Third on team with 36 steals... Reached double-figures 12 times...Scored 18 points in collegiate debut vs. Valparasio (11/9)...Had double-figures in first four games, including 11 versus Charlotte (11/13), 13 versus Webber International (11/16) and 10 versus Kennesaw State (11/21)...Set career-high with 20 points on 7-for-12 shooting at Virginia Tech (12/15)...Scored 17 points versus Appalachian State (2/7)..Tied career-high with 20 points versus The Citadel (2/14) on 7-for-9 shooting.

High School: Helped Miami Norland to the Florida State 6A Championship as a senior and was named the Florida Association of Basketball Coaches 6A and the Dade County Player of the Year...Averaged 17.3 ppg...Named to the Miami Herald All-Dade County 8A-5A team...Averaged 17.8 ppg. as a junior and was named to the Miami Herald All-Dade County 4A-1A team.

Personal: Major is management/leadership...Father, Cleveland, played football and basketball at Bethune Cookman...Uncle, William, played on Super Bowl winners for the New York Giants.

BOX SCORES

Official Basketball Box Score -- Game Totals -- Final Statistics Manhattan vs La Salle

11/09/13 2:05 p.m. at Philadelphia, Pa. (Tom Gola Arena)

Manhattan 99 ● 1-0

		Total	3-PLF		Rei	ooun	ius							
##	Player	FG-FGA	FG-FGA	FT-FTA	Off	Def	Tot	PF	TP	Α	то	Blk	Stl	Min
13	Andujar, Emmy f	6-10	1-1	1-3	6	5	11	4	14	3	2	0	3	42
24	Beamon, George f	6-20	3-11	9-9	4	4	8	2	24	3	5	0	1	46
05	Brown, Rhamel c	6-10	0-0	2-4	7	1	8	4	14	3	3	5	0	31
02	Wilson, Tyler g	0-1	0-0	0-0	0	2	2	2	0	2	1	0	0	6
31	Alvarado, Michael g	5-8	1-2	5-6	2	6	8	2	16	6	3	0	1	39
00	Richards, Shane	4-10	4-7	1-2	1	1	2	4	13	1	2	0	1	29
01	Jones, CJ	2-2	1-1	0-0	0	0	0	1	5	0	1	0	0	3
12	Stores, RaShawn	2-7	2-5	0-0	0	3	3	5	6	5	1	0	1	28
30	Pankey, Ashton	2-5	0-0	3-5	3	3	6	5	7	1	0	0	0	13
32	Allen, Carlton	0-0	0-0	0-0	0	0	0	1	0	0	0	1	0	3
33	Kates, Donovan	0-0	0-0	0-0	0	0	0	0	0	2	1	0	0	10
	Team				1	2	3							
	Totals	33-73	12-27	21-29	24	27	51	30	99	26	19	6	7	250

FG % 1st Half: 11-26 42.3% 2nd half: 15-33 45.5% OT: 7-14 50.0% Game: 33-73 45.2% Deadball 3FG % 1st Half: 5-13 38.5% 2nd half: 6-12 50.0% OT: 1-2 50.0% Game: 12-27 44.4% Rebounds FT % 1st Half: 3-6 50.0% 2nd half: 7-10 70.0% OT: 11-13 84.6% Game: 21-29 72.4% 5,1

		Total	3-Ptr		Rel	ooun	ds .							
##	Player	FG-FGA	FG-FGA	FT-FTA	Off	Def	Tot	PF	TP	Α	TO	Blk	Stl	Min
25	WRIGHT, Jerrell f	5-10	0-0	6-10	1	3	4	3	16	1	2	0	0	33
00	ZACK, Steve	2-3	0-0	1-2	3	3	6	3	5	1	2	3	0	30
03	DUREN, Tyreek	4-14	1-5	8-11	0	5	5	4	17	9	3	0	3	49
10	MILLS, Sam	5-8	3-5	2-2	0	1	1	3	15	4	3	0	1	48
21	GARLAND, Tyrone	7-20	2-6	12-14	0	0	0	5	28	4	2	2	1	44
01	PETERSON, D.J.	3-6	0-2	1-1	2	2	4	1	7	5	0	0	0	29
05	DUNN, Taylor	0-2	0-1	0-0	0	1	1	1	0	0	0	0	0	7
35	BROWN, Rohan	1-2	0-0	0-0	1	0	1	0	2	0	0	0	0	10
	Team				7	4	11							
	Totals	27-65	6-19	30-40	14	19	33	20	90	24	12	5	5	250

FG % 1st Half: 10-26 38.5% 2nd half: 12-23 52.2% OT: 5-16 31.3% 3FG % 1st Half: 3-12 25.0% 2nd half: 3-5 60.0% OT: 0-2 0.0% FT % 1st Half: 9-11 81.8% 2nd half: 14-19 73.7% OT: 7-10 70.0%

Officials: Joe Lindsay, Karl Hess, Gary Prager Technical fouls: Manhattan-None. La Salle-None. Attendance: 3400

Score by periods	1st	2nd	ОТ	OT2	Total
Manhattan	30	43	8	18	99
La Salle	32	41	8	9	90

Official Basketball Box Score -- Game Totals -- Final Statistics Quinnipiac vs La Salle 11/12/13 9:05 a.m. at Philadelphia, Pa. (Tom Gola Arena)

Ouinnipiac 67 ● 1-1

Qu	mmpiac 67 • 1-1														
			Total	3-Ptr		Rel	boun	ds							
##	Player		FG-FGA	FG-FGA	FT-FTA	Off	Def	Tot	PF	TP	Α	TO	Blk	Stl	Min
04	Azotam, Ike	f	7-12	0-0	3-7	4	3	7	5	17	0	1	2	0	33
23	Drame, Ousmane	f	1-5	0-0	2-2	2	0	2	4	4	0	3	1	0	23
01	Hearst, Zaid	g	2-6	1-1	3-6	0	10	10	4	8	1	1	1	0	22
05	Shannon, Shaq	g	2-7	1-3	0-0	0	0	0	2	5	0	0	0	0	22
20	Shannon, Umar	g	5-13	2-6	0-0	0	4	4	0	12	1	2	0	0	33
02	Chandler, Kasim		5-13	0-2	9-10	0	3	3	1	19	4	2	0	2	29
14	Sumbry, AJ		0-1	0-0	0-0	1	2	3	4	0	1	0	1	1	22
21	Conti, Evan		1-3	0-1	0-0	3	6	9	2	2	1	1	0	0	16
	Team					3	2	5							
	Totals		23-60	4-13	17-25	13	30	43	22	67	8	10	5	3	200

FG % 1st Half: 11-29 37.9% 2nd half: 12-31 38.7% Game: 23-60 38.3% 3FG % 1st Half: 3-6 50.0% 2nd half: 1-7 14.3% Game: 4-13 30.8% FT% 1st Half: 6-11 54.5% 2nd half: 11-14 78.6% Game: 17-25 63.8%

La Salle 73 • 1-1

		IULai	J=PU		Rei	Journ	ius .							
##	Player	FG-FGA	FG-FGA	FT-FTA	Off	Def	Tot	PF	TP	Α	TO	Blk	Stl	Min
25	WRIGHT, Jerrell f	4-17	0-0	3-7	3	9	12	1	11	2	2	2	1	32
00	ZACK, Steve	7-11	0-1	1-4	2	4	6	4	15	0	1	0	1	21
01	PETERSON, D.J. g	2-2	1-1	0-0	3	3	6	3	5	3	1	0	1	26
03	DUREN, Tyreek g	5-17	0-2	7-8	1	4	5	3	17	6	0	0	3	39
10	MILLS, Sam g	1-3	1-1	3-4	0	3	3	3	6	3	0	0	0	27
05	DUNN, Taylor	1-1	1-1	0-0	1	1	2	1	3	0	0	0	0	7
21	GARLAND, Tyrone	4-11	0-2	4-4	0	3	3	1	12	0	0	0	1	27
30	DAVIS, Jermaine	0-0	0-0	0-0	0	0	0	0	0	0	0	0	0	1
35	BROWN, Rohan	1-3	0-1	2-2	4	0	4	1	4	0	0	0	0	20
	Team				1	1	2							
	Totals	25-65	3-9	20-29	15	28	43	17	73	14	4	2	7	200

FG % 1st Half: 14-36 38.9% 2nd half: 11-29 37.9% Game: 25-65 38.5% 3F6 % 1st Half: 1-6 16.7% 2nd half: 2-3 66.7% Game: 3-9 33.3% FT% 1st Half: 6-7 85.7% 2nd half: 14-22 63.6% Game: 20-29 69.0% Deadball Rebounds

Officials: Paul Faia, Earl Walton, Justin Porterfield Technical fouls: Quinnipiac-None. La Salle-TEAM. Attendance: 3229 ESPN Tip-Off Marathon

Score by periods	1st	2nd	Total
Quinnipiac	31	36	67
La Salle	35	38	73

Last FG - QU-M 2nd-00:01, LAS 2nd-00:06. Largest lead - QU-M by 2 1st-19:10, LAS by 9 1st-06:37.

Score tied - 7 times. Lead changed - 5 times.

Official Basketball Box Score -- Game Totals -- Final Statistics Siena vs La Salle 11/16/13 3:05 p.m. at Philadelphia, Pa. (Tom Gola Arena)

Siena 74 • 0-3

		Total	3-Ptr		Rel	ooun	ıds							
##	Player	FG-FGA	FG-FGA	FT-FTA	Off	Def	Tot	PF	TP	Α	TO	Blk	Stl	Min
02	Ogunyemi, Javion f	3-5	0-0	1-2	3	3	6	2	7	0	2	2	0	29
24	Long, Lavon f	5-13	0-0	1-2	1	8	9	3	11	2	1	1	1	36
01	Wright, Marquis	2-4	0-0	0-0	0	1	1	5	4	4	2	0	2	17
23	White, Maurice	1-5	0-0	2-2	1	0	1	4	4	0	1	1	0	12
33	Poole, Rob	9-15	3-5	0-0	1	5	6	2	21	4	0	0	0	32
03	Oliver, Ryan	2-6	2-4	0-0	0	3	3	2	6	0	1	0	0	17
05	Hymes, Évan	4-10	2-3	1-2	0	2	2	1	11	5	3	0	1	23
25	Wolfe, Michael	0-0	0-0	0-0	0	0	0	0	0	0	0	0	0	1
31	Bisping, Brett	2-2	0-0	0-0	1	3	4	1	4	3	0	0	0	19
34	Silas, Imoh	3-4	0-0	0-0	1	1	2	4	6	0	1	0	1	14
	Team				4	0	4							
	Totals	31-64	7-12	5-8	12	26	38	24	74	18	11	4	5	200

FG % 1st Half: 17-32 53.1% 2nd half: 14-32 43.8% Game: 31-64 48.4% 3FG % 1st Half: 5-6 83.3% 2nd half: 2-6 33.3% Game: 7-12 58.3% FT % 1st Half: 3-4 75.0% 2nd half: 2-4 50.0% Game: 5-8 62.5%

Total 3-Ptr

La Salle 78 • 2-1

##	Player	FG-FGA	FG-FGA	FT-FTA	Off	Def	Tot	PF	TP	Α	TO	Blk	Stl	Min
25	WRIGHT, Jerrell f	4-11	0-0	7-10	8	3	11	0	15	0	2	1	0	30
00	ZACK, Steve c	2-5	0-0	1-2	2	8	10	2	5	2	1	2	0	33
03	DUREN, Tyreek g	7-13	2-5	4-6	2	2	4	1	20	0	0	1	1	33
10	MILLS, Sam g	3-8	2-6	5-5	1	2	3	0	13	1	2	0	1	35
21	GARLAND, Tyrone g	4-15	1-5	2-4	0	2	2	2	11	3	0	0	0	28
01	PETERSON, D.J.	3-7	0-2	3-3	1	2	3	3	9	4	0	0	2	26
05	DUNN, Taylor	0-3	0-3	0-0	0	0	0	0	0	0	1	0	0	5
23	LEWIS, Khalid	1-2	1-2	2-2	1	1	2	2	5	0	2	0	1	8
35	BROWN, Rohan	0-0	0-0	0-0	0	0	0	0	0	0	0	0	0	2
	Team				3	1	4							
	Totals	24-64	6-23	24-32	18	21	39	10	78	10	8	4	5	200

Rehounds

FG % 1st Half: 13-32 40.6% 2nd half: 11-32 34.4% 3FG % 1st Half: 4-13 30.8% 2nd half: 2-10 20.0% FT % 1st Half: 8-12 66.7% 2nd half: 16-20 80.0% Game: 24-64 37.5% Game: 6-23 26.1% Game: 24-32 75.0%

Deadball Rebounds

Officials: Brent Hampton, Wally Rutecki, Jeff Clark Technical fouls: Siena-None. La Salle-None. Attendance: 3400 La Salle Homecoming

Score by periods	1st	2nd	Total
Siena	42	32	74
La Salle	38	40	78

In Paint 34 34

Score tied - 6 times. Lead changed - 12 times

Official Basketball Box Score -- Game Totals -- Final Statistics La Salle vs Penn State 11/19/13 7:02 p.m. at Bryce Jordan Ctr (University Park, Pa.)

Rebounds

Total 3-Ptr

La Salle 72 • 2-2

##	Player	FG-FGA	FG-FGA	FT-FTA	Off	Def	Tot	PF	TP	Α	TO	Blk	StI	Min
25	WRIGHT, Jerrell f	5-6	0-0	0-0	4	6	10	2	10	0	3	1	0	24
00	ZACK, Steve c	5-10	0-0	2-2	4	6	10	3	12	0	0	3	0	30
03	DUREN, Tyreek g	5-12	2-6	4-4	0	2	2	1	16	4	3	0	1	38
05	DUNN, Taylor g	2-2	2-2	0-0	0	0	0	2	6	0	0	0	0	7
21	GARLAND, Tyrone g	6-18	2-5	4-4	0	2	2	1	18	3	3	0	0	32
01	PETERSON, D.J.	1-3	0-1	2-4	2	1	3	2	4	0	0	1	0	26
10	MILLS, Sam	1-6	0-2	0-0	0	2	2	2	2	2	2	0	1	27
23	LEWIS, Khalid	1-3	0-0	2-2	0	1	1	4	4	2	0	0	1	12
35	BROWN, Rohan	0-0	0-0	0-0	0	1	1	0	0	0	0	1	0	4
	Team				2	2	4							
	Totals	26-60	6-16	14-16	12	23	35	17	72	11	11	6	3	200

FG % 1st Half: 14-30 46.7% 2nd half: 12-30 40.0% Game: 26-60 43.3% 3FG % 1st Half: 4-10 40.0% 2nd half: 2-6 33.3% Game: 6-16 37.5% FT % 1st Half: 10-12 83.3% 2nd half: 4-4 10.00 Game: 14-16 87.5%

Penn State 79 • 3-1

		Total	. 3-PII		. Rei	oour	ius							
##	Player	FG-FGA	FG-FGA	FT-FTA	Off	Def	Tot	PF	TP	Α	TO	Blk	StI	Min
05	Jack, Donovon 1	6-9	4-6	2-2	1	3	4	1	18	1	2	1	0	26
10	Taylor, Brandon f	6-10	2-4	1-2	2	6	8	2	15	0	1	4	0	33
43	Travis, Ross f	6-10	1-2	0-0	2	6	8	2	13	2	0	1	1	33
02	Newbill, D.J.	5-14	0-2	5-6	2	3	5	3	15	2	4	1	0	40-
23	Frazier, Tim	5-13	1-3	4-4	2	1	3	4	15	11	1	0	1	34
11	Roberts, Allen	1-6	1-5	0-0	0	1	1	2	3	1	0	0	1	22
13	Thorpe, Geno	0-0	0-0	0-0	1	1	2	0	0	1	0	0	0	9
44	Moore, Julian	0-0	0-0	0-0	0	0	0	0	0	0	0	0	0	3
	Team				1	1	2							
	Totals	29-62	9-22	12-14	11	22	33	14	79	18	8	7	3	200

FG % 1st Half: 13-29 44.8% 2nd half: 16-33 48.5% Game: 29-62 46.8% 3FG % 1st Half: 5-10 50.0% 2nd half: 4-12 33.3% Game: 9-22 40.9% FT % 1st Half: 9-11 81.8% 2nd half: 3-3 10.00 Game: 12-14 87.5%

Officials: Pat Driscoll, Larry Sciroto, D.J. Carstensen Technical fouls: La Salle-None. Penn State-None. Attendance: 4240

Score by periods	1st	2nd	Total
La Salle	42	30	72
Penn State	40	39	79

Last FG - LAS 2nd-00:03, PSU 2nd-00:59. Largest lead - LAS by 7 1st-10:30, PSU by 11 2nd-02:53.

Off 2nd Fast T/O Chance Break 6 16 11 15 12 10

Last FG - SIE 2nd-00:06, LAS 2nd-03:06. Largest lead - SIE by 9 2nd-09:59, LAS by 7 2nd-00:38.

BOX SCORES

Official Basketball Box Score -- Game Totals -- Final Statistics Morgan State vs La Salle 11/22/13 10:10p.m.AST at St. Thomas, U.S. Virgin Islands

Morgan State 59 • 0-5

			Total	3-Ptr		Ret	ooun	ds							
##	Player		FG-FGA	FG-FGA	FT-FTA	Off	Def	Tot	PF	TP	Α	TO	Blk	Stl	Min
22	BOZEMAN, Blake	f	2-8	1-5	0-0	0	3	3	0	5	2	1	0	0	34
34	BLOSSOM, Cedric	f	3-3	0-0	1-2	1	3	4	4	7	1	0	0	0	20
50	CHILES, Ian	С	7-11	0-0	0-0	2	3	5	0	14	1	1	5	2	21
05	BLACK, Justin	g	4-13	1-4	3-4	1	1	2	1	12	0	3	0	0	29
11	HUBBARD, Anthony	g	4-7	0-0	2-3	1	4	5	4	10	2	4	0	0	30
01	PRETLOW, Donte		1-2	0-1	3-4	2	0	2	2	5	3	1	0	1	23
03	SIMPSON, Rasean		0-0	0-0	0-0	0	1	1	1	0	0	1	0	0	4
10	MATEY, Emmanuel		0-0	0-0	0-0	0	0	0	0	0	1	0	0	0	5
21	THOMAS, Kyle		0-0	0-0	0-0	0	0	0	0	0	1	0	0	1	3
33	MANNING, HASSANTE		0-0	0-0	0-0	0	0	0	0	0	0	0	0	0	5
44	DUNCAN, Shaquille		2-7	0-0	2-4	2	3	5	3	6	1	1	1	0	26
	Team					1	1	2				1			
	Totals		23-51	2-10	11-17	10	19	29	15	59	12	13	6	4	200

FG % 1st Half: 12-30 40.0% 2nd half: 11-21 52.4% Game: 23-51 45.1% 3FG % 1st Half: 1-6 16.7% 2nd half: 1-4 25.0% Game: 2-10 20.0% FT % 1st Half: 0-1 0.0% 2nd half: 11-16 68.8% Game: 11-17 64.7%

Deadball Rebounds 2,2

Deadball Rebounds 3

		Total	3-PLF		Rei	ouri	us							
##	Player	FG-FGA	FG-FGA	FT-FTA	Off	Def	Tot	PF	TP	Α	TO	Blk	Stl	Min
25	WRIGHT, Jerrell f	5-5	0-0	2-4	1	2	3	3	12	2	1	0	0	15
00	ZACK, Steve c	2-6	0-0	1-1	3	5	8	3	5	1	2	2	1	25
03	DUREN, Tyreek g	5-10	1-4	4-6	1	4	5	2	15	3	1	0	2	37
10	MILLS, Sam g	4-11	3-8	1-2	0	1	1	0	12	3	1	0	0	33
21	GARLAND, Tyrone g	8-18	4-10	5-6	0	1	1	1	25	1	3	0	2	30
01	PETERSON, D.J.	1-5	0-4	0-0	4	3	7	2	2	2	0	0	1	26
04	DAVIS, Hank	0-0	0-0	0-0	0	0	0	2	0	0	0	0	0	1
05	DUNN, Taylor	0-1	0-1	0-0	0	0	0	0	0	1	0	0	0	6
11	LEWIS, O.J.	1-1	1-1	0-0	0	1	1	0	3	0	1	0	0	1
30	DAVIS, Jermaine	0-0	0-0	0-0	0	1	1	0	0	0	0	0	0	4
35	BROWN, Rohan	2-5	0-0	0-0	3	3	6	1	4	0	0	0	0	22
	Team				4	1	5				1			
	Totals	28-62	9-28	13-19	16	22	38	14	78	13	10	2	6	200

FG % 1st Half: 12-32 37.5% 2nd half: 16-30 53.3% Game: 28-62 45.2% 3FG % 1st Half: 3-14 21.4% 2nd half: 6-14 42.9% Game: 9-28 32.1% FT% 1st Half: 5-8 62.5% 2nd half: 8-11 72.7% Game: 13-19 68.4%

Officials: Dennis Alloccco Technical fouls: Morgan State-None. La Salle-None. Attendance: 2275 2013 Ezybonds Paradise Jam Men's Basketball Tournament. Presented by Basketball Travelers

Score by periods	1st	2nd	Total
Morgan State	25	34	59
La Salle	32	46	78

Official Basketball Box Score -- Game Totals -- Final Statistics UNI vs La Salle 11/25/13 8:35 p.m.AST at St. Thomas, U.S. Virgin Islands

UNI 65 • 3-3

		Tota	al .	3-Ptr		Rel	ooun	nds							
##	Player	FG-F	GA	FG-FGA	FT-FTA	Off	Def	Tot	PF	TP	Α	TO	Blk	Stl	Min
04	RANK, Chip	2-5	5	1-4	0-0	2	1	3	2	5	0	0	0	0	22
10	TUTTLE, Seth	4-6	5	1-2	6-6	0	5	5	3	15	5	4	2	2	29
01	MITCHELL, Deon	3-1	0	0-3	3-6	0	3	3	2	9	6	6	0	0	31
05		2-	7	1-6	0-0	1	4	5	1	5	0	0	0	1	30
11	WASHPUN, Wes	1-4	4	0-0	0-0	0	4	4	2	2	3	1	1	1	34
03	FRIEDMAN, Ted	0-0)	0-0	0-0	0	0	0	0	0	0	0	0	0	1
12	SINGLETON, Marvin	0-1	1	0-0	0-0	0	0	0	0	0	0	0	0	0	1
14	BUSS, Nate	9-1	4	2-3	3-4	2	10	12	2	23	0	0	0	1	27
15	BUCHHEIT, Nate	0-0)	0-0	0-0	0	0	0	0	0	0	0	0	0	1
20	MORGAN, Jeremy	2-5	5	2-4	0-0	0	2	2	1	6	0	0	0	0	12
21	MORRISON, Matt	0-0)	0-0	0-0	0	1	1	0	0	0	0	0	0	11
24	MARTINO, Max	0-0)	0-0	0-0	0	0	0	0	0	0	1	0	0	1
	Team					2	0	2				1			
	Totals	23-5	52	7-22	12-16	7	30	37	13	65	14	13	3	5	200

FG % 1st Half: 10-28 55.7% 2nd half: 13-24 54.2% Game: 23-52 44.2% 3FG % 1st Half: 5-15 33.3% 2nd half: 2-7 28.6% Game: 7-22 31.8% FT % 1st Half: 4-4 100.0 2nd half: 8-12 66.7% Game: 12-16 75.0%

Deadball Rebounds 2,3

La Salle 50 • 3-4

		Total	3-Ptr		Rel	ooun	ids .							
##	Player	FG-FGA	FG-FGA	FT-FTA	Off	Def	Tot	PF	TP	Α	TO	Blk	StI	Min
00	ZACK, Steve	4-7	0-0	5-9	5	8	13	4	13	3	0	0	0	29
01	PETERSON, D.J.	3-10	1-5	1-2	4	4	8	3	8	2	5	1	1	38
03	DUREN, Tyreek	1-9	0-6	1-1	0	4	4	2	3	1	2	0	4	37
10	MILLS, Sam	3-8	2-5	0-0	0	3	3	4	8	- 1	2	0	0	35
21	GARLAND, Tyrone	4-15	1-5	1-2	1	1	2	2	10	3	2	0	1	29
05	DUNN, Taylor	1-2	1-2	0-0	0	1	1	1	3	0	0	0	0	10
23	LEWIS, Khalid	1-2	1-1	0-0	1	0	1	0	3	0	1	0	0	9
25	WRIGHT, Jerrell	1-4	0-0	0-1	0	0	0	1	2	0	0	0	0	6
30	DAVIS, Jermaine	0-0	0-0	0-0	0	0	0	0	0	0	0	0	0	1
35	BROWN, Rohan	0-0	0-0	0-0	0	3	3	1	0	0	1	0	0	6
	Team				0	0	0							
	Totals	18-57	6-24	8-15	11	24	35	18	50	10	13	1	6	200

FG % 1st Half: 10-29 34.5% 2nd half: 8-28 28.6% Game: 18-57 31.6% 3FG % 1st Half: 4-11 36.4% 2nd half: 2-13 15.4% Game: 6-24 25.0% FT % 1st Half: 2-3 66.7% 2nd half: 6-12 50.0% Game: 8-15 53.3%

Officials: Sean Hull, Jeff Clark, Guy Pagano Technical fouls: UNI-None. La Salle-None.

Technical fouls: Unit-None. La Salie-None.
Attendance: 2655
2013 Ezybonds Global Payments U. S. Virgin Islands Paradise Jam
Presented by Basketball Travelers

Score by periods	1st	2nd	Total
UNI	29	36	65
La Salle	26	24	50

Official Basketball Box Score -- Game Totals -- Final Statistics Providence vs La Salle 11/24/13 8:45 p.m.AST at St. Thomas, U.S. Virgin Islands

Providence 71 • 6-0

			Total	3-Ptr		Rel	ooun	ds							
##	Player		FG-FGA	FG-FGA	FT-FTA	Off	Def	Tot	PF	TP	Α	TO	Blk	Stl	Min
23	HENTON, LaDontae	f	2-7	1-2	1-2	2	4	6	3	6	1	0	1	1	24
25	HARRIS, Tyler	f	6-12	1-2	9-9	4	5	9	2	22	0	1	1	1	33
10	BATTS, Kadeem	С	6-11	1-1	5-5	2	0	2	4	18	0	2	0	1	22
04	FORTUNE, Josh	g	3-4	1-2	0-0	0	1	1	0	7	3	1	0	0	27
11	COTTON, Bryce	g	3-15	1-5	4-4	1	2	3	1	11	2	1	0	2	35
03	DUNN, Kris		0-4	0-0	0-0	0	2	2	2	0	6	4	1	0	31
21	GOLDSBROUGH, Lee		0-0	0-0	0-0	0	0	0	0	0	0	1	0	0	5
33	DESROSIERS, Carson		3-8	0-0	1-1	2	4	6	2	7	0	1	6	0	23
	Team					4	3	7							
	Totals		23-61	5-12	20-21	15	21	36	14	71	12	11	9	5	200

La Salle 63 • 3-3

		lotal	3-Ptr		Rel	ooun	ids ,							
##	Player	FG-FGA	FG-FGA	FT-FTA	Off	Def	Tot	PF	TP	Α	TO	Blk	Stl	Min
25	WRIGHT, Jerrell f	8-11	0-0	0-2	3	3	6	1	16	0	0	1	0	28
00	ZACK, Steve c	5-12	0-0	1-3	5	6	11	3	11	0	0	2	0	34
03	DUREN, Tyreek g	6-10	1-1	3-3	1	5	6	5	16	2	3	1	2	36
10	MILLS, Sam g	1-6	0-1	0-0	1	4	5	1	2	6	1	0	1	36
21	GARLAND, Tyrone g	6-14	1-3	1-2	1	1	2	2	14	1	3	0	0	24
01	PETERSON, D.J.	1-3	0-1	2-2	0	1	1	0	4	1	3	1	1	24
23	LEWIS, Khalid	0-2	0-0	0-0	0	0	0	2	0	0	1	0	1	11
35	BROWN, Rohan	0-2	0-1	0-0	1	0	1	0	0	0	0	0	0	7
	Team				2	1	3							
	Totals	27-60	2-7	7-12	14	21	35	14	63	10	11	5	5	200

FG % 1st Half: 12-29 41.4% 2nd half: 15-31 48.4% Game: 27-60 45.0% 3FG % 1st Half: 0-3 0.0% 2nd half: 2-4 50.0% Game: 2-7 28.6% FT % 1st Half: 2-5 40.0% 2nd half: 5-7 71.4% Game: 7-12 58.3%

Officials: Jacyn Goble, Sean Hall, Roger Ayers Technical fouls: Providence-None. La Salle-None. Attendance: 1766 2013 Ezybond Global Payments U.S. Virgin Islands Paradise Jam. Presented by Basketball Travelers

Score by periods	1st	2nd	Total
Providence	30	41	71
La Salle	26	37	63

Official Basketball Box Score -- Game Totals -- Final Statistics Hartford vs La Salle

12/04/13 7:05 p.m. at Philadelphia, Pa. (Tom Gola Arena)

Hartford 62 • 2-7

	Hai Hora 62 · 2-7														
		. Т	Fotal	3-Ptr		Rel	boun	ds							
##	Player	FG	G-FGA	FG-FGA	FT-FTA	Off	Def	Tot	PF	TP	Α	TO	Blk	StI	Min
01	Mark Nwakamma	10	0-17	0-3	3-4	3	7	10	4	23	3	2	1	1	36
44	Oren Faulk	. (0-1	0-1	0-0	0	0	0	0	0	0	0	1	0	15
04	Corban Wroe	1 (0-1	0-0	0-0	0	3	3	1	0	1	3	0	0	18
15	Yolonzo Moore II	, :	3-4	0-0	5-8	0	2	2	4	11	5	5	0	0	36
22	Evan Cooper (1 (0-4	0-3	0-0	0	2	2	3	0	0	1	0	0	17
00	Wes Cole	-	4-9	4-9	0-0	0	1	1	1	12	1	3	0	1	23
02	Justin Graham	-	0-0	0-0	0-0	0	0	0	1	0	0	1	0	0	4
11	Taylor Dyson		1-5	1-4	2-2	0	2	2	1	5	0	1	0	1	16
14	Dougal Weir		1-1	0-0	0-0	0	0	0	0	2	0	0	0	0	3
43	Nate Sikma		3-7	1-5	2-2	2	3	5	4	9	1	2	0	1	22
50	Jamie Schneck	-	0-0	0-0	0-0	0	0	0	3	0	0	0	0	0	10
	Team					0	2	2							
	Totals	2:	2-49	6-25	12-16	5	22	27	22	62	11	18	2	4	200

La Salle 75 • 4-4

		lotai	3-Ptr		Rei	ooun	ias .							
##	Player	FG-FGA	FG-FGA	FT-FTA	Off	Def	Tot	PF	TP	Α	TO	Blk	StI	Min
25	WRIGHT, Jerrell f	4-8	0-0	1-3	3	1	4	5	9	1	2	0	0	11
00	ZACK, Steve	4-8	0-0	7-8	2	8	10	2	15	0	2	2	0	31
01	PETERSON, D.J. g	1-3	1-2	0-0	0	6	6	3	3	2	1	0	0	33
03	DUREN, Tyreek g	3-7	0-3	4-6	0	2	2	0	10	4	0	1	1	35
10	MILLS, Sam g	2-6	1-3	0-0	0	3	3	3	5	0	3	0	1	25
21	GARLAND, Tyrone	5-10	1-2	6-7	0	0	0	3	17	1	1	0	2	29
23	LEWIS, Khalid	2-6	1-2	4-4	0	0	0	3	9	0	1	0	2	23
35	BROWN, Rohan	2-3	0-1	3-6	3	2	5	1	7	1	1	0	1	13
	Team				3	2	5							
	Totals	23-51	4-13	25-34	11	24	35	20	75	9	11	3	7	200

FG % 1st Half: 12-30 40.0% 2nd half: 11-21 52.4% Game: 23-51 45.1% 3FG % 1st Half: 1-8 12.5% 2nd half: 3-5 60.0% Game: 4-13 30.8% GT % 1st Half: 8-12 67.5% 2nd half: 17-22 77.3% Game: 23-34 73.5% Deadball Rebounds 5

Officials: Bill McCarthy, Jerry Heater, John Hughes Technical fouls: Hartford-None. La Salle-None. Attendance: 1611

Score by periods	1st	2nd	Total
Hartford	26	36	62
La Salle	33	42	75

Last FG - HARTFORD 2nd-00:24, LAS 2nd-04:11. Largest lead - HARTFORD None, LAS by 17 2nd-06:40.

Off 2nd Fast T/O Chance Break Bench 6 2 0 28 21 10 6 33 Points HARTFO LAS

Score tied - 1 time. Lead changed - 0 times.

BOX SCORES

Official Basketball Box Score -- Game Totals -- Final Statistics La Salle vs STONY BROOK 12/7/13 11am at Madison Square Garden, New York, NY

La Salle 65

		Total	3-Ptr		Ret	oour	ids							
##	Player	FG-FGA	FG-FGA	FT-FTA	Off	Def	Tot	PF	TP	Α	TO	Blk	StI	Min
00	ZACK, Steve f	2-7	0-0	7-8	2	8	10	2	11	0	1	5	2	32
01	PETERSON, D.J. f	2-6	2-6	0-0	0	3	3	0	6	2	3	0	3	27
03	DUREN, Tyreek	1-6	1-4	5-6	1	3	4	2	8	3	0	0	2	36
10	MILLS, Sam	0-4	0-1	2-2	0	1	1	1	2	3	2	1	2	28
25	WRIGHT, Jerrell g	8-11	0-0	5-9	1	4	5	2	21	1	1	0	0	29
05	DUNN, Taylor	0-1	0-1	0-0	0	1	1	1	0	1	0	0	0	4
11	LEWIS, O.J.	0-0	0-0	0-0	0	0	0	0	0	0	0	0	0	0+
21	GARLAND, Tyrone	4-11	0-2	4-6	0	1	1	0	12	2	0	0	1	25
23	LEWIS, Khalid	1-3	1-2	2-2	2	0	2	2	5	0	1	0	0	11
35	BROWN, Rohan	0-2	0-1	0-0	0	1	1	0	0	0	0	0	1	8
	Team				4	5	9				1			
	Totals	18-51	4-17	25-33	10	27	37	10	65	12	9	6	11	200

FG % 1st Half: 8-30 26.7% 2nd half: 10-21 47.6% Game: 18-51 35.3% 3FG % 1st Half: 2-13 15.4% 2nd half: 2-24 50.0% Game: 4-17 23.5% FT% 1st Half: 4-6 6.7% 2nd half: 21-27 77.8% Game: 25-33 75.8%

Deadball Rebounds

STONY BROOK 57

			Total	3-Ptr		Rel	ooun	ds							
##	Player		FG-FGA	FG-FGA	FT-FTA	Off	Def	Tot	PF	TP	Α	TO	Blk	StI	Min
20	WARNEY, JAMEEL	f	6-15	0-0	3-5	3	5	8	2	15	5	3	3	1	34
22	MCALISTER, ERIC	f	5-5	1-1	0-0	0	3	3	3	11	0	1	2	1	32
05	COLEY, DAVE	С	3-12	2-5	2-2	3	4	7	4	10	2	1	0	0	33
03	WALKER, AHMAD	g	4-5	0-0	0-0	0	7	7	5	8	2	1	3	0	26
04	JACKSON, ANTHONY	g	3-10	1-6	0-0	0	2	2	2	7	2	3	0	1	34
10	PURIEFOY, CARSON		1-5	0-2	2-2	1	2	3	2	4	4	4	0	2	25
23	BRALEY, CHRIS		0-0	0-0	0-0	0	0	0	1	0	0	0	0	0	2
32	MAYO, ANTHONY		0-1	0-0	0-0	1	1	2	1	0	0	0	0	1	6
35	KING, SCOTT		1-4	0-2	0-0	0	0	0	2	2	0	2	0	0	8
	Team					1	2	3							
	Totals		23-57	4-16	7-9	9	26	35	22	57	15	15	8	6	200

FG % 1st Half: 14-27 51.9% 2nd half: 9-30 30.0% 3FG % 1st Half: 2-6 33.3% 2nd half: 2-10 20.0% FT % 1st Half: 1-1 100.0 2nd half: 6-8 75.0%

Officials: Gary Prager, John Gaffney, Jeff Clark Technical fouls: La Salle-None. STONY BROOK-None 2013 Advanced Auto Parts Holiday Festival

1st 2nd Total 22 43 65 31 26 57 Score by periods STONY BROOK

Last FG - LAS 2nd-02:47, SBU 2nd-00:05. Largest lead - LAS by 10 2nd-00:59, SBU by 12 1st-04:33.

Points LAS SBU	In Paint 26 30	Off T/O 10 9	2nd Chance 2 10	Fast Break 2 4	Bench 17 6
----------------------	-------------------------	-----------------------	--------------------------	-------------------------	------------------

Score tied - 4 times. Lead changed - 6 times.

Official Basketball Box Score -- Game Totals -- Final Statistics La Salle vs Villanova 12/15/13 2:30 PM at The Pavilion (Villanova, Pa.)

La Salle 52 • (5-5, 0-1 B5)

		Total	3-Ptr		Rel	bour	nds							
##	Player	FG-FGA	FG-FGA	FT-FTA	Off	Def	Tot	PF	TP	Α	TO	Blk	Stl	Min
25	WRIGHT, Jerrell f	7-10	0-0	6-9	2	5	7	2	20	0	1	0	1	31
00	ZACK, Steve	1-4	0-0	0-0	0	5	5	2	2	0	3	0	0	28
01	PETERSON, D.J. g	1-3	1-2	4-4	1	3	4	3	7	2	2	0	1	33
03	DUREN, Tyreek g	2-6	0-3	0-0	0	3	3	2	4	3	6	0	1	32
10	MILLS, Sam	2-5	0-2	0-0	1	0	1	5	4	0	0	0	0	19
05	DUNN, Taylor	0-0	0-0	0-0	0	1	1	0	0	0	0	0	0	3
21	GARLAND, Tyrone	2-12	0-4	3-4	0	3	3	1	7	2	0	0	1	28
23	LEWIS, Khalid	3-8	0-2	0-2	0	1	1	2	6	0	2	0	0	19
35	BROWN, Rohan	1-1	0-0	0-0	1	1	2	1	2	0	3	0	2	7
	Team				2	0	2							
	Totals	19-49	1-13	13-19	7	22	29	18	52	7	17	0	6	200

Villanova 73 • (10-0, 3-0 B5)

			Total	3-Ptr		Rel	ooun	ıds							
##	Player		FG-FGA	FG-FGA	FT-FTA	Off	Def	Tot	PF	TP	Α	ТО	Blk	Stl	Min
22	PINKSTON, JayVaughn	f	3-6	0-1	1-2	3	4	7	3	7	2	3	1	1	21
23	OCHEFU, Daniel	f	2-2	0-0	0-0	1	6	7	2	4	4	1	2	2	26
04	HILLIARD, Darrun	g	6-11	1-5	8-9	0	2	2	0	21	2	2	1	4	25
15	ARCIDIACONO, Ryan	g	4-9	1-5	0-0	0	0	0	3	9	3	0	0	1	26
32	BELL, James	g	1-7	1-6	0-1	0	4	4	4	3	1	2	1	2	22
00	LOWE, Henry		0-0	0-0	0-1	0	0	0	0	0	0	1	0	0	1
02	JENKINS, Kris		3-3	3-3	2-2	0	3	3	1	11	0	1	0	2	14
03	HART, Josh		4-6	0-2	5-7	2	3	5	2	13	1	1	1	0	23
05	CHENNAULT, Tony		0-1	0-0	0-0	0	0	0	2	0	0	1	0	0	13
12	MCMAHON, Nick		0-0	0-0	0-0	0	0	0	0	0	0	0	0	0	2
14	REYNOLDS, Darryl		0-0	0-0	0-0	0	1	1	0	0	0	0	0	0	2
20	FARRELL, Patrick		0-0	0-0	0-0	0	0	0	0	0	0	0	0	0	2
31	ENNIS, Dylan		2-6	0-2	1-2	0	5	5	1	5	7	0	0	0	23
	Team					1	0	1							
	Totals		25-51	6-24	17-24	7	28	35	18	73	20	12	6	12	200

FG % 1st Half: 12-29 41.4% 2nd half: 13-22 59.1% 3FG % 1st Half: 3-16 18.8% 2nd half: 3-8 37.5% FT % 1st Half: 11-14 78.6% 2nd half: 6-10 60.0%

Officials: Pat Driscoll, Jamie Luckie, Bryan Kersey Technical fouls: La Salle-None. Villanova-None. Attendance: 6500

Score by periods
 1st
 2nd
 Total

 34
 18
 52

 38
 35
 73
 Villanova

Last FG - LAS 2nd-00:13, VU 2nd-01:43. Largest lead - LAS by 3 1st-16:17, VU by 25 2nd-01:43.

Score tied - 4 times. Lead changed - 7 times.

Official Basketball Box Score -- Game Totals -- Final Statistics Wagner vs La Salle 12/19/13 7:05 p.m. at Philadelphia, Pa. (Tom Gola Arena)

Wagner 54 • 5-7

		Total	3-Ptr		Rel	oour	ıds							
##	Player	FG-FGA	FG-FGA	FT-FTA	Off	Def	Tot	PF	TP	Α	TO	Blk	StI	Min
03	MOODY, Mario f	3-13	1-2	0-0	1	7	8	0	7	0	0	2	1	26
05	FOLAHAN, Naofall c	1-1	0-0	0-0	0	3	3	3	2	0	0	2	0	18
01	HARRIS, Jay g	5-11	3-5	1-2	0	2	2	0	14	4	3	0	0	35
02	ANDERSON, Dwaun g	5-9	0-1	1-2	1	2	3	1	11	1	0	0	0	32
15	ORTIZ, Kenneth g	7-14	0-0	4-4	0	2	2	3	18	4	1	1	1	37
04	BURTON, Marcus	0-3	0-2	0-0	0	1	1	5	0	1	1	0	0	16
21	PARKER, Orlando	1-5	0-0	0-0	0	3	3	2	2	1	0	2	0	23
32	LONG, Nolan	0-0	0-0	0-0	1	1	2	0	0	0	0	0	0	7
35	SENAT, Greg	0-1	0-0	0-0	1	1	2	2	0	0	0	0	0	6
	Team				3	0	3							
	Totals	22-57	4-10	6-8	7	22	29	16	54	11	5	7	2	200

FG % 1st Half: 10-30 33.3% 2nd half: 12-27 44.4% 3FG % 1st Half: 1-4 25.0% 2nd half: 3-6 50.0% FT % 1st Half: 2-2 100.0 2nd half: 4-6 66.7%

La Salle 80 • 6-5

		Total	3-Ptr		Ret	ooun	ıds .							
##	Player	FG-FGA	FG-FGA	FT-FTA	Off	Def	Tot	PF	TP	Α	TO	Blk	StI	Min
25	WRIGHT, Jerrell f	6-11	0-0	5-6	4	3	7	2	17	2	0	0	0	26
00	ZACK, Steve c	5-13	0-0	2-2	6	11	17	1	12	3	0	4	0	34
01	PETERSON, D.J. g	1-3	1-3	2-2	0	2	2	0	5	3	0	0	0	21
03	DUREN, Tyreek g	4-12	3-6	0-0	2	0	2	2	11	6	0	0	1	29
10	MILLS, Sam g	5-10	3-5	0-0	1	1	2	1	13	0	1	0	0	22
04	DAVIS, Hank	1-1	0-0	0-1	1	0	1	0	2	0	0	0	0	1
05	DUNN, Taylor	0-1	0-1	0-0	0	1	1	0	0	0	0	0	0	3
11	LEWIS, O.J.	0-1	0-0	0-0	0	0	0	0	0	1	0	1	0	2
21	GARLAND, Tyrone	3-5	1-3	1-3	1	4	5	1	8	5	1	0	1	23
23	LEWIS, Khalid	2-8	1-3	1-2	0	1	1	1	6	0	1	0	0	21
30	DAVIS, Jermaine	0-0	0-0	2-2	0	1	1	0	2	0	0	1	0	2
35	BROWN, Rohan	2-3	0-0	0-2	1	1	2	1	4	1	0	1	0	16
	Team				6	3	9							
	Totals	29-68	9-21	13-20	22	28	50	9	80	21	3	7	2	200

FG % 1st Half: 14-39 35.9% 2nd half: 15-29 51.7% Game: 29-68 42.6% 3FG % 1st Half: 4-11 36.4% 2nd half: 5-10 50.0% Game: 9-21 42.9% FT % 1st Half: 6-9 66.7% 2nd half: 7-11 63.6% Game: 13-20 65.0%

Deadball Rebounds 2

Officials: DJ Carstensen, Jamie Luckie, Tim Kelly Technical fouls: Wagner-None. La Salle-None. Attendance: 1391

Score by periods	1st	2nd	Total
Wagner	23	31	54
La Salle	38	42	80

 Off
 2nd
 Fast

 T/O
 Chance
 Break
 Bench

 3
 5
 6
 2

 8
 19
 10
 22
 Points WAGNER LAS

2013-14 La Salle Men's Basketball La Salle Team High/Low Analysis (as of Dec 20, 2013) All games

La Salle - TEAM GAME HIGHS

POINTS	90		MANHATTAN (11/09/13)
1011113	80		WAGNER (12/19/13)
	78		vs Morgan State (11/22/13)
	78		SIENA (11/16/13)
	75		HARTFORD (12/04/13)
FIELD GOALS MADE	29		WAGNER (12/19/13)
TILLE COMES WINDL	28		vs Morgan State (11/22/13)
FIELD GOAL ATTEMPTS	68		WAGNER (12/19/13)
TILLE CONE MITEMITS	65		QUINNIPIAC (11/12/13)
	65		MANHATTAN (11/09/13)
FIELD GOAL PERCENTAGE	.452	(28-62)	vs Morgan State (11/22/13)
TIELD COMETERCENTAGE	.451	(23-51)	HARTFORD (12/04/13)
3 PT FIELD GOALS MADE	9	(23 31)	WAGNER (12/19/13)
31111EED GONES WINDE	9		vs Morgan State (11/22/13)
3 PT FG ATTEMPTS	28		vs Morgan State (11/22/13)
31113 MILEWII 13	24		vs UNI (11/25/13)
3 PT FG PERCENTAGE	.429	(9-21)	WAGNER (12/19/13)
311131EROENTAGE	.375	(6-16)	at Penn State (11/19/13)
FREE THROWS MADE	30	(0-10)	MANHATTAN (11/09/13)
TREE THROWS WINDE	25		vs Stony Brook (12/07/13)
	25		HARTFORD (12/04/13)
FREE THROW ATTEMPTS	40		MANHATTAN (11/09/13)
TREE THROW ATTENUTO	34		HARTFORD (12/04/13)
FREE THROW PERCENTAGE	.875	(14-16)	at Penn State (11/19/13)
TREE TIMOW TEROEINTAGE	.758	(25-33)	vs Stony Brook (12/07/13)
REBOUNDS	50	(20 00)	WAGNER (12/19/13)
REBOUNDS	43		QUINNIPIAC (11/12/13)
ASSISTS	24		MANHATTAN (11/09/13)
7.001010	21		WAGNER (12/19/13)
STEALS	11		vs Stony Brook (12/07/13)
012,120	7		HARTFORD (12/04/13)
	7		QUINNIPIAC (11/12/13)
BLOCKED SHOTS	7		WAGNER (12/19/13)
DECONED CITO IC	6		vs Stony Brook (12/07/13)
	6		at Penn State (11/19/13)
TURNOVERS	17		at Villanova (12/15/13)
	13		vs UNI (11/25/13)
FOULS	20		HARTFORD (12/04/13)
	20		MANHATTAN (11/09/13)
	20		

2013-14 La Salle Men's Basketball La Salle High/Low Analysis (as of Dec 20, 2013) All games

Opponent - GAME HIGHS

POINTS	99		MANHATTAN (11/09/13)
	79		at Penn State (11/19/13)
	74		SIENA (11/16/13)
	73		at Villanova (12/15/13)
	71		vs Providence (11/24/13)
FIELD GOALS MADE	33		MANHATTAN (11/09/13)
	31		SIENA (11/16/13)
FIELD GOAL ATTEMPTS	73		MANHATTAN (11/09/13)
	64		SIENA (11/16/13)
FIELD GOAL PERCENTAGE	.490	(25-51)	at Villanova (12/15/13)
	.484	(31-64)	SIENA (11/16/13)
3 PT FIELD GOALS MADE	12		MANHATTAN (11/09/13)
	9		at Penn State (11/19/13)
3 PT FG ATTEMPTS	27		MANHATTAN (11/09/13)
	25		HARTFORD (12/04/13)
3 PT FG PERCENTAGE	.583	(7-12)	SIENA (11/16/13)
	.444	(12-27)	MANHATTAN (11/09/13)
FREE THROWS MADE	21		MANHATTAN (11/09/13)
	20		vs Providence (11/24/13)
FREE THROW ATTEMPTS	29		MANHATTAN (11/09/13)
	25		QUINNIPIAC (11/12/13)
FREE THROW PERCENTAGE	.952	(20-21)	vs Providence (11/24/13)
	.857	(12-14)	at Penn State (11/19/13)
REBOUNDS	51		MANHATTAN (11/09/13)
	43		QUINNIPIAC (11/12/13)
ASSISTS	26		MANHATTAN (11/09/13)
	20		at Villanova (12/15/13)
STEALS	12		at Villanova (12/15/13)
	7		MANHATTAN (11/09/13)
BLOCKED SHOTS	9		vs Providence (11/24/13)
	8		vs Stony Brook (12/07/13)
TURNOVERS	19		MANHATTAN (11/09/13)
	18		HARTFORD (12/04/13)
FOULS	30		MANHATTAN (11/09/13)
	24		SIENA (11/16/13)

2013-14 La Salle Men's Basketball La Salle High/Low Analysis (as of Dec 20, 2013) All games

La Salle - GAME LOWS

52 at Villanova (12/15/13) 63 vs Providence (11/24/13) 65 vs Stony Brook (12/07/13) 72 at Penn State (11/19/13) FIELD GOALS MADE 18 vs UNI (11/25/13) 8 vs Stony Brook (12/07/13) FIELD GOAL ATTEMPTS 49 at Villanova (12/15/13) 51 HARTFORD (12/04/13) 51 vs Stony Brook (12/07/13) FIELD GOAL PERCENTAGE 316 (18-57) vs UNI (11/25/13) 3 PT FIELD GOALS MADE 1 at Villanova (12/15/13) 3 PT FG ATTEMPTS 7 vs Providence (11/24/13) 9 QUINNIPIAC (11/12/13) 3 PT FG PERCENTAGE 0.077 (1-13) at Villanova (12/15/13) 9 QUINNIPIAC (11/12/13) 1 PT FG PERCENTAGE 1 vs Providence (11/24/13) 9 PT FORMATIEMPTS 1 vs Providence (11/24/13) 9 PT FORMATIEMPTS 1 vs PT POLYMATIEMPTS
65 vs Stony Brook (12/07/13) 72 at Penn State (11/19/13) FIELD GOALS MADE 18 vs UNI (11/25/13) 18 vs Stony Brook (12/07/13) FIELD GOAL ATTEMPTS 49 at Villanova (12/15/13) 51 HARTFORD (12/04/13) 51 vs Stony Brook (12/07/13) FIELD GOAL PERCENTAGE 316 (18-57) vs UNI (11/25/13) 353 (18-51) vs Stony Brook (12/07/13) 3 PT FIELD GOALS MADE 1 at Villanova (12/15/13) 2 vs Providence (11/24/13) 3 PT FG ATTEMPTS 7 vs Providence (11/24/13) 9 QUINNIPIAC (11/12/13) 3 PT FG PERCENTAGE 0.077 (1-13) at Villanova (12/15/13) 1.235 (4-17) vs Stony Brook (12/07/13) FREE THROWS MADE 7 vs Providence (11/24/13) 8 vs UNI (11/25/13)
T2 at Penn State (11/19/13) FIELD GOALS MADE 18 vs UNI (11/25/13) 18 vs Stony Brook (12/07/13) FIELD GOAL ATTEMPTS 49 at Villanova (12/15/13) 51 HARTFORD (12/04/13) 51 vs Stony Brook (12/07/13) FIELD GOAL PERCENTAGE 316 (18-57) vs UNI (11/25/13) 353 (18-51) vs Stony Brook (12/07/13) 3 PT FIELD GOALS MADE 1 at Villanova (12/15/13) 2 vs Providence (11/24/13) 3 PT FG ATTEMPTS 7 vs Providence (11/24/13) 9 QUINNIPIAC (11/12/13) 3 PT FG PERCENTAGE .077 (1-13) at Villanova (12/15/13) FREE THROWS MADE 7 vs Providence (11/24/13) FREE THROWS MADE 7 vs Providence (11/24/13) 8 vs UNI (11/25/13)
FIELD GOALS MADE 18
18
18
FIELD GOAL ATTEMPTS 49 at Villanova (12/15/13) 51 HARTFORD (12/04/13) 51 vs Stony Brook (12/07/13) FIELD GOAL PERCENTAGE .316 (18-57) vs UNI (11/25/13) .353 (18-51) vs Stony Brook (12/07/13) 3 PT FIELD GOALS MADE 1 at Villanova (12/15/13) 2 vs Providence (11/24/13) 3 PT FG ATTEMPTS 7 vs Providence (11/24/13) 9 QUINNIPIAC (11/12/13) 3 PT FG PERCENTAGE .077 (1-13) at Villanova (12/15/13) .235 (4-17) vs Stony Brook (12/07/13) FREE THROWS MADE 7 vs Providence (11/24/13) vs UNI (11/25/13)
51 HARTFORD (12/04/13) 51 vs Stony Brook (12/07/13) FIELD GOAL PERCENTAGE .316 (18-57) vs UNI (11/25/13) .353 (18-51) vs Stony Brook (12/07/13) 3 PT FIELD GOALS MADE 1 at Villanova (12/15/13) 2 vs Providence (11/24/13) 3 PT FG ATTEMPTS 7 vs Providence (11/24/13) 9 QUINNIPIAC (11/12/13) 3 PT FG PERCENTAGE .077 (1-13) at Villanova (12/15/13) .235 (4-17) vs Stony Brook (12/07/13) FREE THROWS MADE 7 vs Providence (11/24/13) 8 vs UNI (11/25/13)
51 vs Stony Brook (12/07/13) FIELD GOAL PERCENTAGE .316 (18-57) vs UNI (11/25/13) .353 (18-51) vs Stony Brook (12/07/13) 3 PT FIELD GOALS MADE 1 at Villanova (12/15/13) 2 vs Providence (11/24/13) 3 PT FG ATTEMPTS 7 vs Providence (11/24/13) 9 QUINNIPIAC (11/12/13) 3 PT FG PERCENTAGE .077 (1-13) at Villanova (12/15/13) .235 (4-17) vs Stony Brook (12/07/13) FREE THROWS MADE 7 vs Providence (11/24/13) 8 vs UNI (11/25/13)
FIELD GOAL PERCENTAGE .316 (18-57) vs UNI (11/25/13) .353 (18-51) vs Stony Brook (12/07/13) 3 PT FIELD GOALS MADE 1 at Villanova (12/15/13) 2 vs Providence (11/24/13) 3 PT FG ATTEMPTS 7 vs Providence (11/24/13) 9 QUINNIPIAC (11/12/13) 3 PT FG PERCENTAGE .077 (1-13) at Villanova (12/15/13) .235 (4-17) vs Stony Brook (12/07/13) FREE THROWS MADE 7 vs Providence (11/24/13) 8 vs UNI (11/25/13)
.353 (18-51) vs Stony Brook (12/07/13) 3 PT FIELD GOALS MADE 1 at Villanova (12/15/13) 2 vs Providence (11/24/13) 3 PT FG ATTEMPTS 7 vs Providence (11/24/13) 9 QUINNIPIAC (11/12/13) 3 PT FG PERCENTAGE .077 (1-13) at Villanova (12/15/13) .235 (4-17) vs Stony Brook (12/07/13) FREE THROWS MADE 7 vs Providence (11/24/13) 8 vs UNI (11/25/13)
3 PT FIELD GOALS MADE 1 at Villanova (12/15/13) 2 vs Providence (11/24/13) 3 PT FG ATTEMPTS 7 vs Providence (11/24/13) 9 QUINNIPIAC (11/12/13) 3 PT FG PERCENTAGE .077 (1-13) at Villanova (12/15/13) .235 (4-17) vs Stony Brook (12/07/13) FREE THROWS MADE 7 vs Providence (11/24/13) 8 vs UNI (11/25/13)
2 vs Providence (11/24/13) 3 PT FG ATTEMPTS 7 vs Providence (11/24/13) 9 QUINNIPIAC (11/12/13) 3 PT FG PERCENTAGE .077 (1-13) at Villanova (12/15/13) .235 (4-17) vs Stony Brook (12/07/13) FREE THROWS MADE 7 vs Providence (11/24/13) 8 vs UNI (11/25/13)
3 PT FG ATTEMPTS 7
9 QUINNIPIAC (11/12/13) 3 PT FG PERCENTAGE .077 (1-13) at Villanova (12/15/13) .235 (4-17) vs Stony Brook (12/07/13) FREE THROWS MADE 7 vs Providence (11/24/13) 8 vs UNI (11/25/13)
3 PT FG PERCENTAGE .077 (1-13) at Villanova (12/15/13) .235 (4-17) vs Stony Brook (12/07/13) FREE THROWS MADE 7 vs Providence (11/24/13) 8 vs UNI (11/25/13)
.235 (4-17) vs Stony Brook (12/07/13) FREE THROWS MADE 7 vs Providence (11/24/13) 8 vs UNI (11/25/13)
FREE THROWS MADE 7 vs Providence (11/24/13) 8 vs UNI (11/25/13)
·
FDEE TUDOW ATTEMPTO 10 10 Drawidana (11/24/12)
FREE THROW ATTEMPTS 12 vs Providence (11/24/13)
15 vs UNI (11/25/13)
FREE THROW PERCENTAGE .533 (8-15) vs UNI (11/25/13)
.583 (7-12) vs Providence (11/24/13)
REBOUNDS 29 at Villanova (12/15/13)
33 MANHATTAN (11/09/13)
ASSISTS 7 at Villanova (12/15/13)
9 HARTFORD (12/04/13)
STEALS 2 WAGNER (12/19/13)
3 at Penn State (11/19/13)
BLOCKED SHOTS 0 at Villanova (12/15/13)
1 vs UNI (11/25/13)
TURNOVERS 3 WAGNER (12/19/13)
4 QUINNIPIAC (11/12/13)
FOULS 9 WAGNER (12/19/13)
10 SIENA (11/16/13)
10 vs Stony Brook (12/07/13)

2013-14 La Salle Men's Basketball La Salle High/Low Analysis (as of Dec 20, 2013) All games

Opponent - GAME LOWS

POINTS	54		WAGNER (12/19/13)
	57		vs Stony Brook (12/07/13)
	59		vs Morgan State (11/22/13)
	62		HARTFORD (12/04/13)
	65		vs UNI (11/25/13)
FIELD GOALS MADE	22		HARTFORD (12/04/13)
	22		WAGNER (12/19/13)
FIELD GOAL ATTEMPTS	49		HARTFORD (12/04/13)
	51		vs Morgan State (11/22/13)
	51		at Villanova (12/15/13)
FIELD GOAL PERCENTAGE	.377	(23-61)	vs Providence (11/24/13)
	.383	(23-60)	QUINNIPIAC (11/12/13)
3 PT FIELD GOALS MADE	2	(== ==)	vs Morgan State (11/22/13)
	4		QUINNIPIAC (11/12/13)
	4		vs Stony Brook (12/07/13)
	4		WAGNER (12/19/13)
3 PT FG ATTEMPTS	10		vs Morgan State (11/22/13)
	10		WAGNER (12/19/13)
3 PT FG PERCENTAGE	.200	(2-10)	vs Morgan State (11/22/13)
	.240	(6-25)	HARTFORD (12/04/13)
FREE THROWS MADE	5	()	SIENA (11/16/13)
	6		WAGNER (12/19/13)
FREE THROW ATTEMPTS	8		SIENA (11/16/13)
	8		WAGNER (12/19/13)
FREE THROW PERCENTAGE	.625	(5-8)	SIENA (11/16/13)
	.647	(11-17)	vs Morgan State (11/22/13)
REBOUNDS	27	(,	HARTFORD (12/04/13)
	29		vs Morgan State (11/22/13)
	29		WAGNER (12/19/13)
ASSISTS	8		QUINNIPIAC (11/12/13)
	11		HARTFORD (12/04/13)
	11		WAGNER (12/19/13)
STEALS	2		WAGNER (12/19/13)
	3		QUINNIPIAC (11/12/13)
	3		at Penn State (11/19/13)
BLOCKED SHOTS	2		HARTFORD (12/04/13)
	3		vs UNI (11/25/13)
TURNOVERS	5		WAGNER (12/19/13)
	8		at Penn State (11/19/13)
FOULS	13		vs UNI (11/25/13)
	14		at Penn State (11/19/13)
	14		vs Providence (11/24/13)
			,

2013-14 La Salle Men's Basketball La Salle Player High/Low Analysis (as of Dec 20, 2013) All games

La Salle - INDIVIDUAL GAME HIGHS

Points	28		GARLAND, Tyrone vs Manhattan (11/09/13)
	25		GARLAND, Tyrone vs Morgan State (11/22/13)
	21		WRIGHT, Jerrell vs Stony Brook (12/07/13)
	20		WRIGHT, Jerrell at Villanova (12/15/13)
	20		DUREN, Tyreek vs Siena (11/16/13)
Field Goals Made	8		WRIGHT, Jerrell vs Stony Brook (12/07/13)
	8		WRIGHT, Jerrell vs Providence (11/24/13)
	8		GARLAND, Tyrone vs Morgan State (11/22/13)
Field Goal Att.	20		GARLAND, Tyrone vs Manhattan (11/09/13)
	18		GARLAND, Tyrone vs Morgan State (11/22/13)
	18		GARLAND, Tyrone at Penn State (11/19/13)
FG Pct (min 5 made)	1.000	(5-5)	WRIGHT, Jerrell vs Morgan State (11/22/13)
	.833	(5-6)	WRIGHT, Jerrell at Penn State (11/19/13)
3-Point FG Made	4		GARLAND, Tyrone vs Morgan State (11/22/13)
	3		MILLS, Sam vs Wagner (12/19/13)
	3		DUREN, Tyreek vs Wagner (12/19/13)
	3		MILLS, Sam vs Morgan State (11/22/13)
	3		MILLS, Sam vs Manhattan (11/09/13)
3-Point FG Att.	10		GARLAND, Tyrone vs Morgan State (11/22/13)
	8		MILLS, Sam vs Morgan State (11/22/13)
3-Pt FG Pct (min 2 made)	1.000	(2-2)	DUNN, Taylor at Penn State (11/19/13)
	.600	(3-5)	MILLS, Sam vs Wagner (12/19/13)
	.600	(3-5)	MILLS, Sam vs Manhattan (11/09/13)
Free Throws Made	12		GARLAND, Tyrone vs Manhattan (11/09/13)
	8		DUREN, Tyreek vs Manhattan (11/09/13)
Free Throw Att.	14		GARLAND, Tyrone vs Manhattan (11/09/13)
	11		DUREN, Tyreek vs Manhattan (11/09/13)
FT Pct (min 3 made)	1.000	(5-5)	MILLS, Sam vs Siena (11/16/13)
	1.000	(4-4)	PETERSON, D.J. at Villanova (12/15/13)
	1.000	(4-4)	LEWIS, Khalid vs Hartford (12/04/13)
	1.000	(4-4)	GARLAND, Tyrone at Penn State (11/19/13)
	1.000	(4-4)	DUREN, Tyreek at Penn State (11/19/13)
	1.000	(4-4)	GARLAND, Tyrone vs Quinnipiac (11/12/13)
	1.000	(3-3)	DUREN, Tyreek vs Providence (11/24/13)
	1.000	(3-3)	PETERSON, D.J. vs Siena (11/16/13)
Rebounds	17		ZACK, Steve vs Wagner (12/19/13)
	13		ZACK, Steve vs UNI (11/25/13)
Assists	9		DUREN, Tyreek vs Manhattan (11/09/13)
	6		DUREN, Tyreek vs Wagner (12/19/13)
	6		MILLS, Sam vs Providence (11/24/13)
	6		DUREN, Tyreek vs Quinnipiac (11/12/13)
Steals	4		DUREN, Tyreek vs UNI (11/25/13)
	3		PETERSON, D.J. vs Stony Brook (12/07/13)
	3		DUREN, Tyreek vs Quinnipiac (11/12/13)
DI 1 101 1	3		DUREN, Tyreek vs Manhattan (11/09/13)
Blocked Shots	5		ZACK, Steve vs Stony Brook (12/07/13)
-	4		ZACK, Steve vs Wagner (12/19/13)
Turnovers	6		DUREN, Tyreek at Villanova (12/15/13)
Fourle	5		PETERSON, D.J. vs UNI (11/25/13)
Fouls	5		MILLS, Sam at Villanova (12/15/13)
	5		WRIGHT, Jerrell vs Hartford (12/04/13)
	5		DUREN, Tyreek vs Providence (11/24/13)
	5		GARLAND, Tyrone vs Manhattan (11/09/13)

2013-14 La Salle Men's Basketball La Salle Opponent High/Low Analysis (as of Dec 20, 2013) All games

OPPONENT INDIVIDUAL GAME HIGHS

Points	24		Beamon, George vs Manhattan (11/09/13)
	23		Mark Nwakamma vs Hartford (12/04/13)
	23		BUSS, Nate vs UNI (11/25/13)
	22		HARRIS, Tyler vs Providence (11/24/13)
	21		HILLIARD, Darrun at Villanova (12/15/13)
	21		Poole, Rob vs Siena (11/16/13)
Field Goals Made	10		Mark Nwakamma vs Hartford (12/04/13)
	9		BUSS, Nate vs UNI (11/25/13)
	9		Poole, Rob vs Siena (11/16/13)
Field Goal Att.	20		Beamon, George vs Manhattan (11/09/13)
	17		Mark Nwakamma vs Hartford (12/04/13)
FG Pct (min 5 made)	1.000	(5-5)	MCALISTER, ERIC vs Stony Brook (12/07/13)
	.667	(6-9)	Jack, Donovon at Penn State (11/19/13)
3-Point FG Made	4		Wes Cole vs Hartford (12/04/13)
	4		Jack, Donovon at Penn State (11/19/13)
	4		Richards, Shane vs Manhattan (11/09/13)
3-Point FG Att.	11		Beamon, George vs Manhattan (11/09/13)
	9		Wes Cole vs Hartford (12/04/13)
3-Pt FG Pct (min 2 made)	1.000	(3-3)	JENKINS, Kris at Villanova (12/15/13)
	.667	(4-6)	Jack, Donovon at Penn State (11/19/13)
	.667	(2-3)	BUSS, Nate vs UNI (11/25/13)
	.667	(2-3)	Hymes, Evan vs Siena (11/16/13)
Free Throws Made	9		HARRIS, Tyler vs Providence (11/24/13)
	9		Chandler, Kasim vs Quinnipiac (11/12/13)
	9		Beamon, George vs Manhattan (11/09/13)
Free Throw Att.	10		Chandler, Kasim vs Quinnipiac (11/12/13)
	9		HILLIARD, Darrun at Villanova (12/15/13)
	9		HARRIS, Tyler vs Providence (11/24/13)
	9		Beamon, George vs Manhattan (11/09/13)
FT Pct (min 3 made)	1.000	(9-9)	HARRIS, Tyler vs Providence (11/24/13)
	1.000	(9-9)	Beamon, George vs Manhattan (11/09/13)
	1.000	(6-6)	TUTTLE, Seth vs UNI (11/25/13)
	1.000	(5-5)	BATTS, Kadeem vs Providence (11/24/13)
	1.000	(4-4)	ORTIZ, Kenneth vs Wagner (12/19/13)
	1.000	(4-4)	COTTON, Bryce vs Providence (11/24/13)
	1.000	(4-4)	Frazier, Tim at Penn State (11/19/13)
Rebounds	12		BUSS, Nate vs UNI (11/25/13)
	11		Andujar, Emmy vs Manhattan (11/09/13)
Assists	11		Frazier, Tim at Penn State (11/19/13)
	7		ENNIS, Dylan at Villanova (12/15/13)
Steals	4		HILLIARD, Darrun at Villanova (12/15/13)
District Charts	3		Andujar, Emmy vs Manhattan (11/09/13)
Blocked Shots	6		DESROSIERS, Carson vs Providence (11/24/13)
	5		CHILES, Ian vs Morgan State (11/22/13)
T. Imm at tama	5		Brown, Rhamel vs Manhattan (11/09/13)
Turnovers	6		MITCHELL, Deon vs UNI (11/25/13)
	5		Yolonzo Moore II vs Hartford (12/04/13)
Fourle	5		Beamon, George vs Manhattan (11/09/13)
Fouls	5		BURTON, Marcus vs Wagner (12/19/13)
	5		WALKER, AHMAD vs Stony Brook (12/07/13)
	5 5		Wright, Marquis vs Siena (11/16/13) Azotam, Ike vs Quinnipiac (11/12/13)
			•
	5		Pankey, Ashton vs Manhattan (11/09/13)

2013-14 La Salle Men's Basketball La Salle Combined Team Statistics (as of Dec 19, 2013) All games

RECORD:	OVERALL	HOME	AWAY	NEUTRAL
ALL GAMES	6-5	4-1	0-2	2-2
CONFERENCE	0-0	0-0	0-0	0-0
NON-CONFERENCE	6-5	4-1	0-2	2-2

					Total		3-Poi	nt	F-Thro	W		Rebou	nds									
##	Player	gp-gs	min	avg	fg-fga	fg%	3fg-fga	3fg%	ft-fta	ft%	off	def	tot	avg	pf	dq	a	to	blk	stl	pts	avg
21	GARLAND, Tyrone	11-6	319	29.0	53-149	.356	13-47	.277	43-56	.768	3	18	21	1.9	19	1	25	15	2	10	162	14.7
25	WRIGHT, Jerrell	11-10	265	24.1	57-104	.548	0-0	.000	35-61	.574	30	39	69	6.3	22	1	9	14	5	2	149	13.5
03	DUREN, Tyreek	11-11	401	36.5	43-116	.371	11-45	.244	40-51	.784	8	34	42	3.8	24	1	41	18	3	21	137	12.5
00	ZACK, Steve	11-11	327	29.7	39-86	.453	0-1	.000	28-41	.683	34	72	106	9.6	29	0	10	12	23	4	106	9.6
10	MILLS, Sam	11-10	335	30.5	27-75	.360	15-39	.385	13-15	.867	4	21	25	2.3	23	1	23	17	1	7	82	7.5
01	PETERSON, D.J.	11-6	309	28.1	19-51	.373	7-29	.241	15-18	.833	17	30	47	4.3	20	0	26	15	3	10	60	5.5
23	LEWIS, Khalid	8-0	114	14.3	11-34	.324	5-12	.417	11-14	.786	4	4	8	1.0	16	0	2	9	0	5	38	4.8
35	BROWN, Rohan	11-0	115	10.5	9-21	.429	0-4	.000	5-10	.500	14	12	26	2.4	6	0	2	5	2	4	23	2.1
05	DUNN, Taylor	9-1	52	5.8	4-13	.308	4-12	.333	0-0	.000	1	6	7	8.0	6	0	2	1	0	0	12	1.3
04	DAVIS, Hank	2-0	2	1.0	1-1	1.000	0-0	.000	0-1	.000	1	0	1	0.5	2	0	0	0	0	0	2	1.0
11	LEWIS, O.J.	3-0	3	1.0	1-2	.500	1-1	1.000	0-0	.000	0	1	1	0.3	0	0	1	1	1	0	3	1.0
30	DAVIS, Jermaine	4-0	8	2.0	0-0	.000	0-0	.000	2-2	1.000	0	2	2	0.5	0	0	0	0	1	0	2	0.5
	Team										34	20	54					2				
	Total	11	2250		264-652	.405	56-190	.295	192-269	.714	150	259	409	37.2	167	4	141	109	41	63	776	70.5
	Opponents	11	2250		277-637	.435	66-193	.342	140-187	.749	120	273	393	35.7	210	-	165	135	63	56	760	69.1

LAS	OPP
776	760
70.5	69.1
+1.5	-
264-652	277-637
.405	.435
56-190	66-193
.295	.342
5.1	6.0
192-269	140-187
.714	.749
17.5	12.7
409	393
37.2	35.7
+1.5	-
141	165
12.8	15.0
109	135
9.9	12.3
+2.4	-
1.3	1.2
63	56
5.7	5.1
41	63
3.7	5.7
13031	28239
5-2606	2-5370
-	4-4375
	776 70.5 +1.5 264-652 .405 56-190 .295 5.1 192-269 .714 17.5 409 37.2 +1.5 141 12.8 109 9.9 +2.4 1.3 63 5.7 41 3.7 13031

Score by Periods	1st	2nd	OT	OT2	Totals
La Salle	358	401	8	9	776
Opponents	345	389	8	18	760

Date	Opponent		Score	Att.
11/09/13	MANHATTAN	Lo2	90-99	3400
11/12/13	QUINNIPIAC	W	73-67	3229
11/16/13	SIENA	W	78-74	3400
11/19/13	at Penn State	L	72-79	4240
11/22/13	vs Morgan State	W	78-59	2275
11/24/13	vs Providence	L	63-71	1766
11/25/13	vs UNI	L	50-65	2655
12/04/13	HARTFORD	W	75-62	1611
12/07/13	vs Stony Brook	W	65-57	10803
12/15/13	at Villanova	L	52-73	6500
12/19/13	WAGNER	W	80-54	1391

^{* -} Conference game