2014-15 PROVIDENCE COLLEGE BASKETBALL



#18/#19 Miami (9-2) vs. Providence College (9-3)
Game #13 • Monday, December 22, 2014
Barclays Center • Brooklyn, N.Y. • 9:00 p.m.
Brooklyn Hoops Holiday Invitational/Fox Sports 1



2014-15 SCHEDULE & RESULTS

R	VEMBE	n	CTONEUU L (aud 15.)		W 02 40
_	Sat.		STONEHILL (exhib.)		W, 93-49
15	Sat.		ALBANY	Fox Sports 2	W, 64-60
17 20	Mon.		BINGHAMTON #	Fox Sports 1	W, 66-45
20 22	Thur.		NAVY#	Fox Sports 2 ESPN3	W, 88-51
22	Sat. Sun.		Florida State ^ Notre Dame ^	ESPN2	W, 80-54 W, 75-74
	Fri.	٧٥.	YALE	Fox Sports 1	W, 73-74
2 0	Sun.	at	#1/#1 Kentucky	ESPN2	L, 58-38
	SUII.		#1/#1 Kentucky	ESPINZ	L, 30-30
5	Fri.	at	Boston College	ESPN3	L, 69-60
8	Mon.	at	BROWN	Fox Sports 1	L, 77-67
_	Wed.		RHODE ISLAND	Fox Sports Net/Cox OSN	
	Sat.		STONY BROOK	Fox Sports Net	W, 79-61
	Sat.		MASSACHUSETTS	CBS Sports Net	W, 85-65
22	Mon.	VS.	#18/#19 Miami &	Fox Sports 1	9:00 p.m.
31	Wed.		CREIGHTON *	Fox Sports 1	7:30 p.m.
JAN	IUARY			•	•
3	Sat.	at	Marquette *	Fox Sports Net	2:00 p.m.
6	Tues.	at	Butler *	CBS Sports Net	9:00 p.m.
	Sat.		GEORGETOWN *	Fox Sports 1	12:00 p.m.
	Wed.		ST. JOHN'S *	Fox Sports 1	7:00 p.m.
17	Sat.	at	Creighton *	Fox Sports 1	7:30 p.m.
22	Thur.		XAVIER *	Fox Sports Net	7:00 p.m.
27	Tues.		DE PAUL *	Fox Sports 1	9:00 p.m.
31	Sat.	at	St. John's * (MSG)	Fox	12:00 p.m.
	RUAR				
4	Wed.		Georgetown *	CBS Sports Net	9:00 p.m.
7	Sat.	at	Xavier *	Fox Sports 1	1:00 p.m.
11	Wed.		VILLANOVA *	Fox Sports 1	8:00 p.m.
14	Sat.		SETON HALL *	Fox Sports Net	4:00 p.m.
18	Wed.		DePaul *	CBS Sports Net	9:00 p.m.
24 84 A	Tues. RCH	at	Villanova *	Fox Sports 1	7:00 p.m.
ivia 1	Sun.		MARQUETTE *	Fox Sports 1	3:30 p.m.
4	Wed.	٦ŧ		Fox Sports 1	7:00 p.m.
7	Sat.	al	BUTLER *	Fox Sports Net	12:00 p.m.
, 11		RIC	EAST Championship		. 2.00 p.iii.
12			EAST Championship		
13	Fri.		EAST Championship		
14	Sat.		EAST Championship		

ALL GAMES ARE EASTERN TIME AND SUBJECT TO CHANGE

- Hall of Fame Tipoff at Dunkin' Donuts Center, Providence. R.I.

^ - Hall of Fame Tipoff at Mohegan Sun, Montville, Conn.

& - Brooklyn Hoops Holiday Invitational, Brooklyn, N.Y.

* - BIG EAST Conference Game HOME GAMES IN BOLD CAPS

Facebook:



BROADCAST INFORMATION

Television Broadcast: Fox Sports 1 Tim Brandon (play-by-play) & Bill Raftery (color analyst)

Radio Broadcast: WEEI 103.7 FM -John Rooke (play-by-play) & Joe Hassett (color)

Internet Broadcast: Friars.com (live audio broadcast)

GENERAL INFORMATION

Founded: Enrollment: 3 866 Rev. Brian J. Shanley, O.P. Robert G. Driscoll, Jr. President Assoc. VP/Athletic Director: Conference: **BIG EAST** Home Arena Dunkin' Donuts Center (12,410) 1st Yr of Basketball: All-Time Record: 1926-27 (88th season) 1,367-919 (.598) 16 times -- 2014 (last) 19 Times -- 2013 (last) Years in NCAA Tournament: Years in NIT Ed Cooley (Stonehill '94) 158-116/Ninth Season Career Record: Record at Providence 66-47 (23-31)/Fourth Season Associate Head Coach: Associate Head Coach: Andre LaFleur Bob Simon Assistant Coaches: Brian Blanev Coordinator of Baskethall Operations: Mike Jackson Associate Director Player Development: Associate AD for Media Relations: Kevin Kurbec Arthur Parks Office Phone: (401) 865-2759 Cell Phone: (401) 378-7334 aparks@providence.edu Website: friars.com @CoachCoolevPC Twitter: @PCAthletics

Facebook.com/FriarFaithful

2014-15 PROVIDENCE COLLEGE ROSTER

٦	PRO	DBABLE STARTERS (5)	2014-15				
١		NAME	PTS/REB	POS	HT	WT	CL
١	3	Kris Dunn	13.1/5.2/6.5 apg	G	6-3	205	SO
١		New London, Conn./New London HS '12					
١	21	Jalen Lindsey	4.8/1.4	G	6-7	195	FR
١		Murfreesboró, Tenn./Huntington Prep '14					
١	23	LaDontae Henton	19.6/5.3	F	6-6	215	SR
١		Lansing, Mich./Eastern HS '11					
١	25	Tyler Harris	12.1/5.2	F	6-9	223	JR
١		Dix Hills, N.Y./St. Benedict's Prep '11/NC St	ate				
١	33	Carson Desrosiers	7.3/5.1/2.7 bpg	C	7-0	250	SR
١		Windham, N.H./Central Catholic '10/Wak					
١		THE BENCH	2014-15				
١	0	Ben Bentil	4.5/3.4	F	6-8	230	FR
١		Wilmington, Del./St. Andrew's School 1					
١	5	Rodney Bullock Injured will miss the	entire season	F	6-7	220	FR
١		Hampton, Va./Kecoughtan HS '13		_			
١	12	Casey Woodring	0.0/0.2	G	6-2	180	SO
١		Darien, Conn./Cushing Academy '13					
١	13	Paschal Chukwu	3.3/2.0	C	7-2	226	FR
١		Westport, Conn./Fairfield Prep '14	0.0/0.0	_		400	
١	14	Tyree Chambers	0.0/0.0	G	6-2	182	FR
١	22	Bayreuth, Germany/Medi Bayreuth	2 2 /1 2	_		215	CD.
١	22	Ted Bancroft	2.3/1.2	G	6-6	215	GR
١	24	Marion, Mass./Bishop Stang HS '10	40/42	_	г 11	105	ED
١	24	Kyron Cartwright	4.0/4.3 apg	G	5-11	185	FR
١	22	Compton, Calif./Compton HS'14	1 4/0 0	_	<i>c</i>	200	02
١	32	Junior Lomomba	1.4/0.8	G	6-5	200	SO
١	24	Montreal, Quebec/Madison Memorial HS			6 6	195	FR
-	54	Tom Planek	0.2/0.8	F	6-6	190	ΓK
- 1		Oak Park, III./Fenwick HS					

PRONUNCIATION GUIDELaDontae Henton -- la-don-TAY; Carson Desrosiers -- DURR-Rose-urr; Paschal Chukwu - Chew-ku; Ben Bentil - Bent-ill (rhymes with lentil)

Friars Versus Miami: Monday's game will mark the 21st all-time meeting between the Friars and Miami. The Friars have posted a 15-15 mark all-time versus the Hurricanes, including an 8-7 record at home, 6-7 away and 1-1 on neutral courts. The two teams last met on March 18, 2009, when the Hurricanes defeated the Friars, 78-66, in the First Round of the NIT in Providence. The Friars' last win over Miami was on February 21, 2004, when Providence earned a 70-57 victory at the Dunkin' Donuts Center.

Scouting The Hurricanes: The nationally ranked Hurricanes have posted a 9-2 record this season. In the team's most recent game, the Miami was defeated by Eastern Kentucky, 72-44, on December 19. Junior guard Sheldon McClellan (Houston, Texas) leads the team in scoring (16.0 ppg). Junior center Tonye Jekiri (Hialeah, Fla.) leads the squad in rebounding (9.4 rpg).

Providence vs. ACC: Providence has posted a 2-1 mark this season against ACC teams. All-time the Friars hold a 131-191 record against Atlantic Coast Conference teams, with 122 of those wins coming against former BIG EAST Conference members Boston College, Louisville, Miami (Fla.), Notre Dame, Pittsburgh, Syracuse, and Virginia Tech. PC holds a record of 122-177 against those seven schools. Against other ACC members, the Friars are 8-12. They are 3-3 against Virginia, 2-1 versus Florida State, 1-4 versus NC State, 1-3 against North Carolina, 0-1 versus Wake Forest and have a 1-1 record versus two schools: Clemson, and Duke. The only ACC school Providence has not played is Georgia Tech.



Game Notes

On Deck: The Friars will return to action on Wednesday, December 31 when they play their first conference game of the season versus Creighton at 7:30 p.m. at the Dunkin' Donuts Center on Fox Sports 1.

Friars Defeat UMass: The Friars defeated UMass, 85-65, on Saturday, Dec. 20 at the Dunkin' Donuts Center. The Friars improved to 9-3, while the Minutemen moved to 6-5. Sophomore guard Kris Dunn (New London, Conn.) registered his second double-double of the season and his career with 16 points and 11 assists. In addition, he notched five steals to match his career high. Senior forward LaDontae Henton (Lansing, Mich.) scored a game-high 27 points with six rebounds. At the conclusion of the first half Providence held the lead, 37-24. The Friars dominated the first half with their largest lead being 15 points, coming with 43 seconds left (37-22). Henton led all in points (12) for the first half, followed by freshman guard Jalen Lindsey (Murfreesboro, Tenn.) with

20-Point Performances In 2014-15				
Player	Opponent/Date	Points		
Henton	Albany - 11/15	21		
Harris	Albany -11/21	23		
Henton	Navy-11/20	22		
Henton	Florida State-11/22	24		
Henton	Notre Dame-11/23	38		
Henton	Yale-11/28	29		
Dunn	Boston College-12/5	24		
Dunn	Rhode Island-12/10	22		
Henton	UMass-12/20	27		

eight points. In the second half, the Friars built their largest lead with 9:25 left in the second half when they were up 32 points (70-38). Leading up to the 32-point lead Providence was able to hold off UMass, allowing just five points in 6:22 minutes, while the Friars scored 21. For the game, Providence held the advantage in rebounds (42-32), as well as turnovers (9-18). The Friars shot 45 percent from the field, going 33-of-73 with eight from 3-point territory. In the paint, the Friars outscored the Minutemen, 46-28. UMass was led by Maxie Esho with 17 points, followed by Donte Clark with 14 points.

Dunn Scoring In Last Five Games: Sophomore guard Kris Dunn (New London, Conn.) averaged 18.6 points, 6.0 rebounds, 6.2 assists and 4.0 steals in the team's last five games. He was very efficient from the field in those five games as he shot 55.9 percent (33-59). Dunn scored a career-high 24 at Boston College on December 5, 16 points versus Brown on December 8, 22 points versus Rhode Island on December 10, 15 points against Stony Brook on December 13 and 16 points versus UMass on December 20. For the season, Dunn is averaging 13.1 points, 5.2 rebounds and 6.5 assists.

Henton Second In The BIG EAST In Scoring: Senior LaDontae Henton (Lansing, Mich.) is leading the Friar offense and ranks second in the BIG EAST in scoring, averaging 19.6 points per game. He has scored 21 or more points in six of the 12 games this season, including 38 versus Notre Dame (November 23), 29 versus Yale (November 28) and 27 against UMass (December 20).

Dunn Sets Career High Assists Mark And Leads BIG EAST: Sophomore guard Kris Dunn (New London, Conn.) established his career high for assists when he had 14 in the team's win over Navy on November 20. His previous high was 13, which he had against

Providence 79, Stony Brook 61 - Dec. 13, 2014 Official Basketball Box Score -- Game Totals -- Final Statistics Stony Brook vs Providence College 12/13/14 12:01 p.m. at Providence, R.I. - Dunkin' Donuts Center Stony Brook 61 • 5-5 Total 3-Ptr Rebounds ## Player FG-FGA FG-FGA FT-FTA Off Def Tot A TO BIK Warney, Jameel McGrew, Rayshaun Mitchell, Kameron Puriefoy, Carson Nyama, Roland Thrower, Deshaun 2 3 0 1 5 1 0 0 1 1 0 0 0 0 0 0 0 0 0 0 0 0 1 0 1 0 0 0 33 25 19 11 9 24 19 Sturdivant Sekunda, Bryan 0 3 0 3 200 FG % 1st Half: 12-37 32.4% 2nd half: 10-34 29.4% Game: 22-71 3FG % 1st Half: 5-13 38.5% 2nd half: 4-11 36.4% Game: 9-24 FT % 1st Half: 1-2 50.0% 2nd half: 7-11 63.6% Game: 8-13 Providence College 79 • 8-3 Total 3.Ptr Rehounds ## Player 23 HENTON, LaDontae HARRIS, Tyler 33 DESROSIERS, Carson 30 DUNN, Kris 21 LINDSEY, Jalen 08 ENTIL, Ben 12 WOODRING, Casey OUTDIT OF THE PROPERTY OF THE PROPE FG-FGA FG-FGA FT-FTA Off Def Tot 7-13 1-9 3-4 1-2 5 7 4 7 3 3 1 6 0 1 4 0 0 2 1 0 4 2 0 0 0 0 0 0 0 0 0-0 0-2 2-4 1-1 0-3 0-0 3-6 3-9 3-6 3-6 0-3 0-3 2-2 9-10 0-0 1-2 0-0 5-8 0 4 0 0 0 0 0 0 10 1 1 0 2 0 0 0 0 0 1 0 0 0 3 0 2 0 0 0 14 CHUKWU, Paschal CHARMERS, Tyree BANCROFT, Ted CARTWRIGHT, Kyron LOMOMBA, Junior PLANEK, Tom 0-0 0-0 4-4 1-2 0-0 0-0 0-0 0-0 0-0 0 0 0 0 0-0 0 25-61 8-19 21-28 12 200 FG % 1st Half: 13-36 36.1% 2nd half: 12-25 48.0% 3FG % 1st Half: 4-10 40.0% 2nd half: 4-9 44.4% FT % 1st Half: 6-9 66.7% 2nd half: 15-19 78.9% Officials: Pat Driscoll, Brent Hampton, Anthony Franklin Technical fouls: Stony Brook-None. Providence College-Attendance: 5132 Score by periods 2nd Fast Chance Break Bench 17 4 13 14 14 25 dence College Last FG - SBU 2nd-00:02, PC 2nd-00:36. Largest lead - SBU by 5 1st-17:12, PC by 23 2nd-07:08.

064	field Beskethell B C			Tet	ala E	mal 1	Ctot	let'							
	ficial Basketball Box S Nass vs Providence Co			ne Iota	ars Fi	nai :	otati	ısti	CS						
	/20/14 1:05 p.m. at F			, R.I	Dunkin	' Do	nuts	Ce	ente	r					
	•					٠.									
UN	Mass 65 • 6-5					-									
	Dlavor		Total	3-Ptr	ler ee		ound		P.F		١.		D.	الناع	
##		_			FT-FTA			Tot	PF 1	TP 17	A		Blk	StI	Min
01	ESHO, Maxie	f	5-12	0-1	7-8	3	2	5	1	17	0	3	0	2	27
25 02	LALANNE, Cady GORDON, Derrick	С	2-4 4-6	0-1	0-1	0	4	4	3	4 8	1 3	2	2	1	27 25
02 04	HINDS, Jabarie	g	2-6	0-1	0-1	0	0	0	0	4	1	2	0	1	18
12	DAVIS, Trey	g	1-6	0-1	0-2	2	4	6	2	2	4	4	0	2	33
00	CLARK, Donte	9	3-6	1-1	7-8	1	3	4	0	14	1	2	1	0	21
11	BERGANTINO, Tyler		0-0	0-0	2-4	o	1	1	2	2	0	0	1	0	13
13	COLEMAN, Zach		3-4	3-4	1-2	0	2	2	2	10	0	1	0	0	13
22	DYSON, Demetrius		1-5	0-3	0-0	1	2	3	1	2	0	Ó	Ö	0	9
23	ANDERSON, C.J.		0-1	0-1	2-2	0	2	2	1	2	1	1	0	0	14
	Team					1	0	1							
	Totals		21-50	4-16	19-28	9	23	32	12	65	11	18	4	6	200
F	T % 1st Half: 4-8 50.0%	2nd	d half: 15	2-6 33.3 5-20 75.0		ne: 1		25 67	.9%					К	ebounds 4
Pr	ovidence College 85 •		d half: 15 3 Total	3-Ptr	0% Gar	ne: 1	9-28 oound	67							4
Pr	ovidence College 85 •	9-3	t half: 15 Total FG-FGA	3-Ptr FG-FGA	0% Gar	Ret	9-28 oound Def	67 ds Tot	PF	TP			Blk	Stl	4 Min
Pr	Player BENTIL, Ben	9-3 f	Total FG-FGA	3-Ptr FG-FGA	FT-FTA	Ret	9-28 oound Def	ds Tot 5	PF 3	5	0	1	0	StI 0	4 Min 19
## 00 23	Player BENTIL, Ben HENTON, LaDontae	9-3 f f	Total FG-FGA 2-8 10-19	3-Ptr FG-FGA 1-1 3-9	FT-FTA 0-0 4-6	Ret Off 3	9-28 bound Def 2 5	ds Tot 5	PF 3 3	5 27	0	1	0	StI 0 2	Min 19 37
## 00 23	Player BENTIL, Ben HENTON, LaDontae DESROSIERS, Carson	9-3 f f c	Total FG-FGA 2-8 10-19 3-9	3-Ptr FG-FGA 1-1 3-9 0-0	FT-FTA 0-0 4-6 4-4	Ret Off 3 1 6	9-28 bound Def 2 5	67 ds Tot 5 6 9	PF 3 3 3	5 27 10	0 2 0	1 1 1	0 0 2	StI 0 2 1	Min 19 37 26
## 00 23 33	Player BENTIL, Ben HENTON, LaDontae DESROSIERS, Carson DUNN, Kris	9-3 f f c g	Total FG-FGA 2-8 10-19 3-9 7-12	3-Ptr FG-FGA 1-1 3-9 0-0 2-3	FT-FTA 0-0 4-6 4-4 0-0	Ret Off 3 1 6 2	9-28 bound Def 2 5	67 ds Tot 5 6 9 5	PF 3 3	5 27 10 16	0 2 0 11	1 1 1 3	0	StI 0 2 1 5	Min 19 37 26 35
## 00 23 33 03	Player BENTIL, Ben HENTON, LaDontae DESROSIERS, Carson DUNN, Kris LINDSEY, Jalen	9-3 f f c	Total FG-FGA 2-8 10-19 3-9	3-Ptr FG-FGA 1-1 3-9 0-0	FT-FTA 0-0 4-6 4-4	Ret Off 3 1 6	9-28 bound Def 2 5 3	67 ds Tot 5 6 9	PF 3 3 3 3 3	5 27 10	0 2 0	1 1 1	0 0 2 0	StI 0 2 1	Min 19 37 26
## 00 23 33 03 21	Player BENTIL, Ben HENTON, LaDontae DESROSIERS, Carson DUNN, Kris	9-3 f f c g	Total FG-FGA 2-8 10-19 3-9 7-12 3-5	3-Ptr FG-FGA 1-1 3-9 0-0 2-3 2-3	FT-FTA 0-0 4-6 4-4 0-0 0-0	Ret Off 3 1 6 2 0	9-28 bound Def 2 5 3 3	67 Tot 5 6 9 5	PF 3 3 3 3 4	5 27 10 16 8	0 2 0 11 2	1 1 1 3 0	0 0 2 0	StI 0 2 1 5	Min 19 37 26 35 25
## 00 23 33 03 21 12	Player BENTIL, Ben HENTON, LaDontae DESROSIERS, Carson DUNN, Kris LINDSEY, Jalen WOODRING, Casey	9-3 f f c g	Total FG-FGA 2-8 10-19 3-9 7-12 3-5 0-0	3-Ptr FG-FGA 1-1 3-9 0-0 2-3 2-3 0-0	FT-FTA 0-0 4-6 4-4 0-0 0-0 0-0	Ret Off 3 1 6 2 0 0	9-28 Def 2 5 3 1	67 ds Tot 5 6 9 5 1	PF 3 3 3 3 4 0	5 27 10 16 8 0	0 2 0 11 2 0	1 1 1 3 0	0 0 2 0 0	StI 0 2 1 5 0	Min 19 37 26 35 25
## 00 23 33 03 21 12 13	Player BENTIL, Ben HENTON, LaDontae DESROSIERS, Carson DUNN, Kris LINDSEY, Jalen WOODRING, Casey CHUKWU, Paschal CHAMBERS, Tyree BANCROFT, Ted	9-3 f f c g	Total FG-FGA 2-8 10-19 3-9 7-12 3-5 0-0 2-2 0-1 0-1	3-Ptr FG-FGA 1-1 3-9 0-0 2-3 2-3 0-0 0-1 0-1	FT-FTA 0-0 4-6 4-4 0-0 0-0 0-0 0-0 0-0 0-0	Ret Off 3 1 6 2 0 0 0 0 0 0 0	9-28 Def 2 5 3 3 1 0 1 0 0	67 ds Tot 5 6 9 5 1 0 1 0	PF 3 3 3 4 0 2 0 0	5 27 10 16 8 0 4 0	0 2 0 11 2 0 0 0	1 1 1 3 0 0 0 0	0 0 2 0 0 0 1	StI 0 2 1 5 0 0 0 0 0 0	Min 19 37 26 35 25 2 12 2
## 00 23 33 03 21 12 13 14 22 24	Player BENTIL, Ben HENTON, LaDontae DESROSIERS, Carson DUNN, Kris LINDSEY, Jalen WOODRING, Casey CHUKWU, Paschal CHAMBERS, Tyree BANCROFT, Ted CARTWRIGHT, Kyron	9-3 f f c g	Total FG-FGA 2-8 10-19 3-9 7-12 3-5 0-0 2-2 0-1 0-1 1-4	3-Ptr FG-FGA 1-1 3-9 0-0 2-3 2-3 2-3 0-0 0-1 0-1	FT-FTA O-0 4-6 4-4 O-0 O-0 O-0 O-0 O-0 O-0 O-0	Ret Off 3 1 6 2 0 0 0 0 0 0 2	9-28 Def 2 5 3 1 0 1 0 2	67 dds Tot 5 6 9 5 1 0 0 4	PF 3 3 3 4 0 2 0 0	5 27 10 16 8 0 4 0 0	0 2 0 11 2 0 0 0	1 1 1 3 0 0 0 0 0	0 0 2 0 0 0 1 0 0	Stl 0 2 1 5 0 0 0 0 0 0 1	Min 19 37 26 35 25 2 12 2 2 17
Pro ## # 00 23 33 33 21 12 13 14 22 24 25	Player BENTIL, Ben HENTON, LaDontae DESROSIERS, Carson DUNN, Kris LINDSEY, Jalen WOODRING, Casey CHUKWU, Paschal CHAMBERS, Tyree BANCROFT, Ted CARTWRIGHT, Kyron HARRIS, Tyler	9-3 f f c g	Total FG-FGA 2-8 10-19 3-9 7-12 3-5 0-0 2-2 0-1 1-4 5-12	3-Ptr FG-FGA 1-1 3-9 0-0 2-3 2-3 0-0 0-1 0-1 0-1	FT-FTA 0-0 4-6 4-4 0-0 0-0 0-0 0-0 0-0	Ret Off 3 1 6 2 0 0 0 0 0 2 1	9-28 Def 2 5 3 1 0 1 0 2	67 dds Tot 5 6 9 5 1 0 1 0 4 3	PF 3 3 3 3 4 0 2 0 0 1 3	5 27 10 16 8 0 4 0 0 2	0 2 0 11 2 0 0 0 0 2	1 1 1 3 0 0 0 0 0 2	0 0 2 0 0 0 1 0 0	Stil 0 2 1 5 0 0 0 0 0 1 3	Min 19 37 26 35 25 2 12 2 2 17 16
## 00 23 33 03 21 12 13 14 22 24 25 32	Player BENTIL, Ben HENTON, LaDontae DESROSIERS, Carson DUNN, Kris LINDSEY, Jalen WOODRING, Casey CHUKWU, Paschal CHAMBERS, Tyree BANCROFT, Ted CARTWRIGHT, Kyron HARRIS, Tyler LOMOMBA, Junior	9-3 f f c g	Total FG-FGA 2-8 10-19 3-9 7-12 3-5 0-0 2-2 0-1 1-4 5-12 0-0	3-Ptr FG-FGA 1-1 3-9 0-0 2-3 0-0 0-1 0-1 0-3 0-0	FT-FTA 0-0 4-6 4-4 0-0 0-0 0-0 0-0 0-0	Ret Off 3 1 6 2 0 0 0 0 0 2 1 0	9-28 poound Def 2 5 3 3 1 0 1 0 0 2 1	67 dds Tot 5 6 9 5 1 0 0 4 3 1	PF 3 3 3 3 4 0 2 0 0 1 1 3 0	5 27 10 16 8 0 4 0 0 2 12	0 2 0 11 2 0 0 0 0 2 1	1 1 1 3 0 0 0 0 0 0 2 1	0 0 2 0 0 0 1 0 0 0	StI 0 2 1 5 0 0 0 0 0 1 3 0 0	Min 19 37 26 35 25 2 12 2 2 17 16 5
## 00 23 33 03 21 12 13 14 22 24 25 32	Player BENTIL, Ben HENTON, LaDontae DESROSIERS, Carson DUNN, Kris LINDSEY, Jalen WOODRING, Casey CHUKWU, Paschal CHAMBERS, Tyree BANCROFT, Ted CARTWRIGHT, Kyron HARRIS, Tyler LOMOMBA, Junior PLANEK, Tom	9-3 f f c g	Total FG-FGA 2-8 10-19 3-9 7-12 3-5 0-0 2-2 0-1 1-4 5-12	3-Ptr FG-FGA 1-1 3-9 0-0 2-3 2-3 0-0 0-1 0-1 0-1	FT-FTA 0-0 4-6 4-4 0-0 0-0 0-0 0-0 0-0	Retireme: 1 1	9-28 oound Def 2 5 3 3 1 0 1 0 0 2 2 1 0	67 dds Tot 5 6 9 5 1 0 0 4 3 1 0	PF 3 3 3 3 4 0 2 0 0 1 3	5 27 10 16 8 0 4 0 0 2	0 2 0 11 2 0 0 0 0 2	1 1 1 3 0 0 0 0 0 2	0 0 2 0 0 0 1 0 0	Stil 0 2 1 5 0 0 0 0 0 1 3	Min 19 37 26 35 25 2 12 2 2 17 16
## 00 23 33 03 21 12 13 14 22 24 25 32	Player BENTIL, Ben HENTON, LaDontae DESROSIERS, Carson DUNN, Kris LINDSEY, Jalen WOODRING, Casey CHUKWU, Paschal CHAMBERS, Tyree BANCROFT, Ted CARTWRIGHT, Kyron HARRIS, Tyler LOMOMBA, Junior PLANEK, Tom Team	9-3 f f c g	Total FG-FGA 2-8 10-19 3-9 7-12 3-5 0-0 2-2 0-1 1-4 5-12 0-0 0-0	3-Ptr FG-FGA 1-1 3-9 0-0 2-3 2-3 0-0 0-1 0-1 0-1 0-3 0-0	FT-FTA 0-0 4-6 4-6 0-0 0-0 0-0 0-0 0-0	Ret Off 3 1 6 2 0 0 0 0 0 0 2 1 0 0 0 2	9-28 oound Def 2 5 3 3 1 0 0 0 2 2 1 0 5 5 3 5 6 7 8 9 9 9 9 9 9 9 9 9 9 9 9 9	67 dis Tot 5 6 9 5 1 0 0 4 3 1 0 7	PF 3 3 3 3 4 0 0 2 0 0 1 3 0 0 0	5 27 10 16 8 0 4 0 0 2 12 1	0 2 0 11 2 0 0 0 0 2 1 0	1 1 1 3 0 0 0 0 0 0 2 1 0	0 0 2 0 0 0 1 0 0 0 0	Stl 0 2 1 5 0 0 0 0 0 1 3 0 0 0	Min 19 37 26 35 25 2 12 2 2 17 16 5
## 00 23 33 03 21 12 13 14 22 24 25 32	Player BENTIL, Ben HENTON, LaDontae DESROSIERS, Carson DUNN, Kris LINDSEY, Jalen WOODRING, Casey CHUKWU, Paschal CHAMBERS, Tyree BANCROFT, Ted CARTWRIGHT, Kyron HARRIS, Tyler LOMOMBA, Junior PLANEK, Tom Team Totals	9-3 f f c g g	Total FG-FGA 2-8 10-19 3-9 7-12 3-5 0-0 2-2 0-1 0-1 1-4 5-12 0-0 0-0 33-73	3-Ptr FG-FGA 1-1 3-9 0-0 2-3 2-3 0-0 0-1 0-1 0-1 0-3 8-22	FT-FTA 0-0 4-6 4-4 0-0 0-0 0-0 0-0 0-0	Ret Off 3 1 6 2 0 0 0 0 0 0 2 1 0 0 0 2 1 1 7	9-28 oound Def 2 5 3 3 1 0 1 0 0 2 2 1 0 5 3 2 5 3 3 1 0 0 0 0 0 0 0 0 0 0 0 0 0	67 Tot 5 6 9 5 1 0 1 0 4 3 1 0 7	PF 3 3 3 3 4 0 0 2 0 0 0 1 3 0 0 0	5 27 10 16 8 0 4 0 0 2 12	0 2 0 11 2 0 0 0 0 2 1 0	1 1 1 3 0 0 0 0 0 0 2 1	0 0 2 0 0 0 1 0 0 0	Stil 0 2 1 5 0 0 0 0 0 1 3 0 0 0 1 1 2	Min 19 37 26 35 25 2 12 2 17 16 5 2
## 00 23 33 03 21 12 13 14 22 24 25 32 34	Player BENTIL, Ben HENTON, LaDontae DESROSIERS, Carson DUNN, Kris LINDSEY, Jalen WOODRING, Casey CHUKWU, Paschal CHAMBERS, Tyree BANCROFT, Ted CARTWRIGHT, Kyron HARRIS, Tyler LOMOMBA, Junior PLANEK, Tom Team Totals G % 1st Half: 14-34 41.2% G % 1st Half: 4-10 40.0% To % Ist Half: 5-6 83.3% clasis. Bryan Kersey, Jeff Clarknical fouis: Vidass-None, Pro	9-3 f f f c g g g	Total FG-FGA 2-8 10-19 3-9 7-12 3-5 0-0 2-2 0-1 0-1 1-4 5-12 0-0 0-0 33-73 d half: 15 d half: 4	3-Ptr FG-FGA 1-1 3-9 0-0 2-3 2-3 0-0 0-1 0-1 0-1 0-3 0-0 0-0 8-22 3-3 8-75.6	FT-FTA 0-0 4-6 4-4 0-0 0-0 0-0 0-0 0-0 0-0 11-14 7% Gar 33% Gar	Ret Off 3 1 6 2 0 0 0 0 0 0 2 1 0 0 0 2	9-28 Decound Def 2 5 3 1 0 1 0 2 1 0 5 25 33 3 1 0 8 8 8 8 8 8 8 8 8 8 8 8	67 5 6 9 5 1 0 1 0 4 3 1 0 7 42 45 36	PF 3 3 3 3 4 0 2 0 0 1 1 3 0 0 0 22 22 42%	5 27 10 16 8 0 4 0 0 2 12 1	0 2 0 11 2 0 0 0 0 2 1 0	1 1 1 3 0 0 0 0 0 0 2 1 0	0 0 2 0 0 0 1 0 0 0 0	Stil 0 2 1 5 0 0 0 0 0 1 3 0 0 0 1 1 2 1 2	Min 19 37 26 35 25 2 12 2 2 17 16 5
### 00 23 33 33 21 12 13 14 22 24 25 33 37 3F(C) Officient	Player BENTIL, Ben HENTON, LaDontae DESROSIERS, Carson DUNN, Kris LINDSEY, Jalen WOODRING, Casey CHUKWU, Paschal CHAMBERS, Tyree BANCROFT, Ted CARTWRIGHT, Kyron HARRIS, Tyler LOMOMBA, Junior PLANEK, Tom Team Totals G % 1st Half: 14-34 41.2% G % 1st Half: 4-10 40.0% G % 1st Half: 5-6 83.3% ciasis. Bryan Kersey, Jeff Clasics. Eygh Casesy Jeff Clasics.	f f f c g g g g	Total FG-FGA 2-8 10-19 3-9 7-12 3-5 0-0 2-2 0-1 1-4 5-12 0-0 0-0 33-73 d half: 15 d half: 4 d ha	3-Ptr FG-FGA 1-1 3-9 0-0 2-3 2-3 2-3 0-0 0-1 0-1 0-1 0-1 0-0 0-0 8-22 33.3 9e-None.	FT-FTA O-0 4-6 4-4 O-0 O-0 O-0 O-0 O-0 O-0 O-0 11-14 7% Gar 3% Gar 9% Gar	Ret Off 3 1 6 2 0 0 0 0 0 0 0 0 0 0 0 0 0 0 0 0 0 0	9-28 oound Def 2 5 3 1 0 1 0 2 1 0 5 33 1 1 1 1 1 1 1 1 1 1 1 1	67 5 6 9 5 1 0 1 0 4 3 1 0 7 42 45 36	PF 3 3 3 3 4 0 0 2 0 0 0 1 1 3 0 0 0 22 22%.4%	5 27 10 16 8 0 4 0 0 2 12 1 0	0 2 0 11 2 0 0 0 0 0 2 1 0 0 0	1 1 1 1 3 0 0 0 0 0 0 0 2 1 0 0	0 0 0 0 0 0 0 0 0 3	Stl 0 2 1 5 0 0 0 0 0 1 3 0 0 0 1 1 2 R	Min 19 37 26 35 25 2 12 2 2 17 16 5 2 200 Deadball lebounds
## 00 23 33 03 21 12 13 14 22 24 25 32 34 F(3F(FC)	Player BENTIL, Ben HENTON, LaDontae DESROSIERS, Carson DUNN, Kris LINDSEY, Jalen WOODRING, Casey CHUKWU, Paschal CHAMBERS, Tyree BANCROFT, Ted CARTWRIGHT, Kyron HARRIS, Tyler LOMOMBA, Junior PLANEK, Tom Team Totals 6 % 1st Half: 14-34 41.2% 6 % 1st Half: 4-10 40.0% 7 % 1st Half: 5-6 83.3% claiks: Bryan Karsay, Jeff Clark hinical foulse LUMSs-None. Pre- endance: 7975	9-3 f f c g g g	Total FG-FGA 2-8 10-19 3-9 7-12 3-5 0-0 2-2 0-1 1-4 5-12 0-0 0-0 33-73 di half: 15 di half: 15 di half: 4 di half: 6 di h	3-Ptr FG-FGA 1-1 3-9 0-0 2-3 0-0 0-1 0-1 0-1 0-3 0-0 0-0 8-22 33.3 35.6 9e-None.	FT-FTA O-0 4-6 4-4 O-0 O-0 O-0 O-0 O-0 O-0 O-0 11-14 7% Gar 3% Gar 9% Gar	Ret Off 3 1 6 2 0 0 0 0 0 0 0 0 0 0 0 0 0 0 0 0 0 0	9-28 oound Def 2 5 3 1 0 1 0 2 1 0 5 33 1 1 1 1 1 1 1 1 1 1 1 1	67 dds Tot 5 6 9 5 1 0 0 4 3 1 0 7 42 45 36 78	PF 3 3 3 3 4 0 2 0 0 1 1 3 0 0 0 22 22 42%	5 27 10 16 8 0 4 4 0 0 2 12 1 0	0 2 0 11 2 0 0 0 0 2 1 1 0 0	1 1 1 3 0 0 0 0 0 0 2 1 0	0 0 0 0 0 0 0 0 0 0 0 3	Stl 0 2 1 5 0 0 0 0 0 0 1 3 3 0 0 1 2 R	Min 19 37 26 35 25 2 12 2 2 17 16 5 2 200 Deadball lebounds



Game Notes

Colgate in his first collegiate game on December 18, 2012. In his most recent game, Dunn recorded 11 assists versus UMass on December 20. Through 11 games this season, Dunn is averaging 6.5 assists per game, which is tops on the team and in the BIG EAST.

Dunn Scores A Career High: Sophomore Kris Dunn (New London, Conn.) scored a career-high 24 points when he shot 10-13 from the field and registered 24 points in the team's loss at Boston College on December 5. He added 22 points in the team's game versus URI on December 10. He is averaging 13.1 ppg.

Cartwright Posts First Double: Freshman guard Kyron Cartwright (Compton, Calif.) registered his first career double-double with 10 points and 10 assists in the team's victory over Stony Brook on December 13. His 10 points and his 10 assists were both career highs. Cartwright is second on the team in assists (4.3 apg) and fifth in the BIG EAST.

Lindsey Has A Big Game: Freshman Jalen Lindsey (Murfreesboro, Tenn.) recorded 15 points in the team's win over Florida State on November 22. Lindsey shot 5-6 from three point territory for the Friars. For the season, he has made 14 of his 33 attempts (.424) from behind the arc.

Cooley Wins 150th Game: Ed Cooley recorded his 150th win as a head coach with the Friars' 64-60 victory over Albany on November 15. Cooley, who is in his fourth season as the head coach of the Friars, has recorded a 158-116 mark in nine seasons as a head coach. He has posted a 66-47 mark at Providence. In five seasons as the head coach at Fairfield, Cooley posted a 92-69 record.

Henton Climbs The Career Scoring List: Senior LaDontae Henton (Lansing, Mich.) scored his 1,000th career point in the Friars' win over Fairfield on November 29, 2013. Henton has recorded 1,625 points in 113 games (14.4 ppg). He ranks 11th all-time in scoring at Providence.

Henton All-Time Doubles: Senior LaDontae Henton (Lansing, Mich.) recorded his second double-double of the season in the team's win over Florida State on November 22 when he had 22 points and 10 rebounds. He registered five double-doubles last season. For his career, he has posted 28 double-doubles.

Henton Could Exceed 1,000 points and 1,000 rebounds: This season, senior LaDontae Henton (Lansing, Mich.) will try to become the seventh player in Friar basketball history to score more than 1,000 points and grab more than 1,000 rebounds. Henton has registered 1,625 points and recorded 896 rebounds in 113 career games. The six Friars that have accomplished the feat are Ryan Gomes '05 (2,138 pts, 1,028 rebs.); Marvin Barnes '74 (1,839 pts, 1,592 rebs.); John Thompson '64 (1,520 pts, 1,061 rebs.); Jim Hadnot '62 (1,467 pts, 1,299 rebs.); Geoff McDermott '09 (1,122 pts, 1,055 rebs.); and Michael Smith '94 (1,110 pts, 1,038 rebs.).

Friars Versus New England Opponents: With the Friars win over Yale on November 28, the team earned its first victory of the season over a New England opponent. On December 5, Providence was defeated at Boston College, 69-60, as the Friars fell to 1-1 on the season versus New England opponents. On December 8, the Friars were defeated by Brown for their second loss to a New England opponent this season. PC improved to 2-2 versus New England opponents this season with a 68-60 victory over Rhode Island on December 10. The Friars earned their third win versus a New England opponent when they defeated UMass, 85-65, on December 20. The Friars have registered a 660-298 (.689) mark all-time against New England opponents.

Friars Defeat Notre Dame To Capture Hall of Fame Tip Off: The Friar men's basketball team defeated Notre Dame, 75-74, on Sunday, Nov. 23 at the Mohegan Sun Arena in Uncasville, Conn. to capture the Dave Gavitt Cup by winning the Hall of Fame Tip-Off. With the win, the Friars improved to 85-59 all-time in in-season tournaments and captured their first in-season tournament title outside of Providence since 1984. The Friars also posted wins in the Hall of Fame Tip Off versus Binghamton, Navy, and Florida State.

Henton Named BIG EAST Player Of The Week On Nov. 24: It was announced on Nov. 24 that senior forward LaDontae Henton (Lansing, Michigan) was named BIG EAST Player of the Week. It marked the first time that Henton earned BIG EAST Player of the Week accolades. Henton led the Friars to a 5-0 record by averaging 23.4 points and 5.8 rebounds, while shooting 56.4 percent from the field (44-78), including 9-21 from three-point territory (42.9 percent). Henton scored 21 or more points in four of the five games, including a career-best 38-point effort in a win versus Notre Dame on Nov. 23. The victory over ND helped the Friars claim the Dave Gavitt Cup as the champions of the Hall of Fame Tip-Off at Mohegan Sun. Henton scored 38 of the team's 75 points, while shooting

2014-15 Providence Double-Doubles

Player	Opp.	Stats			
L. Henton	Albany-11/15	21 pts, 11 rbs			
K. Dunn	Navy-11/20	12 pts, 14 asst			
L. Henton	Florida State-11/22	24 pts, 10 rebs			
K. Cartwright	Stony Brook-12/13	10 pts, 10 asts.			
K. Dunn	UMass-12/20	16 pts, 11 asts			
Total Double-Doubles (5)					
Henton (2), Dunn (2), Cartwright (1)					

2014-15 Providence BIG EAST Honors

Player	Date.	Honor
LaDontae Henton	Oct. 22	All-BE 2nd Team Preseas.
LaDontae Henton	Nov. 24	Player of the Week

Providence All-Time Scoring Leaders

11011401100 1111 111110 200111119 2044012					
Player	Years	Points - Avg.			
1)Ryan Gomes	2001-05	2,138 pts - 18.4 ppg			
2) Jimmy Walker	1964-67	2,045 pts - 25.2 ppg			
3) Eric Murdock	1987-91	2,021 pts - 17.3 ppg			
4) Bryce Cotton	2010-14	1,975 pts - 15.2 ppg			
5) Jamel Thomas	1995-99	1,971 pts - 15.9 ppg			
6) Marvin Barnes	1971-74	1,839 pts - 20.7 ppg			
7) Joe Hassett	1973-77	1,828 pts - 14.7 ppg			
8) Bruce Campbell	1974-78	1,809 pts - 14.8 ppg			
9) Ernie DiGregorio	1970-73	1,760 pts - 20.5 ppg			
10)Marshon Brooks	2007-11	1,629 pts - 14.4 ppg			



Game Notes

14-19 from the field (73.6 percent) and 4-8 from three-point territory against Notre Dame. He hit what proved to be the game-winning free throws to put the Friars up by one point with 14 seconds remaining in the contest. He also recorded 21 points and 11 rebounds versus Albany (11/15), 22 points versus Navy (11/20), and 24 points and 10 rebounds versus Florida State (11/22).

Friars All-Time Versus No. 1 Ranked Teams: On Sunday, November 30, the Friars played No. 1 ranked Kentucky at Rupp Arena in Lexington, Ky. With the 58-38 loss, the Friars have now posted a 2-13 mark all-time versus No. 1 ranked teams. The Friars' two victories over top-ranked teams were an 82-81 double overtime win over Michigan on December 29, 1976 at the Dunkin' Donuts Center and an 81-73 win over Pittsburgh on February 24, 2009 at the Dunkin' Donuts Center.

Friars All-Time Versus Top-25 Teams: The Friars have posted a 105-239 (.305) mark all-time versus top-25 teams, including a 0-1 record this season. In the Friars' only game versus a ranked squad this season, Providence was defeated at No. 1/1 Kentucky on November 28. The Friars posted a 2-5 mark last season versus ranked opponents with both wins coming versus Creighton.

Friars Capture 2014 BIG EAST Title, Make 16th Appearance In NCAA Tourney: The Providence College Friars earned an automatic bid to their 16th NCAA Tournament after capturing the 2014 BIG EAST Tournament title on March 15 with a 65-58 win over No. 14/14 Creighton at Madison Square Garden in New York. Providence, which was a No. 4 seed in the BIG EAST Tourney after finishing the conference season with a 10-8 mark, defeated 5th seed St. John's (79-74) in the Quarterfinals and 8th seed Seton Hall (80-74) in the Semifinals. The Friars entered the BIG EAST Tournament on "the bubble" for the NCAA Tournament with a RPI of 52. The Friars earned the three wins and the automatic bid and had a RPI of 40. The Friars, a No. 11 seed, were defeated in the Second Round of the 2014 NCAA Tournament by No. 6 seed North Carolina, 79-77, at the AT&T Center in San Antonio, Texas.

Newcomers: Head Coach Ed Cooley and his staff brought in another strong freshman class. These six newcomers were ranked as the 26th-best recruiting class in the nation, according to ESPN.com. Newcomers Ben Bentil (Wilmington, Del.), Paschal Chukwu (Westport, Conn.), Jalen Lindsey (Murfreesboro, Tenn.), Kyron Cartwright (Compton, Calif.), Tyree Chambers (Bayreuth, Germany), and Tom Planek (Oak Park, III.) are entering their first season with the Friars. Bentil is a 6-foot-8-inch power forward from St. Andrew's High School in Wilmington, Del., who was ranked 86th overall according to Scout.com, No. 89 by Rivals.com, and No. 106 by CBS 247. Chukwu was another highly regarded high school player. Chukwu, a 7-foot-2-inch center, averaged 14.3 points, 11.0 rebounds and 5.0 blocks for Fairfield Prep in 2014. He was ranked No. 64 by Scout.com, No. 61 by Rivals.com, No. 85 by CBS 247, and No. 61 by ESPN. Lindsey attended Huntington Prep in 2014. He shot 52 percent from the field, including 43 percent from three-point territory at Huntington Prep. Lindsey was ranked No. 84 by Scout.com, No. 69 by Rivals.com, No. 100 by CBS 247, and No. 84 by ESPN. Cartwright is a quick, left-handed point guard, who came to Providence from Compton (Calif.) High School. He will provide depth in the backcourt. Chambers also will provide depth in the backcourt. The 6-foot-2-inch guard played for Medi Bayreuth in Bayreuth, Germany last season. Planek is a 6-foot-6-inch walk-on from Fenwick High School in Oak Park, III. He averaged 13 pts and 10 rebounds last season to help Fenwick capture the regional title.

Henton Named Second Team Preseason All-BIG EAST: It was announced on October 22 that senior forward LaDontae Henton (Lansing, Mich.) was named to the Preseason All-BIG EAST Second Team. The All-BIG EAST Teams and the Preseason Coaches Poll were announced at the league's media day at Madison Square Garden in New York City. The Friars, who won the 2014 BIG EAST Championship, were picked fifth out of 10 teams in the Coaches Poll. Henton earned 2014 All-BIG EAST Tournament Team honors after averaging 17.0 points and 12.7 rebounds in three games while leading the Friars to the BIG EAST title. He ranked second in the league in rebounding last season, averaging 7.9 boards per game. As a junior, Henton finished second on the team in scoring (14.9 ppg) and first in rebounding. The senior forward has led the Friars in rebounding each of his three seasons at Providence.

FRIARS ALL-TIME VS. UPCOMING OPPONENTS

UNIVERSITY OF MIAMI (FLORIDA) Series tied 15-15 Homo: 8-7: Away 6-7: Noutral: 1-1

Ho	me: 8-7; Away: 6-7;	Neutra	al: 1-1		
DATE	SITE	PC	OPP	W-L	
12-8-62	Providence, RI	75	82	0-1	
3-19-63	Madison Sq. Garden +	106	96	1-1	
1-20-87	Miami, FL	92	88	2-1	
1-27-88	Providence, RI	77	83	2-2	
1-24-89	Miami, FL	106	91	3-2	
2-21-90	Providence, RI	101	67	4-2	
2-12-92	Miami, FL	73	51	5-2	
3-7-92	Providence, RI	62	57	6-2	
1-19-93	Miami, FL	66	75	6-3	
2-16-93	Providence, RI	75	60	7-3	
1-8-94	Providence, RI	81	59	8-3	
2-26-94	Miami, FL	88	60	9-3	
1-18-95	Providence, RI	75	81	9-4	
2-11-95	Miami, FL	63	69	9-5	
2-14-96	Providence, RI	77	54	10-5	
3-2-96	Miami, FL	59	66	10-6	
1-15-97	Miami, FL	69	71	10-7	
2-4-98	Miami, FL	54	64	10-8	
2-18-98	Providence, RI	59	57		
2-13-99	Providence, RI	65	69	11-9	
2-16-00	Miami, FL	47	45	12-9	
1-16-01	Providence, RI	64	78	12-10	
1-28-01	Miami, FL	80	70	13-10	
1-19-02	Miami, FL (OT)	96		13-11	
2-26-02	Providence, RI	65	81	13-12	
1-29-03	Miami, FL	57	60	13-13	
2-17-03	Providence, RI	73	63	14-13	
2-21-04	Providence, RI	70	57	15-13	
11-18-07	San Juan, PR*	58		15-14	
3-18-09	Providence, RI +	66	78	15-15	
	l Invitation Tournament				
*Puerto Rico Tip-Off					

CREIGHTON UNIVERSITY

CHEIGHTION ONIVERSITI					
PC leads 8-5					
Ho	me: 5-1; Away: 2-3;	Neutral	: 1-1		
DATE	SITE	PC (OPP	W-L	
2-2-61	Providence, RI	115	70	1-0	
1-27-64	Providence, RI	80	77	2-0	
12-17-64	Omaha, NE	95	90	3-0	
2-17-68	Providence, RI	75	64	4-0	
1-13-69	Omaha, NE	67	72	4-1	
2-23-70	Providence, RI	64	68	4-2	
2-8-71	Omaha, NE	73	71	5-2	
12-19-81	Providence, RI	69	63	6-2	
12-18-82	Omaha, NE	70	73	6-3	
11-25-00	Kansas City, MO *	51	63	6-4	
1-18-14	Providence, RI	81	68	7-4	
3-8-14	Omaha, NE	73	88	7-5	
3-15-14	Madison Sq. Garden \$	65	58	8-5	
* Energia Systems Thanksgiving Tournament					
\$ BIG EAS	T Tournament				

MARQUETTE UNIVERSITY

PC trails 5-13						
Home: 3-3; Away: 0-8; Neutral: 2-2						
DATE	SITE	PC (OPP	W-L		
3-21-63	Madison Sq. Garden +	70	64	1-0		
3-14-67	Madison Sq. Garden +	80	81	1-1		
12-7-83	Providence, RI (OT)	64	60	2-1		
1-19-85	Milwaukee, WI	58	64	2-2		
3-14-97	Charlotte, NC #	81	59	3-2		
3-4-06	Milwaukee, WI	78	88	3-3		
1-4-07	Providence, RI	74	59	4-3		
2-3-07	Milwaukee, WI	62	69	4-4		
1-3-08	Milwaukee, WI	67	96	4-5		
1-17-09	Providence, RI	82	91	4-6		
1-17-10	Milwaukee, WI	63	93	4-7		
2-6-10	Providence, RI	79	82	4-8		
2-27-11	Milwaukee, WI	62	86	4-9		
3-8-11	Madison Sq. Garden, NY*	60	87	4-10		
1-21-12	Providence, RI	72	79	4-11		
1-26-13	Milwaukee, WI	71	81	4-12		
1-30-14	Milwaukee, WI	50	61	4-13		
3-4-14	Providence, RI (2OT)	81	80	5-13		
+National Invitation Tourn. #NCAA Tournament						
* BIG EAST Tournament						

BUTLER UNIVERSITY

r C leaus 2-0					
Home: 1-0; Away: 1-0; Neutral: 0-0					
DATE	SITE	PC	OPP	W-L	
1-21-14	Providence, RI	65	56	1-0	
2-23-14	Indianapolis, IN	87	81	2-0	



Game Notes

Friars Have Three New Players Arriving In 2015: Head Coach Ed Cooley announced on November 20, 2014 that student-athletes Alex Owens (Orlando, Fla.), Drew Edwards (Perry Hall, Md.) and Ryan Fazekas (Chesterton, Ind.) each have signed a National Letter of Intent to attend Providence College beginning in September 2015. Owens, a 6-foot-8-inch, 240-pound forward attends Oak Ridge High School in Orlando, Fla., and plays for Head Coach Alex Jackson. He is ranked as the No. 90 top recruit in the nation, according to ESPN.com. He also is ranked No. 88 by CBSSports.com (247 sports.com) and No. 109 by Rivals.com. ESPN.com has him ranked No. 19 by position, while CBSSports.com ranks Owens as the 23rd-best power forward in the country, and Scout.com ranks him as the 28th-best power forward. Owens averaged 17.0 points, 15.3 rebounds and 2.8 blocks in 2013-14 playing in Class 8A. He also shot 64 percent from the field as a junior. Owens recorded 27 double-doubles in the 29 games he played last season. In recognition of his efforts, he earned First Team All-City of Palms, First Team All-County and Second Team All-State accolades in 2013-14. Owens played for Each 1 Teach 1 AAU team under coaches Edward Francis and Steve Reece Jr. Edwards, a 6-foot-3-inch, 175-pound combo guard attends Calvert Hall College High School in Baltimore, Md., and plays for Head Coach John Bauersfeld. As a junior, he averaged 15.0 points, 5.9 rebounds and 3.0 assists per game. Edwards helped lead Calvert Hall to a 28-6 record in 2013-14 and a berth in the Baltimore Catholic League championship game. The team also participated in the prestigious Alhambra Catholic Invitational Tournament at Frostburg State. Edwards earned First Team All-Maryland Interscholastic Athletic Association A Conference and All-Baltimore Catholic League honors. He played for MD 3D AAU Team under Head Coach Dave Thurston. Fazekas, a 6-foot-8-inch, 190-pound shooting guard attends Marguette Catholic High School in Michigan City, Ind., and plays for Head Coach Donovan Garletts. Last season, he helped Marquette Catholic capture the Division 1A state title and post an 18-6 record. Fazekas scored 34 points and registered seven three pointers in the championship game. His seven three pointers established an Indiana High School championship record. As a junior, he led the team in scoring (15.0 ppg) and rebounding (8.0 rpg). Fazekas shot 56 percent from the field and 81 percent from the free-throw line in 2013-14. He earned Indiana Junior All-Star honors and First Team All-Conference accolades in 2013-14. He has scored 985 career points and is a top-5 candidate for Mr. Indiana Basketball honors. Fazekas played for the Mean Streets AAU team under coaches Tai Streets and Chris Buggs.

Friars Won 23 Games In 2014: The Friars registered a 23-12 record last season. It marked the most victories by a Friar squad since the 1996-97 team posted a 24-12 mark and advanced to the Elite Eight. Providence has recorded 20 or more wins in 24 of its 87 seasons of basketball.

Friars Capture BIG EAST Tournament Title With Win Over Creighton: The Providence College men's basketball team was crowned the BIG EAST Tournament Champion by defeating No. 14 Creighton, 65-58, in the Championship Game, on Saturday, March 15 at Madison Square Garden. Senior Bryce Cotton (Tucson, Ariz.) was named the BIG EAST Championship's Most Outstanding Player. Cotton recorded a team-high 23 points and added five rebounds. It is Providence's second BIG EAST Tournament Championship in the 35-year history of the BIG EAST. The Friars also captured the title in 1994, when the Friars defeated Georgetown, 74-64, on March 13, 1994. With 1:17 remaining in the game, senior All-American Doug McDermott hit a three-pointer to bring Creighton within two points (58-56). Junior LaDontae Henton (Lansing, Mich.) then hit Providence's second field goal since the nine minute mark to give PC a four-point lead (60-56, 00:45). McDermott followed with a missed three-pointer, but Henton responded for the Friars with two free throws. The Friar defense then forced McDermott to miss a layup. PC continued to make free throws as sophomore Josh Fortune (Hampton, Va.) hit two free throws of his own. McDermott scored one more time (2-pointer) to make the score 64-58. Then sophomore Tyler Harris (Dix Hills, N.Y.) further sealed the victory with a free throw and brought the final score to 65-58. Providence (23-11, 10-8) had three separate 12-point leads in a back-and-forth scoring second half. The Friars held Creighton scoreless through five minutes in the first half (11:07-5:49) to gain a 17-11 advantage. Providence rattled off nine-straight points in the run. The Friars closed out the frame with a 26-17 lead. Harris led the Friars in scoring with nine points in the half. Henton pulled down eight rebounds. McDermott tallied nine points for the Bluejays. Providence edged Creighton, 36 percent to 35 percent, in shooting from the floor. The Bluejays did not attempt a free throw in the half. Harris and Fortune both finished the game with 10 points. Henton led the team with 13 rebounds. The PC defense held Creighton to 27 percent three-point shooting in the game. On the season, the Bluejays averaged 42 percent from beyond the arc. McDermott led all scorers with 27 points and had a team-high five rebounds. Junior Avery Dingman reached double figures in scoring with 10 points. Three different Friars led in scoring in each of the three games in the BIG EAST Tournament (Fortune-Game 1, Henton-Game 2, Cotton-Game 3). Henton was named to the BIG EAST All-Tournament Team.

Ed Cooley Brings Friars To His First NCAA Appearance: Friar Head Coach Ed Cooley is in his fourth season with the Friars and ninth season overall as a head coach. Last season, he led the team to the NCAA Tournament. It was the first time he coached a team to the NCAA Tournament. Cooley has posted a 149-112 mark, including a 4-3 record in post-season tournaments (1 NCAA, 2 NITs, CIT). In 2013, he guided the Friars to the Quarterfinals of the NIT. He has brought his teams to four post-season appearances in eight years.

Friars In Overtime: The Friars played six overtime games last season (3-3), including four double overtime contests. It was the first time in the history of Friar basketball that the team played four double overtime games in one season. It also was the first time in the history of the BIG EAST that a team had four league games go into double overtime. The consecutive overtime games versus UMass on December 28 and Seton Hall on December 31 marked the first time the Friars played consecutive overtime games since the 1996-97 season. The Friars have never played three consecutive overtime games. On November 8, the Friars defeated Boston



Game Notes

College, 82-78, in overtime. On January 16, the Friars defeated St. John's, 84-83, in double overtime to earn their first double overtime win ever in BIG EAST play. It also marked their first double overtime win since 1991. On March 4, the Friars defeated Marquette, 81-80, in double overtime. The Friars have registered a 56-61 mark all-time in overtime games.

Bullock To Miss Season With Leg Injury: Providence College freshman forward Rodney Bullock (Hampton, Va.) will miss the season after sustaining a leg injury in October.

Dunn Back After Missing Most Of Last Season: Sophomore Kris Dunn (New London, Conn.) had surgery in late December of 2013 to repair an injured shoulder and missed the remainder of the season. Dunn injured his shoulder during the team's exhibition game on November 2, 2013 versus Rhode Island College. Dunn, who was in his second season with the Friars, missed the first three games after the injury and then returned and played in four games before determining that the injury was too severe to continue playing the season. The athletic department applied for a medical hardship waiver with the BIG EAST Conference office in order to get back Dunn's season of eligibility. It was approved and Dunn has three years of eligibility remaining, beginning with the 2014-15 season. Dunn missed the first nine games of his freshman season after having surgery on his shoulder in July of 2012. In 25 games in 2012-13, Dunn averaged 5.7 points, 4.8 rebounds and 3.2 assists per game.

Cooley Served As An Assistant For USA Basketball: Head Coach Ed Cooley was one of two assistant coaches for the 2014 USA Basketball Men's U18 National Team at the FIBA Americas U18 Championship. The team captured the gold medal. Cooley worked under former Friar and current Florida Head Coach Billy Donovan, who served as the Head Coach of the U18 team. University of Arizona Head Coach Sean Miller was the other assistant coach. It was Cooley's second time working with USA Basketball. He was a bench coach in 2013 for the U19 Team.

Providence College Basketball: The 2014-15 campaign marks the 88th season of basketball at Providence College. Since the program started in 1926-27, Providence has posted a 1,367-918 mark, good for a .598 winning percentage. The Friars have made the NCAA Tournament 16 times and the National Invitation Tournament on 19 occasions.



Head Coach Ed Cooley



On March 22, 2011, Ed Cooley became the 15th head coach at Providence College. He came to Providence College after spending five seasons as the head coach at Fairfield University.

"When Bob and I sat down with Mike Tranghese and we talked about what we were looking for in our next coach, we quickly agreed that the No. 1 candidate for Providence College is Ed Cooley," Providence College President Fr. Brian Shanley, O.P. said. "I wanted a coach that could teach our players about the game of life. I also wanted a relationship builder and Ed is a relationship builder. He will connect with our players, our fans and the entire state of Rhode

Island. I could not be more thrilled to have Ed Cooley as our basketball coach."

Now in his ninth season as a head coach, Cooley has posted an impressive **158-116 mark (.577)**. Most importantly, he guided the Friars to the 2014 BIG EASTTournament title and their 16th appearance in the NCAA Tournament (2014).

In each of Cooley's eight seasons as a head coach his teams have shown improvement, which is a tribute to his ability to recruit and build a program. His 2014 team was picked to finish sixth in the Preseason BIG EAST Coaches Poll, but overcame losses of personel during the season to finish 10-8 and fourth overall. The Friars went on a run in the league tournament, posting three straight wins, including a thrilling 65-58 victory over No. 14 Creighton in title game. With the win, the Friars earned the league's automatic berth in the NCAA Tournament and made their first trip to the Tournament since 2004.

His 2014 squad was led by senior All-American Bryce Cotton (Tucson, Ariz.). Cotton had an amazing senior season in which he led the BIG EAST in assists (5.8) and finished second in scoring (21.8). He also led the nation in minutes played (39.9). He earned BIG EAST Tournament Most Outstanding Player honors and garnered his second consecutive First Team All-BIG EAST accolade. He finished his career ranked fourth overall in scoring at Providence with 1,975 points. His teammate, senior Kadeem Batts (Boston, Mass.) also was recognized for his stellar play as he was named All-BIG EAST Second Team.

It did not take long for Cooley to turn the Friar fortunes around. In his second season, he led the Friars to a 19-15 record overall and a 9-9 mark in league play. Included in the 9-9 BIG EAST record in 2012-13 was a 7-2 mark over the last nine games of the conference season. That impressive record marked the second best turnaround over the second half of the season in BIG EAST history. He then guided the Friars to the NIT where the squad posted a 2-0 record before losing in the quarterfinals to eventual NIT Champion Baylor.

Leading the way for the Friars in the 2012-13 season were Cotton and Batts. Cotton was named All-BIG EAST First Team after he led the league in scoring. His teammate, Batts was recognized as a co-winner of the league's Most Improved Award and earned All-BIG EAST Honorable Mention accolades.

In his first season at Providence, Cooley led the Friars to a 15-17 mark overall. The team posted an impressive 11-3 mark in non-conference action, which included an 8-0 record at home. In league action, the Friars defeated No. 14/15 Louisville, 90-59. The 31-point win marked the Friars' largest margin of victory ever over a ranked team. The squad also posted a 72-70 win over defending national champion Connecticut.

Two of Cooley's players earned BIG EAST honors in his first season. Point guard Vincent Council was named All-BIG EAST Third Team and one of his first recruits, forward LaDontae Henton earned BIG EAST All-Rookie Team accolades.

Cooley also has been involved with USA Basketball the last two years. In 2013, he served as a court coach during the USA U19 Training Camp for the World Championships. In 2014, Cooley served as an assistant coach for the USA U18 Team which captured a Gold Medal at the FIBA Americas Championship.

Prior to coming to Providence, Cooley guided Fairfield to a school-record 25 wins and a Metro Atlantic Athletic Conference regular season title in 2010-11. He was named the 2011 MAAC Coach of the Year. He also earned United States

Basketball Writers Association (USBWA) District I Coach of the Year honors. His 2011 squad finished the season with a 25-8 mark (15-3 MAAC) and advanced to the second round of the NIT.

In five seasons at Fairfield, Cooley's teams posted a 92-69 mark, including a 58-32 record in MAAC action. Cooley became the first Fairfield head coach to guide the team to a .500 or better mark in MAAC action in each of his first five seasons. In 2009-10, he led the Stags to a 23-11 mark and the team's first postseason berth since 2003. In that win, Fairfield set a NCAA Division I post-season record as the team overcame a 27-point, second-half deficit to defeat George Mason in overtime. For his efforts in 2010, Cooley was the first recipient of the Ben Jobe Award, presented annually to the top minority men's basketball coach in the nation. Prior to taking the Fairfield position, Cooley spent 10 seasons as an assistant coach for Al Skinner. He coached for one season at Rhode Island under Skinner (1996-97) and nine seasons as an assistant at Boston College (1997-06), where the Eagles posted a 175-108 mark and advanced to five NCAA Tournaments and one NIT. Cooley also helped lead the Eagles to the 2001 BIG EAST Tournament title and three BIG EAST regular season titles (2001, 2003 and 2005). In 2004-05, Boston College started the season with a school-record 20 consecutive wins. In 2005-06, the Eagles advanced to the Atlantic Coast Conference championship game against Duke. At BC, Cooley was instrumental in the recruitment of Troy Bell, a two-time BIG EAST Player of the Year. Bell also went on to play professional basketball after leaving Boston College, which included a stint in the NBA with the Memphis Grizzlies.

A 1994 graduate of Stonehill College, where he was a three-time captain for the basketball team, Cooley began his coaching career at UMass-Dartmouth. He helped lead UMass-Dartmouth to a 25-4 mark and a No. 3 national ranking (1994-95). He returned to his alma mater, Stonehill, and served as an assistant coach for one season (1995-96) before joining Skinner's staff at URI. Cooley, a native of Providence, attended Central High School and earned two Rhode Island High School Player of the Year honors. He also did a post-graduate year (1988-89) at New Hampton Prep. before attending Stonehill. He and his wife, Nurys, have one daughter, Olivia, and one son, Isaiah.

What They Are Saying About Ed Cooley

"I love him. He was so classy when he was going to leave Fairfield. He called my wife and me and wanted to explain. I told him there was no explanation needed. This is a great place for him. He did a home visit with us and he's just a good guy. That's going to be a strong suit for him. I think he'll do a terrific job. He's going to be able to recruit, which is so important, and he knows the type of player he needs to win."

--- Doc Rivers, Los Angeles Clippers Head Coach

"Ed Cooley has an infectious personality, a driving spirit to work hard and win, and is one of the warmest people you'll meet. You can scour the country and find plenty of hometown success stories of coaches coming back to their alma maters or places where they grew up. But there will be few that can match the authenticity of Cooley and Providence."

--- Andy Katz, ESPN.com Senior College Basketball Writer

"Ed Cooley has invigorated an entire city with his enthusiasm and his infectious personality has paid immediate dividends. There is a palpable buzz throughout the Northeast surrounding the Providence program and it started the day Cooley had his inaugural press conference. A Providence native, the boisterous head coach is constantly juggling recruiting calls, speaking engagements, and anything else it will take to make his hometown school one of the elite programs in the BIG EAST. It's all part of a daily grind that Cooley wouldn't trade for anything."

---Jon Rothstein, CBS Sports Network

"Some coaches just take jobs in college basketball, while some are made for their jobs. Ed Cooley is made for Friartown. He knows the state, he loves the city and he's succeeded in New England recruiting his entire career. This is his dream job and he's never thought about another one. When you talk to other head coaches in the BIG EAST, the underlying theme about him remains the same -- the guy was born to coach at Providence"

--- Vin Parise, Fox Sports 1 & Cox Sports Television



Head Coach Ed Cooley

Fourth Year at PC:	9-3/0-0
Third Year at PC:	23-12/10-8
Second Year at PC:	19-15/9-9
First Year at PC:	15-17/4-14
Overall at PC:	66-47
Overall at Fairfield:	92-69
9-Year CAREER:	158-116
BIG EAST TOURNAMENT:	3-2
BIG EAST LEAGUE GAMES:	23-31
NON-LEAGUE GAMES AT PC:	42-15
NCAA TOURNAMENT:	0-1 (2014)
NIT:	4-3 (2011, 2013)

2013-14 (23-12/10-8)... Team posted a 23-12 mark and earned most wins since 1997...Captured its second BIG EAST Tournament title and first since 1994...Advanced to the NCAA Tourney for 16th time overall and first since 2004 before losing to No. 6 seed North Carolina, 79-77...Posted a 10-8 mark in BIG EAST play and finished fourth...Most wins in BIG EAST since 2009.

2012-13 (19-15/9-9)... Team recorded a 19-15 record overall and a 9-9 mark in BIG EAST play...Team posted a 7-2 mark in the last nine league games, which was the second best turnaround over the second half of the season in conference history...The team posted a 2-1 mark in the NIT and advanced to the quarterfinals before being eliminated by eventual NIT Champion Baylor... Team earned its first post season win since 2003.

2011-12 (15-17/4-14)... Team recorded an 11-3 record in non-conference action, including an 8-0 mark at home... Squad defeated No. 14/15 Louisville, 90-59, which marked the team's largest margin of victory ever over a ranked squad.

2010-11 (25-8/15-3)...Team posted a school-record 25 wins overall and a record 15 victories in conference action... Captured the MAAC regular season title...Advanced to the NIT and posted a 1-1 mark...Named MAAC Coach of the Year... Earned USBWA District 1 Coach of the Year.

2009-10 (23-11/13-5)...Team's 23 wins were second highest in program's history...Became the first Fairfield coach to post a .500 or better record in MAAC action in each of his first four seasons...Team's 13 MAAC wins tied for tops all-time at Fairfield...Led the Stags to their first post-season win in more than 30 years...Team set an NCAA Div. 1 post-season record when it overcame a 27-point second half deficit to defeat George Mason in OT...Earned the Ben Jobe Award as the top minority men's basketball coach in the nation.

2008-09 (17-15/9-9)...Led the Stags to their first winning record since 2004...Team also finished tied for fourth in league play.

2007-08 (14-16/11-7)...Led the Stags to an 11-7 mark in MAAC action and a fifth-place finish...lt marked the team's second straight winning record in conference action...Team posted a seven-game winning streak, the longest in 20 years (1986-87).

The Gooley Facts File Full Name Ed Cooley	Coaching 2011 -	J Experience Head Coach, Providence College N.T. N.C.AA	Record 66-47						
	2014	Assistant Coach, USA Basketball U18 Tea	m						
Date of Birth September 10, 1969	2013	Gold Medal, FIBA America Championship Court Coach, USA Basketball U19 Team Training Camp, FIBA World Championshi							
Place of Birth	2006-11	Head Coach, Fairfield University NIT, CIT	92-69						
Providence, R.I.	1997-06	Assistant Coach, Boston College NCAA five times	175-108						
Family Wife, Nurys; Daughter, Olivia;	1996-97	Assistant Coach, Rhode Island NCAA	20-10						
Son, Isaiah	1995-96 1994-95		16-10 25-4						
High School Central High School (R.I.) '88 New Hampton Prep. (N.H.) '89 College	Coaching Honors 2014 - Rhode Island Coach of the Year 2011 - Metro Atlantic Athletic Conf. Coach of the Year 2011 - U.S. Basketball Writers District 1 Coach of the Year 2010 - Ben Jobe Award, National Coach of the Year								
Stonehill '94, Major - History	2010 - Be	in Jobe Award, National Coach of the re	aı						

ED CO	ED COOLEY COACHING RECORD												
YEAR	SCHOOL	RECORD	PCT	CONF. REC.	FINISH	TOUR.	R. POST SE						
2006-07	Fairfield	13-19	.406	10-8 (.556)	5th-Tied	0-1							
2007-08	Fairfield	14-16	.467	11-7 (.611)	5th-Tied	0-1							
2008-09	Fairfield	17-15	.531	9-9 (.500)	4th-Tied	1-1							
2009-10	Fairfield	23-11	.676	13-5 (.722)	2nd	2-1	CIT	1-1					
2010-11	Fairfield	25-8	.758	15-3 (.833)	1st	1-1	NIT	1-1					
2011-12	Providence	15-17	.469	4-14 (.222)	15th	0-1							
2012-13	Providence	19-15	.559	9-9 (.500)	8th-Tied	0-1	NIT	2-1					
2013-14	Providence	23-12	.657	10-8 (.556)	4th	3-0 - Champs.	NCAA	0-1					
2014-15	Providence	9-3	.750	0-0									
Career	9 years	158-116	.577	81-63 (.563)	One Title	7-7 One Title		4-4					

	_	
COOLEY VS. OPPONENTS (158-11)	6 577)	
Team	W.	L
Albany	1	0
American (AH)	3	1
Army	2	0
Austin Peay	1	0
Baylor Binghamton	1	0
Boston College	2	3
Brown	2	2
Bryant	2	0
Butler	2 10	0
Canisius Cen. Arkansas	10	0
Central Connecticut	1	0
Charlotte	1	0
Chattanooga	1	0
Cincinnati Colgate	1	3
Colorado State	1	0
Connecticut	1	4
Creighton	2	2
DePaul	3	1
Drexel Fairfield	2	0
Fairleigh Dickinson	1	0
Florida A&M	1	0
Florida State	1	0
Fordham	2	1
George Mason	1	0
Georgetown Hofstra	1	6 2
Holy Cross	5	2
Howard	2	0
lona	6	4
Iowa State	0	1
Kent State Kentucky	0	1
La Salle	1	0
Loyola	8	4
Loyola-Chicago	0	1
Louisville	1	1
Maine Manhattan	1 8	0
Marist	8	4
Marquette	1	3
Massachusetts	1	2
Maryland	0	2
Memphis Mississippi	0	1
Mississippi State	1	0
Missouri	0	1
Navy	1	0
New Hampshire Niagara	1 6	0 5
Norfolk State	1	0
Northern Iowa	0	1
North Carolina	0	1
Notre Dame	2	1
NJIT Penn State	1	0
Pittsburgh	0	2
Providence	0	1
Rhode Island	4	1
Rider Robert Morris	3 1	7 0
Rutgers	2	1
Sacred Heart	4	0
Saint Joseph's	0	3
Saint Peter's	10	1
Savannah State University Seton Hall	1	0
Siena	4	8
South Carolina	1	0
Southern	1	0
St. Francis N.Y.	2	1
St. John's Stony Brook	1	0
Syracuse	0	4
ÚNC Asheville	1	0
USF	1	2
Vanderbilt Vermont	1	0
Villanova	2	3
Virginia Tech	0	1
Wake Forest	0	1
West Virginia	0	1
William and Mary Xavier	1	1
Yale	2	<u> 1</u>
Total	158	116



The Roster

ALPHABETICAL	ROSTER					
NO.	NAME	YEAR	POS	HGT	WGT	HOMETOWN/LAST TEAM
22	Ted Bancroft	Gr.	G	6-6	215	Marion, Mass./Bishop Stang High School '10
0	Ben Bentil	Fr.	F	6-8	230	Wilmington, Del./St. Andrew's School '14
5	Rodney Bullock	Fr.	F	6-7	220	Hampton, Va./Kecoughtan High School '13
24	Kyron Cartwright	Fr.	G	5-11	185	Compton, Calif./Compton High School '14
14	Tyree Chambers	Fr.	G	6-2	182	Bayreuth, Germany/Medi Bayreuth '14
13	Paschal Chukwu	Fr.	C	7-2	226	Westport, Conn./Fairfield Prep '14
33	Carson Desrosiers	Sr.	C	7-0	250	Windham, N.H./Central Catholic '10/Wake Forest
3	Kris Dunn	So.	G	6-3	205	New London, Conn./New London High School '12
25	Tyler Harris	Jr.	F	6-9	223	Dix Hills, N.Y./St. Benedict's Prep '11/NC State
23	LaDontae Henton	Sr.	F	6-6	215	Lansing, Mich./Eastern High School '11
21	Jalen Lindsey	Fr.	G	6-7	195	Murfreesboro, Tenn./Huntington Prep '14
32	Junior Lomomba	So.	G	6-5	200	Montreal, Quebec/Madison Memorial '12/Cleveland State
34	Tom Planek	Fr.	F	6-6	195	Oak Park, Ill./Fenwick High School '14
12	Casey Woodring	So.	G	6-2	180	Darien, Conn./Cushing Academy '13
NUMERICAL RO	STER					
NO.	NAME	YEAR	POS	HGT	WGT	HOMETOWN/LAST TEAM
0	Ben Bentil	Fr.	F	6-8	230	Wilmington, Del./St. Andrew's School '14
3	Kris Dunn	So.	G	6-3	205	New London, Conn./New London High School '12
5	Rodney Bullock	Fr.	F	6-7	220	Hampton, Va./Kecoughtan High School '13
12	Casey Woodring	So.	G	6-2	180	Darien, Conn./Cushing Academy '13
13	Paschal Chukwu	Fr.	C	7-2	226	Westport, Conn./Fairfield Prep '14
14	Tyree Chambers	Fr.	G	6-2	182	Bayreuth, Germany/Medi Bayreuth '14
21	Jalen Lindsey	Fr.	G	6-7	195	Murfreesboro, Tenn./Huntington Prep '14
22	Ted Bancroft	Gr.	G	6-6	215	Marion, Mass./Bishop Stang High School '10
23	LaDontae Henton	Sr.	F	6-6	215	Lansing, Mich./Eastern High School '11
24	Kyron Cartwright	Fr.	G	5-11	185	Compton, Calif./Compton High School '14
25	Tyler Harris	Jr.	F	6-9	223	Dix Hills, N.Y./St. Benedict's Prep '11/NC State
32	Junior Lomomba	So.	G	6-5	200	Montreal, Quebec/Madison Memorial '12/Cleveland State
33	Carson Desrosiers	Sr.	C	7-0	250	Windham, N.H./Central Catholic '10/Wake Forest
34	Tom Planek	Fr.	F	6-6	195	Oak Park, Ill./Fenwick High School '14

Head Coach:

Associate Head Coaches:

Assistant Coach:

Coordinator of Basketball Operations:

Associate Director of Player Development and Video Ops.:

Strength Coach: Athletic Trainer: Ed Cooley (Stonehill '94) Andre LaFleur (Northeastern '87)

Bob Simon (Eastern Michigan '89) Brian Blaney (Roanoke College '94)

Mike Jackson (Detroit '95)

Kevin Kurbec (Providence '02)

Kenneth White John Rock

Friars By Class: (Sr./Jr./So./Fr.)

Graduate Student (1): Ted Bancroft

Seniors (2): Carson Desrosiers, LaDontae Henton

Juniors (1): Tyler Harris

Sophomores (3): Kris Dunn, Junior Lomomba, Casey Woodring

Freshmen (7): Ben Bentil, Rodney Bullock, Kyron Cartwright, Tyree Chambers, Paschal Chukwu, Jalen Lindsey, Tom Planek



Ted Bancroft



Ted Bancroft #22 Graduate Student G

215

6-6

Marion, Mass./Bishop Stang High School '10

2014-15: Recorded two rebounds versus Binghamton (11/17/14)...Was 2-3 from three-point territory versus Navy (11/20/14)... Registered six points as he made two three pointers versus Florida State (11/22/14)... Scored nine points and grabbed six rebounds versus Yale (11/28/14)...

2013-14: Played 10 minutes versus Boston College (11/8/13)...Grabbed two rebounds versus Vanderbilt (11/22/13)...Scored five points and made two steals versus Seton Hall (12/31/13)...Scored two points and grabbed two rebounds versus #20 Creighton (1/18/14)...Grabbed one rebound in four minutes off the bench versus Seton Hall in BIG EAST Semifinals (3/14/14).

2012-13: Played 11 minutes versus NJIT (11/10/12)...Scored three points and grabbed five rebounds versus Bryant (11/12/12)... Played 11 minutes versus UMass (11/15/12)...Made his first career start and registered three points, six rebounds and three assists in 45 minutes of action versus Penn State (11/16/12)...Registered two rebounds and one steal versus UNC Asheville (11/18/12)... Recorded two rebounds, one assist and one steal versus Fairfield (11/23/12)...Scored four points, grabbed seven rebounds, recorded two assists and registered two blocks versus Mississippi State (12/1/12)...Scored three points and had one assist versus Colgate

 $(12/18/12)... Grabbed\ three\ rebounds\ at\ Marquette\ (1/26/13)... Scored\ two\ points\ and\ grabbed\ eight\ rebounds\ versus\ UConn\ (1/31/13)... Earned\ the\ team's\ hustle\ award.$

2011-12: Recorded one rebound in four games, Northern Iowa (11/26), Bryant (12/10), Cincinnati (2/15) and Seton Hall (3/6)... Also recorded one assist against Brown (12/5).

2010-11: Played his first game in a win against CCSU (11/29/10) recording one rebound and one steal...Recorded two points and one rebound against Brown (12/06/10)... Played one other game against West Virginia.

HIGH SCHOOL: Played at Bishop Stang High School...Averaged 17 points, 12 rebounds and two assists per game as a senior...Recorded a career high of 28 points and 18 rebounds...Served as a team captain in 2010....Played for the Cape Cod Crossovers AAU Team in 2009...Was a National Honor Society student...As a senior, captured the Massachusetts Sectional Championship in golf and finished third in the state.

PROFILE

Name: Edward J. Bancroft Birthdate: August 5, 1992

Major: Accounting '14 (BS), MBA '15

Family: Son of Edward and Patricia Bancroft. Has one brother, Andrew and two sisters, Hilary and Caroline.

Favorite Team: Boston Celtics Favorite Athlete: Nate Robinson Favorite Movie: Happy Gilmore Favorite Food: Chicken Parmesan Favorite Book: Fahrenheit 451

AT PROVIDENCE OVERALL STATS

			Tot	aı	3-PO	int	Rebound		Rebounds								
Year	GP-GS	Min/Avg	FG-FGA	Pct	FG-FGA	Pct	FT-FTA	Pct	Off-Def	Tot	Avg	PF-FO	Ast	TO	Blk	Stl	Pts/Avg
2010-11	3-0	8/2.7	1-5	.200	0-3	.000	0-0	.000	0-2	2	0.7	1-0	0	1	0	1	2/0.7
2011-12	9-0	27/3.0	0-7	.000	0-6	.000	0-0	.000	0-4	4	0.4	5-0	1	3	0	0	0/0.0
2012-13	30-2	279/9.3	8-28	.286	2-13	.154	2-7	.286	21-22	43	1.4	31-0	10	15	2	14	20/0.7
2013-14	30-0	158/5.3	4-13	.308	1-9	.111	3-8	.375	4-16	20	0.7	24-0	3	3	0	9	12/0.4
2014-15	9-0	43/4.8	6-10	.600	5-9	.556	4-7	.571	2-9	11	1.2	3-0	2	1	1	1	21/2.3
TOTAL	81-2	515/6.4	19-63	.302	8-40	.200	9-22	.409	27-53	80	1.0	64-0	16	23	3	25	55/0.7

CAREER HIGHS				
TED BANCROFT	OVERAL	L	BIG EAS	Т
MINUTES	45	Penn State (11/16/12)	24	UConn (1/31/13)
POINTS	9	Yale (11/28/14)	5	Seton Hall (12/31/13)
REBOUNDS	8	UConn (1/31/13)	8	UConn (1/31/13)
FIELD GOALS	2	Five times	2	Seton Hall (12/31/13)
FG ATTEMPTS	7	Mississippi State (12/1/12)	5	UConn (1/31/13)
FG PCT.	1.000	Four times	1.000	Twice
FREETHROWS	4	Yale (11/28/14)	1	Twice
FT ATTEMPTS	7	Yale (11/28/14)	2	Three times
FT PCT	.571	Yale (11/28/14)		
3PT	2	Twice	1	Seton Hall (12/31/13)
3PT FGA	3	Three Times		2 Notre Dame (2/16/13)
3PT FG%	1.000	Four times	1.000	Seton Hall (12/31/13)
ASSISTS	3	Penn State (11/16/12)	1	Three times
TURNOVERS	3	Penn State (11/16/12)	2	UConn (1/31/13)
BLOCKS	2	Mississippi State (12/1/12)		
STEALS	2	Five Times	2	Twice



Ted Bancroft

Ted Bancroft Career Game-By-Game... 2010-11...

DATE	OPP.	SCORE	POINTS	REB.	ASST.	STEALS
11/29/10	CCSU	W-92-57	0	1	0	1
12/06/10	Brown	W-91-64	2	1	0	0
2/27/11	West Virginia	L-66-87	0	0	0	0
		Totals	0.7 ppg	0.7 rpg	0.0 apg	0.3 spg

2011-12...

	A == ***					
DATE	OPP.	SCORE	POINTS	REB.	ASST.	STEALS
11/19/11	Florida A&M	W-87-65	0	0	0	0
11/26/11	vs. Northern Iowa	L-79-62	0	1	0	0
12/5/11	Brown	W-80-49	0	0	1	0
12/10/11	Bryant	W-72-61	0	1	0	0
12/20/11	New Hampshire	W-67-52	0	0	0	0
12/23/11	at Rhode Island	W-80-62	0	0	0	0
2/15/12	at Cincinnati	L-81-66	0	1	0	0
2/18/12	#10 Georgetown	L63-53	0	0	0	0
3/6/12	Seton Hall	L-79-47	0	1	0	0
			0	4	1	0
		Totals	0.0 ppg	0.4 rpg	0.1 apg	0.0 spg

2012-	·13					
DATE	OPP.	SCORE	POINTS	REB.	ASST.	STEALS
11/10/12	NJIT	W-64-63	0	0	0	0
11/12/12	Bryant	W-81-49	3	5	1	2
11/15/12	vs. UMass	L-77-75	0	1	0	0
11/16/12	vs. Penn State	L-55-52 OT	3	6	3	2
11/18/12	vs. UNC Asheville	W-72-67	0	2	0	1
11/23/12	Fairfield	W-66-47	0	2	1	1
11/27/12	Holy Cross	W-61-42	0	0	0	0
12/1/12	Mississippi State	W-73-63	4	7	2	1
12/6/12	Rhode Island	W-72-57	0	3	0	1
12/18/12	Colgate	W-79-45	3	0	1	0
12/22/12	at Boston College	L-71-68	0	3	0	0
12/28/18	at Brown	L-69-68	0	0	0	0
1/5/13	DePaul	L-83-73	0	0	0	2
1/13/13	at Seton Hall	W-67-55	0	0	0	0
1/16/13	at Georgetown	L-74-65	0	0	0	0
1/19/13	Villanova	W-69-66	0	0	0	0
1/22/13	Pittsburgh	L-68-64	0	0	0	1
1/26/13	at Marquette	L-81-71	1	3	0	1
1/31/13	UConn	L-82-79 OT	2	8	1	1
2/3/13	at Villanova	W-55-52	0	0	0	0
2/6/13	#17 Cincinnati	W-54-50	0	0	0	0
2/13/13	at USF	W-76-66	0	1	1	0
2/16/13	#21 Notre Dame	W-71-54	0	0	0	0
2/20/13	at #8 Syracuse	L-84-59	2	0	0	0
3/5/13	Seton Hall	W-76-66	0	0	0	0
3/9/13	at UConn	L-63-59 OT	0	0	0	0
3/13/13	vs. Cincinnati	L-61-44	0	0	0	0
3/20/13	Charlotte - NIT	W-75-66	2	1	0	0
3/25/13	Robert Morris - NIT	W-77-68	0	1	0	0
3/27/13	at Baylor - NIT	L-79-68	0	0	0	1
			20	43	10	14
		Totals	0.7 ppg	1.4 rpg	0.33 apg	0.47 spg

2013-	1./					
		CCORE	DOINTS	DED	ACCT	CTEALC
DATE	OPP.	SCORE	POINTS	REB.	ASST.	STEALS
11/8/13	Boston College	W-82-78 OT W-73-69	1 0	0	0	0 0
11/13/13	Brown		-	5		
11/16/13	Marist	W-93-48	0		0	1
11/18/13 11/22/13		W-70-49 W-67-60	0	0 2	0 0	1 0
			0	0	0	0
11/25/13	. ,	L-56-52	-	2	0	-
11/29/13		W-78-69	0	0	0	0
12/1/13	vs. #3 Kentucky	L-79-65	-	-	-	0
12/5/13	at Rhode Island Yale	W-50-49	0	0	0	0
12/17/13	Maine	W-76-74 W-94-70	0	0 1	0	0 2
12/21/13			5			2
12/31/13	Seton Hall at #11 Villanova	L-81-80 2OT L-91-61	2	0 2	0 0	0
1/5/14 1/8/14	Georgetown	W-70-52	0	1	0	0
1/0/14		W-81-68	2	2	1	1
1/16/14	#20 Creighton Butler	W-65-56	0	0	0	0
1/21/14	Xavier	W-81-72	0	0	0	0
1/23/14	at Marguette	L-61-50	0	2	0	1
2/1/14	at Marquette at DePaul	W-77-72	0	0	0	0
2/1/14	St. John's	L-86-76	0	0	0	0
2/8/14	at Xavier	L-59-53	0	0	0	0
2/10/14	at Georgetown	L-83-71	1	0	0	0
2/15/14	DePaul	W-84-61	0	1	1	0
2/13/14	#9 Villanova	L-82-79 2OT	0	0	0	0
2/28/14	at Butler	W-87-81	0	1	0	0
3/4/14	Marguette	W-81-80 2OT	0	0	0	1
3/8/14	at #13 Creighton	L-88-73	0	0	1	0
3/13/14	vs. St. John's	W-79-74	0	0	0	0
3/14/14	vs. Seton Hall	W-80-74	0	1	0	0
3/21/14	vs. N. Carolina - NC		0	0	0	0
			12	20	3	9
		Totals	0.4	0.7	0.1	0.3
2014-	15					
DATE	OPP.	SCORE	POINTS	REB.	ASST.	STEALS
11/15/14	Binghamton	W-66-45	0	2	0	0
11/20/14		W-88-51	6	1	0	0
11/22/14	Vs. Florida State	W-80-54	6	0	0	0
11/23/14	Vs. Notre Dame	W-75-74	0	0	0	0
11/28/14	Yale	W-72-66	9	6	1	1
12/5/14	at Boston College	L-69-60	0	0	1	0
12/8/14	Brown	L-77-67	0	1	0	0
12/13/14	Stony Brook	W-79-61	0	1	0	0
12/20/14	UMass	W-85-65	0	0	0	0
			21	11	2	1
		Totals	2.3 ppg	1.2 rpg	0.2 apg	0.1 spg



Carson Desrosiers



Carson Desrosiers #33

Windham, N.H./Central Catholic '10/Wake Forest

2014-15: Scored four points and grabbed three rebounds versus Albany (11/15/14)...Scored eight points and grabbed 10 rebounds versus Binghamton (11/17/14)...Scored six points and had three blocks versus Navy (11/20/14)...Registered nine points and six rebounds versus Florida State (11/23/14)...Scored six points, blocked four shots and grabbed three rebounds versus Yale (11/28/14)...Scored 10 points and grabbed four rebounds at No. 1 Kentucky (11/30/14)...Scored 15 points and grabbed six rebounds at Boston College (12/5/14)...Scored six points and blocked five shots versus Brown (12/8/14)...Scored eight points and blocked six shots versus Stony Brook (12/13/14)...Scored 10 points and grabbed nine rebounds versus UMass (12/120/14)...

2013-14: Scored seven points and grabbed five rebounds versus Boston College (11/8/13)...Scored nine points and recorded eight rebounds versus Brown (11/13/13)...Scored six points, grabbed eight rebounds and recorded five blocks versus Vermont (11/18/13)...Scored five points, grabbed six rebounds and made four blocks versus Vanderbilt (11/22/13)...Scored seven points, grabbed six rebounds and made six blocks versus La Salle (11/24/13)...Scored seven points, grabbed four rebounds and blocked three shots versus #3 Kentucky (12/11/13)...Scored three points and grabbed six rebounds at Rhode Island (12/5/13)...Scored four points and grabbed six rebounds versus \$421 (12/17/13)...Scored three points and five rebounds versus #23 UMass (12/28/13)...Scored four points and grabbed six rebounds versus \$421 (12/17/13)...Scored four points, grabbed five rebounds and made two blocks at \$1. John's (1/16/14)...Scored four points, grabbed five rebounds and made two blocks at \$1. John's (1/16/14)...Scored four points, grabbed six rebounds and made four blocks versus \$2. John's (1/16/14)...Scored four points, grabbed six rebounds and made four blocks versus \$2. John's (1/16/14)...Scored four points, grabbed six rebounds and made four blocks versus \$2. John's (1/16/14)...Scored four points, grabbed six rebounds and made four blocks versus \$2. John's (1/16/14)...Scored four points, grabbed six rebounds and hat fee points, grabbed 11 rebounds and three points, grabbed 11 rebounds and five blocks versus St. John's (1/16/14)...Scored four points, grabbed five rebounds and five blocks versus St. John's (1/16/14)...Scored 12 points and grabbed five rebounds and five blocks versus St. John's (1/16/14)...Scored 12 points and grabbed five rebounds and five blocks versus St. John's (1/16/14)...Scored tour points, grabbed 11 rebounds and had four blocks versus St. John's (1/16/14)...Scored eight points, grabbed 10 rebounds and had four blocks versus St. John's (1/16/14)...Scored eight points, grabbed 10 rebounds and had four blocks versus St.

2012-13: Not eligible to play due to NCAA transfer rules.

AT WAKE FOREST (2011-12): Registered eight points, 10 rebounds and eight blocks versus Loyola (Md.) (11/11/11)... Registered four points, six rebounds, three assists and three blocks versus Georgia Southern (11/16/11)... Scored four points and grabbed four rebounds versus North Carolina Central (11/20/11)... Scored eight points and grabbed four rebounds versus Texas Tech (11/27/11)... Stored eight points and 12 rebounds at Nebraska (11/30/11)... Registered seven points, four rebounds and three blocks at High Points (12/7/11)... Scored eight points and grabbed three rebounds at Seton Hall (12/10/11)... Registered a double-double with 10 points and 11 rebounds versus UNCW (12/21/11)... Scored eight points and grabbed 10 rebounds versus Yale (12/29/11)... Scored two points and had eight boards at Boston College (1/21/12)... Registered seven points and four rebounds versus North Carolina (1/31/12)... Scored six points and grabbed six rebounds at Virginia (2/8/12)... Registered 13 points and seven boards and two assists versus Boston College (2/25/12)... Scored 10 points and grabbed five rebounds versus Duke (2/28/12)... Registered in points, four blocks, one rebound and one assist at Georgia Tech (3/3/12)... Led the team and ranked fourth in the ACC and 47th nationally in blocks per game in 2012... Ranked third on the team in rebounding...In ACC play, averaged 4.3 points, 3.4 rebounds and 1.4 blocks in 17.2 minutes per game... Ranked eighth in the ACC in blocks during conference play.

AT WAKE FOREST (2010-11): Made his collegiate start versus Stetson (11/12/10)....Scored six points and grabbed three rebounds versus Hampton (11/15/10).... Registered five points, three boards and five blocks versus VCU (11/16/10)....Scored four points and grabbed three rebounds at Elon on 11/20/10... Scored 10 points including 6-6 from the line and grabbed six rebounds versus Winthrop (11/22/10)... Scored seven points and grabbed four rebounds versus Marist (11/23/10)... Registered six points and three rebounds versus lowa (11/30/10)... Scored four points and grabbed three rebounds versus Holy Cross (12/4/10)... Registered four points and three boards versus Presbyterian (12/21/10)... Registered five points, two rebounds and five blocks versus High Point (1/5/11)... Scored six points and grabbed seven rebounds at North Carolina State (1/8/11)... Registered five points, nine rebounds and seven blocks versus Maryland o(1/2/11)... Scored three points and grabbed five rebounds at Georgia Tech (1/19/11)... Registered five points, four boards and two assists versus Duke (1/22/11)... Scored 11 points, grabbed five rebounds, dished out three assists and had four blocks at Maryland (2/5/11)... Registered six points, six rebounds and two blocks versus North Carolina State (2/13/11)... Scored seven points, grabbed two rebounds and had three blocks at Boston College (3/6/11)... Totaled 52 blocks on the year, the second-most ever for a Wake Forest freshman, trailing only Tim Duncan's 124 in 1994... Ranked sixth in the ACC and 85th nationally in blocks per game (1.7)...Ranked fifth in the ACC in the ACC and 85th nationally in blocks per game (1.7)... Registered five points, six rebounds and two games (2.0 bpg)...Ranked second among ACC freshmen in blocks... In two games against Maryland on Jan. 12 were one shy of Duncan's school freshman record... Received the team's Skip Prosser Award... Received the school's King Fisher Society Student-Athlete of the Week Award on March 11.

HIGH SCHOOL: Attended Central Catholic High School in Lawrence, Massachusetts...Led the Red Raiders to the Massachusetts Division I state title as a sophomore in 2007-08 and as a senior in 2009-10... Averaged 16.6 points, 13.5 rebounds, 6.5 blocks and shot 52.9 percent from the floor his senior year...Ranked No. 9 center and No. 41 overall prospect according to Scout.com and No. 5 center and No. 81 overall according to Rivals.com following his senior season...ESPN listed him as a No. 5 center and No. 64 overall prospect and top-rated recruit out of New Hampshire...Played for the Mass Rivals AAU program.

CAREERINGIA

Hampshire	Played t	or the Mass Riv	als AAU pro	gram.													
Favorite Te Favorite At Favorite Fo Favorite Bo Biggest Thi	October 2 ory n of Andre am: Boston hletes: Kev od: Seafoc ooks: Into t rill in Sport	5, 1991 w and Debi De n Celtics vin Garnett, Rya	an Anderson st Season ne 17th Celtic				endall										
			Tot	al	3-Pc	int			Rebour	nds							
Year	GP-GS	Min/Avg	FG-FGA	Pct	FG-FGA	Pct	FT-FTA	Pct	Off-Def	Tot	Avg	PF-FO	Ast	TO	Blk	stl	Pts/Avg
2010-11	31-22	592/19.1	48-122	.393	5-18	.278	24-34	.706	27-72	99	3.2	59-0	22	27	52	8	125/4.0
2011-12	31-16	670/21.6	56-127	.441	12-35	.343	26-43	.605	22-113	135	4.4	77-4	23	23	60	13	150/4.8
TOTAL.	62-38	1262/20 4	104-249	418	17-53	321	50-77	649	49-185	234	3 8	136-4	45	50	112	21	275/4 4

AT PROVIDENCE OVERALL STATS

			Tot	aı	3-Point		Rebounds											
Year	GP-GS	Min/Avg	FG-FGA	Pct	FG-FGA	Pct	FT-FTA	Pct	Off-Def	Tot	Avg	PF-FO	Ast	TO	Blk	stl	Pts/Avg	
2013-14	34-0	676/19.9	46-102	.451	1-4	.250	31-46	.674	47-117	164	4.8	96-3	20	25	82	15	124/3.6	
2014-15	12-12	302/25.2	28-62	.452	5-7	.714	26-37	.703	23-38	61	5.1	30-0	9	15	32	7	87/7.3	
TOTAL	46-12	978/21.3	74-164	. 451	6-11	. 545	57-83	. 687	70-155	225	4.9	126-3	29	40	114	22	211/4.6	

CAREER HIGHS				
CARSON DESROSIERS		OVERALL		BIG EAST
MINUTES	36	Nebraska (11/30/11)	30	Marquette (3/4/14)
POINTS	15	Boston College (12/5/14)	12	DePaul (2/15/14)
REBOUNDS	12	Nebraska (11/30/11)	11	Xavier (2/8/14)
FIELD GOALS	6	Boston College (12/5/14)	4	DePaul (2/15/14)
FG ATTEMPTS	11	Yale (12/29/11)	5	Georgetown (2/10/14)
FG PCT.	1.000	Eight Times	1.000	Four times
FREE THROWS	6	Twice	4	Twice
FT ATTEMPTS	8	Yale (11/28/14)	6	Seton Hall (12/31/13)
FT PCT	1.000	22 Times	1.000	Twice
3PT	3	Boston College (2/25/12)		
3PT FGA	4	Five Times		
3PT FG%	1.000	Seven Times		
ASSISTS	4	Notre Dame (11/23/14)	2	Twice
TURNOVERS	4	Twice	2	DePaul (2/15/14)
BLOCKS	8	Loyola (Md.) (11/11/11)	6	Xavier (1/25/14)
STEALS	2	Five times	2	Villanova (1/5/14)



Carson Desrosiers

Carson Desrosiers Career Game-By-Game...

2010-11...

DATE	OPP.	SCORE	POINTS	REB.	ASST.	STEALS
11/12/10	Stetson	L-89-79	0	1	1	0
11/15/10	Hampton	W-63-56	6	3	0	1
11/16/10	VCU	L-90-69	5	3	1	0
11/20/10	at Elon	W-89-70	4	3	0	0
11/22/10	Winthrop	L-83-74	10	6	1	0
11/23/10	Marist	W-81-59	7	4	0	0
11/30/10	lowa	W-76-73	6	3	1	0
12/4/10	Holy Cross	W-75-64	4	3	0	0
12/12/10	at UNCW	L-81-69	2	2	0	0
12/15/10	UNCG	W-69-67	1	3	0	1
12/18/10		L-83-75	0	1	0	0
12/21/10		L-66-64	4	3	0	0
12/29/10		L-90-74	dnp			
1/2/11	Gonzaga	L-73-63	0	4	0	0
1/5/11	High Point	W-79-63	8	2	1	1
1/8/11	at N.C. State	L-90-69	6	7	1	0
1/12/11	Maryland	L-74-55	5	9	2	0
1/15/11	at Virginia Tech	L-94-65	2	2	2	0
1/19/11	at Georgia Tech	L-74-39	3	5	1	0
1/22/11	Duke	L-83-59	5	4	2	0
1/29/11	Virginia	W-76-71	5	2	0	0
2/1/11	at Florida State	L-85-61	2	2	0	1
2/5/11	at Maryland	L-91-70	11	5	3	0
2/9/11	Miami	L-74-73	5	0	1	1
2/13/11	N.C. State	L-80-55	6	6	1	0
2/15/11	at North Carolina	L-78-64	0	4	0	0
2/19/11	Florida State	L-84-66	2	3	2	0
2/22/11	Virginia Tech	L-76-62	1	0	0	0
2/26/11	at Clemson	L-63-49	4	3	0	1
3/3/11	Georgia Tech	L-80-54	2	2	0	0
3/6/11	at Boston College	L-84-68	7	2	2	1
3/10/11	vs. Boston College	L-81-67	2	2	0	1
			125	99	22	8
		Totals	4.0 ppg	3.2 rpg	.7 apg	.3 spg

2011-12...

DATE	OPP.	SCORE	POINTS	REB.	ASST.	STEALS
11/11/11	Loyola (Md.)	W-75-63	8	10	1	1
11/16/11	Georgia Sothern	W-81-72	4	6	3	0
11/20/11	N.C. Central	W-93-79	4	4	1	0
11/24/11	vs. Dayton	L-80-76	2	3	1	1
11/25/11	vs. Arizona State	L-84-56	8	4	0	1
11/27/11	vs. Texas Tech	W-70-61	4	4	0	1
11/30/11	at Nebraska	W-55-53	13	12	0	0
12/3/11	Richmond	L-70-62	3	1	1	0
12/7/11	at High Point	W-87-83	7	4	1	0
12/10/11	at Seton Hall	L-68-54	8	3	1	1
12/18/11	Gardner-Webb	W-67-59	0	5	1	0
12/21/11	UNCW	W-87-78	10	11	1	1
12/29/11	Yale	W-72-71	8	10	0	0
1/2/11	Wofford	L-56-52	0	2	1	0
1/7/11	Virginia Tech	W-58-55	5	1	3	0
1/11/12	at Maryland	L-70-64	2	1	0	0
1/14/12	N.C. State	L-76-40	2	4	0	0
1/19/12	at Duke	L-91-73	2	2	1	1
1/21/12	at Boston College	W-71-56	2	8	1	2
1/25/12	Florida State	L-75-52	0	1	0	0
1/28/12	at Clemson	L-71-60	2	4	0	0
1/31/12	North Carolina	L-68-53	7	4	0	0
2/4/12	at N.C. State	L-87-76	0	2	1	0
2/8/12	at Virginia	L-68-44	4	6	0	2
2/11/12	Clemson	L-78-58	4	2	2	0
2/15/12	Georgia Tech	W-59-50	0	5	0	0
2/18/12	at Miami	L-74-56	7	2	0	0
2/25/12	Boston College	W-85-56	13	7	2	1
2/28/12	Duke	L-79-71	10	5	0	0
3/3/12	at Georgia Tech	L-69-62	9	1	1	0
3/8/12	vs. Maryland	L-82-60	2	1	0	1
			150	135	23	13
		Totals	4.8 ppg	4.4 rpg	0.7 apg	0.4 spg

2013-14...

DATE	OPP.	SCORE	POINTS	REB.	ASST.	STEALS
11/8/13	Boston College	W-82-78 OT	7	5	1	0
11/13/13	Brown	W-73-69	9	8	2	0
11/16/13	Marist	W-93-48	0	2	1	0
11/18/13	Vermont	W-70-49	6	8	0	1
11/22/13	vs. Vanderbilt	W-67-60	5	6	0	0
11/24/13	vs. La Salle	W-71-63	7	6	1	1
11/25/13	vs. Maryland	L-56-52	0	3	0	0
11/29/13	Fairfield	W-78-69	2	4	0	0
12/1/13	vs. #3 Kentucky	L-79-65	7	4	0	1
12/5/13	at Rhode Island	W-50-49	3	6	2	0
12/17/13	Yale	W-76-74	4	6	0	1
12/21/13	Maine	W-94-70	3	3	2	0
12/28/13	at #23 UMass	L-69-67 OT	0	5	1	0
12/31/13	Seton Hall	L-81-80 2OT	3	8	1	0
1/5/14	at #11 Villanova	L-91-61	2	1	2	2
1/8/14	Georgetown	W-70-52	4	5	1	1
1/16/14	at St. John's	W-84-83 2 OT	8	5	1	1
1/18/14	#20 Creighton	W-81-68	4	2	0	0
1/21/14	Butler	W-65-56	2	4	0	0
1/25/14	Xavier	W-81-72	2	7	0	0
1/30/14	at Marquette	L-61-50	0	2	1	0
2/1/14	at DePaul	W-77-72	2	1	0	1
2/4/14	St. John's	L-86-76	5	6	2	1
2/8/14	at Xavier	L-59-53	2	11	0	0
2/10/14	at Georgetown	L-83-71	3	8	0	1
2/15/14	DePaul	W-84-61	12	5	1	0
2/18/14	#9 Villanova	L-82-79 2OT	0	2	0	0
2/28/14	at Seton Hall	W-74-69	4	3	0	0
3/4/14	Marquette	W-81-80 2OT	3	7	1	0
3/8/14	at #13 Creighton	L-88-73	0	0	0	0
3/13/14	vs. St. John's	W-79-74	8	10	1	1
3/14/14	vs. Seton Hall	W-80-74	0	4	0	0
3/15/14	vs. #14 Creighton	W-65-58	5	3	0	2
3/21/14	vs N. Carolina - NC	AA L-79-77	2	4	0	1
			124	164	20	15
		Totals	3.6 ppg	4.8 rpg	0.6 apg	0.4 spg

DATE	OPP.	SCORE	POINTS	REB.	ASST.	STEALS
11/15/14	Albany	W-64-60	4	3	0	0
11/17/14	Binghamton	W-66-45	8	10	1	0
11/20/14	Navy	W-88-51	6	0	2	2
11/22/14	vs. Florida State	W-80-54	9	6	1	1
11/23/14	vs. Notre Dame	W-75-74	4	6	4	0
11/28/14	Yale	W-72-66	6	3	0	1
11/30/14	at #1 Kentucky	L-58-38	10	4	0	0
12/5/14	at Boston College	L-69-60	15	6	0	0
12/8/14	Brown	L-77-67	6	4	1	0
12/10/14	Rhode Island	W-68-60	1	6	0	2
12/13/14	Stony Brook	W-79-61	8	4	0	0
12/29/14	UMass	W-85-65	10	9	0	1
			87	61	9	7
		Totals	7.3 ppg	5.1 rpg	0.8 apg	0.6 spg



LaDontae Henton



LaDontae Henton #23 Senior

215

6-6

Lansing, Mich./Eastern High School '11

2014-15: Recorded a double-double with 21 points and 11 rebounds versus Albany (11/15/14)...Scored 12 points versus Binghamton (11/17/14)...Scored 22 points and was 3-4 from three-point territory versus Navy (11/120/14)...Recorded a double-double with 24 points and 10 rebounds versus Florida State (11/22/14)...Recorded 38 points on 14-19 shooting, including 4-8 from three point territory versus Notre Dame (11/23/14)...Scored 29 points and grabbed six rebounds versus Yale (11/28/14)...Scored 16 points and grabbed eight rebounds versus Brown (12/81/4)...Scored 16 points versus Rhode Island (12/810/14)...Recorded 19 points and five rebounds versus Stony Brown (12/13/14)...Registered 27 points, six rebounds and two steals versus Islands (12/810/14)...Registered 27 points, six rebounds and two steals versus Islands (12/810/14)...Registered 27 points, six rebounds and two steals versus Islands (12/810/14)...Registered 27 points, six rebounds and two steals versus Islands (12/810/14)...Registered 27 points, six rebounds and two steals versus Islands (12/810/14)...Registered 27 points, six rebounds and two steals versus Islands (12/810/14)...Registered 27 points, six rebounds and two steals versus Islands (12/810/14)...Registered 27 points, six rebounds and two steals versus Islands (12/810/14)...Registered 27 points, six rebounds and two steals versus Islands (12/810/14)...Registered 27 points, six rebounds and two steals versus Islands (12/810/14)...Registered 27 points, six rebounds and two steals versus Islands (12/810/14)...Registered 28 points and six rebounds are six rebounds and two steals versus Islands (12/810/14)...Registered 29 points and six rebounds are s UMass (12/20/14)...

2013-14: Recorded a double-double with 15 points and 13 rebounds versus Boston College (11/8/13)...Scored 15 points, grabbed eight rebounds, added four assist and made four steals versus Brown (11/13/13)...Scored 21 points and grabbed eight rebounds versus Marist (11/16/13)...Scored 18 points and grabbed nine rebounds versus Vermont (11/18/13)...Scored 12 points and registered five rebounds versus Vanderbilt (11/22/13)...Scored 10 points and grabbed eight rebounds versus Maryland (11/25/13)...Scored 12 points, grabbed seven rebounds and made five steals versus Fairfield (11/29/13)...Scored seven points and grabbed five rebounds versus Waryland (12/21/13)...Scored nine points and grabbed eight rebounds at Rhode Island (12/5/13)...Scored 13 points and grabbed seven rebounds versus Yale (12/17/13)...Scored 10 points and grabbed eight rebounds versus Maine (12/21/13)...Scored 13 points and grabbed seven rebounds versus Seton Hall (12/31/13)...Scored 17 points and grabbed five rebounds versus Waryland versus Seven rebounds versus Seton Hall (12/31/13)...Scored 17 points and grabbed five rebounds versus Seton Hall (12/31/13)...Scored 17 points and grabbed five rebounds versus Seton Hall (12/31/13)...Scored 17 points and grabbed five rebounds versus Hall (12/14)...Scored 19 points and grabbed six rebounds versus Water (17/25/14)...Scored 19 points and grabbed six rebounds versus Xavier (17/25/14)...Recorded 18 points and grabbed five rebounds at Marquette (1/30/14)...Scored 19 points and grabbed seven rebounds at DePaul (2/11/41)...Scored 10 points and grabbed six rebounds versus Seton Hall (12/15/14)...Scored 15 points and grabbed is xir rebounds at Xavier (2/8/14)...Scored 13 points, grabbed seven rebounds at #18 Creighton (3/8/14)...Scored 15 points and dished off seven assists at Butler (12/23/14)...Scored 13 points, grabbed seven rebounds at #13 Creighton (3/8/14)...Scored 15 points and grabbed in Points and 11 rebounds versus Marquette (3/4/14)...Scored 13 points, grabbed seven rebounds at #13 Creighton (3/8/14) Second Round of the NCAA Tournament...Finished second on the team in scoring (14.0 ppg) and first in rebounding (7.9 rpg)... Ranked second in BIG EAST in rebound-

ing (7.9 rpg)...Received the team's John Zannini Coaches Award.

2012-13: Played all 40 minutes and scored a team-high 24 points and recorded five rebounds versus NJIT (11/10/12)...Recorded 16 points versus Bryant (11/12/12)...Recorded a double-double with 13 points and 11 rebounds versus UMass (11/15/12)...Registered 11 points versus Penn State (11/16/12)...Recorded 15 points and 10 rebounds versus UNC Asheville (11/18/12)...Scored 15 points and grabbed eight rebounds versus Fairfield (11/23/12)...Scored 19 points and grabbed 10 rebounds in 40 minutes versus Holy Cross (11/27/12)...Registered 18 points and six rebounds versus Mississippi State (12/1/12)...Scored 21 points, grabbed 17 rebounds and made four steals versus Robde Island (12/6/12)...Scored 21 points, grabbed 17 rebounds and made four steals versus Colgate (12/18/12)...Scored 37 points on 13-20 shooting, including 6-10 from three-point erritory, versus Brown (12/28/12)...Scored seven points and grabbed 11 rebounds at Louisville (1/2/13)...Registered 10 points versus Syracuse (1/9/13)...Recorded a double-double with 12 points and 13 rebounds at Seton Hall (1/13/13)...Scored 13 points and 13 rebounds at Marquette (1/26/13)...Recorded a double-double with 14 points and 13 rebounds at Seton Hall (1/13/13)...Scored 13 points and grabbed eight rebounds at Marquette (1/26/13)...Recorded a double-double with 15 points and 13 rebounds versus Unconn (1/31/13)...Scored 13 points and grabbed eight rebounds versus Notre Dame (2/16/13)...Recorded a double-double with 15 points and 13 rebounds at Syracuse (2/20/13)...Recorded is 10th double-double with 18 points and 13 rebounds versus Syracuse (2/20/13)...Recorded in 10th double-double with 18 points and 10 rebounds at Syracuse (2/20/13)...Recorded in 10th double-double with 18 points and 10 rebounds versus Ston Hall (3/5/13)...Scored 11 rebounds versus Uconn (3/9/13)...Scored 13 points and grabbed eight rebounds versus Cincinnati in the BIG EASTTournament (3/13/13)...Scored 13 points and grabbed nine rebounds versus Charlotte in the NIT (3/20/13)...Scored a game-high 21 points

2011-12: Started his first collegiate game and registered 10 points and six rebounds versus Fairleigh Dickinson (11/12/11)... Registered 11 points and seven rebounds versus Southern (11/22/11)...Registered 16 points and grabbed nine rebounds versus Northern lowa (11/26/11)... Scored 17 points and grabbed nine rebounds versus Holy Cross (11/29/11)... Registered 18 points while grabbing eight rebounds at South Carolina (12/11/11)... Manded BIG EAST Rookie of the Week (12/15/11)... Scored 19 points and grabbed nine rebounds versus Brown (12/26/11)... Scored 19 points and grabbed nine rebounds versus Brown (12/26/11)... Scored 19 points and grabbed nine rebounds versus Brown (12/26/11)... Registered 21 points and brought down seven rebounds versus Brown (12/26/11)... Scored 19 points and grabbed nine rebounds versus Brown (12/26/11)... Scored 19 points and grabbed nine rebounds versus Brown seven se

HIGH SCHOOL: Attended Lansing Eastern High School (2007-11)... Averaged 22.2 points per game for his career... Averaged 25.2 points, 14.5 rebounds, 5.2 assists, 3.1 blocks and 2.2 steals per game as a senior... Recorded a double-double in 19 of 20 regular season games, including a triple-double (39 points, 19 rebounds and 11 blocks) versus Saginaw Arthur Hill...Scored 2,000 points in 90 career games at Eastern High School...Became the fourth player from mid-Michigan to score 2,000 points, joining Marcus Taylor (2,448 points), Earvin Johnson (2,012 points) and Zane Gay (2,004 points)... Recorded 1,210 career rebounds... Michigan's Class A Player of the Year in 2011... Lansing State Journal Player of the year as a senior and junior...Runner-up for Michigan's Mr. Basketball title in 2011... Became mid-Michigan's first four-time All-State selection since 2000...Led Eastern High School... Became mid-Michigan's first four-time All-State selection since 2000...Led Eastern High School... Became mid-Michigan first four-time All-State selection since 2001... Became mid-Michigan first four-time All-State School... Became mid-Michigan first fou basketball for the Michigan Mustangs.

PROFILE

Name: LaDontae Henton Birthdate: January 6, 1992

Major: Social Science Majori Social Seriese
Family: Son of Cathy Brown and Leroy Henton. Has two sisters, Donnesha Crosby and Adrianna Henton, and two brothers, Derrick-Dennis and Dontrell Crosby.
Favorite Team: Detroit Pistons
Favorite Athlete: Carmelo Anthony

Favorite Movie: Friday Favorite Food: Chicker

CAREER HIGHS

Best Thrill in Sports: Winning districts in high school
What I would like to do after I leave Providence College: Play professional basketball

AT PROVIDENCE OVERALL STATS

			Tota	al	3-Po	int			Reboun	ds								
Year	GP-GS	Min/Avg	FG-FGA	Pct	FG-FGA	Pct	FT-FTA	Pct	Off-Def	Tot	Avg	PF-FO	Ast	TO	Blk	stl	Pts/Avg	
2011-12	32-32	1191/37.2	168-370	.454	44-112	.393	77-109	.706	88-186	274	8.6	76-2	36	55	33	32	457/14.3	
2012-13	34-33	1162/34.2	158-392	.403	31-120	.258	96-118	.814	90-192	282	8.3	92-2	34	68	21	34	443/13.0	
2013-14	35-35	1299/37.1	168-377	.446	48-134	.358	106-142	.746	86-190	276	7.9	83-2	59	55	20	46	490/14.0	
2014-15	12-12	409/34.1	88-182	.484	18-55	.327	41-55	.745	18-46	64	5.3	26-1	15	24	3	22	235/19.6	
TOTAL	113-112	4061/35.9	582-1321	.441	141-421	.335	320-424	.755	282-614	896	7.9	277-7	144	202	77	134	1625/14.4	

LADONTAE HENTON		OVERALL		BIG EAST
MINUTES	48	Marquette (3/4/14)	48	Marquette (3/4/14)
POINTS	38	Notre Dame (11/23/14)	33	USF (1/29/12)
REBOUNDS	17	Twice	16	Marquette (3/4/14)
FIELD GOALS	14	Notre Dame (11/23/14)	10	Twice
FG ATTEMPTS	20	Twice	19	Twice
FG PCT.	1.000	Syracuse (1/9/13)	1.000	Syracuse (1/9/13)
FREE THROWS	9	Twice	9	Twice
FT ATTEMPTS	11	USF (1/29/12)	11	USF (1/29/12)
FT PCT	1.000	29 Times	1.000	17 Times
3PT	6	Brown (12/28/12)	5	West Virginia (2/5/12)
3PT FGA	10	Twice	10	Connecticut (2/28/12)
3PT FG%	1.000	Twice	.833	West Virginia (2/5/12)
ASSISTS	7	Butler (2/23/14)	7	Butler (2/23/14)
TURNOVERS	6	Bryant (11/12/12)	5	Twice
BLOCKS	4	Seton Hall (1/7/12)	4	Seton Hall (1/7/12)
STEALS	5	Fairfield (11/29/13)	4	Georgetown (2/18/12)





LaDontae Henton Career Game-By-Game...

2011-12...

DATE	OPP.	SCORE	POINTS	REB.	ASST.	STEALS
11/12/11	Fairleigh Dickinson	W-72-61	10	6	0	1
11/14/11	at Fairfield	W-80-72	7	9	0	3
11/19/11	Florida A&M	W-87-65	13	11	1	3
11/22/11	Southern	W-59-53	11	7	1	2
11/25/11	vs. Iowa State	L-64-54	6	6	2	1
11/26/11	vs. Northern Iowa	L-79-62	16	9	0	0
11/29/11	Holy Cross	W-82-77	17	9	2	1
12/1/11	at South Carolina	W-76-67	18	8	2	0
12/5/11	Brown	W-80-49	19	9	1	2
12/8/11	Boston College	W-64-57	21	7	0	0
12/10/11	Bryant	W-72-61	13	12	0	1
12/20/11	New Hampshire	W-67-52	11	12	1	0
12/23/11	at Rhode Island	W-80-62	8	9	3	3
12/27/11	at St. John's	L-91-67	15	9	4	1
12/31/11	at #12 Georgetown	L-49-40	13	11	1	1
1/4/11	#1 Syracuse	L-87-73	11	13	1	0
1/7/12	Seton Hall	L-66-57	6	9	0	0
1/10/11	#14 Louisville	W-90-59	13	4	3	1
1/14/12	at #1 Syracuse	L-78-55	12	10	5	1
1/21/12	#21 Marquette	L-79-72	14	7	1	0
1/25/12	at Pittsburgh	L-86-74	12	11	1	0
1/29/12	at USF	L-81-78	33	7	0	1
2/1/12	Rutgers	W-78-67	15	9	2	0
2/5/12	West Virginia	L-87-84 OT	17	6	0	2
2/7/12	at Villanova	L-74-72	13	3	0	0
2/11/12	USF	L-55-48	7	6	0	1
2/15/12	at Cincinnati	L-81-66	24	9	0	0
2/18/12	#10 Georgetown	L-63-53	7	5	3	4
2/25/12	at DePaul	W-73-71	24	15	0	2
2/28/12	Connecticut	W-72-70	18	7	0	0
3/2/12	at #20 Notre Dame	L-75-69	18	12	1	1
3/6/12	Seton Hall	L-79-47	14	7	1	0
			454	274	36	32
		Totals	14.3 ppg	8.6 rpg	1.1 apg	1.0 spg

2012-13...

2012-	10					
DATE	OPP.	SCORE	POINTS	REB.	ASST.	STEALS
11/10/12	NJIT	W-64-63	24	5	1	1
11/12/12	Bryant	W-81-49	16	2	3	2
11/15/12	vs. UMass	L-77-75	13	11	1	2
11/16/12	vs. Penn State	L-55-52 OT	11	4	0	1
11/18/12	vs. UNC Asheville	W-72-67	15	10	1	3
11/23/12	Fairfield	W-66-47	15	8	2	1
11/27/12	Holy Cross	W-61-42	19	10	3	1
12/1/12	Mississippi State	W-73-63	18	6	2	1
12/6/12	Rhode Island	W-72-57	21	17	1	4
12/18/12	Colgate	W-79-45	14	10	1	4
12/22/12	at Boston College	L-71-68	4	8	2	0
12/28/12	at Brown	L-69-68	37	4	2	2
1/2/13	at #4 Louisville	L-80-62	7	11	2	0
1/5/13	DePaul	L-83-73	6	9	2	2
1/9/13	#7 Syracuse	L-72-66	10	2	1	0
1/13/13	at Seton Hall	W-67-55	12	13	1	3
1/16/13	at Georgetown	L-74-65	14	10	0	1
1/19/13	Villanova	W-69-66	6	7	0	1
1/22/13	Pittsburgh	L-68-64	9	7	1	0
1/26/13	at Marquette	L-81-71	12	5	0	0
1/31/13	UConn [*]	L-82-79 OT	15	13	0	0
2/3/13	at Villanova	W-55-52	4	6	0	1
2/6/13	#17 Cincinnati	W-54-50	2	6	0	0
2/13/13	at USF	W-76-66	19	8	3	0
2/16/13	#21 Notre Dame	W-71-54	13	8	1	1
2/20/13	at #8 Syracuse	L-84-59	15	13	0	1
2/23/13	at Rutgers	W-76-72	18	10	0	0
3/2/13	St. John's	W-62-59	8	7	0	0
3/5/13	Seton Hall	W-76-66	15	10	2	0
3/9/13	at UConn	L-63-59 OT	9	11	0	0
3/13/13	vs. Cincinnati	L-61-44	8	8	2	1
3/20/13	Charlotte - NIT	W-75-66	13	9	0	1
3/25/13	Robert Morris - NIT	W-77-68	21	6	0	0
3/27/13	at Baylor - NIT	L-79-68	0	8	0	0
	•		443	282	34	34
		Totals	13.0 ppg	8.3 rpa	1.0 apg	1.0 spa


2013-14...

DATE	OPP.	SCORE	POINTS	REB.	ASST.	STEALS
11/8/13	Boston College	W-82-78	15	13	2	1
11/31/13	Brown	W-73-69	15	8	4	4
11/16/13	Marist	W-93-48	21	8	1	2
11/18/13	Vermont	W-70-49	18	9	1	1
11/22/13	vs. Vanderbilt	W-67-60	12	5	1	2
11/24/13	vs. La Salle	W-71-63	6	6	1	1
11/25/13	vs. Maryland	L-56-52	10	8	0	0
11/29/13	Fairfield	W-78-69	12	7	1	5
12/1/13	vs. #3 Kentucky	L-79-65	7	5	0	0
12/5/13	at Rhode Island	W-50-49	9	8	3	3
12/17/13	Yale	W-76-74	13	6	0	1
12/21/13	Maine	W-94-70	10	8	2	2
12/28/13	at #23 UMass	L-69-67 OT	13	7	3	2
12/31/13	Seton Hall	L-81-80 2OT	12	7	1	1
1/5/14	at #11 Villanova	L-91-61	17	5	3	3
1/8/14	Georgetown	W-70-52	10	7	1	2
1/16/14	at St. John's	W-84-83 2 OT	17	9	3	1
1/18/14	#20 Creighton	W-81-68	19	6	2	1
1/21/14	Butler	W-65-56	12	6	2	2
1/25/14	Xavier	W-81-72	23	11	3	0
1/30/14	at Marquette	L-61-50	18	5	1	1
2/1/14	at DePaul	W-77-72	19	7	1	2
2/4/14	St. John's	L-86-76	10	9	2	0
2/8/14	at Xavier	L-59-53	14	6	0	0
2/10/14	at Georgetown	L-83-71	4	4	0	0
2/15/14	DePaul	W-83-61	13	7	0	0
2/18/14	#9 Villanova	L-82-79 2OT	5	5	1	0
2/23/14	at Butler	W-87-81	15	4	7	2
2/28/14	at Seton Hall	W-74-69	13	8	4	2
3/4/14	Marquette	W-81-80 2OT	20	16	1	1
3/8/14	at #13 Creighton	L-88-73	21	7	2	1
3/13/14	vs. St. John's	W-79-74	16	11	1	0
3/14/14	vs. Seton Hall	W-80-74	26	14	2	2
3/15/14	vs. #14 Creighton	W-65-58	9	13	3	1
3/21/14	vs N. Carolina - NC.	AA L-79-77	16	11	1	0
			490	276	59	46
		Totals	14.0 ppg	7.9 rpg	1.7 apg	1.3 spg

DATE	OPP.	SCORE	POINTS	REB.	ASST.	STEALS
11/15/14	Albany	W-64-60	21	11	3	3
11/17/14	Binghamton	W-65-44	12	4	1	3
11/20/14	Navy	W-88-51	22	2	1	1
11/22/14	vs. Florida State	W-80-54	24	10	1	4
11/23/14	vs. Notre Dame	W-75-74	38	2	0	0
11/28/14	Yale	W-72-66	29	6	3	3
11/30/14	at #1 Kentucky	L-58-38	3	3	0	0
12/5/14	at Boston College	L-69-60	9	5	0	1
12/8/14	Brown	L-77-67	16	8	2	1
12/10/14	Rhode Island	W-68-60	15	2	0	2
12/13/14	Stony Brook	W-79-61	19	5	2	2
12/20/14	UMass	W-85-65	27	6	2	2
			235	54	15	22
		Totals	19.6 ppq	5.3 rpg	1.3 apg	1.8 spg



Tyler Harris



Tyler Harris #25 Junior F

i-9 223

Dix Hills, N.Y./St. Benedict's Prep '11/NC State

2014-15: Scored 23 points, grabbed five rebounds and recorded four assists versus Albany (11/15/14)...Scored 11 points and grabbed eight rebounds versus Binghamton (11/17/14)...Scored 11 points and grabbed six rebounds versus Navy (11/20/14)...Scored six points and grabbed five rebounds versus Florida State (11/22/14)...Scored 17 points versus Notre Dame (11/23/14)...Recorded 14 points and seven rebounds versus Yale (11/28/14)...Scored 10 points and grabbed six rebounds at #1 Kentucky (11/30/14)...Scored 13 points and grabbed six rebounds versus Brown (12/8/14)...Scored 17 points and added four assists versus Rhode Island (12/10/14)...Registered 12 points and three steals versus UMass (12/20/14)...

2013-14: Scored four points and grabbed five rebounds versus Boston College (11/8/13)...Scored 21 points and grabbed seven rebounds while going 8-8 from the free throw line versus Brown (11/13/13)...Scored 13 points and grabbed five rebounds versus Marist (11/16/13)...Scored 15 points and grabbed four rebounds versus Vanderbilt (11/22/13)...Recorded 22 points and nine rebounds versus La Salle (11/24/13)...Scored 10 points and was named to the Paradise Jam All-Tournament Team versus Maryland (11/25/13)...Scored 16 points and was 8-8 from the free-throw line versus Fairfield (11/29/13)...Recorded 10 points versus #3 Kentucky (12/3/13)...Scored 11 points and grabbed seven rebounds at Rhode Island (12/5/13)... Recorded 19 points versus Yale (12/17/13)...Scored 18 points and recorded six rebounds versus Maine (12/21/13)...Scored 16 points and grabbed nine rebounds at #23 UMass (12/28/13)...Recorded 22 points and nine rebounds versus Seton Hall (12/31/13)...Scored 18 points at St. John's (1/16/14)...Scored 10 points and grabbed five rebounds versus #20 Creighton (1/18/14)...Scored 12 points and grabbed five rebounds versus Butler (1/21/14)...Registered 12 points and grabbed six re-

bounds versus Xavier (1/25/14)...Recorded a career-high 11 rebounds at Marquette (1/30/14)...Scored 18 points and recorded five rebounds at DePaul (2/1/14)...Scored 13 points at Georgetown (2/10/14)...Scored 10 points and grabbed six rebounds versus DePaul (2/15/14)...Scored 14 points at Buter (2/23/14)...Scored 11 points and grabbed six rebounds at Seton Hall (2/28/14)...Scored six points and grabbed 10 rebounds versus St. John's (3/13/14)...Scored 17 points on 4-8 shooting from the field, including 3-4 from three-point territory, and added four rebounds versus Seton Hall (3/14/14)...Recorded 10 points, three rebounds and two assists versus #14 Creighton (3/15/14)...Scored 13 points and had three blocks versus North Carolina (3/21/14) in the Second Round of the NCAA Tournament...Finished fourth on the team in scoring (11.6 ppg), third in rebounding (5.1 rpg) and second in free throw shooting (.839)...Earned the team's Coca-Cola Most Promising Prospect Award.

2012-13: Was not eligible to play due to NCAA transfer rules....Attended the Lebron James and Kevin Durant Skills Academies.

AT NC STATE (2011-12): Attended North Carolina State University for his freshman year of college... Played in a total of 19 games for the Wolfpack throughout the season... Registered a season high of eight points in the season opener versus UNC Asheville (11/11/11)...Gained a season high three assists and four points versus Morehead State (11/13/11)...Scored seven points and got a season high of six rebounds against Vanderbilt (11/19/11)...Put up three points and one rebound in the win over Delaware State (1/4/12)...Contributed three rebounds against Kansas in the NCAA tournament (3/23/12)... Ended the season with a total of 35 points, 23 rebounds, eight assists, and two steals...Averaged 1.8 ppg, 1.2 rpg, and 0.4 apg per game.

HIGH SCHOOL: Attended St. Benedict's Prep in Newark, N.J. for his senior season...Rated a four-star ESPN Recruit and was ranked the No. 20 power forward...As a senior averaged 19.7 ppg and 9.8 rpg... Earned team MVP honors his senior season...Registered one of his top performances in 2011 versus St. Patrick's Michael Gilchrist when he scored 25 points and grabbed 12 rebounds and was named MVP of the Showcase Game...Scored 25 points against St. Raymond's in 2011...Prior to his senior year, Harris attended Half Hallow Hills High in his hometown Dix Hills, N.Y. averaged 14.7 ppg, 3.2 apg, 0.9 bpg, 5.9 rpg, and 1.4 spg...While at Half Hallow Hills Harris, played alongside his brother Tobias Harris, former Tennessee star and current Milwaukee Bucks forward, and led their team to a 25-1 mark and a spot in the NY State Class AA championship game in 2009...Earned All-League and All-Suffolk County honors in 2009... Team also captured Long Island Championship and Suffolk County Championship in 2009... Attended Long Island Lutherane and helped the team capture the state title in 2008.

PROFII F

Tyler James Lee Harris Birthdate: September 1, 1993

Major: Sociology

CARFER HIGHS

Family: Son of Torrel and Lisa Harris... Has three brothers, Torrel Jr, Tobias and Terry, and two sisters, Tesia and Tori

Favorite Athlete: Kevin Durant

Favorite Movies: Space Jam, The 6th Man

AT NC STATE OVERALL STATS

			Tot	al	3-Po	int			Rebour	nds							
Year	GP-GS	Min/Avg	FG-FGA	Pct	FG-FGA	Pct	FT-FTA	Pct	Off-Def	Tot	Avg	PF-FO	Ast	TO	Blk a	stl	Pts/Avg
2011-12	19-3	132/6.9	13-37	.351	2-5	.400	7-10	.700	7-16	23	1.2	20-0	8	11	0	2	35/1.8
TOTAL.	10_3	132/6 9	13-37	351	2-5	400	7-10	700	7-16	23	1 2	20-0	Q	11	٥	2	35/1 8

AT PROVIDENCE OVERALL STATS

			Tot	al	3-Po	int	Rebounds		ıds									
Year	GP-GS	Min/Avg	FG-FGA	Pct	FG-FGA	Pct	FT-FTA	Pct	Off-Def	Tot	Avg	PF-FO	Ast	TO	Blk	stl	Pts/Avg	
2013-14	35-35	1126/32.2	136-314	.433	29-90	.322	104-124	.839	76-103	179	5.1	104-5	49	75	23	34	405/11.6	
2014-15	12-11	371/30.9	49-110	.445	8-28	.286	39-56	.696	16-46	62	5.2	30-1	19	12	2	11	145/12.1	
TOTAL.	47-46	1497/31 9	185-424	436	37-118	314	143-180	794	92-149	241	5 1	134-6	68	87	25	45	550/11 7	

CAREER HIGHS				
TYLER HARRIS		OVERALL		BIG EAST
MINUTES	48	Marquette (3/4/14)	47	Seton Hall (12/31/13)
POINTS	22	Twice	22	Seton Hall (12/31/13)
REBOUNDS	12	Villanova (2/18/14)	12	Villanova (2/18/14)
FIELD GOALS	8	Twice	8	Seton Hall (12/31/13)
FG ATTEMPTS	18	Yale (12/17/13)	14	Seton Hall (12/31/13)
FG PCT.	1.000	Twice	.714	Butler (1/21/14)
FREE THROWS	9	La Salle (11/24/13)	7	Xavier (1/25/14)
FT ATTEMPTS	9	Twice	8	Xavier (1/25/14)
FT PCT	1.000	17 times	1.000	Seven times
3PT	3	Three times	2	Twice
3PT FGA	7	Yale (12/17/13)	4	Twice
3PT FG%	1.000	Four times	1.000	DePaul (2/1/14)
ASSISTS	5	UMass (12/28/13)	2	Three times
TURNOVERS	6	Villanova (1/5/14)	6	Villanova (1/5/14)
BLOCKS	3	Georgetown (1/8/14)	3	Georgetown (1/8/14)
STEALS	3	Six times	3	Villanova (2/18/14)



Tyler Harris

Tyler Harris Career Game-By-Game...

2011-12...

DATE	OPP.	SCORE	POINTS	REB.	ASST.	STEALS
11/11/11	UNC Asheville	W-84-75	8	1	1	0
11/13/11	Morehead State	W-91-61	4	0	3	0
11/16/11	Princeton	W-60-58	2	4	0	0
11/19/12	vs. Vanderbilt	L-86-79	7	6	0	0
11/21/11	vs. Texas	W-77-74	2	1	1	0
11/25/11	Elon	W-82-67	1	0	0	0
11/30/11	Indiana	L-75-86	2	0	1	1
12/17/11	Syracuse	L-88-72	0	0	1	0
12/22/11	Northeastern	W-88-59	0	1	0	0
12/31/11	Western Carolina	W-82-55	0	1	0	0
1/4/12	Delaware State	W-78-44	3	1	0	0
1/14/12	at Wake Forest	W-76-40	2	1	1	0
1/19/12	Boston College	W-76-62	2	2	0	1
2/21/12	North Carolina	L-86-74	0	1	0	0
3/4/12	at Virginia Tech	W-70-58	2	0	0	0
3/8/12	vs. Boston College	W-78-57	0	1	0	0
3/10/12	vs. Norh Carolina	L-69-67	0	0	0	0
3/18/12	vs. Georgetown	W-66-63	0	0	0	0
3/23/12	vs. Kansas	L-60-57	0	3	0	0
			35	23	8	2
		Totals	1.8ppq	1.2 rpg	0.4 apg	0.1 spg

2013-14...

	A A					
DATE	OPP.	SCORE	POINTS	REB.	ASST.	STEALS
11/8/13	Boston College	W-82-78 OT	4	5	4	2
11/13/13	Brown	W-73-69	21	7	1	0
11/16/13	Marist	W-93-48	13	5	2	3
11/18/13	Vermont	W-70-49	5	3	0	0
11/22/13	vs. Vanderbilt	W-67-60	15	4	1	1
11/24/13	vs. La Salle	W-71-63	22	9	0	1
11/25/13	vs. Maryland	L-56-52	10	3	1	1
11/29/13	Fairfield	W-78-69	16	2	1	1
12/1/13	vs. #3 Kentucky	L-79-65	10	3	1	0
12/5/13	at Rhode Island	W-50-49	11	7	2	0
12/17/13	Yale	W-76-74	19	4	2	0
12/21/13	Maine	W-94-70	18	6	1	1
12/28/13	at #23 UMass	L-69-67 OT	16	9	5	3
12/31/13	Seton Hall	L-81-80 2OT	22	9	0	2
1/5/14	at #11 Villanova	L-91-61	5	4	1	1
1/8/14	Georgetown	W-70-52	2	2	1	2
1/16/14	at St. John's	W-84-83 2 OT	18	4	1	2
1/18/14	#20 Creighton	W-81-68	10	5	1	1
1/21/14	Butler	W-65-56	12	5	2	1
1/25/14	Xavier	W-81-72	12	6	2	0
1/30/14	at Marquette	L-61-50	3	11	0	2
2/1/14	at DePaul	W-77-72	18	5	2	1
2/4/14	St. John's	L-86-76	2	3	2	0
2/8/14	at Xavier	L-59-53	2	3	0	0
2/10/14	at Georgetown	L-83-71	13	2	2	1
2/15/14	DePaul	W-84-61	10	6	0	1
2/18/14	#9 Villanova	L-82-79 2OT	15	12	1	3
2/23/14	at Butler	W-87-81	14	2	3	1
2/28/14	at Seton Hall	W-74-69	11	6	1	0
3/4/14	Marquettte	W-81-80 2OT	6	2	1	0
3/8/14	at #13 Creighton	L-88-73	4	4	0	1
3/13/14	vs. St. John's	W-79-74	6	10	2	1
3/14/14	vs. Seton Hall	W-80-74	17	4	0	0
3/15/14	vs. #14 Creighton	W-65-58	10	3	2	2
3/21/14	vs N.Carolina - NCA	A L-79-77	13	3	2	0
			405	179	49	34

Totals 11.5 ppg 5.1 rpg 1.4 apg 1.0 spg

DATE	OPP.	SCORE	POINTS	REB.	ASST.	STEALS
11/15/14	Albany	W-64-60	23	5	4	1
11/17/14	Binghamton	W-65-44	11	8	1	1
11/20/14	Navy	W-88-51	11	6	0	1
11/22/14	vs. Florida State	W-80-54	6	5	2	0
11/23/14	vs. Notre Dame	W-75-74	17	3	0	1
11/28/14	Yale	W-72-66	14	7	3	1
11/30/14	at #1 Kentucky	L-58-38	10	6	0	0
12/5/14	at Boston College	L-69-60	7	3	2	1
12/8/14	Brown	L-77-67	13	6	1	1
12/10/14	Rhode Island	W-68-60	17	3	4	0
12/13/14	Stony Brook	W-79-61	4	7	1	1
12/20/14	UMass	W-85-65	12	3	1	3
			145	62	19	11
		Totals	12.1 ppg	5.2 rpg	1.6 apg	0.9 spg



Kris Dunn



Kris Dunn #3 Sophomore G 6-3 2

New London, Conn./New London High School '12

2014-15: Played 32 minutes versus Albany (11/15/14)...Scored 10 points, grabbed five rebounds, recorded seven assists and made five steals versus Binghamton (11/17/14)...Registered a double-double with 12 points and 14 assists and added seven rebounds versus Navy (11/20/14)...Scored 15 points and added nine assists versus Florida State (11/22/14)...Scored six points and added five assists versus Notre Dame (11/23/14)...Did not play versus Yale due to an injured ankle (11/28/14)...Scored 24 points (10-13 from the field) and added six assists at Boston College (12/5/14)...Scored 16 points and registered eight assists versus Brown (12/8/14)...Scored 22 points and recorded nine rebounds versus Rhode Island (12/10/14)...Scored 15 points, grabbed seven rebounds and registered four assists versus Stony Brook (12/13/14)...Scored 16 points, recorded 11 assists, had five steals and registered five rebounds versus UMass (12/20/14)...

2013-14: Missed the first three games of the season with an injured shoulder...Recorded eight assists versus Vermont (11/18/13)...Scored 10 points, added five assists, and grabbed four rebounds versus Vanderbilt (11/22/14)...Recorded six assists versus LaSalle (11/24/13)...Had season ending surgery in December.

2012-13: Missed the first nine games of the season with an injured shoulder...Tied the team's freshman record for assists in a game (13) and set the team's freshman record for assists in a debut and added seven points and six rebounds versus Colgate (12/18/12)...Scored five points and recorded six assists versus Boston College (12/22/12)...Scored seven points and grabbed eight rebounds versus Brown (12/28/12)...Scored five points and grabbed three rebounds at Louisville (1/2/13)... Scored six points and grabbed three rebounds at Seton Hall (1/13/13)...Scored eight points and grabbed four rebounds at

Scored six points and grabbed three rebounds at Seton Hall (1/13/13)...Scored eight points and grabbed seven rebounds at Seton Hall (1/13/13)...Scored 13 points and grabbed seven rebounds versus Villanova (1/19/13)...Scored 10 points at Marquette (1/26/13)...Scored four points and registered five rebounds at Villanova (2/3/13)...Scored four points and grabbed five rebounds at USF (2/13/13)...Grabbed four rebounds and added five assists versus Notre Dame (2/16/13)...Recorded four points, four rebounds, four steals and five assists at Rutgers (2/23/13)...Registered a game-high 12 rebounds and added five points and five assists versus St. John's (3/2/13)...Registered seven rebounds and seven assists versus Seton Hall (3/5/13)...Scored 11 points and recorded four assists versus UConn (3/9/13)...Scored four points and grabbed seven rebounds versus Cincinnati in the BIG EAST Tournament (3/13/13)...Scored 14 points, added six assists, grabbed nine rebounds and made four steals versus Charlotte in the NIT (3/20/13)...Scored six points and grabbed eight rebounds versus Robert Morris in the NIT (3/25/13)...Registered six assists at Baylor in the NIT Quarterfinals (3/27/13)...Earned the team's promising prospect award (4/14/13)...Participated in the 2013 USA Basketball Men's U19 World Championship training camp.

HIGH SCHOOL: Attended New London High School in New London, Connecticut... Led his team to a 23-3 record, averaging 31.4 points and 10.1 rebounds per game his senior year... Scored 32 points, grabbed 14 rebounds, dished out 11 assists and had 10 steals in a game versus Stonington... Earned All-State honors three times... Helped lead his team to a 27-0 season and state title, averaging 26.5 points, 10 rebounds and five assists during his junior year... Named New Haven Register's State Player of the Year in 2011... Named McDonald's All-American, Jordan All-American, Parade All-American and Gatorade State Player of the Year... Earned 2012 SLAM High School All-American Honorable Mention... Invited to the 2012 USA Basketball Men's U18 training camp... Ranked No. 2 point guard and No. 23 overall by ESPN. com... Listed as the No. 1 point guard and No. 16 overall prospect by Rivals.com... Scout.com ranked him No. 1 point guard and No. 23 overall prospect... Played for the Connecticut Basketball Club AAU team.

PROFILE

Name: Kris M. Dunn Birthdate: March 18, 1994 Maior: Social Science

Family: Son of John and Audra Seldon... Has two brothers, John Dunn and Rashad Pauley, and two sisters, Ashley Seldon and Ariana Seldon

Favorite Team: LA Lakers Favorite Athlete: Rajon Rondo

Favorite Movie: All About the Benjamin

Favorite Food: Chicken Wings

Biggest Thrills in Sports: Game winning shots

AT PROVIDENCE OVERALL STATS

			Tot	aı	3-PO	3-Point R		Rebounds									
Year	GP-GS	Min/Avg	FG-FGA	Pct	FG-FGA	Pct	FT-FTA	Pct	Off-Def	Tot	Avg	PF-FO	Ast	TO	Blk	stl	Pts/Avg
2012-13	25-18	680/27.2	49-123	.398	4-14	.286	40-58	.690	41-79	120	4.8	77-3	79	47	7	29	142/5.7
2013-14	4-0	106/26.5	6-19	.316	0-2	.000	3-3	1.000	1-9	10	2.5	9-0	20	14	1	7	15/3.8
2014-15	11-11	326/29.6	52-111	.468	5-18	.278	35-51	.686	12-45	57	5.2	35-0	71	42	3	32	144/13.1
TOTAL	40-29	1112/27.8	107-253	.423	9-34	.265	78-112	.696	54-133	187	4.7	121-3	170	103	11	68	301/7.5

CAREER HIGHS				
KRIS DUNN	OVERA	LL		BIG EAST
MINUTES	35	Twice	35	Villanova (1/19/13)
POINTS	24	Boston College (12/5/14)	13	Villanova (1/19/13)
REBOUNDS	12	St. John's (3/2/13)	12	St. John's (3/2/13)
FIELD GOALS	10	Boston College (12/5/14)	3	Three times
FG ATTEMPTS	15	Twice	10	Villanova (1/19/13)
FG PCT.	1.000	Twice	1.000	Marquette (1/26/13)
FREE THROWS	9	Stony Brook (12/13/14)	7	Villanova (1/19/13)
FT ATTEMPTS	10	Three times		10 Villanova (1/19/13)
FT PCT	1.000	10 Times	1.000	Four times
3PT	1	Five times	1	Twice
3PT FGA	3	UConn (3/9/13)	3	UConn (3/9/13)
3PT FG%	.500	Four times	.500	Notre Dame (2/16/13)
ASSISTS	14	Navy (11/20/14)	7	Seton Hall (3/5/13)
TURNOVERS	10	Kentucky (11/30/14)	6	DePaul (1/5/13)
BLOCKS	2	Five times	1	Five times
STEALS	5	Twice	4	Rutgers (2/23/13)



Kris Dunn Career Game-By-Game...

2012-13...

DATE	OPP.	SCORE	POINTS	REB.	ASST.	STEALS
12/18/12	Colgate	W-79-45	7	6	13	0
12/22/12	at Boston College	L-71-68	5	5	6	1
12/28/12	at Brown	L-69-68	7	8	2	3
1/2/13	at #4 Louisville	L-80-62	5	3	1	0
1/5/13	DePaul	L-83-73	5	2	1	0
1/9/13	#7 Syracuse	L-72-66	4	1	0	0
1/13/13	at Seton Hall	W-67-55	6	3	0	2
1/16/13	at Georgetown	L-74-65	8	4	1	2
1/19/13	Villanova	W-69-66	13	7	1	2
1/22/13	Pittsburgh	L-68-66	0	2	1	0
1/26/13	at Marquette	L-81-71	10	1	0	2
1/31/13	UConn	L-82-79 OT	7	8	1	1
2/3/13	at Villanova	W-55-52	4	5	3	2
2/6/13	#17 Cincinnati	W-54-50	2	3	2	0
2/13/13	at USF	W-76-66	4	5	2	1
2/16/13	#21 Notre Dame	W-71-54	3	4	5	0
2/20/13	at #8 Syracuse	L-84-59	2	3	2	1
2/23/13	at Rutgers	W-76-72	4	4	5	4
3/2/13	St. John's	W-62-59	5	12	5	1
3/5/13	Seton Hall	W-76-66	2	7	7	1
3/9/13	at UConn	L-63-59 OT	11	1	4	2
3/13/13	vs. Cincinnati	L-61-44	4	7	3	0
3/20/13	Charlotte - NIT	W-75-66	14	9	6	4
3/25/13	Robert Morris - NIT	W-77-68	6	8	2	0
3/27/13	at Baylor - NIT	L-79-68	4	2	6	0
			142	120	79	29
		Totals	5.7 ppg	4.8 rpg	3.2 apg	1.2 spg

2013-14...

DATE	OPP.	SCORE	POINTS	REB.	ASSI.	STEALS
11/18/13	Vermont	W-70-49	3	0	8	3
11/22/13	vs. Vanderbilt	W-67-60	10	4	5	3
11/24/13	vs. La Salle	W-71-63	0	2	6	0
11/25/13	vs. Maryland	L-56-52	2	4	1	1
			15	10	20	7
		Totals	3.8 nna	2.5 rpg	5 O and	1 0 spg

2014-15

2 017-	· I J					
DATE	OPP.	SCORE	POINTS	REB.	ASST.	STEALS
11/15/14	Albany	W-64-60	2	2	2	1
11/17/14	Binghamton	W-65-44	10	5	7	5
11/20/14	Navy	W-88-51	12	7	14	3
11/22/14	vs. Florida State	W-80-54	15	3	9	1
11/23/14	vs. Notre Dame	W-75-74	6	4	5	1
11/30/14	at #1 Kentucky	L-58-38	3	6	3	1
12/5/14	at Boston College	L-69-60	24	3	6	4
12/8/14	Brown	L-77-67	16	6	8	3
12/10/14	Rhode Island	W-68-60	22	9	2	4
12/13/14	Stony Brook	W-79-61	15	7	4	4
12/20/14	UMass	W-85-65	16	5	11	5
			144	57	71	32
		Totals	13.1 ppg	5.2 rpg	6.5 apg	2.9 spg



Junior Lomomba



Junior Lomomba #32 Sophomore G

6-5 195

Montreal, Quebec/Madison Memorial'12/Cleveland State

2014-15: Scored two points in his first game as a Friars versus Albany (11/15/14)...Scored four points versus Binghamton (11/17/14)...

2013-14: Was not eligible play due to NCAA transfer rules

AT CLEVELAND STATE (2013-13): Attended Cleveland State University for his freshman year of college...Due to a foot injury was limited to 25 games of action at Cleveland State...Recorded eight points and four assists in his collegiate debut versus Robert Morris (11/20/12)...Registered a career high of 16 points, including 4-5 from the field at Akron (12/23/12)...Scored eight points versus Kent (1/2/13)...Registered 12 points and four rebounds versus Green Bay (1/19/13)...Was 4-7 from the field and scored 13 points at UIC (2/2/13)...Registered 10 points versus Youngstown State (2/5/13)...Recorded eight points at Western Illinois (2/23/13)...Scored 10 or more points five times...Averaged 5.8 points, 2.3 rebounds and 1.6 assists per game...Shot 36.4 percent from three-point territory (12-33).

HIGH SCHOOL: Attended Madison (Wis.) Memorial High School...Was a four-year starter at Madison Memorial...Led his high school team to a 100-14 mark in four years...Helped lead the team to state titles in 2008 and 2011...Finished his career as the second leading scorer in school history at Madison Memorial...Averaged 19 points, 6.0 rebounds and 5.0 assists as a

senior...Named First Team All-State and All-League in 2012...Was ranked as the fourth best player in Wisconsin and the 38th ranked small forward in the country in 2012, according to ESPN.com...Averaged 17.0 points, 6.1 rebounds and 3.0 assists in 2011...Played on two Canadian Junior National Teams...Played AAU basketball for The Family (Detroit, Mich.).

PROFILE

Name: Albert Junior Lomomba Birthdate: January 14, 1993 Major: Management

Family: Son of Albert Lomomba and Monique Luzolo. Has three sisters, Fanny, Rita and Nancy Lomomba

Favorite Athlete: Michael Jordan

Favorite Movies: Love and Basketball, Paid In Full, The Hurricane

Favorite Book: Banco Favorite Food: Lasagna

Biggest Thrill in Sports: Winning Championships

Interesting Fact: Uncle, Hennssy Auriantal, played basketball at Wisconsin (1995-99)

AT CLEVELAND STATE OVERALL STATS

			Tot	al	3-Po	int	Rebound			ounds							
Year	GP-GS	Min/Avg	FG-FGA	Pct	FG-FGA	Pct	FT-FTA	Pct	Off-Def	Tot	Avg	PF-FC	Ast	TO :	Blk	stl	Pts/Avg
2012-13	25-3	462/18.5	39-121	.322	12-33	.364	55-80	.688	23-35	58	2.3	43-1	31	40	1	20	145/5.8
TOTAL	25-3	462/18.5	39-121	.322	12-33	.364	55-80	.688	23-35	58	2.3	43-1	31	40	1	20	145/5.8

AT PROVIDENCE OVERALL STATS

			Tot	aı	3-Po	int	Reboun			ebounds								
Year	GP-GS	Min/Avg	FG-FGA	Pct	FG-FGA	Pct	FT-FTA	Pct	Off-Def	Tot	Avg	PF-FO	Ast	TO	Blk	stl	Pts/Avg	
2014-15	11-1	90/8.2	6-12	.500	1-4	.250	2-4	.500	2-7	9	0.8	8-0	2	3	1	3	15/1.4	
TOTAL	11-1	90/8.2	6-12	.500	1-4	.250	2-4	.500	2-7	9	0.8	8-0	2	3	1	3	15/1.4	

CAREER HIGHS JUNIOR LOMOMB

JUNIOR LOMOMBA		OVERALL
MINUTES	31	Green Bay (1/19/13)
POINTS	16	Akron (12/23/12)
REBOUNDS	6	Twice
FIELD GOALS	4	Four times
FG ATTEMPTS	12	Green Bay (1/19/13)
FG PCT.	.800	Twice
FREETHROWS	8	Akron (12/23/12)
FT ATTEMPTS	13	Akron (12/23/12)
FT PCT	1.000	Three times
3PT	3	Green Bay (1/19/13)
3PT FGA	5	Green Bay (1/19/13)
3PT FG%	1.000	Three times
ASSISTS	5	Milwaukee (2/17/13)
TURNOVERS	4	Twice
BLOCKS	1	Wright State (1/9/13)
STEALS	2	Five Times

	HOMEON LEAGUE
31	Green Bay (1/19/13)
13	UIC (2/2/13)

HODIZON I EAGLIE

13 UIC (2/2/13)6 Twice

4 Three Times

12 Green Bay (1/19/13)

.800 Three Times

5 Three Times

6 Three times

1.000 Three times

3 Green Bay (1/19/13)5 Green Bay (1/19/13)

1.000 Twice

5 Milwaukee (2/17/13)

2 Seven Times

Wright State (1/9/13)

2 Four Times



Junior Lomomba Career Game-By-Game...

2012-13...

DATE	OPP.	SCORE	POINTS	REB.	ASST.	STEALS
11/20/12	at Robert Morris	L-71-62	8	1	4	1
11/28/12	at Ball State	W-69-63	0	0	1	0
12/15/12	at St. Bonavemture	L-87-53	7	3	0	1
12/19/12	Notre Dame (OH)	W-77-66	7	1	3	2
12/23/12	at Akron	L-87-57	16	2	0	1
12/28/12	Rio Grande	W-79-59	5	1	2	1
1/2/13	Kent State	L-72-55	8	3	0	0
1/4/13	at Valparaiso	L-74-50	7	0	0	2
1/7/13	UIC	W-60-50	7	3	2	0
1/9/13	at Wright State	L-69-53	8	2	0	0
1/12/13	Detroit	W-74-62	5	2	1	0
1/17/13	at Milwaukee	L-69-57	0	1	0	1
1/19/13	at Green Bay	L-77-50	12	4	1	2
1/23/13	Loyola	L-67-55	0	1	0	0
1/26/13	at Youngstown State	L-73-59	3	5	1	1
2/2/13	at UIC	W-77-66	13	2	0	1
2/5/13	Youngstown State	W-66-60	10	6	3	0
2/9/13	Valparaiso	L-80-72	5	2	0	1
2/12/13	at Detroit	L-92-62	1	1	1	0
2/15/13	Green Bay	L-66-59	0	1	4	1
2/17/13	Milwaukee	W-88-67	11	4	5	2
2/20/13	Wright State	L-50-41	2	6	0	0
2/23/13	at Western Illinois	W-60-54	8	2	3	2
3/2/13	at Loyola	L-87-60	1	1	0	1
3/5/13	at UIC	L-82-59	1	4	0	0
			145	58	31	20
		Totals	5.8 ppg	2.3 rpg	1.2 apg	0.8 spg

2013-14...

	A A****					
DATE	OPP.	SCORE	POINTS	REB.	ASST.	STEALS
11/15/14	Albany	W-64-60	2	2	0	1
11/17/14	Binghamton	W-65-44	4	1	0	0
11/20/14	Navy	W-88-51	3	1	0	1
11/22/14	vs. Florida State	W-80-54	0	1	1	0
11/23/14	vs. Notre Dame	W-75-74	2	2	0	0
11/28/14	Yale	W-72-66	0	0	0	0
11/30/14	at #1 Kentucky	L-58-38	0	0	0	0
12/5/14	at Boston College	L-69-60	0	0	0	1
12/8/14	Brown	L-77-67	1	1	0	0
12/13/14	Stony Brook	W-79-61	2	0	1	0
12/20/14	UMass	W-85-65	1	1	0	0
			15	9	2	3
		Totals	1. 4 ppg	0.8 rpg	0.2 apg	0.3 spg



Casey Woodring



Casey Woodring #12 Sophomore G

6-2 180

Darien, Conn./Cushing Academy `13

2014-15: Has played in five games this season...

2013-14: Played in his first collegiate game versus Marist (11/16/13) recording two points and one rebound...Scored three points versus Maine (12/21/13).

HIGHSCHOOL: Attended Cushing Academy and Choate Rosemary Hall...Won the class AA New England championship at Cushing Academy...Played four seasons of varsity basketball and scored 1,100 points at Choate Rosemary Hall...Averaged 15 points and four assists per game his senior year at Choate and reached the New England Class A Championship game... Won the New England Class A Championship his junior season...Won the Coaches Award at Cushing in 2013...Played for the Connecticut Basketball Club AAU Team.

PROFILE

Name: Casey R. Woodring Birthdate: February 24, 1994

Major: Finance

Family: Son of Thomas and Joanne Woodring. Has one sister, Flynn Woodring.

Favorite Team: Celtics Favorite Athlete: Steve Nash Favorite Movie: Billy Madison

Favorite Food: Pizza

Biggest Thrill in Sports: Winning 2013 class AA New England Championship on a buzzer beater.

Interesting Fact: His father played basketball at Iona and professionally overseas for seven years.

AT PROVIDENCE OVERALL STATS

BLOCKS

			Tot	al	3-Po	int			Reboun	ds							
Year	GP-GS	Min/Avg	FG-FGA	Pct	FG-FGA	Pct	FT-FTA	Pct	Off-Def	Tot	Avg	PF-FO	Ast	TO	Blk	stl	Pts/Avg
2013-14	7-0	10/1.4	2-4	.500	1-3	.333	0-0	.000	1-0	1	0.1	0-0	0	0	0	0	5/0.7
2014-15	5-0	7/1.4	0-5	.000	0-4	.000	0-0	.000	1-0	1	0.2	1-0	0	0	0	0	0/0.0
TOTAL	12-0	17/1.4	2-9	.222	1-7	.143	0-0	.000	2-0	2	0.2	1-0	0	0	0	0	5/0.4
CAREER I	HIGHS																

CAREER HIGHS CASEY WOODRING		OVERALL		BIG EAST
MINUTES	4	Marist (11/16/13)	1	Three times
POINTS	3	Maine (12/21/13)		
REBOUNDS	1	Twice		
FIELD GOALS	1	Twice		
FG ATTEMPTS	3	Twice		
FG PCT.	1.000	Maine (12/21/13)		
FREE THROWS				
FT ATTEMPTS				
FT PCT				
3PT	1	Maine (12/21/13)		
3PT FGA	3	Stony Brook (12/13/14)		
3PT FG%	1.000	Maine (12/21/13)		
ASSISTS				
TURNOVERS				



Casey Woodring Career Game-By-Game...

2013-14...

DATE	OPP.	SCORE	POINTS	REB.	ASST.	STEALS
11/16/13	Marist	W-93-48	2	1	0	0
11/18/13	Vermont	W-70-49	0	0	0	0
11/29/13	Fairfield	W-78-69	0	0	0	0
12/21/13	Maine	W-94-70	3	0	0	0
1/5/14	at #11 Villanova	L-91-61	0	0	0	0
2/15/14	DePaul	W-84-61	0	0	0	0
3/8/14	at #13 Creighton	L-88-73	0	0	0	0
			5	1	0	0
		Totals	0.7 ppg	0.1 rpg	0.0 apg	0.0 spa

	A — · · ·					
DATE	OPP.	SCORE	POINTS	REB.	ASST.	STEALS
11/17/14	Binghamton	W-65-44	0	0	0	0
11/20/14	Navy	W-88-51	0	0	0	0
11/22/14	vs. Florida State	W-80-54	0	0	0	0
12/13/14	Stony Brook	W-79-61	0	1	0	0
12/20/14	UMass	W-85-65	0	0	0	0
			0	1	0	0
		Totals	0.0 ppg	0.2 rpg	0.0 apg	0.0 spg



Ben Bentil



Ben Bentil #0 Freshman

Wilmington, Del./St. Andrew's High School '14

2014-15: Scored four points and grabbed six rebounds in his first game versus Albany (11/14/15)...Scored six points and grabbed six rebounds versus Binghamton (11/17/14)...Scored 18 points and grabbed six rebounds versus Navy (11/20/14)... Scored five points versus Notre Dame (11/23/14)...Scored four points and grabbed two rebounds versus Yale (11/28/14)... Scored eight points and grabbed three rebounds versus Stony Brook (12/13/14)...Recorded five points and five rebounds versus UMass (12/20/14)...

HIGH SCHOOL: Attended St. Andrew's School in Middletown, Del. from 2011-14...Played varsity basketball and soccer at St. Andrew's...Played for coach Terrell Myers...Led St. Andrew's to the Delaware Independent School Conference title in 2013... Served as captain in 2013 and 2014...Set record for most offensive rebounds in a season with 98 in 2012...Earned First Team All-State honors in 2013 and 2014...Played for the WE-R 1 AAU team for Coach Myers...Played in 2014 Mary Kline Classic... Ranked 86th overall according to Scout.com, No. 89 by Rivals.com, and No. 106 by CBS 247...Ranked No. 18 for his position, according to Scout.com, also ranked No. 23 by CBS 247, and No. 33 by ESPN as a power forward.

Name: Benjamin Bentil

Birthdate: March 29, 1995 Major: Undeclared

Family: Son of Ursula Tilghman...Has two brothers, Austin and Aaron

Interests/Hobbies: Reading and community service

Favorite Team: Manchester United Favorite Athlete: Kevin Garnett

Favorite Book: "The Brief Wondrous Life of Oscar Wao" Biggest Thrill in Sports: Helping his team win games

AT PROVIDENCE OVERALL STATS

FG ATTEMPTS

			Tot	al	3-Po	int			Rebour	nds							
Year	GP-GS	Min/Avg	FG-FGA	Pct	FG-FGA	Pct	FT-FTA	Pct	Off-Def	Tot	Avg	PF-FO	Ast	TO	Blk	stl	Pts/Avg
2014-15	12-1	204/17.0	20-50	.400	5-11	.455	9-18	.500	20-21	41	3.4	28-0	3	11	3	2	54/4.5
TOTAL	12-1	204/17.0	20-50	.400	5-11	.455	9-18	.500	20-21	41	3.4	28-0	3	11	3	2	54/4.5
CAREER I BEN BEN' MINUTES POINTS REBOUND FIELD GO	TIL OS		25 18 6 6	Navy (Three	11/20/14) 11/20/14)							BIG	EAST				

FG PCT. 1.000 Yale (11/28/14) Navy (11/20/14) **FREE THROWS** 4 FT ATTEMPTS Navy (11/20/14) 7 Binghamton (11/17/14) FT PCT 1.000 Navy (11/20/14) 3PT 3PT FGA 3 Navy (11/20/14) 3PT FG% 1.000 Twice **ASSISTS** Twice **TURNOVERS** Binghamton (11/17/14) 3

9

Navy (11/20/14)

BLOCKS 1 Three times **STEALS** 2 Boston College (12/5/14)



Ben Bentil Career Game-By-Game...

DATE	OPP.	SCORE	POINTS	REB.	ASST.	STEALS
11/15/14	Albany	W-64-60	4	6	0	0
11/17/14	Binghamton	W-65-44	6	6	0	0
11/20/14	Navy	W-88-51	18	6	0	0
11/22/14	vs. Florida State	W-80-54	2	1	0	0
11/23/14	vs. Notre Dame	W-75-74	5	2	1	0
11/28/14	Yale	W-72-66	4	2	1	0
11/30/14	at #1 Kentucky	L-58-38	2	2	0	0
12/5/14	at Boston College	L-69-60	0	2	0	2
12/8/14	Brown	L-77-67	0	4	0	0
12/10/14	Rhode Island	W-68-60	0	1	1	0
12/13/14	Stony Brook	W-79-61	8	3	0	0
12/20/14	UMass	W-85-65	5	5	0	0
			54	41	3	2
		Totals	4.5 ppg	3.4 rpg	0.3 apg	0.2 spg



220

Rodney Bullock



Rodney Bullock #5 Freshman

nan F 6-7

Hampton, Va./Kecoughtan High School `13

2014-15: Injured his leg, had surgery in October will miss the entire season.

2013-14: Did not play.

HIGH SCHOOL: Attended Kecoughtan High School...Averaged 21.4 points, 16.1 rebounds and 2.0 blocks in 2013 to lead his team to a 25-6 record...Recorded a career-high 39 points versus Bethel as a senior...Grabbed a career-high 31 rebounds in a win over Churchland in 2013...Scored 1,778 points in his career as a four-year starter at Kecoughtan...Ranks fourth on the Peninsula District's all-time scoring list...Helped Kecoughtan win two district titles...Awarded Daily Press District Player of the Year,... Was ranked as the fifth best player in Virginia and the 35th ranked small forward in the country in 2013, according to ESPN.com...Made the honor roll his senior year at Kecoughtan...Played for the Boo Williams AAU program.

PROFILE

Name: Rodney Bullock, Jr. Birthdate: June 3, 1994 Major: Undeclared

Family: Son of Virginia Johnson and Rodney Bullock Sr. Has two siblings, brother, Ray Johnson, and a sister, Riraca Bullock.

Favorite Teams: Atlanta Falcons, Miami Heat Favorite Athletes: Lebron James, Klay Thompson

Favorite Movie: He Got Game Favorite Food: Macaroni Favorite Book: Harry Potter

Biggest Thrill in Sports: Making a game winner



Kyron Cartwright



Kyron Cartwright #24 Freshman G

5-11 1

Compton, Calif. / Compton High School '14

2014-15: Started his first game with the Friars and scored eight points, recorded five assists and grabbed three rebounds versus Albany (11/15/14)...Scored six points, had five assists and two steals versus Binghamton (11/17/14)...Registered six assists versus Navy (11/20/14)...Scored eight points and had seven assists versus Yale (11/28/14)...Scored nine points versus Brown (12/8/14)...Recorded seven assists versus Rhode Island (12/10/14)...Registered a double-double with 10 points and 10 assists versus Stony Brook (12/13/14)...

HIGH SCHOOL: Attended Compton High School in Compton, Calif. from 2012-14....Played varsity basketball for Coach Tony Thomas at Compton...Averaged 12 points and seven assists in 2013 and 18 points and nine assists in 2014...Earned First Team All-Moore League and Daily Breeze All-Area honors in 2013 and 2014...Led Compton High School to a 20-11 mark in 2013 and 25-8 mark in 2014...Ranked No. 45 for his position by ESPN.

PROFILE

Name: Kyron Nahshon Cartwright Birthdate: June 6, 1996

Major: Undeclared

Family: Son of Anthony Cartwright and Jenise Henderson-Cartwright...Has one brother, Bryce, who played basketball at Iowa

Favorite Team: Oklahoma City Thunder Favorite Athlete: Jeremy Lamb

Favorite Movie: Rush Hour 2
Favorite Food: BBQ Chicken Salad

AT PROVIDENCE OVERALL STATS

STEALS

			Tot	al	3-Po	int			Reboun	ds							
Year	GP-GS	Min/Avg	FG-FGA	Pct	FG-FGA	Pct	FT-FTA	Pct	Off-Def	Tot	Avg	PF-FO	Ast	TO	Blk	stl	Pts/Avg
2014-15	12-8	302/25.2	19-54	.352	2-21	.095	8-9	.889	4-27	31	2.6	15-0	52	22	2	14	48/4.0
TOTAL	12-8	302/25.2	19-54	.352	2-21	.095	8-9	.889	4-27	31	2.6	15-0	52	22	2	14	48/4.0

CAREER HIGHS KYRON CARTWRIGHT OVERALL BIG EAST MINUTES 39 Yale (11/28/14) **POINTS** 10 Stony Brook (12/13/14) **REBOUNDS** Yale (11/28/14) 6 FIELD GOALS Three times 4 **FG ATTEMPTS** 10 Albany (11/15/14) FG PCT. 1.000 Stony Brook (12/13/14) **FREE THROWS** Yale (11/28/14) 4 **FT ATTEMPTS** Yale (11/28/14) 4 FT PCT .750 Three times Stony Brook (12/13/14) 3PT 2 3PT FGA Navy (11/20/14) 3PT FG% 1.000 Stony Brook (12/13/14) **ASSISTS** 10 Stony Brook (12/13/14) **TURNOVERS** 4 Yale (11/28/14) BLOCKS 1 Twice

Twice



Kyron Cartwright Career Game-By-Game...

DATE	OPP.	SCORE	POINTS	REB.	ASST.	STEALS
11/15/14	Albany	W-64-60	8	3	5	0
11/17/14	Binghamton	W-65-44	6	2	5	2
11/20/14	Navy	W-88-51	1	2	6	0
11/22/14	vs. Florida State	W-80-54	3	0	3	3
11/23/14	vs. Notre Dame	W-75-74	0	2	3	2
11/28/14	Yale	W-72-66	8	6	7	1
11/30/14	at #1 Kentucky	L-58-38	0	2	2	0
12/5/14	at Boston College	L-69-60	0	1	1	0
12/8/14	Brown	L-77-67	9	2	1	1
12/10/14	Rhode Island	W-68-60	2	3	7	1
12/13/14	Stony Brook	W-79-61	10	4	10	3
12/20/14	UMass	W-85-65	2	4	2	1
			48	31	52	14
		Totals	4.0 ppg	2.6 rpg	4.3 apg	1.2 spg



Tyree Chambers



Tyree Chambers #14 Freshman G

nman G 6-2

Bayreuth, Germany/Medi Bayreuth '14

2014-15: Did not play team's first 10 games due to an injured leg...Played in his first game versus Stony Brook (12/13/14)...

HIGH SCHOOL: Attended Graf-Münster-Gymnasium in Bayreuth, Germany from 2009-13... Played for First League Team, Medi Bayreuth, for coach Michael Koch in 2014...Played for the Cyber BBC Bayreuth team for coach Georg Kempf for 2008-13 seasons...Served as captain for the 2011-13 seasons...Averaged 18.2 points, 3.5 rebounds and 4.5 assists in 2013...Registered a career-high 34 points in a game against Tübingen in 2013...Earned best point guard in Würzburg in 2008.

PROFILE

Name: Tyree D. Chambers Nickname: Reeze, Ty Birthdate: June 14, 1994 Major: Undeclared

 $Family: Son \ of \ Donald \ Chambers \ and \ Andrea \ Seyferth... Has \ one \ brother, Dominik \ Seyferth \ and \ three \ sisters, Julia \ Seyferth, Andrea \ Seyferth \ and \ Seyferth, Andrea \ Seyferth \ and \ Seyferth \ and$

Janine Chambers, and Denise Chambers.

Favorite Athletes: Alan Iverson, Chis Paul, Michael Jordan, Lebron James and Kevin Durant

Favorite Teams: Oklahoma City Thunder, Real Madrid

Favorite Movies: Shooter and The Hangover

Favorite Food: Spaghetti Bolognese, seafood, pizza and traditional German food

Favorite Books: "Boot Camp" by Morton Rue

Biggest Thrill in Sports: Game-winning shots and game-winning blocks

AT PROVIDENCE OVERALL STATS

			Tot	al	3-Pc	int			Rebour	nds							
Year	GP-GS	Min/Avg	FG-FGA	Pct	FG-FGA	Pct	FT-FTA	Pct	Off-Def	Tot	Avg	PF-FO	Ast	TO	Blk	stl	Pts/Avg
2014-15	2-0	5/2.5	0-1	.000	0-1	.000	0-0	.000	0-0	0	0.0	0-0	0	0	0	0	0/0.0
TOTAL	2-0	5/2.5	0-1	.000	0-1	.000	0-0	.000	0-0	0	0.0	0-0	0	0	0	0	0/0.0
CAREER H Tyree Cha MINUTES POINTS REBOUND	ambers		3	OVER / Stony	ALL Brook (12/	13/14)						BIG I	EAST				
FIELD GOA FG ATTEM FG PCT. FREE THRO FT ATTEM FT PCT 3PT	1PTS OWS		1	UMass	(12/20/14	1)											
3PT FGA 3PT FG% ASSISTS TURNOVE BLOCKS STEALS	ERS		1	UMass	(12/20/14	1)											



Tyree Chambers Career Game-By-Game...

DATE	OPP.	SCORE	POINTS	REB.	ASST.	STEALS
12/13/14	Stony Brook	W-79-61	0	0	0	0
12/20/14	UMass	W-85-65	0	0	0	0
			0	0	0	0
		Totals	0.0 ppg	0.0 rpg	0.0 apg	0.0 spg



Paschal Chukwu



Paschal Chukwu #13 Freshman C

7-2

Westport, Conn./Fairfield Prep '14

2014-15: Grabbed one rebound and blocked one shot in his first game versus Albany (11/15/14)...Scored six points and grabbed four rebounds versus Blnghamton (11/17/14)...Scored four points, grabbed six rebounds and had one block versus Navy (11/20/14)...Scored seven points versus #1 Kentucky (11/30/14)...Scored nine points and was 4-4 from the field versus Rhode Island (12/10/14)...Scored five points and grabbed six rebounds versus Stony Brook (12/13/14)...

HIGH SCHOOL: Attended Trinity Catholic High School (Stamford, Conn.) from 2010-12...Attended Fairfield Prep (Fairfield, Conn.) from 2012-14... Played varsity basketball for coach Leo Redgate at Fairfield Prep...Led Fairfield Prep to state title game in 2013 and 2014...Led Fairfield Prep to the Southern Connecticut Conference title in 2014...Averaged 14.3 points, 11.0 rebounds and 5.0 block for Fairfield Prep in 2014...Played for Connecticut Basketball Club under Head Coach Dan Donnelly...Ranked No. 64 by Scout.com, No. 61 by Rivals.com, No. 85 by CBS 247, and No. 61 by ESPN...Ranked No. 9 by Scout. com, No. 8 by CBS 247, and No. 7 by ESPN amongst all centers in the nation.

PROFILE

Name: Paschal Chidiebee Chukwu

Birthdate: April 15, 1995

Major: Undeclared

Family: Son of John and Sheila Featherson...Has two brothers, Jay and Ray, and three sisters, Karen, Colleen, and Jennifer

Interests/Hobbies: Playing sports, drawing, and painting

Favorite Athlete: Dwight Howard

Favorite Movie: 300

Favorite Food: Chicken Parmesan Favorite Book: "Where Men Win Glory"

Interesting Facts: Cousin, Kerry Ann O'Connor'14, played Soccer for Providence College

Biggest Thrill: When Lebron James won his last NBA title

AT PROVIDENCE OVERALL STATS

CAREER HIGHS

TURNOVERS

BLOCKS

STEALS

			Tot	al	3-Po	int			Reboun	ids							
Year	GP-GS	Min/Avg	FG-FGA	Pct	FG-FGA	Pct	FT-FTA	Pct	Off-Def	Tot	Avg	PF-FO	Ast	TO	Blk	stl	Pts/Avg
2014-15	12-0	104/8.7	14-24	.583	0-0	.000	11-16	.688	11-13	24	2.0	16-0	2	6	7	3	39/3.3
TOTAL	12-0	104/8.7	14-24	.583	0-0	.000	11-16	.688	11-13	24	2.0	16-0	2	6	7	3	39/3.3

 PASCHAL CHUKWU
 OVERALL
 BIG EAST

 MINUTES
 15
 Navy (11/20/14)

Binghamton (11/17/14)

Eight times

Three times

MINUTES	15	Navy (11/20/14)
POINTS	9	Rhode Island (12/10/14)
REBOUNDS	6	Twice
FIELD GOALS	4	Rhode Island (12/10/14)
FG ATTEMPTS	5	Binghamton (11/17/14)
FG PCT.	1.000	Four times
FREE THROWS	5	Stony Brook (12/13/14)
FT ATTEMPTS	8	Stony Brook (12/13/14)
FT PCT	1.000	Binghamton (11/17/14)
3PT		-
3PT FGA		
3PT FG%		
ASSISTS	1	Twice

3

1



Paschal Chukwu Career Game-By-Game...

DATE	OPP.	SCORE	POINTS	REB.	ASST.	STEALS
11/15/14	Albany	W-64-60	0	1	0	0
11/17/14	Binghamton	W-65-44	6	4	0	0
11/20/14	Navy	W-88-51	4	6	0	1
11/22/14	vs. Florida State	W-80-54	0	0	1	0
11/23/14	vs. Notre Dame	W-75-74	0	0	0	0
11/28/14	Yale	W-72-66	2	0	0	0
11/30/14	at #1 Kentucky	L-58-38	7	2	0	0
12/5/14	at Boston College	L-69-60	2	2	1	1
12/8/14	Brown	L-77-67	0	1	0	0
12/10/14	Rhode Island	W-68-60	9	1	0	1
12/13/14	Stony Brook	W-79-61	5	6	0	0
12/20/14	UMass	W-85-65	4	1	0	0
			39	24	2	3
		Totals	3.3 ppg	2.0 rpg	0.2 apg	0.3 spg



Jalen Lindsey



Jalen Lindsey #21 Freshman

19

6-7

Murfreesboro, Tenn. / Huntington Prep '14

2014-15: Played 13 minutes in his first game versus Albany (11/15/14)...Scored three points and grabbed four rebounds versus Binghamton (11/17/14)...Scored five points versus Navy (11/20/14)...Scored 15 points on 5-6 shooting from three-point territory versus Florida State (11/22/14)...Did not play versus Yale due to an injured ankle (11/28/14)...Scored six points versus Brown (12/8/14)...Scored eight points versus Stony Brook (12/13/14)...Scored eight points versus UMass (12/20/14)...

HIGH SCHOOL: Attended Christ Presbyterian Academy (Nashville, Tenn.) from 2010-13...Attended Huntington Prep (Huntington, W. Va.) in 2014...Played varsity basketball all four years...Served as captain for all four varsity years...Shot 52 percent from field, including 43 percent from three-point territory at Huntington Prep...Led Christ Presbyterian to the State Championship title in 2012 and 2013...Earned First Team All-State honors and First Team All-Conference honors for his freshman, sophomore, and junior years...Earned Tennessee's Mr. Basketball in 2013...Earned Playoff MVP in 2012 and 2013...Scored 43 points and grabbed 13 rebounds in the Tournament Championship against Ballard in 2013...Played for AAU teams Southern Stampede and Tennessee Travelers...Ranked No. 84 by Scout.com, No. 69 by Rivals.com, No. 100 by CBS 247, and No. 84 by ESPN.

PROFILE

Name: Jalen Dontae Lindsey Birthdate: April 26, 1996 Major: Undeclared

Family: Son of Walter and Sandra Lindsey...Has two brothers, Chris Perkins and Zavien Lindsey

Interests/Hobbies: Watching movies, spending time with family and friends

Favorite Team: Oklahoma City Thunder Favorite Athlete: Kevin Durant Favorite Movie: Love and Basketball

Favorite Food: Pizza

Interesting Facts: Mother played basketball at University of Alabama and Houston; Cousin, Brendon Triche, played basketball at Syracuse (2009-13)

AT PROVIDENCE OVERALL STATS

2014-15 11-4 229/20.8 17-40 .425 14-33 .424 5-6 .833 2-13 15 1.4 13-0 4 2 2 6 53/4.8					Tot	al	3-Po	int			Reboun	ds							
TOTAL 11-4 229/20.8 17-40 .425 14-33 .424 5-6 .833 2-13 15 1.4 13-0 4 2 2 6 53/4.8 CAREER HIGHS	Year	GP-GS	P-GS	Min/Avg	FG-FGA	Pct	FG-FGA	Pct	FT-FTA	Pct	Off-Def	Tot	Avg	PF-FO	Ast	TO	Blk	stl	Pts/Avg
CAREER HIGHS	2014-15	11-4	L-4	229/20.8	17-40	.425	14-33	.424	5-6	.833	2-13	15	1.4	13-0	4	2	2	6	53/4.8
	TOTAL	11-4	L-4	229/20.8	17-40	.425	14-33	.424	5-6	.833	2-13	15	1.4	13-0	4	2	2	6	53/4.8
IALENTINDSEV OVERALL RIG EAST	CAREER H	HIGHS	HS																
TALLIT LINDSLI DIG LASI	JALEN LIN	NDSEY	EY			OVER/	\LL							BIG I	EAST				
MINUTES 28 Three times	MINUTES				28	Three t	imes												
POINTS 15 Florida State (11/22/14)	POINTS				15	Florida	State (11,	/22/14)											
REBOUNDS 4 Binghamton (11/17/14)	REBOUND	OS			4	Bingha	mton (11,	/17/14)											
FIELD GOALS 5 Florida State (11/22/14)	FIELD GOA	ALS			5	Florida	State (11,	/22/14)											
FG ATTEMPTS 6 Florida State (11/22/14)	FG ATTEM	ΛPTS	<u>, </u>		6	Florida	State (11,	/22/14)											
FG PCT833 Navy (11/20/14)	FG PCT.				.833	Navy (1	1/20/14)												
FREE THROWS 2 Twice	FREE THRO	OWS	S		2	Twice													
FT ATTEMPTS 2 Three times	FT ATTEM!	1PTS			2	Three t	imes												
FT PCT 1.000 Navy (11/20/14)	FT PCT				1.000	Navy (1	1/20/14)												
3PT 5 Florida State (11/22/14)	3PT				5	Florida	State (11,	/22/14)											
3PT FGA 6 Twice	3PT FGA				6	Twice													
3PT FG% 1.000 Notre Dame (11/23/14)	3PT FG%				1.000	Notre [Dame (11/	(23/14)											
ASSISTS 2 UMass (12/20/14)	ASSISTS				2	UMass	(12/20/14	l)											
TURNOVERS	TURNOVE	ERS																	
BLOCKS 1 Binghamton (11/17/14)	BLOCKS				1	Bingha	mton (11,	/17/14)											
STEALS 3 Brown (12/8/14)	STEALS				3	Brown	(12/8/14)												



Jalen Lindsey Career Game-By-Game...

DATE	OPP.	SCORE	POINTS	REB.	ASST.	STEALS
11/15/14	Albany	W-64-60	0	1	0	0
11/17/14	Binghamton	W-65-44	3	4	0	1
11/20/14	Navy	W-88-51	5	0	1	0
11/22/14	vs. Florida State	W-80-54	15	1	0	0
11/23/14	vs. Notre Dame	W-75-74	3	0	0	0
11/3014	at #1 Kentucky	L-58-38	0	2	0	0
12/5/14	at Boston College	L-69-60	3	2	1	0
12/8/14	Brown	L-77-67	6	0	0	3
12/10/14	Rhode Island	W-68-60	2	1	0	0
12/13/14	Stony Brook	W-79-61	8	3	0	2
12/20/14	UMass	W-85-65	8	1	2	0
			53	15	4	6
		Totals	4.8 ppg	1.4 rpg	0.4 apg	0.6 spg



Tom Planek



Tom Planek #34 Freshman F

-6 1

Oak Park, Ill./Fenwick High School '14

2014-15: Played in his first game versus Binghamton (11/17/14)...Scored his first collegiate point versus Florida State (11/22/14)...

HIGH SCHOOL: Attended Fenwick High School in Oak Park, Ill. from 2010-14...Played three seasons of varsity basketball at Fenwick...Served as team captain in 2014... Averaged 13 points, 10 rebounds, and two assists per game in 2014...Won regional championship with Fenwick in 2013 and 2014...Earned MVP for Fenwick's basketball...Played AAU basketball for OPRF Friars from 2009-2013...Achieved high honors academically all four years at Fenwick High School.

PROFILE Name: Thomas Daniel Planek Nickname: Tom Birthdate: January 5, 1996

Major: Finance

Family: Son of John and Mary Planek...Has one brother, John, and three sisters, Elizabeth, Mary Kate, and Margaret Interests/hobbies: Golf

Favorite Teams: Chicago White Sox, Chicago Bulls, San Antonio Spurs

Favorite Athletes: Boris Diaw, Paul Konerko

Favorite Movie: Happy Gilmore Favorite Food: Pizza Favorite Books: Harry Potter

Interesting Fact: Father played baseball and mother played volleyball at Illinois Institute of Technology

Biggest Thrill: Winning Sectional Semifinals

AT PROVIDENCE OVERALL STATS

			Tot	al	3-Po	int			Rebour	ıds							
Year	GP-GS	Min/Avg	FG-FGA	Pct	FG-FGA	Pct	FT-FTA	Pct	Off-Def	Tot	Avg	PF-FO	Ast	TO	Blk	stl	Pts/Avg
2014-15	5-0	8/1.6	0-2	.000	0-0	.000	1-2	.500	3-1	4	0.8	2-0	0	3	0	0	1/0.2
TOTAL	5-0	8/1.6	0-2	.000	0-0	.000	1-2	.500	3-1	4	0.8	2-0	0	3	0	0	1/0.2
CAREER H																	
TOM PLAI	NEK			OVER/	ALL							BIG E	EAST				
MINUTES			2	Three t	times												
POINTS			1	Florida	State (11,	/22/14)											
REBOUND	S		2	Bingha	mton (11	/17/14)											
FIELD GOA	ALS																
FG ATTEM	PTS		1	Twice													
FG PCT.																	
FREE THRO	OWS		1	Florida	State (11,	/22/14)											
FT ATTEM	PTS		2	Florida	State (11,	/22/14)											
FT PCT			.500	Florida	State (11,	/22/14)											
3PT						,											
3PT FGA																	
3PT FG%																	
ASSISTS																	
TURNOVE	RS		2	Bingha	mton (11	/17/14)											
BLOCKS			_	Jgc		, , ,											
STEALS																	

THE LAST TIME PROVIDENCE COLLEGE...

PLAYED IN NCAA TOURNAMENT: (3/21/14) Providence 77 vs. North Carolina 79 (Second Round)

PLAYED IN THE NIT: (3/27/13) Providence 68 at Baylor 79 (Quarterfinals)

WON IN OVERTIME... (3/4/14) Providence 81 vs. Marguette 80 2 OT

LOST IN OVERTIME... (2/18/14) #9/#11 Villanova 82 vs. Providence 79 20T

PLAYED DOUBLE OVERTIME... (3/4/14) Providence 81 vs. Marquette 80 2 OT

PLAYED A RANKED OPPONENT...(11/30/14) Providence 38 at #1/#1 Kentucky 58

WAS RANKED... (11/24/14) NR - Associated Press Poll, 25th ESPN/USA Today Coaches Poll

DEFEATED A TOP-25 OPPONENT ON THE ROAD... (1/24/04) Providence 66 at #4/#4 Connecticut 56

DEFEATED A TOP-25 OPPONENT AT HOME... (1/18/14) Providence 81 vs. #20/#19 Creighton 68

DEFEATED AT TOP-25 OPPONENT IN A NEUTRAL ARENA... #14/#14 Creighton 58 vs. Providence 65 (3/5/14) BIG EAST Championship

DEFEATED A TOP-10 OPPONENT ON THE ROAD... (1/24/04) Providence 66 at #4/#4 Connecticut 56

DEFEATED A TOP-10 OPPONENT AT HOME... (1/26/11) #8/#7 Villanova 68 at Providence 83

WON BY 50 OR MORE... (2/22/01) Binghamton 58 at #25 Providence 119

SCORED 100 OR MORE... (3/9/10) Providence 106 vs. Seton Hall 109

BOTH TEAMS SCORED 100 OR MORE... (3/9/10) Providence 106 vs. Seton Hall 109

SCORED 90 POINTS... (12/21/13) Maine 70 at Providence 94

SCORED LESS THAN 50... (11/30/14) Providence 38 at No. 1 Kentucky 58

BOTH TEAMS SCORED LESS THAN 50... (12/31/11) Providence 40 at #12/#12 Georgetown 49

ALLOWED 100 OR MORE... (3/9/10) Providence 106 vs. Seton Hall 109

ALLOWED 49 OR LESS... (11/17/14) Providence 66 vs. Binghamton 45

SHOT OVER 60% FG... (2/23/14) Providence 87 (66.7 percent) at Butler 81

SHOT UNDER 35% FG... (11/30/14) Providence 38 (28.2 percent) at No. 1 Kentucky 58

HELD OPPONENT UNDER 30% FG... (2/3/13) Providence 55 at Villanova 52 (27.5 percent)

MADE 10 3-POINT FG... (11/20/14) Providence 88 vs Navy 51(11 Three-Point FGs)

MADE 15 OR MORE 3-POINT FG...(12/9/09) Providence 110 (16 Three-Point FGs) at George Washington 97

DID NOT MAKE A 3-POINT FG... (11/17/014) Binghamton 45 at Providence 66 (0-9, 3 PT FG)

ATTEMPTED 50 FREE THROWS... (1/5/99) West Virginia 87 at Providence 90 (59 FT Attempts)

MADE 40 FREE THROWS... (1/5/99) West Virginia 87 at Providence 90 (40 FT)

HAD 50 OR MORE REBOUNDS... (1/31/13) Providence 79 (55 Rebounds) vs. UConn 82 OT

HAD 25 OR LESS REBOUNDS... (2/23/14) Providence 87 (20 rebounds) at Butler 81

HAD 20 OR MORE ASSISTS... (11/20/14) Providence 88 (24 assists) vs. Navy 51

HAD 20 OR MORE TURNOVERS... (11/18/12) Providence 76 (20 turnovers) vs. UNC Asheville 67

MADE 15 OR MORE STEALS... (1/3/10) Providence 74 (16 steals) at St. John's 59

BLOCKED 10 OR MORE SHOTS... (1/7/12) Seton Hall 66 at Providence 57 (17 blocks)

HAD SIX OR MORE PLAYERS IN DOUBLE FIGURES... (2/15/14) Providence 84 vs. DePaul 61 (6 players)

HAD SEVEN OR MORE PLAYERS IN DOUBLE FIGURES... (11/18/08) Dartmouth 82 at Providence 100 (7 players)

THE LAST TIME A PROVIDENCE COLLEGE PLAYER...

SCORED 50 OR MORE... (2/23/11) Marshon Brooks (52 points) vs. Notre Dame, (12/15/73) Marvin Barnes (52 points) vs. Austin Peay

SCORED 40 OR MORE... (2/23/11) Marshon Brooks (52 points) vs. Notre Dame

SCORED 30 OR MORE... (11/23/14) LaDonatae Henton (38 points) vs. Notre Dame

SCORED 25 OR MORE... (12/20/14) LaDontae Henton (27 points) vs. UMass

SCORED 20 OR MORE... (12/20/14) LaDontae Henton (27 points) vs. UMass

HIT 15 FIELD GOALS... (2/23/11) Marshon Brooks (20 field goals, 52 points) vs. Notre Dame

HIT 10 THREE POINT FG... (2/23/00) Donta Wade (10, 3PT FG) at Notre Dame

HIT 9 THREE POINT FG... (2/2/05) Donnie McGrath (9, 3PT FG) vs. Virginia

HIT 8 THREE POINT FG... (2/2/05) Donnie McGrath (9, 3PT FG) vs. Virginia

HIT 7 THREE POINT FG... (12/22/12) Bryce Cotton (7, 3PT FG) vs. at Boston College

HIT 6 THREE POINT FG... (2/4/14) Bryce Cotton (6, 3PT FG) vs. St. John's

MADE 15 FREE THROWS... (11/24/10) Vincent Council (16-16 FT) vs. Wyoming

HAD 25 REBOUNDS... (1/25/94) Michael Smith (26 rebounds) vs. Syracuse

HAD 20 REBOUNDS... (1/9/10) Jamine Peterson (20 rebounds) vs. Rutgers

HAD 15 REBOUNDS... (3/4/14) LaDontae Henton (16 rebounds) vs. Marquette

TWO PLAYERS HAD 10 REBOUNDS... (3/13/14) Kadeem Batts (12 rebounds), LaDontae Henton (11) Tyler Harris (10) vs. St. John's

HAD 15 ASSISTS... (12/6/10) Vincent Council (16 Assists) vs. Brown

HAD 10 ASSISTS... (12/20/14) Kris Dunn (11 Assists) vs. UMass

HAD 10 STEALS... (1/22/02) John Linehan (11 Steals) vs. Rutgers

HAD 8 STEALS... (1/22/02) John Linehan (11 Steals) vs. Rutgers

HAD 12 BLOCKS... (12/8/71) Marvin Barnes (12 Blocks) vs. Buffalo

HAD 11 BLOCKS... (12/11/71) Marvin Barnes (11 Blocks) at St. Joseph's

HAD 10 BLOCKS... (12/2/00) Karim Shabazz (10 Blocks) vs. Rhode Island

HAD 5 BLOCKS... (12/13/14) Carson Desrosiers (6 Blocks) vs. Stony Brook

REGISTERED A TRIPLE-DOUBLE... (12/22/06) Geoff McDermott (12 pts, 11 rebs, 10 assists) vs. Harvard

REGISTERED A DOUBLE-DOUBLE...(12/20/14) Kris Dunn (16pts., 11 asst.) vs. UMass

TWO PLAYERS REGISTERED A DOUBLE-DOUBLE... (3/14/14) LaDontae Henton (26 pts., 14 rebs.), Bryce Cotton (18 pts., 10 ast.) vs. Seton Hall THREE PLAYERS REGISTERED A DOUBLE-DOUBLE... (11/20/10) Marshon Brooks (22 pts., 10 rebs), Bilal Dixon (14 pts, 14 rebs.), Vincent Council (13 pts, 10 asst.) vs. Prairie View

TWO PLAYERS HAD 20 POINTS... (11/15/14) LaDontae Henton (21 points), Tyler Harris (23 points) vs. Albany

THREE PLAYERS HAD 20 POINTS... (11/16/13) Bryce Cotton (28 points), Kadeem Batts (22 points), LaDontae Henton (21 points) vs Marist



2014-15 Box Scores

Official Basketball Box Score -- Game Totals -- Final Statistics Stonehill College vs Providence College 11/8/14 4:00 p.m. at Providence, R.I. - Dunkin' Donuts Center

Stonehill	College	49

			Total	3-Ptr		Reb	oun	ds							
22	Player		FG-FGA	FG-FGA	FT-FTA	Off	Def	Tot	PF	TP	Α	TO	Blk	Stl	Min
11	LOGAN, Ryan	f	2-10	0-2	3-7	3	2	5	2	7	- 1	4	0	0	26
33	COLE, Jack	f	2-5	0-1	0-0	1	4	5	1	4	4	2	- 1	3	28
03	BRAMANTI, Adam	g	0-4	0-4	0-0	0	1	- 1	1	0	- 1	3	0	0	26
10	SMITH, Carter	g	3-9	2-7	6-6	3	2	5	3	14	0	3	0	- 1	26
20	HEYLIGER, Josh	g	1-7	1-2	5-8	1	3	4	2	8	- 1	3	- 1	0	28
02	GRAVES, Paul		0-1	0-1	0-0	0	0	0	0	0	0	0	0	0	2
05	ROACH, Ryan		1-2	1-1	0-0	0	4	4	0	3	0	0	0	0	6
22	BESS, Isaiah		2-8	2-8	2-2	0	2	2	1	8	0	0	0	0	19
31	McEWEN, Stuart		1-4	0-1	0-0	0	0	0	2	2	0	0	- 1	0	9
32	BRIX, Daniel		0-3	0-1	1-2	1	2	3	1	- 1	0	2	0	- 1	12
40	WALSH, Jimmy		0-3	0-3	2-2	1	5	6	1	2	0	- 1	0	0	18
	Team					2	2	- 4							
	Totals		12-56	6-31	19-27	12	27	39	14	49	7	18	3	5	200
3FG	6 % 1st Half: 7-28 25.0% 6 % 1st Half: 4-15 26.7% 6 % 1st Half: 9-11 81.8%	2no	half: 2	-28 17.9 -16 12.5 -16 62.5	% Gan	ne: 6	2-56 5-31 9-27	19	.4% 9.4% 9.4%						Deadball ebounds 5

Pr	ovidence College 93														
			Total	3-Ptr		Re	bour	nds							
##	Player		FG-FGA	FG-FGA	FT-FTA	Off	Def	Tot	PF	TP	Α	TO	Blk	Stl	Min
23	HENTON, LaDontae	f	6-10	2-4	2-2	1	2	3	1	16	5	- 1	0	4	20
25	HARRIS, Tyler	f	8-14	1-2	2-2	2	6	8	1	19	- 1	- 1	0	2	24
33	DESROSIERS, Carson	С	1-2	0-0	3-4	2	3	5	3	5	- 1	- 1	2	- 1	14
03	DUNN, Kris	g	5-10	1-2	2-3	0	7	7	3	13	5	2	0	2	28
24	CARTWRIGHT, Kyron	g	7-13	2-3	2-2	0	- 1	- 1	4	18	4	0	0	4	22
00	BENTIL, Ben		6-9	0-2	1-3	3	4	7	2	13	- 1	- 1	2	0	21
12	WOODRING, Casey		0-2	0-1	0-0	0	0	0	0	0	0	- 1	0	0	- 4
13	CHUKWU, Paschal		0-2	0-0	1-2	1	6	7	4	- 1	2	- 1	3	- 1	22
21	LINDSEY, Jalen		2-6	1-4	0-0	2	4	6	2	5	- 1	0	0	- 1	21
32	LOMOMBA, Junior		1-4	1-1	0-0	0	0	0	1	3	- 1	0	0	0	18
34	PLANEK, Tom		0-0	0-0	0-0	0	0	0	1	0	- 1	0	0	0	6
	Team					1 1	2	3							

| Fig. Fig. | Gr. | Gr.

Score tied - 1 time. Lead changed - 1 time.

Officials: Jeff Clark, Evon Burroughs, Clarence Armstrong Technical fouls: Stonehill College-None. Providence College-None. Attendance: 4234

Official Basketball Box Score -- Game Totals -- Final Statistics Navy vs Providence College 11/20/14 7:01 p.m. at Providence, R.I. - Dunkin' Donuts Center

Score by periods	1st	2nd	Total
Stonehill College	27	22	49
Providence College	40	53	93

Navy 51 • 0-3

Player

Team Totals

Providence College 88 • 3-0

Player |
22 HARPIS, Tyler I |
23 HARPIS, Tyler I |
24 HARPIS, Tyler I |
25 HARPIS, Tyler I |
26 LARVINIGHT, Kyron q |
26 CARVINIGHT, Kyron q |
27 CHUKWU, Paschal |
21 LINDSEY, Jalen |
22 BANKROFT, Tielor |
23 LOMBIS, Time |
24 CARVINIGHT, Laten |
25 HARPIS |
26 HARPIS |
27 CHUKWU, Paschal |
28 LANGER |
28 LANGER |
29 LOMBIS, Long |
29 LOMBIS, Long |
20 LOMBIS |
20 LONGER |

Official Basketball Box Score -- Game Totals -- Final Statistics Albany vs Providence College 11/15/14 7:01 p.m. at Providence, R.I. - Dunkin' Donuts Center

r.e	Player		FG-FGA	FG-FGA	FT-FTA	Off	Def	Tot	PF	TP	A	TO	Blk	Stl	Min
10	Mike Rowley	f	4-7	0-0	0-1	2	5	7	3	8	1	4	0	1	34
4	Sam Rowley	f	2-5	0-0	0-3	2	5	7	4	4	2	5	- 1	2	22
00	Evan Singletary	g	8-15	2-5	0-0	0	3	3	2	18	3	2	0	2	38
01	Ray Sanders	g	4-6	2-3	0-0	0	4	4	2	10	1	- 1	0	0	28
12		g	5-13	2-7	3-4	1	4	5	0	15	6	- 1	0	0	38
22	Richard Peters		0-0	0-0	0-0	0	0	0	2	0	0	0	0	0	3
24	Dallas Ennema		0-0	0-0	0-0	0	3	3	3	0	0	- 1	0	0	16
25	Wheeler Baker		1-2	1-2	0-0	0	0	0	1	3	0	3	0	0	9
13	Greig Stire		1-5	0-0	0-0	2	2	4	4	2	0	- 1	0	- 1	12
	Team					2	- 1	3							
	Totals	П	25-53	7-17	3-8	9	27	36	21	60	13	18	- 1	6	200

FG % 1st Half: 12-30 40.0% 2nd half: 13-23 56.5% Game: 25-53 47.2% 3FG % 1st Half: 3-8 37.5% 2nd half: 4-9 44.4% Game: 7-17 41.2% FT % 1st Half: 0-3 0.0% 2nd half: 3-5 60.0% Game: 3-8 37.5%

																	Total	3-Ptr		Reb	ound	ls							
	Total	3-Ptr		Dol	ooung	de.								22	Player		FG-FGA	FG-FGA	FT-FTA	Off E	Def T	ot	PF	TP	Α.	TO I	3lk :	StI	Min
		FG-FGA	FT-FTA				PF	TP	А	TO	RIk	Stil M	lin	23	HENTON, LaDontae	f	8-19	1-3	4-8	5	6 1	11	2	21	3	3	1		38
ε	6-10	2-4	2-2	- 1	2	2	- 4	16		- 1			20	25	HARRIS, Tyler	f	7-12	3-4	6-9	2	3	5	3	23	4	2	0	1	34
£	8-14	1-2	2-2	2	6	0	-1	19	1	1	0		24	33	DESROSIERS, Carson	C	2-4	0-0	0-2	1	2	3	3	4	0	1	1	0	22
	1-2	0-0	3-4	2	2	-	2	17	- 1	4	2		14	03	DUNN, Kris	g	0-5	0-1	2-4	0	2	2	4	2	2	4	0	1	32
-		1-2	2-3	2	7	2	2	12	-	2	0		28	24	CARTWRIGHT, Kyron	q	4-10	0-3	0-0	1	2	3	1	8	5	2	0	0	34
g		2-3	2-3	0	- 1	- 1	3	18	4	2	0		22	00	BENTIL. Ben		2-5	0-0	0-1	3	3	6	1	4	0	0	0	0	15
g		0-2	1-3	0	-	-1	4	13	4	-	0		21	13	CHUKWU, Paschal		0-0	0-0	0-0	1	0	1	1	0	0	0	1	0	4
	6-9	0-2	0-0	3	0	/	2	13	- 1	- 1	2	0 4	21	21	LINDSEY, Jalen		0-2	0-2	0-0	0	1	1	0	0	0	0	0	0	13
	0-2			0		9	0	0	0	- 1	0	0	4	32	LOMOMBA, Junior		1-2	0-0	0-0	0	2	2	0	2	0	0	0	1	8
	0-2	0-0	1-2	1	6	/	4	1	2	1	3		22		Team					2	0	2	_	-		_	_	1	
	2-6	1-4	0-0	2	4	6	2	- 5	- 1	0	0		21	_	Totals	_	24-59	4 12	12-24			36	10	64	-	10	3	6 2	200
	1-4	1-1	0-0	0	0	0	1	3	- 1	0	0	0 1	18		TOTALS		24-59	4-13	12-24	115	21 3	201	15	041	14	12	3	01.	200
	0-0	0-0	0-0	0	0	0	- 1	0	-1	0	0	0	6	FC	6 % 1st Half: 10-32 31.3%	2nd	half: 14	-27 51.9	196 Gan	ne: 24	1-59	40.	7%						adball
				1	2	3									6 % 1st Half: 2-7 28.6%	2nd		-6 33.3	1% Gan		-13		8%					Ret	oounds
	36-72	8-19	13-18	12	35	47	22	93	22	8	7	15 20	00	F	Г % 1st Half: 4-11 36.4%	2nc	half: 8	13 61.5	% Gan	ne: 12	2-24	50.	0%						5

Score by periods	1st	2nd	Total
Albany	27	33	60
Providence College	26	38	64

Official Basketball Box Score Game Totals Final Statistics
Florida State vs Providence
11/22/14 2:30pm at Mohegan Sun Arena

Florida State 54 • 1-2

			Total	3-Ptr		Ret	ooun	ıds							
**	Player		FG-FGA	FG-FGA	FT-FTA	Off	Def	Tot	PF	TP	Α	TO	Blk	Stl	Min
05	Smith, Jarquez	f	1-4	0-1	0-0	2	0	2	3	2	0	0	0	0	11
11	Turpin, Kiel	с	0-0	0-0	0-0	0	0	0	2	0	0	0	0	0	2
01	Bookert, Devon	q	0-3	0-1	0-0	0	0	0	1	0	0	- 1	0	0	10
25		9	4-14	1-4	7-9	0	5	5	2	16	- 1	- 1	0	1	36
32	Brandon, Montay	9	5-8	0-0	3-5	2	5	7	1	13	0	3	- 1	1	34
00	Cofer, Phil		2-3	0-0	3-3	2	1	3	1	7	0	1	0	- 1	26
04	Watkins, Dayshawn		2-2	0-0	0-0	0	2	2	2	4	0	4	0	- 1	13
15	Bojanovsky, Boris		0-1	0-0	0-0	0	2	2	1	0	0	2	- 1	0	17
22	Rathan-Mayes, Xavier		1-6	1-5	2-2	0	1	- 1	1	5	5	2	0	0	26
24	Berwick, Robbie		0-1	0-1	0-2	0	1	- 1	2	0	0	0	0	0	8
40	Allen, Brandon		0-0	0-0	0-0	0	0	0	1	0	0	0	0	0	2
50	Ojo, Michael		3-4	0-0	1-5	0	- 1	- 1	2	7	0	0	0	2	15
	Team					4	0	- 4				_1			
	Totals		18-46	2-12	16-26	10	18	28	19	54	6	15	2	6	200
3FG	% 1st Half: 0-7 0.0% 2	no	half: 2	-24 50.0 -5 40.0 -16 56.3	1% Gan	ne:	8-46 2-12 6-26	16	9.1% 5.7% 1.5%						Deadba lebound 6

			Total	3-Ptr		Re	boun	ıds .							
00	Player		FG-FGA	FG-FGA	FT-FTA	Off	Def	Tot	PF	TP	Α	TO	Blk	StI	Min
23	HENTON, LaDontae	f	9-16	1-6	5-5	4	6	10	1	24	- 1	4	0	4	36
25	HARRIS, Tyler	f	2-5	0-1	2-3	0	5	5	4	6	2	0	0	0	33
33	DESROSIERS, Carson	С	2-4	1-1	4-4	0	6	6	4	9	- 1	- 1	2	- 1	25
03	DUNN, Kris	g	7-15	0-1	1-4	2	- 1	3	2	15	9	4	- 1	- 1	30
24	CARTWRIGHT, Kyron	9	1-3	0-1	0-0	0	0	0	1	2	3	2	0	3	25
00	BENTIL, Ben		1-2	0-1	0-0	- 1	0	1	4	2	0	0	0	0	10
12	WOODRING, Casey		0-0	0-0	0-0	0	0	0	1	0	0	0	0	0	1
13	CHUKWU, Paschal		0-1	0-0	0-0	0	0	0	2	0	- 1	1	- 1	0	7
21	LINDSEY, Jalen		5-6	5-6	0-0	0	- 1	- 1	2	15	0	0	0	0	26
22	BANCROFT, Ted		2-2	2-2	0-0	0	0	0	1	6	0	0	0	0	1
32	LOMOMBA, Junior		0-0	0-0	0-0	0	- 1	1	0	0	- 1	0	0	0	5
34	PLANEK, Tom		0-0	0-0	1-2	0	- 1	1	0	- 1	0	0	0	0	1
	Team					4	2	6							
	Totals		29-54	9-19	13-18	11	23	34	22	80	18	12	4	9	200
3FC	6 % 1st Half: 12-24 50.0% 6 % 1st Half: 3-6 50.0% 7 % 1st Half: 7-10 70.0%	2nd	half: 6	-30 56.7 -13 46.2 -8 75.0	1% Gar	ne:	29-54 9-19 13-18	47	8.7% 1.4% 2.2%						leadball ebounds 2

Score by periods	1st	2nd	Total		In	Off	2nd
Florida State	19	35	54	Points	Paint 22	T/O	Chance
Providence	3.4	46	80	FS PC	32	15	5

Official Basketball Box Score -- Game Totals -- Final Statistics Providence vs Kentucky 11/30/14 2:00 pm at Rupp Arena - Lexington, Ky.

Providence 38 • 6-1

			Total	3-Ptr		Reb	oun	ds							
40	Player		FG-FGA	FG-FGA	FT-FTA	Off I	Def	Tot	PF	TP	Α	TO	Blk	Stl	Min
23	HENTON, LaDontae	f	1-8	1-4	0-0	0	3	3	1	3	0	2	0	0	34
25	HARRIS, Tyler	f	3-6	0-1	4-6	2	4	6	2	10	0	0	0	0	32
33	DESROSIERS, Carson	f	3-6	2-3	2-4	2	2	4	4	10	0	- 1	1	0	28
03	DUNN, Kris	g	1-7	0-0	4-4	3	3	6		6	3	10	0	1	29
24	CARTWRIGHT, Kyron	g	0-3	0-3	0-0	0	2	2	2	0	2	2	1	0	28
00	BENTIL, Ben		1-5	0-0	0-0	1	1	2	1	2	0	0	0	0	24
13	CHUKWU, Paschal		2-2	0-0	3-4	1	1	2	1	7	0	0	0	0	10
21	LINDSEY, Jalen		0-2	0-1	0-0	1	1	2	1	0	0	1	1	0	13
32	LOMOMBA, Junior		0-0	0-0	0-0	0	0	0	0	0	0	1	0	0	2
	Team					1	1	2				- 1			
	Totals		11-39	3-12	13-18	11	18	29	13	38	5	18	3	- 1	200
3FC F1	6 % 1st Half: 7-15 46.7% 6 % 1st Half: 2-6 33.3% 6 % 1st Half: 6-8 75.0% ntucky 58 • 7-0	2nc	half: 1	-24 16.7 -6 16.7 -10 70.0	1% Gar		1-39 3-12 3-18	25	8.2% 6.0% 2.2%						Deadball sebounds 3,1
	mucky 50 · 7-0		Total	2 Dtv		Dok		do							

Ke	ntucky 56 • 7-0														
			Total	3-Ptr			boun								
40	Player		FG-FGA	FG-FGA	FT-FTA	Off	Def	Tot	PF	TP	A	TO	Blk	Stl	Min
12	Towns, Karl-Anthony	f	4-7	0-0	3-7	2	4	6	4	11	0	2	0	0	20
15	Cauley-Stein, Willie	f	5-9	0-0	1-2	3	3	6	0	11	1	1	0	2	25
22	Poythress, Alex	f	3-5	0-0	0-0	1	2	3	2	6	1	0	1	2	22
02	Harrison, Aaron	g	2-7	1-4	1-2	0	- 1	- 1	3	6	4	0	0	0	22
05	Harrison, Andrew	g	3-6	0-1	0-0	0	- 1	1	2	6	4	1	1	4	20
00	Lee,Marcus		0-2	0-0	1-2	2	- 1	3	3	1	0	0	2	0	15
01	Booker, Devin		2-4	1-2	0-0	0	2	2	1	5	0	2	0	0	20
03	Ulis, Tyler		3-6	0-0	0-0	3	0	3	0	6	1	0	1	3	20
41	Lyles, Trey		0-3	0-0	0-0	2	3	5	1	0	1	1	0	- 1	18
44	Johnson, Dakari		2-4	0-0	2-4	0	2	2	4	6	1	0	0	0	18
	Team					1	0	- 1							
	Totals		24-53	2-7	8-17	14	19	33	20	58	13	7	- 5	12	200

FG % 1st Half: 10-24 41.7% 2nd half: 14-29 48.3% Game: 24-53 45.3% 3FG % 1st Half: 0-3 0.0% 2nd half: 2-4 50.0% Game: 2-7 28.6% FT % 1st Half: 6-10 60.0% 2nd half: 2-7 28.6% Game: 8-17 47.1%

Score by periods	1st	2nd	Total
Providence	22	16	38
Kentucky	26	32	58

Official Basketball Box Score -- Game Totals -- Final Statistics Binghamton vs Providence College 11/17/14 9:15 p.m. at Providence, R.I. - Dunkin' Donuts Center

Binghamton 45 • 0-2

		Total	3-Ptr		Ret	boun	ds							
22	Player		FG-FGA	FT-FTA				PF	TP	Α	то	Blk	Stl	Mi
15	Ahearn, Bobby f	0-2	0-0	0-0	1	- 1	2	5	0	0	2	0	0	1
21	Madray, Nick f	4-10	2-6	0-0	1	0	- 1	3	10	- 1	- 1	0	- 1	2
10	Yacob, Yosef g	3-8	0-3	1-1	0	2	2	3	7	- 1	5	0	0	2
11	Walker, Romello g	4-8	0-1	1-2	2	3	5	1	9	0	- 1	0	3	3
25	McFadden, Justin g	0-1	0-0	0-0	1	0	- 1	1	0	2	1	- 1	0	- 1
00	Waller, Karon	0-0	0-0	0-0	0	- 1	- 1	0	0	0	0	0	0	
01	Beck II, Marlon	0-3	0-1	0-0	0	2	2	0	0	3	0	0	0	- 1
03	Reed, Jordan	0-2	0-1	2-2	0	1	- 1	0	2	0	- 1	0	0	
05	Richards, Magnus	0-1	0-0	0-0	0	1	- 1	1	0	0	1	0	0	
32	Williams, Jabrille	0-1	0-0	0-0	1	0	-1	0	0	0	0	0	0	
41	Perovic, Dusan	6-11	1-3	0-1	0	2	2	3	13	- 1	2	- 1	- 1	2
42	Rodriguez, Willie	1-7	0-3	2-5	0	3	3	2	4	1	3	0	0	1
	Team				3	- 1	4	1						
	Totals	18-54	3-18	6-11	9	17	26	20	45	9	17	2	5	20
3FG	6 % 1st Half: 2-9 22.2% 2nd	half: 1	-28 21.4 -9 11.1	1% Gan	ne:	18-54 3-18 6-11	16	.7% .7%						Deadlebou

Providence College 66 • 2-0

		Total	3-Ptr		Ret	oour	ıds							
22	Player	FG-FGA	FG-FGA	FT-FTA	Off	Def	Tot	PF	TP	Α	то	Blk	Stl	Min
23	HENTON, LaDontae f	4-11	0-0	4-6	1	3	4	2	12	- 1	2	0	3	29
25	HARRIS, Tyler f	2-7	0-2	7-8	2	6	8	2	11	1	- 1	- 1	- 1	27
	DESROSIERS, Carson c	4-7	0-0	0-0	4	6	10	- 1	8	- 1	- 1	4	0	20
	DUNN, Kris g	4-9	0-1	2-4	1	4	5	3	10	7	4	0	5	26
24	CARTWRIGHT, Kyron g	3-4	0-0	0-0	0	2	2	2	6	5	- 1	0	2	20
	BENTIL, Ben	2-5	0-1	2-2	4	2	6	3	6	0	3	- 1	0	18
	WOODRING, Casey	0-1	0-1	0-0	0	0	0	0	0	0	0	0	0	- 1
13	CHUKWU, Paschal	2-5	0-0	2-2	3	- 1	4	3	6	0	3	- 1	0	14
	LINDSEY, Jalen	1-4	0-2	1-2	1	3	4	- 1	3	0	0	- 1	- 1	28
	BANCROFT, Ted	0-0	0-0	0-0	0	2	2	0	0	0	0	0	0	2
32	LOMOMBA, Junior	2-4	0-2	0-0	1	0	- 1	1	4	0	- 1	0	0	14
34	PLANEK, Tom	0-1	0-0	0-0	2	0	2	-1	0	0	2	0	0	1
	Team				1	0	- 1							
	Totals	24-58	0-9	18-24	20	29	49	19	66	15	18	8	12	200
3FG	% 1st Half: 0-5 0.0% 2n	d half: 0	-26 42.3 0-4 0.0 1-16 68.8)% Gar	ne:	0-9 8-24	c	.4% 1.0% 1.0%						Deadba eboun 3

Officials: John Gaffney, Jamie Luckie, Doug Shows Technical fouls: Binghamton-TEAM. Providence College-None. Attendance: 4033

e by periods	1st	2nd	Total		In	Off	2nd	Fast
hamton	29	16	45	Points BING	Paint	T/O	Chance	Break
vidence College	33	33	66	PC BING	24 42	22	15	14

Official Basketball Box Score -- Game Totals -- Final Statistics Providence College vs Notre Dame 11/23/14 2:30pm at Mohegan Sun Arena

Pr	ovidence College 75 • !	5-0)												
			Total	3-Ptr		Rel	boun	nds							
22	Player		FG-FGA	FG-FGA	FT-FTA	Off	Def	Tot	PF	TP	Α	TO	Blk	Stl	Min
23	HENTON, LaDontae	f	14-19	4-8	6-7	0	2	2	1	38	0	2	0	0	40
25	HARRIS, Tyler	f	7-13	0-3	3-3	- 1	2	3	4	17	0	- 1	0	- 1	38
33	DESROSIERS, Carson	С	0-0	0-0	4-4	0	6	6	3	4	4	- 1	0	0	19
03	DUNN, Kris	g	3-9	0-2	0-0	1	3	4	4	6	5	3	0	- 1	21
24	CARTWRIGHT, Kyron	g	0-2	0-1	0-0	1	- 1	2	1	0	3	3	0	2	32
00	BENTIL, Ben		2-4	1-2	0-0	0	2	2	2	5	- 1	0	- 1	0	25
13	CHUKWU, Paschal		0-0	0-0	0-0	0	0	0	1	0	0	0	0	0	4
21	LINDSEY, Jalen		1-1	1-1	0-0	0	0	0	0	3	0	0	0	0	1
22	BANCROFT, Ted		0-0	0-0	0-0	0	0	0	0	0	0	0	0	0	0+
32	LOMOMBA, Junior		1-2	0-1	0-0	0	2	2	2	2	0	0	0	0	20
	Team					0	2	2							
	Totals		28-50	6-18	13-14	3	20	23	18	75	13	10	1	4	200
3F0	% 1st Half: 5-12 41.7%	2nd	half: 1	-24 58.3 -6 16.7 -7 100	% Gan	ne:	28-50 6-18 13-14	33	.0% 1.3% 1.9%						Deadbai Rebound O

No	tre Dame 74 • 4-1														
			Total	3-Ptr		Rel	bour	nds .							
22	Player		FG-FGA	FG-FGA	FT-FTA	Off	Def	Tot	PF	TP	Α	TO	Blk	Stl	Min
30	Zach Auguste	f	5-8	0-0	5-7	1	2	3	4	15	0	2	- 1	3	37
32	Steve Vasturia	f	4-8	3-6	0-0	3	2	5	2	11	2	- 1	0	0	32
11	Demetrius Jackson	g	5-9	0-3	1-1	0	- 1	- 1	0	11	2	2	0	1	36
22	Jerian Grant	g	6-13	1-3	7-8	0	- 1	1	2	20	5	2	0	0	38
24	Pat Connaughton	q	4-9	3-6	2-3	2	9	11	2	13	- 1	2	0	1	36
03	V.J. Beachem		1-3	0-2	0-0	0	0	0	1	2	0	0	0	0	8
20	Austin Burgett		1-2	0-1	0-0	- 1	- 1	2	5	2	- 1	- 1	0	0	9
23	Martinas Geben		0-0	0-0	0-0	- 1	- 1	2	1	0	0	- 1	0	0	4
	Team					2	2	4							
	Totals		26-52	7-21	15-19	10	19	29	17	74	11	11	1	5	200
3FG	% 1st Half: 2-11 18.2%	2nc	half: 5	-22 54.5 10 50.0	1% Gan		7-21	33	3%						Deadball Sebounds

Officials: Gary Prager, Ronnie Tyburski, Will Bush Technical fouls: Providence College-None. Notre Dame-None. Attendance: 6513 Providence Wilns Dave Gavitt Cup

Score by periods	1st	2nd	Total		In	Off	2nd	Fast	
Providence College	39	36	75	Points PC	Paint	T/O	Chance	Break	В
Notre Dame	35	39	74	ND ND	28 32	15	10	0	
ast FG - PC 2nd-00:43, ND 2							- 11 time		

PC	28	16	4	2	10
ND	32	15	10	0	4
			- 11 time		
			ed - 12		
	Las	id chang	jeu - 12	urnes.	

Official Basketball Box Score -- Game Totals -- Final Statistics Providence vs Boston College 12-5-14 7:02 p.m. at Silvio O. Conte Forum, Chestnut Hill, MA

Providence 60 • 6-2

			Total	3-Ptr		Re	bour	nds							
22	Player		FG-FGA	FG-FGA	FT-FTA	Off	Def	Tot	PF	TP	Α	TO	Blk	StI	Min
23	HENTON, LaDontae	f	4-16	1-6	0-1	1	4	5	3	9	0	2	0	1	36
25	HARRIS, Tyler	f	2-9	1-3	2-2	0	3	3	1	7	2	2	0	1	32
33	DESROSIERS, Carson	f	6-10	2-3	1-1	3	3	6	4	15	0	2	2	0	28
03	DUNN, Kris	g	10-13	1-2	3-7	0	3	3	4	24	6	3	0	4	31
24	CARTWRIGHT, Kyron	q	0-4	0-1	0-0	0	- 1	1	2	0	- 1	0	- 1	0	22
00	BENTIL, Ben		0-3	0-1	0-0	1	1	2	3	0	0	1	0	2	16
13	CHUKWU, Paschal		1-2	0-0	0-0	1	- 1	2	0	2	1	0	0	1	7
21	LINDSEY, Jalen		1-4	1-4	0-0	0	2	2	2	3	1	0	0	0	20
22	BANCROFT, Ted		0-0	0-0	0-0	0	0	0	0	0	1	0	0	0	2
32	LOMOMBA, Junior		0-0	0-0	0-0	0	0	0	1	0	0	0	0	- 1	6
	Team					3	- 1	4							
	Totals		24-61	6-20	6-11	9	19	28	20	60	12	10	3	10	200
FC	FG % 1st Half: 14-36 38.9% 2nd half: 10-25 40.0% Game: 24-61 39.3% Deadbal														

3FG % 1st Half: 3-8 37.5% 2nd half: 3-12 25.0% Game: 6-20 30.0% FT % 1st Half: 3-4 75.0% 2nd half: 3-7 42.9% Game: 6-11 54.5%

			Total	3-Ptr		Re	bour	nds .							
s s	Player		FG-FGA	FG-FGA	FT-FTA	Off	Def	Tot	PF	TP	Α	TO	Blk	StI	Mir
22	Brown, Aaron	f	7-12	2-4	0-2	0	7	7	1	16	2	3	1	1	35
24	Clifford, Dennis	С	3-5	0-0	0-0	2	4	6	3	6	1	0	- 1	0	21
01	Batten, Dimitri	q	3-7	1-3	4-6	0	6	6	1	11	0	2	1	0	30
21	Hanlan, Olivier	q	8-12	2-4	6-10	2	6	8	1	24	3	5	0	3	34
33	Heckmann, Patrick	q	1-5	0-3	4-6	1	2	3	2	6	3	- 1	1	2	33
00	Owens, Garland		0-2	0-1	0-0	0	0	0	2	0	1	0	0	0	16
11	Magarity, Will		2-5	0-1	2-2	3	3	6	2	6	3	2	- 1	0	21
13	Cain Carney, John		0-0	0-0	0-2	0	0	0	2	0	0	- 1	0	0	7
23	Dragicevich, Alex		0-0	0-0	0-0	0	2	2	0	0	0	0	0	0	3
	Team					2	1	3							
	Totals		24-48	5-16	16-28	10	31	41	14	69	13	14	5	6	200
3FG	i % 1st Half: 14-24 58.3% i % 1st Half: 3-8 37.5% i % 1st Half: 3-8 37.5%	2nd		1-24 41.7 1-8 25.0 1-20 65.0	1% Gan	ne:	24-41 5-16 16-21	31	.0% .3% .1%						Deadb ebour 8

Officials: Roger Ayers, Karl Hess, Michael Roberts Technical fouls: Providence-None. Boston College-None.

by periods	1 tet	2nd	Total		In	Off	2nd	F
lence	34	26	60	Points	Paint	T/O	Chance	
n College	34	35	69	PC BC	28 38	13 19	12	

Official Basketball Box Score -- Game Totals -- Final Statistics Yale vs Providence College 11/28/14 4:01 p.m. at Providence, R.I. - Dunkin' Donuts Center

Officials: Mike Roberts, Jeff Clark, Earl Walton Technical fouls: Navy-Venturini, Brandon. Providence College-None. Attendance: 6051 Last FG - NAVY 2nd-00:06, PC 2nd-00:32. Largest lead - NAVY by 3 1st-18:45, PC by 44 2nd-04:48.


			Total	3-Ptr		Rel	oour	ıds							
00	Player		FG-FGA	FG-FGA	FT-FTA	Off	Def	Tot	PF	TP	Α	TO	Blk	StI	Min
22	Sears, Justin	f	3-6	0-0	1-2	2	4	6	5	7	1	6	3	0	29
42	Townsend, Matt	f	3-7	0-2	2-2	3	3	6	4	8	4	0	0	- 1	25
04	Montague, Jack	g	1-6	1-6	0-1	1	2	3	1	3	1	2	0	- 1	27
12	Cotton, Armani	q	0-4	0-4	0-0	0	3	3	3	0	2	3	0	1	27
20	Duren, Javier	g	8-15	3-8	2-4	1	6	7	3	21	5	1	0	0	37
01	Dallier, Anthony		0-1	0-1	2-2	1	0	- 1	2	2	0	0	0	0	7
10	Ghani, Khaliq		0-0	0-0	0-0	0	0	0	2	0	0	0	0	0	2
11	Mason, Makai		4-9	3-7	1-1	0	1	1	4	12	2	1	0	0	19
32	Kelley, Greg		2-5	1-3	2-2	1	2	3	2	7	0	1	0	0	13
44	Downey, Sam		3-5	0-0	0-0	0	2	2	1	6	0	0	0	0	14
	Team					0	0	0							
	Totals		24-58	8-31	10-14	9	23	32	27	66	15	14	3	3	200
3FC	5 % 1st Half: 4-14 28	3.6% 2nd	half: 4	-34 44.1 -17 23.5 -7 71.4	% Gan	ne:	24-58 8-31 10-14	25	.4% .8% .4%						eadball ebounds 2

Vale 66 • 5-2

	_		Total	3-Ptr			oour								
00	Player		FG-FGA	FG-FGA	FT-FTA	Off	Def	Tot	PF	TP	Α	TO	Blk	Stl	Min
23	HENTON, LaDontae	f	10-19	1-5	8-10	1	5	6	3	29	3	1	0	3	37
25	HARRIS, Tyler	f	5-8	1-2	3-5	1	6	7	3	14	3	3	0	1	39
33	DESROSIERS, Carson	С	1-4	0-0	4-8	0	3	3	2	6	0	0	4	1	30
24	CARTWRIGHT, Kyron	q	2-6	0-3	4-4	0	6	6	1	8	7	4	0	1	39
32	LOMOMBA, Junior	g	0-0	0-0	0-0	0	0	0	2	0	0	1	0	0	7
00	BENTIL, Ben		1-1	0-0	2-6	0	2	2	2	4	1	1	0	0	19
13	CHUKWU, Paschal		1-1	0-0	0-0	0	0	0	0	2	0	0	0	0	2
22	BANCROFT, Ted		2-4	1-3	4-7	2	4	6	2	9	1	1	1	1	27
	Team					2	1	3							
	Totals		22-43	3-13	25-40	6	27	33	15	72	15	11	5	7	200
	% 1st Half: 10-20 50.0% % 1st Half: 2-4 50.0%			-23 52.2 -9 11.1		ne: 2	22-43 3-13		.2%						Deadbal sebound

Officials: Jeffrey Anderson, Clarence Armstrong, Rob Riley Technical fouls: Yale-None. Providence College-None. Attendance: 8045

| Score by periods | 1st 2nd | Total | Yale | 27 | 39 | 66 | | Providence College | 34 | 38 | 72 |





2014-15 Box Scores

Official Basketball Box Score -- Game Totals -- Final Statistics Brown vs Providence College nuts Center

12/8/14	9:15	p.m	at I	Providence,	R.I	- Dunkin'	Donu

Brown	77	٠	5-6
-------	----	---	-----

			Total	3-Ptr		Ret	oour	ds							
**	Player		FG-FGA	FG-FGA	FT-FTA	Off	Def	Tot	PF	TP	A	TO	Blk	StI	Min
02	King, Leland	ſ	7-16	2-6	0-0	0	4	4	1	16	2	4	0	1	32
21	Kuakumensah, Cedric	f	5-8	2-3	3-5	2	5	7	5	15	0	- 1	2	0	27
45	Maia, Rafael	ſ	1-3	1-1	2-3	1	4	5	1	5	0	- 1	- 1	0	32
03	Spieth, Steven	g	3-8	0-2	9-9	-1	5	6	4	15	3	2	- 1	1	29
10	Blackmon, Tavon	q	3-9	1-3	4-4	1	3	4	3	11	7	2	0	0	40
12	Hobbie, JR		4-8	4-7	1-1	0	0	0	3	13	1	2	0	1	28
13	Triplett, Patrick		0-1	0-1	0-0	0	- 1	1	0	0	0	- 1	0	0	2
25	Massey, Jason		0-1	0-0	0-0	0	1	1	0	0	0	0	0	0	5
42	Walker, Dockery		1-1	0-0	0-2	0	0	0	0	2	0	0	0	0	5
	Team					5	3	8							
	Totals		24-55	10-23	19-24	10	26	36	17	77	13	13	4	3	200
FG	% 1st Half: 11-28 39.3%	2nc	half: 13	-27 48.1	1% Gan	ne: 2	4-55	43	.6%						Deadball
				10 50.0		ne: 1			.5%					R	sebounds
FT	% 1st Half: 3-5 60.0%	2nc	I half: 16	-19 84.2	2% Gan	ne: 1	9-24	75	.2%						2,3
Pro	vidence College 67 • 6	5-3	3												
			Total	3-Ptr		Ret	ooun	ds							
	Player		FG-FGA	FG-FGA	FT-FTA	Off	Def	Tot	PF	TP	A	TO	Blk	StI	Min

ovidence College 67 *	0-3	3							
		Total	3-Ptr			bour			
Player		FG-FGA	FG-FGA	FT-FTA	Off	Def	Tot	PF	TP
HENTON, LaDontae	ſ	6-16	1-5	3-4	3	5	8	3	16

25	HARRIS, Tyler	f	5-10	0-1	3-6	3	3	6	5	13	1	0	0	1	32	
33	DESROSIERS, Carson	С	2-5	0-0	2-4	3	- 1	4	2	6	1	3	5	0	31	
03	DUNN, Kris	q	6-15	1-4	3-4	1	5	6	4	16	8	6	0	3	30	
21	LINDSEY, Jalen	g	2-6	2-6	0-0	0	0	0	1	6	0	1	0	3	28	
00	BENTIL, Ben		0-2	0-1	0-0	0	4	4	3	0	0	0	0	0	13	
13	CHUKWU, Paschal		0-1	0-0	0-0	- 1	0	1	1	0	0	0	0	0	5	
22	BANCROFT, Ted		0-0	0-0	0-0	0	1	1	0	0	0	0	0	0	3	
24	CARTWRIGHT, Kyron		4-8	0-2	1-1	0	2	2	0	9	1	0	0	1	15	
32	LOMOMBA, Junior		0-0	0-0	1-2	1	0	1	1	- 1	0	0	1	0	4	
	Team					3	3	6				- 1				
	Totals		25-63	4-19	13-21	15	24	39	20	67	13	12	7	9	200	

FG % 1st Half:									
3FG % 1st Half:							4-19	21.1%	
FT % 1st Half:	7-11	63.6%	2nd half:	6-10	60.0%	Game:	13-21	61.9%	

Score by periods	30	2nd	Total
Brown		47	77
Providence College	30	37	67



Official Basketball Box Score -- Game Totals -- Final Statistics UMass vs Providence College 12/20/14 1:05 p.m. at Providence, R.I. - Dunkin' Donuts Center

			Total	3-Ptr			bour								
**	Player		FG-FGA	FG-FGA	FT-FTA	Off	Def	Tot	PF	TP	A	TO	Blk	Stl	Min
01	ESHO, Maxie	f	5-12	0-1	7-8	3	2	5	1	17	0	3	0	0	27
25	LALANNE, Cady	c	2-4	0-1	0-1	0	4	4	3	4	1	3	2	2	27
32	GORDON, Derrick	q	4-6	0-1	0-1	1	3	4	0	8	3	2	0	1	25
54	HINDS, Jabarie	g	2-6	0-1	0-2	0	0	0	0	4	1	2	0	1	18
12	DAVIS, Trey	g	1-6	0-3	0.0	2	4	6	2	2	4	4	0	2	33
00	CLARK, Donte		3-6	1-1	7-8	1	3	4	0	14	1	2	- 1	0	21
11	BERGANTINO, Tyler		0-0	0.0	2-4	0	- 1	1	2	2	0	0	- 1	0	13
13	COLEMAN, Zach		3-4	3-4	1-2	0	2	2	2	10	0	- 1	0	0	13
22	DYSON, Demetrius		1-5	0-3	0.0	1	2	3	1	2	0	0	0	0	9
23	ANDERSON, C.J.		0-1	0-1	2-2	0	2	2	1	2	1	- 1	0	0	14
	Team					- 1	0	1							
	Totals		21-50	4-16	19-28	9	23	32	12	65	11	18	4	6	200

Providence College 85 • 9-3

		Total	3-Ptr			bour								
44	Player	FG-FGA	FG-FGA	FT-FTA	Off	Def	Tot	PF	TP	Α	TO	Blk	Stl	Min
00	BENTIL, Ben	2-8	1-1	0-0	3	2	5	3	5	0	1	0	0	19
23	HENTON, LaDontae	10-19	3-9	4-6	- 1	5	6	3	27	2	- 1	0	2	37
33	DESROSIERS, Carson	3-9	0-0	4-4	6	3	9	3	10	0	- 1	2	1	26
03	DUNN, Kris		2-3	0-0	2	3	5	3	16	11	3	0	5	35
21	LINDSEY, Jalen	3-5	2-3	0-0	0	- 1	- 1	4	8	2	0	0	0	25
12	WOODRING, Casey	0.0	0.0	0.0	0	0	0	0	0	0	0	0	0	2
13	CHUKWU, Paschal	2-2	0-0	0-0	0	- 1	- 1	2	4	0	0	- 1	0	12
14	CHAMBERS, Tyree	0-1	0-1	0-0	0	0	0	0	0	0	0	0	0	2
22	BANCROFT, Ted	0-1	0-1	0-0	0	0	0	0	0	0	0	0	0	2
24	CARTWRIGHT, Kyron	1-4	0-1	0-0	2	2	4	1	2	2	2	0	1	17
25	HARRIS, Tyler	5-12	0-3	2-2	1	2	3	3	12	1	- 1	0	3	16
32	LOMOMBA, Junior	0.0	0.0	1-2	0	1	1	0	- 1	0	0	0	0	5
34	PLANEK, Tom	0.0	0-0	0-0	0	0	0	0	0	0	0	0	0	2
	Team				2	5	7							
	Totals	33-73	8-22	11-14	17	25	42	22	85	18	9	3	12	200

| 13-97-3| 07-2-1 | 17-91-1 | 17-91-2 | 17-91-1 | 17-91-2 | 17-91-2 | 17-91-2 | 17-91-2 | 17-91-2 | 17-91-2 | 17-91-2 | 17-91-2 | 17-91-2 | 17-91-2 | 17-91-2 | 17-91-2 | 17-91-2 | 17-91-2 | 17-91-2 | 17-91-2 | 17-91-2 | 17-91-2 | 17-91-2 | 17-91-2 | 17-91-2 | 17-91-2 | 17-91-2 | 17-91-2 | 17-91-2 | 17-91-2 | 17-91-2 | 17-91-2 | 17-91-2 | 17-91-2 | 17-91-2 | 17-91-2 | 17-91-2 | 17-91-2 | 17-91-2 | 17-91-2 | 17-91-2 | 17-91-2 | 17-91-2 | 17-91-2 | 17-91-2 | 17-91-2 | 17-91-2 | 17-91-2 | 17-91-2 | 17-91-2 | 17-91-2 | 17-91-2 | 17-91-2 | 17-91-2 | 17-91-2 | 17-91-2 | 17-91-2 | 17-91-2 | 17-91-2 | 17-91-2 | 17-91-2 | 17-91-2 | 17-91-2 | 17-91-2 | 17-91-2 | 17-91-2 | 17-91-2 | 17-91-2 | 17-91-2 | 17-91-2 | 17-91-2 | 17-91-2 | 17-91-2 | 17-91-2 | 17-91-2 | 17-91-2 | 17-91-2 | 17-91-2 | 17-91-2 | 17-91-2 | 17-91-2 | 17-91-2 | 17-91-2 | 17-91-2 | 17-91-2 | 17-91-2 | 17-91-2 | 17-91-2 | 17-91-2 | 17-91-2 | 17-91-2 | 17-91-2 | 17-91-2 | 17-91-2 | 17-91-2 | 17-91-2 | 17-91-2 | 17-91-2 | 17-91-2 | 17-91-2 | 17-91-2 | 17-91-2 | 17-91-2 | 17-91-2 | 17-91-2 | 17-91-2 | 17-91-2 | 17-91-2 | 17-91-2 | 17-91-2 | 17-91-2 | 17-91-2 | 17-91-2 | 17-91-2 | 17-91-2 | 17-91-2 | 17-91-2 | 17-91-2 | 17-91-2 | 17-91-2 | 17-91-2 | 17-91-2 | 17-91-2 | 17-91-2 | 17-91-2 | 17-91-2 | 17-91-2 | 17-91-2 | 17-91-2 | 17-91-2 | 17-91-2 | 17-91-2 | 17-91-2 | 17-91-2 | 17-91-2 | 17-91-2 | 17-91-2 | 17-91-2 | 17-91-2 | 17-91-2 | 17-91-2 | 17-91-2 | 17-91-2 | 17-91-2 | 17-91-2 | 17-91-2 | 17-91-2 | 17-91-2 | 17-91-2 | 17-91-2 | 17-91-2 | 17-91-2 | 17-91-2 | 17-91-2 | 17-91-2 | 17-91-2 | 17-91-2 | 17-91-2 | 17-91-2 | 17-91-2 | 17-91-2 | 17-91-2 | 17-91-2 | 17-91-2 | 17-91-2 | 17-91-2 | 17-91-2 | 17-91-2 | 17-91-2 | 17-91-2 | 17-91-2 | 17-91-2 | 17-91-2 | 17-91-2 | 17-91-2 | 17-91-2 | 17-91-2 | 17-91-2 | 17-91-2 | 17-91-2 | 17-91-2 | 17-91-2 | 17-91-2 | 17-91-2 | 17-91-2 | 17-91-2 | 17-91-2 | 17-91-2 | 17-91-2 | 17-91-2 | 17-91-2 | 17-91-2 | 17-91-2 | 17-91-2 | 17-91-2 | 17-91-2 | 17-91-2 | 17-91-2 | 17-91-2 | 17-91-2 | 17-91-2 | 17-91-2 | 17-91-2 | 17-91-





Official Basketball Box Score -- Game Totals -- Final Statistics Rhode Island vs Providence College 12/10/14 7:01 p.m. at Providence, R.I. - Dunkin' Donuts Center

Rhode Island 60 • 5-3

		Total	3-Ptr			ooun								
	Player	FG-FGA	FG-FGA	FT-FTA	Off	Def	Tot	PF	TP	A	TO	Blk	Stl	Min
12	MARTIN, Hassan f	5-9	0-0	2-5	3	2	5	-1	12	- 1	2	2	0	36
55	BIRUTA, Gilvydas f	3-4	0-0	0-2	2	3	5	4	6	2	4	0	0	23
00	MATTHEWS, E.C. g	9-15	3-8	6-8	0	3	3	3	27	0	5	0	1	38
10	MINNIS, Biggie g	1-3	0-0	1-2	0	1	- 1	4	3	2	0	0	1	19
32	TERRELL, Jared g	3-10	1-4	0-0	1	2	3	3	7	0	- 1	0	1	30
01	GARRETT, Jarvis	0-3	0-2	1-2	0	0	0	-1	- 1	2	0	0	1	18
02	REISCHEL, Jarelle	0-0	0-0	0-0	0	0	0	0	0	0	- 1	0	0	2
11	BUTLER, Matthew	0-0	0-0	0-0	0	0	0	2	0	0	0	0	0	5
13	BUCHANAN, T.J.	1-2	0-0	1-1	0	2	2	4	3	4	2	0	2	25
33	WATSON, Earl	0-1	0-0	1-2	1	1	2	0	- 1	0	0	0	0	4
	Team				1	4	5							
	Totals	22-47	4-14	12-22	8	18	26	22	60	11	15	2	6	200
			-25 52.0			2-47		.8%						Deadbal
			-9 33.			4-14		1.6%					R	ebound
	F % 1st Half: 7-12 58.3% 2n	d half: 5	-10 50.0	3% Gan		2-22		.5%						

			Total	3-Ptr		Ret	oun	ds							
	Player		FG-FGA	FG-FGA	FT-FTA	Off	Def	Tot	PF	TP	A	TO	Blk	Stl	Min
23	HENTON, LaDontae	ſ	6-13	0-1	3-3	0	2	2	5	15	0	4	0	2	34
25	HARRIS, Tyler	ſ	6-14	1-4	4-5	2	1	3	2	17	4	- 1	- 1	0	38
33	DESROSIERS, Carson	С	0-3	0-0	1-2	2	4	6	3	- 1	0	- 1	2	2	28
03	DUNN, Kris	q	7-10	0-0	8-10	1	8	9	4	22	2	2	- 1	4	32
21	LINDSEY, Jalen	q	0-1	0-1	2-2	0	1	- 1	- 1	2	0	0	0	0	28
00	BENTIL, Ben		0.0	0-0	0-0	0	1	1	1	0	1	- 1	0	0	7
13	CHUKWU, Paschal		4-4	0-0	1-2	0	1	1	- 1	9	0	0	- 1	1	10
24	CARTWRIGHT, Kyron		0-1	0-0	2-2	0	3	3	1	2	7	3	0	1	23
	Team					2	4	6							
_	Totals		23-46	1-6	21-26	7	25	32	18	68	14	12	5	10	200

Officials: Jamle Luckie, Brian O'Connell, Tim Clougherty Technical fouls: Rhode Island-None. Providence College-None. Attendance: 12246

Score by periods Rhode Island	26	34	60
Providence College	31	37	68

Score tied - 0 times. Lead changed - 5 times.

Official Basketball Box Score -- Game Totals -- Final Statistics Stony Brook vs Providence College 12/13/14 12:01 p.m. at Providence, R.I. - Dunkin' Donuts Center

Stony Brook 61 • 5-5

		Total	3-Ptr		Reb	oun	ds							
48	Player	FG-FGA	FG-FGA	FT-FTA	Off I	Def	Tot	PF	TP	Α	TO	Blk	Stl	Mir
20	Warney, Jameel f	4-17	0-0	0-0	8	6	14	4	8	0	2	0	1	23
21	McGrew, Rayshaun f	1-5	0-0	0-0	2	5	7	2	2	5	3	0	0	23
03	Mitchell, Kameron g	0-0	0-0	1-3	0	0	0	- 1	- 1	- 1	0	0	0	8
10	Puriefoy, Carson g	9-18	5-8	2-2	2	-1	3	2	25	- 1	- 1	0	1	33
24	Nyama, Roland g	4-10	2-6	2-2	2	3	5	4	12	0	- 1	0	1	25
01	Thrower, Deshaun	2-5	0-1	1-2	1	-1	2	1	5	0	2	0	0	19
12	Sturdivant, Tyrell	0-2	0-0	0-0	0	- 1	- 1	- 1	0	0	- 1	0	0	11
22	Sekunda, Bryan	1-4	1-4	0-0	1	-1	2	2	3	- 1	3	0	0	9
23	Braley, Chris	0-6	0-3	1-2	1	4	5	3	- 1	0	2	0	0	24
32	Petras, Jakub	0-2	0-0	1-2	1	2	3	2	- 1	0	0	- 1	0	19
33	Burnett, Ryan	0-0	0-0	0-0	0	0	0	0	0	- 1	0	0	0	3
35	King, Scott	1-2	1-2	0-0	0	0	0	0	3	0	0	0	0	3
	Team				3	- 1	4							
	Totals	22-71	9-24	8-13	21	25	46	22	61	9	15	1	3	200
3FG	% 1st Half: 5-13 38.5% 2nd	i half: 4	-34 29.4 -11 36.4 -11 63.6	1% Gan	ne: 9	2-71 9-24 3-13	37	.0% .5% .5%						Deadb rebour 2

			Total	3-Ptr		Ret	ooun	ds .							
18	Player		FG-FGA	FG-FGA	FT-FTA	Off	Def	Tot	PF	TP	Α	TO	Blk	Stl	Min
23	HENTON, LaDontae	f	7-13	2-4	3-4	2	3	5	0	19	2	- 1	0	2	29
25	HARRIS, Tyler	f	1-9	1-3	1-2	1	6	7	0	4	- 1	0	0	1	26
33	DESROSIERS, Carson	C	3-6	0-0	2-2	2	2	4	- 1	8	0	- 1	6	0	26
03	DUNN, Kris	g	3-9	0-2	9-10	1	6	7	2	15	4	- 1	0	4	34
21	LINDSEY, Jalen	q	3-6	2-4	0-0	0	3	3	- 1	8	0	0	0	2	24
00	BENTIL, Ben		3-6	1-1	1-2	2	- 1	3	3	8	0	2	0	0	13
12	WOODRING, Casey		0-3	0-3	0-0	1	0	- 1	0	0	0	0	0	0	- 1
13	CHUKWU, Paschal		0-3	0-0	5-8	3	3	6	2	5	0	0	- 1	0	14
14	CHAMBERS, Tyree		0-0	0-0	0-0	0	0	0	0	0	0	0	0	0	3
22	BANCROFT, Ted		0-0	0-0	0-0	0	- 1	- 1	0	0	0	0	0	0	2
24	CARTWRIGHT, Kyron		4-4	2-2	0-0	0	4	4	2	10	10	2	0	3	21
32	LOMOMBA, Junior		1-2	0-0	0-0	0	0	0	0	2	- 1	0	0	0	5
34	PLANEK, Tom		0-0	0-0	0-0	0	0	0	0	0	0	- 1	0	0	2
	Team					2	2	4							
	Totals		25-61	8-19	21-28	14	31	45	11	79	18	8	7	12	200

FG % 1st Half: 13-36 26.1% 2nd half: 12-25 48.0% Game: 25-61 41.0% Deadball 3FG % 1st Half: 4-10 40.0% 2nd half: 4-9 44.4% Game: 8-19 42.1% Rebounds FT % 1st Half: 6-9 66.7% 2nd half: 15-19 78.9% Game: 21-28 75.0% 3.2

Officials: Pat Driscoll, Brent Hampton, Anthony Franklin Technical fouls: Stony Brook-None. Providence College-None. Attendance: 5132

Score by periods		2nd	Total
Stony Brook	30	31	61
Providence College	36	43	79

| In Off 2nd Fast | Points | Paint T/O Chance | Break | Bench | SBU | 22 | 5 | 17 | 4 | 13 | PC | 34 | 20 | 14 | 14 | 25 |



Providence College Combined Team Statistics (as of Dec 20, 2014) All games

RECORD:	OVERALL	HOME	AWAY	NEUTRAL
ALL GAMES	9-3	7-1	0-2	2-0
CONFERENCE	0-0	0-0	0-0	0-0
NON-CONFERENCE	9-3	7-1	0-2	2-0

					Total		3-Poi	nt	F-Throw		Rebounds											
##	Player	gp-gs	min	avg	fg-fga	fg%	3fg-fga	3fg%	ft-fta	ft%	off	def	tot	avg	pf	dq	a	to	blk	stl	pts	avg
23	HENTON, LaDontae	12-12	409	34.1	88-182	.484	18-55	.327	41-55	.745	18	46	64	5.3	26	1	15	24	3	22	235	19.6
03	DUNN, Kris	11-11	326	29.6	52-111	.468	5-18	.278	35-51	.686	12	45	57	5.2	35	0	71	42	3	32	144	13.1
25	HARRIS, Tyler	12-11	371	30.9	49-110	.445	8-28	.286	39-56	.696	16	46	62	5.2	30	1	19	12	2	11	145	12.1
33	DESROSIERS, Carson	12-12	302	25.2	28-62	.452	5-7	.714	26-37	.703	23	38	61	5.1	30	0	9	15	32	7	87	7.3
21	LINDSEY, Jalen	11-4	229	20.8	17-40	.425	14-33	.424	5-6	.833	2	13	15	1.4	13	0	4	2	2	6	53	4.8
00	BENTIL, Ben	12-1	204	17.0	20-50	.400	5-11	.455	9-18	.500	20	21	41	3.4	28	0	3	11	3	2	54	4.5
24	CARTWRIGHT, Kyron	12-8	302	25.2	19-54	.352	2-21	.095	8-9	.889	4	27	31	2.6	15	0	52	22	2	14	48	4.0
13	CHUKWU, Paschal	12-0	104	8.7	14-24	.583	0-0	.000	11-16	.688	11	13	24	2.0	16	0	2	6	7	3	39	3.3
22	BANCROFT, Ted	9-0	43	4.8	6-10	.600	5-9	.556	4-7	.571	2	9	11	1.2	3	0	2	1	1	1	21	2.3
32	LOMOMBA, Junior	11-1	90	8.2	6-12	.500	1-4	.250	2-4	.500	2	7	9	8.0	8	0	2	3	1	3	15	1.4
34	PLANEK, Tom	5-0	8	1.6	0-2	.000	0-0	.000	1-2	.500	3	1	4	8.0	2	0	0	3	0	0	1	0.2
14	CHAMBERS, Tyree	2-0	5	2.5	0-1	.000	0-1	.000	0-0	.000	0	0	0	0.0	0	0	0	0	0	0	0	0.0
12	WOODRING, Casey	5-0	7	1.4	0-5	.000	0-4	.000	0-0	.000	1	0	1	0.2	1	0	0	0	0	0	0	0.0
	Team										23	23	46					2				
	Total	12	2400		299-663	.451	63-191	.330	181-261	.693	137	289	426	35.5	207	2	179	143	56	101	842	70.2
	Opponents	12	2400		267-636	.420	65-216	.301	141-224	.629	124	265	389	32.4	229	6	137	174	30	66	740	61.7

TEAM STATISTICS	PC	OPP
SCORING	842	740
Points per game	70.2	61.7
Scoring margin	+8.5	-
FIELD ĞOALŠ-ATT	299-663	267-636
Field goal pct	.451	.420
3 POINT FG-ATT	63-191	65-216
3-point FG pct	.330	.301
3-pt FG made per game	5.3	5.4
FREE THROWS-ATT	181-261	141-224
Free throw pct	.693	.629
F-Throws made per game	15.1	11.8
REBOUNDS	426	389
Rebounds per game	35.5	32.4
Rebounding margin	+3.1	-
ASSISTS	179	137
Assists per game	14.9	11.4
TURNOVERS	143	174
Turnovers per game	11.9	14.5
Turnover margin	+2.6	-
Assist/turnover ratio	1.3	0.8
STEALS	101	66
Steals per game	8.4	5.5
BLOCKS	56	30
Blocks per game	4.7	2.5
ATTENDANCE	57205	44084
Home games-Avg/Game	8-7151	2-14878
Neutral site-Avg/Game	-	2-7164

Score by Periods	1st	2nd	<u>Totals</u>
Providence College	396	446	842
Opponents	327	413	740

Date	Opponent		Score	Att.
11/15/14	ALBANY	W	64-60	9599
11/17/14	BINGHAMTON	W	66-45	4033
11/20/14	NAVY	W	88-51	6051
11/22/14	vs Florida State	W	80-54	7815
11/23/14	vs Notre Dame	W	75-74	6513
11/28/14	YALE	W	72-66	8045
11/30/14	at Kentucky	L	38-58	23601
12-5-14	at Boston College	L	60-69	6155
12/8/14	BROWN	L	67-77	4124
12/10/14	RHODE ISLAND	W	68-60	12246
12/13/14	STONY BROOK	W	79-61	5132
12/20/14	UMASS	W	85-65	7975

^{* -} Conference game



2014-15 Wins & Losses

2014-15 PROVIDENCE COLLEGE WINS AND LOSSES FRIARS RECORD WHEN....

Providence shoots 50% or better from the floor	
Providence shoots less than 50% from the floor	4-3
Providence holds opponent to 49% or less from the floor	
Providence opponent shoots 50% or better from the floor	1-1
Providence outrebounds opponent	6-1
Opponent outrebounds Providence	
Rebounds are tied	
Providence makes 40% of three point tries	3-0
Providence makes less than 40% of three point tries	
Providence scores less than 60 points	
Providence scores 60 or more points	
Providence scores 70 or more points	6-0
Providence scores 80 or more points	3-0
Opponent held to less than 60 points	3-1
Opponent scores 60 or more points	6-2
Opponent scores 70 or more points	
Opponent scores 80 or more points	

FRIARS WHEN AHEAD, TIED AND TRAILING IN 2014-15....

	WHEN AHEAD	WHEN TIED	WHEN TRAILING
Halftime	8-0	0-2	1-1
10 Minutes Left	8-0	0-0	1-3
5 Minutes Left	8-0	0-0	1-3

2014-15 STARTING LINEUPS RECORDS:

Henton, Harris, Desrosiers, Dunn, Cartwright: 5-2 Henton, Harris, Desrosiers, Lomomba, Cartwright: 1-0 Henton, Harris, Desrosiers, Dunn, Lindsey: 2-1 Henton, Bentil, Desrosiers, Dunn, Lindsey: 1-0

RECORDS AS STARTERS IN 2014-15:

9-3: LaDontae Henton

8-3: Tyler Harris

9-3: Carson Desrosiers

8-3: Kris Dunn

6-2: Kyron Cartwright

1-0: Junior Lomomba

3-1: Jalen Lindsey

1-0: Ben Bentil

GAMES LOST - INJURY/ILLNESS (43) IN 2014-15:

Rodney Bullock (12), Tyree Chambers (10), Kris Dunn (1), Jalen Lindsey (1)

GAMES PC PLAYERS LED IN 2014-15:

Scoring: Harris (1), Henton (6), Dunn (2)

Rebounding: Henton (3), Desrosiers (2), Dunn (2), Harris (2)

DOUBLE/DOUBLES:

Henton (2), Dunn (2), Cartwright (1)

20-POINT GAMES:

Harris (1), Henton (6), Dunn (2)

30-POINT GAMES:

Henton (1)

40-POINT GAMES:

50-POINT GAMES:

PC By The Numbers 2014-15 (9-3, 0-0) OVERALL RECORD: 9-3 LAST FIVE GAMES: 3-2 LAST TEN GAMES: 7-3 HOME: 7-1 ROAD: NEUTRAL: 2-0 **OVERTIME GAMES:** 0-0 BIG EAST RECORD: 0-0 **BIG EAST HOME:** 0-0 **BIG EAST AWAY:** 0-0 LONGEST WIN STREAK: 6 LONGEST BIG EAST WIN STREAK: 0 LONGEST HOME WIN STREAK: LONGEST BIG EAST HOME WIN STREAK: 0 LONGEST BIG EAST ROAD WIN STREAK: 0 LONGEST LOSING STREAK: 3 WHEN LEADING AT HALFTIME: 8-0

NEUTRAL: WHEN TRAILING AT HALFTIME: 1-1 HOME: 1-0 AWAY: 0-1 **NEUTRAL:** 0-0 WHEN TIED AT HALFTIME: 0-2 HOME: 0-1AWAY: 0-1 **NEUTRAL:** 0-0

6-0

0-0

2-0

1-1

HOME:

AWAY:

RECORD BY THE DAY:


Record on Monday Record on Tuesday 0-0 Record on Wednesday 1-0 Record on Thursday 1-0 Record on Friday 1_1 Record on Saturday 4-0 Record on Sunday 1-1 RECORD BY THE MONTH: November 6-1 December 3-2 0-0 January February 0-0

March 0-0 BY CONFERENCE: ACC 2-1 Atlantic 10 2-0 America East 3-0 Ivy League 1-1 Patriot League 1-0 SEC 0-1

FRIARS' MARGIN DIFFERENTIAL


	1	2	3	4	5	6	7	8 9	10	11	12	13	14	15	16-20	21-25	26-30	31-34	35-
Lost								1	1						1				
Won	1			1		1		1							2	1	1		1







SO. 6-3 205 New London, Conn.




Rodney Bullock FR. 6-7 220 Hampton, Va.




Casey Woodring SO. 6-2 180 Darien, Conn.



Paschal Chukwu FR. 7-2 226 Westport, Conn.



Tyree Chambers FR. 6-2 182 **Bayreuth, Germany**



Jalen Lindsey FR. 6-7 195 Murfreesboro, Tenn.




Ted Bancroft GS. 6-6 215 Marion, Mass.




LaDontae Henton SR. 6-6 215 Lansing, Mich.



FR. 5-11 185 Compton, Calif.





SO. 6-5 200 Montreal, Quebec



Carson Desrosiers SR. 7-0 250 Windham, N.H.



FR. 6-6 195 Oak Park, III.







Coach





