

2018-19 @CANESWBB GAME NOTES

Miami Athletics Communications • 5821 San Amaro Drive • Coral Gables, FL 33146 • HurricaneSports.com Associate Director of Communications: Alex Schwartz • Email: alexschwartz@miami.edu • Phone: 609-802-3674/305-284-3249 Twitter: @CanesWBB | Instagram: @CanesWBB | Facebook: /CanesWBB

QUADRUPLE DIGITS

With 999 points as a collegian, Beatrice Mompremier is just one (1) away from reaching 1,000 in her career.

INTO THE QUARTERS

The Hurricanes have a top-four (4) seed and a double-bye in the ACC Tournament for the third time and first since 2012.

STORMING BACK

Miami has trailed by 14 points in the second quarter of its last two wins, at No. 2 Louisville and against No. 20/22 Florida State.

DOUBLE-DIGIT W'S

Through Feb. 26, Miami and Duke are the only ACC teams with 10-plus league victories in seven of the past nine years.

VICTORIES

The Hurricanes have recorded 20-plus wins in nine of the past 10 seasons after doing so once in the prior 16 years.

SPREADING THE WEALTH

Five different Hurricanes have combined for a total of **24** 20-point performances across 22 of Miami's 29 games so far.

DYNAMIC DUO

Emese Hof and Beatrice Mompremier co-lead NCAA pairs with **30** 30 double-doubles, coming across 25 of Miami's 29 outings.

SHOT SWATTER

Emese Hof not only ranks second all-time at Miami with 174 blocked shots, but her **61** blocks in 2018-19 place her in sole possession of fifth place on the single-season leaderboard.

CONSISTENT CANES

With a 203-85 record since the start of the 2010-11 season, .705 Miami's .705 winning percentage is the third-best of any team that has been in the ACC for that entire stretch.

2018-19 SCHEDULE

DATE	ODDONENT TIL	AE/CCODE /T\/\
	OPPONENT TIN NOVA SOUTHEASTERN (EXH.)	ME/SCORE (TV)
Nov. 6		W, 91-67 (ACCNE) W, 94-43 (ESPN+)
NOV. 9		W, 81-60 (ACCNE)
	[25/24] HARTFORD&	W, 75-62 (ACCNE)
	[24/24] 19/19 MARQUETTE&	W, 63-55 (ACCNE)
Nov. 18	[24/24] at Iowa State\$	L, 75-52 (CBSSN)
NOV. 23	[24/22] NEBRASKA#	W, 82-68 (ACCNE)
NOV. 25	[24/22] TEMPLE#	W, 73-61 (ACCNE)
	[21/20] at Purdue+	L, 74-63 (BTN Plus)
	[21/20] COLORADO	W, 73-58 (ACCNE)
	[25/23] NEW ORLEANS	W, 78-38 (ACCNE)
	[24/22] MD EASTERN SHORE	W, 71-53 (ACCNE)
	[24/23] vs. Vanderbilt@	W, 90-65 (FloSports)
Dec. 21		W, 101-74 (FloSports)
	[24/23] FLORIDA A&M%	W, 103-54 (ACCNE)
	[24/23] CENTRAL MICHIGAN%	L, 90-80 (ACCNE)
JAN. 3	[RV/RV] RV/25 VIRGINIA TECH*	W, 68-61 (ACCNE)
Jan. 6	[RV/RV] at Wake Forest*	W, 72-57 (ACCNE)
	[RV/23] CLEMSON*	L, 76-67 (ACCNE)
Jan. 17	[/RV] at Duke* [/RV] NORTH CAROLINA*	W, 58-50 (ACCNE) W, 76-68 (RSN)
	[RV/23] at 13/14 Syracuse*	W, 84-71 (ACCNE)
	[RV/23] BOSTON COLLEGE*	W, 76-73 (ACCNE)
Jan. 31	[RV/23] at 24/21 Florida State*	L, 62-58 (ACCNE)
	[RV/23] VIRGINIA*	W, 72-59 (ACCNE)
FEB. 7	[25/25] 4/4 NOTRE DAME*	W, 72-65 (ACCNE)
Feb. 10	[25/25] at Pittsburgh*	W, 65-51 (ACCNE)
Feb. 17	[20/20] at 2/2 Louisville*	W, 79-73 (ESPN2)
Feb. 21	[14/14] at Virginia Tech*	L, 73-65 (ACCNE)
	[14/14] 22/20 FLORIDA STATE*	W, 64-54 (ESPN2)
FEB. 28	[15/15] GEORGIA TECH*	7 p.m. (RSN)
March 3	[15/15] at 10/10 NC State*	2:30 p.m. (RSN)
March 6-10	ACC Tournament (Greensboro, N.C.)	TBD (multiple)
DOLD 6		10.11
[#/#] - Miami's	PS - home game, played at the Watsco Center in Co s Associated Press Poll/USA TODAY Coaches Poll ra	rai Gables, Fla. ankings

- & Preseason WNIT (Coral Gables, Fla.)
- Preseason WNIT Championship (Ames, Iowa)
- # Miami Thanksgiving Classic (Coral Gables, Fla.)
- + ACC/Big Ten Challenge (Coral Gables, Fla.)
 @ Florida Sunshine Classic (Winter Park, Fla.)
- % Miami Holiday Classic (Coral Gables, Fla.) All times Eastern and subject to change

GAME 30 | FEB. 28, 2019 • 7 P.M. ET • CORAL GABLES, FLA.



15 MIAMI HURRICANES (23-6, 11-3 ACC)

Head Coach: Katie Meier (Duke, 1989 [B.A.], 1990 [M.A.]) Record at UM: 275-169 (14th season), Career Record: 351-214 (18th season)



GEORGIA TECH YELLOW JACKETS (17-10,7-7ACC)

Head Coach: MaChelle Joseph (Purdue, 1992)

Record at GT: 311-201 (16th season), Career Record: 311-201 (16th season)

The Hurricanes are 15-14 all-time against Georgia Tech after winning eight of the past 11 meetings, including four of the last five. In the most recent matchup, the Yellow Jackets logged a 70-51 home victory on Feb. 22, 2018.

BROADCAST INFORMATION

RSN/ACCN EXTRA • Play-by-Play: Jenn Hildreth • Color: LaChina Robinson | FOX Sports Florida | https://es.pn/2ExKfMp WVUM 90.5 FM • Alex Bitchatchi | Eli Griswold | WVUM.org

NEWS & NOTES

BLUE'S YELLOW JACKET CONNECTION

Octavia Blue was an assistant coach at Georgia Tech from 2009-12 before coming to Miami. She helped the Yellow Jackets to a 73-30 record and an NCAA Tournament berth each year, including a Sweet 16 berth in 2012.

SHOOK UP THE WORLD

Miami is the only team with two top-six RPI wins this season, each over a top-three foe. On 2/7/19, the Hurricanes beat No. 4 Notre Dame, 72-65, for their first victory over a reigning NCAA champion. Miami became the only team to top the Irish twice in ACC play and one of four to down them twice since 2012-13. Notre Dame posted its lowest point total of the year and lowest field goal clip (37.3) since 11/17/16. On 2/17/19, Miami logged its first top-three triumph with a 79-73 road result at No. 2 Louisville. In Katie Meier's 350th win, the Hurricanes came back from a season-high 14-point deficit, the largest blown lead for the Cardinals since 1/28/18, also their last home loss.

Emese Hof tied Miami's single-game free throw percentage record with an 11-of-11 outing in the win at No. 13/14 Syracuse. She is the third Hurricane to hit that mark-fourth time-and the first since Tamara James on 12/2/05.

Sarah Mortensen tied the school record with eight made 3-pointers at FIU. She is the second Hurricane to hit eight shots from long range in a game, joining Riquna Williams, an eventual WNBA All-Star, who did so twice. Williams needed 14 attempts both times, while Mortensen, who had a career-high 24 points, made eight of her nine tries.

Beatrice Mompremier tallied then-career highs in points (24), rebounds (21) and field goals (10) versus Marquette. She became the sixth Hurricane—ninth time—with 20 boards in a game and tied for fourth on Miami's single-game list. Mompremier set the Preseason WNIT rebounding mark and had the most boards by an ACC player since NC State's Chelsea Nelson on 3/2/18. It was the first 20-20 game by a Hurricane since Tamara James on 11/22/02.

POSTSEASON PLAY

Miami has reached the postseason nine straight seasons, tripling the previous program record (2002-04), and has made the NCAA Tournament seven times in the last eight years after making three trips in the prior 17 seasons.

The Yellow Jackets, 17-10 (7-7 ACC) thus far, are led by freshman guard Elizabeth Balogun's 14.8 points per game. Georgia Tech was voted No. 9/10 in the ACC after going 20-14 (6-10 ACC) and making the WNIT Round of 16 last year.

PROJECT ED STARTERS

LAURA CORNELIUS 5-8 | G | RJr. Groningen, Netherlands



CAREER HIGHS Points: 26 Rebounds: 10 Assists: 10

Steals: 6 Blocks: 2 Minutes: 37

ENDIA BANKS 5-9 | G | So. Duluth, Ga.

CAREER HIGHS Points: 15 Rebounds: 10 Assists: 8

Steals: 3 Blocks: 1 Minutes: 36

MYKEA GRAY 5-4 | G | So. Upper Marlboro, Md.

CAREER HIGHS Points: 27 Rebounds: 7

Assists: 6 **CAREER HIGHS**

Steals: 4 Blocks: 0 Minutes: 37

EMESE HOF 6-3 | F/C | Sr. Utrecht, Netherlands

Miami, Fla.

Points: 26 Rebounds: 15 Assists: 6

Steals: 4 Blocks: 5 Minutes: 36

BEATRICE MOMPREMIER 6-4 | F | RJr.



CAREER HIGHS Points: 24 Rebounds: 21 Assists: 4

Steals: 5 Blocks: 5 Minutes: 38

ROSTER BREAKDOWN

NUMERICAL ROSTER							
NO.	NAME	POS	HT	CL	HOMETOWN / LAST SCHOOL		
1	Laura Cornelius	G	5-8	RJr.	Groningen, Netherlands / Caland Lyceum		
3	Endia Banks	G	5-9	So.	Duluth, Ga. / Duluth		
4	Jacaira Allen*	G	5-10	RSo.	Pompano Beach, Fla. / Mississippi State / Dillard		
5	Mykea Gray	G	5-4	So.	Upper Marlboro, Md. / National Christian Academy		
12	Sarah Mortensen	G/F	6-1	Jr.	Copenhagen, Denmark / Long Island Luthern (N.Y.)		
13	Taylor Mason	G	5-9	So.	Decatur, Ga. / Norcross		
15	Jamir Huston	F	6-0	Fr.	Cleveland, Ohio / John Hay		
20	Kelsey Marshall	G	5-9	So.	Davie, Fla. / Miami Country Day School		
21	Emese Hof	F/C	6-3	Sr.	Utrecht, Netherlands / Caland Lyceum		
23	Rebecca Ripley	G/F	6-0	RFr.	Stratham, N.H. / New Hampton School		
25	Khaila Prather	F	6-1	RSr.	Upper Marlboro, Md. / Riverdale Baptist		
32	Beatrice Mompremier	F	6-4	RJr.	Miami, Fla. / Baylor / Miami Senior		
33	Destiny Harden*	F	6-0	So.	Chicago, III. / West Virginia / Morgan Park		

ALPHAE	ALPHABETICAL ROSTER								
NO.	NAME	POS	HT	CL	HOMETOWN / LAST SCHOOL				
4	Jacaira Allen*	G	5-10	RSo.	Pompano Beach, Fla. / Mississippi State / Dillard				
3	Endia Banks	G	5-9	So.	Duluth, Ga. / Duluth				
1	Laura Cornelius	G	5-8	RJr.	Groningen, Netherlands / Caland Lycecum				
5	Mykea Gray	G	5-4	So.	Upper Marlboro, Md. / National Christian Academy				
33	Destiny Harden*	F	6-0	So.	Chicago, III. / West Virginia / Morgan Park				
21	Emese Hof	F/C	6-3	Sr.	Utrecht, Netherlands / Caland Lyceum				
15	Jamir Huston	F	6-0	Fr.	Cleveland, Ohio / John Hay				
20	Kelsey Marshall	G	5-9	So.	Davie, Fla. / Miami Country Day School				
13	Taylor Mason	G	5-9	So.	Decatur, Ga. / Norcross				
32	Beatrice Mompremier	F	6-4	RJr.	Miami, Fla. / Baylor / Miami Senior				
12	Sarah Mortensen	G/F	6-1	Jr.	Copenhagen, Denmark / Long Island Luthern (N.Y.)				
25	Khaila Prather	F	6-1	RSr.	Upper Marlboro, Md. / Riverdale Baptist				
23	Rebecca Ripley	G/F	6-0	RFr.	Stratham, N.H. / New Hampton School				

^{*} Sitting out the 2018-19 season in accordance with NCAA transfer rules

COACHES & STAFF

Head Coach: Katie Meier (Duke '89 [B.A] & '90 [M.A.], 14th season) Assistant Coach: Octavia Blue (Miami '98, seventh season) Assistant Coach: Tia Jackson (lowa '95, fourth season)

Assistant Coach: Fitzroy Anthony (Palm Beach Atlantic '08, fourth season))

Director of Basketball Operations & Special Projects: Margie Gill (Florida '03, fifth season)

Director of Basketball Operations / Coordinator of Recruiting: Lonnette Hall (Cal State Northridge '94, 12th season)
Associate Director of Video Coaching Operations & Creative Content: Michael Whalen (Ohio State '16, third season)

Assistant Video Coordinator / Analytics: Jay Carroll (North Carolina '16, second season)

Coordinator of Program & Player Development: Sakellie Daniels (Charlotte '06, second season)

Athletic Trainer: Natalie Fontela (Miami '13, fourth season)

Strength & Conditioning Coach: Brandi Walker (Towson '08, first season)

RETURNEES (10)

No. 1 Laura Cornelius No. 3 Endia Banks No. 5 Mykea Gray No. 12 Sarah Mortensen No. 13 Taylor Mason No. 20 Kelsey Marshall No. 21 Emese Hof No. 23 Rebecca Ripley

Khaila Prather

Beatrice Mompremier

No. 25

No. 32

FRESHMEN (2)

No. 15 Jamir Huston Rebecca Ripley (redshirt) No. 23

SOPHOMORES (6)

No. 3 Endia Banks No. 5 Mykea Gray

No. 4 Jacaira Allen (redshirt & redshirting as transfer)

Taylor Mason No. 13 Kelsey Marshall

Destiny Harden (redshirting as a transfer)

JUNIORS (3)

No. 1 Laura Cornelius (redshirt) No. 12 Sarah Mortensen Beatrice Mompremier (redshirt) No. 32

SENIORS (2)

No. 21 Emese Hof Khaila Prather (redshirt)

GEOGRAPHIC **BREAKDOWN**

FLORIDA (3)

No. 4 Jacaira Allen No. 20 Kelsey Marshall No. 32 Beatrice Mompremier

GEORGIA (2)

No. 3 Endia Banks No. 13 Taylor Mason

MARYLAND (2)

No. 5 Mykea Gray No. 25 Khaila Prather

NETHERLANDS (2)

Laura Cornelius No. 21 Emese Hof

DENMARK (1)

No. 12 Sarah Mortensen

ILLINOIS (1)

No. 33 Destiny Harden

NEW HAMPSHIRE (1)

No. 23 Rebecca Ripley

OHIO (1)

No. 15 Jamir Huston

NEWCOMERS (3)

No. 4 Jacaira Allen (redshirt & redshirting as transfer)

Katie **Meier**: MY-Urr

No. 15 Jamir Huston

No. 33 Destiny Harden (redshirting as a transfer)

PRONUNCIATION GUIDE

No. 15 **Jamir Huston**: Juh-MEER HUE-Stin (last name like the city)

No. 21 Emese Hof: Uh-MASE-Uh HOFF No. 25 Khaila Prather: KAY-Luh PRAY-Thur

No. 32 **Beatrice Mompremier:** BEE-Uh-Triss MOM-Prih-Meer

Jacaira Allen: Juh-KYE-Ruh Mykea Gray: My-KEY-Uh

Endia Banks: IN-Dee-Uh (like the country)

@CANESWBB GAME 30

HC

No. 3

No. 4

PLAYER SPOTLIGHTS



#1 LAURA CORNELIUS RJr. • G • 5-8 Groningen, Netherlands

<u> </u>										
	GP-GS	PPG	RPG	APG	MPG					
2018-19	29-29	10.2	3.5	4.1	30.5					
CAREER	93-35	7.9	2.9	3.1	26.0					



#3 ENDIA BANKS So. • G • 5-9 Duluth, Ga.

	GP-GS	PPG	RPG	APG	MPG
2018-19	29-9	3.4	3.4	2.2	20.6
CAREER	61-41	5.7	3.9	2.5	23.6



#4 JACAIRA ALLEN RSo. • G • 5-10 Pompano Beach, Fla.

	GP-GS	PPG	RPG	APG	MPG
2018-19	-	-	-	-	-
CAREER	20-0	2.7	0.9	0.5	5.6



#5 MYKEA GRAY So. • G • 5-4 Upper Marlboro, Md.

	GP-GS	PPG	RPG	APG	MPG
2018-19	29-29	12.8	2.0	2.4	27.6
CAREER	61-61	12.2	1.8	2.4	26.7



#12 SARAH MORTENSEN

Jr. • G/F • 6-1

Copenhagen, Denmark

	GP-GS	PPG	RPG	APG	MPG
2018-19	29-1	3.4	1.5	0.5	11.1
CAREER	85-6	3.1	1.8	0.6	10.4



#13 TAYLOR MASON So. • G • 5-9 Decatur, Ga.

	GP-GS	PPG	RPG	APG	MPG
2018-19	29-0	3.1	2.0	1.3	16.9
CAREER	61-0	2.8	1.7	1.0	14.5



#15 JAMIR HUSTON
Fr. • F • 6-0
Cleveland, Ohio

	GP-GS	PPG	RPG	APG	MPG
2018-19	21-0	2.0	2.1	0.4	8.3
CAREER	21-0	2.0	2.1	0.4	8.3



#20 KELSEY MARSHALL So. • G • 5-9 Davie, Fla.

	GP-GS	PPG	RPG	APG	MPG				
2018-19	29-20	8.2	2.3	1.9	24.0				
CAREER	60-20	8.1	2.3	1.6	21.6				



#21 EMESE HOF Sr. • F/C • 6-3 Utrecht, Netherlands

	GP-GS	PPG	RPG	APG	MPG
2018-19	29-29	14.2	8.4	1.8	27.8
CAREER	122-69	9.5	5.8	1.1	21.3



#23 REBECCA RIPLEY

RFr. • G/F • 6-0

Stratham, N.H.

	GP-GS	PPG	RPG	APG	MPG
2018-19	14-0	1.1	0.4	0.1	3.6
CAREER	14-0	1.1	0.4	0.1	3.6



#25 KHAILA PRATHER

RSr. • F • 6-1

Upper Marlboro, Md.

	GP-GS	PPG	RPG	APG	MPG
2018-19	16-1	2.2	2.3	0.3	10.9
CAREER	109-3	1.8	2.7	0.2	10.4



#32 BEATRICE MOMPREMIER

RJr. • F • 6-4

Miami, Fla.

	GP-GS	PPG	RPG	APG	MPG
2018-19	28-27	16.4	11.6	0.9	28.8
CAREER	98-63	10.2	7.8	0.7	18.8



#33 DESTINY HARDEN
So. • F • 6-0
Chicago, III.

	GP-GS	PPG	RPG	APG	MPG
2018-19	-	-	-	-	-
CAREER	35-0	2.5	1.5	0.3	8.2



HAS MADE THE POSTSEASON NINE YEARS IN A ROW

THE HURRICANES
HAVE REACHED THE
NCAA TOURNAMENT
SEVEN TIMES IN THE LAST EIGHT YEARS

MIAMI

HAS RECORDED

20-PLUS VICTORIES

THE HURRICANES

131-27 HOME RECORD (.829) SINCE THE START OF THE 2010-11 SEASON

HAD AN ALUM IN THE

2015 WNBA ALL-STAR GAME (RIQUNA WILLIAMS), 2015 WNBA FINALS (SHENISE JOHNSON) AND THE 2017 WNBA FINALS (RIDUNA WILLIAMS)

WON 2013 USA BASKETBALL NATIONAL

COACH OF THE YEAR,

2010-11 AP NATIONAL COACH OF THE YEAR 2010-11 ACC COACH OF THE YEAR



UPCOMING CAREER MILESTONES

Endia Banks is two made free throws away from 50 and five points from 350 . . . Mykea Gray is six points away from 750 . . . Emese Hof is one block away from 175 . . . Kelsey Marshall is two made free throws away from 50 and 15 points from 500 . . . Beatrice Mompremier is one point away from 1,000 . . . Sarah Mortensen is one rebound away from 150 ... Khaila Prather is one made free throw away from 50 and four rebounds from 300.

STARTING LINEUPS

The Hurricanes have used four starting fives thus far in 2018-19.

- ~ Cornelius/Gray/Hof/Marshall/Mompremier: 15-3 (most recent: 1/20/19)
- ~ Cornelius/Gray/Hof/Marshall/Mortensen: 1-0 (most recent: 12/16/18)
- ~ Cornelius/Gray/Hof/Marshall/Prather: 0-1 (most recent: 1/10/19)
- ~ Cornelius/Banks/Gray/Hof/Mompremier: 7-2 (most recent: 2/24/19)

JUST KEEP DANCING

Miami is one of just 21 teams in the nation to reach the NCAA Tournament each of the last four seasons. Additionally, 2015-18 marked the first time in school history a Miami basketball team, male or female, made the NCAA Tournament four straight years. Redshirt senior Khaila Prather is looking to become the first Hurricane to be on five NCAA Tournament rosters.

ALL IN THE FAMILY

Four Hurricanes have older brothers who play(ed) college basketball. Kelsey Marshall's brother, Khyle, was a three-year starter at Butler and made the 2011 NCAA title game. Taylor Mason's brother, Nate, was a First Team All-Big Ten pick at Minnesota in 2016-17. Beatrice Mompremier's brother, Wadly, played at Ohio for three years and at Arkansas-Little Rock for one. Sarah Mortensen's brother, Daniel, was a CoSIDA Academic All-District pick as a junior at Barry last season and played his freshman year at Wright State. Both of Mortensen's parents also played basketball growing up. In addition, four other Miami players have direct relatives who play(ed) basketball. Jacaira Allen's sister, Alicia Mardis, is on the team at Arkansas Tech after spending two years at Kilgore College. Emese Hof's parents both played and her sister, Roos, is a professional player in the Netherlands. Khaila Prather's father, Craig, was a teammate of David Robinson at Navy and was on the 1986-87 team that went 30-5. Rebecca Ripley's mother, Jen, played at UMass Dartmouth. Eight of Miami's 13 players have a sibling and/or parent who play(ed) in college and/or professionally.

"BEA" AWARE

Beatrice Mompremier was one of four players—the lone transfer—named to both the ACC Coaches' and Blue Ribbon Panel's ACC Newcomer Watch List in October. Since the honor started in 2010-11, Mompremier is the first Hurricane to garner the reocognition. The redshirt junior was also one of 11 ACC players picked to the Citizen Naismtih Trophy Watch List.

FAMILIAR WITH FIBA

Four Hurricanes—Laura Cornelius, Emese Hof, Beatrice Mompremier and Sarah Mortensen—have represented their home nations at the youth level in FIBA continental and/or world championships. Cornelius and Hof have also played for the Netherlands' senior national team. Additionally, Katie Meier has served as a head coach for the United States at the youth level, guiding the U19 team to the 2013 FIBA world title in Lithuania.

MAYOR JAMES

Miami's all-time leading scorer, Tamara James, was elected as the mayor of Dania Beach, Fla., on Nov. 6, 2016. A three-time conference scoring champion and four-time all-conference pick, James scored 2,406 points from 2002-06. The UMSHoF member and ACC Legend was a 2006 WBNS Second Team All-American and went eighth in the 2006 WNBA Draft.

RECORDS VS. 2018-19 OPPONENTS

OPPONENT	REC.	STREAK	LAST MEETING
FIU	36-22	W4	11/10/17, W, 77-69, home
Stephen F. Austin	0-1	L1	1/5/90, L, 69-62, neutral
Hartford	1-1	W1	12/10/05, W, 82-62, home
Marquette	n/a		
Iowa State	n/a		
Nebraska	0-3	L3	11/17/10, L, 99-85, away
Temple	3-1	W3	1/2/00, W, 64-44, home
Purdue	2-3	W1	12/19/91, W, 65-63, home
Colorado	0-1	L1	11/18/17, L, 67-61, away
New Orleans	1-0	W1	11/26/84, W, 77-57, neutral
MD Eastern Shore	2-0	W2	11/27/04, W, 88-64, neutral
Vanderbilt	1-1	W1	12/29/03, W, 79-57, home
Alabama	0-2	L2	12/29/96, L, 73-43, home
Florida A&M	12-9	W4	12/29/14, W, 83-47, home
Central Michigan	n/a		
Virginia Tech	20-6	W14	2/25/18, W, 76-46, home
Wake Forest	11-9	W1	3/1/18, W, 68-60, neutral (ACCT)
Clemson	11-6	W4	1/14/18, W, 72-60, away
Duke	3-14	W1	12/31/17, W, 51-48, home
North Carolina	9-13	W3	2/4/18, W, 92-72, away
Syracuse	19-9	W1	1/18/18, W, 72-60, home
Boston College	27-17	W4	1/21/18, W, 65-43, away
Florida State	14-44	L3	3/2/18, L, 73-69, neutral (ACCT)
Virginia	9-9	W2	2/18/18, W, 77-62, away
Notre Dame	4-19	L5	1/4/18, L, 83-76, away
Pittsburgh	21-9	W4	2/15/18, W, 82-58, home
Louisville	1-4	L4	1/25/18, L, 84-74, home
Georgia Tech	15-14	L1	2/22/18, L, 70-51, away
NC State	11-10	W3	2/8/18, W, 52-48, home
All information is as	of the start of	the 2018-19 se	eason

All information is as of the start of the 2018-19 season

MEIER AT MIAMI

One of two coaches with over 250 wins at Miami, Katie Meier has led the team to a 225-99 (.694) mark since 2009-10, including 203-85 (.705) since 2010-11. Her 10 postseason appearances in 13 full seasons with the Hurricanes are just one fewer than the program's six other coaches combined for in 33 years.

HOME IN THE HALL

Katie Meier was a part of the University of Miami Sports Hall of Fame's Class of 2017. The fourth Miami basketball coach, male or female, to be in inducted, Meier was joined by Ryan Braun, Jeremy Shockey and six others in the class. She is one of five female coaches in the UMSHoF, three of whom are still at Miami. Most recently, Chanivia Broussard (2000-04) became the 10th ex-Miami women's basketball player to make the UMSHoF, as one of nine Class of 2018 honorees, alongside Frank Gore, Devin Hester, John Salmons and five others.

MEIER'S PROCANES

Twenty-two of Katie Meier's players at Miami have played professionally: Diane Barnes, Maria Brown, Charmaine Clark, LaToya Drake, Serena-Lynn Geldof, Keyona Hayes, Tamara James, Shenise Johnson, Suriya McGuire, Adrienne Motley, Laura Quevedo, Maurita Reid, Hannah Shaw, Necole Sterling, Morgan Stroman, Renee Taylor, Jessica Thomas, Carla Williams, Jassany Williams, Riquna Williams, Shawnice Wilson and Stefanie Yderstrom. Three have played in official WNBA games, while a fourth was drafted and three others signed WNBA contracts.

ONE OF THREE

Miami, Notre Dame and Louisville are the lone teams in the ACC picked in the top five of the conference's preseason poll by the Blue Ribbon Panel and/or ACC Coaches in each of the past three years (2016-18).

GREAT EXPECTATIONS

Miami earned preseason top-25 rankings from four major outlets, checking in at No. 22 according to Athlon, No. 24 in the USA TODAY Coaches Poll, No. 25 in the Associated Press Poll and No. 25 per Lindy's.

THREE YEARS TO REMEMBER

During the 2015-16, 2016-17 and 2017-18 seasons, the Miami men's and women's basketball teams combined to go 139-59, good for a .702 winning percentage. The only better three-year span from a wins perspective between the two programs was 2010-13, when they combined to go 145-57 (.718). The stretch from 2015-18, which included a combined program record of 51 wins in 2015-16, also marked the first time in school history both teams made the NCAA Tournament in three consecutive years.

SWEDISH SUCCESS

In 2017-18, their first season as professionals, former Miami standout guards Adrienne Motley and Jessica Thomas teamed up to win a title with Luleå Basket in Sweden's top division, Basketligan dam. Motley and Thomas, who graduated together in 2018, combined for 3,125 collegiate points across their four overlapping seasons. Motley, a three-time All-ACC honoree, is now with RC Celta de Vigo in Spain, while Thomas, an All-ACC pick as a senior, now plays for Olympiacos BC in Greece.

WATSCO CENTER

After 13-plus years as the BankUnited Center, Miami's on-campus arena was renamed the Watsco Center prior to the 2016-17 season. Watsco. Inc., based in Miami, is traded on the NYSE and is the largest distributor of air conditioning, heating and refrigeration products with annual sales of over \$4 billion, 5,000 employees and nearly 600 locations in North America. Watsco has provided funding to Miami since the 1990s through its "Watsco's Kids" program, giving children in the community free access to performance arts, sports and other events at UM.

FACILITY UPGRADES

The Miami basketball facility has undergone a multimillion-dollar renovation over the past two-plus years. The project featured upgrades to the locker rooms, student-athlete lounges, office spaces, weight room, practice facility hallways and concourse. The coaches' offices and hallways of the facility now showcase highlights from great moments in program history, plus photos of select stars from both teams. Also on display are large-scale images of UM's ProCanes, as well as the newest Miami adidas gear. The players' lounge has a gaming center with couches and televisions. The walls of the practice facility show photos of celebrity Canes fans throwing up the U. Student-athletes have custom lockers and the sound system in the locker room, film room, lounges and coaches' offices were upgraded, too. The concourse features a variety of changes and new displays.

HERE TO STAY

On April 10, 2017, Miami Director of Athletics Blake James announced a three-year contract extension for Katie Meier through the 2023-24 season. In conjunction with her prior contract extension—released on Oct. 13, 2014—Meier announced plans to donate \$75,000 back to the school to go toward women's athletics, as well as challenged others to also donate.

PRESEASON POLL

The Hurricanes will play five games this Miami tied for sixth in the ACC last year against teams in the preseason Associated Press Poll. Below is the full poll, in which Miami placed No. 25, with the Hurricanes' 2018-19 opponents listed in bold.

1.	Notre Dame
2.	Connecticut
3.	Oregon
4.	Baylor
5.	Louisville
6.	Mississippi State
7.	Stanford
8.	Oregon State
9.	Maryland
10.	South Carolina
11.	Tennessee
12.	Texas
13.	lowa
14.	Georgia
15.	DePaul
16.	Missouri
17.	NC State
18.	Syracuse
19.	Marquette
20.	Texas A&M
21.	Duke
22.	USF
23.	Arizona State
24.	California
25.	Miami

Miami also has six games against teams that received votes in the preseason Associated Press Poll: Central Michigan, Florida State (twice), Virginia Tech (twice) and Virginia.

TWO OF A KIND

A pair of ACC schools, Miami and Notre Dame, are the only programs to defeat each of the two top scorers in women's college basketball history, Kelsey Plum (Washington, 2013-17) and Kelsey Mitchell (Ohio State, 2014-18). The Hurricanes upset Plum's Washington team, 86-80, on March 20, 2015, in the first round of the NCAA Tournament in Iowa City, Iowa. Two seasons later, Miami defeated Mitchell's Ohio State team, 94-89, in overtime on Dec. 1, 2016 in the ACC/Big Ten Challenge in Columbus, Ohio.

ACC STANDINGS

season. It marked the eighth straight year the Hurricanes ended top-eight in the standings and went at least .500 in ACC play and. It was also the sixth time in the last eight seasons Katie Meier led Miami to 10-plus ACC wins.

1.	Louisville	15-1
2.	Notre Dame	15-1
3.	Florida State	12-4
4.	Duke	11-5
5.	NC State	11-5
6.	Miami	10-6
7.	Virginia	10-6
8.	Syracuse	10-6
9.	Virginia Tech	6-10
10.	Georgia Tech	6-10
11.	Wake Forest	5-11
12.	North Carolina	4-12
13.	Boston College	2-14
14.	Pittsburgh	2-14
15.	Clemson	1-15

ACC POLL

Miami was picked to finish fifth in the ACC this year by the ACC Coaches and sixth by the Blue Ribbon Panel. It marked the third straight year the Hurricanes were picked top-five by at least one of the two groups and the third time in four years they made the top six on both lists. Below are the preseason polls from both outlets, with the number of points and first place votes received.

#	COACH	BRP
1.	ND (225, 15)	ND (927, 59)
2.	UL (210)	UL (870, 3)
3.	SU (178)	SU (730)
4.	ST (165)	ST (671)
5.	UM (160)	DU (652)
6.	DU (141)	UM (577)
7.	NC (127)	FS (572)
8.	FS (124)	NC (462)
9.	GT (112)	VA (450)
10.	VT (108)	GT (432)
11.	VA (95)	VT (424)
12.	WF (57)	WF (269)
13.	UP (41)	UP (157)
14.	CU (32)	BC (126)
15.	BC (25)	CU (121)

MIAMI CAREER SHOOTING PERCENTAGE LISTS

- 1. Emese Hof (2015-pres.), 476-of-865, 55.0%
- 2. Cordelia Fulmore (1983-85), 486-of-895, 54.3%
- 3. Erykah Davenport (2014-18), 380-of-721, 52.7%
- 4. Kym Hope (1995-99), 362-of-691, 52.6%
- 5. Frances Savage (1988-92), 830-of-1,590, 52.1%
- FIELD GOAL PERCENTAGE (min. 500 FGA) 3-POINT PERCENTAGE (min. 100 3PA)
 - 1. Laura Cornelius (2015-pres.), 136-of-347, 39.2%
 - 2. Elaine Harlow (1987-90), 92-of-243, 37.9%
 - 3. Frances Savage (1988-92), 43-of-114, 37.7%
 - 4. Sarah Mortensen (2016-pres.), 60-of-160, 37.5%
 - 5. Maria Rivera (1984-88), 66-of-177, 37.3%

MIAMI CAREER BLOCKS LIST

- 1. Sylvia Wilson (1979-82), 198
- 2. Emese Hof (2015-pres.), 174
- 3. Kym Hope (1995-99), 164
- 4. Jassany Williams (2013-15), 133
- 5. Chanivia Broussard (2000-04), 132
- 6. Sylvia Bullock (2008-12), 120

QUICK FACTS

UNIVERSITY INFORMATION	
Location	Coral Gables, Fla.
Enrollment	17,348
Founded	1925
Nickname	Hurricanes
Colors	Orange (PMS 1665), Green (PMS 3435) and White
President	Dr. Julio Frenk
Director of Athletics	Blake James
Faculty Athletics Representative	Dr. Marvin Dawkins
Conference	Atlantic Coast Conference
Arena / Capacity	Watsco Center / 7,972
Ticket Office Phone	1-800-GO-CANES
Press Row Phone	305 - 284-2111
Website	HurricaneSports.com
Mailing Address	5821 San Amaro Drive, Coral Gables, FL 33146
COACHING STAFF	
Head Coach	Katie Meier (Duke, 1989 [B.A.], 1990 [M.A.])
Pecord at Miami	275_160 (1/th season)

Assistant Coach Fitzrov Anthony (Palm Beach Atlantic '08, fourth season) Director of Ops / Coord. of Recruiting Lonnette Hall (Cal State Northridge '94, 12th season) **Director of Ops & Special Projects** Margie Gill (Florida '03, fifth season) Assoc. Director of Video Coaching Ops & Creative Content Michael Whalen (Ohio State '16, third season)

Career Record

Assistant Coach **Assistant Coach**

Assistant Video Coordinator / Analytics Jay Carroll (North Carolina '16, second season Coord. of Program & Player Development Sakellie Daniels (Charlotte '06, second season) Athletic Trainer Natalie Fontela (Miami '13, fourth season) Strength & Conditioning Coach Brandi Walker (Towson '08, first season)

PROGRAM INFORMATION

First Year of Basketball					1972-73
All-Time Record				781-5	43 (.590)
All-Time ACC Record				114-1	12 (.504)
NCAA Tournament Apps.	13 (19	89, '92, '93,	'98, 2003, '04, '	11, '12, '13, '15, '16	, '17, '18)
Last NCAA Tournament Opp	oonent		Quinnipiac, 2	2018 (L, 86-72, Firs	st Round)
WNIT Appearances			Six (1990, '99, 2002, '06	, '10, '14)
Last WNIT Opponent			Stetson,	2014 (L, 70-63, Firs	st Round)
2017-18 Overall Record					21-11
Home / Away / Neutral				13-5	/ 5-4 / 3-2
ACC Record / Finish				1	0-6 / T-6th
Letter Winners Returning / I	Lost				8/5
Starters Returning / Lost					3/2
Newcomers				2 (plus an eligible	e transfer)
RETURNING STARTERS	CI	POS	S PPG	RPG	ΔPG

RETURNING STARTERS	CL	POS	PPG	RPG	APG
Endia Banks	So.	G	7.7	4.4	2.7
Mykea Gray	So.	G	11.7	1.6	2.3
Emese Hof	Sr.	F/C	9.0	5.4	1.0
KEY LOSSES (5.0+ PPG)		POS	PPG	RPG	APG
Shaneese Bailey (graduation)		G/F	7.4	3.5	1.0
Erykah Davenport (graduation)		F/C	12.5	8.6	1.0
Keyanna Harris (graduation)		F	6.9	4.5	2.5
RETURNING NUMBERS		AVG/NU	IM	PCT	
Points		40.7		.572	
Rebounds (includes team rebound	ds)	20.4		.518	
Assists		8.2		.592	
Blocks		1.5		.445	
Steals		4.7		.484	
Starts		94 of 160		.588	
NEWCOMERS		POS	HT	CL	
Destiny Harden (redshirting as a ti	ransfer)	F	6-0	So.	
Jamir Huston		F	6-0	Fr.	
Beatrice Mompremier (redshirted I	ast year)	F	6-4	Jr.	

NINE STRAIGHT POSTSEASON BERTHS

Miami has now made the postseason in each of the last nine years, tripling the program's prior top streak of three, which was set from 2002 to 2004.

2009-10: WNIT Finals (22-14, 4-10 ACC)

2010-11: NCAA Tournament Second Round (28-5, 12-2 ACC)

2011-12: NCAA Tournament Second Round (26-6, 14-2 ACC)

2012-13: NCAA Tournament First Round (21-11, 11-7 ACC)

2013-14: WNIT First Round (16-15, 8-8 ACC)

2014-15: NCAA Tournament Second Round (20-13, 8-8 ACC) 2015-16: NCAA Tournament First Round (24-9, 10-6 ACC) 2016-17: NCAA Tournament Second Round (24-9, 10-6 ACC)

2017-18: NCAA Tournament First Round (21-11, 10-6 ACC)

THE LAST TIME IT HAPPENED...

TEAM SCORING

Miami scored 100+ points 103 vs. Florida A&M (12/28/18) An opponent scored 100+ points 105 by [13/12] Florida State (1/11/18) Miami scored 90-99 points 90 vs. Vanderbilt (12/20/18) An opponent scored 90-99 points 90 by Central Michigan (12/30/18) Miami scored 80-89 points 84 at [13/14] Syracuse (1/23/19) An opponent scored 80-89 points 84 by [4/4] Louisville (1/25/18)

MARGIN OF VICTORY

51 at FIU (11/6/18) Miami won by 50+ points An opponent won by 50+ points 58 by [1/1] Maryland (1/10/07) Miami won by 40-49 points 49 vs. Florida A&M (12/28/18) An opponent won by 40-49 points 40 by [5/5] Maryland (1/31/08) Miami won by 30-39 points 30 vs. Virginia Tech (2/25/18) An opponent won by 30-39 points 38 by [13/12] Florida State (1/11/18)

OVERTIME

351-214 (18th season)

Octavia Blue (Miami '98, seventh season)

Tia Jackson (Iowa '95, fourth season)

Miami won in overtime 94-89 (OT) at [9/10] Ohio State (12/1/16) Miami lost in overtime 72-67 (OT) vs. Florida State (3/6/14)

RANKINGS

64-54 vs. [20/22] Florida State (2/24/19) Miami defeated a ranked opponent 62-58 at [24/21] Florida State (1/31/19) Miami lost to a ranked opponent 84-71 at [13/14] Syracuse (1/23/19) Miami defeated a top 11-15 opponent Miami lost to a top 11-15 opponent 73-69 vs. [11/11] Florida State (3/2/18) Miami defeated a top 6-10 opponent 56-54 vs. [8/12] Florida State (3/3/17) Miami lost to a top 6-10 opponent 63-59 at [9/8] Louisville (1/15/17) 79-73 at [2/2] Louisville (2/17/19) Miami defeated a top 5 opponent Miami lost to a top 5 opponent 84-74 vs. [4/4] Louisville (1/25/18)

POINTS

A UM player scored 40+ points 42 by Renee Taylor at Houston (12/19/05) An opponent scored 40+ points 43 by Monique Currie of Duke (2/19/06) A UM player scored 30-39 points 30 by Adrienne Motley vs. Washington (3/20/15) An opponent scored 30-39 points 31 by Paris Kea of North Carolina (2/4/18)

REBOUNDS

A UM player had 20+ rebounds 21 by Beatrice Mompremier vs. Marguette (11/15/18) An opponent had 20+ rebounds 22 by Crystal Langhorne of Maryland (2/17/05) A UM player had 15-19 rebounds 15 by Beatrice Mompremier at Virginia Tech (2/21/19) An opponent 15-19 rebounds 15 by Kiah Gillespie of Florida State (2/24/19)

A UM player had 10+ assists 10 by Laura Cornelius at [13/14] Syracuse (1/23/19) An opponent had 10+ assists 13 by Kennedy Leonard of Colorado (12/2/18)

A UM player had 5+ steals 6 by Laura Cornelius vs. Nebraska (11/23/18) An opponent had 5+ steals 7 by Kierra Fletcher of Georgia Tech (2/22/18)

BLOCKED SHOTS

5 by Emese Hof vs. Clemson (1/10/19) A UM player had 5+ blocks An opponent had 5+ blocks 5 by Brianna Turner of Notre Dame (2/7/19)

ATHLETICS COMMUNICATIONS

Associate Director of Communications (WBB Primary) Alex Schwartz Phone C: 609-802-3674 / O: 305-284-3249 alexschwartz@miami.edu **Email** Twitter @AlexJSchwartz Communications Assistant (WBB Co-Secondary) Ashleigh Young

Phone / Email C: 786-423-1320 / ashleigh.young@miami.edu Communications Assistant (WBB Co-Secondary)

Kevin Ivany Phone / Email C: 305-389-6612 / ksi9@miami.edu Twitter @CanesWBB | @MiamiHurricanes @CanesWBB | @Miami Hurricanes Instagram Facebook /CanesWBB | /MiamiHurricanes Coach Meier & Blake James Twitter @CoachKatieMeier | @CanesAllAccess



HEAD COACH KATIE MEIER

14TH SEASON | DUKE, 1989 (B.A.) | DUKE, 1990 (M.A.)

Hometown: Wheaton, III. | Head Coach: Charlotte, 2001-05 | Miami, 2005-pres.

MEIER'S CAREER

Assistant Coach

1993-94 **UNC** Asheville 1994-99 Tulane

Associate Head Coach

1999-2001

Tulane

Head Coach

2001-05 Charlotte 2005-pres. Miami

EDUCATION

Wheaton Central High School, 1985 Duke University, 1989

B.A. English (Literature) Duke University, 1990

M.A. English (Teaching English)

NCAA APPEARANCES

2003 - Charlotte - First Round

2011 - Miami - Second Round

2012 - Miami - Second Round

2013 - Miami - First Round

2015 - Miami - Second Round

2016 - Miami - First Round

2017 - Miami - Second Round

2018 - Miami - First Round

WNIT APPEARANCES

2004 - Charlotte - Second Round

2005 - Charlotte - First Round

2006 - Miami - Second Round

2010 - Miami - Finals

2014 - Miami - First Round

PLAYING CAREER

Wheaton Central High School, 1981-85 Duke University, 1985-90 BBC Mini-Flat Waregem (Belgium), 1990-93

MISCELLANEOUS

ACC Rookie of the Year, 1986 GTE Academic All-American, 1988 First Team All-ACC, 1990 Kodak/WBCA District All-American, 1990 Duke Hall of Honor Inductee, 2002 ACC 50th Anniversary Team, 2002 C-USA Coach of the Year, 2003 WBCA Region 4 Coach of the Year, 2003 ACC Legend, 2006 Wheaton Central HS HOF Inductee, 2009 ACC Coach of the Year, 2011 WBCA Region 2 Coach of the Year, 2011 AP National Coach of the Year, 2011 USA Basketball Coach of the Year, 2013 UM Sports HOF Inductee, 2017

Katie Meier completed her 13th season at the helm of the Hurricanes' women's basketball program in 2017-18. A well-known and respected figure in women's basketball with 17 years of head coaching experience, Meier has worked tirelessly to put her mark on Miami's program and to build a winning tradition.

In 2017-18, Meier guided her team to a ninth consecutive postseason, including a seventh trip to the NCAA Tournament in the last eight years and fourth straight trip to the NCAA Tournament for the first time ever. Miami also reached 20-plus wins for the eighth time in nine years and double-digit ACC victories for the sixth time in eight seasons, both program firsts.

Following the 2016-17 season, Meier was inducted into the University of Miami Sports Hall of Fame, becoming the fourth basketball coach, male or female, to garner the prestigious honor.

In January 2014, Meier was named a co-recipient of the 2013 USA Basketball National Coach of the Year award after leading the USA U19 team to a gold medal and perfect 9-0 record at the 2013 FIBA U19 World Championship.

All of her hard work was rewarded after the 2010-11 season when she was named the Associated Press National Coach of

the Year - sharing the award with Connecticut's Geno Auriemma and Stanford's Tara VanDerveer.

That season, Meier led the Hurricanes into the NCAA tournament for the first time since 2004 and their win over Gardner-Webb in the first round was the first tournament win for Miami since 1993. The Canes entered the 2010-11 season with high internal expectations, but were picked eighth in the Preseason ACC Poll after a season in which they were the No. 12 seed in the Atlantic Coast Conference Tournament.

However, the Hurricanes exceeded all of the outside expectations and, at one point, won 17 straight games. They were a perfect 20-0 inside the BankUnited Center and finished 12-2 in ACC play - earning their first regular season conference title since joining the league in 2004. As a reward, Meier was named the ACC Coach of the Year and later would be selected as the WBCA/RUSSELL ATHLETIC Region 2 Coach of the Year, as voted on by her peers.

Meier continued that success into the 2011-12 season, a year in which the Canes accomplished many firsts for the program.

Miami defeated Maryland - the eventual ACC Tournament champ - twice during the regular season, the first when the Terrapins were ranked fifth in the nation. It was the first time in program history that the Hurricanes had defeated a top-five

team. Later in the year, UM ascended to its highest ranking ever, also at No. 5.

The Hurricanes have proved to be formidable on the court in the BankUnited Center, as the 2011-12 season saw Miami go undefeated at home for the second consecutive season. Their 16-0 mark on the year pushed the Canes record home win streak to 40 straight games. Only Stanford ended the season with a longer active streak.

For her dedication to the University of Miami and the athletic department, Meier was signed to a two-year contract extension, securing the Wheaton, Ill., native through the 2017-18 season. Prior to the 2014-15 season, Meier received another extension, through the 2020-21 campaign, and donated \$75,000 back to the school to go towards women's athletics as well as challenged to community to contribute as well.

Meier earned another well-deserved extension after a 2016-17 season that included the Hurricanes hosting NCAA Tournament play for the first time since 1993. The new deal added three years to her contract, which now runs through the

Five people who have been assistants for Meier during her head coaching career have gone on to earn Division I head coaching positions: Lynn Bria (Stetson), Amanda Butler (Florida and Clemson), Darrick Gibbs (North Florida), Carolyn Kieger (Marquette) and Stephanie McCormick (Western Carolina). Additionally, 22 of Meier's players at Miami have gone on to play

professionally after their college careers.

Through the 2017-18 campaign, Meier has a career record of 321-208, including a 252-163 mark at Miami.

Hired April 19, 2005, Meier was appointed by then-Miami AD Paul Dee in front of national and local media, fans, alumni and support staff, signifying the beginning of a new era.

Following an unprecedented career as one of the greatest athletes to ever play in the Atlantic Coast Conference, Meier quickly established herself in the

CAREER	RECO	RDS
Years	Overall	Conf.
2001-05	76-45	36-20
2005-pres.	275-169	110-102
18	351-214	146-122
	Years 2001-05 2005-pres.	2001-05 76-45 2005-pres. 275-169

coaching ranks. Following an impressive four-year tenure as the head coach at Charlotte where she helped bring the 49er program into national prominence, Meier made it clear that her goal was to make Miami one of the premier women's basketball programs in the country.

Creating a Winning Program
In her first season, Meier wasted little time in making the first steps towards those goals. After receiving little attention in the ACC preseason polls, the Hurricanes posted an impressive overall record of 17-13. They fought through a conference that would send nine teams to the postseason, including three to the NCAA Final Four. Miami finished with a sixth-place, 6-8 record in ACC play en route to earning a berth into the second round of the 2006 Women's National Invitation Tournament.

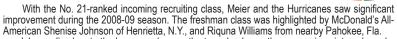
During the season, Miami posted wins over ranked teams such as No. 25 Mississippi, No. 21 Boston College and No. 25 Virginia Tech, and nearly knocked off then-No. 1 Duke in double overtime. The Hurricanes also recorded wins over two eventual conference champions in Hartford (America East) and Oakland (Mid-Continent). Under Meier's direction, in 2005-06, standout Tamara James produced one of the greatest seasons ever seen by a UM player, becoming the Miami's all-time leading scorer. James was selected with the eighth overall pick in the 2006 WNBA Draft by the Washington Mystics.

In Meier's second season in 2006-07, the Hurricanes got off to a strong start, winning seven of their first eight games-including a 79-70 win over Indiana to claim the UM Thanksgiving Tournament title. On Dec. 1, Meier picked up her 100th career victory as the Nurricanes defeated, leaken State, 77.50.

victory as the Hurricanes defeated Jackson State, 77-50.

Renee Taylor emerged as the ACC's leading scorer, upholding Miami's streak of producing the league's leading scorer in all three years it had been a member. The All-ACC Second Team selection a set school records in single-game scoring with 42 points at Houston. In addition, transfer Maurita Reid emerged as a defensive threat, tying the school record with 10 steals versus Wake Forest and finishing among the ACC's leaders and NCAA's top 10 in steals per game.

The 2007-08 season, Meier's third with the Hurricanes, saw Maurita Reid continue her rise among the ACC elite. The senior was nothing short of impressive shooting beyond the arc and picking opponent's pockets. She hit four or more 3-pointers on 10 different occasions and finished the season with 110 steals, good for second in the conference and fifth in the NCAA. The Queens, N.Y. native led the team in points (15.3 ppg) and rebounding (5.6 rpg) and was named to the All-ACC Defensive Team.



Johnson lived up to the hype, as she was the team leader on the season in points, rebounds, assists and steals. Under Meier's guidance, Johnson was named the ACC Rookie of the Week on three occasions and was named to the ACC All-Freshmen team as well as ACC Honorable Mention. The versatile guard/forward also led the U19 USA team to a gold medal finish in the 2009 World Championships in Bangkok, Thailand.

The 2009-10 season was one of the most successful in program history. Under Meier's vision, the Hurricanes advanced to the WNIT Championship game. Miami posted a 22-14 overall record the first 20-win campaign since the 2002-03 season and just the eighth all-time in history.

In her sophomore season, Johnson was joined by a healthy Riquna Williams and the duo racked up accolades throughout the season. Johnson was named first team All-ACC, while Williams garnered second-team honors. The tandem led Miami to a 5-1 WNIT record - the deepest postseason run in team history, with both earning all-tournament honors along the way.

Following the 2009-10 campaign, then-Miami AD Kirby Hocutt announced that Meier signed a

contract extension through 2015.

Miami's success proved to be immediate, as it earned a conference regular season title in 2010and returned to the NCAA Tournament for the first time in seven seasons.

Johnson and Williams turned out to be the All-America candidates that they were expected to become. In fact, Johnson was named to four different All-America squads and became the second player in program history to be named the conference player of the year (Frances Savage - BIG EAST - 1992). Johnson also garnered All-ACC Defensive Team honors for the second straight season and was named to the ACC All-Tournament Team. Williams, along with Johnson, was named First Team All-ACC and was the conference scoring leader, posting 21.7 points per game.

The duo combined for seven ACC Player of the Week accolades on the season as Williams

took home the award on four occasions. No other team in the league was recognized more than twice for the weekly honor.

Miami's success continued into the 2011-12 season. The Canes finished second in the conference standings with a record of 14-2 and were 26-6 overall. UM also defeated the eventual conference tournament champion, Maryland, both times they played in the regular season.

Seniors Shenise Johnson and Riquna Williams continued to live up to the hype of being the

nation's top backcourt duo as they were second and third in the league in scoring and each were again named First Team All-ACC. The accolade was the third straight honor for Johnson and the second for Williams. Johnson was also named to the All-ACC Defensive Team for the third consecutive season. Johnson earned a place on five different All-America teams, including the WBCA squad for the second straight year. Williams eanred AP All-America third team recognition in her final collegiate campaign as well.

Unfortunately, junior forward Morgan Stroman, a former McDonald's All-American who was a Third Team All-ACC pick in 2010-11 after posting a team-best 11 double-doubles, suffered a season-ending injury midway through the conference schedule. However, junior guard Stefanie Yderstrom stepped up and ended the season with more 3-pointers than any other player in the league and was rewarded with a Third Team All-ACC nod.

Miami once again advanced to the NCAA Tournament as a No. 3 seed. The Canes traveled to Spokane, Wash., and defeated the No. 14 seed, Idaho State in the first round, but fell to host Gonzaga in the second.

The Hurricanes went to a school record third straight NCAA Tournament in 2012-13, earning a No. 8 seed. Miami dropped its first round contest to ninth-seeded lowa, the host school, but picked up two top-10 wins during the season. Meier's Hurricanes defeated No. 6/7 Penn State and knocked off No. 5/4 Duke on senior day, marking the first win over a team in the top four of either poll in program history and the school's first win over the Blue Devils, who went 20-1 against ACC opponents that season, including winning the ACC Tournament. Stroman averaged 12.9 points and 8.8 rebounds, while Ydestrom posted 11.7 points per game, and both received First Team All-ACC honors.

After reaching the WNIT in 2014, Meier guided the Hurricanes back to the NCAA Tournament in 2015 and the 11th-seeded Hurricanes defeated No. 6 seed Washington in the first

round, before dropping their second round matchup against third-seeded lowa, the host school. The victory over the Huskies made Meier the first coach in program history to win an NCAA Tournament game in three different years.

Earlier in the 2014-15 season, Meier also led the Hurricanes to the program's first win over a team in the top four of the AP Poll. They defeated No. 4/4 Notre Dame, 78-63, the Fighting Irish's only loss in their first two years in the ACC. Sophomore guard Adrienne Motley went on to be named a consensus First Team All-ACC pick after averaging 16.9 points on 49.2 percent shooting. Meier also earned her 250th career win during the season.

In 2015-16, Meier led Miami to a 24-9 record to tie for the fifth-most wins in a season in program history. The Hurricanes defeated No. 14/10 Florida State, 74-56, to reach the ACC Tournament semifinals for the second time. Miami received a No. 5 seed the NCAA Tournament and made its fifth appearance in the field in the past six years.

The 2015-16 campaign also saw the Hurricanes beat both Duke and North Carolina in the same year for the first time. The victory at North Carolina was good for the 200th of Meier's tenure at Miami. Adrienne Motley was also tabbed as a consensus First Team All-ACC honoree for the second straight year, in addition to garnering WBCA All-America Team Honorable Mention recognition.

In 2016-17, Meier guided the Hurricanes to a second straight 24-9 record. In the quarterfinals of the ACC Tournament, Miami again defeated a Florida State team ranked in the top 10, downing the No. 8/12 Seminoles, 56-54, to earn back-to-back semifinal appearances for the first time. The Hurricanes beat four top-25 teams, defeating three ranked teams – two of which were in the top 10 - away from home for the first time in the ACC era. Miami earned a No. 4 seed in the NCAA Tournament, hosting the first two rounds of play, and reached the second round for the fourth time in seven years.

Adrienne Motley and Jessica Thomas were both Second Team All-ACC picks in 2016-17, with Motley becoming Miami's fifth WNBA Draft pick. In addition, Motley, Thomas and Keyona Hayes formed the second Miami teammate trio to all reach 1,000 points and each signed a WNBA contract, the first time three Hurricanes in the same class did so.

Despite losing so many talented players to graduation and others to injury, Meier led the Hurricanes to a 21-11 finish in 2017-18 and surpassed 250 wins in her tenure with the program. Erykah Davenport, a Second Team All-ACC honoree, and Keyanna Harris became the first Miami seniors to make four straight NCAA Tournaments. Miami had two freshman all-league honorees for the first time since 1992-93 in the BIG EAST, as Mykea Gray and Kelsey Marshall both made the cut. The Hurricanes upended three top-25 foes, including a pair that reached the Sweet 16 in No. 14/15 Duke and No. 23/23 NC State.

Establishing Her Legacy as a Player

Meier's success as a coach is a direct reflection of her playing career as a standout at Duke University. A four-year letter winner for the Blue Devils under head coach Debbie Leonard from 1986-90, Meier's name is scattered throughout the Duke record books.

She currently ranks among the school's all-time career leaders in scoring average (16.2 points per game), steals (232), free throws made (447) and free throws attempted (624). She is also listed among Duke's leaders in career points (1,761), field goals made (653), field goals attempted (1,283), assists (409) and rebounding average (6.1 rebounds per

Méier wasted no time making her mark at Duke, earning ACC Rookie of the Year and Basketball Yearbook Freshman All-America honors in 1986. Meier injured her knee in 1988 during her junior season and ultimately missed the entire 1988-89 campaign while recovering.

Meier returned to Duke for her senior season in 1990 without missing a beat, earning Kodak/WBCA District 2 All-America and All-ACC first team accolades while being named the Blue Devils' most valuable player.

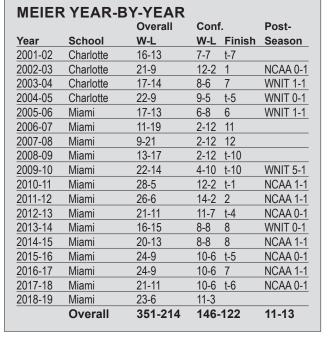
In 2002, Meier was honored by Duke for her efforts as a player when she was named to the inaugural induction class in the Blue Devils' Hall of Honor. That same year, Meier was named to the ACC's 50th Anniversary Team. In 2006, she was once again honored by the conference when she was named an ACC Legend at the 2006 ACC Women's Basketball Tournament.

Meier's success on the court was only outdone by her accomplishments in the classroom. She was named to the Dean's List from 1986-88. In 1988 she also earned GTE Academic All-America Second Team honors.

After receiving a bachelor's degree in English literature with cum laude honors in 1989, Meier went on to earn a master's degree in teaching English from Duke in 1990.

Following her career at Duke, Meier moved overseas to play three seasons with BBC Mini-Flat Waregem in Belgium from 1990-93. There, she helped lead her team to three First Division regular season titles and one Belgian Cup Championship. While in Belgium, Meier also spent time teaching classes of conversational English while coaching teams of

A native of Wheaton, Ill., Meier graduated from Wheaton Central High School in 1985 and in October 2009 was inducted into her high school's athletic hall of fame.







JACAIRA ALLEN

#4

REDSHIRT SOPHOMORE | GUARD | 5-10

Pompano Beach, Fla. | Mississippi State | Dillard

- Joined the Hurricanes in January as a midyear transfer and will be eligible to begin competing after the 2019 fall semester
- Mississippi State posted a 71-7 record during her two seasons on the team and reached the NCAA championship game both years
- One of three South Florida natives on the Hurricanes' roster, along with Kelsey Marshall (Davie) and Beatrice Mompremier (Miami)

As a Sophomore at Mississippi State (2017-18): Redshirted due to injury suffered in preseason practice.

As a Freshman at Mississippi State (2016-17): Played in 20 games and helped the Bulldogs reach the NCAA finals ... Averaged 2.7 points in 5.6 minutes per game, shooting 47.8 percent from the field ... Scored in double figures twice ... Opened her collegiate career with 10 points and a season-high six rebounds against Villanova (11/11), connecting on both her free throws ... Scored a season-best 14 points on 7-of-9 shooting, adding two assists in a season-high 15 minutes, versus San Jose State (11/26) ... Tallied four points and two rebounds at Southern Miss (12/9) ... Notched five points, three rebounds, a season-best three steals and one assist against Northwestern State (12/28), finishing 3-of-4 at the line ... Scored one point versus LSU (1/1) in her first SEC action ... Posted two points in the NCAA Tournament opener against Troy (3/17) ... Appeared in the national championship game versus South Carolina (4/2), logging one point.

Opposition	sippi P	R	A
vs. Villanova	10	6	0
at Maine	2	1	0
vs. Tulane	0	0	0
Texas	-	į.	-
vs. Oregon	2	0	1
vs. San Jose State	14	2	2
at Hawaii	2	0	0
at Iowa State	0	0	1
at Southern Miss	4	2	0
at Arkansas-Little Rock	0	1	-1
vs. SMU	4	1	-1
vs. USC	0	0	0
Alabama State	4	0	0
Northwestern State	5	3	3
LSU	1	0	0
at Arkansas	-	-	-
at Tennessee	-	-	-
Florida	-	-	-
Ole Miss	-	-	-
at Alabama	-	-	-
at South Carolina	-	-	-
Texas A&M	-	-	-
at Auburn	-	-	-
Missouri	-	-	-
Vanderbilt	2	1	0
at Ole Miss	0	0	0
Georgia	-	-	-
at Texas A&M	-	-	-
at Kentucky	-	-	-
Tennessee	-	-	-
vs. LSU	-	-	-
vs. Texas A&M	0	0	0
vs. South Carolina	-	-	-
Troy	2	0	0
DePaul	0	0	0
vs. Washington	-	-	-
vs. Baylor	-	-	-
vs. UConn	-	-	-
vs. South Carolina	1	0	0

Allen Career Highs
(Recorded at Mississippi State University)
Points
Career: 14, vs. San Jose State, 11/26/16
Rebounds
Career: 6, vs. Villanova, 11/11/16
Assists
Career: 3, vs. Northwestern State, 12/28/16
Steals
Career: 3, vs. Northwestern State, 12/28/16
Blocked Shots
Career: N/A
Field Goals Made
Career: 7, vs. San Jose State, 11/26/16
Field Goal Attempts
Career: 9, vs. San Jose State, 11/26/16
Free Throws Made
Career: 3, vs. Northwestern State, 12/28/16
Free Throw Attempts
Career: 4, vs. Northwestern State, 12/28/16
3-Point Field Goals Made
Career: N/A
3-Point Field Goal Attempts
Career: 1, at Hawaii, 11/27/16
Minutes
Career: 15, vs. San Jose State, 11/26/16
* Recorded more than once with most recent listed

High School: Graduated from Dillard High School ... Ranked by ProspectsNation.com as a four-star recruit, as well as the No. 43 overall player in the class, including the ninth-best guard and fourth-best Floridian ... Tabbed by espnW HoopGurlz as a three-star prospect ... McDonald's All-American Game nominee ... Finished as a Florida Dairy Farmers 6A Player of the Year finalist as a senior ... Averaged 15.1 points, 12.4 rebounds and 3.2 assists as a junior ... Aided her team to a 31-2 record, a 5A state title and an appearance in the Dick's Sporting Goods High School Nationals title game at Madison Square Garden ... Earned both Florida Dairy Farmers 5A Player of the Year and Sun Sentinel 5A-2A Broward County Player of the Year ... Garnered BCAA Big 8 Tournament MVP FABC/SourceHoops 5A First Team All-State honors.

Personal: Nickname is Iggy ... Born May 31, 1998 ... Mother is Susan Anthony ... Has a sister, Alicia Mardis, who plays basketball at Arkansas Tech.

CAREE	R S	TAT	ISTIC	S		Total			3-Poi	nt		Free	Throw	/S		Reb	ounds	;						Sco	oring
Year	GF	GS	Min	Avg	FG	FGA	Pct	FG	FGA	Pct	FT	FTA	Pct	Off	Def	Tot	Avg	PF	FO	Ast	то	Blk	Stl	Pts	Avg
2016-17*	20	0	111	5.6	22	46	.478	0	1	.000	9	14	.643	8	9	17	0.9	13	0	9	16	0	8	53	2.7
2017-18*	DN	Р																							
2018-19																									
TOTAL	20	0	111	5.6	22	46	.478	0	1	.000	9	14	.643	8	9	17	0.9	13	0	9	16	0	8	53	2.7
* - at Miss	sissip	pi S	tate Uni	versity																					



ENDIA BANKS

2018-19

Opposition at FIU

Hartford

Nebraska

Temple at Purdue

Stephen F. Austi

at Purdue Colorado New Orleans MD Eastern Shore vs. Vanderbilt vs. Alabama

Florida A&M

Clemson

at Duke

Central Michigan Virginia Tech at Wake Forest

North Carolina

Boston College at Florida State

at Syracuse

√irginia Notre Dame

SOPHOMORE | GUARD | 5-9

Duluth, Ga. | Duluth

- Joined teammate Kelsey Marshall and Syracuse's Digna Strautmane as the lone freshmen on the 2017-18 All-ACC Academic Team
- In the ninth game of her career, against No. 20/23 Kentucky (12/10/17), became the first Hurricane in over a year to record eight assists in an outing - After starting every game as a freshman, earned her first start of 2018-19 in the Hurricanes' victory at No. 13/14 Syracuse (1/23/19)
- Possesses a high basketball IQ, has great command on the court and knows where everyone should be
- Made a very smooth transition to the college game, can be a go-to scorer when needed and made a lot of big shots as a freshman

As a Freshman (2017-18): All-ACC Academic Team

One of four Hurricanes to play in all 32 games and one of two to start each of them ... Posted one double-double ... Registered double-digit points on 10 occasions, including eight times in 16 non-conference games and four in a row, logging 15 twice to bookend the season ... Grabbed five-plus rebounds on 11 occasions, with eight-plus four times and 10 twice ... Tallied five-plus assists a team-high nine times, with six-plus in four outings ... Paced the Hurricanes in assists (2.7) and minutes (26.4) ... Finished third on the team in rebounding (4.4) and field goal percentage (min. 2 FGM per game, 44.6) ... Placed fourth in made field goals (99) and steals (1.1), as well as fifth in scoring (7.7) and offensive rebounding (1.1) ... Led or co-led the Hurricanes in assists 11 times, scoring five times, steals five times and rebounding three times ... Tied for the team lead in most assists (eight) and minutes (36) in a single game ... One of two Hurricanes to make six free throws in a game

at Pittsburgh at Louisville at Virginia Tech Florida State without a miss and one of three to connect on multiple 3-pointers in an outing without a miss ... Posted

the fourth-best field goal percentage (70.0, 7-of-10) in an NCAA Tournament game in program history ... Ranked third among ACC freshmen in assists, fourth in field goal percentage (min. 2 FGM per game) and fifth in steals (min. 15 GP), as well as seventh in scoring (min. 15 GP) and eighth in rebounding ... In ACC-only action, placed second among league freshmen in assists (2.5) and fourth in field goal percentage (min. 2 FGM per game, 44.4), plus sixth in rebounding (4.1) and ninth in scoring (6.8) ... Joined classmate Mykea Gray as the first Miami freshmen to start every game since Shenise Johnson in 2008-09 ... One of three freshmen to earn All-ACC Academic Team recognition ... In her first collegiate game, totaled a season-high 15 points on 7-of-13 shooting, the former a season best in makes, to go along with eight rebounds and four assists in 34 minutes versus FIU (11/10) ... Notched a game-high five assists against Vermont (11/12) ... Led Miami in points (11) and assists (five) at Colorado (11/18) ... Scored 10 points on 5-of-8 shooting while notching a season- and co-game-high three steals against No. 15/15 Maryland (11/26) ... Totaled 10 points in the triumph over Michigan State (11/30), connecting on all six of her free throws to set a season high in makes ... Had a team-high 10 points along with six rebounds and her first made 3-pointer versus St. John's (12/3) ... Compiled a team-high 13 points with a season- and game-high eight assists in the win over No. 20/23 Kentucky (12/10) ... Co-led Miami with three steals, tying a season high, against Alabama State (12/15), adding six boards ... Pulled down à season- and co-game-high 10 boards and added five assists versus Sacramento State (12/18) ... Recorded a co-game-high 14 points, co-team-high six rebounds and game-high five assists in a season- and game-high 36 minutes, adding a seasonhigh-tying three steals and season-best eight free-throw attempts, against Southern Illinois (12/20) ... Notched a game-high four assists and season-high-tying three steals in the victory over No. 14/15 Duke (12/31) ... At second-ranked Notre Dame (1/4), totaled eight points, six rebounds and a team-high six assists ... Scored a team-high 14 points, her most in ACC play, on 6-of-10 shooting and dished out a team-best six assists at No. 13/12 Florida State (1/11) ... Stuffed the stat sheet at North Carolina (2/4), compiling nine points, eight rebounds and a game-high six assists in a team-best 32 minutes ... Had four assists and seven boards versus Pittsburgh (2/15) ... Tallied a game-leading six assists in her homecoming outing at Georgia Tech (2/22) ... Posted 12 points on 5-of-7 shooting, including making both her 3-pointers, and added a co-game-high three steals in the home finale against Virginia Tech (2/25) ... Led all players with five assists in 34 minutes versus No. 11/11 Florida State in the ACC Tournament quarterfinals (3/2) ... Earned her first double-double by tying her season highs in points (15) and rebounds (game-high 10) in the first round of NCAA Tournament against Quinnipiac (3/17), playing 33 minutes and finishing 7-of-10 from the floor to tie her top mark in makes.

2017-18 Opposition FIU at Colorado New Orleans Maine Maryland Michigan State St. John's Kentucky Alabama State vs. Sacramento State vs. Southern Illinois Bethune-Cookman Duke at Notre Dame Wake Forest at Florida State at Clemson Louisville at Virginia Tech at North Carolina NC State Florida State Pittsburgh at Virginia at Georgia Tech 5 4 0 3 Virginia Tech vs. Wake Forest vs. Florida State 12

7 15

Banks Season / Career Highs

Points Season: 11, vs. Hartford, 11/11/18 15+*, vs. Quinnipiac, 3/17/18 Career: 14, at Florida State, 1/11/18

Rebounds

Season: 8*, at Pittsburgh, 2/10/19 Career: 10+*, vs. Quinnipiac, 3/17/18 8*, at Pittsburgh, 2/10/19

Assists

Season: 5*, vs. Vanderbilt, 12/20/18 8, vs. Kentucky, 12/10/17 6*, at Georgia Tech, 2/22/18 Career:

Steals

Season: 3, vs. Colorado, 12/2/18 Career: 3*, vs. Colorado, 12/2/18 3*, vs. Virginia Tech, 2/25/18

Blocked Shots

Season: 1*, vs. Florida A&M, 12/28/18 Career: 1*, vs. Florida A&M, 12/28/18 ACC: 1*, vs. Florida A&M, 12/28/18

Field Goals Made

Season: 4, vs. Hartford, 11/11/18 Career: 7+*, vs. Quinnipiac, 3/17/18 ACC: 6, at Florida State, 1/11/18

Field Goal Attempts
Season: 7*, at Florida State, 1/31/19
Career: 13, vs. FIU, 11/10/17 ACC: 10, at Florida State, 1/11/18

Free Throws Made

Season: 3, vs. Hartford, 11/11/18 Career: 6, vs. Michigan State, 11/30/17 2*, at Pittsburgh, 2/10/19

Free Throw Attempts

Season: 4, vs. Hartford, 11/11/18 Career: 8, vs. Southern Illinois, 12/20/17 ACC: 2*, at Pittsburgh, 2/10/19

3-Point Field Goals Made

Season: 2, vs. Colorado, 12/2/18 Career: 2*, vs. Colorado, 12/2/18 2, vs. Virginia Tech, 2/25/18 3-Point Field Goal Attempts

Season: 3*, vs. Colorado, 12/2/18 Career: 3*, vs. Colorado, 12/2/18 2*, vs. Virginia Tech, 2/25/18

Minutes

Season: 28, vs. Virginia, 2/3/19 36, vs. Southern Illinois, 12/20/17 Career: 32, at North Carolina, 2/4/18

Recorded more than once with most recent listed + NCAA Tournament game

High School: Graduated from Duluth High School ... Listed by ProspectsNation.com as a four-star recruit and the No. 53 player in the country, including the No. 13 guard and the eighth-best player in Georgia ... McDonald's All-American Game nominee ... As a senior, named the Region 6-7A Player of the Year by the league's coaches and a Gwinnett Daily Post Super Six selection ... Helped lead her team to the state Sweet 16 while serving as a captain ... Tabbed as a Second Team All-Region 7-6A pick following a junior year in which she averaged 13.6 points, 7.0 rebounds, 3.9 assists, 2.4 steals and 1.3 blocks per game ... Also chosen as a Second Team All-Region 6-7A pick as a sophomore ... George Rogers, the 1980 Heisman Trophy winner and first pick in the 1981 NFL Draft, also attended Duluth, as did Brian McCann of the Atlanta Braves and former MLB player Nick Green.

Personal: Full name is Endia Nakyra Banks ... First name is pronounced IN-Dee-Uh, like the country ... Born Feb. 9, 1999 in Starkville, Miss. ... Parents are Dewitt Banks and Yalunda Winters ... Has two younger sisters, Olivia and London ... Intends to major in physical therapy ... Enjoys playing the piano and drawing ... Favorite athlete is LeBron James because he is a champion and it is so rare to find a player with his size and athleticism ... Best sports memory is defeating her top rival, Norcross High School, as a freshman ... Chose Miami because of the way the coaches treated her and the family-oriented nature of the program ... Committed to Miami over Auburn, Cincinnati and Georgia Tech.

ı	CAREE	R S	ΤΑΤ	ISTIC	s		Tota			3-Poi	int		Free	Throw	/S		Reb	ounds	;						Sco	ring
١	Year	GP	GS	Min	Avg	FG	FGA	Pct	FG	FGA	Pct	FT	FTA	Pct	Off	Def	Tot	Avg	PF	FO	Ast	TO	Blk	Stl	Pts	Avg
	2017-18	32	32	845	26.4	99	222	.446	12	48	.250	37	55	.673	36	105	141	4.4	55	0	87	90	3	34	247	7.7
	2018-19	29	9	596	20.6	39	119	.328	9	35	.257	11	19	.579	25	74	99	3.4	40	0	63	37	3	16	98	3.4
	TOTAL	61	41	1441	23.6	138	341	.405	21	83	.253	48	74	.649	61	179	240	3.9	95	0	150	127	6	50	345	5.7





LAURA CORNELIUS

#1

REDSHIRT JUNIOR | GUARD | 5-8

Opposition at FIU

Hartford Marquette

Temple at Purdue

Colorado New Orleans MD Eastern Shore vs. Vanderbilt

vs. Alabama

Virginia Tech at Wake Forest Clemson at Duke

North Carolina

at Syracuse Boston College at Florida State

Virginia Notre Dame at Pittsburgh

at Louisville at Virginia Tech Florida State Georgia Tech at NC State

Florida A&M Central Michigan

at Iowa State Nebraska

Stephen F. Austin

Groningen, Netherlands | Caland Lyceum

10 4 4

- Owns four of the 20 occurrences in program history of a player making at least six 3-pointers

- Has twice shot 6-of-6 from 3-point range, something no other Hurricane has accomplished once, doing so against NC State (12/30/15) in her first-career ACC game and at Pittsburgh (1/2/17)

- Made 23 consecutive free throws from 11/15/18 through 12/28/18

- In Miami's win at No. 13/14 Syracuse (1/23/19), logged the first double-double of her career and notched a career-high 10 assists, becoming the first Hurricane to log double-digit assists since Riquna Williams on 12/21/09 at Cornell

- Moved into the top 10 on Miami's all-time made 3-pointers list in the victory over No. 22/20 Florida State (2/24/19)

- Garnered Miami Thanksgiving Classic All-Tournament Team distinction after

averaging 15.5 points, 5.5 rebounds, 6.0 assists and 3.0 steals

- Posted a then-career-high eight assists against Stephen F. Austin (11/9/18) to become the first Hurricane to reach that mark since Endia Banks against No. 20/23 Kentucky on 12/10/17

- Tallied 23 points, seven rebounds, a game-high seven assists and a career-high six steals against Nebraska (11/23/18), doubling her career high in steals and becoming the first Hurricane with six since Erykah Davenport versus fourth-ranked Louisville on 1/25/18

- Recorded career highs in points (26) and matched her top mark in made field goals (eight) against Colorado (12/2/18), while setting or tying then-career highs in free throws made (six) and attempted (six)

- Set career highs in free throws made (nine) and attempted (10) versus Boston College (1/27/19), connecting on her first nine tries of the game, while playing a career-high 37 minutes

- Notched 16 points and a game-high six assists in the victory at second-ranked Louisville (2/17/19), finishing 4-of-6 from the floor, 2-of-2 on 3-pointers and 5-of-6 at the line

- Missed Miami's game at St. John's as a sophomore due her to participation in the 2017 FIBA EuroBasket Qualifiers with the Dutch National Team and then did not play in the next game versus Grambling State as a coach's decision

- Verbally committed to Gonzaga as a class of 2014 prospect, but reopened her recruitment after a right knee injury

- While injured last season, served phenomenally on the sidelines helping the coaches, as well as taking the other guards under her wing and aiding in the film room

- Second-year team captain is true court leader who excels in the pick-and-roll game and possesses both a world-class basketball mind and court vision

2016-	17 P	_		2015-16	P	_	,
Opposition		<u>R</u> 5	_ <u>A</u>	Opposition	6	<u>R</u>	A
at Kentucky		4	2	Wright State		1	2
vs. Albany Charlotte	12 6	4	4	Bethune-Cookman at Old Dominion	6	4	5
	ь		4		5	0	4
at St. John's	-	-	-	at Loyola Chicago	2	1	2
Grambling State	-	1	-	at Charlotte		3	2
Texas Tech	22	5	0	Milwaukee	10	3 1	3
at Ohio State	11	5	3	La Salle	2	1	
Old Dominion	3	•	0	Illinois	0		2
Loyola Chicago	13	0	2	Coppin State	3	2	3
at FIU	4	6	1	UMass Lowell	3	4	5
Coppin State	5	4	3	vs. Baylor	7	1	2
Maine	6	2	2	vs. Indiana	12	1	3
Florida State	2	5	2	FIU	6	1	1
at Pittsburgh	24	2	3	NC State	20	1	0
at NC State	9	4	5	at Virginia	7	4	2
Notre Dame	2	3	6	Pittsburgh	4	2	5
Virginia Tech	13	6	2	at Clemson	17	1	2
at Louisville	8	3	1	Wake Forest	0	3	5
at Syracuse	0	0	2	at North Carolina	13	8	7
North Carolina	19	6	4	Florida State	0	2	1
Boston College	15	3	1	at Virginia Tech	3	2	2
at Wake Forest	8	4	5	Syracuse	8	2	2
at Florida State	0	3	2	at Boston College	6	0	1
Virginia	0	2	2	Duke	3	5	3
Clemson	14	4	3	at Georgia Tech	3	1	2
at Duke	10	4	5	at Notre Dame	0	2	0
at Virginia Tech	6	6	2	Virginia Tech	3	2	1
Georgia Tech	0	0	4	Louisville	3	1	5
vs. Georgia Tech	8	5	3	at Florida State	3	1	2
vs. Florida State	9	1	4	vs. Pittsburgh	4	2	3
vs. Duke	6	1	3	vs. Florida State	0	2	- 1

vs. Notre Dame 2 1 vs. South Dakota State 18 0 Cornelius Season / Career Highs Points Season: 26, vs. Colorado, 12/2/18 Career: 26, vs. Colorado, 12/2/18 ACC: 24, at Pittsburgh, 1/2/17

Rebounds

Season: 10, vs. North Carolina, 1/20/19 Career: 10, vs. North Carolina, 1/20/19 ACC: 10, vs. North Carolina, 1/20/19

Assists

Season: 10, at Syracuse, 1/23/19 Career: 10, at Syracuse, 1/23/19 ACC: 10, at Syracuse, 1/23/19

Steals

Season: 6, vs. Nebraska, 11/23/18 Career: 6, vs. Nebraska, 11/23/18 ACC: 3*, at Wake Forest, 2/2/17

Blocked Shots

Season: 2, at Syracuse, 1/23/19 Career: 2, at Syracuse, 1/23/19 ACC: 2, at Syracuse, 1/23/19

Field Goals Made

Season: 8, vs. Colorado, 12/2/18 Career: 8*, vs. Colorado, 12/2/18 ACC: 8, at Pittsburgh, 1/2/17

Field Goal Attempts

Season: 15, vs. Nebraska, 11/23/18 Career: 15, vs. Nebraska, 11/23/18 ACC: 14, vs. North Carolina, 1/26/17

Free Throws Made

Season: 9, vs. Boston College, 1/27/19 Career: 9. vs. Boston College, 1/27/19 ACC: 9, vs. Boston College, 1/27/19

Free Throw Attempts

Season: 10, vs. Boston College, 1/27/19 Career: 10, vs. Boston College, 1/27/19 ACC: 10, vs. Boston College, 1/27/19

3-Point Field Goals Made Season: 6, vs. Alabama, 12/21/18 Career: 6*, vs. Alabama, 12/21/18 ACC: 6*, at Pittsburgh, 1/2/17

ACC: 6*, at Pittsburgh, 1/2/17 **3-Point Field Goal Attempts**Season: 9, vs. Nebraska, 11/23/18
Career: 10, vs. Texas Tech, 11/27/16

ACC: 8*, vs. North Carolina, 1/26/17 Minutes

Season: 37*, vs. Florida State, 2/24/19 Career: 37*, vs. Florida State, 2/24/19 ACC: 37*, vs. Florida State, 2/24/19

* Recorded more than once with most recent listed

As a Redshirt Junior (2018-19): Florida Sunshine Classic All-Tournament Team ... Miami Thanksgiving Classic All-Tournament Team

As a Junior (2017-18): Team co-captain redshirted due to left leg injury.

As a Sophomore (2016-17): All-ACC Academic Team ... Miami Thanksgiving Tournament All-Tournament Team

Played in 31 of 33 games and earned six starts ... Scored in double figures 10 times, including posting 20-plus twice ... Led Miami in 3-point percentage (min. 1 3PM per game, 37.3) and placed second in assists (2.8) ... Ranked third on the team in minutes (25.8) and 3-pointers made (44) ... Finished fourth among Hurricanes in scoring (8.0), steals (1.2) and defensive rebounding (2.5), as well as tied for fifth in field goals made (87) ... Recorded the most 3-pointers made (six), 3-pointers made without a miss (six) and field goals made without a miss (eight) by a Hurricane all season ... Led or co-led Miami in scoring four times, in rebounding twice and in assists eight times ... Posted a top-10 single-season 3-point percentage for the second year in a row, tying for No. 10 in the Miami record book ... Connected on six 3-pointers in a game without a miss for the second straight season, something no other Hurricane has done even once ... Logged the 17th and 18th occurrences in

LAURA CORNELIUS

program history of a Miami player making at least six 3-pointers in a game ... Lone player in the ACC all season to make eight field goals in a game without a miss and to make six 3-pointers without a miss ... Ranked No. 14 in the conference in 3-point percentage and placed No. 10 in ACC-only play (39.1) ... In conference action only, also finished No. 11 in assist/turnover ratio (1.26:1) and No. 13 in assists (3.1) ... Making her first start as a collegian, logged a career-high-tying seven assists, good for a game best, at No. 19/19 Kentucky (11/11) in the season opener ... Had a team-best 12 points on 5-of-7 shooting, plus a co-season-high three steals, tying for the game lead, in a team-high 27 minutes versus Albany (11/13) ... Missed Miami's game at St. John's (11/20) due to her participation in the 2017 FIBA EuroBasket Qualifiers with the Dutch National Team and then did not play in the following game versus Grambling State (11/25) due to a coach's decision ... Upon returning to the court, scored a game-high 22 points, then a career best, against Texas Tech (11/27), shooting 8-of-13 from the field, including 6-of-10 from long range, with both marks co-career-highs in makes ... Logged 11 points and three assists in the overtime triumph at No. 9/10 Ohio State (12/1) ... Scored 13 points versus Loyola Chicago (12/6) ... Pulled down a team-best six boards at FIU (12/16) ... Tallied a season- and game-high 24 points in just 21 minutes at Pittsburgh (1/2), hitting all eight of her field goal attempts, including finishing 6-of-6 from beyond the arc ... Scored nine points and dished out a co-game-high five assists, with just one turnover, in 34 minutes in the win at RV/No. 23 NC State (1/5) ... Posted eight points at No. 9/8 Louisville (1/15) ... Recorded a team-best six assists versus No. 7/6 Notre Dame (2/8) ... Finished with 13 points and six rebounds against No. 15/16 Virginia Tech (1/11) ... Playing a career- and game-high 36 minutes, registered 19 points, shooting 5-of-8 from 3-point range, and grabbed six boards versus North Carolina (1/26) ... Notched 15 points, tying for the team lead, against Boston College (1/29), shooting 5-of-6 from the floor, including 3-of-4 from beyond the arc ... At Wake Forest (2/2), logged eight points, a co-team-best five assists and a season-high-tying three steals ... Scored 14 points against Clemson (2/12) ... Had 10 points and a game-leading five assists at No. 13/14 Duke ... Tallied six boards at Virginia Tech (2/23) ... Scored eight points, grabbed a co-game-best five boards and tied her career high in free throws made by finishing 4-of-4 at the line versus Georgia Tech (3/2) in the ACC Tournament opener ... Logged nine points and a team-high four assists in the ACC Tournament quarterfinal win over No. 8/12 Florida State (3/3) ... Pulled down a season-best seven rebounds against FGCU (3/18) in the first round of the NCAA Tournament.

As a Freshman (2015-16): Played in all 33 games, logging double-digit points in six of them ... Led the team in 3-point percentage (42.3) and finished third in 3-pointers made (47) ... Also tied for third on the team in assists (2.5) and ranked fifth in minutes (22.4) ... Posted the third-best 3-point percentage in a single season in program history ... Tied the school record with four 3-pointers made in an NCAA Tournament game ... Became the first Hurricane to make six 3-pointers in a game without a miss and was the eighth (16th occurrence) with at least a half-dozen 3-pointers in a contest ... Finished third in the ACC in 3-point percentage and also ranked third in conference-only games with a 43.6 percent clip ... Ranked fourth among ACC freshmen in assists ... One of two ACC players to make six 3-pointers in game without a miss and the only one to do so in an ACC contest ... Made her Hurricane debut against Wright State (11/13), finishing with six points and four assists in 24 minutes ... Scored eight points and dished out a game-high five assists at Old Dominion (11/17) ... Logged her first double-digit scoring game with 10 points against Milwaukee (11/27), shooting 4-of-4 from the floor and 2-of-2 at the stripe ... Tallied a co-game-high five assists to go along with two assists, her first-career multi-steal game, versus UMass Lowell (12/6) ... Scored 12 points in the win over Indiana (12/20) ... In the first ACC game of her career, shot 6-of-6 from 3-point range and 2-of-2 at the line to tally a season-high 20 points in the victory against NC State (12/30) ... Posted five assists and a season-high three steals versus Pittsburgh (1/7) ... Poured in 17 points and shot 5-of-8 from 3-point range at Clemson (1/10) ... Filled the stat sheet in Miami's win at North Carolina (1/17), tallying 13 points, a team-best eight rebounds and a season-and game-high seven assists in a season-high 34 minutes ... Registered co-game-high five assists versus No. 10/10 Louisville (2/25) ... Scored 18 points on 7-of-11 shooting

High School/Prior to Miami: Graduated from Caland Lyceum ... Played for CTO Amsterdam in Women's First Division in the Netherlands ... Averaged 15.8 points, 6.1 rebounds, 3.3 assists and 2.7 steals per game in 2013-14 ... Listed by ProspectsNation.com as a five-star prospect and the third-best international prospect in her class, including the top point guard ... Named to the Women's First Division All-Star Team in 2014 and helped her team reach the playoff semifinals ... Set the CTO Amsterdam career records for points, assists and steals, as well as ranked third in rebounds ... Named the Rookie of the Year in the Dutch Eredivisie in 2012-13 after posting 12.0 points, 4.3 rebounds, 4.0 assists and 1.6 steals per game ... Helped her team advance to the playoff semifinals that season ... Recorded 6.7 points, 3.3 rebounds, 2.8 assists and 1.0 steal per game in 2011-12 ... In July 2015, led the FIBA U19 World Championship in assists (6.7) and ranked fifth in average efficiency rating (18.1) ... Part of the first Dutch team regardless of age or gender to win a top-flight medal at a European Championship, earning bronze at the FIBA U20 European Championship in July 2015 ... Ranked eighth in the tournament in 3-point percentage (42.9) and ninth in assists (2.9) ... Averaged 11.4 points per game at the FIBA U19 World Championship in July 2013 ... Selected to the All-Star Five at the FIBA U18 European Championship Division A in July 2013 after finishing first in free throw percentage (85.2), seventh in 3-point percentage (40.0), eighth in field goal percentage (42.7) and ninth in assists (3.0) ... Also played in four other FIBA competitions from 2010-15, for a total of eight.

Personal: Full name is Laura Cornelius ... Born Feb. 8, 1996 ... Parents are Ernst-Jan Cornelius and Marie-Louise Cornelius-DeJonge ... Father is an agriculture official and mother works at a law firm ... Has a younger brother, Stefan ... Majoring in public health ... Favorite athletes are Stephen Curry because of his shooting ability and great skills, and LeBron James because of his strong mentality and athleticism ... Best sports memory is winning the bronze medal at the 2015 U20 FIBA European Championship Division A ... Chose Miami because of its basketball program and high-level academics ... Committed to Miami over Duke, Gonzaga, Iowa State and Kansas State.

CAREE	R S	ΤΑΤΙ	ISTIC	s		Total			3-Po	int		Free	Throw	s		Reb	ounds	;						Sco	ring
Year	GP	GS	Min	Avg	FG	FGA	Pct	FG	FGA	Pct	FT	FTA	Pct	Off	Def	Tot	Avg	PF	FO	Ast	TO	Blk	Stl	Pts	Avg
2015-16	33	0	738	22.4	66	167	.395	47	111	.423	8	10	.800	14	53	67	2.0	55	1	84	56	1	23	187	5.7
2016-17	31	6	799	25.8	87	215	.405	44	118	.373	31	41	.756	25	77	102	3.3	59	1	88	77	0	38	249	8.0
2017-18	DNF)																							
2018-19	29	29	885	30.5	89	217	.410	45	118	.381	72	83	.867	13	89	102	3.5	59	0	119	74	3	32	295	10.2
TOTAL	93	35	2422	26.0	242	599	.404	136	347	.392	111	134	.828	52	219	271	2.9	173	2	291	207	4	93	731	7.9



MYKEA GRAY

SOPHOMORE | GUARD | 5-4

Upper Marlboro, Md. | National Christian Academy

- One of Miami's four ACC All-Freshman Team honorees, along with Kelsey Marshall (2017-18), Adrienne Motley (2013-14) and Shenise Johnson (2008-09)
- One of two players in program history to win multiple ACC Rookie of the Week honors, along with Shenise Johnson (three in 2008-09)
- Tallied double-digit points 36 times as a Hurricane, logging 20-plus in 10 outings
- Scored double-digit points in each of her first six collegiate games, posting over 20 in
- In the victory at Wake Forest (1/6/19), set then-ACC highs in points (20), minutes (37), field-goal attempts (18), made free throws (eight), free-throw attempts (11) and steals (four), tying or setting overall career highs in all of those categories but points

 Against Clemson (1/10/19), set ACC highs in points (24) and made free throws (10).
- tying her top marks in steals (four), free-throw attempts (11) and 3-point attempts (seven), tying or setting overall career highs in all but points and 3-point attempts Logged her fifth 20-point game of the season in the win over Boston College (1/27/19)
- and tied career bests in free throws made (10) and attempted (11)

 Notched her sixth 20-point outing in the game at Virginia Tech (2/21/19) and set a career high with six made 3-pointers, with four in the third quarter and two in the fourth period

 Meier's second recruit at Miami from Maryland, following teammate Khaila Prather, who is also from Upper Marlboro
- Fourth player 5-foot-4 or shorter whom Katie Meier has coached at Miami, along with 5-foot-2-inch Renee Taylor (2005-07), 5-foot-3-inch Lee Anna Osei (2009-10) and 5-foot-4-inch Tara Schwitter (2013-14)
- Electrifying, attacking point guard who reminds Katie Meier of Renee Taylor, a 2006-07 First Team All-ACC selection at Miami
- Plays downhill all the time offensively and is also a deceptively good, smart defender

As a Sophomore (2018-19): Florida Sunshine Classic All-

	_				
2018-1 Opposition	9 P	R	Α	2017-18 Opposition P R	Α
at FIU	15	0	4	FIU 27 3	5
Stephen F. Austin	25	3	3	Vermont 21 1	0
Hartford	0	0	4	at Colorado 10 2	3
Marquette	5	0	2	New Orleans 13 2	4
at Iowa State	5	3	1	Maine 16 1	4
Nebraska	4	0	0	Maryland 21 0	0
Temple	5	3	3	Michigan State 4 3	2
it Purdue	8	0	1	St. John's 5 0	2
Colorado	8	1	2	Kentucky 12 1	1
lew Orleans	9	2	4	Alabama State 18 3	5
MD Eastern Shore	12	3	1	vs. Sacramento State 10 3	4
s. Vanderbilt	18	2	4	vs. Southern Illinois 9 1	3
s. Alabama	21	6	1	Bethune-Cookman 24 4	3
Florida A&M	7	0	6	Duke 7 1	0
Central Michigan	17	2	2	at Notre Dame 7 1	2
/irginia Tech	13	4	4	Wake Forest 2 3	0
t Wake Forest	20	3	5	at Florida State 11 1	1
Clemson	24	5	2	at Clemson 14 0	0
it Duke	12	2	2	Syracuse 9 2	2
North Carolina	17	4	6	at Boston College 7 1	0
at Syracuse	17	3	2	Louisville 13 0	4
Boston College	21	2	0	at Virginia Tech 5 0	3
at Florida State	14	2	2	at North Carolina 14 1	3
√irginia	7	0	2	NC State 4 7	2
Notre Dame	10	0	1	Florida State 8 1	5
at Pittsburgh	8	0	1	Pittsburgh 17 1	5
at Louisville	10	5	0	at Virginia 8 2	2
at Virginia Tech	20	1	1	at Georgia Tech 18 1	0
Florida State	19	2	4	Virginia Tech 5 2	2
Georgia Tech	-	-	-	vs. Wake Forest 9 2	2
at NC State	-	-	-	vs. Florida State 15 0	3
				vs. Quinnipiac 10 2	2

As a Freshman (2017-18): Blue Ribbon Panel ACC All-Freshman Team & ACC Coaches ACC All-Freshman Team ... Two-time ACC Rookie of the Week (11/13, 11/27) ... Miami Thanksgiving Tournament All-Tournament Team

One of four Hurricanes to play in all 32 games and one of two to start all of them ... Scored in double figures 18 times, including each of her first One of four Hurricanes to play in all 32 games and one of two to start all of them ... Scored in double figures 18 times, including each of her first six outings, with 15-plus 10 times and 20-plus four times, including three of her first six and each of her first two appearances ... Dished out five assists on four occasions ... Paced Miami in free throw percentage (min. 1 FTM per game, 74.8) ... Ranked second on the team in scoring (11.7), made field goals (121), made 3-pointers (48), 3-point percentage (min. 1 FTM per game, 31.6), made free throws (83), free-throw attempts (111), steals (1.4) and minutes (25.9) ... Also finished third in assists (2.3) ... Led or co-led the Hurricanes in assists eight times, steals eight times and scoring six times ... Had the highest single-game scoring total (27) by a Hurricane ... Logged four of the six occurrences of a Miami player making four 3-pointers in a contest ... Placed No. 26 in the ACC in scoring ... Tied for No. 13 in ACC-only free throw percentage (78.6) ... Among ACC freshmen, tied for first in made free throws, ranked second in steals, free throw percentage (min. 1 FTM per game) and free-throw attempts, as well as third in scoring, fourth in made field goals and 3-pointers, plus fifth in assists ... In ACC-only action, finished second among league freshmen in free throw percentage (min. 1 FTM per game) and made free throws (33), third in steals (1.1) and free-throw attempts (42), fourth in scoring (9.3) and made 3-pointers (22), fifth in assists (1.9) and tied for fifth in made field goals (47) ... Joined classmate Endia Banks as the first Miami freshmen to start every game since Shenise Johnson in 2008-09 ... Second player in program nultiple ACC Freshman Team honorees in program history ... Facing FIU (11/10) in her first-career outing, tallied season highs in points (game-high 27), assists (co-game-high five), made field goals (eight), made free FIU (11/10) in her first-career outing, tallied season highs in points (game-high 27), assists (co-game-high five), made field goals (eight), made free FIO (1710) in ner first-career outing, failled season nigns in points (game-nign 2/), assists (co-game-nign rive), made field goals (eight), free-throw (eight), free-throw attempts (11) and minutes (team-high 35), adding a co-game-high three steals ... Scored a game-best 21 points and shot 4-of-8 from 3-point range against Vermont (11/12) ... Had 10 points and went 5-of-5 at the line at Colorado (11/18) ... Notched 13 points and four assists versus New Orleans (11/21) ... Posted 16 points, shooting 6-of-11 from the floor and 3-of-6 beyond the arc, to go along with a team-leading four assists against Maine (11/24) ... Registered a team-high 21 points, shooting 8-of-15 from the field and 3-of-4 from deep, versus No. 15/15 Maryland (11/26) to cap her double-digit scoring streak ... Notched 12 points and shot 6-of-8 from the stripe in the win over No. 20/23 Kentucky (12/10) ... Scored a game-best 18 points on 8-of-13 shooting and had a co-game-high five assists, tying her top mark, against Alabama State (12/15) ... Tallied 10 points, four assists and a season- and team-high four steals versus Sacramento State (12/18) ... Amassed 24 points, a then-

Gray Season / Career Highs Points

Season: 25, vs. Stephen F. Austin, 11/9/18 Career: 27, vs. FIU, 11/10/17 ACC: 24, vs. Clemson, 11/10/19

Rebounds

Season: 6, vs. Alabama, 12/21/18 Career: 7, vs. NC State, 2/8/18
ACC: 7, vs. NC State, 2/8/18

Assists

Season: 6*, vs. North Carolina, 1/20/19 Career: 6*, vs. North Carolina, 1/20/19 ACC: 6, vs. North Carolina, 1/20/19

Steals

Season: 4*, vs. Florida State, 2/24/19 Career: 4*, vs. Florida State, 2/24/19 ACC: 4*, vs. Florida State, 2/24/19

Blocks

Field Goals Made

Season: 9, vs. Stephen F. Austin, 11/9/18 Career: 9, vs. Stephen F. Austin, 11/9/18 ACC: 6*, at Syracuse, 1/23/19

Field Goal Attempts

Season: 18*, at Florida State, 1/31/19 Career: 18*, at Florida State, 1/31/19 18*, at Florida State, 1/31/19

Free Throws Made

Season: 10*, vs. Boston College, 1/27/19 Career: 10*, vs. Boston College, 1/27/19 10*, vs. Boston College, 1/27/19

Free Throw Attempts

Season: 11*, vs. Boston College, 1/27/19 Career: 11*, vs. Boston College, 1/27/19 ACC: 11*, vs. Boston College, 1/27/19

3-Point Field Goals Made

Season: 6, at Virginia Tech, 2/21/19 Career: 6, at Virginia Tech, 2/21/19 ACC: 6, at Virginia Tech, 2/21/19 3-Point Field Goal Attempts

Season: 10, at Virginia Tech, 2/21/19

Career: 10, at Virginia Tech, 2/21/19 10, at Virginia Tech, 2/21/19

Minutes

Season: 37*, at Florida State, 1/31/19 Career: 37*, at Florida State, 1/31/19 ACC: 37*, at Florida State, 1/31/19

* Recorded more than once with most recent listed

(12/15) ... Iallied 10 points, four assists and a season- and team-high four steals versus Sacramento State (12/18) ... Amassed 24 points, a thenseason-high four rebounds, co-team-high three assists and three steals against Bethune-Cookman (12/25), shooting 8-of-12 from the floor, 4-of-6
beyond the arc and 4-of-4 at the line ... Had 11 points and went 6-of-7 at the line at No. 13/12 Florida State (1/11) ... Turned in a 14-point performance at Clemson (1/14) ... Posted a game-high three
steals at Boston College (1/21) ... Totaled 13 points and a team-leading four assists in a game-high 34 minutes against fourth-ranked Louisville (1/25) ... Logged 14 points at North Carolina (2/4) ...
Tied for the team lead with a season-high seven rebounds in the victory over No. 23/23 NC State (2/8) ... Turned in a team-leading and season-high-tying five assists in a team-best 30 minutes, adding
a trio of steals, against No. 12/12 Florida State (2/11) ... Compiled 17 points on 6-of-10 shooting, including a 4-of-6 mark from 3-point range, and dished out a season-high-tying five assists versus
Pittsburgh (2/15) ... At Georgia Tech (2/22), notched team highs in points (18), steals (three) and minutes (33), connecting on 4-of-73-pointers ... Recorded 15 points in a team-best and period responsible prints of the points of the NCAA Tournament quarterfinals. In the season finale scored 10 points versus Quipnipiac (3/17) in the NCAA Tournament quarterfinals. tying 35 minutes against No. 11/11 Florida State (3/2) in the ACC Tournament quarterfinals ... In the season finale, scored 10 points versus Quinnipiac (3/17) in the NCAA Tournament opening round.

High School: Graduated from SHABACH! Christian Academy Homeschool and played basketball for National Christian Academy ... Listed by ProspectsNation.com as a four-star recruit, the No. 60 overall player and the No. 16 point guard ... Ranked as a four-star prospect and the No. 69 prospect in the country by espnW HoopGurlz, as well as the No. 14 point guard and third-best player in Maryland ... Two-time Washington Post First Team All-Met selection and a McDonald's All-American Game nominee ... Averaged 18.9 points per game as a senior, helping her team to a 25-7 record and a No. 3 finish in the Washington Post's area rankings ... Tabbed as the Maryland Gatorade Player of the Year and a USA TODAY First Team All-State pick as a junior ... Logged 18.1 points, 4.2 assists and 2.9 assists, as her team finished a perfect 30-0 ... Attended Capital Christian Academy as a freshman ... Member of the honor society ... Played on the AAU circuit with the Fairfax Stars and won the Nike EYBL championship in 2015 ... Dante Taylor, a 2013 McDonald's All-American, also played for National Christian Academy, as did Kevin Durant for his first two years of high school.

Personal: Full name is Mykea Denise Gray ... First name is pronounced My-KEY-Uh ... Nickname is Kea ... Born May 19, 1998 ... Parents are Michael II and Nakia Gray ... Father is a realtor and mother is a lawyer ... Has a younger brother, Michael III ... Intends to major in criminal justice ... Career goal is to be an FBI agent ... Enjoys dancing and listening to music ... Favorite athlete is Kyrie Irving because of how difficult he is to guard ... Best sports memory is hitting a gamé-winning shot at the buzzer while playing up in age as a seventh grader and hugging her dad afterwards ... Chose Miami because it was the best school she visited in terms of the combination of academics and basketball ... Committed to Miami over DePaul, George Washington, Georgia, Penn State, Rhode Island, Seton Hall, USF and Temple.

CARE	ER S	TAT	ISTIC	s		Total			3-Poi	nt		Free	Throw	/S		Reb	ounds	;						Sco	ring
Year	GF	' GS	Min	Avg	FG	FGA	Pct	FG	FGA	Pct	FT	FTA	Pct	Off	Def	Tot	Avg	PF	FO	Ast	TO	Blk	Stl	Pts	Avg
2017-18	32	32	830	25.9	121	335	.361	48	152	.316	83	111	.748	8	44	52	1.6	74	0	74	86	0	45	373	11.7
2018-19	29	29	799	27.6	117	289	.405	55	152	.362	82	105	.781	6	52	58	2.0	62	0	70	80	0	39	371	12.8
TOTAL	61	61	1629	26.7	238	624	.381	103	304	.339	165	216	.764	14	96	110	1.8	136	0	144	166	0	84	744	12.2





DESTINY HARDEN

#33

SOPHOMORE | FORWARD | 6-0

Chicago, III. | West Virginia | Morgan Park

- Sitting out the 2018-19 season in accordance with NCAA transfer rules after joining the Hurricanes following one season at West Virginia University
- Shot 50 percent over five 2018 WNIT games, helping the Mountaineers reach the tournament semifinals
- The first player Katie Meier has signed at Miami who hails from her home state of Illinois
- Versatile, threatening player who will almost always mimic the opponent's best player as Miami prepares for games
- One of the Hurricanes' best one-one-one players and isolation scorers

As a Freshman at West Virginia (2017-18): Played in 35 of 37 games ... Averaged 2.5 points and 1.5 rebounds in 8.2 minutes per game, shooting 44.3 percent from the floor ... Made her collegiate debut against Central Connecticut State (11/10), notching seven points and a season-high four steals in 18 minutes ... Tallied co-season-highs in points (eight), rebounds (six), blocks (two) and free throws made (four) in 18 minutes of action versus Sacramento State (11/14) ... Totaled six points on 3-of-3 shooting against North Florida (11/19), adding two steals and tying her season highs in rebounds (six) and blocks (two) ... Logged six points and two steals in a season-high 20 minutes versus Coppin State (12/10) ... Posted a season-high-tying eight points against Radford (12/16), finishing 4-of-4 at the line and notching two assists in 18 minutes ... Tallied a season-best three

2017-18 (at West Virginia) Opposition
Central Connecticut State
Sacramento State North Florida vs. Butler vs. Drexel vs. Virginia Tech at Texas A&M Pittsburgh Coppin State vs. Radford Morgan State Morehead State at TCU at Texas Kansas State Iowa State at Kansas TCU at Oklahoma State at Iowa State Texas Tech Baylor at Oklahoma Texas at Texas Tech at Kansas State Oklahoma State vs. Texas Bucknell St. Joseph's James Madison

Harden Career Highs (Recorded at West Virginia University)
Points Career: 8#*, vs. St. Joseph's, 3/18/18 Rebounds Career: 6*, vs. North Florida, 11/19/17 Career: 3, vs. Morgan State, 12/18/17 Career: 4#*, vs. Bucknell, 3/15/18 **Blocked Shots** Career: 2*, vs. Morehead State, 12/21/17 Field Goals Made Career: 4#*, vs. St. Joseph's, 3/18/18 **Field Goal Attempts** Career: 7#*, vs. Bucknell, 3/15/18
Free Throws Made Career: 4*, vs. Kansas, 2/14/18 Free Throw Attempts Career: 9, vs. Kansas, 2/14/18

3-Point Field Goals Made Career: N/A 3-Point Field Goal Attempts Career: N/A Minutes Career: 20, vs. Coppin State, 12/10/17 Recorded more than once with most recent listed

steals in 18 minutes of action versus Morgan State (12/18) ... Recorded two assists and a co-season-high two blocks against Morehead State (12/21) ... Scored six points on 3-of-3 shooting and added two steals at eighth-ranked Texas (12/31) ... Scored five points at Oklahoma (2/3) ... At Kansas (2/14), scored six points and shot 4-of-9 at the stripe, tying her season high in makes and setting a top mark in attempts ... In the WNIT Round of 64 against Bucknell, equaled her season bests in points (eight), made field goals (four) and steals (four) ... Again scored eight points and made four field goals, this time on five attempts, in the WNIT Round of 32 versus St. Joseph's (3/18) ... Made her final appearance for the Mountaineers against Virginia Tech (3/28) in the WNIT semifinals.

High School: Graduated from Morgan Park High School ... Listed by ProspectsNation.com as a four-star recruit ... Ranked by espnW HoopGurlz as a three-star prospect and the No. 19 wing player in the class ... McDonald's All-American Game nominee ... Averaged 18.0 points, 8.0 rebounds and 4.0 assists as a senior, leading her team to a regional title ... Finished No. 11 in Illinois Ms. Basketball voting ... Earned Champaign-Urbana News-Gazette First Team All-State, Chicago Tribune Second Team All-State and USA TODAY All-USA Illinois Second Team honors ... Also garnered IBCA 3A/4A Third Team All-State and Daily Southtown First Team All-Area distinction ... As a junior, averaged 13.2 points and 11.4 rebounds per game ... Received Champaign-Urbana News-Gazette Second Team All-State, IBCA 3A/4A Second Team All-State and USA TODAY All-USA Illinois Second Team accolades... Also logged Chicago Tribune All-State Special Mention and Daily Southtown Second Team All-Area honors ... Played varsity all four years of high school, including at Christ the King Jesuit College Prep as a freshman ... Played on the Nike EYBL circuit with the Mac Irvin Fire ... Multiple NFL and MLB players also attended Morgan Park, as did Mae Jemison, the first African-American woman to go to space, and musician Jermih.

Personal: Full name is Lorraine Harden ... Nickname is Des ... Born Sept. 24, 1998 ... Parents are Lamar Harden and Tyesa Chambers ... Has an older sister (Daija), an older brother (Daijon), two younger sisters (Dovion and Demaria) and a younger brother (Darius) ... Favorite athlete is Dwyane Wade ... Best sports memory is scoring a game-winning basket in overtime of an AAU game in North Carolina in 2016 with Katie Meier watching ... Chose Miami because the coaches made her feel comfortable and she felt it would help her go far as a basketball player ... Committed to Miami over Marquette, among many others.

CAREE	R S	TAT	STIC	s		Total			3-Poi	nt		Free	Throw	s		Reb	ounds	;						Sco	oring
Year	GP	GS	Min	Avg	FG	FGA	Pct	FG	FGA	Pct	FT	FTA	Pct	Off	Def	Tot	Avg	PF	FO	Ast	TO	Blk	StI	Pts	Avg
2017-18*	35	0	286	8.2	35	79	.443	0	0	.000	18	41	.439	25	26	51	1.5	34	0	12	23	10	19	88	2.5
2018-19	-	-	-	-	-	-	-	-	-	-	-	-	-	-	-	-	-	-	-	-	-	-	-	-	-
TOTAL	35	0	286	8.2	35	79	.443	0	0	.000	18	41	.439	25	26	51	1.5	34	0	12	23	10	19	88	2.5
* - at Wes	st Virg	ginia	Univers	sity																					





EMESE HOF

SENIOR | FORWARD/CENTER | 6-3

#21

Utrecht, Netherlands | Caland Lyceum

One of two three-time All-ACC Academic Team program honorees in history, along with Stefanie Yderstrom (2011-13)

- Has logged 13 20-point outings, 14 double-doubles 16 and double-digit rebounding games in her career

- This season alone, has totaled nine 20-point nine doubleshowings, doubles and 10 double-digit rebounding outings

 In Miami's victory at No. 13/14 Syracuse (1/23/19). tied the school record with an 11-of-11 ledger at the free throw line, becoming the third Hurricane-fourth occurrence-to reach that mark and the first since Tamara James on 12/2/05

Set ACC career highs in points (25), made field

fourth-quarter points

goals (10) and assists (five), while tying her top mark in steals (three) in the Hurricanes' victory at secondranked Louisville (2/17/19)

rebounds and 3.3 blocks over four games

on 10-plus attempts three times

2018-19 2017-18 Opposition FIU 7 7 7 10 9 8 14 10 10 at Colorado New Orleans Maine 10 2 5 9 5 7 10 10 6 5 Maryland Michigan State St. John's Kentucky Alabama State Temple 25 7 10 vs. Sacramento State vs. Southern Illinois Bethune-Cookman 8 11 7 10 6 5 1 11 4 at Notre Dame 10 6 7 2 11 7 6 5 9 9 13 11 7 3 8 23 3 11 Wake Forest at Florida State at Clemson Syracuse at Boston College 20 Louisville at Virginia Tech at North Carolina NC State at Florida State Virginia Notre Dame Florida State at Pittsburgh at Louisville at Virginia Tech Pittsburgh at Virginia at Georgia Tech Florida State Georgia Tech at NC State

Opposition vs. Albany Charlotte at St. John's at Ohio State Old Dominion Loyola Chicago at FIU Coppin State Maine Florida State at Pittsburgh at NC State Notre Dame Virginia Tech at Louisville at Syracuse North Carolina Boston College at Wake Forest at Florida State Virginia Clemson at Duke at Virginia Tech Georgia Tech vs. Georgia Tech

Wright State Bethune-Cookmar at Old Dominion 8 7 15 7 6 6 5 at Loyola Chicago at Charlotte Milwaukee La Salle Illinois Coppin State UMass Lowell 3 4 14 2 vs. Baylor vs. Indiana FIU NC State at Virginia Pittsburgh at Clemson Wake Forest at North Carolina Florida State at Virginia Tech Syracuse at Boston College Duke at Georgia Tech at Notre Dame Virginia Tech Louisville at Florida State vs. South Dakota State 17

Opposition

Hof Season / Career Highs **Points**

Season: 25*, at Louisville, 2/17/19 26, vs. Indiana, 12/20/15 Career: 25, at Louisville, 2/17/19 ACC:

Rebounds

Season: 14, at Purdue, 11/29/18 15, at Charlotte, 11/23/15 13*, vs. Notre Dame, 2/7/19

Season: 6, vs. Central Michigan, 12/30/18 Career: 6, vs. Central Michigan, 12/30/18 5, at Louisville, 2/17/19

Steals

Season: 3*, at Louisville, 2/17/19 Career: 4, vs. La Salle, 11/29/15 ACC: 3*, at Louisville, 2/17/19

Blocked Shots

Season: 5*, vs. Clemson, 11/10/19 Career: 5*, vs. Clemson, 11/10/19 5, vs. Clemson, 11/10/19

Field Goals Made

Season: 11*, vs. Vanderbilt, 12/20/18 Career: 11*, vs. Vanderbilt, 12/20/18 ACC: 10, at Louisville, 2/17/19

Field Goal Attempts

Season: 17, at Purdue, 11/29/18 Career: 17, at Purdue, 11/29/18 16, at Louisville, 2/17/19 ACC:

Free Throws Made

Season: 11, at Syracuse, 1/23/19 Career: 11, at Syracuse, 1/23/19 11, at Syracuse, 1/23/19

Free Throw Attempts

Season: 11, at Syracuse, 1/23/19 Career: 11*, at Syracuse, 1/23/19 ACC: 11*, at Syracuse, 1/23/19

3-Point Field Goals Made Career: N/A

3-Point Field Goals Attempts

Season: N/A

Career: 1!*, vs. Florida State, 3/2/18

N/A

Minutes

Season: 36*, vs. Notre Dame, 2/7/19 Career: 36*, vs. Notre Dame, 2/7/19 36, vs. Notre Dame, 2/7/19

* Recorded more than once with most recent listed

Opposition at FIU Stephen F. Austir Hartford Marquette at Iowa State Nebraska at Purdue Colorado New Orleans MD Eastern Shore vs. Vanderbilt vs. Alabama Florida A&M Central Michigan Virginia Tech at Wake Forest at Duke North Carolina at Syracuse Boston College

vs. Florida State vs. Duke FGCU Quinnipiac

- After becoming the 27th Hurricane to eclipse 1,000 career points in Miami's victory at Duke (1/17/19), currently sits No. 19 on the program's all-time list - Currently sits in second place on Miami's career blocks leaderboard and is one of eight Hurricanes to reach triple digits - In the triumph at second-ranked Louisville (2/17/19) moved into the top five on the Hurricanes' single-season blocks list

- Registered a career-high five blocked shots against Stephen F. Austin (11/9/18) to become the first Hurricane with five in a game since Erykah Davenport at Loyola Chicago on 11/21/15, then repeated the feat nine days later at lowa State (11/18/18)

- Earned espnW National Player of the Week, College Sport Madness National Player of the Week and ACC Player of the Week

on 2/18/19 for her performance against the Cardinals, which also featured a co-team-high seven rebounds, zero turnovers and 12

- Named to the six-player Preseason WNIT All-Tournament Team after shooting 62.9 percent and averaging 12.8 points, 8.3

- Lone Hurricane to shoot over 81 percent in a game on 10-plus attempts four times and only one to shoot greater than 83 percent

- At Purdue (11/29/18), posted career highs in field goals made (11) and attempted (17), as well as minutes (36), while finishing one shy of her top total in points and rebounds, with 25 and 14, respectively

 Tallied a game-best 21 points on 9-of-15 shooting to go along with 13 rebounds and four blocks in a career-high-tying 36 minutes to help Miami defeat fourth-ranked Notre Dame (2/7/19)

Tied for fifth in field goal percentage (60.0 percent, 15-of-25) and ninth in scoring (17.0) at the 2018 ACC Tournament
 Tied for third in field goal percentage (71.4 percent, 15-of-21) at the 2016 ACC Tournament

- Logged 15 rebounds in the fifth game of her career, the most by a Miami freshman in a game away from home during the Katie

- Although she played with fellow Hurricane freshman Laura Cornelius in the Netherlands, the two made independent decisions to attend Miami

- Played through a significant ankle injury in 2016-17 and then served as a point forward in 2017-18 due to the team's youth at the point guard position

- Has tremendous touch for a post player, shares the ball as well as any Hurricane and plays with great flow to her game

Experienced player has extended her offensive game to 15 feet and is a high-level defender

As a Senior (2018-19): espnW National Player of the Week (2/18) ... College Sports Madness National Player of the Week (2/18) ... ACC Player of the Week (2/18) ... Preseason WNIT All-Tournament Team ... Florida Sunshine Classic All-Tournament Team ... NCAA.com Starting Five (2/20)

As a Junior (2017-18): All-ACC Academic Team

Team co-captain played in 29 of 32 games, missing two due to injury and one with a fever ... Started 25 contests, including each of the final 11 ... Tallied three double-doubles, second-most on the team ... Recorded double-digit points 11 times, with 16-plus four times and 20-plus three times ... Logged seven-plus rebounds on nine occasions, reaching double figures in four outings ... Notched multiple blocks 10 times, with three-plus in five contests ... Led Miami in blocks (1.4) and ranked second in rebounding (5.4), offensive rebounding (2.1) and field goal percentage (52.5) ... Placed third on the team in scoring (9.0) and made field goals (106), as well as fourth in both free throws made (49) and attempted (72) ... Led or co-led the team in blocks 15 times, rebounding eight times and scoring four times ... Tied for the best single-game field goal percentage among Hurricanes at 83.3 (10-of-12) and was one of two Miami players to make six free throws in a game without a miss ... Recorded two of the three four-block games by a Hurricane ... Tied for the third-most made field goals (nine) in ACC Tournament game in program history ... Ranked eighth in the ACC in field goal percentage and ninth in blocked shots ... Placed sixth in the league in ACC-only blocks (1.5) and tied for eighth in ACC-only field goal percentage (50.0) ... Ranked fifth in field goal percentage (60.0, 15-of-25) and ninth in scoring (17.0) at the ACC Tournament ... Became the eighth Hurricane with over 100 career blocks and ended the season in sixth place with 113 ... Became the second three-time All-ACC Academic Team honoree in program history ... Missed two of the first four games with an injury ... Pulled down a game-high nine rebounds in the victory over Michigan State (11/30) ... Notched a double-double with 13 points and a co-game-high 10 rebounds against Alabama State (12/15), also setting season highs in assists (three) and free-throw attempts (eight) ... Registered her second consecutive double-double with a game-high 21 points and co-game-high 10 rebounds versus Sacramento State (12/18),

EMESE HOF



adding a season- and game-high four blocks while shooting 10-of-12, setting a career high in makes ... Finished with nine points, a co-team-leading six boards and a game-high two blocks against Southern Illinois (12/20) ... Tied for the team lead with a season-best three steals in the triumph over No. 14/15 Duke (12/31) ... In a career-high 33 minutes at second-ranked Notre Dame (1/4), totaled 14 points, a game- and season-high-tying three steals and a team-best two blocks ... Scored a team-best 14 points on 7-of-9 shooting, adding a co-team-high five boards and game-leading four blocked shots in a team-leading 31 minutes at Clemson (1/14) ... Co-led the team with a season-high-tying three assists in the victory over Syracuse (1/18) ... Did not play at Boston College (1/21) due to a fever ... Returned to the court with a team-high 20 points against fourth-ranked Louisville (1/25), shooting 7-of-9 from the floor and 6-of-6 at the line, setting a season high in made free throws ... Matched her season high with three assists at North Carolina (2/4) ... In a career-high-tying and team-leading 33 minutes in the triumph over No. 23/23 NC made free throws ... Matched her season high with three assists at North Carolina (2/4) ... In a career-ingn-tying and team-leading 33 minutes in the triumph over No. 23/23 No. State (2/8), scored 13 points and led all players with three blocks ... Registered 11 points and a game-best eight boards to go along with a co-game-high two blocked shots versus Pittsburgh (2/15) ... Recorded a double-double with 13 points and a season-best 12 rebounds at Virginia (2/18), adding a game-high three blocks ... Tied for the game lead with three blocks at Georgia Tech (2/22) ... Pulled down a co-team-high eight boards in the home finale against Virginia Tech (2/25) ... Scored 13 points and shot 6-of-9 in 30 minutes of action in the win over Wake Forest (3/1) in the ACC Tournament second round ... Logged a game-high 21 points on 9-of-16 shooting and a team-best two blocks versus No. 11/11 Florida State (3/2) in the ACC Tournament quarterfinals ... Posted 16 points on 6-of-11 shooting and seven boards to go along with a co-season- and co-game-high three steals in a career-high-tying 33 minutes in the NCAA Tournament Round of 64 against Quinnipiac (3/17).

As a Sophomore (2016-17): All-ACC Academic Team

Played in 31 of 33 games, making three starts ... Registered double-digit points eight times ... Led Miami in blocked shots (31) ... Placed third in field goal percentage (min. 1 FGM per game, 51.5), rebounding (4.1) and defensive rebounding (2.8) ... Also ranked fifth on the team in offensive rebounding (1.4) and free throws attempted (45), plus tied for fifth per garne, 51.3), rebounding (4.1) and detensive rebounding (2.5). ... Also ranked littri of the team in offensive rebounding (1.4) and free throws attempted (43), plus tied for littri in field goals made (87) ... Topped Miami in scoring once, led or co-led the Hurricanes in rebounding seven times and tied for the lead in assists once ... Tied for No. 13 in the ACC in blocks per game (1.0) ... In ACC play only, shot 53.8 percent, good for the seventh-best mark in the conference ... Also tied for No. 13 in ACC-only acion with 1.1 blocks per outing ... Logged eight points and five rebounds in the home opener against Charlotte (11/16) ... Missed Miami's game at St. John's (11/20) due to her participation in the 2017 FIBA EuroBasket Qualifiers with the Dutch National Team and then did not play in the following game versus Grambling State (11/25) due to injury ... Recorded a co-season-high three blocked shots, good for the game lead, against Loyola Chicago (12/6) ... Had eight points and six rebounds versus Coppin State (12/19) ... Registered 12 points on 5-of-7 shooting to go along with six rebounds and a game-best two blocks against seventh-ranked Florida State (12/29) ... Notched eight points and a career-high-tying four assists, matching the team high, at Pittsburgh (1/2) ... Posted 11 points and a team-leading six rebounds in a co-season-best 26 minutes versus No. 7/6 Notre Dame (1/8) ... Logged a co-season-best 14 points to go along with a team- and season-high seven rebounds against No. 15/16 Virginia Tech (1/11), connecing on a season-high seven field goals ... Totaled 10 points on 5-of-7 shooting, plus five rebounds, in a season-high-tying 26 minutes of action at No. 9/8 Louisville (1/15) ... Scored in double figures for the fourth straight game with a co-team-best 12 points at RV/No. 24 Syracuse (1/22) in her first start of the year ... Started against North Carolina (1/26) and finished with eight points, five rebounds and a game-high two blocked shots ... Pulled down a season-best nine rebounds at Wake Forest (2/2) to lead all Hurricanes ... Tied for the team lead with five boards at fifth-ranked Florida State (2/6) ... Posted a team-high five rebounds and season-best three steals, tied for the game lead, at No. 13/14 Duke (2/19) ... Recorded 12 points, six rebounds and a co-game-high two blocks at Virginia Tech (2/23) ... Blocked a co-season-high three shots, good for the game lead, and grabbed six boards against Georgia Tech (2/26) ... Shot 7-of-11 in the ACC Tournament opener versus Georgia Tech (3/2), tying season bests in field goals made, points (14) and blocked shots (three), leading all players in blocks ... Tallied a season-high-tying 14 points against FGCU (3/18) in the opening round of the NCAA Tournament.

As a Freshman (2015-16): All-ACC Academic Team
Played in all 33 games, starting 12 of them ... Scored in double figures 12 times and tallied a pair of double-doubles ... Led the Hurricanes in field goal percentage (54.2), offensive rebounding (2.2) blocked shots (42) ... Ranked second on the team in rebounding (5.5), free throws made (50) and free throws attempted (81) ... Fourth on Miami in scoring (8.6) and field goals made (117) ... Scored the most points (26) and tied for the most rebounds (15) by a Hurricane all season ... Recorded the fourth-best single-season field goal percentage in program history, as well as the No. 10 single-season blocks total ... Tied the program record with four blocked shots in an NCAA Tournament game ... Became the first Hurricane in the Katie Meier era to log 15 rebounds in a game away from home ... Ranked fifth in the ACC in field goal percentage ... Also finished No. 11 in the ACC in blocked shots (1.3) and tied for No. 12 in conference-only games (1.1) ... Ranked second among ACC freshmen in both field goal percentage and blocked shots ... Also finished sixth among ACC freshmen in rebounding and No. 12 (min. 10 games played) in scoring ... Tied for the third-best field goal percentage at the 2016 ACC Tournament (71.4, 15-of-21) ... Made her Miami debut with six points and eight rebounds versus Wright State (11/13) ... Recorded eight points, the first three steals of her career and her first multi-block game at Old Dominion (11/17) ... Tallied her first double-digit scoring game with 14 points at Loyola Chicago (11/21), shooting 6-of-6 from the floor and 2-of-2 at the line, to go along with seven rebounds ... Registered her first double-double with 11 points and a season- and game-high 15 rebounds at Charlotte (11/23) ... Against La Salle (11/29), scored 12 points, shot 4-of-4 at the stripe and set season highs in assists (four) and steals (four) ... Logged 13 points on 6-of-10 shooting in the win over Illinois (12/2) ... Posted 11 points versus UMass Lowell (12/6) ... In the first start of her career, against Indiana (12/20), poured in a team-high 26 points and a game-high 14 rebounds for her second-career double-double, while shooting 10-of-13 from the floor and 6-of-7 from the line ... Recorded eight points, eight rebounds and a game-high four steals against Pittsburgh (1/7) ... Shot 5-of-5 in the victory at North Carolina (1/17) to finish with 10 points ... Tallied 12 poin and field goals made (117) ... Scored the most points (26) and tied for the most rebounds (15) by a Hurricane all season ... Recorded the fourth-best single-season field goal the NCAA Tournament against South Dakota State (3/19).

High School/Prior to Miami: Graduated from Caland Lyceum ... Played for CTO Amsterdam in the Women's First Division in the Netherlands ... Listed by ProspectsNation. High School/Prior to Miami: Graduated from Caland Lyceum ... Played for CTO Amsterdam in the Women's First Division in the Netherlands ... Listed by ProspectsNation. com as a four-star recruit and the No. 14 international prospect in her class, including fifth among post players ... Named to the Women's First Division All-Star Team in 2015 and helped lead the team to the playoff semifinals ... Set the CTO Amsterdam career records for rebound and blocks, while ranking second in points and steals, as well as fourth in assists ... At the FIBA U19 World Championship in July 2015, ranked in the top five of the tournament in six different categories, finishing second in average efficiency rating (24.4) and free throw percentage (83.3), third in field goal percentage (51.8), fourth in both scoring (16.9) and rebounding (10.0) and fifth in blocks (2.1) ... Selected to the All-Star Five at the FIBA U20 European Championship Division A in July 2015 after helping the Netherlands win the bronze medal, the nation's first top-flight medal at the European Championship, regardless of age or gender ... Led all players in the tournament in field goal percentage (55.0), tied for third in double-doubles (three), ranked fourth in scoring (14.8) and finished fifth in both rebounding (7.9) and blocks (1.4) ... Finished fifth in blocks (1.1) and sixth in rebounding (7.9) at the FIBA U18 European Championship Division A in July 2014 ... Ranked fourth in field goal percentage (43.2), sixth in blocks (1.2) and seventh in offensive rebounds (3.0) at the FIBA U18 European Championship Division A in July 2013 ... Averaged a double-double with 13.7 points and 11.7 rebounds in the FIBA U16 European Championship in July 2012 ... Also participated in four other FIBA competitions from 2011-15 for a total of pipe. competitions from 2011-15, for a total of nine.

Personal: Full name is Emese Eva Hof ... Name is pronounced Uh-MASE-Uh HOFF ... Nickname is Mese ... Born May 29, 1996 ... Parents are Ed Hof and Lia Mourits ... Father is an ICT system analyst and mother runs a physiotherapy practice ... Has an older sister, Roos, and a younger brother, Rik ... Parents both played basketball and sister plays professionally in the Netherlands ... Major is undecided ... Favorite athlete is Elena Delle Donne of the Chicago Sky ... Best sports memory is winning the bronze medal at the 2015 U20 FIBA European Championship Division A ... Chose Miami because she felt it would help her grow on and off the court, as well as its academic quality and scenic campus ... Committed to Miami over Syracuse and Vanderbilt.

CAREE	R S	ΤΑΤ	ISTIC	s		Total			3-Poi	nt		Free	Throw	s		Reb	ounds	;						Scor	ring
Year	GP	GS	Min	Avg	FG	FGA	Pct	FG	FGA	Pct	FT	FTA	Pct	Off	Def	Tot	Avg	PF	FO	Ast	то	Blk	Stl	Pts .	Avg
2015-16	33	12	631	19.1	117	216	.542	0	1	.000	50	81	.617	73	107	180	5.5	88	1	24	57	42	25	284	8.6
2016-17	31	3	510	16.5	87	169	.515	0	1	.000	27	45	.600	42	86	128	4.1	84	4	26	41	31	15	201	6.5
2017-18	29	25	649	22.4	106	202	.525	0	1	.000	49	72	.681	52	106	158	5.4	80	1	30	49	40	23	261	9.0
2018-19	29	29	806	27.8	166	278	.597	0	0	.000	80	116	.690	96	148	244	8.4	73	0	52	64	61	21	412	14.2
TOTAL	122	69	2596	21.3	476	865	.550	0	3	.000	206	314	.656	263	447	710	5.8	325	6	132	211	174	84	1158	9.5





JAMIR HUSTON

#15

Freshman | Forward | 6-0

Cleveland, Ohio | John Hay

- Pulled down nine rebounds in 17 minutes at FIU (11/6/18) in the first game of her collegiate career
- Scored double-digit points for the first time in the Hurricanes' victory over Florida A&M (12/28/18)
- The first player from Ohio whom Katie Meier has signed at Miami and the second she has coached, joining Selena Eskinazi-Budge, a member of her first team in 2005-06
- The lone true freshman on Miami's roster and one of two newcomers, along with transfer Destiny Harden
- A versatile player and tremendous offensive rebounder with a strong lower body who brings similar energy to Morgan Stroman, a two-time All-ACC honoree at Miami
- Possesses the ability to fit at multiple spots in Miami's press defensively and can play in the team's up-tempo system

High School: Graduated from John Hay High School ... Tabbed as a three-star recruit and the No. 14 wing prospect in the nation by espnW HoopGurlz ... One of just 11 McDonald's All-American Game nominees from Ohio ... Averaged 20.4 points, 11.5 rebounds, 2.2 assists and 4.1

steals as a senior ... Won league MVP, as well as earned Cleveland.com First Team All-Star, OPSWA DI First Team All-District and OPSWA Second Team All-Ohio accolades ... Aided her team to an 18-3 record and a conference championship, district semifinal berth and its first city title ... Attended Shaker Heights High School her first three years at the prep level ... Averaged 13.8 points and 12.7 rebounds as a junior, serving as team captain and garnering team MVP distinction ... Tallied 14.9 points per game as a sophomore, receiving OPSWA DI Third Team All-District honors ... Amassed 10.0 points and 9.0 rebounds per game as a freshman ... Helped lead her AAU team, Sports City U, to the championship game of the U.S. Junior Nationals U17 National Championship in National Harbor, Md., in July 2018 ... Served as the NAACP treasurer at Shaker Heights, where she was also a MAC Sister Scholar and mentored local youth through the Student Group on Race Relations ... Four-year honor roll student ... Charles Oakley and Ruben Patterson also attended John Hay, as did multiple ex-NFL players, including Wesley Carroll, a two-time national champion at Miami, and College Football Hall of Famer, John Hicks.

	2018-19			
	pposition	Р	R	<u>A</u>
	FIU	2	9	1
St	ephen F. Austin	3	0	1
Ha	artford	1	2	0
M	arquette	0	0	0
at	Iowa State	3	3	0
Ne	ebraska	0	3	0
Te	mple	0	1	0
at	Purdue	0	0	0
Co	olorado	0	1	0
Ne	ew Orleans	7	6	0
M	D Eastern Shore	0	5	2
vs	. Vanderbilt	6	1	0
vs	. Alabama	8	2	4
Fle	orida A&M	10	4	0
Ce	entral Michigan	-	-	-
Vi	rginia Tech	0	1	0
at	Wake Forest	0	4	1
CI	emson	0	0	0
at	Duke	_	-	_
No	orth Carolina	0	0	0
at	Syracuse	-	-	-
	ston College	0	1	0
	Florida State	_	_	_
Vi	rginia	0	1	0
	otre Dame	_	_	_
at	Pittsburgh	2	2	0
	Louisville	_	_	_
at	Virginia Tech	_	_	_
	orida State	_	-	_
	eorgia Tech	_	-	_
	NC State	_	-	_

Huston Season / Career Highs Points

Season: 10, vs. Florida A&M, 12/28/18 Career: 10, vs. Florida A&M, 12/28/18

ACC: 2, at Pittsburgh, 2/10/19 **Rebounds**

Season: 9, at FIU, 11/6/18 Career: 9, at FIU, 11/6/18 ACC: 4, at Wake Forest, 1/6/19 Assists

Season: 4, vs. Alabama, 12/21/18 Career: 4, vs. Alabama, 12/21/18 ACC: 1, at Wake Forest, 1/6/19

Steals
Season: 3, vs. Florida A&M, 12/28/18
Career: 3, vs. Florida A&M, 12/28/18

Career: 3, vs. Florida A&M, 12/28/18 ACC: N/A Blocked Shots

Season: 3, vs. MD Eastern Shore, 12/16/18 Career: 3, vs. MD Eastern Shore, 12/16/18 ACC: N/A

Field Goals Made Season: 4, vs. Alabama, 12/21/18 Career: 4, vs. Alabama, 12/21/18

ACC: N/A
Field Goal Attempts
Season: 6, at FIU, 11/6/18
Career: 6, at FIU, 11/6/18

ACC: 2, at Wake Forest, 1/6/19
Free Throws Made

Season: 4, vs. Florida A&M, 12/28/18 Career: 4, vs. Florida A&M, 12/28/18 ACC: 2, at Pittsburgh, 2/10/19

Free Throw Attempts
Season: 6*, vs. Florida A&M, 12/28/18
Career: 6*, vs. Florida A&M, 12/28/18
ACC: 2*, at Pittsburgh, 2/10/19

3-Point Field Goals Made

3-Point Field Goals Attempts
Career: N/A

Minutes

Season: 19*, vs. Alabama, 12/21/18 Career: 19*, vs. Alabama, 12/21/18 ACC: 9, at Wake Forest, 1/6/19

* Recorded more than once with most recent listed

Personal: Full name is Jamir Carolyn Huston ... First name is pronounced Juh-MEER and last name is pronounced HUE-Stin, like the city ... Born Feb. 16, 2000 ... Parents are Monté Driscal and Jacquelyn Huston ... Father is a correctional officer and mother is self-employed ... Has two older brothers, Jacqueri and Jalen, as well as a younger brother, Mason ... Intends to major in business ... Cousin, Denzel Ward, plays for the Cleveland Browns and was the fourth pick in the 2018 NFL Draft ... Has two cousins who are current college athletes; Mike Davis plays basketball at Alderson Broaddus and Asim Rose plays football at Kentucky ... Favorite athlete and role model is LeBron James ... Best sports memory is making a game-winning shot in the district playoffs as a senior ... Committed to Miami over Florida State, Michigan, Michigan State and Purdue.

CARE	ER S	TAT	ISTIC	s		Total			3-Poi	int		Free	Throw	s		Reb	ounds	;						Sco	oring
Year	GP	GS	Min	Avg	FG	FGA	Pct	FG	FGA	Pct	FT	FTA	Pct	Off	Def	Tot	Avg	PF	FO	Ast	то	Blk	StI	Pts	Avg
2018-19	21	0	175	8.3	15	37	.405	0	0	.000	12	25	.480	20	25	45	2.1	30	0	9	15	7	13	42	2.0
TOTAL	21	0	175	8.3	15	37	.405	0	0	.000	12	25	.480	20	25	45	2.1	30	0	9	15	7	13	42	2.0





KELSEY MARSHALL #2

SOPHOMORE | GUARD | 5-9

Davie, Fla. | Miami Country Day School

- One of four ACC All-Freshman Team honorees in program history, along with Mykea Gray (2017-18), Adrienne Motley (2013-14) and Shenise Johnson (2008-
- Joined teammate Endia Banks and Syracuse's Digna Strautmane as the lone
- freshmen on the 2017-18 All-ACC Academic Team
 Shot 5-of-5 from deep against Virginia, setting a career high in makes and tying for the third-best single-game mark in program history, becoming the third
- Hurricane-fourth occurrence-to make five 3-pointers without a miss First player in the ACC in 2018-19 to connect on five 3-pointers in a game
- Has connected on at least four 3-pointers in six outings so far this season
- Set career highs field-goal attempts (14) and minutes played (31) against Nebraska (11/23/18), as well as tied her career best in in made field goals (six)
- and made 3-pointers (four), finishing with a then-season-high 16 points

 After starting the first 20 games of her sophomore season, came off the bench in Miami's victory at No. 13/14 Syracuse (1/23/19)
- Season highs as a freshman in points (19), rebounds (eight), assists (six), field goals made (six), free throws made (five), free throw attempts (six), 3-point field goals made (four) and minutes (28) all came either at Clemson (1/14/18) or against Virginia Tech (1/28/18)
- Did not play in the 2017-18 season opener due to a family matter
 Miami's first player from Broward County since fellow Davie native Jassany Williams (2013-15)
- Has a winning pédigree, a scorer's mentality and great shooting range, as well as a very high basketball IQ that translates into her ability to find shots
- A confident player who believes she is ready for any challenge and is adaptive to whatever is needed on the floor

2018-19					2017-18			
Opposition	Р	R	<u>A</u>		Opposition	Р	R	<u>A</u>
at FIU	13	3	2		FIU	-	-	-
Stephen F. Austin	8	4	3		Vermont	5	2	3
Hartford	3	2	2		at Colorado	3	2	2
Marquette	8	8	3		New Orleans	7	0	1
at Iowa State	6	4	0		Maine	5	1	0
Nebraska	16	1	1		Maryland	11	2	0
Temple	17	1	3		Michigan State	11	2	0
at Purdue	6	2	4		St. John's	8	1	2
Colorado	9	4	2		Kentucky	9	4	1
New Orleans	14	2	4		Alabama State	5	2	0
MD Eastern Shore	3	1	4		vs. Sacramento State	8	2	0
vs. Vanderbilt	7	1	2		vs. Southern Illinois	10	5	1
vs. Alabama	13	3	5		Bethune-Cookman	14	1	3
Florida A&M	17	2	0		Duke	0	2	0
Central Michigan	12	4	1		at Notre Dame	2	3	2
Virginia Tech	7	3	3		Wake Forest	5	3	2
at Wake Forest	6	0	0		at Florida State	11	1	0
Clemson	9	5	2		at Clemson	19	3	4
at Duke	0	1	2		Syracuse	3	1	0
North Carolina	6	2	2		at Boston College	7	1	2
at Syracuse	9	2	0		Louisville	11	2	0
Boston College	3	3	0		at Virginia Tech	14	3	1
at Florida State	6	2	2		at North Carolina	10	4	2
Virginia	17	1	2		NC State	14	2	0
Notre Dame	0	1	0		Florida State	10	1	2
at Pittsburgh	8	0	1		Pittsburgh	6	3	3
at Louisville	8	5	0		at Virginia	12	1	0
at Virginia Tech	3	0	0		at Georgia Tech	2	3	0
Florida State	3	1	3		Virginia Tech	17	8	6
Georgia Tech	-	-	-		vs. Wake Forest	3	1	0
LNOOLL				- 1	FILE CLE OLD I	^		

Marshall Season / Career Highs

Points

Season: 17*, vs. Virginia, 2/3/19 Career: 19, at Clemson, 1/14/18 19, at Clemson, 1/14/18

Rebounds

Season: 8, vs. Marquette, 11/15/18 Career: 8*, vs. Marquette, 11/15/18 8, vs. Virginia Tech, 2/25/18

Assists

Season: 5*, at Louisville, 2/17/19 Career: 6, vs. Virginia Tech, 2/25/18 6, vs. Virginia Tech, 2/25/18

Steals

Season: 4, at Wake Forest, 1/6/19 Career: 4*, at Wake Forest, 1/6/19 4, at Wake Forest, 1/6/19

Blocked Shots

Season: 2, vs. Virginia Tech, 1/3/19 Career: 2, vs. Virginia Tech, 1/3/19 ACC: 2, vs. Virginia Tech, 1/3/19

Field Goals Made

Season: 6*, vs. Florida A&M, 12/28/18
Career: 6*, vs. Florida A&M, 12/28/18
ACC: 6, vs. Virginia Tech, 2/25/18
Field Goal Attempts

Season: 14, vs. Nebraska, 11/23/18 Career: 14, vs. Nebraska, 11/23/18

ACC: 10*, vs. Virginia Tech, 2/25/18
Free Throws Made
Season: 2*, vs. Virginia, 2/3/19 Career: 5, at Clemson, 1/14/18 5, at Clemson, 1/14/18

Free Throw Attempts
Season: 2*, vs. Virginia, 2/3/19
Career: 6*, at Clemson, 1/14/18

6, at Clemson, 1/14/18 3-Point Field Goals Made

Season: 5, vs. Virginia, 2/3/19 Career: 5, vs. Virginia, 2/3/19 ACC: 5, vs. Virginia, 2/3/19
3-Point Field Goal Attempts

Season: 10, vs. Nebraska, 11/23/18 Career: 10, vs. Nebraska, 11/23/18 7*, at Florida State, 1/31/19

Minutes

Season: 34, vs. Virginia Tech, 1/3/19 34, vs. Virginia Tech, 1/3/19 34, vs. Virginia Tech, 1/3/19 Career:

* Recorded more than once with most recent listed

As a Freshman (2017-18): Blue Ribbon Panel ACC All-Freshman Team ... All-ACC Academic Team
Played in 31 of 32 games, missing only the opener due to a family matter ... Scored double-digit points 10 times, with nine in a span of
13 ACC games and five coming consecutively, reaching 14 in five outings and 17-plus twice ... Paced Miami in made 3-pointers (51)
and 3-point percentage (min. 1 3PM per game, 32.9) ... Finished third among Hurricanes in free throw percentage (min. 1 FTM per
game, 74.0), as well as fourth in scoring (8.0) and fifth in assists (1.3) ... Led or co-led the team in assists three and in scoring twice
... Logged two of the six occurrences of a Hurricane making four 3-pointers in a game and had the most 3-point attempts (nine) in a game on the season ... Placed seventh in ACC-only action with a 39.4 percent clip from 3-point range ... Finished second among ACC freshmen in made 3-pointers, third in free throw percentage (min. 1 FTM per game) and fifth in 3-point percentage (min. 1 3PM per game), plus sixth in scoring ... In ACC-only action, ranked first among conference freshmen in free throw percentage (min. 1 3PM per game, 82.1), second in 3-point percentage (min. 1 3PM per game, 39.4), third in made 3-pointers (28), fourth in made free throws (23) and fifth in both scoring (8.9) and field goal percentage (min. 2 FGM per game, 41.4) ... Joined classmate Mykea Gray as the third and fourth ACC All-Freshman Team honorees in program history ... One of three freshmen to earn All-ACC Academic Team recognition ... Posted five points, three assists and a season-high four steals in her collegiate debut against Vermont (11/12) ... Logged three steals and shot 4-of-6 at the line, setting a season high in attempts, versus New Orleans (11/21) ... Recorded her first double-digit scoring output against No. 15/15 Maryland (11/26), finishing with 11 points ... Tallied 11 points and shot 3-of-5 from deep, adding two steals, in the win over Michigan State (11/30) ... Registered nine points in the triumph over No. 20/23 Kentucky (12/10) ... Logged 10 points and five boards against Southern Illinois (12/20) ... Totaled 14 points, shot 4-of-8 from 3-point range and added a co-team-high three assists versus Bethune-Cookman (12/28) ... Turned in an 11-point performance at No. 13/12 Florida State (1/11) ... Notched a season and some back 10 suits closured to the company of the state of the season of the state of the season of the state of the season of the se and game-best 19 points along with a co-game-high four assists, then a season high, in 25 minutes at Clemson (1/14), shooting 5-of-7 from the floor, 4-of-5 beyond the arc and 5-of-6 at the line, setting highs in free throws made and attempted ... Scored 11 points against fourth-ranked Louisville (1/25) ... Posted 14 points and a team-high two steals in a season-best 28 minutes of action at Virginia Tech (1/28) ... Tallied 10 points in 25 minutes at North Carolina (2/4) ... Registered 14 points on 5-of-9 shooting in 25 minutes, chipping in two *Recorded more than once with most recent listed against No. 23/23 NC State (2/8) ... Capped her five-game streak of scoring in double figures with 10-point showing against No. 12/12 Florida State (2/11) ... Had three assists versus Pittsburgh (2/15) ... Compiled 12 points and shot 3-of-6 from 3-point range at Virginia (2/18) ... In the home finale against Virginia Tech (2/25), logged a game-high 17 points and set season highs in rebounds (team-high eight), assists (game-high six) and made field goals (six), adding a pair of steals in 25 minutes.

High School: Graduated from Miami Country Day School ... Listed by espnW HoopGurlz as a five-star prospect and the No. 44 player in the nation, including the No. 13 guard and third-best Floridian ... Considered a four-star recruit by ProspectsNation.com, which ranked her No. 90 overall, No. 20 among guards and eighth in the state ... Four-year starter, threetime Miami Herald First Team All-Dade selection and a McDonald's All-American Game nominee ... Aided her team to four state titles and the DICK's Nationals crown as both a senior and sophomore ... Served as a captain as a senior and averaged 18.5 points, 7.5 rebounds and 4.5 assists ... Led her team to a 29-1 and No. 1 national ranking in the USA TODAY Super 25 Expert Rankings in 2016-17 ... Posted 17.5 points, 6.2 rebounds and 4.7 assists per outing during a 21-6 junior campaign ... Attended The Sagemont School as a freshman ... Member of the honor roll her senior year ... Miami head football coach Manny Diaz also attended MCDS, as did singer Emily Estefan and actresses Zoë Kravitz and Navi Rawat.

Personal: Full name is Kelsey Allysandra Marshall ... Nickname is Kels ... Born Feb. 26, 1999 ... Parents are Joseph and Myrline Marshall ... Father is a culinary arts teacher and mother is the head manager of a hospital ... Has two older brothers, Khyle and Brandon ... Khyle, a former professional basketball player, was a three-year starter at Butler and played in the 2011 national title game ... Major is undecided ... Enjoys listening to music ... Favorite athlete is LeBron James because he is so versatile and is a hard worker ... Best sports memory is winning the DICK's Nationals title at Madison Square Garden in 2015 ... Chose Miami because of how much she liked the coaches and players when she visited ... Committed to Miami over Illinois and USF.

CARE	ER S	TAT	ISTIC	s		Total			3-Po	int		Free	Throv	/S		Reb	ounds	•						Sco	ring
Year	GF	GS	Min	Avg	FG	FGA	Pct	FG	FGA	Pct	FT	FTA	Pct	Off	Def	Tot	Avg	PF	FO	Ast	TO	Blk	Stl	Pts	Avg
2017-18	31	0	599	19.3	80	221	.362	51	155	.329	37	50	.740	11	57	68	2.2	49	0	39	49	1	25	248	8.0
2018-19	29	20	696	24.0	84	218	.385	58	153	.379	11	18	.611	5	63	68	2.3	57	1	54	45	5	26	237	8.2
TOTAL	60	20	1295	21.6	164	439	.374	109	308	.354	48	68	.706	16	120	136	2.3	106	1	93	94	6	51	485	8.1



TAYLOR MASON

#13

SOPHOMORE | GUARD | 5-9

Decatur, Ga. | Norcross

- Set a career-high 13 points, all in the second half, in the Hurricanes' win over fourth-ranked Notre Dame (2/7/19) after logging five total points in the prior seven contests

- Also set career highs in made field goals (four) and made 3-pointers (two) in the victory against the Fighting Irish

- Reached double-digit points for the first time as a collegian in Miami's ACC road opener at Wake Forest (1/6/19), finishing with 10 points, including eight in the first 12 minutes

- Tallied two more assists (five) in the season opener at FIU (11/6/18) than she did in any game as a freshman in 2017-18

- The lone Miami player without a start to participate in every game last season

- Attended the rival high school of fellow Miami sophomore Endia

- Coached at Norcross by Angie Hembree, who was an assistant under Katie Meier at Miami from 2005-07 and coached Maya Moore in high school

- Defensive stopper is fearless competitor who plays with both speed and poise

- A gritty, gutsy and tough player who has added to her offensive game at all three levels and is expected to have more of an impact in 2018-

2018-19				2017-18		
Opposition	Р	R	Α	Opposition	Р	R
at FIU	5	1	5	FIU	0	1
Stephen F. Austin	7	5	2	Vermont	6	4
Hartford	8	3	0	at Colorado	0	2
Marquette	3	1	1	New Orleans	9	1
Iowa State	9	2	1	Maine	4	1
Nebraska	5	5	0	Maryland	4	1
Temple	7	3	1	Michigan State	3	2
at Purdue	5	4	0	St. John's	2	1
Colorado	0	0	2	Kentucky	0	1
New Orleans	2	3	2	Alabama State	0	4
MD Eastern Shore	2	1	0	vs. Sacramento State	4	0
vs. Vanderbilt	2	0	1	vs. Southern Illinois	2	2
vs. Alabama	4	4	3	Bethune-Cookman	4	3
Florida A&M	1	2	5	Duke	0	0
Central Michigan	0	2	1	at Notre Dame	0	1
Virginia Tech	0	2	2	Wake Forest	0	0
at Wake Forest	10	3	1	at Florida State	2	1
Clemson	0	1	0	at Clemson	4	0
at Duke	0	2	0	Syracuse	0	1
North Carolina	2	1	1	at Boston College	2	0
at Syracuse	0	2	2	Louisville	0	0
Boston College	1	1	0	at Virginia Tech	3	2
at Florida State	2	3	0	at North Carolina	4	1
Virginia	0	0	3	NC State	0	1
Notre Dame	13	2	0	Florida State	6	0
at Pittsburgh	0	2	1	Pittsburgh	2	5
at Louisville	2	1	0	at Virginia	7	1
at Virginia Tech	2	1	3	at Georgia Tech	7	7
Florida State	0	1	1	Virginia Tech	3	0
Georgia Tech	-	-	-	vs. Wake Forest	0	1
at NC State	-	-	-	vs. Florida State	0	0

Mason Season / Career Highs

Points
Season: 13, vs. Notre Dame, 2/7/19
Career: 13, vs. Notre Dame, 2/7/19
ACC: 13, vs. Notre Dame, 2/7/19

Rebounds

Season: 5*, vs. Nebraska, 11/23/18 Career: 7, at Georgia Tech, 2/22/18 ACC: 7, at Georgia Tech, 2/22/18

Assists

Season: 5*, vs. Florida A&M, 12/28/18 Career: 5*, vs. Florida A&M, 12/28/18 ACC: 3*, at Virginia Tech, 2/21/19

Steals

Season: 2*, vs. Stephen F. Austin, 11/9/18 Career: 2*, vs. Stephen F. Austin, 11/9/18 ACC: 1*, at Syracuse, 1/23/19

Blocked Shots Career: N/A

Field Goals Made

Season: 4, vs. Notre Dame, 2/7/19 Career: 4, vs. Notre Dame, 2/7/19 ACC: 4, vs. Notre Dame, 2/7/19

Field Goal Attempts

Season: 10, at Iowa State, 11/18/18 Career: 10, at Iowa State, 11/18/18 ACC: 6, vs. Notre Dame, 2/7/19

Free Throws Made
Season: 4, at Purdue, 11/29/18
Career: 5, at Virginia, 2/18/18

ACC: 5, at Virginia, 2/16/16

Free Throw Attempts
Season: 5* at Wake Forest 1/6/

Season: 5*, at Wake Forest, 1/6/19 Career: 6*, at Virginia, 2/18/18 ACC: 6, at Virginia, 2/18/18 **3-Point Field Goals Made**

Season: 2, vs. Notre Dame, 2/7/19 Career: 2, vs. Notre Dame, 2/7/19 ACC: 2, vs. Notre Dame, 2/7/19 **3-Point Field Goal Attempts**

3-Point Field Goal Attempts Season: 4, at lowa State, 11/18/18 Career: 4, at lowa State, 11/18/18 ACC: 3, vs. Notre Dame, 2/7/19

Minutes

Season: 28, vs. Stephen F. Austin, 11/9/18 Career: 28, vs. Stephen F. Austin, 11/9/18 ACC: 25, at Georgia Tech, 2/22/18

* Recorded more than once with most recent listed

As a Freshman (2017-18): One of four Hurricanes to play in all 32 games ... Averaged 2.4 points and 1.4 rebounds in 12.4 minutes per outing ... Made her collegiate debut with one assist in 13 minutes versus FIU (11/10) ... Posted six points and four rebounds against Vermont (11/12), as well as set a season high in free-throw attempts, finishing 4-of-6 ... Logged a season-best nine points and three made field goals against New Orleans (11/21), shooting 3-of-3 from the floor and 3-of-4 at the stripe ... Notched multiple steals for the first time versus Maine (11/24) ... Made her first-career 3-pointer in the win over Michigan State (11/30) ... Hit both of her free throws versus St. John's (12/3), marking the fifth time in her first eight games she made multiple shots at the line ... Logged four rebounds and two steals against Alabama State (12/15) ... Tied her season high with two steals versus Southern Illinois (12/20) ... Posted a season- and co-game-high three assists in a then-season-high 18 minutes against Bethune-Cookman (12/28) ... Made a 3-pointer in ACC play for the first time at Virginia Tech (1/28) ... Totaled six points and two assists versus No. 12/12 Florida State (2/11), connecting on her lone 3-point attempt ... Pulled down five boards in a then-season-high-tying 18 minutes in the victory over Pittsburgh (2/15) ... At Virginia (2/18), scored seven points, set a season high in free throws made (five) and tied her top mark in attempts (six) ... Playing a season-best 25 minutes in her homecoming at Georgia Tech (2/22), scored seven points, tied for the game lead with a season-high seven rebounds and shot 3-of-5 from the floor to tie her best mark in makes ... Totaled three assists and made a 3-pointer in the home finale versus Virginia Tech (2/25).

High School: Graduated from Norcross High School ... Tabbed by espnW HoopGurlz as a four-star prospect and the nation's No. 66 recruit, including No. 21 among guards and sixth in Georgia ... Ranked as a four-star player by ProspectsNation.com, which ranks her No. 82 overall, No. 18 at the guard position and No. 13 among Georgians ...

McDonald's All-American Game nominee ... Aided her team to the region title every year and earned all-county honors three times ... As a senior, selected as a 7A North All-State pick and First Team All-Region 7-7A choice by the coaches ... Also tabbed as a Gwinnett Daily Post First Team All-County and Super Six honoree ... Served as a captain and helped her team to the 7A state championship game, while finishing 29-3 ... Posted 17 points and eight rebounds in the state final ... As a junior, chosen as a Gwinnett Daily Post Second Team All-County pick, as well as a The Atlanta Journal Constitution Class 6A all-state honorable mention ... Team captain as a junior and led her team to a 25-5 record ... Averaged 10.8 points, 6.4 rebounds and 2.4 assists per outing ... Gwinnett Daily Post Third Team All-County choice as a sophomore ... Reached the 6A state championship game ... Teammate of Diamond DeShields as a freshman ... Won the 2016 Nike EYBL title with Team Elite ... NBA players Al-Farouq Aminu, Jeremy Lamb, Gani Lawal and Jodie Meeks also attended Norcross, as did NFL players Jeff Backus, Brice Butler, Geremy Davis, Max Garcia, Larry Grant and Alvin Kamara.

Personal: Full name is Taylor Symone Mason ... Nickname is Taymay ... Born Sept. 8, 1998 in Baltimore ... Parents are Nate and LaTonya Mason ... Father is a car dealer and mother is a letter carrier ... Has an older brother, Nate, who plays basketball at Minnesota and was a First Team All-Big Ten pick in 2016-17 ... Intends to major in human development ... Career goal is play basketball and be an entrepreneur ... Enjoys running, writing poetry, meditating and listening to music ... Favorite athlete is Maya Moore because she is an all-around player who never quits or shows weakness ... Chose Miami because of the coaching staff, the genuine love the school is filled with and the family feeling of the basketball program ... Committed to Miami over Auburn, Georgia, Ole Miss and Virginia.

CAREE	ER S	ΤΑΤ	ISTIC	s		Total			3-Poi	nt		Free	Throw	s		Reb	ounds	;						Sco	ring
Year	GP	GS	Min	Avg	FG	FGA	Pct	FG	FGA	Pct	FT	FTA	Pct	Off	Def	Tot	Avg	PF	FO	Ast	то	Blk	StI	Pts	Avg
2017-18	32	0	398	12.4	26	79	.329	4	15	.267	22	37	.595	16	30	46	1.4	34	0	23	26	0	13	78	2.4
2018-19	29	0	489	16.9	26	85	.306	6	29	.207	33	42	.786	19	40	59	2.0	40	0	38	31	0	11	91	3.1
TOTAL	61	0	887	14.5	52	164	.317	10	44	.227	55	79	.696	35	70	105	1.7	74	0	61	57	0	24	169	2.8

20





BEATRICE MOMPREMIER # 32

REDSHIRT JUNIOR | FORWARD | 6-4

Miami, Fla. | Baylor | Miami Senior

- Tallied career highs in points (24) and rebounds (21) in the win over No. 19 Marquette (11/15/18), setting the Preseason WNIT rebounding record

- Notched the first 20-20 game by a Hurricane since Tamara James on 11/22/02 against USFalso Miami's last 20-rebound game—and the first by an ACC player since Wake Forest's Dearica Hamby on 2/12/15 versus Boston College

- One of six players to account for the nine 20-rebound games in Miami program history and tied for the fourth-most in a single game with 21

- Has amassed 31 double-doubles in her career, including 21 as a Hurricane, the first of which came in her opening game with the team, on the road in her hometown at FIU (11/6/18)

- Posted 20-plus points in five of her first 25 games at Miami, including two of her first six, after doing so once in two seasons at Baylor

- Registered 18-plus points in 13 of her first 28 outings as a Hurricane, including four of her first seven, after doing so four times in two years with the Lady Bears

- In her first 17 games at Miami, tallied 275 points to eclipse her totals from both her freshman (273) and sophomore (267) seasons at Baylor

- Entered the top five on Miami's single-season rebounding list in the victory over No. 22/20 Florida State (2/24/19)

- First Hurricane to earn ACC Newcomer Watch List distinction since the honor started in 2009-10

- One of eight ACC players on the Citizen Naismith Trophy Midseason Team, the most of any conference

- One of six players in the nation added to the Wade Watch List in the midseason update

- Lone player not on the preseason 20-member watch list to be a Lisa Leslie Center of the Year Award Top 10 Candidate - Tabbed as the ACC Co-Player of the Week on 1/7/19 after averaging 18.5 points and 14.0 rebounds in victories over

RV/No. 25 Virginia Tech (1/3/19) and at Wake Forest (1/6/19), becoming the first Miami player to receive the award since Adrienne Motley on 1/12/15

- Voted the ACC Player of the Week on 1/21/19 after averaging 17.0 points and 13.5 rebounds in wins at Duke (1/17/19) and against North Carolina (1/20/19), becoming the fourth Hurricane to earn the honor multiple times - Received ACC Player of the Week honors for the third time on 2/11/19 after averaging 20.5 points and 12.5 rebounds

in triumphs over fourth-ranked Notre Dame (2/7/19) and Pittsburgh (2/10/19)

- Won College Sports Madness National Player of the Week on 2/11/19, becoming the first Hurricane to earn a national weekly accolade since Adrienne Motley did so from espnW on 1/12/15, also after a win over Notre Dame

- Named to the six-player Preseason WNIT All-Tournament Team after averaging 15.5 points and 12.3 rebounds over four games, while registering two double-doubles - Earned Miami Thanksgiving Classic MVP honors after averaging 19.0 points and 12.5 rebounds, while shooting 62.5

percent and logging a double-double in both games

- Garnered Florida Sunhine Classic MVP distinction after averaging 16.5 points and 12.5 rebounds, while shooting 60.0 percent and notching a double-double in both contests

- Selected to the Miami Holiday Classic All-Tournament Team after averaging 19.5 points and 10.0 rebounds, while shooting 71.4 percent and tallying one double-

- Did not play in the Hurricanes' game against Clemson (1/10/19) due to a family matter

- Set a career high with 14 free-throw attempts versus Boston College (1/27/19), tied for the most by an ACC player at that point in the season

- Scored a career-high-tying 24 points on 11-of-16 shooting against Virginia (2/3/19), setting a new career best in made field goals

- Former consensus top-20 prospect is one of the most highly-recruited players to ever attend Miami

- In her 12th game as a freshman at Baylor, earned her third collegiate start versus the Hurricanes, finishing with five points and seven rebounds in 12 minutes of action in a neutral-site contest in Winter Park, Fla.

- Great help in Miami practices last year, making her fellow post players better

- Intense competitor who has added a pinch-post game is mobile, rangy and makes it difficult to get shots off against her

- Relentlessly pursues the ball and has the ability to play at Miami's pace and still find shots

2018-19 Opposition 14 12 14 7 19 13 24 21 5 8 20 13 18 12 8 6 15 8 16 10 13 14 16 13 17 12 17 9 22 11 18 13 19 15 Stephen F. Austin Marquette at Iowa State Nebraska Temple at Purdue Colorado New Orleans MD Eastern Shore vs. Vanderbilt vs. Alabama Florida A&M Central Michigan Virginia Tech at Wake Forest Clemson 16 17 18 10 12 10 16 12 13 14 24 9 18 12 23 13 8 7 18 15 18 10 at Duke North Carolina at Syracuse Boston College at Florida State Virginia Notre Dame at Pittsburgh at Louisville at Virginia Tech Florida State Georgia Tech at NC State

2016-17 (at Baylor) Opposition
Houston Baptist
UCLA at Connecticut Mississippi Valley State 11
Southeastern Louisiana 18
vs. Kent State 13
vs. DePaul 14 vs. DePaul vs. Ohio State Abilene Christian at Tennessee Texas State Winthrop Kansas State 17 8 10 Kansas at West Virginia at Oklahoma State TCU at Kansas Iowa State West Virginia at Kansas State Oklahoma at Iowa State at Texas Tech Texas at TCU 0 6 2 11 9 Oklahoma State at Texas Texas Tech at Oklahoma vs. Texas Tech vs. Kansas State vs. West Virginia Texas Southern California 11 8 13 vs. Louisville vs. Mississippi State

2015-16 (at I	Baylo	r) R	Α
UT Arlington	8	6	0
Southern Miss	9	7	1
USF	0	0	0
DePaul	8	4	0
vs. Cincinnati	5	6	4
vs. Michigan State	2	7	0
Rice	0	0	0
Northwestern State	12	7	1
Grambling State	18	8	0
McNeese State	15	13	3
Oral Roberts	8	5	2
vs. Miami	5	7	0
vs. James Madison	14	17	1
at Oklahoma State	10	7	0
Oklahoma	0	5	2
at Kansas	- 1	4	0
TCU	18	5	1
West Virginia	3	6	0
at Texas	1	2	1
at Iowa State	7	6	0
Texas Tech	6	6	0
at West Virginia	16	15	0
Kansas State	6	6	1
Kansas	14	12	0
at TCU	5	7	0
at Texas Tech	4	1	0
Oklahoma State	6	7	0
Iowa State	8	4	0
at Oklahoma	9	9	0
at Kansas State	5	5	1
Texas	9	10	0
vs. Texas Tech	5	5	4
vs. Oklahoma	6	6	0
vs. Texas	15	9	2
Idaho	6	5	0
Auburn	5	2	1
vs. Florida State vs. Oregon State	2	1	0

Mompremier Season / Career Highs Points Season: 24*, vs. Virginia, 2/3/19 Career: 24*, vs. Virginia, 2/3/19 ACC: 24, vs. Virginia, 2/3/19

Rebounds

Season: 21, vs. Marquette, 11/15/18 Career: 21, vs. Marquette, 11/15/18 17, at Duke, 1/17/19

Assists

Season: 4, vs. Temple, 11/25/18 Career: 4*, vs. Temple, 11/25/18 2, at Duke, 1/17/19

Steals

Season: 5, at Purdue, 11/29/18 Career: 5, at Purdue, 11/29/18 ACC: 2*, at Virginia Tech, 2/21/19

Blocked Shots

Season: 3, vs. MD Eastern Shore, 12/16/18 Career: 5, vs. Oklahoma State, 2/17/16 ACC: 1*, at Duke, 1/17/19

Field Goals Made

Season: 11, vs. Virginia, 2/3/19 Season: 11, vs. Virginia, 2/3/19 Career: 11, vs. Virginia, 2/3/19 ACC: 11, vs. Virginia, 2/3/19

Field Goal Attempts

Season: 21, vs. Virginia Tech, 1/3/19 Career: 21, vs. Virginia Tech, 1/3/19 21, vs. Virginia Tech, 1/3/19 ACC:

Free Throws Made

Season: 8, vs. Boston College, 1/27/19 Career: 9, vs. Kansas, 1/1/17 8, vs. Boston College, 1/27/19

Free Throw Attempts

Season: 14, vs. Boston College, 1/27/19 Career: 14, vs. Boston College, 1/27/19 14, vs. Boston College, 1/27/19

3-Point Field Goals Made

Season: 1, vs. Temple, 11/25/18 Career: 1, vs. Temple, 11/25/18

3-Point Field Goal Attempts

Season: 1*, vs. North Carolina, 11/20/19 Career: 1*, vs. North Carolina, 11/20/19 1, vs. North Carolina, 11/20/19 Minutes

Season: 38, at Purdue, 11/29/18 Career: 38, at Purdue, 11/29/18 36, vs. Florida State, 2/24/19

* Recorded more than once with most recent listed

As a Redshirt Junior (2018-19): Wade Trophy Midseason Watch List ... Citizen Naismith Trophy Midseason Team ... Lisa Leslie Center of the Year Award Top 10 Candidate ... Citizen Naismith Trophy Watch List ... Blue Ribbon Panel ACC Newcomer Watch List & ACC Coaches ACC Newcomer Watch List ... College Sports Madness National Player of the Week (2/11) ... Three-time ACC Player of the Week (1/7, 1/21, 2/11) ... Florida Sunshine Classic MVP ... Miami Thanksgiving Classic MVP ... Preseason WNIT All-Tournament Team ... Miami Holiday Classic All-Tournament Team ... NCAA.com Starting Five (11/28)

BEATRICE MOMPREMIER



As a Junior (2017-18): Transferred from Baylor University ... Sat out season due to NCAA transfer rules.

As a Sophomore at Baylor (2016-17): Played in 32 of 37 games and started 10, all consecutively to open the season ... Scored double-digit points 13 times, doing so in 10 of the first 16 games and tallying 15-plus three times ... Finished with double figures in the rebounding column eight times, including 15-plus twice ... Recorded six double-doubles ... Ranked second on the team in rebounds per game (6.5), as well as third in both offensive (2.2) and defensive (4.3) board per game ... Also ranked third in blocks (47) and free throw attempts (102) ... Placed fourth in field goal percentage (55.0) and free throws made (59), plus fifth in points per game (8.3) and field goals made (104) ... Opened the year with 14 points on 7-of-11 shooting and seven rebounds against Houston Baptist (11/11) ... Pulled down 10 boards at top-ranked Connecticut (11/17) ... Notched 11 points and 15 rebounds against Mississippi Valley State (11/20), shooting 7-of-10 at the line and blocking three shots ... Scored 18 points on 8-of-9 shooting against Southeastern Louisiana (11/22) ... Registered 14 points on 6-of-9 shooting in a season-high 26 minutes versus No. 18/17 DePaul (11/26) ... Posted 13 points, 14 rebounds and a co-season-best four blocks in a win over eighth-ranked Ohio State (11/27) ... Scored 12 points against Texas State (12/6) ... Tallied nine points, a season-best 17 boards and a season-high-frying four blocks versus Winthrop (12/15) ... Had 15 points, 10 rebounds and a co-season-high four blocked shots against Kansas (1/1) and went 9-of-12 at the line, both career bests ... Recorded 12 points and eight rebounds in the victory at No. 17/16 West Virginia (1/4) ... Scored 12 points at Oklahoma (2/27) ... Tallied a career-high 22 points on 10-of-14 shooting, both season bests, and added 11 rebounds, a season-high four assists and three blocks in just 21 minutes versus Texas Southern (3/18) in the opening round of the NCAA Tournament ... Posted 14 points and 13 rebounds in the victory over No. 13/12 Louisville (3/24) in the

As a Freshman at Baylor (2015-16): Big 12 All-Freshman Team (unanimous) ... Two-time Big 12 Freshman of the Week (12/28/15, 3/3/16)

One of five Lady Bears to play in all 38 games ... Earned 26 starts, including each of the final 22 ... Scored in double figures nine times, including 15-plus on five occasions ... Grabbed double-digit rebounds in five outings, recording 15-plus twice ... Tallied four double-doubles ... Notched three-plus blocks 10 times ... Co-led the team in rebounds (6.1) and offensive rebounds per game (2.3), as well as placed second in defensive rebounds per game (3.9) ... Also paced Baylor in blocked shots (60) ... Ranked fourth in field goal percentage (53.5), field goals made (116) and free throws attempted (101), as well as fifth in points per game (7.2) and steals (25) ... Posted eight points and six rebounds in 14 minutes in her college debut against UT Arlington (11/13) ... Notched nine points, seven boards and her first two collegiate blocks and steals versus Southern Miss (11/16) ... Tallied a co-season-best four assists versus Cincinnati (11/26) ... Registered 12 points of 6-of-7 shooting to go along with seven rebounds against Northwestern State (12/4) ... Posted co-season-highs in points and field goals made against Grambling State (12/6), finishing with 18 points on 8-of-11 shooting and adding eight rebounds ... Recorded her first double-double with 15 points and 13 boards in her opening start against McNeese State (12/13), going 7-of-9 from the floor and posting a trio of both assists and blocks ... Playing against No. 23/21 Miami (12/19), had five points and seven rebounds ... In a co-season-high-26 minutes versus James Madison (12/21), tallied 14 points and a season-best 17 rebounds ... Logged 10 points and seven boards at Oklahoma State (12/30) in her first conference game ... Scored a season-high-tying 18 points on a co-season-best eight made field goals against TCU (1/9) and set a season high with 13 free throw attempts ... Registered 16 points and 15 rebounds at No. 24/RV West Virginia (1/30) and set or tied season highs in minutes (26), field goals made (eight) and field goal attempts (15) ... Notched

High School: Graduated from Miami Senior High School ... Started in the McDonald's All-American Game and also made the Jordan Brand Classic ... Ranked as a four-star prospect and the No. 11 player in the country, including third-best post recruit and top Floridian, by ProspectsNation.com ... Tabbed by espnW HoopGurlz as a five-star recruit, the No. 20 overall prospect, third-ranked post player and second-best Floridian ... Helped the USA to a FIBA U18 Americas Championship gold medal in 2014 ... Played in all five games in the tournament, averaging 9.0 points and 5.4 rebounds, shooting 58.1 percent from the field, fourth-best among all players ... Two-time Florida Gatorade Player of the Year, three-time first team all-state pick and the 2015 Miss Florida Basketball honoree ... Two-time South Florida player of the year and three-time Miami Herald First Team All-Dade selection ... Named the Miami Herald All-Dade 8A-6A Girls' Athlete of the Year as a senior, becoming the first Miami High athlete to win the award in any classification ... Also tabbed as the 8A-6A Player of the Year as a senior ... Garnered 8A state tournament MVP honors and USA TODAY Florida Player of the Year recognition as a junior ... Won back-to-back 8A state titles to conclude her career after finishing as the runner-up her sophomore season ... Averaged a double-double all four years ... Posted 25.2 points, 15.2 rebounds, 5.0 blocks, 3.5 steals and 2.6 assists per game as a senior, shooting 63.2 percent and helping the team finish 29-3 ... As a junior, logged 14.2 points and 13.6 rebounds per game her freshman year ... Also competed in volleyball and cross country ... Volunteered as a youth basketball instructor and scorekeeper with the school's special education program, as well as with Key Club International and Kiwanis International ... Among the many notable Miami High alumni are former University of Miami stars Eddie Brown, Doug Edwards, Andre Johnson, Gardnar Mulloy and Roscoe Parrish, basketball coaches Anthony Grant and Frank Martin, U

Personal: Full name is Beatrice Mompremier ... Name is pronounced BEE-Uh-Triss MOM-Prih-Meer ... Nickname is "B" ... Born Aug. 8, 1996 ... Parents are Madilien Mompremier and Marie Claude Edouard ... Has three older brothers, Clifford, Wadly and Claudy, a younger brother, Rodney, and a younger sister, Marilyn ... Wadly plays basketball at Arkansas-Little Rock ... Intends to major within the business school ... Enjoys singing, reading comic books and doing yoga ... Speaks Creole ... Favorite athlete is Chris Bosh because he is a great athlete and she would like to expand her game like his ... Best sports memories are winning two state titles in high school ... Chose Miami because of the environment, the proximity to home and the quality of business school ... Committed to Miami over Florida State.

CAREE	R S	ΓΑΤΙ	STIC	S		Total			3-Poi	int		Free	Throv	vs		Reb	ounds	;						Sco	ring
Year	GP	GS	Min	Avg	FG	FGA	Pct	FG	FGA	Pct	FT	FTA	Pct	Off	Def	Tot	Avg	PF	FO	Ast	TO	Blk	StI	Pts	Avg
2015-16*	38	26	568	14.9	116	217	.535	0	0	.000	41	101	.406	86	147	233	6.1	66	0	25	69	60	25	273	7.2
2016-17*	32	10	464	14.5	104	189	.550	0	0	.000	59	102	.578	69	139	208	6.5	52	1	17	55	47	3	267	8.3
2017-18	DNF)																							
2018-19	28	27	807	28.8	187	347	.539	1	3	.333	84	150	.560	106	220	326	11.6	63	0	26	78	22	28	459	16.4
TOTAL	98	63	1839	18.8	407	753	.541	1	3	.333	184	353	.521	261	506	767	7.8	181	1	68	202	129	56	999	10.2
* - at Baylor University																									



SARAH MORTENSEN # 12

JUNIOR | GUARD/FORWARD | 6-1

Copenhagen, Denmark | Long Island Lutheran (N.Y.)

Shot 8-of-9 from 3-point range at FIU (11/6/18), tying Riquna Williams' program record for made threes in a game and doing so on five fewer attempts than Williams did both times she connected on eight

- In that season-opening victory at FIU, finished with 24 points to eclipse her prior career high by 11, plus set new top marks in made 3-pointers and made field goals (eight each) Made all three of her field goals in her first ACC Tournament

appearance, a win over Georgia Tech (3/2/17)
- Earned the first start of her career in Miami's 2017-18 season opener against FIU (11/10/17), beginning a stretch of five consecutive starting nods

The Denmark native represents the ninth nation Katie Meier has had a player from at Miami (Belgium, Canada, Denmark, England, Jamaica, Lithuania, the Netherlands, Sweden and the U.S.)

- Swing player with deep 3-point range who is also a deceptive offensive rebounder and a quality back-side rebounder on the defensive end

Highly coachable, has strong fundamentals, does things the right way on the court and has a great nose for the ball

As a Sophomore (2017-18): Played in 26 of 32 games, missing five with a right hand injury ... Started the season's first five contests ... Twice registered double-digit points ... Tied for third on the team in made 3-pointers with 15 ... Lone Hurricane to make three 3-pointers in a game

without a miss ... Earned her first-career start in the opener versus FIU (11/10) and played 20 minutes ... In a start against Vermont (11/12), logged a season-high four rebounds and set career highs in free-throws made (three) and attempted (four) while playing 20 minutes ... Scored nine points and shot 4-of-6 from the floor in her start at Colorado (11/18) ... Tallied six points

points and snot 4-or-o from the floor in her start at Colorado (17/18) ... Tallied six points on a pair of 3-pointers while playing a career-high 23 minutes in her start against New Orleans (11/21) ... Grabbed four rebounds in her final start, a win over Maine (11/24) ... Had five points and a season-high-tying four boards versus No. 15/15 Maryland (11/26) ... In the win over Michigan State (11/30), tied her season high with four rebounds for the third game in a row ... Scored six points versus St. John's (12/3) ... Missed the final five games of non-conference play due to injury ... Totaled seven points and a career-best two steals, as well as made both her free throws at No. 13/12 Florida State (1/11) ... Posted seven points in the victory over Syracuse (1/18) ... Logged 11 points on 4-of-7 shooting from the floor, including a 3-of-5 clip from long range to set a career high in makes, while playing an ACC-high 21 minutes at Boston College (1/21) ... Tallied eight points and shot 2-of-3 from 3-point range at Virginia Tech (1/28) ... Scored a career-high 13 points at North Carolina (2/4), finishing with career bests in field goals made (five) and attempted (nine), as well as a co-season-high four boards and season-best two assists to go along with a 3-of-3 mark from deep to tie her top career number in makes ... Scored five points and made both her free throws at Virginia (2/18)

As a Freshman (2016-17): Played in 30 of 33 games ... Averaged 2.4 points and 1.7 rebounds per outing ... Twice scored in double figures ... Shot 40.0 percent from 3-point range, the best mark on the team (no min.) ... Ranked fifth on Miami in 3-pointers made (16) ... Led the Hurricanes in rebounding on one occasion and tied for the lead in assists once ... Made her collegiate debut with one assist in five minutes of play at No. 19/19 Kentucky (11/11) ... Pulled down the first four rebounds of her career versus Albany (11/13) ... Got in the scoring column for the first time by posting kentucky (11/11) ... Pulled down the first four rebounds of ner career versus Albany (11/13) ... Got in the scoring column for the first time by posting two points in the home opener against Charlotte (11/16) ... Recorded six points, four rebounds and the first steal of her career in a season-high 20 minutes versus Grambling State (11/25) ... Posted six points, six rebounds and a co-season-best three assists against Loyola Chicago (12/6) ... Scored a season-high 12 points in 12 minutes at FIU (12/16), shooting 4-of-5 from the field, including 3-of-3 from beyond the arc ... Notched six points and a season-best seven rebounds, good for a game high, versus Coppin State (12/19) ... Tied her season high with a co-team-leading three assists against seventh-ranked Florida State (12/29) ... Registered 10 points in 15 minutes against No. 15/16 Virginia Tech (1/11), tying a season high with four made field goals and recording her first blocked shot ... Grabbed four rebounds at RV/No. 24 Syracuse (1/22) ... Totaled six points at fifth ranked Florida State (1/26) making both for both for the properties and the first blocked ranker. fifth-ranked Florida State (2/6), making both of her shots from 3-point range ... Scored six points, connecting on both of her long range attempts, at No. 13/14 Duke (2/19) ... Logged seven points in the ACC Tournament opener against Georgia Tech (3/2), hitting all three of her shots from the floor.

High School: Attended Long Island Lutheran (N.Y.) High School as a senior ... Went to Falkonergården in Denmark prior to coming to the United

States ... Ranked by ProspectsNation.com as a four-star recruit and the No. 15 international player in her class, including third among wings ... Led States ... Ranked by ProspectsNation.com as a four-star recruit and the No. 15 International player in her class, including third among wings ... Led
Long Island Lutheran to the AA state title game as a senior in 2015-16, as the team finished 19-5 and ranked third in the MSG Varsity tri-state (CT/NJ/NY) rankings ... Named by MSG Varsity as the
Long Island Player of the Year and an All-Metro First Team pick as a senior ... Also selected as the team MVP after averaging 22.5 points, 9.5 rebounds and 3.0 assists, while shooting 57.0 percent from
the field ... Averaged 14.0 points, 8.4 rebounds and 2.6 assists at the FIBA U18 European Championship Division B in July 2015 ... Recorded two double-doubles in the tournament, including posting
26 points and 13 rebounds against the host nation of Romania ... Led all players in the tournament in free throw percentage (85.7), while ranking fourth in free throws made per game (3.6), eighth in
scoring and ninth in rebounding ... Tallied 14.3 points and 8.9 rebounds per game at the FIBA U16 European Championship Division B in July 2013 ... Averaged 13.7 points and 11.1 rebounds at the
FIBA U16 European Championship Division B in July 2012 ... Led Denmark to the U18 Nordic Championship Division B in July 2015 and was selected as the tournament MVP ... Played club basketball with BMS at both the senior and U19 level in 2014-15 ... Named tournament MVP after the U19 team won the Nordic Championship ... In the senior age group, averaged 18.1 points, 9.3 rebounds, 2.3 assists and shot 45.8 percent from the field, en route to earning the Talent of the Year award, given to the top young player ... Played in the Eastern European Basketball League with BMS at the U18 level in 2013-14 and the U17 level in 2012-13 ... Selected as an all-star both years after leading the league in scoring ... Named to the honor roll her senior year ... Three-time NBA champion Bill Wennington also attended Long Island Lutheran.

Personal: Full name is Sarah Sofie Mortensen ... Nickname is Sosa ... Born May 5, 1997 ... Parents are René and Pia Mortensen ... Father is an appraiser and mother is a secretary ... Both parents played basketball growing up ... Has an older brother, Daniel, and a younger sister, Josefine ... Brother plays basketball at Barry ... Intends to major within the arts and sciences department ... Enjoys cooking and baking ... Favorite athlete is Maya Moore because of how she plays the game and how humble and likeable she is ... Best sports memories are winning Nordic Championships with both her club team and national team ... Chose Miami because of the coaching staff, family atmosphere and the hard competition in the ACC ... Committed to Miami over Boston College, George Washington and Virginia Tech

2018-19			
Opposition	Ρ	R	Α
at FIU	24	2	1
Stephen F. Austin	6	3	1
Hartford	6	1	1
Marquette	0	4	1
at Iowa State	2	3	0
Nebraska	0	1	0
Temple	0	2	1
at Purdue	0	0	0
Colorado	0	0	0
New Orleans	15	8	0
MD Eastern Shore	5	3	3
vs. Vanderbilt	3	3	3
vs. Alabama	0	2	1
Florida A&M	6	5	0
Central Michigan	6	1	0
Virginia Tech	0	0	0
at Wake Forest	0	1	0
Clemson	0	0	0
at Duke	5	0	0
North Carolina	6	0	0
at Syracuse	7	1	0
Boston College	0	0	0
at Florida State	6	2	0
Virginia	0	1	0
Notre Dame	0	0	0
at Pittsburgh	3	0	2
at Louisville	0	0	0
at Virginia Tech	0	0	1
Florida State	0	0	0

2017-18	,			2016-1	7		
Opposition	Р	R	Α	Opposition	Р	R	<u>A</u>
FIU	2	3	1	at Kentucky	0	0	1
Vermont	3	4	0	vs. Albany	0	4	0
at Colorado	9	3	0	Charlotte	2	1	0
New Orleans	6	3	0	at St. John's	1	1	0
Maine	0	4	0	Grambling State	6	4	2
Maryland	5	4	1	Texas Tech	0	0	0
Michigan State	4	4	0	at Ohio State	-	-	-
St. John's	6	1	1	Old Dominion	0	0	0
Kentucky	-	-	-	Loyola Chicago	6	6	3
Alabama State	-	-	-	at FIU	12	3	0
vs. Sacramento State	-	-	-	Coppin State	6	7	1
vs. Southern Illinois	-	-	-	Maine	0	0	1
Bethune-Cookman	-	-	-	Florida State	0	1	3
Duke	0	0	0	at Pittsburgh	3	1	0
at Notre Dame	-	-	-	at NC State	-	-	-
Wake Forest	0	1	0	Notre Dame	0	0	0
at Florida State	7	3	1	Virginia Tech	10	3	0
at Clemson	4	3	0	at Louisville	0	2	0
Syracuse	7	1	0	at Syracuse	0	4	0
at Boston College	11	3	0	North Carolina	3	1	0
Louisville	0	3	0	Boston College	1	2	0
at Virginia Tech	8	2	0	at Wake Forest	3	1	1
at North Carolina	13	4	2	at Florida State	6	2	0
NC State	0	2	0	Virginia	0	0	0
Florida State	0	1	0	Clemson	0	1	0
Pittsburgh	2	1	0	at Duke	6	0	0
at Virginia	5	0	1	at Virginia Tech	0	4	1
at Georgia Tech	1	2	0	Georgia Tech	0	1	0
Virginia Tech	1	1	0	vs. Georgia Tech	7	1	0
vs. Wake Forest	0	1	0	vs. Florida State	0	0	0
vs. Florida State	0	2	1	vs. Duke	0	0	0
vs. Quinnipiac	-	-	-	FGCU	0	0	0
				Quinniniac	-		- 1

1	Opposition		ĸ	A	
ı	at Kentucky	0	0	_ <u>A</u>	
)	vs. Albany	0	4	0	
)	Charlotte	2	1	0	
)	at St. John's	1	1	0	
)	Grambling State	6	4	2	
ı	Texas Tech	0	0	0	
1)	at Ohio State	-	-	0	
ı	Old Dominion	0	0		
	Loyola Chicago	6	6	3	
	at FIU	12	3	0	
	Coppin State	6	7	1	
	Maine	0	0	1	
	Florida State	0	1	3	
)	at Pittsburgh	3	1	0	
	at NC State	-	-	-	
)	Notre Dame	0	0	0	
ı	Virginia Tech	10	3	0	
)	at Louisville	0	2	0	
)	at Syracuse	0	4	0	
)	North Carolina	3	1	0	
)	Boston College	1	2	0	
)	at Wake Forest	3	1	1	
2	at Florida State	6	2	0	
)	Virginia	0	0	0	
)	Clemson	0	1	0	
)	at Duke	6	0	0	
ı	at Virginia Tech	0	4	1	
)	Georgia Tech	0	1	0	
)	vs. Georgia Tech	7	1	0	
	vs. Florida State	0	0	0	
	vs. Duke	0	0	0	
	FGCU	0	0	0	

Mortensen Season / Career Highs Points Season: 24, at FIU, 11/6/18

Career: 24, at FIU, 11/6/18 13, at North Carolina, 2/4/18

Rebounds

Season: 8, vs. New Orleans, 12/9/18 Career: 8, vs. New Orleans, 12/9/18 4*, at North Carolina, 2/4/18

Season: 3*, vs. Vanderbilt, 12/20/18 Career: 3*, vs. Vanderbilt, 12/20/18 3, vs. Florida State, 12/29/16

Steals

Season: 2, vs. MD Eastern Shore, 12/16/18 Career: 2*, vs. MD Eastern Shore, 12/16/18 ACC: 2, at Florida State, 1/11/18

Blocked Shots

Season: 1*, at Wake Forest, 1/6/19 Career: 1*, at Wake Forest, 1/6/19 ACC: 1*, at Wake Forest, 1/6/19

Field Goals Made Season: 8, at FIU, 11/6/18 Career: 8, at FIU, 11/6/18 ACC: 5, at North Carolina, 2/4/18

Field Goal Attempts Season: 10, at FIU, 11/6/18 Career: 10, at FIU, 11/6/18 9, at North Carolina, 2/4/18 ACC:

Free Throws Made Season: 1*, at Syracuse, 1/23/19 Career: 3, vs. Vermont, 11/12/17 2*, at Virginia, 2/18/18

Free Throw Attempts Season: 2*, at Syracuse, 1/23/19 Career: 4*, vs. St. John's, 12/3/17 ACC: 2*, at Virginia, 2/18/18

3-Point Field Goals Made

Season: 8, at FIU, 11/6/18 Career: 8, at FIU, 11/6/18 3*, at North Carolina, 2/4/18

3-Point Field Goal Attempts Season: 9, at FIU, 11/6/18

Career: 9, at FIU, 11/6/18 5, at Boston College, 1/21/18

Minutes

Season: 26, vs. MD Eastern Shore, 12/16/18 Career: 26, vs. MD Eastern Shore, 12/16/18 21, at Boston College, 1/21/18

CAREE	R S	ΓΑΤ	ISTIC	s		Total			3-Po	int		Free	Throw	vs		Reb	ounds	;						Sco	ring
Year	GP	GS	Min	Avg	FG	FGA	Pct	FG	FGA	Pct	FT	FTA	Pct	Off	Def	Tot	Avg	PF	FO	Ast	TO	Blk	Stl	Pts	Avg
2016-17	30	0	217	7.2	26	69	.377	16	40	.400	4	9	.444	18	32	50	1.7	28	0	13	13	2	4	72	2.4
2017-18	26	5	346	13.3	34	90	.378	15	51	.294	11	17	.647	22	34	56	2.2	29	0	8	11	5	9	94	3.6
2018-19	29	1	323	11.1	34	85	.400	29	69	.420	3	8	.375	11	32	43	1.5	47	1	15	11	3	10	100	3.4
TOTAL	85	6	886	10 4	94	244	385	60	160	375	18	34	.529	51	98	149	18	104	1	36	35	10	23	266	3.1

^{*} Recorded more than once with most recent listed



KHAILA PRATHER

25

REDSHIRT SENIOR | FORWARD | 6-1

Upper Marlboro, Md. | Riverdale Baptist

- After missing 50 consecutive games over parts of three seasons, returned to the court for the first time in 670 days with career highs in points (14) and made field goals (four) in 14 minutes of action against Florida A&M (12/28/18)
- In Miami's game versus Clemson (1/10/19), earned her first start since 2/25/16
- Had surgery on Oct. 30, 2018 for a lower extremity injury, missing the first 13 games of this season
- Missed the entire 2017-18 campaign, as well as the 2017 ACC and NCAA Tournaments, due to a left leg injury
- Lone player on any team to be part of two wins over Notre Dame in ACC action (1/8/15 and 2/7/19)
- Katie Meier's first recruit at Miami from Maryland
- Served on Miami's Student-Athlete Advisory Committee (SAAC) Executive Board in
- Team co-captain possesses both the length and energy typically seen on successful

2018-19			
Opposition 2016-19	Р	R	,
at FIU			
Stephen F. Austin			
Hartford			
Marquette			
at Iowa State			
Nebraska			
Temple			
at Purdue			
Colorado			
New Orleans		-	
MD Eastern Shore		-	
vs. Vanderbilt		-	
vs. Alabama		-	
Florida A&M	8	2	
Central Michigan	2	1	,
Virginia Tech	2	0	(
at Wake Forest	3	5	
Clemson	4	5	
at Duke	2	0	,
North Carolina	4	5	(
	0	1	
at Syracuse	0		(
Boston College		2	
at Florida State	2	2	(
Virginia	2	1	1
Notre Dame	0	3	(
at Pittsburgh	3	4	(
at Louisville	3	2	(
at Virginia Tech	0	0	(
Florida State	0	3	(
Georgia Tech	-	-	
at NC State	-	-	

2016-17	7		
Opposition	Ρ	R	A
at Kentucky	0	0	0
vs. Albany	2	1	0
Charlotte	5	4	0
at St. John's	1	4	0
Grambling State	5	5	0
Texas Tech	0	0	0
at Ohio State	0	0	0
Old Dominion	0	0	0
Loyola Chicago	2	5	0
at FIU	0	2	0
Coppin State	0	5	0
Maine	0	0	0
Florida State	-	-	-
at Pittsburgh	0	2	0
at NC State	0	0	0
Notre Dame	2	2	0
Virginia Tech	2	4	1
at Louisville	0	6	0
at Syracuse	0	1	0
North Carolina	0	4	0
Boston College	2	2	0
at Wake Forest	2	5	0
at Florida State	4	2	0
Virginia	0	2	0
Clemson	2	1	0
at Duke	4	4	0
at Virginia Tech	0	5	0
Georgia Tech	0	1	0
vs. Georgia Tech	-	-	-
vs. Florida State	-	-	-
vs. Duke	-	-	-

Opposition	Ρ	R	Α	Opposition
Wright State	4	1	0	Oakland
Bethune-Cookman	4	6	0	at Middle Tenne
at Old Dominion	2		0	North Florida
at Loyola Chicago	0	3	0	Arizona State
at Charlotte	0	3	0	Illinois State
Milwaukee	6	2	1	Tulsa
La Salle	1	3	0	Wisconsin
Illinois	0	2	0	Jacksonville
Coppin State	5	2	0	Coppin State
UMass Lowell	3	8	0	vs. UCLA
vs. Baylor	4	2	0	at Tulane
vs. Indiana	0	2	0	Florida A&M
FIU	3	6	1	LSU
NC State	3	5	0	Boston College
at Virginia	4	4	0	Notre Dame
Pittsburgh	1	2	0	at Virginia Tech
at Clemson	0	1	0	Clemson
Wake Forest	4	2	0	at Duke
at North Carolina	2	7	1	Virginia
Florida State	0		1	at Louisville
at Virginia Tech	4	2	0	at Pittsburgh
Syracuse	0	1	0	Virginia Tech
at Boston College	2	2	0	at Florida State
Duke	2	0	0	at Syracuse
at Georgia Tech	0	2	0	Georgia Tech
at Notre Dame	6	6	1	at NC State
Virginia Tech	2	1	0	North Carolina
Louisville	0	5	0	at Wake Forest
at Florida State	0	0	0	Florida State
vs. Pittsburgh	0	1	0	vs. Virginia
vs. Florida State	0	1	0	vs. Notre Dame
vs. Notre Dame	0	1	0	vs. Washington
vs. South Dakota State	0	0	0	at lowa

	2014-1	5		
	Opposition	Р	R	Α
	Oakland	4	1	0
	at Middle Tennessee	0	3	0
	North Florida	3	6	0
	Arizona State	0	0	0
	Illinois State	2	5	0
	Tulsa	2	4	1
	Wisconsin	0	2	0
	Jacksonville	2	5	0
	Coppin State	5	4	1
	vs. UCLA	0	0	0
	at Tulane	0	0	0
	Florida A&M	6	5	1
	LSU	6	6	0
	Boston College	4	2	0
	Notre Dame	2	3	0
	at Virginia Tech	4	6	1
	Clemson	2	5	0
	at Duke	2	3	0
	Virginia	2	6	1
	at Louisville	2	3	0
	at Pittsburgh	0	6	0
	Virginia Tech	0	2	2
	at Florida State	2	10	0
	at Syracuse	2	3	0
	Georgia Tech	- 1	1	0
	at NC State	0	1	0
	North Carolina	- 1	2	0
	at Wake Forest	0	2	0
	Florida State	2	2	0
	vs. Virginia	0	0	0
	vs. Notre Dame	2	3	0
	vs. Washington	-1	1	0
l	at Iowa	2	3	0

Prather Season / Career Highs Points

Season: 8, vs. Florida A&M, 12/28/18 Career: 8, vs. Florida A&M, 12/28/18 6, at Notre Dame, 2/14/16

Rebounds

Season: 5*, vs. North Carolina, 1/20/19 Career: 10, at Florida State, 2/8/15 ACC: 10, at Florida State, 2/8/15

Assists

Season: 1*, vs. Virginia, 2/3/19 Career: 2, vs. Virginia Tech, 2/5/15 2, vs. Virginia Tech, 2/5/15 ACC:

Steals

Season: 1*, at Syracuse, 1/23/19 Career: 3, at Notre Dame, 2/14/16 ACC: 3, at Notre Dame, 2/14/16

Blocked Shots

Season: 2, vs. Florida A&M, 12/28/18 Career: 3, at Notre Dame, 2/14/16 3, at Notre Dame, 2/14/16

Field Goals Made

Season: 4, vs. Florida A&M, 12/28/18 Career: 4, vs. Florida A&M, 12/28/18 3, at Notre Dame, 2/14/16

Field Goal Attempts

Season: 6, vs. Florida A&M, 12/28/18 Career: 7, at Old Dominion, 11/17/15 5, at North Carolina, 1/17/16

Free Throws Made

Season: 2*, at Florida State, 1/31/19 Career: 3*, vs. Grambling State, 11/25/16 ACC: 3, vs. NC State, 12/30/15

Free Throw Attempts

Season: 2*, at Florida State, 1/31/19 Career: 6, vs. Loyola Chicago, 12/6/16 ACC: 4*, at Virginia Tech, 2/23/17 **3-Point Field Goals Made**

Career: N/A

3-Point Field Goal Attempts Career: N/A

Minutes

Season: 19, at Wake Forest, 1/3/19 Career: 27, at Florida State, 2/18/15 27, at Florida State, 2/18/15

* Recorded more than once with most recent listed

- A tremendous leader who is incredibly intelligent, plays with high mental energy, can defend anywhere on the floor and is relentless on the glass As a Senior (2017-18): Redshirted after offseason surgery for a left leg injury

As a Junior (2016-17): Allstate WBCA Good Works Team Nominee

Played in 27 games ... Missed the final five games of the season with a left leg injury ... Averaged 1.2 points and 2.5 rebounds ... Ranked third among Hurricanes in offensive rebounding (1.5) ... Co-led the team in rebounding one time ... Registered a co-season-high five points to go along with four rebounds runnicaries in one-issive repounding (1.3)... Co-led the team in repounding one time... Registered a co-season-high five points to go along with four rebounds against Charlotte (11/16)... Posted a season-high-tying five points versus Grambling State (11/25), also pulling down five rebounds a... Notched two points and five rebounds against Loyola Chicago (12/6)... Blocked a season-best two shots, good for a game high, and had two rebounds at FIU (12/16)... Posted two points and four rebounds against No. 15/16 Virginia Tech (11/11)... Tallied a season-high six rebounds, fied for the most on the team, at No. 9/8 Louisville (1/15)... Registered two points and five boards at Wake Forest (2/2)... Finished with four points, two rebounds and a season-high two steals, tied for the game lead, at fifth-ranked Florida State (2/6)... Recorded four points and four rebounds in a season-high 17 minutes at No. 13/14 Duke (2/19)... Suffered a season-ending injury in Miami's regular season finale versus Georgia Tech (2/26).

EGCU

As a Sophomore (2015-16): Played in all 33 games and earned a pair of starts ... Averaged 1.9 points and 2.7 rebounds ... Finished fifth on the team in both blocked shots (nine) and offensive rebounds (38) ... Scored four points and grabbed six rebounds in 20 minutes against Bethune-Cookman (11/15) ... Tallied six points and made both of her free throw attempts versus Milwaukee (11/27) ... Led all players with eight rebounds in Miami's win over UMass Lowell (12/6) ... Recorded six boards and attempted a career-high six free throws against FIU (12/22) ... Pulled down seven rebounds in a co-season-high 21 minutes in the Hurricanes' victory at North Carolina (1/17) ... Blocked two shots at Boston College (2/4) ... Logged six points on 3-of-4 shooting to go along with a team-best six rebounds, a game- and career-high three blocked shots and a co-game-high, career-high-tying three steals at third-ranked Notre Dame (3/5) ... Made the first start of her career in an overtime win versus Virginia Tech (2/21) ... Also received the starting nod against No. 10/10 Louisville (2/25).

As a Freshman (2014-15): Played in all 33 games and ranked third on the team with 15 blocked shots ... Grabbed 105 rebounds on the season Made her Miami debut against Óakland (11/14), scoring four points in the game ... Had a then-career-best six rebounds in 13 minutes in the win over North Florida (11/21) to tie for the game high wade her wildrin debut against Oakland (1714), scoring four points in the gaine in... Gladed her begins in the will over North Florida (1714) to the for the gainest like (128), also grabbing five rebounds in 11 minutes against Jacksonville (12/6) tied for the game high ... Set career highs with six points and three made field goals and two steals in the Miami Holiday Tournament championship game against LSU (12/29) ... Blocked multiple shots for the first time in her career in the win over Boston College (1/4) ... Matched a then-career high with six rebounds in 20 minutes of action at Virginia Tech (1/11) ... Set a then-career high with 23 minutes played against Virginia (1/21) and also equaled her then-career best with six rebounds ... Blocked two shots at fourth-ranked Louisville (1/25), tying her season best ... Recorded multiple assists for the first time in her career against Virginia Tech (2/5) and also equaled her season high with two blocks ... Grabbed a team-leading, career-high 10 rebounds at No. 9/8 Florida State (2/8) and also played a career-high 27 minutes in the game.

High School: Graduated from Riverdale Baptist School ... Averaged 12 points, 12 rebounds and 2.5 blocks as a senior, and her team was ranked No. 10 by ESPN ... Won the Dick's Sporting Goods High School National Tournament at Madison Square Garden as a senior and the National Association of Christian Athletes championship ... McDonald's All-American Game nominee and MVP of the 2014 Roundball Classic ... Selected to the All-Gazette Second Team as a senior ... As a junior at North Point High School, helped the team to a 4A state title and the first undefeated season in school history at 27-0, finishing No. 25 in the ESPN rankings ... Started every game of her high school basketball career ... Received two varsity letters in cross country and two in track and field ... Won the Minds in Motion Scholar Award and the Scholar Athlete Award at North Point ... Riverdale Baptist Distinguished Honor Roll as a senior, North Point Highest Honors and Honor Roll the prior three years ... Member of the National Honor Society ... Three-year WNBA veteran Tianna Hawkins also attended Riverdale Baptist.

Personal: Full name is Khaila Alese Prather ... Name is pronounced KAY-Luh PRAY-Thur ... Nicknames are "KP" and "KK" ... Born June 21, 1996 ... Parents are Craig and Susan Prather ... Has an older brother, Craig, Jr. ... Father is a captain in the U.S. Navy and played basketball at the U.S. Naval Academy, where he was a teammate of eventual NBA Hall of Famer David Robinson on the 1986-87 team that went 30-5 ... Career goal is to be a pediatrician ... Enjoys writing poetry and reading ... Athletic role models are Elena Delle Donne of the Washington Mystics and Candace Parker of the Los Angeles Sparks.

CARE	ER STAT	TISTIC	S		Total			3-Poi	int		Free	Throw	s		Reb	ounds	;						Sco	ring
Year	GP G	S Min	Avg	FG	FGA	Pct	FG	FGA	Pct	FT	FTA	Pct	Off	Def	Tot	Avg	PF	FO	Ast	ТО	Blk	Stl	Pts	Avg
2014-15	33 0	393	11.9	22	69	.319	0	0	.000	17	36	.472	41	64	105	3.2	61	0	7	30	15	11	61	1.8
2015-16	33 2	351	10.6	24	67	.358	0	0	.000	14	35	.400	38	50	88	2.7	48	0	5	40	9	16	62	1.9
2016-17	27 0	220	8.1	12	43	.279	0	0	.000	9	26	.346	41	26	67	2.5	36	1	1	19	6	11	33	1.2
2017-18	DNP																							
2018-19	16 1	175	10.9	13	27	.481	0	0	.000	9	18	.500	16	20	36	2.3	25	0	5	8	5	6	35	2.2
TOTAL	109 3	1139	10.4	71	206	.345	0	0	.000	49	115	.426	136	160	296	2.7	170	1	18	97	35	44	191	1.8





REBECCA RIPLEY

REDSHIRT FRESHMAN | GUARD/FORWARD | 6-0

Stratham, N.H. | New Hampton School

- Missed last season after having surgery on Nov. 22, 2017 for a lower extremity injury
- The first player from New England whom Meier has signed in her tenure at Miami
- Can stretch the floor with her shooting range and brings physicality to the guard/forward spot
- Relentless competitor on the glass who rebounds well

As a Freshman (2017-18): Redshirted due to lower extremity injury.

High School: Graduated from New Hampton School ... Ranked by ProspectsNation.com as a four-star recruit and the No. 125 player in the nation, including No. 21 among wings ... Four-year high school starter competed in the 2017 Rose Classic and was a McDonald's All-American Game nominee ... Averaged 20.0 points, 10.0 rebounds and 2.0 assists per game as a senior ... Garnered MVP honors and All-NEPSAC distinction for the second year in a row ... Aided her team to a 20-7 record and a berth in the NEPSAC AA championship game ... Named the New Hampshire Gatorade Player of the Year as a junior ... Posted 15.2 points, 10.5 points,

1.9 assists and 1.3 blocks per game ... Helped her team to a 21-7 mark and a NEPSAC AA semifinals appearance ... Averaged 15.0 points and 9.0 rebounds per game as a sophomore ... Logged 13.0 points and 8.0 rebounds an outing during her freshman season ... Member of the high honor roll her final three years of high school ... For her AAU basketball, played with the New York Gauchos on the Nike EYBL circuit ... Current NBA players Tyler Lydon and Noah Vonleh also attended New Hampton, as did former NBA players Rashad McCants and Darius Songaila, two-time MLB All-Star Roberto Hernandez, former U.S. Supreme Court justice Nathan Clifford and three ex-governors.

Personal: Full name is Rebecca Rae Ripley ... Goes by Becca ... Born Nov. 11, 1998 ... Parents are Jen and Bill Ripley ... Mother, a teacher, played Division III basketball at UMass Dartmouth ... Has an older brother, Neil ... Intends to major in marketing ... Career goal is to own a business or work at a large corporation ... Enjoys surfing, swimming and doing community service ... Favorite athlete is LeBron James because of his relentlessness, effort

Opposition at FIU Stephen F. Austin . Hartford Nebraska Temple at Purdue New Orleans MD Eastern Shor vs. Vanderbilt vs. Alabama 0 0 2 Florida A&M Central Michigan Virginia Tech at Wake Forest Clemson at Duke North Carolina 0 at Syracuse Boston College at Florida State Virginia Notre Dame at Pittsburgh at Louisville 0 0 Florida State

Ripley Season / Career Highs

Season: 3*, vs. Florida A&M, 12/28/18 Career: 3*, vs. Florida A&M, 12/28/18 1, vs. North Carolina, 1/20/19

Season: 2*, vs. Clemson, 11/10/19 Career: 2*, vs. Clemson, 11/10/19 2, vs. Clemson, 11/10/19

Assists

Season: 1, at FIU, 11/6/18 Career: 1, at FIU, 11/6/18

Steals Career: N/A **Blocked Shots**

Career: N/A

Field Goals Made Season: 1*, vs. Florida A&M, 12/28/18 Career: 1*, vs. Florida A&M, 12/28/18

N/A

Field Goal Attempts Season: 4, at FIU, 11/6/18

Career: 4, at FIU, 11/6/18 3, at Pittsburgh, 2/10/19 ACC: Free Throws Made

Season: 2, vs. Nebraska, 11/23/18 Career: 2, vs. Nebraska, 11/23/18 ACC: 1, vs. North Carolina, 1/20/19

Free Throw Attempts Season: 2*, vs. North Carolina, 1/20/19 Career: 2*, vs. North Carolina, 1/20/19

ACC: 2, vs. North Carolina, 1/20/19
3-Point Field Goals Made Season: 1*, vs. Florida A&M, 12/28/18 Career: 1*, vs. Florida A&M, 12/28/18

N/A

3-Point Field Goals Attempts

Season: 3, at FIU, 11/6/18 Career: 3, at FIU, 11/6/18 2, at Pittsburgh, 2/10/19

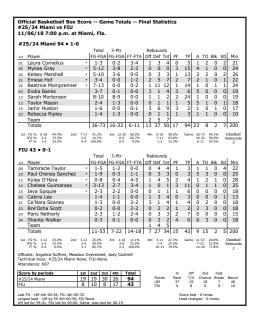
Minutes

Season: 10, at FIU, 11/6/18 Career: 10, at FIU, 11/6/18 3, at Pittsburgh, 2/10/19

* Recorded more than once with most recent listed

and ability ... Best sports memory is defeating the top team her league. Worcester Academy, to reach the championship game as a senior ... Chose Miami because of its location, the quality of the ACC and the coaching staff, with whom she formed a great bond ... Committed to Miami over Ohio State, St. John's and Syracuse.

CAREE	ER S	TAT	ISTIC	s		Total			3-Poi	int		Free	Throw	s		Reb	ounds	;						Sco	oring
Year	GF	GS	Min	Avg	FG	FGA	Pct	FG	FGA	Pct	FT	FTA	Pct	Off	Def	Tot	Avg	PF	FO	Ast	TO	Blk	Stl	Pts	Avg
2017-18	DN	P																							
2018-19	14	0	50	3.6	4	14	.286	4	10	.400	3	4	.750	1	5	6	0.4	7	0	1	7	0	1	15	1.1
TOTAL	14	0	50	3.6	4	14	.286	4	10	.400	3	4	.750	1	5	6	0.4	7	0	1	7	0	1	15	1.1



	_							_						
Official Basketball Box : Stephen F. Austin vs #2				als Fi	nal :	Stat	ıstı	CS						
11/09/18 11:00 a.m. a				Coral G	able	s, F	la.							
Stephen F. Austin 60 •	0-1													
		Total	3-Ptr			ound								
** Player				FT-FTA		Def :		PF	TP		TO		Stl	Min
32 Imani Johnson	f	3-7	1-2	0-0	0	1	1	3	7	2	2	0	0	15
03 Chanell Hayes	9	6-10	6-8	0-0	0	2	4	1	19	1	2	0	2	29 17
13 Stephanie Visscher	9	1-1	0-0	0-0	0	1	3	1	2	1	0	0	0	21
14 Marissa Banfield 23 Rilev Harvev	9	0-3	0-2	2-2	2	3	5	3	2	4	2	0	5	30
23 Riley Harvey 01 Brigenne Burns	9	2-4	2-3	0-0	1	0	1	1	6	3	0	0	1	15
01 Brioenne Burns 02 Alvssa Mavfield		0-0	0-0	0-0	0	0	0	0	0	0	1	0	0	3
10 BriAnna Mitchell		1-5	0-0	0-0	1	1	2	2	2	3	2	0	1	17
11 Heaven Hamling		4-9	3-7	4-4	3	0	3	4	15	1	4	0	0	21
12 Kia Fisker		0-0	0-0	0-0	0	0	0	1	0	0	0	0	0	2
21 Aivana Johnson		1-3	0-0	0-0	1	1	2	0	2	0	2	0	0	13
33 Aalivah Johnson		2-4	0-1	1-1	1	4	5	3	5	0	1	0	0	17
Team		~ -	0.1		ô	1	1	-			•		-	
Totals		20-55	12-26	8-9	11	17	28	20	60	17	20	0	9	200
1st - FG %: 6-15 40.0% 2nd:	5-12	41.7%	3rd: 3-13	23.1%	٠	6-15		0.056		e: 20-		6.4%		Deadbai
3FG %: 6-15 40.0% 2nd: 3FG %: 4-8 50.0% FT %: 0-0 0.0%	5-12 4-7 0-0	41.7% 57.1% 0.0%	3rd: 3-13 2-5 2-2	40.0% 100.0%	4th:	6-15 2-6 6-7	33	1.0% 3.3% 5.7%	Gam	12- 8-	26 4	6.2% 8.9%		ebound 0
#25/24 Miami 81 • 2-0														
#25/24 Maili 61 • 2-0		Total	3-Ptr		Dat	nound	te							
Player		FG-FGA	FG-FGA	FT-FTA	Off	Def :	Tot	PF	TP	A	то	Blk	StI	Min
21 Emese Hof	- 1	3-4	0-0	0-2	2	5	7	2	6	2	2	- 5	1	26
32 Beatrice Mompremier	- 1	6-10	0-0	2-4	1	6	7	3	14	0	3	1	2	21
1 Laura Cornelius	g	3-7	3-6	0-0	1	0	1	2	9	8	2	0	1	27
s Mykea Grav	a	9-15	5-8	2-2	0	3	3	1	25	3	1	0	0	29
20 Kelsey Marshall	9	3-6	2-4	0-0	1	3	4	0	8	3	2	0	2	27
3 Endia Banks		1-1	1-1	0-0	0	1	1	1	3	2	0	0	0	12
12 Sarah Mortensen		2-2												
			1-1	1-2	0	3	3	4	6	1	0	0	1	16
		2-4	0-1	1-2 3-5	0	3	3	4	6 7	1 2	4		2	28
ıs Jamir Huston		2-4 1-2	0-1 0-0	3-5 1-2	0 2 0	3 0	3 5 0	3	6 7 3	2	4	0	2	28
3 Jamir Huston 3 Rebecca Ripley		2-4	0-1	3-5	0 2 0	3 0 0	3 5 0	4	6 7	2	2	0	2	28
5 Jamir Huston 3 Rebecca Ripley Team		2-4 1-2 0-2	0-1 0-0 0-1	3-5 1-2 0-0	0 2 0 0 3	3 0 0	3 5 0 0 4	4 3 3 1	6 7 3 0	1 0	4 2 0 1	0 0 0	2	28 8 6
3 Jamir Huston 3 Rebecca Ripley		2-4 1-2 0-2	0-1 0-0	3-5 1-2	0 2 0	3 0 0	3 5 0	4 3 3 1	6 7 3	1 0	2	0	2	28 8 6
Is Jamir Huston Rebecca Ripley Team Totals	8-18	2-4 1-2 0-2 30-53	0-1 0-0 0-1 12-22	3-5 1-2 0-0 9-17	0 2 0 0 3	3 0 0 1 25	3 5 0 0 4 35	4 3 3 1	6 7 3 0	2 1 0	4 2 0 1 17	0 0 0 0	2 2 0	28 8 6 200
Samir Huston Rebecca Ripley Team Totals	5-11	2-4 1-2 0-2 30-53	0-1 0-0 0-1 12-22 3rd: 7-12	3-5 1-2 0-0 9-17 58.3%	0 2 0 0 3	3 0 0 1 25	3 0 0 4 35	4 3 3 1 20	6 7 3 0	2 1 0 22 e: 30-	4 2 0 1 17	0 0 0 0 0	2 2 0	28 8 6 200 Deadba
Samir Huston Rebecca Ripley Team Totals S0.0% 2nd: 3FG %: 4-5 80.0%	5-11 0-0	2-4 1-2 0-2 30-53 44.4% 45.5% 0.0%	0-1 0-0 0-1 12-22 3rd: 7-12 3-4 2-2	3-5 1-2 0-0 9-17	0 2 0 0 3	3 0 0 1 25	3 0 0 4 35	4 3 3 1	6 7 3 0	2 1 0	4 2 0 1 17	0 0 0 0	2 2 0	28 8 6 200
Jamir Huston	5-11 0-0 thy Br	2-4 1-2 0-2 30-53 44.4% 45.5% 0.0% yant, Line	0-1 0-0 0-1 12-22 3rd: 7-12 3-4 2-2	3-5 1-2 0-0 9-17 58.3% 75.0% 100.0%	0 2 0 0 3	3 0 0 1 25	3 0 0 4 35	4 3 3 1 20	6 7 3 0	2 1 0 22 e: 30-	4 2 0 1 17	0 0 0 0 0	2 2 0	28 8 6 200 Deadba
Jamir Huston	5-11 0-0 thy Br	2-4 1-2 0-2 30-53 44.4% 45.5% 0.0% yant, Line	0-1 0-0 0-1 12-22 3rd: 7-12 3-4 2-2	3-5 1-2 0-0 9-17 58.3% 75.0% 100.0%	0 2 0 0 3	3 0 0 1 25	3 0 0 4 35	4 3 3 1 20	6 7 3 0	2 1 0 22 e: 30-	4 2 0 1 17	0 0 0 0 0	2 2 0	28 8 6 200 Deadba
15 Jamir Huston 22 Rebecca Ripley Team Totals 13 **F 0 %: 8-10 80.0% 2nd: 35°G %: 4-5 80.0% 2nd: 75 %: 25°G **Houston Service	5-11 0-0 thy Br	2-4 1-2 0-2 30-53 44.4% 45.5% 0.0% yant, Line ne. #25/2	0-1 0-0 0-1 12-22 3rd: 7-12 3-4 2-2 da Miles 4 Miami-l	3-5 1-2 0-0 9-17 58.3% 75.0% 100.0%	0 2 0 0 3	3 0 0 1 25	3 0 0 4 35	4 3 3 1 20 3.8%	6 7 3 0 81 Gam	2 1 0 22 e: 30- 12- 9-1	4 2 0 1 17	0 0 0 0 6 6.6% 4.5% 2.9%	2 2 0	28 8 6 200 Deadba
15 Amir Huston	5-11 0-0 thy Br in-No	2-4 1-2 0-2 30-53 44.4% 45.5% 0.0% yant, Line ne. #25/2 2nd 3re	0-1 0-0 0-1 12-22 3rd: 7-12 3-4 2-2 da Miles 14 Miami-l	3-5 1-2 0-0 9-17 58.3% 75.0% 100.0%	0 2 0 0 3	3 3 0 0 1 25 7-13 0-2 5-10	3 5 0 0 4 35	4 3 3 1 20 8.8%	6 7 3 0 81 Gam	2 1 0 22 e: 30- 12- 9-1	4 2 0 1 17 53 5 22 5 7 5	0 0 0 0 6 6.6% 4.5% 2.9%	2 2 0	28 8 6 200 Deadba ebound 4
15 Jamir Huston 22 Rebecca Ripley Team Totals 18 + FG %: 8-10 80.0% 2nd: 35'G %: 4-5 80.0% 2nd: 55'G %: 4-5 80.0% 2nd: 55'G %: 4-5 80.0% 2nd: 18 + FG %: 8-10 80.0% 2nd: 18 + FG %: 8-	5-11 0-0 thy Br tin-No	2-4 1-2 0-2 30-53 44.4% 45.5% 0.0% yant, Line ne. #25/2 2nd 3rc 14 10	0+1 0+0 0+1 12-22 3rd: 7-12 3-4 2-2 da Miles 4 Miami-l	3-5 1-2 0-0 9-17 58.3% 75.0% 100.0% None.	0 2 0 0 3	3 0 0 1 25 7-13 0-2 5-10	3 5 0 0 4 35	4 3 3 1 20 8.8% 0.0%	6 7 3 0 81 Gam	2 1 0 22 e: 30- 12- 9-1	4 2 0 1 17 53 52 22 57 7 5	0 0 0 0 0 6 6.6% 4.5%	2 2 0 111	28 8 6 200 Deadba ebound 4
15 Jamir Huston 28 Rebecca Ripley Team Totals 1st - FG %: 8-10 80.0% 2nd: 3FG %: 4-5 80.0%	5-11 0-0 thy Br in-No	2-4 1-2 0-2 30-53 44.4% 45.5% 0.0% yant, Line ne. #25/2 2nd 3re	0+1 0+0 0+1 12-22 3rd: 7-12 3-4 2-2 da Miles 4 Miami-l	3-5 1-2 0-0 9-17 58.3% 75.0% 100.0%	0 2 0 0 3	3 0 0 1 25 7-13 0-2 5-10	3 5 0 0 4 35	4 3 3 1 20 8.8% 0.0%	6 7 3 0 81 Gam	2 1 0 22 e: 30- 12- 9-1	4 2 0 1 17 53 5 22 5 7 5	0 0 0 0 6 6.6% 4.5% 2.9%	2 2 0 111	28 8 6 200 Deadba ebound 4
15 Jamir Huston 23 Rebecca Ripley Team Totals 1st - F0 %: 8-10 80.0% 2nd: 390 %: 4-5 80.0% 2nd: 910 %: 4-5 80.0% 2nd: 1st - F0 %: 9-10 80.0% 2	5-11 0-0 thy Br cin-No 1st 16 22	2-4 1-2 0-2 30-53 44.4% 45.5% 0.0% yant, Line ne. #25/2 2nd 3rc 14 10 21 19	0-1 0-0 0-1 12-22 3rd: 7-12 3-4 2-2 da Miles 4 Miami-l	3-5 1-2 0-0 9-17 58.3% 75.0% 100.0% None.	0 2 0 0 3	3 0 0 1 25 7-13 0-2 5-10	3 5 0 0 4 35	4 3 3 1 20 3.8% 0.0% 0.0%	6 7 3 0 81 Gam	2 1 0 22 e: 30-1 12-1 9-1	4 2 0 1 17 17 2nd hance 8 9	0 0 0 0 0 6 6.6% 4.5% 2.9%	2 2 0 111	28 8 6 200 Deadba ebound 4
15 Jamir Huston 22 Rebecca Ripley Team Totals 1st - F0 st - 8.10 - 80.0% - 2nd: 376 %: 4.5 - 80.00% - 2nd: 576 %: 2.5 - 40.00% Ff %: 3.5 - 40.00%	5-11 0-0 thy Br in-No 1st 16 22	2-4 1-2 0-2 30-53 44.4% 45.5% 0.0% yant, Line ne. #25/2 2nd 3rc 14 10 21 19	0-1 0-0 0-1 12-22 3rd: 7-12 3-4 2-2 3a Miles 4 Miami-l 1 4th 1 20 1 19	3-5 1-2 0-0 9-17 58.3% 75.0% 100.0% None.	0 2 0 0 3	3 0 0 1 25 7-13 0-2 5-10	3 5 0 0 4 35	4 3 3 1 20 3.8% 0.0% 0.0%	6 7 3 0 81 Gam	2 1 0 22 e: 30-1 12- 9-1	4 2 0 1 17 17 2nd hance 8 9	0 0 0 0 0 6 6.6% 4.5% 2.9%	2 2 0 111	28 8 6 200 Deadba ebound 4

	rtford 62 • 1-2														
на	rtford 62 • 1-2		Total	3-Ptr		Reh	noun	ds							
	Player		FG-FG	A FG-FGA	FT-FTA	Off	Def	Tot	PF	TP	А	то	Blk	SH	Min
10	Ella Awobaio	f	0-8	0-2	0-0	1	2	3	5	0	1	2	0	1	27
02	Sierra DaCosta	g	9-12		2-4	2	2	4	1	24	0	3	0	2	33
04	Jade Young	g	2-9	0-3	0-0	2	2	4	3	4	2	2	0	4	28
OS.	Lindsey Abed	9	6-10	4-6	2-4	1	1	2	2	18	4	2	0	2	38
13	Kelly Douglass	9	2-8	1-5	2-2	0	2	2	1	7	1	2	0	1	35
01	Jordan McLemore		0-3	0-2	0-0	0	2	2	1	0	1	2	1	1	13
03	Jada Lucas		0-0	0-0	0-0	0	0	0	1	0	0	0	0	0	1
12	Lawrencia Moten		0-0	0-0	0-0	0	1	1	0	0	0	0	2	0	3
32	Jabria Ingram		3-6	1-2	0-0	0	0	0	2	7	1	0	0	0	16
40	Sierra Smith		1-3	0-0	0-0	0	0	0	2	2	0	0	0	0	6
	Team					3	3	6				2			
	Totals		23-59	10-25	6-10	9	15	24	18	62	10	15	3	11	200
	- FG %: 5-16 31.3% 2nd	: 6-16	37 5%	3nt: 7:19	46.7%		5:17		7%						Seadba
	3FG %: 1-3 33.3% FT %: 0-0 0.0%	3-7 0-0	42.9%	5-10 1-2	50.0%	4th:	1:5 5:8	21	1.0% 2.5%	Gam	10- 6-1	25 4	9.0% 0.0% 0.0%		
	3FG %: 1-3 33.3% FT %: 0-0 0.0% 5/24 Miami 75 ● 3-	3-7 0-0	42.9% 0.0%	5-16 1-2	50.0%		1-5 5-8	63	0.0%	Gam	10-	25 4	0.0%		ebound
#2	5/24 Miami 75 • 3-	3-7 0-0	42.9% 0.0% Total	5-16 1-2 3-Ptr	50.0% 50.0%	Ret	1-5 5-8	ds .	1.0% 2.5%		10- 6-1	25 4 10 6	0.0% 0.0%	R	ebound 2
#2	5/24 Miami 75 • 3-	3-7 0-0	42.9% 0.0% Total FG-FG	3-Ptr A FG-FGA	50.0% 50.0%	Reb	1-5 5-8 oun Def	ds Tot	0.0% 2.5% PF	TP	10- 6-1	25 4 10 6	0.0% 0.0%	Sti	ebound 2 Min
#2	5/24 Miami 75 • 3- Player Emese Hof	3-7 0-0 0	42.9% 0.0% Total FG-FG 10-12	3-Ptr A FG-FGA 2 0-0	50.0% 50.0% FT-FTA 1-2	Reb Off	ooun Def	ds Tot	PF 2	TP 21	A 1	TO 5	0.0% 0.0% Blk	Sti 1	Min 30
#2 #2 21 32	5/24 Miami 75 • 3- Player Emese Hof Beatrice Mompremier	3-7 0-0 0	Total FG-FG 10-12 8-15	3-Ptr A FG-FGA 2 0-0 0-0	50.0% 50.0% FT-FTA 1-2 3-6	Ret Off 3 4	noun Def 4	ds Tot 7	PF 2 1	TP 21 19	A 1 3	TO 5	0.0% 0.0%	Sti 1	Min 30 26
#2 #8 21 32 01	FT %: 0-0 0.0% 5/24 Miami 75 • 3-1 Player Emese Hof Beatrice Mompremier Laura Cornelius	3-7 0-0 0 f	42.9% 0.0% Total FG-FG 10-12 8-15 2-5	3-Ptr A FG-FGA 2 0-0 0-0 2-5	50.0% 50.0% FT-FTA 1-2 3-6 0-2	Ret Off 3 4	1.5 5.8 noun Def 4 9	ds Tot 7 13	PF 2 1 4	TP 21 19 6	A 1 3 6	TO 5 3 3	Blk 1 0.0%	Sti 1 1 1	Min 30 26 34
#2 21 32 01 05	F7 %: 0-0 0.0% 5/24 Miami 75 • 3-i Player Emese Hof Beatrice Mompremier Laura Cornelius Mykea Gray	3-7 0-0 0 f f g	Total FG-FG 10-12 8-15 2-5 0-4	3-Ptr A FG-FGA 2 0-0 0-0 2-5 0-2	FT-FTA 1-2 3-6 0-2 0-0	Ret Off 3 4 1	1.5 5.8 noun Def 4 9 2	ds Tot 7 13 3	PF 2 1 4 2	TP 21 19 6	A 1 3 6 4	TO 5 3 3 3 3	0.0% 0.0% Blk 1 1 0	Stl 1 1 1 1 1 1	Min 30 26 34 20
#2 21 32 01 05 20	FT %: 0-0 0.0% 5/24 Miami 75 • 3- Player Emese Hof Beatrice Mompremier Laura Cornelius Mykea Gray Kelsey Marshall	3-7 0-0 0 f	Total FG-FG 10-12 8-15 2-5 0-4 1-6	3-Ptr A FG-FGA 2 0-0 0-0 2-5 0-2 1-5	FT-FTA 1-2 3-6 0-2 0-0 0-0	Reb Off 3 4 1 0	00un Def 4 9 2 0	ds Tot 7 13 3 0 2	PF 2 1 4 2 1	TP 21 19 6 0	A 1 3 6 4 2	TO 5 3 3 0	0.0% 0.0% Blk 1 1 0 0	Sti 1 1 1 1 0	Min 30 26 34 20 26
#2 21 32 01 05 20	FT %: 0-0 0.0% 5/24 Miami 75 • 3-1 Player Emese Hof Beatrice Mompremier Laura Cornelius Mykea Gray Kelsey Marshall Endia Banks	3-7 0-0 0 f f g	Total FG-FG 10-12 8-15 2-5 0-4 1-6 4-5	3-Ptr A FG-FGA 2 0-0 0-0 2-5 0-2 1-5 0-0	FT-FTA 1-2 3-6 0-2 0-0	Ret Off 3 4 1 0 0	00un Def 4 9 2 0 2	ds Tot 7 13 3 0 2	PF 2 1 4 2 1 0	TP 21 19 6 0 3 11	A 1 3 6 4 2 5	TO 5 3 3 3 0 1	0.0% 0.0% Blk 1 1 0	Sti 1 1 1 1 0 1 1	Min 30 26 34 20 26 20
#2 21 32 01 05 20 03 12	FT %: 0-0 0.0% 5/24 Miami 75 • 3-i Player Emese Hof Beatrice Mompremies Laura Cornelius Mykea Gray Kelsey Marshall Endla Banks Sarah Mortensen	3-7 0-0 0 f f g	Total FG-FG 10-12 8-15 2-5 0-4 1-6 4-5 2-3	3-Ptr A FG-FGA 2 0-0 0-0 2-5 0-2 1-5 0-0 2-3	50.0% 50.0% FT-FTA 1-2 3-6 0-2 0-0 0-0 3-4 0-0	Reb Off 3 4 1 0	1.5 5.8 00un Def 4 9 2 0 2 6	ds Tot 7 13 3 0 2 7	PF 2 1 4 2 1	TP 21 19 6 0 3 11 6	A 1 3 6 4 2	TO 5 3 3 0	0.0% 0.0% 0.0% 0.0%	Stl 1 1 1 1 0 1 1 1 1 1 1 1 1 1 1 1 1 1 1	Min 30 26 34 20 26 20 19
#2 21 32 01 05 20 03 12	FT%: 00 0.0% 5/24 Miami 75 • 3- Player Emese Hof Beatrice Mompremier Laura Cornelius Mykea Gray Kelsey Marshall Endia Banks Sarah Mortensen Taylor Mason	3-7 0-0 0 f f g	Total FG-FG 10-12 8-15 2-5 0-4 1-6 4-5	3-Ptr A FG-FGA 2 0-0 0-0 2-5 0-2 1-5 0-0	50.0% 50.0% FT-FTA 1-2 3-6 0-2 0-0 0-0 3-4	Reb Off 3 4 1 0 0 1	00un Def 4 9 2 0 2	ds Tot 7 13 3 0 2	PF 2 1 4 2 1 0 1	TP 21 19 6 0 3 11	A 1 3 6 4 2 5	TO 5 3 3 3 0 1 1	0.0% 0.0% 0.0% 0.0%	Sti 1 1 1 1 0 1 1	Min 30 26 34 20 26 20
#2 21 32 01 05 20 03 12	FT %: 0-0 0.0% 5/24 Miami 75 • 3-i Player Emese Hof Beatrice Mompremies Laura Cornelius Mykea Gray Kelsey Marshall Endla Banks Sarah Mortensen	3-7 0-0 0 f f g	Total FG-FG 10-12 8-15 2-5 0-4 1-6 4-5 2-3 3-5	3-Ptr A FG-FGA 2 0-0 0-0 2-5 0-2 1-5 0-0 2-3 0-0	50.0% 50.0% FT-FTA 1-2 3-6 0-2 0-0 0-0 3-4 0-0 2-2	Reti Off 3 4 1 0 0 1	1.5 5-8 00un Def 4 9 2 0 2 6 1	ds Tot 7 13 3 0 2 7 1	PF 2 1 4 2 1 0 1 0	TP 21 19 6 0 3 11 6 8	A 1 3 6 4 2 5 1	TO 5 3 3 0 1 1 2	8lk 1 1 0 0 0 0	Sti 1 1 1 1 1 1 1 1 1 1 1 1 1 1 1 1 1 1 1	Min 30 26 34 20 26 20 19 23
#2 21 32 01 05 20 03 12	FT%: 00 0.0% 5/24 Miami 75 • 3- Player Emese Hof Beatrice Mompremier Laura Cornelius Mykea Gray Kelsey Marshall Endia Banks Sarah Mortensen Taylor Mason Jamir Huston	3-7 0-0 0 f f g	Total FG-FG 10-12 8-15 2-5 0-4 1-6 4-5 2-3 3-5	3-Ptr A FG-FGA 2 0-0 2-5 0-2 1-5 0-0 2-3 0-0	50.0% 50.0% FT-FTA 1-2 3-6 0-2 0-0 0-0 3-4 0-0 2-2	Ret Off 3 4 1 0 0 1 1 2	00un Def 4 9 2 0 2 6 1 2	ds Tot 7 13 3 0 2 7 1 3 2	PF 2 1 4 2 1 0 1 0	TP 21 19 6 0 3 11 6 8	A 1 3 6 4 2 5 1	TO 5 3 3 3 0 1 1 2 0	8lk 1 1 0 0 0 0	Sti 1 1 1 1 1 1 1 1 1 1 1 1 1 1 1 1 1 1 1	Min 30 26 34 20 26 20 19 23 2
#2 21 32 01 05 20 03 12 13 15	Ff%: 0-0 0.0% 75 / 24 Miami 75 • 3- Player Emese Hof Beatrice Mompremier Laura Cornelius Mykea Gray Kelsey Marshall Endia Banks Sarah Mortensen Taylor Mason Jamir Huston Team Totals 70 %: 5-15 31.3% 30 %: 1-5 20.0% Tf %: 2-4 20.0%	3-7 0-0 0 f f g g g g	70tal FG-FG 10-12 8-15 2-5 0-4 1-6 4-5 2-3 3-5 0-1 30-56	3-Ptr A FG-FGA 2 0-0 0-0 2-5 0-0 0-0 2-3 0-0 0-0 3-11-11-13-13-13-13-13-13-13-13-13-13-13	FT-FTA 1-2 3-6 0-2 0-0 0-0 3-4 0-0 2-2 1-2 10-18 50.0%	Reb Off 3 4 1 0 0 1 0 1 2 2 14	1-5 5-8 00um Def 4 9 2 0 2 6 1 2 0 3	ds Tot 7 13 3 0 2 7 1 3 2 5 4 3	PF 2 1 4 2 1 0 0 0	TP 21 19 6 0 3 11 6 8 1	A 1 3 6 4 2 5 1 0	TO 5 3 3 3 0 1 1 2 0 0 18 556 55 5 5 5 5 5 5 5 5 5 5 5 5 5 5 5 5	Blk 1 1 0 0 0 0 0 0	Sti 1 1 1 1 1 1 1 1 1 1 1 1 7 7	Min 30 26 34 20 26 20 19 23 2
#2 21 32 01 05 20 12 13 15 1st Offfic Tech	FTN: 00 00% 5/24 Miami 75 • 3- Player Emese Hof Beatrice Mompremiet Laura Cornelius Mykea Gray Kelsey Marshall Fardia Banks Sarah Mortensen Taylor Masson Team Totals - 150 1 20% - 150 20% - 170 1 2	3-7 0-0 0 f f g g g g	42.9% 0.0% Total FG-FG 10-12 8-15 2-5 0-4 1-6 4-5 2-3 3-5 0-1 30-56 50.0% 33.3% 75.0% tt, Dean 24 Miam	3-Ptr A FG-FGA 2 0-0 0-0 2-5 0-2 1-5 0-0 2-3 0-0 0-0 5 5-15 3rd: 11-1 2-4 3-6 ana Jackson i-None.	50.0% 50.0% 50.0% 1-2 3-6 0-2 0-0 3-4 0-0 2-2 1-2 10-18 50.0%	Reb Off 3 4 1 0 0 1 0 1 2 2 14	1-5 5-8 000un Def 4 9 2 0 2 6 1 2 0 3 29	ds Tot 7 13 3 0 2 7 1 3 2 5 4 3	PF 2 1 4 2 1 0 0 1 1 1 1 1 1 1 1 1 1 1 1 1 1 1 1	TP 21 19 6 0 3 11 6 8 1 75 Game	A 1 3 6 4 2 5 1 0 0	TO 5 3 3 3 0 1 1 2 0 18 56 5 5 1 1 8 5 5 6 5 5 1 1 1 8 5 5 6 5 5 1 1 1 1 1 1 1 1 1 1 1 1 1 1 1	0.0% 0.0% Blk 1 1 0 0 0 0 0 0 0 0 0 0 3.6%	Stl 1 1 1 1 1 1 1 1 1 1 1 1 1 1 1 1 1 1 1	Min 30 26 34 20 26 20 19 23 2
#2 21 32 01 05 20 03 12 13 15 ist Office Tech Atter	File: 06 0.0% \$\) \$75.42 Miami 75 • 3-1 Player Emese Hof Beatrice Mompremiet Laura Cornelius Mykea Gray Mykea	3-7 0-0 0 f f g g g g g	Total FG-FG 10-1: 8-15 2-5 0-4 1-6 4-5 2-3 3-5 0-1 30-5/4 Miam	3-Ptr A FG-FGA 2 0-0 0-0 2-5 0-2 1-5 0-0 0-0 0-0 5 5-15 3rd: 11-1 2-4 3-6 ana Jackson i-None.	50.0% 50.0% 50.0% FT-FTA 1-2 3-6 0-2 0-0 0-0 3-4 0-0 2-2 1-2 10-18 50.0%	Reb Off 3 4 1 0 0 1 0 1 2 2 14	1-5-8 5-8 5-8 5-8 5-8 6-14 9 2 0 2 6 1 2 0 3 3 29 8-14 1-3 2-4	ds Tot 7 13 3 0 2 7 1 3 2 5 4 3 5 5 6	PF 2 1 4 2 1 0 0 111 11 11 11 11 11 11 11 11 11 11	TP 21 19 6 0 3 11 6 8 1 75 Game	A 1 3 6 4 2 5 1 0 0 0	TO 5 3 3 3 0 1 1 2 0 18 56 55 18 5 2 2 nd	0.0% 0.0% Blk 1 1 0 0 0 0 0 0 0 0 0 0 0 0 0 0 0 0 0	Stl 1 1 1 1 1 1 1 1 1 1 1 1 1 1 1 1 1 1 1	Min 30 26 34 20 26 20 19 23 2 2 200 Deadbal sebound 5
#2 21 32 01 05 20 03 12 13 15 1st Office Tech	FTN: 00 00% 5/24 Miami 75 • 3- Player Emese Hof Beatrice Mompremiet Laura Cornelius Mykea Gray Kelsey Marshall Fardia Banks Sarah Mortensen Taylor Masson Team Totals - 150 1 20% - 150 20% - 170 1 2	3-7 0-0 0 f f g g g g	Total FG-FG 10-12 8-15 2-5 0-1 1-6 4-5 2-3 30-5 (53.3% 75.0% 2-4 Miam 2nd 315 2	3-Ptr A FG-FGA 2 0-0 0-0 2-5 0-2 1-5 0-0 2-3 0-0 0-0 5 5-15 3rd: 11-1 2-4 3-6 ana Jackson i-None.	50.0% 50.0% 50.0% 1-2 3-6 0-2 0-0 3-4 0-0 2-2 1-2 10-18 50.0%	Reb Off 3 4 1 0 0 1 0 1 2 2 14	1-5 5-8 000un Def 4 9 2 0 2 6 1 2 0 3 29	ds Tot 7 13 3 0 2 7 1 3 2 5 5 4 3 3 5 5 5	PF 2 1 4 2 1 0 0 1 1 1 1 1 1 1 1 1 1 1 1 1 1 1 1	TP 21 19 6 0 3 11 6 8 1 75 Game	A 1 3 6 4 2 5 1 0 0 0	TO 5 3 3 3 0 1 1 2 0 18 56 5 5 1 1 8 5 5 6 5 5 1 1 1 8 5 5 6 5 5 1 1 1 1 1 1 1 1 1 1 1 1 1 1 1	0.0% 0.0% Blk 1 1 0 0 0 0 0 0 0 0 0 0 0 0 0 8 3.6% 8 3.3% 8 8 8 8 8 8 8 8 8 8 8 8 8 8 8 8 8 8 8	Still 1 1 1 1 1 1 1 1 1 1 1 1 1 1 1 1 1 1	Min 30 26 34 20 26 20 19 23 2

	/15/18 7:00 p.m. at		sco Cen	ter Co	oral Ga	bles,	Fla								
#1	9 Marquette 55 • 3-1	1	Total	3-Ptr		Dah	nun	de							
	Player			FG-FGA					PF	TP		то.	Blk	Sti	Min
12	Erika Davenport	f	6-9	0-1	3-4	5	2	7	4	15	1	2	0	3 3	34
01	Danielle King		4-14	2-7	0-0	2	2	4	1	10	2	1	0	4	35
15	Natisha Hiedeman	9	3-11	2-7	1-4	0	8	8	3	9	3	2	1	3	28
11	Allazia Blockton	9	2-14	1-6	2-2	2	3	5	3	7	3	2	0	0	28
15	Amani Wilhorn	9	1-9	0-2	2-2	1	2	3	4	4	1	2	0	2	30
20	Altia Anderson	9	0-0	0-2	0-0	1	1	2	0	0	0	0	1	0	2
24	Selena Lott		0-0	0-0	1-4	1	0	1	1	1	2	0	0	0	15
20	Isabelle Spingola		1-3	0-2	0-0	0	2	2	0	2	0	0	0	1	11
12	Lauren Van Kleunen		3-9	1-4	0-2	2	2	4	2	7	1	0	0	0	17
	Team		1	- "		2	3	5	-	- 1	•			_	
	Totals		20-70	6-30	9-18	16	25	41	18	55	13	9	2	13	200
	3FG %: 1-10 10.0% FT %: 1-4 25.0%	5-17 1-5 1-2	29.4% 20.0% 50.0%	3rd: 7-16 4-9 5-10	44,4%	4th:	4-15 0-6 2-2	- 0	1.1% 0.0% 0.0%	Game	6-3 9-1	0 2	18.6% 10.0% 50.0%		Deadba eboun 7
¥2	4 Miami 63 • 4-0		Total	3-Ptr		0-6	nun								
										TD		TO	DII.	CHI	
	Player Emoco Hof	-			FT-FTA					TP 10			Blk	Stl	
1	Emese Hof	f	4-10	0-0	2-3	5	5	10	4	10	2	3	2	1	28
1	Emese Hof Beatrice Mompremier	f	4-10 10-20	0-0 0-0	2-3 4-9	5	5 13	10 21	4	10 24	2	3	2	1	28
1 2 1	Emese Hof Beatrice Mompremier Laura Cornelius	f q	4-10 10-20 2-5	0-0 0-0 1-3	2-3 4-9 5-6	5 8 0	5 13 0	10 21 0	4 3 1	10 24 10	1 2	3 3 1	0 0	1 1 1	28 34 33
12	Emese Hof Beatrice Mompremier Laura Cornelius Mykea Gray	f q g	4-10 10-20 2-5 2-6	0-0 0-0 1-3 1-3	2-3 4-9 5-6 0-0	5 8 0 0	5 13 0 0	10 21 0 0	4 3 1	10 24 10 5	2 1 2 2	3	2 0 0 0	1 1 1 0	28 34 33 21
12 12 15 15 10	Emese Hof Beatrice Mompremier Laura Cornelius Mykea Gray Kelsey Marshall	f q	4-10 10-20 2-5 2-6 3-11	0-0 0-0 1-3 1-3 2-7	2-3 4-9 5-6 0-0 0-0	5 8 0 0	5 13 0 0 7	10 21 0 0 8	4 3 1 1 4	10 24 10 5 8	2 1 2 2 3	3 1 4 4	2 0 0 0	1 1 1 0 0	28 34 33 21 30
12 15 15 13	Emese Hof Beatrice Mompremier Laura Cornelius Mykea Gray Kelsey Marshall Endia Banks	f q g	4-10 10-20 2-5 2-6	0-0 0-0 1-3 1-3	2-3 4-9 5-6 0-0	5 8 0 0	5 13 0 0	10 21 0 0	4 3 1	10 24 10 5	2 1 2 2	3 3 1 4	2 0 0 0	1 1 1 0	28 34 33 21 30 23
1 1 1 2 1 5 1 5 1 3 1 3 1 2	Emese Hof Beatrice Mompremier Laura Cornelius Mykea Gray Kelsey Marshall Endia Banks Sarah Mortensen	f q g	4-10 10-20 2-5 2-6 3-11 1-5	0-0 0-0 1-3 1-3 2-7 1-2	2-3 4-9 5-6 0-0 0-0	5 8 0 0 1	5 13 0 0 7 4	10 21 0 0 8 5 4	4 3 1 1 4	10 24 10 5 8 3 0	2 1 2 2 3 3	3 1 4 4 2	2 0 0 0 0	1 1 0 0	28 34 33 21 30 23 15
11 12 11 15 10 13 2	Emese Hof Beatrice Mompremier Laura Cornelius Mykea Gray Kelsey Marshall Endia Banks Sarah Mortensen Taylor Mason	f q g	4-10 10-20 2-5 2-6 3-11 1-5 0-2	0-0 0-0 1-3 1-3 2-7 1-2 0-2	2-3 4-9 5-6 0-0 0-0 0-0	5 8 0 0 1 1	5 13 0 0 7 4 3	10 21 0 0 8 5	4 3 1 1 4 1	10 24 10 5 8 3	2 1 2 2 3 3 1	3 3 1 4 4 2 0	2 0 0 0 0 0	1 1 0 0 0	28 34 33 21 30 23 15
1 2 1 5 0 3 2	Emese Hof Beatrice Mompremier Laura Cornelius Mykea Gray Kelsey Marshall Endia Banks Sarah Mortensen	f q g	4-10 10-20 2-5 2-6 3-11 1-5 0-2 1-5	0-0 0-0 1-3 1-3 2-7 1-2 0-2 0-1	2-3 4-9 5-6 0-0 0-0 0-0 0-0 1-1	5 8 0 0 1 1 1	5 13 0 0 7 4 3	10 21 0 0 8 5 4	4 3 1 1 4 1 1 2	10 24 10 5 8 3 0 3	2 1 2 2 3 3 1	3 1 4 4 2 0	2 0 0 0 0 0	1 1 0 0 0 0	Min 28 34 33 21 30 23 15 13 3
11 12 11 15 10 13 2	Emese Hof Beatrice Mompremier Laura Cornelius Mykea Gray Kelsey Marshall Endia Banks Sarah Mortensen Taylor Mason Jamir Huston	f q g	4-10 10-20 2-5 2-6 3-11 1-5 0-2 1-5	0-0 0-0 1-3 1-3 2-7 1-2 0-2 0-1	2-3 4-9 5-6 0-0 0-0 0-0 0-0 1-1	5 8 0 0 1 1 1 0 0	5 13 0 0 7 4 3 1	10 21 0 8 5 4 1 0 7	4 3 1 1 4 1 1 2	10 24 10 5 8 3 0 3	2 1 2 2 3 3 1 1	3 1 4 4 2 0	2 0 0 0 0 0	1 1 0 0 0 0	28 34 33 21 30 23 15 13
11 12 11 15 10 13 2 3 .5	Emese Hof Beatrice Mompremier Laura Cornelius Mykea Gray Kelsey Marshall Endia Banks Sarah Mortensen Taylor Mason Jamir Huston Team	f q g g	4-10 10-20 2-5 2-6 3-11 1-5 0-2 1-5 0-0 23-64	0-0 0-0 1-3 1-3 2-7 1-2 0-2 0-1 0-0 5-18	2-3 4-9 5-6 0-0 0-0 0-0 1-1 0-0	5 8 0 0 1 1 1 0 0 4	5 13 0 0 7 4 3 1 0 3	10 21 0 0 8 5 4 1 0 7	4 3 1 1 4 1 1 2 0	10 24 10 5 8 3 0 3 0	2 1 2 2 3 3 1 1 0	3 3 1 4 4 2 0 1 1 1	2 0 0 0 0 0 0 0 0	1 1 1 0 0 0 0 0 0	28 34 33 21 30 23 15 13 3
21 32 31 32 33 33 33 12 13	Emese Hof Beatrice Mompremier Laura Cornelius Mykea Gray Kelsey Marshall Endia Banks Sarah Mortensen Taylor Mason Jamir Huston Team Totals - 64 % 647 35.3% 2nd 76 % 64 50.0% 2nd.	f q g g	4-10 10-20 2-5 2-6 3-11 1-5 0-2 1-5 0-0 23-64	0-0 0-0 1-3 1-3 2-7 1-2 0-2 0-1 0-0 5-18	2-3 4-9 5-6 0-0 0-0 0-0 1-1 0-0 12-19	5 8 0 0 1 1 1 0 0 4	5 13 0 0 7 4 3 1 0 3 3 36	10 21 0 0 8 5 4 1 0 7	4 3 1 1 4 1 1 2 0	10 24 10 5 8 3 0 3 0	2 1 2 2 3 3 1 1 0	3 3 1 4 4 2 0 1 1 1	2 0 0 0 0 0 0 0 0	1 1 1 0 0 0 0 0 0 0 0 0 0 0 0	28 34 33 21 30 23 15 13 3
21 32 01 05 00 03 12 13 15	Emese Hof Beatrice Mompremier Laura Cornelius Mykea Gray Kelsey Marshall Endia Banks Sarah Mortensen Taylor Mason Jamir Huston Team	6-20 2-7 0-0 sberts,	4-10 10-20 2-5 2-6 3-11 1-5 0-2 1-5 0-0 23-64 30.0% Ron Ledi #24 Miau	0-0 0-0 1-3 1-3 2-7 1-2 0-2 0-1 0-0 5-18 3rd: 9-15 1-5 5-8 ngton mi-None.	2-3 4-9 5-6 0-0 0-0 0-0 1-1 0-0	5 8 0 0 1 1 1 0 0 4	5 13 0 0 7 4 3 1 0 3	10 21 0 0 8 5 4 1 0 7	4 3 1 1 4 1 1 2 0	10 24 10 5 8 3 0 3 0	2 1 2 2 3 3 1 1 0	3 3 1 4 4 2 0 1 1 1	2 0 0 0 0 0 0 0 0	1 1 1 0 0 0 0 0 0 0 0 0 0 0 0	28 34 33 21 30 23 15 13 3
21 32 01 05 20 03 12 13 15 ecl officient	Emese Hof Beatrice Mompremier Laura Cornelius Mykea Gray Kelsey Marshall Endia Banks Sarah Mortensen Taylor Mason Jamir Huston Team Totals 18 12 3 66.7% Laura Marshall Endia Banks 18 12 3 66.7% Laura Marshall M	6-20 2-7 0-0 sberts,	4-10 10-20 2-5 2-6 3-11 1-5 0-2 1-5 0-0 23-64 30.0% Ron Ledi #24 Miau	0-0 0-0 1-3 1-3 2-7 1-2 0-2 0-1 0-0 5-18 3rd: 9-15 5-8 ngton mi-None.	2-3 4-9 5-6 0-0 0-0 0-0 1-1 0-0 12-19	5 8 0 0 1 1 1 0 0 4	5 13 0 0 7 4 3 1 0 3 3 36 2-41 0-2 5-8	10 21 0 0 8 5 4 1 0 7 56	4 3 1 1 4 1 1 2 0 17 17 18 18 19 19 19 19 19 19 19 19 19 19 19 19 19	10 24 10 5 8 3 0 3 0	2 1 2 2 3 3 1 1 0 15 5:1 12:	3 3 1 4 4 2 0 1 1 1 19 2 2 19 6 8 19 6 19 6 19 6 19 6 19 6 19 6 19	2 0 0 0 0 0 0 0 0 0 0 2 2 15.9%	1 1 1 0 0 0 0 0 0 0 3	28 34 33 21 30 23 15 13 3 200 Deadbs
21 32 01 05 00 03 12 13 15 1st eclite	Emese Hof Beatrice Mompremier Laura Cornelius Mykea Gray Kelsey Marshall Endia Banks Sarah Mortensen Taylor Masson Jamir Huston Team Totals Totals 1-66 % 6-17 35.3% 2nd. Team Totals 1-76 % 6-17 35.3% 2nd. Team Totals 1-76 % 6-18 1-19 Marquette- midance: 855 mi downwest outpresseon W	g g g g g 6-20 2-7 0-0 sberts, None.	4-10 10-20 2-5 2-6 3-11 1-5 0-2 1-5 0-0 23-64 30.0% 28.6% 0.0% 8 Ron Ledi	0-0 0-0 1-3 1-3 2-7 1-2 0-2 0-1 0-0 5-18 3rd: 9-15 1-5-8 ngton mi-None. hip game	2-3 4-9 5-6 0-0 0-0 0-0 1-1 0-0 12-19 60.0% 62.5%	5 8 0 0 0 1 1 1 1 0 0 4 4 20 4th:	5 13 0 0 7 4 3 1 0 3 3 36 2-12 0-2 5-8	10 21 0 0 8 5 4 1 0 7 56	4 3 1 1 4 1 1 2 0 17 5.7% 0.0%	10 24 10 5 8 3 0 3 0 63 Game	2 1 2 2 2 3 3 1 1 0 15	3 3 1 4 4 2 0 1 1 1 1 19	2 0 0 0 0 0 0 0 0 0 0 0 0 0 0 0 0 0 0 0	1 1 1 0 0 0 0 0 0 0 3	34 33 21 30 23 15 13 3 200 Deadbs eboun 3
21 32 01 05 03 12 13 15 1st officients	Emese Hof Beatrice Mompremier Laura Cornelius Mykea Gray Kelsey Marshall Endia Banks Sarah Mortensen Taylor Mason Jamir Huston Team Totals 17-10 to 12-10 to	6-20 2-7 0-0 berts, None.	4-10 10-20 2-5 2-6 3-11 1-5 0-2 1-5 0-0 23-64 30.0% 28.6% 0.0% Ron Ledi #24 Mianhampionsl	0-0 0-0 1-3 1-3 2-7 1-2 0-2 0-1 0-0 5-18 3rd: 9-15 5-8 ngton mi-None. hip game	2-3 4-9 5-6 0-0 0-0 0-0 1-1 0-0 12-19 60.0% 62.5%	5 8 0 0 0 1 1 1 1 0 0 4 20 4th:	5 13 0 0 7 4 3 1 0 3 3 36 2-41 0-2 5-8	10 21 0 0 8 5 4 1 0 7 56	4 3 1 1 4 1 1 2 0 17 17 18 18 19 19 19 19 19 19 19 19 19 19 19 19 19	10 24 10 5 8 3 0 3 0	2 1 2 2 2 3 3 1 1 0 15	3 3 1 4 4 2 0 1 1 1 19 2 2 19 6 8 19 6 19 6 19 6 19 6 19 6 19 6 19	2 0 0 0 0 0 0 0 0 0 0 2 2 15.9%	1 1 1 0 0 0 0 0 0 0 3	28 34 33 21 30 23 15 13 3 200 Deadbs

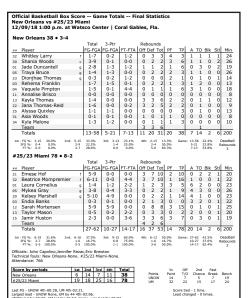
	/18/18 4:45 p.m. at		on Cons	eum - /										
# 2	4 Miami 52 • 4-1		Total	3-Ptr		Dal	nound							
	Player				FT-FTA				TP	Α	TΩ	Blk	SH	Min
01	Laura Cornelius	×	1-5	0-2	0-0	0	0	0 4	2	3	4	0	0	29
05	Mykea Gray	×	2-7	1-5	0-0	2	1	3 1	5	1	2	0	0	19
20	Kelsev Marshall		2-10	0-4	2-2	0	4	4 1	6	0	0	0	0	27
21	Emese Hof	×	5-9	0-0	4-5	5	4	9 3	14	1	3	5	0	28
32	Beatrice Mompremier	*	2-6	0-0	1-1	0	8	8 4	5	0	4	0	0	17
03	Endia Banks		3-7	0-3	0-2	0	3	3 1	6	2	1	0	1	22
12	Sarah Mortensen		1-5	0-1	0-0	1	2	3 4	2	0	2	1	1	13
13	Taylor Mason		3-10	1-4	2-2	0	2	2 0	9	1	0	0	1	26 15
15	Jamir Huston Rebecca Ripley		1-4 0-1	0-0	0-0	2	0	3 4	0	0	1 2	1	2	4
23	Team		0-1	0-1	0-0	3	4	7	U	U	1	U	U	**
	Totals		20-64	2-20	10-16			3 22	52	8	20	7	5	200
	- FG %: 7-17 41.2% 2nd:	4-15		3et: 5-16			4-16	25.0%				11 356		Deadhall
lst	- PG %: 7-17 41.2% 2nd: 3PG %: 1-6 16.7% PT %: 3-3 100.0%	1-5 0-2	26.7% 20.0% 0.0%	3rd: 5-16 0-4 2-2	0.0%	4th:	0-5 5-9	0.0% 55.6%	Gam	2-2 2-2 10-	20 1	11.3% 10.0% 12.5%		ebounds 4
Io	wa State 75 • 4-0													
			Total	3-Ptr		Rel	oound	s						
	Player		FG-FGA	FG-FGA	FT-FTA	Off	Def T	ot PF	TP	Α	то	Blk	Stl	Min
01	Madison Wise	×	4-10	1-5	0-0	1	5	6 0	9	3	2	0	1	35
21	Bridget Carleton	×	5-14	1-6	4-7	1	6	7 3	15	3	2	3	3	36
24	Ashley Joens	*	3-9	1-5	2-5	0	4	4 1	9	0	0	1	0	30
32	Meredith Burkhall	×	0-2	0-0	0-0	1	1	2 0	0	0	0	0	0	6
33	Alexa Middleton Rae Johnson		4-9	1-3	1-2	0	2	2 4	9	2	4	0	1 2	21 19
			0-0	0-0	0-0	0	0	0 1	0	1	1	0	0	2
04														
10	Nia Washington							0 0						
10 11	Jade Thurmon		0-1	0-0	0-0	0	0	0 0	0	0	0	0	0	13
10								0 0 1 0 0 0						13 2
10 11 13	Jade Thurmon Adriana Camber		0-1 1-2	0-0 1-2	0-0	0	0	1 0	0	0	0	0	0	13
10 11 13 14 15	Jade Thurmon Adriana Camber Lauren Mills Ines Nezerwa Kristin Scott		0-1 1-2 0-1	0-0 1-2 0-0	0-0 0-0 0-0	0 1 0 3 2	0 0 0 3 6	1 0 0 0 6 3 8 3	3	0	0 0 0 1 1 1	0	0	13 2
10 11 13 14 15	Jade Thurmon Adriana Camber Lauren Mills Ines Nezerwa Kristin Scott Team		0-1 1-2 0-1 6-9 4-7	0-0 1-2 0-0 0-0 1-3	0-0 0-0 0-0 3-3 2-2	0 1 0 3 2 2	0 0 0 3 6	1 0 0 0 6 3 8 3 3	0 3 0 15 11	0 0 0	0 0 0 1 1 2	0 0 0 0 1	0 0 0 1 0	13 2 12 22
10 11 13 14 15	Jade Thurmon Adriana Camber Lauren Mills Ines Nezerwa Kristin Scott		0-1 1-2 0-1 6-9	0-0 1-2 0-0 0-0 1-3	0-0 0-0 0-0 3-3	0 1 0 3 2 2	0 0 0 3 6	1 0 0 0 6 3 8 3	0 3 0 15	0 0 0	0 0 0 1 1 1	0 0 0	0 0 0 1 0	13 2 12
10 11 13 14 15 25	Jade Thurmon Adriana Camber Lauren Mills Ines Nezerwa Kristin Scott Team Totals	5-15 1-6 2-2	0-1 1-2 0-1 6-9 4-7	0-0 1-2 0-0 0-0 1-3	0-0 0-0 0-0 3-3 2-2	0 1 0 3 2 2	0 0 0 3 6	1 0 0 0 6 3 8 3 3	0 3 0 15 11	0 0 0 0 0	0 0 0 1 1 2	0 0 0 0 1	0 0 0 1 0	13 2 12 22 20 200 Deadball sebounds
10 11 13 14 15 25	Jade Thurmon Adriana Camber Lauren Mills Ines Nezerwa Kristin Scott Team Totals - FG St. 9-19 47-4% 2nds 177 St. 2-5 46-00%	1-6 2-2	0-1 1-2 0-1 6-9 4-7 28-65	0-0 1-2 0-0 0-0 1-3 7-25 3rd: 7-16 0-7 3-5	0-0 0-0 0-0 3-3 2-2 12-19	0 1 0 3 2 2	0 0 0 3 6 1 31 4	1 0 0 0 6 3 8 3 3 12 16	0 3 0 15 11	0 0 0 0 0	0 0 1 1 2 14	0 0 0 0 1	0 0 0 1 0	13 2 12 22 20 200
10 11 13 14 15 25	Jade Thurmon Adriana Camber Lauren Mills Ines Nezerwa Kristin Scott Team Totals - rg %: 9-19 47.4% 2nd: - 3rg %: 4-8 50.0% 2nd: - rf %: 2-8 40.0% 2nd: - rinical foutis: \$224 Miami-Monical foutis: \$224 Miami-Monical foutis	1-6 2-2 tel, T	0-1 1-2 0-1 6-9 4-7 28-65 33.3% 16.7% 100.0%	0-0 1-2 0-0 0-0 1-3 7-25 3rd: 7-16 0-7 3-5	0-0 0-0 0-0 3-3 2-2 12-19	0 1 0 3 2 2	0 0 0 3 6 1 31 4	1 0 0 0 6 3 8 3 3 12 16	0 3 0 15 11	0 0 0 0 0	0 0 1 1 2 14	0 0 0 0 1	0 0 0 1 0	13 2 12 22 20 200 Deadball sebounds
10 11 13 14 15 25 1st Offic Teci	Jade Thurmon Adriana Camber Lauren Mills Ines Nezerwa Kristin Scott Team Totals -rG %:: 9-19 47.4% 2nd: 376 %: 48-50.0% FT %: 2-5 40.0% Laist: Gina Cross, Kevin Pethnical fouls: #24 Miami-Non nedance: 1006.dance: 1006.	tel, T e. Iov	0-1 1-2 0-1 6-9 4-7 28-65 33.3% 16.7% 100.0% lara Cruse va State-N	0-0 1-2 0-0 0-0 1-3 7-25 3rd: 7-16 0-7 3-5	0-0 0-0 0-0 3-3 2-2 12-19	0 1 0 3 2 2	0 0 0 3 6 1 31 4	1 0 0 0 6 3 8 3 3 12 16	0 3 0 15 11	0 0 0 0 0	0 0 1 1 2 14	0 0 0 0 1	0 0 0 1 0	13 2 12 22 20 200 Deadball sebounds
10 11 13 14 15 25 1st Offic Teci Atte	Jade Thurmon Adriana Camber Lauren Mills Ines Nezerwa Kristin Scott Team Totals - rg %: 9-19 47.4% 2nd: - 3rg %: 4-8 50.0% 2nd: - rf %: 2-8 40.0% 2nd: - rinical foutis: \$224 Miami-Monical foutis: \$224 Miami-Monical foutis	1-6 2-2 itel, T e. Iov	0-1 1-2 0-1 6-9 4-7 28-65 33.3% 16.7% 100.0% lara Cruse a State-N	0-0 1-2 0-0 0-0 1-3 7-25 3rd: 7-16 0-7 3-5	0-0 0-0 0-0 3-3 2-2 12-19	0 1 0 3 2 2 11	0 0 0 3 6 1 31 4 7-15 2-4 5-7	1 0 0 0 6 3 8 3 3 12 16 46.7% 50.0% 71.4%	0 3 0 15 11	0 0 0 0 0	0 0 1 1 2 14	0 0 0 0 1	0 0 0 1 0	13 2 12 22 20 200 Deadball sebounds
10 11 13 14 15 25 Ist Offic Atte Iow All-	Jade Thurmon Adriana Camber Lauren Mills Ines Nezerwa Kristin Scott Team Totals Totals Totals	1-6 2-2 itel, T e. Iov WNIT (AUE	0-1 1-2 0-1 6-9 4-7 28-65 33.3% 16.7% 100.0% iara Cruse va State-N	0-0 1-2 0-0 0-0 1-3 7-25 3rd: 7-16 0-7 3-5 sione.	0-0 0-0 0-0 3-3 2-2 12-19	0 1 0 3 2 2 11	0 0 0 3 6 1 31 4 7-15 2-4 5-7	1 0 0 0 6 3 8 3 3 12 16 46.7% 50.0% 71.4%	0 3 0 15 11	0 0 0 0 0	0 0 1 1 2 14	0 0 0 0 1	0 0 0 1 0	13 2 12 22 20 200 Deadball sebounds
10 11 13 14 15 25 1st Offic Tecl Atte Iow All-	Jade Thurmon Adriana Camber Lauren Mills Ines Nezerwa Kristin Scott Team Totals Totals 10 48 50.0% 17 17 18 2 5 6 6 6 7 7 7 7 7 7 7 7 7 7 7 7 7 7 7 7	1-6 2-2 itel, T e. Iov WNIT (AUE	0-1 1-2 0-1 6-9 4-7 28-65 33.3% 16.7% 100.0% ilora Cruse va State-N champion 0), A. Blod on (ISU-M	0-0 1-2 0-0 0-0 1-3 7-25 3rd: 7-16 0-7 3-5 1 lone. ship kton (MAI	0-0 0-0 0-0 3-3 2-2 12-19 43.8% 0.0% 60.0%	0 1 0 3 2 2 11	0 0 0 3 6 1 31 4 7-15 2-4 5-7	1 0 0 0 6 3 8 3 3 12 16 46.7% 50.0% 71.4%	0 3 0 15 11	0 0 0 0 0 12 =: 28- 7-2 12-	0 0 0 1 1 2 14	0 0 0 0 1	0 0 0 1 0 8	13 2 12 22 20 200 Deadball sebounds
10 11 13 14 15 25 1st Offici Atte Iow. All E. H	Jade Thurmon Adriana Camber Lauren Mills Ines Nezerwa Kristin Scott Team Totals -10 % 9.9 47.4% 200. 17 % 9.9 48 50.0% 10 islas Gala Casa, Kevin Pethinical folus: #24 Mami-Non indiance: 10046 State wins the Pressason in J. McKay	1-6 2-2 itel, T e. Iov WNIT (AUE	0-1 1-2 0-1 6-9 4-7 28-65 33.3% 16.7% 100.0% iara Cruse va State-N	0-0 1-2 0-0 0-0 1-3 7-25 3rd: 7-16 0-7 3-5 1 lone. ship kton (MAIVP)	0-0 0-0 0-0 3-3 2-2 12-19	0 1 0 3 2 2 11	0 0 0 3 6 1 31 4 7-15 2-4 5-7	1 0 0 0 6 3 8 3 3 162 16 46.7% 50.0% 71.4%	75 Gam	0 0 0 0 0 0 12 12-	0 0 0 1 1 1 2 14 65 4 155 2 19 6	0 0 0 0 0 1 1 5 83.1% 88.0% 83.2%	0 0 0 1 0 8 8	13 2 12 22 200 Deadball sebounds 4,1
10 11 13 14 15 25 1st Offici Atte Iow All E. H	Jade Thurmon Adriana Camber Lauren Mills Ines Nezerwa Kristin Scott Team Totals Totals Totals Totals Scott Scott Team Totals Scott S	tel, T e. Iov WNIT (AUE Carlet	0-1 1-2 0-1 6-9 4-7 28-65 33.3% 16.7% 100.0% lora Cruse as State-h champion), A. Blod on (ISU-M	0-0 1-2 0-0 0-0 1-3 7-25 3rd: 7-16 0-7 3-5 2 Jone. ship kton (MAI	0-0 0-0 0-0 3-3 2-2 12-19 43.8% 60.0%	0 1 0 3 2 2 11	0 0 3 6 1 31 4 7-15 2-4 5-7	1 0 0 0 6 3 8 3 3 3 12 16 16 7% 50.0% 71.4%	0 3 3 0 0 15 11 75 Gam	0 0 0 0 0 0 12 12 12-	0 0 0 1 1 2 14 14 15 2 19 6 1	0 0 0 0 0 1 5 83.1% 88.0% 83.2%	0 0 0 1 0 8 8	13 2 12 22 20 200 Deadball sebounds 4,1
10 11 13 14 15 25 1st Office Tecl Atte Low All-*	Jade Thurmon Adriana Camber Lauren Mills Ines Nezerwa Kristin Scott Team Totals Totals Totals Totals Totals Totals Solve Mannel Totals Solve Winter Totals Solve Winte	tel, T e. Iov WNIT (AUE Carleto 1st 18	0-1 1-2 0-1 6-9 4-7 28-65 33.3% 16.7% 100.0% lara Cruse as State-h champion (), A. Blord on (ISU-m), S. Blord on (ISU-m)	0-0 1-2 0-0 0-0 1-3 7-25 3rd: 7-16 0-7 3-5 1 ione. ship kton (MAI (VP)	0-0 0-0 0-0 3-3 2-2 12-19 43.8% 60.0%	0 1 0 3 2 2 11	0 0 0 3 6 1 31 4 7-15 2-4 5-7	1 0 0 0 6 3 8 3 3 3 12 16 46.7% 71.4% UM),	75 Gam	0 0 0 0 0 12 28-28-212-	0 0 0 1 1 2 14 14 15 2 2 14 19 6 6 5 4 19 6 6 5 12	0 0 0 0 0 1 5 5 5 5 5 5 5 5 5 5 5 5 5 5	0 0 0 1 0 8 8	13 2 12 22 200 Deadball sebounds 4,1

Off	icial Basketball Box	Scor	e Gar	ne Tota	ıls Fi	nal S	Statis	stics	_		_		
	oraska vs #24/22 Mi												
1/	23/18 3:15 p.m. at	wat	sco cen	ter C	orai Ga	bies,	rıa.						
۱e	braska 68 • 1-3												
			Total	3-Ptr		Reb	ounds	s.					
	Player		FG-FGA	FG-FGA	FT-FTA	Off I	Def To	ot PF	TP	Α.	то в	lk Stl	Min
4	Maddie Simon	f	1-2	0-1	0-0	0	3	3 2	2	2	2	0 0	14
1	Kate Cain	c	4-9	0-0	0-0	2	1	3 0	8	1	2	1 1	27
3	Hannah Whitish	q	4-7	4-6	1-2	0	1	1 2	13	1	4	0 1	23
5	Nicea Eliely	9	3-3	1-1	3-5	1	4	5 1	10	2	2	1 2	22
3	Taylor Kissinger	q	2-5	2-4	0-0	1	2	3 3	6	3	3	0 0	23
4	Sam Haiby		6-12	0-3	2-2	0	5	5 0	14	2	1	0 2	22
1	Kristian Hudson		1-5	0-1	1-2	1	2	3 0	3	1	2	0 0	18
3	Ashtyn Veerbeek		2-6	0-2	0-0	1	1	2 3	4	1	2	0 0	13
	Grace Mitchell		0-3	0-1	0-0	0	0	0 0	0	1	0	0 0	7
2	Leigha Brown		2-6	2-5	2-2	0	1	1 3	8	0	0	0 0	16
4	Kayla Mershon		0-1	0-1	0-0	0	0	0 1	0	2	1	0 0	15
	Team					3		9					
	Totals		25-59	9-25	9-13	9	26 3	15	68	16	19	2 6	200
		4-14	28.6%	3rd: 9-13		4th:	6-17	35.3%	Gam	e: 25-5			Deadball
	3FG %: 1-4 25.0% FT %: 2-2 100.0%	2-7	28.6%	4-7 2-3	57.1% 66.7%		2-7 5-8	28.6%		9-25	36. 69.	0% 8	Rebounds
	FT %: 2-2 100.0%	0-0	0.0%	2-3	66.7%		5-8	62.5%		9-13	5 69.	2%	2
:2	4/22 Miami 82 • 5-1												
			Total	3-Ptr		Reb	ounds	s .					
ı	Player			FG-FGA	FT-FTA		Def To		TP		TO B		Min
L	Emese Hof	f	3-7	0-0	0-1	3		9 3	6	1	2	1 3	26
2	Beatrice Mompremier	- f	8-11	0-0	4-7								
						6		3 2	20	0	2	2 1	29
1	Laura Cornelius	9	7-15	4-9	5-5	2	5	7 3	23	7	3	0 6	33
	Mykea Gray		2-7	0-3	5-5 0-0	2	5	7 3	23 4	7	3	0 6	33 19
5	Mykea Gray Kelsey Marshall	9	2-7 6-14	0-3 4-10	5-5 0-0 0-0	2 0 0	5 0 1	7 3 0 3 1 0	23 4 16	7 0 1	3	0 6 0 3 0 1	33 19 30
5	Mykea Gray Kelsey Marshall Endia Banks	9	2-7 6-14 3-7	0-3 4-10 0-2	5-5 0-0 0-0 0-0	2 0 0 2	5 0 1 0	7 3 0 3 1 0 2 0	23 4 16 6	7 0 1 4	3 1 0	0 6 0 3 0 1 0 0	33 19 30 22
3	Mykea Gray Kelsey Marshall Endia Banks Sarah Mortensen	9	2-7 6-14 3-7 0-5	0-3 4-10 0-2 0-4	5-5 0-0 0-0 0-0 0-0	2 0 0 2 0	5 0 1 0	7 3 0 3 1 0 2 0 1 2	23 4 16 6 0	7 0 1 4 0	3 1 0 0	0 6 0 3 0 1 0 0 0 0	33 19 30 22 15
5	Mykea Gray Kelsey Marshall Endia Banks Sarah Mortensen Taylor Mason	9	2-7 6-14 3-7 0-5 2-5	0-3 4-10 0-2 0-4 1-3	5-5 0-0 0-0 0-0 0-0 0-0	2 0 0 2 0 2	5 0 1 0 1 3	7 3 0 3 1 0 2 0 1 2 5 0	23 4 16 6 0 5	7 0 1 4 0	3 1 0 0 2	0 6 0 3 0 1 0 0 0 0	33 19 30 22 15
3	Mykea Gray Kelsey Marshall Endia Banks Sarah Mortensen Taylor Mason Jamir Huston	9	2-7 6-14 3-7 0-5 2-5 0-0	0-3 4-10 0-2 0-4 1-3 0-0	5-5 0-0 0-0 0-0 0-0 0-0 0-0	2 0 0 2 0 2	5 0 1 0 1 3 2	7 3 0 3 1 0 2 0 1 2 5 0 3 0	23 4 16 6 0 5	7 0 1 4 0 0	3 1 0 0 2	0 6 0 3 0 1 0 0 0 0 0 0	33 19 30 22 15 19 5
3	Mykea Gray Kelsey Marshall Endia Banks Sarah Mortensen Taylor Mason Jamir Huston Rebecca Ripley	9	2-7 6-14 3-7 0-5 2-5	0-3 4-10 0-2 0-4 1-3	5-5 0-0 0-0 0-0 0-0 0-0	2 0 0 2 0 2 1	5 0 1 0 1 3 2	7 3 0 3 1 0 2 0 1 2 5 0 3 0 0 3	23 4 16 6 0 5	7 0 1 4 0	3 1 0 0 2	0 6 0 3 0 1 0 0 0 0	33 19 30 22 15
3	Mykea Gray Kelsey Marshall Endia Banks Sarah Mortensen Taylor Mason Jamir Huston Rebecca Ripley Team	9	2-7 6-14 3-7 0-5 2-5 0-0 0-0	0-3 4-10 0-2 0-4 1-3 0-0 0-0	5-5 0-0 0-0 0-0 0-0 0-0 0-0 2-2	2 0 0 2 0 2 1 0	5 0 1 0 1 3 2 0 2	7 3 0 3 1 0 2 0 1 2 5 0 3 0 0 3 3	23 4 16 6 0 5 0 2	7 0 1 4 0 0 0	3 1 0 0 2 0	0 6 0 3 0 1 0 0 0 0 0 0 0 0	33 19 30 22 15 19 5
5 0 3 2 3	Mykea Gray Kelsey Marshall Endia Banks Sarah Mortensen Taylor Mason Jamir Huston Rebecca Ripley	9	2-7 6-14 3-7 0-5 2-5 0-0	0-3 4-10 0-2 0-4 1-3 0-0	5-5 0-0 0-0 0-0 0-0 0-0 0-0	2 0 0 2 0 2 1 0	5 0 1 0 1 3 2 0 2	7 3 0 3 1 0 2 0 1 2 5 0 3 0 0 3	23 4 16 6 0 5 0 2	7 0 1 4 0 0 0	3 1 0 0 2	0 6 0 3 0 1 0 0 0 0 0 0 0 0	33 19 30 22 15 19 5
5 0 3 2 3 3 5 3	Mykea Gray Kelsey Marshall Endia Banks Sarah Mortensen Taylor Mason Jamir Huston Rebecca Ripley Team Totals	9 9 9	2-7 6-14 3-7 0-5 2-5 0-0 0-0 31-71	0-3 4-10 0-2 0-4 1-3 0-0 0-0 9-31	5-5 0-0 0-0 0-0 0-0 0-0 0-0 2-2 11-15	2 0 0 2 0 2 1 0 1	5 0 1 0 1 3 2 0 2 27 4	7 3 0 3 1 0 2 0 1 2 5 0 3 0 0 3 3 4 16	23 4 16 6 0 5 0 2	7 0 1 4 0 0 0 0	3 1 0 0 2 0 0	0 6 0 3 0 1 0 0 0 0 0 0 0 0 0 0	33 19 30 22 15 19 5
5 0 3 3 3 3 3	Mykea Gray Kelsey Marshall Endia Banks Sarah Mortensen Taylor Mason Jamir Huston Rebecca Ripley Team Totals	9 9 9	2-7 6-14 3-7 0-5 2-5 0-0 0-0 31-71	0-3 4-10 0-2 0-4 1-3 0-0 0-0 9-31 3rd: 8-19 2-7	5-5 0-0 0-0 0-0 0-0 0-0 0-0 2-2 11-15	2 0 0 2 0 2 1 0 1	5 0 1 0 1 3 2 0 2 27 4 7-15 3-8	7 3 0 3 1 0 2 0 1 2 5 0 3 0 0 3 3 14 16	23 4 16 6 0 5 0 2	7 0 1 4 0 0 0 0 0	3 3 1 0 0 2 0 0 0	0 6 0 3 0 1 0 0 0 0 0 0 0 0 0 0	33 19 30 22 15 19 5 2 200 Deadball Rebounds
5 0 3 2 3 3 5 3	Mykea Gray Kelsey Marshall Endia Banks Sarah Mortensen Taylor Mason Jamir Huston Rebecca Ripley Team Totals	9 9 9 8-18 3-9 3-3	2-7 6-14 3-7 0-5 2-5 0-0 0-0 31-71 44.4% 33.3% 100.0%	0-3 4-10 0-2 0-4 1-3 0-0 0-0 9-31 3rd: 8-19 2-7 0-0	5-5 0-0 0-0 0-0 0-0 0-0 0-0 2-2 11-15	2 0 0 2 0 2 1 0 1	5 0 1 0 1 3 2 0 2 27 4	7 3 0 3 1 0 2 0 1 2 5 0 3 0 0 3 3 4 16	23 4 16 6 0 5 0 2	7 0 1 4 0 0 0 0	3 3 1 0 0 2 0 0 0	0 6 0 3 0 1 0 0 0 0 0 0 0 0 0 0	33 19 30 22 15 19 5 2
5 0 3 2 3 3 5 3 5	Mykea Gray Kelsey Marshall Endia Banks Sarah Mortensen Taylor Masson Jamir Huston Rebecca Ripley Team Totals FG %: 8-19 42.1% 2nd: \$75 %: 5-7 71.4% Islais: Dan Outlow, Thomas D	9 9 9 8-18 3-9 3-3 anahe	2-7 6-14 3-7 0-5 2-5 0-0 0-0 31-71 44.4% 30.0% er,Maj Fors	0-3 4-10 0-2 0-4 1-3 0-0 0-0 9-31 3rd: 8-19 2-7 0-0	5-5 0-0 0-0 0-0 0-0 0-0 0-0 2-2 11-15	2 0 0 2 0 2 1 0 1	5 0 1 0 1 3 2 0 2 27 4 7-15 3-8	7 3 0 3 1 0 2 0 1 2 5 0 3 0 0 3 3 14 16	23 4 16 6 0 5 0 2	7 0 1 4 0 0 0 0 0	3 3 1 0 0 2 0 0 0	0 6 0 3 0 1 0 0 0 0 0 0 0 0 0 0	33 19 30 22 15 19 5 2 200 Deadball Rebounds
5 D 3 2 3 3 5 3	Mykea Gray Kelsey Marshall Endia Banks Sarah Mortensen Taylor Mason Jamir Huston Rebecca Ripley Team Totals FG %: 8-19 42.1% 2nd: 350 %: 1-7 14.3% 1361: Dan Outlaw, Thomas D	9 9 9 8-18 3-9 3-3 anahe	2-7 6-14 3-7 0-5 2-5 0-0 0-0 31-71 44.4% 30.0% er,Maj Fors	0-3 4-10 0-2 0-4 1-3 0-0 0-0 9-31 3rd: 8-19 2-7 0-0	5-5 0-0 0-0 0-0 0-0 0-0 0-0 2-2 11-15	2 0 0 2 0 2 1 0 1	5 0 1 0 1 3 2 0 2 27 4 7-15 3-8	7 3 0 3 1 0 2 0 1 2 5 0 3 0 0 3 3 14 16	23 4 16 6 0 5 0 2	7 0 1 4 0 0 0 0 0	3 3 1 0 0 2 0 0 0	0 6 0 3 0 1 0 0 0 0 0 0 0 0 0 0	33 19 30 22 15 19 5 2 200 Deadball Rebounds
5 D 3 2 3 3 5 3	Mykea Gray Kelsey Marshall Endia Banks Sarah Mortensen Taylor Masson Jamir Huston Rebecca Ripley Team Totals FG %: 8-19 42.1% 2nd: \$75 %: 5-7 71.4% Islais: Dan Outlow, Thomas D	9 9 9 8-18 3-9 3-3 anahe	2-7 6-14 3-7 0-5 2-5 0-0 0-0 31-71 44.4% 30.0% er,Maj Fors	0-3 4-10 0-2 0-4 1-3 0-0 0-0 9-31 3rd: 8-19 2-7 0-0	5-5 0-0 0-0 0-0 0-0 0-0 0-0 2-2 11-15	2 0 0 2 0 2 1 0 1	5 0 1 0 1 3 2 0 2 27 4 7-15 3-8	7 3 0 3 1 0 2 0 1 2 5 0 3 0 0 3 3 14 16	23 4 16 6 0 5 0 2	7 0 1 4 0 0 0 0 0	3 3 1 0 0 2 0 0 0	0 6 0 3 0 1 0 0 0 0 0 0 0 0 0 0	33 19 30 22 15 19 5 2 200 Deadball Rebounds
5 0 3 2 3 3 5 3 5 6 6 6 6 6 7	Mykea Gray Kelsey Marshall Endia Banks Sarah Mortensen Taylor Mason Jamir Huston Rebecca Ripley Team Totals FG %: 8-19 42.1% 2nd: 350 %: 1-7 14.3% 1361: Dan Outlaw, Thomas D	9 9 9 9 8-18 3-3 3-3 3-3 anahe. #24	2-7 6-14 3-7 0-5 2-5 0-0 0-0 31-71 44.4% 33.3% 100.0% rr,Maj Fors (22 Miami)	0-3 4-10 0-2 0-4 1-3 0-0 0-0 9-31 3rd: 8-19 2-7 0-0 sberg None.	5-5 0-0 0-0 0-0 0-0 0-0 0-0 2-2 11-15	2 0 0 2 0 2 1 0 1 17 4th:	5 0 1 0 1 3 2 0 2 27 4	7 3 0 3 1 0 2 0 1 2 5 0 3 0 0 3 3 3 4 16 16 60.0%	23 4 16 6 0 5 0 2 82 Gam	7 0 1 4 0 0 0 0 0	3 3 1 0 0 0 2 0 0 0 0 13 1 43.1 1 29.5 73.2	0 6 0 3 0 1 0 0 0 0 0 0 0 0 0 3 14	33 19 30 22 15 19 5 2 200 Deadball Rebounds
5 0 3 2 3 3 5 3 5 6 6 6 6 6 6 6 6 6 6 7	Mykea Gray Kelsey Marshall Endia Banks Sarah Mortensen Taylor Mason Jamir Huston Rebecca Ripley Team Totals Totals Fig. %1: 9 42.1% 2nd: 376.% 12.7 3.4.3% Side: 1.07 3.4.3% Side: 1.09 0.00000000000000000000000000000000	9 9 9 9 9 8-18 3-9 3-3 anahe. #24,	2-7 6-14 3-7 0-5 2-5 0-0 0-0 31-71 44.4% 33.3% 100.0% er,Maj Forr /22 Miami	0-3 4-10 0-2 0-4 1-3 0-0 0-0 9-31 3rd: 8-19 2-7 0-0 sberg None.	5-5 0-0 0-0 0-0 0-0 0-0 2-2 11-15 42.1% 0.0%	2 0 0 2 0 2 1 0 1 17	5 0 1 0 1 3 2 0 2 27 4 7-15 3-8 3-5	7 3 0 3 1 0 2 0 1 2 0 5 0 0 3 3 3 4 1 16 46.7% 67.5% 60.0%	23 4 16 6 0 5 0 2 82 Gam	7 0 1 4 0 0 0 0 0	3 3 1 0 0 0 2 0 0 0 13 1 43. 1 29. 5 73.	0 6 0 3 0 1 0 0 0 0 0 0 0 0 0 0 3 14 7% Fast Break	33 19 30 22 15 19 5 2 200 Deadball Rebounds
5 0 3 2 3 3 5 3 5 6 6 6 6 6 6 6 6 6 6 7	Mykea Gray Kelsey Marshall Endia Banks Sarah Mortensen Taylor Mason Jamir Huston Rebecca Ripley Team Totals -16 % 1.0 42.1% 2.1% 2.0% Ff % 2.5 7 31.4% Jaist Dan Ottolary Totals Initial Foliation of the Sarah Sa	9 9 9 9 8-18 3-3 3-3 3-3 anahe. #24	2-7 6-14 3-7 0-5 2-5 0-0 0-0 31-71 44.4% 33.3% 100.0% rr,Maj Fors (22 Miami)	0-3 4-10 0-2 0-4 1-3 0-0 0-0 9-31 3rd: 8-19 2-7 0-0 sberg None.	5-5 0-0 0-0 0-0 0-0 0-0 0-0 2-2 11-15 42.1% 28.6% 0.0%	2 0 0 2 0 2 1 0 1 17 4th:	5 0 1 0 1 3 2 0 2 27 4	7 3 0 3 1 0 2 0 1 2 5 0 3 0 0 3 3 3 4 16 16 60.0%	23 4 16 6 0 5 0 2 82 Gam	7 0 1 4 0 0 0 0 0	3 3 1 0 0 0 2 0 0 0 0 13 1 43.1 1 29.5 73.2	0 6 0 3 0 1 0 0 0 0 0 0 0 0 0 3 14	33 19 30 22 15 19 5 2 200 Deadball Rebounds
st fich	Mykea Gray Kelsey Marshall Endia Banks Sarah Mortensen Taylor Mason Jamir Huston Rebecca Ripley Team Totals Totals 10 19 42.1% 2nd: 10 19 19 19 19 19 19 19 19 19 19 19 19 19	9 9 9 9 9 9 1 1 1 1 1 1 1 1 1 1 1 1 1 1	2-7 6-14 3-7 0-5 2-5 0-0 0-0 31-71 44.4% 33.3% 100.0% er,Maj Forr /22 Miami	0-3 4-10 0-2 0-4 1-3 0-0 0-0 9-31 3rd: 8-19 2-7 0-0 sberg None.	5-5 0-0 0-0 0-0 0-0 0-0 2-2 11-15 42.1% 0.0%	2 0 0 2 0 2 1 0 1 17 4th:	5 0 1 0 1 3 2 0 2 27 4 7-15 3-8 3-5	7 3 0 3 1 0 2 0 1 2 5 0 3 0 0 3 3 44 16 46.7% 37.5% 60.0%	23 4 16 6 0 5 0 2 82 Gam	7 0 1 4 0 0 0 0 0 0 13 13:19:19:19:19:19:19:19:19:19:19:19:19:19:	3 3 1 0 0 2 0 0 0 13 1 43.1 29.5 5 73.2	0 6 0 3 0 1 0 0 0 0 0 0 0 0 0 0 3 14 7% 6	33 19 30 22 15 19 5 2 200 Deadball Rebounds
s ist ech tter	Mykea Gray Kelsey Marshall Endia Banks Sarah Mortensen Taylor Mason Jamir Huston Rebecca Ripley Team Totals Totals Fig. %1: 9 42.1% 2nd: 376.% 12.7 3.4.3% Side: 1.07 3.4.3% Side: 1.09 0.00000000000000000000000000000000	9 9 9 9 9 3-3 anahe. #24 15 22	2-7 6-14 3-7 0-5 2-5 0-0 0-0 31-71 44.4% 33.3% inc. (Maj For: 722 Miami- 2nd 3rd 10 24 22 18	0-3 4-10 0-2 0-4 1-3 0-0 0-0 9-31 3rd: 8-19 2-7 0-0 8-berg None.	5-5 0-0 0-0 0-0 0-0 0-0 2-2 11-15 42.1% 0.0%	2 0 0 2 0 2 1 0 1 17 4th:	5 0 1 0 1 3 2 0 2 27 4 7-15 3-8 3-5	7 3 0 3 1 0 2 0 1 2 0 1 2 5 0 3 0 0 3 3 3 144 16 46.7% 60.0%	23 44 16 6 0 5 0 2 82 6 6 82 6 6 7 7 1 1 1 2 2	7 0 1 4 0 0 0 0 0	3 3 1 0 0 0 2 0 0 0 113 1 43.1 29.5 73.	0 6 0 3 0 1 0 0 0 0 0 0 0 0 0 0 0 0 0 0 0 0	33 19 30 22 15 19 5 2 200 Deadball Rebounds

Official Basketball Box Temple vs #24/22 Mia		e Ga	me Tot	als F	nal s	Stati	isti	cs						
1/25/18 2:00 p.m. at		sco Ce	nter C	Coral Ga	bles	, Fla								
Γemple 61 • 2-4														
		Total	3-Ptr		Ret	oun	ds							
# Player		FG-FG	FG-FG/	FT-FTA	Off	Def '	Tot	PF	TP	Α	TO	Blk	Stl	Min
s Mia Davis	f	7-17	3-5	2-4	6	5	11	3	19	0	4	1	0	38
1 Shannen Atkinson	c	1-3	0-0	0-0	1	2	3	4	2	0	1	0	1	18
o Alliya Butts	g	8-19	2-9	0-0	3	2	5	0	18	5	3	0	3	38
5 Marissa Mackins	g	1-7	1-5	0-0	1	1	2	3	3	2	2	0	0	16
2 Emani Mayo	g	2-7	0-4	1-2	1	1	2	2	5	1	0	0	3	35
1 Lena Niang		2-6	2-6	0-0	0	2	2	4	6	1	1	0	0	17
3 Desiree Oliver		3-7	0-2	0-0	0	1	1	0	6	2	1	0	0	15
20 Alexa Williamson		0-1	0-0	0-0	1	1	2	0	0	0	0	0	0	5
4 Shantay Taylor		0-1	0-0	2-2	4	4	8	4	2	0	3	0	1	18
Team					3	2	5							
Totals		24-68	8-31	5-8	20	21	41	20	61	11	15	1	8	200
3FG %: 2-8 25.0%	5-19 1-8	26.3% 12.5%	3rd: 7-1	9 44.4%	4th:	7-17 1-6	16	1.2% 5.7%	Game	e: 24- 8-3	31 2	5.3% 5.8%		Deadbal
FT %: 2-2 100.0%	2-3	66.7%	0-	1 0.0%		1-2	50	0.0%		5	8 6	2.5%		1,1
#24/22 Miami 73 • 6-	1													
		Total	3-Ptr		Ret	oun	ds							
## Player		FG-FG	FG-FG	FT-FTA	Off	Def '	Tot	PF	TP	A	TO	Blk	Stl	Min
21 Emese Hof	f	5-9	0-0	3-4	4	4	8	4	13	1	4	1	0	31
Beatrice Mompremier	· f	7-12	1-1	3-4	4	8	12	2	18	4	1	2	2	33
1 Laura Cornelius	q	3-7	2-4	0-0	0	4	4	1	8	5	3	0	0	34
5 Mykea Gray	9	1-7	1-4	2-2	1	2	3	2	5	3	3	0	0	29
o Kelsev Marshall	q	6-9	4-6	1-2	1	0	1	0	17	3	1	0	1	31
				0-3	0	3	3	0	5	1	0	0	2	14
3 Endia Banks		2-6	1-3		U					1				8
		2-6 0-1	0-1	0-0	1	1	2	2	0	1	0	0	0	8
						1 2	2	2	7	1	1	0	0	12
Sarah Mortensen Taylor Mason		0-1 2-3 0-1	0-1 0-0 0-0	0-0	1 1 0	2	3	2	7	1	1	0	0	
Sarah Mortensen Taylor Mason Jamir Huston		0-1 2-3	0-1	0-0 3-4	1 0 0	1 0	3 1 0	2	7	1	1	0	0	12
22 Sarah Mortensen 13 Taylor Mason 15 Jamir Huston 18 Rebecca Ripley Team		0-1 2-3 0-1 0-0	0-1 0-0 0-0 0-0	0-0 3-4 0-0 0-0	1 1 0 0	2 1 0 1	3 1 0 1	2 1 0	7 0	1 0 0	1 1 0	0 0	0 1 0	12 8 0+
Sarah Mortensen Taylor Mason Jamir Huston Rebecca Ripley		0-1 2-3 0-1	0-1 0-0 0-0 0-0	0-0 3-4 0-0	1 1 0 0	2 1 0 1	3 1 0	2 1 0	7 0	1	1 1 0	0	0	12 8 0+
22 Sarah Mortensen 33 Taylor Mason 34 Rebecca Ripley Team Totals	: 8-13	0-1 2-3 0-1 0-0	0-1 0-0 0-0 0-0	0-0 3-4 0-0 0-0	1 1 0 0 0	2 1 0 1	3 0 1 38	2 1 0	7 0 0	1 0 0	1 1 0	0 0 0	0 1 0	12 8 0+
22 Sarah Mortensen 23 Taylor Mason 25 Jamir Huston 26 Rebecca Ripley Team Totals 1st + FG %: 5-18 27.8% 2nc 3FG %: 3-9 33.3%	3-3	0-1 2-3 0-1 0-0 26-55	0-1 0-0 0-0 0-0 9-19 3rd: 7-1	0-0 3-4 0-0 0-0 12-19	1 1 0 0 0	2 1 0 1 26 6-11	3 0 1 38	14	7 0 0	1 0 0 19 e: 26- 9-1	1 1 0	0 0 0 3 7.3%	0 1 0	12 8 0+ 200 Deadball sebound
22 Sarah Mortensen 23 Taylor Mason 24 Jamir Huston 25 Rebecca Ripley Team Totals 1st - FG %: 5-18 27.8% 2nd 37G %: 3-9 33.33% 2nd 17 %: 4-6 66.7%	3-3 0-0	0-1 2-3 0-1 0-0 26-55 61.5% 100.0%	0-1 0-0 0-0 0-0 0-0 3rd: 7-1 3-	0-0 3-4 0-0 0-0 12-19	1 1 0 0 0	2 1 0 1 26	3 0 1 38	2 1 0	7 0 0	1 0 0 19	1 1 0	0 0 0 3	0 1 0	12 8 0+ 200
22 Sarah Mortensen 33 Taylor Mason 53 Jamir Huston 23 Rebecca Ripley Team Totals 1st • FG %: 5:18 27.8% 2nc 376 %: 3:0 33.3% 2nc 57 %: 46 66.2% 5000000000000000000000000000000000000	3-3 0-0 castle,	0-1 2-3 0-1 0-0 26-55 61.5% 100.0% 0.0% Bryan Bi	0-1 0-0 0-0 0-0 0-0 3ed: 7-1 3-2 unette	0-0 3-4 0-0 0-0 12-19	1 1 0 0 0	2 1 0 1 26 6-11	3 0 1 38	14	7 0 0	1 0 0 19 e: 26- 9-1	1 1 0	0 0 0 3 7.3%	0 1 0	12 8 0+ 200 Deadball sebound
22 Sarah Mortensen 23 Taylor Mason 24 Jamir Huston 25 Rebecca Ripley Team Totals 1st - FG %: 5-18 27.8% 2nc 3rG %: 3-9 33.33% 2nc 17 %: 4-6 66.7%	3-3 0-0 castle,	0-1 2-3 0-1 0-0 26-55 61.5% 100.0% 0.0% Bryan Bi	0-1 0-0 0-0 0-0 0-0 3ed: 7-1 3-2 unette	0-0 3-4 0-0 0-0 12-19	1 1 0 0 0	2 1 0 1 26 6-11	3 0 1 38	14	7 0 0	1 0 0 19 e: 26- 9-1	1 1 0	0 0 0 3 7.3%	0 1 0	12 8 0+ 200 Deadball sebound
22 Sarah Mortensen 33 Taylor Mason 53 Jamir Huston 33 Rebecca Ripley Team Totals 1st -FG %: 5-18 27.8% 2nc 3rG %: 3-9 33.3% 7r %: 4-6 6.5% Viffcials: Nic Cappel, Mark Hard echnical fouls: Temple-None.	3-3 0-0 castle, #24/2	0-1 2-3 0-1 0-0 26-55 61.5% 100.0% 0.0% Bryan Big 2 Miami-	0-1 0-0 0-0 0-0 0-0 3ed: 7-1 3-2 unette	0-0 3-4 0-0 0-0 12-19	1 1 0 0 0	2 1 0 1 26 6-11	3 0 1 38	14	7 0 0	1 0 0 19 e: 26- 9-1 12-	1 1 0	0 0 0 3 7.3%	0 1 0	12 8 0+ 200 Deadball sebound
22	3-3 0-0 castle, #24/2	0-1 2-3 0-1 0-0 26-55 61.5% 100.0% 0.0% Bryan Br 2 Miami-	0-1 0-0 0-0 0-0 0-0 3-d: 7-1 3-2 2-1 unette	0-0 3-4 0-0 0-0 12-19 13 53.8% 4 75.0% 5 40.0%	1 1 0 0 0	2 1 0 1 26 6-11	3 1 0 1 38 38	2 1 0 14 1.5%	7 0 0 73 Game	1 0 0 19 e: 26- 9-1 12-	1 1 0 14 55 4 19 4	0 0 0 7.3% 7.4% 3.2%	0 1 0 6 I R	12 8 0+ 200 Deadball sebound

Official Basketball Box 5 #21/20 Miami vs Purdu 11/29/18 7:00 p.m. at	e													
#21/20 Miami 63 • 6-2														
		Total	3-Ptr			oounc								
** Player		FG-FGA	FG-FGA	FT-FTA	Off	Def 1	ot	PF	TP	Α.	TO	Blk	Stl	Min
21 Emese Hof	f	11-17	0-0	3-4	7	7	14	1	25	1	3	3	1	36
32 Beatrice Mompremier	f	4-12	0-0	0-1	2	4	6	2	8	2	1	0	5	38
01 Laura Cornelius	g	3-9	1-5	2-2	1	0	1	2	9	2	3	0	0	36
os Mykea Gray	9	3-5	2-3	0-0	0	0	0	4	8	1	1	0	0	11
20 Kelsey Marshall	9	3-9	0-6	0-0	0	2	2	3	6	4	1	0	1	29
03 Endia Banks		0-0	0-0	0-0	0	0	0	4	0	1	2	0	1	16
12 Sarah Mortensen		0-1	0-1	0-0	0	0	0	1	0	0	0	0	0	4
13 Taylor Mason		0-3	0-0	4-4	2	3	5	3	4	0	2	0	0	26
15 Jamir Huston		0-0	0-0	0-0	0	0	0	1	0	0	0	0	0	3
23 Rebecca Ripley		1-1	1-1	0-0	0	0	0	0	3	0	0	0	0	1
Team					2	2	4							
Totals		25-57	4-16	9-11	14	18	32	21	63	11	13	3	8	200
1st - FG %: 6-17 35.3% 2nd: 3FG %: 2-7 28.6% FT %: 1-2 50.0% Purdue 74 ● 6-2	7-10 0-1 6-6	70.0% 0.0% 100.0%	3rd: 5:14 1:4 0:1	35.7% 25.0% 0.0%		7-16 1-4 2-2	100	3.8% 5.0% 3.0%	Gam	9-1	6 2	3.9% 5.0% 1.8%		Deadball ebounds 1
		Total	3-Ptr			oounc								
## Player				FT-FTA		Def 1		PF	TP		TO		Stl	Min
32 Ae'Rianna Harris	f	4-8	0-0	3-4	3	4	7	3	11	1	2	4	0	25
45 Fatou Diagne	С	0-5	0-0	0-0	1	2	3	4	0	0	2	1	0	19
01 Karissa McLaughlin	9	5-10	5-5	3-4	0	3	3	3	18	7	3	0	1	40
11 Dominique Oden	9	8-14	6-10	5-5	2	2	4	2	27	0	0	0	3	38
25 Tamara Farquhar	9	2-6	0-0	0-0	3	4	7	1	4	3	2	1	0	31
03 Lyndsey Whilby		0-1	0-0	0-0	0	1	1	0	0	0	0	0	1	7
05 Cassidy Hardin		0-0	0-0	0-0	0	0	0	0	0	0	0	0	0	2
23 Kayana Traylor		3-5	1-3	1-1	0	1	1	1	8	4	1	0	0	25
30 Nyagoa Gony		1-1	0-0	4-6	0	1	1	2	6	0	1	0	0	13
Team Totals		23-50	12-18	16-20	11	19	30	16	74	15	13	6	5	200
1st - FG %: 8-18 44.4% 2nd: 3FG %: 5-9 55.6% FT %: 3-4 75.0% Officials: Roy Gulbeyan, Tiara Cn		45.5% 80.0% 50.0% ina Cross	3rd: 3-10 0-0 3-4	30.0% 0.0% 75.0%		7-11 3-4 8-8	63	3.6% 5.0% 3.0%	,	E: 23-5 12-1 16-2	i0 4	6.0% 6.7% 0.0%	- 1	Deadball ebounds 2
Technical fouls: #21/20 Miami-N Attendance: 5831				*										
#21/20 Miami	1st 15	2nd 3rd 20 11	1 4th	Total 63		Points		In Paint	O T/		2nd	Fa: Bre		Bench
#21/20 Miami Purdue	24	16 9	25	74		UM		36	2	0	14	4 7		7
Last FG - UM 4th-00:26, PUR 4th-02 Largest lead - UM by 2 1st-09:42, PI UM led for 00:29, PUR led for 37:55	:39. UR by	14 4th-02:	39.			PUR		s	core t	i led - 3 langed	time	s		14

	Wat		ter C	or ur uu	Jies,	, , ,								
olorado 58 • 6-1														
		Total	3-Ptr		Ret	oun	ds .							
Player		FG-FGA	FG-FGA	FT-FTA	Off	Def	Tot	PF	TP	Α	TO	Blk	Stl	Min
Peanut Tuitele	f	5-11	1-3	4-4	2	2	4	3	15	0	3	2	2	32
Quinessa Caylao-Do	9	2-11	1-3	1-2	0	1	1	3	6	0	1	0	2	31
Alexis Robinson	9	6-16	1-8	0-0	1	2	3	4	13	2	1	0	0	28
Kennedy Leonard	9	2-9	0-4	2-4	0	4	4	4	6	13	8	0	3	40
Mya Hollingshed	9	5-11	2-6	0-0	1	6	7	4	12	1	0	1	2	27
Emma Clarke		1-2	0-1	0-0	0	0	0	1	2	0	2	0	0	6
Lesila Finau		0-2	0-2	0-0	0	1	1	1	0	0	0	0	0	7
Mathilde Diop		0-0	0-0	0-0	2	1	3	2	0	1	1	1	0	13
Annika Jank Team		2-4	0-1	0-0	6	1	7	U	4	0	3	1	1	16
Totals		23-66	5-28	7-10	14	19	33	22	58	17	19	5	10	200
		23-00	3-20	7-10	14	19	ادد	22	201	1/	19	3		
st - FG %: 7-18 38.9% 2nd: 3FG %: 1-6 16.7%	5-15	33.3% 16.7%	3rd: 4-12	33.3%	4th:	7-21	33	3.3%	Game	: 23-		7 9%		ebounds
SPG %: 1-6 16.7% FT %: 0-0 0.0%	3-4	75.0%	1-4 4-6	66.7%		0-0		0.0%		7-3		0.0%	R	ebounds 1
Player		Total FG-FGA	3-Ptr FG-FGA	FT-FTA	Off	oun Def	Tot		TP		то	Blk		Min
Emese Hof	f	2-4	0-0	3-4	3	7	10	2	7	3	2	1	1	35
Beatrice Mompremier	f	7-14	0-0	1-4	0	8	8	2	15	0	7	2	0	27
Laura Cornelius	q	8-11	4-6	6-6	0	2	2	2	26	3	1	0	2	34
Mykea Gray	9	3-5	1-2	1-2	0	1	1	1	8	2	4	0	2	32
Kelsey Marshall Endia Banks	9	4-8 2-5	1-4 2-3	0-2 2-2	0	4	4	3	9	2	2	0	1	24
Endia Banks Sarah Mortensen		0-0	0-0	0-0	0	0	0	0	0	0	0	0	0	25
		0-0	0-0	0-0	0	0	0	2	0	2	1	0	0	15
		0-1	0-1	0-0	0	1	1	0	0	0	2	0	0	5
Taylor Mason									٩	0	- 4	U	٩	,
Taylor Mason Jamir Huston		0-1	0 0			4	8							
Taylor Mason		26-49	8-16	13-20	7	31	8 38	14	73	13	23	4	9	200
Taylor Mason Jamir Huston Team Totals	4-8 0-0 4-6	0.1			7		38	14 0.0% 5.7% 5.0%		: 26-	49 5	4 3.1% 50.0% 5.0%	-1	eadball
Taylor Mason 5 Jamir Huston Team Totals 5 F %: 6:44 57.1% 2nd: 56 %: 5:5 60.0% FF %: 0-0 0.0% Fidals: Brandon Enterline, Ang	0-0 4-6 jelica 5	26-49 50.0% 66.7% Suffren,Jo	8-16 3rd: 8-15 4-5 0-2 seph Vasi	53.3% 80.0% 0.0%	7	31 6-12 1-6	38	0.0%		: 26-	49 5	3.1%	-1	Deadball ebounds
Taylor Mason Jamir Huston Team Totals 4: FG %: 8-14 57.1% 2nd: 376 %: 3-5 60.0% Fidials: Brandon Enterline,Ang chnical fouls: Colorado-None. tendance: 896	0-0 4-6 elica 9 #21/	26-49 50.0% 0.0% 66.7% Suffren,Jo. 20 Miami-	8-16 3rd: 8-15 4-5 0-2 seph Vas: None.	53.3% 80.0% 0.0% sily	7	31 6-12 1-6 9-12	38 50 16 75	1.0% 5.7% 5.0%	Game	: 26- 8-: 13-	49 5 16 5 20 6	i3.1% i0.0% i5.0%	E R	Deadball ebounds 4
3 Taylor Mason 5 Jamir Huston Team Totals 1st - FG %: 8-14 57.1% 2nd: 3FG %: 3-5 60.0%	0-0 4-6 jelica s #21/	26-49 50.0% 66.7% Suffren,Jo 20 Miami-	8-16 3rd: 8-15 4-5 0-2 seph Vas: None.	53.3% 80.0% 0.0% sily	7	31 6-12 1-6	38	3.0% 5.7% 5.0%	Game	: 26- 8-: 13-	49 5 16 5 20 6	i3.1% i0.0% i5.0%	E R	Deadball ebounds



				-	_	-					
Official Basketball Box Scor Marvland Eastern Shore vs				nal s	Stati	stics					
12/16/18 1:00 p.m. at Wat				bles	Fla.						
Marvland Eastern Shore 53											
Mai yiana Lasterii Silore 55	Total	3-Ptr		Dah	oound	le					
## Player		FG-FGA	FT-FTA				TP	А	то в	IV SI	II Min
oo Chioma Nkpuechina f	0-0	0-0	0-0	0	1	1 5	0	0	1	0 1	
04 Blairesha Gills-Mile f	3-10	0-0	0-0	5		12 3	6	3	2		1 32
02 Ciani Byrom g	5-15	2-9	2-4	ő	2	2 0	14	3	4		36
21 Ra'Jean Martin o	1-8	1-5	0-0	2	1	3 3	3	1	3		1 25
32 Kevera Eaton o	6-18	3-7	0-2	2	2	4 2	15	2	2		2 33
03 Brooklyn Bailey	0-10	0-1	0-0	0	1	1 1	0	1	2		0 8
11 Adrienne lones	1-2	1-2	0-0	ő	î	1 1	3	2	ĩ	0 1	
12 Rose Smith	1-4	0-0	0-0	0	1	1 2	2	0	0		9
15 Angelique Taylor	0-0	0-0	0-0	0	Ô	o o	ő	0	0	0 1	
20 Taylor Clayborne	0-0	0-0	0-0	0	0	0 0	0	0	0		0 1
23 Dominique Walker	3-9	0-0	1-2	4	5	9 5	7	1	0		1 24
33 Amanda Carnev	1-3	1-3	0-0	1	0	1 2	3	0	0		6
Team	1-5	1-3	0-0	8		13 6		0	1	0 '	0
Totals	21-72	8-27	3-8	22		18 24	53	13	16	0	7 200
1st - FG %: 3-18 16.7% 2nd: 6-17	35.3%	3rd: 5-16	31.3%		7-21	33.3%		e: 21-7	2 29.	264	Deadball
3FG %: 0-5 0.0% 4-11	36.4%	1-7	14.3%	4011	3-4	75.0%	Game	8-2	7 29.	6%	Rebounds
FT %: 1-2 50.0% 0-0	0.0%	2-4	50.0%		0-2	0.0%		3-8	37.	5%	3
#24/22 Miami 71 • 9-2											
#24/22 Main /2 - 3 2											
		3. Ptr		Dah	hound	e e					
as Blavor	Total	3-Ptr	let eta		ound		то	٨	TO B	II. C	el Min
ss Player	FG-FGA	FG-FGA		Off	Def T	ot PF	TP		то в		
12 Sarah Mortensen f	FG-FGA 2-5	FG-FGA 0-3	1-4	Off 2	Def T	ot PF	5	3	0	1 :	2 26
12 Sarah Mortensen f 21 Emese Hof f	FG-FGA 2-5 9-11	FG-FGA 0-3 0-0	1-4 2-3	Off 2 2	Def T	ot PF 3 1 8 1	5 20	3	0	1 1	2 26 0 24
12 Sarah Mortensen f 21 Emese Hof f 01 Laura Cornelius q	FG-FGA 2-5 9-11 3-6	0-3 0-0 3-5	1-4 2-3 0-0	Off 2 2 0	Def T 1 6 1	ot PF 3 1 8 1 1 1	5 20 9	3 1 4	0 0 4	1 1	2 26 0 24 2 27
12 Sarah Mortensen f 21 Emese Hof f 01 Laura Cornelius q 05 Mykea Gray g	2-5 9-11 3-6 5-12	0-3 0-0 3-5 1-8	1-4 2-3 0-0 1-4	Off 2 2 0 0	Def T 1 6 1 3	ot PF 3 1 8 1 1 1 3 2	5 20 9 12	3 1 4 1	0 0 4 2	1 1 0 1	2 26 0 24 2 27 0 31
12 Sarah Mortensen f 21 Emese Hof f 01 Laura Cornelius o 05 Mykea Gray g 20 Kelsey Marshall g	2-5 9-11 3-6 5-12 1-5	0-3 0-0 3-5 1-8 1-5	1-4 2-3 0-0 1-4 0-0	Off 2 2 0 0	Def T 1 6 1 3	3 1 8 1 1 1 3 2 1 0	5 20 9 12 3	3 1 4 1 4	0 0 4 2	1 1 0 1 0 1 0 0 0 0 0 0 0 0 0 0 0 0 0 0	2 26 0 24 2 27 0 31 0 17
12 Sarah Mortensen f 21 Emese Hof f 01 Laura Cornelius q 05 Mykea Gray g 06 Kelsey Marshall g 07 Endia Banks g	2-5 9-11 3-6 5-12 1-5 3-7	0-3 0-0 3-5 1-8 1-5 1-2	1-4 2-3 0-0 1-4 0-0 0-1	Off 2 2 0 0 0	Def T 1 6 1 3 1 2	3 1 8 1 1 1 3 2 1 0 2 1	5 20 9 12 3 7	3 1 4 1 4 3	0 0 4 2 1	1 1 0 1 0 0 0 0 0 0 1 1 1 1 1 1 1 1 1 1	2 26 0 24 2 27 0 31 0 17 2 24
12 Sarah Mortensen f 21 Emese Hof f 01 Laura Cornelius q 05 Mykea Gray 9 20 Kelsey Marshall 9 03 Endia Banks 13 Taylor Mason	2-5 9-11 3-6 5-12 1-5 3-7 0-3	FG-FGA 0-3 0-0 3-5 1-8 1-5 1-2 0-3	1-4 2-3 0-0 1-4 0-0 0-1 2-2	Off 2 2 0 0 0 0	Def T 1 6 1 3 1 2	ot PF 3 1 8 1 1 1 3 2 1 0 2 1 1 2	5 20 9 12 3 7 2	3 1 4 1 4 3 0	0 0 4 2 1 1	1 1 0 0 0 0 0 0 0 0 0 0 0 0 0 0 0 0 0 0	2 26 0 24 2 27 0 31 0 17 2 24 0 16
12 Sarah Mortensen f 21 Emese Hof ol 10 Laura Cornelius ol 05 Mykea Gray 9 20 Kelsey Marshall 9 21 Endia Banks 13 Taylor Mason 13 Taylor Mason 15 Jamir Huston	FG-FGA 2-5 9-11 3-6 5-12 1-5 3-7 0-3 0-1	FG-FGA 0-3 0-0 3-5 1-8 1-5 1-2 0-3 0-0	1-4 2-3 0-0 1-4 0-0 0-1 2-2 0-0	Off 2 2 0 0 0 0 1	Def T 1 6 1 3 1 2 0 4	ot PF 3 1 8 1 1 1 3 2 1 0 2 1 1 2 5 3	5 20 9 12 3 7 2	3 1 4 1 4 3 0 2	0 0 4 2 1 1 0 3	1 1 0 0 0 0 0 0 1 1 1 0 0 0 0 0 0 0 0 0	2 26 0 24 2 27 0 31 0 17 2 24 0 16 2 13
12 Sarah Mortensen f 21 Emese Hof f 21 Laura Cornelius o 05 Mykea Gray 9 20 Kelsey Marshall 9 31 Endia Banks 13 Taylor Mason 13 21 Jamir Huston 13 22 Beatrice Mompremier	2-5 9-11 3-6 5-12 1-5 3-7 0-3	FG-FGA 0-3 0-0 3-5 1-8 1-5 1-2 0-3	1-4 2-3 0-0 1-4 0-0 0-1 2-2	Off 2 2 0 0 0 0 1 1 6	Def T 1 6 1 3 1 2 0 4 8 1	ot PF 3 1 8 1 1 1 3 2 1 0 2 1 1 2 5 3 14 3	5 20 9 12 3 7 2	3 1 4 1 4 3 0	0 0 4 2 1 1	1 1 0 0 0 0 0 0 1 1 1 0 0 0 0 0 0 0 0 0	2 26 0 24 2 27 0 31 0 17 2 24 0 16
12 Sarah Mortensen f 21 Emese Hof ol 10 Laura Cornelius ol 05 Mykea Gray 9 20 Kelsey Marshall 9 21 Endia Banks 13 Taylor Mason 13 Taylor Mason 15 Jamir Huston	FG-FGA 2-5 9-11 3-6 5-12 1-5 3-7 0-3 0-1	FG-FGA 0-3 0-0 3-5 1-8 1-5 1-2 0-3 0-0	1-4 2-3 0-0 1-4 0-0 0-1 2-2 0-0	Off 2 2 0 0 0 0 1	Def T 1 6 1 3 1 2 0 4 8 1 5	ot PF 3 1 8 1 1 1 3 2 1 0 2 1 1 2 5 3	5 20 9 12 3 7 2	3 1 4 1 4 3 0 2	0 0 4 2 1 1 0 3	1 1 0 0 0 0 0 0 0 0 0 0 0 0 0 0 0 0 0 0	2 26 0 24 2 27 0 31 0 17 2 24 0 16 2 13
12 Sarah Mortensen r 21 Emese Hof	FG-FGA 2-5 9-11 3-6 5-12 1-5 3-7 0-3 0-1 5-14	FG-FGA 0-3 0-0 3-5 1-8 1-5 1-2 0-3 0-0 0-0	1-4 2-3 0-0 1-4 0-0 0-1 2-2 0-0 3-5	Off 2 2 0 0 0 1 1 6 4	Def T 1 6 1 3 1 2 0 4 8 1 5 31 4	ot PF 3 1 8 1 1 1 3 2 1 0 2 1 1 2 5 3 14 3 9	5 20 9 12 3 7 2 0 13	3 1 4 1 4 3 0 2 1	0 0 4 2 1 1 0 3 6	1 1 0 0 0 0 0 0 0 0 0 0 0 0 0 0 0 0 0 0	2 26 0 24 2 27 0 31 0 17 2 24 0 16 2 13 1 22
12 Sarah Mortensen r 12 Emese Hof f 13 Laura Cornellus o 15 Mykea Gray o 16 Kelsey Marshall o 17 Endia Banks o 18 Taylor Masson o 18 Jamir Huston o 19 Beatrice Morpremier Team Totals 144 (76 to 50 t	FG-FGA 2-5 9-11 3-6 5-12 1-5 3-7 0-3 0-1 5-14 28-64	FG-FGA 0-3 0-0 3-5 1-8 1-5 1-2 0-3 0-0 0-0 6-26	1-4 2-3 0-0 1-4 0-0 0-1 2-2 0-0 3-5	Off 2 2 0 0 0 1 1 6 4	Def T 1 6 1 3 1 2 0 4 8 1 5 3 3 1 2	3 1 8 1 1 1 2 3 2 1 0 2 1 1 2 5 3 14 3 9 47 14 33.3% 0.0%	5 20 9 12 3 7 2 0 13	3 1 4 1 4 3 0 2 1	0 0 4 2 1 1 0 3 6	1 1 0 0 0 0 0 0 0 0 0 0 0 0 0 0 0 0 0 0	2 26 0 24 2 27 0 31 0 17 2 24 0 16 2 13 1 22 9 200 Deadball Rebounds
12 Sarah Mortensen r 12 Emese Hof r 61 Laura Cornelius o 65 Mykea Gray o 90 Kelsey Marshall o 91 Endis Banks 13 Taylor Mason 13 Banylor Mason 15 Jamir Huston 16 Beatrice Mompremier Team Totals 16 F6 % 8.818 44 % 206. 6:13 17 F6 % 2.20 206. 6:5 17 F7 % 2.20 206. 6:5 17 F7 % 2.20 206. 6:5	FG-FGA 2-5 9-11 3-6 5-12 1-5 3-7 0-3 0-1 5-14 28-64	FG-FGA 0-3 0-0 3-5 1-8 1-5 1-2 0-3 0-0 0-0 6-26 3rd: 9-18 2-7 0-3	1-4 2-3 0-0 1-4 0-0 0-1 2-2 0-0 3-5 9-19	Off 2 2 0 0 0 1 1 6 4	Def T 1 6 1 3 1 2 0 4 8 1 5 31 4	ot PF 3 1 8 1 1 1 1 3 2 1 0 2 1 1 2 5 3 14 3 9 47 14	5 20 9 12 3 7 2 0 13	3 1 4 1 4 3 0 2 1	0 0 4 2 1 1 0 3 6	1 1 0 0 0 0 0 0 0 0 0 0 0 0 0 0 0 0 0 0	2 26 0 24 2 27 0 31 0 17 2 24 0 16 2 13 1 22 9 200
12 Sarah Mortensen r 12 Emese Hof r 10 Laura Cornelius 0 15 Mykea Gray 0 10 Kelsey Marshall 0 10 Endis Banks 1 13 Taylor Mason 1 13 Banich Husprenier Team 1 10 Tails 1 14 1/00 th 18 18 44 44 th 18 14 14 14 14 14 14 14 14 14 14 14 14 14	FG-FGA 2-5 9-11 3-6 5-12 1-5 3-7 0-3 0-1 5-14 28-64 46.2% 33.3% 60.0%	FG-FGA 0-3 0-0 3-5 1-8 1-5 1-2 0-3 0-0 0-0 6-26 3rd: 9-18 2-7 0-3 ord Sidlask	1-4 2-3 0-0 1-4 0-0 0-1 2-2 0-0 3-5 9-19 50.0%	Off 2 2 0 0 0 1 1 6 4 16	Def T 1 6 1 3 1 2 0 4 8 1 5 3 3 1 2	3 1 8 1 1 1 2 3 2 1 0 2 1 1 2 5 3 14 3 9 47 14 33.3% 0.0%	5 20 9 12 3 7 2 0 13	3 1 4 1 4 3 0 2 1	0 0 4 2 1 1 0 3 6	1 1 0 0 0 0 0 0 0 0 0 0 0 0 0 0 0 0 0 0	2 26 0 24 2 27 0 31 0 17 2 24 0 16 2 13 1 22 9 200 Deadball Rebounds
12 Sarah Mortensen r 12 Emese Hof r 61 Laura Cornelius o 65 Mykea Gray o 90 Kelsey Marshall o 91 Endis Banks 13 Taylor Mason 13 Banylor Mason 15 Jamir Huston 16 Beatrice Mompremier Team Totals 16 F6 % 8.818 44 % 206. 6:13 17 F6 % 2.20 206. 6:5 17 F7 % 2.20 206. 6:5 17 F7 % 2.20 206. 6:5	FG-FGA 2-5 9-11 3-6 5-12 1-5 3-7 0-3 0-1 5-14 28-64 46.2% 33.3% 60.0%	FG-FGA 0-3 0-0 3-5 1-8 1-5 1-2 0-3 0-0 0-0 6-26 3rd: 9-18 2-7 0-3 ord Sidlask	1-4 2-3 0-0 1-4 0-0 0-1 2-2 0-0 3-5 9-19 50.0%	Off 2 2 0 0 0 1 1 6 4 16	Def T 1 6 1 3 1 2 0 4 8 1 5 3 3 1 2	3 1 8 1 1 1 2 3 2 1 0 2 1 1 2 5 3 14 3 9 47 14 33.3% 0.0%	5 20 9 12 3 7 2 0 13	3 1 4 1 4 3 0 2 1	0 0 4 2 1 1 0 3 6	1 1 0 0 0 0 0 0 0 0 0 0 0 0 0 0 0 0 0 0	2 26 0 24 2 27 0 31 0 17 2 24 0 16 2 13 1 22 9 200 Deadball Rebounds
12 Sarah Mortensen r 12 Emese Hof r 61 Laura Cornelius 0 5 Mykea Gray 0 50 Kelsey Marshall 0 50 Endia Banks 13 Taylor Mason 70 Endia Banks 13 Taylor Mason 70 Totals 140 F6x 9.18 444% 2246 6.11 167 6x 9.28 225% 256 6.51 76 6x 2.28 225% 35 76 F6x 2.28 205.05 J. Kathelen 1 76 Tethical Routs Navyland Eastern Sh. Attendance: 1086	FG-FGA 2-5 9-11 3-6 5-12 1-5 3-7 0-3 0-1 5-14 28-64 46.2% 33.3% 60.0%	FG-FGA 0-3 0-0 3-5 1-8 1-5 1-2 0-3 0-0 0-0 6-26 3nd: 9-18 2-7 0-3 ord Sidlask	1-4 2-3 0-0 1-4 0-0 0-1 2-2 0-0 3-5 9-19 50.0%	Off 2 2 0 0 0 1 1 6 4 16	Def T 1 6 1 3 1 2 0 4 8 1 5 31 4	ot PF 3 1 8 1 1 1 2 1 0 2 1 1 2 5 3 14 3 9 47 14 33,3% 44,4%	5 20 9 12 3 7 2 0 13	3 1 4 1 4 3 0 2 1 19	0 0 4 2 1 1 0 3 6	1 1 1 0 0 0 0 0 0 0 0 0 0 0 0 0 0 0 0 0	2 26 0 24 2 27 0 31 0 17 2 24 0 16 2 13 1 22 9 200 Deadball Rebounds
12 Sarah Mortensen r 12 Emese Hof r 13 Laura Cornelius 0 14 Mykes Gray 0 15 Mykes Gray 0 16 Kelsey Marshall 0 16 Mykes Gray 0 16 Kelsey Marshall 0 17 Marshall 0 18 Jamir Huston 1 18 Fort 5 Jamir Huston 1 18 Jam	FG-FGA 2-5 9-11 3-6 5-12 1-5 3-7 0-3 0-1 5-14 28-64 46.2% 33.3% 60.0%	FG-FGA 0-3 0-0 3-5 1-8 1-5 1-2 0-3 0-0 0-0 6-26 3nd: 9-18 2-17 0-3 ord Sidlask #24/22 N	1-4 2-3 0-0 1-4 0-0 0-1 2-2 0-0 3-5 9-19 50.0%	Off 2 2 0 0 0 1 1 6 4 16	Def T 1 6 1 3 1 2 0 4 8 1 5 31 4 9 Points	ot PF 3 1 8 1 1 1 2 1 0 2 1 1 2 5 3 14 3 9 17 14 33.3% 44.4%	5 20 9 12 3 7 2 0 13 71 Game	3 1 4 1 1 4 3 0 2 1 1 19 :: 28-6 6-2 9-1	0 0 4 2 1 1 0 3 6	1 1 0 0 0 0 0 0 0 0 0 0 0 0 0 0 0 0 0 0	2 26 0 24 2 27 0 31 0 17 2 24 0 13 1 22 9 200 Deadball Rebounds
12 Sarah Mortensen r 12 Emese Hof r 13 Laura Cornelius 0 16 Mykea Gray 0 18 Kelsey Marshall 0 18 Gregor Banks 18 Jamir Huston 1 18 För lig Jamir Huston 1 18 Kelsen 1 Jamir Huston 1 18 Jamir Hu	FG-FGA 2-5 9-11 3-6 5-12 1-5 3-7 0-1 5-14 28-64 46.2% 60.0% ench, Edwa ore-None.	FG-FGA 0-3 0-0 3-5 1-8 1-5 1-2 0-3 0-0 6-26 3rd: 9-18 2-7 0-3 rd Sidlask #24/22 N	1-4 2-3 0-0 1-4 0-0 0-1 2-2 0-0 3-5 9-19 50.0% 9-19 tiami-Non	Off 2 2 0 0 0 1 1 6 4 16	Def T 1 6 1 3 1 2 0 4 8 1 5 3 3 1 2 0 4 8 1 5 6 6 7 8 1 9 8 1 9 1 9 1 8 1 8 1 8 1 8 1 8 1 8	ot PF 3 1 8 1 1 1 2 1 0 2 1 1 2 5 3 14 3 9 17 14 33.3% 44.4%	5 20 9 12 3 7 2 0 13	3 1 4 1 4 3 0 2 1 1 19 :: 28-6 6-2 9-1	0 0 4 2 1 1 0 3 6 17 17	1 1 0 0 0 0 0 0 1 1 1 1 1 1 1 1 1 1 1 1	2 26 0 24 2 27 0 31 1 17 2 24 0 16 0 16 1 22 9 200 Deadball Rebounds
12 Sarah Mortensen r	FG-FGA 2-5 9-11 3-6 5-12 1-5 3-7 0-3 0-1 5-14 28-64 46.2% acre-None.	FG-FGA 0-3 0-0 3-5 1-8 1-5 1-2 0-3 0-0 6-26 3rd: 9-18 2-7 0-3 rd Sidlask #24/22 N	1-4 2-3 0-0 1-4 0-0 0-1 2-2 0-0 3-5 9-19 50.0% 0.0% y fiami-Non	Off 2 2 0 0 0 1 1 6 4 16	Def T 1 6 1 3 1 2 0 4 8 1 5 31 4 8 1 5 4 9 Points MDES	Ot PF 3 1 8 1 1 1 2 1 0 2 1 1 2 5 3 14 3 9 1 17 14 33.3% 44.4%	5 20 9 12 3 7 2 0 13 7 13 Game	3 1 4 1 4 3 0 2 1 19 19 19 19 19 19 19 19 19 19 19 19 1	0 0 4 2 1 1 0 3 6 17 17 17 2nd 43.3 6 23.9 47.	1 1 0 0 0 0 0 0 0 0 0 0 0 0 0 0 0 0 0 0	2 26 0 24 2 27 0 31 0 17 2 24 0 16 0 16 1 22 0 20 0 20 0 20 0 31 0 17 2 24 0 16 0 16 0 21 3 22 0 31 0 31 0 31 0 31 0 31 0 31 0 4 0 4 0 4 0 4 0 4 0 4 0 4 0 4 0 4 0 4
132 Sarah Mortensen r 612 Larus Correllus 0 6 Mykea Gray 1 63 Endes Hof r 613 Larus Correllus 0 63 Endis Banks 0 63 Endis Banks 0 63 Endis Banks 1 63 Taylor Mason 1 63 Taylor Mason 1 64 Taylor Mason 1 65 Taylor	FG-FGA 2-5 9-11 3-6 5-12 1-5 3-7 0-3 0-1 5-14 28-64 46.2% 33.3% 30-0.0% 60.0%	FG-FGA 0-3 0-0 3-5 1-8 1-5 1-2 0-3 0-0 0-0 6-26 3rd: 9-18 2-7 3rd Sidlask #24/22 N	1-4 2-3 0-0 1-4 0-0 0-1 2-2 0-0 3-5 9-19 50.0% y tiami-Non	Off 2 2 0 0 0 1 1 6 4 16	Def T 1 6 1 3 1 2 0 4 8 1 5 31 4 8 1 5 4 9 Points MDES	Ot PF 3 1 8 1 1 1 3 2 1 0 2 1 1 2 5 3 14 3 9 47 14 33,3% 44,4%	5 20 9 12 3 7 2 0 13 71 Game	3 1 4 1 4 3 0 2 1 1 19 19 6-2-9-1	0 0 4 2 1 1 1 0 3 6 17 17 17 14 44 43. 9 47.	1 1 0 0 0 0 0 0 0 0 0 0 0 0 0 0 0 0 0 0	2 26 0 24 2 27 0 31 1 17 2 24 0 16 0 16 1 22 0 20 0 20 0 31 0 17 2 24 0 16 0 16 0 4 0 4 0 4 0 4 0 4 0 4 0 4 0 4 0 4 0 4

#2	24/23 Miami 90 ● 10-	2	Total	3-Ptr		0-1	nound							
	Plaver			FG-FGA					TP		то	Blk	اس	Min
-	Beatrice Mompremier	-	8-13	0-0	0-2	3		3 1		1	3	O O	2	26
32 21	Emese Hof	f	11-15	0-0	3-5	6		1 2		2	2	0	0	20
01		q	4-5	3-4	0-0	0	2 1	2 1		6	1	0	0	24
05	Mykea Grav	9	7-9	2-4	2-2	0	2	2 0		4	0	0	3	22
20	Kelsev Marshall	9	3-6	1-3	0-0	0	1	1 3		2	2	0	0	20
03	Endia Banks	9	1-4	0-2	0-0	0	2	2 2		5	0	0	0	25
12	Sarah Mortensen		1-4	1-3	0-0	0	3	3 5		3	1	0	1	16
13	Taylor Mason		1-2	0-1	0-1	0		0 0		1	0	0	1	25
15	Jamir Huston		3-4	0-0	0-0	1	0	1 1		0	2	0	î	13
23			0-1	0-0	0-0	Ô	0	ol o		0	0	0	Ô	7
	Team					2	2	4	_				-	
	Totals		39-63	7-17	5-10	12	27 3	9 15	90	24	11	0	8	200
Va	FT %: 1-5 20.0% nderbilt 65 • 4-7	0-1	0.0%	2-2	100.0%			100.0%		5-1	0 5	0.0%		eboun: 2
			Total	3-Ptr			ound							
##				FG-FGA								Blk		Min
34	Mariella Fasoula	f	10-17	0-0	1-2	2		4 2		1	2	0	0	28
22		с	3-7	0-0	0-0	0	3	3 2		0	2	0	1	27
30	Cierra Walker Lealea Carter	q	4-7 6-10	3-5 0-0	0-0	0	1	1 1		2	2	0	1	38
30	Kalei Clemons-Green	9	1-9	0-0	0-0	2	3	5 2		6	1	0	0	37
		9	3-6	1-3	2-3	0		0 1		1	0	0	1	12
	Jordyn Cambridge		1-5	0-3	2-3	0	2	2 1		3	3	0	1	17
02			0-0	0-3	0-0	0	0	0 0		0	0	1	ņ	4
03							0	1	U	U	U	1	۷	*
03	Jackie Welch													200
03	Team		28-61	4-16	5-8	8			65	16	11	1	5	
03 04	Team Totals - FG %: 5-15 33.3% 2nd: 3FG %: 2-7 28.6%	1-4	28-61 41.2% 25.0% 50.0%	4-16 3rd: 9-16 0-2	5-8 56.3% 0.0% 50.0%	8		53.8% 33.3%	Gam	16 e: 28- 4-1	61 4 6 2	1 5.9% 5.0% 2.5%		eadba
03 04 1st Dffi Teci Atte	Team Totals -FG %: 5-15 33.3% 2nd: 3FG %: 2-7 28.6% FT %: 2-2 100.0% cids: Pualani Spuriock, Jody innical fouls: #24/23 Miami-Nindance: 397	1-4 1-2 Cantrone.	41.2% 25.0% 50.0% ell, Meado	3rd: 9-16 0-2 2-4 ow Overst t-None.	56.3% 0.0% 50.0%	8	7-13 1-3	53.8% 53.3%	Gam	e: 28- 4-1 5-	61 4 6 2	5.9% 5.0%	R	Deadbai ebound 1
03 04 1st Tech Atte	Team Totals FG %: 5-15 33.3% 2nd: 2nd: 386 %: 27 28.6% FT %: 2-2 100.0% classifications for the control of the	1-4 1-2 Cantrone.	41.2% 25.0% 50.0% ell, Meadi Vanderbil	3rd: 9-16 0-2 2-4 ow Overst t-None.	56.3% 0.0% 50.0% reet	8	7-13 1-3 0-0	53.8% 33.3% 0.0%	Gam	e: 28- 4-1 5-	61 4 6 2 8 6 2nd hance	5.9% 5.0% 2.5% Fa: Bre	E R st ak	Deadba ebound 1
03 04 1st Teci Atte	Team Totals F6 %: 5-15 33.3% 2nd: 386 %: 2-7 28.6% F7 %: 2-2 100.0% Sidis: Pualani Spurlock, Jody hnical fouls: #24/23 Miami-N ndance: 397 vee by periods 4/23 Miami	1-4 1-2 Cantrone.	41.2% 25.0% 50.0% ell, Meado Vanderbil	3rd: 9-16 0-2 2-4 ow Overst t-None.	56.3% 0.0% 50.0% reet	8	7-13 1-3 0-0	53.8% 33.3% 0.0%	Gam	e: 28-1 4-1 5-1 ff O C	61 4 6 2 8 6	5.9% 5.0% 2.5%	E R st ak	Deadba ebound 1

Off	icial Basketball Box	Scor	e Ga	me Tota	als Fi	nal S	Stati	istics					_	
	bama vs #24/23 Mia					_								
12,	/21/18 6:15 p.m. at	Wint	ter Parl	k, Fla	Warde	n Ar	ena							
Ala	abama 74 • 8-5													
			Total	3-Ptr		Reb	ound	ds						
	Player		FG-FGA	FG-FGA	FT-FTA	Off	Def 1	Totl F	F TP	lΑ	TO	Blk	Stil	Min
22	Arivah Copeland	f	3-4	0-0	0-0	0	1	1	2 6	0	0	1	0	19
40	lasmine Walker	f	5-11	2-8	2-3	3	2	5	2 14	1 2	3	0	1	34
11	Megan Ahrams		1-2	1-2	0-0	0	ñ	0	2 3	1 4	0	0	ô	14
03	lordan Lewis	9	5-11	1-4	2-5	0	2	2	2 13	5	3	0	1	34
24	De'Sha Beniamin	9	1-9	1-4	0-0	1	ñ	ĩ	1 3	lő	ő	0	ô	16
04	Cierra Johnson	9	9-16	3-8	6-7	Ô	6	6	0 27	3	1	1	2	32
05	Hannah Barber		0-0	0-0	0-0	ō	ō	ō	0 0	0	5	0	0	5
10	Taylor Berry		0-0	0-0	0-0	0	0	0	0 0	0	0	0	0	1
12	Allie Craig Cruce		0-0	0-0	0-0	0	1	1	1 0	0	0	0	0	9
23	Shaquera Wade		2-9	1-3	1-2	2	2	4	1 6	0	0	0	1	19
	Ashlev Knight		1-3	0-0	0-1	1	ñ	i	1 2	0	0	0	ô	17
	Team		1 3		0.1	2	1	3		ľ			ĭ	
_	Totals		27-67	9-31	11-18	9			2 74	14	9	2	5	200
	3FG %: 2-10 20.0% FT %: 1-2 50.0%	10-19 3-6 2-5	52.6% 50.0% 40.0%	3rd: 8-16 2-9 3-3	22.2%	4th:	6-15 2-6 5-8	40.0 33.3 62.5	%	e: 27 9- 11	-67 4 31 2 -18 6	40.3% 29.0% 51.1%		eadball ebounds 3
# 2	4/23 Miami 101 • 1:	1-2	Total	3-Ptr		Reh	nunn	ds.						
	Player		FG-FGA	FG-FGA	ET-ETA	Off	Dof 1	Totl 6	PF TP	lα	то	RIV	Stil	Min
32	Beatrice Mompremier	f	7-12	0-0	3-4	5		12	2 17	3	2	0	0	28
21	Emese Hof	c	5-9	0-0	2-2	1	6	7	3 12	1	1	2	0	23
01	Laura Cornelius	9	7-9	6-7	0-0	0	6	6	2 20	5	2	0	ō	27
05	Mykea Grav	9	7-14	5-7	2-2	0	6	6	2 21	1	3	0	0	25
20	Kelsev Marshall	9	5-11	3-5	0-0	1	2	3	2 13	5	0	1	1	23
13	Endia Banks		1-1	1-1	0-0	Ô	3	3	3 3	3	3	0	1	21
12	Sarah Mortensen		0-0	0-0	0-0	0	2	2	4 0	1	1	0	ō	10
13	Taylor Mason		2-5	0-1	0-0	2	2	4	2 4	3	1	0	0	20
15	lamir Huston		4-5	0-0	0-0	0	1	1	2 8	4	0	0	1	19
23	Rebecca Ripley		1-1	1-1	0-0	0	0	0	0 3	0	0	0	0	4
	Team					3	0	3						
	Totals		39-67	16-22	7-8	12	35	47 2	2 101	26	13	3	3	200
1st	- FG %: 8-20 40.0% 2nd: 3FG %: 3-6 50.0% FT %: 3-3 100.0%	12-17 7-7 2-2	70.6% 100.0% 100.0%	3rd: 9-16 2-4 2-3	56.3% 50.0% 66.7%	4th:	10-14 4-5 0-0	71.4 80.0 0.0	%	ne: 39 16 7	-22 7	58.2% 72.7% 87.5%		eadball ebounds 2
Offic	ials: Carla Fountain, Dawn	Marsh	. Talisa G	reen										
ect	nnical fouls: Alabama-None. ndance: 472	#24/	23 Miami	None.										
		1st	2nd 3n	d 4th	Total					off	2nd	Fa		
ltte	re by periods				74		Points				Chano	e Bre	ak	Bench
Sco	oama	9	25 21	1 19										
Sco Alab		9 22	25 21 33 22		101		UA UM			4	11	8		35 18

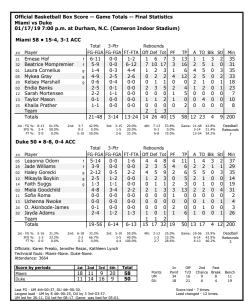
	icial Basketball Box rida A&M vs #24/2			me Tota	ıls Fi	nal:	Stati	stic	s						
	'28/18 7:00 p.m. a			ter I C	oral Ga	bles	, Fla.								
							,								
Flo	rida A&M 54 • 2-9														
			Total	3-Ptr			oound								
**	Player			FG-FGA					PF	TP		TO B			Min
13	Dy`Manee Royal	f	1-6	0-0	3-4	4	5	9	4	5	0	2	0	0	21
30	Jasmine Ballew Mva Move	f	0-1 6-15	0-1	0-0 3-4	1	3	4	0	18	1	1	0	0	18 30
01	Candice Williams	9	6-16	0-2	1-3	0	2	2	1	13	3	3	0	1	32
23	Taylor Darks	9	0-16	0-2	0-0	1	0	1	1	13	0	2	0	1	7
02	Autumn Goram	9	1-2	0-1	0-0	Ô	1	1	1	2	1	1	0	Ô	9
04	Deia Antoine		3-3	1-1	0-0	1	2	3	4	7	1	Ô	0	0	26
11	Morgan Mitchell		0-1	0-0	0-0	0	0	0	1	0	0	1	0	0	8
12	Jhakva Dilworth		1-2	0-0	0-0	0	0	o	0	2	ō	0	ō	ō	8
20	Chiqueria Cook		1-6	0-0	3-6	2	2	4	3	5	1	3	0	2	19
21	Keziah Dilworth		0-5	0-2	0-0	2	0	2	2	0	0	1	0	0	19
34	Auryel Perkins		1-1	0-0	0-0	0	0	0	1	2	0	1	0	0	3
_	Team					2	4	6						4	
	Totals		20-59	4-14	10-17	14	20	34	22	54	8	20	0	4	200
1st	- FG %: 8-17 47.1% 2n	d: 4-16	25.0%	3rd: 7-13	53.8%	4th:			.7%	Game	: 20-5	9 33.	.9%		adball
	3FG %: 2-5 40.0% FT %: 0-0 0.0%	0-4	62.5%	2-3	66.7%		0-2		460.		4-1		6%	Re	bounds
			04.376	2-3	40.010		3.4	73.			20-	.,			3
#2	4/23 Miami 103 • :	12-2													
			Total	3-Ptr			oound							ı.i	
**	Player			FG-FGA					PF	TP		TO B		Stl	Min
21	Emese Hof	f	10-12	0-0	2-3	8		10	2	22	2	2	3	0	22
32	Beatrice Mompremie		6-6	0-0	5-9	2	7	9	2	17	1	1	1	1	20
01	Laura Cornelius Mykea Gray	q	2-6	2-4	5-6	0	0	0	0	11	4	0	1	4	19
20	Kelsev Marshall	9	6-11	4-8	1-1	0	2	2	4	17	0	0	0	3	22
03	Endia Banks	9	0-11	0-1	1-2	0	5	5	1	1	2	3	1	0	21
12	Sarah Mortensen		2-6	2-5	0-0	2	3	5	3	6	0	2	Ô	0	14
13	Taylor Mason		0-5	0-2	1-2	1	1	2	2	1	5	1	0	1	24
15	Jamir Huston		3-4	0-0	4-6	2	2	4	3	10	0	0	2	3	14
23	Rebecca Ripley		1-1	1-1	0-0	0	2	2	1	3	0	1	0	1	9
25	Khaila Prather		4-6	0-0	0-0	1	1	2	0	8	1	1	2	ol	14
	Team					2	4	6							
	Totals		36-67	9-24	22-32	18	29 4	47	20	103	21	14 1	LO 1	6	200
140	- FG %: 10-17 58.8% 2n	d- 8-17	47.1%	3rd: 7-14	50.0%	4th	11,19	57	9%	Game	- 36.4	7 53	7%	D	ladhail
150	- FG %: 10-17 58.8% 2n 3FG %: 3-4 75.0% FT %: 7-11 63.6%	3-9	33.3%	1-4 10-1	25.0%	-etn:	2-7 3-3	28.	6%	Galme	9-2 22-3	4 37	.5% .8%		bounds
					02.5%		3-3	100.	U70		22-3	· 05.	70		3
	ials: Roy Jackson, Meadow inical fouls: Florida A&M-N														
	inical fouis: Florida A&M-N ndance: 979	ione. #.	24/23 MIB	iiii-ivone.											
_															
	re by periods ida A&M	1st 18	2nd 3rd 13 18		Total 54		Points		In Paint	Of T/V		2nd	Fast		lench
	/23 Miami	30	21 25		103		FAMU		20	6		6	7		18
1#24	/23 Pildilli	130	21 23	114/	103		UM		50	36	5	25	14		29
Last	FG - FAMUW 4th-06:12, UM 4	th-01:1	9.							core ti					
Large FAMI	est lead - FAMUW None, UM b JW led for 00:00. UM led for	19 49 4th	i-00:54. iame was t	tied for 00:	47				Li	and ch	anged	- 0 tir	nes.		

Cent	ial Basketball Box : ral Michigan vs #2 0/18 4:00 p.m. at	4/23	Miami						s						
Cent	ral Michigan 90 • 9	9-3													
			Total	3-Ptr			ounc								
	layer			FG-FGA			Def 1		PF	TP		TO			
	leyna Frost	f	9-19	4-5	3-4	2		10	4	25	3	1	0	2	37
	ahari Smith	с	0-0	0-0	0-2	2	0	2	1	0	2	1	0	0	17
	1icaela Kelly	9	7-14	4-7	0-0	3	3	6	4	18	3	3	0	0	39
	resley Hudson	9	7-17	2-9	7-8	2	4	6	1	23	4	2	0	2	40
	1addy Watters	9	4-8	4-7	2-4	0	2	2	1	14	1	0	0	2	38
	Sabrielle Bird		1-1	0-0	0-0	0	0	0	0	2	0	1	0	0	3
	yra Bussell		2-4	2-2	2-2	0	5	5	4	8	1	0	0	1	26
	eam		20.62	46.00	44.00	3	3	6		00		_	_	_	200
	otals		30-63	16-30	14-20	12	25	37	15	90	14	8	0	7	200
3F	G %: 10-17 58.8% 2nd: G %: 6-8 75.0% T %: 0-2 0.0%	9-21 4-9 2-2	42.9% 44.4% 100.0%	3rd: 5-15 2-7 0-0	33.3% 28.6% 0.0%	4th:	6-10 4-6 12-16		.7%	Game	16- 14-	30 5	7.6% 3.3% 0.0%		Deadball ebounds 4
#24	/23 Miami 80 • 12-	-3													
		-	Total	3-Ptr		Pol	ounc	le.							
## P	laver			FG-FGA	LET-ETA		Def 1		PF	TP		то	DIL	c+i	Min
	mese Hof	f	4-9	0-0	2-4	3	3	6	2	10	6	3	4	0	30
	Seatrice Mompremier	f	9-15	0-0	4-10	8		11	1	22	1	4	1	1	33
	aura Cornelius	q	3-10	0-4	3-3	2	7	9	3	9	3	3	0	Ô	34
	Ivkea Grav	q	6-14	3-6	2-3	0	2	2	4	17	2	1	0	2	33
	elsev Marshall	9	4-9	4-8	0-0	0	4	4	5	12	ĩ	1	0	1	26
	ndia Banks	9	1-2	0-1	0-0	0	2	2	0	2	1	0	0	0	17
	arah Mortensen		2-2	2-2	0-0	1	õ	1	0	6	Ô	0	0	0	6
	avlor Mason		0-0	0-0	0-0	0	2	2	0	0	1	0	0	1	9
	haila Prather		1-3	0-0	0-2	1	0	1	2	2	Ô	0	0	1	12
	eam		1.5	0.0	0.2	1	0	1	-	- [Ü			1	
Ť	otals		30-64	9-21	11-22	16	23	39	17	80	15	12	5	6	200
3F	G %: 9-17 52.9% 2nd: G %: 2-8 25.0% T %: 1-4 25.0%	8-16 4-5 1-4	50.0% 80.0% 25.0%	3rd: 7-17 2-4 0-0	41.2% 50.0% 0.0%	4th:	6-14 1-4 9-14	42 25 64	.0%	Game	9-7 11-	1 4	6.9% 2.9% 0.0%		Deadball ebounds 4
Techni	ls: Jeffrey Smith,Bruce Mi cal fouls: Central Michiga lance: 727				EAM.										
Score	by periods	1st	2nd 3rd		Total				In	0		2nd	Fa		
Centra	al Michigan	26	24 12		90		Points		Paint 16	T/		hance 15	Bre		Bench 10
#24/2	3 Miami	21	21 16	22	80		UM		36	8		21	Š		10
Largest	- CMU 4th-03:35, UM 4th-0 lead - CMU by 11 2nd-06:3 d for 32:24. UM led for 06:28	7, UM 8								core ti					

R۷	/#25 Virginia Tech 61 •	13-1, 0	-1 ACC										
		Total	3-Ptr		Reb	ounds							
::	Player	FG-FGA	FG-FGA	FT-FTA	Off	Def Tot	PF	TP	Α	TO	Blk !	StI	Min
11	Regan Magarity f	5-12	0-3	0-0	2	5 7	4	10	3	2	1	0	34
01	Taylor Emery g	8-19	0-7	4-4	4	6 10	3	20	1	1	1	1	35
04	Dara Mabrey g	5-9	5-6	0-0	0	2 2	1	15	1	5	1	0	33
10	Kendyl Brooks g	0-4	0-4	0-0	0	2 2	2	0	1	1	0	2	22
23	Rachel Camp 9	2-4	0-1	0-0	0	1 1	1	4	3	2	0	0	28
00	Trinity Baptiste	2-6	1-2	0-0	1	5 6	4	5	0	1	1	1	25
02	Aisha Sheppard	2-8	1-5	2-2	0	2 2	5	7	0	0	0	1	21
34	Erinn Brooks	0-0	0-0	0-0	0	0 0	1	0	0	0	0	0	2
	Team				1	2 3							_
	Totals	24-62	7-28	6-6	8	25 33	21	61	9	12	4	5	200
	FG %: 5:14 35.7% 2nd: 8:18 3FG %: 3:9 33.3% 3:9 FT %: 2:2 100.0% 0:0	44.4% 33.3% 0.0%	3rd: 6-17 1-6 0-0	35.3% 16.7% 0.0%	46h:	0-4	0.0% 0.0% 0.0%	Game	2: 24- 7-2 6-		8.7% 5.0%		eadball bounds 0
:	: 60 - 12 2 1 0 ACC									0 10	0.070		
Mia	ami 68 • 13-3, 1-0 ACC	Tatal	2 04-		0-6					0 10	0.070		
	•	Total	3-Ptr	ler era		ounds	Loc	Tol				cul	M:-
::	Player	FG-FGA	FG-FGA		Off	Def Tot		TP		то	Blk :	Sti	Min
## 21	Player Emese Hof	FG-FGA	FG-FGA 0-0	5-8	Off 4	Def Tot	2	23	2	TO 1	Blk :	1	31
## 21 32	Player Emese Hof f Beatrice Mompremier f	9-14 9-21	FG-FGA 0-0 0-0	5-8 0-2	Off 4 7	3 7 6 13	2	23 18	2	TO 1 2	Blk :	1	31 32
## 21 32 01	Player Emese Hof f Beatrice Mompremier f Laura Cornelius g	9-14 9-21 2-6	FG-FGA 0-0 0-0 0-2	5-8 0-2 1-2	Off 4 7 0	3 7 6 13 5 5	3	23 18 5	1 2	TO 1 2 0	Blk : 4 1 0	1 1 1	31 32 27
## 21 32 01 05	Player Emese Hof Beatrice Mompremier Laura Cornelius Mykea Gray	9-14 9-21 2-6 2-10	0-0 0-0 0-2 2-6	5-8 0-2 1-2 7-9	Off 4 7 0	Def Tot 3 7 6 13 5 5 4 4	2 3 3 0	23 18 5 13	2 1 2 4	TO 1 2 0 2	Bik : 4 1 0 0	1 1 1 1	31 32 27 32
## 21 32 01 05 20	Player Emese Hof f Beatrice Mompremier f Laura Cornelius g	9-14 9-21 2-6 2-10	FG-FGA 0-0 0-0 0-2	5-8 0-2 1-2	Off 4 7 0	Def Tot 3 7 6 13 5 5 4 4 2 3	3	23 18 5	1 2	TO 1 2 0	Blk : 4 1 0	1 1 1	31 32 27
## 21 32 01 05 20 03	Player Emese Hof F Beatrice Mompremier F Laura Cornelius F Mykea Gray F Kelsey Marshall F	9-14 9-21 2-6 2-10 2-5	FG-FGA 0-0 0-0 0-2 2-6 2-4	5-8 0-2 1-2 7-9 1-2	Off 4 7 0 0	Def Tot 3 7 6 13 5 5 4 4 2 3	2 3 3 0 1	23 18 5 13 7	2 1 2 4 3	TO 1 2 0 2 2 2	Bik : 4 1 0 0 2	1 1 1 1	31 32 27 32 34 17
## 21 32 01 05 20 03	Player Emese Hof Beatrice Mompremier Laura Cornelius Mykea Gray Kelsey Marshall Endia Banks Sarah Mortensen	9-14 9-21 2-6 2-10 2-5 0-3	0-0 0-0 0-2 2-6 2-4 0-1	5-8 0-2 1-2 7-9 1-2 0-0	Off 4 7 0 0 1	Def Tot 3 7 6 13 5 5 4 4 2 3 1 2 0 0	2 3 3 0 1 2	23 18 5 13 7 0	2 1 2 4 3 0	TO 1 2 0 2 2 2	Blk : 4 1 0 0 2 0 0	1 1 1 1 1 0	31 32 27 32 34 17 5
21 32 01 05 20 03 12 13	Player Emese Hof Beatrice Mompremier Laura Cornelius Mykea Gray Kelsey Marshall Endia Banks	9-14 9-21 2-6 2-10 2-5 0-3 0-0	FG-FGA 0-0 0-0 0-2 2-6 2-4 0-1 0-0	5-8 0-2 1-2 7-9 1-2 0-0 0-0	Off 4 7 0 0 1 1	Def Tot 3 7 6 13 5 5 4 4 2 3 1 2 0 0	2 3 3 0 1 2 0	23 18 5 13 7 0	2 1 2 4 3 0	TO 1 2 0 2 2 2 1	Blk : 4 1 0 0 2 0 0 0 0	1 1 1 1 1 0 0	31 32 27 32 34 17 5
21 32 01 05 20 03 12 13	Player Emese Hof Beatrice Mompremier Laura Cornelius Mykea Gray Kelsey Marshall Endla Banks Sarah Mortensen Taylor Mason	FG-FGA 9-14 9-21 2-6 2-10 2-5 0-3 0-0 0-1	FG-FGA 0-0 0-0 0-2 2-6 2-4 0-1 0-0 0-1	5-8 0-2 1-2 7-9 1-2 0-0 0-0	Off 4 7 0 0 1 1 0	Def Tot 3 7 6 13 5 5 4 4 2 3 1 2 0 0 1 2	2 3 3 0 1 2 0	23 18 5 13 7 0 0	2 1 2 4 3 0 0	TO 1 2 0 2 2 1 0 2	Blk : 4 1 0 0 2 0 0 0 0	1 1 1 1 0 0 0	31 32 27 32 34 17 5
21 32 01 05 20 03 12 13	Player Emese Hof Beatrice Mompremier Laura Cornelius Mykea Gray Kelsey Marshall Findia Banks Sarah Mortensen Taylor Mason Jamir Huston	FG-FGA 9-14 9-21 2-6 2-10 2-5 0-3 0-0 0-1 0-0	FG-FGA 0-0 0-0 0-2 2-6 2-4 0-1 0-0 0-1 0-0	5-8 0-2 1-2 7-9 1-2 0-0 0-0 0-0	Off 4 7 0 0 1 1 0 1	Def Tot 3 7 6 13 5 5 4 4 2 3 1 2 0 0 1 2 1 1	2 3 3 0 1 2 0 0	23 18 5 13 7 0 0 0	2 1 2 4 3 0 0 2	TO 1 2 0 2 2 1 0 2 2	Blk : 4 1 0 0 2 0 0 0 0 0 0	1 1 1 1 1 0 0 0	31 32 27 32 34 17 5 10 3
21 32 01 05 20 03 12 13	Player Emese Hof Beatrice Mompremier Laura Cornellius Mykea Gray Kelsey Marshall Endia Banks Sarah Mortensen Taylor Mason Jamir Huston Khalia Prather	FG-FGA 9-14 9-21 2-6 2-10 2-5 0-3 0-0 0-1 0-0	FG-FGA 0-0 0-0 0-2 2-6 2-4 0-1 0-0 0-1 0-0	5-8 0-2 1-2 7-9 1-2 0-0 0-0 0-0	Off 4 7 0 0 1 1 0 0 0 0 0	Def Tot 3 7 6 13 5 5 4 4 2 3 1 2 0 0 1 2 1 1 0 0 7 8	2 3 3 0 1 2 0 0	23 18 5 13 7 0 0 0 0	2 1 2 4 3 0 0 2	TO 1 2 0 2 2 1 0 2 2 0 0	Blk : 4 1 0 0 2 0 0 0 0 0 0	1 1 1 1 0 0 0 0	31 32 27 32 34 17 5 10 3
21 32 01 05 20 03 12 13 15 25	Player Emese Hof Beatrice Mompremier Laura Cornelius Mykea Gray Kelsey Marshall Sarah Mortensen Taylor Masson Taylor Masson Totals	FG-FGA 9-14 9-21 2-6 2-10 2-5 0-3 0-0 0-1 0-0 1-3 25-63 38.5% 66.7%	FG-FGA 0-0 0-0 0-2 2-6 2-4 0-1 0-0 0-1 0-0 0-1 4-14 3ed: 6-14 0-2 6-9	5-8 0-2 1-2 7-9 1-2 0-0 0-0 0-0 0-0 14-23	Off 4 7 0 0 1 1 0 1 0 0 1 1 5	Def Tot 3 7 6 13 5 5 4 4 2 3 1 2 0 0 1 2 1 1 0 0 7 8 30 45	2 3 3 0 1 2 0 0 0 0	23 18 5 13 7 0 0 0 0 2	2 1 2 4 3 0 0 2 0 0	TO 1 2 0 2 2 1 0 0 1 11 63 3	Blk : 4 1 0 0 2 0 0 0 0 0 7 7 9.7% 8.6%	1 1 1 1 0 0 0 0 0	31 32 27 32 34 17 5 10 3 9
21 32 01 05 20 03 12 13 15 25	Player Emese Hof Beatrice Mompremier Laura Cornelius Mykea Gray 10 Beatrice Mompremier Laura Cornelius Mykea Gray 10 Beatrice Mompremier Laura Cornelius Beatrice Mason Jamir Huston Khaila Prather Team Totals Tota	FG-FGA 9-14 9-21 2-6 2-10 2-5 0-3 0-0 0-1 0-0 1-3 25-63 38.5% 25.0% \$k,Luis Gon-None. M	FG-FGA 0-0 0-0 0-2 2-6 2-4 0-1 0-0 0-1 0-0 0-0 4-14 3ed: 6-14 0-2 6-9 nzalez iami-None	5-8 0-2 1-2 7-9 1-2 0-0 0-0 0-0 0-0 0-0 14-23	Off 4 7 0 0 1 1 0 1 0 0 1 1 5	Def Tot 3 7 6 13 5 5 4 4 2 3 1 2 0 0 1 2 1 1 0 0 7 8 30 45	2 3 3 0 1 2 0 0 0 2 13 15.5%	23 18 5 13 7 0 0 0 0 2	2 1 2 4 3 0 0 2 0 0 14	TO 1 2 0 2 2 1 0 2 0 0 1 11 11	Blk : 4 1 0 0 2 0 0 0 0 0 0 7 7 7 % 8.6% 0.9%	1 1 1 1 1 1 0 0 0 0 0 0	31 32 27 32 34 17 5 10 3 9
21 32 01 05 20 03 12 13 15 25	Player Emese Hof Beatrice Mompremier Laura Cornelius Mykea Gray 9 Kelsey Marshall Endida Banks Sarah Mortensen Jamir Huston Khaila Prather Team 10% 150 42 My 2015 113 117 11 12 12 11 11 11 11 11 11 11 11 11 11	FG-FGA 9-14 9-21 2-6 2-10 2-5 0-3 0-0 0-1 1-3 25-63 38.5% 25.663 k, Luis Goi	FG-FGA 0-0 0-0 0-2 2-6 2-4 0-1 0-0 0-1 0-0 0-0 4-14 3ed: 6-14 0-2 6-9 nzalez iami-None	5-8 0-2 1-2 7-9 1-2 0-0 0-0 0-0 0-0 14-23	Off 4 7 0 0 1 1 0 1 0 0 1 1 5	Def Tot 3 7 6 13 5 5 4 4 2 3 1 2 0 0 1 2 1 1 0 0 7 8 30 45	2 3 3 0 1 2 0 0 0 0 2	23 18 5 13 7 0 0 0 0 2 68 Game	2 1 2 4 3 0 0 2 0 0 14	TO 1 2 0 2 2 1 0 0 1 1 1 1 63 3 4 2 2	Blk : 4 1 0 0 2 0 0 0 0 0 0 7 7 7 % 8.6% 0.9%	1 1 1 1 1 0 0 0 0 0 0	31 32 27 32 34 17 5 10 3 9

								_		_	_	
Official Basketba Miami vs Wake F		e Ga	me Tota	als Fi	nal S	Statis	tics					
01/06/19 1:00 p	m. at LJV	M Colise	eum V	Vinston	-Sale	em, N	I.C.					
Miami 72 • 14-3,	2-0 ACC											
		Total	3-Ptr		Reh	nunds						
## Plaver		FG-FGA	FG-FGA	FT-FTA	Off I	Def To	t PF	TP	Α	то в	slk S	til Min
21 Emese Hof		1-3	0-0	1-2	1	1	2 3	3	1	1	1	0 18
32 Beatrice Momp			0-0	1-1	6	9 1		19	Ô	3		0 27
01 Laura Corneliu		4-9	1-3	2-2	0		2 1	11	2	3		1 36
os Mykea Grav		6-18	0-5	8-11	ō		3 2	20	5	3		4 37
20 Kelsey Marshal		1-6	1-4	3-4	0	0	0 3	6	0	3	0	4 20
03 Endia Banks		0-2	0-0	0-0	1	1	2 0	0	0	0	0	0 8
12 Sarah Mortens	en	0-3	0-1	0-0	1	0	1 1	0	0	1	1	1 6
13 Taylor Mason		3-5	1-1	3-5	1	2	3 3	10	1	2	0	0 20
15 Jamir Huston		0-2	0-0	0-0	2		4 2	0	1	0		0 9
23 Rebecca Ripley		0-0	0-0	0-0	0		0 0	0	0	0		0 1
25 Khaila Prather		1-1	0-0	1-2	3		5 3	3	1	1	0	1 19
Team					3		4			2		
Totals		25-62	3-14	19-27	18	23 4	1 22	72	11	19	3 1	1 201
1st - FG %: 5-17 29.4%	2nd: 6-18	33.3%	3rd: 8-14	57.1%	4th:	6-13	46.2%	Gam	e: 25-6	2 40	.3%	Deadbal
3FG %: 1-5 20.0% FT %: 2-2 100.0%		25.0%	1-3			0-2	0.0%		3-1	4 21 17 70	4%	Rebound
			3.0	63.376			04.776			., ,,		5
Wake Forest 57	9-5, 0-1											
		Total	3-Ptr			ounds						
## Player			FG-FGA					TP		TO E		tl Min
11 Ivana Raca	f	3-6	1-2	6-6	6	4 1		13	1	8		0 30
41 Elisa Penna	f	1-11	0-7	2-3	0		6 3	4	3	3		1 39
44 Ona Udoh	f	4-8	0-0	1-2	5		9 3	9	2	4		0 30
os Gina Conti	9	2-15	1-5	4-4	0		1 4	9	4	6		6 39
14 Alex Sharp	9	5-12	1-4	4-6	2		6 3	15	3	2		0 39
oo Maya Banks		1-2	0-0	0-0	1		1 1	2	0	1		0 9
10 Ellen Hahne		0-0					0 1	0	0			OI 1
			0-0	0-0	0					0		
		2-3	0-1	1-1	2	1	3 4	5	0	2	1	1 12
21 Raegyn Branch					2	1	3 4			2	1	
		2-3	0-1 0-1	1-1	1 3	1 0 2	3 4	5	0	2	0	1 12
21 Raegyn Branch Team Totals		2-3 0-1 18-58	0-1 0-1 3-20	1-1 0-2 18-24	2 1 3 20	1 0 2 22 4	3 4 1 0 5 2 21	5 0	0 0	2 0 1 27	0	1 12 0 1 8 200
21 Raegyn Branch Team Totals 1st - FG %: 7-19 36.8% 3FG %: 0-3 0.0%	2nd: 3-11 1-3	2-3 0-1 18-58 27.3% 33.3%	0-1 0-1 3-20 3rd: 5-14	1-1 0-2 18-24 35.7% 14.3%	2 1 3 20	1 0 2 22 4	3 4 1 0 5 2 21 21.4% 14.3%	5 0	0 0 13 18-5 3-2	2 0 1 27 8 31 0 15	5	1 12 0 1 8 200 Deadbal Rebound
21 Raegyn Branch Team Totals	2nd: 3-11 1-3	2-3 0-1 18-58	0-1 0-1 3-20 3rd: 5-14	1-1 0-2 18-24	2 1 3 20	1 0 2 22 4	3 4 1 0 5 2 21	5 0	0 0 13 18-5 3-2	2 0 1 27	5	1 12 0 1 8 200 Deadbal
21 Raegyn Branch Team Totals 1st - FG %: 7-19 36.8% 3FG %: 0-3 0.0% FT %: 3-3 100.0% Officials: Maggie Tiema	2nd: 3:11 1:3 7:9 n,Angela Lew	2-3 0-1 18-58 27.3% 33.3% 77.8% sis,Mark Hi	0-1 0-1 3-20 3rd: 5-14 1-7 6-6 ardcastle	1-1 0-2 18-24 35.7% 14.3%	2 1 3 20	1 0 2 22 4	3 4 1 0 5 2 21 21.4% 14.3%	5 0	0 0 13 18-5 3-2	2 0 1 27 8 31 0 15	5	1 12 0 1 8 200 Deadbal Rebound
21 Raegyn Branch Team Totals 1st - FG %: 7-19 36.8% 3FG %: 0-3 0.0% FT %: 3-3 100.0% Officials: Maggie Tiema Fechnical fouls: Miami-	2nd: 3:11 1:3 7:9 n,Angela Lew	2-3 0-1 18-58 27.3% 33.3% 77.8% sis,Mark Hi	0-1 0-1 3-20 3rd: 5-14 1-7 6-6 ardcastle	1-1 0-2 18-24 35.7% 14.3%	2 1 3 20	1 0 2 22 4	3 4 1 0 5 2 21 21.4% 14.3%	5 0	0 0 13 18-5 3-2	2 0 1 27 8 31 0 15	5	1 12 0 1 8 200 Deadbal Rebound
21 Raegyn Branch Team Totals 1st - FG %: 7-19 36.8% 3FG %: 0-3 0.0% FT %: 3-3 100.0% Officials: Maggie Tiema Technical fouls: Miami- Attendance: 704	2nd: 3-11 1-3 7-9 n,Angela Lew None. Wake F	2-3 0-1 18-58 27.3% 33.3% 71.8% is,Mark Hi orest-Non	0-1 0-1 3-20 3rd: 5-14 1-7 6-6 ardcastle e.	1-1 0-2 18-24 35.7% 14.3% 100.0%	2 1 3 20	1 0 2 22 4	3 4 1 0 5 2 21 21.4% 14.3% 33.3%	5 0 57 Gam	0 0 13 18-3 3-2 18-3	2 0 1 27 27 88 31 0 15 14 75	1 0 5 .0% .0%	1 12 0 1 8 200 Deadbal Rebound
21 Raegyn Branch Team Totals 1st - FG %: 7-19 36.8% 3FG %: 0-3 0.0%	2nd: 3:11 1:3 7:9 n,Angela Lew	2-3 0-1 18-58 27.3% 33.3% 71.8% is,Mark Hi orest-Non	0-1 0-1 3-20 3rd: 5-14 1-7 6-6 ardcastle e.	1-1 0-2 18-24 35.7% 14.3%	2 1 3 20 4th:	1 0 2 22 4 3-14 1-7 2-6	3 4 1 0 5 2 21 21.4% 14.3% 33.3%	5 0 57 Gam	0 0 13 13 18-3 18-3	2 0 1 27 88 31 0 15 14 75	1 0 5 0% 0% 0%	1 12 0 1 8 200 Deadbal Rebound 3
21 Raegyn Branch Team Totals 1st - FG %: 7-19 36.8% 3FG %: 0-3 0.0% FT %: 3-3 100.0% Officials: Maggie Tierna Technical fouls: Miami- Attendance: 704 Score by periods	2nd: 3-11 1-3 7-9 n,Angela Lew None. Wake F	2-3 0-1 18-58 27.3% 33.3% 77.8% ris,Mark Hi orest-Non	0-1 0-1 3-20 3rd: 5-14 1-7 6-6 ardcastle e.	1-1 0-2 18-24 35.7% 14.3% 100.0%	2 1 3 20 4th:	1 0 2 22 4 3-14 1-7 2-6	3 4 1 0 5 2 21 21.4% 14.3% 33.3%	5 0 57 Gam	0 0 13 18-3 18-3 18-3	2 0 1 27 27 88 31 0 15 14 75 2nd hance 12	1 0 5 .0% .0% .0%	1 12 0 1 8 200 Deadbal Rebound 3
21 Raeqyn Branch Team Totals 1st +66 %: 7-19 36.8% 366 %: 0-3 0.0% Ff %: 3-3 100.0% Officials: Maggie Tiema Technical fouls: Miami- Attendance: 704 Score by periods Miami	2nd: 3-11 1-3 7-9 n,Angela Lew None. Wake F	2-3 0-1 18-58 27.3% 33.3% 77.8% is,Mark Hi orest-Non	0-1 0-1 3-20 3rd: 5-14 1-7 6-6 ardcastle e.	1-1 0-2 18-24 35.7% 14.3% 100.0%	2 1 3 20 4th:	1 0 2 22 4 3-14 1-7 2-6	3 4 1 0 5 2 21 21.4% 14.3% 33.3%	5 0 57 Gam	0 0 13 18-3 18-3 18-3	2 0 1 27 88 31 0 15 14 75	1 0 5 0% 0% 0%	1 12 0 1 8 200 Deadbal Rebound 3

1/10/19 11:00 a.m. a	ami t Wa	tsco Ce	nter 0	Coral G	able	s, F	la.							
Clemson 76 • 11-5, 2-1	ACC	:												
		Total	3-Ptr		Ret	ooun	ds							
# Player		FG-FGA	FG-FGA	FT-FTA	Off	Def	Tot	PF	TP	A	то	Blk	Stl	Min
4 Kobi Thornton	f	7-15	0-0	6-7	4	5	9	4	20	3	0	0	3	36
ss Tylar Bennett	с	0-2	0-0	1-2	5	1	6	3	1	1	0	1	1	24
n Destiny Thomas	9	1-3	0-1	3-4	1	4	5	1	5	3	0	0	1	28
s Danielle Edwards	9	3-10	1-5	2-4	3	0	3	4	9	2	0	0	2	29
Simone Westbrook	q	9-17	3-4	2-6	1	4	5	2	23	3	4	0	3	35
o Camree Clegg		0-0	0-0	0-0	0	0	0	0	0	0	0	0	0	3
11 Taylor Hosendove		1-10	0-0	2-4	2	0	2	2	4	0	2	1	0	16
2 Aliyah Collier		1-6	1-3	0-0	1	3	4	0	3	0	3	1	0	9
Skylar Blackstock		0-0	0-0	0-0	0	0	0	0	0	0	1	0	1	1
2 Keniece Purvis		1-2	0-0	5-6	2	0	2	1	7	0	1	0	1	11
2 Chyna Cotton Team		2-3	0-0	0-0	0	2	6	1	4	0	2	0	0	8
Totals		25-68	5-13	21-33	20	24		18	76	12	13	3	12	200
1st - FG %: 5-14 35.7% 2nd: 3FG %: 1-4 25.0%	6-18	33.3%	3rd: 4-21 0-3	19.0%	4th:	10-1	5 6	6.7%	Gam	e: 25-	68	16.8%		Deadball
FT %: 2-5 40.0%		66.7%	4-6	66.7%		7-10		0.0%				3.6%	N	ebounds
RV/#23 Miami 67 • 14	-4, 2		2 Dec		Dok	non	de							
	-4, 2	Total	3-Ptr	ET ETA		ooun		l ne	то	۱ ۵	TO	DIL	C+I	Min
# Player		Total FG-FGA	FG-FGA		Off	Def	Tot		TP		TO		Stl	Min
Player Emese Hof	ŕ	Total FG-FGA 3-9	FG-FGA 0-0	5-5	Off 5	Def	Tot 11	4	11	1	4	5	1	27
Player Emese Hof S Khaila Prather	f	Total FG-FGA 3-9 1-2	FG-FGA 0-0 0-0	5-5 2-2	Off 5 2	Def 6 3	Tot 11 5	4	11 4	1	4	5	1	27 17
Player Emese Hof Khaila Prather Laura Cornelius	f f q	Total FG-FGA 3-9 1-2 5-12	FG-FGA 0-0 0-0 1-2	5-5 2-2 4-5	Off 5 2 1	6 3 1	Tot 11 5 2	4 3 3	11 4 15	1 1 3	1 2	5 0 0	1 0 1	27 17 31
Player Exempted Hof Khaila Prather Laura Cornelius Mykea Gray	f f q	Total FG-FGA 3-9 1-2 5-12 6-14	FG-FGA 0-0 0-0	5-5 2-2	Off 5 2	Def 6 3 1 4	Tot 11 5 2 5	4 3 3 3	11 4 15 24	1 1 3 2	4	5	1 0 1 4	27 17 31 35
Player Emese Hof Khaila Prather Laura Cornelius Mykea Gray Kelsey Marshall	f f q	Total FG-FGA 3-9 1-2 5-12	0-0 0-0 1-2 2-7	5-5 2-2 4-5 10-11	Off 5 2 1	6 3 1	Tot 11 5 2	4 3 3	11 4 15	1 1 3	1 2 3	5 0 0	1 0 1	27 17 31
Player Emerse Hof Khaila Prather Laura Cornelius Mykea Gray Kelsey Marshall Endia Banks	f f q	Total FG-FGA 3-9 1-2 5-12 6-14 3-7	0-0 0-0 1-2 2-7 3-5	5-5 2-2 4-5 10-11 0-0	Off 5 2 1 1	Def 6 3 1 4 5	Tot 11 5 2 5 5	4 3 3 3	11 4 15 24 9	1 1 3 2 2	4 1 2 3 4	5 0 0 0	1 0 1 4	27 17 31 35 31
Player Emese Hof Khaila Prather Laura Cornelius Mykea Gray Kelsey Marshall Endia Banks Sarah Mortensen	f f q	Total FG-FGA 3-9 1-2 5-12 6-14 3-7 2-6	FG-FGA 0-0 0-0 1-2 2-7 3-5 0-1	5-5 2-2 4-5 10-11 0-0 0-0	Off 5 2 1 1 0	Def 6 3 1 4 5 3	Tot 11 5 2 5 5 4	4 3 3 3 1	11 4 15 24 9	1 3 2 2 2	4 1 2 3 4 3	5 0 0 0 0	1 0 1 4 1	27 17 31 35 31 25
Player Emese Hof Khaila Prather Laura Comelius Mykea Gray Kelsey Marshall Reference Sanks Sanks Andrensen Taylor Mason	f f q	Total FG-FGA 3-9 1-2 5-12 6-14 3-7 2-6 0-3	FG-FGA 0-0 0-0 1-2 2-7 3-5 0-1 0-2	5-5 2-2 4-5 10-11 0-0 0-0 0-0	Off 5 2 1 1 0 1 0 0	Def 6 3 1 4 5 3 0	Tot 11 5 2 5 5 4 0	4 3 3 3 1 3	11 4 15 24 9 4 0	1 3 2 2 2 0	4 1 2 3 4 3 1	5 0 0 0 0	1 0 1 4 1 1	27 17 31 35 31 25 14
Player Emese Hof Khaila Prather Laura Comelius Mykea Gray Kelsey Marshall Endia Banks And Mortensen Taylor Mason Jamir Huston	f f q	Total FG-FGA 3-9 1-2 5-12 6-14 3-7 2-6 0-3 0-1	FG-FGA 0-0 0-0 1-2 2-7 3-5 0-1 0-2 0-0	5-5 2-2 4-5 10-11 0-0 0-0 0-0 0-0	Off 5 2 1 1 0 1 0 0 0	Def 6 3 1 4 5 3 0 1 0 2	Tot 11 5 2 5 5 4 0	4 3 3 3 3 1 3 2	11 4 15 24 9 4 0	1 1 3 2 2 2 0 0	4 1 2 3 4 3 1 3	5 0 0 0 0 0	1 0 1 4 1 1 0 0	27 17 31 35 31 25 14 13
Player Emese Hof Khaila Prather Laura Comelius Mykea Gray Kelsey Marshall Sendia Banks Sarah Mortensen Taylor Mason Jamir Huston	f f q	Total FG-FGA 3-9 1-2 5-12 6-14 3-7 2-6 0-3 0-1 0-1	FG-FGA 0-0 0-0 1-2 2-7 3-5 0-1 0-2 0-0 0-0	5-5 2-2 4-5 10-11 0-0 0-0 0-0 0-0	Off 5 2 1 1 0 1 0 0 0 0 0	Def 6 3 1 4 5 3 0 1	Tot 11 5 2 5 4 0 1	4 3 3 3 1 3 2 2	11 4 15 24 9 4 0 0	1 3 2 2 2 0 0	4 1 2 3 4 3 1 3 0	5 0 0 0 0 0 0	1 0 1 4 1 1 0 0	27 17 31 35 31 25 14 13 5
Player Emese Hof Khaila Prather Laura Cornelius Mykea Gray Kelsey Marshall Endia Banks Sarah Mortensen Taylor Mason Jamir Huston Rebecca Ripley	f f q	Total FG-FGA 3-9 1-2 5-12 6-14 3-7 2-6 0-3 0-1 0-1	FG-FGA 0-0 0-0 1-2 2-7 3-5 0-1 0-2 0-0 0-0	5-5 2-2 4-5 10-11 0-0 0-0 0-0 0-0	Off 5 2 1 1 0 0 0 0 0 0 0	Def 6 3 1 4 5 3 0 1 0 2	Tot 11 5 2 5 5 4 0 1 0 2	4 3 3 3 1 3 2 2 0	11 4 15 24 9 4 0 0	1 1 3 2 2 2 0 0 0	4 1 2 3 4 3 1 3 0 2	5 0 0 0 0 0 0	1 0 1 4 1 0 0 0	27 17 31 35 31 25 14 13 5
Player Emese Hof Is Khaila Prather Laura Comelius Mykea Gray Kelsey Marshall Es Sarah Mortensen Ja Taylor Mason Ja Taylor Mason Ja Rebecca Ripley Team Totals	f f q g	Total FG-FGA 3-9 1-2 5-12 6-14 3-7 2-6 0-3 0-1 0-1 0-0	FG-FGA 0-0 0-0 1-2 2-7 3-5 0-1 0-2 0-0 0-0 0-0	5-5 2-2 4-5 10-11 0-0 0-0 0-0 0-0 0-0 0-0	Off 5 2 1 1 0 1 0 0 0 0 0 2	Def 6 3 1 4 5 3 0 1 0 2 5	Tot 11 5 2 5 5 4 0 1 0 2 7	4 3 3 3 1 3 2 2 0	11 4 15 24 9 4 0 0 0	1 1 3 2 2 2 2 0 0 0	4 1 2 3 4 3 1 3 0 2 1	5 0 0 0 0 0 0 0 0	1 0 1 4 1 0 0 0	27 17 31 35 31 25 14 13 5 2
Emese Hof	f f q g g g 3-13 0-3	Total FG-FGA 3-9 1-2 5-12 6-14 3-7 2-6 0-3 0-1 0-1 0-0 20-55	FG-FGA 0-0 0-0 1-2 2-7 3-5 0-1 0-2 0-0 0-0 0-0 6-17	5-5 2-2 4-5 10-11 0-0 0-0 0-0 0-0 0-0 0-0 21-23	Off 5 2 1 1 0 1 0 0 0 0 0 2	Def 6 3 1 4 5 3 0 1 0 2 5 30 30 7-15 3-6	Tot 11 5 2 5 5 4 0 1 0 2 7 42	4 3 3 3 3 1 3 2 2 0	11 4 15 24 9 4 0 0 0	1 1 3 2 2 2 0 0 0 0	4 1 2 3 4 3 1 3 0 2 1 24	5 0 0 0 0 0 0 0 0 0 0	1 0 1 4 1 1 0 0 0 0	27 17 31 35 31 25 14 13 5 2
Player Ji Emese Hof St Khalla Prather Laura Cornelius S Mykea Gray Kelsey Marshall S Endia Banka S Endia Banka S Taylor Mason J Taylor Mason Total Total J Con Mason Total J Con Mason Total Total J Con Mason J Con Mason Total J Con Mason J Con Ma	f f g g g g 3-13 0-3 5-6	Total FG-FGA 3-9 1-2 5-12 6-14 3-7 2-6 0-3 0-1 0-0 20-55 23.1% 0.0% 83.3%	FG-FGA 0-0 0-0 1-2 2-7 3-5 0-1 0-2 0-0 0-0 0-0 6-17 3rd: 7-11 2-3 3-6	5-5 2-2 4-5 10-11 0-0 0-0 0-0 0-0 0-0 21-23 63.6% 83.3%	Off 5 2 1 1 0 1 0 0 0 0 0 2	Def 6 3 1 4 5 3 0 1 0 2 5 30 30	Tot 11 5 2 5 5 4 0 1 0 2 7 42	4 3 3 3 1 3 2 2 0	11 4 15 24 9 4 0 0 0	1 1 3 2 2 2 0 0 0 0	4 1 2 3 4 3 1 3 0 2 1 24	5 0 0 0 0 0 0 0 0	1 0 1 4 1 1 0 0 0 0	27 17 31 35 31 25 14 13 5 2
Player 11 Emes Hof 12 Emes Hof 13 Emes Hof 14 Laura Cornelius 15 Mykea Gravilla 16 Kelsey Marshall 16 Saprin Huston 18 Rebecca Ripley Team 17 Totals 18 18 18 18 18 18 18 18 18 18 18 18 18 1	f f g g g g 3-13 3-3 5-6	Total FG-FGA 3-9 1-2 5-12 6-14 3-7 2-6 0-3 0-1 0-1 0-0 20-55 23.1% 0.0% 33.3%	FG-FGA 0-0 0-0 1-2 2-7 3-5 0-1 0-2 0-0 0-0 0-0 6-17 3rd: 7-11 2-3 5-6 and Sidlas	5-5 2-2 4-5 10-11 0-0 0-0 0-0 0-0 0-0 0-0 21-23	Off 5 2 1 1 0 1 0 0 0 0 0 2	Def 6 3 1 4 5 3 0 1 0 2 5 30 30 7-15 3-6	Tot 11 5 2 5 5 4 0 1 0 2 7 42	4 3 3 3 3 1 3 2 2 0	11 4 15 24 9 4 0 0 0	1 1 3 2 2 2 0 0 0 0	4 1 2 3 4 3 1 3 0 2 1 24	5 0 0 0 0 0 0 0 0 0 0	1 0 1 4 1 1 0 0 0 0	27 17 31 35 31 25 14 13 5 2
Jis Player Jis Emese Hof Sis Khalial Prather Laura Cornelius Si Mykea Gray Nelsey Marshall Si Endia Bank Si Endia Bank Si Sarah Mortensen Ja Taylor Mason Ja Taylor Mason Ja Rebecca Ripley Team Totals Jank Ja	f f g g g g 3-13 3-3 5-6	Total FG-FGA 3-9 1-2 5-12 6-14 3-7 2-6 0-3 0-1 0-1 0-0 20-55 23.1% 0.0% 33.3%	FG-FGA 0-0 0-0 1-2 2-7 3-5 0-1 0-2 0-0 0-0 0-0 6-17 3rd: 7-11 2-3 5-6 and Sidlas	5-5 2-2 4-5 10-11 0-0 0-0 0-0 0-0 0-0 0-0 21-23	Off 5 2 1 1 0 1 0 0 0 0 0 2	Def 6 3 1 4 5 3 0 1 0 2 5 30 30 7-15 3-6	Tot 11 5 2 5 5 4 0 1 0 2 7 42	4 3 3 3 3 1 3 2 2 0	11 4 15 24 9 4 0 0 0	1 1 3 2 2 2 0 0 0 0	4 1 2 3 4 3 1 3 0 2 1 24	5 0 0 0 0 0 0 0 0 0 0	1 0 1 4 1 1 0 0 0 0	27 17 31 35 31 25 14 13 5 2
Jis Player Jis Emese Hof Sis Khalial Prather Laura Cornelius Si Mykea Gray Nelsey Marshall Si Endia Bank Si Endia Bank Si Sarah Mortensen Ja Taylor Mason Ja Taylor Mason Ja Rebecca Ripley Team Totals Jank Ja	f f g g g g 3-13 3-3 5-6	Total FG-FGA 3-9 1-2 5-12 6-14 3-7 2-6 0-3 0-1 0-1 0-0 20-55 23.1% 0.0% 83.3% illien,Edwa 23 Miami-	FG-FGA 0-0 0-0 1-2 2-7 3-5 0-1 0-2 0-0 0-0 0-0 6-17 3rd: 7-11 2-3 5-6 and Sidlas	5-5 2-2 4-5 10-11 0-0 0-0 0-0 0-0 0-0 0-0 21-23	Off 5 2 1 1 0 1 0 0 0 0 0 2	Def 6 3 1 4 5 3 0 1 0 2 5 30 30 7-15 3-6	Tot 11 5 2 5 5 4 0 1 0 2 7 42	4 3 3 3 3 1 3 2 2 0	11 4 15 24 9 4 0 0 0	1 1 3 2 2 2 0 0 0 0	4 1 2 3 4 3 1 3 0 2 1 24	5 0 0 0 0 0 0 0 0 0 0	1 0 1 4 1 1 0 0 0 0	27 17 31 35 31 25 14 13 5 2
Jay Player Jay Player Jay Charles Hof Laura Cornellus Laura Cornellus Laura Cornellus Laura Cornellus Kelsey Marshall Senda Banks Senda Banks Senda Banks Rebecca Ripley Totals Totals Totals Totals Totals Her Grand Senda Sen	f f g g g g 3-13 3-5-6 les Gz RV/#	Total FG-FGA 3-9 1-2 5-12 6-14 3-7 2-6 0-3 0-1 0-0 20-55 23.1% 83.3% lilien,Edwa 23 Miami-	FG-FGA 0-0 0-0 1-2 2-7 3-5 0-1 0-2 0-0 0-0 0-0 6-17 3rd: 7-11 2-3 5-6 and Sidlass Laura Cor	5-5 2-2 4-5 10-11 0-0 0-0 0-0 0-0 0-0 21-23 63.6% 66.7% 83.3% ky nelius.	Off 5 2 1 1 0 1 0 0 0 0 0 2	Def 6 3 1 4 5 3 0 1 0 0 2 5 30 3 6 1 1 1 1 1 1 1 1 1 1 1 1 1 1 1 1 1 1	Tot 11 5 2 5 5 4 0 1 0 2 7 42	4 3 3 3 3 3 1 3 2 2 0 0 24 6.7% 0.0%	111 4 4 15 24 9 4 0 0 0 0 67 Gam	1 1 3 2 2 2 0 0 0 0 0 0	4 1 2 3 4 3 1 3 0 2 1 24 24	5 0 0 0 0 0 0 0 0 0 5 5 5.3%	1 0 1 4 1 1 0 0 0 0 8 R	27 17 31 35 31 25 14 13 5 2 2 200 Deadball ebounds
Player 12 Emes Hof 13 Emes Hof 14 Eura Cornelius 15 Mykea Gravilla 16 Mykea Gravilla 16 Kelsey Marshall 16 Kelsey Marshall 17 Kelsey Marshall 18 Jamir Huston 18 Taylor Mason 19 Jamir Huston 19 Taelm 10 Totals 18 F % 13 56 18 59 20 50 50 50 50 50 50 50 50 50 50 50 50 50	f f f g g g g 3-13 3-56 eles Ga RV/#	Total FG-FGA 3-9 1-2 5-12 6-14 3-7 2-6 0-3 0-1 0-0 20-55 22.1% 0.0% 83.3% illien,Edwa 23 Miami-	FG-FGA 0-0 0-0 1-2 2-7 3-5 0-1 0-2 0-0 0-0 6-17 3rd: 7-11 2-3 5-6 ard Sidlas Laura Cor	5-5 2-2 4-5 10-11 0-0 0-0 0-0 0-0 0-0 21-23 63.6% 83.3% ky nnelius.	Off 5 2 1 1 0 1 0 0 0 0 0 2	Def 6 3 1 4 5 3 0 1 0 2 5 30 30 7-15 3-6	Tot 11 5 2 5 5 4 0 1 0 2 7 42	4 3 3 3 1 3 2 2 0 24 24 0.0%	111 4 4 15 24 9 4 0 0 0 0 67 Gam	1 1 3 2 2 2 0 0 0 0 0 1 1 1 1 1 1 1 1 1 1 1 1	4 1 2 3 4 3 1 3 0 2 1 24 24	5 0 0 0 0 0 0 0 0 0 0 5 5 5 8 6.4% 5 5.3% 6 6 6 6 7 7 8 7 8 8 7 8 8 7 8 8 7 8 8 8 8	1 0 1 4 1 1 0 0 0 0 8 R	27 17 31 35 31 25 14 13 5 2
Player Jayer	f f g g g g 3-13 3-5-6 les Gz RV/#	Total FG-FGA 3-9 1-2 5-12 6-14 3-7 2-6 0-3 0-1 0-0 20-55 23.1% 83.3% lilien,Edwa 23 Miami-	FG-FGA 0-0 0-0 1-2 2-7 3-5 0-1 0-2 0-0 0-0 0-0 6-17 3rd: 7-11 2-3 5-6 and Sidlass Laura Cor	5-5 2-2 4-5 10-11 0-0 0-0 0-0 0-0 0-0 21-23 63.6% 66.7% 83.3% ky nelius.	Off 5 2 1 1 0 1 0 0 0 0 0 2	Def 6 3 1 4 5 3 0 1 1 0 2 5 30 3-6 1-1	Tot 11 5 2 5 5 4 0 1 0 2 7 42	4 3 3 3 3 3 1 3 2 2 0 0 24	111 4 155 24 9 4 0 0 0 0 67 Gam	1 1 3 2 2 2 0 0 0 0 0 0 111	4 1 2 3 4 3 1 3 0 2 1 24 24 25 27 27 27 27 27 27 27 27 27 27 27 27 27	5 0 0 0 0 0 0 0 0 0 0 5 5 5 8 6.4% 5 5.3% 6 6 6 6 7 7 8 7 8 8 7 8 8 7 8 8 7 8 8 8 8	1 0 1 4 1 1 1 0 0 0 0 0 8 R	27 17 31 35 31 25 14 13 5 2 200 Deadball ebounds



No	/20/19 2:30 p.m. at V orth Carolina 68 • 10-1														
NC	ortii Carollila 66 • 10-4	0, 1	Total	3-Ptr		Pol	ooun	de							
	Player				FT-FTA				PF	TP	Δ	TO	Blk	SH	Min
30	Jaelynn Murray	f	1-4	0-1	0-0	0	0	0	1	2	0	0	n	0	11
01	Taylor Koenen	9	2-11	0-2	2-2	0	3	3	1	6	2	3	0	3	20
04	locelyn lones	9	3-6	1-2	0-0	0	5	5	4	7	0	1	0	1	2:
05	Stephanie Watts	g	9-21	3-11	1-1	6	8	14	5	22	5	2	1	3	37
22	Paris Kea	9	3-11	2-5	2-2	0	3	3	2	10	4	4	0	2	38
nn	Shavla Bennett	_	2-9	1-6	0-0	2	3	5	4	5	1	- 1	0	2	28
20	Leah Church		2-4	1-3	2-3	0	ō	0	1	7	0	0	ō	0	5
34	Naomi Van Nes		0-0	0-0	0-0	0	0	0	2	0	0	1	0	0	9
44	Janelle Bailey		3-7	1-1	2-2	4	1	5	2	9	1	0	0	0	20
	Team					2	0	2							
	Totals		25-73	9-31	9-10	14	23	37	22	68	13	12	1	11	200
Mi	3FG %: 1-6 16.7% FT %: 1-1 100.0% ami 76 ◆ 16-4, 4-1 AC		25.0% 100.0%	0-5 4-4	0.0% 100.0%		6-12 2-3		3.0% 5.7%		9-3		19.0% 10.0%	F	2,1
			Total	3-Ptr			ooun	ds .							
	Player		FG-FGA	FG-FGA	FT-FTA	Off	Def	Tot	PF	TP	Α	TO	Blk	Stl	Mir
21	Emese Hof	f	5-9	0-0	1-2	2	4	6	2	11	1	1	0	1	28
32	Beatrice Mompremier	f	6-14	0-1	6-8	4	6	10	2	18	1	1	0	0	30
01	Laura Cornelius	q	3-9	1-6	2-2	1	9	10	2	9	2	3	0	0	
01 05	Mykea Gray	9	5-11	3-7	4-4	0	4	4	3	17	6	4	0	2	35
01	Mykea Gray Kelsey Marshall		5-11 2-5	3-7 2-5	4-4 0-0	0	4	4	3	17 6	6	4 5	0	2	35
01 05 20 03	Mykea Gray Kelsey Marshall Endia Banks	9	5-11 2-5 1-5	3-7 2-5 0-1	4-4 0-0 0-0	0 0 3	4 2 3	4 2 6	3 1 1	17 6 2	6 2 2	4 5 3	0	0 0	35 23 18
01 05 20 03 12	Mykea Gray Kelsey Marshall Endia Banks Sarah Mortensen	9	5-11 2-5 1-5 2-6	3-7 2-5 0-1 2-6	4-4 0-0 0-0 0-0	0 0 3 0	4 2 3 0	4 2 6 0	3 1 1	17 6 2 6	6 2 2 0	4 5 3 0	0 0 0	0 0	35 23 18 10
01 05 20 03 12 13	Mykea Gray Kelsey Marshall Endia Banks Sarah Mortensen Taylor Mason	9	5-11 2-5 1-5 2-6 0-1	3-7 2-5 0-1 2-6 0-0	4-4 0-0 0-0 0-0 2-2	0 0 3 0	4 2 3 0 0	4 2 6 0	3 1 1 1 1	17 6 2 6 2	6 2 2 0 1	4 5 3 0	0 0 0 0	0 0 0 0	35 23 18 10 14
01 05 20 03 12 13	Mykea Gray Kelsey Marshall Endia Banks Sarah Mortensen Taylor Mason Jamir Huston	9	5-11 2-5 1-5 2-6 0-1 0-0	3-7 2-5 0-1 2-6 0-0 0-0	4-4 0-0 0-0 0-0 2-2 0-0	0 0 3 0 1	4 2 3 0 0	4 2 6 0 1 0	3 1 1 1 1 0	17 6 2 6 2 0	6 2 2 0 1	4 5 3 0 0	0 0 0	0 0 0 0	35 25 18 10 14
01 05 20 03 12 13 15 23	Mykea Gray Kelsey Marshall Endia Banks Sarah Mortensen Taylor Mason Jamir Huston Rebecca Ripley	9	5-11 2-5 1-5 2-6 0-1 0-0 0-0	3-7 2-5 0-1 2-6 0-0 0-0	4-4 0-0 0-0 0-0 2-2 0-0 1-2	0 0 3 0 1 0	4 2 3 0 0 0	4 2 6 0 1 0	3 1 1 1 1 0 0	17 6 2 6 2 0	6 2 2 0 1 0 0	4 5 3 0 0 0	0 0 0 0 0 0	2 0 0 0 0 0	3! 2: 18 10 14
01 05 20 03 12 13	Mykea Gray Kelsey Marshall Endia Banks Sarah Mortensen Taylor Mason Jamir Huston Rebecca Ripley Khaila Prather	9	5-11 2-5 1-5 2-6 0-1 0-0	3-7 2-5 0-1 2-6 0-0 0-0	4-4 0-0 0-0 0-0 2-2 0-0	0 0 3 0 1 0 0 3	4 2 3 0 0 0 0 2	4 2 6 0 1 0 0 5	3 1 1 1 1 0	17 6 2 6 2 0	6 2 2 0 1	4 5 3 0 0	0 0 0	0 0 0 0	35 23 18 10 14
01 05 20 03	Mykea Gray Kelsey Marshall Endia Banks	9	5-11 2-5 1-5	3-7 2-5 0-1	4-4 0-0 0-0	0 0 3	4 2 3	4 2 6	3 1 1	17 6 2	6 2 2	4 5 3	0	0 0	
01 05 20 03 12 13 15 23 25	Mykea Gray Kelsey Marshall Endia Banks Sarah Mortensen Taylor Mason Jamir Huston Rebecca Ripley Khaila Prather Team Totals	9	5-11 2-5 1-5 2-6 0-1 0-0 0-0 1-2	3-7 2-5 0-1 2-6 0-0 0-0 0-0 0-0 8-26	4-4 0-0 0-0 0-0 2-2 0-0 1-2 2-2	0 0 3 0 1 0 0 3 2	4 2 3 0 0 0 0 2 3	4 2 6 0 1 0 5 5	3 1 1 1 1 0 0 2	17 6 2 6 2 0 1 4	6 2 0 1 0 0 0	4 5 3 0 0 0 1	0 0 0 0 0 0 1	2 0 0 0 0 0 0	3 2 1 1 1 0
01 05 20 03 12 13 15 23 25	Mykea Gray Kelsey Marshall Endia Banks Sarah Mortensen Taylor Mason Jamir Huston Rebecca Ripley Khaila Prather Team Totals	9 9 3-11 4-6 Maj I	5-11 2-5 1-5 2-6 0-1 0-0 0-0 1-2 25-62 21.1% 66.7% Forsberg	3-7 2-5 0-1 2-6 0-0 0-0 0-0 0-0 8-26 3rd: 7-14 4-4	4-4 0-0 0-0 0-0 2-2 0-0 1-2 2-2	0 0 3 0 1 0 0 3 2	4 2 3 0 0 0 0 2 3	4 2 6 0 1 0 5 5 49	3 1 1 1 1 0 0 2	17 6 2 6 2 0 1 4	6 2 0 1 0 0 0	4 5 3 0 0 0 1 18	0 0 0 0 0 0 0 1	2 0 0 0 0 0 0	35 21 18 10 14 1 0+
01 05 20 03 12 13 15 23 25 Offi Tec Atte	Mykea Gray Kelsey Marshall Endia Banks Sarah Mortensen Taylor Mason Jamir Huston Rebecca Ripley Khaila Prather Team Totals 10-15 1-10 55.0% 2015 17 10-15 1-10 15.0% 2015 18 10-15 15.0% 2	9 9 3-11 4-6 Maj I	5-11 2-5 1-5 2-6 0-1 0-0 0-0 1-2 25-62 21.1% 66.7% Forsberg	3-7 2-5 0-1 2-6 0-0 0-0 0-0 0-0 0-0 8-26 3rd: 7-14 4-4	4-4 0-0 0-0 0-0 2-2 0-0 1-2 2-2 18-22	0 0 3 0 1 0 0 3 2	4 2 3 0 0 0 0 2 3 33	4 2 6 0 1 0 5 5 49	3 1 1 1 1 0 0 2	17 6 2 6 2 0 1 4	6 2 2 0 1 0 0 0 15	4 5 3 0 0 0 0 1 18	0 0 0 0 0 0 0 1	2 0 0 0 0 0 0 0 0	35 23 18 10 14 1 0+ 3
01 05 20 03 12 13 15 23 25 Offi Tec Atte	Mykea Gray Kelsey Marshall Endia Banks Sarah Mortensen Taylor Mason Jamir Huston Rebecca Ripley Khaila Prather Team Totals 10-15 1-10 55.0% 2015 17 10-15 1-10 15.0% 2015 18 10-15 15.0% 2	9 9 3-11 4-6 Maj I	5-11 2-5 1-5 2-6 0-1 0-0 0-0 1-2 25-62 21.1% 66.7% Forsberg Miami-No	3-7 2-5 0-1 2-6 0-0 0-0 0-0 0-0 0-0 8-26 3rd: 7-14 4-4	4-4 0-0 0-0 0-0 2-2 0-0 1-2 2-2 18-22 50.0% 100.0%	0 0 3 0 1 0 0 3 2	4 2 3 0 0 0 0 2 3 33	4 2 6 0 1 0 0 5 5 49	3 1 1 1 1 0 0 2 15 3.3%	17 6 2 6 2 0 1 4	6 2 2 0 1 0 0 0 0 15 8: 25: 8: 8: 8: 8: 8: 8: 8: 8: 8: 8: 8: 8: 8:	4 5 3 0 0 0 0 0 1 1 18 62 4 626 222 8	0 0 0 0 0 0 0 0 1 1	2 0 0 0 0 0 0 0 0 3	35 23 18 10 14 1 0+ 3

01,	23/19 7:00 p.m. at	Syra	cuse	e, N	.Y. (Ca	rrier De	ome)								
RV	/#23 Miami 84 • 17	-4, 5														
			Tot		3-Ptr			ooun								
22	Player		FG-F		FG-FGA			Def			TP		TO		Stl	Min
21	Emese Hof	f	5-		0-0	11-11	3	2	5	4	21	1	2	0	1	27
32	Beatrice Mompremier	f	4-		0-0	4-6	0	10	10	4	12	0	5	0	1	32
01	Laura Cornelius	q	4-		1-2	4-4	0	6	6	3	13	10	2	2	0	34
03	Endia Banks	9	1-		1-1	2-2	0	3	3	3	5	2	1	0	0	16
05	Mykea Gray	9	6-3		2-5	3-4	0	3	3	2	17	2	6	0	2	34
12	Sarah Mortensen		2-		2-2	1-2	0	1	1	0	7	0	0	0	1	15
13	Taylor Mason		0-		0-0	0-0	0	2	2	2	0	2	2	0	1	11
20	Kelsey Marshall		3-		3-5	0-0	0	2	2	2	9	0	1	0	0	24
25	Khaila Prather		0-	2	0-0	0-0	0	1	1	0	0	1	0	1	1	7
	Team						4	1	5				1		_	
	Totals		25-	51	9-15	25-29	7	31	38	20	84	18	20	3	7	200
1st	- FG %: 7-11 63.6% 2nd:	10-19	52.6		3rd: 5-12		4th:			3.3%	Game	: 25-	51 4	9.0%		eadb:
	3FG %: 2-3 66.7% FT %: 6-9 66.7%	3-4	75.0		3-4 6-6	75.0% 100.0%		1-4	4 9	5.0%		9-1		6.2%	Ri	eboun
	F1 %: 6-9 66.7%	0-0	0.0	%	6-6	100.0%		13-1	4 9.	2.9%		25-	29 8	b.2%		2
#1	3/14 Syracuse 71 •	15-4	, 4-	2 A	CC											
			Tot	al	3-Ptr		Rel	ooun	ds							
	Player		FG-F	GA	FG-FGA	FT-FTA	Off	Def	Tot	PF	TP	Α	TO	Blk	Stil	Min
22	Amava Finklea-Guity	f	2-	5	0-0	0-0	0	1	1	3	4	0	0	0	0	12
30	Kadiatou Sissoko	f	1-		0-1	1-2	4	1	5	1	3	1	2	0	1	15
45	Digna Strautmane	f	2-	4	1-3	2-2	1	0	1	4	7	0	0	0	0	15
04	Tiana Mangakahia	9	4-		0-4	4-4	5	3	5	3	12	8	5	0	1	32
11	Gabrielle Cooper		2-	10	2-8	0-0	2	3	5	1	6	2	1	0	2	34
01	Raven Fox	,	0-	0	0-0	0-0	1	0	1	0	0	0	0	0	0	3
03	Maeva Dialdi-Tabdi		4-	9	0-0	0-0	0	3	3	4	8	1	3	0	ō	26
10	Marie-Paule Foppossi		2-	4	0-1	1-2	3	2	5	4	5	0	1	0	o	12
12	Kiara Lewis		7-	13	0-4	2-2	2	2	4	3	16	2	2	0	1	24
21	Emily Engstler		2-	6	0-4	0-0	1	4	5	1	4	1	1	3	1	13
23	Isis Young		2-		2-7	0-0	0	- 1	1	1	6	1	0	0	1	14
	Team			_			3	1	4	_	- 1				-1	-
	Totals		28-	77	5-32	10-12	19	21	40	25	71	16	15	3	7	200
	FG %: 11-24 45.8% 2nd: 3FG %: 2-8 25.0% FT %: 1-2 50.0% ials: Carla Fountain, Angela	6-18 0-8 0-0 Lewis	33.3 0.0 0.0	%	3rd: 7-19 2-10 3-4 Danaher		4th:	4-16 1-6 6-6	1	5.0% 6.7% 0.0%	Game	28- 5-3 10-	77 3 32 1 12 8	6.4% 5.6% 3.3%		eboun 1
	inical fouls: RV/#23 Miami- ndance: 1332	None.	#13/	14 S	yracuse-f	None.										
	re by periods	1st	2nd	3rd		Total				In	Of		2nd	Fas		
	#23 Miami	22	23	19		84		Point	s	Paint 30	T/1		hance	Bre.		Bench 16
#13	I/14 Syracuse	25	12	19	15	71		SU		38	22		16	10		39
	FG - UM 4th-01:57, SU 4th-03 est lead - UM by 15 4th-00:29.		3 1st-	00:0	ı.						core ti					

Во	ston College 73 • 13	-7. 2	-5 ACC												
			Total	3-Ptr		Reb	oune	ds							
	Plaver		FG.FGA	FG-FGA	FT-FTA	Off	Dof '	Tot	PF	TP	Δ	то	RII	SHI	Min
05	Georgia Pineau	f	3-9	0-0	4-6	2	7	9	-5	10	1	1	0	1	26
11	Emma Guy	f	5-10	0-0	0-0	0	2	2	4	10	1	0	0	1	22
04	Taylor Ortlepp	9	6-12	3-8	2-2	0	2	2	1	17	3	3	0	î	39
10	Makavla Dickens	9	5-11	0-5	2-2	2	5	7	5	12	6	4	0	0	26
14	Marnelle Garraud	9	0-2	0-2	0-0	0	1	1	4	0	1	2	0	3	18
13	Taylor Soule		4-7	0-0	5-5	0	2	2	5	13	2	1	0	3	26
22	Lana Hollingsworth		0-0	0-0	0-0	0	0	0	0	0	0	0	0	0	0+
23	Milan Bolden-Morris		0-0	0-0	0-0	0	0	0	1	0	0	1	0	1	12
31	Sydney Lowery		4-6	0-2	3-3	ő	2	2	5	11	2	2	0	ô	29
32	Clara Ford		0-1	0-0	0-0	0	0	0	0	0	0	0	0	0	2
	Team					ō	2	2	-	- 1	-	-	-	-	_
	Totals	_	27-60	3-18	16-18	4	23	27	30	73	16	14	0	10	200
	3FG %: 0-2 0.0% FT %: 6-6 100.0%	2-7 4-5	28.6%	1-4 4-4	25.0% 100.0%		0-5 2-3		0.0% 5.7%		3-1 16-	8 1 18 8	6.7% 8.9%	R	2,1
RV	/#23 Miami 76 • 18-	4-5	**************************************	4-4 3-Ptr	100.0%		2-3 oouni	ds .	5.7%	1	16-	18 8	8.9%		2,1
RV	FT%: 6-6 100.0% /#23 Miami 76 ● 18- Player	4-5 - 4, 6	**************************************	3-Ptr FG-FGA	FT-FTA	Off	2-3 oouni Def	ds Tot	5.7% PF	TP	16- A	TO	8.9% Blk	StI	Min
## 21	#23 Miami 76 • 18- Player Emese Hof	4-5 - 4, 6	**************************************	3-Ptr FG-FGA 0-0	FT-FTA 4-8	Off 5	2-3 ouni Def	ds Tot	PF 3	14	16- A 2	18 8 TO	8.9% Blk 0	Stl	2,1 Min 25
## 21 32	#23 Miami 76 • 18- Player Emese Hof Beatrice Mompremier	4-5 - 4, 6	**************************************	3-Ptr FG-FGA 0-0 0-0	FT-FTA 4-8 8-14	Off 5 2	Def 4	ds Tot 9	PF 3 1	14 16	A 2 0	TO 3 3	8.9% Blk 0 0	Sti 1	2,1 Min 25 35
## 21 32 01	FT %: 6-6 100.0% /#23 Miami 76 ◆ 18- Player Emese Hof Beatrice Mompremier Laura Cornelius	4-5 -4, 6	**************************************	3-Ptr FG-FGA 0-0 0-0 1-6	FT-FTA 4-8 8-14 9-10	Off 5 2 0	2-3 Dount Def 1 4 10	ds Tot 9 12	PF 3 1 2	14 16 16	A 2 0 4	TO 3 3 2	Blk 0 0	Stl 1 1 2	2,1 Min 25 35 37
## 21 32 01 03	FT %: 6-6 100.0% /#23 Miami 76 ◆ 18- Player Emese Hof Beatrice Mompremier Laura Cornelius Endia Banks	4-5 -4, 6	**************************************	3-Ptr FG-FGA 0-0 0-0 1-6 0-0	FT-FTA 4-8 8-14 9-10 1-1	Off 5 2 0 3	2-3 Def 10 3 5	ds Tot 9 12 3	PF 3 1 2 1	14 16 16 5	A 2 0 4 3	TO 3 3 2 2 2	8.9% Blk 0 0 0	Stl 1 1 2 1 1	2,1 Min 25 35 37 24
## 21 32 01 03 05	#####################################	4-5 -4, 6	**************************************	3-Ptr FG-FGA 0-0 0-0 1-6 0-0 3-6	FT-FTA 4-8 8-14 9-10 1-1 10-11	Off 5 2 0 3 1	2-3 Def 1 4 10 3 5	ds Tot 9 12 3 8 2	PF 3 1 2 1 4	14 16 16 5 21	A 2 0 4 3 0	TO 3 3 2 2 3	8.9% Blk 0 0 0 0	Stl 1 1 2 1 2	2,1 Min 25 35 37 24 29
## 21 32 01 03 05 12	FT %: 6-6 100.0% /#23 Miami 76 ● 18- Player Emese Hof Beatrice Mompremier Laura Cornelius Endia Banks Mykea Gray Sarah Mortensen	4-5 -4, 6	80.0% -1 ACC Total FG-FGA 5-7 4-6 3-11 2-7 4-10 0-1	3-Ptr FG-FGA 0-0 0-0 1-6 0-0 3-6 0-1	FT-FTA 4-8 8-14 9-10 1-1 10-11 0-0	Off 5 2 0 3 1 0	2-3 Def 4 10 3 5 1	ds Tot 9 12 3 8 2	PF 3 1 2 1 4 2	14 16 16 5 21 0	A 2 0 4 3 0 0	TO 3 3 2 2 3 0	8.9% Blk 0 0 0 0 0	Sti 1 1 2 1 2 0	2,1 Min 25 35 37 24 29 5
## 21 32 01 03 05 12	FT %: 6-6 100.0% /#23 Miami 76 • 18- Player Emese Hof Beatrice Mompremier Laura Cornelius Endia Banks Mykea Gray Sarah Mortensen Taylor Mason	4-5 -4, 6	80.0% -1 ACC Total FG-FGA 5-7 4-6 3-11 2-7 4-10 0-1 0-1	3-Ptr FG-FGA 0-0 0-0 1-6 0-0 3-6 0-1 0-0	FT-FTA 4-8 8-14 9-10 1-1 10-11 0-0 1-2	Off 5 2 0 3 1 0 1	2-3 Def ' 4 10 3 5 1 0	ds Tot 9 12 3 8 2 0	PF 3 1 2 1 4 2 3	14 16 16 5 21 0	A 2 0 4 3 0 0 0	TO 3 3 2 2 3 0 2	8.9% Blk 0 0 0 0 0	Stl 1 2 1 2 0 0	2,1 Min 25 35 37 24 29 5
## 21 32 01 03 05 12 13 15	### 100.0% #################################	4-5 -4, 6	5-7 4-6 3-11 2-7 4-10 0-1 0-1	3-Ptr FG-FGA 0-0 0-0 1-6 0-0 3-6 0-1 0-0 0-0	FT-FTA 4-8 8-14 9-10 1-1 10-11 0-0 1-2 0-0	Off 5 2 0 3 1 0 1 1	2-3 Def '4 10 3 5 1 0	ds Tot 9 12 3 8 2 0 1	PF 3 1 2 1 4 2 3 0	14 16 16 5 21 0 1	A 2 0 4 3 0 0 0 0 0	TO 3 3 2 2 3 0 2 0	8.9% Blk 0 0 0 0 0 0	Stl 1 1 2 1 2 0 0 0 0	2,1 Min 25 35 37 24 29 5 11 4
## 21 32 01 03 05 12 13 15 20	FT%: 66 100.0% /#23 Miami 76 • 18- Player Emese Hof Beatrice Mompremier Laura Cornelius Endia Banks Mykea Gray Sarah Mortensen Taylor Mason Jamir Huston Kelsey Marshall	4-5 -4, 6	5-7 4-6 3-11 2-7 4-10 0-1 0-1 1-7	3-Ptr FG-FGA 0-0 0-0 1-6 0-0 3-6 0-1 0-0 0-0 0-5	FT-FTA 4-8 8-14 9-10 1-1 10-11 0-0 1-2 0-0 1-1	Off 5 2 0 3 1 0 1 1 0 0	2-3 Def ' 4 10 3 5 1 0 0	ds Tot 9 12 3 8 2 0 1 1 3	PF 3 1 2 1 4 2 3	14 16 16 5 21 0 1 0 3	A 2 0 4 3 0 0 0	TO 3 3 2 2 3 0 2	8.9% Blk 0 0 0 0 0	Stl 1 1 2 1 2 0 0 0 0 0 0	2,1 25 35 37 24 29 5 11 4
## 21 32 01 03 05 12 13 15 20	### 100.0% #################################	4-5 -4, 6	5-7 4-6 3-11 2-7 4-10 0-1 0-1	3-Ptr FG-FGA 0-0 0-0 1-6 0-0 3-6 0-1 0-0 0-0	FT-FTA 4-8 8-14 9-10 1-1 10-11 0-0 1-2 0-0	Off 5 2 0 3 1 0 1 1	2-3 Def '4 10 3 5 1 0	ds Tot 9 12 3 8 2 0 1	PF 3 1 2 1 4 2 3 0 4	14 16 16 5 21 0 1	16- A 2 0 4 3 0 0 0 0	TO 3 3 2 2 3 0 2 0 2	Blk 0 0 0 0 0 0 0	Stl 1 1 2 1 2 0 0 0 0	2,1 Min 25 35 37 24 29 5 11 4
RV ## 21 332 33 33 35 12 13 15	Ff %: 66 1000% /#23 Miami 76 • 18- Player Emese Hof Beatrice Mompremier Laura Cornelius Endia Banks Mykea Gray Sarah Mortensen Taylor Mason Jamir Huston Kelsey Marshall	4-5 -4, 6	5-7 4-6 3-11 2-7 4-10 0-1 0-1 1-7	3-Ptr FG-FGA 0-0 0-0 1-6 0-0 3-6 0-1 0-0 0-0 0-5	FT-FTA 4-8 8-14 9-10 1-1 10-11 0-0 1-2 0-0 1-1	Off 5 2 0 3 1 0 1 1 1 0 0 0	2-3 Def 10 3 5 1 0 0 3 2	ds Tot 9 12 3 8 2 0 1 1 1 3 2	PF 3 1 2 1 4 2 3 0 4	14 16 16 5 21 0 1 0 3	16- A 2 0 4 3 0 0 0 0	TO 3 3 2 2 3 0 2 0 2	Blk 0 0 0 0 0 0 0	Stl 1 1 2 1 2 0 0 0 0 0 0	2,1 Min 25 35 37 24 29 5 11 4
## 21 32 01 03 05 12 13 15 20 25	FFM: 66 100.0% /#23 Miami 76 • 18- Player Emese Hof Beatrice Mompremier Enura Cornelius Enura Cornelius Enura Cornelius Sarah Mortensen Taylor Mason Jamir Huston Kelsey Marshall Khaila Prather Team Totals 160 %: 614 66.0% 2nd.	4-5 -4, 6 f f g g g	5-7 4-6 3-11 2-7 4-10 0-1 0-1 1-7 0-0 19-51	3-Ptr FG-FGA 0-0 0-0 1-6 0-0 3-6 0-1 0-0 0-5 0-0 4-18	FT-FTA 4-8 8-14 9-10 1-1 10-11 0-0 1-2 0-0 1-1 0-2 34-49	Off 5 2 0 3 1 0 1 1 0 0 0 1 1 1	2-3 000uni Def ' 4 10 3 5 1 0 0 0 3 2 1 29	ds Tot 9 12 3 8 2 0 1 1 3 2 1 42	PF 3 1 2 1 4 2 3 0 4 1 1 21 2.0%	14 16 16 5 21 0 1 0 3 0	A 2 0 4 3 0 0 0 0 0 0 0 0 0 9 9 119-41	TO 3 3 2 2 3 0 2 0 2 0 17	Blk 0 0 0 0 0 0 0 0 0 0 0 0 0 0 0 0 0 0 0	Stl 1 1 2 1 2 0 0 0 0 0 7	Min 25 35 37 24 29 5 11 4 19 11
## 21 32 01 03 05 12 13 15 20 25 1st	Ff%: 66 100.0% /#23 Miami 76 • 18- Player Emese Hof Beatrice Mompremier Laura Cornellus Endia Banks Mykea Gray Sarah Mortensen Taylor Mason Jamir Huston Kelsey Marshall Khaila Prather Team Totals Totals 70 %: 615 40.0% 2nd.	4-13 9 9 9 9	80.0% -1 ACC Total FG-FGA 5-7 4-6 3-11 2-7 4-10 0-1 0-1 1-7 0-0 19-51 30.8% 0.0% 92.3% Camarotic	3-Ptr FG-FGA 0-0 0-0 1-6 0-0 3-6 0-1 0-0 0-0 0-5 0-0 4-18 3ed: 3-13 0-4 7-16	FT-FTA 4-8 8-14 9-10 1-1 10-11 0-0 1-2 0-0 1-1 0-2 34-49 23.1% 0.0% 43.8% Enterline	Off 5 2 0 3 1 0 1 1 1 0 0 0 0 13 4th:	2-3 00uni Def ' 4 10 3 5 1 0 0 0 3 2 1 29	ds Tot 9 12 3 8 2 0 1 1 3 2 1 42	PF 3 1 2 1 4 2 3 0 4 1 1 21 2.0%	14 16 16 5 21 0 1 0 3 0	A 2 0 4 3 0 0 0 0 0 0 0 0 0 0 0 0 0 0 0 0 0	TO 3 3 2 2 3 0 2 0 2 0 17	Blk 0 0 0 0 0 0 0 0 0 0 0 0	Stl 1 1 2 1 2 0 0 0 0 0 7	2,1 Min 25 35 37 24 29 5 11 4 19 11
## 21 32 01 03 05 12 13 15 20 25 1st Office Atte	77% 6-6 1005% **Pagar Fines Ind Fines Ind	4-13 9 9 9 9	80.0% -1 ACC Total FG-FGA 5-7 4-6 3-11 2-7 4-10 0-1 0-1 1-7 0-0 19-51 30.8% 90.3% 90.3% 90.3% 90.3% 90.3%	3-Ptr FG-FGA 0-0 0-0 1-6 0-0 3-6 0-1 0-0 0-5 0-0 4-18 3-d: 3-13 0-4 7-16 8,Robert E.	FT-FTA 4-8 8-14 9-10 1-1 10-11 0-0 1-2 0-0 1-1 0-2 34-49 23.1% 0.0% 43.8% Enterline	Off 5 2 0 3 1 0 1 1 1 0 0 0 0 13 4th:	2-3 pound Def ' 4 10 3 5 1 0 0 0 3 2 1 29 6-10 2-4 7-9	ds Tot 9 12 3 8 2 0 1 1 3 2 1 42	PF 3 1 2 1 4 2 3 0 0 4 1 21 20% 2.8%	14 16 16 5 21 0 0 3 0 76	A 2 0 4 3 0 0 0 0 0 0 0 0 0 9 4-1 34-1	TO 3 3 2 2 3 0 2 0 2 0 17 51 3 8 2 6 9 6	Blk 0 0 0 0 0 0 0 0 0 0 0 0 0 0 0 0 0 0 0	Stil 1 1 2 1 2 0 0 0 0 0 7 1 F	2,1 Min 25 35 37 24 29 5 11 4 19 11 200 Deadbal
## 21 32 01 03 05 12 13 15 20 25 1st Office Tech	#23 Miami 76 • 18- Player Emese Nor Emese Nor Emerican Cornelius Froids Banks Froids Banks Sarah Mortensen Sarah Mortensen Sarah Mortensen Taylor Mason Jamir Huston Kelsey Marshall Khaila Prather Team Totals Sarah Mortensen Sa	4-13 9 9 9 9	80.0% -1 ACC Total FG-FGA 5-7 4-6 3-11 2-7 4-10 0-1 0-1 1-7 0-0 19-51 30.8% 90.3% 90.3% 90.3% 90.3% 90.3%	3-Ptr FG-FGA 0-0 0-0 1-6 0-0 3-6 0-1 0-0 0-5 0-0 4-18 3ed: 3-11 2-12 3-12 3-12 3-12 3-12 3-12 3-12	TT-FTA 4-8 8-14 9-10 1-1 10-11 0-0 1-2 0-0 1-1 0-2 34-49 23.1% 43.8% enterime Miami-No	Off 5 2 0 3 1 0 1 1 1 0 0 0 0 13 4th:	2-3 000uni Def ' 4 10 3 5 1 0 0 0 3 2 1 29	ds Tot 9 12 3 8 2 0 1 1 3 2 1 42	PF 3 1 2 1 4 2 3 0 4 1 1 21 2.0% 5.8%	14 16 16 5 21 0 1 0 3 0	A 2 0 4 4 3 0 0 0 0 0 0 0 0 0 0 0 0 0 0 0 0	TO 3 3 2 2 3 0 2 0 17 17 17 18 18 18 19 19 19 19 19 19 19 19 19 19	Blk 0 0 0 0 0 0 0 0 0 0 0 0 0 0 0 0 0 0 0	Stil 1 1 2 1 2 0 0 0 0 0 7 R	2,1 Min 25 35 37 24 29 5 11 4 19 11

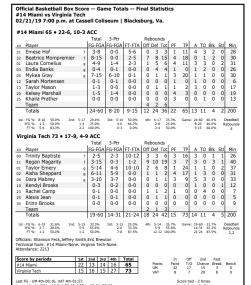
Official Basketball Box Scor							_	_	_	_	_	
RV/#23 Miami vs #24/21 F			ils Fi	nai S	tatis	tics						
01/31/19 7:00 p.m. at the	Tucker	Center	- Tallal	nasse	e, Fl	orida						
RV/#23 Miami 58 • 18-5. 6	2 400											
KV/#25 Maini 50 - 10-5, (Total	3-Ptr		D = L	nunds							
PI		FG-FGA	l				TP		то в		1	Min
21 Fmese Hof 6	4-7	n-n	0-0	4		9 4	8	n	5	3	0	31
	6-10	0-0	1-2		10 1		13	0	5	0	0	32
	2-4	1-3	0-0	0		1 4	5	4	3	0	1	23
	1-7	0-1	0-0	2		3 0	2	2	2	0	0	23
	5-18	4-11	0-0	0		2 1	14	2	5	0	1	37
os Mykea Gray q 12 Sarah Mortensen	2-3	2-3	0-0	1		2 0	6	0	0	0	1	10
		0-0				2 0		0		0	0	
13 Taylor Mason	0-1 2-9	2-7	2-2 0-0	0		2 2	2	2	0	0	2	22
20 Kelsey Marshall							6			0		
25 Khaila Prather	0-1	0-0	2-2	1		2 1	2	0	1	U	0	9
Team	22.60	0.05		2		4	50		0.0	_	-	
Totals	22-60	9-25	5-6	14	28 4	2 15	58	10	23	3	5 2	200
1st - FG %: 6-14 42.9% 2nd: 2-13 3FG %: 4-7 57.1% 1-5	15.4% 20.0%	3rd: 3-11 0-1	0.0%	4th:	4-12	50.0% 33.3%	Game	9-2	5 36	.7%	De Reb	adball
FT %: 0-0 0.0% 1-2	50.0%	2-2	100.0%		2-2	100.0%		5+	5 83	.3%		1
#24/21 Florida State 62 •	18-3. 6-	2 ACC										
	Total	3-Ptr		Reb	ounds							
## Plaver	FG-FGA	FG-FGA	FT-FTA	Off r	ef To	nt PF	TP	Α	то в	Slk 9	SEL	Min
15 Kiah Gillespie f	8-17	3-5	1-1	1		6 3	20	2	2	2	2	33
32 Valencia Myers f	3-11	0-1	2-2	2		5 4	8	2	2	3	1	23
10 Kourtney Weber	0-3	0-2	0-0	1		3 0	0	1	1	0	0	18
12 Nicki Ekhomu g	4-9	0-2	0-0	0	1	1 1	8	4	2	0	1	36
13 Nausia Woolfolk	4-13	0-3	1-2	1		4 0	9	2	4	0	2	34
3 Savawni Lassiter	1-4	1-3	8-8	1		4 3	11	3	2	0	0	20
Mo. Iones	1-2	0-0	0-0	i		4 1	2	0	1	0	0	11
31 Savannah Wilkinson	2-5	0-0	0-0	3		4 1	4	0	0	0	0	25
Team	2-3	0.0	0.0	4		7 1	7	0	0	0	۰	23
Totals	23-64	4-16	12-13			8 13	62	14	14	5	6 2	200
1st - FG %: 5-17 29.4% 2nd: 4-16	25.0%	3rd: 8-19	42.1%	4th:	6-12	50.0%	Game	- 23-	54 35	946	De	adball
3FG %: 0-4 0.0% 0-5	0.0%	1:4 2:3	25.0%		3-3	100.0%		4-1		.0%	Reb	oound:
Officials: Dee Kantner, Jeffrev Smith.	Tules Gall	ion										-
Technical fouls: RV/#23 Miami-None			te-None.									
Attendance: 3570	,											
Score by periods 1st	2nd 3rd	4th	Total			In	Of		2nd	Fast		
RV/#23 Miami 16	6 8	28	58		Points	Paint			hance			ench
#24/21 Florida State 10	10 19	23	62		UM FS	26 26	7 19		12 10	6		16 17
Last FG - UM 4th-00:01. FS 4th-01:55.						c	core ti	w - 3	timer			
Largest lead - UM by 9 2nd-07:44, FS by							core to ead ch					
UM led for 15:26. FS led for 20:47. Game					_			,,			_	_

Vir	Official Basketball Box Score Game Totals Final Statistics firginia vs RV/#23 Mlami 2/00/19 1: 010 p.m. at Watsco Center Coral Gables, Fla.														
Vir	ginia 59 • 8-14, 2-7	ACC													
			Total	3-Ptr			oun								
**	Player		FG-FGA	FG-FGA	FT-FTA	Off	Def	Tot	PF	TP	Α	TO	Blk	Stl	Min
32	Mone Jones	f	1-9	0-0	2-2	1	3	4	3	4	2	0	0	2	37
01	Brianna Tinsley	q	3-8	2-6	0-0	1	1	2	2	8	3	4	0	0	28
04	Dominique Toussaint	9	4-15	0-3	1-2	0	4	4	1	9	7	2	0	2	31
13	Jocelyn Willoughby	g	6-16	1-3	3-4	2	2	4	2	16	2	2	1	0	36
14	Lisa Jablonowski	9	4-9	0-2	1-2	4	3	7	3	9	0	0	0	0	36
05	Khyasia Caldwell		2-4	1-1	2-2	3	2	5	2	7	1	2	0	0	20
20	Erica Martinsen		2-3	1-2	0-0	0	0	0	0	5	0	0	1	0	6
35	Shakyna Payne		0-0	0-0	1-2	0	0	0	1	1	0	0	0	0	6
	Team					4	3	7				1			
	Totals		22-64	5-17	10-14	15	18	33	14	59	15	11	2	4	200
1st	FG %: 4-15 26.7% 2nd: 3FG %: 0-4 0.0% FT %: 2-4 50.0%	4-15 1-5 1-2	26.7% 20.0% 50.0%	3rd: 7-19 1-4 2-2	36.8% 25.0% 100.0%	4th:	7-15 3-4 5-6	7	6.7% 5.0% 3.3%	Game	22 - 5-1 10-	7 2	4.4% 9.4% 1.4%		Deadball ebounds 2
RV	/#23 Miami 72 • 19-	5, 7	-2 ACC												
			Total	3-Ptr		Ret	oun	ds							
	Player		FG-FGA	FG-FGA	FT-FTA	Off	Def	Tot	PF	TP	Α	TO	Blk	Stl	Min
21	Emese Hof	f	7-11	0-0	4-4	2	11	13	2	18	1	4	1	1	30
32	Beatrice Mompremier	f	11-16	0-0	2-5	2	7	9	3	24	1	4	0	2	29
01	Laura Cornelius	g	0-5	0-4	2-2	0	4	4	1	2	5	4	0	1	28
03	Endia Banks	9	1-4	0-0	0-0	0	2	2	2	2	2	0	0	0	28
05	Mykea Gray	g	2-7	0-4	3-3	0	0	0	3	7	2	2	0	0	25
12	Sarah Mortensen		0-1	0-1	0-0	0	1	1	1	0	0	0	0	0	12
13	Taylor Mason		0-0	0-0	0-0	0	0	0	1	0	3	0	0	0	10
15	Jamir Huston		0-0	0-0	0-2	0	1	1	0	0	0	0	0	0	2
20	Kelsev Marshall		5-5	5-5	2-2	0	1	1	2	17	2	2	1	0	26
23	Rebecca Ripley		0-0	0-0	0-0	0	0	0	0	0	0	0	0	0	1
25	Khaila Prather		1-1	0-0	0-2	0	1	1	2	2	1	0	0	1	9
	Team					4	1	5	_	- 1		1		-	-
	Totals		27-50	5-14	13-20	8	29	37	17	72	17	17	2	5	200
1st	FG %: 6-11 54.5% 2nd:	4-11	36.4%	3rd: 8-14	57.1%	4th:		6	4.3%	Game	: 27-	50 5	4.0%		Deadball
	3FG %: 1-3 33.3% FT %: 9-9 100.0%	2-4 0-4	50.0%	1-4 4-4	25.0% 100.0%		1:3	3.	3.3%		5-1	4 3	5.7% 5.0%		ebounds 4
Offic	ials: Kevin Dillard.Jennifer F	20720	Danica R	nnke											
	nical fouls: Virginia-None. F														
	ndance: 1059														
Sco	re by periods	1st	2nd 3rd	4th	Total				In	01		2nd	Fa		
Virg		10	10 17		59		Point	s	Paint	T/	o c	hance	Bre	ak	Bench
	#23 Miami	22	10 21	19	72		VA UM		16 42	7		6	8		13 19
	FG - VA 4th-00:07, UM 4th-01: est lead - VA None, UM by 22 4		02.							core ti					
	d for 00:00. UM led for 39:56.			or 00:04.							. ,				

Offi	icial Basketball Box	Scor	e Ga	me Tot	als Fi	nal St	atisti	cs						
	Notre Dame vs #25 07/19 7:00 p.m. at			nter I C	oral Ga	hles I	Fla							
	Notre Dame 65 • 2:					J.CJ, .								
**	Notice Daille 65 • 2.	1-3, 4	Total	3-Ptr		Rebo	unds							
::	Player		FG-FG/	FG-FGA	FT-FTA	Off D	ef Tot	PF	TP	Α	то	Blk	StI	Min
11	Brianna Turner	f	2-6	0-0	1-2	1	3 4	4	5	2	1	5	2	37
32	Jessica Shepard	f	6-12	0-0	5-6		9 17	4	17	2	4	1	0	37
	Marina Mabrey	g	5-13	2-7	2-3		0 0	4	14	1	3	0	1	37
	Jackie Young	g	4-10	0-1	6-6		5 7	3	14	3	2	1	1	37
	Arike Ogunbowale	g	4-15	1-6	4-7		3 3	4	13	3	1	0	1	39
	Jordan Nixon		0-0	0-0	0-0		0 0	0	0	0	0	0	0	6
	Abby Prohaska		0-0	0-0	0-0	-	0 0	1	0	0	0	0	1	1
30	Mikayla Vaughn		1-3	0-0	0-0		0 0	2	2	0	1	0	0	6
_	Team Totals		22-59	3-14	18-24	14 2		22	65	11	12	7	6	200
			,	,										
ist	FG %: 9-19 47.4% 2nd 3FG %: 2-5 40.0%	4-14 0-2	28.6%	3rd: 6-1		4th: 3		3.1%	Game	2: 22-5	9 3	7.3%		ebound
	FT %: 2-3 66.7%		100.0%	6-8				5.7%			24 7		К	eoouna 3
#2	5 Miami 72 • 20-5, 8	2-2 A	cc											
	5 Maiii 72 • 20-5, (,-2 /	Total	3-Ptr		Reho	unds							
	Player		FG-FG/	AFG-FGA	FT-FTA	Off D	ef Tot	PF	TP	Α	то	Blk	Stil	Min
21	Emese Hof	f	9-15	0-0	3-5	3 1	0 13	1	21	1	0	4	0	36
32	Beatrice Mompremier	f	6-13	0-0	6-10	6	6 12	4	18	1	1	1	2	34
01	Laura Cornelius	g	3-13	0-3	2-2	0	3 3	2	8	6	3	0	1	37
03	Endia Banks	g	1-3	0-2	0-0	2	1 3	4	2	2	1	0	0	24
05	Mykea Gray	q	2-8	1-5	5-6		0 0	3	10	1	4	0	0	25
	Sarah Mortensen		0-2	0-2	0-0		0 0	1	0	0	0	0	0	6
	Taylor Mason		4-6	2-3	3-4		1 2	2	13	0	0	0	0	20
	Kelsey Marshall		0-2	0-1	0-2		1 1	1	0	1	1	0	0	13
25	Khaila Prather		0-2	0-0	0-0		0 3	0	0	0	0	0	0	5
	Team Totals		25-64	3-16	10.20		3 9 5 46	18	73	12	11	5	-	200
_					19-29	21 2			72	12	11	5	3	200
	lotais		1250	1 3 10	1									
	FG %: 9-16 56.3% 2nd	6-18	33.3%	3rd: 6-1	7 35.3%	4th: 4	1-13 3	0.8%	Game	25-1				
		6-18 0-4 2-3		1	7 35.3% 5 40.0%	4th: 4	I-13 3 0-1	0.8% 0.0% 3.3%	Game	3-1 19-1	6 1	9.1% 8.8% 5.5%		
	FG %: 9-16 56.3% 2nd 3FG %: 1-6 16.7% FT %: 3-4 75.0%	0-4 2-3	33.3% 0.0% 66.7%	3rd: 6-1 2-5 4-1	7 35.3% 5 40.0%	4th: 4	I-13 3	0.0%	Game	3-1	6 1	8.8%		Deadball ebound 5,1
Offic	FG %: 9-16 56.3% 2nd	0-4 2-3 mphre	33.3% 0.0% 66.7% y,Bruce	3rd: 6-1 2-1 4-1 Morris	7 35.3% 5 40.0% 0 40.0%	4th: 4	I-13 3	0.0%	Game	3-1	6 1	8.8%		ebound
Offic	FG %: 9-16 56.3% 2nd 3FG %: 1-6 16.7% FT %: 3-4 75.0% ials: Talisa Green,Daryl Hu	0-4 2-3 mphre	33.3% 0.0% 66.7% y,Bruce	3rd: 6-1 2-1 4-1 Morris	7 35.3% 5 40.0% 0 40.0%	4th: 4	I-13 3	0.0%	Game	3-1	6 1	8.8%		ebound
Offic Tech Atte	FG %: 9-16 56.3% 2nd 3FG %: 1-6 16.7% FT %: 3-4 75.0% ials: Talisa Green, Daryl Hu nical fouls: #4 Notre Dame ndance: 1864	0-4 2-3 mphre 2-None	33.3% 0.0% 66.7% y,Bruce .: #25 Mi	3rd: 6-1 2-5 4-1 Morris iami-None	7 35.3% 5 40.0% 0 40.0%	4th: 4	I-13 3	0.0%	Game	3-1 19-3	6 1	8.8%	R	ebound
Offic Tech Atter	FG %: 9-16 56.3% 2nd 3FG %: 1-6 16.7% FT %: 3-4 75.0% ials: Talisa Green, Daryl Hu nical fouls: #4 Notre Dame	0-4 2-3 mphre	33.3% 0.0% 66.7% y,Bruce .: #25 Mi	3rd: 6-1 2-1 4-1 Morris iami-None	7 35.3% 5 40.0% 0 40.0%	4th: 4	0-13 3 0-1 0-12 8	0.0% 3.3% In Paint	Of T/	3-1 19-3	6 1 29 6 2nd hance	8.8% 5.5% Fa	R st ak	ebound 5,1 Bench
Office Fech Atter	- FG %: 9-16 56.3% 2nd 3FG %: 1-6 16.7% FT %: 3-4 75.0% ials: Talisa Green, Daryl Hu nical fouls: #4 Notre Dame ndance: 1864 re by periods	0-4 2-3 mphre 2-None	33.3% 0.0% 66.7% y,Bruce . #25 M	3rd: 6-1 2-3 4-1 Morris iami-None	7 35.3% 5 40.0% 0 40.0%	4th: 4	1-13 3 0-1 0-12 8 points	0.0% 3.3% In	Of	3-1 19-3	6 1 29 6 2nd	8.8% 5.5% Fa	st ak	ebound 5,1

Official Basketball Box Score Game Totals Final Statistics #25 Miami vs Pittsburgh														
02/10/19 2:00 p.m. at Petersen Events Center, Pittsburgh, Pa.														
#25 Miami 65 • 21-5, 9-2 ACC														
#25 Miami 65 • 21-5, 5)-2 H	Total	3-Ptr		Reho									
				FT-FTA			PF	TP		O Blk	أسم			
21 Emese Hof	-	4-8	0-0	3-6	4	7 11	4	11			0	Min 20		
	f	9-12	0-0	5-7	4	9 13	1	23		1 4	1	29		
32 Beatrice Mompremier 01 Laura Cornelius	f	1-6	1-3	2-2	0	9 13	0	5		4 0	0	29		
	9	0-5	0-1	2-2	1	7 8	1	2		0 0	0	27		
	9	3-9	2-6	0-0	0	0 0	2	8		2 0	1	25		
	q	1-5	1-5	0-0	0	0 0	3	3		1 0	0	13		
12 Sarah Mortensen 13 Taylor Mason		0-3	0-2	0-0	1	1 2	1	0		0 0	0	21		
13 Taylor Mason 15 Jamir Huston		0-3	0-2	2-2	2	0 2	2	2		0 0	0	7		
20 Kelsev Marshall		3-7	2-5	0-0	0	0 0	2	8		2 0	1	16		
		0-3	0-2	0-0	0	0 0	1	0		1 0	0	3		
23 Rebecca Ripley 25 Khaila Prather		1-1	0-2	1-2	0	4 4	3	3		1 0	0	12		
Team		1-1	0-0	1-2	4	1 5	3	٥	U	1 0	٧	12		
Totals		22-60	6-24	15-21		33 49	20	65	16 1	4 5	3	200		
1st - FG %: 7-14 50.0% 2nd: 3FG %: 3-7 42.9% FT %: 2-4 50.0%	3-17 1-7 6-8	17.6% 14.3% 75.0%	3rd: 9-1r 2-6 2-3	33.3%		0-4	3.1% 0.0% 3.3%	Game	6-24 15-21	36.7% 25.0% 71.4%		leadball ebounds 4		
Pittsburgh 51 • 9-16, 0	-11	ACC												
		Total	3-Ptr		Rebo									
## Player				FT-FTA			PF	TP		O Blk	Stl	Min		
01 Garven,Danielle	f	4-12	0-0	5-12	3	3 6	3	13		0 0	1	29		
11 Cara Judkins	c	4-10	0-0	0-0	3	1 4	3	8		1 0	0	22		
03 Whitney, Jasmine	q	3-7	0-2	3-3	1	7 8	3	9		2 0	2	28		
04 Walsh, Cassidy	g	2-9	1-6	3-3	2	1 3	3	8		1 0	1	27		
14 Kauai Bradley	9	0-6	0-5	1-2	1	5 6	3	1		3 2	1	25		
oo Knight,Jahsyni		1-4	0-0	2-2	1	1 2	2	4		1 0	0	16		
10 Ismini Prapa		1-1	1-1	0-0	0	0 0	0	3		0 0	0	5		
13 Kyla Nelson		0-5	0-5	2-2	1	0 1	1	2		0 0	0	18		
22 Jaala Henry		1-5	0-0	1-3	0	3 3	3	3		0 3	0	18		
32 Kalista Walters		0-1	0-0	0-0	0	0 0	2	0		1 1	1	12		
Team					2	3 5				1	_			
Totals		16-60	2-19	17-27	14 2	24 38	23	51	10 1	0 6	6	200		
1st - FG %: 7-17 41.2% 2nd: 3FG %: 0-4 0.0% FT %: 4-5 80.0%	0-11 0-5 2-4	0.0% 0.0% 50.0%	3rd: 4-1: 1-6 6-8	16.7%		1-4 2	9.4% 5.0% 0.0%	Game	2-19 17-27	26.7% 10.5% 63.0%		leadball ebounds 7		
Officials: Carla Fountain, Linda Technical fouls: #25 Miami-Non Attendance: 2495	Miles, ie. Pitt	sburgh-N	y one.											
Score by periods	1st	2nd 3rd		Total		oints	In Paint	Of T/4				Bench		
#25 Miami	19	13 22		65		oints JM	Paint 30	T/(Bench 16		
Pittsburgh	18	2 15	16	51		JP.	18	12				12		
Last FG - UM 4th-05:28, UP 4th-01: Largest lead - UM by 20 4th-06:56.		ne.							ed - 1 ti anged -	me. 0 times				

#2	ifficial Basketball Box Score — Game Totals — Final Statistics 20 Miami vs #2 Louisville 2/17/19 :300 p.m. at KFC Yum! Center Louisville, Ky.														
	0 Miami 79 • 22-5, 10						•								
			Total	3-Ptr		D o l	noun	de							
	Plaver			FG-FGA					PF	TP	A	то	Blk	cul	Min
::		_		0-0	5-7	2	5	7	3	25	5	0	1	3	35
21	Emese Hof	f	10-16			0	7		2	25		5		1	30
11	Beatrice Mompremier	f	3-12 4-6	0-0 2-2	2-2 6-7	0	4	7	1	16	6	3	1	0	35
		9		1-1	0-0	0	2	2	2	7	1			0	22
)3	Endia Banks	9	3-3 3-5		3-5	0	5	5	1		0	1	0	2	28
)5	Mykea Gray	9		1-1			0	0	0	10		1		0	
12	Sarah Mortensen		0-0	0-0	0-0	0				0	0	0	0		3
13	Taylor Mason		0-1	0-0	2-2	0	1	1	0	2	0	0	0	1	14
20	Kelsey Marshall		3-5	2-4	0-0	0	5	5	1	8	0	0	0	0	22
25	Khaila Prather		1-1	0-0	1-2	2	0	2	0	3	0	2	0	0	11
	Team		07.10			5	0	1					_	_	000
	Totals		27-49	6-8	19-25	5	29	34	10	79	13	13	2	7	200
ist	FG %: 4-12 33.3% 2nd: 3FG %: 3-4 75.0% FT %: 2-4 50.0%		53.8% 100.0% 33.3%	3rd: 7-10 0-1 4-4	70.0% 0.0% 100.0%	4th:	9-14 2-2 12-1-	100		Gam	e: 27~ 6< 19-		5.1% 5.0% 6.0%		Deadball ebounds 4
	Louisville 73 • 23-2.	10	2 400												
+ 2	Louisville 73 • 23-2,	10-		3-Ptr											
			Total				oun								
\$	Player			FG-FGA			Def '		PF	TP				Stl	Min
)3	Sam Fuehring	f	3-10	0-3	0-0	3	2	5	3	6	1	1	0	0	27
33	Bionca Dunham	f	6-7	0-0	0-0	3	5	8	1	12	1	0	1	0	24
11	Arica Carter	9	2-7	2-6	0-0	1	2	3	4	6	4	1	0	1	28
23	Jazmine Jones	9	3-8	0-3	1-1	2	3	5	2	7	2	1	0	0	25
25	Asia Durr	9	5-17	1-10	5-6	0	1	1	2	16	5	3	0	1	39
)1	Dana Evans		5-13	4-7	0-0	1	1	2	2	14	4	2	0	0	29
	Mykasa Robinson													0	2
35			0-0	0-0	0-0	0	0	0	0	0	0	0	0		
21	Kylee Shook		4-6	4-5	0-0	1	5	6	1	12	1	0	2	0	26
21	Kylee Shook Jessica Laemmle					1 0	5	6							26 0+
21	Kylee Shook Jessica Laemmle Team		4-6 0-0	4-5 0-0	0-0	1 0 0	5 0 0	6 0	1	12	0	0	0	0	0+
21	Kylee Shook Jessica Laemmle		4-6	4-5	0-0	1 0	5	6	1	12	0	0	2	0	0+
05 21 24 1st	Kylee Shook Jessica Laemmle Team	6-16 1-7 2-3	4-6 0-0	4-5 0-0 11-34 3rd: 5-16 2-8	0-0	1 0 0	5 0 0 19 8-18 4-10	6 0 0 30	1 1 1 1 1 1 1 1 1 1 1 1 1 1 1 1 1 1 1 1	12 0 73	0	0 0 8 8 68 4	0	0 0	0+
21 24 1st	Kylee Shook Jessica Laemmle Team Totals - FG %: 9-18 50.0% 2nd: 3FG %: 4-9 44.4% FT %: 0-0.0% Sials: Angel Stanton, Tom Hall	1-7 2-3 lead,I	4-6 0-0 28-68 37.5% 14.3% 66.7%	4-5 0-0 11-34 3rd: 5-16 2-8 2-2	0-0 0-0 6-7 31.3% 25.0%	1 0 0	5 0 0 19 8-18 4-10	6 0 0 30	1 1 1 1 1 1 1 1 1 1 1 1 1 1 1 1 1 1 1 1	12 0 73	1 0 18 e: 28-	0 0 8 8 68 4	2 0 3	0 0	0+ 200 Deadball ebounds
1st officect	Kylee Shook Jessica Laemmle Team Totals FG 98: 99.18 50.0% 2nd: 355.0% 2nd: 575.0% 2nd: 5	1-7 2-3 lead,I	4-6 0-0 28-68 37.5% 14.3% 66.7%	4-5 0-0 11-34 3rd: 5-16 2-8 2-2	0-0 0-0 6-7 31.3% 25.0%	1 0 0	5 0 0 19 8-18 4-10	6 0 0 30	1 1 1 1 1 1 1 1 1 1 1 1 1 1 1 1 1 1 1 1	12 0 73	1 0 18 e: 28-	0 0 8 8 68 4	2 0 3	0 0	0+ 200 Deadball ebounds
21 24 1st Officech	Kylee Shook Jessica Laemmle Team Totals - FG %: 9-18 50.0% 2nd: 3FG %: 4-9 44.4% FT %: 0-0.0% Sials: Angel Stanton, Tom Hall	1-7 2-3 lead,I	4-6 0-0 28-68 37.5% 14.3% 66.7%	4-5 0-0 11-34 3rd: 5-16 2-8 2-2	0-0 0-0 6-7 31.3% 25.0%	1 0 0	5 0 0 19 8-18 4-10	6 0 0 30	1 1 1 1 1 1 1 1 1 1 1 1 1 1 1 1 1 1 1 1	12 0 73	1 0 18 e: 28-	0 0 8 8 68 4	2 0 3	0 0	0+ 200 Deadball ebounds
21 24 1st Offici ech	Kylee Shook Jessica Laemmle Team Totals Fr %: 0.0 % 2nd: 2nd: 2nd: 2nd: 2nd: 2nd: 2nd: 2nd:	1-7 2-3 lead,I	4-6 0-0 28-68 37.5% 14.3% 66.7%	4-5 0-0 11-34 3rd: 5-16 2-8 2-2 ner -None.	0-0 0-0 6-7 31.3% 25.0%	1 0 0	5 0 0 19 8-18 4-10	6 0 0 30	1 1 1 1 1 1 1 1 1 1 1 1 1 1 1 1 1 1 1 1	12 0 73 Gam	1 0 18 e: 28- 11- 6-	0 0 8 8 68 4 34 3 7 8	2 0 3 1.2% 5.7%	0 0 2 1 R	0+ 200 Deadball ebounds
1st Office Sco	Kylee Shook Jessica Laemmle Team Totals 3°C %: 4°J 44.4% Ff %: 0°D 0.5% Jaist-Angel Stanton, Tom Hall inical fouls: #20 Miami-None indance: 21219	1-7 2-3 lead,l	4-6 0-0 28-68 37.5% 14.3% 66.7% Dee Kantr Louisville	4-5 0-0 11-34 3rd: 5-16 2-8 2-2 ser -None.	0-0 0-0 6-7 31.3% 25.0% 100.0%	1 0 0	5 0 0 19 8-18 4-10 2-2	6 0 30 30	1 1 16 1.4% 0.0%	73 Gam	1 0 18 e: 28- 11- 6-	0 0 8 68 4 34 3 7 8	2 0 3 1.2% 5.7%	0 0 2 I R	0+ 200 Deadball ebounds 1
21 24 1st Offici Atte	Kylee Shook Jessica Laemmle Team Totals FG %: 9-18	1-7 2-3 lead,l	4-6 0-0 28-68 37.5% 14.3% 66.7% Dee Kantr Louisville	4-5 0-0 11-34 3rd: 5-16 2-8 2-2 eer -None.	0-0 0-0 6-7 31.3% 25.0% 100.0%	1 0 0	5 0 0 19 8-18 4-10 2-2	6 0 30 30	1 1 16 1.4% 1.0%	12 0 73 Gam	1 0 18 28-11-6-	0 0 8 8 68 4 34 3 7 8	2 0 3 1.2% 5.7%	0 0 2 R	0+ 200 Deadball ebounds 1



#22/20 Florida State 54 • 21-6, 9-5 ACC Total 3-Ptr Rebounds															
			Total	3-Ptr		Reh	noun	ds							
	Player				FT-FTA				PF	TP	Α	то	Blk	Stil	Min
15	Kiah Gillespie	f	4-10	1-5	0-0	7	8	15	2	9	0	1	0	1	35
32	Valencia Myers	f	0-3	0-0	2-2	0	0	0	4	2	0	1	1	1	15
12	Nicki Ekhomu		4-11	1-3	3-4	0	2	2	3	12	4	4	2	0	38
13	Nausia Woolfolk	9	7-18	3-7	3-4	1	3	4	2	20	3	3	0	2	34
24	Mo. Jones	q	0-1	0-0	0-0	1	1	2	4	0	0	2	0	0	21
03	Savawni Lassiter	9	0-3	0-2	0-0	1	2	3	2	0	1	1	0	1	15
10	Kourtney Weber		1-2	1-1	0-0	0	0	0	2	3	0	1	1	0	12
31			3-9	0-1	2-2	1	4	5	3	8	2	0	0	1	30
	Team					0	2	2	-	-	_	1	-	-1	
	Totals		19-57	6-19	10-12	11	22	33	22	54	10	14	4	6	200
ist	- FG %: 5-15 33.3% 2nd: 3FG %: 2-4 50.0% FT %: 4-4 100.0%	4-18 2-6 0-0	22.2% 33.3% 0.0%	3rd: 5-12 0-3 3-3	41.7% 0.0% 100.0%	4th:	5-12 2-6 3-5	33	1.7% 3.3% 3.0%	Game	6-1 10-		3.3% 1.6% 3.3%		Deadball ebounds 2
#1	4 Miami 64 • 23-6, 1	1-3	ACC												
			Total	3-Ptr			noun								
::	Player				FT-FTA				PF	TP	Α	то	Blk	Stl	Min
	Player Emese Hof	f		FG-FGA 0-0	4-6	Off 3	Def 5	Tot 8	2	14	A 2	3	2	0	32
21		f f	FG-FGA	FG-FGA		Off	Def 5	Tot 8 10	2			3	2	0	32 36
21 32 01	Emese Hof		FG-FGA 5-10	FG-FGA 0-0	4-6	Off 3	Def 5	Tot 8	2	14	2	3 1 3	0	0	32
21 32	Emese Hof Beatrice Mompremier	f	FG-FGA 5-10 7-13	FG-FGA 0-0 0-1	4-6 4-4 1-2 0-0	Off 3 4	Def 5 6	8 10 6	2 1 3	14 18 10 0	0	3 1 3 2	0 0 0	0 0 0	32 36 37 12
21 32 01 03	Emese Hof Beatrice Mompremier Laura Cornelius	f g	FG-FGA 5-10 7-13 3-8	FG-FGA 0-0 0-1 3-7 0-1 2-4	4-6 4-4 1-2 0-0 7-9	Off 3 4 0 0	5 6 6 1	Tot 8 10 6 1	2 1 3 1 2	14 18 10	0	3 1 3 2 5	0 0 0 0	0 0 0 1 4	32 36 37 12 32
21 32 01	Emese Hof Beatrice Mompremier Laura Cornelius Endia Banks	f 9	FG-FGA 5-10 7-13 3-8 0-2	0-0 0-1 3-7 0-1	4-6 4-4 1-2 0-0	Off 3 4 0	5 6 6	Tot 8 10 6 1 2 0	2 1 3 1 2	14 18 10 0	0 0 0	3 1 3 2 5 0	0 0 0 0 0	0 0 0 1 4	32 36 37 12
21 32 01 03 05	Emese Hof Beatrice Mompremier Laura Cornelius Endia Banks Mykea Gray Sarah Mortensen Taylor Mason	f 9	FG-FGA 5-10 7-13 3-8 0-2 5-10 0-0 0-1	FG-FGA 0-0 0-1 3-7 0-1 2-4 0-0 0-0	4-6 4-4 1-2 0-0 7-9 0-0 0-0	Off 3 4 0 0 1 0	Def 5 6 6 1 1 0	Tot 8 10 6 1 2 0	2 1 3 1 2 0 2	14 18 10 0 19 0	2 0 0 0 4 0 1	3 1 3 2 5 0	2 0 0 0 0 0	0 0 0 1 4 0	32 36 37 12 32 2 11
21 32 01 03 05 12	Emese Hof Beatrice Mompremier Laura Cornelius Endia Banks Mykea Gray Sarah Mortensen Taylor Mason Kelsey Marshall	f 9	FG-FGA 5-10 7-13 3-8 0-2 5-10 0-0 0-1 1-7	FG-FGA 0-0 0-1 3-7 0-1 2-4 0-0 0-0 1-5	4-6 4-4 1-2 0-0 7-9 0-0 0-0 0-0	Off 3 4 0 0 1 0 0	Def 5 6 6 1 1 0 1 1 1	Tot 8 10 6 1 2 0 1	2 1 3 1 2 0 2 3	14 18 10 0 19 0 3	2 0 0 0 4 0 1 3	3 1 3 2 5 0 0	0 0 0 0 0 0	0 0 0 1 4 0 0 3	32 36 37 12 32 2 11 28
21 32 01 03 05 12 13 20	Emese Hof Beatrice Mompremier Laura Cornelius Endia Banks Mykea Gray Sarah Mortensen Taylor Mason Kelsey Marshall Khaila Prather	f 9	FG-FGA 5-10 7-13 3-8 0-2 5-10 0-0 0-1	FG-FGA 0-0 0-1 3-7 0-1 2-4 0-0 0-0	4-6 4-4 1-2 0-0 7-9 0-0 0-0	Off 3 4 0 0 1 0 0 0	Def 5 6 6 1 1 0 1 1 3	Tot 8 10 6 1 2 0 1 1 3	2 1 3 1 2 0 2	14 18 10 0 19 0	2 0 0 0 4 0 1	3 1 3 2 5 0	2 0 0 0 0 0	0 0 0 1 4 0	32 36 37 12 32 2 11
21 32 01 03 05 12 13 20	Emese Hof Beatrice Mompremier Laura Cornelius Endia Banks Mykea Gray Sarah Mortensen Taylor Mason Kelsey Marshall Khaila Prather Team	f 9	FG-FGA 5-10 7-13 3-8 0-2 5-10 0-0 0-1 1-7 0-1	FG-FGA 0-0 0-1 3-7 0-1 2-4 0-0 0-0 1-5 0-0	4-6 4-4 1-2 0-0 7-9 0-0 0-0 0-0	Off 3 4 0 0 1 0 0 0 0 3	Def 5 6 6 1 1 0 1 1 3	Tot 8 10 6 1 2 0 1 1 3 6	2 1 3 1 2 0 2 3 3	14 18 10 0 19 0 0 3 0	2 0 0 0 4 0 1 3	3 1 3 2 5 0 0 0	2 0 0 0 0 0 0 1	0 0 0 1 4 0 0 3 2	32 36 37 12 32 2 11 28 10
21 32 01 03 05 12 13 20	Emese Hof Beatrice Mompremier Laura Cornelius Endia Banks Mykea Gray Sarah Mortensen Taylor Mason Kelsey Marshall Khaila Prather	f 9	FG-FGA 5-10 7-13 3-8 0-2 5-10 0-0 0-1 1-7	FG-FGA 0-0 0-1 3-7 0-1 2-4 0-0 0-0 1-5	4-6 4-4 1-2 0-0 7-9 0-0 0-0 0-0	Off 3 4 0 0 1 0 0 0	Def 5 6 6 1 1 0 1 1 3	Tot 8 10 6 1 2 0 1 1 3	2 1 3 1 2 0 2 3	14 18 10 0 19 0 3	2 0 0 0 4 0 1 3	3 1 3 2 5 0 0	0 0 0 0 0 0	0 0 0 1 4 0 0 3	32 36 37 12 32 2 11 28
21 32 01 03 05 12 13 20 25	Emese Hof Beatrice Mompremier Laura Cornellius Endia Banks Mykea Gray Sarah Mortensen Taylor Mason Kelsey Marshall Khalia Prather Team Totals	f g g q	FG-FGA 5-10 7-13 3-8 0-2 5-10 0-0 0-1 1-7 0-1 21-52	FG-FGA 0-0 0-1 3-7 0-1 2-4 0-0 0-0 1-5 0-0	4-6 4-4 1-2 0-0 7-9 0-0 0-0 0-0 0-0 16-21	Off 3 4 0 0 1 0 0 0 0 0 3	Def 5 6 6 1 1 0 1 1 3 3 3 27 6-14	Tot 8 10 6 1 2 0 1 1 3 6 38	2 1 3 1 2 0 2 3 3 3	14 18 10 0 19 0 0 3 0	2 0 0 4 0 1 3 0	3 1 3 2 5 0 0 0 0	2 0 0 0 0 0 1 1 1	0 0 0 1 4 0 0 3 2	32 36 37 12 32 2 11 28 10
21 32 01 03 05 12 13 20 25	Emese Hof Beatrice Mompremier Laura Cornelius Endia Banks Mykea Gray Sarah Mortensen Taylor Mason Kelsey Marshall Khaila Prather Team Totals	f 9 9	FG-FGA 5-10 7-13 3-8 0-2 5-10 0-0 0-1 1-7 0-1	FG-FGA 0-0 0-1 3-7 0-1 2-4 0-0 0-0 1-5 0-0	4-6 4-4 1-2 0-0 7-9 0-0 0-0 0-0 0-0 16-21	Off 3 4 0 0 1 0 0 0 0 0 3	Def 5 6 6 1 1 0 1 1 3 3 27	Tot 8 10 6 1 2 0 1 1 3 6 38	2 1 3 1 2 0 2 3 3 3	14 18 10 0 19 0 0 3 0	2 0 0 4 0 1 3 0	3 1 3 2 5 0 0 0 0	2 0 0 0 0 0 0 1 1 4	0 0 0 1 4 0 0 3 2	32 36 37 12 32 2 11 28 10 200
21 32 01 03 05 12 13 20 25	Emese Hof Beatrice Mompremier Laura Cornellus Endia Banks Mykea Gray Sarah Mortensen Taylor Mason Kelsey Marshall Khalia Prather Team Totals -65 %: 2-10 0.00% 2nd: -75 %: 2-2 10.00% 2nd: -75 %: 2-2 10.00% 2nd:	7-14 3-6 5-5	FG-FGA 5-10 7-13 3-8 0-2 5-10 0-0 0-1 1-7 0-1 21-52 50.0% 50.0% 100.0%	FG-FGA 0-0 0-1 3-7 0-1 2-4 0-0 0-0 1-5 0-0 6-18 3rd: 5-14 1-5 2-2	4-6 4-4 1-2 0-0 7-9 0-0 0-0 0-0 0-0 16-21	Off 3 4 0 0 0 1 0 0 0 0 3 11 4th:	Def 5 6 6 1 1 0 1 1 3 3 3 27 6-14	Tot 8 10 6 1 2 0 1 1 3 6 38	2 1 3 1 2 0 2 3 3 3	14 18 10 0 19 0 0 3 0	2 0 0 4 0 1 3 0	3 1 3 2 5 0 0 0 0	2 0 0 0 0 0 0 1 1 4	0 0 0 1 4 0 0 3 2	32 36 37 12 32 2 11 28 10
21 32 01 03 05 12 13 20 25	Emese Hof Beatrice Mompremier Laura Cornelius Endia Banks Mykea Gray Sarah Mortensen Taylor Mason Kelsey Marshall Totals 10 10 10 10 10 10 10 10 10 10 10 10 10 1	7-14 3-6 5-5 ota,D.	FG-FGA 5-10 7-13 3-8 0-2 5-10 0-0 0-1 1-7 0-1 21-52 50.0% aryl Hump	FG-FGA 0-0 0-1 3-7 0-1 2-4 0-0 0-0 1-5 0-0 6-18 3rd: 5-14 1-5 2-2	4-6 4-4 1-2 0-0 7-9 0-0 0-0 0-0 0-0 16-21 35.7% 20.0% 100.0%	Off 3 4 0 0 0 1 0 0 0 0 3 11 4th:	Def 5 6 6 1 1 0 1 1 3 3 3 27 6-14	Tot 8 10 6 1 2 0 1 1 3 6 38	2 1 3 1 2 0 2 3 3 3	14 18 10 0 19 0 0 3 0	2 0 0 4 0 1 3 0	3 1 3 2 5 0 0 0 0	2 0 0 0 0 0 0 1 1 4	0 0 0 1 4 0 0 3 2	32 36 37 12 32 2 11 28 10 200
21 32 01 03 05 12 13 20 25	Emese Hof Beatrice Mompremier Laura Cornellus Endia Banks Mykea Gray Sarah Mortensen Taylor Mason Kelsey Marshall Khalia Prather Team Totals -65 %: 2-10 0.00% 2nd: -75 %: 2-2 10.00% 2nd: -75 %: 2-2 10.00% 2nd:	7-14 3-6 5-5 ota,D.	FG-FGA 5-10 7-13 3-8 0-2 5-10 0-0 0-1 1-7 0-1 21-52 50.0% aryl Hump	FG-FGA 0-0 0-1 3-7 0-1 2-4 0-0 0-0 1-5 0-0 6-18 3rd: 5-14 1-5 2-2	4-6 4-4 1-2 0-0 7-9 0-0 0-0 0-0 0-0 16-21 35.7% 20.0% 100.0%	Off 3 4 0 0 0 1 0 0 0 0 3 11 4th:	Def 5 6 6 1 1 0 1 1 3 3 3 27 6-14	Tot 8 10 6 1 2 0 1 1 3 6 38	2 1 3 1 2 0 2 3 3 3	14 18 10 0 19 0 0 3 0	2 0 0 4 0 1 3 0	3 1 3 2 5 0 0 0 0	2 0 0 0 0 0 0 1 1 4	0 0 0 1 4 0 0 3 2	32 36 37 12 32 2 11 28 10 200
21 32 01 03 05 12 13 20 25 Ist	Emese Hof Beatrice Mompremier Laura Cornelius Endia Baniks Mykea Gray Sarah Mortensen Taylor Mason Kelsey Marshall Khaila Prather Team Totals Team Totals 18 149 30.0% 20dc 18 159 169 169 169 169 169 169 169 169 169 16	7-14 3-6 5-5 ota,DState	FG-FGA 5-10 7-13 3-8 0-2 5-10 0-0 0-1 1-7 0-1 21-52 50.0% 100.0% aryl Hump None. #1	FG-FGA 0-0 0-1 3-7 0-1 2-4 0-0 0-0 1-5 0-0 6-18 3rd: 5-14 1:5-2-2 2:2 shrey, Jose 4 Miami-f	4-6 4-4 1-2 0-0 7-9 0-0 0-0 0-0 0-0 16-21 35.7% 20.0% 100.0%	Off 3 4 0 0 0 1 0 0 0 0 3 11 4th:	Def 5 6 6 1 1 0 1 1 3 3 3 27 6-14	Tot 8 10 6 1 2 0 1 1 3 6 38	2 1 3 1 2 0 2 3 3 3 1 17 2.0 2.3 3 3 3	14 18 10 0 19 0 0 3 0	2 0 0 0 4 0 1 3 0	3 1 3 2 5 0 0 0 0 14	2 0 0 0 0 0 0 1 1 1 4	0 0 0 1 4 0 0 3 2	32 36 37 12 32 2 11 28 10 200
21 32 01 03 05 12 13 20 25 1st Offic Tecl	Emese Hof Beatrice Mompremier Laura Cornelius Endia Banks Mykea Gray Sarah Mortensen Taylor Mason Kelsey Marshall Khalia Prather Team Totals 10-0 0.00% 375 %: 0-1 0.00% 375 %:	7-14 3-6 5-5 ota,D.	FG-FGA 5-10 7-13 3-8 0-2 5-10 0-0 0-1 1-7 0-1 21-52 50.0% aryl Hump	FG-FGA 0-0 0-1 3-7 0-1 2-4 0-0 0-0 1-5 0-0 6-18 3rd: 5-14 1-5 2-2 shrey,Jose 4 Miami-I	4-6 4-4 1-2 0-0 7-9 0-0 0-0 0-0 0-0 16-21 35.7% 20.0% 100.0%	Off 3 4 0 0 0 1 0 0 0 0 3 11 4th:	Def 5 6 6 1 1 0 1 1 3 3 3 27 6-14	Tot 8 10 6 1 2 0 1 1 3 6 38	2 1 3 1 2 0 2 3 3 3	14 18 10 0 19 0 0 3 0	2 0 0 4 0 1 3 0 10 10 16	3 1 3 2 5 0 0 0 0	2 0 0 0 0 0 0 1 1 1 4 4 0.4% 6.2%	0 0 0 1 4 0 0 3 2 10 R	32 36 37 12 32 2 11 28 10 200



Miami Player High/Low Analysis (as of Feb 24, 2019) All games

Miami - INDIVIDUAL GAME HIGHS

Points	26		Laura Cornelius vs Colorado (12/02/18)
Follics	25		Emese Hof at #2 Louisville (02/17/19)
	25		Emese Hof vs Vanderbilt (12/20/18)
	25		Emese Hof at Purdue (11/29/18)
	25		Mykea Gray vs Stephen F. Austin (11/09/18)
Field Goals Made	11		Beatrice Mompremier vs Virginia (02/03/19)
Field Godis Fidde	11		Emese Hof vs Vanderbilt (12/20/18)
	11		Emese Hof at Purdue (11/29/18)
Field Goal Att.	21		Beatrice Mompremier vs RV/#25 Virginia Tech (01/03/19)
ricia Godi Acc.	20		Beatrice Mompremier vs #19 Marquette (11/15/18)
FG Pct (min 5 made)	1.000	(6-6)	Beatrice Mompremier vs Florida A&M (12/28/18)
. C r et (mm 5 made)	1.000	(5-5)	Kelsey Marshall vs Virginia (02/03/19)
3-Point FG Made	8	(3 3)	Sarah Mortensen at FIU (11/06/18)
5 Tome For Idae	6		Mykea Gray at Virginia Tech (02/21/19)
	6		Laura Cornelius vs Alabama (12/21/18)
3-Point FG Att.	11		Mykea Gray at #24/21 Florida State (01/31/19)
3 Tome 1 & Acc.	10		Mykea Gray at Virginia Tech (02/21/19)
	10		Kelsey Marshall vs Nebraska (11/23/18)
3-Pt FG Pct (min 2 made)	1.000	(5-5)	Kelsey Marshall vs Virginia (02/03/19)
3 Ter Gree (mm 2 made)	1.000	(2-2)	Laura Cornelius at #2 Louisville (02/17/19)
	1.000	(2-2)	Sarah Mortensen at #13/14 Syracuse (01/23/19)
	1.000	(2-2)	Sarah Mortensen vs Central Michigan (12/30/18)
Free Throws Made	11	(= =)	Emese Hof at #13/14 Syracuse (01/23/19)
Tree Throng Flage	10		Mykea Gray vs Boston College (01/27/19)
	10		Mykea Gray vs Clemson (01/10/19)
Free Throw Att.	14		Beatrice Mompremier vs Boston College (01/27/19)
rice imow /tet.	12		Beatrice Mompremier at Duke (01/17/19)
FT Pct (min 3 made)	1.000	(11-11)	Emese Hof at #13/14 Syracuse (01/23/19)
Tree (mm 5 made)	1.000	(6-6)	Laura Cornelius vs Colorado (12/02/18)
	1.000	(5-5)	Emese Hof vs Clemson (01/10/19)
	1.000	(5-5)	Laura Cornelius vs Nebraska (11/23/18)
	1.000	(4-4)	Beatrice Mompremier vs #22/20 Florida State (02/24/19)
	1.000	(4-4)	Emese Hof vs Virginia (02/03/19)
	1.000	(4-4)	Laura Cornelius at #13/14 Syracuse (01/23/19)
	1.000	(4-4)	Mykea Gray vs North Carolina (01/20/19)
	1.000	(4-4)	Laura Cornelius at Duke (01/17/19)
	1.000	(4-4)	Beatrice Mompremier vs New Orleans (12/09/18)
	1.000	(4-4)	Taylor Mason at Purdue (11/29/18)
	1.000	(3-3)	Mykea Gray vs Virginia (02/03/19)
	1.000	(3-3)	Laura Cornelius vs Central Michigan (12/30/18)
	1.000	(3-3)	Mykea Gray vs Florida A&M (12/28/18)
	1.000	(3-3)	Mykea Gray vs New Orleans (12/09/18)
Rebounds	21	(3 3)	Beatrice Mompremier vs #19 Marquette (11/15/18)
researias	17		Beatrice Mompremier at Duke (01/17/19)
Assists	10		Laura Cornelius at #13/14 Syracuse (01/23/19)
7 1001010	8		Laura Cornelius vs Stephen F. Austin (11/09/18)
Steals	6		Laura Cornelius vs Nebraska (11/23/18)
	5		Beatrice Mompremier at Purdue (11/29/18)
Blocked Shots	5		Emese Hof vs Clemson (01/10/19)
2.00.000	5		Emese Hof at Iowa State (11/18/18)
	5		Emese Hof vs Stephen F. Austin (11/09/18)
Turnovers	7		Beatrice Mompremier vs Colorado (12/02/18)
	6		Mykea Gray at #13/14 Syracuse (01/23/19)
	J		.,,

	6	Beatrice Mompremier vs Maryland Eastern Shore (12/16/18)
Fouls	5	Kelsey Marshall vs Central Michigan (12/30/18)
	5	Sarah Mortensen vs Vanderbilt (12/20/18)
Minutes	38	Beatrice Mompremier at Purdue (11/29/18)
	37	Laura Cornelius vs #22/20 Florida State (02/24/19)
	37	Laura Cornelius vs #4 Notre Dame (02/07/19)
	37	Mykea Gray at #24/21 Florida State (01/31/19)
	37	Laura Cornelius vs Boston College (01/27/19)
	37	Mykea Gray at Wake Forest (01/06/19)

Miami Team High/Low Analysis (as of Feb 24, 2019) All games

Miami - TEAM GAME HIGHS

POINTS 103 FLORIDA A&M (12/28/18) 101 vs Alabama (12/21/18) 94 at FIU (11/06/18) 90 vs Vanderbilt (12/20/18) 84 at #13/14 Syracuse (01/23/19) FIELD GOALS MADE 39 vs Vanderbilt (12/20/18) 39 vs Vanderbilt (12/20/18) FIELD GOAL ATTEMPTS 73 at FIU (11/06/18)
94 at FIU (11/06/18) 90 vs Vanderbilt (12/20/18) 84 at #13/14 Syracuse (01/23/19) FIELD GOALS MADE 39 vs Alabama (12/21/18) 39 vs Vanderbilt (12/20/18)
90 vs Vanderbilt (12/20/18) 84 at #13/14 Syracuse (01/23/19) FIELD GOALS MADE 39 vs Alabama (12/21/18) 39 vs Vanderbilt (12/20/18)
84 at #13/14 Syracuse (01/23/19) FIELD GOALS MADE 39 vs Alabama (12/21/18) 39 vs Vanderbilt (12/20/18)
FIELD GOALS MADE 39 vs Alabama (12/21/18) 39 vs Vanderbilt (12/20/18)
39 vs Vanderbilt (12/20/18)
FIFLD GOAL ATTEMPTS 73 at FILL (11/06/18)
71 NEBRASKA (11/23/18)
FIELD GOAL PERCENTAGE .619 (39-63) vs Vanderbilt (12/20/18)
.582 (39-67) vs Alabama (12/21/18)
.566 (30-53) STEPHEN F. AUSTIN (11/09/18)
.551 (27-49) at #2 Louisville (02/17/19)
.540 (27-50) VIRGINIA (02/03/19)
.537 (36-67) FLORIDA A&M (12/28/18)
.536 (30-56) HARTFORD (11/11/18)
.531 (26-49) COLORADO (12/02/18)
3 PT FIELD GOALS MADE 16 vs Alabama (12/21/18)
16 at FIU (11/06/18)
3 PT FG ATTEMPTS 32 at FIU (11/06/18)
31 NEBRASKA (11/23/18)
3 PT FG PERCENTAGE .750 (6-8) at #2 Louisville (02/17/19)
.727 (16-22) vs Alabama (12/21/18)
FREE THROWS MADE 34 BOSTON COLLEGE (01/27/19)
25 at #13/14 Syracuse (01/23/19)
FREE THROW ATTEMPTS 49 BOSTON COLLEGE (01/27/19)
32 FLORIDA A&M (12/28/18)
FREE THROW PERCENTAGE .913 (21-23) CLEMSON (01/10/19)
.875 (7-8) vs Alabama (12/21/18)
REBOUNDS 56 #19 MARQUETTE (11/15/18)
53 NEW ORLEANS (12/09/18)
ASSISTS 26 vs Alabama (12/21/18)
24 vs Vanderbilt (12/20/18)
STEALS 16 FLORIDA A&M (12/28/18)
14 NEBRASKA (11/23/18)
9 MARYLAND EASTERN SHORE (12/16/18)
TURNOVERS 24 CLEMSON (01/10/19)
23 at #24/21 Florida State (01/31/19)
23 at Duke (01/17/19)
23 COLORADO (12/02/18)
FOULS 24 CLEMSON (01/10/19)
22 at Virginia Tech (02/21/19)
22 at Wake Forest (01/06/19)
22 vs Alabama (12/21/18)
22 at Iowa State (11/18/18)



Miami Season Schedule/Results & Leaders (as of Feb 24, 2019) All games

RECORD:	OVERALL	HOME	AWAY	NEUTRAL
ALL GAMES	23-6	15-2	6-4	2-0
CONFERENCE	11-3	6-1	5-2	0-0
NON-CONFERENCE	12-3	9-1	1-2	2-0

Date	Opponent		Score		Att.	High Points	High Rebounds
11/06/18	at FIU	W	94-43		687	(24)Sarah Mortensen	(12)Beatrice Mompremier
11/09/18	&STEPHEN F. AUSTIN	W	81-60		3079	(25)Mykea Gray	(7)Emese Hof
							(7)Beatrice Mompremier
11/11/18	&HARTFORD	W	75-62		783	(21)Emese Hof	(13)Beatrice Mompremier
11/15/18	 MARQUETTE	W	63-55		855	(24)Beatrice Mompremier	(21)Beatrice Mompremier
11/18/18	\$at Iowa State		52-75	L	10064	(14)Emese Hof	(9)Emese Hof
11/23/18	#NEBRASKA	W	82-68		730	(23)Laura Cornelius	(13)Beatrice Mompremier
11/25/18	#TEMPLE	W	73-61		718	(18)Beatrice Mompremier	(12)Beatrice Mompremier
11/29/18	+at Purdue		63-74	L	5831	(25)Emese Hof	(14)Emese Hof
12/02/18	COLORADO	W	73-58		896	(26)Laura Cornelius	(10)Emese Hof
12/09/18	NEW ORLEANS	W	78-38		766	(16)Beatrice Mompremier	(10)Beatrice Mompremier
							(10)Emese Hof
12/16/18	MARYLAND EASTERN SHORE	W	71-53		1069	(20)Emese Hof	(14)Beatrice Mompremier
12/20/18	@vs Vanderbilt	W	90-65		397	(25)Emese Hof	(13)Beatrice Mompremier
12/21/18	@vs Alabama	W	101-74			(21)Mykea Gray	(12)Beatrice Mompremier
12/28/18	%FLORIDA A&M	W	103-54		979	(22)Emese Hof	(10)Emese Hof
12/30/18	%CENTRAL MICHIGAN		80-90	L	727	(22)Beatrice Mompremier	(11)Beatrice Mompremier
01/03/19	*RV/#25 VIRGINIA TECH	W	68-61		961	(23)Emese Hof	(13)Beatrice Mompremier
01/06/19	*at Wake Forest	W	72-57		704	(20)Mykea Gray	(15)Beatrice Mompremier
01/10/19	*CLEMSON		67-76	L	2490	(24)Mykea Gray	(11)Emese Hof
01/17/19	*at Duke	W	58-50		3664	(16)Beatrice Mompremier	(17)Beatrice Mompremier
01/20/19	*NORTH CAROLINA	W	76-68		1560	(18)Beatrice Mompremier	(10)Laura Cornelius
							(10)Beatrice Mompremier
01/23/19	*at #13/14 Syracuse	W	84-71		1332	(21)Emese Hof	(10)Beatrice Mompremier
01/27/19	*BOSTON COLLEGE	W	76-73			(21)Mykea Gray	(12)Beatrice Mompremier
01/31/19	*at #24/21 Florida State		58-62	L	3570	(14)Mykea Gray	(14)Beatrice Mompremier
02/03/19	*VIRGINIA	W	72-59		1059	(24)Beatrice Mompremier	(13)Emese Hof
02/07/19	*#4 NOTRE DAME	W	72-65		1864	(21)Emese Hof	(13)Emese Hof
02/10/19	*at Pittsburgh	W	65-51		2495	(23)Beatrice Mompremier	(13)Beatrice Mompremier
02/17/19	*at #2 Louisville	W	79-73		12193	(25)Emese Hof	(7)Beatrice Mompremier
							(7)Emese Hof
02/21/19	*at Virginia Tech		65-73	L	2213	(20)Mykea Gray	(15)Beatrice Mompremier
02/24/19	*#22/20 FLORIDA STATE	W	64-54		2339	(19)Mykea Gray	(10)Beatrice Mompremier

^{* =} Conference game

Attendance Summary	Games	Attend	Avg/Game
Home	17	21983	1293
Away	10	42753	4275
Neutral	2	869	434
Total	29	65605	2262

 [&]amp; = Preseason WNIT (Coral Gables, Fla.)
 \$ = Preseason WNIT Championship (Ames, Iowa)
 # = Miami Thanksgiving Classic (Coral Gables, Fla.)
 + = ACC/Big Ten Challege (West Lafayette, Ind.)
 @ = Florida Sunshine Classic (Winter Park, Fla.)
 9 = Miami Holiday Classic (Coral Gables, Fla.)



Miami Team Game-by-Game (as of Feb 24, 2019) All games

TEAM STATISTICS

				Total		3-Point	ers	Free thr	ows		Rebou	ınds								
Opponent	Date	Score		fg-fga	pct	3fg-fga	pct	ft-fta	pct	off	def	tot	avg	pf	а	t/o	blk	stl	pts	avg
at FIU	11/06/18	94-43	W	36-73	.493	16-32	.500	6-11	.545	13	37	50	50.0	17	23	8	2	7	94	94.0
STEPHEN F. AUSTIN	11/09/18	81-60	W	30-53	.566	12-22	.545	9-17	.529	10	25	35	42.5	20	22	17	6	11	81	87.5
HARTFORD	11/11/18	75-62	W	30-56	.536	5-15	.333	10-18	.556	14	29	43	42.7	11	22	18	2	7	75	83.3
#19 MARQUETTE	11/15/18	63-55	W	23-64	.359	5-18	.278	12-19	.632	20	36	56	46.0	17	15	19	2	3	63	78.2
at Iowa State	11/18/18	52-75	L	20-64	.313	2-20	.100	10-16	.625	14	29	43	45.4	22	8	20	7	5	52	73.0
NEBRASKA	11/23/18	82-68	W	31-71	.437	9-31	.290	11-15	.733	17	27	44	45.2	16	13	13	3	14	82	74.5
TEMPLE	11/25/18	73-61	W	26-55	.473	9-19	.474	12-19	.632	12	26	38	44.1	14	19	14	3	6	73	74.3
at Purdue	11/29/18	63-74	L	25-57	.439	4-16	.250	9-11	.818	14	18	32	42.6	21	11	13	3	8	63	72.9
COLORADO	12/02/18	73-58	W	26-49	.531	8-16	.500	13-20	.650	7	31	38	42.1	14	13	23	4	9	73	72.9
NEW ORLEANS	12/09/18	78-38	W	27-62	.435	10-27	.370	14-17	.824	16	37	53	43.2	14	20	14	2	6	78	73.4
MARYLAND EASTERN SH	12/16/18	71-53	W	28-64	.438	6-26	.231	9-19	.474	16	31	47	43.5	14	19	17	9	9	71	73.2
vs Vanderbilt	12/20/18	90-65	W	39-63	.619	7-17	.412	5-10	.500	12	27	39	43.2	15	24	11	0	8	90	74.6
vs Alabama	12/21/18	101-74	W	39-67	.582	16-22	.727	7-8	.875	12	35	47	43.5	22	26	13	3	3	101	76.6
FLORIDA A&M	12/28/18	103-54	W	36-67	.537	9-24	.375	22-32	.688	18	29	47	43.7	20	21	14	10	16	103	78.5
CENTRAL MICHIGAN	12/30/18	80-90	L	30-64	.469	9-21	.429	11-22	.500	16	23	39	43.4	17	15	12	5	6	80	78.6
RV/#25 VIRGINIA TECH	01/03/19	68-61	W	25-63	.397	4-14	.286	14-23	.609	15	30	45	43.5	13	14	11	7	5	68	77.9
at Wake Forest	01/06/19	72-57	W	25-62	.403	3-14	.214	19-27	.704	18	23	41	43.4	22	11	19	3	11	72	77.6
CLEMSON	01/10/19	67-76	L	20-55	.364	6-17	.353	21-23	.913	12	30	42	43.3	24	11	24	5	8	67	77.0
at Duke	01/17/19	58-50	W	21-48	.438	3-14	.214	13-24	.542	14	26	40	43.1	15	12	23	4	9	58	76.0
NORTH CAROLINA	01/20/19	76-68	W	25-62	.403	8-26	.308	18-22	.818	16	33	49	43.4	15	15	18	1	3	76	76.0
at #13/14 Syracuse	01/23/19	84-71	W	25-51	.490	9-15	.600	25-29	.862	7	31	38	43.1	20	18	20	3	7	84	76.4
BOSTON COLLEGE	01/27/19	76-73	W	19-51	.373	4-18	.222	34-49	.694	13	29	42	43.1	21	9	17	0	7	76	76.4
at #24/21 Florida State	01/31/19	58-62	L	22-60	.367	9-25	.360	5-6	.833	14	28	42	43.0	15	10	23	3	5	58	75.6
VIRGINIA	02/03/19	72-59	W	27-50	.540	5-14	.357	13-20	.650	8	29	37	42.8	17	17	17	2	5	72	75.4
#4 NOTRE DAME	02/07/19	72-65	W	25-64	.391	3-16	.188	19-29	.655	21	25	46	42.9	18	12	11	5	3	72	75.3
at Pittsburgh	02/10/19	65-51	W	22-60	.367	6-24	.250	15-21	.714	16	33	49	43.2	20	16	14	5	3	65	74.9
at #2 Louisville	02/17/19	79-73	W	27-49	.551	6-8	.750	19-25	.760	5	29	34	42.8	10	13	13	2	7	79	75.0
at Virginia Tech	02/21/19	65-73	L	24-60	.400	8-20	.400	9-15	.600	12	24	36	42.6	22	13	11	4	2	65	74.7
#22/20 FLORIDA STATE	02/24/19	64-54	W	21-52	.404	6-18	.333	16-21	.762	11	27	38	42.4	17	10	14	4	10	64	74.3
Miami		2155		774-1716	.451	207-569	.364	400-588	.680	393	837	1230	42.4	503	452	461	109	203	2155	74.3
Opponents		1823		651-1811	.359	205-675	.304	316-446	.709	381	630	1011	34.9	546	376	407	82	209	1823	62.9

Games played: 29 Points/game: 74.3 FG Pct: 45.1 3FG Pct: 36.4 FT Pct: 68.0

Rebounds/game: 42.4 Assists/game: 15.6 Turnovers/game: 15.9 Assist/turnover ratio: 1.0 Steals/game: 7.0 Blocks/game: 3.8



Miami Combined Team Statistics (as of Feb 24, 2019) Conference games only

RECORD:	OVERALL	HOME	AWAY	NEUTRAL
ALL GAMES	11-3	6-1	5-2	0-0
CONFERENCE	11-3	6-1	5-2	0-0
NON-CONFERENCE	0-0	0-0	0-0	0-0

					Total		3-Poi	nt	F-Thro	W		Rebou	ınds									
##	Player	gp-gs	min	avg	fg-fga	fg%	3fg-fga	3fg%	ft-fta	ft%	off	def	tot	avg	pf	dq	а	to	blk	stl	pts	avg
32	Beatrice Mompremier	13-13	407	31.3	87-163	.534	0-2	.000	47-78	.603	53	104	157	12.1	33	0	7	38	8	9	221	17.0
05	Mykea Gray	14-14	437	31.2	60-156	.385	30-82	.366	62-80	.775	3	30	33	2.4	33	0	32	46	0	25	212	15.1
21	Emese Hof	14-14	403	28.8	76-137	.555	0-0	.000	52-72	.722	39	72	111	7.9	38	0	26	29	30	11	204	14.6
01	Laura Cornelius	14-14	450	32.1	39-110	.355	13-50	.260	41-47	.872	4	55	59	4.2	30	0	54	40	2	13	132	9.4
20	Kelsey Marshall	14-5	315	22.5	27-83	.325	24-63	.381	7-11	.636	1	25	26	1.9	29	0	18	25	4	13	85	6.1
03	Endia Banks	14-9	293	20.9	14-57	.246	2-12	.167	5-5	1.000	16	37	53	3.8	21	0	22	20	0	4	35	2.5
13	Taylor Mason	14-0	195	13.9	8-25	.320	3-7	.429	13-17	.765	7	15	22	1.6	21	0	14	15	0	2	32	2.3
12	Sarah Mortensen	14-0	114	8.1	9-30	.300	8-25	.320	1-2	.500	2	3	5	0.4	14	0	3	3	1	3	27	1.9
25	Khaila Prather	14-1	149	10.6	8-18	.444	0-0	.000	9-16	.563	14	19	33	2.4	23	0	4	7	3	5	25	1.8
15	Jamir Huston	7-0	31	4.4	0-5	.000	0-0	.000	2-4	.500	5	4	9	1.3	6	0	1	0	0	0	2	0.3
23	Rebecca Ripley	5-0	7	1.4	0-3	.000	0-2	.000	1-2	.500	0	2	2	0.4	1	0	0	3	0	0	1	0.2
	Team										38	31	69					9				
	Total	14	2801		328-787	.417	80-243	.329	240-334	.719	182	397	579	41.4	249	0	181	235	48	85	976	69.7
	Opponents	14	2800		315-886	.356	83-306	.271	180-237	.759	197	309	506	36.1	281	-	184	190	51	100	893	63.8

TEAM STATISTICS	UM	OPP
SCORING	976	893
Points per game	69.7	63.8
Scoring margin	+5.9	-
FIELD GOALS-ATT	328-787	315-886
Field goal pct	.417	.356
3 POINT FG-ATT	80-243	83-306
3-point FG pct	.329	.271
3-pt FG made per game	5.7	5.9
FREE THROWS-ATT	240-334	180-237
Free throw pct	.719	.759
F-Throws made per game	17.1	12.9
REBOUNDS	579	506
Rebounds per game	41.4	36.1
Rebounding margin	+5.2	-
ASSISTS	181	184
Assists per game	12.9	13.1
TURNOVERS	235	190
Turnovers per game	16.8	13.6
Turnover margin	-3.2	-
Assist/turnover ratio	0.8	1.0
STEALS	85	100
Steals per game	6.1	7.1
BLOCKS	48	51
Blocks per game	3.4	3.6
ATTENDANCE	11381	26171
Home games-Avg/Game	7-1626	7-3739
Neutral site-Avg/Game	-	0-0

Score by Periods	1st	2nd	3rd	4th	Totals
Miami	260	203	235	278	976
Opponents	224	191	221	257	893

	Date	Opponent		Score	Att.
*	01/03/19	RV/#25 VIRGINIA TECH	W	68-61	961
*	01/06/19	at Wake Forest	W	72-57	704
*	01/10/19	CLEMSON	L	67-76	2490
*	01/17/19	at Duke	W	58-50	3664
*	01/20/19	NORTH CAROLINA	W	76-68	1560
*	01/23/19	at #13/14 Syracuse	W	84-71	1332
*	01/27/19	BOSTON COLLEGE	W	76-73	1108
*	01/31/19	at #24/21 Florida State	L	58-62	3570
*	02/03/19	VIRGINIA	W	72-59	1059
*	02/07/19	#4 NOTRE DAME	W	72-65	1864
*	02/10/19	at Pittsburgh	W	65-51	2495
*	02/17/19	at #2 Louisville	W	79-73	12193
*	02/21/19	at Virginia Tech	L	65-73	2213
*	02/24/19	#22/20 FLORIDA STATE	W	64-54	2339

^{* =} Conference game

[&]amp; = Preseason WNIT (Coral Gables, Fla.)

^{\$ =} Preseason WNIT Championship (Ames, Iowa)

^{# =} Miami Thanksgiving Classic (Coral Gables, Fla.) + = ACC/Big Ten Challege (West Lafayette, Ind.)

^{@ =} Florida Sunshine Classic (Winter Park, Fla.)

^{% =} Miami Holiday Classic (Coral Gables, Fla.)



Miami Combined Team Statistics (as of Feb 24, 2019) All games

RECORD:	OVERALL	HOME	AWAY	NEUTRAL
ALL GAMES	23-6	15-2	6-4	2-0
CONFERENCE	11-3	6-1	5-2	0-0
NON-CONFERENCE	12-3	9-1	1-2	2-0

					Total		3-Poir	nt	F-Thro	W		Rebou	ınds									
##	Player	gp-gs	min	avg	fg-fga	fg%	3fg-fga	3fg%	ft-fta	ft%	off	def	tot	avg	pf	dq	а	to	blk	stl	pts	avg
32	Beatrice Mompremier	28-27	807	28.8	187-347	.539	1-3	.333	84-150	.560	106	220	326	11.6	63	0	26	78	22	28	459	16.4
21	Emese Hof	29-29	806	27.8	166-278	.597	0-0	.000	80-116	.690	96	148	244	8.4	73	0	52	64	61	21	412	14.2
05	Mykea Gray	29-29	799	27.6	117-289	.405	55-152	.362	82-105	.781	6	52	58	2.0	62	0	70	80	0	39	371	12.8
01	Laura Cornelius	29-29	885	30.5	89-217	.410	45-118	.381	72-83	.867	13	89	102	3.5	59	0	119	74	3	32	295	10.2
20	Kelsey Marshall	29-20	696	24.0	84-218	.385	58-153	.379	11-18	.611	5	63	68	2.3	57	1	54	45	5	26	237	8.2
12	Sarah Mortensen	29-1	323	11.1	34-85	.400	29-69	.420	3-8	.375	11	32	43	1.5	47	1	15	11	3	10	100	3.4
03	Endia Banks	29-9	596	20.6	39-119	.328	9-35	.257	11-19	.579	25	74	99	3.4	40	0	63	37	3	16	98	3.4
13	Taylor Mason	29-0	489	16.9	26-85	.306	6-29	.207	33-42	.786	19	40	59	2.0	40	0	38	31	0	11	91	3.1
25	Khaila Prather	16-1	175	10.9	13-27	.481	0-0	.000	9-18	.500	16	20	36	2.3	25	0	5	8	5	6	35	2.2
15	Jamir Huston	21-0	175	8.3	15-37	.405	0-0	.000	12-25	.480	20	25	45	2.1	30	0	9	15	7	13	42	2.0
23	Rebecca Ripley	14-0	50	3.6	4-14	.286	4-10	.400	3-4	.750	1	5	6	0.4	7	0	1	7	0	1	15	1.1
	Team										75	69	144					11				
	Total	29	5801		774-1716	.451	207-569	.364	400-588	.680	393	837	1230	42.4	503	2	452	461	109	203	2155	74.3
	Opponents	29	5800		651-1811	.359	205-675	.304	316-446	.709	381	630	1011	34.9	546	-	376	407	82	209	1823	62.9

TEAM STATISTICS	UM	OPP
SCORING	2155	1823
Points per game	74.3	62.9
Scoring margin	+11.4	-
FIELD GOALS-ATT	774-1716	651-1811
Field goal pct	.451	.359
3 POINT FG-ATT	207-569	205-675
3-point FG pct	.364	.304
3-pt FG made per game	7.1	7.1
FREE THROWS-ATT	400-588	316-446
Free throw pct	.680	.709
F-Throws made per game	13.8	10.9
REBOUNDS	1230	1011
Rebounds per game	42.4	34.9
Rebounding margin	+7.6	-
ASSISTS	452	376
Assists per game	15.6	13.0
TURNOVERS	461	407
Turnovers per game	15.9	14.0
Turnover margin	-1.9	-
Assist/turnover ratio	1.0	0.9
STEALS	203	209
Steals per game	7.0	7.2
BLOCKS	109	82
Blocks per game	3.8	2.8
ATTENDANCE	21983	43622
Home games-Avg/Game	17-1293	10-4275
Neutral site-Avg/Game	-	2-434
Score by Periods 1st	2nd 3rd 4th	n Totals

Score by Periods	1st	2nd	3rd	4th	Totals
Miami Opponents		487 416			2155 1823

	D-1-	0		C	V 11
_	Date	Opponent		Score	Att.
	11/06/18	at FIU	W	94-43	687
&	11/09/18	STEPHEN F. AUSTIN	W	81-60	3079
&	11/11/18	HARTFORD	W	75-62	783
&	11/15/18	#19 MARQUETTE	W	63-55	855
\$	11/18/18	at Iowa State	L	52-75	10064
#	11/23/18	NEBRASKA	W	82-68	730
#	11/25/18	TEMPLE	W	73-61	718
+	11/29/18	at Purdue	L	63-74	5831
	12/02/18	COLORADO	W	73-58	896
	12/09/18	NEW ORLEANS	W	78-38	766
	12/16/18	MARYLAND EASTERN SHORE	W	71-53	1069
@	12/20/18	vs Vanderbilt	W	90-65	397
@	12/21/18	vs Alabama	W	101-74	472
%	12/28/18	FLORIDA A&M	W	103-54	979
%	12/30/18	CENTRAL MICHIGAN	L	80-90	727
*	01/03/19	RV/#25 VIRGINIA TECH	W	68-61	961
*	01/06/19	at Wake Forest	W	72-57	704
*	01/10/19	CLEMSON	L	67-76	2490
*	01/17/19	at Duke	W	58-50	3664
*	01/20/19	NORTH CAROLINA	W	76-68	1560
*	01/23/19	at #13/14 Syracuse	W	84-71	1332
*	01/27/19	BOSTON COLLEGE	W	76-73	1108
*	01/31/19	at #24/21 Florida State	L	58-62	3570
*	02/03/19	VIRGINIA	W	72-59	1059
*	02/07/19	#4 NOTRE DAME	W	72-65	1864
*	02/10/19	at Pittsburgh	W	65-51	2495
*	02/17/19	at #2 Louisville	W	79-73	12193
*	02/21/19	at Virginia Tech	L	65-73	2213
*	02/24/19	#22/20 FLORIDA STATE	W	64-54	2339

^{* =} Conference game

[&]amp; = Preseason WNIT (Coral Gables, Fla.)

^{\$ =} Preseason WNIT Championship (Ames, Iowa)

^{# =} Miami Thanksgiving Classic (Coral Gables, Fla.)

^{+ =} ACC/Big Ten Challege (West Lafayette, Ind.)

^{@ =} Florida Sunshine Classic (Winter Park, Fla.)

^{% =} Miami Holiday Classic (Coral Gables, Fla.)