

2019-20 @CANESHOOPS GAME NOTES

Miami Athletics Communications • 5821 San Amaro Drive • Coral Gables, FL 33146 • HurricaneSports.com Associate Director of Communications: Alex Schwartz • Email: alexschwartz@miami.edu • Phone: 609-802-3674/305-284-3249 Twitter: @CanesHoops | Instagram: @CanesHoops | Facebook: /CanesHoops

LEADING THE WAY

Miami's Chris Lykes (16.2 ppg) and Louisville's Jordan Nwora (17.0 ppg) are the top two (2) returning scorers in the ACC.

FEW FAMILIAR FACES

Only three (3) Hurricanes–Chris Lykes, DJ Vasiljevic and Sam Waardenburg–played in at least 17 games for Miami last year.

EARLY OUTING

The Nov. 5 season opener is the earliest Miami has started a campaign, passing the Nov. 8 game in 2013 by three days.

ACC ACCOLADE

Chris Lykes was named a Preseason Second Team All-ACC selection, finishing No. 8 in the voting. More on page 7

Miami finished the 2018-19 season averaging **14.6** personal fouls per game, good for the eighth-fewest in the country. 14.6

FIRST TIME, LONG TIME

Miami has never before opened with a league game and last started with a high-major foe 32 years ago (Michigan in 1987).

FOND FAREWELL

Miami lost three double-digit scorers from 2018-19, as Ebuka lzundu, Zach Johnson and Anthony Lawrence II combined to 35.3 average 35.3 points, good for 49.2 percent of the team's total.

ONE MORE FOR 100

Miami is 99-30 at home under Jim Larrañaga, with 50 wins in non-conference action and 49 in ACC play. More on page 6 99

WINNING WAYS

With 645-431 career record, Jim Larrañaga is tied with for the ninth-most victories among active DI coaches and for No. 40 all-time (min. 10 years at DI school). More on pages 8-9

2019-20 SCHEDULE

DATE	OPPONENT	TIME/SCORE (TV)
OCT. 30	FLAGLER (EXHIB.)	W, 86-65 (ACCNX)
NOV. 5	#5 LOUISVILLE*	6:30 p.m. (ACCN)
NOV. 8	FLORIDA ATLANTIC	7 p.m. (RSN)
Nov. 12	at UCF	9 p.m. (CBSSN)
NOV. 16	QUINNIPIAC	7 p.m. (ACCNX)
Nov. 21	vs. Missouri State [^]	11:30 a.m. (ESPN2/U)
Nov. 22	vs. Florida/St. Joseph's^	TBD (ESPN2/U)
Nov. 24	vs. TBD^	TBD (ESPN2/U/N)
Dec. 2	at Illinois+	7 p.m. (ESPN2)
DEC. 14	ALABAMA A&M	2 p.m. (ACCN)
Dec. 17	vs. Temple&	9:30 p.m. (ESPNU)
DEC. 21	COPPIN STATE	2 p.m. (ACCN)
Dec. 31	at Clemson*	4 p.m. (ACCN)
JAN. 4	DUKE*	3 p.m. / 8 p.m. (ESPN)
Jan. 7	at Louisville*	7 p.m. (ESPN/2/U/ACCN)
JAN. 12	PITTSBURGH*	6 p.m. (ACCN)
Jan. 15	at NC State*	7 p.m. (RSN)
JAN. 18	FLORIDA STATE*	12 p.m. (ACCN)
Jan. 21	at Duke*	9 p.m. (ESPN)
Jan. 25	at North Carolina*	12 p.m. (ESPN/2/U/ACCN)
JAN. 28	VIRGINIA TECH*	8 p.m. (ACCN)
Feb. 2	at Pittsburgh*	12 p.m. (ACCN)
FEB. 5	NC STATE*	8:30 p.m. (ACCN)
Feb. 8	at Florida State*	12 p.m. (ACCN)
FEB. 12	BOSTON COLLEGE*	7 p.m. (RSN)
FEB. 15	WAKE FOREST*	2 p.m. (RSN)
Feb. 19	at Virginia Tech*	9 p.m. (RSN)
Feb. 23	at Notre Dame*	6 p.m. (ACCN)
Feb. 29	at Georgia Tech*	6 p.m. / 8 p.m. (ACCN)
MARCH 4	VIRGINIA*	9 p.m. (ACCN)
MARCH 7	SYRACUSE*	2 p.m. / 4 p.m. (ACCN)
March 10-14	ACC Tournament (Greensboro, N	N.C.) TBD (ESPN/2/ACCN)

BOLD CAPS - home game, played at the Watsco Center in Coral Gables, Fla.

- ACC game
- ^ Charleston Classic (Charleston, S.C.)
- Big Ten/ACC Challenge (Champaign, III.)
- & Air Force Reserve Basketball Hall of Fame Invitational (Brooklyn, N.Y.)

All times Eastern and subject to change

GAME 1 | NOV. 5, 2019 • 6:30 P.M. ET • CORAL GABLES, FLA.



MIAMI HURRICANES (0-0)

Head Coach: Jim Larrañaga (Providence, 1971)

Record at UM: 175-97 (ninth season), Career Record: 645-431 (36th season)



LOUISVILLE CARDINALS (0-0)

Head Coach: Chris Mack (Xavier, 1992)

Record at UL: 20-14 (second season), Career Record: 235-111 (11th season)

SERIES HISTORY

All-Time: 4-11 | Home: 4-5 | Away: 0-5 Neutral: 0-1 Coach L: 2-4 (2-4 at Miami) Last Meeting: 90-73 road loss (Jan. 6, 2019) | First Meeting: 73-60 home loss (Jan. 5, 1951)

BROADCAST INFORMATION

ACC Network • Play-by-Play: Steve Schlanger • Color: Cory Alexander | https://es.pn/2JrKZ7S

WQAM 560 AM • Joe Zagacki | Danny Rabinowitz | WQAM.Radio.com

WVUM 90.5 FM • Brendan Reilly | Josh White | WVUM.org

NEWS & NOTES

HURRICANE HERO

Jim Larrañaga ranks second at Miami with 175 victories and third with a .643 winning percentage. His six 20-win seasons at The U are the most of any coach and a third of the program's total. Coach L has also led Miami to all three of its 25-win campaigns, two of its three Sweet 16 berths and half of its eight NCAA Tournament trips.

Miami is one of nine schools—just two are in the ACC—with at least one player selected in the NBA Draft each of the last three years, along with Duke, Kentucky, Michigan, Oregon, Purdue, Texas, UCLA and Villanova. Miami is also one of 11 schools with at least four total players picked in the NBA Draft over the past three years, joining Duke, Florida State, Gonzaga, Kentucky, Michigan, North Carolina, Oregon, UCLA, Villanova and Virginia. The Hurricanes are one of only seven teams on both of those lists. More information can be found on page five.

TALENTED TRIO

The Hurricanes have three scholarship freshmen on the roster in guard Harlond Beverly (No. 54 in 247Sports' Composite rankings), forward Anthony Walker (No. 225) and guard Isaiah Wong (No. 79). The group placed No. 30 nationally in 247Sports' Composite rankings, including third among three-player classes and sixth in the ACC.

COACHING CONTINUITY

Miami's three assistant coaches are entering the 35th combined season working for Jim Larrañaga. Associate head coach Chris Caputo is in his 18th season (ninth at Miami), Bill Courtney is in his 10th (first at Miami) and Adam Fisher is in his seventh. That total is the second-highest in the ACC, trailing only the 40-year tally from North Carolina's three assistants. Florida State (31) is the lone other ACC school at the three-decade mark.

STREAK SNAPPED

Miami, Duke, North Carolina and Virginia were the only schools in the ACC to record 10-plus league victories each year from 2014-15 through 2017-18. The Hurricanes failed to reach that mark in 2018-19 after playing with just seven scholarship players-four of whom averaged over 30 minutes per game-for the final 24 outings of the year.

The Cardinals, picked third in the ACC this year, went 20-14 (10-8 ACC) and made the NCAA Tournament in 2018-19. Junior forward Jordan Nwora, the Preseason ACC Player of the Year, is the league's top returning scorer (17.0 ppg).

PROJECTED STARTERS

CHRIS LYKES Jr. | G | 5-7 | 165 Mitchellville, Md.

2018-19: 16.2 ppg, 2.7 rpg, 3.2 apg **DEJAN "DJ" VASILJEVIC**

Sr. | G | 6-3 | 190 Melbourne, Australia

2018-19: 11.8 ppg, 4.5 rpg, 1.2 apg RODNEY MILLER, JR.

RJr. | C | 7-0 | 238 Laurelton, N.Y. Did not play in 2018-19

SAM WAARDENBURG RJr. | F | 6-10 | 215 Auckland, New Zealand 2018-19: 5.3 ppg, 3.5 rpg, 1.2 apg

> KAMERON McGUSTY RJr. | G | 6-5 | 192 Katy, Texas Did not play in 2018-19



CAREER HIGHS Reb: 6 Ast: 9

NOTES ACC's second-leading Pts: 28 Stl: 3 returning scorer (16.2 Blk: 1 ppg); Preseason Min: 41 Second Team All-ACC



CAREER HIGHS Pts: 22 Stl: 4 Reb: 10 Blk: 1 Ast: 5 Min: 40

NOTES Led ACC in 3P% in 2017-18 (41.1%); Topeight all-time at Miami in 3PM and 3PA



Pts: 5 Stl: 0 Reb: 3 Blk: 1 Ast: 0 Min: 11

CAREER HIGHS

CAREER HIGHS

NOTES Redshirted in 2018-19; Played 109 total minutes in first two seasons at Miami



Stl: 3 Pts: 14 Reb: 9 Blk: 2 Ast: 5 Min: 37 Only player from New Zealand in the ACC: Career 3-point mark of 38.4%



CAREER HIGHS Pts: 22 Stl: 5 Reb: 7 Blk: 2 Ast: 3 Min: 44 **NOTES** Averaged 9.4 ppg in two seasons at Oklahoma; Redshirted

ROSTER BREAKDOWN

	RICAL ROSTER					
NO.	NAME	POS	HT	WT	CL	HOMETOWN / LAST SCHOOL
0	Chris Lykes	G	5-7	165	Jr.	Mitchellville, Md. / Gonzaga College HS (D.C.)
1	Dejan "DJ" Vasiljevic	G	6-3	193	Sr.	Melbourne, Australia / Australian Institute of Sport
2	Isaiah Wong	G	6-3	170	Fr.	Piscataway, N.J. / Monsignor Bonner (Pa.)
3	Nysier Brooks	С	6-11	245	Sr.	Philadelphia, Pa. / Cincinnati / Advanced Prep International (Texas)
4	Keith Stone	F	6-8	244	RSr.	Deerfield Beach, Fla. / Florida / Zion Lutheran
5	Harlond Beverly	G	6-4	186	Fr.	Detroit, Mich. / Montverde Academy (Fla.)
11	Anthony Walker	F	6-9	208	Fr.	Baltimore, Md. / Brewster Academy (N.H.)
13	Filippos Gkogkos	G	6-3	190	Fr.	Athens, Greece / International School of Bucharest (Romania)
14	Rodney Miller, Jr.	С	7-0	238	RJr.	Laurelton, N.Y. / Oak Hill Academy (Va.)
15	Willie Herenton	G	6-1	173	Jr.	Lincolnshire, III. / Adlai Stevenson
21	Sam Waardenburg	F	6-10	215	RJr.	Auckland, New Zealand / Rangitoto College
22	Deng Gak	F	6-10	222	RSo.	Sydney, Australia / Blair Academy (N.J.)
23	Kameron McGusty	G	6-5	192	RJr.	Katy, Texas / Oklahoma / Sunrise Christian Academy (Kan.)
ALPHA	BETICAL ROSTER					
NO.	NAME	POS	HT	WT	CL	HOMETOWN / LAST SCHOOL
5	Harlond Beverly	G	6-4	186	Fr.	Detroit, Mich. / Montverde Academy (Fla.)
3	Nysier Brooks	С	6-11	245	Sr.	Philadelphia, Pa. / Cincinnati / Advanced Prep International (Texas)
22	Deng Gak	F	6-10	222	RSo.	Sydney, Australia / Blair Academy (N.J.)
2					1100.	Sydney, Adstralia / Blall Academy (N.S.)
13	Filippos Gkogkos	G	6-3	193	Fr.	Athens, Greece / International School of Bucharest (Romania)
	Filippos Gkogkos Willie Herenton	G G	6-3 6-1	193 173		
13 15)					Fr.	Athens, Greece / International School of Bucharest (Romania)
15	Willie Herenton	G	6-1	173	Fr. Jr.	Athens, Greece / International School of Bucharest (Romania) Lincolnshire, Ill. / Adlai Stevenson
5)	Willie Herenton Chris Lykes	G G	6-1 5-7	173 165	Fr. Jr. Jr.	Athens, Greece / International School of Bucharest (Romania) Lincolnshire, Ill. / Adlai Stevenson Mitchellville, Md. / Gonzaga College HS (D.C.)
5	Willie Herenton Chris Lykes Kameron McGusty	G G G	6-1 5-7 6-5	173 165 192	Fr. Jr. Jr. RJr.	Athens, Greece / International School of Bucharest (Romania) Lincolnshire, Ill. / Adlai Stevenson Mitchellville, Md. / Gonzaga College HS (D.C.) Katy, Texas / Oklahoma / Sunrise Christian Academy (Kan.)
5	Willie Herenton Chris Lykes Kameron McGusty Rodney Miller, Jr.	G G G	6-1 5-7 6-5 7-0	173 165 192 238	Fr. Jr. Jr. RJr. RJr.	Alhens, Greece / International School of Bucharest (Romania) Lincolnshire, Ill. / Adlai Stevenson Mitchellville, Md. / Gonzaga College HS (D.C.) Katy, Texas / Oklahoma / Sunrise Christian Academy (Kan.) Laurelton, N.Y. / Oak Hill Academy (Va.)
5)	Willie Herenton Chris Lykes Kameron McGusty Rodney Miller, Jr. Keith Stone	G G G C F	6-1 5-7 6-5 7-0 6-8	173 165 192 238 244	Fr. Jr. Jr. RJr. RJr. RSr.	Athens, Greece / International School of Bucharest (Romania) Lincolnshire, Ill. / Adlai Stevenson Mitchellville, Md. / Gonzaga College HS (D.C.) Katy, Texas / Oklahoma / Sunrise Christian Academy (Kan.) Laurelton, N.Y. / Oak Hill Academy (Va.) Deerfield Beach, Fla. / Florida / Zion Lutheran
5 13 4	Willie Herenton Chris Lykes Kameron McGusty Rodney Miller, Jr. Keith Stone Dejan "DJ" Vasiljevic	G G G C F	6-1 5-7 6-5 7-0 6-8 6-3	173 165 192 238 244 190	Fr. Jr. Jr. RJr. RJr. RSr. Sr.	Athens, Greece / International School of Bucharest (Romania) Lincolnshire, Ill. / Adlai Stevenson Mitchellville, Md. / Gonzaga College HS (D.C.) Katy, Texas / Oklahoma / Sunrise Christian Academy (Kan.) Laurelton, N.Y. / Oak Hill Academy (Va.) Deerfield Beach, Fla. / Florida / Zion Lutheran Melbourne, Australia / Australian Institute of Sport

COACHES & STAFF

Head Coach: Jim Larrañaga (Providence '71, ninth season)

Associate Head Coach: Chris Caputo (Westfield State [Mass.] '02, ninth season) Assistant Coach: Adam Fisher (Penn State '06, seventh season, fifth as AC)

Assistant Coach: Bill Courtney (Bucknell '92, first season)

Director of Basketball Operations: Lamont Franklin (UNC Wilmington '97, third season) Associate Director of Basketball Operations: Jeff Dyer (Delaware '14, third season)

Athletic Trainer: Cory Kaplan (Florida '14, first season)

Strength & Conditioning Coach: Phil Baier (Springfield [Mass.] '13, first season)

RETURNERS (7)

Chris Lykes* Dejan "DJ" Vasiljevic* No 1 Rodney Miller, Jr.+ No. 14 No 15 Willie Herenton No. 21 Sam Waardenburg No. 22 Deng Gak Kameron McGusty+

No. 23

NEWCOMERS (6)

No. 2 Isaiah Wong No. 3 Nysier Brooks[^] No. 4 Keith Stone No. 5 Harlond Beverly No. 11 Anthony Walker No. 13 Filippos Gkogkos

FRESHMEN (4)

Isaiah Wong Harlond Beverly No 5 No. 11 Anthony Walker No. 13 Filippos Gkogkos

SOPHOMORES (1)

No. 22 Deng Gak (RS)

JUNIORS (5)

Chris Lykes Rodney Miller, Jr. (RS) No. 14 Willie Herenton Sam Waardenburg (RS) No. 21 No. 23 Kameron McGusty (RS)

SENIORS (3)

Dejan "DJ" Vasiljevic No 1 No. 3 Nysier Brooks[^] No. 4 Keith Stone (RS)

PRONUNCIATION GUIDE

Jim Larrañaga: Lare-Uh-NAY-Guh Chris Caputo: Kuh-PEW-Toe Phil Baier: BUY-er

Nysier Brooks: Nah-SEER Deng Gak: GACK

Filippos Gkogkos: Fili-EEP-Ose GO-Gose

BY STATE/COUNTRY

MARYLAND (2)

No. 0 Chris Lykes No. 11 Anthony Walker

AUSTRALIA (2) No. 1 Dejan "DJ" Vasiljevic No. 22 Deng Gak

FLORIDA (1)

No. 4 Keith Stone

ILLINOIS (1)

No. 15 Willie Herenton

MICHIGAN (1)

No. 5 Harlond Beverly

NEW JERSEY (1)

No. 2 Isaiah Wong

NEW YORK (1)

No. 14 Rodney Miller, Jr.

PENNSYLVANIA (1)

Nysier Brooks

TEXAS (1)

No. 23 Kameron McGusty

GREECE (1)

No. 13 Filippos Gkogkos

NEW ZEALAND (1)

No. 21 Sam Waardenburg

Willie Herenton: HEHR-In-Ton

Dejan Vasiljevic: DAY-On Vuh-SEE-Luh-Vitch Sam Waardenburg: WAR-Din-Berg

^{*} returning starter

⁺ redshirted last season

[^] redshirting in 2019-20

PLAYER SPOTLIGHTS



#0 CHRIS LYKES Jr. • G • 5-7 • 165 Mitchellville, Md.

	GP-GS	PPG	RPG	APG	MPG
2018-19	32-32	16.2	2.7	3.2	33.8
CAREER	64-42	12.9	2.0	2.8	27.7



#3 NYSIER BROOKS Sr. • C • 6-11 • 245 Philadelphia, Pa.

	GP-GS	PPG	RPG	APG	MPG
2018-19	35-35	8.1	6.3	0.4	22.9
CAREER	103-37	4.4	4.9	0.2	13.8



#11 ANTHONY WALKER
Fr. • F • 6-9 • 208
Baltimore, Md.

	GP-GS	PPG	RPG	APG	MPG
2018-19	-	-	-	-	-
CAREER	-	-	-	-	-



#15 WILLIE HERENTON
Jr. • G • 6-1 • 173
Lincolnshire, III.

	GP-GS	PPG	RPG	APG	MPG
2018-19	16-0	0.9	0.1	0.0	1.9
CAREER	16-0	0.9	0.1	0.0	1.9



#1 DEJAN "DJ" VASILJEVIC Sr. • G • 6-3 • 190 Melbourne, Australia

	GP-GS	PPG	RPG	APG	MPG
2018-19	32-25	11.8	4.5	1.2	32.0
CAREER	97-45	8.9	2.8	0.7	24.0




#4 KEITH STONE RSr. • F • 6-8 • 244 Deerfield Beach, Fla.

	GP-GS	PPG	RPG	APG	MPG
2018-19	17-13	6.1	3.9	0.6	19.2
CAREER	85-39	6.2	3.4	0.6	18.3



#13 FILIPPOS GKOGKOS
Fr. • G • 6-3 • 193
Athens, Greece

	GP-GS	PPG	RPG	APG	MPG
2018-19	-	-	-	-	-
CAREER	-	-	-	-	-



#21 SAM WAARDENBURG

RJr. • F • 6-10 • 215

Auckland, New Zealand

	GP-GS	PPG	RPG	APG	MPG
2018-19	32-11	5.3	3.5	1.2	24.9
CAREER	53-11	4.5	3.2	1.0	20.9



#22 DENG GAK RSo. • F • 6-10 • 222 Sydney, Australia

	GP-0	SS PPG	RPG	APG	MPG
2018-19	8-1	2.5	4.1	0.6	14.6
CAREER	8-1	2.5	4.1	0.6	14.6



#2 ISAIAH WONG Fr. • G • 6-3 • 172 Piscataway, N.J.

	GP-GS	PPG	RPG	APG	MPG
2018-19	-	-	-	-	-
CAREER				-	



#5 HARLOND BEVERLY Fr. • G • 6-4 • 186 Detroit, Mich.

	GP-GS	PPG	RPG	APG	MPG
2018-19	-	-	-	-	-
CAREER	-	-	-	-	-



#14 RODNEY MILLER, JR. RJr. • C • 7-0 • 238 Laurelton, N.Y.

	GP-GS	PPG	RPG	APG	MPG	
2018-19	-	-	-	-	-	
CAREER	30-0	1.1	0.5	0.0	3.6	



#23 KAMERON McGUSTY

RJr. • G • 6-5 • 192

Katy, Texas

	GP-GS	PPG	RPG	APG	MPG	
2018-19	-	-	-	-	-	
CAREER	63-25	9.4	2.0	0.6	21.6	



Plaver Scored 40+ Points

Miami Darius Rice (43) vs. Connecticut, 1/20/03 Opponent Sean Singletary (41) vs. Virginia, 3/1/08

Player Scored 35+ Points

Miami Jack McClinton (35) vs. North Carolina, 3/15/09
Opponent Xavier Rathan-Mayes (35) vs. Florida State, 2/25/15

Player Scored 30+ Points

Miami Bruce Brown (30) vs. North Carolina, 1/28/17 Opponent Coby White (33) at North Carolina, 2/9/19

Two Players Scored 20 Points

Miami DJ Vasiljevic (21), Anthony Lawrence II (20), vs. Wake Forest, 3/12/19
Opponent Chaundee Brown (23), Brandon Childress (21), at Wake Forest, 2/26/19

Three Players Scored 20 Points

Miami Dwayne Colins (23), Brian Asbury (21), Jack McClinton (20) vs. Virginia Tech,

1/25/09

Opponent Travis Mays (40), Alvin Heggs (22), Lance Blanks (21), Texas, 2/22/89

Five (not 5+) Players Scored in Double Figures

Miami Chris Lykes (18), DJ Vasiljevic (15), Zach Johnson (12), Ebuka Izundu (10),

Sam Waardenburg (10) vs. La Salle, 11/22/18

Opponent Jaylen Hoard (16), Brandon Childress (16), Chaundee Brown (13), Isaiah

Mucius (10), Torry Johnson (10), Wake Forest, 3/12/19

Six (not 6+) Players Scored in Double Figures

Miami Chris Lykes (18), Ja'Quan Newton (15), Dewan Huell (14), Lonnie Walker (13),

Ebuka Izundu (12), DJ Vasiljevic (10) at North Carolina, 2/27/18

Opponent Phil Cofer (21), Braian Angola (18), CJ Walker (17), Terance Mann (14), MJ

Walker (13), Christ Koumadje (13) at Florida State, 1/27/18

Seven+ Players Scored in Double Figures

Miami Sheldon McClellan (18), Ja'Quan Newton (15), James Palmer (14), Ebuka

Izundu (11) Angel Rodriguez (11), Ivan Cruz Uceda (10), Anthony Lawrence II (10)

vs. Mississippi State 11/19/15

Player Grabbed 15+ Rebounds

Miami Ebuka Izundu (19), vs. Stephen F. Austin, 11/13/18
Opponent Brice Johnson (15) vs. North Carolina, 2/20/16

Player Grabbed 20+ Rebounds

Miami Reggie Johnson (20), vs. Florida Atlantic, 3/16/11

Opponent Kelly Wise (21), vs. Memphis, 12/21/00

Two Players Grabbed 10+ Rebounds

Miami Ebuka Izundu (14) & Anthony Lawrence II (11) vs. Pittsburgh, 3/5/19

Opponent RJ Barrett (10) & Marques Bolden (10) at Duke, 3/2/19

Three Players Grabbed 10+ Rebounds

Miami Mark Richardson (11), Eric Brown (10), Joe Wylie (10) vs. FIU, 3/6/89

Opponent Matt Harpring (12), Dion Glover (10), Michael Maddox (10), Georgia Tech,

12/27/97

Player Had 10+ Assists

Miami Bruce Brown, Jr. (10), vs. Gardner-Webb, 11/10/17

Opponent John Gillon (11), at Syracuse, 1/4/17

Player Had 10+ Blocks

Miami Anthony King (10) vs. Florida Atlantic, 11/29/04
Opponent Jarvis Varnado (10), Mississippi State, 12/13/07

Player Had a Double-Double

Miami Anthony Lawrence II (20 pts, 11 reb) vs. Wake Forest, 3/12/19 Opponent Kerry Blackshear, Jr. (19 pts, 10 reb), vs. Virginia Tech, 3/13/19

Player Had a Triple-Double

Miami Bruce Brown, Jr. (10 pts, 11 reb, 11 ast), vs. Gardner-Webb, 11/10/17 Opponent Brendan Haywood (18 pts, 14 reb, 10 blks), North Carolina, 12/4/00

Hit Last-Second Shot to Win

Miami Zach Johnson, jumper with 0.4 secs remaining vs. Clemson to win, 65-64, 2/13/19

Opponent Donte Ingram, Loyola Chicago, 3-pointer at buzzer to win, 64-62, in NCAA

Tournament, 3/15/18

Two Players Had Double-Doubles

Miami Anthony Lawrence II (27 pts, 11 reb) & Ebuka Izundu (14 pts, 14 reb),

vs. Pittsburgh, 3/5/19

Opponent RJ Barrett (18 pts, 10 reb) & Marques Bolden (15 pts, 10 reb), at Duke, 3/2/19

Team Scored 100+ Points

Miami 105, vs. Mississippi State, 11/19/15 Opponent 103, at Florida State, 1/27/18

Team Scored 90-99 Points

Miami 96, vs. Stephen F. Austin, 11/13/18

Opponent 90, at Louisville, 1/6/19

Team Scored 50 Points in a Half

Miami 53, first half, vs. Stephen F. Austin, 11/13/18 Opponent 50, second half, at Louisville, 1/6/19

Team Shot 50 Percent in Both Halves

Miami .583 (14-24) / .500 (10-20), vs. Campbell, 12/29/18

Opponent .563 (18-32) / .581 (18-31), at Duke, 3/2/19

Team Shot 60 Percent in a Half

Miami .667 (16-24), first half, vs. Seton Hall, 11/25/18
Opponent .640 (16-25), second half, at North Carolina, 2/9/19

Team Shot 70 Percent in a Half

Miami .720 (18-25), second half, vs. Middle Tennessee, 12/25/17

Team Shot 60 Percent in a Game

Miami .600 (30-50), vs. Middle Tennessee, 12/25/17 Opponent .600 (33-55), at Florida State, 1/27/18

Team Shot Less Than 30 Percent in a Game

Miami .293 (12-41), vs. Eastern Kentucky, 12/19/14 Opponent .290 (18-62), vs. South Carolina State, 12/6/16

Team Won by 50+ Points

Miami 50, vs. Nova Southeastern (108-58), 11/16/09 **Opponent** 53, vs. Notre Dame (126-73), 2/22/86

Team won by 40-49 Points

Miami 49, vs. Western Carolina (92-43), 11/11/16 Opponent 41, at North Carolina (105-64), 1/31/07

Team Won by 30-39 Points

Miami 36, vs. La Salle (85-49), 11/22/18 Opponent 30, at Duke (87-57), 3/2/19

Overtime

Miami won in overtime 78-75 (OT), vs. Louisville, 1/24/18 Miami lost in overtime 88-85 (OT), at North Carolina, 2/9/19

Rankings

Miami defeated a ranked opponent
Miami lost to a ranked opponent
Miami defeated a top-10 opponent
Miami lost to a top-10 opponent
Miami defeated a top-five opponent
Miami defeated a ranked opponent
91-88, at No. 9 North Carolina, 2/27/18

THE LAST TIME A MIAMI FRESHMAN...

Scored 30 Points: Bruce Brown, Jr., (30), vs. North Carolina, 1/28/17 Scored 20+ Points: Lonnie Walker IV (23), at Florida State, 1/27/18

Miami lost to a top-five opponent 87-57, at No. 3 Duke, 3/2/19

Perfect from Field (5+ att): Reggie Johnson (RS), 8-of-8, vs. Wake Forest, 3/11/10
Perfect from 3-Pt (3+ att): Anthony Lawrence II, 4-of-4, vs. Notre Dame, 2/3/16

10+ Rebounds: Bruce Brown, Jr., 12, vs. George Washington, 12/22/16
10+ Assists: Bruce Brown, Jr., 10, vs. South Carolina State, 12/6/16

5-9 Assists: Chris Lykes, 5, vs. Pittsburgh, 1/31/18 5+ Steals: Shane Larkin, 6, vs. North Carolina, 1/10/12 4+ Blocks: Raphael Akpejiori, 4, McNeese State, 11/24/10

Double-Double: Bruce Brown, Jr. (14 pts, 12 reb), vs. George Washington, 12/22/16

Triple-Double: Bruce Brown, Jr. (11 pts, 11 reb, 10 ast), vs. South Carolina State, 12/6/16

UPCOMING CAREER MILESTONES

Chris Lykes is two made free throws away from 175 and 26 points form 850 ... **Kameron McGusty** is three made 3-pointers away from 75 and seven points from 600 ... **DJ Vasiljevic** is one made 3-pointer away from 200, four steals from 50 and six made field goals from 300 ... **Sam Waardenburg** is four made free throws away from 50 and 11 points from 250.

2018-19 STARTING LINEUPS (five)

- ~ Gak/Izundu/Johnson/Lawrence/Lykes: 1x, 0-1, last 12/1/8
- ~ Izundu/Lawrence/Lykes/Vasiljevic/Waardenburg: 11x, 8-3, last 1/24/19
- ~ Izundu/Lawrence/Lykes/Mack/Vasiljevic: 1x, 0-1, 2/9/19
- ~ Izundu/Johnson/Lawrence/Lykes/Mack: 6x, 2-4, 3/5/19
- ~ Izundu/Johnson/Lawrence/Lykes/Vasiljevic: 13x, 4-9, last 3/13/19

EXCEEDING EXPECTATIONS

In seven of Jim Larrañaga's eight seasons at Miami, the Hurricanes have finished higher in the final ACC standings than they were picked in the preseason poll.

Year	Pre	Final	Margin
2011-12	5th	t-4th	+1
2012-13	5th	1st	+4
2013-14	12th	10th	+2
2014-15	10th	t-6th	+4
2015-16	5th	t-2nd	+3
2016-17	9th	t-7th	+2
2017-18	4th	t-3rd	+1
2018-19	10th	t-11th	-1

BEATING THE BLUE BLOODS

During Jim Larrañaga's eight seasons at Miami, the Hurricanes have an 11-13 combined record against Duke (5-5) and North Carolina (6-8), tied for the most wins by any school against those two programs since 2011-12. They defeated at least one of those two schools in each of Coach L's first seven years, topping both in 2012-13 (four total wins) and 2016-17 (two). Prior to Jim Larrañaga's arrival, Miami was 4-31 all-time against the Blue Devils and Tar Heels. Miami is the only team in the country with five road wins against those two schools since 2011-12 (only other school school, Duke, has four). The Hurricanes are also the only school with at least five victories by double digits, posting six. In addition, Miami is the lone team with at least three triumphs by 15-plus, owning four, and the only one with two decisions by 20-plus. Duke's most lopsided loss of the last eight years is to Miami (90-63 on 1/23/13) and North Carolina's second-most lopsded loss of that stretch is to the Hurricanes (87-61 on 2/9/13).

QUITE THE COACH

Entering the 2019-20 season, Jim Larrañaga ranks No. 16 all-time in ACC victories (regular season an ACC Tournament) with 89, including fifth among active coaches. Coach L also places No. 21 all-time in total victories while serving as an ACC coach with 175. That figure is good for sixth among active coaches and fifth among active ACC coaches. In addition, Larrañaga is one of 17 coaches with 100-plus wins at three Division I schools and one of just four such active coaches, alongside Steve Alford, John Calipari and Lon Kruger.

HEART OVER HEIGHT

Chris Lykes is one of just 13 recruited scholarship players under 6'0 at a high-major program (Power Five and BIG EAST), five of whom are in the ACC. Only 10 of them are competing in 2019-20 and just nine began college at a high-major school. Standing 5'7, Lykes is the shortest of the bunch, with 5'9 Kihei Clark of Virginia the lone other one under 5'10. At 16.2 points per game, Lykes was the second-leading scorer in 2018-19 of high-major players under 6'0, trailing only 5'11 Markus Howard of Marquette (25.0), and No. 12 among all DI players under 6'0. Of the six high-major starters under 6'0 last season, Lykes and Howard are the lone returnees.

THE U TO THE LEAGUE (CONTINUED FROM PAGE 1)

Four Hurricanes have been selected in the NBA Draft over the past three years. In 2017, Davon Reed went No. 32 to Phoenix. In 2018–the third time Miami has had two players picked (1968 and 1970)–Lonnie Walker went No. 18 to San Antonio and Bruce Brown, Jr., went No. 42 to Detroit. Finally, in 2019, Dewan Hernandez went No. 59 to Toronto, the reigning NBA champion.

MIAMI'S RECORD WHEN...

	2018-19		Larrañaga	
Record	All	ACC	At UM	•
All games	14-18	5-13	175-97	80-62
Home	11-5	5-4	99-30	49-22
Away	0-10 3-3	0-9	48-46	31-40
Neutral November	5-3 5-2	_	29-21 40-11	_
December	3-2	_	36-12	2-1
January	1-7	1-7	31-29	29-29
February	3-4	3-4	41-25	41-25
March	2-3	1-2	27-19	9-7
April	0-0	-	0-1	0-0
vs. Top-10 opponents	0-3	0-3	8-18	7-15
vs. Top-25 (includes Top-10)	0-10	0-9	19-45	13-34
vs. RV opponents (either poll)	1-2	1-2	15-8	8-4
vs. Teams over .500 on gameday	6-16	2-12	109-87	58-55
vs. Teams under .500 on gameday vs. Teams at .500 on gameday	4-1 4-1	2-1 1-0	40-8	17-7 5-0
While UM in Top 25	0-0	0-0	22-2 58-25	29-17
While UM is RV (only)	5-3	0-0	50-18	20-9
(*)/				
Leading at halftime	10-4	3-3	131-21	56-17
Trailing at halftime	4-12 0-2	2-9	35-68	20-40
Tied at halftime In overtime games	0-2	0-1 0-0	9-8 8-8	3-5 5-4
Single overtime	0-0	0-0	5-7	3-3
Double overtime	0-0	0-0	3-1	2-1
Leading w/2:00 left in regulation	14-1	5-1	161-11	72-6
Trailing w/2:00 left in regulation	0-16	0-12	11-82	6-65
Tied w/2:00 left in regulation	0-1	0-0	3-2	1-1
UM shoots 50% or better from field	6-1	0-0	72-8	24-3
UM shoots 40-49% from field	6-9	4-7	83-34	46-28
UM shoots under 40% from field	2-8	1-6	21-55	10-31
Opp. shoots 50% or better from field	0-7	0-3	14-34	9-20
Opp. shoots 40-49% from field Opp. shoots under 40% from field	7-9 7-1	3-8 2-1	76-43 87-18	40-28 32-12
UM shoots 70% or better from line	11-13	2-1 5-11	109-52	51-34
UM shoots under 70% from line	3-5	0-3	66-44	38-26
UM makes more 3-point FGs	8-6	3-3	95-38	44-29
UM makes fewer 3-point FGs	2-10	1-8	49-43	25-27
3-point FGs are even	4-2	1-2	22-9	11-6
4+ Canes in double figures 3 Canes in double figures	11-10 2-5	3-7 1-4	92-27 62-33	38-19 33-17
2 or fewer Canes in double figures	1-3	1-2	21-37	9-26
Outrebounding opponent Opponent outrebounds UM	8-3 4-15	3-2 2-11	113-30 53-66	45-20 32-40
Tied in rebounds	4-15 1-0	0-0	7-1	3-1
UM records 10 or more steals	4-3	2-3	25-9	9-6
UM records 15 or more assists	5-2	2-2	58-7	26-6
UM commits fewer than 15 turnovers	10-14	3-10	147-76	67-51
UM commits 15 or more turnovers	3-4	1-3	25-14	10-11
UM commits fewer turnovers than opp. UM commits more turnovers than opp.		3-6 2-5	99-38 58-40	45-23 26-27
Tied in turnovers	0-3	0-2	15-18	9-12
UM scores 59 points or fewer UM scores 60-69 points	0-6 2-2	0-4 2-2	13-44 44-28	7-28 25-14
UM scores 70-79 points	7-7	2-4	69-20	30-16
UM scores 80-89 points	4-3	1-2	35-4	13-3
UM scores 90-99 points	1-0	0-0	13-1	4-1
UM scores 100 or more points	0-0	0-0	1-0	0-0
Playing in morning	2-0	0-0	3-1	_
Playing in afternoon (12-4:59 p.m.)	6-5 6-13	2-4 3-9	58-34 112-61	33-25
Playing in evening (5 p.m. or later) Games decided by 3 points or fewer	6-13 2-4	3-9 1-2	24-19	47-37 15-12
Games decided by 4-10 points	3-6	0-5	53-39	28-30
Games decided by 11-19 points	5-6	4-4	58-28	26-13
Games decided by 20+ points	4-2	0-2	40-10	11-6

TRACKING VASILJEVIC

Below is DJ Vasiljevic's place on several Miami career leaderboards lists, as well as the all-time record-holder and those he is closing in on catching.

3-Pointers Made

Rank	Name	Years	Total
1.	Jack McClinton	2006-09	286
6.	Adrian Thomas	2005-11	204
7.	Davon Reed	2013-17	202
8.	DJ Vasiljevic	2016-pres.	199

3-Pointers Attempted

Rank	Name	Years	Total
1.	Steven Edwards	1992-96	766
5.	Malcolm Grant	2009-12	576
6.	DJ Vasiljevic	2016-pres.	530

3-Point Percentage (min. 75 3PA)

Rank	Name	Years	Total
1.	Jack McClinton	2006-09	.440 (286-650)
11.	Guillermo Diaz	2003-06	.380 (174-458)
12.	Anthony Lawrence II	2015-19	.378 (142-376)
13.	Samarr Logan	1989-92	.377 (100-265)
14.	DJ Vasiljevic	2016-pres.	.37547 (199-530)
15.	Kevin Presto	1985-89	.37527 (170-453)
16.	Doug Elliott	1989-91	.370 (50-135)

ACC-Only 3-Pointers Made

Rank	Name	Years	lotal
1.	Jack McClinton	2006-09	286
4.	Adrian Thomas	2005-11	99
5.	DJ Vasiljevic	2016-pres.	92

ACC-Only 3-Pointers Attempted

Rank	Name	Years	Total
1.	Jack McClinton	2006-09	357
2.	DJ Vasiljevic	2016-pres.	287

ACC-Only 3-Point Percentage (min. 100 3PA)

Rank	Name	Years	Total
1.	Kenny Kadji	2011-13	.437 (52-119)
10.	Sheldon McClellan	2014-16	.348 (55-158)
11.	DJ Vasiljevic	2016-pres.	.341 (98-287)
12.	Rion Brown	2010-14	.336 (91-271)

HAPPY AT HOME

The Hurricanes are 99-30 (.767) at the Watsco Center under Jim Larrañaga, including 49-10 (.831) over their last 59 outings. As a whole, Miami is 194-74 (.724) at the Watsco Center, which opened as the BankUnited Center Jan. 4, 2003. Prior to Coach L's arrival, the Hurricanes were 95-44 (.683) there.

Miami at the Watsco Center under Jim Larrañaga

Milalli at the Walsco Center under Jilli Larranaya							
Year	Overall	Non-Conf	ACC				
2011-12	14-4	8-2	6-2				
2012-13	14-1	6-0	8-1				
2013-14	8-8	5-2	3-6				
2014-15	12-6	7-2	5-4				
2015-16	15-1	6-1	9-0				
2016-17	14-2	7-0	7-2				
2017-18	11-3	5-0	6-3				
2018-19	11-5	6-1	5-4				
Totals	99-30	50-8	49-22				

TRACKING LYKES

Below is Chris Lykes' place on several Miami career leaderboards lists, as well as the all-time record-holder and those he is closing in on catching.

ACC-Only Scoring

Rank	Name	Years	Total
1.	Jack McClinton	2006-09	888 (18.7)
10.	Robert Hite	2004-06	524 (16.4)
11.	Reggie Johnson	2009-13	521 (8.3)
12.	Malcolm Grant	2009-12	512 (10.7)
13.	Chris Lykes	2017-pres.	501 (13.9)

ACC-Only Free Throws Made

Rank	Name	Years	Total
1.	Jack McClinton	2006-09	170
7.	Reggie Johnson	2009-13	135
8.	Chris Lykes	2017-pres.	116

ACC-Only Free Throws Attempted

Rank	Name	Years	Total
1.	Dwayne Collins	2006-10	249
7.	Davon Reed	2013-17	159
8.	Chris Lykes	2017-pres.	150

ACC-Only Free Throw Percentage (min. 1 FTM per game)

Rank	Name	Years	Total
1.	Jack McClinton	2006-09	.904 (170-188)
10.	Manu Lecomte	2013-15	.784 (58-74)
11.	Chris Lykes	2017-pres.	.773 (116-150)
12.	Durand Scott	2009-13	.759 (170-224)

CURRENT PRO CANES

NBA (3)

Name	Letter Years	Team
Bruce Brown, Jr.	2016-18	Detroit Pistons
Dewan Hernandez	2016-18	Toronto Raptors
Lonnie Walker IV	2017-18	San Antonio Spurs

NFL (1)

Name	Letter Years	Team
Jimmy Graham	2005-09	Green Bay Packers

NBA G League (5)

Name	Letter Years	Team
Anthony Lawrence II	2015-19	Northern Arizona Suns
Sheldon Mac	2014-16	South Bay Lakers
Ja'Quan Newton	2015-18	Greensboro Swarm
Davon Reed	2015-18	Sioux Falls Skyforce
Angel Rodriguez	2014-16	Rio Grande Valley Vipers

International (14)

ı	Name	Letter Years	Team	Country
ı	Brian Asbury	2005-09	Naturtex-SZTE-Szedeak	Hungary
ı	Rion Brown	2010-14	Panathinaikos BC OPAP	Greece
ı	Ivan Cruz Uceda	2014-16	RETAbet Bilbao Basket	Spain
ı	Guillermo Diaz	2003-06	Plateados de Fresnillo	Mexico
ı	Julian Gamble	2008-11; 12-13	Virtus Pallacanestro Bologna	Italy
ı	Gary Hamilton	2002-06	Saga Ballooners	Japan
ı	Ebuka Izundu	2015-19	Real Betis	Spain
ı	Tonye Jekiri	2012-16	ASVEL	France
ı	DeQuan Jones	2008-12	Pallacanestro Trieste	Italy
ı	Kenny Kadji	2011-13	Movistar Estudiantes	Spain
ı	Anthony King	2003-08	Keravnos Strovolou B.C.	Cyprus
ı	Shane Larkin	2011-13	Anadolu Efes	Turkey
ı	Trey McKinney Jones	2011-13	Telekom Baskets Bonn	Germany
	Kamari Murphy	2015-17	SC Rasta Vechta	Germany

10 COMMITMENTS OF MIAMI BASKETBALL

Prior to each practice, 10 poster boards are placed on the baseline, each featuring one commitment of Miami basketball. The 10 are as follows:

- ~ We will set our defense every time.
- ~ We will pressure the man with the ball.
- ~ We will pack the lane to prevent penetration.
- ~ We will contest all shots, hands high. Without fouling.
- ~ We will block out, rebound and run.
- ~ We will run for layups and open threes.
- ~ We will share the ball.
- ~ We will penetrate the defense.
- ~ We will create good shots both inside and outside.
- ~ We will attack the offensive boards.

PERFECTION

The Miami men's basketball team posted its first perfect Graduate Success Rate (GSR) in 2018 and then repeated the feat in 2019. The Hurricanes' 100 score was 12 points above the national average in 2019 (88) and 13 above it in 2018 (87). In addition, University of Miami studentathletes as a whole tallied a 92 in 2019, the top mark of any DI school in Florida and tied for No. 20 of all Football Bowl Subdivision (FBS) schools.

HURRICANES GO ABROAD

Miami went on a 10-day, eight-night foreign tour to Italy this past summer. From Aug. 9-18, the Hurricanes spent time sightseeing and exploring in Rome, Florence and Como, while also stopping in cities such as Lucca and Pisa. The team went 3-0 on the court during the trip, winning by an average of 18.0 points per game. DJ Vasiljevic led Miami in scoring (16.3), while Sam Waardenburg paced Miami in rebounding (10.0), Kameron McGusty did so in assists (4.3) and Chris Lykes did so in steals (3.0).

FACILITY UPGRADES

Miami's basketball facility has undergone a multimillion-dollar renovation the past three-plus years. The project has featured upgrades to the locker rooms, student-athlete lounges, office spaces, weight room, practice facility hallways and concourse. The coaches' offices and facility hallways now showcase highlights from great moments in program history, plus photos of select stars. Large-scale images of ProCanes and the newest Miami adidas gear are also on display. The players' lounge has a gaming center with couches and televisions, and the walls of the practice facility show photos of celebrity Miami fans throwing up the U. Student-athletes have custom lockers, while the sound system in the coaches' offices, film room, lounges and locker room were upgraded. The concourse of the arena, which changed from the BankUnited Center to the Watsco Center before the 2016-17 season, also features a variety of changes and new displays.

ATTENDANCE INCREASE

Miami has sold over 5,400 season tickets at the Watsco Center in each of the past four years, fulling selling out the season ticket allotment in three of them (noted with asterisks). The 22,962 season tickets sold over the last four years (2015-19) is good for a 95.9 percent increase over the 11,724 sold in Coach L's first four seasons (2011-15).

2018-19: 5,461 **2017-18**: 5,986* **2016-17**: 5,965* 2015-16: 5,550* **2014-15**: 3,427 **2013-14**: 3,674 **2012-13**: 2,372 **2011-12**: 2,251

COACHING COORDINATORS

Jim Larrañaga's assistant coaching staff is set up in a coordinator system. Associate head coach Chris Captuo, in his ninth year with the Hurricanes, is the defensive coordinator. Adam Fisher, in his seventh season at Miami (fifth as a coach) is the offensive coordinator. Bill Courtney, in his first year with the Hurricanes, handles the scout for every opponent.

AP PRESEASON POLL

The Hurricanes will play at least six games this year against teams in the preseason Associated Press Poll. Below is the full poll with the Hurricanes' 2019-20 opponents in bold and possible opponents underlined.

- 1. Michigan State
- 2. Kentucky
- 3. Kansas
- 4. Duke (2x)
- 5. Louisville (2x)
- <u>6.</u> Florida
- 7. Maryland
- 8. Gonzaga
- 9. North Carolina
- 10. Villanova 11. Virginia
- 12. Seton Hall
- 13. Texas Tech
- 14. Memphis
- 15. Oregon
- 16. Baylor
- 17. **Utah State**
- 18. Ohio State
- <u>19.</u> <u>Xavier</u>
- 20. St. Mary's
- 21. Arizona
- 22. LSU
- 23. Purdue
- 24. Auburn
- VCU

Miami has also has seven games against teams that received votes in the preseason AP Poll: Florida State (twice), Illinois, NC State (twice), Notre Dame and Syracuse.

FAMILIAR FACES

Associate head coach Chris Caputo is in his 18th season as a member of Jim Larrañaga's coaching staff, dating back to the 2002-03 campaign at George Mason. Only three assistants in the ACC have worked for their current head coach longer: North Carolina's Steve Robinson (25), Florida State's Stan Jones (23) and Notre Dame's Rod Balanis (20). In addition, Caputo and Larrañaga are both New York natives and graduates of Archbishop Molloy High School, where they played for the legendary Jack Curran.

THE LYKES SHOW

Chris Lykes earned Preseason Second Team All-ACC accolades. The fourth ACC preseason honoree in program history, he joins Jack McClinton (2008-09), Malcolm Grant (2011-12) and Bruce Brown, Jr., (2017-18) on the list.

ACC POLL

Miami was picked to finish ninth in the ACC this year, two positions above where it finished the 2018-19 season. Below is the predicted order of finish with each team's point total and number of first-place votes.

- 1. Duke (1564, 51)
- 2. North Carolina (1493, 19)
- 3. Louisville (1448, 29)
- 4. Virginia (1405, 12)
- 5. Florida State (1157)
- 6. NC State (1038)
- 7. Notre Dame (915)
- 8. Syracuse (910)
- 9. Miami (768)
- 10. Pittsburgh (577)
- 11. Clemson (564)
- 12.
- Georgia Tech (437) 13. Boston College (382)
- 14.
- Virginia Tech (334)
- 15. Wake Forest (328)

20-GAME SLATE

This season, 2019-20, is the first of the 20-game ACC schedule. Miami still has the same two primary rivals (Florida State and Virginia Tech) it plays twice each year, while its other repeats are Duke, Louisville, NC State and Pittsburgh. Four of those six were picked top-six in the ACC preseason poll, including two in the top three. Next year, in 2020-21, the Hurricanes' repeat foes will be Boston College, Clemson, Florida State, North Carolina, Notre Dame and Virginia Tech.

WELCOME BACK

Miami returns three players this year who missed all or most of the 2018-19 campaign. Kameron McGusty sat out last season in accordance with NCAA transfer rules, while Rodney Miller, Jr., redshirted and also did not compete. Deng Gak is back in action after missing the last 24 games of the season due to a left knee injury. Another Hurricane, Keith Stone, missed the final 17 games of the season last year at Florida and is still recovering from his right knee injury.

HALL CALL

In 2020, Johnny Hemsley (1996-00) will become the 22nd Miami men's basketball player in the UM Sports Hall of Fame, joining a group that includes standouts such as Rick Barry, James Jones and John Salmons.

QUICK FACTS

UNIVERSITY INFORMATION	
Location	Coral Gables, Fla.
Enrollment	17,840
Founded	1925
Nickname	Hurricanes
Colors	Orange (PMS 1665), Green (PMS 3435) and White
President	Dr. Julio Frenk
Director of Athletics	Blake James
Faculty Athletics Representative	Dr. Marvin Dawkins
Conference	Atlantic Coast Conference (joined in 2004)
Arena / Capacity	Watsco Center / 7,972
Ticket Office Phone	1-800-GO-CANES
Press Row Phone	305 - 284-2111
Website	HurricaneSports.com
Mailing Address	5821 San Amaro Drive, Coral Gables, FL 33146
COACHING STAFF	
Head Coach	Jim Larrañaga (Providence, 1971)
Record at Miami	157-97, 80-62 ACC (ninth season)
Career Record	645-226 (36th season)
Associate Head Coach	Chris Caputo (Westfield State [Mass.] '02, ninth season)
Assistant Coach	Bill Courtney (Bucknell '92, first season)
Assistant Coach	Adam Fisher (Penn State '06, seventh season, fifth as AC)
Director of Basketball Operations	Lamont Franklin (UNC Wilmington '97, third season)
Associate Director of Basketball Operat	
Athletic Trainer	Cory Kaplan (Florida '14, first season)
Strength & Conditioning Coach	Phil Baier (Springfield [Mass.] '13, first season)

PROGRAM INFORMATION

First Year of Basketball 1926-27 (no team fro All-Time Record All-Time ACC Record NCAA Tournament Appearances 10 (1960, '98, '99, 2000, '02, '08, '13, '16, Last NCAA Tournament Opponent Loyola Chicago, 2018 NIT Appearances 12 (1961, '63, '64, '95, '97, 2001, '05, '06, '09, '11, '' Last NIT Opponent Stanford, 201			1,046- 123- 6, '17, '18 8- 8 (L, 64-62, Fii	767 (.577) 131 (.484) 10 record) rst Round) 12 record)	
2018-19 Overall Record Home / Away / Neutral ACC Record / Finish Letter Winners Returning / Los Starters Returning / Lost Newcomers	st		6		14-18 0-10 / 3-3 13 / T-11th 6 / 6 2 / 3 e transfer)
RETURNING STARTERS	CL	POS	PPG	RPG	APG
Chris Lykes	Jr.	G	16.2	2.7	3.2
Dejan "DJ" Vasiljevic	Sr.	G	11.8	4.5	1.2
KEY LOSSES (5.0+ PPG)		POS	PPG	RPG	APG
Ebuka Izundu (graduation)	,	С	10.9	8.3	1.0
Anthony Lawrence II (graduation)	G G	12.6	6.7	3.1
Zach Johnson (graduation)		-	11.8	2.8	2.4
RETURNING NUMBERS		AVG/NUN	1	PCT	
Points	un da l	34.3 11.8		.478 .387	
Rebounds (excludes team rebou Assists	nus)	5.7		.307	
Blocks		0.7		.220	
Steals		2.6		.387	
Starts		69 of 160		.431	
NEWCOMERS		POS	HT	WT	CL
Harlond Beverly		G	6-4	170	Fr.
Nysier Brooks (redshirting)		С	6-11	240	Sr.
Filippos Gkogkos (walk-on)		G	6-3	190	Fr.
Kameron McGusty (redshirted last year)		G	6-5	192	RJr.
Keith Stone		F	6-8	253	RSr.
Anthony Walker		F	6-9	210	Fr.
Isaiah Wong		G	6-3	170	Fr.

ELITE EIGHT SEASONS

In his first eight seasons, Jim Larrañaga has led Miami to 20 more wins (175) than it had in any prior eight-year stretch (155 from 1958-66). The six 20-win campaigns in Coach L's tenure are over half of the program's previous total (11) and match the full prior total since the reberth (1985-86). Miami's four NCAA Tournament trips under Larrañaga are two shy of its previous total and one short of its prior post-reberth total. The Hurricanes' six postseason trips under Coach L are one shy of their record for an eight-year stretch (seven from 1994-02 and 2010-18), the latter of which features Coach L's first seven years.

2011-12: 20-13 (9-7 ACC; T4th); NIT Second Round **2012-13:** 29-7 (15-3 ACC; 1st), NCAA Tournament Sweet 16

2013-14: 17-16 (7-11 ACC; 10th), no postseason **2014-15:** 25-13 (10-8 ACC; T6th), NIT Final

2015-16: 27-8 (13-5 ACC; T2nd), NCAA Tournament Sweet 16 2016-17: 21-12 (10-8; T7th), NCAA Tournament First Round 2017-18: 22-10 (11-7; T3rd), NCAA Tournament First Round 2018-19: 14-18 (5-13 ACC; T11th), no postseason

WINNINGEST COACHES OF ALL-TIME

		hing seasons in Division I	
		rareer victories are listed	
	es in bold are stil		\A/:
	Name	Schools	Wins
1.	•	Army West Point, Duke	1,132
2.	Jim Boeheim	Syracuse	946
3.	Bob Knight	Army West Point, Indiana, Texas Tech	902
4.	Jim Calhoun	Northeastern, UConn, St. Joseph (CT)	889
5.	Dean Smith	North Carolina	879
6.	Adolph Rupp	Kentucky (2x)	876
7. 8.	Roy Williams	Kansas, North Carolina Walsh (OH), Akron, Cincinnati, Kansas St., West Virginia	871
9.	Bob Huggins Jim Phelan	. , , , , , , , , , , , , , , , , , , ,	830
10.		Mount St. Mary's Stony Brook, Villanova, UNLV, Cleveland St., Keiser (FL)	
11.	Eddie Sutton	Creighton, Arkansas, Kentucky, Oklahoma St., San Francisco	
12.	Rick Byrd	Maryville (TN), Lincoln Memorial, Belmont	805
13.	Lefty Driesell	Davidson, Maryland, James Madison, Georgia State	
14.	Lute Olson	Long Beach State, Iowa, Arizona	781
15.	Lou Henson	Hardin-Simmons (TX), New Mexico St. (2x), Illinois	
16.	Cliff Ellis	South Alabama, Clemson, Auburn, Coastal Carolina	
17.	Bo Ryan	Wisconsin-Platteville, Milwaukee, Wisconsin	762
18.	Ed Diddle	Western Kentucky	759
19.	Henry Iba	Northwest Missouri State, Colorado, Oklahoma State	
20.	John Beilein	six schools	753
21.	Phog Allen	Baker (KS) (2x), Kansas (3x), Haskell (KS), Central Missouri	
22.	John Chaney	Cheyney (PA), Temple	741
23.	Jerry Tarkanian	Long Beach State, UNLV, Fresno State	729
	Norm Stewart	Northern Iowa, Missouri	729
25.	Ray Meyer	DePaul	724
26.	Jerry Slocum	Nyack (NY), Geneva (PA), Gannon (PA), Youngstown St.	723
27.	Don Haskins	UTEP \ \ \ \ \ \ \ \ \ \ \ \ \ \ \ \ \ \ \	719
28.	John Calipari	UMass, Memphis, Kentucky	708
29.	Larry Hunter	Wittenberg, Ohio, Western Carolina	702
30.	Rick Barnes	George Mason, Providence, Clemson, Texas, Tennessee	692
31.	Bill Self	Oral Roberts, Tulsa, Illinois, Kansas	680
32.	Mike Montgomery	Montana, Stanford, California	677
33.	Denny Crum	Louisville	675
34.	Gary Williams	American, Boston College, Ohio State, Maryland	668
35.	John Wooden	Indiana State, UCLA	664
36.	Ralph Miller	Wichita State, Iowa, Oregon State	657
37.	Tom Penders	seven schools	649
38.	Rick Pitino	Hawai'i, Boston U., Providence, Kentucky, Louisville	
	Gene Bartow	six schools	647
40.	•	American Int'l (MA), Bowling Green, George Mason, Miami	
40	Dana Altman	Marshall, Kansas State, Creighton, Oregon	645
42.	Billy Tubbs	Southwestern (TX), Lamar (2x), Oklahoma, TCU	641
43.	Homer Drew	Bethel (IN), Indiana-South Bend, Valparaiso	640
44.	Lon Kruger	six schools (currently at Oklahoma)	639
45.		Pacific Lutheran (WA), Washington St., Washington	
46.	Hugh Durham	Florida State, Georgia, Jacksonville	633
47.	Norm Sloan	Presbyterian, The Citadel, Florida (2x), NC State	624
48.	Stew Morrill	Montana, Colorado State, Utah State	620
49.	Greg Kampe	Oakland Montana Toola Washington St Oklahama Indiana Hauston	616
E1		Montana Tech, Washington St. Oklahoma, Indiana, Houston	
51.	Ben Braun	Siena Heights (MI), Eastern Michigan, California, Rice	
52. 53.	Tubby Smith	seven schools (currently at High Point) Michigan State	613 606
55.	Tom Izzo	wiichigali State	000

ATHLETICS COMMUNICATIONS

Associate Director of Communications (MBB Primary)
Phone
Email
Twitter
Communications Assistant (MBB Co-Secondary)

Phone / Email
Communications Assistant (MBB Co-Secondary)

Phone / Email Twitter Instagram

Facebook Coach Larrañaga & Blake James Twitter y) Alex Schwartz
C: 609-802-3674 / O: 305-284-3249
alexschwartz@miami.edu
@AlexJSchwartz
Ashleigh Young
C: 786-423-1320 / ashleigh.young@miami.edu
Kevin Ivany
C: 305-389-6612 / ksi3@miami.edu
@CanesHoops | @MiamiHurricanes
@CanesHoops | MiamiHurricanes
/CanesHoops | /MiamiHurricanes
@CanesHoops | /MiamiHurricanes
@CanesHoops | /MiamiHurricanes



HEAD COACH JIM LARRAÑAGA

NINTH SEASON AT MIAMI | 36TH SEASON OVERALL

Alma Mater: Providence, 1971 | Hometown: Bronx, N.Y.

LARRAÑAGA'S CAREER

1971-76	Davidson Assistant Coach
1977	Geronemo BC Player/Coach
1977-79	American Int'l Head Coach
1979-86	Virginia Assistant Coach
1986-97	Bowling Green Head Coach
1997-2011	George Mason Head Coach
2011-pres.	Miami Head Coach

EDUCATION

Archbishop Molloy High School, 1967 Providence College, 1971 (B.A. Economics)

NCAA APPEARANCES

1999 - George Mason - First Round 2001 - George Mason - First Round 2006 - George Mason - Final Four 2008 - George Mason - First Round 2011 - George Mason - Second Round 2013 - Miami - Sweet 16

2016 - Miami - Sweet 16 2017 - Miami - First Round 2018 - Miami - First Round

NIT APPEARANCES

1990 - Bowling Green - First Round 1991 - Bowling Green - First Round 1997 - Bowling Green - First Round 2002 - George Mason - Opening Round 2004 - George Mason - Round of 16 2009 - George Mason - First Round 2012 - Miami - Round of 16 2015 - Miami - Final

CIT APPEARANCES

2010 - George Mason - First Round

PLAYING CAREER

Archbishop Molloy High School, 1963-67 Providence College, 1968-71 1971 NBA Draft sixth-round pick (Detroit) Geronemo BC (Belgium), 1976-77

NATIONAL COACHING HONORS

Associated Press - 2013 Naismith - 2013 Rupp - 2013 USBWA Henry Iba - 2013 Clair Bee - 2006

REGION COACHING HONORS

USBWA District IV - 2016, 2013 (2x) NABC All-District II - 2013

CONFERENCE COACHING HONORS

ACC - 2016, 2013 (2x) CAA - 2011, 1999 (2x) MAC - 1997

TEAM SUCCESS

18 postseason appearances (six at Miami) Nine NCAA Tournament beths (four at Miami) Eight NIT appearances (two at Miami) 12 20-win campaigns (six at Miami) 21 10-win conference seasons (six at Miami)

In his eight seasons at the University of Miami, head coach Jim Larrañaga has led the Hurricanes to four NCAA Tournament appearances, including two trips to the Sweet 16, and won the 2013 ACC regular-season and tournament titles. He has been named the Associated Press, Naismith, USBWA and Henry Iba National Coach of the Year, twice was both the ACC and USBWA District Coach of the Year and was the 2013 NABC District Coach of the Year.

LARRAÑAGA'S CAREER RECORDS												
School	Years	Overall	Conf.									
American International	1977-79 (2)	27-26	n/a									
Bowling Green	1986-97 (11)	170-144	101-85									
George Mason	1997-2011 (14)	273-164	165-79									
Miami	2011-pres. (8)	175-97	80-62									
Overall	35	645-431	346-226									

Larrañaga has posted three 25-win seasons at UM - the only Miami coach to do so - and five in his career. He also has recorded six 20-win campaigns at Miami and 12 in his career. In conference action, the Canes have won nine or more league games in six of eight seasons, while prior to Larrañaga's arrival, Miami had never won more than eight ACC games in a season. Larrañaga has helped the Canes to 18 postseason victories, including four in the NCAA Tournament (three appearances), nine in the ACC Tournament (eight) and five in the NIT (two).

Miami's 47 total road wins in the past seven seasons are tied for the third-most among league teams and in that time the Canes are tied for fourth in conference wins (80), fourth in ACC road victories (31) and fifth in ACC home victories (49). In the six years prior to Larrañaga's arrival, when the ACC had only 12 teams, Miami was tied for ninth in ACC victories (36) and won just 10 total ACC road games.

Miami has seen unprecedented fan interest in the program under Larrañaga. For the third straight season in 2017-18, Miami sold out its season-ticket allotment at the Watsco Center. The 2015-16 season marked the first time in Miami Hurricanes' history that any team sold out of season tickets.

Miami played in its fourth NCAA Tournament in the past six years in 2017-18, claiming a No. 6 seed in the South Region. The Hurricanes tied for third in the ACC and finished the season with a 22-10 mark, including an 11-7 record in conference play. The Canes were nationally ranked for 15 weeks, reaching as high as No. 6 in

Freshman Lonnie Walker IV was named Honorable Mention All-ACC, becoming the first freshman all-conference honoree in program history. He also was named to the ACC All-Freshman Team. Miami earned road wins over then-No. 12 Minnesota and then-No. 9 North Carolina, the fourth straight year and the sixth time in Larrañaga's seven seasons that the Canes defeated two or more top-15 teams.

The 2015-16 Hurricanes played their way into the NCAA Tournament's Sweet 16 for the second time in four seasons, and just the third time in school history.

In 2012-13, Larrañaga helped Miami to a No. 2 national ranking by both the AP and USA TODAY and a No. 2 seed in the NCAA tournament. At the time, he was the 10th coach in the last 10 years to lead two top-10 programs, as Miami was No. 2 on Feb. 18, 2013, and George Mason was No. 8 in the final Top 25 poll in 2006.

Individually, Shane Larkin earned the ACC Player of the Year and Lute Olson National Player of the Year awards, as well as All-American status and finalist nods for the Bob Cousy, John Wooden and James Naismith player of the year honors before declaring early for the 2013 NBA Draft. Larkin was also the ACC Tournament MVP, on the ACC All-Defensive Team and a Defensive All-American, Durand Scott was the ACC Defensive Player of the Year.

Larrañaga came to Miami after serving as the head coach at George Mason for 14 seasons. He guided the program to five NCAA Tournament appearances (1999, 2001, 2006, 2008, 2011), including an unprecedented run to the 2006 Final Four that captured the nation's attention, as the Patriots defeated Michigan State, North Carolina, Wichita State and UConn along the way. Following that run, Larrañaga was selected the 2006 Clair Bee National Coach of the Year.

Larrañaga built the George Mason program into

WINNINGEST ACTIVE COACHES AT MAJOR SCHOOLS (600+ VICTORIES)

Rank	Name	School	Wins
1.	Mike Krzyzewski	Duke	1,132
2.	Jim Boeheim	Syracuse	946
3.	Roy Williams	North Carolina	871
4.	Bob Huggins	West Virginia	860
5.	Cliff Ellis	Coastal Carolina	764
6.	John Calipari	Kentucky	708
7.	Rick Barnes	Tennessee	692
8.	Bill Self	Kansas	680
T-9.	Jim Larrañaga	Miami	645
T-9.	Dana Altman	Oregon	645
11.	Lon Kruger	Oklahoma	639
T-12.	Greg Kampe	Oakland	616
T-12.	Kelvin Sampson	Houston	616
14.	Tubby Smith	High Point	613
15.	Tom Izzo	Michigan State	607

a perennial contender in the highly-regarded Colonial Athletic Association, winning more games than any other coach in program and conference history (273) en route to three conference titles (1999, 2001, 2008).

In 2006, Larrañaga became the first coach at a mid-major school to take his team to the Final Four in 27 years and earned the CAA's first NCAA tournament at-large berth in 20 years. Along the way, he led Mason to a school record in wins, its first-ever national ranking, its first-ever appearance in the Top 10 and its first wins over Top 10 teams.

Larrañaga served as the head coach at Bowling Green for 11 seasons (1986-1997) and at Division II American International for two seasons (1977-79).

At Bowling Green, he made an immediate impact in his first season. In 1986-87, the Falcons were the nation's most improved team under a first-year head coach that took over a program with a losing record, posting a 15-14 record for an eight-game improvement over the previous season. Larrañaga went on to record a 170-144 mark in 11 years at Bowling Green, earning 1997 Mid-American Conference Coach of the Year honors after leading Bowling Green to a 22-10 record, a conference regular season co-championship and a berth in the NIT. The 22 victories were the most by a Bowling Green team in 47 years and the 13 conference wins were the second- highest total in BGSU history.

Larrañaga's 170 victories at Bowling Green ranked second all-time on the Falcons' coaching list and he was only the second coach to record consecutive postseason appearances. Larrañaga led his squad to NIT berths in 1990 (18-11) and again in 1991 (17-13), the first time the Falcons enjoyed back-to-back postseason appearances since the early '60s. Bowling Green won better than 60 percent of its games in Larrañaga's last four years, recording a 70-44 mark during that stretch. The Falcons finished fourth or better in the MAC in five of Larrañaga's 11 seasons and he is among the winningest coaches in MAC history.

Larrañaga received his first head coaching position in 1977 when he was named to the post at American International, a Division II program in Springfield, Mass. Taking over a team that had suffered through five consecutive losing seasons prior to his arrival, Larrañaga turned AIC into a winning program in his first year and compiled a 28-25 mark in two seasons.

Larrañaga's first coaching opportunity came at Davidson College from 1971-76, serving as an assistant coach to Terry Holland. Davidson captured three Southern Conference regular-season championships and an NIT berth in his five years there, and he compiled a 47-12 record doubling as the freshman team coach. In 1976, he left Davidson and spent one season as player-coach for the Geronemo Basketball Club in Belgium.

After his two-year stint at American International, Larrañaga was reunited with Holland at the University of Virginia in April 1979. An assistant coach under Holland at

UVA for seven seasons from 1979-86, he helped the Cavaliers reach the NCAA Final Four on two occasions (1981 and 1984), finish in the top five of the AP and

UPI polls and average more than 24 victories per season. The Cavaliers were 169-62, won three regular-season Atlantic Coast Conference championships and made four NCAA Tournament appearances in that span. Virginia

NOTABLE NBA	PLAYERS COACHED
Name	Cahaal

Name School Lee Blanks Virginia Frank Booker **Bowling Green** Bruce Brown, Jr. Miami Rick Carlisle Virginia Antonio Daniels **Bowling Green** Dewan Hernandez Miami DeQuan Jones Miami Jeff Jones Virginia Andrew Kennedy Virginia Jeff Lamp Virginia Shane Larkin Miami Lewis Latimore Virginia Sheldon Mac Miami Trey McKinney Jones Miami Jason Miskiri George Mason Olden Polynice Virginia Lee Raker Virginia Davon Reed Miami Ralph Sampson Virginia Tom Sheehey Virginia Clinton Venable **Bowling Green** Lonnie Walker IV Miami Othell Wilson Virginia

also made a pair of NIT appearances, winning the NIT Championship in 1980. Larrañaga was on the staff during the careers of three-time National Player of the Year Ralph Sampson and NBA first-round draft choice Olden Polynice.

A 1971 graduate of Providence College with a degree in economics, Larrañaga was a four-year letterman for the Friars. As the team captain in his senior season, he led Providence to a 20-8 record and an NIT appearance. He graduated as the school's fifth all-time leading scorer with 1,258 points and was selected in the sixth round of the draft by the Detroit Pistons of the National Basketball Association. He was the team's top scorer as a sophomore and junior and was named New England's Division I Sophomore of the Year in 1969. He was inducted into the Providence College Hall of Fame in 1991.

Larrañaga and his wife, Liz, have two sons and four grandchildren. Their son, Jay, played for his father at Bowling Green, was the head coach of the NBDL's Erie Bavhawks and is now an assistant coach with the Boston Celtics. Jon was a member of his father's George Mason teams from 1999-2003, earning first team Academic All-America honors for NCAA Division I-AAA schools.

LARRAÑAGA YEAR-BY-YEAR

LANNAI	NAGA TEAR	Overall	Conf.		Post-
Year	School	W-L	W-L	Finish	Season
1977-78	American Int'l	14-13			
1978-79	American Int'l	13-13			
1986-87	Bowling Green	15-14	10-6	3	
1987-88	Bowling Green	12-16	7-9	t-5	
1988-89	Bowling Green	13-15	6-10	t-6	
1989-90	Bowling Green	18-11	9-7	t-3	NIT 0-1
1990-91	Bowling Green	17-13	9-7	t-4	NIT 0-1
1991-92	Bowling Green	14-15	8-8	5	
1992-93	Bowling Green	11-16	8-10	t-6	
1993-94	Bowling Green	18-10	12-6	t-2	
1994-95	Bowling Green	16-11	10-8	t-5	
1995-96	Bowling Green	14-13	9-9	t-6	
1996-97	Bowling Green	22-10	13-5	t-1	NIT 0-1
1997-98	George Mason	9-18	6-10	6	
1998-99	George Mason	19-11	13-3	1	NCAA 0-1
1999-2000	George Mason	19-11	12-4	t-1	
2000-01	George Mason	18-12	11-5	3	NCAA 0-1
2001-02	George Mason	19-10	13-5	2	NIT 0-1
2002-03	George Mason	16-12	11-7	4	
2003-04	George Mason	23-10	12-6	3	NIT 2-1
2004-05	George Mason	16-13	10-8	6	
2005-06	George Mason	27-8	15-3	t-1	NCAA 4-1
2006-07	George Mason	18-15	9-9	5	
2007-08	George Mason	23-11	12-6	2	NCAA 0-1
2008-09	George Mason	22-11	13-5	2	NIT 0-1
2009-10	George Mason	17-15	12-6	4	CIT 0-1
2010-11	George Mason	27-7	16-2	1	NCAA 1-1
2011-12	Miami	20-13	9-7	t-4	NIT 1-1
2012-13	Miami	29-7	15-3	1	NCAA 2-1
2013-14	Miami	17-16	7-11	10	
2014-15	Miami	25-13	10-8	t-6	NIT 4-1
2015-16	Miami	27-8	13-5	t-2	NCAA 2-1
2016-17	Miami	21-12	10-8	t-7	NCAA 0-1
2017-18	Miami	22-10	11-7	t-3	NCAA 0-1
2018-19	Miami	14-18	5-13	t-11	
	Overall	645-431	346-2	26	16-18

STUDENT-ATHLETE HONORS

AT MIAMI

One All-American One USBWA District IV selection One Basketball Times All-District honoree One ACC Player of the Year One ACC Defensive Player of the Year One ACC Skip Prosser Award winner One ACC Tournament MVP Two ACC All-Rookie Team selections Three NABC Honors Court designees Four Preseason All-ACC Team choices Five ACC All-Defensive Team honorees Five ACC Rookies of the Week Six ACC All-Tournament picks

Seven ACC Players of the Week

Eight NBA players (five drafted)

15 All-ACC Team selections

PRIOR TO MIAMI

Two All-Americans Two MAC Freshman of the Year honorees Three Dean Ehlers Award winners Four MAC All-Freshman Team picks Eight CAA All-Rookie Team choices Nine CAA All-Defensive Team picks 12 All-MAC Team selections 28 All-CAA Team designees





HARLOND BEVERLY

#5

FRESHMAN | GUARD | 6-4 | 186

Detroit, Mich. | Montverde Academy (Fla.)

- Size, skill and versatility give Miami the flexibility to play him at multiple positions on both offense and defense
- Brings a genuine, youthful enthusiam to the team and is fun for everyone to be around and play basketball with

High School: Graduated from Montverde Academy (Fla.) ... Consensus four-star recruit ... Tabbed as the No. 42 recruit nationally by Rivals, including ninth among shooting guards ... Ranked No. 69 in the country by 247Sports and No. 55 by ESPN ... Averaged 14.0 points per game in his lone year at Montverde, aiding the team to a 22-3 record and a No. 4 spot in the USA TODAY Super 25 Expert Rankings ... Scored a team-high 23 points in the GEICO Nationals semifinals against national champion IMG Academy ... Led Southfield Christian (Mich.) to the Class D state championship during his junior season, tallying 23 points, seven rebounds, four assists, eight blocks and six steals in the title game ...

Florida Allantic

at UCF

duinnipiac

vs. Missouri State

vs. TBD

vs. TBD

at Illinois

at Nostate

at Pittsburgh

at Illinois

at Nostate

at Nostate

at Nostate

at Nostate

at Rostate

a

Earned Associated Press Class D Player of the Year honors after averaging 16 points, six rebounds, six assists and three steals per game ... Helped his team to the Class D semifinals as a sophomore .. Attended University of Detroit Jesuit as a freshman and scored 51 points in a junior varsity game... Former Montverde basketball players include RJ Barrett, Jordan Caroline, Joel Embiid, Dakari Johnson, Luc Richard Mbah a Moute, D'Angelo Russell and Ben Simmons.

Personal: Full name is Harlond Terrill Beverly ... Goes by "H" ... Born May 31, 2001 ... Parents are Clayton and Rebecca Holmes ... Father works for an energy company and mother works in a senior citizen community ... Has a younger sister, Madison ... Majoring in finance ... Favorite athlete is CJ McCollum ... Best sports memory is playing in the 2019 GEICO Nationals ... Committed to Miami over Georgia, Indiana, Kansas and Michigan State.

BEVERI	LY CAREER / SEASON HIGHS
Points	
Career:	N/A
Season:	N/A
ACC:	N/A
Reboun	
Career:	
Season:	
ACC:	N/A
Assists	21/4
Career:	N/A
Season:	
ACC:	N/A
Steals	
Career:	N/A
Season:	N/A
ACC:	N/A
Blocked	l Shots
Career:	N/A
Season:	
ACC:	N/A
	pals Made
Career:	
Season:	
ACC:	
	pal Attempts
Career:	
Season:	
ACC:	N/A
	rows Made
Career:	N/A
Season:	
ACC:	N/A
Free Th	row Attempts
Career:	N/A
Season:	N/A
ACC:	N/A
	Field Goals Made
Career:	N/A
Season:	
ACC:	N/A
	Field Goal Attempts
Career:	
Season:	
ACC:	N/A
Minutes	
	N/A
Career:	
Career: Season: ACC:	N/A N/A

CAREER	CAREER STATISTICS Year GP GS Min				Total				int		Free Throws				Rebounds					Scoring					
Year	GP	GS	Min	Avg	FG	FGA	Pct	FG	FGA	Pct	FT	FTA	Pct	Off	Def	Tot	Avg	PF	FO	Ast	TO	Blk	StI	Pts	Avg
2019-20	-																								
TOTAL	-																								





Nysier Brooks

SENIOR | CENTER | 6-11 | 245



Philadelphia, Pa. | Cincinnati | Advanced Prep International (Texas)

- 10-Point Games: 14 (13 in 2018-19 at Cincinnati)
- 10-Rebound Games: Six (six in 2018-19 at Cincinnati)
- As big and strong as he is, his greatest attribute is his ability to communicate and make teammates/team better
- Expected to help elevate the Hurricanes on a national level once eligible
- Played against current Miami teammate Keith Stone on 12/9/18 when Brooks was at Cincinnati and Stone was at Florida

As a Junior at Cincinnati (2018-19): Started all 35 games, averaging 8.1 points, 6.3 rebounds and 1.5 blocks in 22.9 minutes ... Ranked among the AAC leaders in blocks (third at 1.5), offensive rebounds (fourth at 2.7) and rebounds (11th at 6.3) ... Posted three double-doubles ... Led the Bearcats in rebounds in 15 games ... Recorded at least two blocks in 17 games ... Scored 17 points on 5-of-8 shooting from the field and 7-of-8 shooting from the free throw line with eight rebounds against South Carolina State (12/22) ... Matched a career high, scoring 17 points on 6-of-8 shooting against UConn (1/12) ... Matched a career high with five blocks against Wichita State (2/17) ... Grabbed a careerhigh 12 rebounds against SMU (2/27) and Memphis (3/2) ... Tallied 16 points on 6-of-8 shooting with six rebounds and two blocks against Houston (3/10) ... Scored a team-high 13 points to go with a game-high nine rebounds against Wichita State (3/16) in the semifinals of the AAC Tournament ... Aided the Bearcats to a 28-7 (14-4 AAC) finish, including winning the AAC Tournament and reaching the NCAA Tournament.

2018-19 (at Cinc	inna		
Opposition	Р	R	/
Ohio State	7	6	(
North Carolina Central		7	
Milwaukee	12	10	(
Western Michigan	15	10	
vs. George Mason	3	3	(
vs. Ole Miss	4	4	
Arkansas-Pine Bluff	6	3	(
at UNLV	9	4	(
Northern Kentucky	10	2	(
Xavier	4	4	(
at Mississippi State	9	8	(
UCLA	14	6	- 3
South Carolina State	17	8	(
Tulane	0	2	
at East Carolina	15	5	(
at Tulsa	2	4	
UConn	17	6	
USF	10	6	
at Wichita State	8	10	(
Tulsa	8	7	(
at Temple	2	6	(
SMU	10	5	
at Memphis	0	5	
at Houston	7	10	(
Wichita State	3	6	(
UCF	9	7	(
at UConn	4	5	(
at SMU	8	12	(
Memphis	13	12	(
at UCF	2	3	(
Houston	16	6	
vs. SMU	7	8	
vs. Wichita State	13	9	(
vs. Houston	2	7	(
vs. Iowa	11	5	(

2017-10 (at Citi	lCIIIIId	u)			2010-11 (at Cii	ICIIIIId	u)	
Opposition `	P	R	Α		Opposition `	Р	R	Α
Savannah State	3	7	0		Brown	1	1	0
Western Carolina	4	8	2		Albany	1	1	-1
Coppin State	2	2	1		vs. Rhode Island	1	0	0
vs. Buffalo	2	2	0		vs. Penn State	0	1	0
vs. Richmond	2	1	0		Samford	10	4	0
vs. Wyoming	2	2	0		Lipscomb	5	0	0
Alabama State	9	1	0		at Iowa State	2	4	0
at Xavier	0	0	0		Bowling Green	6	1	0
vs. Florida	2	2	0		at Butler	0	0	0
Mississippi State	0	1	0		Texas Southern	6	2	0
at UCLA	2	1	0		Farleigh Dickinson	8	3	0
Arkansas-Pine Bluff	7	1	0		Marshall	2	0	0
Cleveland State	8	2	1		at Temple	0	2	0
Memphis	6	3	0		Tulane	5	1	0
at Temple	2	7	0		at Houston	0	1	0
SMU	0	2	0		SMU	0	0	0
at USF	6	2	0		at East Carolina	2	4	0
at UCF	2	0	0		Temple	2	1	0
East Carolina	8	5	1		at Tulane	0	3	1
Temple	0	2	0		Xavier	4	3	0
at Memphis	0	2	0		USF	-	-	-
Houston	6	0	0		at Tulsa	-	-	-
at UConn	0	0	0		UConn	-	-	-
UCF	3	6	0		UCF	8	1	0
at SMU	4	5	1		at SMU	0	0	0
at Houston	0	5	0		at USF	1	1	0
Wichita State	0	0	0		Tulsa	3	2	0
UConn	2	3	1		Memphis	4	2	0
Tulsa	0	0	0		at UCF	2	1	0
at Tulane	4	3	0		Houston	0	2	0
at Wichita State	0	3	0		at UConn	0	0	0
vs. SMU	6	1	0		vs. Tulsa	0	3	0
vs. Memphis	0	0	0		at UConn	3	5	0
vs. Houston	0	1	0		vs. SMU	0	2	0
vs. Georgia State	0	1	1		vs. Kansas State	1	1	0
vs. Nevada	-	-	-		vs. UCLA	2	1	0
				1				

2016-17 (at Cir	ncinna	ti)	
Opposition `	Р	Ŕ	<u>A</u>
Brown	1	1	0
Albany	1	1	1
vs. Rhode Island	1	0	0
vs. Penn State	0	1	0
Samford	10	4	0
Lipscomb	5	0	0
at Iowa State	2	4	0
Bowling Green	6	1	0
at Butler	0	0	0
Texas Southern	6	2	0
Farleigh Dickinson	8	3	0
Marshall	2	0	0
at Temple	0	2	0
Tulane	5	1	0
at Houston	0	1	0
SMU	0	0	0
at East Carolina	2	4	0
Temple	2	1	0
at Tulane	0	3	1
Xavier	4	3	0
USF	-	-	-
at Tulsa	-	-	-
UConn	-	-	-
UCF	8	1	0
at SMU	0	0	0
at USF	1	1	0
Tulsa	3	2	0
Memphis	4	2	0
at UCF	2	1	0
Houston	0	2	0
at UConn	0	0	0
vs. Tulsa	0	3	0
at UConn	3	5	0
vs. SMU	0	2	0

BROOKS CAREER / SEASON HIGHS (Recorded at University of Cincinnati)

Career: 17*, vs. UConn, 1/13/19 Season: 17*, vs. UConn, 1/13/19

N/A Rebounds

Career: 12*, vs. Memphis, 3/3/19 Season: 12*, vs. Memphis, 3/3/19 N/A

Assists

Career: 3, vs. UCLA, 12/20/18 Season: 3, vs. UCLA, 12/20/18 N/A

ACC: Steals

Career: 3, at Tulsa, 1/10/19 Season: 3. at Tulsa, 1/10/19

ACC:

Blocked Shots Career: 5, vs. Wichita State, 2/17/19

Season: 5, vs. Wichita State, 2/17/19 N/A

Field Goals Made

Career: 6*, vs. Houston, 3/10/19 Season: 6*, vs. Houston, 3/10/19

N/A Field Goal Attempts

Career: 12, at SMU, 2/27/19 Season: 12, at SMU, 2/27/19

ACC: N/A Free Throws Made

Career: 7, vs. South Carolina State, 12/22/18 Season: 7, vs. South Carolina State, 12/22/18

ACC: N/A

Free Throw Attempts Career: 9, at East Carolina, 1/5/19 Season: 9, at East Carolina, 1/5/19

N/A

3-Point Field Goals Made

Career: N/A Season: N/A

3-Point Field Goal Attempts

Career: N/A Season: N/A ACC: N/A

Minutes

Career: 36[^], vs. Houston, 3/17/19 Season: 36[^], vs. Houston, 3/17/19

ACC: N/A

* Recorded more than once with most recent listed ^ AAC Tournament

season-high 16 minutes against USF (1/29) ... Grabbed a season-high five rebounds at UConn (3/5) ... Earned the Legion of Excellence award for the highest GPA (3.5) on the men's basketball team ... Cincinnati finished 30-6 (16-2 AAC) and advanced to the second round of the NCAA Tournament High School: Graduated from Advanced Prep International (API) in Dallas ... Tabbed as a three-star prospect by 247Sports, ESPN and Rivals

As a Sophomore at Cincinnati (2017-18): Started two of 35 games played, averaging 2.6 points, 2.3 rebounds and 0.6 blocks in 9.7 minutes .

Pulled down three or more rebounds in 11 games ... Recorded at least one block in 10 conference games ... Blocked two shots each at No. 21

Xavier (12/2), at USF (1/13) and at Wichita State (3/4) ... Scored a season-high nine points on 3-of-3 shooting from the field in 13 minutes against

Alabama State (11/27) ... Netted eight points on 4-of-5 shooting with two rebounds, a block and a steal in 12 minutes against Cleveland State

(12/21) ... Tallied eight points with five rebounds in 11 minutes against ECU (1/20) ... Made his first collegiate start, pulling down a season-best

eight rebounds with four points and two assists in 12 minutes against Western Carolina (11/13) ... Grabbed a team-high seven rebounds at Temple

As a Freshman at Cincinnati (2016-17): Played in 33 games as a reserve, averaging 2.4 points, 1.6 rebounds and 0.7 blocks in 8.5 minutes

... Scored 10 points on 4-of-5 shooting with four rebounds and three blocks against Samford (11/23) ... Had eight points with three rebounds

against Fairleigh Dickinson (12/17) ... Recorded a season-best five blocks with four rebounds at East Carolina (1/15) ... Tallied eight points in a

(1/4) ... Helped the Bearcats go 31-5 (16-2 AAC), sweep the AAC championships and make the NCAA Tournament Round of 32.

... Considered the No. 207 recruit nationally by 247Sports, as well as No. 213 on its composite list ... Averaged eight points, eight rebounds and two blocks in his lone year at API, helping the team go 34-7 and win the league title ... Helped the team finish No. 24 in the USA TODAY Super 25 Expert Rankings, alongside teammate Terrance Ferguson, the No. 21 pick in the 2017 NBA Draft ... Attended Life Center Academy (N.J.) as a

junior, tallying 12 points and eight rebounds per game while playing for the No. 1 pick in the 1989 NBA Draft, Pervis Ellison ... Went to Archbishop Carroll (Pa.) as a sophomore and Imhotep Charter (Pa.) as a freshman, claiming the Class AAA state title at the latter.

Personal: Full name is Nysier Ta-Jhon Brooks ... Goes by Nas ... First name is pronounced Nah-SEER... Born Dec. 5, 1996 ... Parents are John Walter Mitchell and Monique Brooks ... Guardian is James Johns ... Has 10 siblings (two older sisters, three younger sisters and five younger brothers) ... Majoring in criminology with a minor in sociology ... Career goal is to be a children's psychologist ... Enjoys giving back to the youth in his community ... Made the Dean's List in two of his three years at Cincinnati ... Favorite athlete is Russell Westbrook because of his activity on the court and determination to be the best ... Best sports memory is getting a late-game stop at Wichita State in 2018 to clinch the AAC regular season title with the Bearcats ... Chose Miami because he felt it would help him get better on and off the court, as well as allow him to build a resume and gain the tools he needs for the workplace when he is done with basketball ... Committed to Miami over Baylor, Georgia, LSU, Texas Tech, UCLA, Virginia Tech and West Virginia.

CAREER STATISTICS Total							3-Po	int		Free Throws				Rebounds								Scoring				
Year	GP	GS	Min	Avg	FG	FGA	Pct	FG	FGA	Pct	FT	FTA	Pct	Off	Def	Tot	Avg	PF	FO	Ast	TO	Blk	StI	Pts	Avg	
2016-17*	33	0	279	8.5	28	53	.528	0	0	.000	23	40	.575	20	33	53	1.6	55	1	2	19	22	4	79	2.4	
2017-18*	35	2	340	9.7	38	77	.494	0	0	.000	16	29	.552	32	49	81	2.3	54	0	8	22	20	12	92	2.6	
2018-19*	35	35	802	22.9	99	185	.535	0	0	.000	84	133	.632	94	127	221	6.3	114	6	14	31	51	13	282	8.1	
2019-20																										
TOTAL	103	37	1421	13.8	165	315	.524	0	0	.000	123	202	.609	146	355	501	4.9	223	7	24	72	93	29	453	4.4	
* - at University of Cincinnati																										



DENG GAK

22

REDSHIRT SOPHOMORE | FORWARD | 6-10 | 222

Sydney, Australia | Blair Academy (N.J.)

- Coming back from a serious left knee injury that needed surgery
- Height and length are exactly what Miami needs to protect the rim when the defense breaks down
- Offensive game is steadily improving

As a Redshirt Freshman (2018-19): Played in eight games, including making one start ... Suffered season-ending left knee injury on Dec. 1 against Yale ... Played at least 11 minutes off the bench in each of his eight games ... Recorded six rebounds and three blocks in 14 minutes of action in his Miami debut against Lehigh (11/9) ... Scored first college points in win over Stephen F. Austin (11/13) ... Made first college start against Yale (12/1), scored five points in season-high 19 minutes.

2019-20				2018-19		
Opposition	Р	R	A	Opposition P	R	Α
Louisville	-	-	-	Lehigh 0	6	1
Florida Atlantic	-	-	-	Stephen F. Austin 2		- 1
at UCF	-	-	-	Bethune-Cookman 2		0
Quinnipiac	-	-	-	vs. La Salle 4		1
vs. Missouri State	-	-	-	vs. Fresno State 2		1
vs. TBD	-	-	-	vs. Seton Hall 4	0	0
vs. TBD	-	-	-	Rutgers 1		1
at Illinois	-	-	-	vs. Yale 5	3	0
Alabama A&M	-	-	-	at Penn -	-	-
vs. Temple	-	-	-	Houston Baptist -	-	-
Coppin State	-	-	-	Florida Atlantic -	-	-
at Clemson	-	-	-	Campbell -	-	-
Duke		-	-	NC State -	-	-
at Louisville	-	-	-	at Louisville -	-	-
Pittsburgh	-	-	-	at Florida State -	-	-
at NC State	-	-	-	Wake Forest -	-	-
lorida State	-	-	-	North Carolina -	-	-
at Duke	-	-	-	at Syracuse -	-	-
at North Carolina	-	-	-	Florida State -	-	-
/irginia Tech	-	-	-		-	
at Pittsburgh	-	-	-	at Virginia -	-	-
VC State	-	-	-	Notre Dame -	-	-
at Florida State	-	-	-	at North Carolina -	-	-
Boston College	-	-	-	Clemson -	-	-
Wake Forest	-	-	-	at Boston College -	-	-
at Virginia Tech	-	-	-	Georgia Tech -	-	-
at Notre Dame	-	-	-	at Wake Forest -	-	-
at Georgia Tech	-	-	-	at Duke -	-	-
√irginia	-	-	-	Pittsburgh -	-	-
Syracuse	-	-	-	at Virginia Tech -	-	-
				vs. Wake Forest -	-	-
				vs. Virginia Tech -	-	-

GAK CAREER / SEASON HIGHS Career: 5~, vs. Yale, 12/1/18 Season: 5~, vs. Yale, 12/1/18 ACC: N/A Rebounds Career: 7~, vs. La Salle, 11/25/18 Season: 7~, vs. La Salle, 11/25/18 N/Á Assists Career: 1*, vs. Rutgers, 11/28/18 Season: 1*, vs. Rutgers, 11/28/18 N/A Steals Career: 1, vs. Stephen F. Austin, 1/13/18 Season: 1, vs. Stephen F. Austin, 1/13/18 N/A Blocked Shots Career: 3, vs. Lehigh, 11/9/18 Season: 3, vs. Lehigh, 11/9/18 N/A Field Goals Made Career: 6*, vs. Houston, 3/10/19 Season: 6*, vs. Houston, 3/10/19 ACC: N/A Field Goal Attempts Career: 6, vs. Stephen F. Austin, 1/13/18 Season: 6, vs. Stephen F. Austin, 1/13/18 ACC: N/A Free Throws Made Career: 3~, vs. Yale, 12/1/18 Season: 3~, vs. Yale, 12/1/18 ACC: N/A Free Throw Attempts Career: 4~, vs. Yale, 12/1/18 Season: 4~, vs. Yale, 12/1/18 ACC: N/A 3-Point Field Goals Made Career: N/A Season: N/A N/A 3-Point Field Goal Attempts Career: 1, vs. Lehigh, 11/9/18 Season: 1, vs. Lehigh, 11/9/18 N/A Minutes Career: 19~, vs. Yale, 12/1/18 Season: 19~, vs. Yale, 12/1/18 N/A ACC:

* Recorded more than once with most recent listed ~ Regular season game at neutral site

As a Freshman (2017-18): Redshirted and did not compete.

High School: 2017 Jordan Brand Classic Regional Team ... Ranked No. 91 nationally by ESPN, including No. 16 among power forwards and first in New Jersey ... Joined current Hurricane Dejan Vasiljevic on the Australian U19 team, averaging 4.0 points, 4.1 rebounds and 0.7 blocks for the Emus at the 2015 FIBA World Championship ... Played high school basketball at Australia's Centre of Excellence before attending Blair Academy in New Jersey ... Other Blair grads include NBA players Luol Deng, Charlie Villanueva and Royal Ivey ... Played on the AAU circuit for the PSA Cardinals ... Pangos All-American Camp Top 30 Cream of the Crop Game ... A long shot blocker who protects the rim with his 7-foot-5-inch wingspan ... A versatile big man who can run the floor and hit the mid-range jump shot ... Chose Miami over Connecticut, Florida and Kansas.

Personal: Born in Cairo, then moved to the South Sudan (of Dinka descent) before ultimately landing in Sydney ... Older brother, Gorjok, plays basketball at Florida ...

Moved to New Jersey in the fall of 2015 to begin his career at Blair Academy ... Majoring in sociology with a minor in sport administration.

CAREER	CAREER STATISTICS					Total			3-Point						Rebounds								Scoring			
Year	GP	GS	Min	Avg	FG	FGA	Pct	FG	FGA	Pct	FT	FTA	Pct	Off	Def	Tot	Avg	PF	FΟ	Ast	TO	Blk	StI	Pts	Avg	
2017-18	DN	P																								
2018-19	8	1	117	14.6	8	24	.333	0	1	.000	4	10	.400	16	17	33	4.1	15	0	5	3	9	1	20	2.5	
2019-20																										
TOTAL	8	1	117	14.6	8	24	.333	0	1	.000	4	10	.400	16	17	33	4.1	15	0	5	3	9	1	20	2.5	





FILIPPOS GKOGKOS

#13

FRESHMAN | GUARD | 6-3 | 193

Athens, Greece | International School of Bucharest (Romania)

- A brilliant student who has added an energetic personality to the team
- Solid shooter and ball-handler

High School: Graduated from the International School of Bucharest in Romania ... Played for Ka Sam Basketball Club ... Aided his team to a third-place finish in the Romanian Basketball Federation tournament in 2019 ... Ranked as a top-five player in the league after averaging 23 points, 12 rebounds and four assists per game ... Helped his team finish second in 2018 after tallying 20 points, 11 boards and five assists per contest ... Finished in fourth place in Romania in 2017 and took second in 2016 ... Competed in national and international fencing tournaments, including winning the Romanian U16 title in 2017 and U17 crown in 2018, as well as the Greek U20 championship in 2018 ... High school prefect and high honors receipt for his academic success.

2019-20 Opposition	P	R	
Louisville	<u> </u>	ĸ	<u>A</u>
Florida Atlantic		-	-
at UCF		-	-
Quinnipiac		-	-
vs. Missouri State			
vs. TBD			
vs. TBD			
at Illinois			
Alabama A&M			
vs. Temple			
Coppin State			
at Clemson			
Duke	_	_	
at Louisville	_	_	
Pittsburgh	_	_	
at NC State	_	_	
Florida State	_	_	
at Duke	_	_	
at North Carolina	_	_	
Virginia Tech	_	_	
at Pittsburgh	_	_	
NC State	_	_	
at Florida State	_	_	
Boston College	_	_	
Wake Forest	_	_	
at Virginia Tech	_	_	
at Notre Dame	_	_	-
at Georgia Tech			
Virginia			
Syracuse			
-,			

Personal: Full name is Filippos Gkogkos ... Name is pronounced Fill-EEP-Ose GO-Gose ... Goes by Filip ... Born June 16, 2001 ... Parents are Anargyros Gkogkos and Theano Milla ... Father is a business executive and mother owns a company ... Has an older brother, Alexandros ... Intends to major in finance ... Favorite athlete is LeBron James because of his athletic ability, accomplishments, community involvement and personality ... Best sports memory is winning the Romanian national title in 2015, the year before starting high school ... Chose Miami because of its great business school, receiving an academic scholarship and the opportunities the University provides ... Also considered attending Drexel, Hofstra, North Carolina and San Diego.

GKOGKOS CAREER / SEASON HIGHS
Points
Career: N/A
Season: N/A
ACC: N/A
Rebounds
Career: N/A
Season: N/A
ACC: N/A
Assists
Career: N/A
Season: N/A
ACC: N/A
Steals
Career: N/A
Season: N/A
ACC: N/A
Blocked Shots
Career: N/A
Season: N/A
ACC: N/A
Field Goals Made
Career: N/A
Season: N/A
ACC: N/A
Field Goal Attempts
Career: N/A
Season: N/A
ACC: N/A
Free Throws Made
Career: N/A
Season: N/A
ACC: N/A
Free Throw Attempts
Career: N/A
Season: N/A
ACC: N/A
3-Point Field Goals Made
Career: N/A
Season: N/A
ACC: N/A
3-Point Field Goal Attempts
Career: N/A
Season: N/A
ACC: N/A
Minutes
Career: N/A
Season: N/A
ACC: N/A
AUU. IN/A





WILLIE HERENTON

JUNIOR | GUARD | 6-1 | 173

Lincolnshire, III. | Adlai Stevenson

- Has created a solid role within the program
- Terrific practice player who may earn some playing time because of his tenacious defense and 3-point shooting ability
- Wore No. 2 as a sophomore in 2018-19

As a Sophomore (2018-19): Joined team as walkseason on Jan. 18 ... Played in 16 games, including 11 Syracuse (1/24), Boston College (2/17) and Duke (3/2) ... Saw his first playing time in final minute of season

Opposition Louisville Florida Atlantic Opposition at UCF Bethune-Cookman at UCF Quinnipiac vs. Missouri State vs. TBD vs. TBD at Illinois Alabama A&M vs. La Salle
vs. Fresno State
vs. Seton Hall
Rutgers
vs. Yale
at Penn
Houston Bantist vs. Temple Houston Baptist Coppin State at Clemson Duke Florida Atlantic Campbell NC State at Louisville at Louisville at Florida State Wake Forest North Carolina Florida State at Duke at Syracuse Florida State Virginia Tech at North Carolina Virginia Tech at Pittsburgh at Virginia NC State at Florida State Boston College Notre Dame at North Carolina Clemson at Boston College Wake Forest at Virginia Tech at Notre Dame at Georgia Tech Georgia Tech at Wake Forest at Duke Virginia Syracuse Pittsburgh vs. Virginia Tech

HERENTON CAREER / SEASON HIGHS 5~, vs. La Salle, 11/22/18 Season: 5~, vs. La Salle, 11/22/18 ACC: 3, at Duke, 3/2/19 Rebounds Career: 1+*, vs. Virginia Tech, 3/13/19 Season: 1+*, vs. Virginia Tech, 3/13/19 1, vs. Georgia Tech, 2/23/19 Assists Career: N/A Season: N/A ACC: Steals Career: N/A Season: N/A ACC: **Blocked Shots** Career: N/A Season: N/A ACC: N/A Field Goals Made Career: 1*, at Duke, 3/2/19 Season: 1*, at Duke, 3/2/19 ACC: 1*, at Duke, 3/2/19 Field Goal Attempts Career: 3+*, vs. Virginia Tech, 3/13/19 Season: 3+*, vs. Virginia Tech, 3/13/19 ACC: 2, at Boston College, 2/17/19

Free Throws Made Career: 2~, vs. La Salle, 11/22/18 Season: 2~, vs. La Salle, 11/22/18 ACC: N/A

Career: 2~, vs. La Salle, 11/22/18

Free Throw Attempts

0

0

0

0

0 1 0

Season: 2~, vs. La Salle, 11/22/18 N/A 3-Point Field Goals Made

Career: 1*, at Duke, 3/2/19 Season: 1*, at Duke, 3/2/19 1*, at Duke, 3/2/19 3-Point Field Goal Attempts

Career: 1+*, vs. Virginia Tech, 3/13/19 Season: 1+*, vs. Virginia Tech, 3/13/19 1*, at Virginia Tech, 3/8/19 Minutes

Career: 4, at Boston College, 2/17/19 Season: 4, at Boston College, 2/17/19 4, at Boston College, 2/17/19

- * Recorded more than once with most recent listed
- + ACC Tournament
- ~ Regular season game at neutral site

on, but was awarded scholarship for remainder of in conference action ... Hit 3-pointers in ACC play at opener against Lehigh (11/9) ... Scored first five Miami points against La Salle (11/22) ... Played two minutes, including final minute of first half, at Louisville (1/6) ... Played season-high four minutes at Boston College (2/17).

High School: Graduated from Adlai Stevenson High School ... Named First Team All-Area and First Team All-Conference by the *Daily Herald* in 2017 ... Finished as one of the top 10 scorers in Stevenson history despite only playing one year as a full-time starter (2016-17) ... Averaged 17.2 ppg during his senior season, including 19.8 ppg during conference play ... Also averaged 1.8 spg ... Shot 51.0 percent from the field and 80.0 percent at the charity stripe during his senior campaign ... Went to Whitney Young Magnet High School in Chicago his first two years of high school ... Once named Prep Hoops Player of the Week for Illinois ... Played in every AAU Basketball National since the second grade ... Was home schooled up until high school.

Personal: Parents are Rodney and Andrea Herenton, both of whom attended Harvard University ... Has two brothers, Rodney and Samuel ... Rodney is a senior on the Stanford basketball team ... Enjoys international travel and entrepreneurialism ... Chose the University of Miami because it is his dream school ... Majoring in economics with a minor

in marketing ... Named after his grandfather, Dr. Willie Herenton, who was a five-time Golden Glove Boxing Champion and and whose jersey is retired at Lemoyne-Owen College ... His grandfather is the longest tenured mayor in Tennessee history and the first African-American mayor in the state of Tennessee.

CAREER	CAREER STATISTICS Year GP GS Min 2018-19 16 0 30				Total			3-Po	int		Free	Throws	5		Rebo	ounds							Scor	ring	
Year	GP	GS	Min	Avg	FG	FGA	Pct	FG	FGA	Pct	FT	FTA	Pct	Off	Def	Tot	Avg	PF	FO	Ast	TO	Blk	StI	Pts	Avg
2018-19	16	0	30	1.9	4	11	.364	4	8	.500	2	2	1.000	1	1	2	0.1	2	0	0	0	0	0	14	0.9
2019-20	-																								
TOTAL	16	0	30	1.9	4	11	.364	4	8	.500	2	2	1.000	1	1	2	0.1	2	0	0	0	0	0	14	0.9



CHRIS LYKES

JUNIOR | GUARD | 5-7 | 165



Mitchellville, Md. | Gonzaga College HS (D.C.)

- 20-Point Games: 10 (10 in 2018-19)
- 10-Point Games: 43 (27 in 2018-19)
- Five-Assist Games: 12 (six in 2018-19)
- An offensive dynamo with the ability to get in the paint repeatedly against anybody
- Expected to be one of the top scorers in the ACC, but for the Hurricanes to excel, needs to distribute and make others
- Wore No. 2 as a freshman in 2017-18
- Fourth player in Miami history to garner Preseason All-ACC honors, joining Jack McClinton (2008-09), Malcolm Grant (2011-12) and Bruce Brown, Jr. (2017-18)
- Second-leading returning scorer in the ACC (16.2 ppg)
- Placed No. 12 nationally in 2018-19 among players under 6-foot, including second among players in a high-major league (ACC, BIG EAST, Big 12, Big Ten, Pac-12 and SEC)
- Shortest of the 13 recruited scholarship players at a highmajor program this season

As a Junior (2019-20): Preseason Second Team All-ACC

As a Sophomore (2018-19): All-ACC Academic Team

Played and started in all 32 games ... Ranked ninth in ACC in overall scoring (16.2) and eighth in league play (15.9) ... was fifth in conference in free-throw shooting in ACC play at 80.8

percent (63-78) ... Racked up 10 games of 20 or more points, including six in conference

2019-20 Opposition Louisville Florida Atlantic at UCF at UCF Quinnipiac vs. Missouri State vs. TBD vs. TBD at Illinois Alabama A&M vs. Temple Coppin State at Clemson Duke at Louisville Pittsburgh at NC State Florida State at Duke at North Carolina Virginia Tech at Pittsburgh NC State at Florida State Boston College Wake Forest at Virginia Tech at Notre Dame at Georgia Tech

<u>Opposition</u>	P	R	<u>A</u>	Opp
Lehigh	22	5	4	Gard
Stephen F. Austin	20	2	6	Navy
Bethune-Cookman	21	2	6	Flori
vs. La Salle	18	1	0	vs. L
vs. Fresno State	17	5	2	North
vs. Seton Hall	18	4	2	at Mi
Rutgers	8	2	4	vs. P
vs. Yale	12	0	3	Bosto
at Penn	16	4	5	at Ge
Houston Baptist	14	5	4	at Ha
Florida Atlantic	12	1	7	vs. N
Campbell	21	2	2	vs. N
NC State	28	0	2	at Pit
at Louisville	18	4	4	at Ge
at Florida State	17	3	2	Florid
Wake Forest	25	2	4	at Cl
North Carolina	20	3	6	Duke
at Syracuse	8	3	2	at NO
Florida State	1	2	2	Louis
Virginia Tech	19	0	4	at Flo
at Virginia	16	4	1	Pittsl
Notre Dame	11	3	1	at Vii
at North Carolina	27	2	4	Wake
Clemson	21	4	2	at Bo
at Boston College	10	2	4	Virgi
Georgia Tech	11	2	0	Syra
at Wake Forest	26	4	1	at No
at Duke	4	3	2	Bosto
Pittsburgh	8	2	3	at No
at Virginia Tech	16	3	9	Virgi
vs. Wake Forest	13	5	4	vs. N
vs. Virginia Tech	19	2	1	vs. L

2018-19

	2017-18			
<u>A</u>	Opposition	Р	R	<u>A</u>
4	Gardner-Webb	3	1	1
6	Navy	8	1	2
6	Florida A&M	13	1	4
0	vs. La Salle	0	1	0
2	North Florida	10	0	4
2 2 4 3 5	at Minnesota	10		0
4	vs. Princeton	5	1	2
3	Boston University	8	0	0
5	at George Washington		0	1
4	at Hawai'i	7	5	0
7 2 2 4 2 4	vs. New Mexico State	1	1	0
2	vs. Middle Tennessee	8	0	2
2	at Pittsburgh	10	1	0
4	at Georgia Tech	8	0	5
2	Florida State	18	1	2
4	at Clemson	13	1	1
6	Duke	13		2
2	at NC State	6	2	
6 2 2 4	Louisville	9	0	4
4	at Florida State	0	0	5
1	Pittsburgh	13	3	5
1	at Virginia Tech	6	2	0
4	Wake Forest	13		5
2	at Boston College	16		2
4	Virginia	19	1	1
0	Syracuse	14	0	4
1	at Notre Dame	9	1	1
2	Boston College	15	0	3
3	at North Carolina	18	1	4
9	Virginia Tech	15	1	7
4	vs. North Carolina	6	1	1
1	vs. Loyola Chicago	10	6	2

LYKES CAREER / SEASON HIGHS

Points

Career: 28, vs. NC State, 1/3/19 Season: 28, vs. NC State, 1/3/19 ACC: 28, vs. NC State, 1/3/19

Rebounds

Career: 6!, vs. Loyola Chicago, 3/15/18 Season: 5*, vs. Houston Baptist, 12/19/18 4*, at Wake Forest, 2/26/19

Assists

Career: 9, at Virginia Tech, 3/8/19 Season: 9, at Virginia Tech, 3/8/19 9, at Virginia Tech, 3/8/19

Steals

Career: 3*, at Virginia Tech, 3/8/19 Season: 3*, at Virginia Tech, 3/8/19 3, at Virginia Tech, 3/8/19

Blocked Shots

Career: 1*, at Syracuse, 1/24/19 Season: 1, at Syracuse, 1/24/19 ACC: 1*, at Syracuse, 1/24/19 Field Goals Made

Career: 10*, at North Carolina, 2/9/19 Season: 10*, at North Carolina, 2/9/19 ACC: 10*, at North Carolina, 2/9/19

Field Goal Attempts

Career: 23, at North Carolina, 2/9/19 Season: 23, at North Carolina, 2/9/19 ACC: 23, at North Carolina, 2/9/19

Free Throws Made

Career: 14, vs. Wake Forest, 1/12/19 Season: 14, vs. Wake Forest, 1/12/19 ACC: 14, vs. Wake Forest, 1/12/19

Free Throw Attempts

Career: 14, vs. Wake Forest, 1/12/19 Season: 14, vs. Wake Forest, 1/12/19

14, vs. Wake Forest, 1/12/19 3-Point Field Goals Made

Career: 6, at Wake Forest, 2/26/19 Season: 6, at Wake Forest, 2/26/19 6, at Wake Forest, 2/26/19

3-Point Field Goal Attempts Career: 11, at North Carolina, 2/9/19 Season: 11, at North Carolina, 2/9/19

11, at North Carolina, 2/9/19

Minutes Career: 41, at North Carolina, 2/9/19 Season: 41, at North Carolina, 2/9/19 41, at North Carolina, 2/9/19

Recorded more than once with most recent listed ! NCAA Tournament

action ... Scored in double figures in all but five games and 16 or more points in 20 games ... Upped his scoring average by 6.6 ppg (9.6 to 16.2), which was third highest among ACC players ... Played at least 30 minutes in 26 of 32 games ... Ranked No. 14 in ACC in minutes per game (33.8) and No. 16 in league-only action (34.8) ... Ranked fifth in ACC in free-throw shooting in conference games (63-78, 80.8 percent) ... First Miami player to record three straight 20-point efforts since Shane Larkin put up 20 or more points in consecutive games in 2013 ... Scored 20 or more points in each of the first three games this season, becoming first UM player since Joe Wylie in 1989 to do so ... Scored 22 points and also played then-career-best 39 minutes in season opener against Lehigh (11/9) ... Averaged 17.7 ppg in three games at Wooden Legacy ... Scored career-high 28 points on 10-of-15 shooting in ACC opener against NC State (1/3) ... Scored 25 points against Wake Forest (1/12), including 14-of-14 from free-throw line which is second-best FT performance in program history (Jack McClinton, 16-16 vs. NC State, March 7, 2009) ... Recorded 27 points in career-high 41 minutes at North Carolina (2/9), including 19 points in second half and overtime ... Scored 21 points in win over Clemson (2/13) ... Scored 26 points and hit career-high six 3-pointers at Wake Forest (2/26) ... Had streak of 21 straight made free throws snapped against Florida State (1/27) ... Scored 16 points and dished out career-high nine assists at Virginia Tech (3/8) ... Totaled 19 points and hit 3-pointers against Virginia Tech in ACC Tournament (3/13).

As a Freshman (2017-18): All-ACC Academic Team ... ACC Rookie of the Week (1/8)

Played in all 32 games, with 10 starts ... Averaged 9.6 points and 2.3 assists per game ... Shot 72 percent (59-82) from free-throw line ... Averaged 11.9 points per game in ACC play (second on team) ... Scored in double figures in 12 ACC games, including eight of last 10 in regular season ... Averaged team-high 12.8 points per game in the 12 games after Bruce Brown Jr.'s injury ... Averaged 12.1 ppg in his 10 starts ... Hit at least one 3-pointer in 26 of 32 games, including two or more in 17 contests ... Hit a 3-pointer and played 18 minutes in college debut against Gardner-Webb (11/10) ... Scored 13 points and dished out four assists in win over Florida A&M (11/16) ... Scored 10 points and added three steals in win at No. 12 Minnesota (11/29) ... Recorded 10 points (2-3 3FG) in ACC opener at Pitt (12/30) ... Scored eight points and handed out five assists at Georgia Tech (1/3) ... Recorded 18 points on 6-of-10 shooting in 25 minutes in win over Florida State (1/7) ... Named ACC Rookie of Week on Jan. 8 after GT/FSU performances ... Scored 13 points (3-5 3FG) at Clemson (1/13) ... Made first college start at NC State (1/21) ... Started and played season-high 33 minutes against Pitt, scoring 13 points and dishing out five assists (1/31) ... Scored 16 points at Boston College (2/10) ... Scored career-high 19 points (17 in second half) against Virginia (2/13) ... Scored 15 points, including 11 in the game's final four minutes, in comeback win over Boston College (2/24) ... Recorded team-high 18 points, including four 3-pointers, in victory at UNC (2/27) ... Scored 15 points and dished out season-high seven assists against Virginia Tech (3/3); hit go-ahead free throw with three seconds remaining.

High School: 2017 Jordan Brand Classic Regional Team ... Ranked No. 45 in the ESPN Top 100, No. 12 at his position and first in Maryland ... 2017 All-Met Player of the Year ... 2017 DC State Athletic Association MVP... 2016 Washington, D.C. Gatorade Player of the Year ... 2017 American Family Insurance third team ALL-USA Boys Basketball Team ... 2017 Max Preps All-American, fifth team ... Two-time Washington Catholic Athletic Conference (WCAC) Player of the Year ... As a senior, set school's career scoring record with 2,266 points ... Won 2017 Triple Crown of WCAC Championship, DC State Athletic Association (DCSAA) Championship and Alhambra Catholic Invitational Tournament ... Also won Gonzaga D.C. Classic and took third at Les Schwab Invitational (Ore.) ... Eagles finished No. 1 in D.C. area, according to The Washington Post final rankings ... Averaged 17.6 points, 4.2 assists and 2.9 rebounds while leading Gonzaga to a 32-5 overall and 15-3 region record ... As a junior, averaged 22.0 points, 4.3 assists, 3.7 rebounds and 2.7 steals. Knocked down 47.3 percent of shots from three and hit 74.9 percent at the line ... Led Eagles (24-10) to the semifinals in both the WCAC and DCSAA ... As a sophomore won the WCAC Championship ... Skilled ball-handler with a dynamic combination of quickness and shooting ability who can finish in traffic with contact or hit long-range threes ... Played AAU ball for Team Takeover on the EYBL circuit ... Chose Miami over offers from Villanova, Georgetown, Notre Dame and Stanford.

Personal: Born July 22, 1998, in Mitchellville, Md. ... Parents are Marvin and Vanessa Lykes ... Sport administration major with a marketing minor ... Has donated his time as a youth basketball instructor, as well as volunteering both at his church and the National Foundation for Cancer Research as a peer tutor.

CAREER	STAT	ISTIC	cs		Total			3-Po	int		Free	Throws	5		Rebo	unds							Scori	ing	
Year	GP	GS	Min	Avg	FG	FGA	Pct	FG	FGA	Pct	FT	FTA	Pct	Off	Def	Tot	Avg	PF	FO	Ast	TO	Blk	StI	Pts	Avg
2017-18	32	10	690	21.6	100	249	.402	48	139	.345	59	82	.720	3	36	39	1.2	70	0	75	58	1	25	307	9.6
2018-19	32	32	1082	33.8	171	421	.406	61	192	.318	114	146	.781	14	72	86	2.7	72	0	103	93	1	43	517	16.2
2019-20																									
TOTAL	64	42	1772	27.7	271	670	.404	109	331	.329	173	228	.759	17	108	125	2.0	142	0	178	151	2	68	824	12.9



KAMERON McGusty

REDSHIRT JUNIOR | GUARD | 6-5 | 192

Katy, Texas | Oklahoma | Sunrise Christian Academy (Kan.)

- 20-Point Games: Six (two in 2017-18 at Oklahoma)
- 10-Point Games: 28 (nine in 2017-18 at Oklahoma)
- Multi-dimensional offensive player adds experience to the backcourt
- Improved his strength, ball handling and 3-point shooting while redshirting in 2018-19
- A quality complement to Chris Lykes and DJ Vasiljevic who should be able to help bring out the best in them
- Wore No. 20 both years at Oklahoma
- Played against current Miami teammate Keith Stone on 1/28/17 when McGusty was at Oklahoma and Stone was at Florida

As a Junior (2018-19): Transferred from the University of Oklahoma ... Sat out season in accordance with NCAA transfer rules.

As a Sophomore at the University of Oklahoma (2017-18): Preseason All-Big 12 Team Honorable

Played in 32 games, making eight starts ... Averaged 8.0 points per game in 18.5 minutes per game ... Shot 42.3 percent from field, 33.3 percent from 3-point range

2019-20 Opposition Louisville Florida Atlantic at UCF at UCF Quinnipiac vs. Missouri State vs. TBD vs. TBD at Illinois Alabama A&M vs. Temple Coppin State at Clemson Duke at Louisville Pittsburgh at NC State Florida State at Duke at North Carolina Virginia Tech at Pittsburgh NC State at Florida State Boston College Wake Forest at Virginia Tech at Notre Dame at Georgia Tech

2017-18 (at Ok	lahom		
Opposition `	P	R	Α
Omaha	9	3	0
Ball State	8	3	1
vs. Arkansas	7	2	1
vs. Portland	7	2	2
vs. Oregon	5	0	0
North Texas	6	2	1
UTSA	3	4	0
vs. USC	8	1	1
at Wichita State	13	1	0
Northwestern State	15	6	0
Northwestern	11	2	0
at TCU	22	2	0
Oklahoma State	15	2	1
at West Virginia	10	4	1
Texas Tech	5	4	0
TCU	3	0	0
at Kansas State	0	1	0
at Oklahoma State	5	2	0
Kansas	5	1	0
at Alabama	3	2	0
Baylor	5	2	0
at Texas	4	1	0
West Virginia	0	0	0
at Iowa State	0	0	0
at Texas Tech	13	1	0
Texas	9	0	0
at Kansas	22	3	0
Kansas State	4	2	0
at Baylor	6	4	1
Iowa State	18	2	0
vs. Oklahoma State	6	2	0
vs. Rhode Island	9	1	2

2016-17 (at O	kianom	a)	
Opposition	P	<u>R</u>	<u>A</u>
Northwestern State	3	1	0
vs. Tulane	4	2	2
vs. Northern Iowa	3	1	0
vs. Clemson	14	1	0
Abilene Christian	6	2	3
Northern Colorado	6	3	1
at Wisconsin	11	1	0
Oral Roberts	8	3	2
Wichita State	0	0	0
Memphis	0	0	1
vs. Auburn	4	2	1
Baylor	9	2	0
at TCU	11	3	3
at Kansas State	20	1	0
Kansas	13	1	1
Texas Tech	10	2	1
at West Virginia	17	5	1
Iowa State	19	2	0
at Texas	21	1	1
Florida	10	2	0
Oklahoma State	22	4	2
at Texas Tech	16	3	1
West Virginia	11	3	1
at Iowa State	13	3	0
Texas	11	2	1
at Oklahoma State	10	2	1
at Baylor	13	1	2
Kansas State	7	4	0
at Kansas	14	2	0
TCU	22	1	0
vs. TCU	9	7	1

and 75.0 percent from free-throw line ... Averaged 8.1 points and shot 40.0 percent

(20-50) from 3-point range in Big 12 play ... Had nine games of double-digit scoring, including two games with 20-plus points ... Shot 4-of-6 from the field to score nine points against Omaha (11/12) ... Sunk a pair of 3-pointers and scored eight points against USC (12/8) ... Led Oklahoma reserves with a then-season-high 13 points at Wichita State (12/16), making 3-of-6 attempts from behind the arc ... Produced a career-high-tying 22 points against TCU (12/30) ... Came off bench to shoot 3-of-3 from deep and score 13 points at Texas Tech (2/13) ... Tied his career high with 22 points at Kansas (2/19) ... Scored 18 points with 4-of-7 3-point shooting against lowa State (3/2) Started and scored nine points in the NCAA Tournament Round of 64 against Rhode Island (3/15).

As a Freshman at the University of Oklahoma (2016-17): All Big-12 Team Honorable Mention ... Big 12 All-Newcomer Team ... Big 12 Newcomer of the Week (3/5)

Played in all 31 games with 17 starts ... Averaged 10.9 points and 2.2 rebounds in 24.9 minutes ... Shot 43.0 percent from the field, 35.2 percent from 3-point range and 77.8 percent from the line ... During conference play, led the Sooners with 14.4 points (No. 12 in Big 12), 2.3 rebounds and 1.0 steal in 30.7 minutes per game ... Shot 30-of-79 (38.0 percent) from 3-point range in Big 12 games (No. 11 in Big 12) ... First Oklahoma freshman to earn All-Big 12 honors and All-Newcomer status since Tommy Mason-Griffin in 2009-10 ... Finished third in conference scoring among freshmen ... Had a double-figure scoring streak of 15 consecutive outings (Jan. 3-Feb. 21), the longest streak by a Sooner freshman since Jeff Webster (22) in 1990-91 and longest by any Big 12 freshman on the season ... Shot 4-of-4 from the field to score 11 points in first true road game at Wisconsin (12/3) ... Logged 20 points, shooting 5-of-9 from the field and 2-of-3 from 3-point range while making 8-of-9 foul shots, against Kansas State (1/7) ... Made his starting debut versus Kansas (1/10), scoring a team-best 13 points ... Notched 17 points at seventh-ranked West Virginia (1/18) ... Tallied 21 points at Texas (1/23) ... Posted 19 points against lowa State (1/21) ... Recorded a career-high 22 points against Oklahoma State (1/30) ... Scored 14 points against Kansas (2/27) ... Tied a career best with 22 points versus TCU (3/4).

High School: Graduated from Sunrise Christian Academy (Kan.) ... Consensus four-star, top-55 recruit ... Ranked as the No. 46 prospect, including the No. 10 shooting guard, by ESPN ... Tabbed as the No. 47 overall player, including seventh among shooting guards, by 247Sports, which placed him No. 41 on its composite list ... Listed as the nation's No. 51 recruit by Rivals ... Attended Seven Lakes High

School (Texas) the first three years of his high school tenure ... Averaging 22 points, five rebounds and three rebounds as a junior, winning district offensive player of the year honors and helping team reach the third round of the state playoffs ... Became the first player in his district to win MVP as a sophomore after leading Seven Lakes to a perfect 14-0 mark in district play ... NBA standout Buddy Hield and former Miami basketball player Raphael Akpjeiori also attended Sunrise Christian Academy.

Personal: Full name is Kameron Alexander McGusty ... Goes by Kam ... Born Sept. 9, 1997 ... Parents are Kerol McGusty and Julie Winn ... Father played basketball at Stephen F. Austin ... Mother is a talent acquisition manager ... Has a younger half-sister, Kylie, a younger stepsister, Jayden, and a younger stepbrother, Jackson ... Majoring in sport administration with a minor in sociology ... Favorite athlete is LeBron James because of his influence ... Chose Miami because of the opportunity to play and accomplish his goals ... Committed to Miami over Houston and Virginia Tech.

CAREER	STAT	ISTIC	cs		Tota			3-Pc	int		Free	Throws	S		Rebo	unds							Scor	ing	
Year	GP	GS	Min	Avg	FG	FGA	Pct	FG	FGA	Pct	FT	FTA	Pct	Off	Def	Tot	Avg	PF	FO	Ast	TO	Blk	StI	Pts	Avg
2016-17*	31	17	771	24.9	125	291	.430	38	108	.352	49	63	.778	12	55	67	2.2	41	0	27	48	8	24	337	10.9
2017-18*	32	8	592	18.5	90	213	.423	34	102	.333	42	56	.750	12	50	62	1.9	34	0	11	26	1	11	256	8.0
2018-19	DNI	P																							
2019-20																									
TOTAL	63	25	1363	21.6	215	504	.427	72	210	.343	91	119	.764	24	105	129	2.0	75	0	38	74	9	35	593	9.4
* - at Univ	/ersit	y of C	Oklahoi	ma																					

McGUSTY CAREER / SEASON HIGHS (Recorded at University of Oklahoma)

22*, at Kansas, 2/19/18 Career:

Season: N/A N/A Rebounds

Career: 7[^], vs. TCU, 3/8/17

Season: N/A ACC: N/A Assists

Career: 3*, at TCU, 1/3/17

Season: N/A ACC: N/A Steals

Career: 5, vs. Texas, 2/14/17

Season: N/A N/A ACC: **Blocked Shots**

Career: 2, vs. Northern Colorado, 11/29/16

Season: N/A N/A Field Goals Made

Career: 9*, at Kansas, 2/9/18

Season: N/A N/A

Field Goal Attempts Career: 17, at Kansas, 2/27/17

Season: N/A ACC: N/A Free Throws Made

Career: 8, at Kansas State, 1/7/17

Season: N/A ACC:

Free Throw Attempts

Career: 9, at Kansas State, 1/7/17

Season: N/A

3-Point Field Goals Made

Career: 4*, vs. Iowa State, 3/2/18 Season: N/A

ACC:

3-Point Field Goal Attempts Career: 8. at Kansas, 2/9/18

Season: N/A ACC: N/A Minutes

Career: 44, vs. Iowa State, 1/21/17

Season: N/A ACC:

^{*} Recorded more than once with most recent listed

[^] Big 12 Tournament





RODNEY MILLER, JR.

#14

MILLER, JR. CAREER / SEASON HIGHS

Career: 5, vs. Western Carolina, 11/11/16

2*, vs. Virginia Tech, 3/3/18

3, at Virginia Tech, 2/3/18

Career: 3*, at Virginia Tech, 2/3/18

Season: N/A ACC: 2*, v

Rebounds

Season: N/A

Assists

REDSHIRT JUNIOR | CENTER | 7-0 | 238

Laurelton, N.Y. | Oak Hill Academy (Va.)

- Expected to have a strong season as one of the most improved players in the ACC
- Back-to-the-basket game is extremely fundamental
- Both left and right jump hooks are very difficult to guard

As a Junior (2018-19): Redshirted and did not compete.

As a Sophomore (2017-18): Played in 15 games off bench, including seven in ACC play ... Averaged 1.1 points and 0.5 rebounds per game ... Scored four points in five minutes of action against Navy (11/12) ... Played season-high

ACC tournament against North Carolina (3/8).

one point in 10 minutes.

2019-20	Р	R		2017-18	_	_		
Opposition Louisville	Р_	R	<u>A</u>	Opposition Gardner-Webb	P 0	<u>R</u>	<u>A</u>	Opp West
Florida Atlantic	-	-	-	Navv	4	0	0	at No
at UCF	-	-	-	Florida A&M	2	1	0	Penn
Quinnipiac	-	-	-	vs. La Salle	0	0	0	vs. St
vs. Missouri State	-	-	-	North Florida	U	U	0	vs. lo
vs. IMISSOURI State	-	-	-	at Minnesota	-	-	-	vs. 10
vs. TBD	-	-	-	vs. Princeton	2	0	0	
at Illinois	-	-	-	Boston University	-	-	U	Rutge vs. W
Alahama A&M	-	-	-		-	-	-	South
	-	-	-	at George Washington at Hawai'i	-	-	-	Florid
vs. Temple	-	-	-	vs. New Mexico State	0	1	0	
Coppin State at Clemson	-	-	-	vs. New Mexico State	2	0	0	Georg
Duke	-	-	-	at Pittsburgh	0	0	0	NC S
at Louisville	-	-	-	at Pittsburgh at Georgia Tech	0	0	0	at Sy
Pittsburgh	-	-	-	Florida State	U	U		Notre
at NC State	-	-	-	at Clemson	-	-	-	at Pit
Florida State	-	-	-	Duke	-	-	-	at Wa
at Duke	-	-	-	at NC State	-	-	-	at Du
at North Carolina	-	-	-	Louisville	-	-	-	Bosto
Virginia Tech	-	-	-	at Florida State	-		-	North
at Pittsburgh		-	-	Pittsburgh	-	-		Florid
NC State		-	-	at Virginia Tech	2	3	0	at NC
at Florida State		-	-	Wake Forest	1	0	0	Virgin
Boston College		-	-	at Boston College	0	•	0	at Lo
Wake Forest				Virginia	-	-	-	Geon
at Virginia Tech				Syracuse				Clem
at Notre Dame				at Notre Dame	0	0	0	at Vir
at Georgia Tech				Boston College	-	-	-	Duke
Virginia				at North Carolina	_			at Vir
Syracuse		_		Virginia Tech	2	0	0	at Flo
0,140400				vs. North Carolina	3	1	0	vs. S
				vs. Loyola Chicago	-	Ĺ		vs. N
				omougo				vs. M

2016-17			
Opposition	Р	R	Α
Western Carolina	5	2	0
at North Florida	4	3	0
Penn	2	0	0
vs. Stanford	-	-	-
vs. Iowa State	-	-	-
vs. Florida	0	0	0
Rutgers	0	0	0
vs. Wofford	-	-	-
South Carolina State	0	2	0
Florida Atlantic	0	0	0
George Washington	-	-	-
Columbia	-	-	-
NC State	0	0	0
at Syracuse	0	0	0
Notre Dame	-	-	-
at Pittsburgh	0	0	0
at Wake Forest	1	0	0
at Duke	-	-	-
Boston College	-	-	-
North Carolina	-	-	-
Florida State	0	0	0
at NC State	-	-	-
Virginia Tech	-	-	-
at Louisville	0	0	0
Georgia Tech	-	-	-
Clemson	-	-	-
at Virginia	-	-	-
Duke	-	-	-
at Virginia Tech	-	-	-
at Florida State	-	-	-
vs. Syracuse	-	-	-
vs. North Carolina	2	1	0
vs. Michigan State	0	1	Λ

Career: N/A
Season: N/A
ACC: N/A
Steals
Career: N/A
Season: N/A
ACC: N/A
Blocked Shots
Career: 1*, at Virginia Tech, 2/3/18
Season: N/A
ACC: 1*, at Virginia Tech, 2/3/18
Field Goals Made
Career: 2, at North Florida, 11/16/16
Season: N/A
ACC: 1*, at Virginia Tech, 2/3/18
Field Goal Made
Career: 2, at North Florida, 11/16/16
Season: N/A
ACC: 1*, at Virginia Tech, 2/3/18
Field Goal Attempts

Career: 4, vs. Western Carolina, 11/11/16 Season: N/A

ACC: 3, vs. North Carolina, 3/9/17 Free Throws Made

Career: 3, vs. Western Carolina, 11/11/16 Season: N/A

ACC: 1, vs. Wake Forest, 2/7/18

Free Throw Attempts
Career: 6, vs. Western Carolina, 11/11/16

Season: N/A ACC: 2* at Notre Dame

ACC: 2*, at Notre Dame, 2/19/18
3-Point Field Goals Made

Career: N/A Season: N/A ACC: N/A

3-Point Field Goal Attempts

Career: N/A Season: N/A ACC: N/A Minutes

Career: 11, at North Florida, 11/16/16 Season: N/A

ACC: 8, vs. North Carolina, 3/9/17

* Recorded more than once with most recent listed

High School: Consensus four-star recruit, ranked No. 90 overall by Scout.com and No. 96 by 247.com ... As a center, was ranked No. 15 by ESPN and No. 17 by Scout.com ... Has a 7-foot-1-inch wingspan ... In 2014 participated in the Nike Elite 100 ... Played AAU ball for the NY Lightning ... Played freshman season at St. Benedict's (N.J.) ... On Oak Hill's Honor Court, a

six minutes against Middle Tennessee (12/25) ... Scored two points and matched career high

with three rebounds at Virginia Tech (2/3) ... Recorded three points in five minutes of action in

As a Freshman (2016-17): Played 15 games ... Averaged 0.9 points, 0.6 rebounds, 0.1 blocks

in 3.8 minutes per game ... Totaled 14 points, nine rebounds and one block in 57 minutes ... Hit

45.5 percent (5-11) from the field, and 44.4 percent (4-9) at the line ... Season highs: 5 points

vs. Western Carolina, 11/11; 3 rebounds at North Florida, 11/16; 1 blocked shot vs. NC State,

12/31; 11 minutes at North Florida, 11/16 ... Played in six ACC games ... In ACC play, totaled

leadership committee where student members are chosen by the administration for their citizenship and sound ethical and moral judgment ... Also played baseball and water polo in school.

Personal: Born Dec. 29, 1996 ... Parents are Rodney, Sr., and Maria ... Has a sister, Sasha ... Majoring in sport administration ... Started playing basketball at age 11 and first dunk was at age 12, in the Rucker League.

CAREER	STAT	ISTIC	cs		Total			3-Po	int		Free	Throws	5		Rebo	unds							Scor	ring	
Year	GP	GS	Min	Avg	FG	FGA	Pct	FG	FGA	Pct	FT	FTA	Pct	Off	Def	Tot	Avg	PF	F0	Ast	TO	Blk	StI	Pts	Avg
2016-17	15	0	57	3.8	5	11	.455	0	0	.000	4	9	.444	4	5	9	0.6	6	0	0	1	1	0	14	0.9
2017-18	15	0	52	3.5	8	14	.571	0	0	.000	2	12	.167	3	4	7	0.5	7	0	0	3	1	0	18	1.2
2018-19	DN)																							
2019-20																									
TOTAL	30	0	109	3.6	13	25	.520	0	0	.000	6	21	.286	7	9	16	0.5	13	0	0	4	2	0	32	1.1



KEITH STONE



REDSHIRT SENIOR | FORWARD | 6-8 | 244

Deerfield Beach, Fla. | Florida | Zion Lutheran

2018-19 (at Florida)

- 20-Point Games: Three (zero in 2018-19 at Florida)
- 10-Point Games: 19 (three in 2018-19 at Florida)
- 10-Rebound Games: One (zero in 2018-19 at Florida)
- A consistent threat from
- Has the ability to switch all screens and guard smaller
- Expected to give Miami a big lift when healthy and able to
- Wore No. 25 his final three vears at Florida after wearing No. 23 during his redshirt season in 2015-16
- On 1/28/17, helped Florida to an 84-52 road win over current Miami teammate Kameron McGusty when he was at Oklahoma
- Also helped the Gators to a 66-60 victory in Newark, N.J.,

of the NCAA Tournament.

over current Miami teammate Nysier Brooks on 12/9/18 when Brooks was at Cincinnati

- Twice competed against Miami while at Florida, the first

during his redshirt year when the Gators lost, 66-55, on

2019-20				
Opposition 2019-20	Р	R	Α	(
Louisville	<u> </u>	-	-	a
Florida Atlantic		_		C
at UCF	-	_	_	Ĺ
Quinnipiac	-	_	_	v
vs. Missouri State		-	-	v
vs. TBD	-	-	-	v
vs. TBD	-	-	-	N
at Illinois	-	-	-	v
Alabama A&M	-	-	-	N
vs. Temple	-	-	-	N
Coppin State	-	-	-	V.
at Clemson	-	-	-	В
Duke	-	-	-	S
at Louisville	-	-	-	a
Pittsburgh	-	-	-	Т
at NC State	-	-	-	a
Florida State	-	-	-	a
at Duke	-	-	-	Т
at North Carolina	-	-	-	а
Virginia Tech	-	-	-	C
at Pittsburgh	-	-	-	K
NC State	-	-	-	а
at Florida State	-	-	-	а
Boston College	-	-	-	٧
Wake Forest	-	-	-	а
at Virginia Tech	-	-	-	а
at Notre Dame	-	-	-	Ν
at Georgia Tech	-	-	-	а
Virginia	-	-	-	G
Syracuse	-	-	-	L
				а
				V.

2010-19 (at FI	ullua)		
Opposition `	P´	R	
at Florida State	6	8	
Charleston Southern	6	2	
La Salle	4	1	
vs. Oklahoma	10	7	
vs. Stanford	4	5	
vs. Butler	5	5	
North Florida	10	4	
vs. West Virginia	9	8	
Michigan State	8	6	
Mercer	9	4	
vs. FGCU	8	2	
Butler	12	6	
South Carolina	0	2	
at Arkansas	0	2	
Tennessee	4	3	
at Mississippi State	0	2	
at Georgia	8	0	
Texas A&M	-	-	
at TCU	-	-	
Ole Miss	-	-	
Kentucky	-	-	
at Auburn	-	-	
at Tennessee	-	-	
Vanderbilt	-	-	
at Alabama	-	-	
at LSU	-	-	
Missouri	-	-	
at Vanderbilt	-	-	
Georgia	-	-	
LSU	-	-	
at Kentucky	-	-	
vs. Arkansas	-	-	
vs. LSU	-	-	
vs. Auburn	-	-	
vs. Nevada	-	-	
vs. Michigan	-	-	

Opposition	P	R	Α	ш	Opposition	P	R
Gardner-Webb	3	2	3		vs. FGCU	0	2
North Florida	14	3	1		vs. Mercer	2	3
New Hampshire	2	1	0		vs. St. Bonaventure	0	0
vs. Stanford	5	3	1		vs. Belmont	4	1
vs. Gonzaga	9	4	2		vs. Seton Hall	0	0
vs. Duke	2	1	0		vs. Gonzaga	0	0
Florida State	5	3	0		vs. Miami	15	8
Loyola Chicago	8	5	0		at North Florida	8	1
vs. Cincinnati	5	3	0		vs. Duke	3	1
vs. Clemson	3	3	1		at Florida State	2	3
James Madison	7	4	0		vs. Charlotte	10	4
Incarnate Word	6	4	0		Arkansas-Little Rock	5	2
Vanderbilt	6	6	1		at Arkansas	5	0
at Texas A&M	18	5	1		Ole Miss	0	1
at Missouri	13	6	1		Tennessee	5	1
Mississippi State	10	8	0		at Alabama	14	2
at Ole Miss	23	8	2		Georgia	17	2
Arkansas	7	3	0		at South Carolina	1	6
at Kentucky	14	3	1		Vanderbilt	0	0
South Carolina	2	2	1		at LSU	0	5
Baylor	9	1	1		at Oklahoma	0	3
at Georgia	5	6	1		Missouri	-	-
Alabama	12	5	1		Kentucky	-	-
LSU	15	3	0		at Georgia	0	5
at South Carolina	3	6	0		Texas A&M	0	2
Georgia	7	6	0		at Auburn	0	0
at Vanderbilt	20	6	0		at Mississippi State	0	1
at Tennessee	11	3	0		South Carolina	2	3
Auburn	0	2	1		at Kentucky	0	1
at Alabama	8	3	1		Arkansas	8	3
Kentucky	10	6	2		at Vanderbilt	6	4
vs. Arkansas	22	5	1		vs. Vanderbilt	6	5
vs. St. Bonaventure	9	8	1		vs. East Tenn. State	0	3
vs. Texas Tech	7	10	0		vs. Virginia	3	0
					vs. Wisconsin	5	1
					vs. South Carolina	2	1
				ı			

2017-18 (at Florida)

3	vs. FGCU	0	2	0	
1	vs. Mercer	2	3	2	
)	vs. St. Bonaventure	0	0	0	
1	vs. Belmont	4	1	2	
2	vs. Seton Hall	0	0	0	
)	vs. Gonzaga	0	0	0	
)	vs. Miami	15	8	0	
)	at North Florida	8	1	1	
)	vs. Duke	3	1	0	
1	at Florida State	2	3	0	
)	vs. Charlotte	10	4	0	
)	Arkansas-Little Rock	5	2	0	
1	at Arkansas	5	0	0	
1	Ole Miss	0	1	1	
1	Tennessee	5	1	1	
)	at Alabama	14	2	2	
2	Georgia	17	2	1	
)	at South Carolina	1	6	0	
1	Vanderbilt	0	0	0	
1	at LSU	0	5	1	
1	at Oklahoma	0	3	0	
1	Missouri	-	-	-	
1	Kentucky	-	-	-	
)	at Georgia	0	5	1	
)	Texas A&M	0	2	0	
)	at Auburn	0	0	0	
)	at Mississippi State	0	1	0	
)	South Carolina	2	3	2	
1	at Kentucky	0	1	0	
1	Arkansas	8	3	0	
2	at Vanderbilt	6	4	3	
1	vs. Vanderbilt	6	5	0	
33 11 11 12 22 11 11 11 11 11 11 11 11 11	vs. East Tenn. State	0	3	0	
)	vs. Virginia	3	0	0	
	vs. Wisconsin	5	1	0	
	vs. South Carolina	2	1	0	

2016-17 (at Florida)

STONE CAREER / SEASON HIGHS (Recorded at University of Florida)

Career: 23, at Ole Miss, 1/13/18 Season: 12~, vs. Butler, 11/23/18

N/A Rebounds

Career: 10!, vs. Texas Tech, 3/17/18 Season: 8~*, vs. West Virginia, 12/4/18 N/A

Assists

Career: 3*, vs. Gardner-Webb, 11/3/17 Season: 2~*, vs. Butler, 11/23/18

ACC: N/A Steals

Career: 3~*, vs. West Virginia, 12/4/18 Season: 3~*, vs. West Virginia, 12/4/18

N/A ACC: **Blocked Shots**

Career: 3!*, vs. St. Bonaventure, 3/15/18

Season: 2, vs. Mercer, 12/18/18 N/A

Field Goals Made

Career: 8[^], vs. Arkansas, 3/9/18 Season: 5[^], vs. Butler, 11/23/18

N/A

Field Goal Attempts Career: 14, at Texas A&M, 1/2/18

Season: 10*, vs. Michigan State, 12/8/18 N/A

Free Throws Made Career: 13, at Ole Miss, 1/13/18 Season: 4*, vs. Tennessee, 1/12/19

N/A ACC:

Free Throw Attempts Career: 18, at Ole Miss, 1/13/18 Season: 5*, vs. Tennessee, 1/12/19

N/A

3-Point Field Goals Made Career: 8^{^*}, vs. Arkansas, 3/9/18 Season: 2^{^*}, vs. Butler, 11/23/18

N/A 3-Point Field Goal Attempts

Career: 6*, vs. Tennessee, 2/21/18 Season: 5, vs. Michigan State, 12/8/18 N/A

Minutes

Career: 35, at Ole Miss, 1/13/18 Season: 28~, vs. Oklahoma, 11/21/18

ACC:

* Recorded more than once with most recent listed

~ Regular season game at neutral site

I NCAA Tournament ^ SEC Tournament

victory at Georgia (1/14), including making a go-ahead 3-pointer in overtime to give Florida the lead for good ... Helped the Gators go 27-9 (14-4 SEC) and reach the NCAA Tournament Elite Eight.

As a Freshman at Florida (2015-16): Redshirted and did not compete ... Gators finished 21-15 (9-9 SEC) and made the NIT quarterfinals.

12/8/15 and the second in a 65-56 victory on 11/27/16 in Orlando, Fla., a game in which he logged his first double-digit point total (15)

As a Redshirt Junior at Florida (2018-19): Averaged 6.1 points and 3.9 rebounds in 17 games with 13 starts ... Suffered a season-ending right knee

injury at Georgia (1/19) ... Scored in double figures three times in non-conference play ... Posted nine points and eight boards in the victory over West

Virginia (12/4) in the Jimmy V Classic at Madison Square Garden ... Logged a season-high 12 points in a win at Butler (12/29) ... Scored eight points

in nine minutes in the aforementioned game against Georgia ... Gators went 20-16 (9-9 SEC) and advanced to the NCAA Tournament Round of 32.

Scored 20-plus points three times ... Scored a then-career-high 18 points and set new career highs in made field goals (seven) and 3-pointers (four) in a win at No. 11 Texas A&M (1/2) ... Tallied a career-high 23 points at Ole Miss (1/13) and shot 13-of-18 from the line, good for the most attempts

by a Gator since Joakim Noah (22) in 2006 ... Led the team with 22 points in the SEC Tournament game against Arkansas (3/9) ... Posted his first

10-rebound game versus Texas Tech (3/17) in the NCAA Tournament Round of 32 ... Helped the team finish 21-13 (11-7) and make the second round

As a Redshirt Freshman at Florida (2016-17): Averaged 3.6 points and 2.2 rebounds in 34 appearances, all off the bench ... Tallied 15 points and

eight rebounds against Miami (11/27) at the AdvoCare Invitational ... Led the team with 14 points in a win at Alabama (1/10) ... Scored 17 points in a

As a Redshirt Sophomore at Florida (2017-18): Averaged 8.8 points and 4.3 rebounds per game, starting 26 games and appearing in all 34 ..

High School: Graduated from Zion Lutheran ... Considered a four-star recruit by both ESPN and Rivals, as well as a three-star prospect by 247Sports .. Ranked No. 82 nationally, including seventh in the state and No. 13 nationally by ESPN ... Tabbed No. 94 overall by Rivals and No. 148 by 247Sports, placing No. 82 on the latter's composite list ... Named an FACA 2A All-State honoree as a senior ... Led his team to a 20-8 mark and an appearance in the 2A regional semifinals that year.

Personal: Full name is Keith Martin Stone ... Nicknames are K-Stone and K-Smooth ... Born Aug. 25, 1997 ... Parents are William Stone and Julia Nero ... Has an older brother, Jeremy, and a older sister, Kira ... Wears No. 4 because it was his number his last year of AAU basketball and as a dedication to someone close to him ... Graduated from the University of Florida in May 2018 and pursuing a master's degree in liberal arts at Miami ... Favorite athletes are Carmelo Anthony and Jamal Mashburn ... Best sports memory is hitting a game winner against Ocala High School ... Chose Miami because it is close to home and he loved both the staff and the players ... Committed to Miami over Arizona, Arkansas, Maryland, Nevada, USC and others.

	CAREER	STAT	ISTIC	cs		Total			3-Po	int		Free	Throws	s		Rebo	ounds							Scor	ring	
1	Year	GP	GS	Min	Avg	FG	FGA	Pct	FG	FGA	Pct	FT	FTA	Pct	Off	Def	Tot	Avg	PF	FO	Ast	TO	Blk	StI	Pts	Avg
	2015-16*	DNF)																							
2	2016-17*	34	0	410	12.1	44	104	.423	15	46	.326	20	31	.645	29	45	74	2.2	46	1	18	23	7	11	123	3.6
2	2017-18*	34	26	817	24.0	98	224	.438	39	92	.424	65	90	.722	53	94	147	4.3	91	1	24	46	29	20	300	8.8
	2018-19*	17	13	326	19.2	34	87	.391	15	37	.405	20	33	.606	21	46	67	3.9	34	0	10	24	9	14	103	6.1
2	2019-20																									
	TOTAL	85	39	1553	18.3	176	415	.424	69	175	.394	105	154	.682	103	185	288	3.4	171	2	52	93	45	45	526	6.2
•	* - at Uni	/ersit	y of F	lorida																						



DEJAN "DJ" VASILJEVIC



Senior | Guard | 6-3 | 190

Melbourne, Australia | Rangitoto College

- 20-Point Games: Six (four in 2018-19)
- 10-Point Games: 42 (21 in 2018-19)
- 10-Rebound Games: One (one in 2018-19)
- Five-Assist Games: One (one in 2018-19)
- Considered by Jim Larrañaga to be one of the best 3-point shooters he has coached
- Long-range shooting ability is his most consistent asset, but

Opposition Louisville Florida Atlantic R A at UCF Quinnipiac vs. Missouri State vs. TBD vs. TBD at Illinois Alabama A&M vs. Temple Coppin State at Clemson Duke at UCF at Louisville Pittsburgh at NC State Florida State at Duke at North Carolina at Pittsburgh NC State at Florida State Boston College Wake Forest at Georgia Tech

Opposition
Lehigh
Stephen F. Austin Bethune-Cookman 20 17 10 13 Houston Baptist Florida Atlantic Campbell NC State 6 19 at Louisville at Syracuse Florida State /irginia Tech at Virginia Notre Dame at North Carolina Clemson 10 7 3 at Boston College 4 0 0 0 13

2017-18 Opposition Gardner-Webb Navy Florida A&M 15 vs. La Salle North Florida at Minnesota vs. Princeton
Boston University
at George Washington 20 vs. New Mexico State vs. Middle Tennessee at Pittsburgh at Georgia Tech Florida State at Clemson Duke at NC State Louisville at Florida State 8 14 at Virginia Tech Wake Forest at Boston College Virginia Syracuse at Notre Dame 3 at North Carolina 10 16 vs. Loyola Chicago

2016-17 Opposition Western Carolina at North Florida Penn vs. Stanford vs. Iowa State vs. Florida Rutgers vs. Wofford South Carolina State Florida Atlantic George Washington Columbia NC State at Syracuse Notre Dame at Pittsburgh at Wake Forest at Duke Boston College North Carolina Florida State at NC State Virginia Tech at Louisville Georgia Tech Clemson at Virginia Duke

VASILJEVIC CAREER / SEASON HIGHS

22, vs. Clemson, 2/13/19 Career: Season: 22, vs. Clemson, 2/13/19 ACC: 22, vs. Clemson, 2/13/19

Rebounds

Career: 10, vs. Notre Dame, 2/6/19 Season: 10, vs. Notre Dame, 2/6/19 10, vs. Notre Dame, 2/6/19

Career: 5~, vs. Seton Hall, 11/25/18 Season: 5~, vs. Seton Hall, 11/25/18 4*, vs. Georgia Tech, 2/23/19

Steals

Career: 4, vs. Pittsburgh, 3/5/19 Season: 4, vs. Pittsburgh, 3/5/19 4, vs. Pittsburgh, 3/5/19

Blocked Shots

Career: 1*, vs. Clemson, 2/13/19 Season: 1, vs. Clemson, 2/13/19 1, vs. Clemson, 2/13/19

Field Goals Made

Career: 8+, vs. Wake Forest, 3/12/19 Season: 8+, vs. Wake Forest, 3/12/19 ACC: 7*, vs. Georgia Tech, 2/23/19

Field Goal Attempts

Career: 15*, at Wake Forest, 2/26/19 Season: 15*, at Wake Forest, 2/26/19 ACC: 15*, at Wake Forest, 2/26/19

Free Throws Made

Career: 6. vs. Bethune-Cookman. 11/17/18 Season: 6, vs. Bethune-Cookman, 11/17/18

3*, vs. Clemson, 2/13/19

Free Throw Attempts Career: 6, vs. Bethune-Cookman, 11/17/18 Season: 6, vs. Bethune-Cookman, 11/17/18

4, vs. NC State, 1/3/19 3-Point Field Goals Made

Career: 6*, at Florida State, 1/27/18 Season: 5*, vs. Clemson, 2/13/19 6*, at Florida State, 1/27/18

3-Point Field Goal Attempts Career: 12, at Syracuse, 1/4/17 Season: 11, vs. Georgia Tech, 11/23/19 12, at Syracuse, 1/4/17

Minutes

Career: 40+*, vs. Virginia Tech, 3/13/19 Season: 40+*, vs. Virginia Tech, 3/13/19 40, at North Carolina, 2/9/19

* Recorded more than once with most recent listed

~ Regular season game at neutral site

+ ACC Tournament

is also very effective getting in the paint

- Wore No. 4 as a freshman in 2016-17

and then making runners, floaters and a variety of layups

league and the first since Malcolm Grant in 2010-11

vs. La Salle
vs. Fresno State
vs. Seton Hall
Rutgers
vs. Yale
at Penn
Houston Bantist at Florida State Wake Forest North Carolina Georgia Tech at Wake Forest at Duke 5 6 5 4 6 6 3 Pittsburgh at Virginia Tech vs. Wake Forest vs. Virginia Tech

at Virginia Tech at Florida State vs. Syracuse vs. North Carolina vs. Michigan State

As a Junior (2018-19): Played in all 32 games, with 25 starts ... Finished sixth in ACC in 3-point field goals made (2.53/game) ... Hit three or more 3-pointers in 16 games ... Had streak of 33 consecutive games with at least one 3-pointer made snapped on Feb. 2 at Virginia (at the time, was longest active streak in ACC, third-longest in program history and 20th-longest in ACC history) ... Placed No. 21 in the ACC in minutes per game (32.0) ... Hit four 3-pointers and scored 16 points in season opener against Lehigh (11/9) ... Averaged 11.7 ppg and 5.7 rpg in three games at Wooden Legacy ... Hit season-high five 3-pointers and scored 19 points at Louisville (1/6) ... Recorded first-career double-double with 15 points and 10 rebounds against Notre Dame (2/6) ... Scored career-high 22 points in win over Clemson (2/13) and hit his first five 3-point attempts to start the second half ... Posted 21 points, including five 3-pointers, against Georgia Tech (2/23) ... Scored 21 points against Wake Forest (3/12) and 17 versus Virginia Tech (3/13) in ACC Tournament, finishing 8-of-17 overall from 3-point range ... Played all 40 minutes for first time in career in the contest against the Hokies.

- Led the ACC with a 41.1 percent 3-point mark in 2017-18, becoming the fifth Hurricane to pace the

- Concluded his junior sason with 199 career 3-pointers, eighth-most in Miami history

- Ended his junior season with 530 3-point attempts, good for sixth on Miami's all-time list

As a Sophomore (2017-18): All-ACC Academic Team

Played in all 32 games, with 20 starts ... Averaged 9.0 points and 2.5 rebounds per game ... Led ACC in 3-point FG percentage at 41.1 percent (67-163) ... Led team in 3-point field goals (67) ... Hit at least one 3-pointer in 29 of 32 games, including 20 games with two or more ... Hit at least one 3-pointer in 13 straight games to end season ... Connected 32-of-66 3-point attempts over last 11 games of season (.485) ... Made first college start in 2017-18 season opener against Gardner-Webb after coming off bench in all 33 games his freshman year ... After tough shooting night in opener, bounced back to score 16 points against Navy and 15 against Florida A&M ... Hit 3-of-5 from 3-point range and scored 11 points in win at No. 12 Minnesota (11/29) ... Scored career-high 20 points and hit 5-of-7 3-pointers in win over Princeton (12/2) ... Recorded 15 points and hit 3-of-6 3-pointers in win over Boston U. (12/5) ... Averaged 11.3 points and 4.3 rebounds in three games at Diamond Head Classic ... Hit six 3-pointers (five in second half) and matched career high with 20 points at Florida State (1/27) ... Scored 14 points, including nine in the first 5:26, in win at Virginia Tech (2/3) ... Scored 17 points at Boston College, including 11 of Miami's first 16 points

DEJAN "DJ" VASILJEVIC



(2/10) ... Perfect from field in win at UNC: 4-4 FG, 2-2 3FG, 10 points (2/27) ... Scored team-high 16 points, including 4-6 from 3-point range, in win over Virginia Tech (3/3) ... Hit 4-of-5 field-goal attempts and scored nine points with five rebounds in NCAA Tournament against Loyola Chicago (3/15).

As a Freshman (2016-17):

Miami Record Book Listings: Freshman – Season (since 2004-05): No. 1 3-point field goals made (51), No. 1 3-point field goals attempted (146), No. 5 3-point field goal percentage (34.9% / 51-146).

Freshman – Game (since 2004-05): T-No. 1 3-point field goals made (6), T-No. 1 3-point field goal attempts (12), No. 3 3-point field goal attempts (11).

Season: Played in all 33 games ... Averaged 6.0 points, 1.3 rebounds, 0.5 assists, 0.3 steals in 17.5 minutes per game ... Totaled 197 points, 44 rebounds, 15 assists, 11 steals in 577 minutes ... Hit 35.7 percent (65-182) from the field, 34.9 percent (51-146) from three and 80.0 percent (16-20) at the line ... Led or tied for team high in scoring once and steals twice ... Scored in double digits in eight games ... Notched 3-pointer in 26 outings ... Hit multiple 3-pointers in 13 games ... Multiple assists twice ... Season highs: 18 points at Syracuse, 1/4; 4 rebounds at Virginia, 2/20; 2 assists, twice; 1 steal, 10 times; 1 blocked shot vs. Stanford, 11/24; 29 minutes at Virginia, 2/20 ... Played in all 18 ACC games ... In ACC play averaged 5.3 points, 1.4 rebounds, 0.2 assists, 0.2 steals in 16.7 minutes ... In ACC play totaled 96 points, 25 rebounds, 4 assists and 4 steals in 301 minutes ... Connected on 34.4 percent (32-93) from the field, 33.3 percent (26-78) from three and 60.0 percent (6-10) at the line ... In two ACC Tournament games, averaged 9.5 points, 1.0 rebounds, 1.0 assists and 1.0 steals in 20.5 minutes per game ... Shot 6-18 from the field, 4-14 from three and 3-3 at the line ... In one NCAA Tournament game, had two points, two rebounds, one assist and one steal in 16 minutes ... Hit 1-3 from the field.

High School: Experience of playing in FIBA World Championships ... At 2015 FIBA U19 World Championships in Greece, averaged 13.3 points, 3.1 rebounds and 1.0 assists per game ... At 2014 FIBA U18 Oceania Championships, averaged of 12.6 points, 4.6 rebounds and 4.2 assists per game ... All-tournament team at the 2014 U17s, where he averaged 17.4 points, 6.6 rebounds and 1.3 assists per game and led team to silver medal ... Leading scorer at the 2013 FIBA Oceania U16 Championships, putting up 19.3 points, 3.7 rebounds and 1.0 assists per game ... Won national title with Victorian U18s team ... Captain of the U17 Australian team ... Played in the 2015 Basketball Without Borders Camp ... Participated in adidas Nations Tournament in Los Angeles ... Played at the Australian Institute of Sport (AIS) ... Played in U20 National Championships in Ipswich, averaging 16.3 points, 3.9 rebounds and 1.9 assists, hitting 48 percent of his shots, while notching 20-plus points in three games, with a high of 25 in his first outing.

Personal: Name is pronounced Day-On Vuh-SEE-Luh-Vitch ... Goes by DJ ... Born April 26, 1997 in Calgary, Alberta, Canada, but moved to Melbourne, Australia, at age six ... Of Serbian descent ... Parents are Todor and Danijela Vasiljevic ... Both parents played semi-pro handball ... Has a younger sister, Ivana ... Started playing basketball at age 12 ... Shaping his game into the mold of Croatian scoring legend, Drazen Petrovic ... Chose to attend Miami over offers from LSU, Louisville and Stanford, among others ... Graduated in May 2019 after majoring in management and minoring in economics ... Enrolled in Miami's graduate sport administration program.

CAREER	STAT	ISTIC	cs		Total			3-Po	int		Free	Throws	5		Rebo	unds							Scor	ring	
Year	GP	GS	Min	Avg	FG	FGA	Pct	FG	FGA	Pct	FT	FTA	Pct	Off	Def	Tot	Avg	PF	FΟ	Ast	TO	Blk	StI	Pts	Avg
2016-17	33	0	577	17.5	65	182	.357	51	146	.349	16	20	.800	5	39	44	1.3	31	0	15	13	1	11	197	6.0
2017-18	32	20	731	22.8	104	231	.450	67	163	.411	14	16	.875	15	65	80	2.5	49	0	14	16	2	13	289	9.0
2018-19	32	25	1024	32.0	125	312	.401	81	221	.367	45	49	.918	33	111	144	4.5	50	0	37	27	1	22	376	11.8
2019-20																									
TOTAL	97	45	2332	24.0	294	725	.406	199	530	.375	75	85	.882	53	215	268	2.8	130	0	66	56	4	46	862	8.9





SAM WAARDENBURG

#21

WAARDENBURG CAREER / SEASON HIGHS

13, vs. Florida State, 1/27/19

9, vs. Wake Forest, 1/12/19

4, at North Carolina, 2/27/18

3, at Boston College, 2/10/18

14, at Penn, 12/4/18

REDSHIRT JUNIOR | FORWARD | 6-10 | 215

Auckland, New Zealand | Rangitoto College

- 10-Point Games: Seven (six in 2018-19)
- Has the potential to be Miami's best defender and is both bigger and stronger than he was the past two seasons
- A quality 3-point shooter who can also drive to the rim and finish strong
- Only men's basketball player from New Zealand in the ACC

added six points and three assists in 26 minutes against Wake Forest (1/12) ... Recorded eight

2019-20 Opposition Florida Atlantic at UCF at UCF Quinnipiac vs. Missouri State vs. TBD vs. TBD at Illinois Alabama A&M vs. Temple Coppin State at Clemson Duke at Louisville Pittsburgh at NC State Florida State at Duke at North Carolina Virginia Tech at Pittsburgh NC State at Florida State Boston College Wake Forest at Virginia Tech at Notre Dame at Georgia Tech

2018-19 Opposition Lehigh Bethune-Cookman vs. La Salle
vs. Fresno State
vs. Seton Hall
Rutgers
vs. Yale
at Penn
Houston Bantist Houston Baptist Florida Atlantic Campbell NC State at Louisville at Florida State Wake Forest North Carolina at Syracuse Florida State Virginia Tech 13 10 at Virginia Notre Dame at North Carolina Clemson at Boston College Georgia Tech at Wake Forest at Duke Pittsburgh at Virginia Tech vs. Wake Forest vs. Virginia Tech

Opposition R Navy Florida A&M vs. La Salle North Florida at Minnesota vs. Princeton Boston University at George Washington at Hawai'i vs. New Mexico State vs. Middle Tennessee at Pittsburgh at Georgia Tech Florida State at Clemson Duke at NC State 0 7 Louisville at Florida State Pittsburgh at Virginia Tech Wake Forest at Boston College Virginia Syracuse at Notre Dame Boston College at North Carolina Virginia Tech vs. North Carolina vs. Loyola Chicago

Career: Season: 14, at Penn, 12/4/18 ACC: Rebounds Career: 9, vs. Wake Forest, 1/12/19 Season: 9, vs. Wake Forest, 1/12/19 Assists Career: 5, vs. Stephen F. Austin, 11/13/18 Season: 5, vs. Stephen F. Austin, 11/13/18 Steals Career: 3, at Boston College, 2/10/18 Season: 2*, at Wake Forest, 2/26/19 Blocked Shots Career: 2*, vs. Georgia Tech, 2/23/19 Season: 2, vs. Georgia Tech, 2/23/19 ACC: 2, vs. Georgia Tech, 2/23/19

Field Goals Made Career: 4*, at Virginia, 2/2/19 Season: 4*, at Virginia, 2/2/19 ACC: 4*, at Virginia, 2/2/19 Field Goal Attempts

Career: 10~, vs. La Salle, 11/22/18 Season: 10~, vs. La Salle, 11/22/18 ACC: 9, at Virginia, 2/2/19 Free Throws Made

Career: 4*, vs. Virginia Tech, 1/30/19 Season: 4*, vs. Virginia Tech, 1/30/19 4*, vs. Virginia Tech, 1/30/19 ACC:

Free Throw Attempts

Career: 5~, vs. Fresno State, 11/23/18 Season: 5~, vs. Fresno State, 11/23/18 ACC: 4*, vs. Clemson, 2/13/19

3-Point Field Goals Made

Career: 3, vs. Wake Forest, 2/7/18 Season: 2*, at Duke, 3/2/19 3, vs. Wake Forest, 2/7/18 3-Point Field Goal Attempts

Career: 4*, vs. Georgia Tech, 2/23/19 Season: 4*, vs. Georgia Tech, 2/23/19 4*, vs. Georgia Tech, 2/23/19

Minutes

Career: 37, at Penn, 12/4/18 Season: 37, at Penn, 12/4/18 36, at Virginia, 2/2/19

* Recorded more than once with most recent listed

~ Regular season game at neutral site

As a Redshirt Sophomore (2018-19): Played in all 32 games, with 11 starts ... Scored 10 points on perfect shooting (3-3 FG, 2-2 3FG, 2-2 FT) at Boston College (2/17) ... Scored 10 points in 36 minutes at Virginia (2/2) ... Recorded nine points in 30 minutes against Virginia Tech (1/30) ... Scored 13 points on 4-for-4 shooting against Florida State (1/27) ... Grabbed career-high nine rebounds and

rebounds at Louisville (1/6) ... Scored career-high 14 points in 37

minutes at Penn (12/4) ... Averaged 7.0 ppg and 4.3 rpg in three games at Wooden Legacy ... Made first-career start and scored 11 points with career-high five rebounds in career-high 28 minutes in season opener against Lehigh (11/9).

As a Redshirt Freshman (2017-18): Played in 21 games off bench, including each of last 15 contests ... Averaged 3.3 points and 2.8 rebounds per game ... Shot 43.8 percent (14-32) from 3-point range ... Averaged 16.7 minutes per game in conference play ... Did not play in first three games of season (back) ... Made solid Miami debut with seven points and two rebounds in 12 minutes of action vs. La Salle (11/22) ... Scored nine points and added six rebounds against North Florida (11/25) ... Saw first action in ACC play in final minute of first half at NC State (1/21) ... Played 13 minutes off bench against Louisville and recorded career-high seven rebounds (1/24) ... Hit three straight 3-pointers in second half and scored career-high 12 points in win over Wake Forest (2/7) ... Nailed pair of 3-pointers and racked up three steals at Boston College (2/10) ... Played season-high 23 minutes and pulled down six rebounds in comeback win over Boston College (2/24).

As a Freshman (2016-17): Enrolled at Miami at the semester break ... Did not compete and redshirted.

High School: Won tournament MVP honors when he helped Rangitoto College win the SAS Secondary Schools National Championship. In the final game, he had 18 points, eight rebounds and four blocks ... Internationally, has represented New Zealand in the FIBA 3x3 U18 World Championship in Kazakhstan ... On the U17 team that won silver at the age-groups FIBA Oceania Championships ... Member of the U16 team that won bronze at the Australian

State Championships ... Played in adidas Nations Tournament in Los Angeles, averaging 13.4 points and 6.4 rebounds in five outings, finishing 7-of-11 from long range in the event and to be named one of the top 10 players of the camp ... Played in the National Basketball Players Association (NBPA) Top 100 High School Basketball Camp in Charlottesville, Va. ... Named the most outstanding player at both the Nike All Asia Camp in Beijing and the Basketball Without Borders Camp in Australia ... Spent time with the Supercity Rangers and the Breakers Academy, which led him to a role as a development player for the SKYCITY Breakers ... Played games in the United States with Harbour Basketball.

Personal: Joins Hurricanes DJ Vasiljevic and Deng Gak, both of Australia, as the third player from the Australasia region of the South Pacific ... Majoring in geography with a minor in sociology ... Chose Miami over from Virginia, SMU and Utah.

CAREER	STAT	ISTIC	s		Total			3-Po	int		Free	Throws	;		Rebo	unds							Sco	ring	
Year	GP	GS	Min	Avg	FG	FGA	Pct	FG	FGA	Pct	FT	FTA	Pct	Off	Def	Tot	Avg	PF	FO	Ast	TO	Blk	StI	Pts	Avg
2016-17	DNF)																							
2017-18	21	0	310	14.8	24	58	.414	14	32	.438	7	8	.875	26	33	59	2.8	31	0	17	14	9	10	69	3.3
2018-19	32	11	798	24.9	56	134	.418	19	54	.352	39	52	.750	35	78	113	3.5	71	0	38	37	11	16	170	5.3
2019-20	-																								
TOTAL	53	11	1108	20.9	80	192	.417	33	86	.384	46	60	.767	61	111	172	3.2	102	0	55	51	20	26	239	4.5





ANTHONY WALKER

#11

Freshman | Forward | 6-9 | 208

Baltimore, Md. | Brewster Academy (N.H.)

- Possesses tremendous long-term potential
- Expected to make an impact as a freshman, but will improve as he gains valuable experience

High School: Graduated from Brewster Academy (N.H.) ... Listed as a four-star prospect by ESPN, as well as a three-star recruit by 247Sports and Rivals ... Tabbed as the No. 33 power forward in the country by both 247Sports and Rivals ... McDonald's All-American Game nominee ... Helped Brewster win the National Prep Championships and a region championship, as well as reach the NEPSAC AAA title game, during his lone year with the team ... Led Perry Hall (Md.) to 4A state crowns, the first two in school history, as a junior and sophomore ... Attended Hope Academy (Ga.) as a freshman and did not play basketball ... Member of multiple high schools honor rolls ... Numerous NBA players have attended Brewster, including Will Barton, Donovan Mitchell, Thomas Robinson and TJ Warren.

Opposition Louisville Florida Atlanti at UCF vs. Missouri State vs. TBD vs. TBD at Illinois Alabama A&M vs. Temple Coppin State at Clemson at Louisville Pittsburgh at NC State Florida State at Duke t North Carolina Virginia Tech at Pittsburgh NC State at Florida State Wake Forest at Virginia Tech at Notre Dame at Georgia Tech

WALKER CAREER / SEASON HIGHS **Points** Career: N/A Season: N/A ACC: Rebounds Career: N/A Season: N/A ACC: N/A Assists Career: N/A Season: N/A ACC: Steals Career: N/A Season: N/A ACC: **Blocked Shots** Career: N/A Season: N/A ACC: N/A Field Goals Made Career: N/A Season: N/A ACC: N/A **Field Goal Attempts** Career: N/A Season: N/A ACC: N/A Free Throws Made Career: N/A Season: N/A ACC: N/A Free Throw Attempts Career: N/A Season: N/A ACC: N/A 3-Point Field Goals Made Career: N/A Season: N/A N/A 3-Point Field Goal Attempts Career: N/A Season: N/A ACC: N/A Minutes Career: N/A Season: N/A ACC:

Personal: Full name is Anthony Edward Walker III ... Born Feb. 9, 2001 ... Parents are Anthony Walker, Jr., and Towanda Hayes ... Has a younger brother, Darius ... Majoring in sociology ... Started playing competitive basketball as a 15-year-old sophomore ... Favorite athlete is Giannis Antetokounmpo ... Best sports memory is making a game-winning shot in the state playoffs as a junior ... Chose Miami because he felt was a great fit both basketballwise and academically ... Committed to Miami over Kansas, Maryland, Pittsburgh, Seton Hall and VCU.

CAREER	STATI	STICS		Total			3-Po	int		Free	Throws	5		Rebo	unds							Sco	ring	
Year	GP	GS Min	Avg	FG	FGA	Pct	FG	FGA	Pct	FT	FTA	Pct	Off	Def	Tot	Avg	PF	FO	Ast	TO	Blk	StI	Pts	Avg
2019-20	-																							
TOTAL																								





ISAIAH WONG

Freshman | Guard | 6-3 | 172



Piscataway, N.J. | Monsignor Bonner (Pa.)

- High-octane scorer who is consistently in attack mode
- Aggressive player at both ends of the court

High School: Graduated from Monsignor Bonner (Pa.) ... Consensus top-90, four-star recruit ... Ranked No. 78 nationally, including No. 12 among point guards, by Rivals ... Tabbed No. 83 in the country and No. 16 among shooting guards by ESPN ... Listed No. 87 overall, including No. 13 among combo guards, by 247Sports, as well as No. 79 nationally in its composite rankings ... McDonald's All-American Game nominee ... Helped Bonner go 22-6 and reach the 4A state finals his senior season, logging 29 points and eight rebounds in the title game ... Averaged 22.0 points and 7.4 rebounds per game, claiming a second straight Philadelphia Catholic League MVP distinction ... Posted 22.3 points and 6.9 boards per game as a junior, winning his first PCL MVP award ... Attended Notre Dame (N.J.) the first two years of his high school tenure ... Won the

Mercer County Tournament title as a freshman ... Notable Bonner alums include former NBA general managers John Nash and Ed Stafanski, La Salle head men's basketball coach Ashley Howard, Villanova head women's basketball coach Harry Perretta, 1973 Heisman Trophy winner John Cappelletti and 12-year NFL veteran Anthony Becht.

Personal: Full name is Isaiah Robert-Johan Wong ... Nickname is Zay ... Born Jan. 28, 2001 ... Parents are Terrence and Lachelle Wong ... Has two older brothers, Brian and Tyler, and a younger brother, Elijah ... Majoring in sport administration ... Favorite athlete is Kobe Bryant ... Best sports memory is making a game-winning shot against Roman Catholic in a league game as a senior ... Chose Miami because he felt it was a great opportunity and he could have a big role ... Committed to Miami over Clemson, Connecticut, Pittsburgh and Villanova.

WONG CAREER / SEASON HIGHS
Points
Career: N/A
Season: N/A
ACC: N/A
Rebounds
Career: N/A
Season: N/A
ACC: N/A
Assists
Career: N/A
Season: N/A
ACC: N/A
Steals
Career: N/A
Season: N/A
ACC: N/A
Blocked Shots
Career: N/A
Season: N/A ACC: N/A
Field Goals Made
Career: N/A
Season: N/A
ACC: N/A
Field Goal Attempts
Career: N/A
Season: N/A
ACC: N/A
Free Throws Made
Career: N/A
Season: N/A
ACC: N/A
Free Throw Attempts
Career: N/A
Season: N/A
ACC: N/A
3-Point Field Goals Made
Career: N/A
Season: N/A
ACC: N/A
3-Point Field Goal Attempts
Career: N/A
Season: N/A
ACC: N/A
Minutes
Career: N/A
Season: N/A
ACC: N/A

Official Basketball Box Score -- Game Totals -- Final Statistics Flagler vs Miami

10/30/19 7:00 p.m. at Coral Gables, Fla. (Watsco Center)

Flagler 65 • 0-0

			Total	3-Ptr		Reb	oun	ds į							
##	Player		FG-FGA	FG-FGA	FT-FTA	Off	Def	Tot	PF	TP	Α	TO	Blk	Stl	Min
14	Damir Hadzic	f	3-11	2-5	0-0	3	1	4	3	8	4	4	2	0	24
00	Damerit Brown	g	4-9	4-8	0-0	1	4	5	1	12	2	1	2	0	32
01	Derrick Ellis Jr.	g	3-6	0-0	2-2	0	5	5	3	8	9	5	0	0	35
02	Allante Pickens	g	3-7	1-5	0-0	0	0	0	0	7	2	2	0	1	24
13	Gedi Juozapaitis	g	5-16	4-11	0-0	2	9	11	4	14	1	4	1	1	33
03	Logan Swackhammer		1-2	0-1	1-1	0	2	2	4	3	1	3	0	0	19
04	Alex Pantelic		1-2	0-1	0-0	0	0	0	0	2	0	1	0	0	2
05	Tyler Collier		0-1	0-0	0-0	1	1	2	2	0	0	0	0	0	6
10	Lawrence Slim		1-2	1-2	0-0	0	1	1	1	3	0	0	0	0	13
15	Chris Metzger		4-6	0-0	0-0	0	4	4	0	8	0	0	0	0	10
30	Luke Magri		0-0	0-0	0-0	0	0	0	0	0	0	0	0	0	2
	Team					1	2	3							
	Totals		25-62	12-33	3-3	8	29	37	18	65	19	20	5	2	200

FG % 1st Half: 10-29 34.5% 2nd half: 15-33 45.5% Game: 25-62 40.3% 3FG % 1st Half: 6-17 35.3% 2nd half: 6-16 37.5% Game: 12-33 36.4% FT % 1st Half: 0-0 0.0% 2nd half: 3-3 100.0 Game: 3-3 100.0

Miami 86 • 0-0

		Total	3-Ptr		Rel	ooun	ds		_					
##	Player	FG-FGA	FG-FGA	FT-FTA	Off	Def	Tot	PF	TP	Α	TO	Blk	Stl	Min
21	Sam Waardenburg f	0-5	0-4	0-0	2	6	8	1	0	2	1	1	0	23
14	Rodney Miller Jr.	8-12	0-0	0-0	1	4	5	0	16	0	1	3	0	19
00	Chris Lykes	1-2	0-0	2-2	0	2	2	0	4	1	1	0	0	12
01	DJ Vasiljevic	4-10	3-8	1-1	0	2	2	0	12	0	1	0	1	33
23	Kameron McGusty g	8-13	1-2	3-4	0	2	2	1	20	2	0	0	2	31
02	Isaiah Wong	4-9	0-1	4-5	2	2	4	1	12	1	2	0	2	26
05	Harlond Beverly	5-9	0-0	0-2	1	6	7	3	10	3	0	0	1	18
11	Anthony Walker	3-6	0-1	0-2	1	0	1	0	6	0	0	1	1	17
13	Filippos Gkogkos	0-1	0-0	0-0	1	1	2	0	0	0	0	0	0	2
15	Willie Herenton	1-1	0-0	0-0	0	0	0	0	2	0	0	0	1	2
22	Deng Gak	1-2	0-0	2-4	2	4	6	2	4	1	1	0	0	17
	Team				0	0	0							
	Totals	35-70	4-16	12-20	10	29	39	8	86	10	7	5	8	200

FG % 1st Half: 20-37 54.1% 2nd half: 15-33 45.5% Game: 35-70 50.0% Deadball 16.7% Rebounds 3FG % 1st Half: 3-10 30.0% 2nd half: 1-6 Game: 4-16 25.0% 4 FT % 1st Half: 4-5 80.0% 2nd half: 8-15 53.3% Game: 12-20 60.0%

Officials: Tom Morrissey, Jeff Pon, Lee Cassell Technical fouls: Flagler-Damerit Brown. Miami-None.

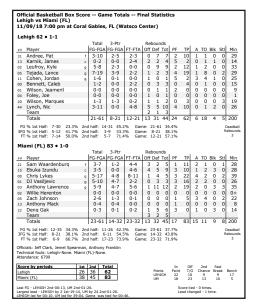
Attendance: 4662 Exhibition game

Score by periods	1st	2nd	Total
Flagler	26	39	65
Miami	47	39	86

	In	Off	2nd	Fast	
Points	Paint	T/O	Chance	Break	Bench
FLAG	26	7	0	2	16
UM	52	29	7	11	34

Deadball

Rebounds 0



11,	/13/18 7:00 pm at Co	orai													
Ste	ephen F. Austin 58 • 1	2-1													
			Total	3-Ptr		Reb	oun	ds .							
	Player		FG-FGA	FG-FGA	FT-FTA	Off	Def	Tot	PF	TP	Α	TO	Blk	Stl	Min
04	Davonte Fitzgerald	f	3-12	0-2	0-0	3	2	5	1	6	0	1	1	0	22
23	Nathan Bain	f	2-6	0-0	3-3	3	5	8	3	7	2	2	1	1	33
24	Samuli Nieminen	f	1-2	0-1	0-0	0	0	0	0	2	0	1	1	0	8
01	Kevon Harris	9	2-8	0-3	1-2	2	3	5	3	5	2	4	0	2	29
05	Shannon Bogues	9	5-10	3-5	1-1	0	1	1	2	14	2	3	1	1	30
02	Jock Hughes		1-3	0-0	0-0	1	0	1	1	2	0	1	0	0	8
03	Mitchell Seraille		0-2	0-0	0-0	0	0	0	2	0	1	3	0	0	14
11	Oddyst Walker		1-3	1-2	0-0	1	3	4	1	3	0	1	0	1	18
20	Aaron Walton		0-1	0-0	0-0	0	0	0	1	0	1	0	0	0	7
25	Karl Nicholas		8-11	0-0	1-1	3	5	8	1	17	0	1	0	0	21
32	Jovan Grujic		1-3	0-0	0-0	0	0	0	0	2	0	0	0	0	8
	Team Totals		24-61	4-13	6-7	14	20	34	15	58	8	18	4	5	198
3FG FT	6 % 1st Half: 14-30 46.7% 6 % 1st Half: 1-5 20.0% 6 % 1st Half: 3-4 75.0%	2nd		I-31 32.3 I-8 37.5 I-3 100	% Gan	ne: 2 ne: 4 ne:		30	.3% .8% .7%	•					Deadbourn ebourn 0
3FG FT	% 1st Half: 1-5 20.0%	2nd	half: half: Total	1-8 37.5 1-3 100	5% Gan 0.0 Gan	ne:	4-13 6-7 ooun	30 85 ds	.8% .7%					R	eboun
SFG FI Mia	5 % 1st Half: 1-5 20.0% F % 1st Half: 3-4 75.0% ami (FL) 96 • 2-0 Player	2nd 2nd	half: half: Total FG-FGA	3-Ptr	% Gan 0.0 Gan	Ret	1-13 6-7 oun Def	30 85 ds Tot	.8% .7%	TP	A	то		Sti	eboun 0
3FG F1 Mi i	6 % 1st Half: 1-5 20.0% 6 % 1st Half: 3-4 75.0% ami (FL) 96 ◆ 2-0 Player Sam Waardenburg	2nd	Total FG-FGA	3-Ptr FG-FGA	% Gan 0.0 Gan FT-FTA 0-1	Ret Off	1-13 6-7 soun Def 4	ds Tot	.8% .7% PF 3	2	5	2	0	Stl 1	Min 33
3FG FI Mi:	5 % 1st Half: 1-5 20.0% 7 % 1st Half: 3-4 75.0% ami (FL) 96 ◆ 2-0 Player Sam Waardenburg Ebuka Izundu	2nd 2nd	Total FG-FGA 1-6	3-Ptr FG-FGA 0-2 0-0	FT-FTA 0-1 0-1	Ret Off 0	4-13 6-7 soun Def 4 8	30 85 ds Tot 4 19	.8% .7% PF 3	2 22	5	2	0	Stl 1	Min 33
3FG FI Mi: 21 15	3 % 1st Half: 1-5 20.0 % 7 % 1st Half: 3-4 75.0 % ami (FL) 96 ◆ 2-0 Player Sam Waardenburg Ebuka Izundu Chris Lykes	2nd 2nd f c	Total FG-FGA 1-6 11-13 7-12	3-Ptr FG-FGA 0-2 0-0 2-5	FT-FTA 0-1 0-1 4-5	Ret Off 0 11	1-13 6-7 soun Def 4 8 2	30 85 ds Tot 4 19 2	.8% .7% PF 3 1	2 22 20	5 3 6	0	0 4 0	Stl 1 3 3	Min 33 32 28
3FG FI Mi: 21 15 00 01	5 % 1st Half: 1-5 20.0% % 1st Half: 3-4 75.0% ami (FL) 96 • 2-0 Player Sam Waardenburg Ebuka Izundu Chris Lykes DJ Vasiljevic	2nd 2nd	Total FG-FGA 1-6 11-13 7-12 4-9	3-Ptr FG-FGA 0-2 0-0 2-5 4-7	FT-FTA 0-1 0-1 4-5 5-5	Ret Off 0 11 0	1-13 6-7 boun Def 4 8 2	30 85 Tot 4 19 2 4	.8% .7% PF 3 1 1 3	2 22 20 17	5 3 6 0	2 0 1	0 4 0 0	Stl 1 3 3 0	Min 33 32 28 30
3FG FI Mi: 21 15 00 01 03	s % 1st Half: 1-5 20.0% f % 1st Half: 3-4 75.0% ami (FL) 96 ◆ 2-0 Player Sam Waardenburg Ebuka Izundu Chris Lykes DJ Vasiljevic Anthony Lawrence	2nd 2nd f c	Total FG-FGA 1-6 11-13 7-12 4-9 8-12	3-Ptr FG-FGA 0-2 0-0 2-5 4-7 2-4	FT-FTA 0-1 0-1 4-5 5-5 0-0	Ret Off 0 11 0	6-7 boun Def 4 8 2 3	30 85 Tot 4 19 2 4 3	.8% .7% PF 3 1 1 3 0	2 22 20 17 18	5 3 6 0 3	2 0 1 1	0 4 0 0	Stl 1 3 3 0 2	Min 33 32 28 30 31
3FG FI Mi: 21 15 00 01 03 02	5 % 1st Half: 1-5 20.0% for 1st Half: 3-4 75.0% ami (FL) 96 • 2-0 Player Sam Waardenburg Ebuka Izundu Chris Lykes DJ Vasiljevic Anthony Lawrence Willie Herenton	f c g	Total FG-FGA 1-6 11-13 7-12 4-9 8-12 0-0	3-Ptr FG-FGA 0-2 0-0 2-5 4-7 2-4 0-0	FT-FTA 0-1 0-1 4-5 5-5 0-0 0-0	Ret Off 0 11 0 1 0 0 0	1-13 6-7 soun Def 4 8 2 3 3	ds Tot 4 19 2 4 3	PF 3 1 1 3 0 0	2 22 20 17 18 0	5 3 6 0 3 0	2 0 1 1 1 0	0 4 0 0 1	Stl 1 3 3 0 2 0	Min 33 32 28 30 31
3FG FI Mii 21 15 00 01 03 02 05	s state Half: 1-5 20.0% f stat Half: 3-4 75.0% ami (FL) 96 • 2-0 Player Sam Waardenburg Ebuka Izundu Chris Lykes DJ Vasiljevic Anthony Lawrence Willie Herenton Zach Johnson	f c g	Total FG-FGA 1-6 11-13 7-12 4-9 8-12 0-0 5-11	3-Ptr FG-FGA 0-2 0-0 2-5 4-7 2-4 0-0 3-5	FT-FTA 0-1 0-1 4-5 5-5 0-0 0-0 2-4	Ret Off 0 11 0 1 0 1	1-13 6-7 boun Def 4 8 2 3 0 2	30 85 ds Tot 4 19 2 4 3 0 3	PF 3 1 1 3 0 0 1	2 22 20 17 18 0 15	5 3 6 0 3 0 4	2 0 1 1 1 0 3	0 4 0 0 1 0	Stl 1 3 3 0 2 0 0	Min 33 32 28 30 31 2
3FG FI Mi: 221 15 00 01 03 002	1% 1st Half: 1-5 20.0% 1% 1st Half: 3-4 75.0% ami (FL) 96 • 2-0 Player Sam Waardenburg Ebuka Izundu Chris Lykes DJ Vasijjevic Anthony Lawrence Wille Herenton Zach Johnson	f c g	Total FG-FGA 1-6 11-13 7-12 4-9 8-12 0-0	3-Ptr FG-FGA 0-2 0-0 2-5 4-7 2-4 0-0	FT-FTA 0-1 0-1 4-5 5-5 0-0 0-0	Ret Off 0 11 0 1 0 1 3	1-13 6-7 00un Def 4 8 2 3 0 2	30 85 ds Tot 4 19 2 4 3 0 3 4	PF 3 1 1 3 0 0	2 22 20 17 18 0	5 3 6 0 3 0	2 0 1 1 1 0	0 4 0 0 1	Stl 1 3 3 0 2 0	Min 33 32 28 30 31 2
3FG FI Mi: 221 15 00 01 03 002	s state Half: 1-5 20.0% f stat Half: 3-4 75.0% ami (FL) 96 • 2-0 Player Sam Waardenburg Ebuka Izundu Chris Lykes DJ Vasiljevic Anthony Lawrence Willie Herenton Zach Johnson	f c g	Total FG-FGA 1-6 11-13 7-12 4-9 8-12 0-0 5-11 1-6	3-Ptr FG-FGA 0-2 0-0 2-5 4-7 2-4 0-0 3-5	FT-FTA 0-1 0-1 4-5 5-5 0-0 0-0 2-4 0-2	Ret Off 0 11 0 1 0 1 3	1-13 6-7 boun Def 4 8 2 3 0 2	30 85 ds Tot 4 19 2 4 3 0 3	PF 3 1 1 3 0 0 1 2	2 22 20 17 18 0 15	5 3 6 0 3 0 4 1	2 0 1 1 1 0 3	0 4 0 0 1 0 0	Stl 1 3 3 0 2 0 0 1 1	Min 33 32 28 30 31 2 28
3FG FI Mii 21 15 00 01 03 02 05 22	5% ist Half: 1-5 20.0% ist Half: 3-7 75.0% ami (FL) 96 • 2-0 Player Sam Waardenburg Ebuka Izundu Chris Lykes DJ Vasiljevic Anthony Lawrence Willie Herenton Zach Johnson Deng Gak Team Totals \$\text{y}\$ ist Half: 23-41 56.1% \$\text{y}\$ ist Half: 23-41 56.1%	f c g g q	Total FG-FGA 1-6 11-13 7-12 4-9 8-12 0-0 5-11 1-6 37-69	3-Ptr FG-FGA 0-2 0-0 2-5 4-7 2-4 0-0 3-5 0-0	FT-FTA 0-1 0-1 4-5 5-5 0-0 0-0 2-4 0-2 11-18	Ret Off 0 11 0 0 1 3 1 17 ne: 3	4-13 6-7 sound Def 4 8 2 3 3 0 2 1 1 1 24	30 85 ds Tot 4 19 2 4 3 0 3 4 2 41	.8% .7% .7% .7% .1 .1 .3 .0 .0 .1 .2	2 22 20 17 18 0 15	5 3 6 0 3 0 4 1	2 0 1 1 1 0 3	0 4 0 0 1 0 0	Stl 1 3 3 3 0 2 0 0 1 1 10	Min 33 32 28 30 31 2 28 17
3FG FI Mii 21 15 00 01 03 02 05 22	5% ist Half: 1-5 20.0% in ist Half: 3-7 75.0% ami (FL) 96 * 2-0 Player Sam Waardenburg Ebuka Izundu Chris Lykes DJ Vasiljewic Anthony Lawrence Willie Herenton Zach Johnson Deng Gak Team Totals % ist Half: 23-41 56.1% % ist Half: 23-41 56.1%	f c g g g q	Total FG-FGA 1-6 11-13 7-12 4-9 8-12 0-0 5-11 1-6 37-69	3-Ptr FG-FGA 0-2 0-0 2-5 4-7 2-4 0-0 3-5 0-0 11-23	FT-FTA 0-1 0-1 4-5 5-5 0-0 0-0 2-4 0-2 11-18	Ret Off 0 11 0 0 1 3 1 17 ne: 3 ne: 1 17	4-13 6-7 soun Def 4 8 2 3 0 2 1 1 24 7-69 1-23	30 85 ds Tot 4 19 2 4 3 0 3 4 2 41	PF 3 1 1 3 0 0 1 2 11 6% 8%	2 22 20 17 18 0 15	5 3 6 0 3 0 4 1	2 0 1 1 1 0 3	0 4 0 0 1 0 0	Stl 1 3 3 3 0 2 0 0 1 1 10	Min 33 32 28 30 31 22 28 17
3FG FI Mi: 21 15 00 01 03 02 05 22	5% ist Half: 1-5 20.0% ist Half: 3-7 75.0% ami (FL) 96 • 2-0 Player Sam Waardenburg Ebuka Izundu Chris Lykes DJ Vasiljevic Anthony Lawrence Willie Herenton Zach Johnson Deng Gak Team Totals \$\text{y}\$ ist Half: 23-41 56.1% \$\text{y}\$ ist Half: 23-41 56.1%	f c g g g q	Total FG-FGA 1-6 11-13 7-12 4-9 8-12 0-0 5-11 1-6 37-69	3-Ptr FG-FGA 0-2 0-0 2-5 4-7 2-4 0-0 3-5 0-0	FT-FTA 0-1 0-1 4-5 5-5 0-0 0-0 2-4 0-2 11-18	Ret Off 0 11 0 0 1 3 1 17 ne: 3	4-13 6-7 soun Def 4 8 2 3 0 2 1 1 24 7-69 1-23	30 85 ds Tot 4 19 2 4 3 0 3 4 2 41	PF 3 1 1 3 0 0 1 2 11 6% 8%	2 22 20 17 18 0 15	5 3 6 0 3 0 4 1	2 0 1 1 1 0 3	0 4 0 0 1 0 0	Stl 1 3 3 3 0 2 0 0 1 1 10	Min 33 32 28 30 31 2 28 17
3FG FI Mia 21 15 00 01 03 02 05 22 FG 3FG FI	i % ist Hail: 1-5 20.0% ami (FL) 96 • 2-0 Player Sam Wardenburg Ebuka Izundu Chris Lykes DJ Vasijevic Anthony Lawrence Willie Herenton Deng Gak Team We i Hail: 32-41 56.1% % ist Hail: 32-41 56.1% % ist Hail: 32-41 56.0%	f c g g q	Total FG-FGA 1-6 11-13 7-12 4-9 8-12 0-0 5-11 1-6 37-69 half: 14 half: 10 Jeb Hart	3-Ptr FG-FGA 0-2 0-0 2-5 4-7 2-4 0-0 3-5 0-0 11-23 -28 50.0:8 62.5:16 62.5	FT-FTA 0-1 0-1 4-5 5-5 0-0 0-0 2-4 0-2 11-18 Gan 66 Gan	Ret Off 0 11 0 0 1 3 1 17 ne: 3 ne: 1 17	4-13 6-7 soun Def 4 8 2 3 0 2 1 1 24 7-69 1-23	30 85 ds Tot 4 19 2 4 3 0 3 4 2 41	PF 3 1 1 3 0 0 1 2 11 6% 8%	2 22 20 17 18 0 15	5 3 6 0 3 0 4 1	2 0 1 1 1 0 3	0 4 0 0 1 0 0	Stl 1 3 3 3 0 2 0 0 1 1 10	Min 33 32 28 30 31 22 28 17
## 21 15 00 01 03 02 05 22 FG 3FG FT	1% ist half: 1-5 20.0% ist half: 3-7 75.0% ami (FL) 96 • 2-0 Player Sam Waxdenburg Ebuka Izundu Chris Lykes DJ Vasiljevic Anthony Lawrence Willie Herenton Deng Gak Team Totals William 15-1 5-1 5-1 5-1 5-1 5-1 5-1 5-1 5-1 5-	f c g g q	Total FG-FGA 1-6 11-13 7-12 4-9 8-12 0-0 5-11 1-6 37-69 half: 14 half: 10 Jeb Hart	3-Ptr FG-FGA 0-2 0-0 2-5 4-7 2-4 0-0 3-5 0-0 11-23 -28 50.0:8 62.5:16 62.5	FT-FTA 0-1 0-1 4-5 5-5 0-0 0-0 2-4 0-2 11-18 Gan 66 Gan	Ret Off 0 11 0 0 1 3 1 17 ne: 3 ne: 1 17	4-13 6-7 soun Def 4 8 2 3 0 2 1 1 24 7-69 1-23	30 85 ds Tot 4 19 2 4 3 0 3 4 2 41	PF 3 1 1 3 0 0 1 2 11 6% 8%	2 22 20 17 18 0 15	5 3 6 0 3 0 4 1	2 0 1 1 1 0 3	0 4 0 0 1 0 0	Stl 1 3 3 3 0 2 0 0 1 1 10	Min 33 32 28 30 31 22 28 17
3FG F1 Mi: 21 15 00 01 03 02 05 22 FG 3FG F1 Office Atte	i % ist Half: 1-5 20.0% ist Half: 3-7 75.0% ami (FL) 96 • 2-0 Player Sam Waardenburg Ebuka Izundu Chris Lykes Chris Lykes Alband Izundu Chris Lykes Anthony Lawrence Anthony Lawrence Anthony Lawrence Anthony Lawrence Anthony Lawrence Sam	f c g g q	Total FG-FGA 1-6 11-13 7-12 4-9 8-12 0-0 5-11 1-6 37-69 4 half: 14 half: 16 half: 10 Jeb Hartne. Miami	3-Ptr FG-FGA 0-2 0-0 2-5 4-7 2-4 0-0 3-5 0-0 11-23 -28 50.0:8 62.5:16 62.5	FT-FTA 0-1 0-1 4-5 5-5 0-0 0-0 2-4 0-2 11-18 Gan 66 Gan	Ret Off 0 11 0 0 1 3 1 17 ne: 3 ne: 1 17	4-13 6-7 sound Def 4 8 2 3 3 0 2 1 1 24 7-69 1-23 1-18	30 85 ds Tot 4 19 2 4 3 0 3 4 2 41 53 47 61	PF 3 1 1 3 0 0 1 1 2 11 6% 8% 1%	2 22 20 17 18 0 15 2	5 3 6 0 3 0 4 1	2 0 1 1 1 1 0 3 0	0 4 0 0 1 0 0 1 6	Stl 1 3 3 0 0 0 1 10 ER	Min 33 32 28 30 31 2 28 17 201 201 201 2
3FG FI Mi: 21 15 00 01 03 02 05 22 FG 3FG Tech	'% ist wist - 1-5 20.00 ami (FL) 96 • 2-0 Player Dukardenburg Ebuka Izundu Chris Lykes Di Vasiljewic Danthon Deng Gak Wathon Santhon San	f c g g q 2ncc 2ncc 2ncc 2ncc 2ncc 2ncc 2ncc 2n	Total FG-FGA 1-6 11-13 7-12 4-9 8-12 0-0 5-11 1-6 37-69 i half: 14 i half: 15 i half: 10 Jeb Hartne. Miami	3-Ptr FG-FGA 0-2 0-0 2-5 4-7 2-4 0-0 3-5 0-0 11-23 1-28 50.0 8-8 62.5 1-16 62.5 ness (FL)-Non	FT-FTA 0-1 0-1 4-5 5-5 0-0 0-0 2-4 0-2 11-18 Gan 66 Gan	Ret Off 0 11 0 0 1 3 1 17 ne: 3 ne: 1 17	4-13 6-7 soun Def 4 8 2 3 0 2 1 1 24 7-69 1-23	30 85 ds Tot 4 19 2 4 3 0 3 4 2 41 53 47 61	PF 3 1 1 3 0 0 1 2 11 65% 88% .1%	2 22 20 17 18 0 15 2	5 3 6 0 3 0 4 1	2 0 1 1 1 0 3 0	0 4 0 0 1 0 0 1 6	Stl 1 3 3 3 0 2 0 0 1 1 10 R	Min 33 32 28 30 31 22 28 17

	/17/18 2:00 pm at Co														
Be	thune-Cookman 70 • 2	2-3	Total	3-Ptr			noun								
	P.I				FT-FTA		oun Def		PF	TP	٠.	то	nu.	Stl	
22	Player									0	A			Sti	Min
11	Soufiyane Diakite	f	0-3	0-1	0-0	0	2	2	2		1	1	1		16
12	Shawntrez Davis	f	1-6	0-1	0-0	0	2	2		2	0	1	0	0	16
01	Malik Maitland	q	11-16	5-7	2-2	3	6	9	3	29	3	4	0	3	38
02		9	2-6	0-1	0-0	0		2		4	1	2	0		16
15	Mark Gordon	9	2-6	1-3	0-0	0	1	1	4	5	0	2	0	0	17
03	Wali Parks		2-4	0-1	0-0	2	1 2	3	4	4	2	0	1	0	21
05	Leon Redd		1-5	0-4	1-2	1		3		3			0	1	
10	Cletrell Pope		7-10	0-0	4-4	2	8	10	2	18	1	0	3	1	31
21	Dondre Duffus Team		1-3	0-0	3-5	0	1	7	1	5	4	2	0	0	23
	Totals		27-59	6-18	10-13	11	29	40	25	70	12	14	5	5	199
Mi:	ami (FL) 78 • 3-0														
	(12) 70 - 5 0		Total	3-Ptr		Ret	oun	ds							
	Player				FT-FTA				PF	TP	A	то	Blk	Stl	Min
		f			FT-FTA				3	8	A 1	TO 0	Blk 0	Stl 0	Min 27
## 21	Player	f	FG-FGA	FG-FGA		Off	Def	Tot							
## 21 15	Player Sam Waardenburg		FG-FGA 4-6	FG-FGA 0-1	0-1	Off 1	Def 3	Tot 4 4 2	3	8	1	0	0	0 0 2	27
## 21 15 00	Player Sam Waardenburg Ebuka Izundu Chris Lykes	c	FG-FGA 4-6 2-8	FG-FGA 0-1 0-0	0-1 1-2	Off 1 3	Def 3	Tot 4 4	3 5	8	1	0	0	0	27 27
21 15 00 01	Player Sam Waardenburg Ebuka Izundu Chris Lykes	c g	FG-FGA 4-6 2-8 7-16	FG-FGA 0-1 0-0 3-8	0-1 1-2 4-5	Off 1 3 0	Def 3 1 2 3 7	Tot 4 4 2 5 9	3 5 3 1	8 5 21 20 13	1 1 6	2 2	0 3 0	0 0 2 3	27 27 36
## 21 15 00 01 03	Player Sam Waardenburg Ebuka Izundu Chris Lykes DJ Vasiljevic	g 9	FG-FGA 4-6 2-8 7-16 5-12	0-1 0-0 3-8 4-9	0-1 1-2 4-5 6-6	Off 1 3 0 2 2 1	3 1 2 3	Tot 4 4 2 5 9 3	3 5 3 1 1 2	8 5 21 20 13 9	1 6 2 2	0 2 2 2	0 3 0 0 0	0 0 2 3 1	27 27 36 32
21 15 00 01 03 05	Player Sam Waardenburg Ebuka Izundu Chris Lykes DJ Vasiljevic Anthony Lawrence	g 9	FG-FGA 4-6 2-8 7-16 5-12 4-11	FG-FGA 0-1 0-0 3-8 4-9 1-5	0-1 1-2 4-5 6-6 4-4	Off 1 3 0 2 2 1 2	Def 3 1 2 3 7 2	Tot 4 4 2 5 9 3	3 5 3 1	8 5 21 20 13	1 1 6 2 2	0 2 2 2 4	0 3 0 0	0 0 2 3	27 27 36 32 37
21 15 00 01 03 05	Player Sam Waardenburg Ebuka Izundu Chris Lykes DJ Vasiljevic Anthony Lawrence Zach Johnson Deng Gak Team	g 9	FG-FGA 4-6 2-8 7-16 5-12 4-11 3-10 1-2	FG-FGA 0-1 0-0 3-8 4-9 1-5 0-3 0-0	0-1 1-2 4-5 6-6 4-4 3-6 0-0	Off 1 3 0 2 2 1 2 3	Def 3 1 2 3 7 2 1 5	Tot 4 4 2 5 9 3 8	3 5 3 1 1 2 0	8 5 21 20 13 9 2	1 1 6 2 2 0 0	0 2 2 2 4 0 1	0 3 0 0 0 1 2	0 0 2 3 1 1	27 27 36 32 37 29 11
21 15 00 01 03 05	Player Sam Waardenburg Ebuka Izundu Chris Lykes DJ Vasiljevic Anthony Lawrence Zach Johnson Deng Gak	g 9	FG-FGA 4-6 2-8 7-16 5-12 4-11 3-10	0-1 0-0 3-8 4-9 1-5 0-3	0-1 1-2 4-5 6-6 4-4 3-6	Off 1 3 0 2 2 1 2	Def 3 1 2 3 7 2	Tot 4 4 2 5 9 3	3 5 3 1 1 2 0	8 5 21 20 13 9	1 1 6 2 2 0 0	0 2 2 2 2 4 0	0 3 0 0 0	0 0 2 3 1	27 27 36 32 37 29 11
21 15 00 01 03 05 22 FG 3FG	Player Sam Waardenburg Ebuka Izundu Chris Lykes Di Vasiijevic Anthony Lawrence Zach Johnson Deng Gak Team Totals % 1st Half: 10-35 28.5% % 1st Half: 2-11 18.2% % 1st Half: 2-26.7%	2nd 2nd 2nd 2nd 2nd	FG-FGA 4-6 2-8 7-16 5-12 4-11 3-10 1-2 26-65 half: 16 half: 6 half: 10	FG-FGA 0-1 0-0 3-8 4-9 1-5 0-3 0-0 8-26 i-30 53.3 15 40.0 i-12 83.3	0-1 1-2 4-5 6-6 4-4 3-6 0-0 18-24	Off 1 3 0 2 2 1 2 3	Def 3 1 2 3 7 2 1 5 24 6-65 8-26	Tot 4 4 2 5 9 3 3 8 38	3 5 3 1 1 2 0	8 5 21 20 13 9 2	1 1 6 2 2 0 0	0 2 2 2 4 0 1	0 3 0 0 0 1 2	0 0 2 3 1 1 0	27 27 36 32 37 29 11
21 15 00 01 03 05 22 FG 3FG FT Office (FL)	Player Sam Waardenburg Ebuka Izundu Chris Lykes DJ Vasiligeri Anthony Lawrence Zach Johnson Deng Gak Totals Totals 10.135 28.6% % 15 Half 2.1 18.2% % 15 Half 2.1 18.2% mical Holis: Bethune-Cookman nical foils: Bethune-Cookman ndance: 6322	g g g q 2no 2no 2no 2no 2no	FG-FGA 4-6 2-8 7-16 5-12 4-11 3-10 1-2 26-65 4 half: 16 4 half: 6 1 half: 10 ill Coving	FG-FGA 0-1 0-0 3-8 4-9 1-5 0-3 0-0 8-26 i-30 53.: 15 40.0 i-12 83.: ton Jr Davis; Cle	0-1 1-2 4-5 6-6 4-4 3-6 0-0 18-24 3% Gan	Off 1 3 0 2 2 1 2 3 14 ne: 2 ne: 1	Def 3 1 2 3 7 2 1 5 24 8-6-65 8-24	Tot 4 4 2 5 9 3 3 8 38	3 5 3 1 1 2 0	8 5 21 20 13 9 2	1 1 6 2 2 0 0	0 2 2 2 4 0 1	0 3 0 0 0 1 2	0 0 2 3 1 1 0	27 27 36 32 37 29 11 199
## 21 15 00 01 03 05 22 FG 3FG FT Official FC (FL) Atte	Player Sam Waardenburg Ebuka Izundu Chris Lykes DJ Vasiligevi DJ Vasiligevi Deng Gak Team No 14 Haff: 10-35 28.6% No 14 Haff: 21-11 18.2% No 14 Haff: 21-12 66.7% Ist half: Bell 20 66.7% Ist half: Be	g g g q 2nc 2nc 2nc 2nc n-Si	FG-FGA 4-6 2-8 7-16 5-12 4-11 3-10 1-2 26-65 5 half: 16 5 half: 10 ill Coving nawntrez	FG-FGA 0-1 0-0 3-8 4-9 1-5 0-3 0-0 8-26 i-30 53.3 ton Jr Davis; Cle	0-1 1-2 4-5 6-6 4-4 3-6 0-0 18-24 3% Gan	Off 1 3 0 2 2 1 2 3 14 ne: 2 ne: 1	Def 3 1 2 3 7 2 1 5 24 8-26 8-24	Tot 4 4 2 5 9 3 3 8 38 40 30 75	3 5 3 1 1 2 0 15 .0% .8%	8 5 21 20 13 9 2	1 1 6 2 2 0 0	0 2 2 2 4 0 1	0 3 0 0 0 1 2	0 0 2 3 1 1 0 7	27 27 36 32 37 29 11 199
## 21 15 00 01 03 05 22 FG FT Office (FL) Atte	Player Sam Waardenburg Sam Waardenburg Ebuka Izundu Chris Lykes D) Vasiljevic Anthony Lawrence Zach Jöhnson Deng Gak Tetam Totals Wa Istali: 10-35 28.6% % Listali: 10-35 28.6% % Listali: 10-35 28.6% Ma Roberts, Mar Schmender George George March Cookern M	g g g q 2nd 2nd 2nd 2nd 2nd 31	FG-FGA 4-6 2-8 7-16 5-12 4-11 3-10 1-2 26-65 1 half: 16 1 half: 6 1 half: 10 ill Coving nawntrez	FG-FGA 0-1 0-0 3-8 4-9 1-5 0-3 0-0 8-26 3-30 53.3 15 40.0 1-12 83.3 ton Jr Davis; Cle	0-1 1-2 4-5 6-6 4-4 3-6 0-0 18-24 3% Gan	Off 1 3 0 2 2 1 2 3 14 ne: 2 ne: 1	Def 3 1 2 3 7 2 1 5 24 8-6-65 8-24	Tot 4 4 2 5 9 3 3 8 38 40 30 75	3 5 3 1 1 2 0 15 .0%	8 5 21 20 13 9 2	1 1 6 2 2 0 0	0 2 2 2 2 4 0 1	0 3 0 0 0 1 2	0 0 2 3 1 1 0 7	27 27 36 32 37 29 11 199
## 21 15 00 01 03 05 22 FG FT Office (FL) Atte	Player Sam Waardenburg Sam Waardenburg Ebuka Izundu Chris Lykes D) Vasiljevic Anthony Lawrence Zach Jöhnson Deng Gak Tejam Totals Sak 18-35 28-66 W 1st Half: 10-35 28-66 W 1st Half: 211 18-75 W 1st	g g g q 2nc 2nc 2nc 2nc n-Si	FG-FGA 4-6 2-8 7-16 5-12 4-11 3-10 1-2 26-65 1 half: 16 1 half: 6 1 half: 10 ill Coving nawntrez	FG-FGA 0-1 0-0 3-8 4-9 1-5 0-3 0-0 8-26 i-30 53.3 ton Jr Davis; Cle	0-1 1-2 4-5 6-6 4-4 3-6 0-0 18-24 3% Gan	Off 1 3 0 2 2 1 2 3 14 ne: 2 ne: 1	Def 3 1 2 3 7 2 1 5 24 26-65 8-24 mi	Tot 4 4 2 5 9 3 3 8 38 40 30 75	3 5 3 1 1 2 0 15 .0% .8% .0%	8 5 21 20 13 9 2 78	1 1 6 2 2 0 0 0	0 2 2 2 2 4 0 1 111	0 3 0 0 0 1 2	0 0 2 3 1 1 0 7 7	27 27 36 32 37 29 11 199 Deadbailebounc 2

Official Basketball Box Sc La Salle vs Miami (FL) 11/22/18 11:30 am at Til			ne Tota	als Fi	nal S	itatis	tics						
La Salle 49 • 0-5													
		Total	3-Ptr		Reb	ounds							
** Player	- 1	FG-FGA	FG-FGA	FT-FTA	Off I	Def To	t PF	TP	A	TO	Blk	StI	Min
04 BROOKINS, Miles	f	2-9	0-4	2-2	0		4 1	6	0	1	1	0	25
24 KIMBROUGH, Jared	f	5-5	0-0	0-1	1	2	3 2	10	2	1	1	0	26
oo POWELL, Pookie	9	4-12	0-5	0-0	1		3 2	8	2	3	0	1	30
DI BEATTY, David	9	1-9	1-6	2-2	0		2 4	5	1	2	0	0	18
25 CARTER, Traci	9	2-3	0-1	0-0	0		1 4	4	1	3	0	2	15
3 MOULTRIE, Jamir		0-2	0-0	0-0	0		1 1	0	1	2	0	0	15
10 DEAS, Isiah	_	2-7	0-4	0-1	1		1 1	4	2	5	0	0	28
11 CROSWELL, Ed		2-5	0-0	1-3	4		6 0	5	0	1	0	0	16
12 MOSELY, Cheddi	_	3-8	1-5	0-0	0		2 5	7	0	0	0	3	21
14 LAFOND, Andrew		0-0	0-0	0-0	0		1 1	0	0	0	1	0	3
31 SULLIVAN, Cian Team		0-0	0-0	0-0	1		4 1	U	U	U	1	0	- 3
Totals	\dashv	21-60	2-25	5-9			8 22	49	9	20	3	6	200
FT % 1st Half: 1-2 50.0% Miami (FL) 85 • 4-0	2nd	half: 4	-7 57.1	1% Gan		5-9 ounds	55.6%						2
* Plaver	- 1			FT-FTA		ounus Def To		TP	A	то	nu.	StI	Min
21 Sam Waardenburg	r	4-10	1-3	1-2	1		4 0	10	2	2	1	0	28
is Fhuka Izundu	ċ	5-5	0-0	0-0	2		8 4	10	1	5	1	1	23
o Chris Lykes		5-7	1-1	7-8	ñ		1 2	18	Ô	3	ô	2	29
DJ Vasiljevic	9	5-8	3-5	2-2	0		7 0	15	3	2	0	0	28
3 Anthony Lawrence	9	3-8	0-4	0-0	0	5	5 2	6	3	4	2	2	32
2 Willie Herenton	i I	1-1	1-1	2-2	0		0 0	5	0	0	0	0	2
5 Zach Johnson		3-8	1-3	5-7	0		4 0	12	5	1	0	1	27
10 Dominic Proctor		0-0	0-0	0-0	0		0 0	0	0	0	0	0	1
13 Anthony Mack		2-4	1-2	0-0	0		0 3	5	0	2	0	1	15
22 Deng Gak		2-4	0-0	0-0	3		7 3	4	1	0	0	0	15
Team Totals	-	30-55	8-19	17-21	6		9 14	0.5	15	19	4	7	200
101013		half: 10	-23 43.5 -9 33.3	, 5% Gan 8% Gan	ne: 3	0-55	54.5% 42.1%	05	123			- 1	Deadbal Debound
3FG % 1st Half: 5-10 50.0% FT % 1st Half: 4-5 80.0% Officials: Chris Rastatter, Ed Crens fechnical fouls: La Salle-TEAM. Mis	2nd	half: 13 , Tommy (FL)-Non	Short	, dan									
## 3FG % 1st Half: 5-10	2nd haw ami	, Tommy (FL)-Non	Short e.	, a dan									
3FG % 1st Half: 5-10 50.0% FT % 1st Half: 4-5 80.0% Officials: Chris Rastatter, Ed Crens Technical fouls: La Salle-TEAM. Mis Attendance: 866	2nd haw ami	, Tommy (FL)-Non	Short e.	, a dui		Return	In			2nd	Fa		
3FG % 1st Half: 5-10 50.0% FT % 1st Half: 4-5 80.0% Officials: Chris Rastatter, Ed Crens rechnical fouls: La Salle-TEAM. Mix tttendance: 866 Score by periods 1. 2. Salle 1.	2nd haw ami	, Tommy (FL)-Non	Short e. etal	, a Gui		Points LAS	Pain 26	: T/	, 0 C	hance 7	Bre 4	ak	Bench 16
3FG % 1st Half: 5-10 50.0% FT % 1st Half: 4-5 80.0% Officials: Chris Rastatter, Ed Crens echnical fouls: La Salle-TEAM. Mis lttendance: 866	2nd haw ami	, Tommy (FL)-Non	Short e.	7.0			Pain	: T/	, 0 C	hance	Bre	ak	

Official Basketball Box So Miami (FL) vs Fresno Sta	te					Jul								
11/23/18 11:00 am at Ti	itai	1 Gym												
Miami (FL) 78 • 5-0														
		Total	3-Ptr		Reb	oound	ds .							
## Player		FG-FGA	FG-FGA	FT-FTA	Off	Def '	Γot	PF	TP	Α	TO	Blk	Stl	Min
21 Sam Waardenburg	f	1-5	0-2	4-5	1	3	4	2	6	0	0	0	1	24
15 Ebuka Izundu	С	3-3	0-0	4-5	1	5	6	5	10	1	0	1	0	21
00 Chris Lykes	g	6-16	2-8	3-4	0	5	5	3	17	2	4	0	3	35
01 DJ Vasiljevic	9	4-10	4-7	0-0	1	4	5	2	12	1	2	0	0	38
3 Anthony Lawrence	q	2-5	0-1	3-3	1	4	5	3	7	3	5	0	1	31
5 Zach Johnson		8-16	1-4	7-11	1	1	2	3	24	3	0	0	2	34
13 Anthony Mack		0-1	0-0	0-0	0	0	0	1	0	1	0	0	0	5
22 Deng Gak		1-1	0-0	0-0	1	0	1	1	2	1	0	0	0	12
Team					1	0	1							
Totals		25-57	7-22	21-28	7	22	29	20	78	12	11	1	7	200
FG % 1st Half: 13-31 41.9% 3FG % 1st Half: 4-12 33.3% FT % 1st Half: 7-9 77.8%	2ni	1 half: 12 1 half: 3 1 half: 14	10 30.	0% Gan	ne:	!5-57 7-22 !1-28	31.	8%						Deadbal Sebound 2
Fresno State 76 • 2-2		Total	3-Ptr		Ret	oouno	ls .							
** Player		FG-FGA	FG-FGA	FT-FTA	Off	Def '	Tot	PF	TP	Α	TO	Blk	Stl	Min
20 BITTNER, Sam	f	2-4	0-2	0-0	3	2	5	3	4	6	0	0	0	33
32 GRIMES, Nate	f	4-9	0-0	1-2	5	10	15	2	9	1	1	4	0	27
00 WILLIAMS, New	q	3-7	2-4	0-0	1	4	5	4	8	0	3	1	1	30
04 HUGGINS, Braxton	9	10-21	5-10	3-4	1	3	4	5	28	0	2	0	0	31
21 TAYLOR, Deshon	9	8-14	2-6	7-8	0	2	2	4	25	3	6	0	3	32
03 McWILLIAMS, Johnny		0-0	0-0	0-0	0	1	1	1	0	1	0	0	0	3
11 GRAY, Christian		0-1	0-0	2-4	0	1	1	2	2	0	1	0	0	10
13 AGAU, Aquir		0-0	0-0	0-0	0	0	0	1	0	0	2	0	0	3
35 ROJAS, Lazaro		0-0	0-0	0-0	0	0	0	0	0	0	1	0	0	3
55 BLACKWELL, Noah		0-2	0-1	0-0	0	3	3	3	0	5	4	0	0	28
Team					3	4	7							
Totals		27-58	9-23	13-18	13	30	43	25	76	16	20	5	4	200
FG % 1st Half: 15-25 60.0% 3FG % 1st Half: 4-9 44.4% FT % 1st Half: 7-10 70.0% Officials: Mike Greenstein, Kevin I fechnical fouls: Miami (FL)-None.	2nı 2nı Brill,	half: 6	-14 35. i-8 75. iell	7% Gan	ne: 9	17-58 9-23 13-18	39.	1%						Deadbal lebound 1
Attendance: 906 Score by periods	lst	2nd Te	otal					In	0		2nd	Fa	_	
	37		78			Point	5	In Paint	T/		∠na hance			Bench
	41		76			UM		34	1	6	7			26
	TA					FRES		28	8		13	0)	2
									core t					
ast FG - UM 2nd-00:01, FRES 2nd-02 aroest lead - UM by 6 2nd-16:43. FR	2:33 EC H	v 5 1et-17	51					14	ead ch	2000	4 - 11	time	-	

Official Basketball Box : Miami (FL) vs Seton Ha 11/25/18 7:30 pm at T	I		ne Tota	ıls Fi	nal :	Stat	isti	cs						
Miami (FL) 81 • 5-1														
		Total	3-Ptr		Rel	boun	ds							
## Player		FG-FGA	FG-FGA	FT-FTA	Off	Def	Tot	PF	TP	A	TO	Blk	Stl	Min
15 Ebuka Izundu	С	3-4	1-1	4-6	1	4	5	4	11	1	2	2	0	21
00 Chris Lykes	q	7-13	2-5	2-2	0	4	4	4	18	2	5	0	2	37
01 DJ Vasiljevic	9	3-8	2-5	0-0	0	5	5	0	8	5	0	0	0	34
03 Anthony Lawrence	9	8-16	0-5	1-2	0	2	2	4	17	1	4	1	1	32
os Zach Johnson	9	5-7	2-3	6-6	0	3	3	2	18	2	2	0	0	37
21 Sam Waardenburg		2-4	0-1	1-2	0	5	5	1	5	0	2	0	1	24
22 Deng Gak		2-3	0-0	0-0	2	1	3	3	4	0	1	1	0	15
Team					1	1	2							
Totals		30-55	7-20	14-18	4	25	29	18	81	11	16	4	4	200
FG % 1st Half: 16-24 66.7% 3FG % 1st Half: 3-8 37.5% FT % 1st Half: 10-12 83.3% Seton Hall 83 • 4-2	2nd		I-31 45.2 -12 33.3 I-6 66.3	3% Gar	ne: 3 ne: ne: 1	7-20	35	.5% .0% .8%						Deadball ebounds 2,1
		Total	3-Ptr		Rel	boun	ds							
## Player		FG-FGA	FG-FGA	FT-FTA	Off	Def	Tot	PF	TP	l a	то	Blk	Stil	Min
01 NZEI, Michael	f	8-8	0-0	5-7	1	3	4	2	21	0	0	0	0	33
23 MAMUKELASHVILI, S.	f	4-12	1-4	0-0	0	5	5	2	9	3	0	1	1	30
00 McKNIGHT, Ouincy		7-9	1-1	1-2	1	3	4	3	16	5	1	n	3	33
13 POWELL, Myles	9	6-15	4-12	1-1	1	2	3	2	17	2	4	0	0	37
22 CALE, Myles	9	1-4	0-2	1-2	0	5	5	3	3	1	1	0	0	14
02 NELSON, Anthony	,	0-0	0-0	0-0	0	0	0	3	0	2	4	0	0	5
14 RHODEN, Jared		4-7	0-2	0-0	2	2	4	2	8	1	- 1	0	1	24
15 THOMPSON, Taurean		3-8	0-1	1-2	1	1	2	2	7	1	1	0	0	14
33 REYNOLDS, Shavar		0-1	0-1	0-0	Ô	1	1	1	ó	0	1	0	0	7
35 GILL, Romaro		1-1	0-0	0-0	0	0	0	1	2	0	0	0	0	3
Team			0 0	0.0	1	1	2	-	-				-	,
Totals		34-65	6-23	9-14	7	23	30	21	83	15	13	1	5	200
FG % 1st Half: 19-33 57.6%	200	i half: 15	-32 46.9	9% Gar	ne: 3	34-65	52	.3%						Deadball
3FG % 1st Half: 3-11 27.3%			-12 25.0		ne:			.1%						ebounds
FT % 1st Half: 4-7 57.1%	2nd	i half: 5	i-7 71.4	1% Gar	ne:	9-14	64	.3%						3
Officials: Michael Irving, Chris R	actatt	or Miles (roonstois											
Technical fouls: Miami (FL)-Non Attendance: 1589														
Score by periods	1st		otal					In	0		2nd		st	
Miami (FL)	45		31			Point	s	Paint 34	T/		hano 5		aak 1	Bench
Seton Hall	45	38 8	33			HALL		34 56	1		9	- 1		9 17
Last FG - UM 2nd-03:23, HALL 2nd- Largest lead - UM by 6 1st-12:18, H UM led for 12:29. HALL led for 20:3	ALL by	7 2nd-06:	22. d for 06:47					9	core t ead ch	- ied - 1	L2 tim	es.		-

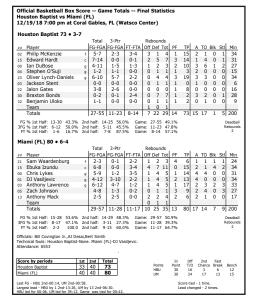
05 Eu 02 SI 00 G 32 Pe 35 Is 11 M	ayer ugene Omoruyi haquille Doorson eo Baker eter Kiss	f	Total FG-FGA	3-Ptr											
05 Eu 02 SI 00 G 32 Pe 35 Is 11 M	ugene Omoruyi haquille Doorson eo Baker		FG-FGA				oun								
02 SI 00 G 32 Pe 35 Is 11 M	haquille Doorson eo Baker			FG-FGA	FT-FTA	Off	Def	Tot		TP	Α	TO	Blk	StI	Min
00 G 32 Pe 35 Is 11 M	eo Baker		5-12	1-3	0-0	1	3	4	3	11	1	5	1	1	32
32 Pe 35 Is 11 M		C	0-0	0-0	1-3	4	6	10	0	1	0	0	1	0	26
35 Is	eter Kiss	9	7-17	2-6	0-0	0	7	7	2	16	6	4	2	0	39
11 M		9	5-10	2-6	0-0	0	3	3	0	12	0	1	1	3	26
	sa Thiam	9	2-7	1-5	2-2	0	7	7	1	7	1	1	2	2	30
	amadou Doucoure		0-1	0-0	0-0	1	0	1	0	0	0	0	0	0	2
	yles Johnson		0-1	0-0	0-0	0	2	2	2	0	1	1	0	1	12
	aleb McConnell		0-0	0-0	0-0	0	0	0	0	0	0	0	0	0	- 1
	ontez Mathis		2-4	0-1	0-1	0	1	1	2	4	0	1	0	1	13
	on Harper Jr.		3-7	0-3	0-0	2	2	4	3	6	1	1	1	0	19
	eam ntals		24-59	6-24	3-6	0	32	40	13	57		14	8	8	200
FT %	1st Half: 0-0 0.0%	2nd	half: 4-	-28 39.3 -13 30.8 -6 50.0	% Gan	ne: 6		25	.7% .0% .0%						eboun 1
FT %		2nd	half: 4-	13 30.8	% Gan	ne: 6	5-24	25 50	.0%						ebour
FT %	1st Half: 0-0 0.0%	2nd 2nd	half: 4- half: 3	-13 30.8 -6 50.0	1% Gan 1% Gan	ne: 6	5-24 3-6	25 50 ds	.0%	тр	A	то	Blk	R	ebour 1
FT % Miam ss Pl 15 Et	1st Half: 0-0 0.0% ni (FL) 54 ◆ 5-2 ayer buka Izundu	2nd 2nd	Total FG-FGA	3 30.8 -6 50.0 3-Ptr FG-FGA 0-1	% Gan % Gan FT-FTA 2-2	Reb Off	5-24 3-6 ioun Def	ds Tot	.0% .0% PF	12	1	2	1	Sti 0	Mir 26
FT % Miam ss Pl 15 Et	1st Half: 0-0 0.0% ni (FL) 54 • 5-2 ayer	2nd 2nd	half: 4- half: 3 Total FG-FGA	13 30.8 -6 50.0 3-Ptr FG-FGA	% Gan	Reb Off 4	5-24 3-6 ioun Def 8 2	25 50 ds Tot 12 2	.0% .0% PF 2 2	12 8	1 4	2	1	Sti 0	Mir 26
## PI 15 El 00 Cl 01 D.	ni (FL) 54 • 5-2 ayer buka Izundu hris Lykes J Vasiljevic	2nd 2nd	Total FG-FGA 5-8 3-11 1-8	3-Ptr FG-FGA 0-1 2-6 1-6	% Gan % Gan FT-FTA 2-2 0-0 0-0	Reb Off 4 0	5-24 3-6 ioun Def 8 2	25 50 ds Tot 12 2	.0% .0% PF 2 2 3	12 8 3	1 4 0	2 5 2	1 0 0	Sti 0	Mir 26 32 38
## Pl 15 Et 100 Cl 101 D.	ai (FL) 54 • 5-2 ayer buka Izundu hris Lykes J Vasiljevic nthony Lawrence	2nd 2nd c g	Total FG-FGA 5-8 3-11 1-8 6-13	3-Ptr FG-FGA 0-1 2-6 1-6 4-8	% Gan % Gan FT-FTA 2-2 0-0 0-0 0-0	Reb Off 4 0 2	5-24 3-6 ioun Def 8 2 1	ds Tot 12 2 3	.0% .0% PF 2 2 3 1	12 8 3 16	1 4 0 4	2 5 2 0	1 0 0 2	Stl 0 1 0 1	Mir 26 32 38 36
## Pl 15 Et 100 Cl 11 D. 103 Ai 105 Zi	ni (FL) 54 • 5-2 ayer buka Izundu hris Lykes J Vasiljevic nthony Lawrence ach Johnson	2nd 2nd c g	Total FG-FGA 5-8 3-11 1-8 6-13 6-15	3-Ptr FG-FGA 0-1 2-6 1-6 4-8 0-4	% Gan % Gan FT-FTA 2-2 0-0 0-0 0-3	Reb Off 4 0 2 1	5-24 3-6 ioun Def 8 2 1 7	ds Tot 12 2 3 8 4	.0% .0% PF 2 2 2 3 1 2	12 8 3 16 12	1 4 0 4 2	2 5 2 0 2	1 0 0 2 2	Stl 0 1 0 1 3	Min 26 32 38 36 37
## Pl 15 Eb 100 Cl 101 D. 103 Ai 105 Zi 21 Si	ai (FL) 54 • 5-2 ayer buka Izundu hris Lykes J Vasiljevic nthony Lawrence and Waardenburg	c g g	Total FG-FGA 5-8 3-11 1-8 6-13 6-15 1-7	3-Ptr FG-FGA 0-1 2-6 1-6 4-8 0-4 0-3	FT-FTA 2-2 0-0 0-0 0-3 0-0	Reb Off 4 0 2 1 2	5-24 3-6 ioun Def 8 2 1 7 2	ds Tot 12 2 3 8 4	.0% .0% PF 2 2 3 1 2 0	12 8 3 16 12 2	1 4 0 4 2 0	2 5 2 0 2 2	1 0 0 2 2 2	Stl 0 1 0 1 3 0	Min 26 32 38 36 37
## Pl 15 Et 100 Cl 01 D. 03 Ai 05 Zi 21 Si	ni (FL) 54 • 5-2 ayer buka Izundu hris Lykes J Vasiljevic nthony Lawrence ach Johnson	c g g	Total FG-FGA 5-8 3-11 1-8 6-13 6-15	3-Ptr FG-FGA 0-1 2-6 1-6 4-8 0-4	% Gan % Gan FT-FTA 2-2 0-0 0-0 0-3	Reb Off 4 0 2 1	5-24 3-6 ioun Def 8 2 1 7	ds Tot 12 2 3 8 4	.0% .0% PF 2 2 2 3 1 2	12 8 3 16 12	1 4 0 4 2	2 5 2 0 2	1 0 0 2 2	Stl 0 1 0 1 3	eboun

FG % 1st Half: 16-28 57.1% 2nd half: 14-30 46.7% Game: 30-58 51.7% D	Min 24 25 28 28 38 25 24 4 4
Page Fe-FGA Fe-	24 25 28 28 38 25 24 4 4
29 Bruner, Jordan	24 25 28 28 38 25 24 4 4
22	25 28 28 38 25 24 4 4
Octobeland, Alex 0 3-11 0-2 1-1 0 3 3 0 -7 4 1 0 2 1 0 1	28 28 38 25 24 4 4
132 Philis, Trey	28 38 25 24 4 4
25 Onl, Miye 0 10-15 1-4 8-10 0 6 6 3 29 1 2 0 1 1 0 0 0 0 0 0 0	38 25 24 4 4 200
95 Swini, Azar	25 24 4 4 200
20 Attorson, Paul 2 9-10 0-0 1-2 2 3 5 2 17 0 0 0 0 1 2 2 2 Williams, Austin 0-0 0-0 0-0 0-0 0 0 0 0 0 0 0 0 0 0 0	24 4 4 200
22 Williams, Austin 0-0 0-0 0-0 0 0 0 0 0 0 0 0 0	4 4 200
35 Kelly, Isasish	200
Team	200
Totals 30-58 4-18 13-17 4-31 35 15 77 15 11 2 7 7 5 11 2 7 7 5 11 2 7 7 5 11 2 7 7 5 11 2 7 7 5 11 2 7 7 5 11 2 7 7 7 15 11 2 7 7 7 15 11 2 7 7 15 11 2 7 7 15 11 2 7 7 15 11 2 7 7 15 11 2 7 7 15 11 2 7 7 15 11 2 7 7 15 11 2 7 7 15 11 2 7 7 15 11 2 7 7 15 11 2 7 7 15 11 2 7 7 15 11 2 7 7 15 11 2 7 7 15 11 2 7 7 15 11 2 7 7 15 11 2 7 7 15 11 2 7 15 11 2 7 15 11 2 7 15 11 2 7 15 11 2 7 15 11 2 7 15 15 11 2 7 15 15 11 2 7 15 15 11 2 7 15 15 11 2 15 15 15 15	
Fig. State State	
36 % Ist Half: 1-7 14.3% 2nd half: 3-11 27.3% Game: 4-16 22.2% Reference 14.5% Reference	ladbat
sz Player For Capific Price	bounds 2
se Player FS-FGA FG-FGA F-FTA OFF DeT Tol PF TD A TO BMS SSI 22 Deng Gak r 1-2 0-0 34 2 1 3 1 5 0 1 2 15 Ebuka Tzundu c 8-11 0-0 3-4 2 7 9 2 19 0 0 2 05 Christ Lykes g 5-13 1-5 1 2 0 0 0 3 10 Anthony Lawrence g 4-13 1-8 0-0 1 7 8 3 9 3 2 0 5 05 Zach Johnson g 39 0-2 5-5 0 3 3 2 11 5 0 1 10 D/Vasiljevic g 5-12 4-10 3-3 1 5 6 3 17 1 0 1 12 Anthony Mack 0 -3 0-1 0-0 0 0 0 0 1 02 Sam Waardenburg 0-0 0-0 0-0 0 0 0 0 0 12 Sam Waardenburg 0-0 0-0 0-0 0 0 0 0	
22 Deng Gak r 1.22 0.00 3.44 2 1 3 1 5 0 1 2 0 15 Ebuka Izundu c 8:11 0.0 3.44 2 7 9 2 19 0 2 0 00 Chris Iykes 9 5:13 1:5 1:2 0 0 0 3 12 3 5 0 1 7 8 9 3 2 0 2 0 1 7 8 3 9 3 2 0 2 3 3 3 3 2 1 2 3 9 3 2 0 2 3 3 3 3 2 1 </td <td>Min</td>	Min
18 Ebuka Tzundu c 8-11 0-0 3-4 2 7 9 2 19 0 0 2 00 Christ Lykes g 1-13 1-5 1-2 0 0 3 12 3 0 0 1 02 Azach Johnson g 4-13 1-8 0-0 1-7 8 3 9 3 2 0 2 1-2 1-1 0 0 0 0 1 0 0 0 0 1 0	19
oo Chris Lykes 9 5-13 1-5 1-2 0 0 0 3 12 3 5 0 1 20 Anthony Lawrence 9 4-13 1-8 0 1 7 8 9 3 0 1 3 9 3 2 0 1 7 8 1 <td>29</td>	29
65 Zech Johnson q 3-9 0-2 5-5 0 3 3 2 11 5 1 0 1 0 0 3 3 2 11 5 1 0 1 0 1 1 0 1 0 0 1 0 0 1 0	34
01 DJ Vasiljevic 5-12 4-10 3-3 1 5 6 3 17 1 1 0 1 13 Anthony Mack 0-3 0-1 0-0 0 2 2 1 0 0 1 0 0 1 0 0 1 0	37
13 Anthony Mack 0-3 0-1 0-0 0 2 2 1 0 0 1 0 0 2 2 S 3 Maardenburg 0-0 0-0 0-0 0 0 1 0 0 0 0 0 0 0 0 0 0 0	35
21 Sam Waardenburg 0-0 0-0 0-0 0 0 1 0 0 0 0 0 Team	28
Team 1 1 2	12
	6
Totals 26-63 6-26 15-18 7 26 33 16 73 12 11 4 5	
3FG % 1st Half: 5-14 35.7% 2nd half: 1-12 8.3% Game: 6-26 23,1% Re FT % 1st Half: 12-14 85.7% 2nd half: 3-4 75.0% Game: 15-18 83.3% Officials: Ray Styons, Dwayne Gladden, Anthony Burris Technical fouls: Yale-None. Miam! (FL)-None.	200 eadball bounds
Attendance: 5749 2018 Air Force Reserve HoopHall Invitational presented by Citi	2
Score by periods 1st 2nd Total In Off 2nd Fast	
Tale 33 30 77 YALF 44 11 6 11	2
Miami (FL) 49 24 73 UM 36 11 9 10	

Of	ficial Basketball Box	Score	e Gai	ne Tota	ıls Fi	nal S	Statist	ics		_		_	_	
	ami (FL) vs Penn /04/18 7:00 pm at P	hilad	lelphia,	Pa. (T	he Pale	stra)							
Mi	ami (FL) 75 • 5-4													
			Total	3-Ptr		Reb	ounds							
::	Plaver		FG-FGA	FG-FGA	FT-FTA	Off I	Def Tot	PF	TP	Α	то	Blk	StI	Min
21	Sam Waardenburg	f	5-7	2-3	2-3	2	1 3	2	14	0	1	0	0	37
15	Ebuka Izundu	с	4-8	0-0	1-1	4	3 7	5	9	2	0	0	2	26
00	Chris Lykes	q	5-15	0-4	6-8	0	4 4		16	5	4	0	0	31
01	DJ Vasiljevic	9	4-7	2-5	0-0	2	1 3		10	0	0	0	0	34
03	Anthony Lawrence	9	3-6	1-2	2-4	0	3 3	2	9	2	1	1	0	34
05	Zach Johnson		7-14	1-5	2-3	0	1 1	0	17	1	1	1	0	29
13			0-1	0-1	0-0	0	1 1		0	0	0	0	0	9
	Team					1	1 2							
	Totals		28-58	6-20	13-19	9	15 24	16	75	10	7	2	2	200
3F	3 % 1st Half: 14-27 51.9% 3 % 1st Half: 4-8 50.0% T % 1st Half: 4-7 57.1%	2nc	I half: 14 I half: 2 I half: 9		7% Gar	ne: 6	8-58 4 5-20 3 3-19 6	0.0%						eadball bounds 2
Pe	nn 89 • 7-2													
			Total	3-Ptr		Reh	nunds							
	Plaver				FT-FTA		Def Tot	PF.	TP	Δ	то	RIL	SHI	Min
m	Max Rothschild	f	1-2	0-0	3-4	0	2 2		5	3	2	1	2	18
25	A1 Brodeur	f	9-15	0-0	0-1	1	7 8		18	6	3	1	2	35
12	Antonio Woods		2-6	0-2	3-4	n	5 5		7	4	0	0	0	35
12	Devon Goodman	q	6-10	3-5	1-1	1	1 2	4	16	4	2	1	0	34
20	Bryce Washington	q	3-7	1-5	0-0	2	1 3		7	0	0	0	0	21
03	Jake Silpe	,	3-4	3-4	1-2	0	6 6		10	5	0	0	0	25
05	Jackson Donahue		1-1	1-1	0-0	1	0 1		3	0	0	0	0	5
23	Michael Wang		9-12	5-6	0-0	2	2 4	0	23	1	2	0	0	27
	Team					2	1 3							
	Totals		34-57	13-23	8-12	9	25 34	18	89	23	9	3	4	200
F	3 % 1st Half: 19-29 65.5%	200	half- 15	i-28 53.6	5% Gar	na · 3	4-57 5	0 6%						eadball
3F	3 % 1st Half: 11-18 61.1%	2nc	half: 2	-5 40.0	% Gar		3-23 5						Re	bounds
F	T % 1st Half: 1-2 50.0%	2nc	half: 7	-10 70.0	3% Gar	ne: 8	3-12 6	6.7%						3
266	cials: Nathan Farrell.Alfred S	mith.I	amar Sir	nnson										
	hnical fouls: Miami (FL)-Non			,										
ec	endance: 3019													
ec	iluance. 3019			otal				In	0	HF.	2nd	Fas		
Atto		1et					Points	Paint	T/	0 0	hance		ak B	Sench
Tec Atti	ore by periods	1st 36												
Tec Atto Sc Mia	pre by periods ami (FL)		39	75 39			UM	34	8		9	6		17
Tec Att	pre by periods ami (FL)	36	39	75					11		9 14	6		17 36
Sc Mia Per	ore by periods mi (FL) nn : FG - UM 2nd-01:32, PENN 2nd-	36 50 01:25	39 I	75 39			UM	34 42 S	11 core ti	ed - 1	14 I time.	14		
Sc Mia Per asi	ore by periods ami (FL)	36 50 -01:25 ENN by	39 3 39 4	75 39 0:39.			UM	34 42 S	11 core ti	ed - 1	14	14		

Score tied - 8 times. Lead changed - 7 times.

Last FG - RU 2nd-03:06, UM 2nd-01:22. Largest lead - RU by 8 2nd-17:33, UM by 9 1st-13:24.



Official Basketball Box 5 Fla. Atlantic vs Miami (F 12/22/18 2:00 pm at C	L)						isti	cs						
	orai	Gables	, FL (W	atsco C	ente	er)								
Fla. Atlantic 55 • 8-4														
		Total	3-Ptr			oound								
** Player			FG-FGA						TP		TO			
oo Jaylen Sebree	f	6-14	4-7	2-2	0	1	1	2	18	1	3	0	0	28
01 Madiaw Niang	f	2-6	0-2	0-0	2	4	6	2	4	1	2	0	1	26
25 Karlis Silins	f	0-0	0-0	0-0	0	0	0	0	0	0	0	0	0	6
03 Anthony Adger	9	7-14	5-9	0-1	0	4	4	2	19	2	4	0	2	31
23 Richardson Maitre	9	0-4	0-2	0-0	0	1	1	1	0	0	1	0	0	14
10 Kevaughn Ellis		0-1	0-1	0-0	0	0	0	2	0	0	0	0	0	14
11 Michael Forrest		2-9	0-4	1-2	0	4	5	0	4	5	4	0	0	29
12 Aleksandar Zecevic		1-4 2-5	0-0	2-2 1-2	4	3	7	2	5	1	1	0	0	14 31
21 Simeon Lepichev 24 Cedric Jackson		0-3	0-1	0-0	0	0	0	2	0	0	0	0	0	7
24 Cedric Jackson Team		0-3	0-3	0-0	2	5	7	- 2	U	U	U	U	U	/
Totals		20-60	9-29	6-9	11		35	16	55	11	16	0	3	200
Totals		20-00	9-29	0-9	111	24	ادد	10	33	11	10	U	٥	200
FG % 1st Half: 9-30 30.0% 3FG % 1st Half: 4-15 26.7% FT % 1st Half: 1-2 50.0% Miami (FL) 75 • 7-4	2nd	f half:	-14 35.7 5-7 71.4	% Gan	ne:	6-9	31 66	.3% .0% .7%						Deadball ebounds 1
		Total	3-Ptr			oouno								
** Player			FG-FGA			Def '			TP		TO			Min
21 Sam Waardenburg	f	1-5	1-4	1-2	0	2	2	1	4	1	2	0	0	29
15 Ebuka Izundu	С	9-11 5-12	0-0	1-2	2	11	13	1 4	19	7	2	3	2	31 29
00 Chris Lykes	9	3-7	3-7	0-0	0	5	5	0	9	3	1	0	1	33
01 DJ Vasiljevic 03 Anthony Lawrence	9	6-12	3-7	2-2	2	6	8	2	17	8	3	0	1	33
03 Anthony Lawrence 02 Willie Herenton	q	0-12	0-0	0-0	0	0	0	0	1/	0	0	0	0	1
os Zach Johnson		2-6	0-0	2-2	0	3	3	3	6	0	1	1	2	23
13 Anthony Mack		3-4	2-3	0-0	0	0	0	2	8	2	0	U	1	21
Team		3.4	2-3	0-0	0	3	3	- 2	0	- 2	2	0	1	21
Totals		29-57	9-28	8-10	4		35	13	75	21	12	4	10	200
FG % 1st Half: 20-34 58.8% 3FG % 1st Half: 5-13 38.5% FT % 1st Half: 1-1 100.0 Officials: Clarence Armstrong, Ti Technical fouls: Fla. Atlantic-No Attendance: 6222	2nd 2nd m Cor	half: 4 half: 7		% Gan	ne: 2 ne: :	9-28	32	.9% .1% .0%						Deadball ebounds 2
Score by periods	1st	2nd T	otal					In	0	er	2nd	Fa	st	
Fla. Atlantic	23		55			Point	s	Paint	T/	0 0	hance	e Bro	sak	Bench
Miami (FL)	46		75			FAU		20 34	1 2		11			14
Last FG - FAU 2nd-01:11, UM 2nd-0 Largest lead - FAU None, UM by 32 FAU led for 00:00. UM led for 39:11	2nd-10		for 00:49.					Sc	core t	- led - I	0 time d - 0 t	s		

Campbell 62 • 6-7														
		Total	3-Ptr			ound								
## Player			FG-FGA	FT-FTA		Def T			TP		TO I			Min
24 Isaac Chatman	f	1-2	0-1	0-0	0	5		1	2	2	0	0	1	27
25 Andrew Eudy	С	5-11	0-2	4-4	5				14	2	3	0	2	28
00 Trey Spencer	g	2-7	2-7	0-0	1	0		4	6	1	2	0	2	33
03 Chris Clemons	g	7-21	2-10	3-4	0	2	2		19	3	4	0	2	32
22 Cory Gensler	g	2-10	1-8	1-1	2	3		4	6	2	0	0	2	32
02 Ja'Cor Nelson		6-13	1-4	1-2	2	2	4		14	2	1	0	3	30
11 Jordan Whitfield		0-0	0-0	0-0	0	0		0	0	0	1	0	0	6
21 Brooks Cluxton		0-0	0-0	1-2	1	0		0	1	1	0	0	0	12
Team					2	0	2				2		_	
Totals		23-64	6-32	10-13	13	18 3	31 1	.9	62	13	13	0	12	200
FT % 1st Half: 3-5 60.0%	6 2nc	I half: 13 I half: 3- I half: 7	16 18.8	3% Gan	ne: 2 ne: 6 ne: 1		18.8	96						
FT % 1st Half: 3-5 60.0% Miami (FL) 73 • 8-4	6 2nc	half: 3- half: 7	16 18.8 -8 87.5 3-Ptr	3% Gan 5% Gan	ne: 6 ne: 1	i-32 0-13 ound	18.8 76.9	96 96					R	eboun: 3
FT % 1st Half: 3-5 60.0% Miami (FL) 73 • 8-4 ### Player	6 2nd	half: 3- half: 7 Total FG-FGA	16 18.8 -8 87.5 3-Ptr FG-FGA	6% Gan 5% Gan	ne: 6 ne: 1 Reb	ound	18.8 76.9 s	% % PF	ТР		TO I		R Stl	ebound 3
FT % 1st Half: 3-5 60.0% Miami (FL) 73 • 8-4 ## Player 21 Sam Waardenburg	6 2nd 6 2nd	Total FG-FGA	16 18.8 -8 87.5 3-Ptr FG-FGA 0-1	6% Gan 6% Gan FT-FTA 0-0	Reb	i-32 0-13 ound Def T	18.8 76.9	% % PF 4	2	1	2	1	Stl 1	Min 27
FT % 1st Half: 3-5 60.0% Miami (FL) 73 • 8-4 ## Player 21 Sam Waardenburg 15 Ebuka Izundu	f c	Total FG-FGA 1-4 2-4	3-Ptr FG-FGA 0-1 0-0	FT-FTA 0-0 0-0	Reb Off I	i-32 0-13 ound Oef T 4	18.8 76.9 s ot F	% % PF 4 1	2	1 2	2	1	Stl 1	Min 27 30
FT % 1st Half: 3-5 60.0% Miami (FL) 73 • 8-4 *** Player 21 Sam Waardenburg 15 Ebuka Izundu 00 Chris Lykes	f c	Total FG-FGA 1-4 2-4 7-12	3-Ptr FG-FGA 0-1 0-0 4-8	FT-FTA 0-0 0-0 3-8	Reb Off I	ound: 0-13 0-13 0-13	18.8 76.9	% % 4 1 2	2 4 21	1 2 2	2 1 6	1 1 0	Stl 1 1 2	Min 27 30 35
FT % 1st Half: 3-5 60.0% Miami (FL) 73 ● 8-4 *** Player 21 Sam Waardenburg 15 Ebuka Izundu 0 Chris Lykes 01 DJ Vasiljevic	f c q	Total FG-FGA 1-4 2-4 7-12 3-5	3-Ptr FG-FGA 0-1 0-0 4-8 1-3	FT-FTA 0-0 0-0 3-8 3-4	Reb Off I 0 2 0	ound 0-13 0-13 0-13 0-13 0-13 4 6 2 3	18.8 76.9	% % 4 1 2	2 4 21 10	1 2 2 2	2 1 6 3	1 0 0	Stl 1 1 2 0	Min 27 30 35 34
FT % 1st Half: 3-5 60.0% Miami (FL) 73 • 8-4 ## Player 21 Sam Waardenburg 15 Ebuka Izundu 00 Chris Lykes 10 DJ Vasiljevic 03 Anthony Lawrence	f c	Total FG-FGA 1-4 2-4 7-12 3-5 5-11	3-Ptr FG-FGA 0-1 0-0 4-8 1-3 1-4	FT-FTA 0-0 0-0 3-8 3-4 0-0	Reb Off I 0 2 0 1	ound 0-13 0-13 0-13 0und 0ef T 4 6 2 3 8	18.8 76.9 s ot F 4 8 2 4 8	% % 4 1 2 1 2	2 4 21 10 11	1 2 2 2 3	2 1 6 3	1 0 0 1	Stl 1 1 2 0 2	Min 27 30 35 34 34
FT % 1st Half: 3-5 60.0% Miami (FL) 73 • 8-4 *** Player 21 Sam Waardenburg 15 Ebuka Izundu Chris Lykes 10 DJ Vasiljevic 21 Anthony Lawrence 25 Zach Johnson	f c q	Total FG-FGA 1-4 2-4 7-12 3-5 5-11 5-6	3-Ptr FG-FGA 0-1 0-0 4-8 1-3 1-4 5-6	FT-FTA 0-0 0-0 3-8 3-4 0-0 7-9	Reb Off I 0 2 0 1	ound 0-13 ound 0ef T 4 6 2 3 8 5	18.8 76.9 s ot F 4 8 2 4 8 5	% % 4 1 2 1 2 3	2 4 21 10 11 22	1 2 2 2 2 3 2	2 1 6 3 3 3	1 0 0 1 1	Stl 1 1 2 0 2 2	Min 27 30 35 34 34 26
FT % 1st Half: 3-5 60.0% Miami (FL) 73 • 8-4 ## Player 21 Sam Waardenburg 15 Ebuka Izundu 00 Chris Lykes 01 DJ Vasiljevic 03 Anthony Lawrence 05 Zach Johnson 13 Anthony Mack	f c q	Total FG-FGA 1-4 2-4 7-12 3-5 5-11	3-Ptr FG-FGA 0-1 0-0 4-8 1-3 1-4	FT-FTA 0-0 0-0 3-8 3-4 0-0	Reb Off I 0 2 0 1 0 0	ound ound ound ound 0ef T 4 6 2 3 8 5 0	18.8 76.9 s ot F 4 8 2 4 8 5 0	% % 4 1 2 1 2	2 4 21 10 11	1 2 2 2 3	2 1 6 3	1 0 0 1	Stl 1 1 2 0 2	Min 27 30 35 34 34
FT % 1st Half: 3-5 60.0% Miami (FL) 73 • 8-4 *** Player 21 Sam Waardenburg 15 Ebuka Izundu 0 Chris Lykes 01 DJ Vasiljevic 3 Anthony Lawrence 05 Zach Johnson	f c q	Total FG-FGA 1-4 2-4 7-12 3-5 5-11 5-6	3-Ptr FG-FGA 0-1 0-0 4-8 1-3 1-4 5-6	FT-FTA 0-0 0-0 3-8 3-4 0-0 7-9 0-0	Reb Off I 0 2 0 1 0 0 2	ound 0-13 ound 0ef T 4 6 2 3 8 5 0	18.8 76.9 s ot F 4 8 2 4 8 5	% % 4 1 2 1 2 3 0	2 4 21 10 11 22	1 2 2 2 3 2 1	2 1 6 3 3 3	1 0 0 1 1	Stl 1 1 2 0 2 2 0 0	Min 27 30 35 34 34 26
Ff % 1st Half: 3-5 60.0% Miami (FL) 73 • 8-4 Miami (FL) 73 • 8-4 September 15 Ebuka Izundu Christ Lykes Control Ly	f c q g g g	Total FG-FGA 1-4 2-4 7-12 3-5 5-11 5-6 1-2 24-44 half: 10 half: 10 half: 12 rian O'Cor	3-Ptr FG-FGA 0-1 0-0 4-8 1-3 1-4 5-6 1-2 12-24 1-20 50.0 11 36.4 1-19 63.2	FT-FTA 0-0 0-0 3-8 3-4 0-0 7-9 0-0 13-21	Reb Off I 0 2 0 1 0 0 0 2 5	ound 0-13 ound 0ef T 4 6 2 3 8 5 0	18.8 76.9 18.8 18.8 2 4 4 8 5 0 2 2 333 1 54.5 50.0	% % 96 96 4 1 2 1 2 3 0	2 4 21 10 11 22 3	1 2 2 2 3 2 1	2 1 6 3 3 3 0	1 0 0 1 1 0	Sti 1 1 2 0 2 2 0 0 8	Min 27 30 35 34 34 26 14
Ff % 1st Half: 3-5 60.0% Miami (FL) 73 • 8-4 Miami (FL) 73 • 8-4 Miami (FL) 75 Miami	f c q g g g	Total FG-FGA 1-4 2-4 7-12 3-5 5-11 5-6 1-2 24-44 half: 10	3-Ptr FG-FGA 0-1 0-0 4-8 1-3 1-4 5-6 1-2 12-24 -20 50.0 -19 63.2	FT-FTA 0-0 0-0 3-8 3-4 0-0 7-9 0-0 13-21	Reb Off I 0 2 0 1 0 0 0 2 5	00 ound 00	18.8 76.9 18.8 18.8 2 4 4 8 5 0 2 2 333 1 54.5 50.0	% % 96 96 4 1 2 1 2 3 0	2 4 21 10 11 22 3	1 2 2 2 2 3 2 1	2 1 6 3 3 3 0	1 0 0 1 1 0	Sti 1 1 2 0 2 2 0 0 8	Min 27 30 35 34 34 26 14 200 Seadbal ebound
Ff % 1st Haif: 3-5 60.0% Miami (FL) 73 • 8-4 Miami (FL) 73 • 8-4 Fs Player: 21 Sam Waardenburg: 5 Ebukal Zaunot: 5 Ebukal Zaunot: 5 Ebukal Zaunot: 6 Di Vasilijevic 03 Anthony Lawrence: 3 Zach Johnson: 13 Anthony Mack Team Totals Fc % 1st Haif: 14-24 8.3% 376 % 1st Haif: 14-25 5.0% Officials: Walk Schrun, Jillier About 15 5 5 5 5 5 5 5 5 5 5 5 5 5 5 5 5 5 5	f c q q g g . Miam	Total FG-FGA 1-4 2-4 7-12 3-5 5-11 5-6 1-2 24-44 half: 10 half: 4- half: 12 rian O'Con ii (FL)-Noi	3-Ptr FG-FGA 0-1 0-0 4-8 1-3 1-4 5-6 1-2 12-24 12-24 136.4 1-19 63.2 1-19 63.2	FT-FTA 0-0 0-0 3-8 3-4 0-0 7-9 0-0 13-21	Reb Off I 0 2 0 1 0 0 2 5 ne: 2 ne: 1	i-32 0-13 ound: Oper T 4 6 2 3 8 5 0 0 28 3 4-44 2-24 3-21	18.8 76.9 s s	96 96 4 1 2 1 2 3 0	2 4 21 10 11 22 3	1 2 2 2 2 3 2 1	2 1 6 3 3 3 0	1 1 0 0 1 1 1 0	Sti 1 1 2 0 2 2 0 8 E R	Min 27 30 35 34 34 26 14 200 Deadba
Ff % 1st Half: 3-5 60.0% Miami (FL) 73 • 8-4 Miami (FL) 73 • 8-4 Miami (FL) 75 Miami	f c q g g g	Total FG-FGA 1-4 2-4 7-12 3-5 5-11 5-6 1-2 24-44 I half: 10 I half: 12 rian O'Conii (FL)-Noi	3-Ptr FG-FGA 0-1 0-0 4-8 1-3 1-4 5-6 1-2 12-24 -20 50.0 -19 63.2	FT-FTA 0-0 0-0 3-8 3-4 0-0 7-9 0-0 13-21	Reb Off I 0 2 0 1 0 0 0 2 5	00 ound 00	18.8 76.9 Is 76.9 Is 8 2 4 8 5 0 2 2 333 1 54.5 50.0 61.9	PF 4 1 2 1 1 2 3 0 0	2 4 21 10 11 22 3	1 2 2 2 2 3 2 1	2 1 6 3 3 3 0	1 1 0 0 1 1 1 0	Stil 1 1 2 0 2 2 2 0 8 ER	Min 27 30 35 34 34 26 14 200 Seadbal ebound

01/03/19 7:00 pm at C NC State 87 • 13-1, 1-0													
	•	Total	3-Ptr		Rah	nunds							
# Plaver				FT-FTA			PF	TP	Δ	TΩ	RIL	Stil	Min
3 Wyatt Walker		3-7	0-0	3-4	8	3 11		9	0	2	0	0	23
2 Torin Dorn	q	3-9	0-3	1-2	0	6 6		7	3	1	1	2	33
Braxton Beverly	9	4-12	3-10	0-0	2	2 4	3	11	6	4	0	0	30
3 C.J. Bryce	9	4-10	0-3	2-2	3	6 9	3	10	2	1	0	0	25
24 Devon Daniels		7-10	2-2	3-4	1	7 8	3	19	0	3	1	0	32
Derek Funderburk		3-3	1-1	1-2	1	3 4		8	0	1	1	2	16
34 Jericole Hellems		1-7	1-4	0-0	0	2 2		3	0	0	0	0	12
s Eric Lockett		0-2	0-1	0-0	2	0 2		0	1	0	0	0	6
1 Markell Johnson		6-8	4-6	4-4	0	4 4	2	20	5	4	0	0	23
Team Totals				14-18	1	0 1						_	
FG % 1st Half: 14-38 36.8% FG % 1st Half: 5-18 27.8%	2nd	i half: 13 i half: 6	-12 50.0	7% Gan 1% Gan	ne: 3:	33 51 1-68 4 1-30 3	5.6% 5.7%	0/	17	16	3		Deadbal
FG % 1st Half: 14-38 36.8% FG % 1st Half: 5-18 27.8% FT % 1st Half: 4-6 66.7%	2nd	i half: 1: i half: 6 i half: 10	-12 50.0)-12 83.3	7% Gan 1% Gan	ne: 3: ne: 1: ne: 1:	1-68 4: 1-30 3: 4-18 7:	5.6% 5.7%	07	1/	16	3	.,	Deadbal
FG % 1st Half: 14-38 36.8% FFG % 1st Half: 5-18 27.8% FT % 1st Half: 4-6 66.7% Miami (FL) 82 • 8-5, 0-	2nd	i half: 1: i half: 6 i half: 10	-12 50.0 0-12 83.3 3-Ptr	7% Gan 1% Gan 3% Gan	ne: 3: ne: 1: ne: 1:	1-68 4: 1-30 3: 4-18 7: ounds	5.6% 5.7% 7.8%		-	-		E R	Deadbal ebound 3
FG % 1st Half: 14-38 36.8% FFG % 1st Half: 5-18 27.8% FT % 1st Half: 4-6 66.7% Miami (FL) 82 • 8-5, 0-	2nd	half: 1: half: 6 half: 10 Total	-12 50.0 3-12 83.3 3-Ptr	7% Gan 3% Gan 3% Gan	ne: 3: ne: 1: ne: 1: Reb	1-68 4: 1-30 3: 4-18 7: ounds	5.6% 5.7% 7.8%	TP	A	TO	Blk	Sti	Deadball sebound 3
FG % 1st Half: 14-38 36.8% BFG % 1st Half: 5-18 27.8% FT % 1st Half: 4-6 66.7% Miami (FL) 82 • 8-5, 0- *** Player 1: Sam Waardenburg	2nd 2nd	thalf: 1: thalf: 6 thalf: 10 Total FG-FGA 0-2	3-Ptr FG-FGA	7% Gan 1% Gan 3% Gan FT-FTA 0-0	Reb	1-68 4! 1-30 3: 4-18 7: ounds Def Tot	5.6% 5.7% 7.8%	TP 0	A 0	TO 1	Blk 0	Sti 0	Deadbal ebound 3
FG % 1st Half: 14-38 36.8% SFG % 1st Half: 5-18 27.8% FT % 1st Half: 4-6 66.7% Miami (FL) 82 • 8-5, 0- *** Player 1 Sam Waardenburg 5 Ebuka Izundu	1 2nd	half: 1: half: 6 half: 10 Total	-12 50.0 3-12 83.3 3-Ptr	7% Gan 3% Gan 3% Gan	ne: 3: ne: 1: ne: 1: Reb	1-68 4: 1-30 3: 4-18 7: ounds	5.6% 5.7% 7.8%	TP	A	TO	Blk	Sti	Deadball sebound 3
FG % 1st Half: 14-38 36.8% FG % 1st Half: 5-18 27.8% FT % 1st Half: 4-6 66.7% Miami (FL) 82 • 8-5, 0- iz: Player 11 Sam Waardenburg 5 Ebuka Izundu 10 Chris Lykes	2nd 2nd	Total FG-FGA 0-2 4-8	3-Ptr FG-FGA 0-1 0-1	7% Gan 3% Gan 3% Gan FT-FTA 0-0 2-5	Reb Off [1-68 4: 1-30 3: 4-18 7: ounds Oef Tot 0 0 4 11	5.6% 5.7% 7.8% PF 4 2 3	TP 0 10	A 0 2	TO 1 1	Blk 0 0	Sti 0 0 1 1 1	Deadbal ebound 3 Min 15 36
FG % 1st Half: 14-38 36.8% FG % 1st Half: 5-18 27.8% FT % 1st Half: 4-6 66.7% 4iami (FL) 82 • 8-5, 0- *** Player 15 Sam Waardenburg 5 Ebuka Izundu 10 Chris Lykes 11 DJ Vasiljevic	1 2nd	Total FG-FGA 0-2 4-8	3-Ptr FG-FGA 0-1 0-1 3-4	7% Gan 3% Gan 3% Gan FT-FTA 0-0 2-5 5-6	Reb Off [0 7 0 0	0 0 0 4 11 0 0 3 3 3 5 6	5.6% 5.7% 7.8% PF 4 2 3 1 1	TP 0 10 28 6 12	A 0 2 2 1 3	TO 1 1 2 0 2	Blk 0 0 0 0	Stl 0 0 1 1 2	Min 15 36 35 27 28
F6 % 1st Half: 14-38 36.8% F6 % 1st Half: 5-18 27.8% F7 % 1st Half: 4-6 66.7% Miami (FL) 82 • 8-5, 0-12 Miami (FL) 82 • 8-	f c g g	Total FG-FGA 0-2 4-8 10-15 1-5 4-7 7-17	3-Ptr FG-FGA 0-1 0-1 0-1 3-4 1-4	7% Gan 3% Gan 3% Gan 4 Can 5-6 3-4	Reb Off I 0 7 0 0 1	0 ounds 0 ounds 0 ounds 0 0 0 4 11 0 0 0 3 3 3 5 6 4 5	5.6% 5.7% 7.8% PF 4 2 3 1 1 1	TP 0 10 28 6 12 21	A 0 2 2 1 3 4	TO 1 1 2 0 2 1	Bik 0 0 0 0 1	Sti 0 0 1 1 2 2 2	Min 15 36 35 27 28 32
FG % Ist Half: 14-38 3-6.8% FG % Ist Half: 5-18 27.8% FG % Ist Half: 5-18 27.8% **Indian (FL) 82 • 8-5, 0- **Indian (FL) 82 • 8-5, 0- **I	f c g g	Total FG-FGA 0-2 4-8 10-15 1-5 4-7	3-Ptr FG-FGA 0-1 0-1 3-4 1-4 3-4	7% Gan 9% Gan 3% Gan FT-FTA 0-0 2-5 5-6 3-4 1-4	Reb Off I 0 7 0 1	0 ounds 0 ounds 0 0 0 4 11 0 0 0 3 3 3 5 6 4 5 2 2	5.6% 5.7% 7.8% PF 4 2 3 1 1 1	TP 0 10 28 6 12	A 0 2 2 1 3	TO 1 1 2 0 2	Blk 0 0 0 0	Stl 0 0 1 1 2	Min 15 36 35 27 28
FG % Ist Half: 14-38 36.8% FG % Ist Half: 5-18 27.9% FG % Ist Half: 5-18 27.9% Hist Half	f c g g	Total FG-FGA 0-2 4-8 10-15 1-5 4-7 7-17 2-7	-12 50.0 -12 83.3 3-Ptr FG-FGA 0-1 0-1 3-4 1-4 3-4 2-5 1-6	FT-FTA 0-0 2-5 5-6 3-4 1-4 5-10 0-0	Reb Off I 0 7 0 0 1 1	0 ounds 0 0 0 4 11 0 0 0 4 11 0 0 0 3 3 3 5 6 4 5 2 2 2	PF 4 2 3 1 1 1 2	TP 0 10 28 6 12 21 5	A 0 2 2 1 3 4 0	TO 1 1 2 0 2 1 0	Bik 0 0 0 0 1 0	Stil 0 0 1 1 2 2 2 1	Min 15 36 35 27 28 32 27
FG % 1st Half: 14-38 36.8% 9FG % 1st Half: 5-18 275 % Miami (FL) 82 • 8-5, 0-12 PM 1st Half: 6-6 65.7% Miami (FL) 82 • 8-5, 0-12 PM 1st Sam Waardenburg 1st Sam Waardenburg 1st Sam Waardenburg 1st Di Vasiljevic 2st Zach Johnson 3st Zach Johnson 3st Zach Johnson 3st Zach Johnson 3st Zach Johnson 3st Zach Johnson 5st Zach	f c g g g g	Total FG-FGA 0-2 4-8 10-15 1-5 4-7 7-17 2-7 28-61 1 half: 1: 1 half: 1 half: 1: 1 half:	3-Ptr FG-FGA 0-1 0-1 3-4 1-4 3-4 2-5 1-6	FT-FTA 0-0 2-5 5-6 3-4 1-4 5-10 0-0 16-29	Reb Off [0 7 0 0 1 1 0 0 9 9 ne: 21 ne: 1 1	0 ounds 0 ounds 0 0 0 4 11 0 0 0 3 3 3 5 6 4 5 2 2	PF 4 2 3 1 1 1 2 14 5.9% 5.0%	TP 0 10 28 6 12 21	A 0 2 2 1 3 4 0	TO 1 1 2 0 2 1	Bik 0 0 0 0 1	Stl 0 0 1 1 2 2 1 7	Min 15 36 35 27 28 32 27 200
FC % 1st Half: 14-38 36.8% GC % 1st Half: 14-38 36.8% GC % 1st Half: 5-18 26.2% MIAmi (FL) 82 • 8-5, 0-72 Player 1s Sam Waardenburg 1s Ebuka Izundu 1o Christ Lykes 10 Di Vasiljevic 20 Anthony Lawrence 15 Zach Johnson 15 Zach Johnson 16 Totals 16 Totals 17-34 50.0% 1st Half: 17-34 50.0% FF % 1st Half: 5-11 45.5% FF % 1st Half: 6-13 46.2% echnical fouls: NC State-None.	f c g g g g	I half: 1: 1 half: 16 half: 16 half: 16 half: 16 half: 16 half: 16 half: 17 half: 17 half: 17 half: 17 half: 17 half: 18	-12 50.0 -12 83.3 3-Ptr FG-FGA 0-1 0-1 3-4 1-4 3-4 1-4 2-5 1-6 10-25 1-7 10-25 1-16 62.5 entine ne.	FT-FTA 0-0 2-5 5-6 3-4 1-4 5-10 0-0 16-29	Reb Off [0 7 0 0 1 1 0 0 9 9 ne: 21 ne: 1 1	ounds ou	PF 4 2 3 1 1 1 2 14 5.9% 5.0%	TP 0 10 28 6 12 21 5	A 0 2 2 1 3 4 0	TO 1 1 2 0 0 2 1 0 7	Bik 0 0 0 0 1 0 0	Stl 0 0 0 1 1 2 2 1 1 7 1 R	Min 15 36 35 27 28 32 27 200 Deadbal
Fre % 1st Haif 14-38 36-6 % 1st Haif 18-38 18-6 % 1st Haif 18-7 8	f c g g g g	Total FG-FGA 0-2 4-8 10-15 1-5 1-5 1-5 1-5 1-7 2-7 28-61 1 half: 1: 1 half: 5 1 half: 1: 1	3-Ptr FG-FGA 0-1 0-1 3-4 1-4 3-4 2-5 1-6 10-25 1-14 35.i 0-16 62.s	FT-FTA 0-0 2-5 5-6 3-4 1-4 5-10 0-0 16-29	Reb Off [0 0 0 1 1 0 0 0 9 0 ee: 21 0 ee: 16	ounds ou	PF 4 2 3 1 1 1 2 14 5.9% 5.0%	TP 0 10 28 6 12 21 5	A 0 2 2 1 3 4 0	TO 1 1 2 0 2 1 0	Bik 0 0 0 0 1 0 0 0 1	Stl 0 0 0 1 1 2 2 1 7 7 R	Min 15 36 35 27 28 32 27 200 Deadbal

Official Basketball Box So Miami (FL) vs Louisville 01/06/19 6:00 pm at Lou							1511	Lo						
Miami (FL) 73 • 8-6 (0-2		rille, K	i (KFC	ruini: C	ente									
Maili (12) 75 • 6-6 (0-2	,	Total	3-Ptr		Dol	nun	de							
## Player				FT-FTA				PF	TP	٨	TO	DIL	CHI	Min
15 Ebuka Izundu		1-5	0-0	6-7	5	5	10	3	8	0	3	U	0	26
00 Chris Lykes	g	6-12	2-5	4-5	1	3	4	1	18	4	2	0	0	33
3 Anthony Lawrence	9	1-6	1-5	1-2	ô	1	1	3	4	1	2	0	1	24
ns Zach Johnson	q	7-14	1-4	4-6	0	4	4	1	19	n	3	0	3	37
13 Anthony Mack	9	1-3	1-2	0-0	0	3	3	3	3	1	0	0	0	21
01 DJ Vasilievic	1	7-11	5-8	0-0	o	4	4	3	19	0	0	0	0	32
02 Willie Herenton		0-0	0-0	0-0	0	0	0	ő	0	0	0	0	0	2
21 Sam Waardenburg		1-5	0-2	0-0	4	4	8	2	2	1	2	0	0	25
Team		_			1	0	1		-7		1	_	-	
Totals		24-56	10-26	15-20	11	24	35	16	73	7	13	0	4	200
FG % 1st Half: 12-25 48.0%	200	halfa 11	2-31 38.:	706 Com	ne: 2	4 56	42	00/						leadbal
		half: 12			ne: 2									ebound:
			-8 62.5		ne: 1									2
Louisville 90 • 10-4 (1-0)													
		Total	3-Ptr	l		ooun			1				1	
## Player				FT-FTA				PF	TP		TO			Min
24 Dwayne Sutton	f	4-9	1-5	4-5	4	3	7	1	13	2	1	0	0	34
33 Jordan Nwora	f	8-16	3-6	1-1	1	6	7	1	20	1	1	0	1	37
23 Steven Enoch	С	3-5	0-0	0-0	0	2	2	2	6	0	1	0	0	13
1 Christen Cunningham	9	4-8 0-1	3-5 0-1	0-1	0	4	0	2	11	0	2	0	0	35
02 Darius Perry	9	0-1	0-0	0-0	0	0	0	1	0	0	1	0	0	3
00 Akoy Agau 03 Jo Griffin		0-0	0-0	0-0	0	0	0	0	0	0	0	0	0	0+
na Khwan Fore		1-2	1-1	0-0	0	1	1	2	3	1	0	0	0	13
ns Malik Williams		8-14	2-4	1-2	6	5	11	2	19	0	0	1	0	23
13 VJ King		2-3	0-0	0-0	3	0	-3	2	4	1	0	0	0	10
30 Rvan McMahon		3-10	3-9	3-4	0	3	3	2	12	9	0	0	0	28
Team		3-10	3-9	3-4	1	0	1	-	12	9			۰	20
Totals		33-69	13-31	11-15		24	39	16	90	19	7	1	1	200
		half: 20	0-39 51.3 -16 50.0		ne: 3									leadball ebound:
FT % 1st Half: 9-13 69.2%			2-2 10		ne: 1									1
Officials: A.J. Desai.John Gaffnev.														
Officials: A.J. Desai, John Gaffney, Technical fouls: Miami (FL)-None.			ne.											
Attendance: 15050	-		-											
Score by periods	. 1	2nd T	otal						Of			_		
	st I		73			Point		In Paint	T/		2nd hance	Fa Bro		Bench
	10		90			UM		22	7		7	- 4		21
Louisville	ru	50 3	-			UL		26	1		18	1	0	38
ast FG - UM 2nd-01:05, UL 2nd-01:1	9.								core ti					
Largest lead - UM by 15 1st-09:28, UL JM led for 24:20. UL led for 14:51. Ga	by :	18 2nd-03	:50.					Le	sad ch	ange	d - 21	imes		

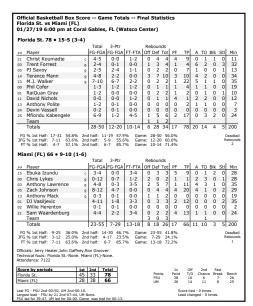
22 Mille Herenton 0-0 0-0 0-0 0-0 0 0 0 0															
Player	Miami (FL) vs Florida S	tate													
22 Piayer	Miami (FL) 62 • 8-7, 0	-3 AC													
15 Ebuka 12mdu 6-10 0-0 1-1 5 4 9 4 13 1 0 0 12 15 Christ 17kes 9 5-12 1-3 6-6 0 3 3 3 7 2 2 0 1 35 16 Anthony Lawrence 4-9 1-3 5-6 0 4 4 3 14 2 4 0 0 32 17 Anthony Lawrence 4-9 1-3 5-6 0 4 4 3 14 2 4 0 0 32 18 Anthony Mack 2-11 0-3 2-4 1 5 6 3 3 3 14 2 4 0 0 32 18 Anthony Mack 2-14 0-3 2-4 1 5 6 3 6 5 5 0 2 34 18 Anthony Mack 2-16 0-3 0-0 0 2 2 0 2 4 0 0 0 2 18 Anthony Mack 2-16 0-3 0-0 0 2 2 0 2 4 0 0 0 2 19 Anthony Mack 2-16 0-0 0-0 0-0 0 0 0 0 0															
00 Christ Lykes															
03 Anthony Lawrence		С													
ss Zach Johnson 2-11 0-3 2-4 1 5 6 3 6 0 5 0 2 3 2 3 3 4 3 5 6 3 6 0 5 0 2 2 3 3 3 3 3 3 3 4 3 5 6 3 6 0 5 0 2 2 4 0 0 0 0 2 6 2 0 0 0 0 0 2 6 2 0 0 0 0 0 0 0 0 0		9													
13 Anthony Mack 1-6 0-3 0-0 0 2 2 0 2 4 0 0 0 29		9													
au Di Vasiljevic 2-6 2-6 0-1 2 3 5 2 6 1 0 0 0 0 29 29 20 Willie Herenton 0-0 0-0 0-0 0-0 0 0 0 0 0 0 0 0 0 0 0		9													
22 Willie Herenton 0-0 0-0 0-0 0-0 0 0 0 0 0 0 0 0 0 0 0		q													
22 Sam Waardenburg															
Team															
Totals			0-0	0-0	4-4				0	4	0	0	0	0	14
Eq.															
See No. 1	Totals		20-54	4-18	18-22	8	23	31	15	62	10	12	0	3	200
Player	3FG % 1st Half: 2-10 20.09	6 2nd	half: 2	-8 25.0	1% Gan	ne:	4-18	22	.2%						ebounds
02 WILLIAMS, New 1 3-8 1-14 0-0 2 4 6 1 7 2 1 0 0 29 21 TAYLOR, Debothon color of 0-0 1 2-1 3 2 5 3 1 2 0 0 0 14 22 Walker, Min color of 0-0 1 2-1 3 2 5 3 1 2 0 0 0 14 23 McWILLIAMS, Johnny color of 0-1 2 3 2 5 1 1 2 0 0 1 24 24 Walker, Min color of 0-1 2 1 1 2 1 2 2 7 25 Walker, Min color of 0-1 2 1 1 2 1 2 2 7 25 Walker, Min color of 0-1 2 1 1 1 2 2 0 1 2 8 26 Gray, RaiQuan color of 0-1 2 1 1 6 3 1 0 1 1 2 2 0 1 27 Walker, Min color of 0-1 2 1 1 6 3 1 0 1 1 2 2 0 1 28 Walker, Min color of 0-1 2 1 1 6 3 1 0 1 1 2 2 0 1 29 Walker, Min color of 0-1 2 1 1 6 3 1 0 1 1 2 2 0 1 20 Walker, Min color of 0-1 2 1 1 1 3 1 3 1 3 1 0 0 1 1 2 2 20 Walker, Min color of 0-1 2 1 1 1 1 3 1 3 1 3 1 0 0 0 1 2 2 20 Walker, Min color of 0-1 2 1 1 1 1 3 1 3 1 3 1 0 0 0 0 2 28 Wassell, Devin color of 0-0 0 0 0 0 0 0 0 1 3 0 0 0 0 0 2 28 Wassell, Devin color of 0-0 0 0 0 0 0 0 0 1 3 0 0 0 0 0 7 20 Walker of 0-1 2 2 5 7 5 9 0 1 1 1 0 17 20 Walker of 0-1 2 2 5 7 5 9 0 1 1 0 1 7 20 Walker of 0-1 2 2 2 2 2 2 2 2 2 2 2 2 2 2 2 2 2 2 2	Florida State 68 • 13-2	, 1-1		3-Ptr		Ret	oun	ds .							
22 TAYLOR, Deshon	## Player		FG-FGA	FG-FGA	FT-FTA	Off	Def	Tot	PF	TP	Α	TO	Blk	Stl	Min
03 McWILLIAMS, Johnny 2-8 0-3 2-4 1 5 6 0 6 1 2 1 2 27 27 20 0 1 28 23 24 4 1 5 6 0 6 1 2 1 2 1 28 23 24 24 24 24 24 24 24	oo WILLIAMS, New	f	3-8	1-4	0-0	2	4	6	1	7	2	1	0	0	29
03 McWILLIAMS, Johnny 2-8 0-3 2-4 1 5 6 0 6 1 2 1 2 27 27 20 0 1 28 23 24 4 1 5 6 0 6 1 2 1 2 1 28 23 24 24 24 24 24 24 24	21 TAYLOR, Deshon	c	0-6	0-0	1-2	3	2	5	3	1	2	0	0	0	14
222 Walker, MJ			2-8	0-3	2-4	1	5		0	6	1	2	1	2	27
23 Walker, M3	14 Mann, Terance	0	3-5	1-1	0-0	2	4	6	2	7	2	2	0	1	28
au Gray, RaiQuan 3-4 0-1 0-0 1 2 3 1 6 3 1 0 1 17 5 8 1-3 2-3 0 1 1 10 0 0 1 17 11 GRAY, Christian 5-8 1-3 2-3 0 1 1 3 3 3 1 0 0 0 1 17 13 AGAU, Aduir 5-8 1-3 2-3 0 1 1 3 3 3 3 0 0 0 2 2-8 Vassell, Devin 1-2 1-2 0-0 0 0 0 0 0 0 0 0	23 Walker, MJ		2-6	0-4	2-2	0	3	3	1	6	2	1	1	2	20
os Savoy, P]	01 Gray, RaiOuan		3-4	0-1	0-0	1	2	3	1	6	3	1	0	1	17
13 AGAU, Aquir 0-0 0-0 0-0 0 0 0 2 0 0 0 0 0 0 0 2 0 0 0 0			4-10	2-8	0-0	0	1	1	1	10	0	0	0	1	17
2x Vassell, Devin	11 GRAY, Christian		5-8	1-3	2-3	0	1	1	3	13	3	1	0	0	22
25 Kabengele, Mfiondu	13 AGAU, Aquir		0-0	0-0	0-0	0	0	0	2	0	0	0	0	0	2
Team	24 Vassell, Devin		1-2	1-2	0-0	0	0	0	1	3	0	0	0	0	7
Totals 27-64 6-26 8-13 11 27 38 20 68 15 9 3 7 200	25 Kabengele, Mfiondu		4-7	0-0	1-2	2	5	7	5	9	0	1	1	0	17
FG % 1st Half: 13-33 39-4% 2nd half: 14-31 45.2% Game: 27-64 42.2% Deadhad 276 % 1st Half: 13-13 20.2% Carl half: 14-2.2% Game: 27-65 23.1% Retonds 276 % 1st Half: 3-15 20.2% Carne: 8-13 61.3% Alternative Advanced 276 % 1st Half: 24-2.0% Carne: 8-13 61.3% Alternative Advanced 276 % 1st Half: 24-2.0% Carne: 8-13 61.3% Alternative Advanced 276 % 1st Half: 24-2.0% Carne: 8-13 61.3% Alternative Advanced 276 % 1st Half: 24-2.0% Carne: 8-13 61.3% Alternative Advanced 276 % 1st Half: 24-2.0% Carne: 8-13 61.3% Alternative Advanced 276 % 1st Half: 24-2.0% Carne: 8-13 61.3% Alternative Advanced 276 % 1st Half: 24-2.0% Alternative Advanced 276 % 1st Half							0								
\$76 % Ist Half: 3-15 20,0% 2nd half: 3-11 27,7% Game: 6-26 23,1% Rebounds 17% Ist Half: 3-50 0,0% 2nd half: 3-8 50,0% Game: 8-13 61,3% 4.1 \$76 % Ist Half: 3-50 0,0% 2nd half: 4-8 50,0% Game: 8-13 61,3% 4.1 \$76 % Ist Half: 3-15 0,0% 2nd half: 4-8 50,0% Game: 8-13 61,3% 4.1 \$76 % Ist Half: 3-15 0,0% 2nd half: 4-8 50,0% Game: 8-13 61,3% 4.1 \$76 % Ist Half: 3-15 0,0% 2nd half: 4-8 50,0% 2nd half: 4-8 50	Totals		27-64	6-26	8-13	11	27	38	20	68	15	9	3	7	200
Officials: Nine Easter, Pin Direct, Tim Chargetery	3FG % 1st Half: 3-15 20.09	6 2nd	half: 3-	11 27.3	% Gan	ne:	6-26	23	.1%						ebounds
Score by periods	Technical fouls: Miami (FL)-Nor														
Mismri (FL) 29 33 62 Points Paint 7 (7) Chance Break Berch															
M	Score by periods														
Florida State	Miami (FL)							s		T/1) C				
Largest lead - UM by 3 1st-16:49, FS by 13 2nd-07:15. Lead changed - 6 times.	Florida State	33	35 6	8								10			
	Largest lead - UM by 3 1st-16:49, I	S by 1													

	ike Forest 65 • 7-8, 0	1-3													
			Total	3-Ptr			oun								
::	Player		FG-FGA	FG-FGA	FT-FTA	Off	Def	Tot		TP		TO	Blk	Stl	Min
10	Jaylen Hoard	f	3-12	0-0	0-0	4		11	5	6	0	4	0	0	34
	Ikenna Smart	f	2-3	0-0	0-0	2	3	5	1	4	0	0	0	0	
	Brandon Childress	9	2-12	2-9	5-5	1	2	3	4	11	7		0	4	39
	Sharone Wright, Jr.	9	2-7	1-5	0-0	1	1		2	5	1			0	
	Chaundee Brown	9	9-15		2-3	2	1		4	22	0			1	26
	Isaiah Mucius		2-5	0-3	0-0	1	2		1	4	0			0	
	Torry Johnson		0-5	0-3	0-0	0	1		0	0	2			0	14
	Michael Wynn		4-9			1	0		2	11	0		0	2	
30	Olivier Sarr		1-5	0-1	0-0	2	2	4	1	2	1	2	0	0	14
	Team Totals		25-73	7-33	8-9	18	21	6 39			11		0		200
FI	i % 1st Half: 4-17 23.5% '% 1st Half: 1-1 100.0 ami (FL) 76 • 9-7, 1-3	2nd	I half: 3 I half: 7	-8 87.5		ne: T	8-9	88	.2% .9%					R	ebound 0
Mia	% 1st Half: 1-1 100.0	2nd	half: 7	7-8 87.5	i% Gan	ne: Reb	8-9 Ioun	88 ds	.9%	трІ	Δ	ΤO	RIL		0
Mia	'% 1st Half: 1-1 100.0 ami (FL) 76 • 9-7, 1-3 Player	2nd	Total	3-Ptr FG-FGA	% Gan	Reb	8-9 loun Def	ds Tot	.9%	TP		TO 4		StI	0 Min
## ## 15	*% 1st Half: 1-1 100.0 ami (FL) 76 • 9-7, 1-3 Player Ebuka Izundu	2nd	Total FG-FGA	3-Ptr FG-FGA 0-0	% Gan	Reb Off	8-9 loun Def	ds Tot	.9% PF 4	11	3	4	1	Sti	Min 28
## 15 00	% 1st Half: 1-1 100.0 ami (FL) 76 ● 9-7, 1-3 Player Ebuka Izundu Chris Lykes	2nc	Total FG-FGA 5-7 5-11	3-Ptr FG-FGA 0-0 1-4	% Gan	Reb	8-9 loun Def 8 2	ds Tot 11 2	.9% PF	11 25	3	4	1	Stl 1 0	0 Min
## 15 00 03	*% 1st Half: 1-1 100.0 ami (FL) 76 • 9-7, 1-3 Player Ebuka Izundu	2nc	Total FG-FGA 5-7 5-11 1-3	3-Ptr FG-FGA 0-0	% Gan	Reb Off	8-9 loun Def	ds Tot	.9% PF 4 1	11	3	4 2 6	1 0 2	Sti	0 Min 28 35 24
## 15 00 03 05	** Ist Half: 1-1 100.0 ami (FL) 76 • 9-7, 1-3 Player Ebuka Izundu Chris Lykes Anthony Lawrence	2nc	Total FG-FGA 5-7 5-11 1-3 2-7	3-Ptr FG-FGA 0-0 1-4 1-2	FT-FTA 1-2 14-14 0-1	Reb Off 3 0	8-9 loun Def 8 2	ds Tot 11 2	PF 4 1 4	11 25 3	3 4 2	4 2 6 0	1 0 2	Stl 1 0 1	0 Min 28 35 24
## 15 00 03 05 13	% 1st Half: 1-1 100.0 ami (FL) 76 • 9-7, 1-3 Player Ebuka Izundu Chris Lykes Anthony Lawrence Zach Johnson	2nd	Total FG-FGA 5-7 5-11 1-3 2-7	3-Ptr FG-FGA 0-0 1-4 1-2 2-5	FT-FTA 1-2 14-14 0-1 2-2	Reb Off 3 0 0	8-9 loun Def 8 2 2	ds Tot 11 2 2 5	PF 4 1 4 1	11 25 3 8	3 4 2 3 1	4 2 6 0 3	1 0 2 1	Stl 1 0 1 2	Min 28 35 24 34 27
## 15 00 03 05 13 01	** 1st Half: 1-1 100.0 ami (FL) 76 • 9-7, 1-3 Player Ebuka Izundu Chris Lykes Anthony Lawrence Zach Johnson Anthony Mack	2nd	Total FG-FGA 5-7 5-11 1-3 2-7 3-7	3-Ptr FG-FGA 0-0 1-4 1-2 2-5 2-5	% Gan	Reb Off 3 0 0 0	8-9 Def 8 2 2 5	ds Tot 11 2 2 5	PF 4 1 4 1 1 1	11 25 3 8 9	3 4 2 3 1	4 2 6 0 3 0	1 0 2 1	Sti 1 0 1 2	Min 28 35 24 34 27
## 15 00 03 05 13 01	1% 1st Half: 1-1 100.0 mmi (FL) 76 ● 9-7, 1-3 Player Ebuka Izundu Chris Lykes Anthony Lawrence Zach Johnson Anthony Mack DJ Vasiljevic	2nd	Total FG-FGA 5-7 5-11 1-3 2-7 3-7 5-9 2-4	3-Ptr FG-FGA 0-0 1-4 1-2 2-5 2-5 4-8	FT-FTA 1-2 14-14 0-1 2-2 1-2 0-0 1-2	Reb Off 3 0 0 0	8-9 Def 8 2 2 5 3	ds Tot 11 2 2 5 3 4	PF 4 1 4 1 1 1 0	11 25 3 8 9 14 6	3 4 2 3 1 0	4 2 6 0 3 0	1 0 2 1 1	Stl 1 0 1 2 1	Min 28 35 24 34 27 26 26
## 15 00 03 05 13 01 21 FG 3FG FT Office Tech Atte	"% ist Helf: 1-1 100.0 Player Ebuka Izundu Chris Lykes Anthony Lawrence Zach Johnson Anthony Mark Sam Waardenburg Eas Sam Waardenburg Eas Was Helf: 6-15 40.0% % ist Helf: 6-24 40.0% % ist Helf: 12-27 44.4% since Leidakay, which is the control of	c g g g g g g g g g g g g g g g g g g g	Total FG-FGA 5-7 5-11 1-3 2-7 3-7 5-9 2-4 23-48 1 half: 11 half: 5 half: 17 ymie Styliami (FL)-	3-Ptr FG-FGA 0-0 1-4 1-2 2-5 2-5 4-8 1-1 11-25 21 52.4 -10 50.0 18 94.4	FT-FTA 1-2 14-14 0-1 2-2 1-2 0-0 1-2 19-23	Reb Off 0 0 0 0 0 0	8-9 soun Def 8 2 2 5 3 4 6 1 31 3-48 1-25	ds Tot 11 2 2 5 3 4 9 1 37 444	PF 4 1 4 1 1 1 1 0 12 .9% .6%	11 25 3 8 9 14 6	3 4 2 3 1 0 3	4 2 6 0 3 0 0	1 0 2 1 1 0 0	Sti 1 0 1 2 1 0 0 0 5 R	Min 28 35 24 34 27 26 26
## 15 00 03 05 13 01 21 FG 3FG FT Office Tech	** is t Helf: 1-1 100.0 min (FL) 76 • 9-7, 1-1 Player Ebuka Lundu	c g g g g	Total FG-FGA 5-7 5-11 1-3 2-7 3-7 5-9 2-4 23-48 I half: 11 I half: 5 I half: 17 ymie Stytiami (FL):	3-Ptr FG-FGA 0-0 1-4 1-2 2-5 4-8 1-1 11-25 21 52.4 1-10 50.0 1-18 94.4	FT-FTA 1-2 14-14 0-1 2-2 1-2 0-0 1-2 19-23	Reb Off 3 0 0 0 0 0 3 0 0 6	8-9 soun Def 8 2 2 5 3 4 6 1 31 3-48 1-25	ds Tot 11 2 2 5 3 4 9 1 377 444 82	.9% PF 4 1 4 1 1 1 0	11 25 3 8 9 14 6	3 4 2 3 1 0 3	4 2 6 0 3 0	1 0 2 1 1 0 0	Stl 1 0 1 2 1 0 0 0 5 R	Min 28 35 24 34 27 26 26 200
## 15 00 03 05 13 01 21 FG 3FG FT	% ist Half: 1-1 100.0 ami (FL) 76 * 9-7, 1-: Player Ebuka Izundu Chris Lykes Anthony Lawrence Zach Johnson Anthony Mack DJ Vasiljevic Sam Waardenburg Team Totals % ist Half: 12-27 44.4% % ist Half: 15-2 40.6% % ist Half: 5-3 40.0%	2no 3 9 9 9 9 9	Total FG-FGA 5-7 5-11 1-3 2-7 3-7 5-9 2-4 23-48 half: 11 half: 5 half: 17	3-Ptr FG-FGA 0-0 1-4 1-2 2-5 2-5 4-8 1-1 11-25 -21 52.4-10 50.0	FT-FTA 1-2 14-14 0-1 2-2 1-2 0-0 1-2	Reb Off 3 0 0 0 0 0 3 0 0 6	8-9 soun Def 8 2 2 5 3 4 6 1 31 3-48 1-25	ds Tot 11 2 2 5 3 4 9 1 37 444	.9% PF 4 1 4 1 1 1 0	11 25 3 8 9 14 6	3 4 2 3 1 0 3	4 2 6 0 3 0	1 0 2 1 1 0 0	Stl 1 0 1 2 1 0 0 0 5	

	ficial Basketball Box ! rth Carolina vs Miam			ne Tota	ıls Fi	nal	Stat	isti	cs						
	/19/19 12:00 pm at			s, FL (V	Vatsco	Cen	ter)								
No	orth Carolina 85 • 14-	4 (4	-1)												
1	itii caronii.a aa - 1-	٠,٠	Total	3-Ptr		D of	houn	de							
	Player			FG-FGA	ET-ETA				PF	TP	Α	TΩ	Blk	SH	Min
15	Garrison Brooks	- 1	2-5	0-0	0-0	2	5	7	3	4	0	2	U.	0	28
32	Luke Mave	- 1	7-13	0-0	0-0	2	7	9	4	14	4	2	0	2	28
02	Coby White	g	6-12	1-5	2-2	0	5	5	0	15	8	3	0	3	33
13	Cameron Johnson	9	8-14	5-7	1-1	4	3	7	2	22	2	3	0	0	35
24	Kenny Williams	9	6-9	3-5	1-3	2	2	4	2	16	7	0	0	0	34
00	Seventh Woods	,	0-0	0-0	0-0	0	0	0	1	0	0	2	0	0	4
01	Leaky Black		0-1	0-0	0-0	0	2	2	î	0	0	1	0	0	6
03	Andrew Platek		1-1	0-0	0-0	0	0	0	ō	2	0	0	0	0	3
04	Brandon Robinson		0-1	0-1	0-0	0	0	0	2	0	4	1	0	0	16
05	Nassir Little		3-4	0-0	6-8	1	1	2	4	12	1	1	1	2	13
42	Brandon Huffman		0-0	0-0	0-0	0	0	0	0	0	0	0	0	0	0+
-	Team			0 -	0.	2	0	2		-	-	-	-	1	0.
_	Totals		33-60	9-20	10-14		25	38	19	85	26	15	1	7	200
		_ '				٠.								- 1	
	5 % 1st Half: 15-30 50.0%		half: 18			ne: 3			.0%						Deadball
3FC	3 % 1st Half: 15-30 50.0% 3 % 1st Half: 4-10 40.0% T % 1st Half: 3-4 75.0%	2nd	half: 18 half: 5-	-10 50.0	9% Gan	ne: 3	9-20	45	.0%						
3FC	3 % 1st Half: 4-10 40.0% T % 1st Half: 3-4 75.0%	2nd 2nd	half: 5-	-10 50.0	9% Gan	ne:	9-20	45	.0%						ebounds
3FC	5 % 1st Half: 4-10 40.0%	2nd 2nd	half: 5-	-10 50.0 -10 70.0	9% Gan	ne:	9-20	45	.0%						ebounds
3FC	3 % 1st Half: 4-10 40.0% T % 1st Half: 3-4 75.0%	2nd 2nd	half: 5- half: 7- Total	-10 50.0 -10 70.0 3-Ptr	9% Gan 9% Gan	ne: 1 Rel	9-20 10-14 boun	45 71 ds	.4%					R	ebounds 1,1
3FC	3 % 1st Half: 4-10 40.0% T % 1st Half: 3-4 75.0%	2nd 2nd	half: 5- half: 7- Total	-10 50.0 -10 70.0	9% Gan 9% Gan	ne: 1 Rel	9-20 10-14 boun	45 71 ds	.4%	TP	A	то	Blk	R	ebounds 1,1
3FC F	G % 1st Half: 4-10 40.0% T % 1st Half: 3-4 75.0% ami (FL) 76 • 9-8 (1-	2nd 2nd	half: 5- half: 7- Total	-10 50.0 -10 70.0 3-Ptr	9% Gan 9% Gan	ne: 1 Rel	9-20 10-14 boun Def	45 71 ds	.0% .4%	TP 13	1	TO 1	Blk 1	Sti 1	ebounds 1,1
Mi ##	5 % 1st Half: 4-10 40.0% T % 1st Half: 3-4 75.0% ami (FL) 76 • 9-8 (1- Player	2nd 2nd -4)	half: 5- half: 7- Total FG-FGA	-10 50.0 -10 70.0 3-Ptr FG-FGA	9% Gan 9% Gan FT-FTA	Rei Off	9-20 10-14 boun Def 5	45 71 ds Tot 8	PF 3 2		1			Sti	Min 32 36
3F0 F1 Mi	5 % 1st Half: 4-10 40.0% T % 1st Half: 3-4 75.0% ami (FL) 76 ● 9-8 (1- Player Ebuka Izundu	2nd 2nd -4)	half: 5- half: 7- Total FG-FGA 6-10	3-Ptr FG-FGA	% Gan % Gan FT-FTA	Rel Off	9-20 10-14 boun Def 5 2	45 71 ds Tot 8 3	PF 3 2 4	13	1 6 0	1 3 1	1 0 1	Stl 1 2 1	Min 32 36 30
3F0 F Mi ## 15 00	5 % 1st Half: 4-10 40.0% 7 % 1st Half: 3-4 75.0% ami (FL) 76 • 9-8 (1- Player Ebuka Izundu Chris Lykes	2nd 2nd -4)	Total FG-FGA 6-10 8-16	3-Ptr FG-FGA 0-0 4-8	9% Gan 9% Gan FT-FTA 1-1 0-0	Rei Off	9-20 10-14 boun Def 5	45 71 ds Tot 8	PF 3 2 4 2	13 20 18 17	1	1 3	1	Stl 1 2 1 2	Min 32 36
3F0 F Mi 15 00 03	5 % 1st Half: 4-10 40.0% 7 % 1st Half: 3-4 75.0% ami (FL) 76 ● 9-8 (1- Player Ebuka Izundu Chris Lykes Anthony Lawrence	2nd 2nd -4)	Total FG-FGA 6-10 8-16 5-7	3-Ptr FG-FGA 0-0 4-8 3-4	9% Gan 9% Gan FT-FTA 1-1 0-0 5-6	Rel Off 3 1	9-20 10-14 boun Def 5 2	ds Tot 8 3 0 5	PF 3 2 4	13 20 18 17 0	1 6 0	1 3 1	1 0 1	Stl 1 2 1	Min 32 36 30
3F0 F Mi 15 00 03 05	5 % 1st Half: 4-10 40.0% 17 % 1st Half: 3-4 75.0% ami (FL) 76 ◆ 9-8 (1- Player Ebuka Izundu Chris Lykes Anthony Lawrence Zach Johnson	2nd 2nd -4)	Total FG-FGA 6-10 8-16 5-7 5-12	3-Ptr FG-FGA 0-0 4-8 3-4 0-3	9% Gan 9% Gan 1-1 0-0 5-6 7-10	Rel Off 3 1 0	9-20 10-14 boun Def 5 2 0 5	ds Tot 8 3 0 5	PF 3 2 4 2	13 20 18 17 0 3	1 6 0 3 0	1 3 1 3	1 0 1 0	Stl 1 2 1 2 0 1	Min 32 36 30 36
3F0 F Mi 15 00 03 05 13	3 % 1st Half: 4-10 40.0% T % 1st Half: 3-4 75.0% ami (FL) 76 • 9-8 (1- Player Ebuka Izundu Chris Lykes Anthony Lawrence Zach Johnson Anthony Mack	2nd 2nd -4)	Total FG-FGA 6-10 8-16 5-7 5-12 0-2	3-Ptr FG-FGA 0-0 4-8 3-4 0-3 0-2	9% Gan 9% Gan 1-1 0-0 5-6 7-10 0-0	Rel Off 3 1 0 0 1	9-20 10-14 boun Def 5 2 0 5 1 2	ds Tot 8 3 0 5 1 3 3	PF 3 2 4 2 2 2	13 20 18 17 0	1 6 0 3	1 3 1 3	1 0 1 0 0	Stl 1 2 1 2 0	Min 32 36 30 36 18
3FC F Mi. 15 00 03 05 13 01	5 % 1st Half: 4-10 40.0% T % 1st Half: 3-4 75.0% ami (FL) 76 ◆ 9-8 (1- Player Ebuka Izundu Chris Lykes Anthony Lawrence Zach Johnson Anthony Mack D) Vasiljevic	2nd 2nd -4)	Total FG-FGA 6-10 8-16 5-7 5-12 0-2 1-5 2-3	3-Ptr FG-FGA 0-0 4-8 3-4 0-3 0-2 1-2	FT-FTA 1-1 0-0 5-6 7-10 0-0 0-0	Rel Off 3 1 0 0 1	9-20 10-14 boun Def 5 2 0 5	ds Tot 8 3 0 5 1 3 3	PF 3 2 4 2 2 1	13 20 18 17 0 3	1 6 0 3 0	1 3 1 3 1 1	1 0 1 0 0	Stl 1 2 1 2 0 1	Min 32 36 30 36 18 22
3FC F Mi. 15 00 03 05 13 01	5 % 1st Half: 4-10 40.0% T % 1st Half: 3-4 75.0% ami (FL) 76 • 9-8 (1- Player Ebuka Izundu Chris Lykes Anthony Lawrence Zach Johnson Anthony Mack DJ Vasiljevic Sam Waardenburg	2nd 2nd -4)	Total FG-FGA 6-10 8-16 5-7 5-12 0-2 1-5	3-Ptr FG-FGA 0-0 4-8 3-4 0-3 0-2 1-2	FT-FTA 1-1 0-0 5-6 7-10 0-0 0-0	Rel Off 3 1 0 0 1	9-20 10-14 boun Def 5 2 0 5 1 2	ds Tot 8 3 0 5 1 3 3	PF 3 2 4 2 2 1	13 20 18 17 0 3	1 6 0 3 0 0 3	1 3 1 3 1 1	1 0 1 0 0	Stl 1 2 1 2 0 1	Min 32 36 30 36 18 22
## 15 00 03 05 13 01 21	5% ist Half: 4-10 40.0% in (FL) 76 • 9-8 (1- Player Ebuka Izundu Chris Lykes Anthony Lawrence Zach Johnson Anthony Mack DJ Vasiljevic Sam Waardenburg Team Totals	2nd	Total FG-FGA 6-10 8-16 5-7 5-12 0-2 1-5 2-3	3-Ptr FG-FGA 0-0 4-8 3-4 0-3 0-2 1-2 1-2 9-21	% Gan % Gan FT-FTA 1-1 0-0 5-6 7-10 0-0 0-0 0-1	Rel Off 3 1 0 0 0 1 1 0 6	9-20 10-14 boun Def 5 2 0 5 1 2 2 2 0	ds Tot 8 3 0 5 1 3 0 23	PF 3 2 4 2 2 1 1	13 20 18 17 0 3 5	1 6 0 3 0 0 3	1 3 1 3 1 1 1	1 0 1 0 0 0	Stl 1 2 1 2 0 1 0 7	Min 32 36 30 36 18 22 26 200
## 15 00 03 05 13 01 21	5% ist Half: 4-10 40.0% The high Half: 3-4 75.0% The high Half: 3-4 75.0% The high Half: 3-4 75.0% The high Half T	2nd	Total FG-FGA 6-10 8-16 5-7 5-12 0-2 1-5 2-3 27-55	3-Ptr FG-FGA 0-0 4-8 3-4 0-3 0-2 1-2 1-2 9-21	FT-FTA 1-1 0-0 5-6 7-10 0-0 0-1 13-18	Rei Off 3 1 0 0 0 1 1	9-20 10-14 bounn Def 5 2 0 5 1 2 2 0 17	ds Tot 8 3 0 5 1 3 0 23	PF 3 2 4 2 2 1 1 15	13 20 18 17 0 3 5	1 6 0 3 0 0 3	1 3 1 3 1 1 1	1 0 1 0 0 0	Stil 1 2 1 2 0 1 1 0 7	Min 32 36 30 36 18 22 26
## 15 00 03 05 13 01 21 FG 3FG	5% ist Half: 4-10 40.0% ami (FL) 76 • 9-8 (1- Player Ebuka Izundu Chris Lykes Anthony Lawrence Zach Johnson Anthony Mack DJ Wassipevic Sam Waardenburg Team Totals % ist Half: 12-29 41.4%	2nd	Total FG-FGA 6-10 8-16 5-7 5-12 0-2 1-5 2-3 27-55 I half: 15	3-Ptr FG-FGA 0-0 4-8 3-4 0-3 0-2 1-2 1-2 9-21	FT-FTA 1-1 0-0 5-6 7-10 0-0 0-1 13-18	Rel Off 3 1 0 0 0 1 1 1 0 6 6 ne: 2	9-20 10-14 bounn Def 5 2 0 5 1 2 2 0 17	ds Tot 8 3 0 5 1 3 0 23	PF 3 2 4 2 2 1 1 15 15 1% 19%	13 20 18 17 0 3 5	1 6 0 3 0 0 3	1 3 1 3 1 1 1	1 0 1 0 0 0	Stil 1 2 1 2 0 1 1 0 7	Min 32 36 30 36 18 22 26 200 Deadball
## 15 00 03 05 13 01 21 FC 3FC F	5% ist Half: 4-10 40.0% ami (FL) 76 • 9-8 (1- Player Ebuka Izundu Chris Lykes Anthony Lawrence Zach Johnson Anthony Mack Di Wasilgevia Di Wasilgevia Team Totals % ist Half: 12-29 41.4% % ist Half: 7-14 50.0% is thalf: 7-14 50.0%	2nce-4) c 9 9 9 9 2nce-2nce-2nce-2nce-2nce-2nce-2nce-2nce-	Total FG-FGA 6-10 8-16 5-7 5-12 0-2 1-5 2-3 27-55 half: 15 half: 2 half: 7	3-Ptr FG-FGA 0-0 4-8 3-4 0-3 0-2 1-2 1-2 9-21 -26 57.7 -7 28.6 -9 77.8	FT-FTA 1-1 0-0 5-6 7-10 0-0 0-1 13-18	Rel Off 3 1 0 0 0 1 1 1 0 6 6 ne: 2	9-20 10-14 bounn Def 5 2 0 5 1 2 2 0 17	ds Tot 8 3 0 5 1 3 0 23	PF 3 2 4 2 2 1 1 15 15 1% 19%	13 20 18 17 0 3 5	1 6 0 3 0 0 3	1 3 1 3 1 1 1	1 0 1 0 0 0	Stil 1 2 1 2 0 1 1 0 7	Min 32 36 30 36 18 22 26 200 Deadball ebounds
## 15 00 03 05 13 01 21 FC 3FC F	5% ist Half: 4-10 40.0% ami (FL) 76 • 9-8 (1- Player Ebuka Izundu Chris Lykes Anthony Lawrence Zach Johnson Anthony Mack DJ Vasiljevic Sam Waardenburg Team Totals 5% ist Half: 12-29 41.4% 9% ist Half: 16-9 66.7%	2nd-4) c 2nd-4) c 39 9 9 9 9 Ande 2nd-2nd-2nd-2nd-2nd-2nd-2nd-2nd-2nd-2nd-	Total FG-FGA 6-10 8-16 5-7 5-12 0-2 1-5 2-3 27-55 d half: 12 d half: 2 d half: 2 description, Bretzen,	3-Ptr FG-FGA 0-0 4-8 3-4 0-3 0-2 1-2 1-2 9-21 9-21 5-7 28.6 5-7 78.6	FT-FTA 1-1 0-0 5-6 7-10 0-0 0-1 13-18	Rel Off 3 1 0 0 0 1 1 1 0 6 6 ne: 2	9-20 10-14 bounn Def 5 2 0 5 1 2 2 0 17	ds Tot 8 3 0 5 1 3 0 23	PF 3 2 4 2 2 1 1 15 15 1% 19%	13 20 18 17 0 3 5	1 6 0 3 0 0 3	1 3 1 3 1 1 1	1 0 1 0 0 0	Stil 1 2 1 2 0 1 1 0 7	Min 32 36 30 36 18 22 26 200 Deadball ebounds
## 15 00 03 05 13 01 21 FC 3FC F	5% ist Half: 4-10 40.0% ami (FL) 76 • 9-8 (1- Player Ebuka Izundu Chris Lykes Anthony Lawrence Zach Johnson Anthony Mack Di Wasilgevia Di Wasilgevia Team Totals % ist Half: 12-29 41.4% % ist Half: 7-14 50.0% is thalf: 7-14 50.0%	2nd-4) c 2nd-4) c 39 9 9 9 9 Ande 2nd-2nd-2nd-2nd-2nd-2nd-2nd-2nd-2nd-2nd-	Total FG-FGA 6-10 8-16 5-7 5-12 0-2 1-5 2-3 27-55 d half: 12 d half: 2 d half: 2 description, Bretzen,	3-Ptr FG-FGA 0-0 4-8 3-4 0-3 0-2 1-2 1-2 9-21 9-21 5-7 28.6 5-7 78.6	FT-FTA 1-1 0-0 5-6 7-10 0-0 0-1 13-18	Rel Off 3 1 0 0 0 1 1 1 0 6 6 ne: 2	9-20 10-14 bounn Def 5 2 0 5 1 2 2 0 17	ds Tot 8 3 0 5 1 3 0 23	PF 3 2 4 2 2 1 1 15 15 1% 19%	13 20 18 17 0 3 5	1 6 0 3 0 0 3	1 3 1 3 1 1 1	1 0 1 0 0 0	Stil 1 2 1 2 0 1 1 0 7	Min 32 36 30 36 18 22 26 200 Deadball ebounds
## 15 00 03 05 13 01 21 FC 3FC F	"Se ist Hail: 4-10 40.0% ami (FL) 76 • 9-8 (1- Player Ebuka Izundu Chris Lykes Anthony Lawrence Zach Johnson Anthony Mack DJ Vasijievic Sam Waardenburg Totals Totals "Se ist Hail: 7-14 50.6% "In it Hail: 7-14 50.6% "In it Hail: 7-14 50.6% claik: Brent Hampton, Jeffrey Calak: Brent Hampton, Jeffrey Calak: Brent Hampton, Jeffrey	2nd-4) c 2nd-4) c 39 9 9 9 9 Ande 2nd-2nd-2nd-2nd-2nd-2nd-2nd-2nd-2nd-2nd-	Total FG-FGA 6-10 8-16 5-7 5-12 0-2 1-5 2-3 27-55 d half: 12 d half: 2 d half: 2 description, Bretzen,	3-Ptr FG-FGA 0-0 4-8 3-4 0-3 0-2 1-2 1-2 9-21 9-21 5-7 28.6 5-7 78.6	FT-FTA 1-1 0-0 5-6 7-10 0-0 0-1 13-18	Rel Off 3 1 0 0 0 1 1 1 0 6 6 ne: 2	9-20 10-14 bounn Def 5 2 0 5 1 2 2 0 17	ds Tot 8 3 0 5 1 3 0 23	PF 3 2 4 2 2 1 1 15 15 1% 19%	13 20 18 17 0 3 5	1 6 0 3 0 0 3	1 3 1 3 1 1 1	1 0 1 0 0 0	Stil 1 2 1 2 0 1 1 0 7	Min 32 36 30 36 18 22 26 200 Deadball ebounds
## 15 00 03 05 13 01 21 FC 3FC F COffice Control of the Control of	"% is than '4-10 door," is laten '4-10 door, is lat	c 2nd -4) c g g g g q Ande None.	Total FG-FGA 6-10 8-16 5-7 5-12 0-2 1-5 2-3 27-55 Inalf: 15 Inalf: 2 Inalf: 7 erson, Bret Miami (FL 2nd Technology 1 1 1 1 1 1 1 1 1 1 1 1 1 1 1 1 1 1 1	3-Ptr FG-FGA 0-0 4-8 3-4 0-2 1-2 1-2 1-2 9-21 2-7 28.6 9-77.8 5-9 77.8	FT-FTA 1-1 0-0 5-6 7-10 0-0 0-1 13-18	Rel Off 3 1 0 0 0 1 1 1 0 6 6 ne: 2	9-20 10-14 bound Def 5 2 0 5 1 2 2 0 17 27-55 9-21 13-18	ds Tot 8 3 0 5 1 3 3 0 23 42 72	PF 3 2 4 2 2 1 1 1 15 0.1% .2%	13 20 18 17 0 3 5	1 6 0 3 0 0 3 3 13	1 3 1 3 1 1 1 1	1 0 1 0 0 0 0	Sti 1 2 1 2 0 1 0 7 E R	Min 32 36 30 36 18 22 26 200 Deadball ebounds 1
## 15 00 03 05 13 01 21 FC 3FC F COffice Control of the Control of	"% is that" 4-10 40% is that" 3-4 470.0% ami (FL) 76 • 9-8 (1- Player Ebuka Izundu Chris Lykes Anthony Lawrence Zach Johnson Anthony Mack DI Vasiljewic Sam Waardenburg Team Totals 12-29 41-4% is that 12-29 41-4% in 18-18 1	2200 200 200 200 200 200 200 200 200 20	Total FG-FGA 6-10 8-16 5-7 5-12 0-2 1-5 2-3 27-55 d half: 12 d half: 2 d half: 15 derson, Bret Miami (FL	3-Ptr FG-FGA 0-0 4-8 3-4 0-3 0-2 1-2 1-2 1-2 9-21 1-28.6 9-77.8 5 Smith)-None.	FT-FTA 1-1 0-0 5-6 7-10 0-0 0-1 13-18	Rel Off 3 1 0 0 0 1 1 0 6 6 ne: 2	9-20 10-14 boun Def 5 2 0 5 1 2 2 0 17 27-55 9-21 13-18	ds Tot 8 3 0 5 1 3 3 0 23 42 72	PF 3 2 4 2 2 1 1 1 15 1.1% 1.9% 1.9% In Paint	13 20 18 17 0 3 5	1 6 0 3 0 0 3 13	1 3 1 3 1 1 1 1 1 1 1 1 1	1 0 1 0 0 0 0 0	Stil 1 2 1 2 0 1 0 0 7 R	Min 32 36 30 36 18 22 26 200 Deadball ebounds 1
## 15 00 03 05 13 01 21 FC 3FC F CAtte	"% is than '4-10 door," is laten '4-10 door, is lat	c 2nd -4) c g g g g q Ande None.	Total FG-FGA 6-10 8-16 5-7 5-12 0-2 1-5 2-3 27-55 d half: 12 d half: 2 d half: 15 derson, Bret Miami (FL	3-Ptr FG-FGA 0-0 4-8 3-4 0-2 1-2 1-2 1-2 9-21 2-7 28.6 9-77.8 5-9 77.8	FT-FTA 1-1 0-0 5-6 7-10 0-0 0-1 13-18	Rel Off 3 1 0 0 0 1 1 0 6 6 ne: 2	9-20 10-14 bound Def 5 2 0 5 1 2 2 0 17 27-55 9-21 13-18	ds Tot 8 3 0 5 1 3 3 0 23 42 72	PF 3 2 4 2 2 1 1 1 15 0.1% .2%	13 20 18 17 0 3 5	1 6 0 3 0 0 3 13	1 3 1 3 1 1 1 1	1 0 1 0 0 0 0	Stil 1 2 1 2 0 1 1 0 CR	Min 32 36 30 36 18 22 26 200 Deadball ebounds 1

Last FG - NC 2nd-00:47, UM 2nd-00:13. Largest lead - NC by 12 2nd-00:28, UM by 4 1st-14:08. Score tied - 6 times. Lead changed - 18 times

liami (FL) vs Syracuse														
/24/19 8:05 p.m. at 0			e, Syrac	use, N	٧.									
fiami (FL) 53 • (9-9)	(1-5)													
		Total	3-Ptr			ooun								
# Player			FG-FGA			Def			TP	A	TO		Stl	Min
 Sam Waardenburg 	f	0-2	0-1	0-0	1	2	3	3	0	1	5	0	0	22
5 Ebuka Izundu	c	3-7	0-0	2-2	4	6	10	2	8	2	1	0	0	37
o Chris Lykes	9	4-15	0-8	0-0	1	2	3	1	8	2	3	1	2	32
1 DJ Vasiljevic	9	4-9	3-8	0-0	3	5	8	1	11	1	0	0	0	33
3 Anthony Lawrence	9	2-8	1-4	3-4	1	6	7	0	8	3	2	0	2	34
2 Willie Herenton		1-1	1-1	0-0	0	0	0	0	3	0	0	0	0	2
s Zach Johnson		4-13	1-5	0-0	0	1	1	0	9	1	1	0	0	26
3 Anthony Mack		2-4	2-2	0-0	0	0	0	0	6	1	0	0	0	14
Team					5	2	7	1			1			
Totals		20-59	8-29	5-6	15	24	39	8	53	11	13	1	4	200
FG % 1st Half: 10-29 34.59 FG % 1st Half: 5-17 29.49 FT % 1st Half: 4-4 100.	% 2n 0 2n	d half: 10 d half: 3- d half: 1	-12 25.0	0% Gar	ne: I		27	.9% .6% .3%						eadball ebounds 1
	5-1)													
yracuse /3 • (14-5) (5-1)	Total	3-Ptr		Rel	ooun	ds							
	(5-1)			FT-FTA				PF	трІ	l A	TO	Blk	Stil	Min
# Player	(5-1)		3-Ptr FG-FGA 0-2	FT-FTA		Def	Tot	PF 1	TP 7	A 2	TO 1	Blk 1	StI	Min 26
# Player 1 Oshae Brissett		FG-FGA	FG-FGA		Off		Tot 3			2		Blk 1	0	
# Player 1 Oshae Brissett 3 Elijah Hughes	f	FG-FGA 2-8 8-13	FG-FGA 0-2 6-9	3-3 0-0	Off 1 0	Def 2 3	Tot 3	1	7 22	2	1	1	0	26 37
# Player 1 Oshae Brissett 3 Elijah Hughes 3 Paschal Chukwu	f f	FG-FGA 2-8	FG-FGA 0-2	3-3	Off 1	Def 2	Tot 3 3 4	1	7	2	1	1	0	26
# Player 1 Oshae Brissett 3 Elijah Hughes 3 Paschal Chukwu 3 Frank Howard	f f c	FG-FGA 2-8 8-13 3-3 3-7	0-2 6-9 0-0 3-6	3-3 0-0 0-0 0-0	Off 1 0 0	Def 2 3 4 1	Tot 3 3 4 2	1 0 3 1	7 22 6 9	2 3 0 1	1 0 0	1 3 5 1	0 3 0	26 37 21 27
Player Shae Brissett Elijah Hughes Paschal Chukwu Frank Howard Tyus Battle	f f	FG-FGA 2-8 8-13 3-3	FG-FGA 0-2 6-9 0-0	3-3 0-0 0-0	Off 1 0 0	Def 2 3 4	Tot 3 3 4	1 0 3	7 22 6	2 3 0	0 0	1 3 5	0 3 0	26 37 21
* Player 1 Oshae Brissett 3 Elijah Hughes 3 Paschal Chukwu 3 Frank Howard 5 Tyus Battle 5 Jalen Carey	f f c	2-8 8-13 3-3 3-7 3-8 0-1	FG-FGA 0-2 6-9 0-0 3-6 1-5 0-0	3-3 0-0 0-0 0-0 3-3 0-0	Off 1 0 0 1 1	Def 2 3 4 1 5 0	Tot 3 3 4 2 6 0	1 0 3 1 0	7 22 6 9 10 0	2 3 0 1 9	1 0 0 1 0	1 3 5 1 0	0 3 0 1 0	26 37 21 27 36 3
# Player 1 Oshae Brissett 3 Elijah Hughes 3 Paschal Chukwu 3 Frank Howard 5 Tyus Battle 5 Jalen Carey 0 Robert Braswell	f f c	FG-FGA 2-8 8-13 3-3 3-7 3-8 0-1 0-1	FG-FGA 0-2 6-9 0-0 3-6 1-5 0-0 0-0	3-3 0-0 0-0 0-0 3-3 0-0	Off 1 0 0 1 1 0 0	Def 2 3 4 1 5 0	Tot 3 3 4 2 6 0	1 0 3 1 0 0	7 22 6 9 10 0	2 3 0 1 9 0	1 0 0 1 0 0	1 3 5 1 0 1	0 3 0 1 0 0	26 37 21 27 36 3
# Player 1 Oshae Brissett 3 Elijah Hughes 3 Paschal Chukwu 5 Frank Howard 5 Tyus Battle 5 Jalen Carey Robert Braswell 1 Marek Dolezaj	f f c	FG-FGA 2-8 8-13 3-3 3-7 3-8 0-1 0-1 2-3	FG-FGA 0-2 6-9 0-0 3-6 1-5 0-0 0-0 1-2	3-3 0-0 0-0 0-0 3-3 0-0 0-0	Off 1 0 0 1 1 0 0	Def 2 3 4 1 5 0 4	Tot 3 3 4 2 6 0 0	1 0 3 1 0 0 0	7 22 6 9 10 0 5	2 3 0 1 9 0 0 5	1 0 0 1 0 0 0	1 3 5 1 0 1 0	0 3 0 1 0 0 0	26 37 21 27 36 3 2
# Player 1 Oshae Brissett 3 Elijah Hughes 3 Faschal Chukwu 3 Frank Howard 5 Tyus Battle 5 Jalen Carey Robert Braswell Marek Dolezaj 4 Bourama Sidibe	f f c	FG-FGA 2-8 8-13 3-7 3-8 0-1 0-1 2-3 1-2	FG-FGA 0-2 6-9 0-0 3-6 1-5 0-0 0-0 1-2 0-0	3-3 0-0 0-0 0-0 3-3 0-0 0-0 0-0	Off 1 0 0 1 1 0 0 1 0	Def 2 3 4 1 5 0 4 1	Tot 3 3 4 2 6 0 0 5	1 0 3 1 0 0 0 0	7 22 6 9 10 0 0 5 2	2 3 0 1 9 0 0 5	1 0 0 1 0 0 0 2 2	1 3 5 1 0 1 0 0	0 3 0 1 0 0 0 0 3	26 37 21 27 36 3 2 23
# Player 1 Oshae Brissett 3 Elijah Hughes 3 Paschal Chukwu 3 Frank Howard 5 Tyus Battle 5 Jalen Carey 0 Robert Braswell 4 Bourama Sidibe	f f c	FG-FGA 2-8 8-13 3-3 3-7 3-8 0-1 0-1 2-3	FG-FGA 0-2 6-9 0-0 3-6 1-5 0-0 0-0 1-2	3-3 0-0 0-0 0-0 3-3 0-0 0-0	Off 1 0 0 1 1 0 0	Def 2 3 4 1 5 0 4	Tot 3 3 4 2 6 0 0	1 0 3 1 0 0 0	7 22 6 9 10 0 5	2 3 0 1 9 0 0 5	1 0 0 1 0 0 0	1 3 5 1 0 1 0	0 3 0 1 0 0 0	26 37 21 27 36 3 2
# Player Oshae Brissett Elijah Hughes Paschal Chukwu Frank Howard Tyus Battle Jalen Carey Robert Braswell Marek Dolezaj Bourama Sidibe Buddy Boeheim	f f c	FG-FGA 2-8 8-13 3-7 3-8 0-1 0-1 2-3 1-2	FG-FGA 0-2 6-9 0-0 3-6 1-5 0-0 0-0 1-2 0-0	3-3 0-0 0-0 0-0 3-3 0-0 0-0 0-0	Off 1 0 0 1 1 1 0 0 1 0 0	Def 2 3 4 1 5 0 0 4 1 3	Tot 3 3 4 2 6 0 0 5 1	1 0 3 1 0 0 0 0	7 22 6 9 10 0 0 5 2	2 3 0 1 9 0 0 5 0	1 0 0 1 0 0 0 2 2	1 3 5 1 0 1 0 0	0 3 0 1 0 0 0 0 3	26 37 21 27 36 3 2 23
# Player 1 Oshae Brissett 1 Oshae Brissett 3 Player 3 Elijah Hughes 3 Paschal Chukwu 3 Frank Howard 5 Tyus Battle 5 Tyus Battle 5 Jalen Carey 6 Robert Braswell 1 Marek Dolezaj 4 Bourama Sidibe 5 Buddy Boeheim Team Team Team For Mist Half: 11-27 40.7* 6% Ist Half: 11-27 40.7* 6% Ist Half: 11-27 40.7* 6% Ist Half: 61-3 66.7*	f f c g g g g	FG-FGA 2-8 8-13 3-3 3-7 3-8 0-1 0-1 2-3 1-2 4-7 26-53 d half: 15 d half: 6-6 d half: 5	FG-FGA 0-2 6-9 0-0 3-6 1-5 0-0 1-2 0-0 3-6 14-30 i-26 57.3 14 42.9 i-5 10	3-3 0-0 0-0 0-0 3-3 0-0 0-0 0-0 1-2 7-8 Gar	Off 1 0 0 1 1 1 0 0 0 1 1 0 0 0 4	Def 2 3 4 1 5 0 0 4 1 3 1 24	Tot 3 3 4 2 6 0 0 5 1 3 1 28	1 0 3 1 0 0 0 0 2 1	7 22 6 9 10 0 0 5 2 12	2 3 0 1 9 0 0 5 0	1 0 0 1 0 0 0 2 2	1 3 5 1 0 1 0 0 0	0 3 0 1 0 0 0 0 0 3 0	26 37 21 27 36 3 2 23 10
s Player 1 Oshae Brissett 1 Oshae Brissett 3 Elijah Hughes 3 Paschal Chukwu 3 Paschal Chukwu 5 Tyus Battle 5 Jalen Carey 6 Robert Braswell 1 Marek Dolezaj 4 Bourama Sidibe 5 Buddy Boeheim Totals 6 % Ish Half: 11-27 40,7 6 % Ish Half: 2-3 66,7 6 % Ish Half: 2-3 66,000 6 ff % Ish Half: 10-300 6 chrickal Fouls: Marmi (FL)-TE/	f f f c g g g g	FG-FGA 2-8 8-13 3-3 3-7 3-8 0-1 0-1 2-3 1-2 4-7 26-53 d half: 15 d half: 5 y, Bill Coviracuse-No	FG-FGA 0-2 6-9 0-0 3-6 1-5 0-0 0-0 1-2 0-0 3-6 14-30 i-26 57.: 14 42.9 ington Jr. ne.	3-3 0-0 0-0 0-0 3-3 0-0 0-0 0-0 1-2 7-8 Gar	Off 1 0 0 1 1 1 0 0 0 1 1 0 0 0 4	Def 2 3 4 1 5 0 0 4 1 3 1 24	Tot 3 3 4 2 6 0 0 5 1 3 1 28	1 0 3 1 0 0 0 0 0 2 1 8 8 .1%	7 22 6 9 10 0 0 5 2 12	2 3 0 1 9 0 0 5 0 2	1 0 0 1 0 0 0 2 2 2 0	1 3 5 1 0 1 0 0 0 0	0 3 0 1 0 0 0 0 3 0	26 37 21 27 36 3 2 23 10 15
J. Player J. Oshae Brissett J. Oshae Brissett J. Oshae Brissett J. Bighh Hushes J. Paschal Chukwu J. Frank Howard J. Frank Howard J. How	f f f c g g g g g g g g g g g g g g g g	FG-FGA 2-8 8-13 3-3 3-7 3-8 0-1 0-1 2-3 1-2 4-7 26-53 d half: 15 d half: 6-d half: 5 y, Bill Coviracuse-No	FG-FGA 0-2 6-9 0-0 3-6 1-5 0-0 0-0 1-2 0-0 3-6 14-30 i-26 57.7 14 42.9 ington Jr.	3-3 0-0 0-0 0-0 3-3 0-0 0-0 0-0 1-2 7-8 Gar	Off 1 0 0 1 1 1 0 0 0 1 1 0 0 0 4	Def 2 3 4 1 5 0 0 4 1 3 1 24 26-53 4-7-8	Tot 3 3 4 2 6 0 0 5 1 3 1 28 4 46 87	1 0 3 1 0 0 0 0 2 1 8 8 .1% .5%	7 22 6 9 10 0 0 5 2 12	2 3 0 1 9 0 0 5 0 2 22	1 0 0 1 0 0 0 2 2 0	1 3 5 1 0 0 0 0 0 0	0 3 0 1 0 0 0 0 0 7	26 37 21 27 36 3 2 23 10 15 200 Deadball ebounds
s Player 1 Oshae Brissett 1 Oshae Brissett 3 Elijah Hughes 3 Paschal Chukwu 3 Paschal Chukwu 5 Tyus Battle 5 Jalen Carey 6 Robert Braswell 1 Marek Dolezaj 4 Bourama Sidibe 5 Buddy Boeheim Totals 6 % Ish Half: 11-27 40,7 6 % Ish Half: 2-3 66,7 6 % Ish Half: 2-3 66,000 6 ff % Ish Half: 10-300 6 chrickal Fouls: Marmi (FL)-TE/	f f f c g g g g	FG-FGA 2-8 8-13 3-3 3-7 3-8 0-1 0-1 2-3 1-2 4-7 26-53 d half: 15 d half: 5 y, Bill Coviracuse-No	FG-FGA 0-2 6-9 0-0 3-6 1-5 0-0 0-0 1-2 0-0 3-6 14-30 i-26 57.: 14 42.9 ington Jr. ne.	3-3 0-0 0-0 0-0 3-3 0-0 0-0 0-0 1-2 7-8 Gar	Off 1 0 0 1 1 1 0 0 0 1 1 0 0 0 4	Def 2 3 4 1 5 0 0 4 1 3 1 24	Tot 3 3 4 2 6 0 0 5 1 3 1 28 4 46 87	1 0 3 1 0 0 0 0 0 2 1 8 8 .1%	7 22 6 9 10 0 0 5 2 12	2 3 0 1 9 0 0 5 0 2 22	1 0 0 1 0 0 0 2 2 0	1 3 5 1 0 1 0 0 0 0	0 3 0 1 0 0 0 0 0 3 0	26 37 21 27 36 3 2 23 10 15



01/30/19 7:00 pm at C	oral	Gables	(41500		.,								
Virginia Tech 82 • 17-3	(6-2	2)												
		Total	3-Ptr			ound								
## Player		FG-FGA	FG-FGA	FT-FTA	Off I	Def 1	Tot		TP		TO	Blk	Stl	Min
24 Kerry Blackshear	f	0-5	0-1	1-2	2	7	9	5	1	2	3	1	0	17
03 Wabissa Bede	9	3-3	1-1	0-1	0	1	1	2	7	2	4	0	1	37
04 Nickeil Alexander-Wa	g	11-17	3-7	0-0	0	4	4	1	25	5	4	1	6	39
os Justin Robinson	9	6-11	1-4	4-4	0	2	2	1	17	3	1	1	2	19
13 Ahmed Hill	9	6-9	1-2	6-6	0	5	5	1	19	1	3	0	0	40
1 Isaiah Wilkins		1-1	0-0	0-0	0	2	2	0	2	0	0	0	1	16
12 Ty Outlaw		3-5	3-4	2-2	0	3	3	4	11	0	0	0	1	32
Team Totals		30-51	9-19	13-15	3	1 25	28	1.4	82	12	15	3	11	200
Totals		30-21	9-19	12-12	1 2	25	20	14	02	13	12	3	111	200
	2110	I IIdii: 0	-10 80.0	7% Gan	ne: 1	3-15	86	.7%						0,2
				r‰ Gan				.7%						0,2
Miami (FL) 70 • 9-11 (Total	3-Ptr		Reb	ound	ds .		трІ	А	то	Blk	SH	
Miami (FL) 70 • 9-11 (:	1-7	Total			Reb	ound	ds Tot	PF	TP 4	A 0	TO 4	Blk 0		Mir
Miami (FL) 70 ● 9-11 (1 ## Player 15 Ebuka Izundu	1-7	Total FG-FGA	3-Ptr FG-FGA	FT-FTA	Reb Off I	ound	ds .						Stl 2 2	Mir 22
Miami (FL) 70 • 9-11 (: ss Player 15 Ebuka Izundu 00 Chris Lykes	1-7	Total FG-FGA 2-2	3-Ptr FG-FGA 0-0	FT-FTA 0-0	Reb Off	ound Def	ds Tot 2	PF 3	4	0	4	0	2	Mir 22 37
## Player 15 Ebuka Izundu 00 Chris Lykes 10 DJ Vasiljevic	1-7 c g	Total FG-FGA 2-2 6-10	3-Ptr FG-FGA 0-0 3-7	FT-FTA 0-0 4-6	Reb Off 1	Def 1	ds Tot 2 0	PF 3 2	4 19	0	4 5 0 3	0	2 2 0	Mir 22 37 31
Miami (FL) 70 • 9-11 (: ### Player Ebuka Izundu	1-7 c g	Total FG-FGA 2-2 6-10 3-9 5-8 3-13	3-Ptr FG-FGA 0-0 3-7 2-7 3-5 2-7	FT-FTA 0-0 4-6 0-0 2-2 2-2	Reb Off 1 0 0 0	Def 1 0 1 9	ds Tot 2 0 1 9	PF 3 2 3 0 1	4 19 8 15 10	0 4 2 2	4 5 0 3 3	0 0 0 0	2 2 0 0 3	Mir 22 37 31 29
Miami (FL) 70 • 9-11 (: ### Player Se Ebuka Izundu	1-7 c g	Total FG-FGA 2-2 6-10 3-9 5-8 3-13 2-7	3-Ptr FG-FGA 0-0 3-7 2-7 3-5 2-7 1-5	FT-FTA 0-0 4-6 0-0 2-2 2-2 0-0	Reb Off 1 0 0 0 0	Def 1 0 1 9 4	ds Tot 2 0 1 9 4	PF 3 2 3 0 1 1 1	4 19 8 15 10 5	0 4 2 2 1 2	4 5 0 3 3	0 0 0 0 1	2 0 0 3 2	Mir 22 37 31 29 33
Miami (FL) 70 • 9-11 (: ### Player IS Ebuka Izundu O Chris Lykes D J Vasiljevic Anthony Lawrence S Zach Johnson Anthony Mack	1-7 c g	Total FG-FGA 2-2 6-10 3-9 5-8 3-13 2-7 2-7	3-Ptr FG-FGA 0-0 3-7 2-7 3-5 2-7 1-5 1-2	FT-FTA 0-0 4-6 0-0 2-2 2-2 0-0 4-4	Reb Off 1 0 0 0 0 0 0 3 3	Def 1 0 1 9	ds Tot 2 0 1 9	PF 3 2 3 0 1	4 19 8 15 10 5 9	0 4 2 2 1 2 3	4 5 0 3 3	0 0 0 0 1 0	2 0 0 3 2 2	Min 22 37 31 29 33 18 30
Miami (FL) 70 • 9-11 (: ### Player Chris Lykes Di Di Vasiljevic Anthony Lawrence Zach Johnson Anthony Mack Sam Waardenburg	1-7 c g	Total FG-FGA 2-2 6-10 3-9 5-8 3-13 2-7 2-7	3-Ptr FG-FGA 0-0 3-7 2-7 3-5 2-7 1-5	FT-FTA 0-0 4-6 0-0 2-2 2-2 0-0 4-4	Reb Off 1 0 0 0 0 0 0 3 3	Def 1 0 1 9 4 0 3	ds Tot 2 0 1 9 4 0 6	PF 3 2 3 0 1 1 1	4 19 8 15 10 5	0 4 2 2 1 2 3	4 5 0 3 3	0 0 0 0 1 0	2 0 0 3 2	Mir 22 37 31 29 33 18
Miami (FL) 70 • 9-11 (: ### Player ### Player ### Player ### Chickal Izundu ### Chickal Izundu ### Chickal Izundu ### Chickal Izundu #### Chickal Izundu ##### Chickal Izundu ##################################	c 9 9 9 9 S A S A S A S A S A S A S A S A	Total FG-FGA 2-2 6-10 3-9 5-8 3-13 2-7 2-7 23-56 d half: 14 d half: 9 d half: 6 ger, Bert 9	3-Ptr FG-FGA 0-0 3-7 2-7 3-5 2-7 1-5 1-2 12-33 1-30 46.1 20 45.0 1-7 85.1	FT-FTA 0-0 4-6 0-0 2-2 2-2 0-0 4-4 12-14	Reb Off 1 0 0 0 0 0 0 3 3	Def 1 0 1 9 4 0 3 2 20 3-56 2-33	ds Tot 2 0 1 9 4 0 6 5 27	PF 3 2 3 0 1 1 2 12 .1% .4%	4 19 8 15 10 5 9	0 4 2 2 1 2 3	4 5 0 3 3 1 0	0 0 0 0 1 0	2 0 0 3 2 2	Mir 22 37 31 29 33 18 30
Miami (FL) 70 • 9-11 (: ### Player #### Player ##### Player ######## #########################	2 c g g g g g g g g g g g g g g g g g g	Total FG-FGA 2-2 6-10 3-9 5-8 3-13 2-7 2-7 23-56 6 half: 14 6 half: 9 6 half: 9 6 half: 14 6 half: 9 6 half: 14	3-Ptr FG-FGA 0-0 3-7 2-7 3-5 2-7 1-5 1-2 12-33 46.7 30-30 46.7 30-30 46.7 30-	FT-FTA 0-0 4-6 0-0 2-2 2-2 0-0 4-4 12-14	Reb Off 1 0 0 0 0 0 3 3 7	Def 1 0 1 9 4 0 3 2 20 3-56 2-33	ds Tot 2 0 1 9 4 0 6 5 27	PF 3 2 3 0 1 1 2 12 11% 44% 77%	4 19 8 15 10 5 9	0 4 2 2 1 2 3	4 5 0 3 3 1 0	0 0 0 0 1 0 0	2 0 0 3 2 2 11	Mir 22 37 31 29 33 18 30 200 200
Miami (FL) 70 • 9-11 (: ### Player #### Player ##### Player ##### Player ##### Player ###################################	c 9 9 9 9 S A S A S A S A S A S A S A S A	Total FG-FGA 2-2 6-10 3-9 5-8 3-13 2-7 2-7 23-56 d half: 14 d half: 9 d half: 9 d half: 9 ger, Bert 9 liami (FL)	3-Ptr FG-FGA 0-0 3-7 2-7 3-5 2-7 1-5 1-2 12-33 1-30 46.1 20 45.0 1-7 85.1	FT-FTA 0-0 4-6 0-0 2-2 2-2 0-0 4-4 12-14	Reb Off 1 0 0 0 0 0 3 3 7 7	Def 1 0 1 9 4 0 3 2 20 3-56 2-33	ds Tot 2 0 1 9 4 0 6 5 27 41 36 85	PF 3 2 3 0 1 1 2 12 .1% .4%	4 19 8 15 10 5 9	0 4 2 2 1 2 3	4 5 0 3 3 1 0	0 0 0 0 1 0 0	2 2 0 0 3 2 2 11	Min 22 37 31 29 33 18 30 200 Deadby

Official Basketball Box Miami (FL) vs Virginia 02/02/19 2:00 pm at C														
Miami (FL) 46 • 9-12 (1-8)													
		Total	3-Ptr		Rel	ooun	ds .							
## Player		FG-FGA	FG-FGA	FT-FTA	Off	Def	Tot	PF	TP	Α	TO	Blk	Stl	Min
15 Ebuka Izundu	c	4-7	0-0	0-2	3	8	11	4	8	0	1	0	1	34
00 Chris Lykes	q	5-13	2-7	4-7	1	3	4	3	16	1	0	0	1	35
01 DJ Vasilievic		0-3	0-3	0-0	0	2	2	0	0	0	1	0	1	16
03 Anthony Lawrence	9	0-7	0-5	2-2	0	0	0	1	2	3	1	0	1	34
os Zach Johnson	9	4-10	1-2	1-2	0	3	3	3	10	2	2	1	1	39
13 Anthony Mack	9	0-1	0-1	0-0	0	0	0	0	0	0	1	0	Ô	6
21 Sam Waardenburg		4-9	1-3	1-2	1	2	3	3	10	0	1	1	1	36
Team			1.3	1.2	0	1	1	,	- "		-	-	-1	50
Totals		17-50	4-21	8-15	5	19	24	14	46	6	7	2	6	200
		1			-				.01	9	,	-		
FG % 1st Half: 7-25 28.09 3FG % 1st Half: 3-12 25.09 FT % 1st Half: 4-7 57.19 Virginia 56 • 20-1 (8-1	2nd		0-25 40.0 1-9 11.1 4-8 50.0	1% Gar	ne: 1 ne: ne:	4-21	19	.0% .0% .3%						eadbal ebound 5
		Total	3-Ptr		Rel	ooun	ds							
## Player		FG-FGA	FG-FGA	FT-FTA	Off	Def	Tot	PF	TP	Α	TO	Blk	Stil	Min
25 Mamadi Diakite	f	4-7	0-0	3-4	5	1	6	4	11	0	2	3	0	31
33 Jack Salt	c	3-5	0-0	1-1	2	7	9	1	7	0	1	0	0	18
on Kihei Clark	0	3-5	2-3	1-3	0	5	5	1	9	6	6	0	0	37
os Kyle Guy	9	4-15	2-8	0-0	0	4	4	1	10	3	0	0	1	38
12 De'Andre Hunter	9	6-13	1-2	1-2	1	5	6	2	14	2	2	1	2	39
02 Braxton Kev	9	2-5	1-3	0-0	1	7	8	1	5	4	2	2	2	27
24 Marco Anthony		0-0	0-0	0-0	0	ń	0	0	0	0	0	0	0	1
30 Jay Huff		0-2	0-1	0-0	1	1	2	0	0	1	1	0	0	9
Team		0.2	0.1	0.0	2	0	2	0	۰	-	-	0	۰	,
Totals		22-52	6-17	6-10	12	30	42	10	56	16	14	6	5	200
FG % 1st Half: 11-28 39.39 3FG % 1st Half: 3-9 33.39 FT % 1st Half: 3-4 75.09	2no	d half: 1 d half:		8% Gar 5% Gar	ne: 2 ne: ne:	6-17	42		,					eadball ebound
Officials: Lamar Simpson, Jeff Ci Technical fouls: Miami (FL)-Non Attendance: 13978		ginia-Non	ie.											
Score by periods			otal					In	Off		2nd	Fa		
Miami (FL)	21		46			Point	s	Paint 24	T/C	0 0	hance 6	Bre 3		Bench 10
Virginia	28	28	56			UVA		26	8		14	6		5
Last FG - UM 2nd-00:28, UVA 2nd- Largest lead - UM by 2 1st-11:08, U UM led for 01:12. UVA led for 35:12	VA by								ore tie ad cha					

Official Basketball Box: Notre Dame vs Miami (I 02/06/19 7:00 pm at C	L)						isti	cs						
Notre Dame 47 • 14-19			(.,								
		Total	3-Ptr		Ret	noun	ds							
## Plaver		IEG-EGA	IEG-EGA	FT-FTA	Off	Def	Tot	PF	TP		то	DIL	Stil	Min
33 John Mooney	f	4-9	1-5	2-2	0	6	6	3	11	2	3	0	0	26
na Prentiss Hubb	g	1-7	1-6	0-0	2	1	3	1	3	2	6	0	3	32
os D.J. Harvey	g	4-8	2-5	4-4	0	2	2	Ô	14	0	2	0	1	29
10 T.1. Gibbs	9	1-9	0-6	0-0	0	2	2	2	2	2	1	0	Ô	35
13 Nikola Diogo	9	2-6	0-3	0-0	1	6	7	1	4	1	0	0	1	23
11 Juwan Durham	,	4-6	0-0	0-0	2	2	4	2	8	0	1	1	1	12
14 Nate Laszewski		2-6	0-2	1-1	2	2	4	0	5	0	1	0	ōl	19
15 Chris Doherty		0-0	0-0	0-0	0	0	0	0	0	0	0	0	0	2
23 Dane Goodwin		0-5	0-1	0-0	0	3	3	1	ō	0	0	0	ō	22
25 Liam Nelligan		0-0	0-0	0-0	0	0	0	0	0	0	0	0	0	0+
Team					2	0	2							
Totals		18-56	4-28	7-7	9	24	33	10	47	7	14	1	6	200
FT % 1st Half: 4-4 100.0 Miami (FL) 62 • 14-18) 2ni	d half: 3	-3 10i	0.0 Gar		7-7 noun		0.0						0
## Plaver				FT-FTA		Def		PF	TP		TO	DII.	Stil	Min
15 Fhuka Izundu		7-7	0-0	0-0	3	4	7	2	14	1	0	O O	1	30
00 Chris Lykes	c	5-10	0-0	1-1	1	2	3	2	11	1	2	0	2	31
01 DJ Vasilievic	9	5-14	3-9	2-2	2	8	10	2	15	1	2	0	2	34
03 Anthony Lawrence	9	5-13	1-4	0-0	3	9	12	3	11	2	1	0	2	37
os Zach Johnson	g	4-12	0-2	1-2	0	0	0	1	9	3	2	0	3	33
13 Anthony Mack	,	0-2	0-2	0-0	0	1	1	0	0	0	1	0	0	8
21 Sam Waardenburg		1-4	0-1	0-0	2	3	5	3	2	0	2	1	0	27
Team					0	1	1		-1				Ť	
Totals		27-62	4-22	4-5	11	28	39	13	62	8	10	1	10	200
FG % 1st Half: 12-29 41.49 3FG % 1st Half: 1-9 11.19 FT % 1st Half: 3-3 100.0	200		-33 45.5 -13 23.1 -2 50.0	1% Gar	ne: Z ne: ne:		18	.5% .2% .0%						leadball ebounds 1,1
Officials: James Breeding,Pat Dr Technical fouls: Notre Dame-No Attendance: 6372 2018-19 Men's Basketball. Rour	ne. M	iami (FL)-		e Dame. F	layed	lat.								
Score by periods	1st	2nd To	otal					In	Of	f	2nd	Fe	ist	
Notre Dame	23		17			Point	ts	Paint	T/0		hance	Bri	aak	Bench
Miami (FL)	28		52			ND IIM		24 34	6		4 16		3	13
Last FG - ND 2nd-01:09, UM 2nd-00 Largest lead - ND by 9 1st-17:21, U ND led for 13:55, UM led for 25:05.	M by 1								core tie				-	

Official Basketball Box 5 Miami (FL) vs North Car 02/09/19 12:00 PM at 5	olin	a		115 FI	nais	statist	ics					
Miami (FL) 85 • 10-13,	2-9	ACC										
		Total	3-Ptr			ounds						
## Player		FG-FGA	FG-FGA	FT-FTA	Off I	Def Tot	PF	TP	A 1	TO Blk	Stl	Min
15 Ebuka Izundu	c	4-6	0-0	1-1	5	5 10		9	0	0 2	1	39
00 Chris Lykes	9	10-23	5-11	2-2	0	2 2		27	4	6 0	1	41
01 DJ Vasiljevic	9	5-9	1-5	0-0	0	7 7		11	2	2 0	0	40
3 Anthony Lawrence	9	6-13	3-8	2-2	0	9 9		17	5	3 0	1	39
13 Anthony Mack	g	0-1	0-0	0-0	1	0 1		0	0	0 0	1	12
2 Herenton, Willie		0-0	0-0	0-0	0	0 0		0	0	0 0	0	1
ns Zach Johnson		4-13	3-5	2-2	2	1 3		13	2	3 0	2	34
21 Sam Waardenburg		3-3	2-2	0-0	1	2 3		8	1	1 1	0	19
Team					0	4 4				1	_	
Totals		32-68	14-31	7-7	9	30 39	16	85	14 :	16 3	6	225
FG % 1st Half: 12-32 37.5% 3FG % 1st Half: 2-11 18.2% FT % 1st Half: 4-4 100.0 North Carolina 88 • 19-	2nd	half: 3	1-30 56.7 1-17 58.8 1-3 100	9% OT:	3-6 2-3 0-0	66.7	% G			8 47.19 1 45.29 100.	% Re	boun 1
1101111 001011110 00 - 15	-, -	Total	3-Ptr		Reh	ounds						
## Plaver				FT-FTA			PF	TP	Α 1	го вік	SH	Min
15 Garrison Brooks	- 1	3-6	0-0	0-0	1	5 6		6	2	0 0	1	32
15 Garrison Brooks 32 Luke Mave		7-15	2-4	4-6	1	5 6		20	2	2 1	1	39
nz Cohy White		11-16	7-10	4-5	0	3 3		33	6	3 1	2	32
13 Cameron Johnson	9	3-11	2-7	4-4	1	3 4		12	1	1 0	1	37
24 Kenny Williams	9	2-5	1-4	0-0	ô	3 3		5	î	2 1	2	34
n Seventh Woods	- 7	0-2	0-0	0-0	0	0 0	1	0	2	1 0	0	13
na Andrew Platek		0-0	0-0	0-0	0	0 0		n	ñ	0 0	ő	3
na Brandon Robinson		0-2	0-0	0-0	0	0 0	1	0	1	0 0	2	6
ns Nassir Little		4-8	1-1	1-2	0	6 6	1	10	0	1 1	0	26
42 Brandon Huffman		1-1	0-0	0-0	0	1 1		2	0	0 0	0	3
Team			- 0	- 0	3	0 3			,	- 0	-	
Totals		31-66	13-26	13-17	6	26 32	13	88	15 :	10 4	9	225
FG % 1st Half: 12-33 36.4% 3FG % 1st Half: 3-11 27.3% FT % 1st Half: 4-5 80.0%	2nd	half: 9	i-25 64.0 -12 75.0 i-8 62.5	9% OT:	3-8 1-3 4-4		% G	ame:	13-2	5 47.09 5 50.09 7 76.59	% Re	boun 3
Officials: Roger Ayers, Bill Covin Fechnical fouls: Miami (FL)-Non- kttendance: 21383 kttendance based on tickets dist	. Nor	th Carolin										
Score by periods		2nd OT		_			In	01			ist	
Miami (FL)	30	47 8	85	_		Points	Paint 32	: T/		ance Br		lench 21
	31	46 11	88			NC	30	19			2	12
North Carolina												

	/13/19 7:00 pm at Cora	ı Gai					,								
Cle	mson 64 • 15-9 (5-6)	Tr	otal	3-Ptr		Reh	nun	ds							
	Plaver				FT-FTA				PF	TP	А	то	Blk	Stil	Mir
4	Elijah Thomas	7-	-11	0-0	2-2	2	7	9	3	16	1	2	1	0	35
4	David Skara	f 0)-3	0-2	0-0	1	3	4	1	0	1	2	0	0	34
5	Aamir Simms	f 2	2-5	1-4	0-0	1	4	5	4	5	1	2	1	1	18
2	Marcquise Reed	5-	-17	0-3	9-9	0	4	4	2	19	0	1	0	1	28
4	Shelton Mitchell	5-	-11	1-5	4-4	2	3	5	0	15	2	2	0	1	38
0	Clyde Trapp	4	1-4	1-1	0-0	0	4	4	4	9	1	2	0	1	24
5	Hunter Tyson	0)-4	0-4	0-0	0	0	0	1	0	2	0	0	0	15
	John Newman III		0-0	0-0	0-0	0	0	0	1	0	0	0	0	1	
5	Javan White	0	0-0	0-0	0-0	0	3	3	1	0	0	0	0	0	
	Team	1	3-55			4	28	4			_		_	_	
	Totals			3-19	15-15	10									200
FG	% 1st Half: 0-11 0.0% 2	nd hal nd hal nd hal	lf: 12 lf: 3 lf: 11	-25 48.0 -8 37.5 -11 100	1% Gan	ne: 2 ne: : ne: 1	3-55 3-19 5-15	15	.8% .8% 00.0	64	8	11	2		Deadb
FG FT 4ia	% 1st Half: 0-11 0.0% 20 % 1st Half: 4-4 100.0 20	nd hal nd hal nd hal 9)	If: 12 If: 3 If: 11	-25 48.0 -8 37.5 -11 100	1% Gan	ne: 2 ne: 3 ne: 1	3-55 3-19 5-15	41 15 1	.8% i.8% i.00.0	тр	8 A	11 TO	-		Deadb ebour 0
FG FT Mia	:% 1st Half: 0-11 0.0% 2: % 1st Half: 4-4 100.0 2: ami (FL) 65 • 11-13 (3-! Player Ebuka Izundu	nd hal nd hal nd hal P) To	If: 12 If: 3 If: 11 otal -FGA	-25 48.0 -8 37.5 -11 100 3-Ptr FG-FGA 0-0	% Gan % Gan 0.0 Gan FT-FTA 3-4	ne: 2 ne: 1 ne: 1 Reb	3-55 3-19 5-15 soun Def	41 15 1 ds Tot 7	.8% 00.0 PF	TP 3	A 2	TO 1	Blk 0	Sti 0	Mir 2:
FI Mia	% 1st Half: 0-11 0.0% 2i % 1st Half: 4-4 100.0 2i ami (FL) 65 ● 11-13 (3-1) Player Ebuka Izundu Chris Lykes	nd hall nd hall of FG-	If: 12 If: 3 If: 11 otal -FGA 0-2	-25 48.0 -8 37.5 -11 100 3-Ptr FG-FGA 0-0 3-5	% Gan % Gan 0.0 Gan FT-FTA 3-4 2-3	ne: 2 ne: 1 Reb Off	3-55 3-19 5-15 soun Def 4 4	41 15 1 ds Tot 7	.8% .8% 00.0	TP 3 21	A 2 2	TO 1 2	Blk 0 0	Stl 0	Min 2:
FG FT 4ia s 0	1% 1st Half: 0-11 0.0% 2st % 1st Half: 0-11 0.0% 2st % 1st Half: 4-4 100.0 2st ami (FL) 65 • 11-13 (3-12) Player Ebuka Izundu Chris Lykes DJ Vasiljevic	ond hall hall hall hall hall hall hall hal	If: 12 If: 3 If: 11 otal -FGA)-2 -17 -13	3-Ptr FG-FGA 0-0 3-5 5-10	% Gan % Gan 0.0 Gan 3-4 2-3 3-3	ne: 2 ne: 1 Reb Off 1	3-55 3-19 5-15 soun Def 4 4 2	41 15 1 ds Tot 7 4	.8% .8% 00.0	TP 3 21 22	A 2 2 2 2	TO 1 2 0	Blk 0 0	Sti 0	Min 2: 3:
FG FT Mia 5 10 11	% ist Half! 0-11 0.0% 2/ % ist Half! 4-4 100.0 2/ ami (FL) 65 • 11-13 (3-4) Player Ebuka Izundu Chris Lykes 50 Vasiljevic Anthony Lawrence	nd hall hall hall hall hall hall hall hal	If: 12 If: 3 If: 11 otal -FGA)-2 -17 -13 -11	3-Ptr FG-FGA 0-0 3-5 5-10 1-4	FT-FTA 3-4 2-3 3-3 0-0	ne: 2 ne: 1 Reb Off 3 0 1	3-55 3-19 5-15 soun Def 4 4 2 8	41 15 1 ds Tot 7 4 3 8	.8% .8% 00.0 PF 3 2 2 2	TP 3 21 22 7	A 2 2 2 0	TO 1 2 0 3	Blk 0 0 1 2	Stl 0 0 1 1	Min 2: 3: 3:
5 5 10 11 13	% Ist Half: 0-11 0.0% 2	7- 10 pm 10	otal FGA 0-2 -17 -13 -11 2-9	3-Ptr FG-FGA 0-0 3-5 5-10 1-4 0-5	FT-FTA 3-4 2-3 3-3 0-0 2-3	ne: 2 ne: 1 Reb Off 3 0 1 0 0	3-55 3-19 5-15 soun Def 4 4 2 8	41 15 1 ds Tot 7 4 3 8 1	.8% .8% 00.0 PF 3 2 2 3 4	TP 3 21 22 7 6	A 2 2 2 0 3	TO 1 2 0 3 1	Blk 0 0 1 2	Stil 0 0 1 1 1 1	Min 2: 3: 3: 3: 3:
# 5 0 1 3 5 3 3	% 1st Half: 0-11 0.0% 2	7- 9) To FG- 10 8- 17 7- 17 7- 18 7- 19 20 0	otal -FGA 0-2 -17 -13 -11 2-9 0-0	-25 48.0 -8 37.5 -11 100 3-Ptr FG-FGA 0-0 3-5 5-10 1-4 0-5 0-0	Gan Gan 0.0 Gan FT-FTA 3-4 2-3 3-3 0-0 2-3 0-0	ne: 2 ne: 1 Ret Off 3 0 1 0 0	3-55 3-19 5-15 soun Def 4 4 2 8 1	41 15 1 ds Tot 7 4 3 8 1 1	.8% .8% 00.0 PF 3 2 2 2 3 4 0	TP 3 21 22 7 6 0	A 2 2 2 0 3 0	TO 1 2 0 3 1	Blk 0 0 1 2 0 0 0	Stl 0 0 1 1 1 1 0	Min 2: 33: 36: 33: 6:
# 5 0 1 3 5 3 3	% Ist Half: 0-11 0.0% 2	7- 9) To FG- 10 8- 17 7- 17 7- 18 7- 19 20 0	otal FGA 0-2 -17 -13 -11 2-9	3-Ptr FG-FGA 0-0 3-5 5-10 1-4 0-5	FT-FTA 3-4 2-3 3-3 0-0 2-3	ne: 2 ne: 1 Reb Off 3 0 1 0 0	3-55 3-19 5-15 soun Def 4 4 2 8	41 15 1 ds Tot 7 4 3 8 1	.8% .8% 00.0 PF 3 2 2 3 4	TP 3 21 22 7 6	A 2 2 2 0 3	TO 1 2 0 3 1	Blk 0 0 1 2	Stil 0 0 1 1 1 1	Min 2: 33: 36: 33: 6:
# 5 0 1 3 5 3 3	% ist Half: 0-11 0.0% 2 % ist Half: 4-4 100.0 % ist Ha	7- 10 PG 10	otal -FGA -17 -13 -11 2-9 -0 1-2	-25 48.0 -8 37.5 -11 100 3-Ptr FG-FGA 0-0 3-5 5-10 1-4 0-5 0-0	FT-FTA 3-4 2-3 3-3 0-0 2-3 0-0 3-4	ne: 2 ne: 1 Reb Off 3 0 1 0 0 1	3-55 3-19 5-15 soun Def 4 4 2 8 1 1	ds Tot 7 4 3 8 1 1 2	.8% .8% 00.0 PF 3 2 2 3 4 0 2	TP 3 21 22 7 6 0	A 2 2 2 0 3 0	TO 1 2 0 3 1	Blk 0 0 1 2 0 0 0	Stl 0 0 1 1 1 1 0	Min 2: 33: 36: 36: 36: 36: 36: 36: 36: 36: 36
# 5 0 1 3 5 3 1 FG	% Ist Mark : 0-11 0,000 22 mi (FL) 65 • 11-13 (3-1 Player Ebuka Izundu Chris Lykes D) Vasiljevic Anthony Lawrence Zach Johnson Anthony Mack Sam Waardenburg Team Totals Vis Ist Mark : 7-28 25,0% 28	To FG- 0 8- 7- 0 1 1 21 21 21 21 21 21 21 21 21 21 21 21	otal FEGA 0-2 -17 -13 -11 2-9 0-0 L-2 L-54	-25 48.0 -8 37.5 -11 100 3-Ptr FG-FGA 0-0 3-5 5-10 1-4 0-5 0-0 1-1 10-25 -26 53.8	FT-FTA 3-4 2-3 3-3 0-0 2-3 0-0 3-4 13-17	ne: 2 ne: 1 Ret Off 3 0 1 0 0 1 2 7	3-55 3-19 5-15 00un Def 4 4 2 8 1 1 1 22	ds Tot 7 4 3 8 1 1 2 3 29	.8% .8% 000.0 PFF 3 2 2 2 3 4 0 2	TP 3 21 22 7 6 0 6	A 2 2 2 0 3 0 0	1 2 0 3 1 0	Blk 0 0 1 2 0 0 1 1	Stil 0 0 1 1 1 1 0 0 0 3	Min 2: 31: 36: 36: 36: 36: 200 Deadli
# 5 0 1 3 5 3 1 FG	% ist haif: -6-11 0.00.0 2 ami (FL) 65 • 11-13 (3-1 Player Dukes 11-13 (3-1 Player Dukes 11-13 (3-1 Player Dukes 11-13 (3-1 Player Anthony Lawrence 2-2 Sam Waardenburg Team Team Team Totals % ist haif: 7-28 25.0% 25 % ist haif: 7-28 25.0% 20 0.00%	To FG- 0 8- 7- 0 1 1 21 21 21 21 and hall hall hall hall hall hall hall hal	If: 12 If: 3 If: 11 Ootal FGA 0-2 17 13 11 2-9 0-0 1-2 If: 14 If: 8-	-25 48.0 -8 37.5 -11 100 3-Ptr FG-FGA 0-0 3-5 5-10 1-4 0-5 0-0 1-1 10-25 -26 53.8 15 53.3	FT-FTA 3-4 2-3 3-3 0-0 2-3 0-0 3-4 13-17	Reb Off 3 0 1 0 0 0 1 2 7	3-55 3-19 5-15 soun Def 4 4 2 8 1 1 1 1 22	ds Tot 7 4 3 8 1 1 2 3 29 38 40	.8% .8% .00.0 PF 3 2 2 3 4 0 2 16 .9%	TP 3 21 22 7 6 0 6	A 2 2 2 0 3 0 0	1 2 0 3 1 0	Blk 0 0 1 2 0 0 1 1	Stil 0 0 1 1 1 1 0 0 0 3	Min 2: 33: 36: 33: (30: 200 Deadh ebour
# 5 0 1 3 5 3 1 FG	% ist haif: -6-11 0.00.0 22 min (FL) 65 • 11-13 (3-1 Player Ebuka Izundu Chris Lykes D) Vasilipvic Anthony Lawrence Zach Johnson Anthony Mack Sam Waardenburg Team Totals % ist haif: -7-28 25,0% 22 5,0% 125 40,000.00.00.00.00.00.00.00.00.00.00.00.0	To FG- 0 8- 7- 0 1 1 21 21 21 21 21 21 21 21 21 21 21 21	If: 12 If: 3 If: 11 Ootal FGA 0-2 17 13 11 2-9 0-0 1-2 If: 14 If: 8-	-25 48.0 -8 37.5 -11 100 3-Ptr FG-FGA 0-0 3-5 5-10 1-4 0-5 0-0 1-1 10-25 -26 53.8 15 53.3	FT-FTA 3-4 2-3 3-3 0-0 2-3 0-0 3-4 13-17	ne: 2 ne: 1 Ret Off 3 0 1 0 0 1 2 7	3-55 3-19 5-15 soun Def 4 4 2 8 1 1 1 1 22	ds Tot 7 4 3 8 1 1 2 3 29 38 40	.8% .8% .00.0 PF 3 2 2 3 4 0 2 16 .9%	TP 3 21 22 7 6 0 6	A 2 2 2 0 3 0 0	1 2 0 3 1 0	Blk 0 0 1 2 0 0 1 1	Stil 0 0 1 1 1 1 0 0 0 3	Min 2: 31: 36: 36: 36: 36: 200 Deadli
FG FT S S S S S S S FF FF FF FF FF FF FF FF F	% ist haif: 6-11 0.00.0 2 ami (FL) 65 • 11-13 (3-1) Player Ebuka Izundu Chris Lykes D) Vasiljevic Anthony Lawrence Zach Johnson Anthony Mack Sam Waardenburg Team Wist Haif: 7-28 25,0% 22 % ist haif: 7-28 16,0% 56 % ist haif: 7-28 16,0% 56 % ist haif: 8-12 66.7% 23 % ist haif: 8-12 66.7% 23 **Em Claudies Haif 8-12 66.7% 23 **Em	nd hall hall hall hall hall hall hall hal	if: 12 if: 3 if: 11 otal otal if: 5 if: 11 otal if: 11 otal if: 11 otal if: 12 if: 12 if: 12 if: 15 if: 14 if: 8-if: 5 if: 5 i	-25 48.0 -8 37.5 -11 100 3-Ptr FG-FGA 0-0 3-5 5-10 1-4 0-5 0-0 1-1 10-25 -25 -3.5 -3.5 -100 -3.5 -100 -3.5 -100 -3.5 -100 -3.5 -100 -3.5 -100 -3.5 -100 -3.5 -100 -3.5	FT-FTA 3-4 2-3 3-3 0-0 2-3 0-0 3-4 13-17	Reb Off 3 0 1 0 0 0 1 2 7	3-55 3-19 5-15 soun Def 4 4 2 8 1 1 1 1 22	ds Tot 7 4 3 8 1 1 2 3 29 38 40	.8% .8% .00.0 PF 3 2 2 3 4 0 2 16 .9%	TP 3 21 22 7 6 0 6	A 2 2 2 0 3 0 0	1 2 0 3 1 0	Blk 0 0 1 2 0 0 1 1	Stil 0 0 1 1 1 1 0 0 0 3	Min 2: 33: 36: 33: (30: 200 Deadh ebour
FG FT fficech	% Ist Mark - 0-11 0.00 0.2 min (FL) 65 • 11-13 (3-1 Player Ebuka Izundu Chris Lykes Di Vasiljevic Zach Johnson Anthony Haceburg Team Totals % Ist Mark - 2-18 25.0% 22 % Ist Mark - 2-18 25.0% 26 % Ist Mark - 2-18 25	nd hall hall hall hall hall hall hall hal	if: 12 if: 3 if: 11 otal otal if: 5 if: 11 otal if: 11 otal if: 11 otal if: 12 if: 12 if: 12 if: 15 if: 14 if: 8-if: 5 if: 5 i	-25 48.0 -8 37.5 -11 100 3-Ptr FG-FGA 0-0 3-5 5-10 1-4 0-5 0-0 1-1 10-25 -25 -3.5 -3.5 -100 -3.5 -100 -3.5 -100 -3.5 -100 -3.5 -100 -3.5 -100 -3.5 -100 -3.5 -100 -3.5	FT-FTA 3-4 2-3 3-3 0-0 2-3 0-0 3-4 13-17	Reb Off 3 0 1 0 0 0 1 2 7	3-55 3-19 5-15 soun Def 4 4 2 8 1 1 1 1 22	ds Tot 7 4 3 8 1 1 2 3 29 38 40	.8% .8% .00.0 PF 3 2 2 3 4 0 2 16 .9%	TP 3 21 22 7 6 0 6	A 2 2 2 0 3 0 0	1 2 0 3 1 0	Blk 0 0 1 2 0 0 1 1	Stil 0 0 1 1 1 1 0 0 0 3	Min 2: 33: 36: 33: (30: 200 Deadh ebour
# 5 0 1 3 5 3 1 FG FT fficech	% ist hatf: 6-11 0.00.0 22 smi (FL) 65 • 11-13 (3-4) Player Ebuka Izundu Chris Lykes D) Vasiljevic Anthony Lawrence Zach Johnson Anthony Mack Sam Waardenburg Totals Totals Totals Wise Hatf: 8-12 0.00% 2.3 % ist hatf: 2-10 0.00% 2.3 slat: Tim Coughery, Ron Groov contact lower Coughery, Ron Groov motional fouis: Cleman-Hone Mark	PSP To FG-	if: 12 if: 3 if: 11 otal 	-25 48.0 -8 37.5 -11 100 3-Ptr FG-FGA 0-0 3-5 5-10 1-4 0-5 0-0 1-1 10-25 -25 -3.5 -3.5 -100 -3.5 -100 -3.5 -100 -3.5 -100 -3.5 -100 -3.5 -100 -3.5 -100 -3.5 -100 -3.5	FT-FTA 3-4 2-3 3-3 0-0 2-3 0-0 3-4 13-17	Reb Off 3 0 1 0 0 0 1 2 7	3-55 3-19 5-15 soun Def 4 4 2 8 1 1 1 1 22 1-54 0-25 3-17	ds Tot 7 4 3 8 1 1 2 3 29 38 40 76	PF 3 2 2 3 4 0 2 165%	TP 3 21 22 7 6 6 0 6 65	A 2 2 2 0 3 0 0 9	TO 1 2 0 3 1 0 0 7 7	Bik 0 0 1 2 0 0 1 1 4	Stil 0 0 1 1 1 1 0 0 0 3 st	Mini 2: 33 36 33 (
FG FG FT FG FG FT	% Ist Mart. 0-11 0.00.0 2 smi (FL) 65 • 11-13 (3-1 player Ebuka Izundu Chris Lykes D) Vasiljevic Anthony Lawrence Anthony Lawrence Anthony Lawrence Sam Waardenburg Team Totals % Ist Mart. 7-28 25.0% 22 % Ist Mart. 8-12 65.7% 20 % Ist Mart. 8-12 65.7% 20 % Ist Mart. 8-12 65.7% 20 Mart. 8	FG- FG- FG- FG- FG- FG- FG- FG- FG- FG-	if: 12 if: 3 if: 11 otal otal if: 12 if: 3 if: 11 otal if: 11 otal if: 11 if: 14 if: 15 if: 14 if: 15 if: 5	-25 48.0 -8 37.5 -11 100 3-Ptr FG-FGA 0-0 3-5 5-10 1-4 0-5 0-0 1-1 10-25 -26 53.8 55.3.3 -5 100 thee.	FT-FTA 3-4 2-3 3-3 0-0 2-3 0-0 3-4 13-17	Reb Off 3 0 1 0 0 0 1 2 7	3-55 3-19 5-15 soun Def 4 4 2 8 1 1 1 1 22	ds Tot 7 4 3 8 1 1 2 3 29 38 40 76	PF 3 2 2 3 4 0 2 2 16 .9% .5%	TP 3 21 22 7 6 6 0 6 65	A 2 2 2 0 3 0 0 9	TO 1 2 0 3 1 0 0 7	Bik 0 0 1 2 0 0 1 1 4	Stl 0 0 1 1 1 0 0 0 3 R	Min 2: 33: 36: 33: (30: 200 Deadh ebour

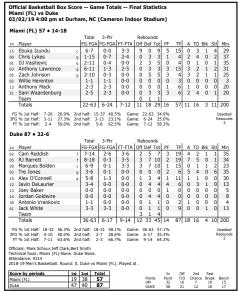
•••	ami (FL) 57 • 14-18		Total	3-Ptr		Dah	nun	de							
	Player				FT-FTA				PF	TP	A	ΤO	Blk	SH	Min
;	Fhuka Izundu	c	7-12	0-0	0-0	3	6	9	4	14	0	1	1	0	29
)		g	3-15	0-8	4-4	0	2	2	3	10	4	2	0	1	38
		g	1-6	0-3	0-0	0	1	1	1	2	0	0	0	ô	25
	Anthony Lawrence	9	4-9	1-5	1-2	2	3	5	0	10	3	3	0	0	31
	Zach Johnson	9	3-10	0-4	2-4	ī	3	4	2	8	2	2	0	3	34
,		9	1-2	1-1	0-0	0	0	0	1	3	0	0	0	0	4
	Anthony Mack		0-3	0-3	0-0	0	0	0	Ô	0	0	0	0	ol	11
			3-3	2-2	2-2	2	3	5	4	10	2	1	1	1	28
	Team					1	4	5				1			
	Totals		22-60	4-26	9-12	9	22	31	15	57	11	10	2	5	200
	ston College 64 • 14-						nun								
	Player		Total	3-Ptr	ET.ETA				DE	тр		то	DIL	снІ	Min
	Player Nik Ponovic		FG-FGA	FG-FGA	FT-FTA	Off I	Def :	Tot		TP			Blk		
	Nik Popovic	f			FT-FTA 2-2 5-5		Def :	Tot 14	5	15	0	TO 3	0	1	Min 37 24
L		f	FG-FGA 6-10	FG-FGA 1-2	2-2	Off I	Def '	Tot				3			37
# 1 1	Nik Popovic Steffon Mitchell		FG-FGA 6-10 2-5	FG-FGA 1-2 0-0	2-2 5-5	Off I	Def 8 5	Tot 14 6	5	15 9	0	3	0	1	37 24
# 1 1 0 3	Nik Popovic Steffon Mitchell Ky Bowman	f g	FG-FGA 6-10 2-5 3-11	FG-FGA 1-2 0-0 0-1	2-2 5-5 0-1	0ff I	Def 5 8 5 8 3	Tot 14 6 8 5	5 1 2 1	15 9 6 6	0 2 8 0	3 0 4 2 2	1	1 0 1 1	37 24 39
# 1 1 0 3	Nik Popovic Steffon Mitchell Ky Bowman Jared Hamilton Jordan Chatman Jairus Hamilton	f 9	FG-FGA 6-10 2-5 3-11 3-8 6-11 2-5	FG-FGA 1-2 0-0 0-1 0-1 3-7 1-2	2-2 5-5 0-1 0-1 2-2 0-0	Off I 6 1 0 2 0	Def 5 8 5 8 3 1	Tot 14 6 8 5 1	5 1 2 1 1	15 9 6 6 17 5	0 2 8 0 1	3 0 4 2 2	0 1 1 0 0	1 0 1 1 1 0	37 24 39 30 36 16
# 1 1 0 3 5 1 4	Nik Popovic Steffon Mitchell Ky Bowman Jared Hamilton Jordan Chatman Jairus Hamilton Chris Herren Jr.	f 9	FG-FGA 6-10 2-5 3-11 3-8 6-11 2-5 2-3	FG-FGA 1-2 0-0 0-1 0-1 3-7 1-2 1-2	2-2 5-5 0-1 0-1 2-2 0-0 1-1	Off I 6 1 0 2 0 0	Def 5 8 5 8 3 1 1	Tot 14 6 8 5 1	5 1 2 1 1 0	15 9 6 6 17 5 6	0 2 8 0 1 0	3 0 4 2 2 1 1	0 1 1 0 0 0	1 0 1 1 1 0 1	37 24 39 30 36 16 15
# 1 1 0 3 5 1 4	Nik Popovic Steffon Mitchell Ky Bowman Jared Hamilton Jordan Chatman Jairus Hamilton Chris Herren Jr. Johncarlos Reyes	f 9	FG-FGA 6-10 2-5 3-11 3-8 6-11 2-5	FG-FGA 1-2 0-0 0-1 0-1 3-7 1-2	2-2 5-5 0-1 0-1 2-2 0-0	Off I 6 1 0 2 0 0 1	Def 8 5 8 3 1 1 4 0	Tot 14 6 8 5 1 1 5	5 1 2 1 1	15 9 6 6 17 5	0 2 8 0 1	3 0 4 2 2 1 1	0 1 1 0 0	1 0 1 1 1 0	37 24 39 30 36 16
1 1 5 1 1	Nik Popovic Steffon Mitchell Ky Bowman Jared Hamilton Jordan Chatman Jairus Hamilton Chris Herren Jr. Johncarlos Reyes Team	f 9	FG-FGA 6-10 2-5 3-11 3-8 6-11 2-5 2-3 0-1	FG-FGA 1-2 0-0 0-1 0-1 3-7 1-2 1-2 0-0	2-2 5-5 0-1 0-1 2-2 0-0 1-1 0-0	Off I 6 1 0 2 0 0 1 0	Def 8 8 8 3 1 1 4 0 0	Tot 14 6 8 5 1 1 5 0	5 1 2 1 1 0 1	15 9 6 6 17 5 6	0 2 8 0 1 0 0	3 0 4 2 2 1 1 1	0 1 1 0 0 0 0	1 0 1 1 1 0 1 0	37 24 39 30 36 16 15 3
1 1 5 1 1	Nik Popovic Steffon Mitchell Ky Bowman Jared Hamilton Jordan Chatman Jairus Hamilton Chris Herren Jr. Johncarlos Reyes	f 9	FG-FGA 6-10 2-5 3-11 3-8 6-11 2-5 2-3	FG-FGA 1-2 0-0 0-1 0-1 3-7 1-2 1-2	2-2 5-5 0-1 0-1 2-2 0-0 1-1	Off I 6 1 0 2 0 0 1 0	Def 8 8 8 3 1 1 4 0 0	Tot 14 6 8 5 1 1 5	5 1 2 1 1 0	15 9 6 6 17 5 6	0 2 8 0 1 0 0	3 0 4 2 2 1 1	0 1 1 0 0 0	1 0 1 1 1 0 1	37 24 39 30 36 16 15 3
FC FC	Nik Popovic Steffon Mitchell Ky Bowman Jared Hamilton Jordan Chatman Jairus Hamilton Chris Herren Jr. Johncarlos Reyes Team	f g g g	FG-FGA 6-10 2-5 3-11 3-8 6-11 2-5 2-3 0-1 24-54	FG-FGA 1-2 0-0 0-1 0-1 3-7 1-2 1-2 0-0 6-15 -32 40.6 -8 37.5	2-2 5-5 0-1 0-1 2-2 0-0 1-1 0-0	Off I 6 1 0 2 0 0 1 0	Def 8 8 5 8 3 1 1 4 0 0 30 4-54	Tot 14 6 8 5 1 1 5 0 0 44 40 44	5 1 2 1 1 0 1 1 1 1 2	15 9 6 6 17 5 6	0 2 8 0 1 0 0	3 0 4 2 2 1 1 1	0 1 1 0 0 0 0	1 0 1 1 1 0 1 0	37 24 39 30 36 16 15 3
E E E E E E E E E E E E E E E E E E E	Nik Popovic Steffon Mitchell Ky Bowman Jared Hamilton Jordan Chatman Jairus Hamilton Chris Herren Jr. Johncarlos Reyes Team Totals % 1st Half: 11-22 50.0% % 1st Half: 37 42.9% % 1st Half: 0-0 0.0%	9 9 9 2nd 2nd 2nd 2nd	FG-FGA 6-10 2-5 3-11 3-8 6-11 2-5 2-3 0-1 24-54 d half: 13 d half: 13	FG-FGA 1-2 0-0 0-1 0-1 3-7 1-2 1-2 0-0 6-15 -32 40.6 -8 37.5	2-2 5-5 0-1 0-1 2-2 0-0 1-1 0-0	Off I 6 1 0 2 0 0 1 0 10	Def 8 8 5 8 3 1 1 4 0 0 30 4-54	Tot 14 6 8 5 1 1 5 0 0 44 40 44	5 1 2 1 1 0 1 1 1 1 2	15 9 6 6 17 5 6	0 2 8 0 1 0 0	3 0 4 2 2 1 1 1	0 1 1 0 0 0 0	1 0 1 1 1 0 1 0	37 24 39 30 36 16 15 3 200 Deadball ebounds
FC FC FC FC	Nik Popovic Steffon Mitchell Ky Bowman Jared Hamilton Jordan Chatman Jairus Hamilton Chris Herren Jr. Johncarlos Reyes Team Totals % Ist Half: 11-22 50.0% % Ist Half: 3-7 42.9% % Ist Half: 0-0 0.05.438	g g g g 2nd 2nd 2nd 2nd kie,M	FG-FGA 6-10 2-5 3-11 3-8 6-11 2-5 2-3 0-1 24-54 d half: 13 d half: 13 d half: 10 like Eades	FG-FGA 1-2 0-0 0-1 0-1 3-7 1-2 1-2 0-0 6-15 -32 40.6 -8 37.5 -12 83.3	2-2 5-5 0-1 0-1 2-2 0-0 1-1 0-0	Off I 6 1 0 2 0 0 1 0 10	Def 8 8 5 8 3 1 1 4 0 0 30 4-54	Tot 14 6 8 5 1 1 5 0 0 44 40 44	5 1 2 1 1 0 1 1 1 1 2	15 9 6 6 17 5 6	0 2 8 0 1 0 0	3 0 4 2 2 1 1 1	0 1 1 0 0 0 0	1 0 1 1 1 0 1 0	37 24 39 30 36 16 15 3 200 Deadball ebounds
FO FO	Nik Popovic Steffon Mitchell Ky Bowman Jared Hamilton Jordan Chatman Jairus Hamilton Chris Herren Jr. Johncarlos Reyes Team Totals % 1st Half: 11-22 50.0% % 1st Half: 3-7 42.9% % 1st Half: 3-7 42.9% historials: Keth Kimble, Jamei Lucials: Keth Kimble, Jamei Lucials: Keth Kimble, Jamei (FL)-Nonendance: 7251	g g g g g g g g g g g g g g g g g g g	FG-FGA 6-10 2-5 3-11 3-8 6-11 2-5 2-3 0-1 24-54 d half: 13 d half: 13 d half: 10 like Eades ston College	FG-FGA 1-2 0-0 0-1 0-1 3-7 1-2 1-2 0-0 6-15 -32 40.6-8 37.5-12 83.3 e-None.	2-2 5-5 0-1 0-1 2-2 0-0 1-1 0-0 10-12 5% Gan 5% Gan	Off I 6 1 0 2 0 0 1 0 0 10 ne: 2 2 ne: 6 ne: 1	Def 8 8 5 8 3 1 1 4 0 0 30 4-54 5-15 0-12	Tot 14 6 8 5 1 1 5 0 0 40 44 40 83	5 1 2 1 1 0 1 1 1 1 2	15 9 6 6 17 5 6	0 2 8 0 1 0 0	3 0 4 2 2 1 1 1	0 1 1 0 0 0 0	1 0 1 1 1 0 1 0	37 24 39 30 36 16 15 3 200 Deadball ebounds
FO FO	Nik Popovic Steffon Mitchell Ky Bowman Jared Hamilton Jordan Chatman Jairus Hamilton Chris Herren Jr. Johncarlos Reyes Team Totals % 1st Half: 11-22 50.0% % 1st Half: 31-7 42.9% vis 1st Half: 00 0.0%	g g g g g g g g g g g g g g g g g g g	FG-FGA 6-10 2-5 3-11 3-8 6-11 2-5 2-3 0-1 24-54 d half: 13 d half: 13 d half: 10 like Eades ston College	FG-FGA 1-2 0-0 0-1 0-1 3-7 1-2 1-2 0-0 6-15 -32 40.6-8 37.5-12 83.3 e-None.	2-2 5-5 0-1 0-1 2-2 0-0 1-1 0-0 10-12 5% Gan 5% Gan	Off I 6 1 0 2 0 0 1 0 0 10 ne: 2 2 ne: 6 ne: 1	Def 8 8 5 8 3 1 1 4 0 0 30 4-54 5-15 0-12	Tot 14 6 8 5 1 1 5 0 0 40 44 40 83	5 1 2 1 1 0 1 1 1 1 2	15 9 6 6 17 5 6	0 2 8 0 1 0 0	3 0 4 2 2 1 1 1	0 1 1 0 0 0 0	1 0 1 1 1 0 1 0	37 24 39 30 36 16 15 3 200 Deadball ebounds
FC F	Nik Popovic Steffon Mitchell Ky Bowman Jared Hamilton Jordan Chatman Jairus Hamilton Chris Herren Jr. Johncarlos Reyes Team Totals 5 % 1st Half: 17-22 50.0% % 1st Half: 37-4 20.0% % 1st Half: 0-0 0.0% clais: Keth Kimble, Jame Luc Jairus Half: 18-24 20.0% 18-39 Herris Basketball. Round	f g g g g g 2nn 2nn 2nn kie, Bos	FG-FGA 6-10 2-5 3-11 3-8 6-11 2-5 2-3 0-1 24-54 d half: 13 d half: 3 d half: 10 like Eades ston College Boston Co	FG-FGA 1-2 0-0 0-1 0-1 3-7 1-2 1-2 0-0 6-15 -32 40.6 -8 37.5 -12 83.3 -12 83.3	2-2 5-5 0-1 0-1 2-2 0-0 1-1 0-0 10-12 5% Gan 5% Gan	Off I 6 1 0 2 0 0 1 0 0 10 ne: 2 2 ne: 6 ne: 1	Def 8 8 5 8 3 1 1 4 0 0 30 4-54 5-15 0-12	Tot 14 6 8 5 1 1 5 0 0 40 44 40 83	5 1 2 1 1 0 1 1 1 1 2	15 9 6 6 17 5 6	0 2 8 0 1 0 0 0	3 0 4 2 2 1 1 1	0 1 1 0 0 0 0	1 0 1 1 1 1 0 1 0 5	37 24 39 30 36 16 15 3 200 Deadball ebounds
FOR FOR	Nik Popovic Steffon Mitchell Ky Bowman Jared Hamilton Jordan Chatman Jairus Hamilton Chris Herren Jr. Johncarlos Reyes Team 75, 1st Half: 11-22 50.0% % 1st Half: 17-24 25.0% % 1st Half: 10-0 0.0% inclais: Keth Kinfley-Jame Luc Inclais: Keth Kinfley	f g g g g g 2nn 2nn 2nn kie, Bos	FG-FGA 6-10 2-5 3-11 3-8 6-11 2-5 2-3 0-1 24-54 d half: 13 d half: 13 d half: 10 like Eades ston Colleg Boston Co	FG-FGA 1-2 0-0 0-1 0-1 3-7 1-2 1-2 0-0 6-15 -32 40.6-8 37.5-12 83.3 e-None.	2-2 5-5 0-1 0-1 2-2 0-0 1-1 0-0 10-12 5% Gan 5% Gan	Off I 6 1 0 2 0 0 1 0 0 10 ne: 2-ne: 6 ne: 1	Def 8 8 5 8 3 1 1 4 0 0 30 4-54 5-15 0-12	Tot 14 6 8 5 1 1 5 0 0 40 44 40 83	5 1 2 1 1 0 1 1 1 1 1 1 2 4% .0% .3%	15 9 6 6 17 5 6 0	0 2 8 0 1 0 0 0	3 0 4 2 2 1 1 1 1 1 15	0 1 1 0 0 0 0 0 0	1 0 1 1 1 0 1 0 5	37 24 39 30 36 16 15 3 200 Deadball ebounds

Official Basketball Box Scor Georgia Tech vs Miami (FL) 02/23/19 2:00 pm at Coral						stics						
Georgia Tech 65 • 12-16 (4	-11)											
	Total	3-Ptr		Reb	ounds	5						
## Player	FG-FGA	FG-FGA	FT-FTA	Off 0	Def To	ot PF	TP	Α	TO	Blk	Stl	Min
os Moses Wright f	9-13	1-1	0-0	2	3	5 2	19	0	2	1	0	27
35 Kristian Sjolund f	2-7	0-4	0-0	0	1	1 1	4	1	0	0	2	22
01 James Banks III c	0-1	0-0	0-0	0	4	4 1	0	1	3	2	0	30
00 Michael Devoe g	4-12	3-7	2-3	0		0 1	13	3	1	0	0	38
10 Jose Alvarado g	6-14	2-6	6-9	2	5	7 4	20	4	2	0	2	40
03 Evan Cole	0-3	0-0	0-0	2		2 1	0	1	1	0	1	4
04 Brandon Alston	1-1	1-1	0-0	0	1	1 3	3	0	2	0	0	11
12 Khalid Moore	0-0	0-0	0-0	0		0 0	0	0	0	0	0	1
13 Curtis Haywood II 34 Abdoulave Gueve	0-2 3-5	0-2	0-0	0		4 2	0	0	1	0	0	10
Team	3*3	0-0	0-0	6		6 3	0	3	2	U	1	1/
Totals	25-58	7-21	8-12			3 18	65	13	16	3	6	200
	1-0-00						05	13	10	,		
	1 half: 16	-31 51.6 -10 50.0		ne: 2		43.1%						Deadball ehounds
		-10 50.0 i-9 55.6				66.7%						2
						00.770						
Miami (FL) 80 • 12-14 (4-1	Total	3-Ptr		Reb	ounds	5						
Miami (FL) 80 • 12-14 (4-1	Total	3-Ptr FG-FGA	FT-FTA	Reb	ounds	5	TP	А	то	Blk	Sti	Min
	Total		FT-FTA	Reb	ounds	ot PF	TP 18	A 0	TO 2	Blk 1	1	Min 21
## Player 15 Ebuka Izundu c 00 Chris Lykes g	Total FG-FGA 8-9 3-10	FG-FGA 0-0 1-5	2-2 4-5	Reb Off I	ounds Def To 5	ot PF 9 4 2 2	18 11	0	2	1	1 2	21 34
## Player 15 Ebuka Izundu c 00 Chris Lykes g 01 DJ Vasiljevic g	Total FG-FGA 8-9 3-10 7-15	FG-FGA 0-0 1-5 5-11	2-2 4-5 2-2	Reb Off I 4 1 2	ounds Def To 5 1	ot PF 9 4 2 2 5 3	18 11 21	0 0 4	0 2	1 0 0	1 2 1	21 34 32
ss Player 15 Ebuka Izundu c 00 Chris Lykes g 01 DJ Vasiljevic g 03 Anthony Lawrence g	Total FG-FGA 8-9 3-10 7-15 5-9	0-0 1-5 5-11 1-3	2-2 4-5 2-2 5-5	Reb Off I 4 1 2	ounds Def To 5 1 3	ot PF 9 4 2 2 5 3	18 11 21 16	0 0 4 9	2 0 2 4	1 0 0 0	1 2 1	21 34 32 39
## Player 15 Ebuka Izundu 00 Chris Lykes 01 DJ Vasiljevic 03 Anthony Lawrence 05 Zach Johnson 9	Total FG-FGA 8-9 3-10 7-15 5-9 1-7	FG-FGA 0-0 1-5 5-11 1-3 0-0	2-2 4-5 2-2 5-5 0-0	Reb Off I 4 1 2 2	5 1 3 8 1	ot PF 9 4 2 2 5 3 0 2 2 3	18 11 21 16 2	0 0 4 9 5	2 0 2 4 0	1 0 0 0	1 2 1 1 3	21 34 32 39 32
### Player 15 Ebuka Izundu c 00 Chris Lykes 9 10 Di Vasiljevic 9 3 Anthony Lawrence 9 5 Zach Johnson 9 2 Willie Herenton	Total FG-FGA 8-9 3-10 7-15 5-9 1-7 0-1	FG-FGA 0-0 1-5 5-11 1-3 0-0 0-1	2-2 4-5 2-2 5-5 0-0 0-0	Reb Off I 4 1 2 2 1	ounds Def To 5 1 3 8 1 1	ot PF 9 4 2 2 5 3 0 2 2 3 1 1	18 11 21 16 2	0 0 4 9 5	2 0 2 4 0	1 0 0 0 0	1 2 1 1 3 0	21 34 32 39 32 2
### Player 5	Total FG-FGA 8-9 3-10 7-15 5-9 1-7 0-1 2-2	FG-FGA 0-0 1-5 5-11 1-3 0-0 0-1 1-1	2-2 4-5 2-2 5-5 0-0 0-0	Reb Off 1 4 1 2 2 1 0	5 1 3 8 1 1 0	ot PF 9 4 2 2 5 3 0 2 2 3 1 1 1 1	18 11 21 16 2 0 5	0 4 9 5 0	2 0 2 4 0 0	1 0 0 0 0 0	1 2 1 1 3 0	21 34 32 39 32 2 14
23 Player 15 Ebuka Izundu 00 Chris Lykes 9 01 D J Vasiljevic 9 03 Anthony Lawrence 9 22ch Johnson 9 02 Willie Herenton 13 Anthony Mack 15 Sam Waardenburg	Total FG-FGA 8-9 3-10 7-15 5-9 1-7 0-1	FG-FGA 0-0 1-5 5-11 1-3 0-0 0-1	2-2 4-5 2-2 5-5 0-0 0-0	Reb Off I 4 1 2 2 1 0 1	5 1 3 8 1 1 1 0	ot PF 9 4 2 2 5 3 0 2 2 3 1 1 1 1 2 0	18 11 21 16 2	0 0 4 9 5	2 0 2 4 0 0 2	1 0 0 0 0	1 2 1 1 3 0	21 34 32 39 32 2
25 Player 15 Ebuka Izundu 16 Chris Lykes 17 Chris Lykes 18 Chris Lykes 19 Chris	Total FG-FGA 8-9 3-10 7-15 5-9 1-7 0-1 2-2 1-5	FG-FGA 0-0 1-5 5-11 1-3 0-0 0-1 1-1 1-4	2-2 4-5 2-2 5-5 0-0 0-0 4-5	Reb Off I 4 1 2 2 1 0 1 1	5 1 3 8 1 1 1 0	ot PF 9 4 2 2 5 3 0 2 2 3 1 1 1 1 2 0	18 11 21 16 2 0 5	0 0 4 9 5 0 1	2 0 2 4 0 0 2 0 1	1 0 0 0 0 0 1 2	1 1 1 3 0 0 2	21 34 32 39 32 2 14 26
## Player 15 Ebuka Izundu c 00 Chris Lykes 9 10 J Vasiljevic 9 03 Anthony Lawrence 9 05 Zach Johnson 9 04 Willie Herenton 13 Anthony Mack 15 Sam Waardenburg Team Totals	Total FG-FGA 8-9 3-10 7-15 5-9 1-7 0-1 2-2 1-5	FG-FGA 0-0 1-5 5-11 1-3 0-0 0-1 1-1 1-4	2-2 4-5 2-2 5-5 0-0 0-0 0-0 4-5	Reb Off (1 4 1 2 2 1 0 1 1 1 1	0 ounds Def To 5 1 3 8 1 1 0 1 2 22 3	ot PF 9 4 2 2 5 3 0 2 2 3 1 1 1 1 2 0 3	18 11 21 16 2 0 5	0 4 9 5 0	2 0 2 4 0 0 2	1 0 0 0 0 0	1 2 1 3 0 0 2	21 34 32 39 32 2 14 26
gs Player 15 Ebuka Izundu c 0 Chris Lykes s 10 Ji Vasiljevic c 09 Anthony Lawrence c 05 Zach Johnson c 02 Willie Herenton c 11 Anthony Mack 11 Sam Waardenburg Team Totals T6 % 1st Half: 13-26 50.0% 20	Total FG-FGA 8-9 3-10 7-15 5-9 1-7 0-1 2-2 1-5 27-58	FG-FGA 0-0 1-5 5-11 1-3 0-0 0-1 1-1 1-4 9-25	2-2 4-5 2-2 5-5 0-0 0-0 4-5 17-19	Reb Off I 4 1 2 2 1 0 1 1 1 13	ounds Def To 5 1 3 8 1 1 1 0 1 2 22 3 7-58	ot PF 9 4 2 2 5 3 0 2 2 3 1 1 1 1 2 0 3 5 16	18 11 21 16 2 0 5	0 0 4 9 5 0 1	2 0 2 4 0 0 2 0 1	1 0 0 0 0 0 1 2	1 2 1 3 0 0 2	21 34 32 39 32 2 14 26
## Player S Ehuka Izundu C	Total FG-FGA 8-9 3-10 7-15 5-9 1-7 0-1 2-2 1-5	FG-FGA 0-0 1-5 5-11 1-3 0-0 0-1 1-1 1-4 9-25 1-3 1-4 28.6	2-2 4-5 2-2 5-5 0-0 0-0 4-5 17-19	Reb Off I 4 1 2 2 1 0 1 1 1 1 13	5 1 3 8 1 1 1 0 1 22 3	ot PF 9 4 2 2 5 3 0 2 2 3 1 1 1 1 2 0 3	18 11 21 16 2 0 5	0 0 4 9 5 0 1	2 0 2 4 0 0 2 0 1	1 0 0 0 0 0 1 2	1 2 1 3 0 0 2	21 34 32 39 32 2 14 26
## Player 15 Ebuka Izundu c 0 Chris Lykes 9 10 DJ Vasiljevic 9 20 Anthony Lawence 9 25 Zach Johnson 9 26 Zach Johnson 9 27 Zach Johnson 7 28 Zach Johnson 9	Total FG-FGA 8-9 3-10 7-15 5-9 1-7 0-1 2-2 1-5 27-58 d half: 14 d half: 9	FG-FGA 0-0 1-5 5-11 1-3 0-0 0-1 1-1 1-4 9-25 1-3 1-4 28.6	2-2 4-5 2-2 5-5 0-0 0-0 4-5 17-19	Reb Off I 4 1 2 2 1 0 1 1 1 1 13	5 1 3 8 1 1 1 0 1 22 3	ot PF 9 4 2 2 5 3 0 2 2 3 1 1 1 1 2 0 3 5 16	18 11 21 16 2 0 5	0 0 4 9 5 0 1	2 0 2 4 0 0 2 0 1	1 0 0 0 0 0 1 2	1 2 1 3 0 0 2	21 34 32 39 32 2 14 26
## Player 15 Ebuka Izundu c 0 Chris Lykes 9 10 DJ Vasiljevic 9 10 DJ Vasiljevic 9 10 Zach Johnson 9 10 Zach Johnson 9 10 Zach Johnson 9 11 Anthony Mack 9 12 Sam Waardenburg 16 15 Totals 13-26 50.0% 2n 376 % 1st Half: 13-26 50.0% 2n 37 Ff % 1st Half: 18-9 88-9% 2n Officials: test hospitals proficials: test hospitals:	Total FG-FGA 8-9 3-10 7-15 5-9 1-7 0-1 2-2 1-5 27-58 d half: 14 d half: 9- n Dorsey	FG-FGA 0-0 1-5 5-11 1-3 0-0 0-1 1-1 1-4 9-25 1-3 9-25 1-3 9-25 1-3 9-0 9-0 9-0 9-0 9-0 9-0 9-0 9-0	2-2 4-5 2-2 5-5 0-0 0-0 4-5 17-19	Reb Off I 4 1 2 2 1 0 1 1 1 1 13	5 1 3 8 1 1 1 0 1 22 3	ot PF 9 4 2 2 5 3 0 2 2 3 1 1 1 1 2 0 3 5 16	18 11 21 16 2 0 5	0 0 4 9 5 0 1	2 0 2 4 0 0 2 0 1	1 0 0 0 0 0 1 2	1 2 1 3 0 0 2	21 34 32 39 32 2 14 26
## Player 15 Ebuka Izundu c 0 Chris Lykes 9 10 DJ Vasiljevic 9 20 Anthony Lawence 9 25 Zach Johnson 9 26 Zach Johnson 9 27 Zach Johnson 7 28 Zach Johnson 9	Total FG-FGA 8-9 3-10 7-15 5-9 1-7 0-1 2-2 1-5 27-58 d half: 14 d half: 9- n Dorsey	FG-FGA 0-0 1-5 5-11 1-3 0-0 0-1 1-1 1-4 9-25 1-3 9-25 1-3 9-25 1-3 9-0 9-0 9-0 9-0 9-0 9-0 9-0 9-0	2-2 4-5 2-2 5-5 0-0 0-0 4-5 17-19	Reb Off I 4 1 2 2 1 0 1 1 1 1 13	5 1 3 8 1 1 1 0 1 22 3	ot PF 9 4 2 2 5 3 0 2 2 3 1 1 1 1 2 0 3 5 16	18 11 21 16 2 0 5	0 0 4 9 5 0 1	2 0 2 4 0 0 2 0 1	1 0 0 0 0 0 1 2	1 2 1 3 0 0 2	21 34 32 39 32 2 14 26
## Player 15 Ebuka Izundu c 00 Chris Lykes 9 10 DJ Vasiljevic 9 10 DJ Vasiljevic 9 10 DJ Vasiljevic 9 10 DJ Vasiljevic 9 10 Zach Johnson 9 10 Zach Johnson 9 10 Zach Johnson 9 11 Anthony Mack 12 Sam Waardenburg Team 10 Totals 12 Sam Waardenburg 16 % 11 Half: 13-26 50.0% 2n 17 % 12 Half: 13-26 50.0% 2n 17 % 12 Half: 18-9 80.5% 2n 18 % 18 % 18 % 2n 18	Total FG-FGA 8-9 3-10 7-15 5-9 1-7 0-1 2-2 1-5 27-58 d half: 14 d half: 4 d half: 9 n Dorsey diami (FL)	FG-FGA 0-0 1-5 5-11 1-3 0-0 0-1 1-1 1-4 9-25 1-32 43.8 1-4 28.6 10 90.0	2-2 4-5 2-2 5-5 0-0 0-0 4-5 17-19	Reb Off I 4 1 2 2 1 0 1 1 1 1 13	5 1 3 8 1 1 1 0 1 22 3	5 pt PF 9 4 2 2 2 5 3 0 2 2 3 1 1 1 1 1 2 0 3 3 15 16 46.6% 89.5%	18 11 21 16 2 0 5 7	0 0 4 9 5 0 1 1	2 0 2 4 0 0 2 0 1 11	1 0 0 0 0 0 0 1 2	1 2 1 1 3 0 0 0 2	21 34 32 39 32 2 14 26
## Player 15 Ebuka Izundu c 0 Chris Lykes 9 10 DJ Vasiljevic 9 10 DJ Vasiljevic 9 10 Zach Johnson 9 10 Zach Johnson 9 10 Zach Johnson 9 11 Sam Waardenburg Team Totals Totals Totals 15-11 45-5% 2n 17-6 % 148 Half: 13-26 50.0% 2n 17-6 % 148 Half: 13-26 50.0% 2n 17-6 % 148 Half: 13-89 88.9% 20 Officials: Les Jones, Tony Chiazza, Brist-Technical flosis: Georgia Tech-Nora (Affeedance: 681) 3	Total FG-FGA 8-9 3-10 7-15 5-9 1-7 0-1 2-2 1-5 27-58 d half: 14 d half: 9-n Dorsey diami (FL)	FG-FGA 0-0 1-5 5-11 1-3 0-0 0-1 1-1 1-4 9-25 1-32 43.8 1-4 28.6 1-0 90.0 1-1 1-1 1-4	2-2 4-5 2-2 5-5 0-0 0-0 4-5 17-19	Reb Off I 4 1 2 2 1 0 1 1 1 1 1 1 3 ne: 2 9 ne: 1	5 1 3 8 1 1 0 1 2 222 3 7-58	5 ott PF 9 4 4 2 2 2 3 1 1 1 1 1 2 0 3 15 16 46.6% 89.5%	18 11 21 16 2 0 5 7	0 0 4 9 5 0 1 1	2 0 2 4 0 0 2 0 1 111	1 0 0 0 0 0 0 1 2	1 2 1 1 3 0 0 2 10	21 34 32 39 32 2 14 26 200 Deadball ebounds 0
## Player 15 Ebuka Izundu c 00 Chris Lykes 9 10 DJ Vasiljevic 9 10 DJ Vasiljevic 9 10 DJ Vasiljevic 9 10 DJ Vasiljevic 9 10 Zach Johnson 9 10 Zach Johnson 9 10 Zach Johnson 9 11 Anthony Mack 12 Sam Waardenburg Team 10 Totals 12 Sam Waardenburg 16 % 11 Half: 13-26 50.0% 2n 17 % 12 Half: 13-26 50.0% 2n 17 % 12 Half: 18-9 80.5% 2n 18 % 18 % 18 % 2n 18	Total FG-FGA 8-9 3-10 7-15 5-9 1-7 0-1 2-2 1-5 27-58 d half: 4-d half: 9-n Dorsey diami (FL)	FG-FGA 0-0 1-5 5-11 1-3 0-0 0-1 1-1 1-4 9-25 1-32 43.8 1-4 28.6 10 90.0	2-2 4-5 2-2 5-5 0-0 0-0 4-5 17-19	Reb Off 1 4 1 2 2 1 0 1 1 1 1 1 1 3 ne: 2 9 ne: 1	5 1 3 8 1 1 1 0 1 22 3 7-58	5 pt PF 9 4 2 2 2 5 3 0 2 2 3 1 1 1 1 1 2 0 3 3 15 16 46.6% 89.5%	18 11 21 16 2 0 5 7 7 80	0 0 4 9 5 0 1 1 20	2 0 2 4 0 0 2 0 1 11	1 0 0 0 0 0 0 1 2	1 2 1 1 3 0 0 0 2 2 10 I R	21 34 32 39 32 2 14 26

Official Basketball Box Score Game Totals Final Statistics Miami (FL) vs Wake Forest 02/26/19 7:00 pm at Winston-Salem, NC (LJVM Colisuem)														
Miami (FL) 75 • 14-18														
		Total	3-Ptr			bounc							- 1	
## Player	_			FT-FTA		Def 1			TP		TO			Min
15 Ebuka Izundu	с	1-5	0-0	0-0	1	2	3	2	2	0	0	2	2	16
oo Chris Lykes	9	7-12	6-10	6-8 2-2	1	3	4	2	26	1	1	0		35 36
01 DJ Vasiljevic	9	4-15	2-10						12				1	
03 Anthony Lawrence	9	4-8	2-5 0-1	4-4 10-13	3	9	12	1 3	14	6	3	1	2	36 31
os Zach Johnson oz Willie Herenton	9	2-7	0-0	0-0	0	0	0	0	0	0	0	0	0	0+
		1-4	1-3	0-0	1	2	3	2	3	2	0	0	1	17
13 Anthony Mack 21 Sam Waardenburg		1-3	0-2	2-2	1	0	1	3	4	3	1	1	2	29
Team		1-3	0-2	2-2	0	3	3	3	-"	2	1	1	- 4	29
Totals		20-54	11-31	24-29	8			15	75	15	10	5	10	200
FG % 1st Half: 13-31 41.9% 3FG % 1st Half: 6-17 35.3% FT % 1st Half: 3-3 100.0 Wake Forest 76 • 11-20	2nd 2nd		-23 30.4 -14 35.7 -26 80.8	7% Gar	ne:	20-54 11-31 24-29	35	.5%						Deadball ebounds 4
Wake Forest 70 • 11-20		Total	3-Ptr		Pa	houne	łc							
## Player				FT-FTA		Def 1		PF	TP	А	то	Blk	Stl	Min
10 Jaylen Hoard	f	2-9	0-2	8-11	3		10	4	12	5	3	1	0	36
35 Ikenna Smart	f	1-2	0-0	0-0	0	0	0	2	2	0	1	0	1	13
oo Brandon Childress	g	7-17	4-12	3-3	1	4	5	3	21	5	4	ō	2	38
02 Sharone Wright, Jr.	g	3-7	1-1	0-0	1	0	1	2	7	1	0	0	0	17
23 Chaundee Brown	9	7-14	4-9	3-3	3	11	14	2	21	0	0	0	0	35
01 Isaiah Mucius		1-4	0-1	3-4	2	2	4	2	5	0	1	0	1	16
04 Torry Johnson		2-6	0-1	2-2	1	2	3	5	6	1	2	0	0	28
20 Michael Wynn		0-0	0-0	0-0	0	0	0	0	0	0	0	0	0	5
34 Sunday Okeke		1-2	0-0	0-0	3	0	3	2	2	0	2	0	0	12
Team					1	0	1				1			
Totals		24-61	9-26	19-23	15	26	41	22	76	12	14	1	4	200
FG % 1st Half: 8-31 25.8%	2nd	half: 16	-30 53.3	3% Gar	ne: i	24-61	39	.3%						Deadball
3FG % 1st Half: 2-12 16.7%		half: 7				9-26							R	ebounds
FT % 1st Half: 10-11 90.9%	2nd	half: 9	-12 75.0	3% Gar	ne:	19-23	82	.6%						0,1
Officials: Brent Hampton,Mike St Technical fouls: Miami (FL)-None Attendance: 5283 2018-19 Men's Basketball. Round	. Wa	ke Forest	None.	e Forest. I	Playe	d at .								
	1st	2nd To	otal					In	0		2nd		st	
	35	40	75			Points		Paint 18	T/		hano		aak 7	Bench 7
Wake Forest	28	48	76			WAKE		18 26	10		5 11	2		7 13
Last FG - UM 2nd-10:39, WAKE 2nd- Largest lead - UM by 14 2nd-10:39, UM led for 27:39. WAKE led for 08:1	NAKE	by 9 1st-1		5.					core ti					

Score tied - 0 times. Lead changed - 0 times.

Last FG - GT 2nd-00:56, UM 2nd-00:27. Largest lead - GT None, UM by 20 2nd-04:10.



Last FG - UP 2nd-01:08, UM 2nd-01:14. Largest lead - UP by 1 1st-18:18, UM by 13 2nd-00:57. UP led for 00:42. UM led for 37:36. Game was tied for 01:42.

Official Basketball Box Score — Game Totals — Final Statistics Miami (FL) vs Virginia Tech 03/08/19 7:00 pm at Blacksburg, VA (Cassell Colisuem)														
Miami (FL) 70 • 14-18		Total	3-Ptr		0-1	noun								
PI				FT-FTA				PF	TP			Blk	cul	Min
## Player		8-8			2	Der 2	10t 4	3	16	A 3	2	2 2	0	25
15 Ebuka Izundu	С	5-15	0-0 2-10	0-0 4-4	0	3	3	2	16	9	2	0	3	38
00 Chris Lykes 01 DJ Vasilievic	9	4-14	0-8	1-1	3	3	6	0	10	0	0	0	1	32
03 Anthony Lawrence	q	5-12	2-5	3-4	0	11		1	15	3	1	0	0	32
os Zach Johnson	9	5-7	2-3	2-5	0	0	0	2	14	2	2	1	0	29
02 Willie Herenton	9	0-1	0-1	0-0	0	0	0	0	0	0	0	0	0	3
13 Anthony Mack		0-1	0-1	0-0	0	0	0	2	0	0	0	1	1	18
21 Sam Waardenburg		0-1	0-1	0-0	1	4	5	3	0	0	1	0	0	23
Team		0-1	0-1	0-0	0	1	1	,	۷	0	-	U	۰	23
Totals		27-59	6-29	10-14	6	24		13	70	17	8	4	5	200
FG % 1st Half: 13-27 48.1% 3FG % 1st Half: 2-13 15.4% FT % 1st Half: 3-5 60.0% Virginia Tech 84 • 26-9	2nd 2nd		-16 25.0 -9 77.8	1% Gan	ne: 2 ne: 1 ne: 1	5-29	20	.7%						Deadball ebounds 2
•		Total	3-Ptr		Ret	oun	ds							
## Plaver		FG-FGA	FG-FGA	FT-FTA	Off	Def	Tot	PF	TP	Α	то	Blk	Stil	Min
24 Kerry Blackshear	f	4-15	0-3	0-0	2	6	8	1	8	7	1	0	0	31
42 Tv Outlaw	f	5-10	5-9	4-5	0	4	4	3	19	2	0	0	0	31
04 Nickeil Alexander-Wa	q	6-14	3-5	6-6	1	9	10	2	21	8	3	0	0	39
os Justin Robinson	g	0-0	0-0	0-0	0	0	0	0	0	0	0	0	0	0+
13 Ahmed Hill	9	6-8	5-5	0-0	0	5	5	2	17	0	1	0	0	39
01 Isaiah Wilkins		5-7	1-3	0-0	2	0	2	1	11	0	2	0	0	20
03 Wabissa Bede		3-4	0-1	0-0	0	0	0	2	6	2	0	0	2	25
10 Jonathan Kabongo		0-0	0-0	0-0	0	0	0	0	0	0	0	0	0	5
11 Brendan Palmer		0-0	0-0	0-0	0	0	0	0	0	0	0	0	0	1
14 P.J. Horne		0-1	0-0	2-2	0	1	1	2	2	0	1	0	0	9
Team					1	2	3							
Totals		29-59	14-26	12-13	6	27	33	13	84	19	8	0	2	200
FG % 1st Half: 17-34 50.0% 3FG % 1st Half: 9-15 60.0% FT % 1st Half: 2-2 100.0 Officials: Tony Henderson,Ted V Technical fouls: Miami (FL)-Non	2nd 2nd alenti		-11 45.5 I-11 90.9 Dorsey	% Gan	ne: 2 ne: 1 ne: 1	4-26	53	.8%						Deadball ebounds 1,1
Technical fouls: Miami (FL)-Non Attendance: 9275 2018-19 Men's Basketball. Roun Score by periods		Miami (FL		nia Tech. I	Playe	d at		In	O	ı.	2nd	Fa		
Miami (FL)	31		70			Poin	ts	In Paint				Fa Bre		Bench
Virginia Tech	45		34			UM	-	40	8		5	1	1	0

	ake Forest 71 • 11-20	•	Total	3-Ptr		Rob	nounc	de .							
	Player				FT-FTA				PF	TP	А	то	Blk	Sti	Ιм
10	Javlen Hoard	f	7-11	1-1	1-2	1	6	7	3	16	2	5	1	1	13
35		f	0-1	0-0	0-0	2	3	5	1	0	0	2	0	0	1
00	Brandon Childress	9	4-12	3-6	5-7	1	4	5	4	16	5	3	1	2	3
02	Sharone Wright, Jr.	q	2-4	0-1	0-0	0	0	0	3	4	0	0	0	0	1
23	Chaundee Brown	0	6-13	1-4	0-0	2	1	3	2	13	0	1	0	0	1
01	Isaiah Mucius	_	4-9	1-3	1-2	0	7	7	3	10	1	2	0	1	
04	Torry Johnson		4-6	1-1	1-2	0	1	1	2	10	2	1	0	0	
20	Michael Wynn		0-0	0-0	0-0	0	0	0	0	0	0	0	0	0	
34	Sunday Okeke		0-1	0-0	2-3	3	0	3	1	2	0	0	0	0	
	Team					1	0	1				1			
_	Totals		27-57	7-16	10-16	10	22	32	19	71	10	15	2	4	20
	T % 1st Half: 6-8 75.0% ami (FL) 79 • 14-17 (3)	-8 50.0	l% Gan	ne: 1			.5%						
Mi	ami (FL) 79 • 14-17 (3) Total	3-Ptr		Reb	ounc	ds .		трІ	Δ	ΤO	RIL	SH	
		5-1	3) Total	3-Ptr	FT-FTA	Reb	ound	ds Tot	.5% PF	TP 5	A 1	TO 1	Blk 1	Stl 0	M
Mi	ami (FL) 79 • 14-17 (5-1	Total FG-FGA	3-Ptr FG-FGA	FT-FTA	Reb	ounc	ds .	PF	TP 5					M
Mi	ami (FL) 79 • 14-17 (5-1	Total FG-FGA 2-3	3-Ptr FG-FGA 0-0	FT-FTA	Ret Off	ound	ds Tot	PF 5	5	1	1	1	0 0 1	۸
## 15 00 01	ami (FL) 79 • 14-17 (Player Ebuka Izundu Chris Lykes	5-1	Total FG-FGA 2-3 3-10	3-Ptr FG-FGA 0-0 1-3	FT-FTA 1-2 6-6	Ret Off 0	Def 3 3 4 8	ds Tot 3 5 6	PF 5 4	5 13 21 20	1 4 0 2	1 5 1 2	1 0 0	0 0 1 3	N
## 15 00 01	ami (FL) 79 • 14-17 (Player Ebuka Izundu Chris Lykes DJ Vasiljevic Anthony Lawrence Zach Johnson	5-1	Total FG-FGA 2-3 3-10 8-12 6-12 4-10	3-Ptr FG-FGA 0-0 1-3 4-7 2-4 0-2	FT-FTA 1-2 6-6 1-2 6-8 4-7	Ret Off 0 2 2 2	Def 3 3 4 8	ds Tot 3 5 6 10 2	PF 5 4 1 0 4	5 13 21 20 12	1 4 0 2 4	1 5 1 2 2	1 0 0 1	0 0 1 3 2	N
## 15 00 01 03	Player Ebuka Izundu Chris Lykes DJ Vasiljevic Anthony Lawrence Zach Johnson	5-1 c g	Total FG-FGA 2-3 3-10 8-12 6-12	3-Ptr FG-FGA 0-0 1-3 4-7 2-4	FT-FTA 1-2 6-6 1-2 6-8	Reb Off 0 2 2 2	3 3 4 8 2	ds Tot 3 5 6 10 2	PF 5 4 1 0 4 2	5 13 21 20 12 2	1 4 0 2	1 5 1 2	1 0 0	0 0 1 3	M
## 15 00 01 03 05	ami (FL) 79 • 14-17 (Player Ebuka Izundu Chris Lykes DJ Vasiljevic Anthony Lawrence Zach Johnson	5-1 c g	Total FG-FGA 2-3 3-10 8-12 6-12 4-10	3-Ptr FG-FGA 0-0 1-3 4-7 2-4 0-2	FT-FTA 1-2 6-6 1-2 6-8 4-7	Ret Off 0 2 2 2 0 0	3 3 4 8 2 0 3	ds Tot 3 5 6 10 2 0 5	PF 5 4 1 0 4	5 13 21 20 12	1 4 0 2 4	1 5 1 2 2	1 0 0 1	0 0 1 3 2	M
## 15 00 01 03 05 13	ami (FL) 79 • 14-17 (Player Ebuka Izundu Chris Lykes DJ Vasiljevic Anthony Lawrence Zach Johnson Anthony Mack Sam Waardenburq Team	5-1 c g	Total FG-FGA 2-3 3-10 8-12 6-12 4-10 1-1 3-5	3-Ptr FG-FGA 0-0 1-3 4-7 2-4 0-2 0-0 0-0	1-2 6-6 1-2 6-8 4-7 0-0 0-0	Reb Off 0 2 2 2 0 0 2	Def 3 3 4 8 2 0 3	ds Tot 3 5 6 10 2 0 5	PF 5 4 1 0 4 2 3	5 13 21 20 12 2 6	1 4 0 2 4 0 1	1 5 1 2 2 0 0	1 0 0 1 0 1	0 0 1 3 2 0	M
## 15 00 01 03 05 13	ami (FL) 79 • 14-17 (Player Ebuka Izundu Chris Lykes DJ Vasiljevic Anthony Lawrence Zach Johnson Anthony Mack Sam Waardenburq	5-1 c g	Total FG-FGA 2-3 3-10 8-12 6-12 4-10 1-1	3-Ptr FG-FGA 0-0 1-3 4-7 2-4 0-2 0-0	FT-FTA 1-2 6-6 1-2 6-8 4-7 0-0	Ret Off 0 2 2 2 0 0	Def 3 3 4 8 2 0 3	ds Tot 3 5 6 10 2 0 5	PF 5 4 1 0 4 2	5 13 21 20 12 2	1 4 0 2 4 0 1	1 5 1 2 2 0 0	1 0 0 1 0	0 0 1 3 2	M
## 15 00 01 03 05 13 21	ami (FL) 79 • 14-17 (Player Ebuka Izundu Chris Lykes D) Vasiljevic Anthony Lawrence Zach Johnson Anthony Mack Sam Waardenburg Team Tosais 50s 1st Half: 11-25 44.0%	c g g g g g	Total FG-FGA 2-3 3-10 8-12 6-12 4-10 1-1 3-5 27-53	3-Ptr FG-FGA 0-0 1-3 4-7 2-4 0-2 0-0 0-0 7-16	1-2 6-6 1-2 6-8 4-7 0-0 0-0	Reb Off 0 2 2 2 0 0 2 0 8	Def 3 3 4 8 2 0 3 0 23 7-53	ds Tot 3 5 6 10 2 0 5 0 31	PF 5 4 1 0 4 2 3 19 9%	5 13 21 20 12 2 6	1 4 0 2 4 0 1	1 5 1 2 2 0 0	1 0 0 1 0 1	0 0 1 3 2 0 1	20
## 15 00 01 03 05 13 21	ami (FL) 79 • 14-17 (Player Ebuka 1zundu Chris Lykes D) Vasiljevic Anthony Lawrence Zach Johnson Anthony Mack Sam Waardenburd Team Totals % 1st Half: 11-25 44-0% % 1st Half: 11-36-4%	5-1 c g g g	Total FG-FGA 2-3 3-10 8-12 6-12 4-10 1-1 3-5 27-53 d half: 16 is half: 3	3-Ptr FG-FGA 0-0 1-3 4-7 2-4 0-2 0-0 0-0 7-16	FT-FTA 1-2 6-6 1-2 6-8 4-7 0-0 0-0 18-25	Reb Off 0 2 2 2 0 0 2 0 8	Def 1 3 3 4 8 2 0 3 0 23 7-53 7-16	ds Tot 3 5 6 10 2 0 5 0 31	PF 5 4 1 0 4 2 3 19 9% 8%	5 13 21 20 12 2 6	1 4 0 2 4 0 1	1 5 1 2 2 0 0	1 0 0 1 0 1	0 0 1 3 2 0 1	2 Dea
## 15 00 01 03 05 13 21	ami (FL) 79 • 14-17 (Player Ebuka 1zundu Chris Lykes D) Vasiljevic Anthony Lawrence Zach Johnson Anthony Mack Sam Waardenburd Team Totals % 1st Half: 11-25 44-0% % 1st Half: 11-36-4%	5-1 c g g g	Total FG-FGA 2-3 3-10 8-12 6-12 4-10 1-1 3-5 27-53	3-Ptr FG-FGA 0-0 1-3 4-7 2-4 0-2 0-0 0-0 7-16	FT-FTA 1-2 6-6 1-2 6-8 4-7 0-0 0-0 18-25	Reb Off 0 2 2 2 0 0 2 0 8	Def 1 3 3 4 8 2 0 3 0 23 7-53 7-16	ds Tot 3 5 6 10 2 0 5 0 31	PF 5 4 1 0 4 2 3 19 9% 8%	5 13 21 20 12 2 6	1 4 0 2 4 0 1	1 5 1 2 2 0 0	1 0 0 1 0 1	0 0 1 3 2 0 1	2 Dea
## 15 00 01 03 05 13 21 FC 3FC F	ami (FL) 79 • 14-17 (Player Ebuka Izundu Chris Lykes DJ Vasiljevic Anthony Lawrence Zach Johnson Anthony Mack Sam Waardenburq Team Totals % 1st Half: 11-25 44.0% % 1st Half: 4-11 36.4% % 1st Half: 6-11 72.7%	c g g g g g g 2nc	Total FG-FGA 2-3 3-10 8-12 6-12 4-10 1-1 3-5 27-53 d half: 16 d half: 3 d half: 10 mile Luckii	3-Ptr FG-FGA 0-0 1-3 4-7 2-4 0-2 0-0 0-0 7-16 28 57.1 5 60.0 14 71.4 e	FT-FTA 1-2 6-6 1-2 6-8 4-7 0-0 0-0 18-25	Reb Off 0 2 2 2 0 0 2 0 8	Def 1 3 3 4 8 2 0 3 0 23 7-53 7-16	ds Tot 3 5 6 10 2 0 5 0 31	PF 5 4 1 0 4 2 3 19 9% 8%	5 13 21 20 12 2 6	1 4 0 2 4 0 1	1 5 1 2 2 0 0	1 0 0 1 0 1	0 0 1 3 2 0 1	2 Dea
## 15 00 01 03 05 13 21 FG 3FG F Offit Teck	ami (FL) 79 • 14-17 (Player Ebuka Izundu Chris Lykes DJ Vasiljevic Anthony Lawrence Zach Johnson Anthony Mack Sam Waardenburd Team Totals % Ist Half: 1-125 44.0% % Ist Half: 4-11 36.4% Ni Ist Half: 4-11 37.4% Lidak: Mark Schnur, Jerry Hads	c g g g g g g 2nc	Total FG-FGA 2-3 3-10 8-12 6-12 4-10 1-1 3-5 27-53 d half: 16 d half: 3 d half: 10 mile Luckii	3-Ptr FG-FGA 0-0 1-3 4-7 2-4 0-2 0-0 0-0 7-16 28 57.1 5 60.0 14 71.4 e	FT-FTA 1-2 6-6 1-2 6-8 4-7 0-0 0-0 18-25	Reb Off 0 2 2 2 0 0 2 0 8	Def 1 3 3 4 8 2 0 3 0 23 7-53 7-16	ds Tot 3 5 6 10 2 0 5 0 31	PF 5 4 1 0 4 2 3 19 9% 8%	5 13 21 20 12 2 6	1 4 0 2 4 0 1	1 5 1 2 2 0 0	1 0 0 1 0 1	0 0 1 3 2 0 1	2l Dea
## 15 00 01 03 05 13 21 FG 3FG F Offit Teck	ami (FL) 79 • 14-17 (Player Ebuka Izundu Chris Lykes DJ Vasiljevic Anthony Lawrence Zach Johnson Anthony Mack Sam Waardenburq Team Totals % 1st Half: 11-25 44.0% % 1st Half: 4-11 36.4% % 1st Half: 6-11 72.7%	c g g g g g g 2nc	Total FG-FGA 2-3 3-10 8-12 6-12 4-10 1-1 3-5 27-53 d half: 16 d half: 3 d half: 10 mile Luckii	3-Ptr FG-FGA 0-0 1-3 4-7 2-4 0-2 0-0 0-0 7-16 28 57.1 5 60.0 14 71.4 e	FT-FTA 1-2 6-6 1-2 6-8 4-7 0-0 0-0 18-25	Reb Off 0 2 2 2 0 0 2 0 8	Def 1 3 3 4 8 2 0 3 0 23 7-53 7-16	ds Tot 3 5 6 10 2 0 5 0 31	PF 5 4 1 0 4 2 3 19 9% 8%	5 13 21 20 12 2 6	1 4 0 2 4 0 1	1 5 1 2 2 0 0	1 0 0 1 0 1	0 0 1 3 2 0 1	
## 15 00 01 03 05 13 21 FC 3FC F Offi Tec Atte	ami (FL) 79 • 14-17 (Player Ebuka Zunds Chris Lykes D) Vasiljevic Anthony Lawrence Zach Johnson Anthony Lawrence Zach Johnson Anthony Maxardenburg Team Totals Totals With 11-25 • 44.0% % List Half: 11-13 - 14.0% % List Half: 11-15 - 14.0% % List Half: 11-15 - 14.0% with List	c g g g g g 2nn 2nn 2nn er, Jane er, Jast	Total FG-FGA 2-3 3-10 8-12 6-12 4-10 1-1 3-5 27-53 d half: 16 d half: 3 d half: 10 mile Lucki liami (FL)-	3-Ptr FG-FGA 0-0 1-3 4-7 2-4 0-2 0-0 0-0 7-16 -28 57.1 -5 60.0 -14 71.4 e None.	FT-FTA 1-2 6-6 1-2 6-8 4-7 0-0 0-0 18-25	Reb Off 0 2 2 2 0 0 2 0 8	Def 3 3 3 4 8 2 0 3 0 23 7-53 7-16 8-25	ds Tot 3 5 6 10 2 0 5 0 31 50. 43. 72.	PF 5 4 1 0 4 2 2 3 19 9% 8% 00%	5 13 21 20 12 2 6	1 4 0 2 4 0 1	1 5 1 2 2 0 0 1 12	1 0 0 1 0 1 0 3	0 0 1 3 2 0 1 7	20 Dea Rebo
## 15 00 01 03 05 13 21 FG 3FG F COffi Tec Atte	ami (FL) 79 • 14-17 (Player Ebuka Izundu Chris Lykes D) Vasilyevic Anthony kamence Anthony Mack Sam Waardenburg Team Totals % is 14 mil: 11-25 44.0% % is 14 mil: 11-25 74.0% % is 14 mil: 11-27 74	c g g g g g	Total FG-FGA 2-3 3-10 8-12 4-10 1-1 3-5 27-53 d half: 10 d half: 3 d half: 10 mile Luckliami (FL)- 2nd Tc 40 Tc 4	3-Ptr FG-FGA 0-0 1-3 4-7 2-4 0-2 0-0 0-0 7-16 28 57.1 5 60.6 14 71.4 e None.	FT-FTA 1-2 6-6 1-2 6-8 4-7 0-0 0-0 18-25	Reb Off 0 2 2 2 0 0 2 0 8	Def 1 3 3 4 8 2 0 3 0 23 7-53 7-16	ds Tot 3 5 6 10 2 0 5 0 31 50. 43. 72.	PF 5 4 1 0 4 2 2 3 19 9% 8% 0%	5 13 21 20 12 2 6	1 4 0 2 4 0 1	1 5 1 2 2 0 0 1 12	1 0 0 1 0 1 0 3	0 0 1 3 2 0 1	2l Dea

Official Basketball Box Score -- Game Totals -- Final Statistics

Miami (FL) 56 • 14-18	(5-1													
		Total	3-Ptr			oun	ds .							
## Player		FG-FGA	FG-FGA	FT-FTA	Off I	Def '	Tot	PF	TP	A	TO	Blk	Stl	Min
15 Ebuka Izundu	С	4-7	0-0	1-3	2	3	5	2	9	1	0	0	1	27
00 Chris Lykes	9	7-17	3-8	2-2	1	1	2	0	19	1	2	0	1	32
01 DJ Vasiljevic	9	4-13	4-10	5-5	2	1	3	0	17	0	1	0	0	40
03 Anthony Lawrence	9	1-6	0-3	2-2	2	9	11	4	4	7	3	0	0	38
os Zach Johnson	q	1-4	0-2	0-2	0	0	0	1	2	0	2	0	0	12
02 Willie Herenton		0-3	0-1	0-0	1	0	1	0	0	0	0	0	0	3
13 Anthony Mack		1-5	1-5	0-0	0	1	1	1	3	0	0	0	1	21
21 Sam Waardenburg		1-1	0-0	0-0	1	5	6	2	2	1	0	0	0	27
Team					1	0	1							
Totals		19-56	8-29	10-14	10	20	30	10	56	10	8	0	3	200
Virginia Tech 71 • 24-7	(12	Total	3-Ptr			oun								
## Plaver		FG-FGA	FG-FGA	FT-FTA	Off I	Def '	Tot	PF	TP	A	то	Blk	StI	Min
24 Kerry Blackshear	f	8-12	1-2	2-3	3	7	10	3	19	4	1	0	0	28
42 Ty Outlaw	f	5-9	4-8	0-0	1	7	8	4	14	0	0	0	1	34
03 Wabissa Bede	9	3-4	0-0	0-0	1	1	2	2	6	5	1	1	1	32
04 Nickeil Alexander-Wa	g	4-8	2-5	2-2	0	3	3	0	12	6	2	0	1	35
13 Ahmed Hill	g	2-7	1-4	0-0	0	3	3	0	5	2	0	1	0	29
01 Isaiah Wilkins		3-6	2-4	2-2	0	3	3	2	10	0	1	0	1	22
10 Jonathan Kabongo		1-3	1-3	0-0	0	2	2	1	3	0	1	1	0	8
14 P.J. Horne		1-5	0-1	0-0	2	1	3	3	2	0	3	0	0	12
Team					1	1	2		_		1			
Totals		27-54	11-27	6-7	8	28	36	15	71	17	10	3	4	200
FG % 1st Half: 14-26 53.89 3FG % 1st Half: 7-13 53.89 FT % 1st Half: 3-4 75.09	6 2nd	half: 4	-3 100	% Gan	ne: 2 ne: 1 ne:		40							Deadba ebound 0,1
Officials: Clarence Armstrong, A.	I Desa e. Virg	jinia Tech	-None.											
Technical fouls: Miami (FL)-Non Attendance: 19691			otal					In	0		2nd	Fa		
Technical fouls: Miami (FL)-Ñon Attendance: 19691 Score by periods	1st													
Technical fouls: Miami (FL)-Non Attendance: 19691	1st 21 38	35	56 71			Point	s	Paint 20	T/		hano 14	Bre		Bench

Score tied - 0 times. Lead changed - 1 time.

Official Basketball Box Score -- Game Totals -- Final Statistics



Miami (FL) Player High/Low Analysis (Final) All games

Miami (FL) - INDIVIDUAL GAME HIGHS

Points	28		Chris Lykes vs NC State (01/03/19)	
· omes	27		Anthony Lawrence vs Pittsburgh (03/05/19)	
	27		Chris Lykes at North Carolina (02/09/19)	
	26		Chris Lykes at Wake Forest (02/26/19)	
	25		Chris Lykes vs Wake Forest (01/12/19)	
Field Goals Made	11		Ebuka Izundu vs Stephen F. Austin (11/13/18)	
Tiela Goals Flade	10		Anthony Lawrence vs Pittsburgh (03/05/19)	
	10		Chris Lykes at North Carolina (02/09/19)	
	10		Chris Lykes vs NC State (01/03/19)	
Field Goal Att.	23		Chris Lykes at North Carolina (02/09/19)	
	17		Chris Lykes vs Virginia Tech (03/13/19)	
	17		Chris Lykes vs Clemson (02/13/19)	
	17		Zach Johnson vs NC State (01/03/19)	
	17		Chris Lykes vs Lehigh (11/09/18)	
FG Pct (min 5 made)	1.000	(8-8)	Ebuka Izundu at Virginia Tech (03/08/19)	
	1.000	(7-7)	Ebuka Izundu vs Notre Dame (02/06/19)	
	1.000	(5-5)	Ebuka Izundu vs La Salle (11/22/18)	
3-Point FG Made	6	(3 3)	Chris Lykes at Wake Forest (02/26/19)	
5 Tome 1 & Flade	5		DJ Vasiljevic vs Georgia Tech (02/23/19)	
	5		DJ Vasiljevic vs Clemson (02/13/19)	
	5		Chris Lykes at North Carolina (02/09/19)	
	5		DJ Vasiljevic at Louisville (01/06/19)	
	5		Zach Johnson vs Campbell (12/29/18)	
3-Point FG Att.	11		DJ Vasiljevic vs Georgia Tech (02/23/19)	
	11		Chris Lykes at North Carolina (02/09/19)	
3-Pt FG Pct (min 2 made)	1.000	(2-2)	Sam Waardenburg at Boston College (02/17/19)	
,	1.000	(2-2)	Sam Waardenburg at North Carolina (02/09/19)	
	1.000	(2-2)	Sam Waardenburg vs Florida St. (01/27/19)	
	1.000	(2-2)	Anthony Mack at Syracuse (1/24/19)	
Free Throws Made	14		Chris Lykes vs Wake Forest (01/12/19)	
	10		Zach Johnson at Wake Forest (02/26/19)	
Free Throw Att.	14		Chris Lykes vs Wake Forest (01/12/19)	
	13		Zach Johnson at Wake Forest (02/26/19)	
FT Pct (min 3 made)	1.000	(14-14)	Chris Lykes vs Wake Forest (01/12/19)	
	1.000	(6-6)	Chris Lykes vs Wake Forest (03/12/19)	
	1.000	(6-6)	Chris Lykes at Florida State (01/09/19)	
	1.000	(6-6)	Zach Johnson vs Seton Hall (11/25/18)	
	1.000	(6-6)	DJ Vasiljevic vs Bethune-Cookman (11/17/18)	
	1.000	(5-5)	DJ Vasiljevic vs Virginia Tech (03/13/19)	
	1.000	(5-5)	Anthony Lawrence vs Georgia Tech (02/23/19)	
	1.000	(5-5)	Zach Johnson vs Yale (12/01/18)	
	1.000	(5-5)	DJ Vasiljevic vs Stephen F. Austin (11/13/18)	
	1.000	(4-4)	Chris Lykes at Virginia Tech (03/08/19)	
	1.000	(4-4)	Zach Johnson vs Pittsburgh (03/05/19)	
	1.000	(4-4)	Anthony Lawrence vs Pittsburgh (03/05/19)	
	1.000	(4-4)	Anthony Lawrence at Wake Forest (02/26/19)	
	1.000	(4-4)	Chris Lykes at Boston College (02/17/19)	
	1.000	(4-4)	Sam Waardenburg vs Virginia Tech (01/30/19)	
	1.000	(4-4)	Sam Waardenburg at Florida State (01/09/19)	
	1.000	(4-4)	Anthony Lawrence vs Bethune-Cookman (11/17/18)	
	1.000	(4-4)	Sam Waardenburg vs Lehigh (11/09/18)	
	1.000	(3-3)	Ebuka Izundu at Duke (03/02/19)	
	1.000	(3-3)	DJ Vasiljevic vs Clemson (02/13/19)	

	1.000	(3-3)	DJ Vasiljevic vs Florida St. (01/27/19)
	1.000	(3-3)	DJ Vasiljevic vs Yale (12/01/18)
	1.000	(3-3)	Anthony Lawrence vs Fresno State (11/23/18)
Rebounds	19		Ebuka Izundu vs Stephen F. Austin (11/13/18)
	14		Ebuka Izundu vs Pittsburgh (03/05/19)
Assists	9		Chris Lykes at Virginia Tech (03/08/19)
	9		Anthony Lawrence vs Georgia Tech (02/23/19)
Steals	4		DJ Vasiljevic vs Pittsburgh (03/05/19)
	4		Ebuka Izundu at Duke (03/02/19)
Blocked Shots	4		Ebuka Izundu vs Houston Baptist (12/19/18)
	4		Ebuka Izundu vs Stephen F. Austin (11/13/18)
Turnovers	6		Chris Lykes at North Carolina (02/09/19)
	6		Anthony Lawrence vs Wake Forest (01/12/19)
	6		Chris Lykes vs Campbell (12/29/18)
Fouls	5		Ebuka Izundu vs Wake Forest (03/12/19)
	5		Ebuka Izundu at Duke (03/02/19)
	5		Ebuka Izundu vs Florida St. (01/27/19)
	5		Ebuka Izundu at Penn (12/04/18)
	5		Ebuka Izundu vs Fresno State (11/23/18)
	5		Ebuka Izundu vs Bethune-Cookman (11/17/18)
Minutes	41		Chris Lykes at North Carolina (02/09/19)
	40		DJ Vasiljevic vs Virginia Tech (03/13/19)
	40		DJ Vasiljevic at North Carolina (02/09/19)
	39		Anthony Lawrence vs Pittsburgh (03/05/19)
	39		Anthony Lawrence vs Georgia Tech (02/23/19)
	39		Ebuka Izundu at North Carolina (02/09/19)
	39		Anthony Lawrence at North Carolina (02/09/19)
	39		Zach Johnson at Virginia (02/02/19)
	39		Chris Lykes vs Lehigh (11/09/18)

Miami (FL) Individual Double-Doubles (Final) All games

Ebuka Izundu	22 pts, 19 reb; STEPHEN F. AUSTIN, 11/13/18
Ebuka Izundu	12 pts, 12 reb; RUTGERS, 11/28/18
Ebuka Izundu	15 pts, 11 reb; HOUSTON BAPTIST, 12/19/18
Ebuka Izundu	19 pts, 13 reb; FLA. ATLANTIC, 12/22/18
Ebuka Izundu	10 pts, 11 reb; NC STATE, 01/03/19
Ebuka Izundu	11 pts, 11 reb; WAKE FOREST, 01/12/19
Ebuka Izundu	14 pts, 14 reb; PITTSBURGH, 03/05/19
Anthony Lawrence	19 pts, 12 reb; LEHIGH, 11/09/18
Anthony Lawrence	11 pts, 12 reb; NOTRE DAME, 02/06/19
Anthony Lawrence	16 pts, 10 reb; GEORGIA TECH, 02/23/19
Anthony Lawrence	14 pts, 12 reb; at Wake Forest, 02/26/19
Anthony Lawrence	27 pts, 11 reb; PITTSBURGH, 03/05/19
Anthony Lawrence	15 pts, 11 reb; at Virginia Tech, 03/08/19
Anthony Lawrence	20 pts, 10 reb; vs Wake Forest, 03/12/19
DJ Vasiljevic	15 pts, 10 reb; NOTRE DAME, 02/06/19



Miami (FL) Team High/Low Analysis (Final) All games

Miami (FL) - TEAM GAME HIGHS

POINTS	96		STEPHEN F. AUSTIN (11/13/18)
	85		at North Carolina (02/09/19)
	85		vs La Salle (11/22/18)
	83		LEHIGH (11/09/18)
	82		NC STATE (01/03/19)
FIELD GOALS MADE	37		STEPHEN F. AUSTIN (11/13/18)
	32		at North Carolina (02/09/19)
FIELD GOAL ATTEMPTS	69		STEPHEN F. AUSTIN (11/13/18)
	68		at North Carolina (02/09/19)
FIELD GOAL PERCENTAGE		(30-55)	
		(30-55)	vs La Salle (11/22/18)
	.545	(24-44)	CAMPBELL (12/29/18)
3 PT FIELD GOALS MADE	14		at North Carolina (02/09/19)
	14		LEHIGH (11/09/18)
3 PT FG ATTEMPTS	33		VIRGINIA TECH (01/30/19)
	32		LEHIGH (11/09/18)
3 PT FG PERCENTAGE		(12-24)	
	.478	(11-23)	STEPHEN F. AUSTIN (11/13/18)
FREE THROWS MADE	24		at Wake Forest (02/26/19)
	23		LEHIGH (11/09/18)
FREE THROW ATTEMPTS	32		LEHIGH (11/09/18)
	29		at Wake Forest (02/26/19)
	29		NC STATE (01/03/19)
FREE THROW PERCENTAGE	1.000	(7-7)	at North Carolina (02/09/19)
	.895	(17-19)	GEORGIA TECH (02/23/19)
REBOUNDS	45		LEHIGH (11/09/18)
	43		RUTGERS (11/28/18)
ASSISTS	22		STEPHEN F. AUSTIN (11/13/18)
	21		FLA. ATLANTIC (12/22/18)
STEALS	11		at Duke (03/02/19)
	11		VIRGINIA TECH (01/30/19)
BLOCKED SHOTS	9		LEHIGH (11/09/18)
	7		HOUSTON BAPTIST (12/19/18)
TURNOVERS	19		vs La Salle (11/22/18)
	18		CAMPBELL (12/29/18)
FOULS	20		vs Fresno State (11/23/18)
	19		vs Wake Forest (03/12/19)



RECORD:	OVERALL	HOME	AWAY	NEUTRAL
ALL GAMES	14-18	11-5	0-10	3-3
CONFERENCE	5-13	5-4	0-9	0-0
NON-CONFERENCE	9-5	6-1	0-1	3-3

Date	Opponent		Score		Att.	High Points	High Rebounds
11/09/18	LEHIGH	W	83-62		6799	(22)Chris Lykes	(12)Anthony Lawrence
11/13/18	STEPHEN F. AUSTIN	W	96-58		6066	(22)Ebuka Izundu	(19)Ebuka Izundu
11/17/18	BETHUNE-COOKMAN	W	78-70		6322	(21)Chris Lykes	(9)Anthony Lawrence
11/22/18	1vs La Salle	W	85-49		866	(18)Chris Lykes	(8)Ebuka Izundu
11/23/18	1vs Fresno State	W	78-76		906	(24)Zach Johnson	(6)Ebuka Izundu
11/25/18	1vs Seton Hall		81-83	L	1589	(18)Zach Johnson	(5)DJ Vasiljevic
						(18)Chris Lykes	(5)Sam Waardenburg
							(5)Ebuka Izundu
11/28/18	2RUTGERS		54-57	L	6376	(16)Anthony Lawrence	(12)Ebuka Izundu
12/01/18	3vs Yale		73-77	L	5749	(19)Ebuka Izundu	(9)Ebuka Izundu
12/04/18	at Penn		75-89	L	3019	(17)Zach Johnson	(7)Ebuka Izundu
12/19/18	HOUSTON BAPTIST	W	80-73		6553	(17)Anthony Lawrence	(11)Ebuka Izundu
12/22/18	FLA. ATLANTIC	W	75-55		6222	(19)Ebuka Izundu	(13)Ebuka Izundu
12/29/18	CAMPBELL	W	73-62		6789	(22)Zach Johnson	(8)Anthony Lawrence
							(8)Ebuka Izundu
01/03/19	*NC STATE		82-87	L		(28)Chris Lykes	(11)Ebuka Izundu
01/06/19	*at Louisville		73-90	L	15050	(19)DJ Vasiljevic	(10)Ebuka Izundu
						(19)Zach Johnson	
01/09/19	*at Florida State		62-68	L	10531	(17)Chris Lykes	(9)Ebuka Izundu
01/12/19	*WAKE FOREST	W	76-65		7197	(25)Chris Lykes	(11)Ebuka Izundu
01/19/19	*NORTH CAROLINA		76-85	L	7131	(20)Chris Lykes	(8)Ebuka Izundu
1/24/19	*at Syracuse		53-73	L	21058	(11)DJ Vasiljevic	(10)Ebuka Izundu
01/27/19	*FLORIDA ST.		66-78	L	7122	(20)Zach Johnson	(7)Anthony Lawrence
01/30/19	*VIRGINIA TECH		70-82	L	6860	(19)Chris Lykes	(9)Anthony Lawrence
02/02/19	*at Virginia		46-56	L	13978	(16)Chris Lykes	(11)Ebuka Izundu
02/06/19	*NOTRE DAME	W	62-47		6372	(15)DJ Vasiljevic	(12)Anthony Lawrence
02/09/19	*at North Carolina		85-88	Lot	21383	(27)Chris Lykes	(10)Ebuka Izundu
02/13/19	*CLEMSON	W	65-64		6338	(22)DJ Vasiljevic	(8)Anthony Lawrence
02/17/19	*at Boston College		57-64	L	7251	(14)Ebuka Izundu	(9)Ebuka Izundu
02/23/19	*GEORGIA TECH	W	80-65		6813	(21)DJ Vasiljevic	(10)Anthony Lawrence
02/26/19	*at Wake Forest		75-76	L	5283	(26)Chris Lykes	(12)Anthony Lawrence
03/02/19	*at Duke		57-87	L	9314	(15)Anthony Lawrence	(9)Ebuka Izundu
						(15)Ebuka Izundu	
03/05/19	*PITTSBURGH	W	76-63		6373	(27)Anthony Lawrence	(14)Ebuka Izundu
03/08/19	*at Virginia Tech		70-84	L	9275	(16)Ebuka Izundu	(11)Anthony Lawrence
						(16)Chris Lykes	
03/12/19	4vs Wake Forest	W	79-71			(21)DJ Vasiljevic	(10)Anthony Lawrence
03/13/19	4vs Virginia Tech		56-71	L	19691	(19)Chris Lykes	(11)Anthony Lawrence
	-					•	

Attendance Summary	Games	Attend	Avg/Game
Home	16	106316	6645
Away	10	116142	11614
Neutral	6	28801	4800
Total	32	251259	7852

^{* =} Conference game

1 = Wooden Legacy (Fullerton, Calif.)

2 = ACC/Big Ten Challenge (Coral Gables, Fla.)

3 = Hoophall Miami Invitational (Miami, Fla.)

4 = ACC Tournament (Charlotte, N.C.)



Miami (FL) Team Game-by-Game (Final) All games

TEAM STATISTICS

				Total		3-Point	ers	Free thi	rows		Rebou	ınds								
Opponent	Date	Score		fg-fga	pct	3fg-fga	pct	ft-fta	pct	off	def	tot	avg	pf	а	t/o	blk	stl	pts	avg
LEHIGH	11/09/18	83-62	W	23-61	.377	14-32	.438	23-32	.719	13	32	45	45.0	17	15	11	9	8	83	83.0
STEPHEN F. AUSTIN	11/13/18	96-58	W	37-69	.536	11-23	.478	11-18	.611	17	24	41	43.0	11	22	8	6	10	96	89.5
BETHUNE-COOKMAN	11/17/18	78-70	W	26-65	.400	8-26	.308	18-24	.750	14	24	38	41.3	15	12	11	6	7	78	85.7
vs La Salle	11/22/18	85-49	W	30-55	.545	8-19	.421	17-21	.810	6	33	39	40.8	14	15	19	4	7	85	85.5
vs Fresno State	11/23/18	78-76	W	25-57	.439	7-22	.318	21-28	.750	7	22	29	38.4	20	12	11	1	7	78	84.0
vs Seton Hall	11/25/18	81-83	L	30-55	.545	7-20	.350	14-18	.778	4	25	29	36.8	18	11	16	4	4	81	83.5
RUTGERS	11/28/18	54-57	L	22-65	.338	7-28	.250	3-7	.429	14	29	43	37.7	12	12	13	5	5	54	79.3
vs Yale	12/01/18	73-77	L	26-63	.413	6-26	.231	15-18	.833	7	26	33	37.1	16	12	11	4	5	73	78.5
at Penn	12/04/18	75-89	L	28-58	.483	6-20	.300	13-19	.684	9	15	24	35.7	16	10	7	2	2	75	78.1
HOUSTON BAPTIST	12/19/18	80-73	W	29-57	.509	11-28	.393	11-17	.647	10	25	35	35.6	13	17	14	7	9	80	78.3
FLA. ATLANTIC	12/22/18	75-55	W	29-57	.509	9-28	.321	8-10	.800	4	31	35	35.5	13	21	12	4	10	75	78.0
CAMPBELL	12/29/18	73-62	W	24-44	.545	12-24	.500	13-21	.619	5	28	33	35.3	13	13	18	4	8	73	77.6
NC STATE	01/03/19	82-87	L	28-61	.459	10-25	.400	16-29	.552	9	20	29	34.8	14	12	7	1	7	82	77.9
at Louisville	01/06/19	73-90	L	24-56	.429	10-26	.385	15-20	.750	11	24	35	34.9	16	7	13	0	4	73	77.6
at Florida State	01/09/19	62-68	L	20-54	.370	4-18	.222	18-22	.818	8	23	31	34.6	15	10	12	0	3	62	76.5
WAKE FOREST	01/12/19	76-65	W	23-48	.479	11-25	.440	19-23	.826	6	31	37	34.8	12	16	15	5	5	76	76.5
NORTH CAROLINA	01/19/19	76-85	L	27-55	.491	9-21	.429	13-18	.722	6	17	23	34.1	15	13	11	2	7	76	76.5
at Syracuse	1/24/19	53-73	L	20-59	.339	8-29	.276	5-6	.833	15	24	39	34.3	8	11	13	1	4	53	75.2
FLORIDA ST.	01/27/19	66-78	L	23-55	.418	7-29	.241	13-18	.722	8	18	26	33.9	17	11	10	3	5	66	74.7
VIRGINIA TECH	01/30/19	70-82	L	23-56	.411	12-33	.364	12-14	.857	7	20	27	33.5	12	14	16	1	11	70	74.4
at Virginia	02/02/19	46-56	L	17-50	.340	4-21	.190	8-15	.533	5	19	24	33.1	14	6	7	2	6	46	73.1
NOTRE DAME	02/06/19	62-47	W	27-62	.435	4-22	.182	4-5	.800	11	28	39	33.4	13	8	10	1	10	62	72.6
at North Carolina	02/09/19	85-88	Lot	32-68	.471	14-31	.452	7-7	1.000	9	30	39	33.6	16	14	16	3	6	85	73.1
CLEMSON	02/13/19	65-64	W	21-54	.389	10-25	.400	13-17	.765	7	22	29	33.4	16	9	7	4	3	65	72.8
at Boston College	02/17/19	57-64	L	22-60	.367	4-26	.154	9-12	.750	9	22	31	33.3	15	11	10	2	5	57	72.2
GEORGIA TECH	02/23/19	80-65	W	27-58	.466	9-25	.360	17-19	.895	13	22	35	33.4	16	20	11	4	10	80	72.5
at Wake Forest	02/26/19	75-76	L	20-54	.370	11-31	.355	24-29	.828	8	26	34	33.4	15	15	10	5	10	75	72.6
at Duke	03/02/19	57-87	L	22-63	.349	6-24	.250	7-12	.583	11	18	29	33.2	16	11	16	3	11	57	72.0
PITTSBURGH	03/05/19	76-63	W	27-63	.429	8-24	.333	14-18	.778	14	24	38	33.4	16	14	9	0	8	76	72.1
at Virginia Tech	03/08/19	70-84	L	27-59	.458	6-29	.207	10-14	.714	6	24	30	33.3	13	17	8	4	5	70	72.1
vs Wake Forest	03/12/19	79-71	W	27-53	.509	7-16	.438	18-25	.720	8	23	31	33.2	19	12	12	3	7	79	72.3
vs Virginia Tech	03/13/19	56-71	L	19-56	.339	8-29	.276	10-14	.714	10	20	30	33.1	10	10	8	0	3	56	71.8
Miami (FL)		2297		805-1850	.435	268-805	.333	419-570	.735	291	769	1060	33.1	466	413	372	100	212	2297	71.8
Opponents		2275		852-1888	.451	260-744	.349	311-428	.727	326	832	1158	36.2	546	455	435	91	182	2275	71.1

Games played: 32 Points/game: 71.8 FG Pct: 43.5 3FG Pct: 33.3 FT Pct: 73.5 Rebounds/game: 33.1 Assists/game: 12.9 Turnovers/game: 11.6 Assist/turnover ratio: 1.1 Steals/game: 6.6 Blocks/game: 3.1



Miami (FL) Combined Team Statistics (Final) Conference games only

RECORD:	OVERALL	HOME	AWAY	NEUTRAL
ALL GAMES	5-13	5-4	0-9	0-0
CONFERENCE	5-13	5-4	0-9	0-0
NON-CONFERENCE	0-0	0-0	0-0	0-0

					Total		3-Poir	nt	F-Thro	W		Rebou	ınds									
##	Player	gp-gs	min	avg	fg-fga	fg%	3fg-fga	3fg%	ft-fta	ft%	off	def	tot	avg	pf	dq	а	to	blk	stl	pts	avg
00	Chris Lykes	18-18	626	34.8	94-241	.390	35-117	.299	63-78	.808	9	37	46	2.6	36	0	53	43	1	21	286	15.9
03	Anthony Lawrence	18-18	590	32.8	74-165	.448	28-77	.364	43-58	.741	16	101	117	6.5	35	0	55	45	9	17	219	12.2
05	Zach Johnson	18-15	584	32.4	69-195	.354	18-67	.269	46-69	.667	7	48	55	3.1	38	0	45	37	6	34	202	11.2
15	Ebuka Izundu	18-18	507	28.2	80-126	.635	0-1	.000	29-41	.707	68	79	147	8.2	60	2	16	27	13	14	189	10.5
01	DJ Vasiljevic	18-12	558	31.0	67-179	.374	38-123	.309	16-18	.889	18	62	80	4.4	28	0	14	9	1	16	188	10.4
21	Sam Waardenburg	18-2	443	24.6	27-64	.422	14-31	.452	24-30	.800	22	39	61	3.4	44	0	23	22	8	9	92	5.1
13	Anthony Mack	18-7	295	16.4	16-58	.276	11-42	.262	3-4	.750	4	17	21	1.2	15	0	13	10	3	9	46	2.6
02	Willie Herenton	11-0	22	2.0	3-7	.429	3-6	.500	0-0	.000	0	1	1	0.1	2	0	0	0	0	0	9	0.8
	Team										19	28	47		1			8				
	Total	18	3625		430-1035	.415	147-464	.317	224-298	.752	163	412	575	31.9	259	2	219	201	41	120	1231	68.4
	Opponents	18	3625		486-1060	.458	158-429	.368	192-252	.762	190	477	667	37.1	285	-	275	227	50	105	1322	73.4

TEAM STATISTICS	UM	OPP
SCORING	1231	1322
Points per game	68.4	73.4
Scoring margin	-5.1	-
FIELD GOALS-ATT	430-1035	486-1060
Field goal pct	.415	.458
3 POINT FG-ATT	147-464	158-429
3-point FG pct	.317	.368
3-pt FG made per game	8.2	8.8
FREE THROWS-ATT	224-298	192-252
Free throw pct	.752	.762
F-Throws made per game	12.4	10.7
REBOUNDS	575	667
Rebounds per game	31.9	37.1
Rebounding margin	-5.1	-
ASSISTS	219	275
Assists per game	12.2	15.3
TURNOVERS	201	227
Turnovers per game	11.2	12.6
Turnover margin	+1.4	-
Assist/turnover ratio	1.1	1.2
STEALS	120	105
Steals per game	6.7	5.8
BLOCKS	41	50
Blocks per game	2.3	2.8
ATTENDANCE	61189	113123
Home games-Avg/Game	9-6799	9-12569
Neutral site-Avg/Game	-	0-0

Score by Periods	1st	2nd	OT	Totals
Miami (FL)	552	671	8	1231
Opponents	598	713	11	1322

		_		_	
_	Date	Opponent		Score	Att.
*	01/03/19	NC STATE	L	82-87	6983
*	01/06/19	at Louisville	L	73-90	15050
*	01/09/19	at Florida State	L	62-68	10531
*	01/12/19	WAKE FOREST	W	76-65	7197
*	01/19/19	NORTH CAROLINA	L	76-85	7131
*	1/24/19	at Syracuse	L	53-73	21058
*	01/27/19	FLORIDA ST.	L	66-78	7122
*	01/30/19	VIRGINIA TECH	L	70-82	6860
*	02/02/19	at Virginia	L	46-56	13978
*	02/06/19	NOTRE DAME	W	62-47	6372
*	02/09/19	at North Carolina	Lot	85-88	21383
*	02/13/19	CLEMSON	W	65-64	6338
*	02/17/19	at Boston College	L	57-64	7251
*	02/23/19	GEORGIA TECH	W	80-65	6813
*	02/26/19	at Wake Forest	L	75-76	5283
*	03/02/19	at Duke	L	57-87	9314
*	03/05/19	PITTSBURGH	W	76-63	6373
*	03/08/19	at Virginia Tech	L	70-84	9275

^{* =} Conference game

^{1 =} Wooden Legacy (Fullerton, Calif.) 2 = ACC/Big Ten Challenge (Coral Gables, Fla.) 3 = Hoophall Miami Invitational (Miami, Fla.)

^{4 =} ACC Tournament (Charlotte, N.C.)



Miami (FL) Combined Team Statistics (Final) All games

RECORD:	OVERALL	HOME	AWAY	NEUTRAL
ALL GAMES	14-18	11-5	0-10	3-3
CONFERENCE	5-13	5-4	0-9	0-0
NON-CONFERENCE	9-5	6-1	0-1	3-3

					Total		3-Poir	nt	F-Thro	W		Rebou	unds									
##	Player	gp-gs	min	avg	fg-fga	fg%	3fg-fga	3fg%	ft-fta	ft%	off	def	tot	avg	pf	dq	а	to	blk	stl	pts	avg
00	Chris Lykes	32-32	1082	33.8	171-421	.406	61-192	.318	114-146	.781	14	72	86	2.7	72	0	103	93	1	43	517	16.2
03	Anthony Lawrence	32-32	1071	33.5	141-311	.453	51-147	.347	69-91	.758	29	185	214	6.7	62	0	100	80	23	39	402	12.6
05	Zach Johnson	32-20	988	30.9	127-325	.391	33-114	.289	89-137	.650	12	77	89	2.8	65	0	78	63	12	53	376	11.8
01	DJ Vasiljevic	32-25	1024	32.0	125-312	.401	81-221	.367	45-49	.918	33	111	144	4.5	50	0	37	27	1	22	376	11.8
15	Ebuka Izundu	32-32	883	27.6	147-224	.656	1-3	.333	54-79	.684	110	156	266	8.3	100	6	33	44	39	26	349	10.9
21	Sam Waardenburg	32-11	798	24.9	56-134	.418	19-54	.352	39-52	.750	35	78	113	3.5	71	0	38	37	11	16	170	5.3
13	Anthony Mack	28-7	431	15.4	26-88	.295	18-65	.277	3-4	.750	6	23	29	1.0	28	0	19	14	4	12	73	2.6
22	Deng Gak	8-1	117	14.6	8-24	.333	0-1	.000	4-10	.400	16	17	33	4.1	15	0	5	3	9	1	20	2.5
02	Willie Herenton	16-0	30	1.9	4-11	.364	4-8	.500	2-2	1.000	1	1	2	0.1	2	0	0	0	0	0	14	0.9
10	Dominic Proctor	1-0	1	1.0	0-0	.000	0-0	.000	0-0	.000	0	0	0	0.0	0	0	0	0	0	0	0	0.0
	Team										35	49	84		1			11				
	Total	32	6425		805-1850	.435	268-805	.333	419-570	.735	291	769	1060	33.1	466	6	413	372	100	212	2297	71.8
	Opponents	32	6422		852-1888	.451	260-744	.349	311-428	.727	326	832	1158	36.2	546	-	455	435	91	182	2275	71.1

TEAM STATISTICS	UM	OPP
SCORING	2297	2275
Points per game	71.8	71.1
Scoring margin	+0.7	-
FIELD GOALS-ATT	805-1850	852-1888
Field goal pct	.435	.451
3 POINT FG-ATT	268-805	260-744
3-point FG pct	.333	.349
3-pt FG made per game	8.4	8.1
FREE THROWS-ATT	419-570	311-428
Free throw pct	.735	.727
F-Throws made per game	13.1	9.7
REBOUNDS	1060	1158
Rebounds per game	33.1	36.2
Rebounding margin	-3.1	-
ASSISTS	413	455
Assists per game	12.9	14.2
TURNOVERS	372	435
Turnovers per game	11.6	13.6
Turnover margin	+2.0	-
Assist/turnover ratio	1.1	1.0
STEALS	212	182
Steals per game	6.6	5.7
BLOCKS	100	91
Blocks per game	3.1	2.8
ATTENDANCE	106316	144943
Home games-Avg/Game	16-6645	10-11614
Neutral site-Avg/Game	-	6-4800

Score by Periods	1st	2nd	OT	Totals
Miami (FL)	1091	1198	8	2297
Opponents	1059	1205	11	2275

_	Date	Opponent		Score	Att.
	11/09/18	LEHIGH	W	83-62	6799
	11/13/18	STEPHEN F. AUSTIN	W	96-58	6066
	11/17/18	BETHUNE-COOKMAN	W	78-70	6322
1	11/22/18	vs La Salle	W	85-49	866
1	11/23/18	vs Fresno State	W	78-76	906
1	11/25/18	vs Seton Hall	L	81-83	1589
2	11/28/18	RUTGERS	L	54-57	6376
3	12/01/18	vs Yale	L	73-77	5749
	12/04/18	at Penn	L	75-89	3019
	12/19/18	HOUSTON BAPTIST	W	80-73	6553
	12/22/18	FLA. ATLANTIC	W	75-55	6222
	12/29/18	CAMPBELL	W	73-62	6789
*	01/03/19	NC STATE	L	82-87	6983
*	01/06/19	at Louisville	L	73-90	15050
*	01/09/19	at Florida State	L	62-68	10531
*	01/12/19	WAKE FOREST	W	76-65	7197
*	01/19/19	NORTH CAROLINA	L	76-85	7131
*	1/24/19	at Syracuse	L	53-73	21058
*	01/27/19	FLORIDA ST.	L	66-78	7122
*	01/30/19	VIRGINIA TECH	L	70-82	6860
*	02/02/19	at Virginia	L	46-56	13978
*	02/06/19	NOTRE DAME	W	62-47	6372
*	02/09/19	at North Carolina	Lot	85-88	21383
*	02/13/19	CLEMSON	W	65-64	6338
*	02/17/19	at Boston College	L	57-64	7251
*	02/23/19	GEORGIA TECH	W	80-65	6813
*	02/26/19	at Wake Forest	L	75-76	5283
*	03/02/19	at Duke	L	57-87	9314
*	03/05/19	PITTSBURGH	W	76-63	6373
*	03/08/19	at Virginia Tech	L	70-84	9275
4	03/12/19	vs Wake Forest	W	79-71	0
4	03/13/19	vs Virginia Tech	L	56-71	19691

^{* =} Conference game 1 = Wooden Legacy (Fullerton, Calif.)

^{2 =} ACC/Big Ten Challenge (Coral Gables, Fla.)

^{3 =} Hoophall Miami Invitational (Miami, Fla.)

^{4 =} ACC Tournament (Charlotte, N.C.)