

2015 MIAMI BASEBALL GAME NOTES

Miami Athletic Communications • 5821 San Amaro Drive • Coral Gables, FL 33146

HurricaneSports.com • Facebook: Facebook.com/TheUBaseball • Twitter: @CanesBaseball • Instagram: @TheUBaseball Home to Four National Championships (1982, 1985, 1999, 2001) and 42 Consecutive NCAA Postseason Appearances

SERIES INFORMATION

Dates: February 27 - March 1, 2015 Game Times: 7 p.m. | 7 p.m. | 1 p.m.

Site: Coral Gables, Fla. / Alex Rodriguez Park (4,999)

Live Video: Canes All-Access (HurricaneSports.com) (\$)

Flagship Radio: 560 WQAM | WQAM.com (Friday, Sunday)

• Talent: Joe Zagacki

Student Radio: WVUM 90.5 FM | WVUM.org (all games) • Talent: AJ Ricketts, Jorge Salas, Harry Kroll, Oliver Redsten

Live Stats: HurricaneSports.com

Twitter Updates: @CanesBaseball / @MiamiHurricanes

Postgame Recap: HurricaneSports.com

Series: Miami leads, 6-0

Coral Gables: Miami leads 6-0

Davton: N/A Neutral Site: N/A

First Meeting: May 5, 2006 - Miami won 4-2 Last Meeting: May 6, 2007 - Miami won, 13-5

Streak: Miami, six wins

#11 MIAMI

6-3, 0-0 ACC

2014: 44-19, 24-6 ACC (first place, Coastal)

Last Game: Feb. 25, 2015 5-3 win, Barry

Head Coach: Jim Morris (Elon, 1973) DI Career: 1,441-634-4 (34th season) at UM: 937-367-3 (22nd season)

vs WSU:

Friday: JR LHP Thomas Woodrey (2-0, 2.13 ERA) JR RHP Enrique Sosa (1-1, 1.54 ERA) Saturday: SO RHP Derik Beauprez (1-0, 4.50 ERA) Sunday:

WRIGHT STATE

4-2, 0-0 Horizon

2014: 35-22, 25-4 Horizon (first place)

Last Game: Feb. 22, 2015 2-3 loss, at Ole Miss

Head Coach: Greg Lovelady (Miami, 2001) 39-24 (second season) Career: at WSU: 39-24 (second season)

Twitter: @WSURaiders

Friday: JR LHP Robbie Sexton (0-1, 6.10 ERA) Saturday: JR RHP Jesse Scholtens (2-0, 0.69 ERA) Sunday: R-SO RHP Trevor Swaney (0-1, 3.97 ERA)

UM ATHLETICS COMMUNICATIONS

Camron Ghorbi (Miami, 2011) c.ghorbi@miami.edu | @CamronGhorbi (305) 284-3230 (office) (786) 877-7329 (cell)

GAMES 10-12

CORAL GABLES, FLA. (ALEX RODRIGUEZ PARK AT MARK LIGHT FIELD)



#11 MIAMI HURRICANES (6-3, 0-0 ACC)

Head Coach: Jim Morris (Elon, 1973)

Career Division I Record: 1,441-634-4 (34th season) | Record at Miami: 937-367-3 (22nd season)



WRIGHT STATE RAIDERS (4-2, 0-0 Horizon)


Head Coach: Greg Lovelady (Miami, 2001)

Career Division I Record: 39-24 (2nd season) | Record at Wright State: 39-24 (2nd season)

WEEKEND STORY LINES

- . Miami continues its four-game homestand with a three-game set against visiting Wright State beginning Friday, Feb. 27.
- UM opened its homestand with a 5-3 win over Barry on Wednesday. Lefty Danny Garcia picked up his first career win.
 - Miami is coming off its first series loss in its last 10 weekends dating back to March 2014, having dropped two of three to No. 5 Florida at Gainesville's McKethan Stadium. Miami won Game 2 (7-2) but dropped the opener & finale (3-4, 1-2).
- Miami has a perfect 6-0 all-time lead in the series with Wright State, with three-game sweeps coming in 2006 & 2007.
- Jim Morris became just the eighth coach in Division I baseball history to accumulate 1,400 wins in 2014. With Miami's win over Rutgers on Feb. 15, Morris moved into eighth-place in all-time wins (1,439) for any coach at a four-year college.
- Wright State is under the direction of Greg Lovelady, who won two championships as Miami's catcher in 1999 & 2001.
- Redshirt junior lefthander Andrew Suarez will not pitch this weekend after injuring his oblique during pregame in Gainesville.
- Miami is ranked in the top 25 of every major college baseball poll. The Hurricanes check in at #11 in Baseball America's rankings, #11 in Perfect Game, #13 by NCBWA, #14 in the Coaches Poll, #15 by D1Baseball & #23 by Collegiate Baseball.
- A number of Hurricanes have earned 2015 Preseason All-America accolades, including Zack Collins, Bryan Garcia, Andrew Suarez & David Thompson. Collins was a unanimous first-team selection on all major Preseason All-America lists.
- Miami captured the 2014 ACC Baseball Regular Season Championship, finishing atop the ACC with a 24-6 record.
- UM earned one of 16 NCAA Regional host sites in 2014, extending its own postseason record to 42 consecutive years.


PROJECTED STARTERS



Game 1: **LHP Thomas Woodrey** 2-0, 2.13 ERA



Game 2: RHP Enrique Sosa 1-1, 1.54 ERA



Game 3: RHP Derik Beauprez 1-0, 4.50 ERA

P01	POTENTIAL STARTING LINEUP										
Pos.	#	Player	AVG	AB	R	Н	2B	3B	HR	RBI	SB-SBA
С	0	Zack Collins	.258	31	7	8	2	1	1	10	3-3
1B	8	David Thompson	.286	35	9	10	2	1	1	10	1-2
2B	4	Johnny Ruiz	.174	23	2	4	0	0	0	6	0-0
SS	51	Brandon Lopez	.300	10	1	3	1	0	0	2	0-0
3B	7	George Iskenderiar	.379	29	8	11	2	1	0	6	2-2
LF	45	Carl Chester	.256	39	7	10	2	1	1	4	2-5
CF	2	Ricky Eusebio	.370	27	12	10	3	1	0	4	5-5
RF	13	Willie Abreu	.250	28	4	7	2	0	0	4	0-0
DH	40	Garrett Kennedy	.300	20	6	6	3	0	0	3	0-0



UNIVERSITY INFORMATION

Location	Coral Gables, Fla.
Enrollment	15,629
Founded	1925
Nickname	Hurricanes
Colors	Orange (PMS 1665), Green (PMS 3435) and White
President	Donna E. Shalala
Athletics Director	Blake James
Conference	Atlantic Coast Conference
Stadium / Capacity	Alex Rodriguez Park at Mark Light Field / 4,999

BASEBALL COACHING / SUPPORT STAFF

Head Coach	Jim Morris
Record at Miami / Seasons	937-367-3 (.717) / 21
Career Division I Record / Seasons	1,441-634-4 (.694) / 33
Career Coaching Record / Seasons	1,572-674-4 (.698) / 37

Assistant Coach / Recruiting Coordinator / Hitti	i ng Gino DiMare (Miami, 1998)
Assistant Coach / Pitching	J.D. Arteaga (Miami, 2002)
Assistant Coach / Catchers	Michael DeLucia (Campbell, 2013)

Strength & Conditioning Coach	Brian Gabriel (Incarnate Word, 1996)
Athletic Trainer	Kenny Johnson (FIU, 2009)
Director of Baseball Operations / Camps	Robert "G.M." McDaniel (FIU, 2003)

PROGRAM HISTORY

First Year of Baseball	1940
All-Time Program Record	2,411-976-18 (.708)
College World Series Appearances / Last	23 / 2008
College World Series Record	47-38 (.553)
NCAA Regional Appearances/ Last	43 / 2014
NCAA Regional Record	119-43 (.734)
Last Postseason Opponent	Texas Tech / 2014 Coral Gables Regional

TEAM INFORMATION

2014 Overall Record	44-19
2014 ACC Record / Finish	24 - 6 / 1st Place (Coastal Division, ACC)
Letterwinners Returning / Lost	21 / 12

POSTSEASON HISTORY

National Championships: 4 (1982, 1985, 1999, 2001)

ACC Championships: 1 (2008)

College World Series Appearances: 23 (1974, 1978, 1979, 1980, 1981, 1982, 1984, 1985, 1986, 1988, 1989, 1992, 1994, 1995, 1996, 1997, 1998, 1999, 2001, 2003, 2004, 2006, 2008)

Super Regional Appearances: 10 (1999, 2000, 2001, 2002, 2003, 2004, 2005,

2006, 2008, 2010)

Super Regional Titles: 6 (1999, 2001, 2003, 2004, 2006, 2008)

NCAA Regional Appearances: 43 (1971, 1973, 1974, 1975, 1976, 1977, 1978, 1979, 1980, 1981, 1982, 1983, 1984, 1985, 1986, 1987, 1988, 1989, 1990, 1991, 1992, 1993, 1994, 1995, 1996, 1997, 1998, 1999, 2000, 2001, 2002, 2003, 2004, 2005, 2006, 2007, 2008, 2009, 2010, 2011, 2012, 2013, 2014) NCAA Regional Titles: 27 (1974, 1978, 1979, 1980, 1981, 1982, 1984, 1985, 1986, 1988, 1989, 1992, 1994, 1995, 1996, 1997, 1998, 1999, 2001, 2002, 2003, 2004, 2005, 2006, 2008, 2010)

2015 SCHEDULE (6-3, 0-0 ACC)

ſ								
1	DATE	DAY	OPPONENT	TIME (ET)	RESULT			
- 1	Feb. 5	Thursday	First Pitch Banquet**	6:00 p.m.				
- 1	Feb. 7	Saturday	FanFest & Alumni Game**	4:00 p.m.	W (4-1)*			
- 1	Feb. 13	Friday	RUTGERS	7:00 p.m.	W (5-2)			
- 1	Feb. 14	Saturday	RUTGERS (G1)	2:00 p.m.	W (9-5)			
- 1	Feb. 14	Saturday	RUTGERS (G2)	7:00 p.m.	W (9-3)			
	Feb. 15 Feb. 18	Sunday	RUTGERS at FAU	1:00 p.m.	W (25-4)			
	Feb. 20	Wednesday Friday	at Florida	6:30 p.m. 7:00 p.m.	L (3-5) L (3-4)			
- 1	Feb. 21	Saturday	at Florida	7:30 p.m.	W (7-2)			
- 1	Feb. 22	Sunday	at Florida	1:00 p.m.	L (1-2)			
	Feb. 25	Wednesday	BARRY	6:00 p.m.	W (5-3)			
	Feb. 27	Friday	WRIGHT STATE	7:00 p.m.				
1	Feb. 28	Saturday	WRIGHT STATE	7:00 p.m.				
1	March 1	Sunday	WRIGHT STATE	1:00 p.m.				
1	March 3	Tuesday	at Miami Marlins (exhibition)	1:05 p.m.				
	March 4	Wednesday	FGCU	6:00 p.m.				
	March 6	Friday	at Louisville*	3:00 p.m.				
	March 7 March 8	Saturday Sunday	at Louisville*	1:00 p.m.				
1	March 10	Tuesday	at Louisville* at FGCU	1:00 p.m. 6:30 p.m.				
1	March 11	,	STETSON	6:00 p.m.				
1	March 13	,	NC STATE*	7:00 p.m.				
	March 14	,	NC STATE*	7:00 p.m.				
	March 15		NC STATE*	1:00 p.m.				
1	March 17	,	ARMY	6:00 p.m.				
	March 20	Friday	at Wake Forest*	6:00 p.m.				
	March 21	Saturday	at Wake Forest*	4:00 p.m.				
	March 22	Sunday	at Wake Forest*	1:00 p.m.				
1	March 25	Wednesday	FGCU	6:00 p.m.				
1	March 27	Friday	at North Carolina*	6:30 p.m.				
	March 28	Saturday	at North Carolina*	3:00 p.m.				
	March 29	Sunday	at North Carolina*	1:00 p.m.				
	April 1	Wednesday	BETHUNE-COOKMAN	6:00 p.m.				
	April 3	Friday	DUKE*	7:00 p.m.				
1	April 4	Saturday	DUKE*	7:00 p.m.				
1	April 5	Sunday	DUKE*	1:00 p.m.				
	April 8	Wednesday	FAU	6:00 p.m.				
1	April 10	Friday	VIRGINIA TECH*	7:00 p.m.				
1	April 11	Saturday	VIRGINIA TECH*	7:00 p.m.				
	April 12	Sunday	VIRGINIA TECH*	1:00 p.m.				
1	April 15	Wednesday	UCF	6:00 p.m.				
1	April 17 April 18	Friday Saturday	at Virginia* at Virginia*	6:00 p.m. 4:00 p.m.				
	April 19	Sunday	at Virginia*	1:00 p.m.				
1	April 22	Wednesday	FAU	6:00 p.m.				
1	April 24	Friday	FLORIDA STATE*	7:00 p.m.				
	April 25	Saturday	FLORIDA STATE*	7:00 p.m.				
	April 26	Sunday	FLORIDA STATE*	1:00 p.m.				
1	May 2	Saturday	at Pittsburgh* (G1)	1:00 p.m.				
	May 2	Saturday	at Pittsburgh* (G2)	7:00 p.m.				
1	May 3 May 6	Sunday Wednesday	at Pittsburgh BETHUNE-COOKMAN	1:00 p.m. 6:00 p.m.				
- 1	May 8	Friday	NEW YORK TECH	7:00 p.m.				
	May 9	Saturday	NEW YORK TECH	7:00 p.m.				
1	May 10	Sunday	NEW YORK TECH	1:00 p.m.				
1	May 14	Thursday	GEORGIA TECH*	7:00 p.m.				
	May 15	Friday	GEORGIA TECH*	7:00 p.m.				
- 1	May 16	Saturday	GEORGIA TECH*	1:00 p.m.				
	May 20-24		2015 ACC Championship (Durh					
1	May 30 - June 25		2015 NCAA Baseball Championship					

* indicates Atlantic Coast Conference game









2015 UNIVERSITY OF MIAMI BASEBALL ROSTER

No.	Name	Pos.	B/T	HT.	WT.	Year	Hometown / High School / Previous School
0	Zack Collins	С	L/R	6-3	220	Soph.	Pembroke Pines, Fla. / American Heritage
2	Ricky Eusebio	OF	R/R	5-11	195	Jr.	Homestead, Fla. / Gulliver Prep
4	Johnny Ruiz	INF	L/R	5-11	195	Soph.	Coral Gables, Fla. / Westminster Christian
7	George Iskenderian	INF	R/R	6-0	190	Jr.	Englewood Cliffs, N.J. / Don Bosco Prep (Indian River CC)
8	David Thompson	3B	R/R	6-2	220	Jr.	Miami, Fla. / Westminster Christian
9	Sebastian Diaz	INF	R/R	6-0	180	Soph.	Southwest Ranches, Fla. / University
10	Justin Smith	OF	R/R	6-2	205	Fr.	St. John's, Fla. / Bartram Trail
13	Willie Abreu	OF	L/L	6-4	225	Soph.	Hialeah, Fla. / Mater Academy
14	Danny Garcia	LHP	L/L	6-1	195	Soph.	Miami, Fla. / Westwood Christian
17	Christopher Barr	1B/0F	L/L	6-1	200	Soph.	Royal Palm Beach, Fla. / Royal Palm Beach
18	Michael Mediavilla	LHP	L/L	6-5	225	Fr.	Hialeah, Fla. / Mater Academy
19	Bryan Garcia	RHP	R/R	6-1	205	Soph.	Miami, Fla. / Christopher Columbus
22	Luke Spangler	LHP	L/L	6-0	160	Fr.	Cape Coral, Fla. / Cape Coral
24	Jacob Heyward	OF	R/R	6-3	201	Soph.	McDonough, Ga. / Eagle's Landing Christian
27	Ryan Otero	RHP	R/R	6-5	205	R-Jr.	Coral Gables, Fla. / Ransom Everglades School
28	Malik Rosier	OF	R/R	6-3	213	Fr.	Mobile, Ala. / Faith Academy
30	Andrew Suarez	LHP	L/L	6-2	205	R-Jr.	Miami, Fla. / Christopher Columbus
31	Sam Abrams	RHP	R/R	5-9	175	Sr.	Miami, Fla. / Killian
32	Andy Honiotes	RHP	R/R	6-3	190	Fr.	Geneva, III. / Geneva Community
34	Derik Beauprez	RHP	L/R	6-5	233	Soph.	Cherry Hills Village, Colo. / Cherry Creek
35	Devin Meyer	RHP	L/R	6-3	180	Fr.	Coral Springs, Fla. / Coral Springs Christian Academy
37	Keven Pimentel	RHP	R/R	6-3	224	Fr.	Huntington Station, N.Y. / Montverde Academy
38	Daniel Briggi	RHP	R/R	6-0	190	Sr.	Croton, N.Y. / Hendrick Hudson
39	Cooper Hammond	RHP	R/R	6-3	205	Soph.	Venice, Fla. / Venice Senior
40	Garrett Kennedy	C	L/R	6-1	210	Sr.	Davie, Fla. / Archbishop McCarthy
42	Edgar Michelangeli	INF	R/R	6-1	210	R-Soph.	Miami, Fla. / Florida Christian
43	Thomas Woodrey	LHP	L/L	6-3	205	Jr.	Lighthouse Point, Fla. / Cardinal Gibbons
44	Peter Crocitto	1B	R/R	6-0	205	Fr.	Palm City, Fla. / South Fork
45	Carl Chester	OF	R/R	6-0	190	Fr.	Longwood, Fla. / Lake Brantley
47	Enrique Sosa	RHP	R/R	5-10	180	Jr.	Panama City, Panama / Acad. Interamericana de Panama
49	Daniel Epstein	LHP	L/L	6-0	160	Fr.	Weston, Fla. / University School
51	Brandon Lopez	SS	R/R	6-1	190	Jr.	Miramar, Fla. / American Heritage
52	Daniel Sayles	LHP	L/L	6-4	212	Sr.	Wauwatosa, Wisc / Wauwatosa E / Sac. City College
55	Jesse Lepore	RHP	R/R	6-4	210	Fr.	Beverly Hills, Fla. / Trinity Catholic

Head Coach: Jim Morris, Elon (1973), 22nd season

Assistant Coaches: Gino DiMare, Miami (1998), 16th season

J.D. Arteaga, Miami (2002), 13th season Michael DeLucia, Campbell (2013), 1st season

Strength & Conditioning Coach: Brian Gabriel, Incarnate Word (1996), 2nd season Director of Baseball Operations & Camps: Robert McDaniel, FIU (2003), 15th season

Athletic Trainer: Kenny Johnson, FIU (2009), 3rd season

PRONUNCIATION GUIDE

uh-BRAY-00 Willie Abreu Derik Beauprez boh-PRAY Peter Crocitto cruh-SHEE-toe Ricky Eusebio you-SAY-bee-oh George Iskenderian ehsk-in-DARE-ee-an le-POOR-ee Jesse Lepore Michael Mediavilla med-ee-uh-VEE-yuh Edgar Michelangeli my-cuh-LANJ-uh-lee Keven Pimentel pim-ehn-TELL Malik Rosier ro-ZHEER









JIM MORRIS HEAD COACH

THE HURRICANES SKIPPER

1999 & 2001 National Coach of the Year (*Collegiate Baseball*)
1999 & 2001 National Coach of the year (*ABCA*)
1994 Coach of the Year (*Baseball America*)
2008 ACC Coach of the Year

Entering his 22nd season at Miami, few programs have qualified for the College World Series as much as Jim Morris and his Hurricanes. Miami, which has qualified for the NCAA Tournament an NCAA-record 42 consecutive years, has made it to Omaha in 11 of Morris' 21 seasons in Coral Gables. Morris set an NCAA record for guiding a program to the CWS in each of his first six years at UM. In addition, Morris won a record 13 consecutive NCAA Regionals from 1994-2006.

Morris has directed the Hurricanes to a 937-367-3 (.717) mark since arriving in 1994. Including his 12 seasons at Georgia Tech (1982-93), Morris has forged a 1,441-634-4 (.694) Division I record in 33 years as a head coach. Overall, Morris has been the head coach at the collegiate level for 36 seasons, spending the first four at DeKalb (Ga.) C.C. (now Georgia Perimeter College) from 1976-79, and has recorded a 1,572-674-4 (.698) mark.

In addition to carrying on Miami's great baseball reputation in the last 20 years, Morris personally led the charge in the construction of Alex Rodriguez Park, and logged hundreds of hours raising funds for the stadium project.

MORRIS IS A REGIONAL REGULAR

Jim Morris earned his 30th consecutive NCAA regional bid in 2014 when he guided the Canes to one of 16 host spots in the tournament. He has led Miami to a regional in each of his 21 seasons (1994-2014), winning 15 of those appearances. The 13 consecutive regional championships (1994-2006) was an NCAA record. He also went to nine straight regionals from 1985-93 with Georgia Tech. Additionally, Miami has advanced to nine Super Regionals under Morris.

Affectionately known as "3" by those surrounding the UM program, Morris led the 2014 Hurricanes to their 42nd-straight NCAA Tournament. Despite six signees being drafted in the 2013 MLB Draft, the Hurricanes reeled in a top-fve recruiting class by national publications, with Zack Collins named *Baseball America* National Freshman of the Year under his direction in 2014.

MORRIS IN 36th SEASON AS HEAD COACH

Morris entered 2015 as the fourth-winningest active coach in Division I baseball with 1,435 wins. He wasted little time in moving up the record books, moving into sole possession of eighth-place in all-time wins (1,439) on Feb. 15 with a 25-4 win over Rutgers. Morris won his 1,500th game as a head coach in Miami's 4-1 upset of No. 1 North Carolina on March 15, 2013 in Chapel Hill, N.C.

Morris reached two coaching milestones in the first half of the 2014 season. He became just the eighth Division I coach to reach 1,400 wins in a 5-2 win over Boston College on March 8, and won his 900th game at Miami in a 7-1 upset of No. 3 Virginia on March 22.

Morris notched his milestone 1,000th win against Georgia Tech, with a 16-13 victory on April 4, 2004. Thirteen days later, he notched win No. 500 at Miami with a 7-3 win against Florida State on April 17. Morris' 1,000th win as a head coach, including time at DeKalb College, came in a 5-3 win over Northeastern in March 2001.



MAJOR LEAGUE GUIDANCE

Over 150 professional baseball players have played under Morris during their college careers at Miami, Georgia Tech and DeKalb.

Among the players Morris coached at Miami that went on to play in the Major Leagues were Yonder Alonso (San Diego), Ryan Braun (Milwaukee), Pat Burrell (Tampa Bay), Alex Cora (New York Mets), Yasmani Grandal (San Diego), Bobby Hill (San Diego), Aubrey Huff (Detroit), Ryan Jackson (St. Louis), Chris Perez (Cleveland), Cesar Carrillo (San Diego), Brian Barton (St. Louis), Eddy Rodriguez (San Diego), Gaby Sanchez (Florida), Blake Tekotte (Chicago White Sox), Charlton Jimerson (Houston), Jay Tessmer (New York Yankees), Danny Valencia (Minnesota Twins), Jon Jay (St. Louis), Danny Graves (Cincinnati) and Jason Michaels (Houston).

Standout players under Morris from his days at Georgia Tech were Nomar Garciaparra (Los Angeles Dodgers), Jay Payton (Oakland A's) and Jason Varitek (Boston Red Sox).

Morris has also enjoyed success on the International scene. From 1989-90, Morris served as head coach of the USA Baseball team that won a Silver Medal in the 1989 Presidential Cup (Taiwan), Bronze Medal at the Goodwill Games and the 1990 International Baseball Association (IBA) World All-Star Game in Atlanta. At the Goodwill Games, his USA squad won two of three games against Cuba, marking the first time in history a senior-level team won a series with Cuba. In 1987, Morris served as pitching coach under Ron Fraser at the Pan American Games (Silver Medal).

FAMILY MAN

Coach Morris and his wife Nhan live in Miami with their three-year old son, James W. Morris IV (Will).







WEEKEND NEWS & NOTES

SEE YOU AT THE LIGHT!

- Miami continues a four-game home stretch at Mark Light Field with a weekend series against Wright State. Miami has a perfect 6-0 alltime series record over the Raiders. First pitch Friday is at 7 p.m.
 - UM opened the homestand Wednesday with a 5-3 win over Barry.
- Miami dropped its series to No. 6 Florida in Gainesville from Feb. 20-22, falling in a weekend set for the first time since dropping two of three to then-No. 3 Virginia at home in 2014 (March 22-24). UM had been 9-0 in weekend series since facing the Cavaliers.
- Miami remains in the top 25 of every major college baseball poll, including its best ranking of No. 11 from both Baseball America & Perfect Game.
- The Raiders are under the direction of former Hurricane catcher and two-time national champion Greg Lovelady.

MILESTONES FOR MORRIS

- After leading his team to a 44-19 record in 2014, head coach Jim Morris moved into ninth place all-time in college baseball history (regardless of Division, four-year colleges) with 1,435 wins.
- Morris wasted little time in moving up that list in 2015, taking over sole possession of eighth place when Miami topped Rutgers 25-4 on Feb. 15, 2015 - his 1,439th win as head coach.
- Morris ranks as the fourth-winningest among active Division I coaches by career victories (1,441) and fifth in winning percentage (.694). He is also the second-winningest coach in ACC history.
- Morris became just the eighth coach in the history of Division I baseball to accumulate 1.400 wins when Miami beat Boston College 5-2 on March 8, 2014. Two weeks later, Morris won his 900th game at Miami in a 7-1 upset of No. 3 Virginia on March 22.

HOME SWEET HOME

- Miami completed its first four-game sweep since 2003 to open its season, outscoring Rutgers 48-14 in a perfect 4-0 weekend. Miami is now 5-0 through its first five home games.
- Miami connected for 53 hits over the four games against RU, including 16 doubles, four triples and two home runs - one each by Malik Rosier (solo) and David Thompson (three-run).
- Miami is batting .371 as a team through its first four home games of 2015, including team-high averages from Ricky Eusebio (.583, 7-for-12) and George Iskenderian (.500, 7-for-14).
 - The Hurricanes finished with a home record of 23-10 in 2014.

ONE-TWO PUNCH

- Despite the graduation of leadoff hitter Dale Carey and two-hole Tyler Palmer - who combined in those roles in 62 of 63 games in 2014 - freshman Carl Chester and junior Ricky Eusebio have delivered in their places.
- Chester opened his career on a seven-game hitting streak, has a team-high 17 total bases, and hit his first career home run on Feb. 18.
- Eusebio is reaching base at a .575 clip to open the season, with a .370 AVG (10-for-27) and 11 walks compared to just 4 strikeouts.
- Chester & Eusebio give UM a speedy duo at the top of the order -Eusebio is a perfect 5-for-5 on steals, while Chester has four extra base hits - tied for the team lead.

OPENING DAY RESULTS

Jim Morris Era

2015	Rutgers	W, 5-2
2014	Maine	W, 6-3
2013	Rutgers	W, 6-2
2012	Rutgers	W, 6-2
2010	Rutgers	W, 12-1
2009	Rutgers	W, 6-1
2008	Cincinnati	W, 3-1
2007	Mercer	L, 5-6
2006	FIU	W, 17-3
2005	FIU	W, 7-0
2004	Florida	L, 0-3
2003	FIU	W, 12-7
2002	Tennessee	W, 5-4
2001	FAU	W, 9-3
2000	Lynn	W, 5-4
1999	Barry	W, 8-3
1998	Barry	W, 9-0
1997	Hawai'i	L, 2-3
1996	Barry	W, 25-0
1995	FAU	W, 5-2
1994	Barry	W, 8-0

IN THE POLLS

Baseball America: #11 Perfect Game: #11 **NCBWA: #13**

USA Today Coaches Poll: #14 D1Baseball.com: #15 Collegiate Baseball Newspaper: #23

OPENING DAY STARTERS

- 2015 **Andy Suarez** vs. Rutgers (ND)
- 2014 Chris Diaz vs. Maine (W)
- 2013 Chris Diaz vs. Rutgers (W)
- 2012 Eric Erickson vs. Rutgers (W)
- 2011 Bryan Radziewski vs. Rutgers (ND)

WINNINGEST ACTIVE COACHES (ENTERING 2015)

- 1) Augie Garrido (Texas) 1,920
- 2) Mike Martin (Florida State) 1,813
- 3) Mark Marguess (Stanford) 1,530
- 4) Jim Morris (Miami) 1.435
- 5) Jack Leggett (Clemson) 1,300
- 6) Jim Gilligan (Lamar) 1,297
- 7) Mike Fox (North Carolina) 1,268
- 8) Pete Dunn (Stetson) 1,254
- 9) Paul Mainieri (LSU) 1,225
- 10) John Anderson (Minnesota) 1,151

BASEBALL AMERICA T-25

- 1) Vanderbilt (SEC)
- 2) Louisiana State (SEC)
- 3) Houston (The American)
- 4) Virginia * (ACC)
- 5) Texas Tech (Big 12)
- 6) Florida (SEC)
- 7) Texas Christian (Big 12)
- 8) UCLA (Pac-12)
- 9) Texas (Big 12)
- 10) Oklahoma State (Big 12)
- 11) MIAMI (ACC)
- 12) South Carolina (SEC)
- 13) Mississippi State (SEC)
- 14) Rice (C-USA)
- 15) UCF (C-USA)
- 16) Maryland (B1G)
- 17) Louisville * (ACC)
- 18) Arizona State (Pac-12)
- 19) North Carolina * (ACC)
- 20) Oregon (Pac-12)
- 21) Kennesaw State (A-Sun)
- 22) UC-Santa Barbara (Big West)
- 23) Dallas Baptist (MVC)
- 24) Mississippi (SEC)
- 25) Florida State * (ACC)

PRESEASON ALL-AMERICANS

Zack Collins

- Golden Spikes Award Watch
- Baseball America (1st Team)
- Collegiate Baseball (1st)
- D1Baseball.com (1st)
- Perfect Game (1st)

Bryan Garcia

- Stopper of the Year Watch
- NCBWA (1st Team)
- Collegiate Baseball (2nd)
- Perfect Game (3rd)

Andrew Suarez

- Golden Spikes Award Watch
- Collegiate Baseball (2nd Team)

David Thompson

- Baseball America (2nd Team)







^{*}bold italics indicates 2015 opponent*

WEEKEND NEWS & NOTES

START FAST

- Miami is one of just three teams to rank in the top six in the ACC in both offense & pitching. Miami ranks #6 in team hitting (.291) and **#5** in **pitching** (2.75 ERA).
- Among the ACC leaders are Michael Mediavilla (1st, appearances), Ricky Eusebio (1st, runs scores, T-1, steals), Zack Collins (T-3, RBI) and Thomas Woodrey (T-1, wins)

HIGH EXPECTATIONS

- After capturing the 2014 ACC Regular Season Championship, the Hurricanes enter 2015 ranked in the top 15 of every major college baseball preseason poll. Miami's highest ranking is No. 8 by Baseball America.
- Miami is also ranked No. 10 by Perfect Game, No. 14 by Collegiate Baseball Newspaper, No. 14 in the USA Today Coaches Poll and No. 14 by D1Baseball.com.
- The Hurricanes will feature a number of Preseason All-Americans on Opening Weekend, including reigning 2014 ACC Freshman of the Year Zack Collins (consensus), All-ACC closer Bryan Garcia and Washington Nationals' second-rounder & staff ace Andrew Suarez.
- Miami's recruiting class was ranked No. 2 nationwide by Perfect Game, and includes MLB Draft picks: George Iskenderian (34th round), OF Carl Chester (38th) and LHP Michael Mediavilla (40th).

A WEEKEND OF FIRSTS

- A number of Hurricanes made their debuts in Miami's sweep of Rutgers, while two newcomers made their first career starts: Carl Chester (left field) and George Iskenderian (shortstop).
- Five Hurricanes recorded their first hits: Chester, Iskenderian. outfielder Malik Rosier, outfielder Justin Smith and catcher Peter Crocitto.
- Four Hurricanes made their **first career appearances** on the mound: Daniel Briggi, Andy Honiotes, Jesse Lepore and Michael Mediavilla. The four combined to allow just one earned run in six
- Junior Enrique Sosa struck out 10 batters in his first career start against Rutgers, while Rosier connected on his first career home run - a solo blast - in Sunday's finale.

FRESHMAN SENSATION

- Zack Collins delivered one of the best offensive seasons by a freshman in program history in 2014 en route to ACC Freshman of the Year and Baseball America National Freshman of the Year honors.
- Collins, who batted .298 with 11 home runs and 54 RBI, became the sixth player in program history to earn National Freshman of the Year honors from **Baseball America**, joining **Alex Fernandez** (1989), Pat Burrell (1996), Kevin Howard (2000), Ryan Braun (2003) and Chris Hernandez (2008).
- The Pembroke Pines, Fla., native was a consensus 2015 Preseason All-America first-team selection, earning the recognition from: Baseball America, Collegiate Baseball Newspaper and D1Baseball.com

2014 RETURNING STAT LEADERS

OFFENSE

PITCHING

Average: Zack Collins (.298)

Games Started: Willie Abreu (59)

At Bats: Willie Abreu (220) Runs: Zack Collins (32)

Hits: Zack Collins / Willie Abreu (61)

Doubles: Zack Collins (14) Triples: Zack Collins (3) Home Runs: Zack Collins (11) Runs Batted In: Zack Collins (54) Total Bases: Zack Collins (114)

SLG Percent.: Zack Collins (.556) Walks: Zack Collins (42)

OB Percent.: Zack Collins (.427) Stolen Bases: R. Eusebio / B. Lopez (6) **ERA (50+ IP)**: Bryan Garcia (1.75)

Games Played: Z. Collins / W. Abreu (61) Wins: Bryan Garcia (7) Losses: Bryan Garcia (4)

> **Appearances:** Cooper Hammond (35) Games Started: Andrew Suarez (16) Complete Games: Andrew Suarez (1)

Saves: Bryan Garcia (15)

Innings Pitched: Andrew Suarez (109.2) Hits Allowed: Andrew Suarez (108) Runs Allowed: Andrew Suarez (46) Earned Runs Allowed: Andrew Suarez (36)

Walks: Bryan Garcia (19) **Strikeouts**: Andrew Suarez (87) Wild Pitches: Andrew Suarez (11) **B/AVG Against**: Bryan Garcia (.220)

THE LAST TIME A HURRICANE...

Led Off Game with HR....

Had Six Hits in a Game...

Five Hits...

Two Hits in One Inning...

Hit Three HR's in a Game...

Two HR's...

Hit Two HR's in One Inning...

Hit Pinch Hit HR...

Hit Inside the Park HR...

Hit Grand Slam...

Hit for the Cycle...

Record 10 RBI in One Game...

Nine RBI... Eight RBI... Seven RBI...

Six RBI...

Zeke DeVoss (4/3/2011 vs. Boston College) Back-to-Back Games with Leadoff HR ... Charlton Jimerson (6/09/2001, 6/11/2001) Mark Sobolewski (3/18/2008 vs. Cornell) Nathan Melendres (4/23/2011 vs. North Carolina) Jason Hagerty (3/7/2008 vs. Boston College) Scott Lawson (6/5/2010 vs. Texas A&M) Zack Collins (6/1/2014 vs. Bethune-Cookman) Kevin Brown (3/16/1999 vs. Ohio State) Sebastian Diaz (5/2/2014 vs. Alabama St.) Paco Figueroa (5/8/2005 vs. Jacksonville) Dale Carey (5/10/2014 vs. Duke) Gaby Sanchez (5/2/2003 vs. Pace) Kevin Brown (5/27/2001 vs. Stetson) Chad Rupp (4/25/1998 vs. FSU) Danny Valencia (4/9/2005 vs. Virginia) Blake Tekotte (4/12/2008 vs. Georgia Tech) Zack Collins (3/30/2014 vs. NC State)

Threw CG Shutout... Recorded Back-to-Back CG's... Recorded CG 1-Hit S/0... Recorded a Perfect Game... Recorded a No-Hitter (non-PG)...

Struck Out 10 Batters... Recorded Three-Pitch Inning... Andrew Suarez (5/30/2014 vs. Bethune-Cookman) David Gil (5/12/2000, 5/27/2000) J.D. Cockroft (5/31/2003 vs. FAU) Javi Salas (3/4/2014 vs. Villanova) Alex Fernandez (3/18/1989 vs. Maine) Enrique Sosa (2/14/2015 vs. Rutgers) Chris Hernandez (6/2/2010 vs. Florida)

Recorded Three Pickoffs in a Game... Brian Walker (3/16/2001 vs. East Carolina)







WEEKEND NEWS & NOTES

SHUT THEM DOWN

- Then-freshman **Bryan Garcia** was named the team's closer just prior to the 2014 season opener and rewarded the coaching staff with an All-American campaign (NCBWA, third team).
- An All-ACC Second Team selection as a reliever. Garcia set the Miami freshman saves record and tied for 11th-most saves nationally with 15 in 2014. He was a consensus Freshman All American first-team selection at reliever.
- Garcia, whose 15 saves were tied for the seventh-most in a single season in UM history, was named a 2015 Preseason All American by Collegiate Baseball Newspaper and Perfect Game.

SPIKES & STOPPER WATCH LISTS

- In addition to Preseason All-America accolades, Zack Collins and Andrew Suarez were among the 50 players on the watch list for the USA Baseball Golden Spikes Award.
- Miami was one of just seven programs with multiple players on the watch list for the Golden Spikes Award. The only Spikes winner in program history is Pat Burrell (1998).
- Sophomore closer Bryan Garcia was named to NCBWA's Stopper of the Year watch list, recognizing the top closer in the country.

DEATH, TAXES & THE NCAA POSTSEASON

- The Miami Hurricanes extended their own college baseball record with their 42nd consecutive trip to the NCAA postseason in 2014. Miami has not missed the postseason since 1973.
- The Hurricanes' 42 straight trips to the NCAA postseason are the longest active postseason streak of any Division I program in any sport nationwide.
- Jim Morris has led teams to the NCAA postseason in 30 straight years - all 21 years at Miami and his final nine years at Georgia Tech.

"THE LIGHT" RANKED AMONG BEST PARKS

- In recent rankings released by Stadium Journey, Alex Rodriguez at Mark Light Field was ranked the No. 27 overall experience and second-best experience in all of college baseball.
- Miami drew over 100,000 fans to "The Light" in 2014, averaging over 2,500 fans per game. The Hurricanes finished 23-10 at home last season.
- The famous "Mark Light Milkshake" stand has begun its 30th year of operation in 2015. In 2013, the 250,000th milkshake was sold - follow @MarkLightShake on Twitter and Instagram for more.

ACC TOURNEY IN DURHAM THROUGH 2018

- The ACC Championship will be held at **Durham Bulls Athletic** Park through the 2018 season, the conference office announced. The tournament had alternated between Greensboro and Durham in recent vears.
- The ACC Baseball Championship has been held in Durham eight times previously, including three of the past six years. In 2013, tournament records for single-game attendance (11,329).

D1BASEBALL.com T-25

- 1) Vanderbilt (SEC)
- 2) Florida (SEC)
- 3) Virginia * (ACC)
- 4) UCLA (Pac 12)
- 5) South Carolina (SEC)
- 6) Houston (The American)
- 7) Texas Christian (Big 12)
- 8) Louisiana State (SEC)
- 9) Texas (Big 12)
- 10) Rice (Conference USA)
- 11) North Carolina * (ACC)
- 12) Maryland (Big 10)
- 13) Texas Tech (Big 12)
- 14) Texas A&M (SEC)
- 15) **MIAMI (ACC)**
- 16) Louisville * (ACC)
- 17) Arizona State (Pac 12)
- 18) Mississippi (SEC)
- 19) Oklahoma State (Big 12)
- 20) Oregon (Pac 12)
- 21) UC-Santa Barbara (Big West)
- 22) Mississippi State (SEC)
- 23) UCF (Confence USA)
- 24) Alabama (SEC)
- 25) Illinois (Big 10)

bold italics indicates 2015 opponent

OTHERS: FAU, Kennesaw State, UNLV, Tulane, Dallas Baptist, San Diego State, Georgia Tech, College of Charleston, Grand Canvon.

MLB PLAYERS (since 1999)

- 1) Louisiana State 45
- 2) Stanford 41
- IT-3) Arizona State 36
- T-3) Long Beach State 36
- T-5) MIAMI 35
- T-5) Cal State Fullerton 35
- T-5) Southern California 35
- l8) UCLA 33
- 9) Florida State 30
- T-10) Arizona 28
- T-10) Texas 28

GAMEWINNING HITS / RBI

- 2/13 Johnny Ruiz (1B)
- 2/14 Zack Collins (2B)
- 2/14 None (E-4)
- 2/15 Ricky Eusebio (2B)
- 2/21 **Brandon Lopez** (1B)
- 2/25 Zack Collins (groundout)

HOME RUN TRACKER

- 2/15 **David Thompson** (3-R)
- 2/15 Malik Rosier (solo)
- 2/19 Carl Chester (solo)
- 2/21 **Zack Collins** (3-R)

ON THE AIRWAVES

WQAM 560

2/27	Wright State	7 p.m.
l		_


- 3/1 Wright State 1 p.m.
- 3/15 NC State* 1 p.m.
- 4/3 Duke* 7 p.m.
- 4/10 Virginia Tech* 7 p.m.
- 4/12 Virginia Tech* 1 p.m.
- 4/24
- Florida State* 7 p.m.
- 4/25 Florida State* 7 p.m.
- 4/26 Florida State* 1 p.m.
- 5/8 NYIT 7 p.m.
- 5/14 Georgia Tech* 7 p.m.
- 5/15 Georgia Tech* 7 p.m.
- 5/16 Georgia Tech* 1 p.m.

WVUM 90.5 FM

Carries every Miami Hurricanes baseball game - both home & away

WHERE TO WATCH

- ESPN3 @ Louisville*
- 3/6
- 3/7 @ Louisville* ESPN3
- 3/8 @ Louisville* ESPN3
- 3/20 @ Wake Forest* ESPN3
- 3/21 @ Wake Forest* ESPN3
- 3/22 @ Wake Forest* ESPN3
- 3/27 @ North Carolina* ESPN3
- 3/28 @ North Carolina* ESPN3
- 3/29 @ North Carolina* ESPN3







2015 MIAMI HURRICANES PHOTO ROSTER / SPOTTING CHART



#0 Zack Collins



#2 Ricky Eusebio



#4 Johnny Ruiz



#7 George Iskenderian #8 David Thompson






#9 Sebastian Diaz



#10 Justin Smith



#13 Willie Abreu



#14 Danny Garcia



#17 Christopher Barr



#18 Michael Mediavilla



#19 Bryan Garcia



#22 Luke Spangler



#24 Jacob Heyward



#27 Ryan Otero



#28 Malik Rosier



#30 Andrew Suarez



#31 Sam Abrams



#32 Andy Honiotes



#34 Derik Beauprez



#35 Devin Meyer



#37 Keven Pimentel



#38 Daniel Briggi




#39 Cooper Hammond



#40 Garrett Kennedy



#42 Edgar Michelangeli



#43 Thomas Woodrey




#44 Peter Crocitto




#45 Carl Chester



#47 Enrique Sosa



#49 Daniel Epstein



#51 Brandon Lopez



#52 Daniel Sayles



#55 Jesse Lepore



2015 MIAMI HURRICANES BASEBALL PLAYER PROFILES

PITCHER PROFILES

31 • SAM ABRAMS

RHP

5-9 • 185 • SR • Miami, FL • Killian

- · Has started grad school at Miami for final year of eligibility
- Provides different look out of bullpen with sidearm delivery
- Made season debut against Rutgers (2/14), allowing one BB
- · Local product, who carried a perfect 4.0 GPA in high school

CAREER STATISTICS

YEAR		W-L	APP	IP	Н	R	ER	BB	SO	B/AVG
2015	0.00	0-0	1	0.0	0	0	0	1	0	.000
2014	6.75	0.0	4	2.2	3	2	2	0	3	.300
2013	10.80	0-0	3	1.2	1	2	2	2	2	.200
2015 2014 2013 2011	3.72	0.0	7	9.2	9	5	4	4	5	.243
ı										
CARFER	5.53	n-n	15	14 N	13	9	8	6	10	

CAREER HIGHS

nnings: 3.2, vs. Florida, 3/26/2011

Hits: 2, four times

Runs: 4, vs. Georgia Tech, 3/26/2011

Earned Runs: 4, vs. Georgia Tech, 3/26/2011

Strikeouts: 2, twice Walks: 2. twice

34 • DERIK BEAUPREZ

RHP

- 6-5 233 SO Cherry Hills Vill., CO Cherry Creek
- Tossed 2.1 scoreless innings in relief in win over Florida (2/21)
- Tagged for career-high three runs & six hits in start vs. FAU (2/18)
- Pitched two games in relief vs. Rutgers, earning win on 2/15 4.0 scoreless innings in '14 NCAA Regional start vs. Texas Tech
- Drafted in 25th round of 2013 MLB Draft by Boston Red Sox
- Ranked No. 128 high school senior nationwide by Perfect Game
- Back-to-back first-team All-Colorado from Denver Post (2012-13)

LABEED STATISTICS

loviir			-							
YEAR	ERA	W-L	APP	IP	Н	R	ER	BB	SO	B/AVG
2015	4.50	1-0	4	8.0	10	4	4	2	6	.313
YEAR 2015 2014										.167
CAREER	1.82	2-0	10	29.2	23	6	6	10	23	

CAREER HIGHS

Innings: 5.0, vs. FGCU, 3/26/2014 Hits: 6, vs. FAU, 2/18/2015 Runs: 3, vs. FAU, 2/18/2015 Earned Runs: 3, vs. FAU, 2/18/2015 Strikeouts: 4, vs. FGCU, 3/26/2014

Walks: 4, vs. Bethune-Cookman. 4/2/2014

38 • DANIEL BRIGGI

RHP

- 6-0 190 SR Croton, N.Y. Hendrick Hudson
- Made career debut versus RU (2/15), throwing two clean innings
- · Walk-on who will see action in bullpen in first college season . Finished senior year of HS with 5-3 record with 2.80 ERA
- Major is economics, planning for medical school after graduation

CAREER STATISTICS

										B/AVG
2015	0.00	0-0	1	2.0	0	0	0	0	2	.000

49 • DANIEL EPSTEIN LHP

6-0 • 160 • FR • Weston, Fla. • University School

- Four-year letterwinner at University
- Finished senior season with 1.40 ERA and .321 hatting AVG
- Went 14-of-16 on stolen base attempts
- Struck out 11 batters compared to two walks in final season

19 • BRYAN GARCIA

RHP

6-1 • 205 • SO • Miami, FL • Christopher Columbus

- · Picked up second save of season with clean 9th vs. Barry (2/25)
- Named to '15 NCBWA Stopper of the Year Watch List (top closer)
- UM freshman record w/15 saves NCBWA 3rd-Team All-American
- Finished with 1.75 ERA leads all 2015 returners with seven wins 10 of 15 saves in 2014 requires more than one inning of work
- Named 2013 Class 6A-8A Pitcher of the Year by Miami Herald

CAREER STATISTICS

OMILLE	UIA	10111	,,,							
YEAR	ERA	W-L	APP	IP	Н	R	ER	BB	SO	B/AVG
2015	0.00	0-0	4	4.0	1	0	0	1	3	.100
2014	1.75	7-4	31	51.1	40	12	10	19	56	.220
CAREER	1.63	7-4	35	55.1	41	12	10	20	59	

CAREER HIGHS

Innings: 3.0, vs. FGCU, 3/19/2014

Hits: 3, six times

Runs: 2, vs. Virginia, 3/24/2014 Earned Runs: 2, vs. Virginia, 3/24/2014

Walks: 2. four times

14 • DANNY GARCIA

LHP

6-1 • 195 • SO • Miami, FL • Westwood Christian

- Earned first career win vs. Barry (2/25), career-best 7.2 IP, 9 K's
- Tossed 3.0 innings in start vs. Rutgers (2/15), exiting with ND
- Made career-first start versus Villanova (3/5/14), striking out eight
- Earned first-team All-Dade from Miami Herald last two HS seasons

CAREER STATISTICS

YEAR	ERA	W-L	APP	IP	Н	R	ER	BB	SO	B/AVG
2015	2.70	1-0	3	13.1	11	5	4	5	12	.224
2014	6.30	0-1	11	20.0	22	16	14	10	18	.282
CAREER	4.86	1-1	14	33.1	33	21	18	15	30	

CAREER HIGHS

Innings: 4.2, vs. Stetson, 3/12/2014 Hits: 9. vs. UCF. 3/18/2014 Runs: 4, vs. UNC, 4/16/14 Earned Runs: 3, three times Strikeouts: 8, vs. Villanova, 3/5/2014

Walks: 2. twice

39 • COOPER HAMMOND RHP

6-2 • 195 • SO • Venice, FL • Venice

- Tossed 2.0 scoreless innings in stint vs. Florida (2/20)
- Charged w/ loss vs. FAU (2/18), allowed 3 hits & 2 runs in 1.1 IP
- Made 2 APP vs. Rutgers: earned win on 2/13, save on 2/14
- Was one of team's top relievers, team-high 35 appearances in '14
- Named 2013 Sarasota-Herald Tribune 7A Player of the Year
- Registered 9-0 record with 0.13 ERA in 56 innings as HS senior

CAREER STATISTICS

YEAR	ERA	W-L	APP	IP	Н	R	ER	BB	SO	B/AVG
2015	3.38	1-1	5	5.1	7	3	2	1	6	.292
2014	2.29	5-2	35	35.1	32	14	9	11	37	.252
CAREER	2.43	6-3	40	40.2	39	17	11	12	43	

CAREER HIGHS

Innings: 2.1, vs. Texas Tech, 6/2/14 Hits: 4, vs. Texas Tech, 6/2/14 Runs: 2, four times Earned Runs: 2, twice Strikeouts: 3, twice Walks: 1, 12 times

32 • ANDY HONIOTES

RHP

- 6-3 190 FR Geneva, III. Geneva Community Made career debut on 2/15 vs. Rutgers, tossing one scoreless IP
- Earned MVP honors at 2011 Perfect Game National Games

CAREER STATISTICS

YEAR	ERA	W-L	APP	ΙP	Н	R	ER	BB	SO	B/AVG
2015	0.00	0-0	1	1.0	1	0	0	0	2	.250

55 • JESSE LEPORE

RHP

- 6-4 210 FR Beverly Hills, Fla. Trinity Catholic
 - Allowed two earned runs in 2.0 innings vs. Florida (2/20)
- Made career debut on 2/14 vs. Rutgers, allowing 1 ER in 1.1 IP
- Ranked No. 210 national high school prospect by Perfect Game Earned Pitcher of the Year from Ocala Star-Banner in 2014
- Finished final season with 8-1 record, 97 K's in 55.1 innings

CAREER STATISTICS

YEAR	ERA	W-L	APP	IP	Н	R	ER	BB	SO	B/AVG
2015	8.10	0-0	2	3.1	3	5	3	3	0	.214

CAREER HIGHS

Innings: 2.0, vs. Florida, 2/20/2015 Hits: 2, vs. Rutgers, 2/14/2015 (G2) Runs: 3, vs. Rutgers, 2/14/2015 (G2) Earned Runs: 2, vs. Florida, 2/20/2015 Strikeouts: N/A

Walks: 2, vs. Rutgers, 2/14/2015 (G2)

18 • MICHAEL MEDIAVILLA LHP

6-5 • 225 • FR • Hialeah, Fla. • Mater Academy

- Leads team & ACC w/ five appearances out of bullpen in 1st year
- Charged with loss despite 1.2 strong innings vs Florida (2/20)
- Could replace Thomas Woodrey as Miami's top lefty reliever
- Selected by Cincinnati Reds in 40th Round of 2014 MLB Draft
- · Ranked No. 240 national high school prospect by Perfect Game
- Led Mater to '14 state championship & back-to-back district titles
- · Finished pitching career with 25-4 record and 237 strikeouts

CAREER STATISTICS

YEAR	ERA	W-L	APP	IP	Н	R	ER	BB	SO	B/AVG
2015	2.25	0-1	5	4.0	2	1	1	1	5	.167

CAREER HIGHS Innings: 1.2, vs. Florida, 2/20/2015 Hits: 2. vs. Florida, 2/20/2015 Runs: 1, vs. Florida, 2/20/2015 Earned Runs: 1, vs. Florida, 2/20/2015 Strikeouts: 3, vs. Florida, 2/20/2015 Walks: 1, vs. Rutgers, 2/15/2015

35 • DEVIN MEYER

RHP

6-3 • 190 • FR • Coral Springs, Fla. • Coral Springs Christian

- Four-year letterwinner at Coral Springs Christian Academy
- Named All-County 1st Team by Miami Herald in junior season
- Missed senior season at Coral Springs Christian due to surgery

38 • RYAN OTERO

RHP

6-5 • 205 • JR • Coral Gables, FL • Ransom Everglades

- · Made emergency start vs. Florida (2/20) after LHP Andy Suarez
- was scratched during pregame bullpen • Matched career-long with 3 IP vs. Gators, allowing 2 H & 1 R
- Pitched 1.1 scoreless innings in relief last time out vs. FAU (2/18)
- Went career-long 3 IP in win over Rutgers (2/14)
- Could factor into weekend rotation in redshirt junior season
- Led team in strikeouts during fall ball, where he impressed
- Older brother Dan plays for Oakland Athletics

CAREER STATISTICS

YEAR	ERA	W-L	APP	IP	Н	R	ER	BB	SO	B/AVG
2015	3.68	0-0	3	7.1	4	3	3	2	1	.160
2014	0.00	0-0	1	0.1	1	0	0	0	1	.333
2013	13.50	0-0	4	3.1	4	7	5	5	2	.267

CAREER HIGHS

Innings: 3.0, twice Hits: 3, vs. Virginia, 3/29/2013 Runs: 4. vs. Virginia, 3/29/2013 Earned Runs: 3, twice-Strikeouts: 1, four times Walks: 2. vs. Illinois State, 3/12/2013

CAREER 6.55 0-0 8 11.0







PLAYER PROFILES

37 • KEVEN PIMENTEL

RHP

6-3 • 225 • FR. • Huntington Station, NY • Montverde

- Ranked No. 105 national high school prospect by Perfect Game
- All-conference recognition & All-America from Perfect Game
- Name to 2014 Louisville Slugger Preseason All-America first team

52 • DANIEL SAYLES

- 6-4 212 Jr. Wauwatosa, Wisc. Sacra. City Coll.
- Made season debut on 2/14 vs. RU, tossing 0.2 scoreless innings
- Made career debut with scoreless IP in win over Villanova (3/5/14)
- Spent two seasons at Sacramento City College

YEAR	ERA	W-L	APP	ΙP	Н	R	ER	BB	SO	B/AVG
2015	0.00	0-0	2	1.0	0	0	0	0	0	.000
										B/AVG .000 .385
CAREER	5.78	0-1	7	4.2	5	4	3	2	3	

CAREER HIGHS

Innings: 1.0, twice Hits: 2, vs. Stetson, 3/12/2014 Runs: 3, vs. Stetson, 3/12/2014 Earned Runs: 3, vs. Stetson, 3/12/2014

Strikeouts: 2, vs. UCF, 3/18/2014

Walks: 1, twice

47 • ENRIQUE SOSA

 RHP

5-10 • 180 • JR • Panama City, Panama

- Pitched career-long 6.0 innings in quality start vs. Florida (2/22)
- Dominated in first career start w/10 K's and earning W in 5.2 IP
- · Set career high in strikeouts (10) W was first of his career
- True swing & miss curveball, low 90's fastball in repertoire
- Made 11 appearances out of bullpen in 2014, totaling 15.1 IP

CAREER STATISTICS

YEAR	ERA	W-L	APP	IΡ	Н	R	ER	BB	SO	B/AVG
2015	1.54	1-1	2	11.2	1	0	0	2	10	.200
2014	7.04	0-1	11	15.1	12	14	12	11	14	.207
2013	6.43	0-0	5	7.0	8	5	5	6	3	.296
YEAR 2015 2014 2013 CAREER	5.46	1-2	18	34.0	20	19	17	19	27	

CAREER HIGHS

Innings: 6.0, vs. Florida, 2/22/2015 Hits: 7, vs. Florida, 2/22/2015 Runs: 4, vs. Virginia, 3/23/2014 Earned Runs: 4, vs. Virginia, 3/23/2014 Strikeouts: 10, vs. Rutgers, 2/14/2015

Walks: 2, six times

30 • ANDREW SUAREZ LH

6-2 • 205 • R-JR. • Miami, FL • Christopher Columbus

- Scratched from start vs. Florida (2/20) with oblique strain
- Made season debut 2/13 on Opening Day: 5.0 IP, 2ER, 3K's (ND)
- Returned to UM after being selected in MLB Draft 2nd Rd. (WAS)
 Named to '15 Golden Spikes Award watch list, honoring top player
- 2014 All-ACC Third Team selection with team-high 109.2 innings
- ZU14 All-AUC I nird Team Selection With team-nigh Tug. Z Innings
 Microd almost all freehouse account (2012) the teacher devices a second (2012).
- Missed almost all freshman season (2012) due to shoulder surgery

CAREER STATISTICS

YEAR	ERA	W-L	APP	IP	Н	R	ER	BB	SO	B/AVG
2015	3.60	0-0	1	5.0	8	2	2	2	3	.381
2015 2014	2.95	6-3	16	109.2	108	46	36	15	87	.256
2013	3.95	3-5	15	86.2	94	47	38	19	57	.282
2012	19.29	0-0	3	2.1	6	5	5	1	1	.462
CAREER	3.58	9-8	35	203.2	216	100	81	37	148	

CAREER HIGHS

Innings: 9.0, four times Hits: 11, twice Runs: 7, twice Earned Runs: 7, twice Strikeouts: 10, twice

Walks: 5, vs. Wake Forest, 5/12/2013

22 • LUKE SPANGLER

6-0 • 150 • FR. • Cape Coral, FL • Cape Coral

- Ranked No. 233 national high school prospect by Perfect Game
- · Career record of 11-4 on mound with 100 strikeouts over career
- Also batted .278 with 24 RBI and 42 runs scored in first 3 years

43 • THOMAS WOODREY

6-3 • 205 • JR. • Lighthouse Point, FL • Card. Gibbons

- Improved career record to 10-0 with 6.2 innings vs. Florida (2/20)
- First start since freshman YR on 2/14/2015: 6.0 IP, 2ER, 2K's (W)
- Will make transition from bullpen to rotation in 2015
- Has perfect 9-0 career record with 2.81 ERA in 96.0 IP
- Had 31 appearances in 2014, all out of bullpen 2.54 ERA
- Has 66 strikeouts in career, career-high 5 vs FAU (2/20/2013)

CAREER STATISTICS

YEAR	ERA	W-L	APP	IP	Н	R	ER	BB	SO	B/AVG
2015	2.13	2-0	2	12.2	8	5	3	4	3	.239
2014	2.54	4.0	31	49.2	38	14	14	11	36	.221
2013	3.12	4.0	19	40.1	35	18	14	14	30	.230

CAREER 2.81 10.0 52 102.2 81 37 31 29 69

CAREER HIGHS

Innings: 8.0, vs. Maine, 3/5/2013 Hits: 7, vs. FAU, 2/20/2013 Runs: 4, vs. Florida State, 3/1/2014 Earned Runs: 4, vs. Florida State, 3/1/2014 Strikeouts: 5, vs. FAU, 2/20/2013 Walks: 5, vs. FAU, 2/20/2013

HITTER PROFILES

13 • WILLIE ABREU

6-4 • 225 • SO • Hialeah, FL • Mater Academy

- Went 2-for-4 with two doubles in Game 2 vs. Florida (2/20)
- Finished Opening Weekend: 3-for-10 with 3 R, 2 RBI, 4 BBs
- 2014 All-ACC third-team outfielder is among team's top hitters
- Hit .277 freshman year in 59 starts, most of any freshman
- 61 hits were tied for third-most among all Hurricanes
- Drafted in 14th round of 2013 MLB Draft by Cincinnati Reds
 Draft by Cincinnati Reds
 Draft by Cincinnati Reds
- Ranked No. 175 Draft-eligible prosect in 2013 by Perfect Game

CAREER STATISTICS

YEAR	AVG	GP-GS	AB	R	Н	2B	3B	HR	RBI	SB-A
2015	.250	9-9	28	4	7	2	0	0	4	0-0
2014	.277	61-59	220	29	61	8	1	1	28	4-5
CAREEI	R .273	70-68	248	33	68	10	1	1	32	4.5

CAREER HIGHS

At Bats: 7, vs. North Carolina, 5/16/2014

Runs: 3, twice Hits: 3, twice

RBI: 3, vs. Virginia, 3/24/2014

Walks: 2, nine times Steals: 1, four times Hitting Streak: 12 games

17 • CHRISTOPHER BARR

6-1 • 200 • SO • Royal Palm Beach, FL • RPBeach HS

- Started first seven games of season at 1B, excels defensively
- Finished Opening Weekend .347 (5-for-14), went 1-for-4 vs. FAU
- Missed 2014 season while recovering from surgery
- Action in 55 games in freshman season (2013), including 29 starts

CAREER STATISTICS

YEAR	AVG	GP-GS	AB	R	Н	2B	3B	HR	RBI	SB-A
2015	.280	8-7	25	3	7	2	0	0	2	0-0
2013	.217	55-29	115	27	25	1	1	0	6	7-10
CAREER	.233	63-36	140	30	32	3	1	0	8	7-10

17 • CHRISTOPHER BARR (cont'd) 1B

CAREER HIGHS

LHP

At Bats: 5, twice Runs: 2, twice Hits: 2, four times

RBI: 3, vs. Virginia Tech, 3/22/2013 Walks: 2, vs. Virginia Tech, 3/22/2013 Steals: 2, vs. North Carolina, 3/17/2013

Hitting Streak: 5 games

45 • CARL CHESTER

OF

6-0 • 190 • FR. • Longwood, FL • Lake Brantley

- Opened career with 7-game hitting streak; snapped in UF finale
- Connected on solo HR vs. FAU (2/18) to tie game 3-3 in 8th inning
- Has served as leadoff hitter in every game up to this point
- Selected in 38th round of 2014 MLB Draft by Milwaukee
- Ranked No. 68 high school prospect by Perfect Game
- Chosen by D1Baseball.com as pick for ACC Freshman of the Year
- Recognized for exceptional speed, will likely start in outfield

CAREER STATISTICS

YEAR	AVG	GP-GS	AB	R	Н	2B	3B	HR	RBI	SB-A
2014	.256	9.9	28	4	7	2	1	1	4	2-5

CAREER HIGHS
At Bats: 5, three times
Runs: 2, twice
Hits: 2, twice
RBI: 1, four times
Walks: 1, twice

Hitting Streak: 7 games

0F

1B

0 • ZACK COLLINS

C/DH

6-3 • 220 • SO • Pembroke Pines, Fla. • Amer. Heritage

- Hit first home run of season 3-run shot in win over UF (2/21)
- Has reached hase in all nine names on-hase is 425 SI G is 484
- Finished Opening Weekend 4-for-12 (.333) w/2 2Bs, 1 3B, 6 RBI
- 6th Baseball America National Freshman of the Year from Miami
- Named ACC Freshman of the Year and to All-ACC Third Team at C
- \bullet Finished with 11 homers, 54 RBI, .427 on-base % & .556 slug %
- Ranked by *Perfect Game* as top 2016 Draft-eligible player in ACC
 Became 1st since Yonder Alonso ('06) to have HR as 1st career hit
- Drafted by Cincinnati Reds in 27th round of 2013 MLB Draft

CARFER STATISTICS

YEAR	AVG	GP-GS	AB	R	Н	2B	3B	HR	RBI	SB-A
		9.9								
2014	.298	61-58	205	32	61	14	3	11	54	0-0
CAREEI	R .292	70-67	236	39	69	16	4	12	64	3-3

CAREER HIGHS

At Bats: 6, twice Runs: 2, eight times Hits: 4, vs. Notre Dame, 4/20/2014 Rulks: 3, three times Hitting Streak: 9 games

44 • PETER CROCITTO

C/3B

6-0 • 205 • FR. • Palm City, FL • South Fork

- Recorded first career hit on single against Rutgers (2/15)
- Hit, 396 with one home run in final season, .409 as junior

CAREER STATISTICS

YEAR	AVG	GP-GS	AB	R	Н	2B	3B	HR	RBI	SB-A
2015	.333	1-0	3	0	1	0	0	0	0	0-0

CARFER HIGHS

CAREER HIGHS
At Bats: 3, vs. Rutgers, 2/15/2015
Runs: N/A
Hits: 1, vs. Rutgers, 2/15/2015

RBI: N/A Walks: N/A







INF

PLAYER PROFILES

9 • SEBASTIAN DIAZ

INF

6-0 • 180 • SO • Southwest Ranches, FL • University

- . Saw first action of season in finale vs. Florida (2/22)
- . Saw action in 16 games, including five starts, as freshman in '14
- Hit career-first home run against Alabama State (5/2/2014)
- Earned 2012 second-team All-Broward honors from Miami Herald
- Named All-Broward honorable mention by Miami Herald in 2011

CAREER STATISTICS

YEAR	AVG	GP-GS	AB	R	Н	2B	3B	HR	RBI	SB-A
2014	.179	16-5	28	8	5	2	0	1	3	0-0

CAREER HIGHS

At Bats: 4, four times

Runs: 2, vs. Bethune-Cookman, 4/2/2014 Hits: 1, five times

RBI: 2. vs. Alahama State, 5/2/2014 Walks: 5, vs. Bethune-Cookman, 4/2/2014

Steals: N/A litting Streak: 2 games

2 • RICKY EUSEBIO

0F

5-11 • 195 • JR • Homestead, FL • Gulliver Prep

- . Leads ACC with 12 R, 5 SBs team-high .556 SLG & .575 OBP
- Hit .583 (7-for-12) over Opening Weekend sweep with 3 SB, 8 R
- Delivered gamewinning hit in 2/15 win over RU, bases-clearing 2B
- Batted .263 with 16 runs and seven RBI sophomore year (2014)
- · Served as one of team's primary defensive replacements
- · Named to first team All-Dade senior season by Miami Herald

CAREER STATISTICS

YEAR	AVG	GP-GS	AB	R	Н	2B	3B	HR	RBI	SB-A	
2015	.370	9-9	27	12	10	3	1	0	4	5-5	
2014	.263	44-13	57	16	15	2	0	0	7	6-6	
		9-9 44-13 47-23									
CAREER	.262	100-45	179	42	46	8	1	0	18	19-20	

CAREER HIGHS

At Bats: 5, three times

Runs: 3. twice Hits: 3. twice

RBI: 3, three times Walks: 2, three times Steals: 2 four times

Hitting Streak: 5 games

28 • JACOB HEYWARD

6-3 • 201 • SO • McDonough, GA • Eagle's Landing

- Made first start of season vs. Barry (2/27), had two walks
- Saw action in all four games versus Rutgers, totaling 3 R & 2 RBI
- Will see increased role in 2015 after 11 starts freshman season
- · Could start in outfield or at designated hitter
- Drafted in the 38th round of the 2013 MLB Draft by Atlanta
- Ranked No. 196 senior overall (No. 11 in Georgia) by Perfect Game
- Younger brother of St. Louis Cardinals' outfielder Jacob Heyward

CAREER STATISTICS

YEAR	AVG	GP-GS	AB	R	Н	2B	3B	HR	RBI	SB-A
2015	.333	5-1	6	4	2	1	0	0	2	0-0
										SB-A 0-0 0-1
CAREER	.207	19-7	31	9	6	2	0	0	5	0-1

CAREER HIGHS

At Bats: 4, twice

Runs: 2, twice Hits: 3, vs. Duke, 5/24/2014 RBI: 3, vs. Duke, 5/10/2014

Walks: 1, five times

Steals: N/A litting Streak: 2 games

7 • GEORGE ISKENDERIAN

6-0 • 190 • JR • Englewood Cliffs, NJ • IRCC

- Has reached base in every game one of just two players (Collins)
- Made shift from SS to 3B in Game 2 of Florida series
- Started Opening Weekend at SS, finishing .500 (7-for-14) w/6 RBI
- Picked by St. Louis (34th RD) in MLB Draft out of Indian River CC
- · Played freshman season at South Carolina, hitting .250 with 6 RBI • Rated No. 321 best prospect and No. 3 in NJ by Perfect Game
- Will start at shortstop to open season, could also play 3B

CAREER STATISTICS

YEAR	AVG	GP-GS	AB	R	Н	2B	3B	HR	RBI	SB-A
2015	.379	9-9	29	8	11	2	1	0	6	2-2

CAREER HIGHS

At Bats: 4, four times Runs: 3, vs. Rutgers, 2/15/2015

Hits: 4, vs. Rutgers, 2/15/2015 RBI: 3, vs. Rutgers, 2/14/2015

Walks: 2, vs. Rutgers, 2/13/2015

Steals: 1, vs. Florida, 2/22/2015 Hitting Streak: 7 games

40 • GARRETT KENNEDY

C

INF

6-1 • 210 • SR • Davie, Fla. • Archbishop McCarthy

- Started in two of three games at Florida one at DH, one at C
- Finished Opening Weekend .455 (5-for-11) with 6 R, 3 2B, 3 RBI
- One of team's most experienced players, one of four seniors
- Saw action in 43 games in 2014, including 38 starts at catcher
- Batted .231 with three doubles, two HRs and 16 RBI junior year
- Connected in homers in back-to-back games against Florida
- Named to 2014 Coral Gables Regional All-Tournament Team
- Has seen action in 128 games since freshman year (2012)

CAREER STATISTICS

YEAR	AVG	GP-GS	AB	R	Н	2B	3B	HR	RBI	SB-A
2015	.300	8-7	20	6	6	3	0	0	3	0.0
2014	.231	43-38	117	14	27	3	0	2	16	1-1
2013	.282	45-39	124	17	35	4	0	3	16	0-2
2012	.165	40-31	85	6	14	0	0	0	4	0-1
CAREER	.237	136-115	346	43	82	10	0	5	39	1-4

CAREER HIGHS

At Bats: 5, twice

Runs: 5, vs. Rutgers, 2/15/2015

Hits: 3, twice

RBI: 3, vs. Oklahoma State, 5/31/2013 Walks: 3, vs. St. John's, 3/5/2013

Steals: 1, vs. UCF, 4/9/2014

Hitting Streak: 4 games

51 • BRANDON LOPEZ SS

6-1 • 190 • JR • Miramar, FL • American Heritage

- Three-game hitting streak, had an RBI double vs. Barry (2/27)
- Made first start of season vs. UF 2/21, hit game-winning 1B
- One of the top defensive infielders in the conference
- Has made 114 starts at shortstop in two seasons at Miami • Hit .233 with 29 RBI and six steals as a sophomore in 2014
- Drafted in 34th round of 2012 MLB Draft by Toronto

CAREER STATISTICS

YEAR	AVG	GP-GS	AB	К	н	2B	3B	HK	KBI	SB-A	
2015	.300	3-3	10	1	3	1	0	0	2	0.0	
2014	.233	56-56	189	23	44	6	1	0	29	6-11	
2013	.243	59-58	181	17	44	1	0	1	15	5-7	
						_					
CAREER	.240	117-116	380	41	91	8	1	- 1	46	11-18	

CAREER HIGHS

At Bats: 7, vs. North Carolina, 5/16/2014

Runs: 2, five times Hits: 3. four times RBI: 4, twice

Walks: 3, twice Steals: 2, vs. Clemson, 4/27/2014

Hitting Streak: 7 games

42 • EDGAR MICHELANGELI

6-1 • 210 • R-SO • Miami, FL • Florida Christian

- Went 1-for-3 in series with Florida (2/20-22), started Game Two
- Saw action in three games vs. RU, finished with 2 2B & 2 RBI
- Two-run 2B on 2/14/2015 in 8th helped clinch win vs. Rutgers
- Made 18 appearances in first full season in '14, including 10 GS
- Made first start of career against Stetson on 3/12/14
- . Sat out 2013 season due to NCAA transfer rules (Miami-Dade JC)

CAREER STATISTICS

YEAR	AVG	GP-GS	AB	R	Н	2B	3B	HR	RBI	SB-A
2015	.357	8-3	14	1	5	2	0	0	2	0.0
2014	.209	17-10	43	4	9	3	0	0	9	0-1
CADEE	D 2/16	25 12	67	Б	1/1	5	n	n	11	0.1

CAREER HIGHS

At Bats: 4, five times Runs: 1. five times Hits: 1, 11 times RBI: 2, twice Walks: 1, five times Hitting Streak: 4 game

4 • JOHNNY RUIZ

2B

5-11 • 195 • SO • Coral Gables, FL • Westminster Chris

- Made starts in 2 of 3 games in series versus Florida (2/20-22)
- · Started Opening Weekend at 2B, finishing with 3 H & 5 RBI
- Delivered GWH on Opening Day, two-RBI single in 8th inning
- Batted .229 with seven doubles and 11 RBI in 2014
- Took over 3B midway thru '14 after Thompson suffered blood clot
- Named 2013 4A-2A Player of the Year by Miami Herald
- Hit .564 with five home runs and 40 RBI during senior season Selected first-team All-Dade as junior by Miami Herald

CARFER STATISTICS

UNITE	0 . /	1110110								
YEAR	AVG	GP-GS	AB	R	Н	2B	3B	HR	RBI	SB-A
2015	.174	8-6	23	2	4	0	0	0	6	0-0
2014	.229	45-38	131	22	30	7	0	0	11	2-4
CAREE	R .221	53-44	154	24	34	7	0	0	17	2-4

CAREER HIGHS

At Bats: 5, vs. Rutgers, 2/15/2015 Runs: 2 four times Hits: 3, twice

RBI: 3, vs. Rutgers, 2/13/2015 Walks: 2. six times Steals: 1. twice Hitting Streak: 6 games

28 • MALIK ROSIER

0F

6-3 • 213 • FR • Mobile, AL • Faith Academy

- Had first career hits two-RBI 1B & solo HR 2/15/15 vs. Rutgers
- · Four-year letterman at Faith Academy, speedy & can hit for power
- Played catcher first three seasons before switching to outfield
- Hit over .400 junior season as starting catcher for Rams • Also playing quarterback for football team at Miami

CAREER STATISTICS

CANEL	-n 31 <i>1</i>	1113116	J							
YEAR	AVG	GP-GS	AB	R	Н	2B	3B	HR	RBI	SB-A
2015	500	3.0	1	1	2	n	n	1	3	0.0

CAREER HIGHS

At Bats: 3, vs. Rutgers, 2/15/2015 Runs: 1, vs. Rutgers, 2/15/2015 Hits: 2, vs. Rutgers, 2/15/2015 RBI: 3, vs. Rutgers, 2/15/2015

Walks: N/A Steals: N/A Hitting Streak: N/A









8 • DAVID THOMPSON

INF

6-2 • 220 • JR • Miami, FL • Westminster Christian

- Shifted from third base to first base during Florida series
- Finished 1-for-3 with two RBI in win over Barry (2/27)
- Preseason All-America second-team selection by Baseball America
- Enters 2015 fully healthy after injury-plagued 2014 season
- · Developed blood clot in arm midway though '14, missed 32 games
- · Named to prestigious Cape Cod League All-Star Game last summer
- Earned Freshman All-America honors from Perfect Game in 2013 Was the first three-time Miami Herald Athlete of the Year winner
- State home run leader for single season (19) and career (55), breaking records set by Alex Rodriguez at same school/ballpark

CAREER STATISTICS

OVIILE	0 . /	1110110									
YEAR	AVG	GP-GS	AB	R	Н	2B	3B	HR	RBI	SB-A	
2015	.296	9-9	35	9	10	2	1	1	8	1-1	
2014	.278	30-30	108	15	30	6	1	0	15	0-1	
2013	.286	GP-GS 9-9 30-30 52-51	182	22	52	14	0	6	46	3-5	
ICARFFI	R 284	91-90	325	46	92	22	2	7	69	4.7	

CAREER HIGHS

At Bats: 6, vs. Rutgers, 2/15/2015

Hits: 3, twice

RBI: 5. vs. Georgia Tech. 5/17/2013

Walks: 2, three times Steals: 1. four times Hitting Streak: 9 games

10 • JUSTIN SMITH

0F

6-2 • 205 • FR • St. John's, FL • Bartram Trail

- Did not see any game action in series versus Florida
- Had first career hit in first career at bat vs. Rutgers (2/14/2015)
- . Saw action in three games vs. Rutgers, scored two runs
- Ranked No. 51 national high school prospect by Perfect Game
- Ranked No. 43 high school prospect by Baseball America • Named Perfect Game First Team All-American from 2011-14
- All-First Coast Honorable Mention from Florida Times-Union in '13

CARFER STATISTICS

YEAR	AVG	GP-GS	AB	R	Н	2B	3B	HR	RBI	SB-A			
2015	.200	3-0	5	2	1	0	0	0	0	0-0			

CAREER HIGHS

At Bats: 3, vs. Rutgers, 2/15/2015

Runs: 1, twice

Hits: 1, vs. Rutgers, 2/14/2015

RBI: N/A

Walks: 1, vs. Rutgers, 2/14/2015

Steals: N/A Hitting Streak: N/A

PITCHER PROFILES START-BY-START

30 • ANDY SUAREZ

LHP

RHP

RHP

DATE OPP. W-L IP H R ER 2/13 Rutgers ND 5.0 8 2 2 2 3 90

43 • THOMAS WOODREY LHP

DATE OPP. W-L IP H R ER NP BB SO 2/14 Rutgers W 6.0 5 3 2 2 2 89 2/21 Florida W 6.2 5 2 84

47 • ENRIQUE SOSA

DATE OPP. W-L IP H R ER BB SO NP 2/14 Rutgers W 5.2 1 0 0 2 10 94 Florida L 6.0 7 2 2 3 87

14 • DANNY GARCIA LHP

DATE OPP. W-L IP H R ER BB SO NP 2/15 Rutgers ND 3.0 3 3 3 1 2 58 2/25 Barry W 7.2 6 2 91

34 • DERIK BEAUPREZ RHP


DATE OPP. W-L IP H R ER BB SO NP 2/18 FAU ND 2.0 6 3 3 1 1

27 • RYAN OTERO

DATE OPP. W-L IP H R ER BB SO NP

2/20 Florida ND 3.0+ 2 1 1 1 0 44







2015 Miami Hurricanes Baseball Overall Statistics for Miami (FL) (as of Feb 25, 2015) (All games Sorted by Batting avg)



Record: 6-3 Home: 5-0 Away: 1-3 ACC: 0-0

Player	avg	gp-gs	ab	r	h	2b	3b	hr	rbi	tb	slg%	bb	hp	so g	gdp	ob%	sf	sh	sb-att	ро	а	e f	ld%
George Iskenderian	.379	9-9	29	8	11	2	1	0	6	15	.517	8	2	6	1	.525	1	0	2-2	6	20	3	.897
Ricky Eusebio	.370	9-9	27	12	10	3	1	0	4	15	.556	11	2	4	0	.575	0	1	5-5	22	1	0	1.000
David Thompson	.286	9-9	35	9	10	2	1	1	10	17	.486	5	2	4	0	.395	1	1	1-2	23	21	1	.978
Zack Collins	.258	9-9	31	7	8	2	1	1	10	15	.484	6	3	9	1	.425	0	0	3-3	46	2	1	.980
Carl Chester	.256	9-9	39	7	10	2	1	1	4	17	.436	2	1	8	1	.310	0	0	2-5	9	1	0	1.000
Willie Abreu	.250	9-9	28	4	7	2	0	0	4	9	.321	4	2	5	0	.382	0	2	0-0	21	1	0	1.000
	•																						
Malik Rosier	.500	3-0	4	1	2	0	0	1	3	5	1.250	0	0	0	0	.500	0	0	0-0	3	0	0	1.000
Edgar Michelangeli	.357	8-3	14	1	5	2	0	0	2	7	.500	3	0	3	1	.471	0	0	0-0	6	8	0	1.000
Jacob Heyward	.333	5-1	6	4	2	1	0	0	2	3	.500	4	0	0	0	.600	0	0	0-0	2	0	0	1.000
Peter Crocitto	.333	1-0	3	0	1	0	0	0	0	1	.333	0	0	1	0	.333	0	0	0-0	0	0	0	.000
Garrett Kennedy	.300	8-7	20	6	6	3	0	0	3	9	.450	7	0	2	1	.481	0	2	0-0	15	3	0	1.000
Brandon Lopez	.300	3-3	10	1	3	1	0	0	2	4	.400	1	1	3	0	.417	0	0	0-0	5	8	1	.929
Christopher Barr	.280	8-7	25	3	7	2	0	0	2	9	.360	1	2	8	1	.357	0	0	0-0	58	6	1	.985
Justin Smith	.200	3-0	5	2	1	0	0	0	0	1	.200	1	0	2	0	.333	0	0	0-0	0	0	0	.000
Johnny Ruiz	.174	8-6	23	2	4	0	0	0	6	4	.174	0	0	7	1	.174	0	1	0-0	9	19	2	.933
Sebastian Diaz	.000	1-0	0	0	0	0	0	0	0	0	.000	0	0	0	0	.000	0	0	0-0	2	1	0	1.000
Totals	.291	9	299	67	87	22	5	4	58	131	.438	53	15	62	7	.420	2	7	13-17	236	101	13	.963
Opponents	.231	9	286	30	66	10	1	4	21	90	.315	26	6	56	5	.303	5	4	9-12	228	88	15	.955

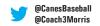
LOB - Team (81), Opp (61). DPs turned - Team (7), Opp (8). IBB - Team (1), Iskenderian 1, Opp (1). Picked off - Chester, C. 1.

(All games Sorted by Earned run avg)

Player	era	w-I	app gs	cg	sho	sv	ip	h	r	er	bb	so	2b	3b	hr	b/avg	wp	hp	bk s	sfa :	sha
Enrique Sosa	1.54	1-1	2 2	. 0	0/0	0	11.2	8	2	2	4	13	1	0	1	.200	0	1	0	0	0
Thomas Woodrey	2.13	2-0	2 2	. 0	0/0	0	12.2	11	5	3	4	3	2	0	2	.239	0	0	0	2	0
Danny Garcia	2.70	1-0	3 2	. 0	0/0	0	13.1	11	5	4	5	12	0	1	0	.224	1	1	0	0	0
	1											i				i					
Bryan Garcia	0.00	0-0	4 (0	0/0	2	4.0	1	0	0	1	3	0	0	0	.100	0	0	0	0	0
Daniel Briggi	0.00	0-0	1 (0	0/0	0	2.0	0	0	0	0	2	0	0	0	.000	0	0	0	0	0
Andy Honiotes	0.00	0-0	1 (0	0/0	0	1.0	1	0	0	0	2	0	0	0	.250	0	1	0	0	0
Daniel Sayles	0.00	0-0	2 (0	0/0	0	1.0	0	0	0	0	0	0	0	0	.000	0	0	0	0	0
Sam Abrams	0.00	0-0	1 (0	0/0	0	0.0	0	0	0	1	0	0	0	0		0	0	0	0	0
Michael Mediavilla	2.25	0-1	5 (0	0/0	0	4.0	2	1	1	1	5	1	0	0	.167	1	1	0	1	2
Cooper Hammond	3.38	1-1	5 (0	0/0	1	5.1	7	3	2	1	6	0	0	0	.292	0	0	0	0	1
Andrew Suarez	3.60	0-0	1 1	. 0	0/0	0	5.0	8	2	2	2	3	1	0	1	.381	0	0	0	0	0
Ryan Otero	3.68	0-0	3 1	. 0	0/0	1	7.1	4	3	3	2	1	3	0	0	.160	1	1	0	2	0
Derik Beauprez	4.50	1-0	4 1	. 0	0/0	0	8.0	10	4	4	2	6	1	0	0	.313	1	1	1	0	1
Jesse Lepore	8.10	0-0	2 (0	0/0	0	3.1	3	5	3	3	0	1	0	0	.214	1	0	1	0	0
Totals	2.75	6-3	9 9	0	0/0	4	78.2	66	30	24	26	56	10	1	4	.231	5	6	2	5	4
Opponents	6.75	3-6	9 9	0	0/0	1	76.0	87	67	57	53	62	22	5	4	.291	8	15	1	2	7

PB - Team (3), Collins, Z. 3, Opp (2). Pickoffs - Team (3), Garcia, D. 2, Suarez, A. 1, Opp (1). SBA/ATT - Collins, Z. (9-10), Hammond, C. (5-5), Beauprez, D. (3-3), Sosa, E. (1-3), Kennedy, G. (0-2), Garcia, B. (0-1).











2015 Miami Hurricanes Baseball Overall Statistics for Miami (FL) (as of Feb 26, 2015) (All games Sorted by Fielding pct)



Player	c	ро	а	е	fld%	dp	sba	csb	sba%	pb	ci
Ricky Eusebio	23	22	1	0	1.000	1	0	0		0	0
Willie Abreu	22	21	1	0	1.000	0	0	0		0	0
Garrett Kennedy	18	15	3	0	1.000	0	0	2	.000	0	0
Edgar Michelangeli	14	6	8	0	1.000	1	0	0		0	0
Carl Chester	10	9	1	0	1.000	0	0	0		0	0
Ryan Otero	4	2	2	0	1.000	0	0	0		0	0
Sebastian Diaz	3	2	1	0	1.000	1	0	0		0	0
Malik Rosier	3	3	0	0	1.000	0	0	0		0	0
Thomas Woodrey	3	2	1	0	1.000	0	0	0		0	0
Jacob Heyward	2	2	0	0	1.000	0	0	0		0	0
Michael Mediavilla	2	0	2	0	1.000	0	0	0		0	0
Cooper Hammond	1	1	0	0	1.000	0	5	0	1.000	0	0
Enrique Sosa	1	1	0	0	1.000	0	1	2	.333	0	0
Christopher Barr	65	58	6	1	.985	4	0	0		0	0
Zack Collins	49	46	2	1	.980	0	9	1	.900	3	0
David Thompson	45	23	21	1	.978	2	0	0		0	0
Johnny Ruiz	30	9	19	2	.933	4	0	0		0	0
Brandon Lopez	14	5	8	1	.929	2	0	0		0	0
George Iskenderian	29	6	20	3	.897	4	0	0		0	0
Derik Beauprez	5	3	1	1	.800	0	3	0	1.000	0	0
Danny Garcia	4	0	3	1	.750	0	0	0		0	0
Andrew Suarez	2	0	1	1	.500	0	0	0		0	0
Bryan Garcia	1	0	0	1	.000	0	0	1	.000	0	0
Jesse Lepore	0	0	0	0	.000	0	0	0		0	0
Peter Crocitto	0	0	0	0	.000	0	0	0		0	0
Daniel Briggi	0	0	0	0	.000	0	0	0		0	0
Daniel Sayles	0	0	0	0	.000	0	0	0		0	0
Andy Honiotes	0	0	0	0	.000	0	0	0		0	0
Justin Smith	0	0	0	0	.000	0	0	0		0	0
Sam Abrams	0	0	0	0	.000	0	0	0		0	0
Totals	350	236	101	13	.963	7	9	3	.750	3	0
Opponents	331	228	88	15	.955	8	13	4	.765	2	0

Hitting minimums - 9 Games 1 AB Pitching minimums - 1 Games 1.0 IP/Game







2015 Miami Hurricanes Baseball Miscellaneous Stats for Miami (FL) (as of Feb 26, 2015) (All games)



STARTERS SUMMARY

			Position													Batti	ng O	rder			
Player	GS	р	С	1b	2b	3b	SS	lf	cf	rf	of	dh	1st	2nd	3rd	4th	5th	6th	7th	8th	<u>9th</u>
Carl Chester	9							9					9								
David Thompson	9			2		6						1				4	5				
Zack Collins	9		6									3			9						
Willie Abreu	9									9						5	4				
George Iskenderia	9					3	6											5	4		
Ricky Eusebio	9								9					9							
Garrett Kennedy	7		3									4						4	3		
Christopher Barr	7			7																1	6
Johnny Ruiz	6				6															5	1
Edgar Michelangel	3				3														2	1	
Brandon Lopez	3						3													2	1
Danny Garcia	2	2																			
Thomas Woodrey	2	2																			
Enrique Sosa	2	2																			
Andrew Suarez	1	1																			
Derik Beauprez	1	1																			
Jacob Heyward	1											1									1
Ryan Otero	1	1																			

Starting Lineup By Position (Team W-L record when starter)

PITCHER:		
Thomas Woodrey Danny Garcia	2	(2-0) (2-0)
Enrique Sosa	2 2 1 1 1	(1-1)
Andrew Suarez Derik Beauprez	1	(1-0)
Ryan Otero	1	(0-1) (0-1)
CATCHER: Zack Collins	6	(4.2)
Garrett Kennedy	6 3	(4-2) (2-1)
FIRST BASE:	_	
Christopher Barr David Thompson	7 2	(5-2) (1-1)
SECOND BASE:	_	
Johnny Ruiz Edgar Michelangeli	6 3	(4-2) (2-1)
THIRD BASE:		
David Thompson George Iskenderian	6 3	(4-2) (2-1)
SHORTSTOP:		
George Iskenderian	6 3	(4-2) (2-1)
Brandon Lopez LEFT FIELD:	3	(2-1)
Carl Chester	9	(6-3)
CENTER FIELD: Ricky Eusebio	9	(6-3)
RIGHT FIELD:	-	-
Willie Abreu DESIGNATED HITTER:	9	(6-3)
Garrett Kennedy	4	(2-2)
Zack Collins David Thompson	4 3 1	(2-1) (1-0)
Jacob Heyward	1	(1-0)

Starting Lineup By Lineup Spot (Team W-L record when starter)

LEADOFF: Carl Chester 2ND SPOT: Ricky Eusebio 3RD SPOT: Zack Collins CLEANUP: Willie Abreu David Thompson 5TH SPOT: David Thompson Willie Abreu 6TH SPOT: George Iskenderian Garrett Kennedy 7TH SPOT: George Iskenderian Garrett Kennedy Edgar Michelangeli 8TH SPOT: Johnny Ruiz Brandon Lopez Christopher Barr Edgar Michelangeli 9TH SPOT:	9 9 5 4 5 4 4 3 2 5 2 1	(6-3) (6-3) (6-3) (3-2) (3-1) (3-2) (3-1) (2-3) (4-0) (4-0) (0-3) (2-0) (4-1) (1-1) (1-0) (0-1)
Brandon Lopez Christopher Barr Edgar Michelangeli	5 2 1 1	(1-1) (1-0)
Christopher Barr Brandon Lopez Johnny Ruiz Jacob Heyward	6 1 1 1	(4-2) (1-0) (0-1) (1-0)











2015 Miami Hurricanes Baseball Games Summary for Miami (FL) (as of Feb 26, 2015) (All games)

Out-hit by opponent

Hits are tied



Score by innings Miami (FL) Opponents	1 5 4	2 13 2	3 6 4	4 18 3	5 3 3	6 10 3	7 4 1	8 8 7	9 0 3	Total 67 30	
Record when Over Confer Non-Confer Home gas Away gas Neutra Day gas Vs Left st	6-3 0-0 6-3 5-0 1-3 0-0 2-1 4-2 4-1			After 6 leading trailing tied After 7 leading trailing tied After 8 leading trailing trailing tied							
vs Right starter 1-Run games 2-Run games 5+Run games Extra innings Shutouts				2-2 0-2 1-1 1-1 3-0 0-0 0-0 Opponent 0 home rui				e run runs	4-2 1-1 1-0 3-2		
Scoring 0-2 3-5 6-9 10+	0- 2- 3- 1-	1 2 0		Opponent 0 home runs 1 home run 2+ HRs Made 0 errors 1 error					3-1 0-0 0-1 3-1 3-1		
3-5 6-9	Opponent 0-2 runs 2-1 3-5 runs 4-2 Opp. made 0 erro 1 erro 10+ runs 0-0 2+ erro 2+ erro						errors error	1-1 2-1 3-1			
Scored in 1st in	nnin	ģ	3-	0		,	Οι		oppo	onent	4-1

Record	when	team	scores:
Dunc	Λ	1	2

	0-0					
_						

Record when opponent scores:

Opp. scored in 1st

Opp. scores first

Scores first

Runs	0	1	2	3	4	5	6	7	8	9	10+
W-L	0-0	0-0	2-1	2-0	1-1	1-1	0-0	0-0	0-0	0-0	0-0

Record when leading after:

Inn.	1	2	3	4	5	6	7	8
W-L	3-0	5-1	5-0	5-0	5-0	5-0	5-0	6-0

Record when trailing after:

Inn.	1	2	3	4	5	6	7	8
W-L	1-1	0-1	0-1	0-3	1-3	0-2	0-2	0-2

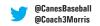
Record when tied after:

Inn.	1	2	3	4	5	6	7	8
W-L	2-2	1-1	1-2	1-0	0-0	1-1	1-1	0-1

Current winning streak: 1 Longest winning streak: 4 Longest losing streak: 2

Home attendance : 12866 (5 dates avg = 2573) Away attendance : 15573 (4 dates avg = 3893) Total attendance: 28439 (9 dates avg = 3159)









2015 Miami Hurricanes Baseball Miscellaneous Stats for Miami (FL) (as of Feb 26, 2015) (All games)



Multiple Hit Games	2	3	4	5+	Total
Ricky Eusebio	3	-	-	-	3
David Thompson	2	1	-	-	3
Carl Chester	2	-	-	-	2
Zack Collins	2	-	-	-	2
Willie Abreu	2	-	-	-	2
Christopher Barr	2	-	-	-	2
George Iskenderian	1	-	1	-	2
Johnny Ruiz	1	-	-	-	1
Edgar Michelangeli	1	-	-	-	1
Malik Rosier	1	-	-	-	1
Garrett Kennedy	-	1	-	-	1
TEAM	17	2	1	0	20

Multiple RBI Games	2	3	4	5+	Total
Zack Collins	-	3	-	-	3
Johnny Ruiz	1	1	-	-	2
George Iskenderian	1	1	-	-	2
David Thompson	1	-	1	-	2
Garrett Kennedy	1	-	-	-	1
Jacob Heyward	1	-	-	-	1
Ricky Eusebio	-	1	-	-	1
Edgar Michelangeli	1	-	-	-	1
Willie Abreu	1	-	-	-	1
Malik Rosier	-	1	-	-	1
TEAM	7	7	1	0	15

Hitting Streaks	Longest	Current
George Iskenderian	7	-
Carl Chester	7	1
Edgar Michelangeli	4	_
Ricky Eusebio	4	1
Garrett Kennedy	4	-
David Thompson	3	1
Brandon Lopez	3	3
Christopher Barr	3	-
Zack Collins	3	-
Willie Abreu	3	1
Jacob Heyward	2	-
Johnny Ruiz	1	-
Justin Smith	1	-
Malik Rosier	1	1
Peter Crocitto	1	1

Reached Base Streaks	Longest	Current
Zack Collins	9	9
George Iskenderian	9	9
Carl Chester	7	1
Christopher Barr	7	-
Ricky Eusebio	7	1
David Thompson	7	1
Willie Abreu	6	2
Edgar Michelangeli	5	-
Garrett Kennedy	5	2
Jacob Heyward	3	3
Brandon Lopez	3	3
Justin Smith	2	-
Malik Rosier	1	1
Peter Crocitto	1	1
Johnny Ruiz	1	-



