

2019-20 @CANESHOOPS GAME NOTES

Miami Athletics Communications • 5821 San Amaro Drive • Coral Gables, FL 33146 • HurricaneSports.com Associate Director of Communications: Alex Schwartz • Email: alexschwartz@miami.edu • Phone: 609-802-3674/305-284-3249 Twitter: @CanesHoops | Instagram: @CanesHoops | Facebook: /CanesHoops

TIME TO TRAVEL

Miami is playing three (3) straight road contests for the first time since January 2017 when it won game one and lost the next two.

UNCOMMON OCCURRENCE

Miami is 2-2 all-time in its four (4) prior Feb. 29 games, including 1-1 on the road, 0-1 in ACC play and 0-1 under Coach L.

RARE AIR

At Virginia Tech, Isaiah Wong became the first DI freshman in the last **10** seasons to post 25-plus points, 10-plus rebounds and 10-plus made free throws without a miss in a single game.

STREAK SNAPPED

From 2014-15 to 2017-18, Miami, Duke, North Carolina and Virginia were the only teams with 10-plus ACC wins each year.

TOUGH TESTS

The Hurricanes' strength of schedule ranks No. 14 per ESPN, through Feb. 26, good for the highest mark in the ACC.

BEAST ON THE BOARDS

With 18 boards at Virginia Tech, Keith Stone set a program record 18 in ACC play and tied for the second-most in the ACC this season.

WALKING WOUNDED

Miami is 11-5 with nine scholarship players (7-2 with Keith Stone part of the group), but six Canes have totaled 42 missed games.

MILESTONE MARK

The game at Georgia Tech will make Jim Larrañaga the second coach to reach 300 outings at Miami, joining Bruce Hale (332). 300

WINNING WAYS

With a 659-444 career record, Jim Larrañaga ranks No. 10 in victories among active DI coaches and places No. 38 all-time (min. 10 years at DI school). *More on pages 9-10*

2019-20 SCHEDULE

DATE	OPPONENT	TIME/SCORE (TV)
OCT. 30	FLAGLER (EXHIB.)	W, 86-65 (ACCNX)
NOV. 5	#5/5 LOUISVILLE*	L, 87-74 (ACCN)
NOV. 8	FLORIDA ATLANTIC	W, 74-60 (RSN)
Nov. 12	at UCF	W, 79-70 (CBSSN)
NOV. 16	QUINNIPIAC	W, 80-52 (ACCNX)
Nov. 21	vs. Missouri State^	W, 74-70 (ESPNU)
Nov. 22	vs. RV/RV Florida^	L, 78-58 (ESPN2)
Nov. 24	vs. RV/ UConn^	L, 80-55 (ESPN2)
Dec. 2	at Illinois+	W, 81-79 (ESPN2)
DEC. 14	ALABAMA A&M	W, 88-74 (ACCN)
Dec. 17	vs. Temple&	W, 78-77 (ESPNU)
DEC. 21	COPPIN STATE	W, 91-60 (ACCN)
Dec. 31	at Clemson*	W, 73-68 (OT) (ACCN)
JAN. 4	#2/2 DUKE*	L, 95-62 (ESPN)
Jan. 7	at #13/11 Louisville*	L, 74-58 (ESPN2)
JAN. 12	PITTSBURGH*	W, 66-58 (ACCN)
Jan. 15	at NC State*	L, 80-63 (RSN)
JAN. 18	#9/9 FLORIDA STATE*	L, 83-79 (OT) (ACCN)
Jan. 21	at #8 Duke*	L, 89-59 (ESPN)
Jan. 25	at North Carolina*	L, 94-71 (ESPN2)
JAN. 28	VIRGINIA TECH*	W, 71-61 (ACCN)
Feb. 2	at Pittsburgh*	L, 62-57 (ACCN)
FEB. 5	NC STATE*	L, 83-72 (ACCN)
Feb. 8	at #8/8 Florida State*	L, 99-81 (ACCN)
FEB. 12	BOSTON COLLEGE*	W, 85-58 (RSN)
FEB. 15	WAKE FOREST*	W, 71-54 (RSN)
Feb. 19	at Virginia Tech*	W, 102-95 (3OT) (RSN)
Feb. 23	at Notre Dame*	L, 87-71 (ACCN)
Feb. 29	at Georgia Tech*	8 p.m. (ACCN)
MARCH 4	VIRGINIA*	9 p.m. (ACCN)
MARCH 7	SYRACUSE*	4 p.m. (ACCN)
March 10-14	ACC Tournament (Greensboro, N.C.)	TBD (ESPN/2/ACCN)

BOLD CAPS - home game, played at the Watsco Center in Coral Gables, Fla.

- ACC game
- ^ Charleston Classic (Charleston, S.C.)
- Big Ten/ACC Challenge (Champaign, III.)
- & Air Force Reserve Basketball Hall of Fame Invitational (Brooklyn, N.Y.)

All times Eastern and subject to change

GAME 28 | FEB. 29, 2020 • 8 P.M. ET • ATLANTA, GA.



MIAMI HURRICANES (14-13, 6-11 ACC)

Head Coach: Jim Larrañaga (Providence, 1971)

Record at UM: 189-110 (ninth season), Career Record: 659-444 (36th season)



GEORGIA TECH YELLOW JACKETS (14-14, 8-9 ACC)

Head Coach: Josh Pastner (Arizona, 1997)

Record at GT: 62-67 (fourth season), Career Record: 229-140 (11th season)

All-Time: 14-9 (13-8 since rebirth) | Home: 7-4 | Away: 7-5 | Neutral: 0-0 | Coach L: 7-4 (7-3 at Miami) Streak: Won 1 | Last Meeting: 80-65 home win (Feb. 23, 2019) | First Meeting: 82-60 home win (Jan. 3, 1953)

BROADCAST INFORMATION

ACC Network • Play-by-Play: Mike Monaco • Color: Dalen Cuff | https://es.pn/2Pndsyr

WQAM 560 AM • Joe Zagacki | WQAM.Radio.com

NEWS & NOTES

FRESHMAN PHENOM

Miami's Isaiah Wong, North Carolina's Coby White, Duke's RJ Barrett, Miami's Lonnie Walker IV and Duke's Marvin Bagley III are the only players to win consecutive ACC Freshman of the Week honors over the last three seasons. Walker (2017-18) and Tim James (1996-96 in the BIG EAST) are the only other Hurricanes to claim back-to-back conference weekly rookie plaudits, regardless of league. All aforementioned players went on to be first-round picks.

SIGNIFICANT STRIDES

As a sophomore in 2017-18, Rodney Miller, Jr., played in just 15 games and made zero starts. He averaged 1.2 points and 0.5 rebounds in 3.5 minutes per game, with high marks of four points and three boards. This year, he has made 26 appearances with 25 starts, averaging 7.6 points and 5.8 rebounds in 24.7 minutes per game, tallying 10-plus points 10 times and eight-plus rebounds seven times, notching highs of 16 and 13, respectively.

On Jan. 2, DJ Vasiljevic created a GoFundMe account to raise money for the New South Wales Rural Fire Service to aid its bushfire crisis relief in his home country of Australia. It has already generated over \$9,500, including \$170 from Vasiljevic, who is donating \$5 for every 3-pointer he makes in ACC play (34 in 17 outings thus far).

THE U TO THE LEAGUE

Miami is one of nine schools—just two are in the ACC—with at least one player selected in the NBA Draft each of the last three years, along with Duke, Kentucky, Michigan, Oregon, Purdue, Texas, UCLA and Villanova. Miami is also one of 11 schools with at least four total players picked in the NBA Draft over the past three years, joining Duke, Florida State, Gonzaga, Kentucky, Michigan, North Carolina, Oregon, UCLA, Villanova and Virginia. The Hurricanes are one of only seven teams on both of those lists. More information can be found on page five.

HURRICANE HERO

Jim Larrañaga ranks second at Miami with 189 victories and third with a .632 winning percentage. His six 20-win seasons at The U are the most of any coach and a third of the program's total. Coach L has also led Miami to all three of its 25-win campaigns, two of its three Sweet 16 berths and half of its eight NCAA Tournament trips.

The Yellow Jackets, 14-14 (8-9 ACC) on the year, are paced by sophomore guard Michael Devoe's 16.0 points per game. Georgia Tech, picked No. 12 in the ACC preseason poll, finished the 2018-19 campaign at 14-18 (6-12).

PROJECTED STARTERS

CHRIS LYKES Jr. | G | 5-7 | 165 Mitchellville, Md. 2019-20: 15.2 ppg, 2.0 rpg, 2.6 apg

CAREER HIGHS Pts: 28 Stl: 5 Reb: 6

Ast: 9

NOTES ACC's second-leading returning scorer (16.2 Blk: 2 ppg); Preseason Min: 42

DEJAN "DJ" VASILJEVIC Sr. | G | 6-3 | 190 Melbourne, Australia 2019-20: 13.5 ppg, 4.1 rpg, 1.1 apg

CAREER HIGHS Pts: 25 Stl: 4 Reb: 10 Blk: 1

Ast: 5

Second Team All-ACC NOTES Led ACC in 3P% in 2017-18 (41.1%); Sits

third all-time at Miami

in both 3PM and 3PA

ISAIAH WONG Fr. | G | 6-3 | 172 Piscataway, N.J. 2019-20: 7.7 ppg, 2.5 rpg, 0.9 apg

CAREER HIGHS Pts: 27 Stl: 3 Reb: 12 Blk: 1 Ast: 3 Min: 42

CAREER HIGHS

Min: 44

NOTES Started the last nine games, averaging a team-high 16.9 points on 52.7 FG%

KEITH STONE RSr. | F | 6-8 | 244 Deerfield Beach, Fla. 2019-20: 4.9 ppg, 4.6 rpg, 0.6 apg

Stl: 3 Pts: 23 Blk: 3 Reb: 18 Ast: 3 Min: 47 Missed 13 games this vear with injuries: Set Miami record with 18 boards in ACC contest

RODNEY MILLER, JR. RJr. | C | 7-0 | 238 Laurelton, N.Y. 2019-20: 7.6 ppg, 5.8 rpg, 0.4 apg



CAREER HIGHS Pts: 16 Stl: 2 Reb: 13 Blk: 2 Ast: 2 Min: 36 NOTES

Played 109 minutes in first three years; 10.2 ppg on 60.8 FG% in last 11 appearances

ROSTER BREAKDOWN

NUMEF	RICAL ROSTER					
NO.	NAME	POS	HT	WT	CL	HOMETOWN / LAST SCHOOL
0	Chris Lykes	G	5-7	165	Jr.	Mitchellville, Md. / Gonzaga College HS (D.C.)
1	Dejan "DJ" Vasiljevic	G	6-3	193	Sr.	Melbourne, Australia / Australian Institute of Sport
2	Isaiah Wong	G	6-3	170	Fr.	Piscataway, N.J. / Monsignor Bonner (Pa.)
3	Nysier Brooks	С	6-11	245	Sr.	Philadelphia, Pa. / Cincinnati / Advanced Prep International (Texas)
	Keith Stone	F	6-8	244	RSr.	Deerfield Beach, Fla. / Florida / Zion Lutheran
	Harlond Beverly	G	6-4	186	Fr.	Detroit, Mich. / Montverde Academy (Fla.)
1	Anthony Walker	F	6-9	208	Fr.	Baltimore, Md. / Brewster Academy (N.H.)
3	Filippos Gkogkos	G	6-3	190	Fr.	Athens, Greece / International School of Bucharest (Romania)
4	Rodney Miller, Jr.	С	7-0	238	RJr.	Laurelton, N.Y. / Oak Hill Academy (Va.)
5	Willie Herenton	G	6-1	173	Jr.	Lincolnshire, III. / Adlai Stevenson
1	Sam Waardenburg	F	6-10	215	RJr.	Auckland, New Zealand / Rangitoto College
2	Deng Gak	F	6-10	222	RSo.	Sydney, Australia / Blair Academy (N.J.)
3	Kameron McGusty	G	6-5	192	RJr.	Katy, Texas / Oklahoma / Sunrise Christian Academy (Kan.)
ALPHAI	BETICAL ROSTER					
10.	NAME	POS	HT	WT	CL	HOMETOWN / LAST SCHOOL
	Harlond Beverly	G	6-4	186	Fr.	Detroit, Mich. / Montverde Academy (Fla.)
	Nysier Brooks	^	6-11	245	C-	Dhiladalahia Day (Cianina ati / Adama ad Daya latawa tina al (Tarra)
2		С	0-11	240	Sr.	Philadelphia, Pa. / Cincinnati / Advanced Prep International (Texas)
	Deng Gak	F	6-10	222	RSo.	Sydney, Australia / Blair Academy (N.J.)
3	Deng Gak Filippos Gkogkos					
		F	6-10	222	RSo.	Sydney, Australia / Blair Academy (N.J.)
3 5	Filippos Gkogkos	F G	6-10 6-3	222 193	RSo. Fr.	Sydney, Australia / Blair Academy (N.J.) Athens, Greece / International School of Bucharest (Romania) Lincolnshire, Ill. / Adlai Stevenson
5	Filippos Gkogkos Willie Herenton	F G G	6-10 6-3 6-1	222 193 173	RSo. Fr. Jr.	Sydney, Australia / Blair Academy (N.J.) Athens, Greece / International School of Bucharest (Romania)
3	Filippos Gkogkos Willie Herenton Chris Lykes	F G G	6-10 6-3 6-1 5-7	222 193 173 165	RSo. Fr. Jr. Jr.	Sydney, Australia / Blair Academy (N.J.) Athens, Greece / International School of Bucharest (Romania) Lincolnshire, Ill. / Adlai Stevenson Mitchellville, Md. / Gonzaga College HS (D.C.)
3	Filippos Gkogkos Willie Herenton Chris Lykes Kameron McGusty	F G G G	6-10 6-3 6-1 5-7 6-5	222 193 173 165 192	RSo. Fr. Jr. Jr. RJr.	Sydney, Australia / Blair Academy (N.J.) Athens, Greece / International School of Bucharest (Romania) Lincolnshire, Ill. / Adlai Stevenson Mitchellville, Md. / Gonzaga College HS (D.C.) Katy, Texas / Oklahoma / Sunrise Christian Academy (Kan.)
3	Filippos Gkogkos Willie Herenton Chris Lykes Kameron McGusty Rodney Miller, Jr.	F G G G G	6-10 6-3 6-1 5-7 6-5 7-0	222 193 173 165 192 238	RSo. Fr. Jr. Jr. RJr. RJr.	Sydney, Australia / Blair Academy (N.J.) Athens, Greece / International School of Bucharest (Romania) Lincolnshire, Ill. / Adlai Stevenson Mitchellville, Md. / Gonzaga College HS (D.C.) Katy, Texas / Oklahoma / Sunrise Christian Academy (Kan.) Laurelton, N.Y. / Oak Hill Academy (Va.)
3	Filippos Gkogkos Willie Herenton Chris Lykes Kameron McGusty Rodney Miller, Jr. Keith Stone	F G G G C F	6-10 6-3 6-1 5-7 6-5 7-0 6-8	222 193 173 165 192 238 244	RSo. Fr. Jr. Jr. RJr. RJr. RSr.	Sydney, Australia / Blair Academy (N.J.) Athens, Greece / International School of Bucharest (Romania) Lincolnshire, Ill. / Adlai Stevenson Mitchellville, Md. / Gonzaga College HS (D.C.) Katy, Texas / Oklahoma / Sunrise Christian Academy (Kan.) Laurelton, N.Y. / Oak Hill Academy (Va.) Deerfield Beach, Fla. / Florida / Zion Lutheran
3	Filippos Gkogkos Willie Herenton Chris Lykes Kameron McGusty Rodney Miller, Jr. Keith Stone Dejan "DJ" Vasiljevic	F G G G C F G	6-10 6-3 6-1 5-7 6-5 7-0 6-8 6-3	222 193 173 165 192 238 244 190	RSo. Fr. Jr. Jr. RJr. RJr. RSr.	Sydney, Australia / Blair Academy (N.J.) Athens, Greece / International School of Bucharest (Romania) Lincolnshire, Ill. / Adlai Stevenson Mitchellville, Md. / Gonzaga College HS (D.C.) Katy, Texas / Oklahoma / Sunrise Christian Academy (Kan.) Laurelton, N.Y. / Oak Hill Academy (Va.) Deerfield Beach, Fla. / Florida / Zion Lutheran Melbourne, Australia / Australian Institute of Sport
5	Filippos Gkogkos Willie Herenton Chris Lykes Kameron McGusty Rodney Miller, Jr. Keith Stone Dejan "DJ" Vasiljevic Sam Waardenburg	F G G G C F G	6-10 6-3 6-1 5-7 6-5 7-0 6-8 6-3 6-10	222 193 173 165 192 238 244 190 215	RSo. Fr. Jr. Jr. RJr. RJr. RSr. Sr.	Sydney, Australia / Blair Academy (N.J.) Athens, Greece / International School of Bucharest (Romania) Lincolnshire, III. / Adlai Stevenson Mitchellville, Md. / Gonzaga College HS (D.C.) Katy, Texas / Oklahoma / Sunrise Gristian Academy (Kan.) Laurelton, N.Y. / Oak Hill Academy (Va.) Deerfield Beach, Fla. / Florida / Zion Lutheran Melbourne, Australia / Australian Institute of Sport Auckland, New Zealand / Rangitoto College

COACHES & STAFF

Head Coach: Jim Larrañaga (Providence '71, ninth season)

Associate Head Coach: Chris Caputo (Westfield State [Mass.] '02, ninth season) Assistant Coach: Adam Fisher (Penn State '06, seventh season, fifth as AC)

Assistant Coach: Bill Courtney (Bucknell '92, first season)

Director of Basketball Operations: Lamont Franklin (UNC Wilmington '97, third season) Associate Director of Basketball Operations: Jeff Dyer (Delaware '14, third season)

Athletic Trainer: Cory Kaplan (Florida '14, first season)

Strength & Conditioning Coach: Phil Baier (Springfield [Mass.] '13, first season)

RETURNERS (7)

Chris Lykes* Dejan "DJ" Vasiljevic* No 1 Rodney Miller, Jr.+ No. 14 Willie Herenton No 15 No. 21 Sam Waardenburg No. 22 Deng Gak Kameron McGusty+ No. 23

NEWCOMERS (6)

No. 2 Isaiah Wong No. 3 Nysier Brooks[^] No. 4 Keith Stone No. 5 Harlond Beverly No. 11 Anthony Walker No. 13 Filippos Gkogkos

Jim Larrañaga: Lare-Uh-NAY-Guh

Chris Caputo: Kuh-PEW-Toe

FRESHMEN (4)

Isaiah Wong Harlond Beverly No 5 No. 11 Anthony Walker No. 13 Filippos Gkogkos

SOPHOMORES (1)

No. 22 Deng Gak (RS)

JUNIORS (5)

Chris Lykes Rodney Miller, Jr. (RS) No. 14 Willie Herenton Sam Waardenburg (RS) No. 21 No. 23 Kameron McGusty (RS)

SENIORS (3)

Dejan "DJ" Vasiljevic No 1 No. 3 Nysier Brooks[^] No. 4 Keith Stone (RS)

PRONUNCIATION GUIDE

Deng Gak: GACK

Filippos Gkogkos: Fili-EEP-Ose GO-Gose

BY STATE/COUNTRY

MARYLAND (2)

No. 0 Chris Lykes No. 11 Anthony Walker

AUSTRALIA (2) No. 1 Dejan "DJ" Vasiljevic No. 22 Deng Gak

FLORIDA (1)

No. 4 Keith Stone

ILLINOIS (1)

No. 15 Willie Herenton

MICHIGAN (1) No. 5 Harlond Beverly

NEW JERSEY (1)

No. 2 Isaiah Wong

NEW YORK (1)

No. 14 Rodney Miller, Jr.

PENNSYLVANIA (1)

Nysier Brooks

TEXAS (1)

No. 23 Kameron McGusty

GREECE (1)

No. 13 Filippos Gkogkos

NEW ZEALAND (1)

No. 21 Sam Waardenburg

Nysier Brooks: Nah-SEER

Willie Herenton: HEHR-In-Ton

Dejan Vasiljevic: DAY-On Vuh-SEE-Luh-Vitch Sam Waardenburg: WAR-Din-Berg

Phil Baier: BUY-er

^{*} returning starter

⁺ redshirted last season

[^] redshirting in 2019-20

PLAYER SPOTLIGHTS



#0 CHRIS LYKES Jr. • G • 5-7 • 165 Mitchellville, Md.

	GP-GS	PPG	RPG	APG	MPG
2019-20	23-22	15.2	2.0	2.6	30.2
CAREER	87-64	13.5	2.0	2.7	28.4



#3 NYSIER BROOKS Sr. • C • 6-11 • 245 Philadelphia, Pa.

	GP-GS	PPG	RPG	APG	MPG
2019-20	-	-	-	-	-
CAREER	103-37	4.4	4.9	0.2	13.8



#11 ANTHONY WALKER
Fr. • F • 6-9 • 208
Baltimore, Md.

	GP-GS	PPG	RPG	APG	MPG
2019-20	23-0	3.5	2.3	0.2	13.0
CAREER	23-0	3.5	2.3	0.2	13.0



#15 WILLIE HERENTON
Jr. • G • 6-1 • 173
Lincolnshire, III.

	GP-GS	PPG	RPG	APG	MPG
2019-20	11-0	0.8	0.2	0.1	2.5
CAREER	27-0	0.9	0.1	0.0	2.1



#1 DEJAN "DJ" VASILJEVIC Sr. • G • 6-3 • 190 Melbourne, Australia

	GP-GS	PPG	RPG	APG	MPG
2019-20	27-27	13.5	4.1	1.1	34.1
CAREER	124-72	9.9	3.1	0.8	26.2




#4 KEITH STONE RSr. • F • 6-8 • 244 Deerfield Beach, Fla.

	GP-GS	PPG	RPG	APG	MPG
2019-20	14-5	4.9	4.6	0.6	21.2
CAREER	99-44	6.0	3.6	0.6	18.7



#13 FILIPPOS GKOGKOS
Fr. • G • 6-3 • 193
Athens, Greece

	GP-GS	PPG	RPG	APG	MPG
2019-20	7-0	0.0	0.4	0.0	2.0
CAREER	7-0	0.0	0.4	0.0	2.0



#21 SAM WAARDENBURG

RJr. • F • 6-10 • 215

Auckland, New Zealand

	GP-GS	PPG	RPG	APG	MPG
2019-20	26-23	6.3	6.0	1.0	28.5
CAREER	79-34	5.1	4.2	1.0	23.4



#22 DENG GAK RSo. • F • 6-10 • 222 Sydney, Australia

	GP-GS	PPG	RPG	APG	MPG
2019-20	7-0	1.7	2.0	0.1	12.0
CAREER	15-1	2.1	3.1	0.4	13.4



#2 ISAIAH WONG Fr. • G • 6-3 • 172 Piscataway, N.J.

		GP-GS	PPG	RPG	APG	MPG
2019-2	20	27-9	7.7	2.5	0.9	19.8
CARE	ER	27-9	7.7	2.5	0.9	19.8



#5 HARLOND BEVERLY Fr. • G • 6-4 • 186 Detroit, Mich.

	GP-GS	PPG	RPG	APG	MPG
2019-20	27-5	7.7	2.4	2.6	20.8
CAREER	27-5	7.7	2.4	2.6	20.8



#14 RODNEY MILLER, JR. RJr. • C • 7-0 • 238 Laurelton, N.Y.

	GP-GS	PPG	RPG	APG	MPG
2019-20	26-25	7.6	5.8	0.4	24.7
CAREER	56-25	4.1	3.0	0.2	13.4



#23 KAMERON McGUSTY

RJr. • G • 6-5 • 192

Katy, Texas

	GP-GS	PPG	RPG	APG	MPG
2019-20	24-19	13.0	4.0	1.7	29.6
CAREER	87-44	10.4	2.6	0.9	23.8



Player Scored 40+ Points

Miami Darius Rice (43), vs. Connecticut, 1/20/03 Opponent Sean Singletary (41), vs. Virginia, 3/1/08

Player Scored 35+ Points

Miami Jack McClinton (35), vs. North Carolina, 3/15/09
Opponent Xavier Rathan-Mayes (35), vs. Florida State, 2/25/15

Player Scored 30+ Points

Miami Bruce Brown, Jr. (30), vs. North Carolina, 1/28/17 Opponent Coby White (33), at North Carolina, 2/9/19

Two Players Scored 20 Points

Miami Isaiah Wong (27), Chris Lykes (23), Kameron McGusty (21), at Virginia Tech,

2/19/20 (three players)

Opponent Tyrece Raford (26), Jalen Cone (20), at Virginia Tech, 2/19/20

Three Players Scored 20+ Points

Miami Isaiah Wong (27), Chris Lykes (23), Kameron McGusty (21), at Virginia Tech,

2/19/20

Opponent Travis Mays (40), Alvin Heggs (22), Lance Blanks (21), Texas, 2/22/89

Five (not 5+) Players Scored in Double Figures

Miami Isaiah Wong (27), Chris Lykes (23), Kameron McGusty (21), Keith Stone (12),

Rodney Miller, Jr. (10), at Virginia Tech, 2/19/20

Opponent MJ Walker (14), Patrick Williams (14), Devin Vassell (13), Wyatt Wilkes (11),

Trent Forrest (10), at Florida State, 2/8/20

Six (not 6+) Players Scored in Double Figures

Miami Chris Lykes (18), Ja'Quan Newton (15), Dewan Huell (14), Lonnie Walker IV (13), Ebuka Izundu (12), DJ Vasiljevic (10), at North Carolina, 2/27/18

Opponent Phil Cofer (21), Braian Angola (18), CJ Walker (17), Terance Mann (14), MJ

Walker (13), Christ Koumadje (13), at Florida State, 1/27/18

Seven+ Players Scored in Double Figures

Miami Sheldon McClellan (18), Ja Quan Newton (15), James Palmer (14), Ebuka Izundu (11) Angel Rodriguez (11), Ivan Cruz Uceda (10), Anthony Lawrence II

(10), vs. Mississippi State 11/19/15

Player Grabbed 15+ Rebounds

Miami Keith Stone (18), at Virginia Tech, 2/19/20
Opponent Tulio Da Silva (17), vs. Missouri State, 11/21/19

Player Grabbed 20+ Rebounds

Miami Reggie Johnson (20), vs. Florida Atlantic, 3/16/11

Opponent Kelly Wise (21), vs. Memphis, 12/21/00

Two Players Grabbed 10+ Rebounds

Miami Keith Stone (18) & Isaiah Wong (12), at Virginia Tech, 2/19/20

Opponent Landers Nolley II (11) & Tyrece Radford (10), at Virginia Tech, 2/19/20

Three Players Grabbed 10+ Rebounds

Miami Mark Richardson (11), Eric Brown (10), Joe Wylie (10) vs. FIU, 3/6/89

Opponent Matt Harpring (12), Dion Glover (10), Michael Maddox (10), Georgia Tech, 12/27/97

Player Had 10+ Assists

Miami Bruce Brown, Jr. (10), vs. Gardner-Webb, 11/10/17

Opponent Prentiss Hubb (10), at Notre Dame, 2/23/20

Player Had 10+ Blocks

Miami Anthony King (10) vs. Florida Atlantic, 11/29/04

Opponent Jarvis Varnado (10), Mississippi State, 12/13/07

Player Had a Double-Double

Miami Keith Stone (12 pts, 18 reb) & Isaiah Wong (27 pts, 12 reb), at Virginia Tech,

2/19/2

Opponent Prentiss Hubb (15 pts. 10 ast) & John Mooney (29 pts. 12 reb), at Notre Dame,

2/23/20

Player Had a Triple-Double

Miami Bruce Brown, Jr. (10 pts, 11 reb, 11 ast), vs. Gardner-Webb, 11/10/17

Opponent Brendan Haywood (18 pts, 14 reb, 10 blk), North Carolina, 12/4/00

Hit Last-Second Shot to Win

Miami Zach Johnson, jumper with 0.4 secs remaining vs. Clemson to win, 65-64, 2/13/19

Opponent Donte Ingram, Loyola Chicago, 3-pointer with 0.3 secs remaining to win, 64-62,

in NCAA Tournament, 3/15/18

Two Players Had Double-Doubles

Miami Keith Stone (12 pts, 18 reb) & Isaiah Wong (27 pts, 12 reb), at Virginia Tech,

2/19/20

Opponent Prentiss Hubb (15 pts. 10 ast) & John Mooney (29 pts. 12 reb), at Notre

Dame. 2/23/20

Team Scored 100+ Points

Miami 102, at Virginia Tech (3OT), 2/19/20 | In regulation: 105, vs. Mississippi State,

11/19/15

Opponent 103, at Florida State (OT), 1/27/18 | In regulation: 105, at North Carolina,

1/3/07

Team Scored 90-99 Points

Miami 91, vs. Coppin State, 12/21/19
Opponent 99, at Florida State, 2/8/20

Team Scored 50 Points in a Half

Miami 50, first half, at Illinois, 12/2/19
Opponent 50, first half, at Florida State, 2/8/20

Team Shot 50 Percent in Both Halves

Miami .556 (15-27) / .600 (15-25), vs. Boston College, 2/12/20 Opponent .550 (22-40) / .621 (18-29), at North Carolina, 1/25/20

Team Shot 60 Percent in a Half

Miami .600 (15-25), second half, vs. Boston College, 2/12/20

Opponent .621 (18-29), at North Carolina, 1/25/20

Team Shot 70 Percent in a Half

Miami .720 (18-25), second half, vs. Middle Tennessee, 12/25/17

Team Shot 60 Percent in a Game

liami .600 (30-50), vs. Middle Tennessee, 12/25/17

Opponent .600 (33-55), at Florida State, 1/27/18

Team Shot Under 30 Percent in a Game *Miami* .279 (17-61), at Louisville, 1/7/20

Opponent .288 (15-52), vs. La Salle, 11/22/17

Team Won by 50+ Points

Miami 50, vs. Nova Southeastern (108-58), 11/16/09

Opponent 53, vs. Notre Dame (126-73), 2/22/86

Team won by 40-49 Points

Miami 49, vs. Western Carolina (92-43), 11/11/16 Opponent 41, at North Carolina (105-64), 1/31/07

Team Won by 30-39 Points

Miami 31, vs. Coppin State (91-60), 12/21/19

Opponent 33, vs. Duke (95-62), 1/4/20

Overtim

Miami won in overtime 102-95 (3OT), at Virginia Tech, 2/19/20

Miami lost in overtime 83-79 (OT), vs. Florida State, 1/18/20

Rankings

Miami defeated a ranked opponent
Miami lost to a ranked opponent
Miami defeated a top-10 opponent
Miami lost to a top-10 opponent
Miami lost top-10 opponent
Miami lost top-10 opponent
Miami lost top-10 opponent
Miami lost

Miami defeated a top-five opponent 64-61, vs. No. 3 Virginia, 2/22/16 Miami lost to a top-five opponent 95-62, vs. No. 2 Duke, 1/4/20

THE LAST TIME A MIAMI FRESHMAN...

Scored 30 Points: Bruce Brown, Jr. (30), vs. North Carolina, 1/28/17

Scored 20+ Points: Isaiah Wong (27), at Virginia Tech, 2/19/20

Perfect from Field (5+ att): Reggie Johnson (RS), 8-of-8, vs. Wake Forest, 3/11/10
Perfect from 3-Pt (3+ att): Anthony Lawrence II, 4-of-4, vs. Notre Dame, 2/3/16
Perfect from FT Line (5+ att): Isaiah Wong, 14-of-14, at Virginia Tech, 2/19/20

10+ Rebounds: Isaiah Wong, 12, at Virginia Tech, 2/19/20

10+ Assists: Bruce Brown, Jr., 10, vs. South Carolina State, 12/6/16

5-9 Assists: Harlond Beverly, 6, vs. Boston College, 2/12/20 **5+ Steals:** Shane Larkin, 6, vs. North Carolina, 1/10/12

4+ Blocks: Raphael Akpejiori, 4, McNeese State, 11/24/10 Double-Double: Isaiah Wong (27 pts, 12 reb), at Virginia Tech, 2/19/20

Triple-Double: Bruce Brown, Jr. (11 pts, 11 reb, 10 ast), vs. South Carolina State, 12/6/16

UPCOMING CAREER MILESTONES

Chris Lykes is eight made field goals away from 400 ... **Rodney Miller, Jr.,** is two made field goals away from 100 ... **Keith Stone** is one game played away from 100, one made field goal from 200 and five points from 600 ... **DJ Vasiljevic** is one game played away from 125 and five free-throw attempts from 150 ... **Sam Waardenburg** is three blocks away from 50.

STARTING LINEUPS

Miami has used five opening lineups thus far, going with the same one in the first 18 games.

- ~ Lykes/McGusty/Miller/Vasiljevic/Waardenburg: 18x, 10-8 record, most recent: 1/21/20
- ~ Beverly/Miller/Vasiljevic/Waardenburg/Wong: 4x, 1-3 record, most recent: 2/5/20
- ~ Beverly/Stone/Vasiljevic/Waardenburg/Wong: 1x, 0-1 record, most recent: 2/8/20
- ~ Lykes/McGusty/Stone/Vasiljevic/Wong: 1x, 1-0 record, most recent: 2/12/20
- ~ Lykes/Stone/Miller/Vasiljevic/Wong: 3x, 2-1 record, most recent: 2/23/20

EXCEEDING EXPECTATIONS

In seven of Jim Larrañaga's eight seasons at Miami, the Hurricanes have finished higher in the final ACC standings than they were picked in the preseason poll.

Year	Pre	Final	Margin	Year	Pre	Final	Margin
2011-12	5th	t-4th	+1	2015-16	5th	t-2nd	+3
2012-13	5th	1st	+4	2016-17	9th	t-7th	+2
2013-14	12th	10th	+2	2017-18	4th	t-3rd	+1
2014-15	10th	t-6th	+4	2018-19	10th	t-11th	-1

BEATING THE BLUE BLOODS

During Jim Larrañaga's eight seasons at Miami, the Hurricanes have an 11-16 combined record against Duke (5-7) and North Carolina (6-9), good for the third-most wins—trailing only Duke (12) and Virginia's (13)—by any school against those two programs since 2011-12. They defeated at least one of the two in each of Coach L's first seven years, topping both in 2012-13 (four total wins) and 2016-17 (two). Prior to Jim Larrañaga's arrival, Miami was 4-31 all-time against the Blue Devils and Tar Heels. The Hurricanes are the only school with at least five victories over those teams by double digits, posting six. Miami and Duke are the only teams in the country with five road wins against those two schools since 2011-12. Additionally, Miami is the lone team with at least four triumphs by 15-plus—only Louisville even has three—and joins Ohio State as the only schools with two decisions by 20-plus. Duke's most lopsided loss of the last eight years is to Miami (90-63 on 1/23/13) and North Carolina's second-most lopsided loss of that stretch is to the Hurricanes (87-61 on 2/9/13). In 2012-13, Miami became the first team to top both schools by 20-plus since Maryland in 1974-75.

QUITE THE COACH

Jim Larrañaga is one of 20 active coaches with 650 career wins, including one of 11 at the DI level. He is the 64th of 66 NCAA coaches all-time to reach 650, including the 39th of 40 with DI experience and the 38th of 39 with at least 10 years at that level. Coach L ranks No. 16 all-time in ACC victories (regular season and ACC Tournament) with 95, including fifth among active coaches. He is also No. 20 all-time in total victories while serving as an ACC coach with 189, good for fifth-most among active coaches. In addition, Larrañaga is one of 17 coaches with 100-plus wins at three DI schools and one of just four such active coaches, alongside Nevada's Steve Alford, Kentucky's John Calipari and Oklahoma's Lon Kruger.

HEART OVER HEIGHT

Chris Lykes is one of just 13 recruited scholarship players under 6'0 at a high-major program (Power Five and BIG EAST), five of whom are in the ACC. Only 11 of them are competing in 2019-20 and just nine began college at a high-major school. Standing 5'7, Lykes is the shortest of the bunch, with 5'9 Kihei Clark of Virginia the lone other one under 5'10. At 16.2 points per game, Lykes was the second-leading scorer in 2018-19 of high-major players under 6'0, trailing only 5'11 Markus Howard of Marquette (25.0), and No. 12 among all DI players under 6'0. Of the six high-major starters under 6'0 last season, Lykes and Howard are the lone returnees.

THE U TO THE LEAGUE (CONTINUED FROM PAGE 1).

Four Hurricanes have been selected in the NBA Draft over the past three years. In 2017, Davon Reed went No. 32 to the Suns. In 2018–the third time Miami has had two players picked (1968 and 1970)–Lonnie Walker IV went No. 18 to the Spurs and Bruce Brown, Jr., went No. 42 to the Pistons. Most recently, in 2019, Dewan Hernandez went No. 59 to the Raptors.

MIAMI'S RECORD WHEN...

	2019-2	0	Larrañ	aga
Record All games	All 14-13	ACC 6-11	At UM 189-110	ACC 86-73
Home Away	8-4 4-7	4-4 2-7	107-34 52-53	53-26 33-47
Neutral	2-2	_	31-23	-
November December	4-3 5-0	0-1 1-0	44-14	0-1 3-1
January	2-6	2-6	41-12 33-35	31-35
February	3-4	3-4	44-29	44-29
March April	_	_	27-19 0-1	9-7 0-0
Арііі			0-1	0-0
vs. Top-10 opponents	0-5	0-5	8-23	7-20
vs. Top-25 (includes Top-10) vs. RV opponents (either poll)	0-5 0-2	0-5 -	19-50 15-10	13-39 8-4
vs. Teams over .500 on gameday	8-11	4-9	117-98	62-64
vs. Teams under .500 on gameday vs. Teams at .500 on gameday	4-1 2-1	1-1 1-1	44-9 24-3	18-8 6-1
While UM in Top 25	_	_	58-25	29-17
While UM is RV (only)	-	-	50-18	20-9
Leading at halftime	13-0	5-0	144-21	61-17
Trailing at halftime Tied at halftime	0-13 1-0	0-11 1-0	35-81 10-8	20-51 4-5
In overtime games	2-1	2-1	10-6	4-3 7-5
Single overtime	1-1	1-1	6-8	4-4
Double overtime Triple overtime	- 1-0	- 1-0	3-1 1-0	2-1 1-0
Leading w/2:00 left in regulation	13-1	5-1	174-12	76-7
Trailing w/2:00 left in regulation	1-12	1-10	12-94	7-75
Tied w/2:00 left in regulation	-	-	3-2	1-1
UM shoots 50% or better from field UM shoots 40-49% from field	6-0	2-0	78-8	26-3
UM shoots under 40% from field	8-8 0-5	4-6 0-5	91-42 21-60	50-34 10-36
Opp. shoots 50% or better from field	2-8	0-6	16-42	9-26
Opp. shoots 40-49% from field Opp. shoots under 40% from field	5-4 7-1	2-4 4-1	81-47 94-19	42-32 36-13
UM shoots 70% or better from line	9-8	4-8	118-60	55-42
UM shoots under 70% from line	5-5	2-3	71-49	40-29
UM makes more 3-point FGs UM makes fewer 3-point FGs	9-3 5-10	4-3 2-8	104-41 54-53	48-32 27-35
3-point FGs are even	-	-	22-9	11-6
4+ Canes in double figures 3 Canes in double figures	10-3 4-7	3-3 2-7	102-30 66-40	42-22 35-24
2 or fewer Canes in double figures	0-3	0-1	21-40	9-27
Outrobounding	6.0	4-2	110.00	40.00
Outrebounding opponent Opponent outrebounds UM	6-2 7-11	4-2 1-9	119-32 60-77	49-22 33-49
Tied in rebounds	1-0	1-0	8-1	4-1
UM records 10 or more steals UM records 15 or more assists	0-1 4-0	0-1 1-0	25-10 62-7	9-7 27-6
UM commits fewer than 15 turnovers	11-10	4-8	158-86	71-59
UM commits 15 or more turnovers	3-3	2-3	28-17	12-14
UM commits fewer turnovers than opp. UM commits more turnovers than opp.		3-5 3-5	109-43 62-47	48-28 29-32
Tied in turnovers	0-1	0-1	15-19	9-13
UM scores 59 points or fewer	0-5	0-3	13-49	7-31
UM scores 60-69 points	1-2	1-2	45-30	26-16
UM scores 70-79 points	7-5	3-5	76-25	33-21
UM scores 80-89 points UM scores 90-99 points	4-1 1-0	1-1 -	39-5 14-1	14-4 4-1
UM scores 100 or more points	1-0	1-0	2-0	1-0
Playing in morning Playing in afternoon (12-4:59 p.m.)	1-0 5-6	- 2-4	4-1 63-40	- 35-29
Playing in evening (5 p.m. or later)	8-7	2-4 4-7	120-68	51-44
Games decided by 3 points or fewer	2-0	_	26-19	15-12
Games decided by 4-10 points Games decided by 11-19 points	6-2 3-6	4-2 1-6	59-41 61-34	32-32 27-19
Games decided by 20+ points	3-5	1-3	43-14	12-9

HAPPY AT HOME

The Hurricanes are 107-34 (.759) at the Watsco Center in Jim Larrañaga's nine seasons at the helm, including 57-14 (.803) over their last 71 outings. As a whole, Miami is 202-78 (.721) at the Watsco Center, which opened as the BankUnited Center Jan. 4, 2003. Prior to Coach L's arrival, the Hurricanes were 95-44 (.683) there.

Miami at the Watsco Center under Jim Larrañaga

Year	Overall	Non-Conf	ACC
2011-12	14-4	8-2	6-2
2012-13	14-1	6-0	8-1
2013-14	8-8	5-2	3-6
2014-15	12-6	7-2	5-4
2015-16	15-1	6-1	9-0
2016-17	14-2	7-0	7-2
2017-18	11-3	5-0	6-3
2018-19	11-5	6-1	5-4
2019-20	8-4	4-0	4-4
Totals	107-34	54-8	53-26

CURRENT PRO CANES (23)

NBA (3)

Name	Letter Years	Team
Bruce Brown, Jr.	2016-18	Detroit Pistons
Dewan Hernandez	2016-18	Toronto Raptors (two-way contract)
Lonnie Walker IV	2017-18	San Antonio Spurs

NFL (1)

Name	Letter Years	l eam
Jimmy Graham	2005-09	Green Bay Pac

NBA G League (4)

Name	Letter Years	Team
Anthony Lawrence II	2015-19	Northern Arizona Suns
Sheldon Mac	2014-16	Canton Charge
Davon Reed	2015-18	Sioux Falls Skyforce
Angel Rodriguez	2014-16	Rio Grande Valley Vipers

International (15)

iliterilational (13)			
Name	Letter Years	Team	Country
Brian Asbury	2005-09	Naturtex-SZTE-Szedeak	Hungary
Rion Brown	2010-14	Panathinaikos BC OPAP	Greece
Ivan Cruz Uceda	2014-16	RETAbet Bilbao Basket	Spain
Guillermo Diaz	2003-06	Plateados de Fresnillo	Mexico
Julian Gamble	2008-11; 12-13	Virtus Pallacanestro Bologna	Italy
Malcolm Grant	2009-12	BC Pieno Žvaigždės	Lithuania
Gary Hamilton	2002-06	Saga Ballooners	Japan
Ebuka Izundu	2015-19	Real Betis	Spain
Tonye Jekiri	2012-16	ASVEL	France
DeQuan Jones	2008-12	Pallacanestro Trieste	Italy
Kenny Kadji	2011-13	Movistar Estudiantes	Spain
Anthony King	2003-08	Keravnos Strovolou B.C.	Cyprus
Shane Larkin	2011-13	Anadolu Efes	Turkey
Trey McKinney Jones	2011-13	Telekom Baskets Bonn	Germany
Kamari Murphy	2015-17	SC Rasta Vechta	Germany

TOP TOTALS

On Dec. 21, Hurricanes set program records in both 3-pointers made and attempted in their 91-60 victory over Coppin State at the Watsco Center. Miami went 18-of-38 from long range in the triumph, good for a stellar 47.4 shooting percentage.

PRIME PROGRAM

Through Jim Larrañaga's first eight seasons at Miami (2011-19), the Hurricanes had the fifth-most victories (175) of any team in the ACC for that full stretch. In addition, Miami matched Duke for the third-most road victories (47) and had the fourth-most wins away from home (97) of any such program. In ACC play only, the Hurricanes tied for the fourth-most victories (80) and registered the fourth-most road triumphs (31).

SHORT BENCH

With Deng Gak out for the remainder of the 2019-20 campaign, Miami has only nine available scholarship players. The Hurricanes had just eight to start 2018-19 and then played with only seven in the final 24 games, following Gak's previous injury. The last time Miami used double-digit scholarship players in the same game was Dec. 23, 2017, against New Mexico State in the Diamond Head Classic semifiinals in Honolulu. Miami has had just seven scholarship players twice this season, while it had only six in another.

MAJOR MINUTES

In Miami's OT victory at Clemson (12/31), four Hurricanes played 40-plus minutes. It marked the first time since Miami joined the ACC that a quartet of Hurricanes reached that mark and the first time even three did so since Jan. 3, 2015, in an 89-80 2OT loss at third-ranked Virginia. DJ Vasiljevic played a then-career-high 43 minutes, Chris Lykes logged a then-career-high-tying 41 minutes, Kameron McGusty posted a then-season-best 41 minutes and Sam Waardenburg notched a career-high 40 minutes.

Vasiljevic and Waardenburg played all 40 minutes in Miami's victory over Pittsburgh (1/12). Before that, the last time even one Hurricane played a full game was McClellan's 50 minutes of action on Jan. 3, 2015. Two Hurricanes–Vasiljevic and Harlond Beverly–repeated the feat Feb. 5, 2020, in a setback versus NC State.

From the final 7:51 of the first half at No. 13/11 Louisville (1/7) through the full 40 minutes against Pittsburgh (1/12) and the first 5:54 versus NC State (1/15), Vasiljevic played 73 minutes and 45 seconds of consecutive action. In the contests against the Panthers and Wolfpack, he also became the first Hurricane to log 79 minutes in a two-game, non-OT stretch since Shane Larkin did so March 16-17, 2013, against NC State and North Carolina in Miami's ACC Tournament semifinal and championship wins.

Miami again had four players go 40-plus minutes in its 3OT win at Virginia Tech (2/19), as Keith Stone (47), D.I. Vasilievic (44) and Isaigh Wong (42) all

Tech (2/19), as Keith Stone (47), DJ Vasiljevic (44) and Isaiah Wong (42) all set career highs and Kameron McGusty (44) tied his top mark.

WELCOME TO THE CLUB

Two Hurricanes have eclipsed 1,000 points during the 2019-20 season. DJ Vasiljevic did so in Miami's 78-77 triumph over Temple Dec. 17 in Brooklyn, N.Y., while Chris Lykes did so Dec. 31 in the win at Clemson. They are the 40th and 41st quadruple-digit scorers in program history, including the ninth and 10th to reach 1,000 in Jim Larrañaga's nine-year tenure. Lykes is the 26th Hurricane to hit that mark in fewer than four seasons.

STANDING ALONE

Miami was home to the ACC's only candidate for the Senior CLASS Award in both men's (DJ Vasiljevic) and women's basketball (Beatrice Mompremier).

BALLIN' ABROAD

Former Miami star Shane Larkin set the EuroLeague scoring record (49) on 11/29/19 on just 19 shots (10-of-12 on 3-pointers) in Anadolu Efes' 103-75 win over FC Bayern Munich. He also owns the EuroLeague title game scoring record (29), set 5/19/19 in Anadolu Efes' 91-83 loss to CSKA Moscow. In addition, he holds the EuroLeague record for most points in a Final Four (59), as he tallied 30 in his team's 92-73 semifinal win over Lokomotiv Kuban Krasnodar two days before posting 29 in the championship, both in Spain.

TRACKING VASILJEVIC

Below is DJ Vasiljevic's place on several Miami/ACC career leaderboards, as well as the all-time record-holder and those he is closing in on catching.

3-Pointers Nank 1T20. T20. T22. T22.	Made by an ACC Player Name JJ Redick, DU Bobby Hurley, DU Malcolm Delaney, VT DJ Vasiljevic, UM Joe Harris, VA	Years 2002-06 1989-93 2007-11 2016-pres . 2010-14	Total 457 264 264 262 262
3-Pointers I	Made		
Rank	Name	Years	Total
1. 2.	Jack McClinton Steven Edwards	2006-09	286 265
3.	DJ Vasiljevic	1992-96 2016-pres .	262
3-Pointers A	Attempted		
Rank	Name	Years	Total
1.	Steven Edwards	1992-96	766
2. 3.	Darius Rice DJ Vasiljevic	2000-04 2016-pres.	755 709
2 Doint Don	•	•	
Rank	centage (min. 75 3PA) Name	Years	Total
1.	Jack McClinton	2006-09	.440 (286-650)
15.	Doug Elliott	1989-91	.370 (50-135)
16.	Levertis Williams	1987-89	.36956 (68-184)
17.	DJ Vasiljevic	2016-pres.	.36953 (262-709)
ACC-Only S	Scoring		
Rank	Name	Years	Total
1.	Jack McClinton	2006-09	888 (18.7)
4.	Chris Lykes	2017-pres.	705 (14.4)
5.	DJ Vasiljevic	2016-pres.	634 (8.9)
	-Pointers Made		
Rank	Name	Years	Total
1.	Jack McClinton	2006-09	150
2.	DJ Vasiljevic	2016-pres.	132
	-Pointers Attempted	Value	Tatal
Rank	Name D. I. Vaciliovia	Years	Total
1. 2.	DJ Vasiljevic Jack McClinton	2016-pres. 2006-09	403 357
			001
	-Point Percentage (min		Total
Rank 1.	Name Kenny Kadji	Years 2011-13	Total .437 (52-119)
12.	Rion Brown	2010-14	.3357 (91-271)
	DJ Vasiljevic	2016-pres.	.328 (132-403)
ACC-Only N	linutes Played		
Rank	Name	Years	Total (Avg.)
1.	Durand Scott	2009-13	2,155 (32.7)
3.	Anthony Lawrence II	2015-19	1,835 (25.8)
4.	DJ Vasiljevic	2016-pres.	1,832 (25.8)

NEW AT THE U

Miami has three scholarship freshmen on the roster in Harlond Beverly (No. 54 in 247Sports' Composite rankings), Anthony Walker (No. 225) and Isaiah Wong (No. 79). The group placed No. 30 nationally in 247Sports' Composite rankings, including third among three-player classes and sixth in the ACC.

TRACKING LYKES

Below is Chris Lykes' place on several Miami career leaderboards, as well as the all-time record-holder and those he is closing in on catching.

ACC-Only S	corina		
Rank	Name	Years	Total (Avg.)
1.	Jack McClinton	2006-09	888 (18.7)
3.	Davon Reed	2013-17	752 (10.4)
J. 4 .	Chris Lykes	2017-pres.	705 (10.4)
4.	Cillis Lykes	2011-pres.	703 (14.4)
ACC-Only F	ield Goals Made		
Rank	Name	Years	Total
1.	Durand Scott	2009-13	293
4.	Dwayne Collins	2006-10	236
5.	Chris Lykes	2017-pres.	229
	•	•	
ACC-Only F	ree Throws Made		
Rank	Name	Years	Total
T1.	Jack McClinton	2006-09	170
T1.	Durand Scott	2009-13	170
3.	Chris Lykes	2017-pres.	157
400 O.L. F	There A (((
-	ree Throws Attempted	V	T 4 1
Rank	Name	Years	Total
1.	Dwayne Collins	2006-10	249
2.	Durand Scott	2009-13	224
3.	Chris Lykes	2017-pres.	197
ACC Only E	ree Throw Percentage	/min 1 ETM nor con	201
-	· ·		•
Rank	Name	Years	Total
Rank 1.	Name Jack McClinton	Years 2006-09	Total .904 (170-188)
Rank 17.	Name Jack McClinton Davon Reed	Years 2006-09 2013-17	Total .904 (170-188) .805 (128-159)
Rank 1. 7. 8.	Name Jack McClinton Davon Reed Malcolm Grant	Years 2006-09 2013-17 2009-12	Total .904 (170-188) .805 (128-159) .804 (82-102)
Rank 17. 8. 9.	Name Jack McClinton Davon Reed Malcolm Grant Chris Lykes	Years 2006-09 2013-17 2009-12 2017-pres .	Total .904 (170-188) .805 (128-159) .804 (82-102) .797 (157-197)
Rank 1. 7. 8.	Name Jack McClinton Davon Reed Malcolm Grant	Years 2006-09 2013-17 2009-12	Total .904 (170-188) .805 (128-159) .804 (82-102)
Rank 17. 8. 9.	Name Jack McClinton Davon Reed Malcolm Grant Chris Lykes Lance Hurdle	Years 2006-09 2013-17 2009-12 2017-pres .	Total .904 (170-188) .805 (128-159) .804 (82-102) .797 (157-197)
Rank 17. 8. 9. 10. ACC-Only 3.	Name Jack McClinton Davon Reed Malcolm Grant Chris Lykes	Years 2006-09 2013-17 2009-12 2017-pres .	Total .904 (170-188) .805 (128-159) .804 (82-102) .797 (157-197)
Rank 17. 8. 9.	Name Jack McClinton Davon Reed Malcolm Grant Chris Lykes Lance Hurdle	Years 2006-09 2013-17 2009-12 2017-pres . 2007-09	Total .904 (170-188) .805 (128-159) .804 (82-102) .797 (157-197) .786 (77-98)
Rank 17. 8. 9. 10. ACC-Only 3. Rank 1.	Name Jack McClinton Davon Reed Malcolm Grant Chris Lykes Lance Hurdle -Pointers Made Name Jack McClinton	Years 2006-09 2013-17 2009-12 2017-pres. 2007-09 Years 2006-09	Total .904 (170-188) .805 (128-159) .804 (82-102) .797 (157-197) .786 (77-98) Total 170
Rank 17. 8. 9. 10. ACC-Only 3. Rank	Name Jack McClinton Davon Reed Malcolm Grant Chris Lykes Lance Hurdle -Pointers Made Name	Years 2006-09 2013-17 2009-12 2017-pres . 2007-09	Total .904 (170-188) .805 (128-159) .804 (82-102) .797 (157-197) .786 (77-98)
Rank 17. 8. 9. 10. ACC-Only 3. Rank 16. 7.	Name Jack McClinton Davon Reed Malcolm Grant Chris Lykes Lance Hurdle -Pointers Made Name Jack McClinton Rion Brown Chris Lykes	Years 2006-09 2013-17 2009-12 2017-pres. 2007-09 Years 2006-09 2010-14	Total .904 (170-188) .805 (128-159) .804 (82-102) .797 (157-197) .786 (77-98) Total 170 91
Rank 17. 8. 9. 10. ACC-Only 3. Rank 16. 7. ACC-Only 3.	Name Jack McClinton Davon Reed Malcolm Grant Chris Lykes Lance Hurdle Pointers Made Name Jack McClinton Rion Brown Chris Lykes Pointers Attempted	Years 2006-09 2013-17 2009-12 2017-pres. 2007-09 Years 2006-09 2010-14 2017-pres.	Total .904 (170-188) .805 (128-159) .804 (82-102) .797 (157-197) .786 (77-98) Total 170 91 90
Rank 17. 8. 9. 10. ACC-Only 3. Rank 16. 7. ACC-Only 3. Rank	Name Jack McClinton Davon Reed Malcolm Grant Chris Lykes Lance Hurdle Pointers Made Name Jack McClinton Rion Brown Chris Lykes Pointers Attempted Name	Years 2006-09 2013-17 2009-12 2017-pres. 2007-09 Years 2006-09 2010-14 2017-pres.	Total .904 (170-188) .805 (128-159) .804 (82-102) .797 (157-197) .786 (77-98) Total 170 91 90
Rank 17. 8. 9. 10. ACC-Only 3. Rank 16. 7. ACC-Only 3. Rank 16.	Name Jack McClinton Davon Reed Malcolm Grant Chris Lykes Lance Hurdle -Pointers Made Name Jack McClinton Rion Brown Chris Lykes -Pointers Attempted Name Jack McClinton	Years 2006-09 2013-17 2009-12 2017-pres. 2007-09 Years 2006-09 2010-14 2017-pres.	Total .904 (170-188) .805 (128-159) .804 (82-102) .797 (157-197) .786 (77-98) Total 170 91 90 Total 357
Rank 17. 8. 9. 10. ACC-Only 3. Rank 16. 7. ACC-Only 3. Rank 14.	Name Jack McClinton Davon Reed Malcolm Grant Chris Lykes Lance Hurdle -Pointers Made Name Jack McClinton Rion Brown Chris Lykes -Pointers Attempted Name Jack McClinton Malcolm Grant	Years 2006-09 2013-17 2009-12 2017-pres. 2007-09 Years 2006-09 2010-14 2017-pres. Years 2006-09 2010-12	Total .904 (170-188) .805 (128-159) .804 (82-102) .797 (157-197) .786 (77-98) Total 170 91 90 Total 357 285
Rank 17. 8. 9. 10. ACC-Only 3- Rank 16. 7. ACC-Only 3- Rank 14. 75.	Name Jack McClinton Davon Reed Malcolm Grant Chris Lykes Lance Hurdle -Pointers Made Name Jack McClinton Rion Brown Chris Lykes -Pointers Attempted Name Jack McClinton Malcolm Grant Chris Lykes	Years 2006-09 2013-17 2009-12 2017-pres. 2007-09 Years 2006-09 2010-14 2017-pres. Years 2006-09 2009-12 2017-pres.	Total .904 (170-188) .805 (128-159) .804 (82-102) .797 (157-197) .786 (77-98) Total 170 91 90 Total 357 285 271
Rank 17. 8. 9. 10. ACC-Only 3. Rank 16. 7. ACC-Only 3. Rank 14.	Name Jack McClinton Davon Reed Malcolm Grant Chris Lykes Lance Hurdle -Pointers Made Name Jack McClinton Rion Brown Chris Lykes -Pointers Attempted Name Jack McClinton Malcolm Grant	Years 2006-09 2013-17 2009-12 2017-pres. 2007-09 Years 2006-09 2010-14 2017-pres. Years 2006-09 2010-12	Total .904 (170-188) .805 (128-159) .804 (82-102) .797 (157-197) .786 (77-98) Total 170 91 90 Total 357 285
Rank 17. 8. 9. 10. ACC-Only 3- Rank 16. 7. ACC-Only 3- Rank 14. 75. T5.	Name Jack McClinton Davon Reed Malcolm Grant Chris Lykes Lance Hurdle -Pointers Made Name Jack McClinton Rion Brown Chris Lykes -Pointers Attempted Name Jack McClinton Malcolm Grant Chris Lykes Rion Brown	Years 2006-09 2013-17 2009-12 2017-pres. 2007-09 Years 2006-09 2010-14 2017-pres. Years 2006-09 2009-12 2017-pres.	Total .904 (170-188) .805 (128-159) .804 (82-102) .797 (157-197) .786 (77-98) Total 170 91 90 Total 357 285 271
Rank 17. 8. 9. 10. ACC-Only 3. Rank 16. 7. ACC-Only 3. Rank 14. 75. T5.	Name Jack McClinton Davon Reed Malcolm Grant Chris Lykes Lance Hurdle -Pointers Made Name Jack McClinton Rion Brown Chris Lykes -Pointers Attempted Name Jack McClinton Malcolm Grant Chris Lykes Rion Brown	Years 2006-09 2013-17 2009-12 2017-pres. 2007-09 Years 2006-09 2010-14 2017-pres. Years 2006-09 2009-12 2017-pres. 2010-14	Total .904 (170-188) .805 (128-159) .804 (82-102) .797 (157-197) .786 (77-98) Total 170 91 90 Total 357 285 271 271
Rank 17. 8. 9. 10. ACC-Only 3. Rank 16. 7. ACC-Only 3. Rank 14. 75. T5. ACC-Only A Rank	Name Jack McClinton Davon Reed Malcolm Grant Chris Lykes Lance Hurdle -Pointers Made Name Jack McClinton Rion Brown Chris Lykes -Pointers Attempted Name Jack McClinton Malcolm Grant Chris Lykes Rion Brown ssists Name	Years 2006-09 2013-17 2009-12 2017-pres. 2007-09 Years 2006-09 2010-14 2017-pres. Years 2006-09 2009-12 2017-pres. 2010-14 Years	Total .904 (170-188) .805 (128-159) .804 (82-102) .797 (157-197) .786 (77-98) Total 170 91 90 Total 357 285 271 271
Rank 17. 8. 9. 10. ACC-Only 3. Rank 16. 7. ACC-Only 3. Rank 14. 75. T5.	Name Jack McClinton Davon Reed Malcolm Grant Chris Lykes Lance Hurdle -Pointers Made Name Jack McClinton Rion Brown Chris Lykes -Pointers Attempted Name Jack McClinton Malcolm Grant Chris Lykes Rion Brown	Years 2006-09 2013-17 2009-12 2017-pres. 2007-09 Years 2006-09 2010-14 2017-pres. Years 2006-09 2009-12 2017-pres. 2010-14	Total .904 (170-188) .805 (128-159) .804 (82-102) .797 (157-197) .786 (77-98) Total 170 91 90 Total 357 285 271 271

WELCOME TO THE U

2017-pres.

Chris Lykes

5.

The Hurricanes inked one recruit, Matt Cross, during the early signing period in November. A 6-foot-6, 225-pound forward from Beverly, Mass., Cross attends Brewster Academy in Wolfeboro, N.H., the alma mater of Miami freshman Anthony Walker. The consensus four-star recruit is No. 84 in the 247Sports Composite rankings. Cross chose Miami over schools such as Butler, Florida, Indiana, Iowa and Texas A&M.

143 (2.9)

10 COMMITMENTS OF MIAMI BASKETBALL

Prior to each practice, 10 poster boards are placed on the baseline, each featuring one commitment of Miami basketball. The 10 are as follows:

- ~ We will set our defense every time.
- ~ We will pressure the man with the ball.
- ~ We will pack the lane to prevent penetration.
- ~ We will contest all shots, hands high. Without fouling.
- ~ We will block out, rebound and run.
- ~ We will run for layups and open threes.
- ~ We will share the ball.
- ~ We will penetrate the defense.
- ~ We will create good shots both inside and outside.
- ~ We will attack the offensive boards.

PERFECTION

The Miami men's basketball team posted its first perfect Graduate Success Rate (GSR) in 2018 and then repeated the feat in 2019. The Hurricanes' 100 score was 12 points above the national average in 2019 (88) and 13 above it in 2018 (87). In addition, University of Miami studentathletes as a whole tallied a 92 in 2019, the top mark of any DI school in Florida and tied for No. 20 of all Football Bowl Subdivision (FBS) schools.

HURRICANES GO ABROAD

Miami went on a 10-day, eight-night foreign tour to Italy this past summer. From Aug. 9-18, the Hurricanes spent time sightseeing and exploring in Rome, Florence and Como, while also stopping in cities such as Lucca and Pisa. The team went 3-0 on the court during the trip, winning by an average of 18.0 points per game. DJ Vasiljevic led Miami in scoring (16.3), while Sam Waardenburg paced Miami in rebounding (10.0), Kameron McGusty did so in assists (4.3) and Chris Lykes did so in steals (3.0).

COACHING CONTINUITY

Miami's three assistant coaches are in the 35th combined season working for Jim Larrañaga. Associate head coach Chris Caputo is in his 18th year (nine at Miami, nine at George Mason), Bill Courtney is in his 10th (one at Miami, eight at George Mason, one at Bowling Green) and Adam Fisher is in his seventh (all at Miami). That is the second-highest total in the ACC, behind only the 40-year tally from North Carolina's three assistants. Florida State (31) is the lone other ACC school at the three-decade mark.

PRESEASON PICK

Chris Lykes earned 2019-20 Preseason Second Team All-ACC accolades. He is the fourth ACC preseason honoree in program history, joining fellow guards Jack McClinton (2008-09), Malcolm Grant (2011-12) and Bruce Brown, Jr., (2017-18) on the list.

ATTENDANCE INCREASE

Miami has sold over 5,400 season tickets at the Watsco Center in each of the past four years, fulling selling out the season ticket allotment in three of them (noted with asterisks). The 22,962 season tickets sold over the last four years (2015-19) is good for a 95.9 percent increase over the 11,724 sold in Coach L's first four seasons (2011-15).

2018-19: 5,461 **2017-18:** 5,986* **2016-17:** 5,965* **2015-16:** 5,550* **2014-15:** 3,427 **2013-14:** 3,674 **2012-13:** 2,372 **2011-12:** 2,251

COACHING COORDINATORS

Jim Larrañaga's assistant coaching staff is set up in a coordinator system. Associate head coach Chris Captuo, in his ninth year with the Hurricanes, is the defensive coordinator. Adam Fisher, in his seventh season at Miami (fifth as a coach) is the offensive coordinator. Bill Courtney, in his first year with the Hurricanes, handles the scout for every opponent.

ACC POLL

Miami was picked to finish ninth in the ACC this year, two positions above where it finished the 2018-19 season. Below is the predicted order of finish with each team's point total and number of first-place votes.

- 1. Duke (1564, 51)
- 2. North Carolina (1493, 19)
- 3. Louisville (1448, 29)
- 4. Virginia (1405, 12)
- 5. Florida State (1157)
- 6. NC State (1038)
- 7. Notre Dame (915)
- 8. Syracuse (910)
- 9. Miami (768)
- 10. Pittsburgh (577)
- 11. Clemson (564)
- 12. Georgia Tech (437)
- 13. Boston College (382)
- 14. Virginia Tech (334)
- 15. Wake Forest (328)

20-GAME SLATE

This season, 2019-20, is the first of the 20-game ACC schedule. Miami still has the same two primary rivals (Florida State and Virginia Tech) it plays twice each year, while its other repeats are Duke, Louisville, NC State and Pittsburgh. Four of those six were picked top-six in the ACC preseason poll, including two in the top three. Next year, in 2020-21, the Hurricanes' repeat foes will be Boston College, Clemson, Florida State, North Carolina, Notre Dame and Virginia Tech.

FAMILIAR FACES

Associate head coach Chris Caputo is in his 18th year on Jim Larrañaga's coaching staff, dating back to 2002-03 at George Mason. Only three assistants in the ACC have worked for their current head coach longer: North Carolina's Steve Robinson (25), Florida State's Stan Jones (23) and Notre Dame's Rod Balanis (20). In addition, Caputo and Larrañaga are both New York natives and graduates of Archbishop Molloy High School, where they played for the legendary Jack Curran. The only other DI staffs in the country with two coaches who attended the same high school are East Tennessee State, Southern Illinois and St. Mary's. The Salukis, with brothers Bryan and Brendan Mullins, are the lone other team with the head coach a part of the duo.

VICTORIOUS AT VT

On 2/19, in the first 3OT game in

program history and first by any teams in ACC play since 12/20/03, Miami won, 102-95, at Virginia Tech. In regulation, the Hurricanes trailed by seven with 4:26 before Isaiah Wong went on a personal 11-2 run to put Miami ahead by two with 1:39 to go. They trailed by three in the closing seconds before a three-point play by Kameron McGusty with 5.0 on the clock sent the game to OT. Miami trailed by four in the final minute of that session, but Wong hit shots with 51 ticks and six ticks on the clock to force another session. He made another shot with 16 seconds remaining in 2OT to force the final frame, in which Miami posted a 12-5 margin. Wong logged a 27-point, 12-rebound outing, setting career highs in both, to become the first Miami freshman with a double-double since Bruce Brown, Jr., on 12/22/16. He went 14-of-14 at the line to also become the first DI freshman with 25plus points, 10-plus boards and 10-plus made free throws without a miss in the past 10 seasons and the first Power Five player with 27-plus points, 12-plus rebounds and 14-plus made free throws since USC junior Nikola Vucevic did so on 12/29/10. Miami had three 20-point scorers for the first time since 1/25/09 and logged 100-plus points against a DI team for the third time since 2000, including the first versus an ACC foe. Wong's 14-of-14 mark from the stripe tied the second-best total in program history and matched the best ledger in the ACC this season. The Hurricanes hit their first 25 free throws and did not miss until 3OT, finshing 29-of-32 (90.6 percent) for their thirdbest tally ever in an ACC game with 20-plus attempts. Miami also grabbed 55 rebounds to set the top mark in the league this season and tie the program record in an ACC contest. Keith Stone, who logged his first double-double. had a career-high 18 boards to set the Miami record for an ACC contest and tie for the second-most by any ACC player in a game this season.

HALL CALL

In 2020, Johnny Hemsley (1996-00) will become the 22nd Miami men's basketball player in the UM Sports Hall of Fame, joining a group that includes standouts such as Rick Barry, James Jones and John Salmons.

QUICK FACTS

UNIVERSITY INFORMATION	
Location	Coral Gables, Fla.
Enrollment	17,840
Founded	1925
Nickname	Hurricanes
Colors	Orange (PMS 1665), Green (PMS 3435) and White
President	Dr. Julio Frenk
Director of Athletics	Blake James
Faculty Athletics Representative	Dr. Marvin Dawkins
Conference	Atlantic Coast Conference (joined in 2004)
Arena / Capacity	Watsco Center / 7,972
Ticket Office Phone	1-800-GO-CANES
Press Row Phone	305 - 284-2111
Website	HurricaneSports.com
Mailing Address	5821 San Amaro Drive, Coral Gables, FL 33146
COACHING STAFF	
Head Coach	Jim Larrañaga (Providence, 1971)
Record at Miami	189-110, 86-73 ACC (ninth season)
Career Record	659-444 (36th season)
Associate Head Coach	Chris Caputo (Westfield State [Mass.] '02, ninth season)
Assistant Coach	Bill Courtney (Bucknell '92, first season)
Assistant Coach	Adam Fisher (Penn State '06, seventh season, fifth as AC)
Director of Basketball Operations	Lamont Franklin (UNC Wilmington '97, third season)
Associate Director of Basketball Opera	
Athletic Trainer	Cory Kaplan (Florida '14, first season)
Strength & Conditioning Coach	Phil Baier (Springfield [Mass.] '13, first season)

PROGRAM INFORMATION

Tirst Year of Basketball 1926-27 (no team from 1971-72 to 1984-8													
2018-19 Overall Record Home / Away / Neutral ACC Record / Finish Letter Winners Returning / Los Starters Returning / Lost Newcomers	it		6		14-18 0-10 / 3-3 13 / T-11th 6 / 6 2 / 3 extransfer)								
RETURNING STARTERS	CL	POS	PPG	RPG	APG								
Chris Lykes Dejan "DJ" Vasiljevic	Jr. Sr.	G G	16.2 11.8	2.7 4.5	3.2 1.2								
KEY LOSSES (5.0+ PPG)		POS	PPG	RPG	APG								
Ebuka Izundu (graduation) Anthony Lawrence II (graduation) Zach Johnson (graduation))	C G G	10.9 12.6 11.8	8.3 6.7 2.8	1.0 3.1 2.4								
RETURNING NUMBERS		AVG/NUM	1	PCT									
Points Rebounds (excludes team rebou Assists Blocks Steals Starts	nds)	34.3 11.8 5.7 0.7 2.6 69 of 160		.478 .387 .443 .220 .387 .431									
NEWCOMERS		POS	HT	WT	CL								
Harlond Beverly Nysier Brooks (redshirting) Filippos Gkogkos (walk-on) Kameron McGusty (redshirted la Keith Stone Anthony Walker	st year)	G C G F F	6-4 6-11 6-3 6-5 6-8 6-9	170 240 190 192 253 210	Fr. Sr. Fr. RJr. RSr. Fr.								
Isaiah Wong		G	6-3	170	Fr.								

ELITE EIGHT SEASONS

In his first eight seasons, Jim Larrañaga has led Miami to 20 more wins (175) than it had in any prior eight-year stretch (155 from 1958-66). The six 20-win campaigns in Coach L's tenure are over half of the program's previous total (11) and match the full prior total since the reberth (1985-86). Miami's four NCAA Tournament trips under Larrañaga are two shy of its previous total and one short of its prior postreberth total. The Hurricanes' six postseason trips under Coach L are one shy of their record for an eightyear stretch (seven from 1994-02 and 2010-18), the latter of which features Coach L's first seven years.

2011-12: 20-13 (9-7 ACC; T4th); NIT Second Round 2012-13: 29-7 (15-3 ACC; 1st), NCAA Tournament Sweet 16

2013-14: 17-16 (7-11 ACC; 10th), no postseason 2014-15: 25-13 (10-8 ACC; T6th), NIT Final

2015-16: 27-8 (13-5 ACC; T2nd), NCAA Tournament Sweet 16 2016-17: 21-12 (10-8; T7th), NCAA Tournament First Round 2017-18: 22-10 (11-7; T3rd), NCAA Tournament First Round 2018-19: 14-18 (5-13 ACC; T11th), no postseason

WINNINGEST COACHES OF ALL-TIME

Minim	um 10 head coac	hing seasons in Division I	
		areer victories are listed; Coaches in bold are still ac	tive
List ind	cludes games pla	yed through Feb. 26, 2020	
	Name	Schools	Wins
1.	•	Army West Point, Duke	1,155
2.	Jim Boeheim	Syracuse	961
3.	Jim Calhoun	Northeastern, UConn, St. Joseph (CT)	913
4.	Bob Knight	Army West Point, Indiana, Texas Tech	902
5.	Roy Williams	Kansas, North Carolina	882
6.	Bob Huggins Dean Smith	Walsh (OH), Akron, Cincinnati, Kansas St., West Virginia North Carolina	879
8.	Adolph Rupp	Kentucky (2x)	876
9.	Jim Phelan	Mount St. Mary's	830
10.		Stony Brook, Villanova, UNLV, Cleveland St., Keiser (FL)	
11.	Eddie Sutton	Creighton, Arkansas, Kentucky, Oklahoma St., San Francisco	
12.	Rick Byrd	Maryville (TN), Lincoln Memorial, Belmont	805
13.	Lefty Driesell	Davidson, Maryland, James Madison, Georgia State	
14.	Lute Olson	Long Beach State, Iowa, Arizona	781
15.	Lou Henson	Hardin-Simmons (TX), New Mexico St. (2x), Illinois	779
16.	Cliff Ellis	South Alabama, Clemson, Auburn, Coastal Carolina	
17.	Bo Ryan	Wisconsin-Platteville, Milwaukee, Wisconsin	762
18.	Ed Diddle	Western Kentucky	759
19.	Henry Iba	Northwest Missouri State, Colorado, Oklahoma State	
20.	John Beilein	six schools	753
21.	Phog Allen	Baker (KS) (2x), Kansas (3x), Haskell (KS), Central Missouri	
22.	John Chaney	Cheyney (PA), Temple	741
23.	John Calipari	UMass, Memphis, Kentucky	731
24.	Norm Stewart	Northern Iowa, Missouri	729
26	Jerry Tarkanian	Long Beach State, UNLV, Fresno State	729
26. 27.	Ray Meyer Jerry Slocum	DePaul Nyack (NY), Geneva (PA), Gannon (PA), Youngstown St.	724
28.	Don Haskins	UTEP	719
29 .	Rick Barnes	George Mason, Providence, Clemson, Texas, Tennessee	
30.	Bill Self	Oral Roberts, Tulsa, Illinois, Kansas	705
31.	Larry Hunter	Wittenberg, Ohio, Western Carolina	702
32.	•	Montana, Stanford, California	677
33.	Denny Crum	Louisville	675
34.	Gary Williams	American, Boston College, Ohio State, Maryland	668
35.	Dana Altman	Marshall, Kansas State, Creighton, Oregon	666
36.	John Wooden	Indiana State, UCLA	664
37.	Jim Larrañaga	American Int'l (MA), Bowling Green, George Mason, Miami	659
38.	Ralph Miller	Wichita State, Iowa, Oregon State	657
39.	Lon Kruger	six schools (currently at Oklahoma)	656
40.	Tom Penders	seven schools	649
41.	Gene Bartow	six schools	647
46	Rick Pitino	Hawai'i, Boston U., Providence, Kentucky, Louisville	
43.	Billy Tubbs	Southwestern (TX), Lamar (2x), Oklahoma, TCU	641
44	Homer Drew	Bethel (IN), Indiana-South Bend, Valparaiso	640
45.		Montana Tech, Washington St. Oklahoma, Indiana, Houston	
17		Pacific Lutheran (WA), Washington St., Washington	
47. 48.	Hugh Durham	Florida State, Georgia, Jacksonville Oakland	633
46. 49.	Greg Kampe Tom Izzo	Michigan State	628 626
50.	Norm Sloan	Presbyterian, The Citadel, Florida (2x), NC State	624
51.	Tubby Smith	seven schools (currently at High Point)	622
52.	Stew Morrill	Montana, Colorado State, Utah State	620
53.	Ben Braun	Siena Heights (MI), Eastern Michigan, California, Rice	
54.	Steve Alford	six schools (currently at Nevada)	606

ATHLETICS COMMUNICATIONS

Associate Director of Communications (MBB Primary) Phone Email Twitter Communications Assistant (MBB Co-Secondary) Phone / Email

Communications Assistant (MBB Co-Secondary)

Phone / Email Twitter

Instagram Facebook

Coach Larrañaga & Blake James Twitter

Alex Schwartz C: 609-802-3674 / O: 305-284-3249 alexschwartz@miami.edu @AlexJSchwartz Ashleigh Young C: 786-423-1320 / ashleigh.young@miami.edu Kevin Ivany C: 305-389-6612 / ksi9@miami.edu @CanesHoops | @MiamiHurricanes @CanesHoops | @Miami Hurricanes /CanesHoops | /MiamiHurricanes @CanesCoachL | @CanesAllAccess



HEAD COACH JIM LARRAÑAGA

NINTH SEASON AT MIAMI | 36TH SEASON OVERALL

Alma Mater: Providence, 1971 | Hometown: Bronx, N.Y.

LARRAÑAGA'S CAREER

1971-76	Davidson Assistant Coach
1976-77	Geronemo BC Player/Coach
1977-79	American Int'l Head Coach
1979-86	Virginia Assistant Coach
1986-97	Bowling Green Head Coach
1997-2011	George Mason Head Coach
2011-pres.	Miami Head Coach

EDUCATION

Archbishop Molloy High School, 1967 Providence College, 1971 (B.A. Economics)

NCAA APPEARANCES

1999 - George Mason - First Round
2001 - George Mason - First Round
2006 - George Mason - Final Four
2008 - George Mason - First Round
2011 - George Mason - Second Round
2013 - Miami - Sweet 16
2016 - Miami - Sweet 16
2017 - Miami - First Round
2018 - Miami - First Round

NIT APPEARANCES

1990 - Bowling Green - First Round
1991 - Bowling Green - First Round
1997 - Bowling Green - First Round
2002 - George Mason - Opening Round
2004 - George Mason - Round of 16
2009 - George Mason - First Round
2012 - Miami - Round of 16
2015 - Miami - Final

CIT APPEARANCES

2010 - George Mason - First Round

PLAYING CAREER

Archbishop Molloy High School, 1963-67 Providence College, 1968-71 1971 NBA Draft sixth-round pick (Detroit) Geronemo BC (Belgium), 1976-77

NATIONAL COACHING HONORS

Associated Press - 2013 Naismith - 2013 Rupp - 2013 USBWA Henry Iba - 2013 Clair Bee - 2006

REGION COACHING HONORS

USBWA District IV - 2016, 2013 (2x) NABC All-District II - 2013

CONFERENCE COACHING HONORS

ACC - 2016, 2013 (2x) CAA - 2011, 1999 (2x) MAC - 1997

TEAM SUCCESS

18 postseason appearances (six at Miami) Nine NCAA Tournament beths (four at Miami) Eight NIT appearances (two at Miami) 12 20-win campaigns (six at Miami) 21 10-win conference seasons (six at Miami) In his eight seasons at the University of Miami, head coach Jim Larrañaga has led the Hurricanes to four NCAA Tournament appearances, including two trips to the Sweet 16, and won the 2013 ACC regular-season and tournament titles. He has been named the Associated Press, Naismith, USBWA and Henry Iba National Coach of the Year, twice was both the ACC and USBWA District Coach of the Year and was the 2013 NABC District Coach of the Year.

School	Years	Overall	Conf.
American International	1977-79 (2)	27-26	n/a
Bowling Green	1986-97 (11)	170-144	101-85
George Mason	1997-2011 (14)	273-164	165-79
Miami	2011-pres. (9)	189-110	86-73
Overall	36	659-444	352-237

Larrañaga has posted three 25-win seasons at UM – the only Miami coach to do so – and five in his career. He also has recorded six 20-win campaigns at Miami and 12 in his career. In conference action, the Canes have won nine or more league games in six of eight seasons, while prior to Larrañaga's arrival, Miami had never won more than eight ACC games in a season. Larrañaga has helped the Canes to 18 postseason victories, including four in the NCAA Tournament (three appearances), nine in the ACC Tournament (eight) and five in the NIT (two).

Miami's 47 total road wins in the past seven seasons are tied for the third-most among league teams and in that time the Canes are tied for fourth in conference wins (80), fourth in ACC road victories (31) and fifth in ACC home victories (49). In the six years prior to Larrañaga's arrival, when the ACC had only 12 teams, Miami was tied for ninth in ACC victories (36) and won just 10 total ACC road games.

Miami has seen unprecedented fan interest in the program under Larrañaga. For the third straight season in 2017-18, Miami sold out its season-ticket allotment at the Watsco Center. The 2015-16 season marked the first time in Miami Hurricanes' history that any team sold out of season tickets.

Miami played in its fourth NCAA Tournament in the past six years in 2017-18, claiming a No. 6 seed in the South Region. The Hurricanes tied for third in the ACC and finished the season with a 22-10 mark, including an 11-7 record in conference play. The Canes were nationally ranked for 15 weeks, reaching as high as No. 6 in the polls.

Freshman Lonnie Walker IV was named Honorable Mention All-ACC, becoming the first freshman all-conference honoree in program history. He also was named to the ACC All-Freshman Team. Miami earned road wins over then-No. 12 Minnesota and then-No. 9 North Carolina, the fourth straight year and the sixth time in Larrañaga's seven seasons that the Canes defeated two or more top-15 teams.

The 2015-16 Hurricanes played their way into the NCAA Tournament's Sweet 16 for the second time in four seasons, and just the third time in school history.

In 2012-13, Larrañaga helped Miami to a No. 2 national ranking by both the AP and USA TODAY and a No. 2 seed in the NCAA tournament. At the time, he was the 10th coach in the last 10 years to lead two top-10 programs, as Miami was No. 2 on Feb. 18, 2013, and George Mason was No. 8 in the final Top 25 poll in 2006.

Individually, Shane Larkin earned the ACC Player of the Year and Lute Olson National Player of the Year awards, as well as All-American status and finalist nods for the Bob Cousy, John Wooden and James Naismith player of the year honors before declaring early for the 2013 NBA Draft. Larkin was also the ACC Tournament MVP, on the ACC All-Defensive Team and a Defensive All-American. Durand Scott was the ACC Defensive Player of the Year.

Larrañaga came to Miami after serving as the head coach at George Mason for 14 seasons. He guided the program to five NCAA Tournament appearances (1999, 2001, 2006, 2008, 2011), including an unprecedented run to the 2006 Final Four that captured the nation's attention, as the Patriots defeated Michigan State, North Carolina, Wichita State and UConn along the way. Following that run, Larrañaga was selected the 2006 Clair Bee National Coach of the Year.

Larrañaga built the George Mason program

WINNINGEST ACTIVE COACHES AT MAJOR SCHOOLS (600+ VICTORIES)

Rank	Name	School	Wins						
1.	Mike Krzyzewski	Duke	1,155						
2.	Jim Boeheim	Syracuse	962						
3.	Roy Williams	North Carolina	882						
4.	Bob Huggins	West Virginia	879						
5.	Cliff Ellis	Coastal Carolina	778						
6.	John Calipari	Kentucky	731						
7.	Rick Barnes	Tennessee	707						
8.	Bill Self	Kansas	705						
9.	Dana Altman	Oregon	666						
10.	Jim Larrañaga	Miami	659						
11.	Lon Kruger	Oklahoma	656						
12.	Kelvin Sampson	Houston	637						
13.	Greg Kampe	Oakland	628						
14.	Tom Izzo	Michigan State	626						
15.	Tubby Smith	High Point	622						
16.	Steve Alford	Nevada	606						
List includes games played through Feb. 26, 2020									

into a perennial contender in the highly-regarded Colonial Athletic Association, winning more games than any other coach in program and conference history (273) en route to three conference titles (1999, 2001, 2008).

In 2006, Larrañaga became the first coach at a mid-major school to take his team to the Final Four in 27 years and earned the CAA's first NCAA tournament at-large berth in 20 years. Along the way, he led Mason to a school record in wins, its first-ever national ranking, its first-ever appearance in the Top 10 and its first wins over Top 10 teams.

Larrañaga served as the head coach at Bowling Green for 11 seasons (1986-1997) and at Division II American International for two seasons (1977-79).

At Bowling Green, he made an immediate impact in his first season. In 1986-87, the Falcons were the nation's most improved team under a first-year head coach that took over a program with a losing record, posting a 15-14 record for an eight-game improvement over the previous season. Larrañaga went on to record a 170-144 mark in 11 years at Bowling Green, earning 1997 Mid-American Conference Coach of the Year honors after leading Bowling Green to a 22-10 record, a conference regular season co-championship and a berth in the NIT. The 22 victories were the most by a Bowling Green team in 47 years and the 13 conference wins were the second- highest total in BGSU history.

Larrañaga's 170 victories at Bowling Green ranked second all-time on the Falcons' coaching list and he was only the second coach to record consecutive postseason appearances. Larrañaga led his squad to NIT berths in 1990 (18-11) and again in 1991 (17-13), the first time the Falcons enjoyed back-to-back postseason appearances since the early '60s. Bowling Green won better than 60 percent of its games in Larrañaga's last four years, recording a 70-44 mark during that stretch. The Falcons finished fourth or better in the MAC in five of Larrañaga's 11 seasons and he is among the winningest coaches in MAC history.

Larrañaga received his first head coaching position in 1977 when he was named to the post at American International, a Division II program in Springfield, Mass. Taking over a team that had suffered through five consecutive losing seasons prior to his arrival, Larrañaga turned AIC into a winning program in his first year and compiled a 28-25 mark in two seasons.

Larrañaga's first coaching opportunity came at Davidson College from 1971-76, serving as an assistant coach to Terry Holland. Davidson captured three Southern Conference regular-season championships and an NIT berth in his five years there, and he compiled a 47-12 record doubling as the freshman team coach. In 1976, he left Davidson and spent one season as player-coach for the Geronemo Basketball Club in Belgium.

After his two-year stint at American International, Larrañaga was reunited with Holland at the University of Virginia in April 1979. An assistant coach under Holland at UVA for seven seasons from 1979-86, he helped the Cavaliers reach the NCAA Final Four

on two occasions (1981 and 1984), finish in the top five of the AP and UPI polls and average more than 24 victories per season. The Cavaliers were 169-62, won three regular-season Atlantic Coast Conference championships and made four NCAA Tournament appearances in that span. Virginia also made a pair of NIT appearances.

NOTABLE NBA PLAYERS COACHED

Name School Lee Blanks Virginia Frank Booker **Bowling Green** Bruce Brown, Jr. Miami Rick Carlisle Virginia Antonio Daniels **Bowling Green** Dewan Hernandez Miami DeQuan Jones Miami Jeff Jones Virginia Virginia Andrew Kennedy Jeff Lamp Virginia Shane Larkin Miami Lewis Latimore Virginia Sheldon Mac Miami Trey McKinney Jones Miami Jason Miskiri George Mason Olden Polynice Virginia Lee Raker Virginia Davon Reed Miami Ralph Sampson Virginia Tom Sheehey Virginia **Bowling Green** Clinton Venable Lonnie Walker IV Miami Othell Wilson Virginia

winning the NIT Championship in 1980. Larrañaga was on the staff during the careers of three-time National Player of the Year Ralph Sampson and NBA first-round draft choice Olden Polynice.

A 1971 graduate of Providence College with a degree in economics, Larrañaga was a four-year letterman for the Friars. As the team captain in his senior season, he led Providence to a 20-8 record and an NIT appearance. He graduated as the school's fifth all-time leading scorer with 1,258 points and was selected in the sixth round of the draft by the Detroit Pistons of the National Basketball Association. He was the team's top scorer as a sophomore and junior and was named New England's Division I Sophomore of the Year in 1969. He was inducted into the Providence College Hall of Fame in 1991.

Larrañaga and his wife, Liz, have two sons and four grandchildren. Their son, Jay, played for his father at Bowling Green, was the head coach of the NBDL's Erie Bayhawks and is now an assistant coach with the Boston Celtics. Jon was a member of his father's George Mason teams from 1999-2003, earning first team Academic All-America honors for NCAA Division I-AAA schools.

		Overall	Conf.		Post-
Year	School	W-L	W-L	Finish	Season
1977-78	American Int'l	14-13			
1978-79	American Int'l	13-13			
1986-87	Bowling Green	15-14	10-6	3	
1987-88	Bowling Green	12-16	7-9	t-5	
1988-89	Bowling Green	13-15	6-10	t-6	
1989-90	Bowling Green	18-11	9-7	t-3	NIT 0-1
1990-91	Bowling Green	17-13	9-7	t-4	NIT 0-1
1991-92	Bowling Green	14-15	8-8	5	
1992-93	Bowling Green	11-16	8-10	t-6	
1993-94	Bowling Green	18-10	12-6	t-2	
1994-95	Bowling Green	16-11	10-8	t-5	
1995-96	Bowling Green	14-13	9-9	t-6	
1996-97	Bowling Green	22-10	13-5	t-1	NIT 0-1
1997-98	George Mason	9-18	6-10	6	
1998-99	George Mason	19-11	13-3	1	NCAA 0-1
1999-2000	George Mason	19-11	12-4	t-1	
2000-01	George Mason	18-12	11-5	3	NCAA 0-1
2001-02	George Mason	19-10	13-5	2	NIT 0-1
2002-03	George Mason	16-12	11-7	4	
2003-04	George Mason	23-10	12-6	3	NIT 2-1
2004-05	George Mason	16-13	10-8	6	
2005-06	George Mason	27-8	15-3	t-1	NCAA 4-1
2006-07	George Mason	18-15	9-9	5	
2007-08	George Mason	23-11	12-6	2	NCAA 0-1
2008-09	George Mason	22-11	13-5	2	NIT 0-1
2009-10	George Mason	17-15	12-6	4	CIT 0-1
2010-11	George Mason	27-7	16-2	1	NCAA 1-1
2011-12	Miami	20-13	9-7	t-4	NIT 1-1
2012-13	Miami	29-7	15-3	1	NCAA 2-1
2013-14	Miami	17-16	7-11	10	
2014-15	Miami	25-13	10-8	t-6	NIT 4-1
2015-16	Miami	27-8	13-5	t-2	NCAA 2-1
2016-17	Miami	21-12	10-8	t-7	NCAA 0-1
2017-18	Miami	22-10	11-7	t-3	NCAA 0-1
2018-19	Miami	14-18	5-13	t-11	
2019-20	Miami	14-13	6-11		
	Overall	659-444	352-2	37	16-18

STUDENT-ATHLETE HONORS

AT MIAMI

One All-American One USBWA District IV selection One Basketball Times All-District honoree One ACC Player of the Year One ACC Defensive Player of the Year One ACC Skip Prosser Award winner One ACC Tournament MVP Two ACC All-Rookie Team selections Three NABC Honors Court designees Four Preseason All-ACC Team choices Five ACC All-Defensive Team honorees Five ACC Rookies of the Week Six ACC All-Tournament picks Seven ACC Players of the Week Eight NBA players (five drafted) 15 All-ACC Team selections

PRIOR TO MIAMI

Two All-Americans
Two MAC Freshman of the Year honorees
Three Dean Ehlers Award winners
Four MAC All-Freshman Team picks
Eight CAA All-Rookie Team choices
Nine CAA All-Defensive Team picks
12 All-MAC Team selections
28 All-CAA Team designees





HARLOND BEVERLY

Freshman | Guard | 6-4 | 186

Detroit, Mich. | Montverde Academy (Fla.)

- 20-Point Games: One (one in 2019-20) - 10-Point Games: Nine (all in 2019-20) - Five-Assist Games: Four (all in 2019-20)
- Size, skill and versatility give Miami the flexibility to play him at multiple positions on both offense and defense
- Brings a genuine, youthful enthusiam to the team and is fun for everyone to be around and play basketball with
- Logged 15 points on 6-of-11 shooting at UCF (11/12) in the first road game of his college career
- One of two players at the Charleston Classic to attempt six-plus free throws and make all of them, along with UConn's Christian Vital
- With six assists against Coppin State (12/21), became the first Miami freshman to tally at least five in a game since Chris Lykes did so against Pittsburgh on 1/31/18
- Limited to three minutes at No. 13/11 Louisville (1/7) due to upper back spasms
- Earned his first collegiate start at North Carolina (1/25) in place of the injured Chris Lykes
- In his first home start, scored six points in the final 42 seconds to help Miami to a win over Virginia Tech (1/28), tied his career highs in assists (six) and steals (three), plus set a new top mark in ACC points (13)
- Logged 20 points on 7-of-12 shooting in 40 minutes of action against NC State (2/5), becoming the first Miami freshman to tally 20 points in a game since 1/27/18 when Lonnie Walker IV had 23 versus Florida
- Became the fifth Miami true freshmen-then-11th total showing-with a 20-point game in the program's ACC era (2004-05 to present), joining Lonnie Walker IV (three), Bruce Brown, Jr., (three), Durand Scott (three) and Dwayne Collins (one)
- Including redshirt freshmen, was the seventh-then-13th total performance-rookie to post a 20-point game since Miami joined the ACC, as Deandre Burnett (one) and Reggie Johnson (one) also did so
- Stuffed the stat sheet in the win over Boston College (2/12), posting nine points, a career-high seven rebounds and career-high-tying six assists, while making all of his shots from the floor and the line

High School: Graduated from Montverde Academy (Fla.) ... Consensus four-star recruit ... Tabbed as the No. 42 recruit nationally by Rivals, including ninth among shooting guards ... Ranked No. 69 in the country by 247Sports and No. 55 by ESPN ... Averaged 14.0 points per game in his lone year at Montverde, aiding the team to a 22-3 record and a No. 4 spot in the USA TODAY Super 25 Expert Rankings ... Scored a team-high 23 points in the GEICO Nationals semifinals against national champion IMG Academy ... Led

2019-20 Opposition	Р	R	Λ
Louisville	9	1	2
Florida Atlantic	14	3	4
at UCF	15	1	4
Quinnipiac	10	3	3
vs. Missouri State	6	1	1
vs. Florida	2	2	1
vs. UConn	7	3	3
at Illinois	2	0	0
Alabama A&M	12	4	3
vs. Temple	6	0	1
Coppin State	3	4	6
at Clemson	3	3	1
Duke	6	1	1
at Louisville	2	0	0
Pittsburgh	6	1	5
at NC State	6	0	0
Florida State	8	3	3
at Duke	0	2	3
at North Carolina	9	3	2
Virginia Tech	13	4	6
at Pittsburgh	11	5	2
NC State	20	3	3
at Florida State	14	2	1
Boston College	9	7	6
Wake Forest	2	2	3
at Virginia Tech	0	1	2
at Notre Dame	12	6	3
at Georgia Tech	-	-	-
Virginia	-	-	-
Syracuse	-	-	-

BEVERLY CAREER / SEASON HIGHS									
Points									
Career	20 vs NC State 2/5/20								

Season: 20, vs. NC State, 2/5/20 ACC: 20, vs. NC State, 2/5/20

Rebounds

Career: 7, vs. Boston College, 2/12/20 Season: 7, vs. Boston College, 2/12/20 7, vs. Boston College, 2/12/20

Career: 6*, vs. Boston College, 2/12/20 Season: 6*, vs. Boston College, 2/12/20 6*, vs. Boston College, 2/12/20

Steals

Career: 3*, vs. Virginia Tech, 1/28/20 Season: 3*, vs. Virginia Tech, 1/28/20 3*, vs. Virginia Tech, 1/28/20

Blocked Shots

Career: 2, vs. Pittsburgh, 1/12/20 Season: 2, vs. Pittsburgh, 1/12/20 ACC: 2, vs. Pittsburgh, 1/12/20 Field Goals Made

Career: 7, vs. NC State, 2/5/20 Season: 7, vs. NC State, 2/5/20 ACC: 7, vs. NC State, 2/5/20

Field Goal Attempts

Career: 13*, at Florida State, 2/8/20 Season: 13*, at Florida State, 2/8/20 ACC: 13, at Florida State, 2/8/20

Free Throws Made

Career: 8, at Florida State, 2/8/20 Season: 8, at Florida State, 2/8/20 ACC: 8, at Florida State, 2/8/20

Free Throw Attempts

Career: 10, at Florida State, 2/8/20 Season: 10, at Florida State, 2/8/20 10, at Florida State, 2/8/20

3-Point Field Goals Made

Career: 2*, vs. Quinnipiac, 11/16/19 Season: 2*, vs. Quinnipiac, 11/16/19 ACC: 1*, vs. Boston College, 2/12/20
3-Point Field Goal Attempts

Career: 7, at Pittsburgh, 2/2/20 Season: 7, at Pittsburgh, 2/2/20 7, at Pittsburgh, 2/2/20

Minutes

Career: 40, vs. NC State, 2/5/20 Season: 40, vs. NC State, 2/5/20 40, vs. NC State, 2/5/20

* Recorded more than once with most recent listed

Southfield Christian (Mich.) to the Class D state championship during his junior season, tallying 23 points, seven rebounds, four assists, eight blocks and six steals in the title game ... Earned Associated Press Class D Player of the Year honors after averaging 16 points, six rebounds, six assists and three steals per game ... Helped his team to the Class D semifinals as a sophomore .. Attended University of Detroit Jesuit as a freshman and scored 51 points in a junior varsity game... Former Montverde basketball players include RJ Barrett, Jordan Caroline, Joel Embiid, Dakari Johnson, Luc Richard Mbah a Moute, D'Angelo Russell and Ben Simmons.

Personal: Full name is Harlond Terrill Beverly ... Goes by "H" ... Born May 31, 2001 ... Parents are Clayton and Rebecca Holmes ... Father works for an energy company and mother works in a senior citizen community ... Has a younger sister, Madison ... Majoring in finance ... Favorite athlete is CJ McCollum ... Best sports memory is playing in the 2019 GEICO Nationals ... Committed to Miami over Georgia, Indiana, Kansas and Michigan State.

CAREER STATISTICS				Total			3-Po	3-Point Fr			Free Throws Rebou			Rebounds					Scoring							
	Year	GP	GS	Min	Avg	FG	FGA	Pct	FG	FGA	Pct	FT	FTA	Pct	Off	Def	Tot	Avg	PF	FO	Ast	TO	Blk	Stl	Pts	Avg
	2019-20	27	5	562	20.8	77	186	.414	14	55	.255	39	51	.765	10	55	65	2.4	46	0	69	66	5	20	207	7.7
	TOTAL	27	5	562	20.8	77	186	.414	14	55	.255	39	51	.765	10	55	65	2.4	46	0	69	66	5	20	207	7.7





Nysier Brooks

SENIOR | CENTER | 6-11 | 245



Philadelphia, Pa. | Cincinnati | Advanced Prep International (Texas)

- 10-Point Games: 14 (13 in 2018-19 at Cincinnati)
- 10-Rebound Games: Six (six in 2018-19 at Cincinnati)
- As big and strong as he is, his greatest attribute is his ability to communicate and make teammates/team better
- Expected to help elevate the Hurricanes on a national level once eligible
- Played against current Miami teammate Keith Stone on 12/9/18 when Brooks was at Cincinnati and Stone was at Florida

As a Junior at Cincinnati (2018-19): Started all 35 games, averaging 8.1 points, 6.3 rebounds and 1.5 blocks in 22.9 minutes ... Ranked among the AAC leaders in blocks (third at 1.5), offensive rebounds (fourth at 2.7) and rebounds (11th at 6.3) ... Posted three double-doubles ... Led the Bearcats in rebounds in 15 games ... Recorded at least two blocks in 17 games ... Scored 17 points on 5-of-8 shooting from the field and 7-of-8 shooting from the free throw line with eight rebounds against South Carolina State (12/22) ... Matched a career high, scoring 17 points on 6-of-8 shooting against UConn (1/12) ... Matched a career high with five blocks against Wichita State (2/17) ... Grabbed a careerhigh 12 rebounds against SMU (2/27) and Memphis (3/2) ... Tallied 16 points on 6-of-8 shooting with six rebounds and two blocks against Houston (3/10) ... Scored a team-high 13 points to go with a game-high nine rebounds against Wichita State (3/16) in the semifinals of the AAC Tournament ... Aided the Bearcats to a 28-7 (14-4 AAC) finish, including

winning the AAC Tournament and reaching the NCAA Tournament.

2018-19 (at Cinc	inna	fi)	
Opposition (at office	P	") R	Α
Ohio State	7	6	0
North Carolina Central	5	7	1
Milwaukee	12	10	0
Western Michigan	15	10	1
vs. George Mason	3	3	0
vs. Ole Miss	4	4	1
Arkansas-Pine Bluff	6	3	0
at UNLV	9	4	0
Northern Kentucky	10	2	0
Xavier	4	4	0
at Mississippi State	9	8	0
UCLA	14	6	3
South Carolina State	17	8	0
Tulane	0	2	1
at East Carolina	15	5	0
at Tulsa	2	4	1
UConn	17	6	1
USF	10	6	1
at Wichita State	8	10	0
Tulsa	8	7	0
at Temple	2	6	0
SMU	10	5	1
at Memphis	0	5	1
at Houston	7	10	0
Wichita State	3	6	0
UCF	9	7	0
at UConn	4	5	0
at SMU	8	12	0
Memphis	13	12	0
at UCF	2	3	0
Houston	16	6	1
vs. SMU	7	8	1
vs. Wichita State	13	9	0
vs. Houston	2	7	0
vs. lowa	11	5	0

2017-18 (at Cin				2016-17 (at Cil		(I)	
Opposition `	Р	R	<u>A</u>	Opposition `	Р	R	,
Savannah State	3	7	0	Brown	1	1	
Western Carolina	4	8	2	Albany	1	1	
Coppin State	2	2	1	vs. Rhode Island	1	0	
vs. Buffalo	2	2	0	vs. Penn State	0	1	
vs. Richmond	2	1	0	Samford	10	4	
vs. Wyoming	2	2	0	Lipscomb	5	0	
Alabama State	9	1	0	at Iowa State	2	4	
at Xavier	0	0	0	Bowling Green	6	1	
vs. Florida	2	2	0	at Butler	0	0	
Mississippi State	0	1	0	Texas Southern	6	2	
at UCLA	2	1	0	Farleigh Dickinson	8	3	
Arkansas-Pine Bluff	7	1	0	Marshall	2	0	
Cleveland State	8	2	1	at Temple	0	2	
Memphis	6	3	0	Tulane	5	1	
at Temple	2	7	0	at Houston	0	1	
SMU	0	2	0	SMU	0	0	
at USF	6	2	0	at East Carolina	2	4	
at UCF	2	0	0	Temple	2	1	
East Carolina	8	5	1	at Tulane	0	3	
Temple	0	2	0	Xavier	4	3	
at Memphis	0	2	0	USF	-	-	
Houston	6	0	0	at Tulsa	-	-	
at UConn	0	0	0	UConn	-	-	
UCF	3	6	0	UCF	8	1	
at SMU	4	5	1	at SMU	0	0	
at Houston	0	5	0	at USF	1	1	
Wichita State	0	0	0	Tulsa	3	2	
UConn	2	3	1	Memphis	4	2	
Tulsa	0	0	0	at UCF	2	1	
at Tulane	4	3	0	Houston	0	2	
at Wichita State	0	3	0	at UConn	0	0	
vs. SMU	6	1	0	vs. Tulsa	0	3	
vs. Memphis	0	0	0	at UConn	3	5	
vs. Houston	0	1	0	vs. SMU	0	2	
vs. Georgia State	0	1	1	vs. Kansas State	1	1	
vs. Nevada	-	-	-	vs. UCLA	2	1	

ı	DIOWII			0	
	Albany	1	1	1	
	vs. Rhode Island	1	0	0	
	vs. Penn State	0	1	0	
	Samford	10	4	0	
	Lipscomb	5	0	0	
	at Iowa State	2	4	0	
	Bowling Green	6	1	0	
	at Butler	0	0	0	
	Texas Southern	6	2	0	
	Farleigh Dickinson	8	3	0	
	Marshall	2	0	0	
	at Temple	0	2	0	
	Tulane	5	1	0	
	at Houston	0	1	0	
	SMU	0	0	0	
	at East Carolina	2	4	0	
	Temple	2	1	0	
	at Tulane	0	3	1	
	Xavier	4	3	0	
	USF	-	-	-	
	at Tulsa	-	-	-	
	UConn	-	-	-	
	UCF	8	1	0	
	at SMU	0	0	0	
	at USF	1	1	0	
	Tulsa	3	2	0	
	Memphis	4	2	0	
	at UCF	2	1	0	
	Houston	0	2	0	
	at UConn	0	0	0	
	vs. Tulsa	0	3	0	
	at UConn	3	5	0	
	vs. SMU	0	2	0	
	vs. Kansas State	1	1	0	
	vs. UCLA	2	1	0	

BROOKS CAREER / SEASON HIGHS (Recorded at University of Cincinnati)

Career: 17*, vs. UConn, 1/13/19

Season: N/A N/A Rebounds

Career: 12*, vs. Memphis, 3/3/19

Season: N/A Assists

3, vs. UCLA, 12/20/18 Career:

Season: N/A ACC: N/A Steals

Career: 3, at Tulsa, 1/10/19

Season: N/A ACC:

Blocked Shots Career: 5, vs. Wichita State, 2/17/19

Season: N/A N/A ACC: Field Goals Made

Career: 6*, vs. Houston, 3/10/19

Season: N/A N/A Field Goal Attempts

Career: 12, at SMU, 2/27/19

Season: N/A ACC: N/A
Free Throws Made

Career: 7, vs. South Carolina State, 12/22/18

Season: N/A ACC: N/A

Free Throw Attempts Career: 9, at East Carolina, 1/5/19

Season: N/A

3-Point Field Goals Made

Career: N/A Season: N/A

3-Point Field Goal Attempts

Career: N/A Season: N/A ACC:

Minutes

Career: 36[^], vs. Houston, 3/17/19

Season: N/A ACC:

* Recorded more than once with most recent listed ^ AAC Tournament

Tournament High School: Graduated from Advanced Prep International (API) in Dallas ... Tabbed as a three-star prospect by 247Sports. ESPN and Rivals ... Considered the No. 207 recruit nationally by 247Sports, as well as No. 213 on its composite list ... Averaged eight points, eight rebounds and two blocks in his lone year at API, helping the team go 34-7 and win the league title ... Helped the team finish No. 24 in the USA TODAY Super 25 Expert Rankings, alongside teammate Terrance Ferguson, the No. 21 pick in the 2017 NBA Draft ... Attended Life Center Academy (N.J.) as a

As a Sophomore at Cincinnati (2017-18): Started two of 35 games played, averaging 2.6 points, 2.3 rebounds and 0.6 blocks in 9.7 minutes .

Pulled down three or more rebounds in 11 games ... Recorded at least one block in 10 conference games ... Blocked two shots each at No. 21

Xavier (12/2), at USF (1/13) and at Wichita State (3/4) ... Scored a season-high nine points on 3-of-3 shooting from the field in 13 minutes against

Alabama State (11/27) ... Netted eight points on 4-of-5 shooting with two rebounds, a block and a steal in 12 minutes against Cleveland State (12/21) ... Tallied eight points with five rebounds in 11 minutes against ECU (1/20) ... Made his first collegiate start, pulling down a season-best

eight rebounds with four points and two assists in 12 minutes against Western Carolina (11/13) ... Grabbed a team-high seven rebounds at Temple

As a Freshman at Cincinnati (2016-17): Played in 33 games as a reserve, averaging 2.4 points, 1.6 rebounds and 0.7 blocks in 8.5 minutes

... Scored 10 points on 4-of-5 shooting with four rebounds and three blocks against Samford (11/23) ... Had eight points with three rebounds

against Fairleigh Dickinson (12/17) ... Recorded a season-best five blocks with four rebounds at East Carolina (1/15) ... Tallied eight points in a

season-high 16 minutes against USF (1/29) ... Grabbed a season-high five rebounds at UConn (3/5) ... Earned the Legion of Excellence award

for the highest GPA (3.5) on the men's basketball team ... Cincinnati finished 30-6 (16-2 AAC) and advanced to the second round of the NCAA

(1/4) ... Helped the Bearcats go 31-5 (16-2 AAC), sweep the AAC championships and make the NCAA Tournament Round of 32.

junior, tallying 12 points and eight rebounds per game while playing for the No. 1 pick in the 1989 NBA Draft, Pervis Ellison ... Went to Archbishop Carroll (Pa.) as a sophomore and Imhotep Charter (Pa.) as a freshman, claiming the Class AAA state title at the latter.

Personal: Full name is Nysier Ta-Jhon Brooks ... Goes by Nas ... First name is pronounced Nah-SEER... Born Dec. 5, 1996 ... Parents are John Walter Mitchell and Monique Brooks ... Guardian is James Johns ... Has 10 siblings (two older sisters, three younger sisters and five younger brothers) ... Majoring in criminology with a minor in sociology ... Career goal is to be a children's psychologist ... Enjoys giving back to the youth in his community ... Made the Dean's List in two of his three years at Cincinnati ... Favorite athlete is Russell Westbrook because of his activity on the court and determination to be the best ... Best sports memory is getting a late-game stop at Wichita State in 2018 to clinch the AAC regular season title with the Bearcats ... Chose Miami because he felt it would help him get better on and off the court, as well as allow him to build a resume and gain the tools he needs for the workplace when he is done with basketball ... Committed to Miami over Baylor, Georgia, LSU, Texas Tech, UCLA, Virginia Tech and West Virginia.

CAREER	STAT	ISTIC	cs		Total			3-Po	int		Free	Throws	5		Rebo	ounds							Sco	ring	
Year	GP	GS	Min	Avg	FG	FGA	Pct	FG	FGA	Pct	FT	FTA	Pct	Off	Def	Tot	Avg	PF	FO	Ast	TO	Blk	Stl	Pts	Avg
2016-17*	33	0	279	8.5	28	53	.528	0	0	.000	23	40	.575	20	33	53	1.6	55	1	2	19	22	4	79	2.4
2017-18*	35	2	340	9.7	38	77	.494	0	0	.000	16	29	.552	32	49	81	2.3	54	0	8	22	20	12	92	2.6
2018-19*	35	35	802	22.9	99	185	.535	0	0	.000	84	133	.632	94	127	221	6.3	114	6	14	31	51	13	282	8.1
2019-20																									
TOTAL	103	37	1421	13.8	165	315	.524	0	0	.000	123	202	.609	146	355	501	4.9	223	7	24	72	93	29	453	4.4
* - at Univ	ersit/	y of C	Cincinn	ati																					



DENG GAK

REDSHIRT SOPHOMORE | FORWARD | 6-10 | 222

Sydney, Australia | Blair Academy (N.J.)

- Suffered a season-ending injury to his right knee in practice the week before the Illinois (12/2) game and will miss the remainder of the 2019-20 season
- Missed the final 24 games of the 2018-19 season due to a serious left knee injury that needed surgery
- Height and length are exactly what Miami needs to protect the rim when the defense breaks down
- Offensive game is steadily improving
- Played against his brother, Gorjok, a redshirt junior center, in a competitive game for the first time in his life when Miami met Florida (11/22) in the Charleston Classic

As a Redshirt Freshman (2018-19): Played in eight games, including making one start ... Suffered season-

ending left knee injury on Dec. 1 against Yale ... Played at least 11 minutes

off the bench in each of his eight games ... Recorded six rebounds and three blocks in 14 minutes of action in his Miami debut against Lehigh (11/9) ... Scored first college points in win over Stephen F. Austin (11/13) ... Made first college start against Yale (12/1), scored five points in season-high 19 minutes.

As a Freshman (2017-18): Redshirted and did not compete.

High School: 2017 Jordan Brand Classic Regional Team ... Ranked No. 91 nationally by ESPN, including No. 16 among power forwards and first in New Jersey ... Joined current Hurricane Dejan Vasilievic on the Australian U19 team, averaging 4.0 points, 4.1 rebounds and 0.7 blocks for the Emus at the 2015 FIBA World Championship ... Played high school basketball at Australia's Centre of Excellence before attending Blair Academy in New Jersey ... Other Blair grads include NBA players Luol Deng, Charlie Villanueva and Royal Ivey ... Played on the AAU circuit for the PSA Cardinals ... Pangos All-American Camp Top 30 Cream of the Crop Game ... A long shot blocker who protects the rim with his

7-foot-5-inch wingspan ... A versatile big man who can run the floor and hit the mid-range jump shot ... Chose Miami over Connecticut, Florida and Kansas.

Personal: Born in Cairo and moved to Australia at three months old ... Of Dinka descent ... Older brother, Gorjok, plays basketball at Florida ... Moved to New Jersey in the fall of 2015 to begin his career at Blair Academy ... Majoring in sociology with a minor in sport administration.

CAREER	STAT	TISTI	cs		Tota			3-Pc	int		Free	Throws	;		Rebo	ounds							Sco	ring	
Year	GP	GS	Min	Avg	FG	FGA	Pct	FG	FGA	Pct	FT	FTA	Pct	Off	Def	Tot	Avg	PF	FO	Ast	TO	Blk	Stl	Pts	Avg
2017-18	DN	P																							
2018-19	8	1	117	14.6	8	24	.333	0	1	.000	4	10	.400	16	17	33	4.1	15	0	5	3	9	1	20	2.5
2019-20	7	0	84	12.0	5	8	.625	0	0	.000	2	6	.333	4	10	14	2.0	7	0	1	2	4	4	12	1.7
TOTAL	15	1	201	13.4	13	32	.406	0	1	.000	6	16	.375	20	27	47	3.1	22	0	6	5	13	5	32	2.1

2019-20 2018-19 Opposition Louisville Florida Atlantic at UCF Opposition Bethune-Cookman vs. La Salle
vs. Fresno State
vs. Seton Hall
Rutgers
vs. Yale
at Penn
Houston Bantist Quinnipiac vs. Missouri State vs. Florida vs. UConn at Illinois Alabama A&M Houston Baptist vs. Temple Coppin State at Clemson Duke Florida Atlantic Campbell NC State at Louisville at Louisville Pittsburgh at NC State at Florida State Wake Forest North Carolina Florida State at Duke at Syracuse at North Carolina Virginia Tech Florida State Virginia Tech at Pittsburgh at Virginia NC State at Florida State Boston College Notre Dame at North Carolina Clemson at Boston College Wake Forest at Virginia Tech at Notre Dame at Georgia Tech Georgia Tech at Wake Forest at Duke Pittsburgh at Virginia Tech vs. Wake Forest vs. Virginia Tech

GAK CAREER / SEASON HIGHS Career: 5~, vs. Yale, 12/1/18 Season: 4~*, vs. Florida, 11/22/19 ACC: 2, vs. Louisville, 11/5/19 Rebounds Career: 7~, vs. La Salle, 11/25/18 Season: 4, vs. Quinnipiac, 11/16/19 2, vs. Louisville, 11/5/19 Assists Career: 1~*, vs. UConn, 11/24/19 Season: 1~, vs. UConn, 11/24/19 N/Á Steals Career: 2, vs. Louisville, 11/5/19 Season: 2, vs. Louisville, 11/5/19

2, vs. Louisville, 11/5/19 Blocked Shots Career: 3, vs. Lehigh, 11/9/18 Season: 2*, vs. Quinnipiac, 11/16/19 ACC: 2, vs. Louisville, 11/5/19

Field Goals Made Career: 2~*, vs. Florida, 11/22/19 Season: 2~*, vs. Florida, 11/22/19 N/A ACC:

Field Goal Attempts Career: 6, vs. Stephen F. Austin, 1/13/18 Season: 3, vs. Quinnipiac, 11/16/19

ACC: N/A Free Throws Made

Career: 3~, vs. Yale, 12/1/18 Season: 2, at UCF, 11/12/19 ACC: N/A

Free Throw Attempts Career: 4~, vs. Yale, 12/1/18 Season: 3, at UCF, 11/12/19 1, vs. Louisville, 11/5/19 3-Point Field Goals Made

Career: N/A Season: N/A

3-Point Field Goal Attempts Career: 1, vs. Lehigh, 11/9/18

Season: N/A ACC: N/A Minutes

Career: 20~, vs. UConn, 11/24/19 Season: 20~, vs. UConn, 11/24/19 12, vs. Louisville, 11/5/19

^{*} Recorded more than once with most recent listed

[~] Regular season game at neutral site





FILIPPOS GKOGKOS

#13

FRESHMAN | GUARD | 6-3 | 193

Athens, Greece | International School of Bucharest (Romania)

- A brilliant student who has added an energetic personality to the team
- Solid shooter and ball-handler
- After playing five total minutes in the first 18 games of his career, saw six minutes of action at North Carolina (1/25)

High School: Graduated from the International School of Bucharest in Romania ... Played for Ka Sam Basketball Club ... Aided his team to a third-place finish in the Romanian Basketball Federation tournament in 2019 ... Ranked as a top-five player in the league after averaging 23 points, 12 rebounds and four assists per game ... Helped his team finish second in 2018 after tallying 20 points, 11 boards and five assists per contest ... Finished in fourth place in Romania in 2017 and took second in 2016 ... Competed in national and international fencing tournaments, including winning the Romanian U16 title in 2017 and U17 crown in 2018, as well as the Greek U20 championship in 2018 ... High school prefect and high honors receipt for his academic success.

2019-20 Opposition	P	R	Λ
Louisville			<u>A</u>
Florida Atlantic	-	-	-
at UCF	-	-	-
	0	0	0
Quinnipiac vs. Missouri State	U	U	U
vs. Missouri State vs. Florida	-	-	-
vs. UConn	-	-	-
at Illinois	-	-	-
Alahama A&M	-	-	-
	-	-	-
vs. Temple Coppin State	0	2	0
at Clemson	U	2	U
Duke	-	-	-
at Louisville	-	-	-
	-	-	-
Pittsburgh	0	0	0
at NC State Florida State	U	U	U
	0	0	0
at Duke	0	0	0
at North Carolina	U	U	U
Virginia Tech	-	-	-
at Pittsburgh	-	-	-
NC State	0	1	0
at Florida State	0	0	0
Boston College Wake Forest	U	U	U
	-	-	-
at Virginia Tech	-	-	-
at Notre Dame	-	-	-
at Georgia Tech	-	-	-
Virginia	-	-	-
Syracuse	-	-	-

Personal: Full name is Filippos Gkogkos ... Name is pronounced Fill-EEP-Ose GO-Gose ... Goes by Filip ... Born June 16, 2001 ... Parents are Anargyros Gkogkos and Theano Milla ... Father is a business executive and mother owns a company ... Has an older brother, Alexandros ... Intends to major in finance ... Favorite athlete is LeBron James because of his athletic ability, accomplishments, community involvement and personality ... Best sports memory is winning the Romanian national title in 2015, the year before starting high school ... Chose Miami because of its great business school, receiving an academic scholarship and the opportunities the University provides ... Also considered attending Drexel, Hofstra, North Carolina and San Diego.

_	
	GKOGKOS CAREER / SEASON HIGHS
<u> </u>	Points
-	Career: N/A
-	Season: N/A
0	ACC: N/A
-	Rebounds
-	Career: 2, vs. Coppin State, 12/21/19
-	Season: 2, vs. Coppin State, 12/21/19
-	ACC: 1, at Florida State, 2/8/20
0	Assists
-	Career: N/A
-	Season: N/A
0	ACC: N/A
-	Steals
0	Career: 1, at North Carolina, 1/25/20
0	Season: 1, at North Carolina, 1/25/20
-	ACC: 1, at North Carolina, 1/25/20
0	Blocked Shots
0	Career: N/A
-	Season: N/A
-	ACC: N/A Field Goals Made
-	Career: N/A
-	Season: N/A
-	ACC: N/A
_	Field Goal Attempts
	Career: 2, at North Carolina, 1/25/20
	Season: 2, at North Carolina, 1/25/20
	ACC: 2, at North Carolina, 1/25/20
	Free Throws Made
	Career: N/A
	Season: N/A
lla	ACC: N/A
or	Free Throw Attempts
er,	Career: N/A
of	Season: N/A
	ACC: N/A
ts	3-Point Field Goals Made
اء	Career: N/A
ol	Season: N/A
qip	ACC: N/A
ıιρ	3-Point Field Goal Attempts
a,	Career: N/A
ω,	Season: N/A
	ACC: N/A
	Minutes Caracar: 6 at North Caralina 1/25/20
	Career: 6, at North Carolina, 1/25/20
	Season: 6, at North Carolina, 1/25/20
	ACC: 6, at North Carolina, 1/25/20

CAF	REER	STAT	ISTIC	cs		Total			3-Po	int		Free	Throws	S		Rebo	unds							Scor	ring	
Year	r	GP	GS	Min	Avg	FG	FGA	Pct	FG	FGA	Pct	FT	FTA	Pct	Off	Def	Tot	Avg	PF	FO	Ast	TO	Blk	StI	Pts	Avg
2019	9-20	7	0	14	2.0	0	3	.000	0	0	.000	0	0	.000	1	2	3	0.4	1	0	0	0	0	1	0	0.0
TOT	ΓAL	7	0	14	2.0	0	3	.000	0	0	.000	0	0	.000	1	2	3	0.4	1	0	0	0	0	1	0	0.0





WILLIE HERENTON

JUNIOR | GUARD | 6-1 | 173

Lincolnshire, III. | Adlai Stevenson

- Has created a solid role within the program
- Terrific practice player who may earn some playing time because of his tenacious defense and 3-point shooting ability
- Wore No. 2 as a sophomore in 2018-19

As a Sophomore (2018-19): Joined team as walkon, but was awarded scholarship for remainder of season on Jan. 18 ... Played in 16 games, including 11 in conference action ... Hit 3-pointers in ACC play at Syracuse (1/24), Boston College (2/17) and Duke (3/2) ... Saw his first playing time in final minute of season opener against Lehigh (11/9) ... Scored first five Miami points against La Salle (11/22) ... Played two minutes, including final minute of first half, at Louisville (1/6) ... Played season-high four minutes at Boston College (2/17).

Opposition Louisville Florida Atlantic at UCF Quinnipiac vs. Missouri State vs. Florida vs. UConn at Illinois Alabama A&M vs. Temple Coppin State at Clemson Duke at Louisville Florida State at Duke at North Carolina Virginia Tech at Pittsburgh NC State at Florida State Boston College Wake Forest at Virginia Tech at Notre Dame at Georgia Tech Virginia Syracuse

Opposition Bethune-Cookman vs. La Salle
vs. Fresno State
vs. Seton Hall
Rutgers
vs. Yale
at Penn
Houston Bantist 0 Houston Baptist Florida Atlantic 0 Campbell NC State 0 at Louisville at Florida State Wake Forest North Carolina at Syracuse Florida State Virginia Tech 0 at Virginia Notre Dame at North Carolina Clemson at Boston College Georgia Tech at Wake Forest at Duke Pittsburgh 0 1 0 vs. Virginia Tech

Career: 6, at North Carolina, 1/25/20 Season: 6, at North Carolina, 1/25/20 ACC: 6, at North Carolina, 1/25/20 Rebounds Career: 2, at North Carolina, 1/25/20 Season: 2, at North Carolina, 1/25/20 2, at North Carolina, 1/25/20 Assists Career: 1, at North Carolina, 1/25/20 Season: 1, at North Carolina, 1/25/20 1, at North Carolina, 1/25/20 Steals Career: 1*, at North Carolina, 1/25/20 Season: 1*, at North Carolina, 1/25/20 1, at North Carolina, 1/25/20 Blocked Shots Career: N/A Season: N/A ACC: N/A Field Goals Made Career: 2, at North Carolina, 1/25/20 Season: 2, at North Carolina, 1/25/20 ACC: 2, at North Carolina, 1/25/20 Field Goal Attempts Career: 3*, at North Carolina, 1/25/20 Season: 3, at North Carolina, 1/25/20 ACC: 3, at North Carolina, 1/25/20 Free Throws Made Career: 2~, vs. La Salle, 11/22/18

HERENTON CAREER / SEASON HIGHS

Season: 1*, at Florida State, 2/8/20 ACC: 1*, at Florida State, 2/8/20 Free Throw Attempts

Career: 2~, vs. La Salle, 11/22/18 Season: 1*, at Florida State, 2/8/20 ACC: 1*, at Florida State, 2/8/20 3-Point Field Goals Made

Career: 1*, at North Carolina, 1/25/20 Season: 1, at North Carolina, 1/25/20 1*, at North Carolina, 1/25/20 3-Point Field Goal Attempts

Career: 2, vs. Coppin State, 12/21/19 Season: 2, vs. Coppin State, 12/21/19 1*, at North Carolina, 1/25/20 Minutes

Career: 10, at North Carolina, 1/25/20 Season: 10, at North Carolina, 1/25/20 10, at North Carolina, 1/25/20

* Recorded more than once with most recent listed

~ Regular season game at neutral site

High School: Graduated from Adlai Stevenson High School ... Named First Team All-Area and First Team All-Conference by the Daily Herald in 2017 ... Finished as one of the top 10 scorers in Stevenson history despite only playing one year as a full-time starter (2016-17) ... Averaged 17.2 ppg during his senior season, including 19.8 ppg during conference play ... Also averaged 1.8 spg ... Shot 51.0 percent from the field and 80.0 percent at the charity stripe during his senior campaign ... Went to Whitney Young Magnet High School in Chicago his first two years of high school ... Once named Prep Hoops Player of the Week for Illinois ... Played in every AAU Basketball National since the second grade ... Was home schooled up until high school.

Personal: Parents are Rodney and Andrea Herenton, both of whom attended Harvard University ... Has two brothers, Rodney and Samuel ... Rodney is a senior on the Stanford basketball team ... Named after his grandfather, Dr. Willie Herenton, who was a five-time Golden Glove Boxing Champion and whose jersey is retired at Lemoyne-Owen College

... His grandfather was also a five-term mayor of Memphis and the first African-American mayor in the state of Tennessee ... Enjoys international travel and entrepreneurialism ... Chose Miami because it was his dream school ... Majoring in economics with a minor in marketing.

CAREER	STAT	ISTIC	cs		Tota			3-Po	int		Free	Throws	s		Rebo	ounds							Sco	ring	
Year	GP	GS	Min	Avg	FG	FGA	Pct	FG	FGA	Pct	FT	FTA	Pct	Off	Def	Tot	Avg	PF	F0	Ast	TO	Blk	StI	Pts	Avg
2018-19	16	0	30	1.9	4	11	.364	4	8	.500	2	2	1.000	1	1	2	0.1	2	0	0	0	0	0	14	0.9
2019-20	11	0	28	2.5	3	7	.429	1	4	.250	2	2	1.000	0	2	2	0.2	2	0	1	2	0	3	9	8.0
TOTAL	27	0	58	2.1	7	18	.389	5	12	.417	4	4	1.000	1	3	4	0.1	4	0	1	2	0	3	23	0.9



CHRIS LYKES

JUNIOR | GUARD | 5-7 | 165



Mitchellville, Md. | Gonzaga College HS (D.C.)

2019-20

Opposition Louisville Florida Atlantic

at UCF Quinnipiac vs. Missouri State vs. Florida vs. UConn at Illinois Alabama A&M

vs. Temple Coppin State at Clemson Duke

at Louisville

Pittsburgh at NC State Florida State

at Duke at North Carolina Virginia Tech at Pittsburgh

NC State at Florida State Boston College

Wake Forest

at Virginia Tech at Notre Dame at Georgia Tech

at UCF

- 20-Point Games: 15 (five in 2019-20)
- 10-Point Games: 61 (18 in 2019-20)
- Five-Assist Games: 15 (three in 2019-
- An offensive dynamo with the ability to get in the paint repeatedly against anybody
- Expected to be one of the top scorers in the ACC, but for the Hurricanes to excel, needs to distribute and make others better
- Wore No. 2 as a freshman in 2017-18
- Fourth player in Miami history to garner Preseason All-ACC honors, joining Jack McClinton (2008-09), Malcolm Grant (2011-12) and Bruce Brown, Jr. (2017-18)
- Second-leading returning scorer in the ACC (16.2 ppg)
- Placed No. 12 nationally in 2018-19 among players under
- 6-foot, including second among players in a high-major league (ACC, Big 12, BIG EAST, Big Ten, Pac-
- Shortest of the 13 recruited scholarship players at a high-major program this season
- Tied a career high with 28 points in Miami's win at Illinois (12/2), as well as set career bests in made field goals (11) and steals (four), finishing 11-of-15 from the floor after starting 9-of-11
- Scored 18 points on 7-of-9 shooting in the first half at Illinois, good for a career-best before the break the third-most of his career in any half, one shy of the 19 he posted twice in the second stanza against both Bethune-Cookman (11/17/18) and Wake Forest (1/12/19) last season
- Named MVP in Miami's victory over Temple (12/17) in the Air Force Reserve Basketball HOF Invitational at the Barclays Center after posting 17 points, a season-high six assists and a career-best five steals, as well as making the game-winning free throws with 4.4 seconds left
- Scored 27 points, one shy of his career best, in the overtime victory at Clemson (12/31), to eclipse 1,000 in his career, becoming the 41st Hurricane to reach quadruple digits, including the 26th in fewer than four years and the 10th under Jim Larrañaga
- Needed just 43 games to enter the top five on Miami's all-time ACC-only scoring list, doing so against Florida State (1/18) when he passed Dwayne Collins
- Tallied 24 points and set career highs in minutes (42) and blocks (two), plus tied his career high in made 3-pointers (six), in the Hurricanes' overtime setback versus ninth-ranked Florida State (1/18)
- After appearing in the first 82 contests of his career and making 52 consecutive starts, missed Miami's games versus North Carolina (1/25), Virginia Tech (1/28), Pittsburgh (2/2) and NC State (2/5) with a groin injury, then returned to action with 21 minutes off the bench at eighthranked Florida State (2/8)

As a Junior (2019-20): Preseason Second Team All-ACC ... Air Force Reserve Basketball HOF Invitational Game MVP (12/17)

As a Sophomore (2018-19): All-ACC Academic Team

Played and started in all 32 games ... Ranked ninth in ACC in overall scoring (16.2) and eighth in league play (15.9) ... was fifth in conference in free-throw shooting in ACC play at 80.8 percent (63-78) ... Racked up 10 games of 20 or more points, including six in conference action ... Scored in double figures in all but five games and 16 or more points in 20 games ... Upped his scoring average by 6.6 ppg (9.6 to 16.2), which was third highest among ACC players ... Played at least 30 minutes in 26 of 32 games ... Ranked No. 14 in ACC in minutes per game (33.8) and No. 16 in league-only action (34.8) ... Ranked fifth in ACC in free-throw shooting in conference games (63-78,

		2018-19	_	_		2017-18	_		
_	<u>A</u>	Opposition Lehigh	P 22	<i>R</i> 5	<u>A</u>	Opposition Gardner-Webb	<i>P</i>	<u>R</u>	_ <u>A</u>
	2	Stephen F. Austin	20	2	6	Navv	8	1	2
	3	Bethune-Cookman	21	2	6	Florida A&M	13	1	4
	1	vs. La Salle	18	1	0	vs. La Salle	0	1	0
	1	vs. Fresno State	17	5	2	North Florida	10	0	4
	2	vs. Seton Hall	18	4	2	at Minnesota	10	1	0
	1	Rutgers	8	2	4	vs. Princeton	5	i	2
	2	vs. Yale	12	0	3	Boston University	8	0	0
	5	at Penn	16	4	5	at George Washington	3	0	1
	6	Houston Baptist	14	5	4	at Hawai'i	7	5	0
	3	Florida Atlantic	12	1	7	vs. New Mexico State	1	1	0
	2	Campbell	21	2	2	vs. Middle Tennessee	8	0	2
	4	NC State	28	0	2	at Pittsburgh	10	1	0
	2	at Louisville	18	4	4	at Georgia Tech	8	0	5
	4	at Florida State	17	3	2	Florida State	18	1	2
	1	Wake Forest	25	2	4	at Clemson	13	1	1
	2	North Carolina	20	3	6	Duke	13	1	2
	0	at Syracuse	8	3	2	at NC State	6	2	5
	-	Florida State	1	2	2	Louisville	9	0	4
	-	Virginia Tech	19	0	4	at Florida State	0	0	5
	-	at Virginia	16	4	1	Pittsburgh	13	3	5
	-	Notre Dame	11	3	1	at Virginia Tech	6	2	0
	0	at North Carolina	27	2	4	Wake Forest	13	2	5
	3	Clemson	21	4	2	at Boston College	16	3	2
	3	at Boston College	10	2	4	Virginia	19	1	1
	4	Georgia Tech	11	2	0	Syracuse	14	0	4
	4	at Wake Forest	26	4	1	at Notre Dame	9	1	1
	-	at Duke	4	3	2	Boston College	15	0	3
	-	Pittsburgh	8	2	3	at North Carolina	18	1	4
	-	at Virginia Tech	16	3	9	Virginia Tech	15	1	7
		vs. Wake Forest	13	5	4	vs. North Carolina	6	1	1
		vs. Virginia Tech	19	2	1	vs. Loyola Chicago	10	6	2

		2017-18	_	_	
2	<u>A</u>	Opposition	9 3	<u>R</u>	_ <u>A</u>
	4	Gardner-Webb			1
	6	Navy	8	1	2
	6	Florida A&M	13	1	
	0	vs. La Salle	0	1	0
	2	North Florida	10	0	4
	2	at Minnesota	10	1	0
	2 4 3	vs. Princeton	5	1	2
	3	Boston University	8	0	0
	5	at George Washington	3	0	1
	4	at Hawai'i	7	5	0
	7	vs. New Mexico State	1	1	0
	2 2 4	vs. Middle Tennessee	8	0	2
	2	at Pittsburgh	10	1	0
	4	at Georgia Tech	8	0	5
	2	Florida State	18	1	2
	4	at Clemson	13	1	1
	6	Duke	13	1	2
	2	at NC State	6	2	5
	2	Louisville	9	0	4
	4	at Florida State	0	0	5
	1	Pittsburgh	13	3	5
	1	at Virginia Tech	6	2	0
	4	Wake Forest	13	2	5
	2	at Boston College	16	3	2
	4	Virginia	19	1	1
	0	Syracuse	14	0	4
	1	at Notre Dame	9	1	1
	2	Boston College	15	0	3
	3	at North Carolina	18	1	4
	9	Virginia Tech	15	1	7
	4	vs. North Carolina	6	1	1

LYKES CAREER / SEASON HIGHS

Career: 28*, at Illinois, 12/2/19 Season: 28, at Illinois, 12/2/19 ACC: 28, vs. NC State, 1/3/19

Rebounds

Career: 6!, vs. Loyola Chicago, 3/15/18 Season: 4*, at NC State, 1/15/20 4*, at NC State, 1/15/20

Assists

Career: 9, at Virginia Tech, 3/8/19 Season: 6~, vs. Temple, 12/17/19 9, at Virginia Tech, 3/8/19

Steals

Career: 5~, vs. Temple, 12/17/19 Season: 5~, vs. Temple, 12/17/19 3, at Virginia Tech, 3/8/19

Blocked Shots

Career: 2, vs. Florida State, 1/18/20 Season: 2, vs. Florida State, 1/18/20 2, vs. Florida State, 1/18/20

Field Goals Made

Career: 11, at Illinois, 12/2/19 Season: 11, at Illinois, 12/2/19 ACC: 10*, at Clemson, 12/31/19

Field Goal Attempts

Career: 23, at North Carolina, 2/9/19 Season: 18, vs. Florida State, 1/18/20 ACC: 23, at North Carolina, 2/9/19

Free Throws Made

Career: 14, vs. Wake Forest, 1/12/19 Season: 8, at Louisville, 1/7/20 ACC: 14, vs. Wake Forest, 1/12/19

Free Throw Attempts

Career: 14, vs. Wake Forest, 1/12/19 Season: 9, at Illinois, 12/2/19

14, vs. Wake Forest, 1/12/19 3-Point Field Goals Made

Career: 6*, vs. Florida State, 1/18/20 Season: 6, vs. Florida State, 1/18/20 6*, vs. Florida State, 1/18/20

3-Point Field Goal Attempts Career: 11, at North Carolina, 2/9/19 Season: 10, vs. Florida State, 1/18/20 11, at North Carolina, 2/9/19

Minutes Career: 42, vs. Florida State, 1/18/20

Season: 42, vs. Florida State, 1/18/20 42, vs. Florida State, 1/18/20 ACC:

- Recorded more than once with most recent listed ! NCAA Tournament
- ~ Regular season game at neutral site

CHRIS LYKES



80.8 percent) ... First Miami player to record three straight 20-point efforts since Shane Larkin in March 2013 ... Scored 20 or more points in each of the first three games this season, becoming first UM player since Joe Wylie in 1989 to do so ... Scored 22 points and also played then-career-best 39 minutes in season opener against Lehigh (11/9) ... Averaged 17.7 ppg in three games at Wooden Legacy ... Scored career-high 28 points on 10-of-15 shooting in ACC opener against NC State (1/3) ... Scored 25 points against Wake Forest (1/12), including 14-of-14 from free-throw line which is second-best FT performance in program history (Jack McClinton, 16-16 vs. NC State, March 7, 2009) ... Recorded 27 points in career-high 41 minutes at North Carolina (2/9), including 19 points in second half and overtime ... Scored 21 points in win over Clemson (2/13) ... Scored 26 points and hit career-high six 3-pointers at Wake Forest (2/26) ... Had streak of 21 straight made free throws snapped against Florida State (1/27) ... Scored 16 points and dished out career-high nine assists at Virginia Tech (3/8) ... Totaled 19 points and hit 3-pointers against Virginia Tech in ACC Tournament (3/13).

As a Freshman (2017-18): All-ACC Academic Team ... ACC Rookie of the Week (1/8)

Played in all 32 games, with 10 starts ... Averaged 9.6 points and 2.3 assists per game ... Shot 72 percent (59-82) from free-throw line ... Averaged 11.9 points per game in ACC play (second on team) ... Scored in double figures in 12 ACC games, including eight of last 10 in regular season ... Averaged team-high 12.8 points per game in the 12 games after Bruce Brown Jr.'s injury ... Averaged 12.1 ppg in his 10 starts ... Hit at least one 3-pointer in 26 of 32 games, including two or more in 17 contests ... Hit a 3-pointer and played 18 minutes in college debut against Gardner-Webb (11/10) ... Scored 13 points and dished out four assists in win over Florida A&M (11/16) ... Scored 10 points and added three steals in win at No. 12 Minnesota (11/29) ... Recorded 10 points (2-3 3FG) in ACC opener at Pitt (12/30) ... Scored eight points and handed out five assists at Georgia Tech (1/3) ... Recorded 18 points on 6-of-10 shooting in 25 minutes in win over Florida State (1/7) ... Named ACC Rookie of Week on Jan. 8 after GT/FSU performances ... Scored 13 points (3-5 3FG) at Clemson (1/13) ... Made first college start at NC State (1/21) ... Started and played season-high 33 minutes against Pitt, scoring 13 points and dishing out five assists (1/31) ... Scored 16 points at Boston College (2/10) ... Scored career-high 19 points (17 in second half) against Virginia (2/13) ... Scored 15 points, including 11 in the game's final four minutes, in comeback win over Boston College (2/24) ... Recorded team-high 18 points, including four 3-pointers, in victory at UNC (2/27) ... Scored 15 points and dished out season-high seven assists against Virginia Tech (3/3); hit goahead free throw with three seconds remaining.

High School: 2017 Jordan Brand Classic Regional Team ... Ranked No. 45 in the ESPN Top 100, No. 12 at his position and first in Maryland ... 2017 All-Met Player of the Year ... 2017 DC State Athletic Association MVP... 2016 Washington, D.C. Gatorade Player of the Year ... 2017 American Family Insurance third team ALL-USA Boys Basketball Team ... 2017 Max Preps All-American, fifth team ... Two-time Washington Catholic Athletic Conference (WCAC) Player of the Year ... As a senior, set school's career scoring record with 2,266 points ... Won 2017 Triple Crown of WCAC Championship, DC State Athletic Association (DCSAA) Championship and Alhambra Catholic Invitational Tournament ... Also won Gonzaga D.C. Classic and took third at Les Schwab Invitational (Ore.) ... Eagles finished No. 1 in D.C. area, according to *The Washington Post final* rankings ... Averaged 17.6 points, 4.2 assists and 2.9 rebounds while leading Gonzaga to a 32-5 overall and 15-3 region record ... As a junior, averaged 22.0 points, 4.3 assists, 3.7 rebounds and 2.7 steals. Knocked down 47.3 percent of shots from three and hit 74.9 percent at the line ... Led Eagles (24-10) to the semifinals in both the WCAC and DCSAA ... As a sophomore won the WCAC Championship ... Skilled ball-handler with a dynamic combination of quickness and shooting ability who can finish in traffic with contact or hit long-range threes ... Played AAU ball for Team Takeover on the EYBL circuit ... Chose Miami over offers from Villanova, Georgetown, Notre Dame and Stanford.

Personal: Born July 22, 1998, in Mitchellville, Md. ... Parents are Marvin and Vanessa Lykes ... Sport administration major with a marketing minor ... Has donated his time as a youth basketball instructor, as well as volunteering both at his church and the National Foundation for Cancer Research as a peer tutor.

CAREER	STAT	ISTIC	cs		Total			3-Po	int		Free	Throw	S		Rebo	unds							Scor	ring	
Year	GP	GS	Min	Avg	FG	FGA	Pct	FG	FGA	Pct	FT	FTA	Pct	Off	Def	Tot	Avg	PF	FO	Ast	TO	Blk	StI	Pts	Avg
2017-18	32	10	690	21.6	100	249	.402	48	139	.345	59	82	.720	3	36	39	1.2	70	0	75	58	1	25	307	9.6
2018-19	32	32	1082	33.8	171	421	.406	61	192	.318	114	146	.781	14	72	86	2.7	72	0	103	93	1	43	517	16.2
2019-20	23	22	695	30.2	121	283	.428	42	111	.378	66	80	.825	8	37	45	2.0	60	1	60	47	7	24	350	15.2
TOTAL	87	64	2467	28.4	392	953	.411	151	442	.342	239	308	.776	25	145	170	2.0	202	1	238	198	9	92	1174	13.5





KAMERON McGusty

REDSHIRT JUNIOR | GUARD | 6-5 | 192

8 17 10

Katy, Texas | Oklahoma | Sunrise Christian Academy (Kan.)

- 20-Point Games: 10 (four in 2019-20)

- 10-Point Games: 46 (18 in 2019-20)

- 10-Rebound Games: Two (both in 2019-

- Double-Doubles: Two (both in 2019-20)
- Multi-dimensional offensive player adds experience to the backcourt
- Improved his strength, ball handling and 3-point shooting while redshirting in 2018-19
- A quality complement to Chris Lykes and DJ Vasiljevic with the ability to help bring out the best in them
- Wore No. 20 both years at Oklahoma
- Played against current Miami teammate Keith Stone on 1/28/17 when McGusty was at Oklahoma and Stone was at Florida
- Recorded the first double-digit rebounding output (10) and first double-double of his

career in his first road game at Miami, a victory at UCF (11/12) in

- which he also paced the team in scoring (17) and tied his career best in assists (three)
- Recorded three-plus assists in six of his first nine games as a Hurricane after doing so twice in two seasons at Oklahoma

- Scored exactly 22 points for the fifth time in his career in Miami's win over Quinnipiac (11/16)

Opposition

Louisville Florida Atlantic

Quinnipiac vs. Missouri State vs. Florida

vs. UConn at Illinois Alabama A&M

vs. Temple Coppin State at Clemson Duke

at Louisville

Pittsburgh at NC State Florida State

Virginia Tech at Pittsburgh

at Florida State Boston College

Wake Forest at Virginia Tech at Notre Dame at Georgia Tech

NC State

at North Carolina

at Duke

at UCF

- Tallied five-plus rebounds in eight of his first 17 games at Miami after doing so three times in two years as
- Twice connected on buzzer-beating jump-shots to end the first half this season, doing so both at UCF (11/12/19) and against Florida (11/22/19)
- Set career highs in points (28) and made 3-pointers (nine) versus Coppin State (12/23), tied his top career mark in made field goals (nine) and set a season high in steals (three), plus equaled his best marks of the year in free throws made (five) and attempted (six)
- Earned Co-ACC Player of the Week distinction on 12/23 after averaging 20.0 points on 58.3 percent shooting to go along with 7.5 boards in Miami's wins over Temple (12/17) and Coppin State (12/23), becoming the 10th Hurricane—13th total honor—to claim the award, including the first since Tonye Jekiri on 11/23/15
- After totaling five assists in his first six ACC games, amassed six, to go along with 15 points, in the overtime setback versus ninth-ranked Florida State (1/18)
- Did not play in the Hurricanes' game at North Carolina (1/25) due to back spasms, came off the bench for the first time against Virginia Tech (1/28) and then missed the contests versus Pittsburgh (2/2) and NC State (2/5) again due to back spasms, before returning at eighth-ranked Florida State (2/8) with eight minutes of play off the bench

vs. Rhode Island

- Set a new ACC high with 21 points in a career-high-tying 44 minutes in the triple-overtime win at Virginia Tech (2/19), including notching the game-tying three-point play with five seconds left in regulation

As a Redshirt Junior (2019-20): Co-ACC Player of the Week (12/23)

As a Junior (2018-19): Transferred from the University of Oklahoma ... Sat out season in accordance with NCAA transfer rules.

As a Sophomore at the University of Oklahoma (2017-18): Preseason All-Big 12 Team Honorable Mention

Played in 32 games, making eight starts ... Averaged 8.0 points per game in 18.5 minutes per game ... Shot 42.3 percent from field, 33.3 percent from 3-point range and 75.0 percent from free-throw line ... Averaged 8.1 points and shot 40.0 percent (20-50) from 3-point range in Big 12 play ... Had nine games of double-digit scoring, including two games with 20-plus points ... Shot 4-of-6 from the field to score nine points against Omaha

2017-18 (at Ok	lahom	a)		2016-17 (at Ok	lahom	a)	
Opposition `	Р	R	Α	Opposition	P	R	<u>A</u>
Omaha	9	3	0	Northwestern State	3	1	
Ball State	8	3	1	vs. Tulane	4	2	2
vs. Arkansas	7	2	1	vs. Northern Iowa	3	1	0
vs. Portland	7	2	2	vs. Clemson	14	1	0
vs. Oregon	5	0	0	Abilene Christian	6	2	3
North Texas	6	2	1	Northern Colorado	6	3	1
UTSA	3	4	0	at Wisconsin	11	1	0
vs. USC	8	1	1	Oral Roberts	8	3	2
at Wichita State	13	1	0	Wichita State	0	0	0
Northwestern State	15	6	0	Memphis	0	0	1
Northwestern	11	2	0	vs. Auburn	4	2	1
at TCU	22	2	0	Baylor	9	2	0
Oklahoma State	15	2	1	at TCU	11	3	3
at West Virginia	10	4	1	at Kansas State	20	1	0
Texas Tech	5	4	0	Kansas	13	1	1
TCU	3	0	0	Texas Tech	10	2	1
at Kansas State	0	1	0	at West Virginia	17	5	1
at Oklahoma State	5	2	0	Iowa State	19	2	0
Kansas	5	1	0	at Texas	21	1	1
at Alabama	3	2	0	Florida	10	2	0
Baylor	5	2	0	Oklahoma State	22	4	2
at Texas	4	1	0	at Texas Tech	16	3	1
West Virginia	0	0	0	West Virginia	11	3	1
at Iowa State	0	0	0	at Iowa State	13	3	0
at Texas Tech	13	1	0	Texas	11	2	1
Texas	9	0	0	at Oklahoma State	10	2	1
at Kansas	22	3	0	at Baylor	13	1	2
Kansas State	4	2	0	Kansas State	7	4	0
at Baylor	6	4	1	at Kansas	14	2	0
Iowa State	18	2	0	TCU	22	1	0
vs. Oklahoma State	6	2	0	vs. TCU	9	7	1

		2016-17 (at Ok	lahom		
Ī		Opposition	P	R	<u>A</u>
П		Northwestern State	3	1	0
		vs. Tulane	4	2	2
		vs. Northern Iowa	3	1	0
		vs. Clemson	14	1	0
П		Abilene Christian	6	2	3
		Northern Colorado	6	3	1
4		at Wisconsin	11	1	0
		Oral Roberts	8	3	2
П		Wichita State	0	0	0
П		Memphis	0	0	1
П		vs. Auburn	4	2	1
П		Baylor	9	2	0
		at TCU	11	3	3
		at Kansas State	20	1	0
П		Kansas	13	1	1
П		Texas Tech	10	2	1
П		at West Virginia	17	5	1
П		Iowa State	19	2	0
П		at Texas	21	1	1
П		Florida	10	2	0
П		Oklahoma State	22	4	2
П		at Texas Tech	16	3	1
П		West Virginia	11	3	1
П		at Iowa State	13	3	0
П		Texas	11	2	1
П		at Oklahoma State	10	2	1
		at Baylor	13	1	2
		Kansas State	7	4	0
		at Kansas	14	2	0
П		TCU	22	1	0
	ı	vs TCII	9	7	1

McGUSTY CAREER / SEASON HIGHS (Includes two years at University of Oklahoma)

Career: 28, vs. Coppin State, 12/21/19 Season: 28, vs. Coppin State, 12/21/19 21, at Virginia Tech, 2/19/20

Rebounds

Career: 10~*, vs. Temple, 12/17/19 Season: 10~*, vs. Temple, 12/17/19 8, at NC State, 1/15/20 ACC: Assists

Career: 6, vs. Florida State, 1/18/20 Season: 6 vs. Florida State, 1/18/20

6, vs. Florida State, 1/18/20 Steals

Career: 5, vs. Texas, 2/14/17 Season: 3, vs. Coppin State, 12/21/19 ACC: 1*, at Louisville, 1/7/20

Blocked Shots

Career: 2, vs. Northern Colorado, 11/29/16 Season: 1*, at Virginia Tech, 2/19/20 ACC: 1*, at Virginia Tech, 2/19/20 Field Goals Made

Career: 9*, vs. Coppin State, 12/21/19 Season: 9*, vs. Coppin State, 12/21/19 8, vs. Pittsburgh, 1/12/20

Field Goal Attempts Career: 18, at Clemson, 12/31/19 Season: 18, at Clemson, 12/31/19

18, at Clemson, 12/31/19 Free Throws Made Career: 8, at Kansas State, 1/7/17 Season: 6, at Virginia Tech, 2/19/20

6, at Virginia Tech, 2/19/20 Free Throw Attempts

Career: 9, at Kansas State, 1/7/17 Season: 8, at Virginia Tech, 2/19/20 8, at Virginia Tech, 2/19/20

3-Point Field Goals Made Career: 5, vs. Coppin State, 12/21/19

Season: 5, vs. Coppin State, 12/21/19 ACC: 3, at Louisville, 1/7/20 3-Point Field Goal Attempts

Career: 8. at Kansas. 2/9/18 Season: 7*, vs. Coppin State, 12/21/19 7, at Louisville, 1/7/20

Minutes Career: 44*, at Virginia Tech, 2/19/20

Season: 44, at Virginia Tech, 2/19/20 ACC: 44, at Virginia Tech, 2/19/20

^{*} Recorded more than once with most recent listed

[~] Regular season game at neutral site

KAMERON McGusty

(11/12) ... Sunk a pair of 3-pointers and scored eight points against USC (12/8) ... Led Oklahoma reserves with a then-season-high 13 points at Wichita State (12/16), making 3-of-6 attempts from behind the arc ... Produced a career-high-tying 22 points against TCU (12/30) ... Came off bench to shoot 3-of-3 from deep and score 13 points at Texas Tech (2/13) ... Tied his career high with 22 points at Kansas (2/19) ... Scored 18 points with 4-of-7 3-point shooting against lowa State (3/2) Started and scored nine points in the NCAA Tournament Round of 64 against Rhode Island (3/15).

As a Freshman at the University of Oklahoma (2016-17): All Big-12 Team Honorable Mention ... Big 12 All-Newcomer Team ... Big 12 Newcomer of the Week (3/5)

Played in all 31 games with 17 starts ... Averaged 10.9 points and 2.2 rebounds in 24.9 minutes ... Shot 43.0 percent from the field, 35.2 percent from 3-point range and 77.8 percent from the line ... During conference play, led the Sooners with 14.4 points (No. 12 in Big 12), 2.3 rebounds and 1.0 steal in 30.7 minutes per game ... Shot 30-of-79 (38.0 percent) from 3-point range in Big 12 games (No. 11 in Big 12) ... First Oklahoma freshman to earn All-Big 12 honors and All-Newcomer status since Tommy Mason-Griffin in 2009-10 ... Finished third in conference scoring among freshmen ... Had a double-figure scoring streak of 15 consecutive outings (Jan. 3-Feb. 21), the longest streak by a Sooner freshman since Jeff Webster (22) in 1990-91 and longest by any Big 12 freshman on the season ... Shot 4-of-4 from the field to score 11 points in first true road game at Wisconsin (12/3) ... Logged 20 points, shooting 5-of-9 from the field and 2-of-3 from 3-point range while making 8-of-9 foul shots, against Kansas State (1/7) ... Made his starting debut versus Kansas (1/10), scoring a team-best 13 points ... Notched 17 points at seventh-ranked West Virginia (1/18) ... Tallied 21 points at Texas (1/23) ... Posted 19 points against lowa State (1/21) ... Recorded a career-high 22 points against Oklahoma State (1/30) ... Scored 14 points against Kansas (2/27) ... Tied a career best with 22 points versus TCU (3/4).

High School: Graduated from Sunrise Christian Academy (Kan.) ... Consensus four-star, top-55 recruit ... Ranked as the No. 46 prospect, including the No. 10 shooting guard, by ESPN ... Tabbed as the No. 47 overall player, including seventh among shooting guards, by 247Sports, which placed him No. 41 on its composite list ... Listed as the nation's No. 51 recruit by Rivals ... Attended Seven Lakes High School (Texas) the first three years of his high school tenure ... Averaging 22 points, five rebounds and three rebounds as a junior, winning district offensive player of the year honors and helping team reach the third round of the state playoffs ... Became the first player in his district to win MVP as a sophomore after leading Seven Lakes to a perfect 14-0 mark in district play ... NBA standout Buddy Hield and former Miami basketball player Raphael Akpieiori also attended Sunrise Christian Academy.

Personal: Full name is Kameron Alexander McGusty ... Goes by Kam ... Born Sept. 9, 1997 ... Parents are Kerol McGusty and Julie Winn ... Father played basketball at Stephen F. Austin ... Mother is a talent acquisition manager ... Has a younger half-sister, Kylie, a younger stepsister, Jayden, and a younger stepbrother, Jackson ... Majoring in sport administration with a minor in sociology ... Favorite athlete is LeBron James because of his influence ... Chose Miami because of the opportunity to play and accomplish his goals ... Committed to Miami over Houston and Virginia Tech.

CAREER	STAT	ISTIC	cs	Total				3-Point Free Throws					Rebounds									Sco	ring		
Year	GP	GS	Min	Avg	FG	FGA	Pct	FG	FGA	Pct	FT	FTA	Pct	Off	Def	Tot	Avg	PF	FO	Ast	TO	Blk	StI	Pts	Avg
2016-17*	31	17	771	24.9	125	291	.430	38	108	.352	49	63	.778	12	55	67	2.2	41	0	27	48	8	24	337	10.9
2017-18*	32	8	592	18.5	90	213	.423	34	102	.333	42	56	.750	12	50	62	1.9	34	0	11	26	1	11	256	8.0
2018-19	2018-19 DNP																								
2019-20	24	19	710	29.6	116	261	.444	33	99	.333	48	65	.738	10	87	97	4.0	28	0	41	55	3	16	313	13.0
TOTAL	87	44	2073	23.8	331	765	.432	105	309	.340	139	184	.755	34	192	226	2.6	103	0	78	125	12	51	906	10.4
* - at Univ	* - at University of Oklahoma																								





RODNEY MILLER, JR.

REDSHIRT JUNIOR | CENTER | 7-0 | 238

Laurelton, N.Y. | Oak Hill Academy (Va.)

- 10-Point Games: Ten (all in 2019-20)
- 10-Rebound Games: Two (both in 2019-20)
- Double-Doubles: One (one in 2019-20)
- Expected to have a strong season as one of the most improved players in the ACC
- Back-to-the-basket game is extremely fundamental
- Both left and right jump hooks are very difficult to
- In Miami's season opener against No. 5 Louisville attempted (five)
- logged his first double-digit point total, first two assists and first two steals as a Hurricane, while also setting new highs in field goals made (five) and attempted (six), plus minutes (32)
- Placed ninth in field goal percentage at the
- Playing in his home state of New York, logged 11 points, a career-high-tying nine boards and a careerhigh-tying five made field goals in the Hurricanes'
- Opposition Florida Atlantic at UCF Quinnipiac vs. Missouri State vs. Florida vs. UConn at Illinois Alabama A&M vs. Temple Coppin State at Clemson at Louisville 6 7 7 8 13 4 8 4 3 Pittsburgh 0 0 0 0 0 0 1 at NC State at Duke at North Carolina Virginia Tech at Pittsburgh NC State at Florida State Boston College Wake Forest 7 10 5 6 8 10 at Virginia Tech 0 at Notre Dame at Georgia Tech

2017-18	Р	R	
Opposition Gardner-Webb	0	1	(
Navy	4	0	
Florida A&M	2	1	(
vs. La Salle	0	0	(
Vs. La Salle North Florida	U	U	
	-	-	
at Minnesota	-	-	
vs. Princeton	2	0	(
Boston University	-	-	
at George Washington	-	-	
at Hawai'i	-	-	
vs. New Mexico State	0	1	(
vs. Middle Tennessee	2	0	(
at Pittsburgh	0	0	(
at Georgia Tech	0	0	(
Florida State	-	-	
at Clemson	-	-	
Duke	-	-	
at NC State	-	-	
Louisville	-	-	
at Florida State	-	-	
Pittsburgh	-	-	
at Virginia Tech	2	3	(
Wake Forest	1	0	(
at Boston College	0	0	(
Virginia	-	-	
Svracuse	_	-	
at Notre Dame	0	0	(
Boston College	-	Ĺ	ı
at North Carolina	_		
Virginia Tech	2	0	(
vs. North Carolina	3	1	(
vs. Loyola Chicago	-		ı
vo. Loyou omougo			

5 4 2 - 0 0 0 - 0 0 - 0 0 1 -	2 3 0 0 0 0 - 2 0 0 0 - 0 0 0	A 0 0 0 0 0 0 0 0 0
4 2 - 0 0 0 - 0 0 0 -	3 0 0 0 0 0 0 0 0	0 0 0 0 0 0 0 0 0 0 0 0 0 0 0 0 0 0 0 0
2 0 0 0 0 0 0 0	0 - 0 0 0 - 0 0 0 0 0 0 0 0 0 0 0 0 0 0	0 0 0 0 0 0 0 0 0
000000000000000000000000000000000000000	0 0 0 - 0 0 0 0 0	0 0 0 0 0 0 0 0
0 0 0 0 0 0 0 0 0	0 - 2 0 - 0 0 - 0	0 0 0 0 0 0 0
0 - 0 0 - 0 0 - 0	0 - 2 0 - 0 0 - 0	0 0 0 0 0 0 0
0 - 0 0 - 0 0 - 0	0 - 2 0 - 0 0 - 0	0 0 0 0 0 0 0
0 0 - 0 0 - 0	2 0 - 0 0 - 0	0 0 0 0 0 0
0 - 0 0 - 0	0 - 0 0 - 0	0 0 0 0 0
0 - 0 0 - 0	0 - 0 0 - 0	0 0 0 0 0
0 0 0	0 0 0	0 0 0
0 - 0	0 0 - 0	0 0 0
0 - 0	0 0 - 0	0 0 - 0 0
0 - 0	0	0 - 0
0	0	0
0		0
		0
1	0	-
1	-	-
-		
	-	-
-	-	-
0	0	0
-	-	-
-	-	-
0	0	0
-	-	-
-	-	-
-	-	-
-	-	-
-	-	-
-	-	-
-	-	-
2	1	0
0	1	0
		2 1

MILLER,	JR.	CAREER /	SEASON	HIGHS
Dainta				

oints Career: 16*, at Pittsburgh, 2/2/20 Season: 16*, at Pittsburgh, 2/2/20

ACC: 16*, at Pittsburgh, 2/2/20 Rebounds

Career: 13, at Duke, 1/21/20 Season: 13, at Duke, 1/21/20 13, at Duke, 1/21/20

Career: 2*, at Illinois, 12/2/19 Season: 2*, at Illinois, 12/2/19 1*, at Pittsburgh, 2/2/20

Steals

Career: 2*, vs. NC State, 2/5/20 Season: 2*, vs. NC State, 2/5/20 2*, vs. NC State, 2/5/20

Blocked Shots

Career: 2*, at North Carolina, 1/25/20 Season: 2*, at North Carolina, 1/25/20 ACC: 2*, at North Carolina, 1/25/20

Field Goals Made

Career: 6*, at Pittsburgh, 2/2/20 Season: 6*, at Pittsburgh, 2/2/20 ACC: 6*, at Pittsburgh, 2/2/20

Field Goal Attempts
Career: 9*, at Pittsburgh, 2/2/20 Season: 9*, at Pittsburgh, 2/2/20 ACC: 9, at Pittsburgh, 2/2/20

Free Throws Made

Career: 5, at Duke, 1/21/20 Season: 5, at Duke, 1/21/20 ACC: 5, at Duke, 1/21/20

Free Throw Attempts

Career: 6*, at Duke, 1/21/20 Season: 6, at Duke, 1/21/20 6, at Duke, 1/21/20

3-Point Field Goals Made Career: N/A

Season: N/A

3-Point Field Goal Attempts

Career: N/A Season: N/A ACC: N/A

Minutes Career: 36, vs. Pittsburgh, 1/12/20 Season: 36, vs. Pittsburgh, 1/12/20 36, vs. Pittsburgh, 1/12/20

* Recorded more than once with most recent listed

(11/5), earned his first collegiate start and set then-
career highs in points (six), rebounds (nine) and
minutes (20), as well as field goals made (three) and
-111 (C)

- In the next game, against Florida Atlantic (11/8),

Charleston Classic with a 55.0 percent clip (11-of-20)

victory over Temple (12/17) at the Barclays Center - Set career highs in points (16), made field goals (six) and made free throws (four), the latter since surpassed, at NC State (1/15)

- In his first game action at Cameron Indoor Stadium, logged his first double-digit rebounding game and first double-double, finishing with 13 points and 13 rebounds, the latter the most by a Hurricane in 2019-20, in the setback versus eighth-ranked Duke (1/21)

- After notching double-digit points three previous times in his career, did so five times in a six-game span from 1/15/20 to 2/2/20, including hitting that mark in four consecutive outings

- Suffered a left ankle injury versus NC State (2/5) that limited him to just 21 minutes and, after starting the first 22 games, then kept him out of action at eighth-ranked Florida State (2/8) and had him come off the bench against Boston College (2/12)

- In the win over Wake Forest (2/15), logged double-digit rebounds for the second time as a collegian, finishing with 10

Syracuse

As a Junior (2018-19): Redshirted and did not compete.

As a Sophomore (2017-18): Played in 15 games off bench, including seven in ACC play ... Averaged 1.1 points and 0.5 rebounds per game ... Scored four points in five minutes of action against Navy (11/12) ... Played season-high six minutes against Middle Tennessee (12/25) ... Scored two points and matched career high with three rebounds at Virginia Tech (2/3) ... Recorded three points in five minutes of action in ACC tournament against North Carolina (3/8).

As a Freshman (2016-17): Played 15 games ... Averaged 0.9 points, 0.6 rebounds, 0.1 blocks in 3.8 minutes per game ... Totaled 14 points, nine rebounds and one block in 57 minutes ... Hit 45.5 percent (5-of-11) from the field, and 44.4 percent (4-of-9) at the line ... Season highs: 5 points vs. Western Carolina (11/11); 3 rebounds at North Florida (11/16); 1 blocked shot vs. NC State (12/31); 11 minutes at North Florida (11/16) ... Played in six ACC games ... In ACC play, totaled one point in 10 minutes.

High School: Consensus four-star recruit, ranked No. 90 overall by Scout.com and No. 96 by 247.com ... As a center, was ranked No. 15 by ESPN and No. 17 by Scout.com ... Has a 7-foot-1-inch wingspan ... In 2014 participated in the Nike Elite 100 ... Played AAU ball for the NY Lightning ... Played freshman season at St. Benedict's (N.J.) ... On Oak Hill's Honor Court, a leadership committee where student members are chosen by the administration for their citizenship and sound ethical and moral judgment.

Personal: Born Dec. 29, 1996 ... Parents are Rodney, Sr., and Maria ... Has a sister, Sasha ... Majoring in sport administration ... Started playing basketball at age 11 and first dunk was at age 12, in the Rucker League ... While attending Eaglebrook School (Mass.) in seventh and eighth grade, also competed in middle school baseball and water polo.

CAREER	STAT	ISTIC	cs		Total			3-Po	int		Free	Throws	5		Rebo	unds							Scor	ing	
Year	GP	GS	Min	Avg	FG	FGA	Pct	FG	FGA	Pct	FT	FTA	Pct	Off	Def	Tot	Avg	PF	FO	Ast	TO	Blk	Stl	Pts	Avg
2016-17	15	0	57	3.8	5	11	.455	0	0	.000	4	9	.444	4	5	9	0.6	6	0	0	1	1	0	14	0.9
2017-18	15	0	52	3.5	8	14	.571	0	0	.000	2	12	.167	3	4	7	0.5	7	0	0	3	1	0	18	1.2
2018-19	DNF)																							
2019-20	26	25	642	24.7	85	146	.582	0	1	.000	28	49	.571	52	100	152	5.8	60	0	10	20	20	14	198	7.6
TOTAL	56	25	751	13.4	98	171	.573	0	1	.000	34	70	.486	59	109	168	3.0	73	0	10	24	22	14	230	4.1



Keith Stone



REDSHIRT SENIOR | FORWARD | 6-8 | 244

0

at Alabama Kentucky

vs. Arkansas

vs. St. Bonaventure

Deerfield Beach, Fla. | Florida | Zion Lutheran

2018-19 (at Florida

Opposition
at Florida State
Charleston Southern

vs. Oklahoma
vs. Stanford
vs. Butler
North Florida
vs. West Virginia
Michigan State

La Salle

Mercer

vs. FGCU

at Arkansas

at Georgia

at TCU

Ole Miss

at Auburn

at Tennessee Vanderbilt

at Alabama

at LSU Missouri at Vanderbilt

vs. Arkansas vs. LSU vs. Auburn vs. Nevada

vs. Michigan

Georgia LSU

Texas A&M

Tennessee at Mississippi State

PRA

Opposition

Louisville Florida Atlantic

at UCF Quinnipiac vs. Missouri State vs. Florida vs. UConn at Illinois Alabama A&M

vs. Temple

Coppin State at Clemson Duke

at Louisville

Pittsburgh at NC State Florida State

at Pittsburgh

at Florida State Boston College

at Georgia Tech

Virginia Syracuse

Wake Forest

NC State

at North Carolina

at Duke

at UCF

- 20-Point Games: Three (zero in 2019-20)
- 10-Point Games: 22 (three in 2019-201
- 10-Rebound Games: Two (one in 2019-20)
- Double-Doubles: One (one in 2019-20)
- A consistent threat from 3-point line
- Has the ability to switch all
- screens and guard smaller players - Wore No. 25 his final three years at Florida after donning No. 23 during his redshirt season in 2015-16
- On 1/28/17, helped Florida to an 84-52 road win over current Miami teammate Kameron McGusty when he was at Oklahoma
- Also helped the Gators to a 66-60 victory in Newark, N.J., over current Miami teammate Nysier Brooks on 12/9/18 when Brooks was at Cincinnati
- Twice competed against Miami while at Florida, the first during his redshirt year when the Gators lost,

66-55, on 12/8/15 and the second in a 65-56 victory on 11/27/16 in Orlando, Fla., a game in which he logged his first double-digit point total (15)

- Played 14 minutes in his Miami debut in the victory at Illinois

- (12/2/19), his first action in 317 days after missing 26 games (19 at Florida and seven at Miami) due to a right knee injury suffered on 1/19/19 while with the Gators - In just his third game playing for Miami, scored 13 points on 4-of-5 shooting from the field and 5-of-7 shooting from the line to help the team defeat Temple (12/17) at the
- Logged six points, a game-high nine rebounds and two assists in 27 minutes of action—the latter three marks all then-season highs—at Clemson (12/31) in his first appearance in an ACC contest
- Suffered a left knee injury in advance of Miami's game at No. 13/11 Louisville (1/7) and missed six games before returning to action against Virginia Tech (1/28)
- Earned his first start as a Hurricane, in place of the injured Rodney Miller, Jr., at eighth-ranked Florida State (2/8)
- In a career-high 47 of action in the triple-overtime victory at Virginia Tech (2/19), logged his first-career double-double, finishing with 12 points and a career-high 18 rebounds, the latter mark setting a new program record for ACC competition and tying for the second-most in a game by an ACC player in 2019-20

As a Redshirt Junior at Florida (2018-19): Averaged 6.1 points and 3.9 rebounds in 17 games with 13 starts ... Suffered a season-ending left knee injury at Georgia (1/19) ... Scored in double figures three times in non-conference play ... Posted nine points and eight boards in the victory over West Virginia (12/4) in the Jimmy V Classic at Madison Square Garden ... Logged a season-high 12 points in a win at Butler (12/29) ... Scored eight points in nine minutes in the aforementioned game against Georgia ... Gators went 20-16 (9-9 SEC) and advanced to the NCAA Tournament Round of 32.

As a Redshirt Sophomore at Florida (2017-18): Averaged 8.8 points and 4.3 rebounds per game, starting 26 games and appearing in all 34 ... Scored 20-plus points three times ... Scored a then-career-high 18 points and set new career highs in made field goals (seven) and 3-pointers (four) in a win at No. 11 Texas A&M (1/2) ... Tallied a career-high 23 points at Ole Miss (1/13) and shot 13-of-18 from the line, good for the most attempts by a Gator since Joakim Noah (22) in 2006 ... Led the team with 22 points in the SEC Tournament game against Arkansas (3/9) ... Posted his first 10-rebound game versus Texas Tech (3/17) in the NCAA Tournament Round of 32 ... Helped the team finish 21-13 (11-7) and make the second round of the NCAA Tournament.

As a Redshirt Freshman at Florida (2016-17): Averaged 3.6 points and 2.2 rebounds in 34 appearances, all off the bench ... Tallied 15 points and eight rebounds against Miami (11/27) at the AdvoCare Invitational ... Led the team with 14 points in a win at Alabama (1/10) ... Scored 17 points in a victory at Georgia (1/14), including making a go-ahead 3-pointer in overtime to give Florida the lead for good ... Helped the Gators go 27-9 (14-4 SEC) and reach the NCAA Tournament Elite Eight.

As a Freshman at Florida (2015-16): Redshirted and did not compete ... Gators finished 21-15 (9-9 SEC) and made the NIT quarterfinals.

Opposition

Iner-Webb 2017-18 (at Florida) North Florida New Hampshire vs. Stanford vs. Gonzaga vs. Duke Florida State vs. Belmont vs. Seton Hall vs. Gonzaga vs. Miami Rebounds Loyola Chicago vs. Cincinnati at North Florida vs. Duke at Florida State vs. Clemson James Madison Incarnate Word Vanderbilt vs. Charlotte Arkansas-Little Rock at Arkansas Assists at Texas A&M Ole Miss at Missouri 13 10 23 7 Mississippi State at Ole Miss ACC: Georgia at South Carolina Steals at Kentucky at Oklahoma Missouri Kentucky at Georgia ACC: at Georgia Alabama LSU Blocked Shots at South Carolina Texas A&M Georgia at Vanderbilt at Tennessee

vs. Vanderbilt

vs. Virginia vs. Wisconsir

vs. East Tenn. State

vs. South Carolina

2016-17 (at Florida) Opposition
vs. FGCU
vs. Mercer
vs. St. Bonaventure at Auburn at Mississippi State South Carolina at Kentucky Arkansas at Vanderbilt

STONE CAREER / SEASON HIGHS (includes three years at University of Florida) Career: 23, at Ole Miss, 1/13/18 Season: 13~, vs. Temple, 12/17/19

12, at Virginia Tech, 2/19/20 Career: 18, at Virginia Tech, 2/19/20

Season: 18, at Virginia Tech, 2/19/20 18m at Virginia Tech, 2/19/20

Career: 3*, vs. Gardner-Webb, 11/3/17 Season: 2, at Clemson, 12/31/19 2, at Clemson, 12/31/19

Career: 3*, vs. Duke, 1/4/20 Season: 3, vs. Duke, 1/4/20 3, vs. Duke, 1/4/20

Career: 3!*, vs. St. Bonaventure, 3/15/18 Season: 2, at Virginia Tech, 2/19/20 ACC: 2, at Virginia Tech, 2/19/20

Field Goals Made Career: 8[^], vs. Arkansas, 3/9/18 Season: 5, at Virginia Tech, 2/19/20 5, at Virginia Tech, 2/19/20

Field Goal Attempts Career: 14, at Texas A&M, 1/2/18 Season: 10, at Virginia Tech, 2/19/20

10, at Virginia Tech, 2/19/20 Free Throws Made Career: 13, at Ole Miss, 1/13/18

Season: 5~, vs. Temple, 12/17/19 ACC: 4, vs. NC State, 2/5/20 Free Throw Attempts

Career: 18, at Ole Miss, 1/13/18 Season: 7~, vs. Temple, 12/17/19 4, vs. NC State, 2/5/20 3-Point Field Goals Made

Career: 8^{^*}, vs. Arkansas, 3/9/18 Season: 2, at Notre Dame, 2/23/20 2, at Notre Dame, 2/23/20 3-Point Field Goal Attempts

Career: 6*, at Notre Dame, 2/23/20 Season: 6, at Notre Dame, 2/23/20 6, at Notre Dame, 2/23/20

Minutes

Career: 47, at Virginia Tech, 2/19/20 Season: 47, at Virginia Tech, 2/19/20 47, at Virginia Tech, 2/19/20

- * Recorded more than once with most recent listed
- ~ Regular season game at neutral site
- I NCAA Tournament
- SEC Tournament

High School: Graduated from Zion Lutheran ... Considered a four-star recruit by both ESPN and Rivals, as well as a three-star prospect by 247Sports ... Ranked No. 82 nationally, including seventh in the state and No. 13 nationally by ESPN ... Tabbed No. 94 overall by Rivals and No. 148 by 247Sports, placing No. 82 on the latter's composite list ... Named an FACA 2A All-State honoree as a senior ... Led his team to a 20-8 mark and an appearance in the 2A regional semifinals that year.

Personal: Full name is Keith Martin Stone ... Nicknames are K-Stone and K-Smooth ... Born Aug. 25, 1997 ... Parents are William Stone and Julia Nero ... Has an older brother, Jeremy, and a older sister, Kira ... Wears No. 4 because it was his number his last year of AAU basketball and as a dedication to someone close to him ... Graduated from the University of Florida in May 2018 and pursuing a master's degree in liberal arts at Miami ... Favorite athletes are Carmelo Anthony and Jamal Mashburn ... Best sports memory is hitting a game winner against Ocala High School ... Chose Miami because it is close to home and he loved both the staff and the players ... Committed to Miami over Arizona, Arkansas, Maryland, Nevada, USC and others.

CAREER	CAREER STATISTICS								3-Point			Free Throws			Rebo	unds							Sco	ing	
Year	GP	GS	Min	Avg	FG	FGA	Pct	FG	FGA	Pct	FT	FTA	Pct	Off	Def	Tot	Avg	PF	FO	Ast	TO	Blk	StI	Pts	Avg
2015-16*	DNF)																							
2016-17*	34	0	410	12.1	44	104	.423	15	46	.326	20	31	.645	29	45	74	2.2	46	1	18	23	7	11	123	3.6
2017-18*	34	26	817	24.0	98	224	.438	39	92	.424	65	90	.722	53	94	147	4.3	91	1	24	46	29	20	300	8.8
2018-19*	17	13	326	19.2	34	87	.391	15	37	.405	20	33	.606	21	46	67	3.9	34	0	10	24	9	14	103	6.1
2019-20	14	5	297	21.2	23	66	.348	5	28	.179	18	24	.750	22	43	65	4.6	39	2	8	11	7	14	69	4.9
TOTAL	99	44	1850	18.7	199	481	.414	74	203	.365	123	178	.691	125	228	353	3.6	210	4	60	104	52	59	595	6.0
* - at Uni	versit	y of F	lorida																						





DEJAN "DJ" VASILJEVIC

SENIOR | GUARD | 6-3 | 190

Melbourne, Australia | Australian Institute of Sport

- 20-Point Games: Nine (three in 2019-20) - 10-Point Games: 63 (21 in 2019-20)
- 10-Rebound Games: Two (one in 2019-20)
- Five-Assist Games: One (zero in 2019-20)
- Double-Doubles: Two (one in 2019-20)
- Considered by Jim Larrañaga to be one of the best 3-point shooters he has coached
- Long-range shooting ability is his most consistent asset, but

is also very effective getting in the paint and then making runners, floaters and a variety of layups

and the first since Malcolm Grant in 2010-11

9-of-11 from the floor before finishing 9-of-13

- Wore No. 4 as a freshman in 2016-17

Opposition Louisville Florida Atlantic 4 10 2 at UCF Quinnipiac vs. Missouri State vs. Florida vs. UConn at Illinois Alabama A&M vs. Temple Coppin State at Clemson Duke at UCF 8 11 20 17 11 15 9 12 13 16 19 12 8 18 10 18 12 7 at Louisville Pittsburgh at NC State Florida State at Duke at North Carolina Virginia Tech at Pittsburgh NC State at Florida State Boston College Wake Forest at Georgia Tech

Opposition
Lehigh
Stephen F. Austin Bethune-Cookman 20 vs. La Salle
vs. Fresno State
vs. Seton Hall
Rutgers
vs. Yale
at Penn
Houston Bantist 17 10 13 Houston Baptist Florida Atlantic Campbell NC State 6 19 at Louisville at Florida State Wake Forest North Carolina at Syracuse Florida State Virginia Tech at Virginia Notre Dame at North Carolina Clemson 10 7 3 1 at Boston College Georgia Tech at Wake Forest at Duke 5 6 5 4 6 6 3 13 Pittsburgh at Virginia Tech vs. Wake Forest vs. Virginia Tech

2017-18 Opposition Gardner-Webb Navy Florida A&M 15 vs. La Salle North Florida at Minnesota vs. Princeton
Boston University
at George Washington
at Hawai'i 20 vs. New Mexico State vs. Middle Tennessee at Pittsburgh at Georgia Tech Florida State at Clemson Duke at NC State Louisville at Florida State Pittsburgh at Virginia Tech Wake Forest at Boston College 8 14 Virginia Syracuse at Notre Dame 10 16 3 at North Carolina vs. Loyola Chicago

2016-17 Opposition Western Carolina at North Florida Penn s. Stanford vs. Iowa State vs. Florida Rutgers vs. Wofford South Carolina State Florida Atlantic George Washington Columbia NC State at Syracuse Notre Dame at Pittsburgh at Wake Forest at Duke Boston College North Carolina Florida State at NC State Virginia Tech at Louisville Georgia Tech at Virginia Duke at Virginia Tech at Florida State vs. Syracuse vs. North Carolina

vs. Michigan State

VASILJEVIC CAREER / SEASON HIGHS 25~, vs. Missouri State, 11/21/19 Career:

Season: 25~, vs. Missouri State, 11/21/19 ACC: 22, vs. Clemson, 2/13/19

Rebounds

Career: 10*, vs. Quinnipiac, 11/16/19 Season: 10, vs. Quinnipiac, 11/16/19 10, vs. Notre Dame, 2/6/19

Assists

Career: 5~, vs. Seton Hall, 11/25/18 Season: 4, at UCF, 11/12/19 4*, vs. Georgia Tech, 2/23/19

Steals

Career: 4, vs. Pittsburgh, 3/5/19 Season: 2*, vs. Florida State, 1/18/20 4, vs. Pittsburgh, 3/5/19

Blocked Shots

Career: 1*, vs. Clemson, 2/13/19

Season: N/A

1, vs. Clemson, 2/13/19

Field Goals Made

Career: 9,~ vs. Missouri State, 11/21/19 Season: 9~, vs. Missouri State, 11/21/19 ACC: 7*, vs. Virginia Tech, 1/28/20

Field Goal Attempts

Career: 22, vs. NC State, 2/5/20 Season: 22, vs. NC State, 2/5/20 ACC: 22, vs. NC State, 2/5/20

Free Throws Made

Career: 8, vs. Coppin State, 12/21/19 Season: 8, vs. Coppin State, 12/21/19 ACC: 6, at NC State, 1/15/20

Free Throw Attempts

Career: 8, vs. Coppin State, 12/21/19 Season: 8, vs. Coppin State, 12/21/19

5, at Clemson, 12/31/19 3-Point Field Goals Made

Career: 6*, at Illinois, 12/2/19 Season: 6, at Illinois, 12/2/19 6*, at Florida State, 1/27/18 3-Point Field Goal Attempts

Career: 14, vs. NC State, 2/5/20 Season: 14, vs. NC State, 2/5/20 ACC: 14, vs. NC State, 2/5/20

Minutes

Career: 44, at Virginia Tech, 2/19/20 Season: 44, at Virginia Tech, 2/19/20 44, at Virginia Tech, 2/19/20

* Recorded more than once with most recent listed

~ Regular season game at neutral site

- Led the ACC with a 41.1 percent 3-point mark in 2017-18, becoming the fifth Hurricane to pace the league - Set new career highs in points (25) and made field goals (nine) in the win over Missouri State (11/21), starting

- Finished tied for first at the Charleston Classic in 3-point percentage (50.0, 7-of-14), as well as eighth in scoring (14.7) and No. 10 in field goal percentage (54.8, 17-of-31)

- In the Hurricanes' win over Temple (12/17) at the Barclays Center, became the 40th player in program history to reach 1,000 career points, including the ninth under Jim Larrañaga

- Went 8-of-8 from the line against Coppin State (12/21), setting career highs in both makes and attempts

- Connected on at least one 3-pointer in the first 20 contests of both his junior and senior campaigns before going without a make in the 21st-snapping 33- and 22-game streaks-both years

- Selected as one of 30 Senior CLASS Award candidates in the country, including the only representative from the ACC

- Tabbed as one of 10 ACC players on the Dos Equis 3X3U National Championship Watch List

- One of two men's basketball players to be selected as a 2020 ACC Postgraduate Scholarship recipient

- One of four Hurricanes with at least 250 made 3-pointers and one of four with at least 100 makes in ACC play, joining Jack McClinton as the lone players in both groups

- Ranks third all-time at Miami in 3-pointers made (262) and attempted (709), as well as No. 17 in 3-point percentage (37.0)

- Currently sits No. 22 on the ACC's all-time made 3-pointers leaderboard

- Started a GoFundMe page on 1/2 to raise money for the New South Wales Fire Service for its bushfire crisis relief efforts in his home country of Australia and is donating \$5 for every 3-pointer he makes in ACC play-currently at \$160 from 32 makes in 16 games-in a pledge that ESPN's Jay Bilas, Holly Rowe and Dan Shulman all matched on 1/4 before Miami's game against Duke

As a Senior (2019-20): Senior CLASS Award candidate ... Dos Equis 3X3U National Championship Watch List ... ACC Postgraduate Scholarship recipient

As a Junior (2018-19): Played in all 32 games, with 25 starts ... Finished sixth in ACC in 3-point field goals made (2.53/game) ... Hit three or more 3-pointers in 16 games ... Had streak of 33 consecutive games with at least one 3-pointer made snapped on Feb. 2 at Virginia (at the time, was longest active streak in ACC, third-longest in program history and 20th-longest in ACC history) ... Placed No. 21 in the ACC in minutes per game (32.0) ... Hit four 3-pointers and scored 16 points in season opener against Lehigh (11/9) ... Averaged 11.7 ppg and 5.7 rpg in three games at Wooden

DEJAN "DJ" VASILJEVIC



Legacy ... Hit season-high five 3-pointers and scored 19 points at Louisville (1/6) ... Recorded first-career double-double with 15 points and 10 rebounds against Notre Dame (2/6) ... Scored career-high 22 points in win over Clemson (2/13) and hit his first five 3-point attempts to start the second half ... Posted 21 points, including five 3-pointers, against Georgia Tech (2/23) ... Scored 21 points against Wake Forest (3/12) and 17 versus Virginia Tech (3/13) in ACC Tournament, finishing 8-of-17 overall from 3-point range ... Played all 40 minutes for first time in career in the contest against the Hokies.

As a Sophomore (2017-18): All-ACC Academic Team

Played in all 32 games, with 20 starts ... Averaged 9.0 points and 2.5 rebounds per game ... Led ACC in 3-point FG percentage at 41.1 percent (67-163) ... Led team in 3-point field goals (67) ... Hit at least one 3-pointer in 29 of 32 games, including 20 games with two or more ... Hit at least one 3-pointer in 13 straight games to end season ... Connected 32-of-66 3-point attempts over last 11 games of season (.485) ... Made first college start in 2017-18 season opener against Gardner-Webb after coming off bench in all 33 games his freshman year ... After tough shooting night in opener, bounced back to score 16 points against Navy and 15 against Florida A&M ... Hit 3-of-5 from 3-point range and scored 11 points in win at No. 12 Minnesota (11/29) ... Scored career-high 20 points and hit 5-of-7 3-pointers in win over Princeton (12/2) ... Recorded 15 points and hit 3-of-6 3-pointers in win over Boston U. (12/5) ... Averaged 11.3 points and 4.3 rebounds in three games at Diamond Head Classic ... Hit six 3-pointers (five in second half) and matched career high with 20 points at Florida State (1/27) ... Scored 14 points, including nine in the first 5:26, in win at Virginia Tech (2/3) ... Scored 17 points at Boston College, including 11 of Miami's first 16 points (2/10) ... Perfect from field in win at UNC: 4-4 FG, 2-2 3FG, 10 points (2/27) ... Scored team-high 16 points, including 4-6 from 3-point range, in win over Virginia Tech (3/3) ... Hit 4-of-5 field-goal attempts and scored nine points with five rebounds in NCAA Tournament against Loyola Chicago (3/15).

As a Freshman (2016-17):

Miami Record Book Listings: Freshman – Season (since 2004-05): No. 1 3-point field goals made (51), No. 1 3-point field goals attempted (146), No. 5 3-point field goal percentage (34.9% / 51-146).

Freshman – Game (since 2004-05): T-No. 1 3-point field goals made (6), T-No. 1 3-point field goal attempts (12), No. 3 3-point field goal attempts (11).

Season: Played in all 33 games ... Averaged 6.0 points, 1.3 rebounds, 0.5 assists, 0.3 steals in 17.5 minutes per game ... Totaled 197 points, 44 rebounds, 15 assists, 11 steals in 577 minutes ... Hit 35.7 percent (65-182) from the field, 34.9 percent (51-146) from three and 80.0 percent (16-20) at the line ... Led or tied for team high in scoring once and steals twice ... Scored in double digits in eight games ... Notched 3-pointer in 26 outings ... Hit multiple 3-pointers in 13 games ... Multiple assists twice ... Season highs: 18 points at Syracuse, 1/4; 4 rebounds at Virginia, 2/20; 2 assists, twice; 1 steal, 10 times; 1 blocked shot vs. Stanford, 11/24; 29 minutes at Virginia, 2/20 ... Played in all 18 ACC games ... In ACC play averaged 5.3 points, 1.4 rebounds, 0.2 assists, 0.2 steals in 16.7 minutes ... In ACC play totaled 96 points, 25 rebounds, 4 assists and 4 steals in 301 minutes ... Connected on 34.4 percent (32-93) from the field, 33.3 percent (26-78) from three and 60.0 percent (6-10) at the line ... In two ACC Tournament games, averaged 9.5 points, 1.0 rebounds, 1.0 assists and 1.0 steals in 20.5 minutes per game ... Shot 6-18 from the field, 4-14 from three and 3-3 at the line ... In one NCAA Tournament game, had two points, two rebounds, one assist and one steal in 16 minutes ... Hit 1-3 from the field.

High School: Experience of playing in FIBA World Championships ... At 2015 FIBA U19 World Championships in Greece, averaged 13.3 points, 3.1 rebounds and 1.0 assists per game ... At 2014 FIBA U18 Oceania Championships, averaged of 12.6 points, 4.6 rebounds and 4.2 assists per game ... All-tournament team at the 2014 U17s, where he averaged 17.4 points, 6.6 rebounds and 1.3 assists per game and led team to silver medal ... Leading scorer at the 2013 FIBA Oceania U16 Championships, putting up 19.3 points, 3.7 rebounds and 1.0 assists per game ... Won national title with Victorian U18s team ... Captain of the U17 Australian team ... Played in the 2015 Basketball Without Borders Camp ... Participated in adidas Nations Tournament in Los Angeles ... Played at the Australian Institute of Sport (AIS) ... Played in U20 National Championships in Ipswich, averaging 16.3 points, 3.9 rebounds and 1.9 assists, hitting 48 percent of his shots, while notching 20-plus points in three games, with a high of 25 in his first outing.

Personal: Name is pronounced DAY-On Vuh-SEE-Luh-Vitch ... Goes by DJ ... Born April 26, 1997 in Calgary, Alberta, Canada, but moved to Melbourne, Australia, at age six ... Of Serbian descent ... Parents are Todor and Danijela Vasiljevic ... Both parents played semi-pro handball ... Has a younger sister, Ivana ... Started playing basketball at age 12 ... Shaping his game into the mold of Croatian scoring legend, Drazen Petrovic ... Chose to attend Miami over offers from LSU, Louisville and Stanford, among others ... Graduated in May 2019 after majoring in management and minoring in economics ... Enrolled in Miami's graduate sport administration program.

CAREER	CAREER STATISTICS					Total			3-Point			Free Throws			Rebo	ounds							Sco	ring
Year	GP	GS	Min	Avg	FG	FGA	Pct	FG	FGA	Pct	FT	FTA	Pct	Off	Def	Tot	Avg	PF	FO	Ast	TO	Blk	StI	Pts Avg
2016-17	33	0	577	17.5	65	182	.357	51	146	.349	16	20	.800	5	39	44	1.3	31	0	15	13	1	11	197 6.0
2017-18	32	20	731	22.8	104	231	.450	67	163	.411	14	16	.875	15	65	80	2.5	49	0	14	16	2	13	289 9.0
2018-19	32	25	1024	32.0	125	312	.401	81	221	.367	45	49	.918	33	111	144	4.5	50	0	37	27	1	22	376 11.8
2019-20	27	27	922	34.1	124	297	.418	63	179	.352	53	60	.883	8	104	112	4.1	35	0	29	26	2	16	364 13.5
TOTAL	124	72	3254	26.2	418	1022	.409	262	709	.370	128	145	.883	61	319	380	3.1	165	0	95	82	6	62	1226 9.9





SAM WAARDENBURG

#21

REDSHIRT JUNIOR | FORWARD | 6-10 | 215

Auckland, New Zealand | Rangitoto College

- 10-Point Games: 12 (five in 2019-20)
- 10-Rebound Games: Five (all in 2019-20)
- Has the potential to be Miami's best defender and is both bigger and stronger than he was the past two
- A quality 3-point shooter who can also drive to the rim and finish strong
- One of four players, just three of whom are on scholarship, from New Zealand in a high-major league (ACC, Big 12, BIG EAST, Big Ten, Pac-12 and SEC), along with DePaul's Flynn Cameron (Auckland), Washington's Sam Timmins (Dunedin) and TCU walk-on Harrison Young (Auckland)
- Logged his first-career double-digit rebounding game by tallying 11 against Florida Atlantic (11/8) and finished one point shy of a double-double
- In the win over Alabama A&M (12/14), recorded a second straight double-digit scoring game for the first time in his career, as well as set career bests in both free throws made (five) and attempted (nine)
- Coppin State (12/23), posting a career-high 15 points and co-career-best 11 rebounds, as well as setting new top

marks in made field goals (six) and 3-point attempts (five), plus matching his top total

- Notched his first-career double-double in the win over

Opposition Louisville Florida Atlantic at UCF Quinnipiac vs. Missouri State vs. Florida 5 5 5 5 8 9 5 11 6 6 10 vs. UConn at Illinois Alabama A&M vs. Temple Coppin State at Clemson Duke at Louisville 10 3 11 Pittsburgh at NC State Florida State at Duke at North Carolina Virginia Tech at Pittsburgh NC State at Florida State Boston College 0 Wake Forest at Virginia Tech at Notre Dame at Georgia Tech

2018-19				20
Opposition	Р	R	<u>A</u>	<u>Opposition</u>
Lehigh	11	5	2	Gardner-Webb
Stephen F. Austin	2	4	5	Navy
Bethune-Cookman	8		1	Florida A&M
vs. La Salle	10		2	vs. La Salle
vs. Fresno State	6	4	0	North Florida
vs. Seton Hall	5	5	0	at Minnesota
Rutgers	2	3	0	vs. Princeton
vs. Yale	0	0	0	Boston University
at Penn	14	3	0	at George Washi
Houston Baptist	6	3	1	at Hawai'i
Florida Atlantic	4	2	1	vs. New Mexico \$
Campbell	2	4	1	vs. Middle Tenne
NC State	0	0	0	at Pittsburgh
at Louisville	2	8	1	at Georgia Tech
at Florida State	4	0	0	Florida State
Wake Forest	6	9	3	at Clemson
North Carolina	5	3	3	Duke
at Syracuse	0	3	1	at NC State
Florida State	13	2	1	Louisville
Virginia Tech	9	6	3	at Florida State
at Virginia	10	3	0	Pittsburgh
Notre Dame	2	5	0	at Virginia Tech
at North Carolina	8	3	1	Wake Forest
Clemson	6	2	0	at Boston College
at Boston College	10	5	2	Virginia
Georgia Tech	7	2	1	Syracuse
at Wake Forest	4	1	3	at Notre Dame
at Duke	6	3	2	Boston College
Pittsburgh	0	1	2	at North Carolina
at Virginia Tech	0	5	0	Virginia Tech
vs. Wake Forest	6	5	1	vs. North Carolin
vs. Virginia Tech	2	6	1	vs. Loyola Chica

	<u>Opposition</u>	Ρ	R	Α
	Gardner-Webb	-	-	-
	Navy	-	-	-
	Florida A&M	-	-	-
	vs. La Salle	7	2	0
	North Florida	9	6	1
	at Minnesota	0	1	0
	vs. Princeton	0	4	0
	Boston University	0	2	0
	at George Washington	-	-	-
	at Hawai'i	-	-	-
	vs. New Mexico State	0	0	0
	vs. Middle Tennessee	-	-	-
	at Pittsburgh	-	-	-
	at Georgia Tech	-	-	-
	Florida State	-	-	-
	at Clemson	-	-	-
	Duke	-	-	-
	at NC State	0	0	0
	Louisville	0	7	1
	at Florida State	5	1	0
	Pittsburgh	4	4	1
	at Virginia Tech	3	5	0
	Wake Forest	12		1
	at Boston College	6	0	0
	Virginia	6	0	0
	Syracuse	2	4	0
	at Notre Dame	6	2	0
	Boston College	4	6	1
	at North Carolina	3	2	4
	Virginia Tech	0	5	1
	vs. North Carolina	2	3	3
	vs. Loyola Chicago	0	2	4

- in made 3-pointers (three) - Tied his career best and set a new ACC high with 15 points at eighth-ranked Florida State (2/8), making all four of his field goals, his lone
- 3-pointer and all six of his free throws - After starting the first 23 contests of the year, did not play against Boston College (2/12) due to an injury sustained from getting elbowed in the face in practice the day before the game

As a Redshirt Sophomore (2018-19): Played in all 32 games, with 11 starts ... Scored 10 points on perfect shooting (3-3 FG, 2-2 3FG, 2-2 FT) at Boston College (2/17) ... Scored 10 points in 36 minutes at Virginia (2/2) ... Recorded nine points in 30 minutes against Virginia Tech (1/30) ... Scored 13 points on 4-for-4 shooting against Florida State (1/27) ... Grabbed career-high nine rebounds and added six points and three assists in 26 minutes against Wake Forest (1/12) ... Recorded eight rebounds at Louisville (1/6) ... Scored career-high 14 points in 37 minutes at Penn (12/4) ... Averaged 7.0 ppg and 4.3 rpg in three games at Wooden Legacy ... Made first-career start and scored 11 points with career-high five rebounds in career-high 28 minutes in season opener against Lehigh (11/9).

As a Redshirt Freshman (2017-18): Played in 21 games off bench, including each of last 15 contests ... Averaged 3.3 points and 2.8 rebounds per game ... Shot 43.8 percent (14-32) from 3-point range ... Averaged 16.7 minutes per game in conference play ... Did not play in first three games of season (back) ... Made solid Miami debut with seven points and two rebounds in 12 minutes of action vs. La Salle (11/22) ... Scored nine points and added six rebounds against North Florida (11/25) ... Saw first action in ACC play in final minute of first half at NC State (1/21) ... Played 13 minutes off bench against Louisville and recorded career-high seven rebounds (1/24) ... Hit three straight 3-pointers in second half and scored career-high 12 points in win over Wake Forest (2/7) ... Nailed pair of 3-pointers and racked up three steals at Boston College (2/10) ... Played season-high 23 minutes and pulled down six rebounds in comeback win over Boston College (2/24).

As a Freshman (2016-17): Enrolled at Miami at the semester break ... Did not compete and redshirted.

WAARDENBURG CAREER / SEASON HIGHS 15*, at Florida State, 2/8/20 Season: 15*, at Florida State, 2/8/20 ACC: 15, at Florida State, 2/8/20 Rebounds Career: 11*, vs. Florida State, 1/18/20 Season: 11*, vs. Florida State, 1/18/20 11, vs. Florida State, 1/18/20 Career: 5, vs. Stephen F. Austin, 11/13/18 Season: 2*, at Pittsburgh, 2/2/20 4, at North Carolina, 2/27/18 Steals Career: 3, at Boston College, 2/10/18 Season: 2*, at Duke, 1/21/20 3, at Boston College, 2/10/18 Blocked Shots

Career: 3~, vs. Temple, 12/17/19 Season: 3~, vs. Temple, 12/17/19 ACC: 2*, at Notre Dame, 2/23/20

Field Goals Made Career: 6, vs. Coppin State, 12/21/19

Season: 6, vs. Coppin State, 12/21/19 ACC: 4*, at Florida State, 2/8/20 Field Goal Attempts

Career: 10~, vs. La Salle, 11/22/18 Season: 9*, vs. Pittsburgh, 1/12/20 9*, vs. Pittsburgh, 1/12/20 ACC:

Free Throws Made Career: 6, at Florida State, 2/8/20 Season: 6, at Florida State, 2/8/20 ACC:_ 6, at Florida State, 2/8/20

Free Throw Attempts

Career: 9, vs. Alabama A&M, 12/14/19 Season: 9, vs. Alabama A&M, 12/14/19 6, at Florida State, 2/8/20

3-Point Field Goals Made

Career: 3*, vs. Coppin State, 12/21/19 Season: 3, vs. Coppin State, 12/21/19 3, vs. Wake Forest, 2/7/18

3-Point Field Goal Attempts Career: 5*, at Clemson, 12/31/19 Season: 5*, at Clemson, 12/31/19 5, at Clemson, 12/31/19

Minutes

Career: 41, vs. Florida State, 1/18/20 Season: 41, vs. Florida State, 1/18/20 41, vs. Florida State, 1/18/20

- * Recorded more than once with most recent listed
- ~ Regular season game at neutral site

High School: Won tournament MVP honors when he helped Rangitoto College win the SAS Secondary Schools National Championship. In the final game, he had 18 points, eight rebounds and four blocks ... Internationally, has represented New Zealand in the FIBA 3x3 U18 World Championship in Kazakhstan ... On the U17 team that won silver at the age-groups FIBA Oceania Championships ... Member of the U16 team that won bronze at the Australian State Championships ... Played in adidas Nations Tournament in Los Angeles, averaging 13.4 points and 6.4 rebounds in five outings, finishing 7-of-11 from long range in the event and to be named one of the top 10 players of the camp ... Played in the National Basketball Players Association (NBPA) Top 100 High School Basketball Camp in Charlottesville, Va. ... Named the most outstanding player at both the Nike All Asia Camp in Beijing and the Basketball Without Borders Camp in Australia ... Spent time with the Supercity Rangers and the Breakers Academy, which led him to a role as a development player for the SKYCITY Breakers ... Played games in the United States with Harbour Basketball.

Personal: Joins Hurricanes DJ Vasiljevic and Deng Gak, both of Australia, as the third player from the Australasia region of the South Pacific ... Majoring in geography with a minor in sociology ... Chose Miami over offers from Virginia, SMU and Utah.

CAREER	STAT	ISTIC	cs		Total			3-Po	int		Free	Throws	6		Rebo	unds							Sco	ring	
Year	GP	GS	Min	Avg	FG	FGA	Pct	FG	FGA	Pct	FT	FTA	Pct	Off	Def	Tot	Avg	PF	F0	Ast	TO	Blk	Stl	Pts	Avg
2016-17	DNF)																							
2017-18	21	0	310	14.8	24	58	.414	14	32	.438	7	8	.875	26	33	59	2.8	31	0	17	14	9	10	69	3.3
2018-19	32	11	798	24.9	56	134	.418	19	54	.352	39	52	.750	35	78	113	3.5	71	0	38	37	11	16	170	5.3
2019-20	26	23	741	28.5	57	129	.442	13	46	.283	36	53	.679	41	115	156	6.0	45	1	27	29	27	19	163	6.3
TOTAL	79	34	1849	23.4	137	321	.427	46	132	.348	82	113	.726	102	226	328	4.2	147	1	82	80	47	45	402	5.1





ANTHONY WALKER

Freshman | Forward | 6-9 | 208

#11

Baltimore, Md. | Brewster Academy (N.H.)

- 10-Point Games: One (one in 2019-20)
- Possesses tremendous long-term potential
- Expected to make an impact as a freshman, but will improve as he gains valuable experience
- Logged nine points and five rebounds versus fifth-ranked Louisville (11/5) in the first game of his career
- After playing 11 total minutes and logging three "DNPs" in the prior five games, saw 13 minutes of action in the game against Florida State (1/18) and followed that with a then-career-high 24 at Duke (1/21) in the Hurricanes' next outing
- Set career highs in points (14), field goals made (four) and attempted (eight), free throws made (five) and attempted (five), 3-point attempts (four) and minutes (25) at North Carolina (1/25), plus tied his high in made 3-pointers (one)
- In the win over Boston College (2/12), finished with nine points, tying his second-highest mark in a game, on 4-of-7 shooting, matching his most makes in a contest

High School: Graduated from Brewster Academy (N.H.) ... Listed as a four-star prospect by ESPN, as well as a three-star recruit by 247Sports and Rivals ... Tabbed as the No. 33 power forward in the country by both 247Sports and Rivals ... McDonald's All-American Game nominee ... Helped Brewster win the National Prep Championships and a region championship, as well as reach the NEPSAC AAA title game, during his lone year with the team ... Led Perry Hall (Md.) to 4A state crowns, the first two in school history, as a junior and sophomore ... Attended Hope Academy (Ga.) as a freshman and did not play basketball ... Member of multiple high schools honor rolls ... Numerous NBA players have attended Brewster, including Will Barton, Donovan Mitchell, Thomas Robinson and TJ Warren.

Personal: Full name is Anthony Edward Walker III ... Born Feb. 9, 2001 ... Parents are Anthony Walker, Jr., and Towanda Hayes ... Has a younger brother, Darius ... Majoring in sociology ... Started playing competitive basketball as a 15-year-old sophomore ... Favorite athlete is Giannis Antetokounmpo ... Best sports memory is making a game-winning shot

WALKER CAREER / SEASON HIGHS

Career: 14, at North Carolina, 1/25/20 Season: 14, at North Carolina, 1/25/20 ACC: 14, at North Carolina, 1/25/20

Rebounds

Career: 7, vs. NC State, 2/5/20 Season: 7, vs. NC State, 2/5/20 ACC: 7, vs. NC State, 2/5/20

Assists

Career: 2, at Florida State, 2/8/20 Season: 2, at Florida State, 2/8/20 ACC: 2, at Florida State, 2/8/20

Steals

Career: 2, at UCF, 11/12/19 Season: 2, at UCF, 11/12/19

CC: 1*, vs. Boston College, 2/12/20

Blocked Shots

Career: 3~, vs. UConn, 11/24/19 Season: 3~, vs. UConn, 11/24/19 ACC: 2, vs. Virginia Tech, 1/28/20

Field Goals Made

Career: 4*, vs. Boston College, 2/12/20 Season: 4*, vs. Boston College, 2/12/20 ACC: 4*, vs. Boston College, 2/12/20

Field Goal Attempts

Career: 8, at North Carolina, 1/25/20 Season: 8, at North Carolina, 1/25/20 ACC: 8, at North Carolina, 1/25/20

Free Throws Made

Career: 5, at North Carolina, 1/25/20 Season: 5, at North Carolina, 1/25/20 ACC: 5, at North Carolina, 1/25/20

Free Throw Attempts

Career: 5, at North Carolina, 1/25/20 Season: 5, at North Carolina, 1/25/20 ACC: 5, at North Carolina, 1/25/20

3-Point Field Goals Made

Career: 1*, at North Carolina, 1/25/20 Season: 1*, at North Carolina, 1/25/20 ACC: 1*, at North Carolina, 1/25/20

3-Point Field Goal Attempts

Career: 4, at North Carolina, 1/25/20 Season: 4, at North Carolina, 1/25/20 ACC: 4, at North Carolina, 1/25/20

Minutes

Career: 25, at North Carolina, 1/25/20 Season: 25, at North Carolina, 1/25/20 ACC: 25, at North Carolina, 1/25/20

~ Regular season game at neutral site

in the state playoffs as a junior ... Chose Miami because he felt was a great fit both basketball-wise and academically ... Committed to Miami over Kansas, Maryland, Pittsburgh, Seton Hall and VCU.

CAREER	STAT	ISTIC	CS		Tota			3-Po	int		Free	Throws	5		Rebo	ounds							Scor	ring	
Year	GP	GS	Min	Avg	FG	FGA	Pct	FG	FGA	Pct	FT	FTA	Pct	Off	Def	Tot	Avg	PF	FO	Ast	TO	Blk	StI	Pts	Avg
2019-20	23	0	298	13.0	31	77	.403	3	19	.158	15	21	.714	23	29	52	2.3	31	0	5	14	16	13	80	3.5
TOTAL	23	0	298	13.0	31	77	.403	3	19	.158	15	21	.714	23	29	52	2.3	31	0	5	14	16	13	80	3.5

^{*} Recorded more than once with most recent listed



ISAIAH WONG

Freshman | Guard | 6-3 | 172



Piscataway, N.J. | Monsignor Bonner (Pa.)

- 20-Point Games: Three (all in 2019-20)
- 10-Point Games: Nine (all in 2019-20)
- 10-Rebound Games: One (one in 2019-20)
- Double-Doubles: One (one in 2019-20)
- High-octane scorer who is consistently in attack mode
- Aggressive player at both ends of the court
- At North Carolina (1/25), after scoring 20 points in the prior nine games combined, finished with then-career highs in points (19), field goals made (six) and attempted (11), 3-pointers made (two) and attempted (six), made free throws (five) and minutes (35), plus tied his top marks in assists (three)
- His 19 points versus the Tar Heels, which came in his first collegiate start in place of the injured Kameron McGusty, were the most by a Miami freshman since Lonnie Walker IV had the same total on 2/19/18 versus Notre Dame
- Scored in double figures in each of his first nine starts after not tallying even nine points in a game through the first 18 outings of his career
- Set career highs in points (23), made field goals (eight) and field goals attempted (12), as well as tied his top mark in made free throws (five), at eighth-ranked Florida State (2/8)
- Against the Seminoles, became the eighth Miami freshman, including the sixth true freshman, to record a 20-point performance in the ACC era (2004-05) and just the third of that group to do so on the road
- Posted 21 points, five rebounds, three assists and zero turnovers in the win over Boston College (2/12), finishing 7-of-10 from the floor, 2-of-2 on 3-pointers and 5-of-6 at the line
- Named ACC Freshman of the Week on 2/17, becoming the seventh Hurricane to claim the award and furst since Lonnie Walker IV on 2/5/18, after averaging 17.0 points on 60.0 percent shooting in wins over Boston College (2/12) and Wake Forest (2/15), adding 4.5 rebounds and 3.0 assists per outing
- One of six Miami freshmen-fifth true freshman-with back-to-back 20-point games since the program rebirth in 1985-86, including the second in the ACC era fourth to do so in league action
- Finished with career highs in points (27) and rebounds (12) in the triple-overtime win at Virginia Tech (2/19), logging his first double-double, the first by a Miami freshman since Bruce Brown, Jr., against George Washington on 12/22/16
- With Miami down by seven in the closing minutes of regulation against the Hokies, went on a personal 11-2 run to help force overtime, then hit a gametying jump-shot with six seconds left in the first overtime and another with 16 seconds left in the second overtime
- Went 14-of-14 at the line versus the Hokies, tying Chris Lykes for the second-most makes without a miss in program history and matching the best such mark in the ACC in 2019-20
- His 27 points are the 10th-most by a Miami freshman-ninth-most by a true freshman-since the program rebirth and he is the ninth freshman-eighth true freshman-since then to log a 25-point outing, including the fifth-fourth true freshman-to do so on the road
- One of four Division I players in the last 10 seasons to post 27-plus points, 12-plus rebounds and 14-plus made free throws in a game, along with South Dakota State's Mike Daum (1/3/18 at North Dakota State), High Point's John Brown (2/15/14 at Radford) and USC's Nikola Vucevic (12/29/10 vs. Washington), the latter of whom was the last high-major player to do so, over nine yearss ago

The last high-major conference play with 27-plus points, 12-plus rebounds and 14 made free throws without a miss in a game was USC junior Nikola Vucevic, who did so on Dec. 29, 2010, at home against Washington

- The only DI freshman in the last 10 seasons with 25-plus points, 10-plus rebounds and 10-plus made free throws without a miss in a game, as well as one of just two players, regardless of class-along with Washington State sophomore CJ Elleby-to do so in 2019-20
- The only other Miami freshman with multiple 20-point outings in conference road action is Darius Rice, who did so three times in BIG EAST play in 2000-01, while Rice (twice) and Durand Scott (2009-10) are the only other with a 25-point performance in a conference road contest
- Fifth Miami freshman-fourth true freshman-since the rebirth with multiple 20-point games on the road, including the first of the ACC era, and the 13th-11th true freshman-with at least three total 20-point performances, including the fourth of the ACC era, joining Lonnie Walker IV (2017-18), Bruce Brown, Jr. (2016-17) and Durand Scott (2009-10)
- Named ACC Freshman of the Week for the second time in a row on 2/24 after averaging 19.5 points and 7.5 rebounds in Miami's victory at Virginia Tech (2/19) and its setback at Notre Dame (2/23)
- One of four Hurricanes to win multiple ACC Freshman of the Week honors and the only one other than Lonnie Walker IV to do so in back-to-back weeks, while just one other Hurricane (Tim James in 1995-96) did so consecutively when Miami was in the BIG EAST
- One of 14 players since the start of the 2010-11 campaign-Jim Larrañaga's first at Miami-to win consecutive ACC Freshman of the Week honors, with eight of the prior 13 going top-10 in the NBA Draft and all making the NBA: North Carolina's Coby White (2018-19), Duke's RJ Barrett (2018-19), Miami's

Lonnie Walker IV (2017-18), Duke's Marvin Bagley III (2017-18), Duke's Jayson Tatum (2016-17), Boston College's Ky Bowman (2016-17), Duke's Brandon Ingram (2015-16), Florida State's Dwayne Bacon (2015-16), Duke's Jahlil Okafor (2014-15), Duke's Jabari Parker (2013-14), Boston College's Olivier Hanlan (2012-13), Duke's Austin Rivers (2011-12) and Duke's Quinn Cook (2011-12)

As a Freshman (2019-20): Two-time ACC Freshman of the Week (2/17, 2/24) ... College Sports Madness ACC Player of the Week (2/17)

High School: Graduated from Monsignor Bonner (Pa.) ... Consensus top-90, four-star recruit ... Ranked No. 78 nationally, including No. 12 among point guards, by Rivals ... Tabbed No. 83 in the country and No. 16 among shooting guards by ESPN ... Listed No. 87 overall, including No. 13 among combo guards, by 247Sports, as well as No. 79 nationally in its composite rankings ... McDonald's All-American Game nominee ... Helped Bonner go 22-6 and reach the 4A state finals his senior season, logging 29 points and eight rebounds in the title game ... Averaged 22.0 points and 7.4 rebounds per game, claiming a second straight Philadelphia Catholic League MVP distinction ... Posted 22.3 points and 6.9 boards per game as a junior, winning his first PCL MVP award ... Attended Notre Dame (N.J.) the first two years of his high school tenure ... Won the Mercer County Tournament title as a freshman ... Notable Bonner alums include former NBA general managers John Nash and Ed Stafanski, La Salle head men's basketball coach Ashley Howard, Villanova head women's basketball coach Harry Perretta, 1973 Heisman Trophy winner John Cappelletti and 12-year NFL veteran Anthony Becht.

Personal: Full name is Isaiah Robert-Johan Wong ... Nickname is Zay ... Born Jan. 28, 2001 ... Parents are Terrence and Lachelle Wong ... Has two older brothers, Brian and Tyler, and a younger brother, Elijah ... Majoring in sport administration ... Favorite athlete is Kobe Bryant ... Best sports memory is making a game-winning shot against Roman Catholic in a league game as a senior ... Chose Miami because he felt it was a great opportunity and he could have a big role ... Committed to Miami over Clemson, Connecticut, Pittsburgh and Villanova.

CAREER	STAT	risti(cs		Tota			3-Po	int		Free	Throws	S		Rebo	ounds							Scor	ring	
Year	GP	GS	Min	Avg	FG	FGA	Pct	FG	FGA	Pct	FT	FTA	Pct	Off	Def	Tot	Avg	PF	FO	Ast	TO	Blk	StI	Pts	Avg
2019-20	27	9	535	19.8	67	155	.432	16	39	.410	58	71	.817	21	47	68	2.5	34	0	25	39	8	10	208	7.7
TOTAL	27	9	535	19.8	67	155	.432	16	39	.410	58	71	.817	21	47	68	2.5	34	0	25	39	8	10	208	7.7

Opposition Louisville Florida Atlantic at UCF Quinnipiac vs. Missouri State vs. Florida vs. UConn at Illinois Alabama A&M vs. Temple Coppin State at Clemson Duke at Louisville Pittsburgh at NC State Florida State at Duke at North Carolina Virginia Tech 2 1 2 7 1 5 4 12 3 at Pittsburgh 15 12 23 21 13 NC State at Florida State Boston College Wake Forest at Virginia Tech at Notre Dame at Georgia Tech

WONG CAREER / SEASON HIGHS

Career: 27, at Virginia Tech, 2/19/20 Season: 27, at Virginia Tech, 2/19/20 ACC: 27, at Virginia Tech, 2/19/20

Rebounds

Career: 12, at Virginia Tech, 2/19/20 Season: 12, at Virginia Tech, 2/19/20 12, at Virginia Tech, 2/19/20

Career: 3*, vs. Wake Forest, 2/15/20 Season: 3*, vs. Wake Forest, 2/15/20 3*, vs. Wake Forest, 2/15/20

Steals

Career: 3, vs. NC State, 2/5/20 Season: 3, vs. NC State, 2/5/20 3, vs. NC State, 2/5/20

Blocked Shots

Career: 1*, at Virginia Tech, 2/19/20 Season: 1*, at Virginia Tech, 2/19/20 ACC: 1*, at Virginia Tech, 2/19/20 Field Goals Made

Career: 8, at Florida State, 2/8/20 Season: 8, at Florida State, 2/8/20 8, at Florida State, 2/8/20

Field Goal Attempts

Career: 16, at Virginia Tech, 2/19/20 Season: 16, at Virginia Tech, 2/19/20 ACC: 16, at Virginia Tech, 2/19/20

Free Throws Made

Career: 14, at Virginia Tech, 2/19/20 Season: 14, at Virginia Tech, 2/19/20 ACC: 14, at Virginia Tech, 2/19/20

Free Throw Attempts

Career: 14, at Virginia Tech, 2/19/20 Season: 14, at Virginia Tech, 2/19/20 14, at Virginia Tech, 2/19/20

3-Point Field Goals Made

Career: 2*, at Florida State, 2/8/20 Season: 2*, at Florida State, 2/8/20 2*, at Florida State, 2/8/20

3-Point Field Goal Attempts

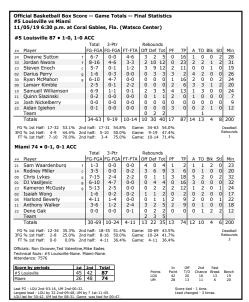
Career: 6, at North Carolina, 1/25/20 Season: 6, at North Carolina, 1/25/20 6, at North Carolina, 1/25/20

Minutes

Career: 42, at Virginia Tech, 2/19/20 Season: 42, at Virginia Tech, 2/19/20 42, at Virginia Tech, 2/19/20

^{*} Recorded more than once with most recent listed

BOX SCORES



	rida Atlantic 60 • 1-	1 0-	0 0-116												
	rida Atlantic 60 • 1-	1, 0-	Total	3-Ptr		Reh	nound	k							
	Player		FG-FGA	FG-FGA	FT-FTA	Off	Def T	ot	PF	TP	Α	то	RIV	Stl	Mi
01	Madiaw Niang	- 1	2-7	0-2	3-4	4		12	2	7	0	1	3	1	2
03	Javlen Sebree	ſ	1-10	0-6	1-2	1	3	4	0	3	1	0	1	0	24
25	Karlis Silins	- ;	4-8	2-4	2-2	2	3	5	4	12	Ô	1	Ô	0	1.
11	Michael Forrest	9	1-4	1-3	0-0	2	0	2	1	3	2	3	0	1	2
23	Richardson Maitre	9	1-4	0-0	0-0	ñ	2	2	Ô	2	3	1	1	1	1
00	Cornelius Taylor	- 1	4-9	2-4	0-0	1	1	2	1	10	1	2	0	0	2
02	Everett Winchester		1-4	0-1	1-2	0	0	0	0	3	1	1	0	1	1
04	D.J. Robertson		0-2	0-0	0-0	0	1	1	1	0	2	1	1	0	- 7
05	Carrington McCaskill		2-2	0-0	1-2	ő	Ô	ô	Ô	5	0	Ô	Ô	0	
12	Aleksandar Zecevic		3-5	0-1	0-0	1	3	4	1	6	1	1	1	0	19
13	Kenan Blackshear		1-3	0-0	0-0	1	1	2	1	2	0	2	0	0	1
15	Jailyn Ingram		3-7	1-1	0-0	2	4	6	1	7	0	1	0	0	13
35	Dardan Kapiti		0-1	0-0	0-0	1	0	1	2	0	0	0	0	0	
	Team					2	1	3				1			
	Totals		23-66	6-22	8-12	17	27 4	14	14	60	11	15	7	4	20
	Plaver		Total FG-FGA	3-Ptr	FT-FTA		oound	otl	PF	ТР	Δ	то	RIV	Stl	Mi
21	Sam Waardenhurg	,	4-9	0-1	1-2	5		11	4	9	2	1	1	1	21
	Rodney Miller	c	5-6	0-0	2-2	1	4	5	2	12	2	1	0	2	3
14			6-14	1-6	2-2		3	3	3			0		2	
	Chris Lykes					0				15	2		0		2
00	Chris Lykes DJ Vasilievic	9	3-8	2-4	0-0	0	3	3	0	15	2	0	0	0	
14 00 01 23		9													2
00 01 23	DJ Vasiljevic	9	3-8	2-4	0-0	0	3	3	0	8	1	0	0	0	2
00 01 23 02	DJ Vasiljevic Kameron McGusty	9	3-8 4-12	2-4 0-4	0-0	0	3	3	0	8	1	0	0	0	2: 2: 2: 1: 2:
00 01 23 02 05	DJ Vasiljevic Kameron McGusty Isaiah Wong	9	3-8 4-12 1-3	2-4 0-4 0-0	0-0 0-0 2-2	0 0 1	3 0	3 3 1	0	8 4	1 0	0 0 1	0	0	21
00 01 23 02 05	DJ Vasiljevic Kameron McGusty Isaiah Wong Harlond Beverly	9	3-8 4-12 1-3 6-9	2-4 0-4 0-0 2-3	0-0 0-0 2-2 0-2	0 0 1 0	3 0 3	3 3 1 3	0 0 0 1	8 8 4 14	1 0 4	0 0 1 2	0 1 0 0	0 1 0 1	2:
00 01 23 02 05	DJ Vasiljevic Kameron McGusty Isaiah Wong Harlond Beverly Anthony Walker	9	3-8 4-12 1-3 6-9 1-5	2-4 0-4 0-0 2-3 0-0	0-0 0-0 2-2 0-2 2-4	0 0 1 0	3 0 3 1 0 5	3 3 1 3 2	0 0 0 1 0	8 8 4 14 4	1 0 4 1	0 0 1 2 0	0 1 0 0	0 1 0 1 1	2: 2: 1: 2: 1:
00 01 23 02 05	DJ Vasiljevic Kameron McGusty Isaiah Wong Harlond Beverly Anthony Walker Deng Gak	9	3-8 4-12 1-3 6-9 1-5	2-4 0-4 0-0 2-3 0-0 0-0	0-0 0-0 2-2 0-2 2-4	0 0 1 0 1 0	3 0 3 1 0 5	3 3 1 3 2 0	0 0 0 1 0	8 8 4 14 4	1 0 4 1 0	0 0 1 2 0 0	0 1 0 0	0 1 0 1 1	2: 2: 1: 2: 1:
00 01 23 02 05 11	DJ Vasiljevic Kameron McGusty Isaiah Wong Harlond Beverly Anthony Walker Deng Gak Team	9	3-8 4-12 1-3 6-9 1-5 0-0	2-4 0-4 0-0 2-3 0-0 0-0 5-18	0-0 0-0 2-2 0-2 2-4 0-0	0 0 1 0 1 0 3	3 0 3 1 0 5	3 1 3 2 0 8	0 0 0 1 0 0	8 8 4 14 4 0	1 0 4 1 0	0 0 1 2 0 0	0 1 0 0 1 0	0 1 0 1 1 0	2 1 2 1
00 01 23 02 05 11 22 FG 3FG	DJ Vasiljevic Kameron McGusty Isaiah Wong Harlond Beverly Anthony Walker Deng Gak Team Totals % 1st Half: 14-33 42.4% % 1st Half: 18-8 12.5%	g q	3-8 4-12 1-3 6-9 1-5 0-0 30-66 half: 16 half: 4	2-4 0-4 0-0 2-3 0-0 0-0 5-18	0-0 0-0 2-2 0-2 2-4 0-0 9-14	0 0 1 0 1 0 3 11	3 0 3 1 0 5 28 3	3 1 3 2 0 8 39 45 27	0 0 0 1 0 0 10 .5%	8 8 4 14 4 0	1 0 4 1 0	0 0 1 2 0 0	0 1 0 0 1 0	0 1 0 1 1 0	2 2 1 2 1
00 01 23 02 05 11 22 FG 3FG	DJ Vasiljevic Kameron McGusty Isaiah Wong Harlond Beverly Anthony Walker Deng Gak Team Totals	g q	3-8 4-12 1-3 6-9 1-5 0-0 30-66 half: 16 half: 4	2-4 0-4 0-0 2-3 0-0 0-0 5-18	0-0 0-0 2-2 0-2 2-4 0-0 9-14	0 0 1 0 1 0 3 11	3 0 3 1 0 5 28 3	3 1 3 2 0 8 39 45 27	0 0 0 1 0 0 10 .5%	8 8 4 14 4 0	1 0 4 1 0	0 0 1 2 0 0	0 1 0 0 1 0	0 1 0 1 1 0	2 1 2 1
00 01 23 02 05 11 22 FG 3FG FT	DJ Vasiljevic Kameron McGusty Isalah Wong Harlond Beverly Anthony Walker Deng Gak Team Totals % 1st Half: 14-33 42-4% % 1st Half: 6-10 60.0% slast: Tommy Morrissey John	g q q q q q q q q q q q q q q q q q q q	3-8 4-12 1-3 6-9 1-5 0-0 30-66 half: 16 half: 4 half: 3	2-4 0-4 0-0 2-3 0-0 0-0 5-18 -33 48.5 10 40.0 -4 75.0	0-0 0-0 2-2 0-2 2-4 0-0 9-14 6% Gan 9% Gan	0 0 1 0 1 0 3 11	3 0 3 1 0 5 28 3	3 1 3 2 0 8 39 45 27	0 0 0 1 0 0 10 .5%	8 8 4 14 4 0	1 0 4 1 0	0 0 1 2 0 0	0 1 0 0 1 0	0 1 0 1 1 0	21 21 21 21 11 20 20 20 20 20 20 20 20 20 20 20 20 20
00 01 23 02 05 11 22 FG 3FG FT	DJ Vasiljevic Kameron McGusty Isalah Wong Harlond Beverly Anthony Walker Deng Gak Team Totals % 1st Half: 14-33 42-4% % 1st Half: 1-8 12.5% % 1st Half: 6-10 60.0% ials: Tommy Morrissey, Johrnical folusi: Florida Atlantic	g q q q q q q q q q q q q q q q q q q q	3-8 4-12 1-3 6-9 1-5 0-0 30-66 half: 16 half: 4 half: 3	2-4 0-4 0-0 2-3 0-0 0-0 5-18 -33 48.5 10 40.0 -4 75.0	0-0 0-0 2-2 0-2 2-4 0-0 9-14 6% Gan 9% Gan	0 0 1 0 1 0 3 11	3 0 3 1 0 5 28 3	3 1 3 2 0 8 39 45 27	0 0 0 1 0 0 10 .5%	8 8 4 14 4 0	1 0 4 1 0	0 0 1 2 0 0	0 1 0 0 1 0	0 1 0 1 1 0	21 21 21 21 11 20 20 20 20 20 20 20 20 20 20 20 20 20
00 01 23 02 05 11 22 FG 3FG FT	DJ Vasiljevic Kameron McGusty Isalah Wong Harlond Beverly Anthony Walker Deng Gak Team Totals % 1st Half: 14-33 42-4% % 1st Half: 6-10 60.0% slast: Tommy Morrissey John	g q q q q q q q q q q q q q q q q q q q	3-8 4-12 1-3 6-9 1-5 0-0 30-66 half: 16 half: 4 half: 3	2-4 0-4 0-0 2-3 0-0 0-0 5-18 -33 48.5 10 40.0 -4 75.0	0-0 0-0 2-2 0-2 2-4 0-0 9-14 6% Gan 9% Gan	0 0 1 0 1 0 3 11	3 0 3 1 0 5 28 3	3 1 3 2 0 8 39 45 27	0 0 0 1 0 0 10 .5%	8 8 4 14 4 0	1 0 4 1 0	0 0 1 2 0 0	0 1 0 0 1	0 1 0 1 1 0	21 21 21 21 11 20 20 20 20 20 20 20 20 20 20 20 20 20
00 01 23 02 05 11 22 FG 3FG FT Office	DJ Vasiljevic Kameron McGusty Isalah Wong Harlond Beverly Anthony Walker Deng Gak Team Totals % 1st Half: 14-33 42-4% % 1st Half: 1-8 12.5% % 1st Half: 6-10 60.0% ials: Tommy Morrissey, Johrnical folusi: Florida Atlantic	g q q q q q q q q q q q q q q q q q q q	3-8 4-12 1-3 6-9 1-5 0-0 30-66 half: 16 half: 4 half: 3 sey,Tony Miami-No	2-4 0-4 0-0 2-3 0-0 0-0 5-18 -33 48.5 10 40.0 -4 75.0	0-0 0-0 2-2 0-2 2-4 0-0 9-14 6% Gan 9% Gan	0 0 1 0 1 0 3 11	3 0 3 1 0 5 28 3 1 0 5 28 3 10-66 5-18 9-14	3 1 3 2 0 8 39 45 27 64	0 0 0 1 0 0 0 .5% .8% .3%	8 8 4 14 4 0	1 1 0 4 1 0	0 0 1 2 0 0 1 6	0 1 0 0 0 1 0	0 1 0 1 1 0 8	20 1. 20 1. 20 20 20 20 3
00 01 23 02 05 11 22 FG 3FG FT Office Sco	DJ Vasiljevic Kameron McGusty Isaiah Wong Hartond Beverty Anthony Walker Deng Gak Team Totals % 1st Half: 14-33 42-4% % 1st Half: 1-8 12-5% % 1st Half: 1-10 60.0% iabi: Tommy Morrissey, John mical fodus: Florida Atlantic- ndance: 5168	g 2nd	3-8 4-12 1-3 6-9 1-5 0-0 30-66 half: 16 half: 4 half: 3 rey,Tony Miami-No	2-4 0-4 0-0 2-3 0-0 0-0 5-18 -33 48.5 10 40.0 -4 75.0 Hendersonne.	0-0 0-0 2-2 0-2 2-4 0-0 9-14 6% Gan 9% Gan	0 0 1 0 1 0 3 11	3 3 0 3 1 0 5 28 3 10-66 5-18 9-14	3 1 3 2 0 8 39 45 27 64	0 0 0 1 0 0 10 .5% .8% .3%	8 8 4 4 14 4 0 74 0 T/	1 1 0 4 1 0	0 0 1 2 0 0 1 6	0 1 0 0 0 1 0	0 1 0 1 1 0 8	200 200 200 200 200 200 3
00 01 23 02 05 11 22 FG 3FG FT Office Sco	DJ Vasiljevic Kameron McGusty Isaiah Wong Harlond Beverly Anthony Walker Deng Gak Team Totals % 1st Half: 14-33 42-4% % 1st Half: 18-12-5% % 1st Half: 1-16-10-60.0% inical folis: Florida Atlantic-indence: 5166 re by periods	9 q q q q q q q q q q q q q q q q q q q	3-8 4-12 1-3 6-9 1-5 0-0 30-66 half: 16 half: 3 eey,Tony Miami-No	2-4 0-4 0-0 2-3 0-0 0-0 5-18 -33 48.5 10 40.0 -4 75.0 Hendersoone.	0-0 0-0 2-2 0-2 2-4 0-0 9-14 6% Gan 9% Gan	0 0 1 0 1 0 3 11	3 0 3 1 0 5 28 3 1 0 5 28 3 10-66 5-18 9-14	3 1 3 2 0 8 39 45 27 64	0 0 0 1 0 0 0 .5% .8% .3%	8 8 4 14 4 0	1 1 0 4 1 0	0 0 1 2 0 0 1 6	0 1 0 0 0 1 0	0 1 0 1 1 0 8	20 1. 20 1. 20 20 20 20 3

Official Basketball Box Sc Miami vs UCF 11/12/19 9:00 p.m. at Or														
	na	nao, Fi	ı. (Add	ition Fi	nano	ciai	Are	na)						
Miami 79 • 2-1, 0-1 ACC														
		Total	3-Ptr			ooun								
## Player				FT-FTA		Def			TP		TO			Min
21 Sam Waardenburg	f	1-4	0-1	0-1	1	1	2	3	2	1	1	0	0	18
14 Rodney Miller	С	4-5	0-0	0-0	3	3	6	4	8	0	0	0	0	21
oo Chris Lykes	g	2-6	1-2	6-7	0	1	1	4	11	3	5	0	1	30
01 DJ Vasiljevic	g	6-12	2-7	2-2	1	3	4	2	16	4	1	0	2	34
23 Kameron McGusty	g	6-17	1-7	4-5	1	9	10	0	17	3	0	0	1	35
02 Isaiah Wong		0-0	0-0	0-0	1	0	1	0	0	0	0	0	0	7
os Harlond Beverly		6-11	1-2	2-4	0	1	1	0	15	4	2	0	0	25
11 Anthony Walker		3-6	0-1	0-0	1	1	2	1	6	1	0	2	2	18
22 Deng Gak		1-1	0-0	2-3	1	1	2	2	4	0	0	0	1	12
Team	_	20.62	F 30	46.33	3	1	4		70		9	2	_	200
Totals		29-62	5-20	16-22	12	21	33	16	79	16	9	- 2	7	200
3FG % 1st Half: 2-13 15.4%	2nd		-30 56.7 -7 42.9 -16 75.0	9% Gan	ne: 2 ne: ne: 1	5-20	25	.8% .0% .7%						Deadball ebounds 3,1
		Total	3-Ptr		Rel	ooun	ds							
** Player		FG-FGA	FG-FGA	FT-FTA	Off	Def	Tot	PF	TP	A	TO	Blk	Stl	Min
35 Collin Smith	f	4-6	0-0	0-2	1	2	3	5	8	1	2	0	0	22
nz Matt Milon	q	2-10	1-7	1-2	3	2	5	0	6	0	1	0	3	23
04 Ceasar DeJesus	g	4-12	0-3	3-4	0	3	3	3	11	2	4	0	0	31
12 Dazon Ingram	g	4-6	0-0	1-3	2	4	6	4	9	4	4	1	0	30
20 Frank Bertz	g	5-7	3-5	0-0	3	2	5	0	13	4	0	0	0	30
03 Dre Fuller Jr.		0-0	0-0	0-0	0	1	1	0	0	1	0	0	0	4
os Avery Diggs		3-5	0-0	0-0	1	4	5	2	6	1	3	0	0	23
13 Brandon Mahan		1-4	0-2	0-0	1	0	1	0	2	0	1	1	0	8
14 Ibrahim Famo Doumbia		1-3	0-0	0-0	3	4	7	2	2	1	2	1	0	9
22 Darin Green Jr.		5-9	3-7	0-1	1	2	3	2	13	0	0	0	1	20
Team					1	0	1							
Totals		29-62	7-24	5-12	16	24	40	18	70	14	17	3	4	200
3FG % 1st Half: 4-10 40.0% FT % 1st Half: 3-5 60.0% Officials: William Covington, Chuck	2nd 2nd Jor	I half: 2 ies,Pat Ac	-14 21.4 -7 28.6	1% Gan	ne: 2 ne: ne:	7-24	29	.2%						Deadball ebounds 2
Technical fouls: Miami-Chris Lykes. Attendance: 7514 Score by periods 1:			otal					In	0		2nd	E-	ect.	
Miami 3			79			Point	s	Paint	T/	0 0	Chano	e Br	eak	Bench
UCF 2			70			UCF		38 42	1		8 17		3 8	25 23
Last FG - UM 2nd-03:15, UCF 2nd-00:1 Largest lead - UM by 15 2nd-06:06, UC UM led for 34:33. UCF led for 04:36. G	CF b								core t				i.	

Οι	innipiac 52 • 0-2, 0	-0 MA	AC												
•			Total	3-Ptr		Rel	ooun	ds							
	Plaver		FG-FG/	FG-FGA	FT-FTA	Off	Def	Tot	PF	TP	l a	то	Blk	StI	Min
13	Aaron Falzon	f	1-6	1-6	0-0	0	0	0	2	3	1	3	0	1	25
25	Jacob Rigoni	f	5-12	3-8	0-0	0	3	3	1	13	1	1	0	0	27
45	Kevin Marfo	f	2-6	0-0	5-8	3	10	13	1	9	1	1	3	1	30
05	Tyrese Williams	g	2-7	0-4	0-0	1	4	5	3	4	2	2	1	1	26
22	Rich Kelly	9	2-12	1-8	2-2	1	3	4	1	7	0	3	0	0	32
02	Matt Balanc		0-6	0-4	0-0	0	4	4	1	0	2	1	0	0	24
03	Savion Lewis		8-13	0-0	0-0	0	3	3	2	16	1	1	0	0	26
04	Seth Pinkney		0-1	0-0	0-0	2	4	6	1	0	1	0	0	0	10
	Team					1	2	3							
	Totals		20-63	5-30	7-10	8	33	41	12	52	9	12	4	3	200
	ami 80 • 3-1, 0-1 A	СС	Total	3-Ptr	FT-FTA		ooun		DE	тр	۵ ا	TO	RIL	SH	l _{Min}
	Player		FG-FG/	3-Ptr FG-FGA	FT-FTA	Off	Def	Tot		TP 4		TO 1		Stl	Min 21
	Player Sam Waardenburg	f		FG-FGA					PF 0	TP 4 4	A 1	TO 1	Blk 1	Sti	Min 21 21
## 21	Player	f	FG-FG/	FG-FGA 0-0	0-0	Off 5	Def 0	Tot 5	0	4	1	1	1	1	21
## 21 14	Player Sam Waardenburg Rodney Miller	f c	2-6 2-5	0-0 0-0	0-0 0-0	Off 5	Def 0 4	Tot 5 7	0	4	1	1	1	1	21 21
## 21 14 00	Player Sam Waardenburg Rodney Miller Chris Lykes	f	2-6 2-5 5-12	0-0 0-0 2-6	0-0 0-0 0-0	Off 5 3 0	0 4 4	Tot 5 7 4	0 3 2	4 4 12	1 0 1	1 1 0	1 1 1	1 0 1	21 21 28
## 21 14 00 01	Player Sam Waardenburg Rodney Miller Chris Lykes DJ Vasiljevic	f c q	2-6 2-5 5-12 4-11	FG-FGA 0-0 0-0 2-6 3-9	0-0 0-0 0-0 2-2	Off 5 3 0	Def 0 4 4 10	Tot 5 7 4 10	0 3 2 1	4 4 12 13	1 0 1	1 1 0 1	1 1 1 0	1 0 1	21 21 28 28
## 21 14 00 01 23	Player Sam Waardenburg Rodney Miller Chris Lykes DJ Vasiljevic Kameron McGusty	f c q	2-6 2-5 5-12 4-11 7-11	FG-FGA 0-0 0-0 2-6 3-9 4-6	0-0 0-0 0-0 2-2 4-4	Off 5 3 0 0	Def 0 4 4 10 3	Tot 5 7 4 10 3	0 3 2 1 0	4 12 13 22	1 0 1 1 3	1 0 1 2	1 1 1 0 0	1 0 1 0	21 21 28 28 33
## 21 14 00 01 23 02	Player Sam Waardenburg Rodney Miller Chris Lykes DJ Vasiljevic Kameron McGusty Isaiah Wong	f c q	2-6 2-5 5-12 4-11 7-11 2-8	FG-FGA 0-0 0-0 2-6 3-9 4-6 1-1	0-0 0-0 0-0 2-2 4-4 2-2	Off 5 3 0 0 0 1	Def 0 4 4 10 3 0	Tot 5 7 4 10 3	0 3 2 1 0	4 12 13 22 7	1 0 1 1 3	1 0 1 2 0	1 1 1 0 0	1 0 1 0 1	21 21 28 28 33 15
## 21 14 00 01 23 02 05	Player Sam Waardenburg Rodney Miller Chris Lykes DJ Vasiljevic Kameron McGusty Isaiah Wong Harlond Beverly Anthony Walker Filippos Gkogkos	f c q	FG-FG/ 2-6 2-5 5-12 4-11 7-11 2-8 4-13 2-3 0-0	FG-FGA 0-0 0-0 2-6 3-9 4-6 1-1 2-4 0-0 0-0	0-0 0-0 0-0 2-2 4-4 2-2 0-1 0-0	Off 5 3 0 0 0 1 0	Def 0 4 4 10 3 0 3 2	Tot 5 7 4 10 3 1 3 0	0 3 2 1 0 0 3 1	4 4 12 13 22 7 10 4 0	1 0 1 1 3 2 3 1 0	1 0 1 2 0 2 0	1 1 0 0 0 0 0	1 0 1 0 1 0 2 0	21 28 28 33 15 21 15
21 14 00 01 23 02 05 11	Player Sam Waardenburg Rodney Miller Chris Lykes DJ Vasiljevic Kameron McGusty Isaiah Wong Harlond Beverly Anthony Walker Filippos Gkogkos Willie Herenton	f c q	FG-FG/ 2-6 2-5 5-12 4-11 7-11 2-8 4-13 2-3 0-0 0-0	FG-FGA 0-0 0-0 2-6 3-9 4-6 1-1 2-4 0-0 0-0 0-0	0-0 0-0 0-0 2-2 4-4 2-2 0-1 0-0 0-0	Off 5 3 0 0 1 0 1 0	Def 0 4 4 10 3 0 3 2 0	Tot 5 7 4 10 3 1 3 0 0	0 3 2 1 0 0 3 1 0	4 4 12 13 22 7 10 4 0	1 0 1 1 3 2 3 1 0	1 1 0 1 2 0 2 0 0	1 1 0 0 0 0 0 0	1 0 1 0 1 0 2 0 0	21 28 28 33 15 21 15 1 2
21 14 00 01 23 02 05 11 13	Player Sam Waardenburg Rodney Miller Chris Lykes DJ Vasiljevic Kameron McGusty Isaiah Wong Harlond Beverly Anthony Walker Filippos Gkogkos Willie Herenton Deng Gak	f c q	FG-FG/ 2-6 2-5 5-12 4-11 7-11 2-8 4-13 2-3 0-0	FG-FGA 0-0 0-0 2-6 3-9 4-6 1-1 2-4 0-0 0-0	0-0 0-0 0-0 2-2 4-4 2-2 0-1 0-0	Off 5 3 0 0 0 1 0 1 0 0	Def 0 4 4 10 3 0 3 2 0 4	Tot 5 7 4 10 3 1 3 0 0 4	0 3 2 1 0 0 3 1	4 4 12 13 22 7 10 4 0	1 0 1 1 3 2 3 1 0	1 0 1 2 0 2 0 0 1 0	1 1 0 0 0 0 0	1 0 1 0 1 0 2 0	21 28 28 33 15 21 15
## 21 14 00 01 23 02 05 11	Player Sam Waardenburg Rodney Miller Chris Lykes DJ Vasiljevic Kameron McGusty Isaiah Wong Harlond Beverly Anthony Walker Filippos Gkogkos Willie Herenton Deng Gak Team	f c q	FG-FG/ 2-6 2-5 5-12 4-11 7-11 2-8 4-13 2-3 0-0 0-0 2-3	FG-FGA 0-0 0-0 2-6 3-9 4-6 1-1 2-4 0-0 0-0 0-0	0-0 0-0 0-0 2-2 4-4 2-2 0-1 0-0 0-0 0-0	Off 5 3 0 0 1 0 1 0 0 0	Def 0 4 4 10 3 0 3 2 0 0 4 5	Tot 5 7 4 10 3 1 3 0 0 4 5	0 3 2 1 0 0 3 1 0 1	4 12 13 22 7 10 4 0 0 4	1 0 1 1 3 2 3 1 0 0	1 0 1 2 0 2 0 0 1 0	1 1 0 0 0 0 0 0 0 2	1 0 1 0 1 0 2 0 0 1	21 28 28 33 15 21 15 1 2
21 14 00 01 23 02 05 11 13 15 22 FG 3FG F	Player Sam Waardenburg Rodney Miller Chris Lykes DJ Vasiljevic Kameron McGusty Isaiah Wong Harlond Bewerly Harlond Bewerly Harlond Bewerly Harlond Bewerly Harlond Bewerly Totals S % 1st Helf: 12-37 32-4 S % 1st Helf: 11-11 9-1 T % 1st Helf: 4-4 100	f c g g g g g g g g g g g g g g g g g g	FG-FG/ 2-6 2-5 5-12 4-11 7-11 2-8 4-13 2-3 0-0 0-0 2-3 30-72 4 half: 1 4 half: 1 4 half: 1 4 half: 1	FG-FGA 0-0 0-0 2-6 3-9 4-6 1-1 2-4 0-0 0-0 0-0 12-26	0-0 0-0 0-0 2-2 4-4 2-2 0-1 0-0 0-0 0-0 0-0 8-9	Off 5 3 0 0 0 0 1 1 0 0 0 0 0 10 nee: 1 1 nee: 1 1	Def 0 4 4 10 3 0 3 2 0 0 4 5 35	Tot 5 7 4 10 3 1 1 3 3 0 0 4 5 45 45 46 6 46	0 3 2 1 0 0 3 1 0 1 1 1	4 12 13 22 7 10 4 0 0 4	1 0 1 1 3 2 3 1 0	1 0 1 2 0 2 0 0 1 0	1 1 0 0 0 0 0 0	1 0 1 0 1 0 2 0 0 1 0 0 1 0	21 28 28 33 15 21 15 1 2 15
21 14 00 01 23 02 05 11 13 15 22 F(3F) Fe Offii Tec Atte	Player Sam Waardenburg Rodney Miller Chris Lykes D) Vasiljevic Kameron McGusty Lasaih Wong Harlond Seweler Harlond Seweler Harlond Seweler Hilppor Glooplos Willie Herenton Deng Gak Team Totals % 1st Heft 12-37 32-4 % 1st Heft 14-4 100 class: Kellen Nillers 4-4 100 holder Glooplos holde	f c q g g g g g g g g g g g g g g g g g g	FG-FGJ 2-6 2-5 5-12 4-11 7-11 2-8 4-13 2-3 0-0 0-0 2-3 30-72 4 half: 1 4 half: 1 5 half: 1 5 half: 1	FG-FGA 0-0 0-0 2-6 3-9 4-6 1-1 2-4 0-0 0-0 0-0 12-26 8-35 51.4 5 80.6 srsey	0-0 0-0 0-0 2-2 4-4 2-2 0-1 0-0 0-0 0-0 0-0 8-9	Off 5 3 0 0 0 0 1 1 0 0 0 0 0 10 nee: 1 1 nee: 1 1	Def 0 4 4 10 3 0 3 2 0 0 4 5 35	Tot 5 7 4 10 3 1 1 3 3 0 0 4 5 45 45 46 6 46	0 3 2 1 0 0 3 1 0 1 1 1 1 1 1 1 2 7% 2% 9%	4 4 12 13 22 7 10 4 0 0 4	1 0 1 1 3 2 3 1 0 0 0	1 1 0 1 2 0 0 0 0 1 0 0 1 1 9	1 1 0 0 0 0 0 0 0 0 2	1 0 1 0 1 0 2 0 0 1 0 1 0 0 1 0	21 28 28 33 15 21 15 1 2 15
21 14 00 01 23 02 05 11 13 15 22 FG 3FG F Offi Tecc	Player Sam Waardenburg Rodney Miller Chris Lykes D) Vasiljevic Kameron McGusty Isaiah Wong Harfond Beverty Anthony Walker Filippos Gkogkos Willie Herenton Deng Gkog Si Sat Half: 12-37 32-4 Si Sat Half: 11-1 9.1 Catal: Keller Halfer, Kipp Ki	f c g g g g g g g g g g g g g g g g g g	FG-FG/ 2-6 2-5 5-12 4-11 7-11 2-8 4-13 2-3 0-0 0-0 2-3 30-72 d half: 1 d half: 1 d half: 1 d half: 1	FG-FGA 0-0 0-0 2-6 3-9 4-6 1-1 2-4 0-0 0-0 0-0 12-26	0-0 0-0 0-0 2-2 4-4 2-2 0-1 0-0 0-0 0-0 0-0 8-9	Off 5 3 0 0 0 0 1 1 0 0 0 0 0 10 nee: 1 1 nee: 1 1	Def 0 4 4 10 3 0 3 2 0 0 4 5 35	Tot 5 7 4 100 3 1 1 3 3 0 0 4 4 5 45 45 488	0 3 2 1 0 0 3 1 0 1 1 1	4 4 4 12 13 22 7 10 4 0 0 4 80	1 0 1 1 3 2 3 1 0 0 0	1 0 1 2 0 2 0 0 1 0	1 1 1 0 0 0 0 0 0 0 2 5	1 0 1 0 1 0 0 0 0 1 0 0 0 0 1 0 0 0 0 0	21 28 28 33 15 21 15 1 2 15

Mi	issouri State 70 • 2-3	, 0-0	MVC												
			Total	3-Ptr			ound								
	Player		FG-FGA	FG-FGA	FT-FTA	Off	Def T	ot	PF	TP	Α	TO	Blk	Stl	Min
15	Lamont West	f	4-9	1-5	4-4	3	4	7	1	13	1	1	0	0	27
23	Kabir Mohammed	f	2-3	0-0	0-1	3	0	3	2	4	3	1	0	1	17
30	Tulio Da Silva	f	5-15	0-2	2-2	7	10 1	17	0	12	1	5	0	0	38
00	Tyrik Dixon	q	2-4	0-0	0-0	2	2	4	3	4	4	2	0	0	30
01	Keandre Cook	9	4-13	2-6	2-3	1	6	7	3	12	1	3	0	1	38
04	Ja'Monta Black		0-0	0-0	0-0	0	0	0	0	0	0	0	0	0	2
11	Isiaih Mosley		1-1	0-0	0-0	0	0	0	0	2	0	0	0	0	- 2
24	Ford Cooper, Jr.		1-1	1-1	0-0	0	0	0	2	3	0	2	0	0	9
33	Josh Hall		1-4	0-1	0-0	1	0	1	2	2	1	0	0	0	14
44	Gaige Prim		8-15	0-0	2-3	1	2	3	3	18	2	2	2	0	23
	Team					2	1	3							
	Totals		28-65	4-15	10-13	20	25 4	15	16	70	13	16	2	2	200
	iami 74 • 4-1, 0-1 AC		Total	3-Ptr	FT-FTA		ound								
	Player	_							PF	TP			Blk	Stl	
21	Sam Waardenburg	f	0-1	0-0	0-0	1	4	5	4	0	1	2	2	2	29
14		С	4-8	0-0	0-0	3	5	8	3	8	0	1	1	1	31
00	Chris Lykes	9	3-14	2-6	3-4	0	1	1	3	11	1	0	0	1	30
01	DJ Vasiljevic	9	9-13	4-7	3-3	0	2	2	3	25	1	1	0	1	36
23	Kameron McGusty	q	6-14	2-7	5-6	0	5	5	1	19	1	1	0	1	32
	Isaiah Wong		2-3	1-1	0-0	0	0	0	1	5	2	1	0	0	11
05			1-4	0-1	4-4	0	1	1	1	6	1	2	0	0	13
11			0-0	0-0	0-0	0	0	0	1	0	0	0	0	0	11
22	Deng Gak		0-0	0-0	0-0				1	U	U	U	U	U	11
	Team	_				2	0	2			-	-	4	_	
	Totals		25-57	9-22	15-17	/	18 2	25	18	74	7	9	4	6	200
3F0		2nd		12 33.3 -8 75.0	1% Gan	ne:	5-57 9-22 5-17	40	.9%						Deadb Sebour 0
Tec Atte	icials: Ray Natili, Jeffrey And hnical fouls: Missouri State- endance: 2914 erleston Classic Game 1	None.	Miami-An	thony Wa	lker.										
	ore by periods			tal			Points		In	01		2nd	Fa		Rench
	souri State	30		0			Points MSU		Paint 36	T/\ 8		hanc 24	e Bn		Bench 25
Mis	imi	38	36 7	4			UM		24	2		12		2	11

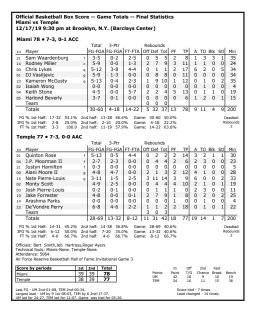
Official Basketball Box So Miami vs Florida 11/22/19 12:00 p.m. at					tati	stics					
Miami 58 • 4-2, 0-1 ACC	Total	3-Ptr			nunc						
21 Sam Waardenburg 21 Sam Waardenburg 41 Rodney Miller 52 Chris Lykes 53 D J Vasiljevic 52 Kameron McGusty 53 Isaiah Wong 55 Harlond Beverly 56 Lykes 57 Lykes 58 Player 59 Player 50 Play		FG-FGA 1-2 0-0 2-4 2-5 2-3 0-2 0-2 0-1	FT-FTA 0-0 0-4 0-0 0-0 2-2 1-1 2-2 0-0				TP 5 4 16 8 10 5 2	1 1 2 1 3 1 1	TO 1 1 6 1 1 1 2	1 2 0 0 0 0 0	Sti Min 0 22 2 28 1 30 0 34 1 30 0 11 0 13 1 19
15 Willie Herenton 22 Deng Gak Team Totals	0-0 2-2 23-55	0-0 0-0 7-19	0-0 0-2 5-11	0 2 1	0 1 3	0 0 3 1 4 28 13	0 4 58	0 0	1 14	0 0	0 2 1 11 6 200
FG % 1st Half: 14-28 50.0% 3FG % 1st Half: 5-10 50.0% FT % 1st Half: 0-2 0.0% Florida 78 • 4-2, 0-0 SEC	2nd half: 2 2nd half:	1-27 33.3 2-9 22.2 5-9 55.6 3-Ptr	2% Gan	ne: 7 ne: 5	-19	45.5%					Deadball Rebounds 3
## Player 1 Johnson, Keyontae 28 Blackshear, Kerry 20 Nembhard, Andrew 10 Locke, Noah 21 Lewis, Scottie 30 Glover, Ques 50 Payne, Omar 21 Bassett, Dontay 31 Jikbobn, Jason Team Totals	f 5-8 f 6-12 g 3-8 g 2-4 q 5-10 5-6 3-6 0-0 1-2		1-1 5-6 0-1 0-0 2-2 0-0 0-1 0-0 0-2	1 3 0 0 4 0 1 0 0 0	6 8 3 2 4 1 4 0 0	7 4 11 1 3 2 2 0 8 1 1 2 5 2 0 2 0 0 0 37 14	TP 12 20 8 6 13 11 6 0 2	A 2 5 9 0 0 2 0 0	TO 2 2 4 0 0 3 0 0 0 1 12	Blk : 0 1 0 0 3 0 1 0 0 0 5	Sti Min 1 29 1 35 4 32 0 29 2 36 0 17 0 14 0 3 0 5
Miami	2nd half: 7 er, John Gaff da-None. st 2nd T 83 25 88 40 33.	3-7 42.9 -12 58.3 ney	9% Gan	ne: 10 ne: 8)-19	In Pain 26 30	O: T// 1 2	0 0 1 led -	10 11 3 time		

	ami vs UConn /24/19 1:00 p.m. at C	har	leston,			a)									
Mi	ami 55 • 4-3, 0-1 ACC														
			Total	3-Ptr		Reb	oun	ds							
••	Player		FG-FGA	FG-FGA	FT-FTA	Off	Def	Tot	PF	TP	A	TO	Blk	StI	Min
21	Sam Waardenburg	f	3-6	0-0	0-0	2	3	5	1	6	0	2	0	1	23
14	Rodney Miller	c	5-8	0-0	0-0	0	1	1	2	10	0	1	0	0	17
00	Chris Lykes	9	3-6	0-2	1-1	0	1	1	3	7	1	1	0	0	22
01	DJ Vasiljevic	9	5-9	1-2	0-0	0	3	3	1	11	1	0	0	0	32
23	Kameron McGusty	9	2-8	1-2	0-0	0	3	3	0	5	4	0	0	2	28
	Isaiah Wong		3-5	1-2	0-0	0	1	1	1	7	3	1	1	0	20
	Harlond Beverly		3-6	1-1	0-0	0	3	3	4	7	3	3	0	0	17
11			1-4	0-1	0-1	1	1	2	0	2	0	3	3	1	20
	Willie Herenton		0-0	0-0	0-0	0	0	0	0	0	0	0	0	0	1
22	Deng Gak		0-2	0-0	0-0	1	2	3	2	0	1	0	0	0	20
	Team Totals		25-54	4-10	1-2	3	19	4 26	1.4		13	12	4	4	200
	TOLAIS		25-54	4-10	1-2	/	19	201	144	22	13	12	**	*1	200
UC	Conn 80 • 4-2, 0-0 AAC	2	Total	2.00	0% Gar		1-2		.0%						0,1
	Conn 80 • 4-2, 0-0 AAC	2	Total FG-FGA	3-Ptr FG-FGA	FT-FTA	Reb	ooun Def	ds .		TP	A	то	Blk	Sti	0,1 Min
	Player Tyler Polley	r	FG-FGA 2-4	FG-FGA 0-2	FT-FTA	Reb Off	ooun Def	ds Tot	PF 2	4	1	1	0	0	Min 15
## 12 23	Player Tyler Polley Akok Akok	f	FG-FGA 2-4 2-6	FG-FGA 0-2 1-2	FT-FTA 0-0 0-0	Reti Off 0	Def 1 6	ds Tot 1 7	PF 2 0	4 5	1	1	6	0	Min 15 25
## 12 23 25	Player Tyler Polley Akok Akok Josh Carlton	f f c	FG-FGA 2-4 2-6 7-8	0-2 1-2 0-0	0-0 0-0 2-4	Reb Off 0 1 3	Def 1 6 2	ds Tot 1 7 5	PF 2 0 1	4 5 16	0 3	1 0	6	0 0 2	Min 15 25 29
## 12 23 25 01	Player Tyler Polley Akok Akok Josh Carlton Christian Vital	f f c	2-4 2-6 7-8 5-10	0-2 1-2 0-0 2-4	FT-FTA 0-0 0-0 2-4 2-2	Reb Off 0 1 3	Def 1 6 2	ds Tot 1 7 5	PF 2 0 1 1 1	4 5 16 14	1 0 3 0	1 1 0 0	0 6 0	0 0 2	Min 15 25 29 24
## 12 23 25 01 03	Player Tyler Polley Akok Akok Josh Carlton Christian Vital Alterique Gilbert	f f c	2-4 2-6 7-8 5-10 2-5	0-2 1-2 0-0 2-4 0-3	FT-FTA 0-0 0-0 2-4 2-2 0-1	0 1 3 0 0	Def 1 6 2 5	ds Tot 1 7 5 5	PF 2 0 1 1 1 1	4 5 16 14 4	1 0 3 0 7	1 0 0 2	0 6 0 0	0 0 2 1	Min 15 25 29 24 27
12 23 25 01 03 00	Player Tyler Polley Akok Akok Josh Carlton Christian Vital Alterique Gilbert Jalen Gaffney	f f c	2-4 2-6 7-8 5-10 2-5 1-4	FG-FGA 0-2 1-2 0-0 2-4 0-3 1-2	FT-FTA 0-0 0-0 2-4 2-2 0-1 0-0	0 1 3 0 0 0 0	1 6 2 5 3	ds Tot 1 7 5 5 3	PF 2 0 1 1 1 1 0	4 5 16 14 4 3	1 0 3 0 7	1 0 0 2 0	0 0 0 0	0 0 2 1 0	Min 15 25 29 24 27 13
12 23 25 01 03 00 02	Player Tyler Polley Akok Akok Josh Carlton Christian Vital Alterique Gilbert Jalen Gaffney James Bouknight	f f c	FG-FGA 2-4 2-6 7-8 5-10 2-5 1-4 6-7	FG-FGA 0-2 1-2 0-0 2-4 0-3 1-2 1-1	FT-FTA 0-0 0-0 2-4 2-2 0-1 0-0 0-0	Ret: Off 0 1 3 0 0 0	Def 1 6 2 5 3 1	1 7 5 5 3 1 3	PF 2 0 1 1 1 1 0 1	4 5 16 14 4 3 13	1 0 3 0 7 1 2	1 0 0 2 0	0 6 0 0 0	0 0 2 1 0 0	Min 15 25 29 24 27 13 19
12 23 25 01 03 00 02 05	Player Tyler Polley Akok Akok Josh Carlton Christian Vital Alterique Gilbert Jalen Gaffney James Bouknight Isaiah Whaley	f f c	FG-FGA 2-4 2-6 7-8 5-10 2-5 1-4 6-7 2-5	FG-FGA 0-2 1-2 0-0 2-4 0-3 1-2 1-1 0-0	FT-FTA 0-0 0-0 2-4 2-2 0-1 0-0 0-0 0-0	0 1 3 0 0 0 1 2	Def 1 6 2 5 3 1 2	ds Tot 1 7 5 5 3 1 3	PF 2 0 1 1 1 0 1 1 2	4 5 16 14 4 3 13	1 0 3 0 7 1 2	1 0 0 2 0 1	0 6 0 0 0 0 0	0 0 2 1 0 0 1	Min 15 25 29 24 27 13 19
## 12 23 25 01 03 00 02 05 10	Player Tyler Polley Akok Akok Josh Carlton Christian Vital Alterique Gilbert Jalen Gaffney James Bouknight Isaiah Whaley Brendan Adams	f f c	FG-FGA 2-4 2-6 7-8 5-10 2-5 1-4 6-7 2-5 4-9	FG-FGA 0-2 1-2 0-0 2-4 0-3 1-2 1-1 0-0 2-5	FT-FTA 0-0 0-0 2-4 2-2 0-1 0-0 0-0 0-0 3-3	Ret: Off 0 1 3 0 0 0	Def 1 6 2 5 3 1 2	1 7 5 5 3 1 3	PF 2 0 1 1 1 1 0 1	4 5 16 14 4 3 13	1 0 3 0 7 1 2	1 0 0 2 0	0 6 0 0 0	0 0 2 1 0 0	Min 15 25 29 24 27 13 19
9.9 12 23 25 01 03 00 02 05 10	Player Tyler Polley Akok Akok Josh Carlton Christian Vital Alterique Gilbert Jalen Gaffney James Bouknight Isaiah Whaley	f f c	FG-FGA 2-4 2-6 7-8 5-10 2-5 1-4 6-7 2-5	FG-FGA 0-2 1-2 0-0 2-4 0-3 1-2 1-1 0-0	FT-FTA 0-0 0-0 2-4 2-2 0-1 0-0 0-0 0-0	Ret: Off 0 1 3 0 0 0 1 2	Def 1 6 2 5 3 1 2	ds Tot 1 7 5 5 3 1 3	PF 2 0 1 1 1 1 0 1 2 1	4 5 16 14 4 3 13 4 13	1 0 3 0 7 1 2 0 2	1 0 0 2 0 1 0	0 6 0 0 0 0 0	0 0 2 1 0 0 1	Min 15 25 29 24 27 13 19 11 21
99 12 23 25 01 03 00 02 05 10 15 41	Player Tyler Polley Akok Akok Josh Carlton Christian Vital Alterique Gilbert Jalen Gaffney James Bouknight Isaiah Whaley Brendan Adams Sidney Wilson	f f c	FG-FGA 2-4 2-6 7-8 5-10 2-5 1-4 6-7 2-5 4-9 1-2	FG-FGA 0-2 1-2 0-0 2-4 0-3 1-2 1-1 0-0 2-5 0-0	FT-FTA 0-0 0-0 2-4 2-2 0-1 0-0 0-0 0-0 3-3 2-2	Ret: Off 0 1 3 0 0 0 1 2 1 2	Def 1 6 2 5 3 1 2 1 0 2	ds Tot 1 7 5 5 3 1 3 3	PF 2 0 1 1 1 0 1 2 1 1 1	4 5 16 14 4 3 13 4 13 4	1 0 3 0 7 1 2 0 2	1 0 0 2 0 1 0 0	0 6 0 0 0 0 0 1 0 2	0 0 2 1 0 0 1 0 0	Min 15 25 29 24 27 13 19 11 21
99 12 23 25 01 03 00 02 05 10 15 41	Player Tyler Polley Akok Akok Josh Carlton Christian Vital Altenque Gilbert Jalen Gaffney James Bouknight Isaiah Whaley Brendan Adams Sidney Wilson Matt Garry	f f c	FG-FGA 2-4 2-6 7-8 5-10 2-5 1-4 6-7 2-5 4-9 1-2 0-0	FG-FGA 0-2 1-2 0-0 2-4 0-3 1-2 1-1 0-0 2-5 0-0 0-0	FT-FTA 0-0 0-0 2-4 2-2 0-1 0-0 0-0 0-0 3-3 2-2 0-0	Ret: Off 0 1 3 0 0 0 1 2 1 2	1 6 2 5 3 1 2 1 0 2	ds Tot 7 5 5 3 1 3 3 1 4 0	PF 2 0 1 1 1 1 0 1 2 1 1 0 0	4 5 16 14 4 3 13 4 13 4 0	1 0 3 0 7 1 2 0 2 1 0	1 0 0 2 0 1 0 0 1	0 6 0 0 0 0 0 1 0 2	0 0 2 1 0 0 1 0 0	Min 15 25 29 24 27 13 19 11 21 14
99 12 23 25 01 03 00 02 05 10 15 41	Player Tyler Polley Akok Akok Josh Carlton Christian Vital Alterique Gilbert Jalen Gaffney James Bouknight Isaiah Whaley Brendan Adams Sidney Wilson Matt Garry Teml Alyegbusi	f f c	FG-FGA 2-4 2-6 7-8 5-10 2-5 1-4 6-7 2-5 4-9 1-2 0-0	FG-FGA 0-2 1-2 0-0 2-4 0-3 1-2 1-1 0-0 2-5 0-0 0-0	FT-FTA 0-0 0-0 2-4 2-2 0-1 0-0 0-0 0-0 3-3 2-2 0-0	Reb Off 0 1 3 0 0 0 1 2 1 2 0 0	1 6 2 5 3 1 2 1 0 2	ds Tot 7 5 5 3 1 3 3 1 4 0	PF 2 0 1 1 1 1 0 1 2 1 1 0 0	4 5 16 14 4 3 13 4 13 4 0 0	1 0 3 0 7 1 2 0 2 1 0	1 0 0 2 0 1 0 0 1	0 6 0 0 0 0 0 1 0 2	0 0 2 1 0 0 1 0 0	Min 15 25 29 24 27 13 19 11 21 14
## 12 23 25 01 03 00 02 05 10 15 41	Player Tyler Polley Akok Akok Josh Carlton Christian Vital Alterique Gilbert Jalen Gaffney James Bouknight Sidney Missen Brendan Adams Sidney Wisson Matt Garry Temi Alyegbusi Team Totals	f f c g	FG-FGA 2-4 2-6 7-8 5-10 2-5 1-4 6-7 2-5 4-9 1-2 0-0 0-0	FG-FGA 0-2 1-2 0-0 2-4 0-3 1-2 1-1 0-0 2-5 0-0 0-0 0-0	FT-FTA 0-0 0-0 2-4 2-2 0-1 0-0 0-0 3-3 2-2 0-0 0-0	Reb Off 0 1 3 0 0 0 0 1 2 1 2 0 0 0 1 1 1 2 0 0 0 1 1 1 1 1 1 1 1 1 1 1 1 1	Def 1 6 2 5 3 1 2 1 0 0 0 0 0 23	ds Tot 1 7 5 5 3 1 3 3 1 4 0 0 1 3 4	PF 2 0 1 1 1 0 1 2 1 1 1 0 0 0 10	4 5 16 14 4 3 13 4 13 4 0 0	1 0 3 0 7 1 2 0 2 1 0	1 0 0 2 0 1 0 0 1 0	0 6 0 0 0 0 0 1 0 2 0	0 0 2 1 0 0 1 0 0 1	Min 15 25 29 24 27 13 19 11 21 14 1
98 12 23 25 01 03 00 02 05 10 15 41 45	Player Tyler Polley Akok Akok Josh Carlton Christian Vitaer Jalen Gaffrey James Bouknight Isalah Whaley Brendan Adams Sidney Wilson Matt Garry Tem: Myegbusi Tem: 10 10 10 10 10 10 10 10 10 10 10 10 10	f f c g g g	FG-FGA 2-4 2-6 7-8 5-10 2-5 1-4 6-7 2-5 4-9 1-2 0-0 0-0 32-60	FG-FGA 0-2 1-2 0-0 2-4 0-3 1-2 1-1 0-0 2-5 0-0 0-0 0-0 7-19	FT-FTA 0-0 0-0 2-4 2-2 0-1 0-0 0-0 3-3 2-2 0-0 0-0 9-12	Reb Off 0 1 3 0 0 0 1 2 1 2 0 0 1 1 1 1 1 1 1 1 1 1 1 1 1	Def 1 6 2 5 3 1 2 1 0 0 0 0 0 23 12-600 7-19	ds Tot 1 7 5 3 1 3 3 1 4 0 0 0 1 3 3 3 3	PF 2 0 1 1 1 1 0 1 2 1 1 1 0 0 0 10 3% 8%	4 5 16 14 4 3 13 4 13 4 0 0	1 0 3 0 7 1 2 0 2 1 0	1 0 0 2 0 1 0 0 1 0	0 6 0 0 0 0 0 1 0 2 0	0 0 2 1 0 0 1 0 0 1	Min 15 25 29 24 27 13 19 11 21 14 1 1 200
98 12 23 25 01 03 00 02 05 10 15 41 45	Player Tyler Polley Akok Akok Josh Carlton Christian Vitaer Jalen Gaffrey James Bouknight Isalah Whaley Brendan Adams Sidney Wilson Matt Garry Tem: Myegbusi Tem: 10 10 10 10 10 10 10 10 10 10 10 10 10	f f c g g g	FG-FGA 2-4 2-6 7-8 5-10 2-5 1-4 6-7 2-5 4-9 1-2 0-0 0-0 32-60	FG-FGA 0-2 1-2 0-0 2-4 0-3 1-2 1-1 0-0 2-5 0-0 0-0 7-19	FT-FTA 0-0 0-0 2-4 2-2 0-1 0-0 0-0 3-3 2-2 0-0 0-0 9-12	Reb Off 0 1 3 0 0 0 1 2 1 2 0 0 1 1 1 2 1 1 1 1 1 1 1 1 1 1 1 1 1	Def 1 6 2 5 3 1 2 1 0 0 0 0 0 23 12-600 7-19	ds Tot 1 7 5 3 1 3 3 1 4 0 0 0 1 3 3 3 3	PF 2 0 1 1 1 1 0 1 2 1 1 1 0 0 0 10 3% 8%	4 5 16 14 4 3 13 4 13 4 0 0	1 0 3 0 7 1 2 0 2 1 0	1 0 0 2 0 1 0 0 1 0	0 6 0 0 0 0 0 1 0 2 0	0 0 2 1 0 0 1 0 0 1	Min 15 25 29 24 27 13 19 11 21 14 1 1
12 23 25 01 03 00 02 05 10 15 41 45	Player Tyler Polley Akok Akok Josh Carlton Christian Vitaert Jalen Gaffrey James Bouknight Isalah Whaley Brendan Adams Sidney Wilson Matt Garry Temi Alyegbus Totals % 1st Half: 15-20 51.7% % 1st Half: 3-6 50.0% % 1st Half: 3-6 50.0%	r r r c g g g g	FG-FGA 2-4 2-6 7-8 5-10 2-5 1-4 6-7 2-5 4-9 1-2 0-0 0-0 32-60 8 balf: 17 6 balf: 4	FG-FGA 0-2 1-2 0-0 2-4 0-3 1-2 1-1 0-0 2-5 0-0 0-0 7-19 7-19 1-31 1-44.6 1-9 1-6 101 101 101 101 101 101 101 101 101 10	FT-FTA 0-0 0-0 2-4 2-2 0-1 0-0 0-0 3-3 2-2 0-0 0-0 9-12	Reb Off 0 1 3 0 0 0 1 2 1 2 0 0 1 1 1 1 1 1 1 1 1 1 1 1 1	Def 1 6 2 5 3 1 2 1 0 0 0 0 0 23 12-600 7-19	ds Tot 1 7 5 3 1 3 3 1 4 0 0 0 1 3 3 3 3	PF 2 0 1 1 1 1 0 1 2 1 1 1 0 0 0 10 3% 8%	4 5 16 14 4 3 13 4 13 4 0 0	1 0 3 0 7 1 2 0 2 1 0	1 0 0 2 0 1 0 0 1 0	0 6 0 0 0 0 0 1 0 2 0	0 0 2 1 0 0 1 0 0 1	Min 15 25 29 24 27 13 19 11 21 14 1 1 200
98 12 23 25 01 03 00 02 05 10 15 41 45 FC Office Tecl	Player Tyler Polley Akok Akok Akok Akok Josh Carton Josh Carton Alterique Gilbert Jalen Gaffrey James Bouknight Isaiah Whaley Brendan Adams Matt Garry Matt Garry Matt Hale 15 10 30.0% % 1st Half: 15-20 51.7% % 1st Half: 15-20 51.7% seate Kigg Manager, Ron Goo	r r r c g g g g	FG-FGA 2-4 2-6 7-8 5-10 2-5 1-4 6-7 2-5 4-9 1-2 0-0 0-0 32-60 8 balf: 17 6 balf: 4	FG-FGA 0-2 1-2 0-0 2-4 0-3 1-2 1-1 0-0 2-5 0-0 0-0 7-19 7-19 1-31 1-44.6 1-9 1-6 101 101 101 101 101 101 101 101 101 10	FT-FTA 0-0 0-0 2-4 2-2 0-1 0-0 0-0 3-3 2-2 0-0 0-0 9-12	Reb Off 0 1 3 0 0 0 1 2 1 2 0 0 1 1 1 1 1 1 1 1 1 1 1 1 1	Def 1 6 2 5 3 1 2 1 0 0 0 0 0 23 12-600 7-19	ds Tot 1 7 5 3 1 3 3 1 4 0 0 0 1 3 3 3 3	PF 2 0 1 1 1 1 0 1 2 1 1 1 0 0 0 10 3% 8%	4 5 16 14 4 3 13 4 13 4 0 0	1 0 3 0 7 1 2 0 2 1 0	1 0 0 2 0 1 0 0 1 0	0 6 0 0 0 0 0 1 0 2 0	0 0 2 1 0 0 1 0 0 1	Min 15 25 29 24 27 13 19 11 21 14 1 1 200
98 12 23 25 01 03 00 02 05 10 15 41 45 FC Offici Atte	Player Tyler Polley Akok Akok Akok Akok Akok Akok Akok Akok Christian Vital Alerique Gilbert Jalen Gaffney James Bouknight James Bouknight James Bouknight Brendan Adams Sidney Wilson Matt Garry Temil Alyegbus Temil Alyegbus Totals % 1st Haff: 3-10 30.0% % 1st Haff: 3-3 50.0% List Isda 5-3 50.0% List Isda 5-3 50.0% List Isda 5-3 50.0%	f f c g g g g g g g g g g g g g g g g g	FG-FGA 2-4 2-6 7-8 5-10 2-5 1-4 6-7 2-5 4-9 1-2 0-0 0-0 32-60 8 balf: 17 6 balf: 4	FG-FGA 0-2 1-2 0-0 2-4 0-3 1-2 1-1 0-0 2-5 0-0 0-0 7-19 7-19 1-31 1-44.6 1-9 1-6 101 101 101 101 101 101 101 101 101 10	FT-FTA 0-0 0-0 2-4 2-2 0-1 0-0 0-0 3-3 2-2 0-0 0-0 9-12	Reb Off 0 1 3 0 0 0 1 2 1 2 0 0 1 1 1 1 1 1 1 1 1 1 1 1 1	Def 1 6 2 5 3 1 2 1 0 0 0 0 0 23 12-600 7-19	ds Tot 1 7 5 3 1 3 3 1 4 0 0 0 1 3 3 3 3	PF 2 0 1 1 1 1 0 1 2 1 1 1 0 0 0 10 3% 8%	4 5 16 14 4 3 13 4 13 4 0 0	1 0 3 0 7 1 2 0 2 1 0	1 0 0 2 0 1 0 0 1 0	0 6 0 0 0 0 0 1 0 2 0	0 0 2 1 0 0 1 0 0 1	Min 15 25 29 24 27 13 19 11 21 14 1 1 200
12 23 25 01 03 00 02 05 10 15 41 45 Office Technology	Player Tyler Polley Tyler Polley Tyler Polley Akok Akok Alox Alox Alox Alox Alox Alox Alox Alox	f f c g g g g 2nc	2-4 2-6 7-8 5-10 2-5 1-4 6-7 2-5 1-2 0-0 0-0 32-60 8 half: 17 4 half: 6	FG-FGA 0-2 1-2 0-0 2-4 0-3 1-2 1-1 0-0 2-5 0-0 0-0 7-19 7-19 1-3 54.8 6-6 10 Iffiney e.	FT-FTA 0-0 0-0 2-4 2-2 0-1 0-0 0-0 3-3 2-2 0-0 0-0 9-12	Reb Off 0 1 3 0 0 0 1 2 1 2 0 0 1 1 1 1 1 1 1 1 1 1 1 1 1	Def 1 6 2 5 3 1 2 1 0 0 0 0 0 23 12-600 7-19	ds Tot 1 7 5 3 1 3 3 1 4 0 0 0 1 3 3 3 3	PF 2 0 1 1 1 0 0 1 2 1 1 1 0 0 0 0 10 3% 8% 0%	4 5 16 14 4 3 13 4 13 4 0 0	1 0 3 0 7 1 2 0 2 1 0 0	1 1 0 0 2 0 1 0 0 0 1 0 0 0 0 0 0 0 0 0	0 6 0 0 0 0 0 0 0 0 2 0 0	0 0 2 1 0 0 0 1 0 0 0 1 0 0 0	Min 15 25 29 24 27 13 19 11 21 14 1 1 200
12 23 25 01 03 00 02 05 10 15 41 45 Office Technology	Player Tyler Polley Akok	f f c g g g g g g g g g g g g g g g g g	7-8 5-10 2-5 1-4 6-7 2-5 4-9 1-2 0-0 0-0 32-60 8 half: 17 half: 4 half: 5 half: 4 5 ha	FG-FGA 0-2 1-2 0-0 2-4 0-3 1-2 1-1 0-0 2-5 0-0 0-0 7-19 7-19 1-31 1-44.6 1-9 1-6 101 101 101 101 101 101 101 101 101 10	FT-FTA 0-0 0-0 2-4 2-2 0-1 0-0 0-0 3-3 2-2 0-0 0-0 9-12	Reb Off 0 1 3 0 0 0 0 1 2 1 2 0 0 0 1 1 1 2 1 1 1 1 1	Def 1 6 2 5 3 1 2 1 0 0 0 0 0 23 12-600 7-19	ds Tot 1 7 5 5 3 1 3 3 1 4 0 0 1 3 3 3 3 7 7 7 7 7 7 7 7 7 7 7 7 7 7 7	PF 2 0 1 1 1 1 0 1 2 1 1 1 0 0 0 10 3% 8%	4 5 16 14 4 3 13 4 13 4 0 0	1 0 3 0 7 1 2 0 2 1 0 0 0	1 0 0 2 0 1 0 0 1 0	0 6 0 0 0 0 0 0 0 0 0 0 0 0 0 0 0 0 0 0	0 0 0 2 1 0 0 0 1 0 0 0 0 5 E R	Min 15 25 29 24 27 13 19 11 21 14 1 1 200

	icial Basketball Box S	Scor	e Ga	me Tota	ıls Fi	nal :	Statis	stics						
	mi vs Illinois '02/19 7:00 p.m. at	Char	npaign	, III. (S	tate Fa	rm C	ente	r)						
Mia	mi 81 • 5-3, 0-1 AC	С												
			Total	3-Ptr		Ret	ound	s						
	Player		FG-FGA	FG-FGA	FT-FTA	Off	Def T	ot PF	TP	Α	TO E	Blk S	Stil M	tin
21	Sam Waardenburg	f	4-7	2-4	2-2	1	7	8 2	12	1	1	0		34
14	Rodney Miller	с	1-2	0-0	0-0	1	1	2 3	2	2	0	1		25
00	Chris Lykes	9	11-17	1-3	5-9	0	0	0 4	28	2	0	0		27
)1	DJ Vasiljevic	9	7-11	6-9	0-0	0		3 2	20	0	1	0		37
23	Kameron McGusty	9	6-13	1-2	0-2	1	2	3 1	13	3	3	0		35
02	Isaiah Wong		1-2	0-0	0-0	0	2	2 3	2	0	2	1		18
)4	Keith Stone		1-1	0-0	0-0	1 0		0 3	2	1	0		1 1	5
11	Harlond Beverly Anthony Walker		1-1 0-0	0-0	0-0	0	0	0 0	2	0	0	0	1	4
11			0-0	0-0	0-0	0	2	2	U	U	1	U	1	4
	Team Totals		22 E4	10-18	7-13	4		2 21	81	9	11	2	7 20	20
									011	9	11	2	. ,	
	% 1st Half: 20-30 66.7% % 1st Half: 6-12 50.0%		half: 1	2-24 50.0 1-6 66.7		ne: 3		59.3% 55.6%					Dead	dball
	% 1st Half: 4-7 57.1%			1-6 66.7 3-6 50.0		ne: i		53.8%						2
Illi	nois 79 • 6-2, 0-0 B1	LG												
			Total	3-Ptr			oound							
12	Player			FG-FGA					TP		TO E			tin_
15	Giorgi Bezhanishvili	f	3-5	0-0	0-2	4	4	8 3	6	5	1	2		32
21	Kofi Cockburn	c	8-8	0-0	7-8	2		4 3	23	0	3	0		23
1	Trent Frazier	q	4-7	4-5	2-2	0	2	2 2	14	2	2	0		34
.0	Andres Feliz	9	4-8	0-1	3-5	0		6 1	11	3	3	0		25
1	Ayo Dosunmu	9	5-14 2-4	0-4 2-4	2-2	0	0	0 3	12	0	2	0		36 15
	Alan Griffin Kipper Nichols		0-1	0-1	0-0	0	0	0 1	8	0	1	0	0 .	4
12	Benjamin Bosmans-Ve		0-0	0-0	0-0	0		0 0	0	0	0	0	0	4
3	Da'Monte Williams	≘ Γ	2-6	0-0	1-2	1	6	7 1	5	2	0	0		27
U	Team		2-0	0-2	1-2	2	0	2 1	٥		U	U	4 4	21
-	Totals		28-53	6-17	17-23			32 17	79	16	13	4	4 20	20
									15	10	13	7	.,	
	% 1st Half: 11-25 44.0% % 1st Half: 3-8 37.5%		half: 1	7-28 60.7 3-9 33.7		ne: 2		52.8% 35.3%					Dead	
	% 1st Half: 3-8 37.5% % 1st Half: 6-8 75.0%			3-9 33.2 1-15 73.3				73.9%						iunas 2
	ials: Chris Beaver,Larry Scir nical fouls: Miami-Chris Lvk													
	nicai rouis: Miami-Criris Lyk ndance: 11819	es. III	iiiois-Alai	i diliffifi.										
	re by periods	1st		otal			Points	In Paint	Of T/		2nd hance	Fast		nch
Mia		50 31		81 79			UM	28	2:	3	5	7	6	5
llin	DIS	51	48	/9			ILLING	OI 36	15	5	10	15	1	3
ast	FG - UM 2nd-03:17. ILLINOIS	2nd-00	-46					S	core ti	ed - 1	time			
arge	st lead - UM by 27 1st-04:33,	ILLING	OIS by 3 1						ead ch			me.		
JM k	d for 38:08. ILLINOIS led for 0	01:05.	Game wa	s tied for 0	0:47.									

2/14/19 2:00 p.m. at (Cora	i Gabie											
Alabama A&M 74 • 2-6,	0-0	SWAC											
		Total	3-Ptr			ounc							
# Player		FG-FGA	FG-FGA	FT-FTA	Off E	Def 1	Tot P	F T	A	TO	Blk	Stl	Min
o TJ Parham	f	4-13	1-6	2-2	1	4	5	4 1:		0	0	1	27
s EJ Williams	c	4-6	0-0	1-2	0	4		1 9		0	0	2	18
3 Cameron Tucker	9	3-6	1-3	0-0	1	4		3 :		3	0	0	33
o Garrett Hicks	9	5-12	2-6	0-0	0	5		4 12		1	0	1	28
3 Cameron Alford	9	4-8	2-4	0-0	0	2		4 10		3	0	0	26
2 Brandon Miller		1-3	1-2	0-0	0	1		2 :		1	0	1	18
5 Jalen Johnson 2 Gerron Scisssum		7-9	0-0	0-2	1	0		1 14		0	0	0	24
4 Evan Wilev		1-1	0-0	0-0	0	0		2 2		0	0	0	6
Brandon Houston		1-1	0-0	0-0	0	0		1 :		1	0	0	6
4 Walter lones Ir.		1-1	0-0	2-2	0	1		1 4		ô	0	0	11
Team			0.0		3	0	3		1 1				
Totals		24.60	7.74										
FG % 1st Half: 3-9 33.3% FT % 1st Half: 2-4 50.0%	2nd 2nd	Total	i-34 47.1 -12 33.3 I-4 75.0	3% Gan 0% Gan	ne: 3: ne: 7 ne: !	1-60 1-21 5-8		N6 N6	. 20	11	2		200 Deadball ebounds 2
FG % 1st Half: 3-9 33.3% FT % 1st Half: 2-4 50.0% Aliami 88 • 6-3, 0-1 ACC	2nd 2nd	half: 16 half: 4 half: 3 Total FG-FGA	i-34 47.1 -12 33.3 i-4 75.0 3-Ptr FG-FGA	1% Gan 3% Gan 0% Gan	ne: 3: ne: 7 ne: !	1-60 1-21 5-8 ounc	51.7 33.3 62.5	% % %	A	то	Blk	R Sti	Deadball ebounds 2
FG % 1st Half: 3-9 33.3% FT % 1st Half: 2-4 50.0% 4iami 88 • 6-3, 0-1 ACC ■ Player 1 Sam Waardenburg	2nd 2nd	i half: 16 i half: 4 i half: 3	i-34 47.1 -12 33.3 I-4 75.0	1% Gan 3% Gan 0% Gan	ne: 3: ne: 7 ne: !	1-60 1-21 5-8	51.7 ¹ 33.3 ¹ 62.5 ¹ Is	N6 N6 N6	A 1 1			R	Deadball ebounds 2
FG % 1st Half: 3-9 33.3% FT % 1st Half: 2-4 50.0% 4iami 88 • 6-3, 0-1 ACC ** Player 1 Sam Waardenburg 4 Rodney Miller	2nd 2nd	Total FG-FGA	3-Ptr FG-FGA	1% Gar 3% Gar 0% Gar FT-FTA 5-9	ne: 3: ne: 7 ne: !	1-60 1-21 5-8 ound	51.7 ¹ 33.3 ¹ 62.5 ¹ Is Fot F	% % F T	A 1 1 1 1 1 1 1 1 1 1 1 1 1 1 1 1 1 1 1	TO 0	Blk 2	Stl 0	Deadball ebounds 2 Min 29
FG % 1st Helf: 3-9 33.3% FT % 1st Helf: 2-4 50.0% Aliami 88 • 6-3, 0-1 ACC Player 1 Sam Waardenburq 4 Rodney Miller 0 Chris Lykes 1 DJ Vasiljevic	2no 2no f	Total FG-FGA 3-5 2-2 5-6	3-Ptr FG-FGA 0-0 1-3 5-6	1% Gar 3% Gar 0% Gar 10% Gar 1	Reb	1-60 1-21 5-8 ound Def 1 8 1 3	51.7' 33.3' 62.5' is fot F	F T 0 1:	A 1 1 1 1 1 1 1 1 1 1 1 1 1 1 1 1 1 1 1	TO 0 0 1 1 1	Blk 2 2 1 1 1	Stl 0 1 1 0	Min 29 16 33 34
#6 % 1st Half: 3-9 33.3% #7 % 1st Half: 2-4 50.0% #iami 88 • 6-3, 0-1 ACC # Player 1 Sam Waardenburq 4 Rodney Miller 0 Chris Lykes 1 DJ Vasiljevic 3 Kameron McGusty	2no 2no f c	Total FG-FGA 3-5 2-2 5-6 9-15	3-Ptr FG-FGA 0-0 0-0 1-3 5-6 1-6	1% Gar 3% Gar 0% Gar 17 FT-FTA 5-9 2-2 2-2 2-2 2-2 2-3	Reb Off I 2 0 1	1-60 1-21 5-8 ounc Def 1 8 1 3	51.7' 33.3' 62.5' Is Fot F	F T 0 1: 1 (2 1: 3 1: 2 2:	A 1 1 1 1 3 5 7 1 1 3	TO 0 0 1 1 5	Blk 2 2 1 1 0	Sti 0 1 1 0 0	Min 29 16 33 34 30
FG % 1st Half: 3-9 33.3% FT % 1st Half: 2-4 50.0% Alami 88 • 6-3, 0-1 ACC Player 1 Sam Waardenburq 4 Rodney Miller 0 Chris Lykes 1 DJ Vasiljevic 3 Kameron McGusty 2 Isaiah Wong	2no 2no f c g	Total FG-FGA 3-5 2-2 5-12 5-6 9-15 1-7	3-Ptr FG-FGA 0-0 0-0 1-3 5-6 1-6 0-1	1% Gar 3% Gar 0% Gar 5-9 2-2 2-2 2-2 2-3 2-2	Reb Off I 2 0 1	1-60 1-21 5-8 ound Def 1 8 1 3 1 5	51.7' 33.3' 62.5' Is Fot F 9 3 3 1 6	F TO 1: 1 (2 1: 3 1: 2 2: 0 4	A 1 1 1 1 3 1 1 3 1 1 1	TO 0 0 1 1 5	Blk 2 2 1 1 0 0	Stl 0 1 1 0 0 1 1	Min 29 16 33 34 30 16
FG % 1st Half: 3-9 33.3% FT % 1st Half: 2-4 50.0% Iami 88 • 6-3, 0-1 ACC Player 1 Sam Waardenburg 4 Rodney Miller 0 Chris Lykes 1 DJ Vasiljevic 3 Kameron McGusty 2 Isaiah Wong 4 Keith Stone	2no 2no f c g	Total FG-FGA 3-5 2-2 5-12 5-6 9-15 1-7 1-3	3-Ptr FG-FGA 0-0 1-3 5-6 1-6 0-1 1-2	FT-FTA 5-9 2-2 2-2 2-2 2-2 1-2	Reb Off I 2 0 1 1 1	1-60 1-21 5-8 ound Def 1 8 1 3 1 5	51.7' 33.3' 62.5' Is Fot F 9 3 3 1 6 2	F TO 1: 1 (2 1: 3 1: 2 2: 0 4: 2 4: 4	A 1 1 1 3 1 1 1 1 1 1	TO 0 0 1 1 5 0 2	Blk 2 2 1 1 0 0	Sti 0 1 1 0 0 0 1 0 0 0 1 0 0 0 0 0 0 0 0	Min 29 16 33 34 30 16 13
FG % 1st Half: 3-9 33.3% FT % 1st Half: 2-4 50.0% Alami 88 • 6-3, 0-1 ACC Player 1 Sam Waardenburq 4 Rodney Miller 0 Chris Lykes 1 DJ Vasiljevic 3 Kameron McGusty 2 Isaiah Wong 4 Keith Stone 5 Harlond Beverly	2no 2no f c g	Total FG-FGA 3-5 2-2 5-12 5-6 9-15 1-7 1-3 3-6	3-Ptr FG-FGA 0-0 1-3 5-6 1-6 0-1 1-2 0-1	FT-FTA 5-9 2-2 2-2 2-2 2-2 2-3 1-2 6-8	Reb Off I 2 0 1 1 1 2	1-60 1-21 5-8 ound Def 1 8 1 3 1 5	51.7' 33.3' 62.5' Is Fot F 9 3 1 6 2 3 4	F TO 1: 1 (2 1: 3 1: 2 2: 0 4 2 4: 2 1: 3	A 1 1 1 3 1 1 1 1 1 1 1 1 1 1 1 1 1 1 1	TO 0 0 1 1 5 0 2 1	Blk 2 2 1 1 0 0 0 1	Stil 0 1 1 0 0 0 1 0 0 0	Min 29 16 33 34 30 16 13 26
FG % 1st Half: 3-9 33.3% FT % 1st Half: 2-4 50.0% flami 88 • 6-3, 0-1 ACC Player Sam Waardenburg A Rodney Miller Chris Lykes DJ Vasiljevic Kameron McGusty Isaiah Wong Keith Stone Harlond Beverly Anthony Walker	2no 2no f c g	Total FG-FGA 3-5 2-2 5-12 5-6 9-15 1-7 1-3	3-Ptr FG-FGA 0-0 1-3 5-6 1-6 0-1 1-2	FT-FTA 5-9 2-2 2-2 2-2 2-2 1-2	Reb Off I 2 0 1 1 1 2 0	1-60 1-21 5-8 ounc Def 1 8 1 3 1 5 1 2 2	51.79 33.39 62.59 Is Fot F 9 3 3 1 6 2 3 4	F TO 1: 1 (2 1: 3 1: 2 2: 0 4: 2 4: 4	A 1 1 1 3 1 1 1 1 1 1 1 1 1 1 1 1 1 1 1	TO 0 0 1 1 5 0 2	Blk 2 2 1 1 0 0	Sti 0 1 1 0 0 0 1 0 0 0 1 0 0 0 0 0 0 0 0	Min 29 16 33 34 30 16 13
FG % 1st Half: 3-9 33.3% FT % 1st Half: 2-4 50.0% Alami 88 • 6-3, 0-1 ACC Player 1 Sam Waardenburq 4 Rodney Miller 0 Chris Lykes 1 DJ Vasiljevic 3 Kameron McGusty 2 Isaiah Wong 4 Keith Stone 5 Harlond Beverly	2no 2no f c g	Total FG-FGA 3-5 2-2 5-12 5-6 9-15 1-7 1-3 3-6	3-Ptr FG-FGA 0-0 1-3 5-6 1-6 0-1 1-2 0-0	FT-FTA 5-9 2-2 2-2 2-2 2-2 2-3 1-2 6-8	Reb Off I 2 0 1 1 2 0 2	1-60 1-21 5-8 ounce Def 1 8 1 3 1 5 1 2 0 0	51.7' 33.3' 62.5' Is Fot F 9 3 1 6 2 3 4	F TO 1: 11 (2 1: 33 1: 22 2: 0 42 42	A 1 1 1 3 1 1 1 1 1 1 1 1 1 1 1 1 1 1 1	TO 0 0 1 1 5 0 0 2 1 0 0	Blk 2 2 1 1 0 0 0 1	Stil 0 1 1 0 0 0 1 0 0 0	Min 29 16 33 34 30 16 13 26 3
FG % 1st Half: 3-9 31.3% ### States 1: 4 50.0% ### States 1: 4 50.	f c g g q	Total FG-FGA 3-5 2-2 5-12 5-6 9-15 1-7 1-3 3-6 0-0 29-56	3-Ptr FG-FGA 0-0 0-0 1-3 5-6 1-6 0-1 1-2 0-0 8-19	1% Gard 3% Gard 0% Gard 10% Gard 5-9 2-2 2-2 2-2 2-3 2-2 1-2 6-8 0-0	Reb Off I 1 2 0 0 1 1 1 2 0 2	1-60 1-21 5-8 ounce 0ef 1 8 1 3 1 5 1 2 2 0 0	51.77 33.33 62.59 Is Fot F 9 3 3 1 6 2 2 3 4 0 0 2	F T 0 1: 1 (2 1: 3 1: 2 2: 1: 0 (2 8: 4 1: 2 1: 4 1: 4 1: 4 1: 4 1: 4 1: 4 1	A 1 1 1 3 3 5 7 1 1 3 3 1 1 1 2 3 3 0 0	TO 0 0 1 1 5 0 0 2 1 0 0	Blk 2 2 1 1 0 0 0 1 0	Stil 0 1 1 0 0 0 0 0 3	Min 29 16 33 34 30 16 13 26 3
FG % 1st Half: 3-9 33.3% ### See 6-3, 0-1 ACG ### Pigyer Sam Waardenburg ### Rodney Miller Christ Lykes D1 Vasilijevic Xameron McGusty Isain Wang Wasilijevic Ameron McGusty Isain Wong Anthony Walker Team Totals Totals	2ncc 2nc 2nc 2nc 2nc 2nc 2nc 2nc 2nc 2nc	Total FG-FGA 3-5 2-2 5-12 5-6 9-15 1-3 3-6 0-0 29-56 is half: 13 is half: 14 is half: 15 is half: 15 is half: 15 is half: 15 is half: 16 is half: 16 is half: 17 is half: 17 is half: 18 i	3-Ptr FG-FGA 0-0 1-3 5-6 1-6 0-1 1-2 0-1 0-0 8-19	1% Gard 3% Gard 3% Gard 5-9 2-2 2-2 2-2 2-2 1-2 6-8 0-0 22-30 29-4 6-8 6-7 6-7 7-7 8-7 8-7 8-7 8-7 8-7 8-7 8-7 8-7 8	Reb Off I 1 2 0 0 1 1 1 2 0 2	1-60 0-21 5-8 ounce Def 1 8 1 3 1 5 1 2 2 0 0 23 9-56	51.73 52.59 51.70 51.89 51.89 51.89 51.89 51.89 51.89	FF TI 00 1:11 (2 1:13 1 1 1 1 1 1 1 1 1 1 1 1 1 1 1 1 1	A 1 1 1 3 3 5 7 1 1 3 3 1 1 1 2 3 3 0 0	TO 0 0 1 1 5 0 0 2 1 0 0	Blk 2 2 1 1 0 0 0 1 0	Sti 0 1 1 1 0 0 0 0 0 0 0 0 0 0 0 0 0 0 0	Min 29 16 33 34 30 16 13 26 3 200 Oeeadball ebounds
FG % 1st Half: 3-9 33.3% ### See 6-3, 0-1 ACG ### Pigyer Sam Waardenburg ### Rodney Miller Christ Lykes D1 Vasilijevic Xameron McGusty Isain Wang Wasilijevic Ameron McGusty Isain Wong Anthony Walker Team Totals Totals	2ncc 2nc 2nc 2nc 2nc 2nc 2nc 2nc 2nc 2nc	Total FG-FGA 3-5 2-2 5-12 5-6 9-15 1-7 1-3 3-6 0-0 29-56 shalf: 13	3-Ptr FG-FGA 0-0 1-3 5-6 1-6 0-1 1-2 0-1 0-0 8-19	1% Gard 3% Gard 3% Gard 5-9 2-2 2-2 2-2 2-2 1-2 6-8 0-0 22-30 29-4 6-8 6-7 6-7 7-7 8-7 8-7 8-7 8-7 8-7 8-7 8-7 8-7 8	Reb Off I 1 2 0 0 1 1 1 2 0 2	1-60 0-21 5-8 ounce Def 1 8 1 3 1 5 1 2 2 0 0 23 9-56	51.77 33.33 62.59 Is Fot F 9 3 3 1 6 2 3 4 0 2 2 3 3 1 5 1.89 1.89 1.89 1.89 1.89 1.89 1.89 1.89	FF TI 00 1:11 (2 1:13 1 1 1 1 1 1 1 1 1 1 1 1 1 1 1 1 1	A 1 1 1 3 3 5 7 1 1 3 3 1 1 1 2 3 3 0 0	TO 0 0 1 1 5 0 0 2 1 0 0	Blk 2 2 1 1 0 0 0 1 0	Sti 0 1 1 1 0 0 0 0 0 0 0 0 0 0 0 0 0 0 0	Min 29 16 33 34 30 16 13 26 3 200 Deadball
FG % 1st Half: 3-9 33.3% Jaimi 88 • 6-3, 0-1 ACG Player Sam Waardenburq Rodney Miller Chris Lykes O Vasiljevic S Kameron McGusty S Kameron McGusty S Harlon Bewerly Anthony Walker Team Totals Totals To % 1st Half: 16-31 51.6% To % 1st Half: 16-31 51.6% To % 1st Half: 16-31 12.7%	f c g g q 2ncc 2ncc 2ncc 2ncc 2ncc 2ncc 2ncc 2n	Total FG-FGA 3-5 2-2 5-12 5-6 9-15 1-7 1-3 3-6 0-0 29-56 i half: 14 i half: 15 i half: 1	3-Ptr FG-FGA 0-0 0-0 1-3 5-6 0-1 1-2 0-0 8-19 3-25 5-2 0-1 0-0	1% Gard 3% Gard 3% Gard 5-9 2-2 2-2 2-2 2-2 1-2 6-8 0-0 22-30 29-4 6-8 6-7 6-7 7-7 8-7 8-7 8-7 8-7 8-7 8-7 8-7 8-7 8	Reb Off I 1 2 0 0 1 1 1 2 0 2	1-60 0-21 5-8 ounce Def 1 8 1 3 1 5 1 2 2 0 0 23 9-56	51.73 52.59 51.70 51.89 51.89 51.89 51.89 51.89 51.89	FF TI 00 1:11 (2 1:13 1 1 1 1 1 1 1 1 1 1 1 1 1 1 1 1 1	A 1 1 1 3 3 5 7 1 1 3 3 1 1 1 2 3 3 0 0	TO 0 0 1 1 5 0 0 2 1 0 0	Blk 2 2 1 1 0 0 0 1 0	Sti 0 1 1 1 0 0 0 0 0 0 0 0 0 0 0 0 0 0 0	Min 29 16 33 34 30 16 13 26 3 200 Oeeadball ebounds
FG % 1st Half: 3-9 33.3% ### Sahami 88 • 6-3, 0-1 ACC ### Player Sam Waardenburg Sam Waardenburg Sam Waardenburg Di Vasiljevic Di Vasiljevic Di Vasiljevic Sameron McGusty Saish Wong Saish Wong Saish Wong Saish Wong Saish Half: 16-10 40.0% Saish Half: 16-11 40.0% Saish Wong Saish Wong Saish Wong Saish Half: 16-11 40.0% Saish Half: 16-10 40.0%	f c g g q 2nc	Total FG-FGA 3-5 2-2 5-6 9-15 1-7 1-3 3-6 0-0 29-56 thalf: 13 thalf: 4 thal	34 47.1 12 33.3 -4 75.0 3-Ptr FG-FGA 0-0 0-0 1-3 5-6 1-6 0-1 1-2 0-1 0-0 8-19 1-25 52.0 1-9 44.4 1-19 73.3	1% Gard 3% Gard 3% Gard 5-9 2-2 2-2 2-2 2-2 1-2 6-8 0-0 22-30 29-4 6-8 6-7 6-7 7-7 8-7 8-7 8-7 8-7 8-7 8-7 8-7 8-7 8	Reb Off I 1 2 0 0 1 1 1 2 0 2	1-60 0-21 5-8 ounce Def 1 8 1 3 1 5 1 2 2 0 0 23 9-56	51.73 52.59 51.70 51.89 51.89 51.89 51.89 51.89 51.89	FF TI 00 1:11 (2 1:13 1 1 1 1 1 1 1 1 1 1 1 1 1 1 1 1 1	A 1 1 1 3 3 5 7 1 1 3 3 1 1 1 2 3 3 0 0	TO 0 0 1 1 5 0 0 2 1 0 0	Blk 2 2 1 1 0 0 0 1 0	Sti 0 1 1 1 0 0 0 0 0 0 0 0 0 0 0 0 0 0 0	Min 29 16 33 34 30 16 13 26 3 200 Oeeadball ebounds
FG % 1st Haif: 3-9 33.3% Islami 88 • 6-3, 0-1 ACC **Player* **Player* **Rodney Miller* **DI Vasiljevic 3 Kameron McGusty 5 Harlond Bewerly 5 Harlond Bewerly 1 Anthony Walker Totals **Totals **Totals **Fo % 1st Haif: 6-31 51.6% **Fo % 1st Haif: 6-31 51.6% **Fo % 1st Haif: 6-31 51.6% **Rodney Miller* **Totals **Rodney Miller* **Totals **Rodney Miller* **Totals **Rodney Miller* **Totals **Rodney Miller* **Rodney Miller*	f c g g q 2nc	Total FG-FGA 3-5 2-2 5-12 5-6 9-15 1-7 1-3 3-6 0-0 29-56 d half: 14 half: 14 half: 15 half: 14 half: 15 half: 16 half: 1	3-Ptr FG-FGA 0-0 0-0 1-3 5-6 1-6 0-1 1-2 0-1 0-0 8-19 1-25 52.6 1-9 73.2 entine me.	1% Gard 3% Gard 3% Gard 5-9 2-2 2-2 2-2 2-2 1-2 6-8 0-0 22-30 29-4 6-8 6-7 6-7 7-7 8-7 8-7 8-7 8-7 8-7 8-7 8-7 8-7 8	Reb Off I 1 2 0 0 1 1 1 2 0 2	1-60 0-21 5-8 ounce Def 1 8 1 3 1 5 1 2 2 0 0 23 9-56	51.7' 33.3' 62.5' Is Fot F 9 3 1 6 2 3 4 0 2 33 1 51.8' 42.1' 73.3'	F TI 11 (12 11 11 11 11 11 11 11 11 11 11 11 11	A 1 1 1 3 3 5 7 1 1 3 3 1 1 1 2 3 3 0 0	TO 0 0 1 1 5 0 0 2 1 0 0	Blk 2 2 1 1 0 0 0 1 0	Stil 0 1 1 0 0 0 0 0 3 I R	Min 29 16 33 34 30 16 13 26 3 200 Oeeadball ebounds
IFG % 1st Half: 3-9 33.3%	f c g g q 2nc	Total FG-FGA 3-5 2-2 5-6 9-15 1-7 1-3 3-6 0-0 29-56 i half: 14 i h	34 47.1 12 33.3 -4 75.0 3-Ptr FG-FGA 0-0 0-0 1-3 5-6 1-6 0-1 1-2 0-1 0-0 8-19 1-25 52.0 1-9 44.4 1-19 73.3	1% Gard 3% Gard 3% Gard 5-9 2-2 2-2 2-2 2-2 1-2 6-8 0-0 22-30 29-4 6-8 6-7 6-7 7-7 8-7 8-7 8-7 8-7 8-7 8-7 8-7 8-7 8	Reb Off I 1 2 0 0 1 1 1 2 0 2 10	1-60 0-21 5-8 ounce Def 1 8 1 3 1 5 1 2 2 0 0 23 9-56	51.7' 33.3' 62.5' ds Fot F 9 3 3 3 1 1 6 6 2 3 3 4 4 0 0 2 3 3 3 1 5 51.8' 42.1' 73.3'	FF TI 11 1 1 1 1 1 1 1 1 1 1 1 1 1 1 1 1 1	A 1 1 1 3 3 1 1 1 2 3 0 0 0 0 0 0 0 0 0 0 0 0 0 0 0 0 0 0	TO 0 0 1 1 5 0 2 1 0 10	Blk 2 2 1 1 0 0 0 1 0 7 7	Sti 0 1 1 0 0 0 0 0 0 R	Min 29 16 33 34 30 16 13 26 3 200 Oeeadball ebounds

BOX SCORES



Official Basketball Box Scor	e Ga	me Tota	ıls Fi	nal s	Stat	isti	cs						
Coppin State vs Miami 12/21/19 2:00 p.m. at Cora	al Gable	s, Fla. (Watsc	o Ce	nter)							
Coppin State 60 • 4-9, 0-0	MEAC												
,	Total	3-Ptr		Reb	oune	ds							
## Plaver	FG-FGA	FG-FGA	FT-FTA	Off	Def '	Tot	PF	TP	А	то	Blk	Sti	Min
10 Koby Thomas f	4-10	0-1	4-6	3		10	3	12	1	1	0	0	33
35 Brendan Medley-Bacon of	1-3	0-0	0-0	1	2	3	2	2	1	1	1	0	15
00 Aaron Robinson g	0-6	0-5	0-0	2	0	2	1	0	1	1	ō	1	23
13 Dejuan Clayton g	5-13	0-5	0-0	0	5	5	3	10	4	5	0	3	33
14 Andrew Robinson g	1-12	1-6	4-5	3	2	5	1	7	0	3	0	0	25
01 Ibn Williams	4-10	3-7	0-1	0	1	1	3	11	2	1	0	1	23
03 Giir Ring	3-7	3-6	4-6	1	1	2	1	13	0	0	0	1	20
os Reggie James	1-2	0-0	1-1	1	1	2	0	3	2	1	0	2	17
20 Jordan Hardwick	1-3	0-0	0-0	1	1	2	0	2	0	1	0	0	11
Team	ļ.,			3	5	8					_	_	
Totals	20-66	7-30	13-19	15	25	40	14	60	11	14	1	8	200
		-17 29.4	1% Gan	ne: 2 ne: 1	7-30	23	.3% .3% .4%						Deadbal ebound 3
	Total	3-Ptr		Reb	oun	ds							
** Player	FG-FGA	FG-FGA	FT-FTA	Off	Def '	Tot	PF	TP	Α	TO	Blk	Stl	Min
21 Sam Waardenburg f	6-8	3-5	0-0	4	7	11	1	15	1	2	2	0	29
14 Rodney Miller c	0-1	0-0	0-0	0	5	5	2	0	1	0	1	0	21
oo Chris Lykes g	5-8	4-7	2-4	0	4	4	1	16	3	4	0	0	26
01 DJ Vasiljevic 9	5-15	3-11	8-8	0	1	1	1	21	1	1	0	2	27
23 Kameron McGusty 9	9-11	5-7	5-6	0	5	5	2	28	2	4	0	3	29
02 Isaiah Wong	1-3	1-2	0-0	0	2	2	1	3	2	2	1	0	14
04 Keith Stone	0-2	0-1	2-2	0	1	1	2	2	0	0	1	1	17
os Harlond Beverly	1-3	1-1	0-0	0	4	4	1	3	6	1	0	1	20
11 Anthony Walker	1-2	1-2	0-0	0	2	2	1	3	0	3	1	0	8
13 Filippos Gkogkos	0-0	0-0	0-0	0	0	2	1	0	0	0	0	0	6
15 Willie Herenton Team	0-2	0-2	0-0	0	1	1	U	0	0	0	U	U	6
Totals	28-55	18-38	17-20		34	38	13	91	16	17	6	7	200
FG % 1st Half: 10-24 41.7% 2n 3FG % 1st Half: 6-17 35.3% 2n FT % 1st Half: 8-9 88.9% 2n	d half: 1 d half: 1 d half: 9	8-31 58.1 2-21 57.1 -11 81.8	l% Gan	ne: 2 ne: 1 ne: 1	8-55 8-38	50 47	.9%				,		Deadbal ebound 1
Officials: Tommy Morrissey, Mark Sch Technical fouls: Coppin State-Koby T Attendance: 4963	homas; T	EAM 2. Mis	ami-D3 Va	siljevi	ic.								
Score by periods 1st		otal			Point		In Paint	O T/		2nd bance	Fac		Bench
Coppin State 20		60			CSU		24	1	4	14	6	_	29
Miami 34	57	91			UM		16	2	3	4	1	L	11
Last FG - CSUM 2nd-03:22, UM 2nd-01:4 Largest lead - CSUM None, UM by 40 2nd CSUM led for 00:00, UM led for 38:39. Ga	06:08.	nd for 01:2	1.							time: d - 0 t			

	'31/19 4:00 p.m. at C		ison, S.	.C. (Litt	lejohn	Colis	eur	n)							
Mia	ımi 73 • 9-3, 1-1 ACC		Total	3. Ptr			nun								
	DI				FT-FTA		ound Def		0.5		٠.		D.II		
	Player									TP			Blk		
	Sam Waardenburg	f	3-8	1-5	0-0	1	5	6	0	7	2	1	1	1	40
	Rodney Miller	С	0-0	0-0	0-0	0	2	2	1	0	0	0	0	0	12
	Chris Lykes	q	10-16	3-6	4-5	0	2	2	2	27	2	1	1	1	41
	DJ Vasiljevic	g	4-11	2-5	5-5	1	6	7	3	15	1	1	0	1	43
	Kameron McGusty	9	7-18	1-4	0-0	0	3	3	1	15	1	2	0	0	41
	Isaiah Wong		0-0	0-0	0-0	0	1	1	2	0	0	2	0	0	5
	Keith Stone		3-6	0-2	0-0	6	3	9	5	6	2	0	0	1	27
	Harlond Beverly		1-5	1-3	0-0	0	3	3	2	3	1	5	0	3	16
	Team Totals		28-64	8-25	9-10	8	28	36	16	73	9	12	2	7	225
FT	% 1st Half: 3-12 25.0% % 1st Half: 1-1 100.0 mson 68 • 6-7, 0-3 A	2nd	i half: 4- i half: 4	l-4 10i		1-1 4-5	80	00.0		ame: ame:			32.09 90.09		(ebound 0
			Total	3-Ptr			ound	ds .							
::	Player		FG-FGA	FG-FGA	FT-FTA	Off	Def '	Tot	PF	TP	A	TO	Blk	Stl	Min
	Aamir Simms	f	8-14	1-2					0	21	4				41
25	Aamir Simms				4-5	4	4	8				1	2	2	
00	Clyde Trapp	9	4-8	3-5	2-3	0	5	5	3	13	1	2	0	1	35
00								5							
00	Clyde Trapp	g	4-8	3-5	2-3	0	5	5	3	13	1	2	0	1	35
00 10 13	Clyde Trapp Curran Scott	9	4-8 5-9	3-5 0-3	2-3 0-0	0	5	5	3	13 10	1 2	2	0	1 2	35 42
00 10 13 15	Clyde Trapp Curran Scott Tevin Mack John Newman III	9 9	4-8 5-9 4-11	3-5 0-3 0-3	2-3 0-0 0-0	0 1 0	5 2 4 6	5 3 4 7	3 2 0 4	13 10 8 7 6	1 2 1	2 2	0	1 2 0 1	35 42 26
00 10 13 15 02	Clyde Trapp Curran Scott Tevin Mack John Newman III	9 9	4-8 5-9 4-11 3-9 2-7 1-4	3-5 0-3 0-3 0-2	2-3 0-0 0-0 1-1 0-0 1-1	0 1 0 1 0 0	5 2 4 6 1 3	5 3 4 7 1 3	3 3 2 0 4 0	13 10 8 7 6 3	1 2 1 2	2 1 2	0 0 0	1 2 0 1 1	35 42 26 29
00 10 13 15 02 05	Clyde Trapp Curran Scott Tevin Mack John Newman III Al-Amir Dawes	9 9	4-8 5-9 4-11 3-9 2-7	3-5 0-3 0-3 0-2 2-4	2-3 0-0 0-0 1-1 0-0	0 1 0 1 0 0 0	5 2 4 6 1 3 0	5 3 4 7 1 3 2	3 2 0 4	13 10 8 7 6	1 2 1 2 4	2 2 1 2 4	0 0 0 0	1 2 0 1	35 42 26 29 32
00 10 13 15 02 05 55	Clyde Trapp Curran Scott Tevin Mack John Newman III Al-Amir Dawes Hunter Tyson Trey Jemison Team	9 9	4-8 5-9 4-11 3-9 2-7 1-4 0-0	3-5 0-3 0-3 0-2 2-4 0-3 0-0	2-3 0-0 0-0 1-1 0-0 1-1 0-2	0 1 0 1 0 0 2 2	5 2 4 6 1 3 0 3	5 3 4 7 1 3 2 5	3 3 2 0 4 0 2	13 10 8 7 6 3 0	1 2 1 2 4 1 0	2 2 1 2 4 0 0	0 0 0 0 0 0	1 2 0 1 1 0 0	35 42 26 29 32 16 4
00 10 13 15 02 05 55	Clyde Trapp Curran Scott Tevin Mack John Newman III Al-Amir Dawes Hunter Tyson Trey Jemison	9 9	4-8 5-9 4-11 3-9 2-7 1-4	3-5 0-3 0-3 0-2 2-4 0-3	2-3 0-0 0-0 1-1 0-0 1-1	0 1 0 1 0 0 0	5 2 4 6 1 3 0 3	5 3 4 7 1 3 2	3 3 2 0 4 0 2	13 10 8 7 6 3	1 2 1 2 4 1 0	2 2 1 2 4 0	0 0 0 0 0 0	1 2 0 1 1	35 42 26 29 32 16
00 10 13 15 02 05 55 FG 3FG FT	Clyde Trapp Curran Scott Tevin Mack John Newman III Al-Amir Dawes Hunter Tyson Trey Jemison Team Totals % Ist Half: 11-26 42-3% % Ist Half: 41-1 36-64% % Ist Half: 6-2 0.0% slast: Bert Smith, Bill Covingto	g g g g g q 2no 2no 2no 2no	4-8 5-9 4-11 3-9 2-7 1-4 0-0 27-62 d half: 14 d half: 2 d half: 6	3-5 0-3 0-3 0-2 2-4 0-3 0-0 6-22 6-28 50.0 6-7 28.6 6-8 75.0	2-3 0-0 0-0 1-1 0-0 1-1 0-2 8-12	0 1 0 1 0 0 2 2	5 2 4 6 1 3 0 3 28	5 3 4 7 1 3 2 5	3 3 2 0 4 0 2	13 10 8 7 6 3 0	1 2 1 2 4 1 0	2 2 1 2 4 0 0 1 13	0 0 0 0 0 0 0	1 2 0 1 1 0 0	35 42 26 29 32 16 4
00 10 13 15 02 05 55 FG 3FG FT Offici	Clyde Trapp Curran Scott Tevin Mack John Newman III Al-Amir Dawes Hunter Tyson Trey Jemison Team Totals % 1st Half: 11-26 42.3% % 1st Half: 41.1 36.4% % 1st Half: 20 0.0% lais: Bert Smith, Bill Covingtonical Touls: Mami-None. Glendance: 5549	g g g g q	4-8 5-9 4-11 3-9 2-7 1-4 0-0 27-62 d half: 14 d half: 2 d half: 6 , Ted Valei-None.	3-5 0-3 0-3 0-2 2-4 0-3 0-0 6-22 1-28 50.0 1-7 28.6 1-8 75.0 ntine	2-3 0-0 0-0 1-1 0-0 1-1 0-2 8-12 0% OT: 5% OT:	0 1 0 1 0 0 2 2 10	5 2 4 6 1 3 0 3 28	5 3 4 7 1 3 2 5 38	3 3 2 0 4 0 2	13 10 8 7 6 3 0 68 ame: ame: ame:	1 2 1 2 4 1 0 15 27- 6-2 8-1	2 2 1 2 4 0 0 1 13	0 0 0 0 0 0 0 0 2 33.59 27.39 66.79	1 2 0 1 1 0 0 7	35 42 26 29 32 16 4 225 Deadbatebound
00 10 13 15 02 05 55 FG 3FG FT Offici	Clyde Trapp Curran Scott Tevin Mack John Newman III Al-Amir Dawes Hunter Tyson Teery Trey Jemison Tearn Totals % Ist Haff: 11-26 42.3% % Ist Haff: 11-26 13.4% % Ist Haff: 0-2 0.0% mical fouls: Mami-None. Cleridation food in the control of the con	g g g g q 2no 2no 2no 2no 3r, msor	4-8 5-9 4-11 3-9 2-7 1-4 0-0 27-62 d half: 14 d half: 2 d half: 6 ,Ted Vales i-None.	3-5 0-3 0-3 0-2 2-4 0-3 0-0 6-22 1-28 50.0 1-7 28.6 1-8 75.0 ntine	2-3 0-0 0-0 1-1 0-0 1-1 0-2 8-12 0% OT: 5% OT:	0 1 0 1 0 0 2 2 10 2-8 0-4 2-2	5 2 4 6 1 3 0 3 28	5 3 4 7 1 3 2 5 38 5.09 0.09	3 3 2 0 4 0 2 14 0 2	13 10 8 7 6 3 0 68 ame: ame:	1 2 1 2 4 1 0 15 27 6-2 8-1	2 2 1 2 4 0 0 1 13 62 4 2 2 2 62 2 62 62 64 64 64 64 64 64 64 64 64 64 64 64 64	0 0 0 0 0 0 0 0 27.39 66.79	1 2 0 1 1 1 0 0 0 7 7 66 6 6 6 6 6 6 6 6 6 6 6 6 6	35 42 26 29 32 16 4 225 Deadbatebound 1,1
00 10 13 15 02 05 55 FG 3FG FT Office Tech Atter	Clyde Trapp Curran Scott Tevin Mack John Newman III Al-Amir Dawes Hunter Tyson Trey Jemison Team Totals % 1st Half: 11-26 42.3% % 1st Half: 6-2 0.0% 1st Half: 0-2 0.0% 1st Half: 0-2 0.0% 1st Half: 0-2 0.0% 1st Half: 0-3 0.	g g g g q	4-8 5-9 4-11 3-9 2-7 1-4 0-0 27-62 d half: 14 d half: 2 d half: 6 , Ted Valei-None.	3-5 0-3 0-3 0-2 2-4 0-3 0-0 6-22 1-28 50.0 1-7 28.6 1-8 75.0 ntine	2-3 0-0 0-0 1-1 0-0 1-1 0-2 8-12 0% OT: 5% OT:	0 1 0 1 0 0 2 2 10 2-8 0-4 2-2	5 2 4 6 1 3 0 3 28	5 3 4 7 1 3 2 5 38 5.09 0.09	3 3 2 0 4 0 2 14 16 6 6 6 6 6 7	13 10 8 7 6 3 0 68 ame: ame: ame:	1 2 1 2 4 1 0 15 27-6-2 8-1	2 2 1 2 4 0 0 1 13	0 0 0 0 0 0 0 0 27.39 66.79	1 2 0 1 1 0 0 7	35 42 26 29 32 16 4 225 Deadbatebound

1/04/20 8:00 p.m. at (#2 Duke 95 • 13-1, 3-0				-										
+2 Duke 95 ● 13-1, 3-0	ACC													
		Total	3-Ptr			ound			1				1	
# Player				FT-FTA					TP		TO			
1 Matthew Hurt	f	6-8	1-2	0-0	2	4	6	0	13	4	2	2	3	27
Vernon Carey	с	11-14	0-0	2-4	2	7	9	2	24	2	2	1	1	25
2 Cassius Stanley	q	8-11	2-2	2-4	2	3	5	2	20	2	1	0	1	26
3 Tre Jones	9	4-7	0-1	1-2	0	2	2	3	9	5	3	0	2	22
5 Alex O'Connell	9	2-6	0-2	0-0	0	2	2	1	4	0	0	0	1	10
Wendell Moore		3-7	0-0	0-0	3	1	4	1	6	2	3	0	0	21
2 Javin DeLaurier		1-2	0-0	4-4	2	1	3	2	6	1	0	0	0	13
3 Joey Baker		2-5	0-2	0-0	0	2	2	3	4	3	2	1	0	15
4 Jordan Goldwire		1-3	1-2	0-0	0	1	1	0	3	4	0	1	1	26
Jack White		1-3	1-2	0-0	1	2	3	2	3	0	1	0	0	13
Justin Robinson		1-1	1-1	0-0	0	1	1	0	3	0	0	0	0	2
Team Totals		40-67	6-14	9-14	13	28	3 41		95	23	14	5	9	200
FG % 1st Half: 4-9 44.4% FT % 1st Half: 4-8 50.0%	2nd	half: 5	-5 40.0 -6 83.3	0% Gan 8% Gan		i-14 i-14 ound	42. 64.	.9% .3%						
FG % 1st Half: 4-9 44.4% FT % 1st Half: 4-8 50.0% 4iami 62 • 9-4, 1-2 ACC # Player	2nd 2nd	half: 2 half: 5 Total FG-FGA	-5 40.0 -6 83.3 3-Ptr FG-FGA	9% Gan 8% Gan	Reb	ound	42. 64. ds	.9% .3% PF	TP		то		Sti	ebour 3
BFG % 1st Half: 4-9 44.4% FT % 1st Half: 4-8 50.0% Miami 62 • 9-4, 1-2 ACC	2nd 2nd	half: 2 half: 5 Total FG-FGA 4-6	-5 40.0 -6 83.3 3-Ptr FG-FGA 0-1	FT-FTA	Reb Off I	ound Def 1	42. 64. ds Tot	.9% .3% PF 0	11	0	1	1	Stl	Min 28
### Player 13 Sam Waardenburg 4.4 Ave 4.4 So.0.0 #### Player 14 Rodney Miller	2nd 2nd C	Total FG-FGA 4-6 4-8	-5 40.0 -6 83.3 3-Ptr FG-FGA 0-1 0-0	FT-FTA 3-4 0-0	Reb Off I	ound Def 1	42. 64. is Tot 6	.9% .3% PF 0 3	11	0	1	1	Sti 1	Min 28 29
## Player Sam Waardenburg	2nd 2nd C	Total FG-FGA 4-6 4-8 2-15	3-Ptr FG-FGA 0-1 0-0 0-3	FT-FTA 3-4 0-0 4-4	Reb Off I	ound Def 1 5 2	42. 64. 1s Tot 6 3	.9% .3% PF 0 3	11 8 8	0 0 4	1 1 1	1 1 0	Sti 1 0	Min 28 29 33
FIG % 1st Half: 4-9 44.4% FT % 1st Half: 4-8 50.0% Miami 62 ● 9-4, 1-2 ACC ■ Player 15 Sam Waardenburg 4 Rodney Miller 0 Di Vasiljevic	2nd 2nd C	Total FG-FGA 4-6 4-8 2-15 3-9	3-Ptr FG-FGA 0-1 0-0 0-3 1-3	FT-FTA 3-4 0-0 4-4 2-2	Reb Off I 1 0	ound Def 1 5 2 1	42. 64. ds Tot 6 3 1 4	PF 0 3 2 1	11 8 8 9	0 0 4 1	1 1 1 2	1 1 0 0	Stl 1 0 0 2	Mir 28 29 33
### 44.4% ##################################	2nd 2nd C	Total FG-FGA 4-6 4-8 2-15 3-9 4-7	3-Ptr FG-FGA 0-1 0-0 0-3 1-3 1-3	FT-FTA 3-4 0-0 4-4 2-2 3-5	Reb Off I 1 0 1	ound 0ef 1 5 2 1 3	42. 64. 1s Tot 6 3 1 4 0	PF 0 3 2 1 2	11 8 8 9 12	0 0 4 1	1 1 1 2 6	1 0 0 0	Stl 1 0 0 2 0	Mir 28 29 33 34 26
ifG % 1st Half: 4-9 44.4% FT % 1st Half: 4-8 50.0% ifiami 62 • 9-4, 1-2 ACC Player I Sam Waardenburg 4 Rodney Miller 0 Chris Lykes 1 DJ Vasiljevic 3 Kameron McGusty 2 Isaiah Wong	2nd 2nd C	Total FG-FGA 4-6 4-8 2-15 3-9 4-7 1-2	3-Ptr FG-FGA 0-1 0-0 0-3 1-3 1-3 0-0	FT-FTA 3-4 0-0 4-4 2-2 3-5 0-1	Reb Off I 1 1 0 1	ound Def 1 5 2 1 3 0	42. 64. 1s Tot 6 3 1 4 0	PF 0 3 2 1 2 0	11 8 8 9 12 2	0 0 4 1 0	1 1 1 2 6 1	1 0 0 0	Stl 1 0 0 2 0 0 0	Min 28 29 33 34 26
### 44.4% ##################################	2nd 2nd C	Total FG-FGA 4-6 4-8 2-15 3-9 4-7 1-2 2-5	3-Ptr FG-FGA 0-1 0-0 0-3 1-3 1-3 0-0 0-1	FT-FTA 3-4 0-0 4-4 2-2 3-5 0-1 2-2	Reb Off I 1 0 1 0 2	ound Def 1 5 2 1 3 0 1	42. 64. ds Tot 6 3 1 4 0 1 3	9% 3% PF 0 3 2 1 2 0 4	11 8 8 9 12 2 6	0 0 4 1 0 0	1 1 1 2 6 1	1 1 0 0 0 0	Sti 1 0 0 2 0 0 3	Min 28 29 33 34 26 8
### 44.4% ##################################	2nd 2nd C	Total FG-FGA 4-6 4-8 2-15 3-9 4-7 1-2 2-5 3-6	3-Ptr FG-FGA 0-1 0-0 0-3 1-3 1-3 0-0 0-1	FT-FTA 3-4 0-0 4-4 2-2 3-5 0-1 2-2 0-0	Reb Off I 1 1 0 0 2	ound Def 1 5 2 1 3 0 1	42:64. ds Tot 6 3 1 4 0 1 3 1	9% 3% PF 0 3 2 1 2 0 4 1	11 8 8 9 12 2 6 6	0 0 4 1 0 0 0	1 1 1 2 6 1 0 3	1 0 0 0 0 0	Sti 1 0 0 2 0 0 3 0	Min 28 29 33 34 26 8 17
ifG % i at Half: 4-9 44.4% FT % ist Half: 4-8 50.0% diami 62 • 9-4, 1-2 ACC Player 1 Sam Waardenburg 4 Rodney Miller 0 Chris Lykes 1 DJ Vasiljevic 1 Kameron McGusty 2 Isaiah Wong 4 Keith Store 5 Harlond Beverly 1 Anthony Walker	2nd 2nd C	Total FG-FGA 4-6 4-8 2-15 3-9 4-7 1-2 2-5	3-Ptr FG-FGA 0-1 0-0 0-3 1-3 1-3 0-0 0-1	FT-FTA 3-4 0-0 4-4 2-2 3-5 0-1 2-2	Reb Off I 1 0 1 0 2 1	ound Def 1 5 2 1 3 0 1 1 0	42. 64. 1s Tot 6 3 1 4 0 1 3 1 0	9% 3% PF 0 3 2 1 2 0 4	11 8 8 9 12 2 6	0 0 4 1 0 0	1 1 1 2 6 1	1 1 0 0 0 0	Sti 1 0 0 2 0 0 3	Min 28 29 33 34 26
### 44.4% ##################################	2nd 2nd C	Total FG-FGA 4-6 4-8 2-15 3-9 4-7 1-2 2-5 3-6	3-Ptr FG-FGA 0-1 0-0 0-3 1-3 1-3 0-0 0-1	FT-FTA 3-4 0-0 4-4 2-2 3-5 0-1 2-2 0-0	Reb Off I 1 1 0 0 2	ound Def 1 5 2 1 3 0 1	42:64. ds Tot 6 3 1 4 0 1 3 1	9% 3% PF 0 3 2 1 2 0 4 1	11 8 8 9 12 2 6 6	0 0 4 1 0 0 0	1 1 1 2 6 1 0 3	1 0 0 0 0 0	Sti 1 0 0 2 0 0 3 0	M 2
### 44.4% ##################################	f c q g g g g sis 2ncc	Total FG-FGA 4-6 4-8 2-15 3-9 4-7 1-2 2-5 3-6 0-0 23-58 I half: 9	3-Ptr FG-FGA 0-1 0-0 0-3 1-3 1-3 0-0 0-1 0-1 0-0 2-12 25 36.0 6-4 0.0 9-9 88.9	FT-FTA 3-4 0-0 4-4 2-2 3-5 0-1 2-2 0-0 0-0 14-18	Reb Off I 1 0 1 0 2 1 0 3	ound ound	42 64 1s Tot 6 3 1 4 0 1 3 1 0 5 24	PF 0 3 2 1 2 0 4 1 0 0 13 7% 7%	11 8 8 9 12 2 6 6	0 0 4 1 0 0 0	1 1 1 2 6 1 0 3	1 0 0 0 0 0	Stil 1 0 0 2 0 0 3 0 1 7	Mir 28 29 33 34 26 8 17 19 6
## 100 % iz httls: 4-9 4.4.4 % ## 100 %	f c g g g g Sheding, I Miam	Total FG-FGA 4-6 4-8 2-15 3-9 4-7 1-2 2-5 3-6 0-0 23-58 Half: 9 half: 0 half: 0 half: 8 half: 9 half: 0 half: 8 half: 9 half: 0 half:	3-Ptr FG-FGA 0-1 0-0 0-3 1-3 1-3 0-0 0-1 0-1 0-1 0-0 2-12 2-5 36.0 9-9 88.9	FT-FTA 3-4 0-0 4-4 2-2 3-5 0-1 2-2 0-0 0-0 14-18	Reb Off I 1 1 0 1 0 2 1 0 3 9	ound ound	42 64 1s Tot 6 3 1 4 0 1 3 1 0 5 24	PF 0 3 2 1 2 0 4 1 0 0 13 7% 7%	11 8 8 9 12 2 6 6	0 0 4 1 0 0 0 1 0	1 1 1 2 6 1 0 3 0	1 0 0 0 0 0 1	Stl 1 0 0 2 0 0 3 0 1 1 R	Mir 28 29 33 42 6 19 6 200 200
ir 6 % iz i heir. * 4-9 * 4.4 % * 5.0 % * 4.4 % * 5.0 % * 4.4 % 5.0 % * 4.4 % 5.0 % * 5.4 % *	f c q g g g g sis 2ncc	Total FG-FGA 4-6 4-8 2-15 3-9 4-7 1-2 2-5 3-6 0-0 half: 8 dike Stepl-None.	3-Ptr FG-FGA 0-1 0-0 0-3 1-3 1-3 0-0 0-1 0-1 0-0 2-12 25 36.0 6-4 0.0 9-9 88.9	FT-FTA 3-4 0-0 4-4 2-2 3-5 0-1 2-2 0-0 0-0 14-18	Reb Off I 1 1 0 0 2 1 0 3 9	ound ound	42: 64. 1s Tot 6 3 1 4 0 1 3 1 0 5 24 39.16. 77.	9% 3% PF 0 3 2 1 2 0 4 1 0	11 8 8 9 12 2 6 6 0	0 0 4 1 0 0 0 0 1 0	1 1 1 2 6 1 0 3	1 1 0 0 0 0 0 0 1 0	Sttl 1 0 0 2 0 0 3 0 1 1 7 R	Min 28 29 33 34 26 8 177 19 6 200 Deadb

	/07/20 7:00 p.m. at L		sville, r	cy. (ICI		cen	ter,	'							
416	ami 58 • 9-5, 1-3 ACC		Total	3-Ptr		D - L	noun								
	Player			FG-FGA	CT-CTA				PF	TP	А	TO	DIL	Stil	Min
1	Sam Waardenburg	f	1-4	1-3	2-2	2	R R	10	4	5	2	2	1	1	30
4	Rodnev Miller		0-3	0-0	0-1	0	6	6	3	0	0	0	0	1	21
0	Chris Lykes	С	4-16	2-6	8-8	1	3	4	2	18	2	1	1	0	38
1		9	4-16	2-11	2-2	0	5	5	1	12	0	0	0	1	38
3	Kameron McGustv	9	6-13	3-7	3-5	2	5	7	2	18	1	1	0	1	37
	Isaiah Wong	q	1-6	0-2	1-1	1	1	2	3	18	0	0	0	0	26
5			1-0	0-2	0-0	0	0	0	0	2	0	1	0	0	
			0-1	0-1	0-0	0	0	0	1	0	0	0	0	1	3
1	Anthony Walker		0-0	0-0	0-0	0	0	0	0	0	0	0	0	0	2
5	Willie Herenton		0-0	0-0	0-0	1	2	3	U	U	U	0	0	0	
_	Team Totals	_	17-61	8-31	16-19	1	30	37	16	58	5	5	2	5	200
				-13 76.9		ne: 1			.8% .2%					R	ebour 1
	「% 1st Half: 6-6 100.0 3/11 Louisville 74 ● :		3, 3-1 A	CC 3-Ptr	% Gan	ne: 1	6-19 oun	ds	.2%						1
			3, 3-1 A	cc	% Gan	ne: 1	6-19 oun	ds	.2% PF	ТР		то	Blk		1
‡1	3/11 Louisville 74 • : Player Dwayne Sutton		3, 3-1 A	CC 3-Ptr	% Gan	ne: 1	6-19 oun	ds	.2% PF 2	TP 9	A 3	TO 2	Blk 2	Stl	1 Min
‡1	3/11 Louisville 74 • : Player Dwayne Sutton Jordan Nwora	12-3	Total FG-FGA 4-9 6-12	3-Ptr FG-FGA 0-2 3-5	% Gan	Reb Off 0	6-19 loun Def 13	ds Tot 13	PF 2 3	9 19	3	2	2	Stl 1	Min 35 37
#1	3/11 Louisville 74 • : Player Dwayne Sutton Jordan Nwora Steven Enoch	12-3	70tal FG-FGA 4-9 6-12 4-12	3-Ptr FG-FGA 0-2 3-5 0-1	FT-FTA 1-2 4-4 4-6	Ret Off 0 1 3	6-19 loun Def 13 11 7	ds Tot 13 12 10	PF 2 3 1	9 19 12	3 4 1	2 1 0	0	Stl 1 1 0	Min 35 37 22
#1 4 3 3	3/11 Louisville 74 • : Player Dwayne Sutton Jordan Nwora Steven Enoch Lamarr Kimble	12-3	Total FG-FGA 4-9 6-12 4-12 0-4	3-Ptr FG-FGA 0-2 3-5 0-1 0-0	FT-FTA 1-2 4-4 4-6 0-0	Ret Off 0 1 3	6-19 noun Def 13 11 7	ds Tot 13 12 10 2	PF 2 3 1 1 1	9 19 12 0	3 4 1 0	2 1 0 0	0 1 0	Stl 1 1 0 0	Min 35 37 22 21
#1 4 3 3 0 2	3/11 Louisville 74 • : Player Dwayne Sutton Jordan Nwora Steven Enoch Lamarr Kimble Darius Perry	f f	Total FG-FGA 4-9 6-12 4-12 0-4 4-7	3-Ptr FG-FGA 0-2 3-5 0-1 0-0 1-2	% Gan FT-FTA 1-2 4-4 4-6 0-0 1-1	Ret Off 0 1 3 1 0	6-19 noun Def 13 11 7 1	ds Tot 13 12 10 2	PF 2 3 1 1 3	9 19 12 0 10	3 4 1 0 3	2 1 0 0	0 1 0 0	Stl 1 1 0 0 0 0	Min 35 37 22 21 25
#1 4 3 3 0 2 5	3/11 Louisville 74 • : Player Dwayne Sutton Jordan Nwora Steven Enoch Lamarr Kimble Darius Perry Malik Williams	f f c	Total FG-FGA 4-9 6-12 4-12 0-4 4-7 4-8	3-Ptr FG-FGA 0-2 3-5 0-1 0-0 1-2 0-1	% Gan FT-FTA 1-2 4-4 4-6 0-0 1-1 2-4	Ret Off 0 1 3 1 0 2	6-19 Def 13 11 7 1 2 4	ds Tot 13 12 10 2 2 6	PF 2 3 1 1 3 2	9 19 12 0 10	3 4 1 0 3	2 1 0 0 0	2 0 1 0 0 2	Stl 1 1 0 0 0	Min 35 37 22 21 25
#1 4 3 3 0 2 5	3/11 Louisville 74 • : Player Dwayne Sutton Jordan Nwora Steven Enoch Lamarr Kimble Darius Perry Malik Williams Samuell Williamson	f f c	FG-FGA 4-9 6-12 4-12 0-4 4-7 4-8 3-3	3-Ptr FG-FGA 0-2 3-5 0-1 0-0 1-2 0-1 0-0	% Gan FT-FTA 1-2 4-4 4-6 0-0 1-1 2-4 0-1	Ret Off 0 1 3 1 0 2 1	6-19 noun Def 13 11 7 1 2 4 0	ds Tot 13 12 10 2 6	PF 2 3 1 1 3 2 3	9 19 12 0 10 10	3 4 1 0 3 1	2 1 0 0 0 0	2 0 1 0 0 2	Stl 1 1 0 0 0 0 0 0 0	Min 35 37 22 21 25
#1 4 3 3 0 2 5 0 3	3/11 Louisville 74 • : Player Dwayne Sutton Jordan Nwora Steven Enoch Lamarr Kimble Darius Perry Malik Williams Samuell Williamson David Johnson	f f c	Total FG-FGA 4-9 6-12 4-12 0-4 4-7 4-8 3-3 1-2	3-Ptr FG-FGA 0-2 3-5 0-1 0-0 1-2 0-1 0-0 0-0	% Gan FT-FTA 1-2 4-4 4-6 0-0 1-1 2-4 0-1 0-0	Ret Off 0 1 3 1 0 2 1 0 0	6-19 100un Def 13 11 7 1 2 4 0	ds Tot 13 12 10 2 2 6 1	PF 2 3 1 1 3 2 3 0	9 19 12 0 10 10 6 2	3 4 1 0 3 1 0 0	2 1 0 0 0 0 2 2	2 0 1 0 0 2 0	Stl 1 1 0 0 0 0 0 0 0 0	Min 35 37 22 21 25 18 9
#1 4 3 3 0 2 5 0 3	3/11 Louisville 74 • : Player Dwayne Sutton Jordan Nwora Steven Enoch Lamarr Kimble Darius Perry Malik Williams Samuell Williamson David Johnson Ryan McMahon	f f c	FG-FGA 4-9 6-12 4-12 0-4 4-7 4-8 3-3	3-Ptr FG-FGA 0-2 3-5 0-1 0-0 1-2 0-1 0-0	% Gan FT-FTA 1-2 4-4 4-6 0-0 1-1 2-4 0-1	Ret Off 0 1 3 1 0 2 1 0	6-19 noun Def 13 11 7 1 2 4 0 0	ds Tot 13 12 10 2 2 6 1 0	PF 2 3 1 1 3 2 3	9 19 12 0 10 10	3 4 1 0 3 1	2 1 0 0 0 0	2 0 1 0 0 2	Stl 1 1 0 0 0 0 0 0 0	Min 35 37 22 21 25 18 9
# 1 4 3 3 0 2 5 0 3	3/11 Louisville 74 • : Player Dwayne Sutton Jordan Nwora Steven Enoch Lamarr Kimble Darius Perry Malik Williams Samuell Williamson David Johnson Ryan McMahon Team	f f c	Total FG-FGA 4-9 6-12 4-12 0-4 4-7 4-8 3-3 1-2 2-5	3-Ptr FG-FGA 0-2 3-5 0-1 0-0 1-2 0-1 0-0 0-0 2-4	FT-FTA 1-2 4-4 4-6 0-0 1-1 2-4 0-1 0-0 0-0	Ret Off 0 1 3 1 0 2 1 0	6-19 noun Def 13 11 7 1 2 4 0 0	ds Tot 13 12 10 2 2 6 1 0	PF 2 3 1 1 3 2 3 0 1	9 19 12 0 10 10 6 2 6	3 4 1 0 3 1 0 0	2 1 0 0 0 0 2 2	2 0 1 0 0 2 0 1	Stl 1 1 0 0 0 0 0 0 0 0 0 0 0	Min 35 37 22 21 25 18 9
#1 4 3 0 2 5 0 3 0 0 FG	3/11 Louisville 74 • : Player Dwayne Sutton Jordan Nwora Steven Enoch Lamarr Kimble Danius Perry Malik Williams Samuell Williamson David Johnson Team Was Harl: 16-33 48-5% % 1st Half: 16-33 48-5% % 1st Half: 10-50 50-0%	f f c g g g	Total FG-FGA 4-9 6-12 0-4 4-7 4-8 3-3 1-2 2-5 28-62 half: 12 half: 12	3-Ptr FG-FGA 0-2 3-5 0-1 0-0 1-2 0-1 0-0 2-4 6-15	% Gan FT-FTA 1-2 4-4 4-6 0-0 1-1 2-4 0-1 0-0 12-18 % Gan	Reb Off 0 1 3 1 0 2 1 0 0 0 1 9	6-19 100un Def 13 11 7 1 2 4 0 0 1 0 39 8-62 5-15	ds Tot 13 12 10 2 2 6 1 0 1 1 48	PF 2 3 1 1 3 2 3 0 1 1 16 .2% .0%	9 19 12 0 10 10 6 2	3 4 1 0 3 1 0 0	2 1 0 0 0 0 2 2	2 0 1 0 0 2 0	Stl 1 1 0 0 0 0 0 0 0 0 0 0 0 0 0 0 0 0 0	Min 35 37 22 21 25 18 9 11 22 200
#1 3 3 0 2 5 0 3 0 Find the	3/11 Louisville 74 • : Player Dwayne Sutton Joordan Nwora Steven Enoch Lamarr Kimble Chamarr Kimble Chamarr Kimble Malik Williams David Johnson Ryan McMahon Team Totals % us that: 16-33 48.5% % us that: 16-33 48.5% % us that: 6-9 66.7% % us	112-3 f f f c g g g	8, 3-1 A Total FG-FGA 4-9 6-12 4-12 0-4 4-7 4-8 3-3 1-2 2-5 28-62 half: 12 half: 6 Brian O'C Louisville	3-Ptr FG-FGA 0-2 3-5 0-1 0-0 1-2 0-1 0-0 2-4 6-15 -5 20.0 -9 66.7	% Gan FT-FTA 1-2 4-4 4-6 0-0 1-1 2-4 0-1 0-0 12-18 % Gan	Reb Off 0 1 3 1 0 2 1 0 0 1 9	6-19 100un Def 13 11 7 1 2 4 0 0 1 0 39 8-62 5-15	ds Tot 13 12 10 2 2 6 1 1 48 45 466	PF 2 3 1 1 3 2 3 0 1 1 16 .2% .0%	9 19 12 0 10 10 6 2 6	3 4 1 0 3 1 0 0 1	2 1 0 0 0 0 2 2	2 0 1 0 0 2 0 1 0 0	Stl 1 1 0 0 0 0 0 0 0 0 0 0 0 0 0 0 0 0 0	Min 35 37 22 21 25 188 9 111 22 200 Deadba

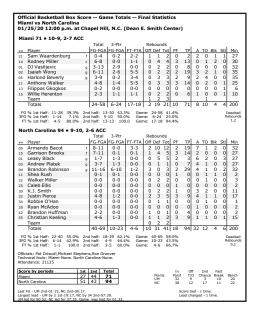
Official Basketball Box Scor Pittsburgh vs Miami 01/12/20 6:00 p.m. at Cora							cs						
Pittsburgh 58 • 11-5, 2-3 A	cc												
	Total	3-Ptr		Reb	ound	ds .							
## Player	FG-FGA	FG-FGA	FT-FTA	Off	Def :	Tot	PF	TP	Α	TO	Blk	Stl	Min
00 Eric Hamilton f	0-2	0-0	0-0	1	2	3	1	0	0	0	0	0	14
11 Justin Champagnie f	3-16	0-4	2-2	6	5	11	2	8	0	1	1	3	38
01 Xavier Johnson q	1-5	0-2	2-2	1	1	2	3	4	3	4	0	1	24
02 Trey McGowens g	6-16	1-3	5-5	0	3	3	2	18	7	3	0	1	39
24 Ryan Murphy q	4-12	1-5	0-0	1	3	4	2	9	0	1	0	0	36
05 Au'Diese Toney	4-7	1-2	0-2	3	2	5	0	9	1	0	0	0	23
21 Terrell Brown	5-6	0-0	0-0	2	2	4	3	10	0	0	1	0	26
Team				2	0	2				2			
Totals	23-64	3-16	9-11	16	18	34	13	58	11	11	2	5	200
		i-37 40.5 i-8 25.0 i-6 66.1	0% Gan	ne: 2 ne: 3 ne: 9	3-16	18							Deadball ebounds 2
	Total	3-Ptr			ound								
## Player	FG-FGA	FG-FGA	ET ETA										
				Off	Def '	Tot	PF	TP	A	TO	Blk	StI	Min
21 Sam Waardenburg f	3-9	0-4	1-1	Off 2		Tot 10	PF 1	TP 7	A 3	TO 2	Blk 2	Stl 0	40 40
21 Sam Waardenburg f 14 Rodney Miller c	3-9	0-4 0-0											
14 Rodney Miller c			1-1	2	8	10	1	7	3	2	2	0	40
14 Rodney Miller c	3-6	0-0	1-1 1-3	2	8	10 7	1	7	3	2	2	0	40 36
14 Rodney Miller c 00 Chris Lykes g 01 DJ Vasiljevic g	3-6 5-7	0-0 0-2	1-1 1-3 2-2	2 1 0	8 6 2	10 7 2	1 0 5	7 7 12	3 0 4	2 0 4	2 2 0	0 1 0	40 36 19
14 Rodney Miller c 00 Chris Lykes g 01 DJ Vasiljevic g	3-6 5-7 4-10	0-0 0-2 3-9	1-1 1-3 2-2 2-2	2 1 0 0	8 6 2 1	10 7 2 1	1 0 5 1	7 7 12 13	3 0 4 1	2 0 4 1	2 2 0 0	0 1 0 1	40 36 19 40
14 Rodney Miller c 00 Chris Lykes g 01 DJ Vasiljevic g 23 Kameron McGusty g	3-6 5-7 4-10 8-12	0-0 0-2 3-9 3-7	1-1 1-3 2-2 2-2 0-0	2 1 0 0	8 6 2 1 3	10 7 2 1 3	1 0 5 1	7 7 12 13 19	3 0 4 1	2 0 4 1 3	2 0 0	0 1 0 1	40 36 19 40 37
14 Rodney Miller c 00 Chris Lykes 9 01 DJ Vasiljevic 9 23 Kameron McGusty 9 02 Isaiah Wong	3-6 5-7 4-10 8-12 1-2	0-0 0-2 3-9 3-7 0-0	1-1 1-3 2-2 2-2 0-0 0-2	2 1 0 0 0 2	8 6 2 1 3	10 7 2 1 3 3	1 0 5 1 1	7 7 12 13 19 2	3 0 4 1 1 0	2 0 4 1 3	2 2 0 0 1	0 1 0 1 0	40 36 19 40 37 10
14 Rodney Miller c 00 Chris Lykes g 01 DJ Vasiljevic g 23 Kameron McGusty g 02 Isaiah Wong g 05 Harlond Beverly	3-6 5-7 4-10 8-12 1-2	0-0 0-2 3-9 3-7 0-0	1-1 1-3 2-2 2-2 0-0 0-2	2 1 0 0 0 2	8 6 2 1 3 1 1 3	10 7 2 1 3 3	1 0 5 1 1 1 3	7 7 12 13 19 2	3 0 4 1 1 0 5	2 0 4 1 3 1 3	2 2 0 0 1	0 1 0 1 0	40 36 19 40 37 10 18
14 Rodney Miller c 00 Chris Lykes 9 01 DJ Vasiljevic 9 23 Kameron McGusty 9 24 Isalah Wong 05 Harlond Beverly Team Totals FG % 1st Half: 13-25 52.0% 28 75 % 1st Half: 4-12 33.3% 28	3-6 5-7 4-10 8-12 1-2 3-5 27-51 d half: 14 d half: 2-	0-0 0-2 3-9 3-7 0-0 0-2 6-24	1-1 1-3 2-2 2-2 0-0 0-2 0-0 6-10	2 1 0 0 0 2 0 4	8 6 2 1 3 1 1 3 25 7-51 5-24	10 7 2 1 3 3 1 7 34	1 0 5 1 1 1 3	7 7 12 13 19 2 6	3 0 4 1 1 0 5	2 0 4 1 3 1 3 2	2 0 0 1 0 2	0 1 0 1 0 0 1	40 36 19 40 37 10 18
14 Rodney Miller c 00 Chris Lykes 9 01 DJ Vasiljevic 9 23 Kameron McGusty 9 24 Isalah Wong 05 Harlond Beverly Team Totals FG % 1st Half: 13-25 52.0% 28 75 % 1st Half: 4-12 33.3% 28	3-6 5-7 4-10 8-12 1-2 3-5 27-51 d half: 14 d half: 2- d half: 5	0-0 0-2 3-9 3-7 0-0 0-2 6-24 6-24 6-26 53.8 1-2 16.7 1-7 71.4	1-1 1-3 2-2 2-2 0-0 0-2 0-0 6-10	2 1 0 0 0 2 0 4 9	8 6 2 1 3 1 1 3 25 7-51 5-24	10 7 2 1 3 3 1 7 34	1 0 5 1 1 1 3 12 .9%	7 7 12 13 19 2 6	3 0 4 1 1 0 5	2 0 4 1 3 1 3 2	2 0 0 1 0 2	0 1 0 1 0 0 1	40 36 19 40 37 10 18 200
18 Rodney Miller c C C C C C C C C C C C C C C C C C C	3-6 5-7 4-10 8-12 1-2 3-5 27-51 d half: 14 d half: 2- d half: 5 I,Jamie Lu mi-None.	0-0 0-2 3-9 3-7 0-0 0-2 6-24 6-24 6-26 53.8 1-2 16.7 1-7 71.4	1-1 1-3 2-2 2-2 0-0 0-2 0-0 6-10	2 1 0 0 0 2 0 4 9	8 6 2 1 3 1 1 3 25 7-51 5-24	10 7 2 1 3 3 1 7 34	1 0 5 1 1 1 3 12 .9%	7 7 12 13 19 2 6	3 0 4 1 1 0 5	2 0 4 1 3 1 3 2	2 0 0 1 0 2	0 1 0 1 0 0 1 3	40 36 19 40 37 10 18 200
18 Rodney Miller c	3-6 5-7 4-10 8-12 1-2 3-5 27-51 d half: 14 d half: 2 d half: 5 l,Jamie Lumi-None.	0-0 0-2 3-9 3-7 0-0 0-2 6-24 6-24 1-26 53.8 1-2 16.7 6-7 71.4	1-1 1-3 2-2 2-2 0-0 0-2 0-0 6-10	2 1 0 0 0 2 0 4 9 ne: 2 ne: 6	8 6 2 1 3 1 1 3 25 7-51 5-24 5-10	10 7 2 1 3 3 1 7 34	1 0 5 1 1 1 1 3 12 .9% .0%	7 7 12 13 19 2 6	3 0 4 1 1 0 5	2 0 4 1 3 1 3 2 16	2 2 0 0 1 0 2 7	0 1 0 0 0 1 3 R	40 36 19 40 37 10 18 200 Deadball ebounds
18 Rodney Miller c 10 DI Vasiljevic	3-6 5-7 4-10 8-12 1-2 3-5 27-51 d half: 14 d half: 2- d half: 5 l,Jamie Lu mi-None.	0-0 0-2 3-9 3-7 0-0 0-2 6-24 4-26 53.8 -12 16.7 -7 71.4	1-1 1-3 2-2 2-2 0-0 0-2 0-0 6-10	2 1 0 0 0 2 0 4 9	8 6 2 1 3 1 1 3 25 7-51 5-24 5-10	10 7 2 1 3 3 1 7 34	1 0 5 1 1 1 1 3 12 .9% .0% .0%	7 7 12 13 19 2 6	3 0 4 1 1 0 5	2 0 4 1 3 1 3 2 16	2 2 0 0 1 0 2 7	0 1 0 1 0 0 1 1 8	40 36 19 40 37 10 18 200 Deadball ebounds
18 Rodney Miller 0	3-6 5-7 4-10 8-12 1-2 3-5 27-51 d half: 14 d half: 2- d half: 2- d half: 5 l,Jamie Lu mi-None.	0-0 0-2 3-9 3-7 0-0 0-2 6-24 6-26 53.8 12 16.7 71.4 ockie	1-1 1-3 2-2 2-2 0-0 0-2 0-0 6-10	2 1 0 0 0 2 0 4 9	8 6 2 1 3 1 1 3 25 7-51 5-24 5-10	10 7 2 1 3 3 1 7 34	1 0 5 1 1 1 1 3 12 9% 0% 0% 0% 1 0% 1 1 1 1 1 3 1 1 1 1 1 1 1 1 1 1 1 1 1	7 7 12 13 19 2 6 6 6 0 T/ 11 1 1 1 1 1 1 1 1 1 1 1 1 1 1 1 1 1	3 0 4 1 1 0 5 14	2 0 4 1 3 1 3 2 16	2 0 0 1 0 2 7	0 1 0 1 0 0 1 1 3 1 Res	40 36 19 40 37 10 18 200 Deadball ebounds 1

	icial Basketball Box mi vs NC State '15/20 7:00 p.m. at		iah N	C (DNC	'Arona'	١.								
	mi 63 • 10-6, 2-4		.g.,	. (Arcina	,								
	05 - 10 0, 1 - 7		Total	3-Ptr		Reb	oun	ds						
	Player		FG-FG/	FG-FGA	FT-FTA				F T	pΙ.	а то	Blk	Stl	Min
21	Sam Waardenburg	f	0-2	0-0	1-2	1	2				0 0		1	27
14	Rodney Miller	c	6-8	0-0	4-5	4	3		4 1	6	0 1	0	1	31
	Chris Lykes		6-14	1-5	7-7	3	1		3 2	õl	1 5	0	ō	35
01	DJ Vasiljevic	9	4-9	2-5	6-7	1	6	7	2 1	6	1 1	0	0	39
23	Kameron McGusty	9	1-9	0-4	0-0	0	8	8	0	2	1 5	0	0	30
02	Isaiah Wong		0-6	0-0	2-4	4	2	6	2	2	0 0	0	1	20
05	Harlond Beverly		3-7	0-2	0-0	0	0	0	2	6	0 3	1	0	18
13	Filippos Gkogkos		0-0	0-0	0-0	0	0	0	0	ol	0 0	0	0	0+
	Willie Herenton		0-0	0-0	0-0	0	0	0	0	0	0 0	0	0	0+
	Team					4	1	5						
	Totals		20-55	3-16	20-25	17	23	40 1	6 6	3	3 15	2	3	200
FT	% 1st Half: 7-9 77.8	% 2nd		1-6 16. 3-16 81.				18.8					F	tebounds 2,1
	% 1st Half: 7-9 77.8 State 80 • 12-5, 3-		d half: 1 C	3-16 81.		ne: 2	0-25	80.0					F	tebounds 2,1
NC	State 80 • 12-5, 3-		i half: 1 C Total	3-16 81.	3% Gan	ne: 2	0-25 oouni	80.0°	%	pl.	A TO	RIV		2,1
NC	State 80 • 12-5, 3-		Total	3-16 81 3-Ptr	FT-FTA	Reb Off	o-25 oouni Def	80.0	% F T		A TO		Sti	2,1 Min
NC	State 80 • 12-5, 3- Player DJ Funderburk		i half: 1 C Total	3-16 81.	3% Gan	ne: 2	oouni Def	80.0	% F T 3 1	9	A TO 1 2 0 0	1		2,1
## 00 15	State 80 • 12-5, 3-	3 AC	Total FG-FG/	3-16 81.: 3-Ptr FG-FGA 1-2	FT-FTA 8-11	Reb Off	o-25 oouni Def	so.o	F T 3 1	9	1 2	1 3	Sti 0	2,1 Min 32
## 00 15	State 80 • 12-5, 3- Player DJ Funderburk Manny Bates	3 AC	Total FG-FG/ 5-12 1-1	3-16 81 3-Ptr FG-FGA 1-2 0-0	FT-FTA 8-11 2-2	Reb Off 4	oouni Def 4 2	80.0°	F T 3 1 1 1 1	9	1 2	1 3 0	Sti 0 0	2,1 Min 32 21 29
NC 00 15 10	State 80 • 12-5, 3- Player DJ Funderburk Manny Bates Braxton Beverly	3 AC	Total FG-FG/ 5-12 1-1 2-10	3-16 81 3-Ptr FG-FGA 1-2 0-0 2-8	FT-FTA 8-11 2-2 0-0	Reb Off 4 1	0-25 bound Def 4 2 2	80.0°	F T 3 1	9 4 6	1 2 0 0 1 0	1 3 0 1	Stl 0 0 0 0	2,1 Min 32 21 29
00 15 10 11	State 80 • 12-5, 3- Player DJ Funderburk Manny Bates Braxton Beverly Markell Johnson	f f 9	Total FG-FG/ 5-12 1-1 2-10 4-10	3-16 81 3-Ptr FG-FGA 1-2 0-0 2-8 1-1	FT-FTA 8-11 2-2 0-0 1-1	Reb Off 4 1 0	0-25 bound Def 1 4 2 2 4	80.0 ^o ds Tot F 8 3 2 4 2	F T 3 1 1 1 1 4 1	9 4 6 6 5	1 2 0 0 1 0 4 1	1 3 0 1	Stl 0 0 0 4	2,1 Min 32 21 29 35
00 15 10 11 24	State 80 • 12-5, 3- Player DJ Funderburk Manny Bates Braxton Beverly Markell Johnson Devon Daniels	f f 9	Total FG-FG/ 5-12 1-1 2-10 4-10 7-11	3-16 81 3-Ptr FG-FGA 1-2 0-0 2-8 1-1 1-2	FT-FTA 8-11 2-2 0-0 1-1 0-0	Reb Off 4 1 0 0	0-25 0ouni Def 1 4 2 2 4 2 4 2 0	80.0 ^o ds Tot F 8 3 2 4 2 0 3	F T 3 1 1 1 1 4 1 0 4 1 1	9 4 6 0 5 0	1 2 0 0 1 0 4 1 1 1 0 0 2 2	1 3 0 1 0	Sti 0 0 0 4 2 0 0 0	2,1 Min 32 21 29 35 29 0+
00 15 10 11 24 02	State 80 • 12-5, 3- Player DJ Funderburk Manny Bates Braxton Beverly Markell Johnson Devon Daniels Chase Graham	f f 9	Total FG-FG/ 5-12 1-1 2-10 4-10 7-11 0-0	3-Ptr FG-FGA 1-2 0-0 2-8 1-1 1-2 0-0	FT-FTA 8-11 2-2 0-0 1-1 0-0 0-0	Reb Off 4 1 0 0 0	0-25 Def 1 4 2 2 4 2 0	80.0 ^o ds Tot F 8 3 2 4 2 0 3	F T 3 1 1 1 1 4 1 0 4 1 1	9 4 6 0 5 0	1 2 0 0 1 0 4 1 1 1 0 0	1 3 0 1 0 0	Stl 0 0 0 4 2	2,1 Min 32 21 29 35 29 0+
98 00 15 10 11 24 02 04 13	State 80 • 12-5, 3- Player DJ Funderburk Manny Bates Braxton Beverly Markell Johnson Devon Daniels Chase Graham Jericole Hellems	f f 9	Total FG-FGJ 1-1 2-10 4-10 7-11 0-0 4-7	3-Ptr FG-FGA 1-2 0-0 2-8 1-1 1-2 0-0 2-3	FT-FTA 8-11 2-2 0-0 1-1 0-0 0-0 1-3	Reb Off 4 1 0 0 0 1 1	0-25 0ound Def 4 2 2 4 2 0 2	80.0 For F 8 3 2 4 2 0 3 2 1	F T 3 1 1 1 1 1 4 1 1 0 4 1 3 3 3	9 4 6 0 5 0 1 6 2	1 2 0 0 1 0 4 1 1 1 0 0 2 2 5 1 0 0	1 3 0 1 0 0 1 1 1	Sti 0 0 4 2 0 0 2	2,1 Min 32 21 29 35 29 0+ 22
DO 115 10 11 224 13 21 22 2	State 80 • 12-5, 3- Player DJ Funderburk Manny Bates Braxton Beverly Markell Johnson Devon Daniels Chase Graham Jericole Hellems C.J. Bryce Danny Dixon Max Farthing	f f g	Total FG-FG/5-12 1-1 2-10 4-10 7-11 0-0 4-7 3-5 1-1 1-1	3-Ptr FG-FGA 1-2 0-0 2-8 1-1 1-2 0-0 2-3 0-2 1-1 1-1 1-1 1-1 1-1 1-1 1-1 1-1 1-1 1	FT-FTA 8-11 2-2 0-0 1-1 0-0 0-0 1-3 0-0 0-0	Reb Off 4 1 0 0 0 1 1 1	0-25 00uni Def 4 2 2 4 2 0 2 1 0	80.0 fs Tot F 8 3 2 4 2 0 3 2 1 0	F T 3 1 1 1 1 4 1 1 0 4 1 3 3 3 0	9 4 6 0 5 0 1 6 2	1 2 0 0 1 0 4 1 1 1 1 1 0 0 2 2 5 1 0 0 0 0	1 3 0 1 0 0 1 1 1 0	Sti 0 0 0 0 4 2 0 0 0 2 0 0 0 0	2,1 Min 32 21 29 35 29 0+ 22 21 4 0+
DO 115 10 11 224 13 21 22 2	State 80 • 12-5, 3- Player DJ Funderburk Manny Bates Braxton Beverly Markell Johnson Devon Daniels Chase Graham Jericole Hellems C.J. Bryce Danny Dixon Max Farthing Pat Andree	f f g	Total FG-FGJ 5-12 1-1 2-10 4-10 7-11 0-0 4-7 3-5 1-1	3-Ptr FG-FGA 1-2 0-0 2-8 1-1 1-2 0-0 2-3 0-2 0-0	FT-FTA 8-11 2-2 0-0 1-1 0-0 0-0 1-3 0-0 0-0	Reb Off 4 1 0 0 0 1 1 1 0	0-25 0ound Def 2 2 4 2 0 2 1 0 0	80.0 fs Tot F 8 3 2 4 2 0 3 2 1 0 3	F T 3 1 1 1 1 4 1 1 0 4 1 3 3 3 0	9 4 6 0 5 0 1 6 2	1 2 0 0 1 0 4 1 1 1 0 0 2 2 5 1 0 0	1 3 0 1 0 0 1 1 1 0	Sti 0 0 4 2 0 0 2	2,1 Min 32 21 29 35 29 0+ 22 21 4
DO 115 10 11 224 13 21 22 2	State 80 • 12-5, 3- Player DJ Funderburk Manny Bates Braxton Beverly Markell Johnson Devon Daniels Chase Graham Jericole Hellems C.J. Brycce Danny Dixon Max Farthing Pat Andree Team	f f g	Total FG-FG/FG-FG/FG-FG/FG-FG/FG-FG/FG-FG/FG-FG/FG-FG-FG-FG-FG-FG-FG-FG-FG-FG-FG-FG-FG-F	3-Ptr FG-FGA 1-2 0-0 2-8 1-1 1-2 0-0 2-3 0-2 1-1 1-1	FT-FTA 8-11 2-2 0-0 1-1 0-0 0-0 1-3 0-0 0-0 1-2	Reb Off 4 1 0 0 0 1 1 1 0 4	00-25 00uni Def ' 4 2 2 4 2 0 2 1 0 0 2 2	80.0 ds Tot F 8 3 2 4 2 0 3 2 1 0 3 6	F T 3 1 1 1 1 4 1 0 4 1 3 3 0 0 0	9 4 6 0 5 0 1 6 2 3 4	1 2 0 0 1 0 4 1 1 1 0 0 2 2 5 1 0 0 0 0	1 3 0 1 0 0 1 1 0 0	Sti 0 0 0 0 4 2 0 0 0 2 0 0 1 1	2,1 32 21 29 35 29 0+ 22 21 4 0+ 7
00 15 10 11 24 02 04 13 21 22	State 80 • 12-5, 3- Player DJ Funderburk Manny Bates Braxton Beverly Markell Johnson Devon Daniels Chase Graham Jericole Hellems C.J. Bryce Danny Dixon Max Farthing Pat Andree	f f g	Total FG-FG/5-12 1-1 2-10 4-10 7-11 0-0 4-7 3-5 1-1 1-1	3-Ptr FG-FGA 1-2 0-0 2-8 1-1 1-2 0-0 2-3 0-2 0-0 1-1 1-1	FT-FTA 8-11 2-2 0-0 1-1 0-0 0-0 1-3 0-0 0-0	Reb Off 4 1 0 0 0 1 1 1 0 4	00-25 00uni Def ' 4 2 2 4 2 0 2 1 0 0 2 2	80.0 fs Tot F 8 3 2 4 2 0 3 2 1 0 3	F T 3 1 1 1 1 4 1 0 4 1 3 3 0 0 0	9 4 6 0 5 0 1 6 2	1 2 0 0 1 0 4 1 1 1 0 0 2 2 5 1 0 0 0 0	1 3 0 1 0 0 1 1 0 0	Sti 0 0 0 0 4 2 0 0 0 2 0 0 1 1	2,1 Min 32 21 29 35 29 0+ 22 21 4 0+
00 15 10 11 24 02 04 13 21 22 31 FG FT Office	State 80 • 12-5, 3- Player DJ Funderburk Manny Bates Braxton Beverly Markell Johnson Devon Daniels Chase Graham Jericole Hellems C.J. Brycce Danny Dixon Max Farthing Pat Andree Team	f f g g g g g g 9 9 2nor % 2nor % 2nor wigherty	Total FG-FG/ 5-12 1-1 2-10 4-10 7-11 0-0 4-7 3-5 1-1 1-3 29-61 thalf: 1 thalf: 1 thalf: 1 thalf: 1, Mike Ea	3-Ptr FG-FGA 1-2 0-0 2-8 1-1 1-2 0-0 2-3 0-2 0-0 1-1 1-1 9-20 8-28 64.5-10 60.15-8 62.5	FT-FTA 8-11 2-2 0-0 1-1 0-0 1-3 0-0 0-0 1-2 13-19 3% Gan	Reb Off 4 1 0 0 0 1 1 1 1 0 1 4 13	00-25 00uni Def ' 4 2 2 4 2 0 0 0 2 1 0 0 2 2 2 2 2 1 9 9 9 9 9 9 9 9 9 9 9 9 9 9	80.0 ds Tot F 8 3 2 4 2 0 3 2 1 0 3 6	F T 33 1 1 1 1 1 1 1 4 1 1 0 0 4 4 1 1 3 3 3 3 0 0 0 0 0 8 6 6 6 6 6 6 6 6 6 6 6 6 6 6	9 4 6 0 5 0 1 6 2 3 4	1 2 0 0 1 0 4 1 1 1 0 0 2 2 5 1 0 0 0 0	1 3 0 1 0 0 1 1 0 0	Sti 0 0 0 0 4 2 0 0 0 2 0 0 1 9	2,1 32 21 29 35 29 0+ 22 21 4 0+ 7
00 15 10 11 24 02 04 13 21 22 31 FG FG FT Office	State 80 • 12-5, 3- Piewer Di Funderburk Manny Bates Braxton Beverly Markell Johnson Devon Daniels Devon Daniels Devon Daniels Danny Dixon Max Farthing Pat Andree State 10 1 1 1 1 1 1 1 1 1 1 1 1 1 1 1 1 1 1	f f f g g g g g g g g g g g g g g g g g	Total FG-FG/ 5-12 1-1 2-10 4-10 7-11 1-1 1-3 29-61 d half: 1 d hal	3-16 81 3-Ptr FG-FGA 1-2 0-0 2-8 1-1 1-2 0-0 2-3 0-2 0-0 1-1 1-1 9-20 8-28 64 6-10 60 5-8 62 des	FT-FTA 8-11 2-2 0-0 1-1 0-0 1-3 0-0 0-0 1-2 13-19 3% Gan	Reb Off 4 1 0 0 0 1 1 1 1 0 1 4 13	00-25 00uni Def ' 4 2 2 4 2 0 0 0 2 1 0 0 2 2 2 2 2 1 9 9 9 9 9 9 9 9 9 9 9 9 9 9	80.0° ds Tot F 8 3 2 4 4 2 0 0 3 2 1 1 0 3 3 6 6 3 4 2 4 7.5° 68.4°	F T 3 1 1 1 1 1 1 1 1 1 1 1 1 1 1 1 1 1 1	9 4 6 6 0 5 0 0 1 1 6 6 2 2 3 4	11 2 11 2 10 0 11 0 11 0 11 1 11 1	1 3 0 1 0 0 1 1 0 0 0 0 7	Stl 0 0 0 0 4 4 2 0 0 0 0 1 1 9 F	2,1 Min 32 21 29 35 29 0+ 22 21 4 0+ 7
00 15 10 11 24 02 04 13 21 22 31 FG FG FT Office	State 80 • 12-5, 3- Player D1 Funderburk Manny Botes Manny Botes Manny Botes Markell Johnson Devon Daniels Chase Graham Jericole Hellems C.J. Bryce Danny Dixon Pat Andree Team Totals Wist Half: 3-10 30.0 Wist Half: 3-1	f f g g g g g g 9 9 2nor % 2nor % 2nor wigherty	Total FG-FG/ 5-12 1-1 2-10 4-10 7-11 1-1 1-3 29-61 d half: 1 d hal	3-Ptr FG-FGA 1-2 0-0 2-8 1-1 1-2 0-0 2-3 0-2 0-0 1-1 1-1 9-20 8-28 64.5-10 60.15-8 62.5	FT-FTA 8-11 2-2 0-0 1-1 0-0 1-3 0-0 0-0 1-2 13-19 3% Gan	Reb Off 4 1 0 0 0 0 1 1 1 1 4 13 ne: 2	00-25 00uni Def ' 4 2 2 4 2 0 0 0 2 1 0 0 2 2 2 2 2 1 9 9 9 9 9 9 9 9 9 9 9 9 9 9	80.0° lds Tot F 8 3 2 4 4 2 2 0 3 3 2 1 0 3 3 6 6 3 4 2 4 47.5° 45.0° 68.4°	F T 3 1 1 1 1 1 1 1 1 1 1 1 1 1 3 3 3 0 0 0 8 6 6 6 6 6 6 6 6 6 6 6 6 6 6 6 6	9 4 6 0 5 0 1 6 2 3 4	1 2 0 0 1 0 4 1 1 1 0 0 2 2 5 1 0 0 0 0	1 3 0 0 1 0 0 0 1 1 1 0 0 0 7	Stil 0 0 0 0 4 4 2 0 0 0 2 0 0 1 1 9 F	2,1 Min 32 21 29 35 29 0+ 22 21 4 0+ 7

Official Basketball Box #9 Florida State vs Mia 01/18/20 12:00 p.m. a	mi										
				(wats		enter)					
#9 Florida State 83 • 1	6-2,										
		Total	3-Ptr			ounds	l	. 1		1	
## Player				FT-FTA		Def Tot		P A	TO Blk		Min
01 RaiQuan Gray	f	1-2	0-0	0-0	1	2 3		2 0	2 0	2	14
10 Malik Osborne	f	2-4	0-1	2-3	1	4 5		6 0	0 1	1	31
03 Trent Forrest	9	4-9	0-0	4-4	2	1 3		2 5	3 1	2	39
23 M.J. Walker	9	6-15	4-9	3-3	0	0 0	3 1		1 1	1	23
24 Devin Vassell	9	9-16	2-5	3-4	3	8 11	1 2		4 2	3	37
00 RayQuan Evans		1-4	1-2	1-2	1	0 1		4 4	0 0	0	12
02 Anthony Polite 04 Patrick Williams		4-9 0-4	2-6 0-2	0-0 2-2	2	3 5 2	1 1	0 3	2 0	5	31 17
					0	0 0		0 0	1 0	0	
11 Nathanael Jack		1-2	0-0	0-0	0	0 0		2 0	0 1	0	9
15 Dominik Olejniczak 31 Wyatt Wilkes		1-2	1-3	0-0	0	1 1		3 1	0 0	0	11
31 Wyatt Wilkes Team		1"4	1-3	0-0	3	2 5	1	3 1	1	U	11
Totals		29-69	10-28	1E 10	13	23 36	20 8	3 21	16 10	15	225
Totals		29-09	10-20	12-10	113			2 2 2 1	10 10	15	223
FG % 1st Half: 12-30 40.09 3FG % 1st Half: 4-11 36.49 FT % 1st Half: 3-6 50.09 Miami 79 • 10-7, 2-5 A	6 2ni	d half: 7	-14 35.7 -7 100	% OT:	4-6 1-3 5-5	33.3° 100.	% Gam	e: 10-	59 42.0° 28 35.7° 18 83.3°	% R	Deadball Sebounds 3
		Total	3-Ptr			ounds					
## Player				FT-FTA					TO Blk		
21 Sam Waardenburg	f	3-9	0-2	1-2	3	8 11		7 1	0 1	1	41
14 Rodney Miller	С	2-4	0-0	0-0	3	5 8		4 0	1 0	0	25
00 Chris Lykes	g	9-18	6-10	0-3	0	0 0	1 2		6 2	1	42
01 DJ Vasiljevic	9	6-11	4-6	3-3	0	3 3	1 1		2 0	2	40
23 Kameron McGusty	q	6-10	0-2	3-5	0	1 1	2 1		4 0	1	36
02 Isaiah Wong		0-0	0-0	0-0	0	2 2		0 0	2 0	0	2
os Harlond Beverly		3-7	1-2	1-2	1	2 3		8 3	5 0	2	26
11 Anthony Walker		0-3	0-2	2-2	2	1 3	2	2 0	1 1	0	13
Team Totals		29-62	11-24	10-17	14	27 41	18 7	9 13	24 4	7	225
FG % 1st Half: 11-29 37.99 3FG % 1st Half: 4-11 36.49 FT % 1st Half: 4-8 50.09	6 2ni	d half: 14 d half: 5- d half: 6	-27 51.9 -10 50.0 -9 66.7	1% OT: 1% OT: 1% OT:	4-6 2-3 0-0	66.79	% Gam	e: 29-i	52 46.8° 24 45.8° 17 58.8°	% 1 % R	Deadball sebounds 3
Officials: Mike Roberts,Tony Her Technical fouls: #9 Florida State Attendance: 6212	e-Non	e. Miami-l	None.								
Score by periods	1st	2nd OT		4		Points	In Paint	Off T/O C		ast eak	Bench
#9 Florida State	31	38 14		-		FSU	30	21	7 1	15	21
Miami Last FG - FSU 0T-00:13, UM 0T-00 Largest lead - FSU by 5 0T-01:27, FSU led for 10:33, UM led for 28:34	:10. UM by	9 2nd-05:2	20.	_		UM		14 e tied - 6 changei		11	10

1/21/20 9:00 p.m. at	Dur	nam, N.			naoc									
liami 59 • 10-8, 2-6 A	cc													
		Total	3-Ptr		Reb	oun	ds							
Plaver		FG-FGA	FG-FGA	FT-FTA	Off	Def	Tot	PF	TP	A	то	Blk	StI	Min
Sam Waardenburg	- 1	0-2	0-1	0-0	2	3	5	0	0	2	0	0	2	29
Rodney Miller	c	4-8	0-0	5-6	4	9	13	3	13	0	1	0	0	27
Chris Lykes	g	3-13	1-4	2-2	0	1	1	1	9	0	1	0	1	26
DJ Vasiljevic	9	5-11	2-6	0-0	0	3	3	0	12	0	3	0	0	28
3 Kameron McGusty	9	3-10	1-3	6-6	0	4	4	1	13	1	3	0	1	27
2 Isaiah Wong		2-7	0-0	4-6	1	0	1	1	8	0	1	0	2	15
s Harlond Beverly		0-6	0-3	0-0	1	1	2	2	0	3	3	0	0	21
Anthony Walker		1-3	0-1	2-2	3	1	4	2	4	0	0	1	1	24
3 Filippos Gkogkos		0-0	0-0	0-0	0	0	0	0	0	0	0	0	0	1
s Willie Herenton		0-0	0-0	0-0	0	0	0	0	0	0	1	0	0	2
Team					1	1	2							
Totals		18-60	4-18	19-22	12	23	35	10	59	6	13	1	7	200
FG % 1st Half: 10-36 27.89 FG % 1st Half: 1-10 10.09 FT % 1st Half: 3-4 75.09	6 2n	d half: 8- d half: 3 d half: 16	-8 37.5	5% Gan	ne: 1 ne: 4 ne: 1	4-18	22	.0% .2% .4%						Deadball ebounds 3
		_												
8 Duke 89 • 16-3, 6-2	2 AC		2.0-		D-1									
	2 AC	Total	3-Ptr	l		oun		DF.	Tol		то.	DII.	cul	
Player		Total FG-FGA	FG-FGA		Off	Def	Tot		TP		то			Min
Player Matthew Hurt	f	Total FG-FGA 8-11	FG-FGA 4-7	2-3	Off 1	Def 5	Tot 6	3	22	1	0	3	0	24
Player Matthew Hurt Vernon Carey	f	Total FG-FGA 8-11 3-9	FG-FGA 4-7 0-1	2-3 5-7	Off 1	Def 5 5	Tot 6	3	22	1 3	0	3	0	24 24
Player Matthew Hurt Vernon Carey Cassius Stanley	f c	Total FG-FGA 8-11 3-9 4-10	FG-FGA 4-7 0-1 1-4	2-3 5-7 0-0	Off 1 1	5 5 0	6 6	3 3 3	22 11 9	1 3 2	0 1 3	3 0 0	0 0	24 24 31
Player Matthew Hurt Vernon Carey 2 Cassius Stanley 3 Tre Jones	f c 9	Total FG-FGA 8-11 3-9 4-10 6-13	FG-FGA 4-7 0-1 1-4 2-4	2-3 5-7 0-0 2-2	0ff 1 1 1 0	5 5 0 6	6 6 1 6	3 3 3	22 11 9 16	1 3 2 6	0 1 3	3 0 0	0 0 0 1	24 24 31 35
# Player 1 Matthew Hurt 1 Vernon Carey 2 Cassius Stanley 3 Tre Jones 4 Jordan Goldwire	f c	Total FG-FGA 8-11 3-9 4-10	FG-FGA 4-7 0-1 1-4	2-3 5-7 0-0	Off 1 1	5 5 0	Tot 6 6 1 6 5	3 3 3 1	22 11 9 16 4	1 3 2	0 1 3	3 0 0	0 0 1 2	24 24 31
Player Matthew Hurt Vernon Carey Cassius Stanley Tre Jones Jordan Goldwire Javin DeLaurier	f c 9	Total FG-FGA 8-11 3-9 4-10 6-13 2-3	FG-FGA 4-7 0-1 1-4 2-4 0-1	2-3 5-7 0-0 2-2 0-0	1 1 1 0 3	5 5 0 6 2	6 6 1 6	3 3 3	22 11 9 16	1 3 2 6 5	0 1 3 1	3 0 0 0	0 0 0 1	24 24 31 35 34
Player Matthew Hurt Vernon Carey Cassius Stanley Tre Jones Jordan Goldwire Javin DeLaurier Joey Baker	f c 9	Total FG-FGA 8-11 3-9 4-10 6-13 2-3 2-2	FG-FGA 4-7 0-1 1-4 2-4 0-1 0-0	2-3 5-7 0-0 2-2 0-0 1-1	Off 1 1 1 0 3 2	5 5 0 6 2 7	Tot 6 6 1 6 5	3 3 1 3	22 11 9 16 4 5	1 3 2 6 5	0 1 3 1 0 4	3 0 0 0 0 0	0 0 1 2	24 24 31 35 34 14
Player 1 Matthew Hurt 1 Vernon Carey 2 Cassius Stanley 3 Tre Jones 4 Jordan Goldwire 2 Javin DeLaurier 3 Joey Baker 5 Alex O'Connell	f c 9	Total FG-FGA 8-11 3-9 4-10 6-13 2-3 2-2 3-8	FG-FGA 4-7 0-1 1-4 2-4 0-1 0-0 3-5	2-3 5-7 0-0 2-2 0-0 1-1 0-0	Off 1 1 1 0 3 2 1	5 5 0 6 2 7	Tot 6 6 1 6 5 9	3 3 1 3 3 2	22 11 9 16 4 5	1 3 2 6 5 0	0 1 3 1 0 4 0	3 0 0 0 0 2	0 0 0 1 2 0	24 24 31 35 34 14
Player Matthew Hurt Vemon Carey Cassius Stanley Tre Jones Jordan Goldwire Joey Baker Joey Baker Java Detaurier Jack White	f c 9	Total FG-FGA 8-11 3-9 4-10 6-13 2-3 2-2 3-8 4-5	FG-FGA 4-7 0-1 1-4 2-4 0-1 0-0 3-5 0-1	2-3 5-7 0-0 2-2 0-0 1-1 0-0 0-0	0ff 1 1 1 0 3 2 1	5 5 0 6 2 7 1	Tot 6 6 1 6 5 9 2	3 3 3 1 3 3 2 0	22 11 9 16 4 5 9	1 3 2 6 5 0 0	0 1 3 1 0 4 0	3 0 0 0 0 2 0	0 0 0 1 2 0 0	24 24 31 35 34 14 12 5
# Player Matthew Hurt Vernon Carey Cassius Stanley Tre Jones Jordan Goldwire Javin DeLaurier Joey Baker Alex O'Connell Jack White Justin Robinson	f c 9	Total FG-FGA 8-11 3-9 4-10 6-13 2-3 2-2 3-8 4-5 2-3	FG-FGA 4-7 0-1 1-4 2-4 0-1 0-0 3-5 0-1 1-2	2-3 5-7 0-0 2-2 0-0 1-1 0-0 0-0	Off 1 1 1 0 3 2 1 0 0 0 0 0 0	5 5 0 6 2 7 1 0 1	Tot 6 6 1 6 5 9 2 0 1	3 3 1 3 3 2 0 2	22 11 9 16 4 5 9 8	1 3 2 6 5 0 0 0	0 1 3 1 0 4 0 1	3 0 0 0 0 2 0 0 2	0 0 0 1 2 0 0 1 1	24 24 31 35 34 14 12 5
# Player 1 Matthew Hurt 1 Vernon Carey 2 Cassius Stanley 3 Tre Jones 4 Jordan Goldwire 2 Javin DeLaurier 3 Joey Baker 5 Alex O'Connell 1 Jack White 0 Justin Robinson	f c 9	Total FG-FGA 8-11 3-9 4-10 6-13 2-3 2-2 3-8 4-5 2-3 0-0	FG-FGA 4-7 0-1 1-4 2-4 0-1 0-0 3-5 0-1 1-2 0-0	2-3 5-7 0-0 2-2 0-0 1-1 0-0 0-0 0-0	0ff 1 1 1 0 3 2 1 0 0 0 0 0	5 5 0 6 2 7 1 0	Tot 6 6 1 6 5 9 2 0 1 1 0 2	3 3 3 1 3 3 2 0 2 0	22 11 9 16 4 5 9 8 5 0	1 3 2 6 5 0 0 0 0 1	0 1 3 1 0 4 0 1 0	3 0 0 0 0 2 0 0 2 0	0 0 0 1 2 0 0 1 1	24 24 31 35 34 14 12 5 18
s Player 1 Matthew Hurt 1 Vernon Carey 2 Cassius Stanley 3 Tre Jones 4 Jordan Goldwire 2 Javin DeLaurier 3 Joey Baker 5 Alex O'Connell 1 Jack White 0 Justin Robinson 1 Mike Buckmire	f c 9	Total FG-FGA 8-11 3-9 4-10 6-13 2-3 2-2 3-8 4-5 2-3 0-0	FG-FGA 4-7 0-1 1-4 2-4 0-1 0-0 3-5 0-1 1-2 0-0 0-0	2-3 5-7 0-0 2-2 0-0 1-1 0-0 0-0 0-0	Off 1 1 1 0 3 2 1 0 0 0 0 0 0	5 5 0 6 2 7 1 0 1	Tot 6 6 1 6 5 9 2 0 1 1 0 2	3 3 3 1 3 3 2 0 2 0	22 11 9 16 4 5 9 8 5 0	1 3 2 6 5 0 0 0	0 1 3 1 0 4 0 1 0	3 0 0 0 0 2 0 0 2	0 0 0 1 2 0 0 1 1	24 24 31 35 34 14 12 5 18 2
# Player 1 Matthew Hurt 1 Vernon Carey 2 Cassius Stanley 3 Tre Jones 4 Jordan Goldwire 2 Javin DeLaurier 3 Joey Baker 3 Joey Baker 5 Alex O'Connell 1 Jack White 0 Justin Robinson 1 Mike Buckmire Team Totals 7 Was Half: 17-33 51.59	f c g g g g	Total FG-FGA 8-11 3-9 4-10 6-13 2-3 2-2 3-8 4-5 2-3 0-0 0-0	FG-FGA 4-7 0-1 1-4 2-4 0-1 0-0 3-5 0-1 1-2 0-0 0-0	2-3 5-7 0-0 2-2 0-0 1-1 0-0 0-0 0-0 0-0 10-13	Off 1 1 1 0 3 2 1 0 0 0 0 0 9 me: 3	Def 5 5 0 0 6 2 7 1 0 1 1 0 2 30 4-64	Tot 6 6 6 1 6 5 9 2 0 1 1 0 2 3 9	3 3 3 1 3 3 2 0 2 0 0	22 11 9 16 4 5 9 8 5 0	1 3 2 6 5 0 0 0 0 1	0 1 3 1 0 4 0 1 0 0	3 0 0 0 0 2 0 0 2 0	0 0 0 1 2 0 0 1 1 0 0	24 24 31 35 34 14 12 5 18 2 1
a Player 1 Matthew Hurt 1 Vermon Carey 2 Cassius Stanley 3 Tre Jones 4 Jordan Goldwire 4 Jordan Goldwire 5 Jaev Deschurier 5 Jaev O'Connell 1 Jack William 1 Jack Wi	f c 9 9 9 9	Total FG-FGA 8-11 3-9 4-10 6-13 2-3 2-2 3-8 4-5 2-3 0-0 0-0	FG-FGA 4-7 0-1 1-4 2-4 0-1 0-0 3-5 0-1 1-2 0-0 0-0 11-25	2-3 5-7 0-0 2-2 0-0 1-1 0-0 0-0 0-0 0-0 0-0 10-13	Off 1 1 1 0 3 2 1 0 0 0 0 0 0	Def 5 5 0 6 2 7 1 0 1 1 0 2 30 4-64 1-25	Tot 6 6 6 1 6 5 9 2 0 1 1 0 2 39 53 44	3 3 3 1 3 3 2 0 2 0 0 2 0 0	22 11 9 16 4 5 9 8 5 0	1 3 2 6 5 0 0 0 0 1	0 1 3 1 0 4 0 1 0 0	3 0 0 0 0 2 0 0 2 0	0 0 0 1 2 0 0 1 1 0 0	24 24 31 35 34 14 12 5 18 2 1
a Player 1 Matthew Hurt 1 Vermon Carey 2 Cassius Stanley 3 Tre Jones 4 Jordan Goldwire 4 Jordan Goldwire 5 Jaev Deschurier 5 Jaev O'Connell 1 Jack William 1 Jack Wi	f c 9 9 9 9	Total FG-FGA 8-11 3-9 4-10 6-13 2-3 2-2 3-8 4-5 2-3 0-0 0-0	FG-FGA 4-7 0-1 1-4 2-4 0-1 0-0 3-5 0-1 1-2 0-0 0-0 11-25	2-3 5-7 0-0 2-2 0-0 1-1 0-0 0-0 0-0 0-0 0-0 10-13	Off 1 1 1 0 3 2 1 0 0 0 0 0 9 me: 3	Def 5 5 0 6 2 7 1 0 1 1 0 2 30 4-64 1-25	Tot 6 6 6 1 6 5 9 2 0 1 1 0 2 39 53 44	3 3 3 1 3 3 2 0 2 0 0 2 0 0	22 11 9 16 4 5 9 8 5 0	1 3 2 6 5 0 0 0 0 1	0 1 3 1 0 4 0 1 0 0	3 0 0 0 0 2 0 0 2 0	0 0 0 1 2 0 0 1 1 0 0	24 24 31 35 34 14 12 5 18 2 1
# Player I Matthew Hurt I Wermon Carey 2 Cassius Stanley 3 Tre Jones 4 Jordan Goldwire 4 Jordan Goldwire Javin DeLaurier 3 Joey Baker 5 Alex O'Connell Mike Buckmire Team Totals FG % 1st Helf: 17-33 51.58 FG % 1st Helf: 5-7 71.49 FF % 1st Helf: 5-7 71.49 FF % 1st Helf: 5-7 71.49	f c g g g g g g g g g g g g g g g g g g	Total FG-FGA 8-11 3-9 4-10 6-13 2-3 2-3 3-8 4-5 2-3 0-0 0-0 34-64 d half: 17 d half: 2 d half: 5 Roger Ayı	FG-FGA 4-7 0-1 1-4 2-4 0-1 0-0 3-5 0-1 1-2 0-0 0-0 11-25 7-31 54.8 1-8 25.0 1-6 83.3	2-3 5-7 0-0 2-2 0-0 1-1 0-0 0-0 0-0 0-0 0-0 10-13	Off 1 1 1 0 3 2 1 0 0 0 0 0 0	Def 5 5 0 6 2 7 1 0 1 1 0 2 30 4-64 1-25	Tot 6 6 6 1 6 5 9 2 0 1 1 0 2 39 53 44	3 3 3 1 3 3 2 0 2 0 0 2 0 0	22 11 9 16 4 5 9 8 5 0	1 3 2 6 5 0 0 0 0 1	0 1 3 1 0 4 0 1 0 0	3 0 0 0 0 2 0 0 2 0	0 0 0 1 2 0 0 1 1 0 0	24 24 31 35 34 14 12 5 18 2 1
# Pilayer I Matthew Hurt I Vernon Carey 2 Cassius Stanley 3 Tre Jones 3 Tre Jones 3 Tre Jones 4 Jordan Goldwire 4 Jordan Goldwire 5 Alex O'Connell 1 Jack White 9 Justin Robinson Totals Totals 6 % 1st Half: 17-33 51.5° 6 % 1st Half: 17-37 51.5° 7 % 1st Half: 57 7 1.4° ### Construction of the Construction of t	f c g g g g g g g g g g g g g g g g g g	Total FG-FGA 8-11 3-9 4-10 6-13 2-3 2-3 3-8 4-5 2-3 0-0 0-0 34-64 d half: 17 d half: 2 d half: 5 Roger Ayı	FG-FGA 4-7 0-1 1-4 2-4 0-1 0-0 3-5 0-1 1-2 0-0 0-0 11-25 7-31 54.8 1-8 25.0 1-6 83.3	2-3 5-7 0-0 2-2 0-0 1-1 0-0 0-0 0-0 0-0 0-0 10-13	Off 1 1 1 0 3 2 1 0 0 0 0 0 0	Def 5 5 0 6 2 7 1 0 1 1 0 2 30 4-64 1-25	Tot 6 6 6 1 6 5 9 2 0 1 1 0 2 39 53 44	3 3 3 1 3 3 2 0 2 0 0 2 0 0	22 11 9 16 4 5 9 8 5 0	1 3 2 6 5 0 0 0 0 1	0 1 3 1 0 4 0 1 0 0	3 0 0 0 0 2 0 0 2 0	0 0 0 1 2 0 0 1 1 0 0	24 24 31 35 34 14 12 5 18 2 1
# Player # Natthew Hurt Wernon Carey	f c g g g g g g g g g g g g g g g g g g	Total FG-FGA 8-11 3-9 4-10 6-13 2-3 2-2 3-8 4-5 2-3 0-0 0-0 34-64 d half: 27 d half: 25 Roger Ayre-None.	FG-FGA 4-7 0-1 1-4 2-4 0-1 0-0 3-5 0-1 1-2 0-0 0-0 11-25 7-31 54.8 1-8 25.0 1-6 83.3	2-3 5-7 0-0 2-2 0-0 1-1 0-0 0-0 0-0 0-0 0-0 10-13	Off 1 1 1 0 3 2 1 1 0 0 0 0 0 0 9 9 nee: 3 nee: 1 1 nee: 1	Def 5 5 0 6 2 7 1 0 1 1 1 0 2 30 4-64 1-25 0-13	Tot 6 6 1 6 5 9 2 0 1 1 1 0 2 39 53 44 76	3 3 3 1 3 3 2 0 0 2 0 0 0 1% 19%	222 111 9 16 4 5 9 8 8 5 0 0	1 3 2 6 5 0 0 0 0 1 0	0 1 3 1 0 4 0 1 0 0 0 0	3 0 0 0 0 2 0 0 2 0 0 7	0 0 0 1 2 0 0 0 1 1 0 0 0 5 ER	24 24 31 35 34 14 12 5 18 2 1 200 Deadball ebounds
I Matthew Hurt I Vermon Carrey Cassius Stanley Cassius Stanley I Pordone Jordan Goldwire Javin DeLaurier Joley Baker Joley Baker Jusk White Jusk Mike Jusk Robinson Mike Buckmire Team Totals F6 % 1st Half: 17-33 51.5% F6 % 1st Half: 9-17 52.9%	f c c 9 9 9 9 9 9 9 9 9 9 9 9 9 9 9 9 9	Total FG-FGA 8-11 3-9 4-10 6-13 2-3 2-2 3-8 4-5 2-3 0-0 0-0 34-64 d half: 2d half: 5 Roger Aye-None.	FG-FGA 4-7 0-1 1-4 2-4 0-1 0-0 3-5 0-1 1-2 0-0 0-0 11-25 1-31 54.8 25.6 1-6 83.3	2-3 5-7 0-0 2-2 0-0 1-1 0-0 0-0 0-0 0-0 0-0 10-13	0ff 1 1 1 0 3 2 1 0 0 0 0 0 9 me: 3 me: 1 1 me: 1	Def 5 5 0 6 2 7 1 0 1 1 0 2 30 4-64 1-25	Tot 6 6 1 6 5 9 2 0 1 1 1 0 2 39 53 44 76	3 3 3 1 3 3 2 0 2 0 0 0	22 11 9 16 4 5 9 8 5 0 0	1 3 2 6 5 0 0 0 0 1 0	0 1 3 1 0 4 0 0 1 1 0 0 0	3 0 0 0 0 2 0 0 0 2 0 0 7	0 0 0 1 2 0 0 0 1 1 0 0 0 5 ER	24 24 31 35 34 14 12 5 18 2 1

BOX SCORES



Official Basketball Box Scor Virginia Tech vs Miami	e Gar	ne Tota	ıls Fi	nal s	Stati	stics						
01/28/20 8:00 pm at Coral	Gables,	, Fla. (\	Vatsco	Cen	ter)							
Virginia Tech 61 • 14-7, 5-	ACC											
**************************************	Total	3-Ptr		Ret	ound	s						
## Plaver	FG-FGA	FG-FGA	FT-FTA	Off	Def T	ot PF	TP	Α	то	Зlk	Stil	Min
02 Landers Nolley II f	6-15	2-6	0-0	1	4	5 3	14	2	1	0	1	27
14 P.J. Horne f	2-7	2-3	0-0	1	3	4 2	6	1	1	2	1	37
03 Wabissa Bede g	0-5	0-1	1-4	1	1	2 1	1	8	6	2	2	37
04 Nahiem Alleyne g	3-4	1-2	0-0	0	2	2 2	7	0	0	0	1	17
23 Tyrece Radford g	10-13	0-0	4-5	3	5	8 4	24	1	1	0	3	27
00 Hunter Cattoor	2-3	2-3	0-0	1	3	4 3	6	1	0	1	1	24
01 Isaiah Wilkins	1-8	1-5	0-0	0	1	1 0	3	1	0	0	2	13
15 Jalen Cone	0-2	0-2	0-0	0	2	2 3	0	0	1	0	0	15
21 John Ojiako	0-2	0-0	0-0	0	1	1 1	0	0	1	0	0	3
Team				0	2	2			1	_		
Totals	24-59	8-22	5-9	7	24 3	31 19	61	14	12	5	11	200
	1 half: 15 1 half: 4-	-33 45.5 -13 30.8		ne: 2 ne: 1		40.7% 36.4%						leadball ebounds
		-6 33.3			5-9	55.6%						2
Miami 71 • 11-9, 3-7 ACC												
·	Total	3-Ptr		Reb	ound	s .						
## Player	FG-FGA	FG-FGA	FT-FTA	Off	Def T	ot PF	TP	Α	TO	Вlk	Stl	Min
21 Sam Waardenburg f	3-4	1-1	2-3	0	6	6 2	9	1	2	0	1	33
14 Rodney Miller c	5-6	0-0	1-1	1	7	8 3	11	0	2	1	0	26
01 DJ Vasiljevic g	7-16	2-8	2-4	0	7	7 1	18	1	2	0	1	37
02 Isaiah Wong g	3-7	1-2	3-3	1	0	1 1	10	1	1	1	0	29
os Harlond Beverly g	4-8	1-1	4-4	0	4	4 2	13	6	4	0	3	31
04 Keith Stone	0-3	0-1	0-0	0	1	1 1	0	0	0	0	0	9
11 Anthony Walker	3-6	0-0	1-1	2	2	4 1	7	0	0	2	0	13
23 Kameron McGusty	1-3	1-2	0-0	1	1	2 1	3	1	4	0	0	22
Team				1	2	3			1			
Totals	26-53	6-15	13-16	6	30 3	36 12	71	10	16	4	5	200
	half: 10					49.1%						leadball
		-7 28.6		ne: 6		40.0%					R	ebounds 0
FT % 1st Half: 8-9 88.9% 2nd	half: 5	i-7 71.4	I% Gan	ne: 1	3-16	81.3%						0
Officials: Clarence Armstrong, A.J. De-	ai,Brian D	orsey										
Technical fouls: Virginia Tech-None. N	liami-Non	e. '										
Attendance: 5197												
Score by periods 1st	2nd To	otal				In	0	ff	2nd	Fas	t	
Virginia Tech 25		51			Points	Pain	e T/	0 0	hance	Bres		Bench
Miami 44		71			VT	24 36	1		10	4 8		9
						30	1		-3	۰		10
Last FG - VT 2nd-00:27, UM 2nd-00:05. Largest lead - VT by 3 1st-16:13, UM by 2	3 1-4 04-0						Score t Lead ch					
VT led for 01:55. UM led for 36:21. Game							Lead Cr	ange	u - 4 t	mes.		

Mia	icial Basketball Box S														
	/02/20 12:00 p.m. at		sburgn	(Peter	sen Ev	ents	Cei	ntei)						
MI	ami 57 • 11-10, 3-8 A	u	Total	3-Ptr			nun								
					FT-FTA					1				1	
::	Player						Def		PF	TP		TO		Stl	Min
21	Sam Waardenburg	f	1-6	0-4	3-4	1	4	5	0	5	2	2	1	0	37
14	Rodney Miller	С	6-9	0-0	4-4	2	2	4	3	16	1	2	1	2	33
)1	DJ Vasiljevic	9	3-11 5-6	2-2	4-5 3-4	1	8	9	1	15	1	2	0	0	39
12	Isaiah Wong Harlond Beverly	9	4-12	1-7	2-2	0	5	5	4	11	2	2	0	0	35
14	Keith Stone	9	0-4	0-4	0-0	1	2	3	1	11	1	1	1	1	14
11	Anthony Walker		0-4	0-4	0-0	1	1	2	1	0	0	1	0	0	6
15	Willie Herenton		0-0	0-0	0-0	0	0	0	1	0	0	0	0	0	0+
	Team		0.0	0-0	0-0	0	1	1	-	۷	U	0	0	۳	UT
	Totals		19-49	3-22	16-19	7	24	31	15	57	7	13	4	4	203
FI	% 1st Half: 2-10 20.0% % 1st Half: 2-4 50.0% tsburgh 62 • 14-8, 5-	2nd		-15 93.3		ne: 1	6-19	84	.6% .2%					R	ebounds 2
			Total	3-Ptr			oun								
::	Player				FT-FTA					TP		TO			Min
10	Eric Hamilton	f	2-2	0-0	0-0	0	1	1	1	4	1	0	0	0	14
11	Justin Champagnie	f	3-9	0-1	3-4 0-0	5	4	9	4	13	6	1 2	0	1	37
)1	Xavier Johnson	9	6-18 5-16	1-7 3-10	4-4	1	1	2	2	17	4	4	0	0	39
02	Trey McGowens Au'Diese Toney	9	6-15	1-5	2-3	5	5	10	2	15	0	0	0	2	40
14	Gerald Drumgoole Jr.	9	0-13	0-0	0-0	0	1	1	0	0	0	0	0	0	3
12	Abdoul Karim Couliba		1-3	0-0	0-0	1	0	1	0	2	0	0	0	0	10
21	Terrell Brown		1-3	0-0	0-0	3	3	6	3	2	0	1	1	0	16
11	Onvehuchi Ezeakudo		0-0	0-0	0-0	0	2	2	0	0	2	1	0	0	7
•	Team			0 0	0.0	2	2	4		ď	-	2		Ĭ	
	Totals		24-66	5-23	9-11	17	23	40	13	62	15	11	1	6	200
FI	1% 1st Half: 13-28 46.4% 1% 1st Half: 2-7 28.6% 1% 1st Half: 5-7 71.4% ials: Jeffrey Clark,Ted Valent Inical fouls: Miami-Anthony W	2nd 2nd ine,1	I half: 4 ames Bre	-16 18.8 -4 100 eding	3% Gar 0.0 Gar	ne: 2 ne: !	5-23	21	.4% .7% .8%						Peadball ebounds 3,1
tte	ndance: 9759	1st		otal .	Спаттра	gille.			In	Of	ř	2nd	Fa	ıst	
4lia		24		57			Point	s	Paint			hano			Bench
Pitt	sburgh	33	29 6	52			UM		28 34	22		12	1	0	0
ast	FG - UM 2nd-01:55, PIT 2nd-00: est lead - UM by 4 1st-18:38. PIT									core ti					

02/05/20 8:30 p.m. at	Cora	l Gable	s, Fla.	(Watso	o Ce	nter)						
NC State 83 • 15-8, 6-	6 AC	0											
		Total	3-Ptr		Reb	ouno	ds .						
## Player		FG-FGA	FG-FGA	FT-FTA	Off	Def '	Tot P	F TP	A	TO	Blk	Stl	Min
00 DJ Funderburk	f	1-3	0-1	0-0	0	2	2	2 2	0	1	0	1	14
15 Manny Bates	f	5-5	0-0	0-2	4	3		3 10	1	1	4	2	29
11 Markell Johnson	9	6-12	0-0	7-8	1	4		1 19	12	4	0	0	36
13 C.J. Bryce	9	8-16	2-6	4-5	1			4 22	0	4	1	1	39
24 Devon Daniels	9	5-14	3-6	1-1	1	3		3 14	2	4	0	1	36
02 Chase Graham		0-0	0-0	0-0	0	0		0 0	0	0	0	1	1
10 Braxton Beverly		5-9	4-7	0-0	0	2		2 14	1	2	0	2	29
21 Danny Dixon		1-1	0-0	0-1	0	0		3 2	0	0	0	0	3
31 Pat Andree		0-2	0-2	0-0	0	1		2 0	0	0	0	0	13
Team					2	1	3			1			
Totals		31-62	9-22	12-17	9	26	35 2	83	16	17	5	8	200
FG % 1st Half: 16-33 48.59 3FG % 1st Half: 6-12 50.09 FT % 1st Half: 6-10 60.09 Miami 72 • 11-11, 3-9	6 2n 6 2n		i-29 51.7 -10 30.0 i-7 85.7	0% Gar	ne: 3 ne: 9 ne: 1	9-22	50.09 40.99 70.69	6					eadball ebounds 2
		Total	3-Ptr		Reb	ound	ds						
## Player		FG-FGA	FG-FGA	CT CTA			Tot P	F TP	ΙA	TO	DII.	Stil	Min
## Pidyer				FI-FIA	Off	Det		r ir			DIK		
	f	1-2	0-0	3-6	1	6	7	3 5	0	1	0	0	23
21 Sam Waardenburg	f c						7						
21 Sam Waardenburg 14 Rodney Miller		1-2	0-0	3-6 1-4 1-2	1	6 0 6	7 3 6	3 5 0 5 4 18	0 0 1	1 2	0 1 0	0 2 1	23
21 Sam Waardenburg 14 Rodney Miller 01 DJ Vasiljevic	c	1-2 2-6	0-0 0-0	3-6 1-4	1	6	7 3 6 7	3 5 0 5	0 0 1 2	1	0	0	23 21
21 Sam Waardenburg 14 Rodney Miller 01 DJ Vasiljevic 02 Isaiah Wong	c 9	1-2 2-6 7-22	0-0 0-0 3-14	3-6 1-4 1-2	1 3 0 1 2	6 0 6	7 3 6 7 3	3 5 0 5 4 18 3 12 1 20	0 0 1	1 2	0 1 0 0	0 2 1 3	23 21 40
21 Sam Waardenburg 14 Rodney Miller 01 DJ Vasiljevic 02 Isaiah Wong 05 Harlond Beverly	g 9	1-2 2-6 7-22 3-8	0-0 0-0 3-14 1-2	3-6 1-4 1-2 5-6	1 3 0 1	6 0 6	7 3 6 7 3	3 5 0 5 4 18 3 12	0 0 1 2	1 2 2	0 1 0	0 2 1 3	23 21 40 39
21 Sam Waardenburg 14 Rodney Miller 01 DJ Vasiljevic 22 Isaiah Wong 05 Harlond Beverly 04 Keith Stone	g 9	1-2 2-6 7-22 3-8 7-12	0-0 0-0 3-14 1-2 1-6	3-6 1-4 1-2 5-6 5-6	1 3 0 1 2 0 3	6 0 6 6	7 3 6 7 3 1	3 5 0 5 4 18 3 12 1 20 3 6 3 6	0 0 1 2 3	1 1 2 2 5	0 1 0 0	0 2 1 3 1 2	23 21 40 39 40
21 Sam Waardenburg 14 Rodney Miller 10 DJ Vasiljevic 12 Isaiah Wong 15 Harlond Beverly 16 Keith Stone 11 Anthony Walker	g 9	1-2 2-6 7-22 3-8 7-12 1-5	0-0 0-0 3-14 1-2 1-6 0-1	3-6 1-4 1-2 5-6 5-6 4-4	1 3 0 1 2 0 3	6 0 6 6 1	7 3 6 7 3 1	3 5 0 5 4 18 3 12 1 20 3 6	0 0 1 2 3	1 1 2 2 5	0 1 0 0 0	0 2 1 3 1 2	23 21 40 39 40 15
21 Sam Waardenburg 14 Rodney Miller 101 DJ Vasiljevic 12 Isaiah Wong 15 Harlond Beverly 16 Keith Stone 11 Anthony Walker	g 9	1-2 2-6 7-22 3-8 7-12 1-5 3-5	0-0 0-0 3-14 1-2 1-6 0-1 0-0	3-6 1-4 1-2 5-6 5-6 4-4 0-0	1 3 0 1 2 0 3	6 0 6 6 1 1 4	7 3 6 7 3 1	3 5 0 5 4 18 3 12 1 20 3 6 3 6	0 0 1 2 3 1	1 1 2 2 5 1	0 1 0 0 0 0	0 2 1 3 1 2	23 21 40 39 40 15 21
21 Sam Waardenburg Andrey Miller DJ Vasiljevic 22 Isaiah Wong 05 Harlond Beverly 64 Keith Stone 11 Anthony Walker 15 Willie Herenton	g 9	1-2 2-6 7-22 3-8 7-12 1-5 3-5	0-0 0-0 3-14 1-2 1-6 0-1 0-0	3-6 1-4 1-2 5-6 5-6 4-4 0-0	1 3 0 1 2 0 3	6 0 6 6 1 1 4 0	7 3 6 7 3 1 7	3 5 0 5 4 18 3 12 1 20 3 6 3 6 0 0	0 0 1 2 3 1	1 1 2 2 5 1 1	0 1 0 0 0 0	0 2 1 3 1 2	23 21 40 39 40 15 21
21 Sam Waardenburg	6 2n 6 2n 6 2n	1-2 2-6 7-22 3-8 7-12 1-5 3-5 0-0 24-60 1 half: 11 i half: 4 1 half: 14	0-0 0-0 3-14 1-2 1-6 0-1 0-0 0-0 5-23 -30 36.7 17 23.5 1-16 87.5	3-6 1-4 1-2 5-6 5-6 4-4 0-0 0-0	1 3 0 1 2 0 3 0 5 15	6 0 6 1 1 4 0 1 25	7 3 6 7 3 1 7 0	3 5 0 5 4 18 3 12 1 20 3 6 3 6 0 0	0 0 1 2 3 1 0	1 1 2 2 5 1 1 0	0 1 0 0 0 0 1	0 2 1 3 1 2 1 0	23 21 40 39 40 15 21
21 Sam Waardenburg 21 Sam Waardenburg 21 Rodney Millon 21 Saiah Wong 22 Isaiah Wong 23 Harlond Beverly 24 Kelth Stone 21 Anthony Walker 21 Anthony Walker 25 Willie Herenton Team 27 Totals 27 Walter 13-30 43-33 27 Walter 14-6 15-7 27 Fig. 1at Half: 13-10 43-33 27 Fig. 1at Half: 13-10 43-33 27 Fig. 1at Half: 13-10 43-33 28 Technical Flows: NC State-Braxt Memodance: 316-8	6 2n 6 2n 6 2n 6 2n 6 2n 8 2n	1-2 2-6 7-22 3-8 7-12 1-5 3-5 0-0 24-60 d half: 11 d half: 4-d half: 14 d half: 14 on,Ron Greety. Miar	0-0 0-0 3-14 1-2 1-6 0-1 0-0 5-23 -30 36.: -17 23.9 -16 87.9 -30 96	3-6 1-4 1-2 5-6 5-6 4-4 0-0 0-0 19-28 7% Gar 5% Gar	1 3 0 1 2 0 3 0 5 15 ne: 2 ne: 1	6 0 6 6 1 1 4 0 1 25 4-60 5-23 9-28	7 3 6 7 3 1 7 0 6 40 1 40.05 21.75 67.96	3 5 0 5 4 18 3 12 1 20 3 6 3 6 0 0 7 72	0 0 1 2 3 1 0 0	1 1 2 2 5 1 1 0 1 14	0 1 0 0 0 0 0 1 0	0 2 1 3 1 2 1 0	23 21 40 39 40 15 21 1
21 Sam Waardenburg 21 Sam Waardenburg 21 Rodney Millon 21 Saiah Wong 22 Isaiah Wong 23 Harlond Beverly 24 Kelth Stone 21 Anthony Walker 21 Anthony Walker 25 Willie Herenton Team 27 Totals 27 Walter 13-30 43-33 27 Walter 14-6 15-7 27 Fig. 1at Half: 13-10 43-33 27 Fig. 1at Half: 13-10 43-33 27 Fig. 1at Half: 13-10 43-33 28 Technical Flows: NC State-Braxt Memodance: 316-8	6 2n 6 2n 6 2n 6 2n Mnders	1-2 2-6 7-22 3-8 7-12 1-5 3-5 0-0 4 half: 11 4 half: 4-4 5 half: 4-4 6 half: 4-4 9 half: 4	0-0 0-0 3-14 1-2 1-6 0-1 0-0 0-0 5-23 -30 36.: -17 23.9 1-16 87.9	3-6 1-4 1-2 5-6 5-6 4-4 0-0 0-0 19-28 7% Gar 5% Gar	1 3 0 1 2 0 3 0 5 15 ne: 2 ne: 1	6 0 6 6 1 1 4 0 1 25 4-60 5-23 9-28	7 3 6 7 3 1 7 0 6 40 1 40.0° 21.7° 67.9°	3 50 5 0 54 18 3 12 1 20 3 6 3 6 0 0 7 72	0 0 1 2 3 1 0 0	1 1 2 2 5 1 1 0 1 14	0 1 0 0 0 0 0 1 0	0 2 1 3 1 2 1 0 10 10 E R	23 21 40 39 40 15 21 1 200 Deadball ebounds 4
21 Sam Waardenburg 21 Sam Waardenburg 21 Rodney Mire 21 Daysiljevic 22 Isalah Wong 25 Harlond Beverly 26 Kelth Stone 21 Anthony Walker 21 Anthony Walker 27 Willie Herenton Team Totals 27 Six 1st Half: 13-20 43-3 37 Six 1st Half: 1-6 16.7 27 Ff % 1st Half: 5-12 41.7 20 Picclass: John Caffrey, Jeffrey J 20 Picclass: John Caffrey, Jeffrey J 21 State-Brack theredames: 1564 25 Score by periods	6 2n 6 2n 6 2n 6 2n 6 2n 8 2n	1-2 2-6 7-22 3-8 7-12 1-5 3-5 0-0 24-60 d half: 11 d half: 14 d half: 14 on,Ron Greerly. Miar	0-0 0-0 3-14 1-2 1-6 0-1 0-0 0-0 5-23 5-23 5-23 5-23 1-7 23.5 1-16 87.5	3-6 1-4 1-2 5-6 5-6 4-4 0-0 0-0 19-28 7% Gar 5% Gar	1 3 0 1 2 0 3 0 5 15 ne: 2 ne: 1	6 0 6 6 1 1 4 0 1 25 4-60 5-23 9-28	7 3 6 7 3 1 1 7 0 6 40 1 40.0° 67.9°	3 50 5 4 18 3 12 1 20 3 6 3 6 3 6 7 72 6 6 6	0 0 1 2 3 1 0 0	1 1 2 2 5 1 1 0 1 14	0 1 0 0 0 0 0 1 0	0 2 1 3 1 2 1 0 10 E R	23 21 40 39 40 15 21 1 200 Deadball ebounds 4

	icial Basketball Box Sc mi vs #8 Florida State	ore	e Gai	ne Tota	ıls Fi	nal s	Stat	isti	cs						
	08/20 12:00 p.m. at T	all	lahasse	e, Fla.	(Donal	d L.	Tuc	ker	CC)						
					•										
Mia	ami 81 • 11-12, 3-10 A	cc	Total	3-Ptr		Dak	oun	de.							
	Player				FT-FTA				PF	те	Α	то	ъ	SH	Min
04	Keith Stone	,	7-FGA	1-3	1-2	2	1	3	2	6	- A	2	O IK	2	29
21	Sam Waardenburg		4-4	1-3	6-6	1	2	3	2	15	1	0	0	1	30
01	DJ Vasilievic	0	5-13	2-8	0-0	5	1	3	3	12	2	0	0	ô	30
02	Isaiah Wong	9	8-12	2-2	5-6	0	1	1	3	23	1	6	0	0	29
05	Harlond Beverly	9	3-13	0-2	8-10	1	1	2	1	14	1	3	Ö	1	28
00	Chris Lykes		3-9	2-3	0-0	0	1	1	4	8	0	1	0	0	21
11	Anthony Walker		0-3	0-2	0-0	1	4	5	2	0	2	0	1	1	21
13	Filippos Gkogkos		0-1	0-0	0-0	1	0	1	0	0	0	0	0	0	2
15	Willie Herenton		1-2	0-1	1-1	0	0	2	0	3	0	0	0	1	2
23	Kameron McGusty Team		0-2	0-2	0-0	1	2	3	U	0	1	1	0	- 0	8
	Totals	-	26-64	8-24	21-25	9	15	24	17	81	8	13	1	- 6	200
			half: 10			ne: 2			6%	01			-		Deadball
FT	% 1st Half: 4-10 40.0% : % 1st Half: 11-12 91.7% : Florida State 99 • 20-	2nd		-13 76.9 CC	% Gan 1% Gan	ne: 1	1-25	84	.3%					R	abounds 3,1
			Total	3-Ptr			oun								
**	Player				FT-FTA				PF	TP		TO		StI	Min
01	RaiQuan Gray	f	1-3	0-0	0-0	0	4	4	1	2	1	0	0	0	12
10	Malik Osborne Trent Forrest	f	2-3	2-2 0-1	0-0	1 2	2	6	2	10	6	0	0	0	12
23	M.1. Walker	9 9	4-10	2-4	4-4	0	1	1	4	14	2	2	0	1	30
24	Devin Vassell	9	5-9	1-4	2-2	2	3	5	1	13	3	1	1	ô	24
00	RayOuan Evans	q	3-5	1-1	1-2	2	2	4	0	8	3	0	0	0	17
0.2	Anthony Polite		1-2	0-1	0-0	1	7	8	1	2	0	3	0	1	17
04	Patrick Williams		5-9	2-3	2-2	3	2	5	4	14	1	3	1	1	20
05	Balsa Koprivica		1-3	0-0	1-1	1	4	5	1	3	0	2	0	0	9
11	Nathanael Jack		0-2	0-2	0-0	0	0	0	1	0	0	0	0	0	3
12	Justin Lindner		0-0	0-0	0-0	0	1	1	1	0	2	1	0	0	2
15	Dominik Olejniczak		3-4	0-0	2-2	2	0	2	1	8	0	3	2	0	13
20	Travis Light Harrison Prieto		2-2	2-2	0-0	0	0	0	0	6	0	0	0	0	1 2
30	Wyatt Wilkes		4-7	3-6	0-0	1	0	1	2	11	0	1	0	0	14
31	Will Miles		0-0	0-0	0-0	0	0	0	0	11	0	0	0	0	14
33	Team		0.0	0.0	0.0	0	0	0	3	- 0	0	0	0	- 0	1
	Totals		35-66	13-26	16-17	16	30	46	20	99	18	19	4	5	200
3FG FT Offic	% 1st Half: 8-16 50.0%	2nd		10 50.0 -11 90.9 Styons	1% Gan	ne: 3 ne: 1 ne: 1	3-26	50	.0% .0% .1%						Deadball ebound: 0
	re by periods 1s	at I	2nd Te	tal					In	01	7	2nd	Fa	ıst	
Miar				1			Point	s	Paint	T/	0 0	hance	Bre	aak	Bench
#8	Florida State 50	5	49 9	9			UM FS		26 34	24		4 22	1	5	11 54
			-				rs		34	1.		22	1		34

Bos	icial Basketball Box Sco ston College vs Miami /12/20 7:00 p.m. at Cor							s						
Во	ston College 58 • 12-13													
		Tot				ound								
22	Player		GA FG-FGA			Def T		PF	TP		TO			Min
00		2-		1-2	1	0	1	4	5	0	0	0	0	20
01		1-		2-3	1	3	4	1	4	1	1	0	0	24
41		4-1		1-1	3	3	6	5	9	1	5	0	0	31
05	Jay Heath			0-0 2-3	0	1	2	1	10	0	2	1	0	30
11	Derryck Thornton	0-4		0-0	0	1	1	0	6	4	1	0	0	17
14	Kamari Williams	6-1		0-0	1	0	1	2	14	0	0	0	0	22
21	Nik Popovic	4-1		2-5	3	3	6	2	10	6	3	0	3	25
21	Team	4-1	0-0	2-3	5	1	6	2	10	0	3	U	٥	23
_	Totals	23-	52 4-19	8-14	15			16	58	16	12	1	5	200
	% 1st Half: 10-34 29.4% 2	nd half:	13-28 46.4			3-62	37.							eadball
		nd half:	3-9 33.3			1-19	21.							leadball ebounds
		nd half:				8-14	57.							2
		_												
MIG	ami 85 • 12-12, 4-10 AC		al 3-Ptr			nound								
	Diama	Tot	GA FG-FGA	FT-FTA		ouna Def T		PF	TP		то	nu.	cul	M:-
22	Player			0-0	Off 1	Der i	5	3		A			StI	Min
04		5-1		3-4	0	2	2	2	16	1	0	1	0	25 29
00				2-2	0	3	3	1	7	2	3	1	1	27
01				5-6	0	5	5	2	21	3	0	1	0	30
23				1-1	0	1	1	4	12	2	1	0	0	22
05	Kameron McGusty Harlond Beverly	3-:		2-2	0	7	7	1	9	6	5	0	2	26
11	Anthony Walker	4-		1-2	3	ó	3	4	9	0	1	0	1	16
13	Filippos Gkogkos	0-1		0-0	0	0	ő	0	0	0	Ô	0	Ô	1
14	Rodney Miller	4-4		3-4	3	4	7	2	11	0	0	1	0	24
	Team	1 .		٠.	0	2	2	-		Ů	Ü	•	ĭ	- '
	Totals	30-	52 8-20	17-21	7	28 3		19	85	17	11	5	4	200
_	% 1st Half: 15-27 55.6% 2	of body	15-25 60.0											eadhall
					ne: 3		57. 40							ebounds
3FG	% 1st Half: 4-10 40.0% 2	nd half:		3% Gan	ne: I		40.	0%						
3FG FT	% 1st Half: 4-10 40.0% 2 % 1st Half: 4-7 57.1% 2	nd half: nd half:	4-10 40.0 13-14 92.9	3% Gan	ne: I	8-20	40.	0%						ebounds
3FG FT Offic	% 1st Half: 4-10 40.0% 2	nd half: nd half: on,Ted	4-10 40.0 13-14 92.9 Valentine	3% Gar 3% Gar	ne: I	8-20	40.	0%						ebounds
3FG FT Office Tech	% 1st Half: 4-10 40.0% 2 % 1st Half: 4-7 57.1% 2 lals: Doug Shows,Tony Henders	nd half: nd half: on,Ted	4-10 40.0 13-14 92.9 Valentine	3% Gar 3% Gar	ne: I	8-20	40.	0%						ebounds
3FG FT Offic Tech Atte	% 1st Half: 4-10 40.0% 2 % 1st Half: 4-7 57.1% 2 cials: Doug Shows,Tony Henders inical fouls: Boston College-Jay indance: 5465	nd half: nd half: on,Ted leath. I	4-10 40.0 13-14 92.9 Valentine Miami-Chris L	3% Gar 3% Gar	ne: I	8-20	40.	0% 0%		a			R	ebounds
3FG FT Offic Tech Atte	'% 1st Half: 4-10 40.0% 2 % 1st Half: 4-7 57.1% 2 ials: Doug Shows,Tony Henders inical fouls: Boston College-Jay Indance: 5465 re by periods 1st	nd half: nd half: on,Ted leath. I	4-10 40.0 13-14 92.9 Valentine Mami-Chris L	3% Gar 3% Gar	ne: I	8-20 7-21	40. 81.	0% 0% In Paint	O T/	0 0	2nd hance		R st sak	ebounds 4
3FG FT Offic Tech Atte Sco Bos	% 1st Half 4-10 40.0% 2 % 1st Half 4-7 57.1% 2 2 2 2 2 2 2 2 2	nd half: nd half: on,Ted leath. I	4-10 40.0 13-14 92.9 Valentine Miami-Chris L	3% Gar 3% Gar	ne: I	8-20 7-21 Points BC	40. 81.	0% 0% In Paint 38	T/	0 0	hance 12	Bre 1	R st sak	Bench
3FG FT Offic Tech Atte	% 1st Half 4-10 40.0% 2 % 1st Half 4-7 57.1% 2 2 2 2 2 2 2 2 2	nd half: nd half: on,Ted leath. I	4-10 40.0 13-14 92.9 Valentine Mami-Chris L	3% Gar 3% Gar	ne: I	8-20 7-21	40. 81.	0% 0% In Paint	T/	0 0	hance	Bre	R st sak	ebounds 4
Office Tech Atte Sco Bos Miar	1 % 1st Half! 4-10 40.0% 2 % 1st Half! 4-7 57.1% 2 1 1 1 1 1 1 1 1 1 1 1 1 1 1 1 1 1 1	nd half: nd half: on,Ted leath. I	4-10 40.0 13-14 92.9 Valentine Miami-Chris L Total 58 85	3% Gar 3% Gar	ne: I	8-20 7-21 Points BC	40. 81.	0% 0% 0% In Paint 38 38	T/ 1 1 core t	0 0 0 3 ied - :	hance 12 13 8 time	Bre 1 1	st sak 0 3	Bench
3FG FT Office Tech Atte Sco Bos Miar Last Large	1% Ist Half: 4-10 40.0% 2 5% Ist Half: 4-7 57.1% 2 1alas: Doug Shows,Tony Henders inicial fouls: Boston College-Jay indicance: 5465 re by periods 1st ton College 23 mi 38	on,Ted leath. I	4-10 40.0 13-14 92.9 Valentine Miami-Chris L Total 58 85 00:32.	3% Gar 3% Gar	ne: I	8-20 7-21 Points BC	40. 81.	0% 0% 0% In Paint 38 38	T/ 1	0 0 0 3 ied - :	hance 12 13 8 time	Bre 1 1	st sak 0 3	Bench

w.	ake Forest 54 • 11-14	, 4-													
			Total	3-Ptr			oun								
**					FT-FTA					TP		TO			
33	Ody Oquama	f	1-4	0-0	0-0	2	4	6	3	2	0	2	0	0	14
00		9	5-12	2-4	3-5	0	4	4	2	15	1	1	0	0	31
11		9	1-4	0-1	1-2	0	3	3	2	3	1	2	0	2	30
	Andrien White	9	0-4	0-3	0-0	0	3	3	1	0	0	1	0	0	18
23	Chaundee Brown	9	2-7	0-2	0-0	1	5	6	3	4	1	1	0	0	23
01			2-3	0-0	0-0	1	3	4	1	4	0	2	0	0	18
	Sharone Wright, Jr.		0-0	0-0	0-0	0	0	0	1	0	0	0	0	0	1
	Jahcobi Neath		3-6	1-3	0-0	0	1	1	1	. 7	6	2	0	0	24
25			5-7 2-7	3-3 0-0	0-0 2-6	0	5	3 5	2	13	0	2	2	0	19
30			0-0	0-0	0-0	0	0	0	0	6	0	0	0	0	21
31			0-0	0-0	0-0	1	1	2	U	U	U	U	U	U	1
	Team Totals		21-54	6-16	6-13	5	32	37	21	54	_	14	5	_	200
3F0	3 % 1st Half: 11-26 42.3% 3 % 1st Half: 2-7 28.6% T % 1st Half: 1-2 50.0% ami 71 • 13-12, 5-10	2nd 2nd	half: 4 half: 5	-28 35.7 -9 44.4 -11 45.5	1% Gar	ne: 2 ne: 1 ne: 1	5-16 5-13	37 46	.5%						
3F0 F Mi	3 % 1st Half: 2-7 28.6% T % 1st Half: 1-2 50.0% ami 71 • 13-12, 5-10	2nd 2nd	half: 4 half: 5 Total	-9 44.4 11 45.5 3-Ptr	1% Gar	ne:	5-16 5-13 ioun	37 46 ds	.5% .2%	те	A	то	Blk	R	eboun 2
3F0	3 % 1st Half: 2-7 28.6% T % 1st Half: 1-2 50.0% ami 71 • 13-12, 5-10	2nd 2nd	half: 4 half: 5 Total	-9 44.4 11 45.5 3-Ptr	1% Gar 5% Gar	ne:	5-16 5-13 ioun	37 46 ds	.5% .2%	TP 2	A 0	<u>TO</u>	Blk 1	R	eboun 2
3F0 F Mi	3 % 1st Half: 2-7 28.6% ↑% 1st Half: 1-2 50.0% ami 71 • 13-12, 5-10	2nd 2nd	half: 4 half: 5 Total FG-FGA	-9 44.4 -11 45.5 3-Ptr FG-FGA	I% Gar 5% Gar FT-FTA	Ret Off	5-16 5-13 ioun Def	ds Tot	.5% .2%					Sti	eboun 2 Min
3F0 F Mi 04 14	3 % 1st Half: 2-7 28.6% T % 1st Half: 1-2 50.0% ami 71 • 13-12, 5-10 . Player Keith Stone	2nd 2nd ACC	half: 4 half: 5 Total FG-FGA 1-6	-9 44.4 11 45.5 3-Ptr FG-FGA 0-3	FT-FTA	Ret Off	5-16 5-13 ioun Def	ds Tot 5 10 2	.5% .2% PF 4	2	0	0	1	Sti	Min 25
3F0 F Mi 04 14 00	3 % 1st Half: 2-7 28.6% 7 % 1st Half: 1-2 50.0% ami 71 ◆ 13-12, 5-10 . Player Keith Stone Rodney Miller	ACC	Total FG-FGA 1-6 3-5	3-Ptr FG-FGA 0-3 0-0	FT-FTA 0-1 2-5	Ret Off 0	5-16 5-13 ioun Def 5 5 2	ds Tot 5	.5% .2% PF 4 2	2	0	0	1	Sti 1	Min 25 19
3F0 F Mi 04 14 00	3 % 1st Half: 2-7 28.6% T % 1st Half: 1-2 50.0% ami 71 • 13-12, 5-10 Player Keith Stone Rodney Miller Chris Lykes DJ Vasiljevic Isaiah Wonq	ACC f c	Total FG-FGA 1-6 3-5 3-10 4-8 5-10	3-Ptr FG-FGA 0-3 0-0 2-2 2-5 1-4	FT-FTA 0-1 2-5 5-6 1-3 2-2	Ret Off 0 5 0 0	5-16 5-13 soun Def 5 5 2 5	ds Tot 5 10 2 5 4	.5% .2% PF 4 2 1 1	2 8 13 11	0 1 3 1 3	0 2 2 0	1 0 0 0	Sti 1 0 1 1 1 1	Min 25 19 28 26 29
3F0 F Mi 04 14 00 01 02 05	3 % 1st Helf: 2-7 28.6% F % 1st Helf: 1-2 50.0% ami 71 • 13-12, 5-10 . Player Keith Stone Rodney Miller Chris Lykes DJ Vasiljevic Isaiah Wonq Harlond Beverly	ACC f c g	Total FG-FGA 1-6 3-5 3-10 4-8 5-10 1-5	3-Ptr FG-FGA 0-3 0-0 2-2 2-5 1-4 0-1	FT-FTA 0-1 2-5 5-6 1-3 2-2 0-0	Ret Off 0 5 0 1	5-16 5-13 ioun Def 5 2 5 3	ds Tot 5 10 2 5 4	.5% .2% PF 4 2 1 1 1	2 8 13 11 13 2	0 1 3 1 3	0 2 2 0 1	1 0 0 0	Stl 1 0 1 1 1 0	Min 25 19 28 26 29
3F0 F Mi 04 14 00 01 02 05 11	3 % 1st Helf: 2-7 28.6% 7 % 1st Helf: 1-2 50.0% ami 71 • 13-12, 5-10 Player Keith Stone Rodney Miller Chris Lykes DJ Vasiljevic Isaiah Wonq Harlond Beverly Anthony Walker	ACC f c g	Total FG-FGA 1-6 3-5 3-10 4-8 5-10 1-5 1-4	-9 44.6 11 45.5 3-Ptr FG-FGA 0-3 0-0 2-2 2-5 1-4 0-1 0-0	FT-FTA 0-1 2-5 5-6 1-3 2-2 0-0 0-0	Ret Off 0 5 0 0 1	5-16 5-13 ioun Def 5 5 2 5 3 2	ds Tot 5 10 2 5 4 2	PF 4 2 1 1 1 2	2 8 13 11 13 2 2	0 1 3 1 3 3 0	0 2 2 0 1 0 0	1 1 0 0 0 0	Stl 1 1 1 1 0 0 0	Min 25 19 28 26 29 14
3F0 F Mi 04 14 00 01 02 05 11 21	3 % 1st Helf: 2-7 28.6% F % 1st Helf: 1-2 50.0% ami 71 • 13-12, 5-10 . Player Keith Stone Rodney Miller Chris Lykes DJ Vasiljevic Isaiah Wonq Harlond Beverly Anthony Walker Sam Waardenburg	ACC f c g	Total FG-FGA 1-6 3-5 3-10 4-8 5-10 1-5 1-4 3-5	3-Ptr FG-FGA 0-3 0-0 2-2 2-5 1-4 0-0 1-3	FT-FTA 0-1 2-5 5-6 1-3 2-2 0-0 0-0 2-2	Ret Off 0 5 0 1 0 0	5-16 5-13 noun Def 5 5 2 5 3 2 1 6	ds Tot 5 10 2 5 4 2 7	PF 4 2 1 1 1 2 1	2 8 13 11 13 2 2 9	0 1 3 1 3 0 0	0 2 2 0 1 0 0	1 0 0 0 0 0	Sti 1 0 1 1 1 0 0 2	Min 25 19 28 26 29 14 11 26
3F0 F Mi 04 14 00 01 02 05 11 21	3% 1st Haff: 2-7 28.6% in 1st Haff: 1-7 80.0% ami 71 • 13-12, 5-10. Player Keith Stone Rodney Miller Chris Lykes DJ Vasijlevic Isaiah Wond Harlond Beverly Anthony Walker Sam Waardenburg Kameron McGusty	ACC f c g	Total FG-FGA 1-6 3-5 3-10 4-8 5-10 1-5 1-4	-9 44.6 11 45.5 3-Ptr FG-FGA 0-3 0-0 2-2 2-5 1-4 0-1 0-0	FT-FTA 0-1 2-5 5-6 1-3 2-2 0-0 0-0	Ret Off 0 5 0 0 1 0 0	5-16 5-13 soun Def 5 5 2 5 3 2 1 6 3	ds Tot 5 10 2 5 4 2 1 7	PF 4 2 1 1 1 2	2 8 13 11 13 2 2	0 1 3 1 3 3 0	0 2 2 0 1 0 0	1 1 0 0 0 0	Stl 1 1 1 1 0 0 0	Min 25 19 28 26 29 14
3F0 F Mi 04 14 00 01 02 05 11 21	1% 1st Half: 2-7 28.6% Mr. 1st Half: 1-2 50.0% ami 71 • 13-12, 5-10 . Player Keith Stone Rodney Miller Chris Lykes DJ Vasiljevic Isaiah Wonq Harlond Beverly Anthony Walker Sam Waardenburg Kameron McGusty Team	ACC f c g	Total FG-FGA 1-6 3-5 3-10 4-8 5-10 1-5 1-4 3-5 4-9	3-Ptr FG-FGA 0-3 0-0 2-2 2-5 1-4 0-1 1-3 2-3	FT-FTA 0-1 2-5 5-6 1-3 2-2 0-0 0-0 2-2 1-2	Ret Off 0 5 0 0 1 0 0 1 2	5-16 5-13 noun Def 5 5 2 5 3 2 1 6 3	ds Tot 5 10 2 5 4 2 1 7 5	PF 4 2 1 1 1 2 1 1 1 1 1 1 1 1 1 1 1 1 1 1	2 8 13 11 13 2 2 9 11	0 1 3 1 3 3 0 0	0 2 2 0 1 0 0 2 1	1 0 0 0 0 0 0	Sti 1 0 1 1 1 1 0 0 2 0	Min 25 19 28 26 29 14 11 26 22
3F(F Mi 04 14 00 01 02 05 11 21 23	1% is thaff: 2-7 28.6% is thaff: 2-7 28.6% ami 71 • 13-12, 5-10 . Player Keth Stone Rodney Miller Chris Lykes DJ Wasijlevic Isaiah Wong Harlond Beverly Anthony Walker Sam Waardenburg Kameron McGusty Team	2nc 2nc ACC	Total FG-FGA 1-6 3-5 3-10 4-8 5-10 1-5 1-4 3-5 4-9 25-62	3-Ptr FG-FGA 0-3 0-0 2-2 2-5 1-4 0-1 0-0 1-3 2-3	FT-FTA 0-1 2-5 5-6 1-3 2-2 0-0 0-0 2-2 1-2	Ret Off 0 5 0 0 1 1 0 0 0 1 2 0 9	5-16 5-13 soun Def 5 5 2 5 3 2 1 6 3 1	ds Tot 5 10 2 5 4 2 1 7 5 1	PF 4 2 1 1 1 1 2 1 1 1 1 1 1 1 1 1 1 1 1 1	2 8 13 11 13 2 2 9	0 1 3 1 3 3 0 0	0 2 2 0 1 0 0	1 0 0 0 0 0	Stil 1 0 1 1 1 1 0 0 2 0 0	Min 25 19 28 26 29 14 11 26 22
3F(F Mi 04 14 00 01 02 05 11 21 23	1% 1st Haff: 2-7 28.6% If 1st Haff: 1-2 50.0% ami 71 • 13-12, 5-10 . Player Keth Stone Keth Stone Keth Stone Kodney Miller Chris Lykes Di Vasiljevic Isaiah Wonq Harlond Beverly Anthony Walker Sam Waardenburg Kameron McGusty Team Totals % 1st Haff: 13-30 43.3% % 1st Haff: 13-30 43.3%	2no 2no ACC	Total FG-FGA 1-6 3-5 3-10 4-8 5-10 1-5 1-4 3-5 4-9 25-62	3-Ptr FG-FGA 0-3 0-0 2-2 2-5 1-4 0-1 0-0 1-3 2-3 8-21	FT-FTA 0-1 2-5 5-6 1-3 2-2 0-0 0-0 2-2 1-2	Ret Off 0 5 0 0 1 1 0 0 1 2 0 9 ne: 2	5-16 5-13 soun Def 5 5 2 5 3 2 1 6 3 1 33 5-62	ds Tot 5 10 2 5 4 2 1 7 5 1 4 2 1 4 2 1 4 2 1 4 2 1 4 2 1 4 2 1 4 2 1 4 2 1 4 2 1 4 2 1 4 2 1 4 2 1 4 2 1 4 2 1 4 2 1 4 2 1 4 2 2 2 2	PF 4 2 1 1 1 1 2 1 1 1 1 4 .3%	2 8 13 11 13 2 2 9 11	0 1 3 1 3 3 0 0	0 2 2 0 1 0 0 2 1	1 0 0 0 0 0 0	Stil 1 0 1 1 1 1 0 0 2 0 0 6	Min 25 19 28 26 29 14 11 26 22 200 Deadba
## 04 14 00 01 02 05 11 21 23	1% is the Haff: 2-7 28.6% is the Haff: 2-5 28.6% ami 71 • 13-12, 5-10 . Player Keith Keith Stone Reiney Miller Reiney Miller DJ Wasiljevic Lasah Wong Harlond Beverly Anthony Walker Sam Waardenburg Kameron McGusty Team 18% is the Haff: 13-30 43.3% % is the Haff: 13-30 43.3% is the Haff: 13-36.4%	Property of the second	Total FG-FGA 1-6 3-5 3-10 4-8 5-10 1-5 4-9 25-62 lbalf: 12 half: 12 half: 12 half: 12	3-Ptr FG-FGA 0-3 0-0 2-2 2-5 1-4 0-1 0-0 1-3 2-3 8-21	FT-FTA 0-1 2-5 5-6 1-3 2-2 0-0 2-2 1-2 13-21 5% Gar	Ret Off 0 5 0 0 1 1 0 0 1 2 0 9 ne: 2 ne:	5-16 5-13 100un Def 5 5 2 5 3 2 1 6 3 1 33 5-62 3-21	ds Tot 5 10 2 5 4 2 1 7 5 1 1 7 5 1 4 2 1 1 2 1 2 1 3 1 4 2 1 1 2 1 2 1 2 1 2 1 2 1 2 1 2 1 2	PF 4 2 1 1 1 1 2 1 1 1 1 4 3% 1.1%	2 8 13 11 13 2 2 9 11	0 1 3 1 3 3 0 0	0 2 2 0 1 0 0 2 1	1 0 0 0 0 0 0	Stil 1 0 1 1 1 1 0 0 2 0 0 6	Min 25 19 28 26 29 14 11 26 22 200 Deadba
98 04 14 00 01 02 05 11 23 FG 3FG F	1% is the state 2-7 28.6% is the state 2-8 5.00 mm if 74 • 13-12, 5-10. Player Keith Stone Rodney Miller Chris Lykes DJ Vasiljevic Isalah Wone Chris Lykes DJ Vasiljevic Sam Waardenburg Kameron McGusty Team Totals % is the state 2-3 5.00 mm is 14 mm is 14 36.4% is the state 2-3 5.00 mm is 14 mm is 15 3.00 mm is 15 mm is 15 3.00 mm is 15 mm is 1	2ncc 2ncc f c g g g q	Total FG-FGA 1-6 3-5 3-10 4-8 5-10 1-5 1-4 3-5 4-9 25-62 half: 12 half: 4 half: 6	3-Ptr FG-FGA 0-3 0-0 2-2 2-5 1-4 0-1 0-0 1-3 2-3 8-21 -32 37.5 10 40.6 -8 75.6	FT-FTA 0-1 2-5 5-6 1-3 2-2 0-0 2-2 1-2 13-21 5% Gar	Ret Off 0 5 0 0 1 1 0 0 1 2 0 9 ne: 2	5-16 5-13 100un Def 5 5 2 5 3 2 1 6 3 1 33 5-62 3-21	ds Tot 5 10 2 5 4 2 1 7 5 1 1 7 5 1 4 2 1 1 2 1 2 1 3 1 4 2 1 1 2 1 2 1 2 1 2 1 2 1 2 1 2 1 2	PF 4 2 1 1 1 1 2 1 1 1 1 4 3% 1.1%	2 8 13 11 13 2 2 9 11	0 1 3 1 3 3 0 0	0 2 2 0 1 0 0 2 1	1 0 0 0 0 0 0	Stil 1 0 1 1 1 1 0 0 2 0 0 6	Min 25 19 28 26 29 14 11 26 22 200 Seadbasebounce
3F0 F Mi 04 14 00 01 02 05 11 21 23 FO Offi	1% is the staff: 2-7 28.6% is the staff: 2-1 28.6% ammi 71 • 13-12, 5-10. Player Rodney Miller Chris Lykes Lisalah Wong Harlond Beverly Anthony Walker Sam Waardenburg Kameron McGusty Tholak 15 15 15 15 15 15 15 15 15 15 15 15 15 1	f c g g g 2nc	Total FG-FGA 1-6 3-5 3-10 4-8 5-10 1-5 1-4 3-5 4-9 25-62 half: 12 half: 4 thalf: 5 thalf: 4 t	3-Ptr FG-FGA 0-3 0-0 2-2 2-5 1-4 0-1 0-0 1-3 2-3 8-21 37.5 1-8 75.0	FT-FTA 0-1 2-5 5-6 1-3 2-2 0-0 2-2 1-2 13-21 5% Gar	Ret Off 0 5 0 0 1 1 0 0 1 2 0 9 ne: 2 ne:	5-16 5-13 100un Def 5 5 2 5 3 2 1 6 3 1 33 5-62 3-21	ds Tot 5 10 2 5 4 2 1 7 5 1 4 2 1 7 5 1 4 2 1 2 1 3 1 4 2 1 4 2 1 4 2 1 4 2 1 4 2 1 4 2 1 4 2 1 4 2 1 4 2 1 4 2 1 4 2 1 4 2 1 4 2 1 2 1	PF 4 2 1 1 1 1 2 1 1 1 1 4 3% 1.1%	2 8 13 11 13 2 2 9 11	0 1 3 1 3 3 0 0	0 2 2 0 1 0 0 2 1	1 0 0 0 0 0 0	Stil 1 0 1 1 1 1 0 0 2 0 0 6	Min 25 19 28 26 29 14 11 26 22 200 Seadbasebounce
3FC F Mi 04 14 00 01 02 05 11 21 23 FC Office Tec	1% is the state 2-7 28.6% is the state 2-8 5.00 mm if 74 • 13-12, 5-10. Player Keith Stone Rodney Miller Chris Lykes DJ Vasiljevic Isalah Wone Chris Lykes DJ Vasiljevic Sam Waardenburg Kameron McGusty Team Totals % is the state 2-3 5.00 mm is 14 mm is 14 36.4% is the state 2-3 5.00 mm is 14 mm is 15 3.00 mm is 15 mm is 15 3.00 mm is 15 mm is 1	f c g g g 2nc	Total FG-FGA 1-6 3-5 3-10 4-8 5-10 1-5 1-4 3-5 4-9 25-62 half: 12 half: 4 thalf: 5 thalf: 4 t	3-Ptr FG-FGA 0-3 0-0 2-2 2-5 1-4 0-1 0-0 1-3 2-3 8-21 37.5 1-8 75.0	FT-FTA 0-1 2-5 5-6 1-3 2-2 0-0 2-2 1-2 13-21 5% Gar	Ret Off 0 5 0 0 1 1 0 0 1 2 0 9 ne: 2 ne:	5-16 5-13 100un Def 5 5 2 5 3 2 1 6 3 1 33 5-62 3-21	ds Tot 5 10 2 5 4 2 1 7 5 1 4 2 1 7 5 1 4 2 1 2 1 3 1 4 2 1 4 2 1 4 2 1 4 2 1 4 2 1 4 2 1 4 2 1 4 2 1 4 2 1 4 2 1 4 2 1 4 2 1 4 2 1 2 1	PF 4 2 1 1 1 1 2 1 1 1 1 4 3% 1.1%	2 8 13 11 13 2 2 9 11	0 1 3 1 3 3 0 0	0 2 2 0 1 0 0 2 1	1 0 0 0 0 0 0	Stil 1 0 1 1 1 1 0 0 2 0 0 6	Min 25 19 28 26 29 14 11 26 22 200 Deadbe eboun
3F0 F Mi 04 14 00 01 02 05 11 21 23 FO Office Atte	1% sit shaft: 2-7 28.6% (high shaft: 2-7 28.6%) (high	f c g g g q	Total FG-FGA 1-6 3-5 3-10 4-8 5-10 1-5 4-9 25-62 I half: 12 half: 6 frian O'Coriami-Noniami-No	3-Ptr FG-FGA 0-3 0-0 2-2 2-5 1-4 0-1 1-3 2-3 8-21 -32 37.5 10-8 75.0 nnell 5-2	FT-FTA 0-1 2-5 5-6 1-3 2-2 0-0 2-2 1-2 13-21 5% Gar	Ret Off 0 5 0 0 1 1 0 0 1 2 0 9 ne: 2 2 ne:	5-16 5-13 100un Def 5 5 2 5 3 2 1 6 3 1 33 5-62 3-21	ds Tot 5 10 2 5 4 2 1 7 5 1 4 2 1 7 5 1 4 2 1 2 1 3 1 4 2 1 4 2 1 4 2 1 4 2 1 4 2 1 4 2 1 4 2 1 4 2 1 4 2 1 4 2 1 4 2 1 4 2 1 4 2 1 2 1	PF 4 2 1 1 1 1 2 1 1 1 1 1 1 1 1 1 1 1 1 1	2 8 13 11 13 2 2 9 11	0 1 3 1 3 3 0 0 0	0 2 2 0 1 0 0 2 1	1 1 0 0 0 0 0 0 0 0	Stl 1 1 1 1 0 0 2 0 6	Min 25 19 28 26 29 14 11 26 22 200 Deadbe eboun
98 04 14 00 01 02 05 11 21 23 FG Atte	1% six Harit 2-7 28.6% (in six Harit 2-7 28.6%) (in six Harit 1-7 28.6%	f c g g g q	Total FG-FGA 1-6 3-5 3-10 4-8 5-10 1-5 1-4 3-5 4-9 25-62 Half: 12 half: 6 rian O'Coriami-Noni	3-Ptr FG-FGA 0-3 0-0 2-2 2-5 1-4 0-1 0-0 1-3 2-3 8-21 37.5 1-8 75.0	FT-FTA 0-1 2-5 5-6 1-3 2-2 0-0 2-2 1-2 13-21 5% Gar	Ret Off 0 5 0 0 1 1 0 0 1 2 0 9 ne: 2 2 ne:	5-16 5-13 100un Def 5 5 2 5 3 2 1 6 3 1 33 5-62 3-21	ds Tot 5 10 2 5 4 2 1 7 5 1 4 2 1 2 1 4 2 1 4 2 1 6 1 6 1 6 1 6 1 6 1 6 1 6 1 6 1 8 1 8	PF 4 2 1 1 1 1 2 1 1 1 1 4 3% 1.1%	2 8 13 11 13 2 2 9 11	0 1 3 1 3 3 0 0 0	0 2 2 0 1 0 0 2 1	1 1 0 0 0 0 0 0 0 0 2	Stil 1 0 1 1 1 1 0 0 2 0 6 st	Min 25 19 28 26 29 14 11 26 22 200 Seadba

Miami vs Virginia Tech 02/19/20 9:00 p.m. at Blacksburg, Va. (Cassell Coliseum)											
Miami 102 • 14-12. 6-10 ACC											
Total 3-Ptr Rebounds											
## Plaver		FG-FGA	FG-FGA	FT-FTA	Off De	of Tot	PF TI	د ۵ اه	TO BIK	Stil Min	
na Keith Stone	f	5-10	1-3	1-2	4 1		3 12		2 2	0 47	
14 Rodney Miller	c	5-10	0-1	0-0		3 5	2 10		0 2	0 35	
00 Chris Lykes		8-16	3-7	4-4		2 3	4 2		2 0	2 34	
01 DJ Vasilievic	9	1-9	0-6	4-4		4 5	0 6		0 0	0 44	
02 Isaiah Wong		6-16	1-4	14-14		9 12	2 2		5 1	0 42	
os Harlond Beverly	9	0-10	0-0	0-0		1 1	0 0		0 0	0 9	
		0-0	0-0	0-0		1 1	2 (0 0	0 3	
11 Anthony Walker 21 Sam Waardenburg		1-4	1-2	0-0		1 1	5 5		0 0	0 17	
21 Sam waardenburg 23 Kameron McGustv		7-14	1-2	6-8		4 4	1 2		4 1	0 44	
		/-14	1-5	6-8		1 5	1 2.	1 1	4 1	0 44	
Team Totals		33-79	7-28	29-32	15 4		19 102	10	13 8	2 275	
FG % 1st Half: 14-31 45.2% 2nd half: 11-27 40.7% OT: 8-21 38.1% Game: 33-79 41.8% Deschall 3FG % 1st Half: 3-9 33.3% 2nd half: 3-12 25.0% 0T: 1-7 14.3% Game: 7-28 25.0% Rebound TW % 1st Half: 10-10 10.00 2nd half: 11-11 10.00 0T: 8-11 72.7% Game: 29-25 90.6% 1.1											
Virginia Tech 95 • 15-11, 6-9 ACC											
Total 3-Ptr Rebounds ## Player FG-FGA FT-FTA Off Def Tot PF TP A TO Blk Sti Min											
## Player											
02 Landers Nolley II	f	4-21	1-8	9-10		9 11	4 18		2 1	0 40	
14 P.J. Horne	f	1-4	0-3	0-0		4 4	5 2		1 0	0 30	
03 Wabissa Bede	q	3-9	1-4	1-3		5 5	1 8		1 1	2 48	
04 Nahiem Alleyne	9	4-8	1-3	0-0		3 3	1 9		0 0	1 29	
23 Tyrece Radford	9	10-21	0-0	6-6		5 10	4 26		1 1	3 50	
oo Hunter Cattoor		2-5	2-3	0-0		1 1	0 (1 0	0 11	
01 Isaiah Wilkins		0-0	0-0	0-0		0 0	2 (0 0	0 8	
15 Jalen Cone		5-14	4-9	6-7		0 0	2 20		1 0	0 36	
21 John Ojiako		2-4	0-0	2-2		4 6	4 (5 0	1 5	0 23	
Team						1 5		-			
Totals		31-86	9-30	24-28	13 3	2 45	23 95	11	8 8	6 275	
FG % 1st Half: 10-27 37.0% 2nd half: 13-36 36.1% OT: 8-23 34.8% Game: 31-86 36.0% beadball 3FG % 1st Half: 4-10 40.0% 2nd half: 3-10 30.0% OT: 2-10 20.0% Game: 9-30 30.0% Rebounds FF % 1st Half: 8-11 72.7% 2nd Half: 16-17 94.1% OT: 0-0 0.0% Game: 24-28 85.7% 5.1 Officials: Keith Kimble, Earl Walson, James Breeding											
Technical fouls: Miami-Sam Wai Attendance: 8428		2nd 01		773 Tot	al		In	Off 2	end Fa	st	
Miami	41	36 7		12 10	2 Po	oints	Paint '	T/O Ch	ance Bro	ak Bench	
Virginia Tech	32	45 7	6	5 9:					19 6 15 1		
Last FG - UM OT3-00:20, VT OT3-0 Largest lead - UM by 12 1st-01:04, UM led for 35:08. VT led for 11:32.	VT by						Score	tied - 10			

Official Basketball Box Score -- Game Totals -- Final Statistics

Official Basketball Box Score Game Totals Final Statistics Milami vs Notre Dame 02/23/20 6:00 pm at Notre Dame, Ind. (Joyce Center) Miami 71 • 14-13, 6-11 ACC Total 3-Ptr Rebounds FEFGA/FG-ROA FT-FTA Off Def Tot PF TP A TO Bill Official Programme Prog	0 2 25 0 1 17 0 0 29 0 0 30 0 1 31 0 1 18 1 0 10 2 0 21 0 0 19
Player Total 3-Pr Rebounds Roder R	0 2 25 0 1 17 0 29 0 0 30 0 1 31 0 1 18 1 0 10 0 20 2 0 21 0 0 19
September Sept	0 2 25 0 1 17 0 29 0 0 30 0 1 31 0 1 18 1 0 10 0 20 2 0 21 0 0 19
Second Content	0 2 25 0 1 17 0 29 0 0 30 0 1 31 0 1 18 1 0 10 0 20 2 0 21 0 0 19
08 Keith Stone r 3-9 2-6 2-2 2 4 6 1 10 0 1 0 1 0 1 0 0 0 5 0 5 0 1 0 5 0 1 0 0 5 0 1 0 5 0 1 0 5 0 1 0 0 5 0 1 0 0 5 4 4 2 2 2 2 2 1 2 2 1 2 2 2 2 2 2 2 1 2 2 2 2 2 2 2 2 2 1 2 0 0 0 1 0	0 2 25 0 1 17 0 29 0 0 30 0 1 31 0 1 18 1 0 10 0 20 2 0 21 0 0 19
18 Rodney Miller c 2-6 0-0 1-2 2 4 6 0 5 0 1 0	0 1 17 0 0 29 0 0 30 0 1 31 0 1 18 1 0 10 2 0 21 0 0 19 Deadball Rebounds
00 Christ Lykes	0 0 29 0 0 30 0 1 31 0 1 18 1 0 10 2 0 21 0 0 19 Deadball Rebounds
20 Di Vasiljevic	0 0 30 0 1 31 0 1 18 1 0 10 2 0 21 0 0 19 B 5 200
202 Isalah Wong 9 5-11 0-2 2-2 1 2 3 1 12 0 1 0 1 0 1 0 1 0 1 1 1 2 0 0 1 1 1 2 0 0 1 1 0 3 0 1 1 0 3 0 1 1 0 3 0 1 1 0 3 0 1 1 0 3 0 1 1 0 3 0 1 1 0 3 0 1 1 0 3 0 1 1 0 3 0 1 1 0 3 0 1 1 0 0 2 2 7 1 1 1 0 0 2 2 7 1 1 0 0 2 2 7 1 1	0 1 31 0 1 18 1 0 10 2 0 21 0 0 19 3 5 200 Deadball Rebounds
Marting Mart	0 1 18 1 0 10 2 0 21 0 0 19 3 5 200 Deadball Rebounds
12	1 0 10 2 0 21 0 0 19 3 5 200 Deadball Rebounds
12 Sam Waardenburg 1-2 1-2 0-0 0 4 4 0 3 0 1 2 2 Kameron McGusty 2-6 0-1 1-2 1 1 2 0 5 1 1 0 2 2 1 1 2 0 7 1 1 2 0 1 2 1 1 2 0 1 2 1 1 2 0 1 2 1 1 2 0 1 2 1 1 2 1 2	2 0 21 0 0 19 3 5 200 Deadball Rebounds
224	0 0 19 3 5 200 Deadball Rebounds
Team	3 5 200 Deadball Rebounds
Totals 29-70 5-22 8-10 10 26 36 9 71 9 7 3 5 6 14 14 14 14 15 35 5 7 6 14 14 14 15 15 36 7 6 14 14 15 15 15 14 14 15 15	Deadball Rebounds
FG %, 12 Heart 1-3.23 37 / 16 % , 2nd haft 1-5.25 4.57 % Cather 2-37 % 14.4% FT %, 12 Heart 1-12 1.57 % , 2nd haft 7-8 87.3% Cather 5-12 22.7% FT %, 12 Heart 1-12 50.0% 2nd haft 7-8 87.3% Cather 8-10 80.0% Notre Dame 87 * 17-10, 8 ACC	Deadball Rebounds
## GF % Is I Half: 2-12 16 /7% 2 nd half: 3-10 30.0% Game: 5-22 22.7% [are 17 % Is I Half: 1-2 50.0% 2 nd half: 7-8 87.5% Game: 8-10 80.0% [are 18 - 18 00.0%] **Notre Dame 87 • 17-10, 8-8 ACC Total 3-Ptr Rebounds Total 3-Ptr Total 3-Ptr	Rebounds
Total 3-Pt Rebounds FG-FGA FG-F	
## Player FG-FGA FT-FTA Off Def Tot PF TP A TO Bli	
11 Juwan Durham f 3-6 0-0 2-2 0 2 2 3 8 0 1 33 John Mooney f 9-16 1-3 0-0 5 7 12 0 19 2 1 00 Rex Pflueger g 2-2 2-2 2-3 1 5 6 3 8 3 0	
33 John Mooney f 9-16 1-3 0-0 5 7 12 0 19 2 1 2 00 Rex Pflueger q 2-2 2-2 2-3 1 5 6 3 8 3 0 2	
no Rex Pflueger q 2-2 2-2 2-3 1 5 6 3 8 3 0 2	
o T.J. Gibbs g 7-10 5-6 0-0 0 2 2 1 19 5 2 0	
3 Nikola Djogo 0-1 0-1 0-0 0 1 1 0 0 0 0 0	
4 Nate Laszewski 1-7 1-5 1-2 0 8 8 2 4 0 0 0	0 20
23 Dane Goodwin 6-11 2-4 0-0 1 2 3 0 14 1 0 0	0 32
31 Elijah Morgan 0-2 0-1 0-0 0 0 0 0 0 0 1 0	0 3
Team 1 3 4	
Totals 32-68 14-31 9-11 9 33 42 10 87 21 7 7	7 4 200
FG % 1st Half: 18-39 46.2% 2nd half: 14-29 48.3% Game: 32-68 47.1%	Deadhall
3FG % 1st Half: 10-18 55.6% 2nd half: 4-13 30.8% Game: 14-31 45.2%	Rebounds
FT % 1st Half: 2-2 100.0 2nd half: 7-9 77.8% Game: 9-11 81.8%	2
Officials: Bill Covington Jr., Doug Shows, Bert Smith	
Technical fouls: Miami-None, Notre Dame-None,	
Attendance: 7351	
	Fast
Notre Dame 48 39 87 ND 26 6 12	Break Bench
Last FG - UM 2nd-00:37, ND 2nd-03:05. Score ted - 2 times. Largest Red - UM by 4 1st-10:05, ND by 25 2nd-06:24. Mill fed for 05'-44, ND left for 31:20; Camer was ted for 02:56.	



Miami Player High/Low Analysis (as of Feb 23, 2020) All games

Miami - INDIVIDUAL GAME HIGHS

Delate	2.2		Manager McCorbook Co. 1, 61, 1, (42/04/42)
Points	28		Kameron McGusty vs Coppin State (12/21/19)
	28		Chris Lykes at Illinois (12/02/19)
	27		Isaiah Wong at Virginia Tech (02/19/20)
	27		Chris Lykes at Clemson (12/31/19)
Field Cools Made	25		DJ Vasiljevic vs Missouri State (11/21/19)
Field Goals Made	11		Chris Lykes at Illinois (12/02/19)
Field Cool Att	10		Chris Lykes at Clemson (12/31/19)
Field Goal Att.	22		DJ Vasiljevic vs NC State (02/05/20)
	18 18		Chris Lykes vs #9 Florida State (01/18/20)
EC Det (min E made)	.833	(5-6)	Kameron McGusty at Clemson (12/31/19)
FG Pct (min 5 made)	.833	(5-6)	Isaiah Wong at Pittsburgh (02/02/20) Rodney Miller vs Virginia Tech (01/28/20)
	.833	(5-6)	DJ Vasiljevic vs Alabama A&M (12/14/19)
	.833	(5-6)	Rodney Miller vs Florida Atlantic (11/08/19)
3-Point FG Made	.055	(3-0)	Chris Lykes vs #9 Florida State (01/18/20)
3-Follic FG Made	6		DJ Vasiljevic at Illinois (12/02/19)
3-Point FG Att.	14		DJ Vasiljevic vs NC State (02/05/20)
3-FOILLE GALL.	11		DJ Vasiljevic vs Ne State (02/05/20) DJ Vasiljevic at #13/11 Louisville (01/07/20)
	11		DJ Vasiljevic vs Coppin State (12/21/19)
3-Pt FG Pct (min 2 made)	1.000	(2-2)	Chris Lykes vs Wake Forest (02/15/20)
3 Ter Gree (min 2 made)	1.000	(2-2)	Isaiah Wong vs Boston College (02/12/20)
	1.000	(2-2)	Isaiah Wong at #8 Florida State (02/08/20)
	1.000	(2-2)	Isaiah Wong at Pittsburgh (02/02/20)
Free Throws Made	1.000	(2 2)	Isaiah Wong at Virginia Tech (02/19/20)
rice illiows ridde	8		Harlond Beverly at #8 Florida State (02/08/20)
	8		Chris Lykes at #13/11 Louisville (01/07/20)
	8		DJ Vasiljevic vs Coppin State (12/21/19)
Free Throw Att.	14		Isaiah Wong at Virginia Tech (02/19/20)
rice illiow /tet.	10		Harlond Beverly at #8 Florida State (02/08/20)
FT Pct (min 5 made)	1.000	(14-14)	Isaiah Wong at Virginia Tech (02/19/20)
	1.000	(8-8)	Chris Lykes at #13/11 Louisville (01/07/20)
	1.000	(8-8)	DJ Vasiljevic vs Coppin State (12/21/19)
	1.000	(7-7)	Chris Lykes at NC State (01/15/20)
	1.000	(6-6)	Sam Waardenburg at #8 Florida State (02/08/20)
	1.000	(6-6)	Kameron McGusty at #8 Duke (01/21/20)
	1.000	(5-5)	Isaiah Wong at North Carolina (01/25/20)
	1.000	(5-5)	Anthony Walker at North Carolina (01/25/20)
	1.000	(5-5)	DJ Vasiljevic at Clemson (12/31/19)
Rebounds	18	, ,	Keith Stone at Virginia Tech (02/19/20)
	13		Rodney Miller at #8 Duke (01/21/20)
Assists	6		Harlond Beverly vs Boston College (02/12/20)
	6		Harlond Beverly vs Virginia Tech (01/28/20)
	6		Kameron McGusty vs #9 Florida State (01/18/20)
	6		Harlond Beverly vs Coppin State (12/21/19)
	6		Chris Lykes vs Temple (12/17/19)
Steals	5		Chris Lykes vs Temple (12/17/19)
	4		Chris Lykes at Illinois (12/02/19)
Blocked Shots	3		Sam Waardenburg vs Temple (12/17/19)
	3		Anthony Walker vs UConn (11/24/19)
Turnovers	6		Isaiah Wong at #8 Florida State (02/08/20)
	6		Chris Lykes vs #9 Florida State (01/18/20)
	6		Kameron McGusty vs #2 Duke (01/04/20)
	6		Chris Lykes vs Florida (11/22/19)

Fouls	5	Sam Waardenburg at Virginia Tech (02/19/20)
	5	Chris Lykes vs Pittsburgh (01/12/20)
	5	Keith Stone at Clemson (12/31/19)
	5	Keith Stone vs Temple (12/17/19)
Minutes	47	Keith Stone at Virginia Tech (02/19/20)
	44	DJ Vasiljevic at Virginia Tech (02/19/20)
	44	Kameron McGusty at Virginia Tech (02/19/20)
	43	DJ Vasiljevic at Clemson (12/31/19)
	42	Isaiah Wong at Virginia Tech (02/19/20)
	42	Chris Lykes vs #9 Florida State (01/18/20)

Miami Team High/Low Analysis (as of Feb 23, 2020) All games

Miami - TEAM GAME HIGHS

POINTS	102		at Virginia Tech (02/19/20)
	91		COPPIN STATE (12/21/19)
	88		ALABAMA A&M (12/14/19)
	85		BOSTON COLLEGE (02/12/20)
	81		at #8 Florida State (02/08/20)
	81		at Illinois (12/02/19)
FIELD GOALS MADE	33		at Virginia Tech (02/19/20)
	32		at Illinois (12/02/19)
FIELD GOAL ATTEMPTS	79		at Virginia Tech (02/19/20)
	72		QUINNIPIAC (11/16/19)
FIELD GOAL PERCENTAGE	.593	(32-54)	at Illinois (12/02/19)
	.577	(30-52)	BOSTON COLLEGE (02/12/20)
3 PT FIELD GOALS MADE	18	(000)	COPPIN STATE (12/21/19)
	12		QUINNIPIAC (11/16/19)
3 PT FG ATTEMPTS	38		COPPIN STATE (12/21/19)
	31		at #13/11 Louisville (01/07/20)
3 PT FG PERCENTAGE	.556	(10-18)	at Illinois (12/02/19)
	.474		COPPIN STATE (12/21/19)
	.462	(12-26)	QUINNIPIAC (11/16/19)
FREE THROWS MADE	29	()	at Virginia Tech (02/19/20)
	22		ALABAMA A&M (12/14/19)
FREE THROW ATTEMPTS	32		at Virginia Tech (02/19/20)
	30		ALABAMA A&M (12/14/19)
FREE THROW PERCENTAGE	.944	(17-18)	at North Carolina (01/25/20)
	.906	(29-32)	at Virginia Tech (02/19/20)
REBOUNDS	55	(== ==)	at Virginia Tech (02/19/20)
	45		QUINNIPIAC (11/16/19)
ASSISTS	17		BOSTON COLLEGE (02/12/20)
	16		COPPIN STATE (12/21/19)
	16		ALABAMA A&M (12/14/19)
	16		at UCF (11/12/19)
STEALS	10		NC STATE (02/05/20)
	9		vs Temple (12/17/19)
BLOCKED SHOTS	8		at Virginia Tech (02/19/20)
2200.122 0.1010	7		PITTSBURGH (01/12/20)
	7		ALABAMA A&M (12/14/19)
TURNOVERS	24		#9 FLORIDA STATE (01/18/20)
	17		COPPIN STATE (12/21/19)
FOULS	21		at Illinois (12/02/19)
	19		at Virginia Tech (02/19/20)
	19		BOSTON COLLEGE (02/12/20)
			(,,)



Miami Season Schedule/Results & Leaders (as of Feb 23, 2020) All games

RECORD:	OVERALL	HOME	AWAY	NEUTRAL
ALL GAMES	14-13	8-4	4-7	2-2
CONFERENCE	6-11	4-4	2-7	0-0
NON-CONFERENCE	8-2	4-0	2-0	2-2

Date	Opponent		Score		Att.	High Points	High Rebounds
11/05/19	*#5 LOUISVILLE		74-87	L	7576	(18)Chris Lykes	(9)Rodney Miller
11/08/19	FLORIDA ATLANTIC	W	74-60		5168	(15)Chris Lykes	(11)Sam Waardenburg
11/12/19	at UCF	W	79-70		7514	(17)Kameron McGusty	(10)Kameron McGusty
11/16/19	QUINNIPIAC	W	80-52		4882	(22)Kameron McGusty	(10)DJ Vasiljevic
11/21/19	#vs Missouri State	W	74-70		2914	(25)DJ Vasiljevic	(8)Rodney Miller
11/22/19	#vs Florida		58-78	L	3245	(16)Chris Lykes	(5)Sam Waardenburg
						,	(5)Kameron McGusty
11/24/19	#vs UConn		55-80	L	3122	(11)DJ Vasiljevic	(5)Sam Waardenburg
12/02/19	+at Illinois	W	81-79			(28)Chris Lykes	(8)Sam Waardenburg
12/14/19	ALABAMA A&M	W	88-74		4649	(21)Kameron McGusty	(9)Sam Waardenburg
12/17/19	&vs Temple	W	78-77			(17)Chris Lykes	(10)Kameron McGusty
12/21/19	COPPIN STATE	W	91-60		4963	(28)Kameron McGusty	(11)Sam Waardenburg
12/31/19	*at Clemson	Wot	73-68			(27)Chris Lykes	(9)Keith Stone
01/04/20	*#2 DUKE		62-95	L	7049	(12)Kameron McGusty	(6)Sam Waardenburg
01/07/20	*at #13/11 Louisville		58-74	L		(18)Kameron McGusty	(10)Sam Waardenburg
	· ·					(18)Chris Lykes	. ,
01/12/20	*PITTSBURGH	W	66-58		6387	(19)Kameron McGusty	(10)Sam Waardenburg
01/15/20	*at NC State		63-80	L	15801	(20)Chris Lykes	(8)Kameron McGusty
01/18/20	*#9 FLORIDA STATE		79-83	Lot	6212	(24)Chris Lykes	(11)Sam Waardenburg
01/21/20	*at #8 Duke		59-89	L	9314	(13)Rodney Miller	(13)Rodney Miller
						(13)Kameron McGusty	
01/25/20	*at North Carolina		71-94	L	21125	(19)Isaiah Wong	(4)Rodney Miller
01/28/20	*VIRGINIA TECH	W	71-61		5197	(18)DJ Vasiljevic	(8)Rodney Miller
02/02/20	*at Pittsburgh		57-62	L	9759	(16)Rodney Miller	(9)DJ Vasiljevic
02/05/20	*NC STATE		72-83	L	5164	(20)Harlond Beverly	(7)Anthony Walker
							(7)Isaiah Wong
							(7)Sam Waardenburg
02/08/20	*at #8 Florida State		81-99	L	11500	(23)Isaiah Wong	(5)Anthony Walker
02/12/20	*BOSTON COLLEGE	W	85-58		5465	(21)Isaiah Wong	(7)Harlond Beverly
							(7)Rodney Miller
02/15/20	*WAKE FOREST	W	71-54		5360	(13)Chris Lykes	(10)Rodney Miller
						(13)Isaiah Wong	
02/19/20	*at Virginia Tech	Wo3	102-95		8428	(27)Isaiah Wong	(18)Keith Stone
02/23/20	*at Notre Dame		71-87	L		(12)Isaiah Wong	(6)Rodney Miller
-						(12)Harlond Beverly	(6)Keith Stone
						(12)DJ Vasiljevic	(6)Harlond Beverly
						•	• •

^{* =} Conference game

^{# =} Conference game # = Charleston Classic (Charleston, S.C.) + = Big Ten/ACC Challenge (Champaign, Ill.) & = Air Force Reserve Basketball Hall of Fame Invitational (Brooklyn, N.Y.)

Attendance Summary	Games	Attend	Avg/Game
Home	12	68072	5673
Away	11	123140	11195
Neutral	4	14345	3586
Total	27	205557	7613

Miami Individual Double-Doubles (as of Feb 23, 2020) All games

Kameron McGusty	17 pts, 10 reb; at UCF, 11/12/19
Kameron McGusty	12 pts, 10 reb; vs Temple, 12/17/19
Rodney Miller	13 pts, 13 reb; at #8 Duke, 01/21/20
Keith Stone	12 pts, 18 reb; at Virginia Tech, 02/19/20
DJ Vasiljevic	13 pts, 10 reb; QUINNIPIAC, 11/16/19
Sam Waardenburg	15 pts, 11 reb; COPPIN STATE, 12/21/19
Isaiah Wong	27 pts, 12 reb; at Virginia Tech, 02/19/20



Miami Team Game-by-Game (as of Feb 23, 2020) All games

TEAM STATISTICS

				Total		3-Pointe	ers	Free thr	OWS		Rebou	nds								
Opponent	Date	Score		fg-fga	pct	3fg-fga	pct	ft-fta	pct	off	def	tot	avg	pf	а	t/o	blk	stl	pts	avg
#5 LOUISVILLE	11/05/19	74-87	L	30-69	.435	10-24	.417	4-11	.364	13	22	35	35.0	13	12	10	4	6	74	74.0
FLORIDA ATLANTIC	11/08/19	74-60	W	30-66	.455	5-18	.278	9-14	.643	11	28	39	37.0	10	13	6	3	8	74	74.0
at UCF	11/12/19	79-70	W	29-62	.468	5-20	.250	16-22	.727	12	21	33	35.7	16	16	9	2	7	79	75.7
QUINNIPIAC	11/16/19	80-52	W	30-72	.417	12-26	.462	8-9	.889	10	35	45	38.0	12	12	9	5	6	80	76.8
vs Missouri State	11/21/19	74-70	W	25-57	.439	9-22	.409	15-17	.882	7	18	25	35.4	18	7	9	4	6	74	76.2
vs Florida	11/22/19	58-78	L	23-55	.418	7-19	.368	5-11	.455	7	21	28	34.2	13	10	14	4	6	58	73.2
vs UConn	11/24/19	55-80	L	25-54	.463	4-10	.400	1-2	.500	7	19	26	33.0	14	13	12	4	4	55	70.6
at Illinois	12/02/19	81-79	W	32-54	.593	10-18	.556	7-13	.538	4	19	23	31.8	21	9	11	2	7	81	71.9
ALABAMA A&M	12/14/19	88-74	W	29-56	.518	8-19	.421	22-30	.733	10	23	33	31.9	12	16	10	7	3	88	73.7
vs Temple	12/17/19	78-77	W	30-60	.500	4-18	.222	14-22	.636	5	32	37	32.4	13	9	11	4	9	78	74.1
COPPIN STATE	12/21/19	91-60	W	28-55	.509	18-38	.474	17-20	.850	4	34	38	32.9	13	16	17	6	7	91	75.6
at Clemson	12/31/19	73-68	Wot	28-64	.438	8-25	.320	9-10	.900	8	28	36	33.2	16	9	12	2	7	73	75.4
#2 DUKE	01/04/20	62-95	L	23-58	.397	2-12	.167	14-18	.778	9	15	24	32.5	13	6	15	3	7	62	74.4
at #13/11 Louisville	01/07/20	58-74	L	17-61	.279	8-31	.258	16-19	.842	7	30	37	32.8	16	5	5	2	5	58	73.2
PITTSBURGH	01/12/20	66-58	W	27-51	.529	6-24	.250	6-10	.600	9	25	34	32.9	12	14	16	7	3	66	72.7
at NC State	01/15/20	63-80	L	20-55	.364	3-16	.188	20-25	.800	17	23	40	33.3	16	3	15	2	3	63	72.1
#9 FLORIDA STATE	01/18/20	79-83	Lot	29-62	.468	11-24	.458	10-17	.588	14	27	41	33.8	18	13	24	4	7	79	72.5
at #8 Duke	01/21/20	59-89	L	18-60	.300	4-18	.222	19-22	.864	12	23	35	33.8	10	6	13	1	7	59	71.8
at North Carolina	01/25/20	71-94	L	24-58	.414	6-24	.250	17-18	.944	2	19	21	33.2	10	8	10	4	4	71	71.7
VIRGINIA TECH	01/28/20	71-61	W	26-53	.491	6-15	.400	13-16	.813	6	30	36	33.3	12	10	16	4	5	71	71.7
at Pittsburgh	02/02/20	57-62	L	19-49	.388	3-22	.136	16-19	.842	7	24	31	33.2	15	7	13	4	4	57	71.0
NC STATE	02/05/20	72-83	L	24-60	.400	5-23	.217	19-28	.679	15	25	40	33.5	17	7	14	2	10	72	71.0
at #8 Florida State	02/08/20	81-99	L	26-64	.406	8-24	.333	21-25	.840	9	15	24	33.1	17	8	13	1	6	81	71.5
BOSTON COLLEGE	02/12/20	85-58	W	30-52	.577	8-20	.400	17-21	.810	7	28	35	33.2	19	17	11	5	4	85	72.0
WAKE FOREST	02/15/20	71-54	W	25-62	.403	8-21	.381	13-21	.619	9	33	42	33.5	14	11	8	2	6	71	72.0
at Virginia Tech	02/19/20	102-95	Wot	33-79	.418	7-28	.250	29-32	.906	15	40	55	34.3	19	10	13	8	2	102	73.2
at Notre Dame	02/23/20	71-87	L	29-70	.414	5-22	.227	8-10	.800	10	26	36	34.4	9	9	7	3	5	71	73.1
Miami		1973		709-1618	.438	190-581	.327	365-482	.757	246	683	929	34.4	388	276	323	99	154	1973	73.1
Opponents		2027		774-1724	.449	210-600	.350	269-379	.710	318	723	1041	38.6	452	429	333	121	163	2027	75.1

Games played: 27 Points/game: 73.1 FG Pct: 43.8 3FG Pct: 32.7 FT Pct: 75.7 Rebounds/game: 34.4 Assists/game: 10.2 Turnovers/game: 12.0 Assist/turnover ratio: 0.9 Steals/game: 5.7 Blocks/game: 3.7



Miami Combined Team Statistics (as of Feb 23, 2020) Conference games only

RECORD:	OVERALL	HOME	AWAY	NEUTRAL
ALL GAMES	6-11	4-4	2-7	0-0
CONFERENCE	6-11	4-4	2-7	0-0
NON-CONFERENCE	0-0	0-0	0-0	0-0

					Total		3-Poir	nt	F-Thro	W		Rebou	ınds									
##	Player	gp-gs	min	avg	fg-fga	fg%	3fg-fga	3fg%	ft-fta	ft%	off	def	tot	avg	pf	dq	а	to	blk	stl	pts	avg
00	Chris Lykes	13-12	407	31.3	69-170	.406	25-64	.391	41-47	.872	8	19	27	2.1	34	1	34	28	5	8	204	15.7
01	DJ Vasiljevic	17-17	599	35.2	72-194	.371	34-116	.293	36-43	.837	7	69	76	4.5	22	0	18	19	1	11	214	12.6
23	Kameron McGusty	14-9	395	28.2	59-135	.437	16-51	.314	24-34	.706	6	38	44	3.1	18	0	18	38	2	4	158	11.3
02	Isaiah Wong	17-9	406	23.9	54-120	.450	12-30	.400	51-64	.797	17	38	55	3.2	28	0	14	30	5	9	171	10.1
14	Rodney Miller	16-15	406	25.4	55-96	.573	0-1	.000	23-38	.605	34	69	103	6.4	36	0	2	14	12	8	133	8.3
05	Harlond Beverly	17-5	379	22.3	49-123	.398	7-39	.179	25-30	.833	7	36	43	2.5	29	0	43	46	4	15	130	7.6
21	Sam Waardenburg	16-13	472	29.5	29-74	.392	7-31	.226	26-34	.765	21	69	90	5.6	26	1	17	15	15	12	91	5.7
04	Keith Stone	10-5	233	23.3	17-55	.309	4-25	.160	10-13	.769	18	36	54	5.4	27	1	6	8	5	12	48	4.8
11	Anthony Walker	14-0	192	13.7	21-52	.404	2-14	.143	13-16	.813	18	21	39	2.8	25	0	2	7	7	7	57	4.1
15	Willie Herenton	7-0	17	2.4	3-5	.600	1-2	.500	2-2	1.000	0	2	2	0.3	1	0	1	1	0	2	9	1.3
13	Filippos Gkogkos	5-0	10	2.0	0-3	.000	0-0	.000	0-0	.000	1	0	1	0.2	0	0	0	0	0	1	0	0.0
22	Deng Gak	1-0	12	12.0	0-0	.000	0-0	.000	0-1	.000	0	2	2	2.0	0	0	0	1	2	2	0	0.0
	Team										32	34	66					8				
	Total	17	3528		428-1027	.417	108-373	.290	251-322	.780	169	433	602	35.4	246	3	155	215	58	91	1215	71.5
	Opponents	17	3525		505-1104	.457	138-371	.372	179-245	.731	194	463	657	38.6	296	3	281	203	83	113	1327	78.1

TEAM STATISTICS	UM	OPP
SCORING	1215	1327
Points per game	71.5	78.1
Scoring margin	-6.6	-
FIELD GOALS-ATT	428-1027	505-1104
Field goal pct	.417	.457
3 POINT FG-ATT	108-373	138-371
3-point FG pct	.290	.372
3-pt FG made per game	6.4	8.1
FREE THROWS-ATT	251-322	179-245
Free throw pct	.780	.731
F-Throws made per game	14.8	10.5
REBOUNDS	602	657
Rebounds per game	35.4	38.6
Rebounding margin	-3.2	-
ASSISTS	155	281
Assists per game	9.1	16.5
TURNOVERS	215	203
Turnovers per game	12.6	11.9
Turnover margin	-0.7	-
Assist/turnover ratio	0.7	1.4
STEALS	91	113
Steals per game	5.4	6.6
BLOCKS	58	83
Blocks per game	3.4	4.9
ATTENDANCE	48410	103807
Home games-Avg/Game	8-6051	9-11534
Neutral site-Avg/Game	-	0-0

Score by Periods	1st	2nd	OT	OT2	OT3	Totals
Miami	549	620	28	6	12	1215
Opponents	629	660	27	6	5	1327

_	Date	Opponent		Score	Att.
*	11/05/19	#5 LOUISVILLE	L	74-87	7576
*	12/31/19	at Clemson	Wot	73-68	5549
*	01/04/20	#2 DUKE	L	62-95	7049
*	01/07/20	at #13/11 Louisville	L	58-74	14980
*	01/12/20	PITTSBURGH	W	66-58	6387
*	01/15/20	at NC State	L	63-80	15801
*	01/18/20	#9 FLORIDA STATE	Lot	79-83	6212
*	01/21/20	at #8 Duke	L	59-89	9314
*	01/25/20	at North Carolina	L	71-94	21125
*	01/28/20	VIRGINIA TECH	W	71-61	5197
*	02/02/20	at Pittsburgh	L	57-62	9759
*	02/05/20	NC STATE	L	72-83	5164
*	02/08/20	at #8 Florida State	L	81-99	11500
*	02/12/20	BOSTON COLLEGE	W	85-58	5465
*	02/15/20	WAKE FOREST	W	71-54	5360
*	02/19/20	at Virginia Tech	Wo3	102-95	8428
*	02/23/20	at Notre Dame	L	71-87	7351

^{* =} Conference game
= Charleston Classic (Charleston, S.C.)
+ = Big Ten/ACC Challenge (Champaign, Ill.)
& = Air Force Reserve Basketball Hall of Fame Invitational (Brooklyn, N.Y.)``



Miami Combined Team Statistics (as of Feb 23, 2020) All games

RECORD:	OVERALL	HOME	AWAY	NEUTRAL
ALL GAMES	14-13	8-4	4-7	2-2
CONFERENCE	6-11	4-4	2-7	0-0
NON-CONFERENCE	8-2	4-0	2-0	2-2

					Total		3-Poir	nt	F-Thro	W		Rebou	ınds									
##	Player	gp-gs	min	avg	fg-fga	fg%	3fg-fga	3fg%	ft-fta	ft%	off	def	tot	avg	pf	dq	а	to	blk	stl	pts	avg
00	Chris Lykes	23-22	695	30.2	121-283	.428	42-111	.378	66-80	.825	8	37	45	2.0	60	1	60	47	7	24	350	15.2
01	DJ Vasiljevic	27-27	922	34.1	124-297	.418	63-179	.352	53-60	.883	8	104	112	4.1	35	0	29	26	2	16	364	13.5
23	Kameron McGusty	24-19	710	29.6	116-261	.444	33-99	.333	48-65	.738	10	87	97	4.0	28	0	41	55	3	16	313	13.0
02	Isaiah Wong	27-9	535	19.8	67-155	.432	16-39	.410	58-71	.817	21	47	68	2.5	34	0	25	39	8	10	208	7.7
05	Harlond Beverly	27-5	562	20.8	77-186	.414	14-55	.255	39-51	.765	10	54	64	2.4	46	0	69	66	5	20	207	7.7
14	Rodney Miller	26-25	642	24.7	85-146	.582	0-1	.000	28-49	.571	52	101	153	5.9	60	0	10	20	20	14	198	7.6
21	Sam Waardenburg	26-23	741	28.5	57-129	.442	13-46	.283	36-53	.679	41	115	156	6.0	45	1	27	29	27	19	163	6.3
04	Keith Stone	14-5	297	21.2	23-66	.348	5-28	.179	18-24	.750	22	43	65	4.6	39	2	8	11	7	14	69	4.9
11	Anthony Walker	23-0	298	13.0	31-77	.403	3-19	.158	15-21	.714	23	29	52	2.3	31	0	5	14	16	13	80	3.5
22	Deng Gak	7-0	84	12.0	5-8	.625	0-0	.000	2-6	.333	4	10	14	2.0	7	0	1	2	4	4	12	1.7
15	Willie Herenton	11-0	28	2.5	3-7	.429	1-4	.250	2-2	1.000	0	2	2	0.2	2	0	1	2	0	3	9	0.8
13	Filippos Gkogkos	7-0	14	2.0	0-3	.000	0-0	.000	0-0	.000	1	2	3	0.4	1	0	0	0	0	1	0	0.0
	Team										46	52	98					12				
	Total	27	5528		709-1618	.438	190-581	.327	365-482	.757	246	683	929	34.4	388	4	276	323	99	154	1973	73.1
	Opponents	27	5525		774-1724	.449	210-600	.350	269-379	.710	318	723	1041	38.6	452	4	429	333	121	163	2027	75.1
TF	AM STATISTICS			UM	OF	PΡ			Date	0	ppone	ent							Scor	re		Att.
_	ORING		1	973	201			_	11/0E/10		LOU								74.0			7576

UM	OPP
1973	2027
73.1	75.1
-2.0	-
709-1618	774-1724
.438	.449
190-581	210-600
.327	.350
7.0	7.8
365-482	269-379
.757	.710
13.5	10.0
929	1041
34.4	38.6
-4.1	-
276	429
10.2	15.9
323	333
12.0	12.3
+0.4	-
0.9	1.3
154	163
5.7	6.0
99	121
3.7	4.5
68072	137485
12-5673	11-11195
-	4-3586
	1973 73.1 -2.0 709-1618 .438 190-581 .327 7.0 365-482 .757 13.5 929 34.4 -4.1 276 10.2 323 12.0 +0.4 0.9 154 5.7 99 3.7 68072

Score by Periods	1st	2nd	OT	OT2	OT3	Totals
Miami	908	1019	28	6	12	1973
Opponents	936	1053	27	6	5	2027

_	Date	Opponent		Score	Att.
*	11/05/19	#5 LOUISVILLE	L	74-87	7576
	11/08/19	FLORIDA ATLANTIC	W	74-60	5168
	11/12/19	at UCF	W	79-70	7514
	11/16/19	QUINNIPIAC	W	80-52	4882
#	11/21/19	vs Missouri State	W	74-70	2914
#	11/22/19	vs Florida	L	58-78	3245
#	11/24/19	vs UConn	L	55-80	3122
+	12/02/19	at Illinois	W	81-79	11819
	12/14/19	ALABAMA A&M	W	88-74	4649
&	12/17/19	vs Temple	W	78-77	5064
	12/21/19	COPPIN STATE	W	91-60	4963
*	12/31/19	at Clemson	Wot	73-68	5549
*	01/04/20	#2 DUKE	L	62-95	7049
*	01/07/20	at #13/11 Louisville	L	58-74	14980
*	01/12/20	PITTSBURGH	W	66-58	6387
*	01/15/20	at NC State	L	63-80	15801
*	01/18/20	#9 FLORIDA STATE	Lot	79-83	6212
*	01/21/20	at #8 Duke	L	59-89	9314
*	01/25/20	at North Carolina	L	71-94	21125
*	01/28/20	VIRGINIA TECH	W	71-61	5197
*	02/02/20	at Pittsburgh	L	57-62	9759
*	02/05/20	NC STATE	L	72-83	5164
*	02/08/20	at #8 Florida State	L	81-99	11500
*	02/12/20	BOSTON COLLEGE	W	85-58	5465
*	02/15/20	WAKE FOREST	W	71-54	5360
*	02/19/20	at Virginia Tech	Wo3	102-95	8428
*	02/23/20	at Notre Dame	L	71-87	7351

^{* =} Conference game

^{# =} Charleston Classic (Charleston, S.C.)
+ = Big Ten/ACC Challenge (Champaign, Ill.)
& = Air Force Reserve Basketball Hall of Fame Invitational (Brooklyn, N.Y.)``