

2018-19 @CANESWBB GAME NOTES

Miami Athletics Communications • 5821 San Amaro Drive • Coral Gables, FL 33146 • HurricaneSports.com Associate Director of Communications: Alex Schwartz • Email: alexschwartz@miami.edu • Phone: 609-802-3674/305-284-3249 Twitter: @CanesWBB | Instagram: @CanesWBB | Facebook: /CanesWBB

SHOT SWATTER

Emese Hof leads the ACC (through 1/15) with 2.3 blocks per game, tallying four-plus five times, with five in three outings.

CLOSING IN

Emese Hof currently has 991 points as a collegian, just nine (9) away from becoming the 27th Hurricane to amass 1,000.

STRONG STARTERS

All five of Miami's primary starters average at least 9.7 points and 25.9 minutes, while no one else is above 4.1 or 19.6.

DOUBLE-DIGIT W'S

Miami, Duke and Florida State are the only teams with 10plus ACC victories in six of the past eight years.

DOUBLE-DOUBLE DUO

Emese Hof and Beatrice Mompremier have combined for 18 double-doubles across 15 of Miami's 18 outings.

VICTORIES

The Hurricanes have recorded 20-plus wins in eight of the past nine seasons after doing so once in the prior 16 years.

SPREADING THE WEALTH

Five different Hurricanes have combined for a total of 17 20 20-point outings across 15 of Miami's 18 games so far.

FIRST PLACE

With a 54.8 field goal percentage (413-of-754), Emese Hof currently has the best career mark in program history, just ahead of Cordelia Fulmore (54.3 percent, 486-of-895).

CONSISTENT CANES

With a 194-83 record since the start of the 2010-11 season, .700 Miami's .700 winning percentage is the third-best of any team that has been in the ACC for that entire stretch.

2018-19 SCHEDULE

2010-13 GOTILL	<u> </u>
DATE OPPONENT TIN	ME/SCORE (TV) W, 91-67 (ACCNE)
Nov. 6 [25/24] at FIU	W, 94-43 (ESPN+)
NOV. 9 [25/24] STEPHEN F. AUSTIN&	W, 81-60 (ACCNE)
NOV. 11 [25/24] HARTFORD&	W, 75-62 (ACCNE)
NOV. 15 [24/24] 19/19 MARQUETTE&	W, 63-55 (ACCNE)
Nov. 18 [24/24] at Iowa State\$	L, 75-52 (CBSSN)
NOV. 23 [24/22] NEBRASKA#	W, 82-68 (ACCNE)
NOV. 25 [24/22] TEMPLE#	W, 73-61 (ACCNE)
Nov. 29 [21/20] at Purdue+	L, 74-63 (BTN Plus)
DEC. 2 [21/20] COLORADO	W, 73-58 (ACCNE)
DEC. 9 [25/23] NEW ORLEANS	W, 78-38 (ACCNE)
DEC. 16 [24/22] MD EASTERN SHORE	W, 71-53 (ACCNE)
Dec. 20 [24/23] vs. Vanderbilt@	W, 90-65 (FloSports)
Dec. 21 [24/23] vs. Alabama@	W, 101-74 (FloSports)
DEC. 28 [24/23] FLORIDA A&M%	W, 103-54 (ACCNE)
DEC. 30 [24/23] CENTRAL MICHIGAN%	L, 90-80 (ACCNE)
JAN. 3 [RV/RV] RV/25 VIRGINIA TECH*	
Jan. 6 [RV/RV] at Wake Forest*	W, 72-57 (ACCNE)
JAN. 10 [RV/23] CLEMSON*	L, 76-67 (ACCNE)
Jan. 17 [/RV] at Duke*	7 p.m. (ACCNE)
JAN. 20 [/RV] NORTH CAROLINA*	2:30 p.m. (RSN)
Jan. 23 at Syracuse* JAN. 27 BOSTON COLLEGE*	7 p.m. (ACCNE)
Jan. 31 at Florida State*	1 p.m. (ACCNE) 7 p.m. (ACCNE)
FEB. 3 VIRGINIA*	1 p.m. (ACCNE)
FEB. 7 NOTRE DAME*	7 p.m. (ACCNE)
Feb. 10 at Pittsburgh*	2 p.m. (ACCNE)
Feb. 17 at Louisville*	3 p.m. (ESPN2)
Feb. 21 at Virginia Tech*	7 p.m. (ACCNE)
FEB. 24 FLORIDA STATE*	12 p.m. (ESPN2/U)
FEB. 28 GEORGIA TECH*	7 p.m. (RSN)
March 3 at NC State*	2:30 p.m. (RSN)
March 6-10 ACC Tournament (Greensboro, N.C.)	TBD (multiple)
BOLD CAPS - home game, played at the Watsco Center in Co [#/#] - Miami's Associated Press Poll/USA TODAY Coaches Poll r	
* - ACC game	
Processon WAIT (Coral Gables Ela.)	

- & Preseason WNIT (Coral Gables, Fla.)
- \$ Preseason WNIT Championship (Ames, Iowa)
- # Miami Thanksgiving Classic (Coral Gables, Fla.)
- + ACC/Big Ten Challenge (Coral Gables, Fla.)
 @ Florida Sunshine Classic (Winter Park, Fla.)
- % Miami Holiday Classic (Coral Gables, Fla.) All times Eastern and subject to change

GAME 19 | JAN. 17, 2019 • 7 P.M. ET • DURHAM, N.C.



--/RV MIAMI HURRICANES (14-4, 2-1 ACC)

Head Coach: Katie Meier (Duke, 1989 [B.A.], 1990 [M.A.]) Record at UM: 266-167 (14th season), Career Record: 342-212 (18th season)

DUKE BLUE DEVILS (8-7, 0-3 ACC)

Head Coach: Joanne P. McCallie (Northwestern, 1987)

Record at DU: 310-87 (12th season), Career Record: 621-235 (27th season)

Miami, looking for its first road win over Duke, is 3-14 in the all-time series, with all three victories coming in the past seven meetings. In the most recent matchup, the Hurricanes logged a 51-48 home triumph on Dec. 31, 2017.

BROADCAST INFORMATION

ACC NETWORK EXTRA • Play-by-Play: Ryan Craig • Color: Debbie Taylor | https://es.pn/2VVvSlk WVUM 90.5 FM • Josh White | WVUM.org

NEWS & NOTES

MEIER AN ALL-TIME DUKE GREAT

A 2002 inductee into the Duke Hall of Honor, Katie Meier is one of the most accomplished Blue Devils ever and was Duke's inaugural ACC Legend in 2006. An ACC 50th Anniversary Team choice in 2003, Meier was the 1986 ACC Rookie of the Year, a 1990 First Team All-ACC pick and a four-time All-ACC Academic Team pick. The first Blue Devil to log a triple-double, she led Duke to its first postseason (1986) and NCAA Tournament (1987) berths.

CAMERON CONNECTION

Miami assistant coach Tia Jackson spent two seasons, 2005-06 and 2006-07, as an assistant coach at Duke. She aided the Blue Devils to a 63-6 (26-2 ACC) record, two Sweet 16 berths and a trip to the 2006 NCAA title game.

Mykea Gray has tallied double-digit points in seven of the past eight games and is averaging 16.5 points over that stretch, while shooting 41.4 percent from the floor and 32.6 percent from deep. In the prior eight contests, she did not log double figures once, averaging 5.5 points on 32.7 percent shooting, with a 23.1 percent clip from deep.

Sarah Mortensen tied the school record with eight made 3-pointers at FIU. She is the second Hurricane to hit eight shots from long range in a game, joining Riquna Williams, an eventual WNBA All-Star, who did so twice. Williams needed 14 attempts both times, while Mortensen, who had a career-high 24 points, made eight of her nine tries.

Beatrice Mompremier tallied career highs in points (24), rebounds (21) and field goals (10) against Marquette. She became the sixth Hurricane-ninth time-with 20 boards in a game and tied for fourth on Miami's single-game list. Mompremier set the Preseason WNIT rebounding record and had the most boards by an ACC player since NC State's Chelsea Nelson on 3/2/18. It was the first 20-20 game by a Hurricane since Tamara James on 11/22/02.

POSTSEASON PLAY

Miami has reached the postseason nine straight years, tripling the previous program record (2002-04) and well surpassing its total (six) from the prior 16 seasons. Additionally, the Hurricanes have made the NCAA Tournament seven times in the last eight years after making three appearances in the previous 17 seasons.

The Blue Devils, currently 8-7 (0-3 ACC), are led by redshirt junior guard Haley Gorecki's 17.0 points per game. Duke, picked No. 6/5 in the ACC preseason polling, finished 22-8 (11-5 ACC) and reached the Sweet 16 last year.

ED STARTERS PROJECT

LAURA CORNELIUS 5-8 | G | RJr. Groningen, Netherlands



CAREER HIGHS Points: 26 Rebounds: 9 Assists: 8

Steals: 6 Blocks: 1 Minutes: 36

MYKEA GRAY 5-4 | G | So. Upper Marlboro, Md.

CAREER HIGHS Points: 27 Rebounds: 7

Steals: 4 Blocks: 0 Minutes: 37

KELSEY MARSHALL 5-9 | G | So. Davie, Fla.

CAREER HIGHS Points: 19 Rebounds: 8

Assists: 6

Assists: 6 **CAREER HIGHS**

Steals: 4 Blocks: 2 Minutes: 34

EMESE HOF 6-3 | F/C | Sr. Utrecht, Netherlands

Points: 26 Rebounds: 15 Assists: 6

Steals: 4 Blocks: 5 Minutes: 36

KHAILA PRATHER 6-1 | F | RSr. Upper Marlboro, Md.



CAREER HIGHS Points: 8 Rebounds: 10 Assists: 2

Steals: 3 Blocks: 3 Minutes: 27

ROSTER BREAKDOWN

NUMERICAL ROSTER							
NO.	NAME	POS	HT	CL	HOMETOWN / LAST SCHOOL		
1	Laura Cornelius	G	5-8	RJr.	Groningen, Netherlands / Caland Lyceum		
3	Endia Banks	G	5-9	So.	Duluth, Ga. / Duluth		
4	Jacaira Allen*	G	5-10	RSo.	Pompano Beach, Fla. / Mississippi State / Dillard		
5	Mykea Gray	G	5-4	So.	Upper Marlboro, Md. / National Christian Academy		
12	Sarah Mortensen	G/F	6-1	Jr.	Copenhagen, Denmark / Long Island Luthern (N.Y.)		
13	Taylor Mason	G	5-9	So.	Decatur, Ga. / Norcross		
15	Jamir Huston	F	6-0	Fr.	Cleveland, Ohio / John Hay		
20	Kelsey Marshall	G	5-9	So.	Davie, Fla. / Miami Country Day School		
21	Emese Hof	F/C	6-3	Sr.	Utrecht, Netherlands / Caland Lyceum		
23	Rebecca Ripley	G/F	6-0	RFr.	Stratham, N.H. / New Hampton School		
25	Khaila Prather	F	6-1	RSr.	Upper Marlboro, Md. / Riverdale Baptist		
32	Beatrice Mompremier	F	6-4	RJr.	Miami, Fla. / Baylor / Miami Senior		
33	Destiny Harden*	F	6-0	So.	Chicago, III. / West Virginia / Morgan Park		

ALPHABETICAL ROSTER						
NO.	NAME	POS	HT	CL	HOMETOWN / LAST SCHOOL	
4	Jacaira Allen*	G	5-10	RSo.	Pompano Beach, Fla. / Mississippi State / Dillard	
3	Endia Banks	G	5-9	So.	Duluth, Ga. / Duluth	
1	Laura Cornelius	G	5-8	RJr.	Groningen, Netherlands / Caland Lycecum	
5	Mykea Gray	G	5-4	So.	Upper Marlboro, Md. / National Christian Academy	
33	Destiny Harden*	F	6-0	So.	Chicago, III. / West Virginia / Morgan Park	
21	Emese Hof	F/C	6-3	Sr.	Utrecht, Netherlands / Caland Lyceum	
15	Jamir Huston	F	6-0	Fr.	Cleveland, Ohio / John Hay	
20	Kelsey Marshall	G	5-9	So.	Davie, Fla. / Miami Country Day School	
13	Taylor Mason	G	5-9	So.	Decatur, Ga. / Norcross	
32	Beatrice Mompremier	F	6-4	RJr.	Miami. Fla. / Baylor / Miami Senior	

Copenhagen, Denmark / Long Island Luthern (N.Y.)

Upper Marlboro, Md. / Riverdale Baptist

Stratham, N.H. / New Hampton School

COACHES & STAFF

25

23

Head Coach: Katie Meier (Duke '89 [B.A] & '90 [M.A.], 14th season) Assistant Coach: Octavia Blue (Miami '98, seventh season) Assistant Coach: Tia Jackson (Iowa '95, fourth season)

Assistant Coach: Fitzroy Anthony (Palm Beach Atlantic '08, fourth season))

Director of Basketball Operations & Special Projects: Margie Gill (Florida '03, fifth season)

G/F

Director of Basketball Operations / Coordinator of Recruiting: Lonnette Hall (Cal State Northridge '94, 12th season)
Associate Director of Video Coaching Operations & Creative Content: Michael Whalen (Ohio State '16, third season)

6-1

6-1

6-0

Assistant Video Coordinator / Analytics: Jay Carroll (North Carolina '16, second season)

Coordinator of Program & Player Development: Sakellie Daniels (Charlotte '06, second season)

Athletic Trainer: Natalie Fontela (Miami '13, fourth season)

Strength & Conditioning Coach: Brandi Walker (Towson '08, first season)

RETURNEES (10)

Sarah Mortensen

Khaila Prather

Rebecca Ripley

No. 1 Laura Cornelius No. 3 Endia Banks No. 5 Mykea Gray No. 12 Sarah Mortensen No. 13 Taylor Mason No. 20 Kelsey Marshall

No. 21 Emese Hof No. 23 Rebecca Ripley No. 25 Khaila Prather

No. 32

Beatrice Mompremier

FRESHMEN (2)

No. 15 Jamir Huston

RSr.

RFr

Rebecca Ripley (redshirt) No. 23

SOPHOMORES (6)

No. 3 Endia Banks No. 5 Mykea Gray

No. 4 Jacaira Allen (redshirt & redshirting as transfer)

Taylor Mason No. 13 Kelsey Marshall

Destiny Harden (redshirting as a transfer)

JUNIORS (3)

Laura Cornelius (redshirt) No. 1 No. 12 Sarah Mortensen

Beatrice Mompremier (redshirt) No. 32

SENIORS (2)

No. 21 Fmese Hof Khaila Prather (redshirt)

GEOGRAPHIC **BREAKDOWN**

FLORIDA (3)

No. 4 Jacaira Allen No. 20 Kelsey Marshall No. 32 Beatrice Mompremier

GEORGIA (2)

No. 3 Endia Banks No. 13 Taylor Mason

MARYLAND (2)

Mykea Gray No. 25 Khaila Prather

NETHERLANDS (2)

Laura Cornelius No. 21 Emese Hof

DENMARK (1)

No. 12 Sarah Mortensen

ILLINOIS (1)

No. 33 Destiny Harden

NEW HAMPSHIRE (1)

No. 23 Rebecca Ripley

OHIO (1)

No. 15 Jamir Huston

NEWCOMERS (3)

Jacaira Allen (redshirt & redshirting as transfer) No. 4

No. 33 Destiny Harden (redshirting as a transfer)

Jamir Huston

No. 15

HC

No. 3

No. 4

PRONUNCIATION GUIDE

No. 15 **Jamir Huston**: Juh-MEER HUE-Stin (last name like the city) Katie **Meier**: MY-Urr

No. 21 Emese Hof: Uh-MASE-Uh HOFF No. 25 Khaila Prather: KAY-Luh PRAY-Thur

No. 32 **Beatrice Mompremier:** BEE-Uh-Triss MOM-Prih-Meer

Jacaira Allen: Juh-KYE-Ruh Mykea Gray: My-KEY-Uh

Endia Banks: IN-Dee-Uh (like the country)

^{*} Sitting out the 2018-19 season in accordance with NCAA transfer rules

PLAYER SPOTLIGHTS



#1 LAURA CORNELIUS RJr. • G • 5-8 Groningen, Netherlands

	GP-GS	PPG	RPG	APG	MPG
2018-19	18-18	10.8	2.9	4.0	29.4
CAREER	82-24	7.7	2.7	3.0	25.2



#3 ENDIA BANKS So. • G • 5-9 Duluth, Ga.

	GP-GS	PPG	RPG	APG	MPG
2018-19	18-0	3.7	3.0	2.4	19.6
CAREER	50-32	6.3	3.9	2.6	24.0



#4 JACAIRA ALLEN RSo. • G • 5-10 Pompano Beach, Fla.

	GP-GS	PPG	RPG	APG	MPG
2018-19	-	-	-	-	-
CAREER	20-0	2.7	0.9	0.5	5.6



#5 MYKEA GRAY So. • G • 5-4 Upper Marlboro, Md.

	GP-GS	PPG	RPG	APG	MPG
2018-19	18-18	12.0	2.1	2.7	25.9
CAREER	50-50	11.8	1.8	2.5	25.9



#12 SARAH MORTENSEN

Jr. • G/F • 6-1

Copenhagen, Denmark

	GP-GS	PPG	RPG	APG	MPG
2018-19	18-1	4.1	2.2	0.7	13.0
CAREER	74-6	3.2	2.0	0.4	10.8



#13 TAYLOR MASON So. • G • 5-9 Decatur, Ga.

	GP-GS	PPG	RPG	APG	MPG
2018-19	18-0	3.8	2.4	1.5	18.7
CAREER	50-0	2.9	1.8	1.0	14.7



#15 JAMIR HUSTON
Fr. • F • 6-0
Cleveland, Ohio

	GP-GS	PPG	RPG	APG	MPG
2018-19	17-0	2.4	2.4	0.5	9.5
CAREER	17-0	2.4	2.4	0.5	9.5



#20 KELSEY MARSHALL So. • G • 5-9 Davie, Fla.

	GP-GS	PPG	RPG	APG	MPG
2018-19	18-18	9.7	2.8	2.3	25.9
CAREER	49-18	8.6	2.4	1.6	21.7



#21 EMESE HOF Sr. • F/C • 6-3 Utrecht, Netherlands

	GP-GS	PPG	RPG	APG	MPG
2018-19	18-18	13.6	8.5	1.7	26.6
CAREER	111-58	8.9	5.6	1.0	20.4



#23 REBECCA RIPLEY

RFr. • G/F • 6-0

Stratham, N.H.

	GP-GS	PPG	RPG	APG	MPG
2018-19	11-0	1.3	0.5	0.1	4.2
CAREER	11-0	1.3	0.5	0.1	4.2



#25 KHAILA PRATHER

RSr. • F • 6-1

Upper Marlboro, Md.

	GP-GS	PPG	RPG	APG	MPG
2018-19	5-1	3.8	2.6	0.6	14.2
CAREER	98-3	1.8	2.8	0.2	10.6



#32 BEATRICE MOMPREMIER
RJr. • F • 6-4
Miami, Fla.

	GP-GS	PPG	RPG	APG	MPG
2018-19	17-16	16.2	11.6	1.2	27.0
CAREER	87-52	9.4	7.3	0.7	17.1



#33 DESTINY HARDEN
So. • F • 6-0
Chicago, III.

	GP-GS	PPG	RPG	APG	MPG
2018-19	-	-	-	-	-
CAREER	35-0	2.5	1.5	0.3	8.2



HAS MADE THE POSTSEASON NINE YEARS IN A ROW

THE HURRICANES
HAVE REACHED THE
NCAA TOURNAMENT
SEVEN TIMES IN THE LAST EIGHT YEARS

MIAMI

HAS RECORDED **20-PLUS VICTORIES**

THE HURRICANES

HAVE POSTED A

126-27 HOME RECORD (.824) SINCE THE START OF THE 2010-11 SEASON

M14M1

HAD AN ALUM IN THE

2015 WNBA ALL-STAR GAME (RIQUNA WILLIAMS), 2015 WNBA FINALS (SHENISE JOHNSON) AND THE 2017 WNBA FINALS (RIDUNA WILLIAMS)

WON 2013 USA BASKETBALL NATIONAL

COACH OF THE YEAR,

2010-11 AP NATIONAL COACH OF THE YEAR 2010-11 ACC COACH OF THE YEAR



UPCOMING CAREER MILESTONES

Laura Cornelius is one start away from 25 and six assists from 250 . . . Mykea Gray is 11 points away from 600 . . . Emese Hof is nine points away from 1,000 . . . Kelsey Marshall is one game played away from 50 . . . Taylor Mason is three points away from 150 and 15 minutes from 750 . . . Beatrice Mompremier is two steals away from 50 and nine minutes from 1,500 . . . Sarah Mortensen is one game played away from 75.

STARTING LINEUPS

The Hurricanes have used three starting fives thus far in 2018-19.

- ~ Cornelius/Gray/Hof/Marshall/Mompremier: 13-3 (most recent: 1/6/19)
- ~ Cornelius/Gray/Hof/Marshall/Mortensen: 1-0 (most recent: 12/16/18)
- ~ Cornelius/Gray/Hof/Marshall/Prather: 0-1 (most recent: 1/10/19)

JUST KEEP DANCING

The Hurricanes are one of just 21 teams in the nation to reach the NCAA Tournament each of the last four seasons. Additionally, 2015-18 marked the first time in school history a Miami basketball team, regardless of gender, made the NCAA Tournament four straight years. Redshirt senior Khaila Prather, who sat out last year due to injury, is looking to become the first Miami basketball player to be on five NCAA Tournament rosters.

ALL IN THE FAMILY

Four Hurricanes have older brothers who play(ed) college basketball. Kelsey Marshall's brother, Khyle, was a three-year starter at Butler and made the 2011 NCAA title game. Taylor Mason's brother, Nate, was a First Team All-Big Ten pick at Minnesota in 2016-17. Beatrice Mompremier's brother, Wadly, played at Ohio for three years and at Arkansas-Little Rock for one. Sarah Mortensen's brother, Daniel, was a CoSIDA Academic All-District pick as a junior at Barry last season and played his freshman year at Wright State. Both of Mortensen's parents also played basketball growing up. In addition, four other Miami players have direct relatives who play(ed) basketball. Jacaira Allen's sister, Alicia Mardis, is on the team at Arkansas Tech after spending two years at Kilgore College. Emese Hof's parents both played and her sister, Roos, is a professional player in the Netherlands. Khaila Prather's father, Craig, was a teammate of David Robinson at Navy and was on the 1986-87 team that went 30-5. Rebecca Ripley's mother, Jen, played at UMass Dartmouth. Eight of Miami's 13 players have a sibling and/or parent who play(ed) in college and/or professionally.

"BEA" AWARE

Beatrice Mompremier was one of four players—the lone transfer—named to both the ACC Coaches' and Blue Ribbon Panel's ACC Newcomer Watch List in October. Since the honor started in 2010-11, Mompremier is the first Hurricane to garner the reocognition. The redshirt junior was also one of 11 ACC players picked to the Citizen Naismtih Trophy Watch List.

FAMILIAR WITH FIBA

Four Hurricanes—Laura Cornelius, Emese Hof, Beatrice Mompremier and Sarah Mortensen—have represented their home nations at the youth level in FIBA continental and/or world championships. Cornelius and Hof have also played for the Netherlands' senior national team. Additionally, Katie Meier has served as a head coach for the United States at the youth level, guiding the U19 team to the 2013 FIBA world title in Lithuania.

MAYOR JAMES

Miami's all-time leading scorer, Tamara James, was elected as the mayor of Dania Beach, Fla., on Nov. 6, 2016. A three-time conference scoring champion and four-time all-conference pick, James scored 2,406 points from 2002-06. The UMSHoF member and ACC Legend was a 2006 WBNS Second Team All-American and went eighth in the 2006 WNBA Draft.

RECORDS VS. 2018-19 OPPONENTS

OPPONENT	REC.	STREAK	LAST MEETING
FIU	36-22	W4	11/10/17, W, 77-69, home
Stephen F. Austin	0-1	L1	1/5/90, L, 69-62, neutral
Hartford	1-1	W1	12/10/05, W, 82-62, home
Marquette	n/a		
Iowa State	n/a		
Nebraska	0-3	L3	11/17/10, L, 99-85, away
Temple	3-1	W3	1/2/00, W, 64-44, home
Purdue	2-3	W1	12/19/91, W, 65-63, home
Colorado	0-1	L1	11/18/17, L, 67-61, away
New Orleans	1-0	W1	11/26/84, W, 77-57, neutral
MD Eastern Shore	2-0	W2	11/27/04, W, 88-64, neutral
Vanderbilt	1-1	W1	12/29/03, W, 79-57, home
Alabama	0-2	L2	12/29/96, L, 73-43, home
Florida A&M	12-9	W4	12/29/14, W, 83-47, home
Central Michigan	n/a		
Virginia Tech	20-6	W14	2/25/18, W, 76-46, home
Wake Forest	11-9	W1	3/1/18, W, 68-60, neutral (ACCT)
Clemson	11-6	W4	1/14/18, W, 72-60, away
Duke	3-14	W1	12/31/17, W, 51-48, home
North Carolina	9-13	W3	2/4/18, W, 92-72, away
Syracuse	19-9	W1	1/18/18, W, 72-60, home
Boston College	27-17	W4	1/21/18, W, 65-43, away
Florida State	14-44	L3	3/2/18, L, 73-69, neutral (ACCT)
Virginia	9-9	W2	2/18/18, W, 77-62, away
Notre Dame	4-19	L5	1/4/18, L, 83-76, away
Pittsburgh	21-9	W4	2/15/18, W, 82-58, home
Louisville	1-4	L4	1/25/18, L, 84-74, home
Georgia Tech	15-14	L1	2/22/18, L, 70-51, away
NC State	11-10	W3	2/8/18, W, 52-48, home
All information is as	of the start of	the 2018-19 se	eason

All information is as of the start of the 2018-19 season

MEIER AT MIAMI

One of two coaches with over 250 wins at Miami, Katie Meier has led the team to a 216-97 (.690) mark since 2009-10, including 194-83 (.700) since 2010-11. Her 10 postseason appearances in 13 full seasons with the Hurricanes are just one fewer than the program's six other coaches combined for in 33 years.

HOME IN THE HALL

Katie Meier was a part of the University of Miami Sports Hall of Fame's Class of 2017. The fourth Miami basketball coach, male or female, to be in inducted, Meier was joined by Ryan Braun, Jeremy Shockey and six others in the class. She is one of five female coaches in the UMSHoF, three of whom are still at Miami. Most recently, Chanivia Broussard (2000-04) became the 10th ex-Miami women's basketball player to make the UMSHoF, as one of nine Class of 2018 honorees, alongside Frank Gore, Devin Hester, John Salmons and five others.

MEIER'S PROCANES

Twenty of Katie Meier's players at Miami have played professionally: Diane Barnes, Maria Brown, Charmaine Clark, LaToya Drake, Keyona Hayes, Tamara James, Shenise Johnson, Suriya McGuire, Adrienne Motley, Laura Quevedo, Maurita Reid, Necole Sterling, Morgan Stroman, Renee Taylor, Jessica Thomas, Carla Williams, Jassany Williams, Riquna Williams, Shawnice Wilson and Stefanie Yderstrom. Three have played in WNBA regular season games, while a fourth was drafted and three others signed WNBA contracts.

ONE OF THREE

Miami, Notre Dame and Louisville are the lone teams in the ACC picked in the top five of the conference's preseason poll by the Blue Ribbon Panel and/or ACC Coaches in each of the past three years (2016-18).

GREAT EXPECTATIONS

Miami earned preseason top-25 rankings from four major outlets, checking in at No. 22 according to Athlon, No. 24 in the USA TODAY Coaches Poll, No. 25 in the Associated Press Poll and No. 25 per Lindy's.

THREE YEARS TO REMEMBER

During the 2015-16, 2016-17 and 2017-18 seasons, the Miami men's and women's basketball teams combined to go 139-59, good for a .702 winning percentage. The only better three-year span from a wins perspective between the two programs was 2010-13, when they combined to go 145-57 (.718). The stretch from 2015-18, which included a combined program record of 51 wins in 2015-16, also marked the first time in school history both teams made the NCAA Tournament in three consecutive years.

SWEDISH SUCCESS

In 2017-18, their first season as professionals, former Miami standout guards Adrienne Motley and Jessica Thomas teamed up to win a title with Luleå Basket in Sweden's top division, Basketligan dam. Motley and Thomas, who graduated together in 2018, combined for 3,125 collegiate points across their four overlapping seasons. Motley, a three-time All-ACC honoree, is now with RC Celta de Vigo in Spain, while Thomas, an All-ACC pick as a senior, now plays for Olympiacos BC in Greece.

WATSCO CENTER

After 13-plus years as the BankUnited Center, Miami's on-campus arena was renamed the Watsco Center prior to the 2016-17 season. Watsco. Inc., based in Miami, is traded on the NYSE and is the largest distributor of air conditioning, heating and refrigeration products with annual sales of over \$4 billion, 5,000 employees and nearly 600 locations in North America. Watsco has provided funding to Miami since the 1990s through its "Watsco's Kids" program, giving children in the community free access to performance arts, sports and other events at UM.

FACILITY UPGRADES

The Miami basketball facility has undergone a multimillion-dollar renovation over the past two-plus years. The project featured upgrades to the locker rooms, student-athlete lounges, office spaces, weight room, practice facility hallways and concourse. The coaches' offices and hallways of the facility now showcase highlights from great moments in program history, plus photos of select stars from both teams. Also on display are large-scale images of UM's ProCanes, as well as the newest Miami adidas gear. The players' lounge has a gaming center with couches and televisions. The walls of the practice facility show photos of celebrity Canes fans throwing up the U. Student-athletes have custom lockers and the sound system in the locker room, film room, lounges and coaches' offices were upgraded, too. The concourse features a variety of changes and new displays.

HERE TO STAY

On April 10, 2017, Miami Director of Athletics Blake James announced a three-year contract extension for Katie Meier through the 2023-24 season. In conjunction with her prior contract extension—released on Oct. 13, 2014—Meier announced plans to donate \$75,000 back to the school to go toward women's athletics, as well as challenged others to also donate.

PRESEASON POLL

The Hurricanes will play five games this Miami tied for sixth in the ACC last year against teams in the preseason Associated Press Poll. Below is the full poll, in which Miami placed No. 25, with the Hurricanes' 2018-19 opponents listed in bold.

1.	Notre Dame
2.	Connecticut
3.	Oregon
4.	Baylor
5.	Louisville
6.	Mississippi State
7.	Stanford
8.	Oregon State
9.	Maryland
10.	South Carolina
11.	Tennessee
12.	Texas
13.	lowa
14.	Georgia
15.	DePaul
16.	Missouri
17.	NC State
18.	Syracuse
19.	Marquette
20.	Texas A&M
21.	Duke
22.	USF
23.	Arizona State
24.	California
25.	Miami

Miami has also has six games against teams that received votes in the preseason Associated Press Poll: Central Michigan, Florida State (twice), Virginia Tech (twice) and Virginia.

TWO OF A KIND

A pair of ACC schools, Miami and Notre Dame, are the only programs to defeat each of the two top scorers in women's college basketball history, Kelsey Plum (Washington, 2013-17) and Kelsey Mitchell (Ohio State, 2014-18). The Hurricanes upset Plum's Washington team, 86-80, on March 20, 2015, in the first round of the NCAA Tournament in Iowa City, Iowa. Two seasons later, Miami defeated Mitchell's Ohio State team, 94-89, in overtime on Dec. 1, 2016 in the ACC/Big Ten Challenge in Columbus, Ohio.

ACC STANDINGS

season. It marked the eighth straight year the Hurricanes ended top-eight in the standings and went at least .500 in ACC play and. It was also the sixth time in the last eight seasons Katie Meier led Miami to 10-plus ACC wins.

1.	Louisville	15-1
2.	Notre Dame	15-1
3.	Florida State	12-4
4.	Duke	11-5
5.	NC State	11-5
6.	Miami	10-6
7.	Virginia	10-6
8.	Syracuse	10-6
9.	Virginia Tech	6-10
10.	Georgia Tech	6-10
11.	Wake Forest	5-11
12.	North Carolina	4-12
13.	Boston College	2-14
14.	Pittsburgh	2-14
15.	Clemson	1-15

ACC POLL

Miami was picked to finish fifth in the ACC this year by the ACC Coaches and sixth by the Blue Ribbon Panel. It marked the third straight year the Hurricanes were picked top-five by at least one of the two groups and the third time in four years they made the top six on both lists. Below are the preseason polls from both outlets, with the number of points and first place votes received.

#	COACH	BRP
1.	ND (225, 15)	ND (927, 59)
2.	UL (210)	UL (870, 3)
3.	SU (178)	SU (730)
4.	ST (165)	ST (671)
5.	UM (160)	DU (652)
6.	DU (141)	UM (577)
7.	NC (127)	FS (572)
8.	FS (124)	NC (462)
9.	GT (112)	VA (450)
10.	VT (108)	GT (432)
11.	VA (95)	VT (424)
12.	WF (57)	WF (269)
13.	UP (41)	UP (157)
14.	CU (32)	BC (126)
15.	BC (25)	CU (121)

MIAMI CAREER SHOOTING PERCENTAGE LISTS

- 1. Emese Hof (2015-pres.), 413-of-754, 54.8%
- 2. Cordelia Fulmore (1983-85), 486-of-895, 54.3%
- 3. Erykah Davenport (2014-18), 380-of-721, 52.7%
- 4. Kym Hope (1995-99), 362-of-691, 52.6%
- 5. Frances Savage (1988-92), 830-of-1,590, 52.1%
- FIELD GOAL PERCENTAGE (min. 500 FGA) 3-POINT PERCENTAGE (min. 100 3PA)
 - 1. Laura Cornelius (2015-pres.), 125-of-304, 41.1%
 - 2. Elaine Harlow (1987-90), 92-of-243, 37.9%
 - 3. Frances Savage (1988-92), 43-of-114, 37.7%
 - 4. Maria Rivera (1984-88), 66-of-177, 37.3%
 - 5. Holly Rilinger (1992-93), 52-of-140, 37.1%

MIAMI CAREER BLOCKS LIST

- 1. Sylvia Wilson (1979-82), 198
- 2. Kym Hope (1995-99), 164
- 3. Emese Hof (2015-pres.), 154
- 4. Jassany Williams (2013-15), 133
- 5. Chanivia Broussard (2000-04), 132
- 6. Sylvia Bullock (2008-12), 120

QUICK FACTS

UNIVERSITY INFORMATION	
Location	Coral Gables, Fla.
Enrollment	17,348
Founded	1925
Nickname	Hurricanes
Colors	Orange (PMS 1665), Green (PMS 3435) and White
President	Dr. Julio Frenk
Director of Athletics	Blake James
Faculty Athletics Representative	Dr. Marvin Dawkins
Conference	Atlantic Coast Conference
Arena / Capacity	Watsco Center / 7,972
Ticket Office Phone	1-800-GO-CANES
Press Row Phone	305 - 284-2111
Website	HurricaneSports.com
Mailing Address	5821 San Amaro Drive, Coral Gables, FL 33146
COACHING STAFF	
Head Coach	Katie Meier (Duke, 1989 [B.A.], 1990 [M.A.])
Record at Miami	266-167 (14th season)
Career Record	342-212 (18th season)

Assistant Coach Fitzrov Anthony (Palm Beach Atlantic '08, fourth season) Director of Ops / Coord. of Recruiting Lonnette Hall (Cal State Northridge '94, 12th season) **Director of Ops & Special Projects** Margie Gill (Florida '03, fifth season)

Assistant Coach **Assistant Coach** Octavia Blue (Miami '98, seventh season)

Tia Jackson (Iowa '95, fourth season)

Assoc. Director of Video Coaching Ops & Creative Content Michael Whalen (Ohio State '16, third season) Assistant Video Coordinator / Analytics Jay Carroll (North Carolina '16, second season Coord. of Program & Player Development Sakellie Daniels (Charlotte '06, second season) Athletic Trainer Natalie Fontela (Miami '13, fourth season) Strength & Conditioning Coach Brandi Walker (Towson '08, first season)

PROGRAM INFORMATION

First Year of Basketball				1972-73
All-Time Record			772-54	41 (.588)
All-Time ACC Record			105-11	10 (.488)
NCAA Tournament Apps. 13 (198	39, '92, '93,	'98, 2003, '04, '11, "	12, '13, '15, '16,	'17, '18)
Last NCAA Tournament Opponent		Quinnipiac, 2018	(L, 86-72, First	t Round)
WNIT Appearances		Six (1990	, '99, 2002, '06,	'10, '14)
Last WNIT Opponent		Stetson, 2014	1 (L, 70-63, First	t Round)
2017-18 Overall Record Home / Away / Neutral ACC Record / Finish Letter Winners Returning / Lost Starters Returning / Lost Newcomers		2 (21-11 5-4 / 3-2 0-6 / T-6th 8 / 5 3 / 2 transfer)
RETURNING STARTERS CL	POS	PPG	RPG	APG

KETUKNING STAKTERS	CL	PU3	PPG	RPG	APG
Endia Banks	So.	G	7.7	4.4	2.7
Mykea Gray	So.	G	11.7	1.6	2.3
Emese Hof	Sr.	F/C	9.0	5.4	1.0
KEY LOSSES (5.0+ PPG)		POS	PPG	RPG	APG
Shaneese Bailey (graduation)		G/F	7.4	3.5	1.0
Erykah Davenport (graduation)		F/C	12.5	8.6	1.0
Keyanna Harris (graduation)		F	6.9	4.5	2.5
RETURNING NUMBERS		AVG/NU	M	PCT	
Points		40.7		.572	
Rebounds (includes team rebound	ds)	20.4		.518	
Assists		8.2		.592	
Blocks		1.5		.445	
Steals		4.7		.484	
Starts		94 of 160		.588	
NEWCOMERS		POS	HT	CL	
Destiny Harden (redshirting as a t	ransfer)	F	6-0	So.	
Jamir Huston		F	6-0	Fr.	
Beatrice Mompremier (redshirted in	ast year)	F	6-4	Jr.	

NINE STRAIGHT POSTSEASON BERTHS

Miami has now made the postseason in each of the last nine years, tripling the program's prior top streak of three, which was set from 2002 to 2004.

2009-10: WNIT Finals (22-14, 4-10 ACC)

2010-11: NCAA Tournament Second Round (28-5, 12-2 ACC)

2011-12: NCAA Tournament Second Round (26-6, 14-2 ACC)

2012-13: NCAA Tournament First Round (21-11, 11-7 ACC)

2013-14: WNIT First Round (16-15, 8-8 ACC)

2014-15: NCAA Tournament Second Round (20-13, 8-8 ACC) 2015-16: NCAA Tournament First Round (24-9, 10-6 ACC) 2016-17: NCAA Tournament Second Round (24-9, 10-6 ACC) 2017-18: NCAA Tournament First Round (21-11, 10-6 ACC)

THE LAST TIME IT HAPPENED...

TEAM SCORING

Miami scored 100+ points 103 vs. Florida A&M (12/28/18) An opponent scored 100+ points 105 by [13/12] Florida State (1/11/18) Miami scored 90-99 points 90 vs. Vanderbilt (12/20/18) An opponent scored 90-99 points 90 by Central Michigan (12/30/18) Miami scored 80-89 points 82 vs. Nebraska (11/23/18) An opponent scored 80-89 points 84 by [4/4] Louisville (1/25/18)

MARGIN OF VICTORY

51 at FIU (11/6/18) Miami won by 50+ points An opponent won by 50+ points 58 by [1/1] Maryland (1/10/07) Miami won by 40-49 points 49 vs. Florida A&M (12/28/18) An opponent won by 40-49 points 40 by [5/5] Maryland (1/31/08) Miami won by 30-39 points 30 vs. Virginia Tech (2/25/18) An opponent won by 30-39 points 38 by [13/12] Florida State (1/11/18)

OVERTIME

Miami won in overtime 94-89 (OT) at [9/10] Ohio State (12/1/16) Miami lost in overtime 72-67 (OT) vs. Florida State (3/6/14)

RANKINGS

68-61 vs. [RV/25] Virginia Tech (1/3/19) Miami defeated a ranked opponent 73-69 vs. [11/11] Florida State (3/2/18) Miami lost to a ranked opponent 51-48 vs. [14/15] Duke (12/31/17) Miami defeated a top 11-15 opponent Miami lost to a top 11-15 opponent 73-69 vs. [11/11] Florida State (3/2/18) Miami defeated a top 6-10 opponent 56-54 vs. [8/12] Florida State (3/3/17) Miami lost to a top 6-10 opponent 63-59 at [9/8] Louisville (1/15/17) 78-63 vs. [4/4] Notre Dame (1/8/15) Miami defeated a top 5 opponent Miami lost to a top 5 opponent 84-74 vs. [4/4] Louisville (1/25/18)

POINTS

A UM player scored 40+ points 42 by Renee Taylor at Houston (12/19/05) An opponent scored 40+ points 43 by Monique Currie of Duke (2/19/06) A UM player scored 30-39 points 30 by Adrienne Motley vs. Washington (3/20/15) An opponent scored 30-39 points 31 by Paris Kea of North Carolina (2/4/18)

REBOUNDS

A UM player had 20+ rebounds 21 by Beatrice Mompremier vs. Marguette (11/15/18) An opponent had 20+ rebounds 22 by Crystal Langhorne of Maryland (2/17/05) A UM player had 15-19 rebounds 15 by Beatrice Mompremier at Wake Forest (1/9/18) An opponent 15-19 rebounds 17 by Maya Singleton of St. John's (12/3/17)

Assists

A UM player had 10+ assists 10 by Riguna Williams at Cornell (12/21/09) An opponent had 10+ assists 13 by Kennedy Leonard of Colorado (12/2/18)

A UM player had 5+ steals 6 by Laura Cornelius vs. Nebraska (11/23/18) An opponent had 5+ steals 7 by Kierra Fletcher of Georgia Tech (2/22/18)

BLOCKED SHOTS

5 by Emese Hof vs. Clemson (1/10/19) A UM player had 5+ blocks An opponent had 5+ blocks 6 by Brianna Turner of Notre Dame (2/14/16)

ATHLETICS COMMUNICATIONS

Associate Director of Communications (WBB Primary) Alex Schwartz Phone C: 609-802-3674 / O: 305-284-3249 alexschwartz@miami.edu **Email** Twitter @AlexJSchwartz Communications Assistant (WBB Co-Secondary) Ashleigh Young

Phone / Email C: 786-423-1320 / ashleigh.young@miami.edu Communications Assistant (WBB Co-Secondary)

Kevin Ivany Phone / Email C: 305-389-6612 / ksi9@miami.edu Twitter @CanesWBB | @MiamiHurricanes @CanesWBB | @Miami Hurricanes Instagram Facebook /CanesWBB | /MiamiHurricanes Coach Meier & Blake James Twitter @CoachKatieMeier | @CanesAllAccess



HEAD COACH KATIE MEIER

14TH SEASON | DUKE, 1989 (B.A.) | DUKE, 1990 (M.A.)

Hometown: Wheaton, III. | Head Coach: Charlotte, 2001-05 | Miami, 2005-pres.

MEIER'S CAREER

Assistant Coach

1993-94 **UNC** Asheville 1994-99 Tulane

Associate Head Coach 1999-2001 Tulane

Head Coach

2001-05 Charlotte 2005-pres. Miami

EDUCATION

Wheaton Central High School, 1985 Duke University, 1989 B.A. English (Literature) Duke University, 1990 M.A. English (Teaching English)

NCAA APPEARANCES

2003 - Charlotte - First Round

2011 - Miami - Second Round

2012 - Miami - Second Round

2013 - Miami - First Round

2015 - Miami - Second Round

2016 - Miami - First Round

2017 - Miami - Second Round

2018 - Miami - First Round

WNIT APPEARANCES

2004 - Charlotte - Second Round

2005 - Charlotte - First Round

2006 - Miami - Second Round

2010 - Miami - Finals

2014 - Miami - First Round

PLAYING CAREER

Wheaton Central High School, 1981-85 Duke University, 1985-90 BBC Mini-Flat Waregem (Belgium), 1990-93

MISCELLANEOUS

ACC Rookie of the Year, 1986 GTE Academic All-American, 1988 First Team All-ACC, 1990 Kodak/WBCA District All-American, 1990 Duke Hall of Honor Inductee, 2002 ACC 50th Anniversary Team, 2002 C-USA Coach of the Year, 2003 WBCA Region 4 Coach of the Year, 2003 ACC Legend, 2006 Wheaton Central HS HOF Inductee, 2009 ACC Coach of the Year, 2011 WBCA Region 2 Coach of the Year, 2011 AP National Coach of the Year, 2011 USA Basketball Coach of the Year, 2013 UM Sports HOF Inductee, 2017

Katie Meier completed her 13th season at the helm of the Hurricanes' women's basketball program in 2017-18. A well-known and respected figure in women's basketball with 17 years of head coaching experience, Meier has worked tirelessly to put her mark on Miami's program and to build a winning tradition.

In 2017-18, Meier guided her team to a ninth consecutive postseason, including a seventh trip to the NCAA Tournament in the last eight years and fourth straight trip to the NCAA Tournament for the first time ever. Miami also reached 20-plus wins for the eighth time in nine years and double-digit ACC victories for the sixth time in eight seasons, both program firsts.

Following the 2016-17 season, Meier was inducted into the University of Miami Sports Hall of Fame, becoming the fourth basketball coach, male or female, to garner the prestigious honor.

In January 2014, Meier was named a co-recipient of the 2013 USA Basketball National Coach of the Year award after leading the USA U19 team to a gold medal and perfect 9-0 record at the 2013 FIBA U19 World Championship.

All of her hard work was rewarded after the 2010-11 season when she was named the Associated Press National Coach of

the Year - sharing the award with Connecticut's Geno Auriemma and Stanford's Tara VanDerveer.

That season, Meier led the Hurricanes into the NCAA tournament for the first time since 2004 and their win over Gardner-Webb in the first round was the first tournament win for Miami since 1993. The Canes entered the 2010-11 season with high internal expectations, but were picked eighth in the Preseason ACC Poll after a season in which they were the No. 12 seed in the Atlantic Coast Conference Tournament.

However, the Hurricanes exceeded all of the outside expectations and, at one point, won 17 straight games. They were a perfect 20-0 inside the BankUnited Center and finished 12-2 in ACC play - earning their first regular season conference title since joining the league in 2004. As a reward, Meier was named the ACC Coach of the Year and later would be selected as the WBCA/RUSSELL ATHLETIC Region 2 Coach of the Year, as voted on by her peers.

Meier continued that success into the 2011-12 season, a year in which the Canes accomplished many firsts for the program.

Miami defeated Maryland - the eventual ACC Tournament champ - twice during the regular season, the first when the Terrapins were ranked fifth in the nation. It was the first time in program history that the Hurricanes had defeated a top-five

team. Later in the year, UM ascended to its highest ranking ever, also at No. 5.

The Hurricanes have proved to be formidable on the court in the BankUnited Center, as the 2011-12 season saw Miami go undefeated at home for the second consecutive season. Their 16-0 mark on the year pushed the Canes record home win streak to 40 straight games. Only Stanford ended the season with a longer active streak.

For her dedication to the University of Miami and the athletic department, Meier was signed to a two-year contract extension, securing the Wheaton, Ill., native through the 2017-18 season. Prior to the 2014-15 season, Meier received another extension, through the 2020-21 campaign, and donated \$75,000 back to the school to go towards women's athletics as well as challenged to community to contribute as well.

Meier earned another well-deserved extension after a 2016-17 season that included the Hurricanes hosting NCAA Tournament play for the first time since 1993. The new deal added three years to her contract, which now runs through the

Five people who have been assistants for Meier during her head coaching career have gone on to earn Division I head coaching positions: Lynn Bria (Stetson), Amanda Butler (Florida and Clemson), Darrick Gibbs (North Florida), Carolyn Kieger (Marquette) and Stephanie McCormick (Western Carolina). Additionally, 22 of Meier's players at Miami have gone on to play

professionally after their college careers.

Through the 2017-18 campaign, Meier has a career record of 321-208, including a 252-163 mark at Miami.

Hired April 19, 2005, Meier was appointed by then-Miami AD Paul Dee in front of national and local media, fans, alumni and support staff, signifying the beginning of a new era.

Following an unprecedented career as one of the greatest athletes to ever play in the Atlantic Coast Conference, Meier quickly established herself in the

MEIER'S CAREER RECORDS						
School	Years	Overall	Conf.			
Charlotte	2001-05	76-45	36-20			
Miami	2005-pres.	266-167	101-100			
Overall	18	342-212	137-120			

coaching ranks. Following an impressive four-year tenure as the head coach at Charlotte where she helped bring the 49er program into national prominence, Meier made it clear that her goal was to make Miami one of the premier women's basketball programs in the country.

Creating a Winning Program
In her first season, Meier wasted little time in making the first steps towards those goals. After receiving little attention in the ACC preseason polls, the Hurricanes posted an impressive overall record of 17-13. They fought through a conference that would send nine teams to the postseason, including three to the NCAA Final Four. Miami finished with a sixth-place, 6-8 record in ACC play en route to earning a berth into the second round of the 2006 Women's National Invitation Tournament.

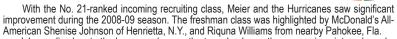
During the season, Miami posted wins over ranked teams such as No. 25 Mississippi, No. 21 Boston College and No. 25 Virginia Tech, and nearly knocked off then-No. 1 Duke in double overtime. The Hurricanes also recorded wins over two eventual conference champions in Hartford (America East) and Oakland (Mid-Continent). Under Meier's direction, in 2005-06, standout Tamara James produced one of the greatest seasons ever seen by a UM player, becoming the Miami's all-time leading scorer. James was selected with the eighth overall pick in the 2006 WNBA Draft by the Washington Mystics.

In Meier's second season in 2006-07, the Hurricanes got off to a strong start, winning seven of their first eight games-including a 79-70 win over Indiana to claim the UM Thanksgiving Tournament title. On Dec. 1, Meier picked up her 100th career victory as the Nurricanes defeated, leaken State, 77.50.

victory as the Hurricanes defeated Jackson State, 77-50.

Renee Taylor emerged as the ACC's leading scorer, upholding Miami's streak of producing the league's leading scorer in all three years it had been a member. The All-ACC Second Team selection a set school records in single-game scoring with 42 points at Houston. In addition, transfer Maurita Reid emerged as a defensive threat, tying the school record with 10 steals

versus Wake Forest and finishing among the ACC's leaders and NCAA's top 10 in steals per game. The 2007-08 season, Meier's third with the Hurricanes, saw Maurita Reid continue her rise among the ACC elite. The senior was nothing short of impressive shooting beyond the arc and picking opponent's pockets. She hit four or more 3-pointers on 10 different occasions and finished the season with 110 steals, good for second in the conference and fifth in the NCAA. The Queens, N.Y. native led the team in points (15.3 ppg) and rebounding (5.6 rpg) and was named to the All-ACC Defensive Team.



Johnson lived up to the hype, as she was the team leader on the season in points, rebounds, assists and steals. Under Meier's guidance, Johnson was named the ACC Rookie of the Week on three occasions and was named to the ACC All-Freshmen team as well as ACC Honorable Mention. The versatile guard/forward also led the U19 USA team to a gold medal finish in the 2009 World Championships in Bangkok, Thailand.

The 2009-10 season was one of the most successful in program history. Under Meier's vision, the Hurricanes advanced to the WNIT Championship game. Miami posted a 22-14 overall record the first 20-win campaign since the 2002-03 season and just the eighth all-time in history.

In her sophomore season, Johnson was joined by a healthy Riquna Williams and the duo racked up accolades throughout the season. Johnson was named first team All-ACC, while Williams garnered second-team honors. The tandem led Miami to a 5-1 WNIT record - the deepest postseason run in team history, with both earning all-tournament honors along the way.

Following the 2009-10 campaign, then-Miami AD Kirby Hocutt announced that Meier signed a

contract extension through 2015.

Miami's success proved to be immediate, as it earned a conference regular season title in 2010and returned to the NCAA Tournament for the first time in seven seasons.

Johnson and Williams turned out to be the All-America candidates that they were expected to become. In fact, Johnson was named to four different All-America squads and became the second player in program history to be named the conference player of the year (Frances Savage - BIG EAST - 1992). Johnson also garnered All-ACC Defensive Team honors for the second straight season and was named to the ACC All-Tournament Team. Williams, along with Johnson, was named First Team All-ACC and was the conference scoring leader, posting 21.7 points per game.

The duo combined for seven ACC Player of the Week accolades on the season as Williams

took home the award on four occasions. No other team in the league was recognized more than twice for the weekly honor.

Miami's success continued into the 2011-12 season. The Canes finished second in the conference standings with a record of 14-2 and were 26-6 overall. UM also defeated the eventual

conference tournament champion, Maryland, both times they played in the regular season.

Seniors Shenise Johnson and Riquna Williams continued to live up to the hype of being the nation's top backcourt duo as they were second and third in the league in scoring and each were again named First Team All-ACC. The accolade was the third straight honor for Johnson and the second for Williams. Johnson was also named to the All-ACC Defensive Team for the third consecutive season. Johnson earned a place on five different All-America teams, including the WBCA squad for the second straight year. Williams eanred AP All-America third team recognition in her final collegiate campaign as well.

Unfortunately, junior forward Morgan Stroman, a former McDonald's All-American who was a Third Team All-ACC pick in 2010-11 after posting a team-best 11 double-doubles, suffered a season-ending injury midway through the conference schedule. However, junior guard Stefanie Yderstrom stepped up and ended the season with more 3-pointers than any other player in the league and was rewarded with a Third Team All-ACC nod.

Miami once again advanced to the NCAA Tournament as a No. 3 seed. The Canes traveled to Spokane, Wash., and defeated the No. 14 seed, Idaho State in the first round, but fell to host Gonzaga in the second.

The Hurricanes went to a school record third straight NCAA Tournament in 2012-13, earning a No. 8 seed. Miami dropped its first round contest to ninth-seeded lowa, the host school, but picked up two top-10 wins during the season. Meier's Hurricanes defeated No. 6/7 Penn State and knocked off No. 5/4 Duke on senior day, marking the first win over a team in the top four of either poll in program history and the school's first win over the Blue Devils, who went 20-1 against ACC opponents that season, including winning the ACC Tournament. Stroman averaged 12.9 points and 8.8 rebounds, while Ydestrom posted 11.7 points per game, and both received First Team All-ACC honors.

After reaching the WNIT in 2014, Meier guided the Hurricanes back to the NCAA Tournament in 2015 and the 11th-seeded Hurricanes defeated No. 6 seed Washington in the first

round, before dropping their second round matchup against third-seeded lowa, the host school. The victory over the Huskies made Meier the first coach in program history to win an NCAA Tournament game in three different years.

Earlier in the 2014-15 season, Meier also led the Hurricanes to the program's first win over a team in the top four of the AP Poll. They defeated No. 4/4 Notre Dame, 78-63, the Fighting Irish's only loss in their first two years in the ACC. Sophomore guard Adrienne Motley went on to be named a consensus First Team All-ACC pick after averaging 16.9 points on 49.2 percent shooting. Meier also earned her 250th career win during the season.

In 2015-16, Meier led Miami to a 24-9 record to tie for the fifth-most wins in a season in program history. The Hurricanes defeated No. 14/10 Florida State, 74-56, to reach the ACC Tournament semifinals for the second time. Miami received a No. 5 seed the NCAA Tournament and made its fifth appearance in the field in the past six years.

The 2015-16 campaign also saw the Hurricanes beat both Duke and North Carolina in the same year for the first time. The victory at North Carolina was good for the 200th of Meier's tenure at Miami. Adrienne Motley was also tabbed as a consensus First Team All-ACC honoree for the second straight year, in addition to garnering WBCA All-America Team Honorable Mention recognition.

In 2016-17, Meier guided the Hurricanes to a second straight 24-9 record. In the quarterfinals of the ACC Tournament, Miami again defeated a Florida State team ranked in the top 10, downing the No. 8/12 Seminoles, 56-54, to earn back-to-back semifinal appearances for the first time. The Hurricanes beat four top-25 teams, defeating three ranked teams – two of which were in the top 10 - away from home for the first time in the ACC era. Miami earned a No. 4 seed in the NCAA Tournament, hosting the first two rounds of play, and reached the second round for the fourth time in seven years.

Adrienne Motley and Jessica Thomas were both Second Team All-ACC picks in 2016-17, with Motley becoming Miami's fifth WNBA Draft pick. In addition, Motley, Thomas and Keyona Hayes formed the second Miami teammate trio to all reach 1,000 points and each signed a WNBA contract, the first time three Hurricanes in the same class did so.

Despite losing so many talented players to graduation and others to injury, Meier led the Hurricanes to a 21-11 finish in 2017-18 and surpassed 250 wins in her tenure with the program. Erykah Davenport, a Second Team All-ACC honoree, and Keyanna Harris became the first Miami seniors to make four straight NCAA Tournaments. Miami had two freshman all-league honorees for the first time since 1992-93 in the BIG EAST, as Mykea Gray and Kelsey Marshall both made the cut. The Hurricanes upended three top-25 foes, including a pair that reached the Sweet 16 in No. 14/15 Duke and No. 23/23 NC State.

Establishing Her Legacy as a Player

Meier's success as a coach is a direct reflection of her playing career as a standout at Duke University. A four-year letter winner for the Blue Devils under head coach Debbie Leonard from 1986-90, Meier's name is scattered throughout the Duke record books.

She currently ranks among the school's all-time career leaders in scoring average (16.2 points per game), steals (232), free throws made (447) and free throws attempted (624). She is also listed among Duke's leaders in career points (1,761), field goals made (653), field goals attempted (1,283), assists (409) and rebounding average (6.1 rebounds per

Méier wasted no time making her mark at Duke, earning ACC Rookie of the Year and Basketball Yearbook Freshman All-America honors in 1986. Meier injured her knee in 1988 during her junior season and ultimately missed the entire 1988-89 campaign while recovering.

Meier returned to Duke for her senior season in 1990 without missing a beat, earning Kodak/WBCA District 2 All-America and All-ACC first team accolades while being named the Blue Devils' most valuable player.

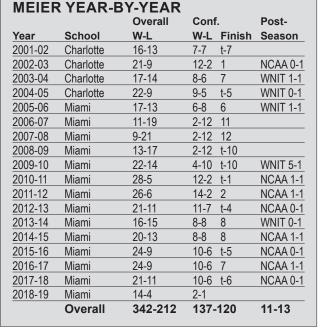
In 2002, Meier was honored by Duke for her efforts as a player when she was named to the inaugural induction class in the Blue Devils' Hall of Honor. That same year, Meier was named to the ACC's 50th Anniversary Team. In 2006, she was once again honored by the conference when she was named an ACC Legend at the 2006 ACC Women's Basketball Tournament.

Meier's success on the court was only outdone by her accomplishments in the classroom. She was named to the Dean's List from 1986-88. In 1988 she also earned GTE Academic All-America Second Team honors.

After receiving a bachelor's degree in English literature with cum laude honors in 1989, Meier went on to earn a master's degree in teaching English from Duke in 1990.

Following her career at Duke, Meier moved overseas to play three seasons with BBC Mini-Flat Waregem in Belgium from 1990-93. There, she helped lead her team to three First Division regular season titles and one Belgian Cup Championship. While in Belgium, Meier also spent time teaching classes of conversational English while coaching teams of

A native of Wheaton, Ill., Meier graduated from Wheaton Central High School in 1985 and in October 2009 was inducted into her high school's athletic hall of fame.







JACAIRA ALLEN

#4

REDSHIRT SOPHOMORE | GUARD | 5-10

Pompano Beach, Fla. | Mississippi State | Dillard

- Joined the Hurricanes in January as a midyear transfer and will be eligible to begin competing after the 2019 fall semester
- Mississippi State posted a 71-7 record during her two seasons on the team and reached the NCAA championship game both years
- One of three South Florida natives on the Hurricanes' roster, along with Kelsey Marshall (Davie) and Beatrice Mompremier (Miami)

As a Sophomore at Mississippi State (2017-18): Redshirted due to injury suffered in preseason practice.

As a Freshman at Mississippi State (2016-17): Played in 20 games and helped the Bulldogs reach the NCAA finals ... Averaged 2.7 points in 5.6 minutes per game, shooting 47.8 percent from the field ... Scored in double figures twice ... Opened her collegiate career with 10 points and a season-high six rebounds against Villanova (11/11), connecting on both her free throws ... Scored a season-best 14 points on 7-of-9 shooting, adding two assists in a season-high 15 minutes, versus San Jose State (11/26) ... Tallied four points and two rebounds at Southern Miss (12/9) ... Notched five points, three rebounds, a season-best three steals and one assist against Northwestern State (12/28), finishing 3-of-4 at the line ... Scored one point versus LSU (1/1) in her first SEC action ... Posted two points in the NCAA Tournament opener against Troy (3/17) ... Appeared in the national championship game versus South Carolina (4/2), logging one point.

Opposition	SIPP	Sta	ite) A
vs. Villanova	10	6	0
at Maine	2	1	0
vs. Tulane	0	'n	0
Texas	-	-	-
vs. Oregon	2	0	1
vs. San Jose State	14	2	2
at Hawaii	2	0	0
at Iowa State	0	0	1
at Southern Miss	4	2	0
at Arkansas-I ittle Rock	0	1	1
vs. SMU	4	1	1
vs. USC	0	0	0
Alabama State	4	0	0
Northwestern State	5	3	3
LSU	1	0	0
at Arkansas	-		-
at Tennessee	-		
Florida	-		
Ole Miss		_	_
at Alabama	-	-	-
at South Carolina	-	-	-
Texas A&M	-	-	-
at Auburn	-	-	-
Missouri	-	-	-
Vanderbilt	2	1	0
at Ole Miss	0	0	0
Georgia	-	-	-
at Texas A&M	-	-	-
at Kentucky	-	-	-
Tennessee	-	-	-
vs. LSU	-	-	-
vs. Texas A&M	0	0	0
vs. South Carolina	-	-	-
Troy	2	0	0
DePaul	0	0	0
vs. Washington	-	-	-
vs. Baylor	-	-	-
vs. UConn	-	-	-
vs. South Carolina	1	0	0

Allen Career Highs
(Recorded at Mississippi State University)
Points
Career: 14, vs. San Jose State, 11/26/16
Rebounds
Career: 6, vs. Villanova, 11/11/16
Assists
Career: 3, vs. Northwestern State, 12/28/16
Steals
Career: 3, vs. Northwestern State, 12/28/16
Blocked Shots
Career: N/A
Field Goals Made
Career: 7, vs. San Jose State, 11/26/16
Field Goal Attempts
Career: 9, vs. San Jose State, 11/26/16
Free Throws Made
Career: 3, vs. Northwestern State, 12/28/16
Free Throw Attempts
Career: 4, vs. Northwestern State, 12/28/16
3-Point Field Goals Made
Career: N/A
3-Point Field Goal Attempts
Career: 1, at Hawaii, 11/27/16
Minutes
Career: 15, vs. San Jose State, 11/26/16
* Recorded more than once with most recent listed

High School: Graduated from Dillard High School ... Ranked by ProspectsNation.com as a four-star recruit, as well as the No. 43 overall player in the class, including the ninth-best guard and fourth-best Floridian ... Tabbed by espnW HoopGurlz as a three-star prospect ... McDonald's All-American Game nominee ... Finished as a Florida Dairy Farms 6A Player of the Year finalist as a senior ... Averaged 15.1 points, 12.4 rebounds and 3.2 assists as a junior ... Aided her team to a 31-2 record, a 5A state title and an appearance in the Dick's Sporting Goods High School Nationals title game at Madison Square Garden ... Earned both Florida Dairy Farmers 5A Player of the Year and Sun Sentinel 5A-2A Broward County Player of the Year ... Garnered BCAA Big 8 Tournament MVP FABC/SourceHoops 5A First Team All-State honors.

Personal: Nickname is Iggy ... Born May 31, 1998 ... Mother is Susan Anthony ... Has a sister, Alicia Mardis, who plays basketball at Arkansas Tech.

CARE	ER	R ST	ATI	STIC	S		Total			3-Po	int		Free	Throw	/S		Reb	ounds	;						Sco	ring
Year		GP	GS	Min	Avg	FG	FGA	Pct	FG	FGA	Pct	FT	FTA	Pct	Off	Def	Tot	Avg	PF	FO	Ast	то	Blk	Stl	Pts	Avg
2016-1	7* :	20	0	111	5.6	22	46	.478	0	1	.000	9	14	.643	8	9	17	0.9	13	0	9	16	0	8	53	2.7
2017-1	8*	DNP																								
2018-1	9.	-	-	-	-	-	-	-	-	-	-	-	-	-	-	-	-	-	-	-	-	-	-	-	-	-
TOTAL		20	0	111	5.6	22	46	.478	0	1	.000	9	14	.643	8	9	17	0.9	13	0	9	16	0	8	53	2.7
* - at N	lissi	ssipp	oi Sta	ate Uni	versity																					



ENDIA BANKS

SOPHOMORE | GUARD | 5-9

Duluth, Ga. | Duluth

- Joined teammate Kelsey Marshall and Syracuse's Digna Strautmane as the lone freshmen on the 2017-18 All-ACC Academic Team
- In the ninth game of her career, against No. 20/23 Kentucky (12/10/17), became the first Hurricane in over a year to record eight assists in an outing - Possesses a high basketball IQ, has great command on the court and
- knows where everyone should be - Made a very smooth transition to the college game, can be a go-to scorer when needed and made a lot of big shots as a freshman

As a Freshman (2017-18): All-ACC Academic Team

One of four Hurricanes to play in all 32 games and one of two to start each of them ... Posted one double-double ... Registered double-digit points on 10 occasions, including eight times in 16 non-conference games and four in a row, logging 15 twice to bookend the season ... Grabbed five-plus rebounds on 11 occasions, with eight-plus four times and 10 twice ... Tallied five-plus assists a team-high nine times, with six-plus in four outings ... Paced the Hurricanes in assists (2.7) and minutes (26.4) ... Finished third on the team in rebounding (4.4) and field goal percentage (min. 2 FGM per game, 44.6) ... Placed fourth in made field goals (99) and steals (1.1), as well as fifth in scoring (7.7) and offensive rebounding (1.1) ... Led or co-led the Hurricanes in assists 11 times, scoring five times, steals five times and rebounding three times ... Tied for the team lead in most assists (eight) and minutes (36) in a single game ... One of two Hurricanes to make six free throws in a game without a miss and one of three to connect on multiple 3-pointers in an outing without a miss ... Posted the fourth-best field goal percentage (70.0, 7-of-10)

in an NCAA Tournament game in program history ... Ranked third among ACC freshmen in assists, fourth in field goal percentage (min. 2 FGM per game) and fifth in steals (min. 15 GP), as well as seventh in scoring (min. 15 GP) and eighth in rebounding ... In ACC-only action, placed second among league freshmen in assists (2.5) and fourth in field goal and eighth in rebounding ... In ACC-only action, placed second among league freshmen in assists (2.3) and routin in lieu goal percentage (min. 2 FGM per game, 44.4), plus sixth in rebounding (4.1) and ninth in scoring (6.8) ... Joined classmate Mykea Gray as the first Miami freshmen to start every game since Shenise Johnson in 2008-09 ... One of three freshmen to earn All-ACC Academic Team recognition ... In her first collegiate game, totaled a season-high 15 points on 7-of-13 shooting, the former a season best in makes, to go along with eight rebounds and four assists in 34 minutes versus FIU (11/10) ... Notched a game-high five assists against Vermont (11/12) ... Led Miami in points (11) and assists (five) at Colorado (11/18) ... Scored 10 points on 5-of-8 shooting while notching a season- and co-game-high three steals against No. 15/15 Maryland (11/26) ... Totaled 10 points in the triumph over Michigan State (11/30), connecting on all six of her free throws to set a season high in makes ... Had a team-high 10 points along with six rebounds and her first made 3-pointer versus St. John's (12/3) ... Compiled a team-high 13 points with a season- and game-high eight assists in the win over No. 20/23 Kentucky (12/10) ... Co-led Miami with three steals, tying a season high, against Alabama State (12/15), adding six boards ... Pulled down a season- and co-game-high 10 boards and added five assists versus Sacramento State (12/18) ... Recorded a co-game-high 14 points, co-team-high six rebounds and game-high five assists in a season- and game-high 36 minutes, adding a season-high-tying three steals and season-best eight free-throw attempts, against Southern Illinois (12/20) ... Notched a game-high four assists and season-high-tying three steals in the victory over No. 14/15 Duke (12/31) ... At second-ranked Notre Dame (1/4), totaled eight points, six rebounds and a team-high six assists ... Scored a team-high 14 points, her most in ACC play, on 6-of-10 shooting and dished out a team-best six assists at No. 13/12 Florida State (1/11) ... Stuffed the stat sheet at North Carolina (2/4), compiling nine points, eight rebounds and a game-high six assists in a team-best 32 minutes ... Had four assists and seven boards versus Pittsburgh (2/15) ... Tallied a game-leading six assists in her homecoming outing at Georgia Tech (2/22) ... Posted 12 points on 5-of-7 shooting, including making both her 3-pointers, and added a co-game-high three steals in the home finale against Virginia Tech (2/25) ... Led all players with five assists in 34 minutes versus No. 11/11 Florida State in the ACC Tournament quarterfinals (3/2) ... Earned her first double-double by tying her season highs in points (15) and rebounds (game-high 10) in the first round of NCAA Tournament against Quinnipiac (3/17), playing 33 minutes and finishing 7-of-10 from the floor to tie her top mark in makes.

2018-19				2017-1	В		
Opposition	Р	R	Α	Opposition	P	R	Α
at FIU	6	4	5	FIU	15	8	4
Stephen F. Austin	3	1	2	Vermont	3	4	5
Hartford	11	7	5	at Colorado	11	4	5
Marquette	3	5	3	New Orleans	2	3	2
at Iowa State	6	3	2	Maine	4	3	2
Nebraska	6	2	4	Maryland	10	3	1
Temple	5	3	1	Michigan State	10	2	1
at Purdue	0	0	1	St. John's	10	6	0
Colorado	8	4	1	Kentucky	13	2	8
New Orleans	0	3	3	Alabama State	7	6	3
MD Eastern Shore	7	2	3	vs. Sacramento State	6	10	5
vs. Vanderbilt	2	2	5	vs. Southern Illinois	14	6	5
vs. Alabama	3	3	3	Bethune-Cookman	4	3	1
Florida A&M	1	5	2	Duke	6	3	4
Central Michigan	2	2	1	at Notre Dame	8	6	6
Virginia Tech	0	2	0	Wake Forest	8	4	1
at Wake Forest	0	2	0	at Florida State	14	6	1
Clemson	4	4	2	at Clemson	8	4	0
at Duke	-	-	-	Syracuse	5	4	3
North Carolina	-	-	-	at Boston College	6	5	2
at Syracuse	-	-	-	Louisville	9	2	0
Boston College	-	-	-	at Virginia Tech	4	5	2
at Florida State	-	-	-	at North Carolina	9	8	6
Virginia	-	-	-	NC State	0	1	1
Notre Dame	-	-	-	Florida State	6	2	2
at Pittsburgh	-	-	-	Pittsburgh	5	7	4
at Louisville	-	-	-	at Virginia	6	5	1
at Virginia Tech	-	-	-	at Georgia Tech	2	4	6
Florida State	-	-	-	Virginia Tech	12	0	1
Georgia Tech	-	-	-	vs. Wake Forest	8	3	0
at NC State	-	-	-	vs. Florida State	7	2	5
				vs. Quinnipiac	15	10	0

Banks Season / Career Highs

Points Season: 11, vs. Hartford, 11/11/18 Career: 15+*, vs. Quinnipiac, 3/17/18 ACC: 14, at Florida State, 1/11/18

Rebounds

Season: 7, vs. Hartford, 11/11/18 Career: 10+*, vs. Quinnipiac, 3/17/18 8, at North Carolina, 2/4/18

Assists

Season: 5*, vs. Vanderbilt, 12/20/18 Career: 8, vs. Kentucky, 12/10/17 ACC: 6*, at Georgia Tech, 2/22/18

Steals

Season: 3, vs. Colorado, 12/2/18 Career: 3*, vs. Colorado, 12/2/18 ACC: 3*, vs. Virginia Tech, 2/25/18

Blocked Shots

Season: 1*, vs. Florida A&M, 12/28/18 Career: 1*, vs. Florida A&M, 12/28/18 ACC: 1*, vs. Florida A&M, 12/28/18

Field Goals Made

Season: 4, vs. Hartford, 11/11/18 Career: 7+*, vs. Quinnipiac, 3/17/18 ACC: 6, at Florida State, 1/11/18

Field Goal Attempts Season: 7*, vs. MD Eastern Shore, 12/16/18 Career: 13, vs. FIU, 11/10/17

10, at Florida State, 1/11/18 ACC: Free Throws Made

Season: 3, vs. Hartford, 11/11/18 Career: 6, vs. Michigan State, 11/30/17 ACC: 2*, at Clemson, 1/14/18

Free Throw Attempts

Season: 4, vs. Hartford, 11/11/18 Career: 8, vs. Southern Illinois, 12/20/17 ACC: 2*, vs. Louisville, 1/28/17

3-Point Field Goals Made

Season: 2, vs. Colorado, 12/2/18 Career: 2*, vs. Colorado, 12/2/18 2, vs. Virginia Tech, 2/25/18

3-Point Field Goal Attempts Season: 3*, vs. Colorado, 12/2/18 Career: 3*, vs. Colorado, 12/2/18 2*, vs. Virginia Tech, 2/25/18

Minutes

Season: 25*, vs. Vanderbilt, 12/20/18 36, vs. Southern Illinois, 12/20/17 Career: 32, at North Carolina, 2/4/18

* Recorded more than once with most recent listed

+ NCAA Tournament game

High School: Graduated from Duluth High School ... Listed by ProspectsNation.com as a four-star recruit and the No. 53 player in the country, including the No. 13 guard and the eighth-best player in Georgia ... McDonald's All-Américan Game nominee ... As a senior, named the Region 6-7A Player of the Year by the league's coaches and a Gwinnett Daily Post Super Six selection ... Helped lead her team to the state Sweet 16 while serving as a captain ... Tabbed as a Second Team All-Region 7-6A pick following a junior year in which she averaged 13.6 points, 7.0 rebounds, 3.9 assists, 2.4 steals and 1.3 blocks per game ... Also chosen as a Second Team All-Region 6-7A pick as a sophomore ... George Rogers, the 1980 Heisman Trophy winner and first pick in the 1981 NFL Draft, also attended Duluth, as did Brian McCann of the Atlanta Braves and former MLB player Nick Green.

Personal: Full name is Endia Nakyra Banks ... First name is pronounced IN-Dee-Uh, like the country ... Born Feb. 9, 1999 in Starkville, Miss. ... Parents are Dewitt Banks and Yalunda Winters ... Has two younger sisters, Olivia and London ... Intends to major in physical therapy ... Enjoys playing the piano and drawing ... Favorite athlete is LeBron James because he is a champion and it is so rare to find a player with his size and athleticism ... Best sports memory is defeating her top rival, Norcross High School, as a freshman ... Chose Miami because of the way the coaches treated her and the family-oriented nature of the program ... Committed to Miami over Auburn, Cincinnati and Georgia Tech.

CAREE	R S	TAT	ISTIC	s		Total			3-Poi	int		Free	Throv	/S		Reb	ounds	;						Sco	ring
Year	GP	GS	Min	Avg	FG	FGA	Pct	FG	FGA	Pct	FT	FTA	Pct	Off	Def	Tot	Avg	PF	FO	Ast	TO	Blk	Stl	Pts	Avg
2017-18	32	32	845	26.4	99	222	.446	12	48	.250	37	55	.673	36	105	141	4.4	55	0	87	90	3	34	247	7.7
2018-19	18	0	353	19.6	27	73	.370	7	25	.280	6	14	.429	12	42	54	3.0	22	0	43	21	3	13	67	3.7
TOTAL	50	32	1198	24.0	126	295	.427	19	73	.260	43	69	.623	48	147	195	3.9	77	0	130	111	6	47	314	6.3





LAURA CORNELIUS

REDSHIRT JUNIOR | GUARD | 5-8

Groningen, Netherlands | Caland Lyceum

- Owns four of the 20 occurrences in program history of a player making at least six 3-pointers
- Has twice shot 6-of-6 from 3-point range, something no other Hurricane has accomplished once, doing so against NC State (12/30/15) in her first-career ACC game and at Pittsburgh (1/2/17)
- Made 23 consecutive free throws from Nov. 15, 2018 through Dec. 28, 2018
- Garnered Miami Thanksgiving Classic All-Tournament Team distinction after averaging 15.5 points, 5.5 rebounds, 6.0 assists and 3.0 steals
- Notched a career-high eight assists against Stephen F. Austin (11/9/18) to become the first Hurricane to reach that mark since Endia Banks against No. 20/23 Kentucky on 12/10/17

- Tallied 23 points, seven rebounds, a

game-high seven assists and a career-high six steals against

Nebraska (11/23/18), doubling her career high in steals and becoming the first Hurricane with six since Erykah Davenport versus fourth-ranked Louisville on 1/25/18

- Recorded career highs in points (26) and made free throws (six) against Colorado (12/2/18), as well as matched her career bests made field goals (eight) and in free-throw attempts (six)
- Missed Miami's game at St. John's as a sophomore due her to participation in the 2017 FIBA EuroBasket Qualifiers with the Dutch National Team and then did not play in the next game versus Grambling State as a coach's decision
- Verbally committed to Gonzaga as a class of 2014 prospect, but reopened her recruitment after a right knee injury
- While injured last season, served phenomenally on the sidelines helping the coaches, as well as taking the other guards under her wing and aiding in the film room
- Second-year team captain is true court leader who excels in the pick-and-roll game and possesses both a world-class basketball mind and court vision

As a Redshirt Junior (2018-19): Florida Sunshine Classic All-Tournament Team ... Miami Thanksgiving Classic All-Tournament Team

As a Junior (2017-18): Team co-captain redshirted due to left leg injury.

2018-19	9			2016-17				2015-16			
Opposition	Р	R	<u>A</u>	Opposition	Р	R	A	Opposition	Ρ	R	Α
t FIU	5	4	1	at Kentucky	5	5	7	Wright State	6	4	4
tephen F. Austin	9	1	8	vs. Albany	12	4	2	Bethune-Cookman	6	1	2
lartford	6	3	6	Charlotte	6	4	4	at Old Dominion	8	4	5
larquette	10	0	2	at St. John's	-	-	-	at Loyola Chicago	5	0	4
t Iowa State	2	0	3	Grambling State	-	-	-	at Charlotte	2	1	2
lebraska	23	7	7	Texas Tech	22	1	0	Milwaukee	10	3	2
emple	8	4	5	at Ohio State	11	5	3	La Salle	2	1	3
t Purdue	9	1	2	Old Dominion	3	0	0	Illinois	0	2	2
olorado	26	2	3	Loyola Chicago	13	0	2	Coppin State	3	2	3
lew Orleans	5	3	6	at FIU	4	6	1	UMass Lowell	3	4	5
ID Eastern Shore	9	1	4	Coppin State	5	4	3	vs. Baylor	7	1	2
s. Vanderbilt	11	2	6	Maine	6	2	2	vs. Indiana	12	1	3
s. Alabama	20	6	5	Florida State	2	5	2	FIU	6	1	-1
lorida A&M	11	0	4	at Pittsburgh	24	2	3	NC State	20	1	0
entral Michigan	9	9	3	at NC State	9	4	5	at Virginia	7	4	2
irginia Tech	5	5	2	Notre Dame	2	3	6	Pittsburgh	4	2	5
t Wake Forest	11	2	2	Virginia Tech	13	6	2	at Clemson	17	1	2
lemson	15	2	3	at Louisville	8	3	1	Wake Forest	0	3	5
t Duke	-	-	-	at Syracuse	0	0	2	at North Carolina	13	8	7
lorth Carolina	-	-	-	North Carolina	19	6	4	Florida State	0	2	-1
t Syracuse	-	-	-	Boston College	15	3	1	at Virginia Tech	3	2	2
oston College	-	-	-	at Wake Forest	8	4	5	Syracuse	8	2	2
t Florida State	-	-	-	at Florida State	0	3	2	at Boston College	6	0	1
'irginia	-	-	-	Virginia	0	2	2	Duke	3	5	3
lotre Dame	-	-	-	Clemson	14	4	3	at Georgia Tech	3	1	2
t Pittsburgh	-	-	-	at Duke	10	4	5	at Notre Dame	0	2	0
t Louisville	-	-	-	at Virginia Tech	6	6	2	Virginia Tech	3	2	-1
t Virginia Tech	-	-	-	Georgia Tech	0	0	4	Louisville	3	1	5
lorida State	-	-	-	vs. Georgia Tech	8	5	3	at Florida State	3	1	2
Georgia Tech	-	-	-	vs. Florida State	9	1	4	vs. Pittsburgh	4	2	3
t NC State	-	-	-	vs. Duke	6	1	3	vs. Florida State	0	2	-1
				FGCU	7	7	2	vs. Notre Dame	2	1	1
				Quinnipiac	2	2	3	vs. South Dakota State	18	0	1

Cornel	ius Season / Career Highs
Points	
Season:	26, vs. Colorado, 12/2/18
Career:	26, vs. Colorado, 12/2/18
ACC:	24. at Pittsburgh, 1/2/17

Rebounds

Season: 9, vs. Central Michigan, 12/30/18 Career: 9, vs. Central Michigan, 12/30/18 8, at North Carolina, 1/17/16

Assists

Season: 8, vs. Stephen F. Austin, 11/9/18 Career: 8, vs. Stephen F. Austin, 11/9/18 7, at North Carolina, 1/17/16

Season: 6, vs. Nebraska, 11/23/18 Career: 6, vs. Nebraska, 11/23/18 ACC: 3*, at Wake Forest, 2/2/17

Blocked Shots Season: N/A

Career: 1, at Georgia Tech, 2/11/16 1, at Georgia Tech, 2/11/16

Field Goals Made

Season: 8, vs. Colorado, 12/2/18 Career: 8*, vs. Colorado, 12/2/18 8, at Pittsburgh, 1/2/17

Field Goal Attempts Season: 15, vs. Nebraska, 11/23/18 Career: 15, vs. Nebraska, 11/23/18

14, vs. North Carolina, 1/26/17 Free Throws Made

Season: 6, vs. Colorado, 12/2/18 Career: 6, vs. Colorado, 12/2/18 ACC: 3*, at Duke, 2/19/17 Free Throw Attempts

Season: 6*, vs. Florida A&M, 12/28/18 Career: 6*, vs. Florida A&M, 12/28/18 ACC: 4*, at Duke, 2/19/17

3-Point Field Goals Made Season: 6, vs. Alabama, 12/21/18 Career: 6*, vs. Alabama, 12/21/18 ACC: 6*, at Pittsburgh, 1/2/17 ACC: 6*, at Pittsburgh, 1/2/17 **3-Point Field Goal Attempts**

Season: 9, vs. Nebraska, 11/23/18 Career: 10, vs. Texas Tech, 11/27/16 8*, vs. North Carolina, 1/26/17

Minutes

Season: 36*, at Wake Forest, 1/6/19 Career: 36*, at Wake Forest, 1/6/19 36*, at Wake Forest, 1/6/19

* Recorded more than once with most recent listed

As a Sophomore (2016-17): All-ACC Academic Team ... Miami Thanksgiving Tournament All-Tournament

Played in 31 of 33 games and earned six starts ... Scored in double figures 10 times, including posting 20-plus twice ... Led Miami in 3-point percentage (min. 1 3PM per game, 37.3) and placed second in assists (2.8) ... Ranked third on the team in minutes (25.8) and 3-pointers made (44) ... Finished fourth among Hurricanes in scoring (8.0), steals (1.2) and defensive rebounding (2.5), as well as tied for fifth in field goals made (87) ... Recorded the most 3-pointers made (six), 3-pointers made without a miss (six) and field goals made without a miss (eight) by a Hurricane all season ... Led or co-led Miami in scoring four times, in rebounding twice and in assists eight times ... Posted a top-10 single-season 3-point percentage for the second year in a row, tying for No. 10 in the Miami record book ... Connected on six 3-pointers in a game without a miss for the second straight season, something no other Hurricane has done even once ... Logged the 17th and 18th occurences in program history of a Miami player making at least six 3-pointers in a game ... Lone player in the ACC all season to make eight field goals in a game without a miss and to make six 3-pointers without a miss ... Ranked No. 14 in the conference in 3-point percentage and placed No. 10 in ACC-only play (39.1) ... In conference action only, also finished No. 11 in assist/ turnover ratio (1.26:1) and No. 13 in assists (3.1) ... Making her first start as a collegian, logged a career-high-tying seven assists, good for a game best, at No. 19/19 Kentucky (11/11) in the season opener ... Had a team-best 12 points on 5-of-7 shooting, plus a co-seasonhigh three steals, tying for the game lead, in a team-high 27 minutes versus Albany (11/13) ... Missed Miami's game at St. John's (11/20)

LAURA CORNELIUS

due to her participation in the 2017 FIBA EuroBasket Qualifiers with the Dutch National Team and then did not play in the following game versus Grambling State (11/25) due to a coach's decision ... Upon returning to the court, scored a game-high 22 points, then a career best, against Texas Tech (11/27), shooting 8-of-13 from the field, including 6-of-10 from long range, with both marks co-career-highs in makes ... Logged 11 points and three assists in the overtime triumph at No. 9/10 Ohio State (12/1) ... Scored 13 points versus Loyola Chicago (12/6) ... Pulled down a team-best six boards at FIU (12/16) ... Tallied a season- and game-high 24 points in just 21 minutes at Pittsburgh (1/2), hitting all eight of her field goal attempts, including finishing 6-of-6 from beyond the arc ... Scored nine points and dished out a co-game-high five assists, with just one turnover, in 34 minutes in the win at RV/No. 23 NC State (1/5) ... Posted eight points at No. 9/8 Louisville (1/15) ... Recorded a team-best six assists versus No. 7/6 Notre Dame (2/8) ... Finished with 13 points and six rebounds against No. 15/16 Virginia Tech (1/11) ... Playing a career- and game-high 36 minutes, registered 19 points, shooting 5-of-8 from 3-point range, and grabbed six boards versus North Carolina (1/26) ... Notched 15 points, tying for the team lead, against Boston College (1/29), shooting 5-of-6 from the floor, including 3-of-4 from beyond the arc ... At Wake Forest (2/2), logged eight points, a co-team-best five assists and a season-high-tying three steals ... Scored 14 points against Clemson (2/12) ... Had 10 points and a game-leading five assists at No. 13/14 Duke ... Tallied six boards at Virginia Tech (2/23) ... Scored eight points, grabbed a co-game-best five boards and tied her career high in free throws made by finishing 4-of-4 at the line versus Georgia Tech (3/2) in the ACC Tournament opener ... Logged nine points and a team-high four assists in the ACC Tournament quarterfinal win over No. 8/12 Florida State (3/3) ... Pulled down a seasonbest seven rebounds against FGCU (3/18) in the first round of the NCAA Tournament.

As a Freshman (2015-16): Played in all 33 games, logging double-digit points in six of them ... Led the team in 3-point percentage (42.3) and finished third in 3-pointers made (47) ... Also tied for third on the team in assists (2.5) and ranked fifth in minutes (22.4) ... Posted the third-best 3-point percentage in a single season in program history ... Tied the school record with four 3-pointers made in an NCAA Tournament game ... Became the first Hurricane to make six 3-pointers in a game without a miss and was the eighth (16th occurrence) with at least a half-dozen 3-pointers in a contest ... Finished third in the ACC in 3-point percentage and also ranked third in conference-only games with a 43.6 percent clip ... Ranked fourth among ACC freshmen in assists ... One of two ACC players to make six 3-pointers in game without a miss and the only one to do so in an ACC contest ... Made her Hurricane debut against Wright State (11/13), finishing with six points and four assists in 24 minutes ... Scored eight points and dished out a game-high five assists at Old Dominion (11/17) ... Logged her first double-digit scoring game with 10 points against Milwaukee (11/27), shooting 4-of-4 from the floor and 2-of-2 at the stripe ... Tallied a co-game-high five assists to go along with two assists, her first-career multi-steal game, versus UMass Lowell (12/6) ... Scored 12 points in the win over Indiana (12/20) ... In the first ACC game of her career, shot 6-of-6 from 3-point range and 2-of-2 at the line to tally a season-high 20 points in the victory against NC State (12/30) ... Posted five assists and a season-high three steals versus Pittsburgh (1/7) ... Poured in 17 points and shot 5-of-8 from 3-point range at Clemson (1/10) ... Filled the stat sheet in Miami's win at North Carolina (1/17), tallying 13 points, a team-best eight rebounds and a season- and game-high seven assists in a season-high 34 minutes ... Registered co-game-high five assists versus No. 10/10 Louisville (2/25) ... Scored 18 points on 7-of-11 shooting

High School/Prior to Miami: Graduated from Caland Lyceum ... Played for CTO Amsterdam in Women's First Division in the Netherlands ... Averaged 15.8 points, 6.1 rebounds, 3.3 assists and 2.7 steals per game in 2013-14 ... Listed by ProspectsNation.com as a five-star prospect and the third-best international prospect in her class, including the top point guard ... Named to the Women's First Division All-Star Team in 2014 and helped her team reach the playoff semifinals ... Set the CTO Amsterdam career records for points, assists and steals, as well as ranked third in rebounds ... Named the Rookie of the Year in the Dutch Eredivisie in 2012-13 after posting 12.0 points, 4.3 rebounds, 4.0 assists and 1.6 steals per game ... Helped her team advance to the playoff semifinals that season ... Recorded 6.7 points, 3.3 rebounds, 2.8 assists and 1.0 steal per game in 2011-12 ... In July 2015, led the FIBA U19 World Championship in assists (6.7) and ranked fifth in average efficiency rating (18.1) ... Part of the first Dutch team regardless of age or gender to win a top-flight medal at a European Championship, earning bronze at the FIBA U20 European Championship in July 2015 ... Ranked eighth in the tournament in 3-point percentage (42.9) and ninth in assists (2.9) ... Averaged 11.4 points per game at the FIBA U19 World Championship in July 2013 ... Selected to the All-Star Five at the FIBA U18 European Championship Division A in July 2013 after finishing first in free throw percentage (85.2), seventh in 3-point percentage (40.0), eighth in field goal percentage (42.7) and ninth in assists (3.0) ... Also played in four other FIBA competitions from 2010-15, for a total of eight.

Personal: Full name is Laura Cornelius ... Born Feb. 8, 1996 ... Parents are Ernst-Jan Cornelius and Marie-Louise Cornelius-DeJonge ... Father is an agriculture official and mother works at a law firm ... Has a younger brother, Stefan ... Intends to major in public health ... Favorite athletes are Stephen Curry because of his shooting ability and great skills, and LeBron James because of his strong mentality and athleticism ... Best sports memory is winning the bronze medal at the 2015 U20 FIBA European Championship Division A ... Chose Miami because of its basketball program and high-level academics ... Committed to Miami over Duke, Gonzaga, Iowa State and Kansas State.

CAREE	R S	ΓΑΤΙ	STIC	S		Total			3-Po	int		Free	Throw	ıs		Reb	ounds	;						Sco	ring
Year	GP	GS	Min	Avg	FG	FGA	Pct	FG	FGA	Pct	FT	FTA	Pct	Off	Def	Tot	Avg	PF	FO	Ast	TO	Blk	Stl	Pts	Avg
2015-16	33	0	738	22.4	66	167	.395	47	111	.423	8	10	.800	14	53	67	2.0	55	1	84	56	1	23	187	5.7
2016-17	31	6	799	25.8	87	215	.405	44	118	.373	31	41	.756	25	77	102	3.3	59	1	88	77	0	38	249	8.0
2017-18	DNF)																							
2018-19	18	18	529	29.4	61	134	.455	34	75	.453	38	45	.844	10	42	52	2.9	36	0	72	39	1	22	194	10.8
TOTAL	82	24	2066	25.2	214	516	.415	125	304	.411	77	96	.802	49	172	221	2.7	150	2	244	172	2	83	630	7.7



MYKEA GRAY

SOPHOMORE | GUARD | 5-4

Upper Marlboro, Md. | National Christian Academy

One of Miami's four ACC All-Freshman Team honorees, along with Kelsey Marshall (2017-18), Adrienne Motley (2013-14) and Shenise Johnson (2008-09)
 One of two players in program history to win multiple ACC Rookie of the Week honors, along with Shenise Johnson (three in 2008-09)

Tallied double-digit points 27 times as a Hurricane, logging 20-plus in eight outings
 Scored double-digit points in each of her first six collegiate games, posting over 20

- In the victory at Wake Forest (1/6/19), set then-ACC highs in points (20), minutes (37), field-goal attempts (18), made free throws (eight), free-throw attempts (11), steals (four), tying or setting overall career highs in all of those categories but points

Meier's second recruit at Miami from Maryland, following teammate Khaila Prather, who is also from Upper Marlboro

- Fourth player 5-foot-4 or shorter whom Katie Meier has coached at Miami, along with 5-foot-2-inch Renee Taylor (2005-07), 5-foot-3-inch Lee Anna Osei (2009-10) and 5-foot-4-inch Tara Schwitter (2013-14)

Electrifying, attacking point guard who reminds Katie Meier of Renee Taylor, a 2006-07 First Team All-ACC selection at Miami

- Plays downhill all the time offensively and is also a deceptively good, smart defender

As a Sophomore (2018-19): Florida Sunshine Classic All-Tournament Team

As a Freshman (2017-18): Blue Ribbon Panel ACC All-Freshman Team & ACC Coaches ACC All-Freshman Team ... Two-time ACC Rookie of the Week (11/13, 11/27) ... Miami Thanksgiving Tournament All-Tournament Team

Tournament All-Tournament Team

One of four Hurricanes to play in all 32 games and one of two to start all of them ...

Scored in double figures 18 times, including each of her first six outings, with 15-plus

10 times and 20-plus four times, including three of her first six and each of her first two appearances ... Dished out five assists on four occasions ... Paced Miami in free throw percentage (min. 1 FTM per game, 74.8) ... Ranked second on the team in scoring (11.7), made field goals (121), made 3-pointers (48), 3-point percentage (min. 1 SPM per game, 31.6), made free throws (83), free-throw attempts (111), steals (1.4) and minutes (25.9) ... Also finished third in assists (2.3) ... Led or co-led the Hurricanes in assists eight times, steals eight times and scoring six times ... Had the highest single-game scoring total (27) by a Hurricane ... Logged four of the six occurrences of a Miami player making four 3-pointers in a contest ... Placed No. 26 in the ACC in scoring ... Tied for No. 13 in ACC-only free throw percentage (78.6) ... Among ACC freshmen, tied for first in made free throws, ranked second in steals, free throw percentage (min. 1 FTM per game) and free-throw attempts, as well as third in scoring, fourth in made field goals and 3-pointers, plus fifth in assists ... In ACC-only action, finished second among league freshmen in free throw percentage (min. 1 FTM per game) and made free throws (33), third in steals (1.1) and free-throw attempts (42), fourth in scoring (9.3) and made 3-pointers (22), fifth in assists (1.9) and tied for fifth in made field goals (47) ... Joined throw attempts (42), fourth in scoring (9.3) and made 3-pointers (22), fifth in assists (1.9) and tied for fifth in made field goals (47) ... Joined classmate Endia Banks as the first Miami freshmen to start every game since Shenise Johnson in 2008-09 ... Second player in program history to earn multiple ACC Freshman of the Week awards, along with Johnson ... Joined classmate Kelsey Marshall as the third and fourth ACC All-Freshman Team honorees in program history ... Facing FIU (11/10) in her first-career outing, tallied season highs in points (game-high 27), assists (co-game-high five), made field goals (eight), made free throws (eight), free-throw attempts (11) and minutes (team-high 35), adding a co-game-high three steals ... Scored a game-best 21 points and shot 4-of-8 from 3-point range against Vermont (11/12) ... Had 10 points and went 5-of-5 at the line at Colorado (11/18) ... Notched 13 points and four assists versus New Orleans (11/21) ... Posted 16 points, shooting 6-of-11 from the floor and 3-of-6 beyond the arc, to go along with a team-leading four assists against Maine (11/24) ... Registered a team-high 21 points, shooting 8-of-15 from the field and 3-of-4 from deep, versus No. 15/15 Maryland (11/26) to cap her double-digit scoring streak ... Notched 12 points and shot 6-of-8 from the stripe in the win over No. 20/23 Kentucky (12/10) ... Scored a game-best 18 points on 8-of-13 shooting and had a co-game-high five assists, tying her top mark, against Alabama State (12/15) ... Tallied 10 points, four assists and a season- and team-high four steals versus Sacramento State (12/18) ... Amassed 24 points, a then-season-high four rebounds, co-team-high three assists and three steals against Bethune-Cookman (12/25), shooting 8-of-12 from the floor, 4-of-6 beyond the arc and 4-of-4 at the line ... Had 11 points and went 6-of-7 at the line at No. 13/12 Florida State (1/11) ... Turned in a 14-point performance at Clemson (1/14) ... Posted a game-high three steals at Boston College (1/21) ... Totaled 13 point throw attempts (42), fourth in scoring (9.3) and made 3-pointers (22), fifth in assists (1.9) and tied for fifth in made field goals (47) ... Joined

a gaine-right need steals at buston Conlege (1727) ... Totaled 13 points and a team-leading floor assists in a gaine-right at Minites against Courth-ranked Louisville (1725) ... Logged 14 points at North Carolina (2/4) ... Tied for the team lead with a season-high seven rebounds in the victory over No. 23/23 NC State (2/8) ... Turned in a team-leading and season-high-tying five assists in a team-best 30 minutes, adding a trio of steals, against No. 12/12 Florida State (2/11) ... Compiled 17 points on 6-of-10 shooting, including a 4-of-6 mark from 3-point range, and dished out a season-high-tying five assists versus Pittsburgh (2/15) ... At Georgia Tech (2/22), notched team highs in points (18), steals (three) and minutes (33), connecting on 4-of-7 3-pointers ... Recorded 15 points in a team-best and season-high-tying 35 minutes against No. 11/11 Florida State (3/2) in the ACC Tournament quarterfinals ... In the season finale, scored 10 points versus Quinnipiac (3/17) in the NCAA Tournament opening round

High School: Graduated from SHABACH! Christian Academy Homeschool and played basketball for National Christian Academy ... Listed by ProspectsNation.com as a four-star recruit, the No. 60 overall player and the No. 16 point guard ... Ranked as a four-star prospect and the No. 69 prospect in the country by espnW HoopGurtz, as well as the No. 14 point guard and third-best player in Maryland ... Two-time Washington Post First Team All-Met selection and a McDonald's All-American Game nominee ... Averaged 18.9 points per game as a senior, helping her team to a 25-7 record and a No. 3 finish in the Washington Post's area rankings ... Tabbed as the Maryland Gatorade Player of the Year and a USA TODAY First Team All-State pick as a junior ... Logged 18.1 points, 4.2 assists and 2.9 assists, as her team finished a perfect 30-0 ... Attended Capital Christian Academy as a freshman ... Member of the honor society ... Played on the AAU circuit with the Fairfax Stars and won the Nike EYBL championship in 2015 ... Dante Taylor, a 2013 McDonald's All-American, also played for National Christian Academy, as did Kevin Durant for his first two years of high school.

Personal: Full name is Mykea Denise Gray ... First name is pronounced My-KEY-Uh ... Nickname is Kea ... Born May 19, 1998 ... Parents are Michael II and Nakia Gray ... Father is a realtor and mother is a lawyer ... Has a younger brother, Michael III ... Intends to major in criminal justice ... Career goal is to be an FBI agent ... Enjoys dancing and listening to music ... Favorite athlete is Kyrie Irving because of how difficult he is to guard ... Best sports memory is hitting a game-winning shot at the buzzer while playing up in age as a seventh grader and hugging her dad afterwards ... Chose Miami because it was the best school she visited in terms of the combination of academics and basketball ... Committed to Miami over DePaul, George Washington, Georgia, Penn State, Rhode Island, Seton Hall, USF and Temple

oooigia, i o	00	ato, 1		nama, o	,,,,,,,,,,,,,,,,,,,,,,,,,,,,,,,,,,,,,,,	an, 001	ana ion	ipio.																		
CAREE	R S	TAT	STIC	s		Tota			3-Po	int		Free	Throv	vs		Reb	ounds	;						Sco	ring	
Year																										
2017-18	32	32	830	25.9	121	335	.361	48	152	.316	83	111	.748	8	44	52	1.6	74	0	74	86	0	45	373	11.7	İ
2018-19	18	18	466	25.9	71	175	.406	29	88	.330	45	56	.804	4	33	37	2.1	34	0	49	42	0	23	216	12.0	
TOTAL	50	50	1296	25.9	192	510	.376	77	240	.321	128	167	.766	12	77	89	1.8	108	0	123	128	0	68	589	11.8	

2018-19		_		2017-18	
Opposition	P		_ <u>A</u>		A
at FIU	15	0			5
Stephen F. Austin	25	3	3		0
Hartford	0	0	4		3
Marquette	5	0	2		4
at Iowa State	5	3	1	mano io i	4
Nebraska	4	0	0		0
Temple	5	3	3	Michigan State 4 3	2
at Purdue	8	0	1	St. John's 5 0	2
Colorado	8	1	2	Kentucky 12 1	1
New Orleans	9	2	4	Alabama State 18 3	5
MD Eastern Shore	12	3	1		4
vs. Vanderbilt	18	2	4		3
vs. Alabama	21	6	1		3
Florida A&M	7	0	6	Duke 7 1	0
Central Michigan	17	2	2	at Notre Dame 7 1	2
Virginia Tech	13	4	4	Wake Forest 2 3	0
at Wake Forest	20	3	5	at Florida State 11 1	1
Clemson	24	5	2	at Clemson 14 0	0
at Duke	-	-	-	Syracuse 9 2	2
North Carolina	-	-	-	at Boston College 7 1	0
at Syracuse	-	-	-	Louisville 13 0	4
Boston College	-	-	-	at Virginia Tech 5 0	3
at Florida State	-	-	-	at North Carolina 14 1	3
Virginia	-	-	-	NC State 4 7	2
Notre Dame	-	-	-	Florida State 8 1	5
at Pittsburgh	-	-	_	Pittsburgh 17 1	5
at Louisville	-	-	_	at Virginia 8 2	2
at Virginia Tech	-	-	_		0
Florida State	-	-	_		2
Georgia Tech	-	_	_	vs. Wake Forest 9 2	2
at NC State	_	_	_	vs. Florida State 15 0	3
					2

Gray Season / Career Highs Points

Season: 25, vs. Stephen F. Austin, 11/9/18 Career: 27, vs. FIU, 11/10/17 ACC: 24, vs. Clemson, 11/10/19

Rebounds

Season: 6, vs. Alabama, 12/21/18 Career: 7, vs. NC State, 2/8/18
ACC: 7, vs. NC State, 2/8/18

Assists

Season: 6, vs. Florida A&M, 12/28/18 Career: 6, vs. Florida A&M, 12/28/18 ACC: 6, vs. Florida A&M, 12/28/18

Steals

Season: 4*, vs. Clemson, 11/10/19 Career: 4*, vs. Clemson, 11/10/19 ACC: 4*, vs. Clemson, 11/10/19

Blocks

Field Goals Made

Season: 9, vs. Stephen F. Austin, 11/9/18 Career: 9, vs. Stephen F. Austin, 11/9/18 ACC: 6*, at Georgia Tech, 2/22/18

Field Goal Attempts

Season: 18, at Wake Forest, 1/6/19 Career: 18, at Wake Forest, 1/6/19 18, at Wake Forest, 1/6/19

Free Throws Made

Season: 10, vs. Clemson, 11/10/19 Career: 10, vs. Clemson, 11/10/19 10, vs. Clemson, 11/10/19

Free Throw Attempts

Season: 11*, vs. Clemson, 11/10/19
Career: 11*, vs. Clemson, 11/10/19
ACC: 11*, vs. Clemson, 11/10/19
3-Point Field Goals Made

Season: 5*, vs. Alabama, 12/21/18 Career: 5*, vs. Alabama, 12/21/18 4*, at Georgia Tech, 2/22/18 3-Point Field Goal Attempts

Season: 8*, vs. MD Eastern Shore, 12/16/18
Career: 8*, vs. MD Eastern Shore, 12/16/18
ACC: 7*, vs. Clemson, 11/10/19

Minutes

Season: 37, at Wake Forest, 1/6/19 Career: 37, at Wake Forest, 1/6/19 37, at Wake Forest, 1/6/19

* Recorded more than once with most recent listed





DESTINY HARDEN

#33

SOPHOMORE | FORWARD | 6-0

Chicago, III. | West Virginia | Morgan Park

- Sitting out the 2018-19 season in accordance with NCAA transfer rules after joining the Hurricanes following one season at West Virginia University
- Shot 50 percent over five 2018 WNIT games, helping the Mountaineers reach the tournament semifinals
- The first player Katie Meier has signed at Miami who hails from her home state of Illinois
- Versatile, threatening player who will almost always mimic the opponent's best player as Miami prepares for games
- One of the Hurricanes' best one-one-one players and isolation scorers

As a Freshman at West Virginia (2017-18): Played in 35 of 37 games ... Averaged 2.5 points and 1.5 rebounds in 8.2 minutes per game, shooting 44.3 percent from the floor ... Made her collegiate debut against Central Connecticut State (11/10), notching seven points and a season-high four steals in 18 minutes ... Tallied co-season-highs in points (eight), rebounds (six), blocks (two) and free throws made (four) in 18 minutes of action versus Sacramento State (11/14) ... Totaled six points on 3-of-3 shooting against North Florida (11/19), adding two steals and tying her season highs in rebounds (six) and blocks (two) ... Logged six points and two steals in a season-high 20 minutes versus Coppin State (12/10) ... Posted a season-high-tying eight points against Radford (12/16), finishing 4-of-4 at the line and notching two assists in 18 minutes ... Tallied a season-best three

2017-18 (at West Virginia) Opposition
Central Connecticut State
Sacramento State North Florida vs. Butler vs. Drexel vs. Virginia Tech at Texas A&M Pittsburgh Coppin State vs. Radford Morgan State Morehead State at TCU at Texas Kansas State Iowa State at Kansas TCU at Oklahoma State at Iowa State Texas Tech Baylor at Oklahoma Texas at Texas Tech at Kansas State Oklahoma State vs. Texas Bucknell St. Joseph's James Madison

Harden Career Highs (Recorded at West Virginia University)
Points Career: 8#*, vs. St. Joseph's, 3/18/18 Rebounds Career: 6*, vs. North Florida, 11/19/17 Career: 3, vs. Morgan State, 12/18/17 Career: 4#*, vs. Bucknell, 3/15/18 **Blocked Shots** Career: 2*, vs. Morehead State, 12/21/17 Field Goals Made Career: 4#*, vs. St. Joseph's, 3/18/18 **Field Goal Attempts** Career: 7#*, vs. Bucknell, 3/15/18
Free Throws Made Career: 4*, vs. Kansas, 2/14/18 Free Throw Attempts Career: 9, vs. Kansas, 2/14/18

3-Point Field Goals Made Career: N/A 3-Point Field Goal Attempts Career: N/A Minutes Career: 20, vs. Coppin State, 12/10/17 Recorded more than once with most recent listed

steals in 18 minutes of action versus Morgan State (12/18) ... Recorded two assists and a co-season-high two blocks against Morehead State (12/21) ... Scored six points on 3-of-3 shooting and added two steals at eighth-ranked Texas (12/31) ... Scored five points at Oklahoma (2/3) ... At Kansas (2/14), scored six points and shot 4-of-9 at the stripe, tying her season high in makes and setting a top mark in attempts ... In the WNIT Round of 64 against Bucknell, equaled her season bests in points (eight), made field goals (four) and steals (four) ... Again scored eight points and made four field goals, this time on five attempts, in the WNIT Round of 32 versus St. Joseph's (3/18) ... Made her final appearance for the Mountaineers against Virginia Tech (3/28) in the WNIT semifinals.

High School: Graduated from Morgan Park High School ... Listed by ProspectsNation.com as a four-star recruit ... Ranked by espnW HoopGurlz as a three-star prospect and the No. 19 wing player in the class ... McDonald's All-American Game nominee ... Averaged 18.0 points, 8.0 rebounds and 4.0 assists as a senior, leading her team to a regional title ... Finished No. 11 in Illinois Ms. Basketball voting ... Earned Champaign-Urbana News-Gazette First Team All-State, Chicago Tribune Second Team All-State and USA TODAY All-USA Illinois Second Team honors ... Also garnered IBCA 3A/4A Third Team All-State and Daily Southtown First Team All-Area distinction ... As a junior, averaged 13.2 points and 11.4 rebounds per game ... Received Champaign-Urbana News-Gazette Second Team All-State, IBCA 3A/4A Second Team All-State and USA TODAY All-USA Illinois Second Team accolades... Also logged Chicago Tribune All-State Special Mention and Daily Southtown Second Team All-Area honors ... Played varsity all four years of high school, including at Christ the King Jesuit College Prep as a freshman ... Played on the Nike EYBL circuit with the Mac Irvin Fire ... Multiple NFL and MLB players also attended Morgan Park, as did Mae Jemison, the first African-American woman to go to space, and musician Jermih.

Personal: Full name is Lorraine Harden ... Nickname is Des ... Born Sept. 24, 1998 ... Parents are Lamar Harden and Tyesa Chambers ... Has an older sister (Daija), an older brother (Daijon), two younger sisters (Dovion and Demaria) and a younger brother (Darius) ... Favorite athlete is Dwyane Wade ... Best sports memory is scoring a game-winning basket in overtime of an AAU game in North Carolina in 2016 with Katie Meier watching ... Chose Miami because the coaches made her feel comfortable and she felt it would help her go far as a basketball player ... Committed to Miami over Marquette, among many others.

I	CAREE	R S	TAT	STIC	s		Total			3-Poi	nt		Free	Throw	s		Reb	ounds	;						Sco	oring
	Year	GP	GS	Min	Avg	FG	FGA	Pct	FG	FGA	Pct	FT	FTA	Pct	Off	Def	Tot	Avg	PF	FO	Ast	то	Blk	Stl	Pts	Avg
ı	2017-18*	35	0	286	8.2	35	79	.443	0	0	.000	18	41	.439	25	26	51	1.5	34	0	12	23	10	19	88	2.5
	2018-19	-	-	-	-	-	-	-	-	-	-	-	-	-	-	-	-	-	-	-	-	-	-	-	-	-
	TOTAL	35	0	286	8.2	35	79	.443	0	0	.000	18	41	.439	25	26	51	1.5	34	0	12	23	10	19	88	2.5
	* - at Wes	st Virg	ginia	Univers	sity																					





EMESE HOF

SENIOR | FORWARD/CENTER | 6-3

#21

Utrecht, Netherlands | Caland Lyceum

- One of two three-time All-ACC Academic Team honorees in program history, along with Stefanie Yderstrom (2011-13)
- Has logged 10 20-point double-11 outings, doubles and 13 doubledigit rebounding games in her career
- This season alone, has totaled six 20-point showings, six doubledoubles and seven doubledigit rebounding outings
- Named to the six-player Preseason WNIT' Tournament Team after shooting 62.9 percent and averaging 12.8 points, 8.3 rebounds and 3.3 blocks over four games
- Lone Hurricane to shoot over 81 percent in a game on 10-plus attempts

four times and only one to shoot greater than 83 percent on 10-plus attempts three times

2018-19 Opposition at FILL Hartford Marguette 10 14 6 13 10 at Iowa State Nebraska 9 8 14 10 10 Temple at Purdue 25 7 10 Colorado New Orleans MD Eastern Shore 20 25 12 22 8 11 7 10 vs. Vanderbilt vs. Alabama Florida A&M 6 7 2 11 Central Michigan 10 23 3 11 Virginia Tech at Wake Forest Clemson at Duke North Carolina at Syracuse Boston College at Florida State Virginia Notre Dame at Pittsburgh at Louisville at Virginia Tech Florida State Georgia Tech at NC State

Opposition 5 Vermont 2 0 at Colorado New Orleans Maine 2 5 9 5 7 10 10 6 5 6 6 5 1 Maryland Michigan State St. John's Kentucky Alabama State vs. Sacramento State vs. Southern Illinois Bethune-Cookman 3 0 2 1 0 2 0 0 2 3 at Florida State at Clemson 11 Syracuse at Boston College 2 4 5 at Virginia Tech at North Carolina 5 0 8 12 NC State Florida State 0 2 2 0 0 Pittsburgh at Virginia 11 13 2 6 13 21 16 at Georgia Tech Virginia Tech vs. Wake Forest 2 8 4 2 7 vs. Florida State vs. Quinnipiac

2016-17 Opposition A at Kentucky vs. Albany Charlotte 5 5 at St. John's Grambling State Texas Tech at Ohio State Old Dominion Loyola Chicago at FIU Coppin State Maine Florida State at Pittsburgh 8 6 11 14 10 12 8 0 at NC State Notre Dame Virginia Tech at Louisville at Syracuse North Carolina Boston College at Wake Forest at Florida State Virginia Clemson at Duke
at Virginia Tech
Georgia Tech
vs. Georgia Tech
vs. Florida State
vs. Duke
FGCU

Quinnipiac

Opposition Wright State Bethune-Cookmar at Old Dominion 8 7 15 7 6 6 5 3 4 14 2 at Loyola Chicago at Charlotte Milwaukee La Salle Illinois Coppin State UMass Lowell vs. Baylor vs. Indiana FIU NC State at Virginia Pittsburgh at Clemson Wake Forest at North Carolina Florida State at Virginia Tech Syracuse at Boston College Duke at Georgia Tech at Notre Dame Virginia Tech Louisville at Florida State vs. South Dakota State 17

Hof Season / Career Highs **Points**

Season: 25*, vs. Vanderbilt, 12/20/18 26, vs. Indiana, 12/20/15 Career: 23, vs. Virginia Tech, 1/3/19

ACC: Rebounds

Season: 14, at Purdue, 11/29/18 15, at Charlotte, 11/23/15 12, at Virginia, 2/18/18

Assists

Season: 6, vs. Central Michigan, 12/30/18 Career: 6, vs. Central Michigan, 12/30/18 4, at Pittsburgh, 1/2/17

Steals

Season: 3, vs. Nebraska, 11/23/18 Career: 4, vs. La Salle, 11/29/15 ACC: 3*, at Notre Dame, 1/4/18

Blocked Shots

Season: 5*, vs. Clemson, 11/10/19 Career: 5*, vs. Clemson, 11/10/19 5, vs. Clemson, 11/10/19

Field Goals Made

Season: 11*, vs. Vanderbilt, 12/20/18 Career: 11*, vs. Vanderbilt, 12/20/18 ACC: 7*, vs. Louisville, 1/28/17

Field Goal Attempts

Season: 17, at Purdue, 11/29/18 Career: 17, at Purdue, 11/29/18 16!, vs. Florida State, 3/2/18 ACC:

Free Throws Made

Season: 5*, vs. Clemson, 11/10/19 Career: 9, vs. Virginia Tech, 2/21/16 9, vs. Virginia Tech, 2/21/16

Free Throw Attempts

Season: 8, vs. Virginia Tech, 1/3/19 Career: 11, vs. Virginia Tech, 2/21/16 11, vs. Virginia Tech, 2/21/16

3-Point Field Goals Made

Career: N/A

3-Point Field Goals Attempts

Career: 1!*, vs. Florida State, 3/2/18

N/Á

Minutes Season: 36, at Purdue, 11/29/18

Career: 36, at Purdue, 11/29/18 33*, vs. NC State, 2/8/18

Recorded more than once with most recent listed ! ACC Tournament game

- Currently sits in third place on Miami's career blocks leaderboard and is one of eight Hurricanes to reach triple digits

- Registered a career-high five blocked shots against Stephen F. Austin (11/9/18) to become the first Hurricane with five in a game since Erykah Davenport at Loyola Chicago on 11/21/15, then repeated the feat nine days later at lowa State (11/18/18) - At Purdue (11/29/18), posted career highs in field goals made (11) and attempted (17), as well as minutes (36), while

finishing one shy of her top total in points and rebounds, with 25 and 14, respectively

- Recorded 20-plus points twice this season and three times last season after doing so once previously

- Tied for fifth in field goal percentage (60.0 percent, 15-of-25) and ninth in scoring (17.0) at the 2018 ACC Tournament - Tied for third in field goal percentage (71.4 percent, 15-of-21) at the 2016 ACC Tournament

- Logged 15 rebounds in the fifth game of her career, the most by a Miami freshman in a game away from home during the

- Although she played with fellow Hurricane freshman Laura Cornelius in the Netherlands, the two made independent decisions to attend Miami
- Played through a significant ankle injury in 2016-17 and served as a point forward in 2017-18 due to the team's youth at the point guard position
- Has tremendous touch for a post player, shares the ball as well as any Hurricane and plays with great flow to her game
- Experienced player has extended her offensive game to 15 feet and is a high-level defender

As a Senior (2018-19): Preseason WNIT All-Tournament Team ... Florida Sunshine Classic All-Tournament Team

As a Junior (2017-18): All-ACC Academic Team

Team co-captain played in 29 of 32 games, missing two due to injury and one with a fever ... Started 25 contests, including each of the final 11 ... Tallied three double-doubles, second-most on the team ... Recorded double-digit points 11 times, with 16-plus four times and 20-plus three times ... Logged seven-plus rebounds on nine occasions, reaching double figures in four outings ... Notched multiple blocks 10 times, with three-plus in five contests ... Led Miami in blocks (1.4) and ranked second in rebounding (5.4), offensive rebounding (2.1) and field goal percentage (52.5) ... Placed third on the team in scoring (9.0) and made field goals (106), as well as fourth in both free throws made (49) and attempted (72) ... Led or co-led the team in blocks 15 times, rebounding eight times and scoring four times ... Tied for the best single-game field goal percentage among Hurricanes at 83.3 (10-of-12) and was one of two Miami players to make six free throws in a game without a miss ... Recorded two of the three four-block games by a Hurricane ... Tied for the third-most made field goals (nine) in ACC Tournament game in program history ... Ranked eighth in the ACC in field goal percentage and ninth in blocked shots ... Placed sixth in the league in ACC-only blocks (1.5) and tied for eighth in ACC-only field goal percentage (60.0, 15-of-25) and ninth in scoring (17.0) at the ACC Tournament ... Became the eighth Hurricane with over 100 career blocks and ended the season in sixth place with 113 ... Became the second three-time All-ACC Academic Team honoree in program history ... Missed two of the first four games with an injury ... Pulled down a game-high nine rebounds in the victory over Michigan State (11/30) ... Notched a double-double with 13 points and a co-gamehigh 10 rebounds against Alabama State (12/15), also setting season highs in assists (three) and free-throw attempts (eight) ... Registered her second consecutive double-double with a game-high 21 points and co-game-high 10 rebounds versus Sacramento State (12/18), adding a season- and game-high four blocks while shooting 10-of-12, setting a career high in makes ... Finished with nine points, a co-team-leading six boards and a game-high two blocks against Southern Illinois (12/20) ... Tied for the team lead with a season-best three steals in the triumph over No. 14/15 Duke (12/31) ... In a career-high 33 minutes at second-ranked Notre Dame (1/4), totaled 14 points, a game- and season-high-tying three steals and a team-best two blocks ... Scored a team-best 14 points on 7-of-9 shooting, adding a co-team-high five boards and game-leading four blocked shots in a team-high 28 minutes versus Wake Forest (1/7) ... Grabbed a co-game-high 11 rebounds in a team-leading 31 minutes at Clemson (1/14) ... Co-led the team with a season-high-tying three assists in the victory over Syracuse (1/18) ... Did not play at Boston College (1/21) due to a fever ... Returned to the court with a team-high 20 points against fourth-ranked Louisville (1/25), shooting 7-of-9 from the floor and 6-of-6 at the line, setting a season high in made free throws ... Matched her season high with three assists at North Carolina (2/4) ... In a career-high-tying and team-leading 33 minutes in the triumph over

EMESE HOF



No. 23/23 NC State (2/8), scored 13 points and led all players with three blocks ... Registered 11 points and a game-best eight boards to go along with a co-game-high two blocked shots versus Pittsburgh (2/15) ... Recorded a double-double with 13 points and a season-best 12 rebounds at Virginia (2/18), adding a game-high three blocks ... Tied for the game lead with three blocks at Georgia Tech (2/22) ... Pulled down a co-team-high eight boards in the home finale against Virginia Tech (2/25) ... Scored 13 points and shot 6-of-9 in 30 minutes of action in the win over Wake Forest (3/1) in the ACC Tournament second round ... Logged a game-high 21 points on 9-of-16 shooting and a team-best two blocks versus No. 11/11 Florida State (3/2) in the ACC Tournament quarterfinals ... Posted 16 points on 6-of-11 shooting and several second round and the points of 4 points (2/17) in the ACC Tournament quarterfinals ... Posted 16 points on 6-of-11 shooting and several second round and the points of 4 points (2/17) in the ACC Tournament quarterfinals ... Posted 16 points and 8 points on 6-of-11 shooting and several second round and provided the points of 4 points (2/17) in the ACC Tournament quarterfinals ... Posted 16 points on 6-of-11 shooting and several second round and provided the points of 4 points (2/17) in the ACC Tournament quarterfinals ... Posted 16 points on 6-of-11 shooting and several second round and provided the points of 4 points in the ACC Tournament quarterfinals ... Posted 16 points of 4 points of 4 points in the ACC Tournament quarterfinals ... Posted 18 points of 4 poi boards to go along with a co-season- and co-game-high three steals in a career-high-tying 33 minutes in the NCAA Tournament Round of 64 against Quinnipiac (3/17).

As a Sophomore (2016-17): All-ACC Academic Team

Played in 31 of 33 games, making three starts ... Registered double-digit points eight times ... Led Miami in blocked shots (31) ... Placed third in field goal percentage (min. 1 FGM per game, 51.5), rebounding (4.1) and defensive rebounding (2.8) ... Also ranked fifth on the team in offensive rebounding (1.4) and free throws attempted (45), plus tied for fifth in field goals made (87) ... Topped Miami in scoring once, led or co-led the Hurricanes in rebounding seven times and tied for the lead in assists once ... Tied for No. 13 in the ACC in blocks per game (1.0) ... In ACC play only, shot 53.8 percent, good for the seventh-best mark in the conference ... Also tied for No. 13 in ACC-only acion with 1.1 blocks per outing ... Logged eight points and five rebounds in the home opener against Charlotte (11/16) ... Missed Miami's game at St. John's (11/20) due to her participation in the 2017 FIBA EuroBasket Qualifiers with the Dutch National Team and then did not play in the following game versus Grambling State (11/25) due to injury ... Recorded a co-season-high three blocked shots, good for the game lead, against Loyola Chicago (12/6) ... Had eight points and six rebounds versus Coppin State (12/19) ... Registered 12 points on 5-of-7 shooting to go along with six rebounds and a game-best two blocks against seventh-ranked Florida State (12/29) ... Notched eight points and a career-high-tying four assists, matching the team high, at Pittsburgh (1/2) ... Posted 11 points and a team-leading six rebounds in a co-season-best 26 minutes versus No. 7/6 Notre Dame (1/8) ... Logged a co-season-best 14 points to go along with a team- and season-high seven rebounds against No. 15/16 Virginia Tech (1/11), connecting on a season-high seven field goals ... Totaled 10 points on 5-of-7 shooting, plus five rebounds, in a seasonhigh-tying 26 minutes of action at No. 9/8 Louisville (1/15) ... Scored in double figures for the fourth straight game with a co-team-best 12 points at RV/No. 24 Syracuse (1/22) in her first start of the year ... Started against North Carolina (1/26) and finished with eight points, five rebounds and a game-high two blocked shots ... Pulled down a season-best nine rebounds at Wake Forest (2/2) to lead all Hurricanes ... Tied for the team lead with five boards at fifth-ranked Florida State (2/6) ... Posted a team-high five rebounds and season-best three steals, tied for the game lead, at No. 13/14 Duke (2/19) ... Recorded 12 points, six rebounds and a co-game-high two blocks at Virginia Tech (2/23) ... Blocked a co-season-high three shots, good for the game lead, and grabbed six boards against Georgia Tech (2/26) ... Shot 7-of-11 in the ACC Tournament opener versus Georgia Tech (3/2), tying season bests in field goals made, points (14) and blocked shots (three), leading all players in blocks ... Tallied a season-high-tying 14 points against FGCU (3/18) in the opening round of the NCAA Tournament.

As a Freshman (2015-16): All-ACC Academic Team

Played in all 33 games, starting 12 of them ... Scored in double figures 12 times and tallied a pair of double-doubles ... Led the Hurricanes in field goal percentage (54.2), offensive rebounding (2.2) blocked shots (42) ... Ranked second on the team in rebounding (5.5), free throws made (50) and free throws attempted (81) ... Fourth on Miami in scoring (8.6) and field goals made (117) ... Scored the most points (26) and tied for the most rebounds (15) by a Hurricane all season ... Recorded the fourth-best size of the season blocks total. Tied the program record with four blocked shots in an NCAA single-season field goal percentage in program history, as well as the No. 10 single-season blocks total ... Tied the program record with four blocked shots in an NCAA Tournament game ... Became the first Hurricane in the Katie Meier era to log 15 rebounds in a game away from home ... Ranked fifth in the ACC in field goal percentage ... Also finished No. 11 in the ACC in blocked shots (1.3) and tied for No. 12 in conference-only games (1.1) ... Ranked second among ACC freshmen in both field goal percentage and blocked shots ... Also finished sixth among ACC freshmen in rebounding and No. 12 (min. 10 games played) in scoring ... Tied for the third-best field goal percentage at the 2016 ACC Tournament (71.4, 15-of-21) ... Made her Miami debut with six points and eight rebounds versus Wright State (11/13) ... Recorded eight points, the first three steals of her career and her first multi-block game at Old Dominion (11/17) ... Tallied her first double-digit scoring game with 14 points at Loyola Chicago (11/21), shooting 6-of-6 from the floor and 2-of-2 at the line, to go along with seven rebounds ... Registered her first double-double with 11 points and a season-and game-high 15 rebounds at Charlotte (11/23) ... Against La Salle (11/29), scored 12 points, shot 4-of-4 at the stripe and set season highs in assists (four) and steals (four) ... Logged 13 points on 6-of-10 shooting in the win over Illinois (12/2) ... Posted 11 points versus UMass Lowell (12/6) ... In the first start of her career, against Indiana (12/20), poured in a team-high 26 points and a game-high 14 rebounds for her second-career double-double, while shooting 10-of-13 from the floor and 6-of-7 from the line ... Recorded eight points, eight rebounds and a game-high four steals against Pittsburgh (1/7) ... Shot 5-of-5 in the victory at North Carolina (1/17) to finish with 10 points ... Tallied 12 points at third-ranked Notre Dame (2/14) ... Scored 15 points, pulled down a co-team-high seven boards and set season bests in free throws made (nine) and attempted (11) ... Registered 11 points in the ACC Tournament against Pittsburgh (3/3) ... Scored 15 points on 7-of-10 shooting in a season-best 32 minutes played in the ACC Tournament quarterfinal win versus No. 14/10 Florida State (3/4) ... Scored 17 points and tied her season high with four blocks in the NCAA Tournament against South Dakota State (3/19).

High School/Prior to Miami: Graduated from Caland Lyceum ... Played for CTO Amsterdam in the Women's First Division in the Netherlands ... Listed by ProspectsNation.com as a four-star recruit and the No. 14 international prospect in her class, including fifth among post players ... Named to the Women's First Division All-Star Team in 2015 and helped lead the team to the playoff semifinals ... Set the CTO Amsterdam career records for rebound and blocks, while ranking second in points and steals, as well as fourth in assists ... At the FIBA U19 World Championship in July 2015, ranked in the top five of the tournament in six different categories, finishing second in average efficiency rating (24.4) and free throw percentage (83.3), third in field goal percentage (51.8), fourth in both scoring (16.9) and rebounding (10.0) and fifth in blocks (2.1) ... Selected to the All-Star Five at the FIBA U20 European Championship Division A in July 2015 after helping the Netherlands win the bronze medal, the nation's first top-flight medal at the European Championship, regardless of age or gender ... Led all players in the tournament in field goal percentage (55.0), tied for third in double-doubles (three), ranked fourth in scoring (14.8) and finished fifth in both rebounding (7.9) and blocks (1.4) ... Finished fifth in blocks (1.1) and sixth in rebounding (7.9) at the FIBA U18 European Championship Division A in July 2014 ... Ranked fourth in field goal percentage (43.2), sixth in blocks (1.2) and seventh in offensive rebounds (3.0) at the FIBA U18 European Championship Division A in July 2013 ... Averaged a double-double with 13.7 points and 11.7 rebounds in the FIBA U16 European Championship in July 2012 ... Also participated in four other FIBA competitions from 2011-15, for a total of nine.

Personal: Full name is Emese Eva Hof ... Name is pronounced Uh-MASE-Uh HOFF ... Nickname is Mese ... Born May 29, 1996 ... Parents are Ed Hof and Lia Mourits ... Father is an ICT system analyst and mother runs a physiotherapy practice ... Has an older sister, Roos, and a younger brother, Rik ... Parents both played basketball and sister plays professionally in the Netherlands ... Major is undecided ... Favorite athlete is Elena Delle Donne of the Chicago Sky ... Best sports memory is winning the bronze medal at the 2015 U20 FIBA European Championship Division A ... Chose Miami because she felt it would help her grow on and off the court, as well as its academic quality and scenic campus ... Committed to Miami over Syracuse and Vanderbilt.

CAREE	R S	ΓΑΤΙ	ISTIC	s		Total			3-Poi	nt		Free	Throw	rs		Reb	ounds	;						Sco	ring
Year	GP	GS	Min	Avg	FG	FGA	Pct	FG	FGA	Pct	FT	FTA	Pct	Off	Def	Tot	Avg	PF	FO	Ast	TO	Blk	StI	Pts	Avg
2015-16	33	12	631	19.1	117	216	.542	0	1	.000	50	81	.617	73	107	180	5.5	88	1	24	57	42	25	284	8.6
2016-17	31	3	510	16.5	87	169	.515	0	1	.000	27	45	.600	42	86	128	4.1	84	4	26	41	31	15	201	6.5
2017-18	29	25	649	22.4	106	202	.525	0	1	.000	49	72	.681	52	106	158	5.4	80	1	30	49	40	23	261	9.0
2018-19	18	18	479	26.6	103	167	.617	0	0	.000	39	59	.661	67	86	153	8.5	44	0	30	41	41	12	245	13.6
TOTAL	111	58	2269	20.4	413	754	.548	0	3	.000	165	257	.642	234	385	619	5.6	296	6	110	188	154	75	991	8.9





JAMIR HUSTON

Freshman | Forward | 6-0

Cleveland, Ohio | John Hay

- Pulled down nine rebounds in 17 minutes at FIU (11/6/18) in the first game of her collegiate career
- Scored double-digit points for the first time in the Hurricanes' victory over Florida A&M (12/28/18)
- The first player from Ohio whom Katie Meier has signed at Miami and the second she has coached, joining Selena Eskinazi-Budge, a member of her first team in 2005-06
- The lone true freshman on Miami's roster and one of two newcomers, along with transfer Destiny Harden
- A versatile player and tremendous offensive rebounder with a strong lower body who brings similar energy to Morgan Stroman, a two-time All-ACC honoree at Miami
- Possesses the ability to fit at multiple spots in Miami's press defensively and can play in the team's up-tempo system

High School: Graduated from John Hay High School ... Tabbed as a three-star recruit and the No. 14 wing prospect in the nation by espnW HoopGurlz ... One of just 11 McDonald's All-American Game nominees from Ohio ... Averaged 20.4 points, 11.5 rebounds, 2.2 assists and 4.1

steals as a senior ... Won league MVP, as well as earned Cleveland.com First Team All-Star, OPSWA DI First Team All-District and OPSWA Second Team All-Ohio accolades ... Aided her team to an 18-3 record and a conference championship, district semifinal berth and its first city title ... Attended Shaker Heights High School her first three years at the prep level ... Averaged 13.8 points and 12.7 rebounds as a junior, serving as team captain and garnering team MVP distinction ... Tallied 14.9 points per game as a sophomore, receiving OPSWA DI Third Team All-District honors ... Amassed 10.0 points and 9.0 rebounds per game as a freshman ... Helped lead her AAU team, Sports City U, to the championship game of the U.S. Junior Nationals U17 National Championship in National Harbor, Md., in July 2018 ... Served as the NAACP treasurer at Shaker Heights, where she was also a MAC Sister Scholar and mentored local youth through the Student Group on Race Relations ... Four-year honor roll student ... Charles Oakley and Ruben Patterson also attended John Hay, as did multiple ex-NFL players, including Wesley Carroll, a two-time national champion at Miami, and College Football Hall of Famer, John Hicks.

2018-19			
Opposition	Р	R	A
at FIU	2	9	1
Stephen F. Austin	3	0	1
Hartford	1	2	0
Marquette	0	0	0
at Iowa State	3	3	0
Nebraska	0	3	0
Temple	0	1	0
at Purdue	0	0	0
Colorado	0	1	0
New Orleans	7	6	0
MD Eastern Shore	0	5	2
vs. Vanderbilt	6	1	0
vs. Alabama	8	2	4
Florida A&M	10	4	0
Central Michigan	-	-	-
Virginia Tech	0	1	0
at Wake Forest	0	4	1
Clemson	0	0	0
at Duke	-	-	-
North Carolina	-	-	-
at Syracuse	-	-	-
Boston College	-	-	-
at Florida State	-	-	-
Virginia	-	-	-
Notre Dame	-	-	-
at Pittsburgh	-	-	-
at Louisville	-	-	-
at Virginia Tech	-	-	-
Florida State	-	-	-
Georgia Tech	-	-	-
at NC State	-	-	-

Huston Season / Career Highs Points

Season: 10, vs. Florida A&M, 12/28/18 Career: 10, vs. Florida A&M, 12/28/18

N/A Rebounds

Season: 9, at FIU, 11/6/18 Career: 9, at FIU, 11/6/18 4, at Wake Forest, 1/6/19

Assists

Season: 4, vs. Alabama, 12/21/18 Career: 4, vs. Alabama, 12/21/18 1, at Wake Forest, 1/6/19

Steals

Season: 3, vs. Florida A&M, 12/28/18 Career: 3, vs. Florida A&M, 12/28/18

N/A **Blocked Shots**

Season: 3, vs. MD Eastern Shore, 12/16/18 Career: 3, vs. MD Eastern Shore, 12/16/18

N/A

Field Goals Made Season: 4, vs. Alabama, 12/21/18

Career: 4, vs. Alabama, 12/21/18 ACC: N/A **Field Goal Attempts**

Season: 6, at FIU, 11/6/18 Career: 6, at FIU, 11/6/18 ACC: 2, at Wake Forest, 1/6/19

Free Throws Made

Season: 4, vs. Florida A&M, 12/28/18 Career: 4, vs. Florida A&M, 12/28/18 ACC: N/A

Free Throw Attempts Season: 6*, vs. Florida A&M, 12/28/18 Career: 6*, vs. Florida A&M, 12/28/18

N/A

3-Point Field Goals Made

3-Point Field Goals Attempts Career: N/A

Minutes

Season: 19*, vs. Alabama, 12/21/18 Career: 19*, vs. Alabama, 12/21/18 9, at Wake Forest, 1/6/19

* Recorded more than once with most recent listed

Personal: Full name is Jamir Carolyn Huston ... First name is pronounced Juh-MEER and last name is pronounced HUE-Stin, like the city ... Born Feb. 16, 2000 ... Parents are Monté Driscal and Jacquelyn Huston ... Father is a correctional officer and mother is self-employed ... Has two older brothers, Jacqueri and Jalen, as well as a younger brother, Mason ... Intends to major in business ... Cousin, Denzel Ward, plays for the Cleveland Browns and was the fourth pick in the 2018 NFL Draft ... Has two cousins who are current college athletes; Mike Davis plays basketball at Alderson Broaddus and Asim Rose plays football at Kentucky ... Favorite athlete and role model is LeBron James ... Best sports memory is making a game-winning shot in the district playoffs as a senior ... Committed to Miami over Florida State, Michigan, Michigan State and Purdue.

CAREE	R S	ΤΑΤ	ISTIC	s		Total			3-Po	int		Free	Throw	ıs		Reb	ounds	;						Sco	oring
Year	GP	GS	Min	Avg	FG	FGA	Pct	FG	FGA	Pct	FT	FTA	Pct	Off	Def	Tot	Avg	PF	FC	Ast	то	Blk	Stl	Pts	Avg
2018-19	17	0	161	9.5	15	35	.429	0	0	.000	10	21	.476	17	24	41	2.4	28	0	9	15	7	13	40	2.4
TOTAL	17	0	161	9.5	15	35	.429	0	0	.000	10	21	.476	17	24	41	2.4	28	0	9	15	7	13	40	2.4





KELSEY MARSHALL #20

SOPHOMORE | GUARD | 5-9

Davie, Fla. | Miami Country Day School

- One of four ACC All-Freshman Team honorees in program history, along with Mykea Gray (2017-18), Adrienne Motley (2013-14) and Shenise Johnson
- Joined teammate Endia Banks and Syracuse's Digna Strautmane as the lone freshmen on the 2017-18 All-ACC Academic Team
- Has connected a career-high-tying four 3-pointers in five of her outings so
- Set career highs field-goal attempts (14) and minutes played (31) against Nebraska (11/23/18), as well as tied her career best in in made field goals (six) and made 3-pointers (four), finishing with a then-season-high 16 points
- Season highs as a freshman in points (19), rebounds (eight), assists (six), field goals made (six), free throws made (five), free throw attempts (six), 3-point field goals made (four) and minutes (28) all came either at Clemson (1/14/18) or against Virginia Tech (1/28/18)

 - Did not play in the 2017-18 season opener due to a family matter
- Miami's first player from Broward County since fellow Davie native Jassany Williams (2013-15)
- Has a winning pedigree, a scorer's mentality and great shooting range, as well as a very high basketball IQ that translates into her ability to find shots
- A confident player who believes she is ready for any challenge and is adaptive to whatever is needed on the floor

As a Freshman (2017-18): Blue Ribbon Panel ACC All-Freshman Team ... All-ACC Academic Team

Played in 31 of 32 games, missing only the opener due to a family matter ...

Scored double-digit points 10 times, with nine in a span of 13 ACC games

and five coming consecutively, reaching 14 in five outings and 17-plus twice ... Paced Miami in made 3-pointers (51) and 3-point percentage (min. 1 3PM per game, 32.9) ... Finished third among Hurricanes in free throw percentage (min. 1 FTM per game, 74.0), as well as fourth in scoring (8.0) and fifth in assists (1.3) ... Led or co-led the team in assists three and in scoring twice ... Logged two of the six occurrences of a Hurricane making four 3-pointers in a game and had the most 3-point attempts (nine) in a game on the season ... Placed seventh in ACC-only action with a 39.4 percent clip from 3-point range ... Finished second among ACC freshmen in made 3-pointers, third in free throw percentage (min. 1 FTM per game) and fifth in 3-point percentage (min. 1 3PM per game), plus sixth in scoring ... In ACC-only action, ranked first among conference freshmen in free throw percentage (min. 1 FTM per game, 82.1), second in 3-point percentage (min. 1 3PM per game, 39.4), third in made 3-pointers (28), fourth in made free throws (23) and fifth in both scoring (8.9) and field goal percentage (min. 2 FGM per game, 41.4) ... Joined classmate Mykea Gray as the third and fourth ACC All-Freshman Team honorees in program history ... One of three freshmen to earn All-ACC Academic Team recognition ... Posted five points, three assists and a season-high four steals in her collegiate debut against Vermont (11/12) ... Logged three steals and shot 4-of-6 at the line, setting a season high in attempts, ner collegiate debut against vermont (11/12) ... Logged three steals and shot 4-of-b at the line, setting a season high in attempts, versus New Orleans (11/21) ... Recorded her first double-digit scoring output against No. 15/15 Maryland (11/26), finishing with 11 points ... Tallied 11 points and shot 3-of-5 from deep, adding two steals, in the win over Michigan State (11/30) ... Registered nine points in the triumph over No. 20/23 Kentucky (12/10) ... Logged 10 points and five boards against Southern Illinois (12/20) ... Totaled 14 points, shot 4-of-8 from 3-point range and added a co-team-high three assists versus Bethune-Cookman (12/28) ... Turned in an 11-point performance at No. 13/12 Florida State (1/11) ... Notched a season- and game-best 19 points along with a co-game-high four assists, then a season high, in 25 minutes at Clemson (1/14), shooting 5-of-7 from the floor, 4-of-5 beyond the arc and 5-of-6 at the line, setting highs in free throws made and attempted ... Scored 11 points against fourth-ranked Louisville (1/25) Posted 14 points and a team-high two steals in a season-hest 28 minutes of action at Virginia Tech (1/28) Tallied 10 (1/25) ... Posted 14 points and a team-high two steals in a season-best 28 minutes of action at Virginia Tech (1/28) ... Tallied 10 points in 25 minutes at North Carolina (2/4) ... Registered 14 points on 5-of-9 shooting in 25 minutes, chipping in two steals, in the victory over No. 23/23 NC State (2/8) ... Capped her five-game streak of scoring in double figures with 10-point showing against No. 12/12 Florida State (2/11) ... Had three assists versus Pittsburgh (2/15) ... Compiled 12 points and shot 3-of-6 from 3-point range at Virginia (2/18) ... In the home finale against Virginia Tech (2/25), logged a game-high 17 points and set season highs in rebounds (team-high eight), assists (game-high six) and made field goals (six), adding a pair of steals in 25 minutes.

2018-1		_			2017-18	P	_	
Opposition at FIU	13	3 3	<u>A</u>		Opposition FILI	Ρ	R	<u>A</u>
		4	3			-	2	-
Stephen F. Austin	8				Vermont	5	2	3
Hartford	3	2	2		at Colorado	3		2
Marquette	8	8	3		New Orleans	7	0	1
at Iowa State	6	4	0		Maine	5	1	0
Nebraska	16	1	1		Maryland	11	2	0
Temple	17	1	3		Michigan State	11	2	0
at Purdue	6	2	4		St. John's	8	1	2
Colorado	9	4	2		Kentucky	9	4	1
New Orleans	14	2	4		Alabama State	5	2	0
MD Eastern Shore	3	1	4		vs. Sacramento State	8	2	0
vs. Vanderbilt	7	1	2		vs. Southern Illinois	10	5	1
vs. Alabama	13	3	5		Bethune-Cookman	14	1	3
Florida A&M	17	2	0		Duke	0	2	0
Central Michigan	12	4	1		at Notre Dame	2	3	2
Virginia Tech	7	3	3		Wake Forest	5	3	2
at Wake Forest	6	0	0		at Florida State	11	1	0
Clemson	9	5	2		at Clemson	19	3	4
at Duke	-	-	-		Syracuse	3	1	0
North Carolina	-	-	-		at Boston College	7	1	2
at Syracuse	-	-	-		Louisville	11	2	0
Boston College	-	-	-		at Virginia Tech	14	3	1
at Florida State	-	-	-		at North Carolina	10	4	2
Virginia	-	-	-		NC State	14	2	0
Notre Dame	-	-	-		Florida State	10	1	2
at Pittsburgh	-	-	-		Pittsburgh	6	3	3
at Louisville	-	-	-		at Virginia	12	1	0
at Virginia Tech	-	-	-		at Georgia Tech	2	3	0
Florida State	-	-	-		Virginia Tech	17	8	6
Georgia Tech	-	_	-		vs. Wake Forest	3	1	0
at NC State	-	_	-		vs. Florida State	6	1	2
					vs. Quinnipiac	0	1	0
				'				-

Marshall Season / Career Highs **Points**

Season: 17*, vs. Florida A&M, 12/28/18 Career: 19, at Clemson, 1/14/18 19, at Clemson, 1/14/18

Rebounds

Season: 8, vs. Marquette, 11/15/18 Career: 8*, vs. Marquette, 11/15/18 8, vs. Virginia Tech, 2/25/18

Season: 5, vs. Alabama, 12/21/18 Career: 6, vs. Virginia Tech, 2/25/18 6, vs. Virginia Tech, 2/25/18

Steals

Season: 4, at Wake Forest, 1/6/19 Career: 4*, at Wake Forest, 1/6/19 4, at Wake Forest, 1/6/19

Blocked Shots

Season: 2, vs. Virginia Tech, 1/3/19 Career: 2, vs. Virginia Tech, 1/3/19 ACC: 2, vs. Virginia Tech, 1/3/19

Field Goals Made

Season: 6*, vs. Florida A&M, 12/28/18
Career: 6*, vs. Florida A&M, 12/28/18
ACC: 6, vs. Virginia Tech, 2/25/18
Field Goal Attempts

Season: 14, vs. Nebraska, 11/23/18 Career: 14, vs. Nebraska, 11/23/18 ACC: 10*, vs. Virginia Tech, 2/25/18 Free Throws Made

Season: 2, at Iowa State, 11/18/18 Career: 5, at Clemson, 1/14/18 5, at Clemson, 1/14/18

Free Throw Attempts

Season: 2*, vs. Colorado, 12/2/18 Career: 6*, at Clemson, 1/14/18 6, at Clemson, 1/14/18 3-Point Field Goals Made

Season: 4*, vs. Florida A&M, 12/28/18 Career: 4*, vs. Florida A&M, 12/28/18

4, at Clemson, 1/14/18

3-Point Field Goal Attempts Season: 10, vs. Nebraska, 11/23/18 Career: 10, vs. Nebraska, 11/23/18 7*, vs. Virginia Tech, 2/25/18

Minutes

Season: 34, vs. Virginia Tech, 1/3/19 Career: 34, vs. Virginia Tech, 1/3/19 ACC: 34, vs. Virginia Tech, 1/3/19

High School: Graduated from Miami Country Day School ... Listed by espnW HoopGurlz as a five-star prospect and the No. 44 player in the nation, including the No. 13 guard and third-best Floridian ... Considered a four-star recruit by ProspectsNation.com, which ranked her No. 90 overall, No. 20 among guards and eighth in the state ... Four-year starter, three-time Miami Herald First Team All-Dade selection and a McDonald's All-American Game nominee ... Aided her team to four state titles and the DICK's Nationals crown as both a senior and sophomore ... Served as a captain as a senior and averaged 18.5 points, 7.5 rebounds and 4.5 assists ... Led her team to a 29-1 and No. 1 national ranking in the USA TODAY Super 25 Expert Rankings in 2016-17 ... Posted 17.5 points, 6.2 rebounds and 4.7 assists per outing during a 21-6 junior campaign ... Attended The Sagemont School as a freshman ... Member of the honor roll her senior year ... Miami head football coach Manny Diaz also attended MCDS, as did singer Emily Estefan and actresses Zoë Kravitz and Navi Rawat.

Personal: Full name is Kelsey Allysandra Marshall ... Nickname is Kels ... Born Feb. 26, 1999 ... Parents are Joseph and Myrline Marshall ... Father is a culinary arts teacher and mother is the head manager of a hospital ... Has two older brothers, Khyle and Brandon ... Khyle, a former professional basketball player, was a three-year starter at Butler and played in the 2011 national title game ... Major is undecided ... Enjoys listening to music ... Favorite athlete is LeBron James because he is so versatile and is a hard worker ... Best sports memory is winning the DICK's Nationals title at Madison Square Garden in 2015 ... Chose Miami because of how much she liked the coaches and players when she visited ... Committed to Miami over Illinois and USF.

CAREE	R S	ΤΑΤΙ	ISTIC	S		Total			3-Po	int		Free	Throw	ıs		Reb	ounds	•						Sco	ring
Year	GP	GS	Min	Avg	FG	FGA	Pct	FG	FGA	Pct	FT	FTA	Pct	Off	Def	Tot	Avg	PF	FC	Ast	TO	Blk	Stl	Pts	Avg
2017-18	31	0	599	19.3	80	221	.362	51	155	.329	37	50	.740	11	57	68	2.2	49	0	39	49	1	25	248	8.0
2018-19	18	18	466	25.9	63	153	.412	40	103	.388	8	13	.615	5	45	50	2.8	35	1	41	29	3	19	174	9.7
TOTAL	49	18	1065	21.7	143	374	.382	91	258	.353	45	63	.714	16	102	118	2.4	84	1	80	78	4	44	422	8.6



TAYLOR MASON

#13

SOPHOMORE | GUARD | 5-9

Decatur, Ga. | Norcross

- Rached double-digit points for the first time as a collegian in Miami's ACC road opener at Wake Forest (1/6/19), finishing with 10 points, including eight in the first 12 minutes
- Tallied two more assists (five) in the season opener at FIU (11/6/18) than she did in any game as a freshman in 2017-18
- The lone Miami player without a start to participate in every game last season
- Attended the rival high school of fellow Miami sophomore Endia Banks
- Coached at Norcross by Angie Hembree, who was an assistant under Katie Meier at Miami from 2005-07 and coached Maya Moore in high school
- Defensive stopper is fearless competitor who plays with both speed and poise
- A gritty, gutsy and tough player who has added to her offensive game at all three levels and is expected to have more of an impact in 2018-19

As a Freshman (2017-18): One of four Hurricanes to play in all 32 games ... Averaged 2.4 points and 1.4 rebounds in 12.4 minutes per outing ... Made her collegiate debut with one assist in 13 minutes versus FIU (11/10) ... Posted six points and four

rebounds against Vermont (11/12), as well as set a season high in free-throw attempts, finishing 4-of-6 ... Logged a season-best nine points and three made field goals against New Orleans (11/21), shooting 3-of-3 from the floor and 3-of-4 at the stripe ... Notched multiple steals for the first time versus Maine (11/24) ... Made her first-career 3-pointer in the win over Michigan State (11/30) ... Hit both of her free throws versus St. John's (12/3), marking the fifth time in her first eight games she made multiple shots at the line ... Logged four rebounds and two steals against Alabama State (12/15) ... Tied her season high with two steals versus Southern Illinois (12/20) ... Posted a season- and co-game-high three assists in a then-season-high 18 minutes against Bethune-Cookman (12/28) ... Made a 3-pointer in ACC play for the first time at Virginia Tech (1/28) ... Totaled six points and two assists versus No. 12/12 Florida State (2/11), connecting on her lone 3-point attempt ... Pulled down five boards in a then-season-high-tying 18 minutes in the victory over Pittsburgh (2/15) ... At Virginia (2/18), scored seven points, set a season high in free throws made (five) and tied her top mark in attempts (six) ... Playing a season-best 25 minutes in her homecoming at Georgia Tech (2/22), scored seven points, tied for the game lead with a season-high seven rebounds and shot 3-of-5 from the floor to tie her best

High School: Graduated from Norcross High School ... Tabbed by espnW HoopGurlz as a four-star prospect and the nation's No. 66 recruit, including No. 21 among guards and sixth in Georgia ... Ranked as a four-star player by ProspectsNation.com, which ranks her No. 82 overall, No. 18 at the guard position and No. 13 among Georgians ... McDonald's All-American Game nominee ... Aided her team to the region title every year and

mark in makes ... Totaled three assists and made a 3-pointer in the home finale versus Virginia Tech (2/25).

players Jeff Backus, Brice Butler, Geremy Davis, Max Garcia, Larry Grant and Alvin Kamara.

earned all-county honors three times ... As a senior, selected as a 7A North All-State pick and First Team All-Region 7-7A choice by the coaches ... Also tabbed as a Gwinnett Daily Post First Team All-County and Super Six honoree ... Served as a captain and helped her team to the 7A state championship game, while finishing 29-3 ... Posted 17 points and eight rebounds in the state final ... As a junior, chosen as a Gwinnett Daily Post Second Team All-County pick, as well as a The Atlanta Journal Constitution Class 6A all-state honorable mention ... Team captain as a junior and led her team to a 25-5 record ... Averaged 10.8 points, 6.4 rebounds and 2.4 assists per outing ... Gwinnett Daily Post Third Team All-County choice as a sophomore ... Reached the 6A state championship game ... Teammate of Diamond DeShields as a freshman ... Won the

Personal: Full name is Taylor Symone Mason ... Nickname is Taymay ... Born Sept. 8, 1998 in Baltimore ... Parents are Nate and LaTonya Mason ... Father is a car dealer and mother is a letter carrier ... Has an older brother, Nate, who plays basketball at Minnesota and was a First Team All-Big Ten pick in 2016-17 ... Intends to major in human development ... Career goal is play basketball and be an entrepreneur ... Enjoys running, writing poetry, meditating and listening to music ... Favorite athlete is Maya Moore because she is an all-around player who never guits or shows weakness ... Chose Miami because of the coaching staff, the genuine love the school is filled with and the family feeling of the basketball program ... Committed to Miami over Auburn, Georgia, Ole Miss and Virginia

2016 Nike EYBL title with Team Elite ... NBA players Al-Farouq Aminu, Jeremy Lamb, Gani Lawal and Jodie Meeks also attended Norcross, as did NFL

010.71000	,		9.4,	10 11110	0 0110																				
CAREE	R S	TAT	ISTIC	s		Tota	I		3-Po	int		Free	Throw	ıs		Reb	ounds	3						Sco	oring
Year	GP	GS	Min	Avg	FG	FGA	Pct	FG	FGA	Pct	FT	FTA	Pct	Off	Def	Tot	Avg	PF	FO	Ast	TO	Blk	StI	Pts	Avg
2017-18	32	0	398	12.4	26	79	.329	4	15	.267	22	37	.595	16	30	46	1.4	34	0	23	26	0	13	78	2.4
2018-19	18	0	337	18.7	21	67	.313	4	24	.167	23	30	.767	14	29	43	2.4	24	0	27	23	0	9	69	3.8
TOTAL	50	0	735	14.7	47	146	.322	8	39	.205	45	67	.672	30	59	89	1.8	58	0	50	49	0	22	147	2.9

2018-19 2017-18 Opposition at FIU Opposition FIU Stephen F. Austi Vermont Hartford at Colorado New Orleans Maine Nebraska Maryland Temple at Purdue Colorado New Orleans Michigan State St. John's Kentucky Alabama State MD Eastern Shore vs. Vanderbilt vs. Alabama vs. Sacramento State vs. Southern Illinois Bethune-Cookman Florida A&M Duke Central Michigan Virginia Tech at Wake Forest at Notre Dame Wake Forest at Florida State Clemson at Clemson at Duke North Carolina Syracuse at Boston College at Syracuse Louisville Boston College at Florida State at Virginia Tech at North Carolina NC State Virginia Notre Dame Florida State at Pittsburgh at Louisville at Virginia Tech Florida State Georgia Tech at NC State Pittsburgh at Virginia at Georgia Tech 7 0 1 Virginia Tech vs. Wake Forest vs. Florida State

Mason Season / Career Highs

Season: 10, at Wake Forest, 1/6/19 Career: 10, at Wake Forest, 1/6/19 10, at Wake Forest, 1/6/19

Rebounds

Season: 5*, vs. Nebraska, 11/23/18 Career: 7, at Georgia Tech, 2/22/18 7, at Georgia Tech, 2/22/18

Assists

Season: 5*, vs. Florida A&M, 12/28/18 Career: 5*, vs. Florida A&M, 12/28/18 3, vs. Virginia Tech, 2/25/18

Steals

Season: 2*, vs. Stephen F. Austin, 11/9/18 Career: 2*, vs. Stephen F. Austin, 11/9/18 1, vs. Pittsburgh, 2/15/18

Blocked Shots Career: N/A

Field Goals Made

Season: 3*, at Wake Forest, 1/6/19 Career: 3* at Wake Forest, 1/6/19 ACC: 3*, at Wake Forest, 1/6/19

Field Goal Attempts

Season: 10, at Iowa State, 11/18/18 Career: 10, at Iowa State, 11/18/18 5*, at Wake Forest, 1/6/19

Free Throws Made Season: 4, at Purdue, 11/29/18 Career: 5, at Virginia, 2/18/18

5, at Virginia, 2/18/18 Free Throw Attempts Season: 5*, at Wake Forest, 1/6/19 Career: 6*, at Virginia, 2/18/18

6, at Virginia, 2/18/18 3-Point Field Goals Made

Season: 1*, at Wake Forest, 1/6/19 Career: 1*, at Wake Forest, 1/6/19 at Wake Forest, 1/6/19 3-Point Field Goal Attempts

Season: 4, at Iowa State, 11/18/18 Career: 4, at Iowa State, 11/18/18 3, at FIU, 11/6/18

Minutes

Season: 28, vs. Stephen F. Austin, 11/9/18 Career: 28, vs. Stephen F. Austin, 11/9/18 25, at Georgia Tech, 2/22/18

* Recorded more than once with most recent listed



BEATRICE MOMPREMIER # 32

REDSHIRT JUNIOR | FORWARD | 6-4

16 13

13 12

Miami, Fla. | Baylor | Miami Senior

Opposition

Marquette at Iowa State Nebraska

Temple at Purdue Colorado

New Orleans

Florida A&M Central Michigan Virginia Tech at Wake Forest

North Carolina

Virginia Notre Dame

at Pittsburgh at Louisville at Virginia Tech

Florida State

ton College

MD Eastern Shore vs. Vanderbilt vs. Alabama

Stephen F. Austin

Tallied new career highs in points (24) and rebounds (21) in the win over No. 19 Marquette (11/15/18), setting the Preseason WNIT rebounding record

- Notched the first 20-20 game by a Hurricane since Tamara James on 11/22/02 against USF-also Miami's last 20-rebound gameand the first by an ACC player since Wake Forest's Dearica Hamby on 2/12/15 versus Boston College

- One of six players to account for the nine 20-rebound games in Miami program history and tied for the fourth-most in a single game with 21

- Has amassed 22 double-doubles in her career, including 12 as a Hurricane, the first of which came in her opening game with the team, on the road in her hometown at FIU (11/6/18)

- Posted 20-plus points in three of her first 15 games at Miami, including two of her first six, after doing so once in two seasons at Baylor

- Registered 18-plus points in seven of her first 17 outings as a Hurricane, including four of her first seven, after doing so four times in two years with the Lady Bears

- In her first 17 games at Miami, Mompremier tallied 275 points,

eclipsing her totals from both her freshman (273) and sophomore (267) seasons at Baylor

- First Hurricane to earn ACC Newcomer Watch List distinction since the honor started in 2009-10

- One of 11 ACC players on the Citizen Naismith Trophy Watch List, the most of any conference

- Tabbed as the ACC Co-Player of the Week on 1/7/19 after averaging 18.5 points and 14.0 rebounds in wins over RV/No. 25 Virginia Tech (1/3/19) and Wake Forest (1/6/19), becoming the first Hurricane to earn the award since Adrienne Motley on 1/12/15

- Named to the six-player Preseason WNIT All-Tournament Team after averaging 15.5 points and 12.3 rebounds over four games, while registering two double-doubles

- Earned Miami Thanksgiving Classic MVP honors after averaging 19.0 points and 12.5 rebounds, while shooting 62.5 percent and logging a double-double in both games

- Garnered Florida Sunhine Classic MVP distinction after averaging 16.5 points and 12.5 rebounds, while shooting 60.0 percent and notching a double-double in both contests

 Selected to the Miami Holiday Classic All-Tournament Team after averaging 19.5 points and 10.0 rebounds, while shooting 71.4 percent and tallying one double-double

- Did not play in the Hurricanes' game against Clemson (1/10/19) due to a family matter

- Former consensus top-20 prospect is one of the most highly-recruited players to ever attend Miami

- In her 12th game as a freshman at Baylor, earned her third collegiate start versus the Hurricanes, finishing with five points and seven rebounds in 12 minutes of action in a neutral-site contest in Winter Park, Fla.

- Great help in Miami practices last year, making her fellow post players better

- Intense competitor who has added a pinch-post game is mobile, rangy and makes it difficult to get shots off against her

- Relentlessly pursues the ball and has the ability to play at Miami's pace and still find shots

As a Redshirt Junior (2018-19): Citizen Naismith Trophy Watch List ... Blue Ribbon Panel ACC Newcomer Watch List & ACC Coaches ACC Newcomer Watch List ... ACC Player of the Week (1/7) ... Florida Sunshine Classic MVP ... Miami Thanksgiving Classic MVP ... Preseason WNIT All-Tournament Team ... Miami Holiday Classic All-Tournament Team ... NCAA.com Starting Five (11/28)

As a Junior (2017-18): Transferred from Baylor University ... Sat out season due to NCAA transfer rules.

As a Sophomore at Baylor (2016-17): Played in 32 of 37 games and started 10, all consecutively to open the season ... Scored doubledigit points 13 times, doing so in 10 of the first 16 games and tallying 15-plus three times ... Finished with double figures in the rebounding column eight times, including 15-plus twice ... Recorded six double-doubles ... Ranked second on the team in rebounds per game (6.5), as well as third in both offensive (2.2) and defensive (4.3) board per game ... Also ranked third in blocks (47) and free throw attempts (102) ... Placed fourth in field goal percentage (55.0) and free throws made (59), plus fifth in points per game (8.3) and field goals made (104) ... Opened the year with 14 points

2016-17 (at E	Baylo	or) R	Α	2015-16 (at I	Baylo	or) R	Α
Houston Baptist	14	7	1	UT Arlington	8	6	0
UCLA	3	4	1	Southern Miss	9	7	1
at Connecticut	6	10	1	USF	0	0	0
Mississippi Valley Stat	e 11	15	2	DePaul	8	4	0
Southeastern Louisian		3	0	vs. Cincinnati	5	6	4
vs. Kent State	13	6	1	vs. Michigan State	2	7	0
vs. DePaul	14	6	0	Rice	0	0	0
vs. Ohio State	13	14	1	Northwestern State	12	7	1
Abilene Christian	2	3	0	Grambling State	18	8	0
at Tennessee	6	8	0	McNeese State	15	13	3
Texas State	12	4	1	Oral Roberts	8	5	2
Winthrop	9	17	1	vs. Miami	5	7	0
Kansas State	7	8	0	vs. James Madison	14		1
Kansas	15	10	1	at Oklahoma State	10	7	0
at West Virginia	12	8	0	Oklahoma	0	5	2
at Oklahoma State	12	2	0	at Kansas	1	4	0
TCU	8	4	0	TCU	18	5	1
at Kansas	3	7	1	West Virginia	3	6	0
Iowa State	2	2	0	at Texas	1	2	1
West Virginia	8	2	0	at Iowa State	7	6	0
at Kansas State	-	-	-	Texas Tech	6	6	0
Oklahoma	-	-	-	at West Virginia	16	15	0
at Iowa State	-	-	-	Kansas State	6	6	1
at Texas Tech	-	-	-	Kansas	14	12	0
Texas	-	-	-	at TCU	5	7	0
at TCU	0	0	0	at Texas Tech	4	1	0
Oklahoma State	6	6	0	Oklahoma State	6	7	0
at Texas	4	2	0	Iowa State	8	4	0
Texas Tech	11	11	1	at Oklahoma	9	9	0
at Oklahoma	8	9	1	at Kansas State	5	5	1
vs. Texas Tech	0	1	0	Texas	9	10	0
vs. Kansas State	4	2	0	vs. Texas Tech	5	5	4
vs. West Virginia	0	1	0	vs. Oklahoma	6	6	0
Texas Southern	22	11	4	vs. Texas	15	9	2
California	7	8	0	Idaho	6	5	0
vs. Louisville	14	13	0	Auburn	5	2	1
vs. Mississippi State	3	4	0	vs. Florida State	2	1	0

	2015-16 (at Opposition	Baylo P	r) R	Α
	UT Arlington	8	6	0
	Southern Miss	9	7	1
	USF	0		
1111	DePaul	8	4	0
	vs. Cincinnati	5	6	4
		2	7	0
	vs. Michigan State Rice	0	0	0
	Northwestern State	12	7	1
				0
	Grambling State	18	8	
	McNeese State	15	13	3
	Oral Roberts	8	5	2
	vs. Miami	5	7	0
	vs. James Madison	14	17	1
1112	at Oklahoma State	10	7	0
	Oklahoma	0	5	2
	at Kansas	1	4	0
	TCU	18	5	1
	West Virginia	3	6	0
	at Texas	1	2	1
	at Iowa State	7	6	0
	Texas Tech	6	6	0
1	at West Virginia	16	15	0
1	Kansas State	6	6	1
1	Kansas	14	12	0
1	at TCU	5	7	0
1	at Texas Tech	4	1	0
- (Oklahoma State	6	7	0
	Iowa State	8	4	0
1 8	at Oklahoma	9	9	0
1	at Kansas State	5	5	1
- 1	Texas	9	10	0
١,	vs. Texas Tech	5	5	4
	vs. Oklahoma	6	6	0
	vs. Texas	15	9	2
	Idaho	6	5	0
	Auburn	5	2	1
	vs. Florida State	2	1	0
- 111	vs. Oregon State	2	1	0
- 11	Sregon Glate	-		

Mompremier Season / Career Highs Points

Season: 24, vs. Marquette, 11/15/18 Career: 24, vs. Marquette, 11/15/18

N/A Rebounds

Season: 21, vs. Marquette, 11/15/18 Career: 21, vs. Marquette, 11/15/18 N/Á

Assists

Season: 4, vs. Temple, 11/25/18 Career: 4*, vs. Temple, 11/25/18

N/A Steals

Season: 5, at Purdue, 11/29/18 Career: 5, at Purdue, 11/29/18

N/A Blocked Shots

Season: 3, vs. MD Eastern Shore, 12/16/18 Career: 5, vs. Oklahoma State, 2/17/16

N/A

Field Goals Made

Season: 10, vs. Marquette, 11/15/18 Career: 10*, vs. Marquette, 11/15/18 ACC: N/A

Field Goal Attempts

Season: 21, vs. Virginia Tech, 1/3/19 Career: 21, vs. Virginia Tech, 1/3/19

ACC: N/A

Free Throws Made

Season: 5, vs. Florida A&M, 12/28/18 Career: 9, vs. Kansas, 1/1/17

ACC: N/A

Free Throw Attempts

Season: 10, vs. Central Michigan, 12/30/18 Career: 13, vs. TCU, 1/9/16

ACC: N/A

3-Point Field Goals Made

Season: 1, vs. Temple, 11/25/18 Career: 1, vs. Temple, 11/25/18

3-Point Field Goal Attempts

Season: 1, vs. Temple, 11/25/18 Career: 1, vs. Temple, 11/25/18

N/A

Minutes

Season: 38, at Purdue, 11/29/18 Career: 38, at Purdue, 11/29/18

ACC:

* Recorded more than once with most recent listed

BEATRICE MOMPREMIER



on 7-of-11 shooting and seven rebounds against Houston Baptist (11/11) ... Pulled down 10 boards at top-ranked Connecticut (11/17) ... Notched 11 points and 15 rebounds against Mississippi Valley State (11/20), shooting 7-of-10 at the line and blocking three shots ... Scored 18 points on 8-of-9 shooting against Southeastern Louisiana (11/22) ... Registered 14 points on 6-of-9 shooting in a season-high 26 minutes versus No. 18/17 DePaul (11/26) ... Posted 13 points, 14 rebounds and a co-season-best four blocks in a win over eighth-ranked Ohio State (11/27) ... Scored 12 points against Texas State (12/6) ... Tallied nine points, a season-best 17 boards and a season-high-tying four blocks versus Winthrop (12/15) ... Had 15 points, 10 rebounds and a co-season-high four blocked shots against Kansas (1/1) and went 9-of-12 at the line, both career bests ... Recorded 12 points and eight rebounds in the victory at No. 17/16 West Virginia (1/4) ... Scored 12 points at Oklahoma State (1/7) ... Logged 11 points and 11 rebounds versus Texas Tech (2/25) ... Registered nine points and eight boards in the win at No. 19/16 Oklahoma (2/27) ... Tallied a career-high 22 points on 10-of-14 shooting, both season bests, and added 11 rebounds, a season-high four assists and three blocks in just 21 minutes versus Texas Southern (3/18) in the opening round of the NCAA Tournament ... Posted 14 points and 13 rebounds in the victory over No. 13/12 Louisville (3/24) in the Sweet 16.

As a Freshman at Baylor (2015-16): Big 12 All-Freshman Team (unanimous) ... Two-time Big 12 Freshman of the Week (12/28/15, 3/3/16)

One of five Lady Bears to play in all 38 games ... Earned 26 starts, including each of the final 22 ... Scored in double figures nine times, including 15-plus on five occasions ... Grabbed double-digit rebounds in five outings, recording 15-plus twice ... Tallied four double-doubles ... Notched three-plus blocks 10 times ... Co-led the team in rebounds (6.1) and offensive rebounds per game (2.3), as well as placed second in defensive rebounds per game (3.9) ... Also paced Baylor in blocked shots (60) ... Ranked fourth in field goal percentage (53.5), field goals made (116) and free throws attempted (101), as well as fifth in points per game (7.2) and steals (25) ... Posted eight points and six rebounds in 14 minutes in her college debut against UT Arlington (11/13) ... Notched nine points, seven boards and her first two collegiate blocks and steals versus Southern Miss (11/16) ... Tallied a co-season-best four assists versus Cincinnati (11/26) ... Registered 12 points of 6-of-7 shooting to go along with seven rebounds against Northwestern State (12/4) ... Posted coseason-highs in points and field goals made against Grambling State (12/6), finishing with 18 points on 8-of-11 shooting and adding eight rebounds ... Recorded her first double-double with 15 points and 13 boards in her opening start against McNeese State (12/13), going 7-of-9 from the floor and posting a trio of both assists and blocks ... Playing against No. 23/21 Miami (12/19), had five points and seven rebounds ... In a co-season-high 26 minutes versus James Madison (12/21), tallied 14 points and a season-best 17 rebounds ... Logged 10 points and seven boards at Oklahoma State (12/30) in her first conference game ... Scored a season-high-tying 18 points on a co-season-best eight made field goals against TCU (1/9) and set a season high with 13 free throw attempts ... Registered 16 points and 15 rebounds at No. 24/RV West Virginia (1/30) and set or tied season highs in minutes (26), field goals made (eight) and field goal attempts (15) ... Notched 14 points and 12 rebounds against Kansas (2/6) and made a season-best four free throws on five attempts ... Set a season high with five blocks in the win over No. 17/24 Oklahoma State (2/17) ... Finished with nine points and nine rebounds at No. 20/21 Oklahoma (2/22) ... Against No. 6/8 Texas (2/29), notched nine points, 10 rebounds and three blocked shots ... Tied a season high with four assists in the Big 12 Tournament quarterfinals versus Texas Tech (3/5) ... Blocked four shots in the semifinals in a win over No. 24/22 Oklahoma (3/6) ... Tallied 15 points on 6-of-10 shooting and added nine boards versus seventh-ranked Texas (3/7) to help the Lady Bears win the conference title ... Started all four of Baylor's NCAA Tournament games.

High School: Graduated from Miami Senior High School ... Started in the McDonald's All-American Game and also made the Jordan Brand Classic ... Ranked as a four-star prospect and the No. 11 player in the country, including third-best post recruit and top Floridian, by ProspectsNation. com ... Tabbed by espnW HoopGurlz as a five-star recruit, the No. 20 overall prospect, third-ranked post player and second-best Floridian ... Helped the USA to a FIBA U18 Americas Championship gold medal in 2014 ... Played in all five games in the tournament, averaging 9.0 points and 5.4 rebounds, shooting 58.1 percent from the field, fourth-best among all players ... Two-time Florida Gatorade Player of the Year, three-time first team all-state pick and the 2015 Miss Florida Basketball honoree ... Two-time South Florida player of the year and three-time Miami Herald First Team All-Dade selection ... Named the Miami Herald All-Dade 8A-6A Girls' Athlete of the Year as a senior, becoming the first Miami High athlete to win the award in any classification ... Also tabbed as the 8A-6A Player of the Year as a senior ... Garnered 8A state tournament MVP honors and USA TODAY Florida Player of the Year recognition as a junior ... Won back-to-back 8A state titles to conclude her career after finishing as the runner-up her sophomore season ... Averaged a double-double all four years ... Posted 25.2 points, 15.2 rebounds, 5.0 blocks, 3.5 steals and 2.6 assists per game as a senior, shooting 63.2 percent and helping the team finish 29-3 ... As a junior, logged 14.2 points and 13.6 rebounds per outing, as the team went 31-1 ... Averaged 11.9 points and 14.5 rebounds per game in a 25-7 campaign as a sophomore ... Tallied 10.5 points and 13.5 rebounds per game her freshman year ... Also competed in volleyball and cross country ... Volunteered as a youth basketball instructor and scorekeeper with the school's special education program, as well as with Key Club International and Kiwanis International ... Among the many notable Miami HEAT, former At

Personal: Full name is Beatrice Mompremier ... Name is pronounced BEE-Uh-Triss MOM-Prih-Meer ... Nickname is "B" ... Born Aug. 8, 1996 ... Parents are Madilien Mompremier and Marie Claude Edouard ... Has three older brothers, Clifford, Wadly and Claudy, a younger brother, Rodney, and a younger sister, Marilyn ... Wadly plays basketball at Arkansas-Little Rock ... Intends to major within the business school ... Enjoys singing, reading comic books and doing yoga ... Speaks Creole ... Favorite athlete is Chris Bosh because he is a great athlete and she would like to expand her game like his ... Best sports memories are winning two state titles in high school ... Chose Miami because of the environment, the proximity to home and the quality of business school ... Committed to Miami over Florida State.

CAREE	R S	ΓΑΤΙ	STIC	s		Total			3-Poi	nt		Free	Throw	rs		Reb	ounds	;						Sco	ring
Year	GP	GS	Min	Avg	FG	FGA	Pct	FG	FGA	Pct	FT	FTA	Pct	Off	Def	Tot	Avg	PF	FO	Ast	TO	Blk	Stl	Pts	Avg
2015-16*	38	26	568	14.9	116	217	.535	0	0	.000	41	101	.406	86	147	233	6.1	66	0	25	69	60	25	273	7.2
2016-17*	32	10	464	14.5	104	189	.550	0	0	.000	59	102	.578	69	139	208	6.5	52	1	17	55	47	3	267	8.3
2017-18	DNF)																							
2018-19	17	16	459	27.0	118	218	.541	1	1	1.000	38	75	.507	66	131	197	11.6	37	0	20	45	16	20	275	16.2
TOTAL	87	52	1491	17.1	338	624	.542	1	1	1.000	138	278	.496	221	417	638	7.3	155	1	62	169	123	48	815	9.4
* - at Bay	lor Ui	nivers	sity																						



SARAH MORTENSEN # 12

JUNIOR | GUARD/FORWARD | 6-1

Copenhagen, Denmark | Long Island Lutheran (N.Y.)

Shot 8-of-9 from 3-point range at FIU (11/6/18), tying Riquna Williams' program record for made threes in a game and doing so on five fewer attempts than Williams did both times she connected on eight

- In that season-opening victory at FIU, finished with 24 points to eclipse her prior career high by 11, plus set new top marks in made 3-pointers and made field goals (eight each) Made all three of her field goals in her first ACC Tournament

appearance, a win over Georgia Tech (3/2/17)
- Earned the first start of her career in Miami's 2017-18 season opener against FIU (11/10/17), beginning a stretch of five consecutive starting nods

The Denmark native represents the ninth nation Katie Meier has had a player from at Miami (Belgium, Canada, Denmark, England, Jamaica, Lithuania, the Netherlands, Sweden and the U.S.)

- Swing player with deep 3-point range who is also a deceptive offensive rebounder and a quality back-side rebounder on the defensive end

Highly coachable, has strong fundamentals, does things the right way on the court and has a great nose for the ball

As a Sophomore (2017-18): Played in 26 of 32 games, missing five with a right hand injury ... Started the season's first five contests ... Twice registered double-digit points ... Tied for third on the team in made 3-pointers with 15 ... Lone Hurricane to make three 3-pointers in a game

without a miss ... Earned her first-career start in the opener versus FIU (11/10) and played 20 minutes ... In a start against Vermont (11/12), logged a season-high four rebounds and set career highs in free-throws made (three) and attempted (four) while playing 20 minutes ... Scored nine points and shot 4-of-6 from the floor in her start at Colorado (11/18) ... Tallied six points

points and snot 4-or-o from the floor in her start at Colorado (17/18) ... Tallied six points on a pair of 3-pointers while playing a career-high 23 minutes in her start against New Orleans (11/21) ... Grabbed four rebounds in her final start, a win over Maine (11/24) ... Had five points and a season-high-tying four boards versus No. 15/15 Maryland (11/26) ... In the win over Michigan State (11/30), tied her season high with four rebounds for the third game in a row ... Scored six points versus St. John's (12/3) ... Missed the final five games of non-conference play due to injury ... Totaled seven points and a career-best two steals, as well as made both her free throws at No. 13/12 Florida State (1/11) ... Posted seven points in the victory over Syracuse (1/18) ... Logged 11 points on 4-of-7 shooting from the floor, including a 3-of-5 clip from long range to set a career high in makes, while playing an ACC-high 21 minutes at Boston College (1/21) ... Tallied eight points and shot 2-of-3 from 3-point range at Virginia Tech (1/28) ... Scored a career-high 13 points at North Carolina (2/4), finishing with career bests in field goals made (five) and attempted (nine), as well as a co-season-high four boards and season-best two assists to go along with a 3-of-3 mark from deep to tie her top career number in makes ... Scored five points and made both her free throws at Virginia (2/18)

As a Freshman (2016-17): Played in 30 of 33 games ... Averaged 2.4 points and 1.7 rebounds per outing ... Twice scored in double figures ... Shot 40.0 percent from 3-point range, the best mark on the team (no min.) ... Ranked fifth on Miami in 3-pointers made (16) ... Led the Hurricanes in rebounding on one occasion and tied for the lead in assists once ... Made her collegiate debut with one assist in five minutes of play at No. 19/19 Kentucky (11/11) ... Pulled down the first four rebounds of her career versus Albany (11/13) ... Got in the scoring column for the first time by posting kentucky (11/11) ... Pulled down the first four rebounds of ner career versus Albany (11/13) ... Got in the scoring column for the first time by posting two points in the home opener against Charlotte (11/16) ... Recorded six points, four rebounds and the first steal of her career in a season-high 20 minutes versus Grambling State (11/25) ... Posted six points, six rebounds and a co-season-best three assists against Loyola Chicago (12/6) ... Scored a season-high 12 points in 12 minutes at FIU (12/16), shooting 4-of-5 from the field, including 3-of-3 from beyond the arc ... Notched six points and a season-best seven rebounds, good for a game high, versus Coppin State (12/19) ... Tied her season high with a co-team-leading three assists against seventh-ranked Florida State (12/29) ... Registered 10 points in 15 minutes against No. 15/16 Virginia Tech (1/11), tying a season high with four made field goals and recording her first blocked shot ... Grabbed four rebounds at RV/No. 24 Syracuse (1/22) ... Totaled six points at fifth-ranked Florida State (2/6), making both of her shots from 3-point range ... Scored six points, connecting on both of her long range attempts, at No. 13/14 Duke (2/19) ... Logged seven points in the ACC Tournament opener against Georgia Tech (3/2), hitting all three of her shots from the floor.

High School: Attended Long Island Lutheran (N.Y.) High School as a senior ... Went to Falkonergården in Denmark prior to coming to the United States ... Ranked by ProspectsNation.com as a four-star recruit and the No. 15 international player in her class, including third among wings ... Led

States ... Ranked by ProspectsNation.com as a four-star recruit and the No. 15 International player in her class, including third among wings ... Led
Long Island Lutheran to the AA state title game as a senior in 2015-16, as the team finished 19-5 and ranked third in the MSG Varsity tri-state (CT/NJ/NY) rankings ... Named by MSG Varsity as the
Long Island Player of the Year and an All-Metro First Team pick as a senior ... Also selected as the team MVP after averaging 22.5 points, 9.5 rebounds and 3.0 assists, while shooting 57.0 percent from
the field ... Averaged 14.0 points, 8.4 rebounds and 2.6 assists at the FIBA U18 European Championship Division B in July 2015 ... Recorded two double-doubles in the tournament, including posting
26 points and 13 rebounds against the host nation of Romania ... Led all players in the tournament in free throw percentage (85.7), while ranking fourth in free throws made per game (3.6), eighth in
scoring and ninth in rebounding ... Tallied 14.3 points and 8.9 rebounds per game at the FIBA U16 European Championship Division B in July 2013 ... Averaged 13.7 points and 11.1 rebounds at the
FIBA U16 European Championship Division B in July 2012 ... Led Denmark to the U18 Nordic Championship Division B in July 2015 and was selected as the tournament MVP ... Played club basketball with BMS at both the senior and U19 level in 2014-15 ... Named tournament MVP after the U19 team won the Nordic Championship ... In the senior age group, averaged 18.1 points, 9.3 rebounds, 2.3 assists and shot 45.8 percent from the field, en route to earning the Talent of the Year award, given to the top young player ... Played in the Eastern European Basketball League with BMS at the U18 level in 2013-14 and the U17 level in 2012-13 ... Selected as an all-star both years after leading the league in scoring ... Named to the honor roll her senior year ... Three-time NBA champion Bill Wennington also attended Long Island Lutheran.

Personal: Full name is Sarah Sofie Mortensen ... Nickname is Sosa ... Born May 5, 1997 ... Parents are René and Pia Mortensen ... Father is an appraiser and mother is a secretary ... Both parents played basketball growing up ... Has an older brother, Daniel, and a younger sister, Josefine ... Brother plays basketball at Barry ... Intends to major within the arts and sciences department ... Enjoys cooking and baking ... Favorite athlete is Maya Moore because of how she plays the game and how humble and likeable she is ... Best sports memories are winning Nordic Championships with both her club team and national team ... Chose Miami because of the coaching staff, family atmosphere and the hard competition in the ACC ... Committed to Miami over Boston College, George Washington and Virginia Tech.

Marquette	0	4	1
at Iowa State	2	3	0
Nebraska	0	1	0
Temple	0	2	1
at Purdue	0	0	0
Colorado	0	0	0
New Orleans	15	8	0
MD Eastern Shore	5	3	3
vs. Vanderbilt	3	3	3
vs. Alabama	0	2	1
Florida A&M	6	5	0
Central Michigan	6	1	0
Virginia Tech	0	0	0
at Wake Forest	0	1	0
Clemson	0	0	0
at Duke	-	-	-
North Carolina	-	-	-
at Syracuse	-	-	-
Boston College	-	-	-
at Florida State	-	-	-
Virginia	-	-	-
Notre Dame	-	-	-
at Pittsburgh	-	-	-
at Louisville	-	-	-
at Virginia Tech	-	-	-
Florida State	-	-	-
Georgia Tech	-	-	-
at NC State			

Opposition at FIU

Opposition	Ρ	R	<u>A</u>	Opposition	P	R	A
FIU	2	3	1	at Kentucky	0	0	1
Vermont	3	4	0	vs. Albany	0	4	0
at Colorado	9	3	0	Charlotte	2	1	0
New Orleans	6	3	0	at St. John's	1	1	0
Maine	0	4	0	Grambling State	6	4	2
Maryland	5	4	1	Texas Tech	0	0	0
Michigan State	4	4	0	at Ohio State	-	-	-
St. John's	6	1	1	Old Dominion	0	0	0
Kentucky	-	-	-	Loyola Chicago	6	6	3
Alabama State	-	-	-	at FIU	12	3	0
vs. Sacramento State	-	-	-	Coppin State	6	7	1
vs. Southern Illinois	-	-	-	Maine	0	0	1
Bethune-Cookman	-	-	-	Florida State	0	1	3
Duke	0	0	0	at Pittsburgh	3	1	0
at Notre Dame	-	1	-	at NC State	-	-	-
Wake Forest	0		0	Notre Dame	0	0	0
at Florida State	7	3	1	Virginia Tech	10	3	0
at Clemson	4	3	0	at Louisville	0	2	0
Syracuse	7	1	0	at Syracuse	0	4	0
at Boston College	11	3	0	North Carolina	3	1	0
Louisville	0	3	0	Boston College	1	2	0
at Virginia Tech	8	2	0	at Wake Forest	3	1	1
at North Carolina	13	4	2	at Florida State	6	2	0
NC State	0	2	0	Virginia	0	0	0
Florida State	0	1	0	Clemson	0	1	0
Pittsburgh	2	1	0	at Duke	6	0	0
at Virginia	5	0	1	at Virginia Tech	0	4	1
at Georgia Tech	1	2	0	Georgia Tech	0	1	0
Virginia Tech	1	1	0	vs. Georgia Tech	7	1	0
vs. Wake Forest	0	1	0	vs. Florida State	0	0	0
vs. Florida State	0	2	1	vs. Duke	0	0	0
vs. Quinnipiac	-	-	-	FGCU	0	0	0
				Ouinniniac	_	-	

4	Opposition	Ρ	R	A	
1 0 0 0 1	at Kentucky	0	0	1	
)	vs. Albany	0	4	0	
)	Charlotte	2	1	0	
)	at St. John's	1	1	0	
)	Grambling State	6	4	2	
ı	Texas Tech	0	0	0	
)	at Ohio State	-	-	-	
	Old Dominion	0	0	0	
	Loyola Chicago	6	6	3	
	at FIU	12	3	0	
	Coppin State	6	7	1	
	Maine	0	0	1	
	Florida State	0	1	3	
)	at Pittsburgh	3	1	0	
	at NC State	0	-	-	
)	Notre Dame		0	0	
ı	Virginia Tech	10	3	0	
)	at Louisville	0	2	0	
)	at Syracuse	0	4	0	
)	North Carolina	3	1	0	
)	Boston College	1	2	0	
)	at Wake Forest	3	1	1	
2	at Florida State	6	2	0	
)	Virginia	0	0	0	
)	Clemson	0	1	0	
)	at Duke	6	0	0	
	at Virginia Tech	0	4	1	
)	Georgia Tech	0	1	0	
)	vs. Georgia Tech	7	1	0	
	vs. Florida State	0	0	0	
	vs. Duke	0	0	0	
	FGCU	0	0	0	
	Quinnipiac	-	-	-	

Mortensen Season / Career Highs Points Season: 24, at FIU, 11/6/18

Career: 24, at FIU, 11/6/18 13, at North Carolina, 2/4/18

Rebounds

Season: 8, vs. New Orleans, 12/9/18 Career: 8, vs. New Orleans, 12/9/18 4*, at North Carolina, 2/4/18

Assists

Season: 3*, vs. Vanderbilt, 12/20/18 Career: 3*, vs. Vanderbilt, 12/20/18 3, vs. Florida State, 12/29/16

Steals

Season: 2, vs. MD Eastern Shore, 12/16/18 Career: 2*, vs. MD Eastern Shore, 12/16/18 ACC: 2, at Florida State, 1/11/18

Blocked Shots

Season: 1*, at Wake Forest, 1/6/19 Career: 1*, at Wake Forest, 1/6/19 ACC: 1*, at Wake Forest, 1/6/19

Field Goals Made Season: 8, at FIU, 11/6/18 Career: 8, at FIU, 11/6/18 ACC: 5, at North Carolina, 2/4/18

Field Goal Attempts Season: 10, at FIU, 11/6/18 Career: 10, at FIU, 11/6/18 9, at North Carolina, 2/4/18 ACC:

Free Throws Made

Season: 1, vs. Stephen F. Austin, 11/9/18 Career: 3, vs. Vermont, 11/12/17 ACC: 2*, at Virginia, 2/18/18

Free Throw Attempts

Season: 2, vs. Stephen F. Austin, 11/9/18 Career: 4*, vs. St. John's, 12/3/17 ACC: 2*, at Virginia, 2/18/18

3-Point Field Goals Made Season: 8, at FIU, 11/6/18

Career: 8, at FIU, 11/6/18 3*, at North Carolina, 2/4/18 3-Point Field Goal Attempts

Season: 9, at FIU, 11/6/18 Career: 9, at FIU, 11/6/18

5, at Boston College, 1/21/18

Minutes

Season: 26, vs. MD Eastern Shore, 12/16/18 Career: 26, vs. MD Eastern Shore, 12/16/18 21, at Boston College, 1/21/18

CARE	ER S	TAT	ISTIC	s		Total			3-Po	int		Free	Throv	vs		Reb	ounds	;						Sco	ring
Year	GF	GS of	Min	Avg	FG	FGA	Pct	FG	FGA	Pct	FT	FTA	Pct	Off	Def	Tot	Avg	PF	FO	Ast	то	Blk	Stl	Pts	Avg
2016-17	30	0	217	7.2	26	69	.377	16	40	.400	4	9	.444	18	32	50	1.7	28	0	13	13	2	4	72	2.4
2017-18	26	5	346	13.3	34	90	.378	15	51	.294	11	17	.647	22	34	56	2.2	29	0	8	11	5	9	94	3.6
2018-19	18	1	234	13.0	25	61	.410	21	47	.447	2	6	.333	10	29	39	2.2	37	1	12	10	3	8	73	4.1
TOTAL	74	6	797	10.8	85	220	.386	52	138	.377	17	32	.531	50	95	145	2.0	94	1	33	34	10	21	239	3.2

^{*} Recorded more than once with most recent listed



KHAILA PRATHER

25

REDSHIRT SENIOR | FORWARD | 6-1

Upper Marlboro, Md. | Riverdale Baptist

- After missing 50 consecutive games over parts of three seasons, returned to the court for the first time in 670 days with career highs in points (14) and made field goals (four) in 14 minutes of action against Florida A&M (12/28/18)

- In Miami's game versus Clemson (1/10/19), earned her first start since 2/25/16

- Had surgery on Oct. 30, 2018 for a lower extremity injury, missing the first 13 games of this season

- Missed the entire 2017-18 campaign, as well as the 2017 ACC and NCAA Tournaments,

due to a left leg injury

- Katie Meier's first recruit at Miami from Maryland

Served on Miami's Student-Athlete Advisory Committee (SAAC) Executive Board in 2017-18

Team co-captain possesses both the length and energy tvoically seen on successful Miami teams

- A tremendous leader who is incredibly intelligent, plays with

high mental energy, can defend anywhere on the floor and is relentless on the glass

2018-19	_	_	
Opposition	Р	R	F
at FIU	-	-	-
Stephen F. Austin	-	-	-
Hartford	-	-	-
Marquette	-	-	-
at Iowa State	-	-	
Nebraska	-	-	-
Temple	-	-	-
at Purdue	-	-	-
Colorado	-	-	-
New Orleans	-	-	-
MD Eastern Shore	-	-	1
vs. Vanderbilt	-	-	-
vs. Alabama	-	-	-
Florida A&M	8	2	
Central Michigan	2	1	(
Virginia Tech	2	0	(
at Wake Forest	3	5	1
Clemson	4	5	-1
at Duke	-	-	-
North Carolina	-	-	-
at Syracuse	-	-	
Boston College	-	-	-
at Florida State	-	-	-
Virginia	-	-	
Notre Dame	-	-	-
at Pittsburgh	-	-	
at Louisville	-	-	-
at Virginia Tech	-	-	-
Florida State	-	-	
Georgia Tech	-	-	
at NC State	-	-	

2016-17			
Opposition	Ρ	R	A
at Kentucky	0	0	0
vs. Albany	2	1	0
Charlotte	5	4	0
at St. John's	1	4	0
Grambling State	5	5	0
Texas Tech	0	0	0
at Ohio State	0	0	0
Old Dominion	0	0	0
Loyola Chicago	2	5	0
at FIU	0	2	0
Coppin State	0	5	0
Maine	0	0	0
Florida State	-	-	-
at Pittsburgh	0	2	0
at NC State	0	0	0
Notre Dame	2	2	0
Virginia Tech	2	4	1
at Louisville	0	6	0
at Syracuse	0	1	0
North Carolina	0	4	0
Boston College	2	2	0
at Wake Forest	2	5	0
at Florida State	4	2	0
Virginia	0	2	0
Clemson	2	1	0
at Duke	4	4	0
at Virginia Tech	0	5	0
Georgia Tech	0	1	0
vs. Georgia Tech	-	-	-
vs. Florida State	-	-	-
vs. Duke	-	-	-
FGCU	-	-	-
Quinnipiac	-	-	-

2015-16			
Opposition	Ρ	R	Α
Wright State	4	1	0
Bethune-Cookman	4	6	0
at Old Dominion	2	5	0
at Loyola Chicago	0	3	0
at Charlotte	0	3	0
Milwaukee	6	2	1
La Salle	1	3	0
Illinois	0	2	0
Coppin State	5	2	0
UMass Lowell	3	8	0
vs. Baylor	4	2	0
vs. Indiana	0	2	0
FIU	3	6	1
NC State	3	5	0
at Virginia	4	4	0
Pittsburgh	1	2	0
at Clemson	0	1	0
Wake Forest	4	2	0
at North Carolina	2	7	1
Florida State	0	0	1
at Virginia Tech	4	2	0
Syracuse	0	1	0
at Boston College	2	2	0
Duke	2	0	0
at Georgia Tech	0	2	0
at Notre Dame	6	6	1
Virginia Tech	2	1	0
Louisville	0	5	0
at Florida State	0	0	0
vs. Pittsburgh	0	1	0
vs. Florida State	0	1	0
vs. Notre Dame	0	1	0
vs. South Dakota State	0	0	0

Odkidilu	4	- 1	U	
at Middle Tennessee	0	3	0	
North Florida	3	6	0	
Arizona State	0	0	0	
Illinois State	2	5	0	
Tulsa	2	4	1	
Wisconsin	0	2	0	
Jacksonville	2	5	0	
Coppin State	5	4	1	
vs. UCLA	0	0	0	
at Tulane	0	0	0	
Florida A&M	6	5	1	
LSU	6	6	0	
Boston College	4	2	0	
Notre Dame	2	3	0	
at Virginia Tech	4	6	1	
Clemson	2	5	0	
at Duke	2	3	0	
Virginia	2	6	1	
at Louisville	2	3	0	
at Pittsburgh	0	6	0	
Virginia Tech	0	2	2	
at Florida State	2	10	0	
at Syracuse	2	3	0	
Georgia Tech	1	1	0	
at NC State	0	1	0	
North Carolina	1	2	0	
at Wake Forest	0	2	0	
Florida State	2	2	0	
vs. Virginia	0	0	0	
vs. Notre Dame	2	3	0	
vs. Washington	1	1	0	
at Iowa	2	3	0	

Prather Season / Career Highs

Points Season: 8, vs. Florida A&M, 12/28/18 Career: 8, vs. Florida A&M, 12/28/18 6, at Notre Dame, 2/14/16

Rebounds

Season: 5*, vs. Clemson, 11/10/19 Career: 10. at Florida State. 2/8/15 ACC: 10, at Florida State, 2/8/15

Assists

Season: 1*, at Wake Forest, 1/6/19 Career: 2, vs. Virginia Tech, 2/5/15 2, vs. Virginia Tech, 2/5/15 ACC:

Steals

Season: N/A Career: 3, at Notre Dame, 2/14/16 ACC: 3, at Notre Dame, 2/14/16

Blocked Shots

Season: 2, vs. Florida A&M, 12/28/18 Career: 3, at Notre Dame, 2/14/16 3, at Notre Dame, 2/14/16

Field Goals Made

Season: 4, vs. Florida A&M, 12/28/18 Career: 4, vs. Florida A&M, 12/28/18 3, at Notre Dame, 2/14/16

Field Goal Attempts

Season: 6, vs. Florida A&M, 12/28/18 Career: 7, at Old Dominion, 11/17/15 5, at North Carolina, 1/17/16

Free Throws Made

Season: 2, vs. Clemson, 11/10/19
Career: 3*, vs. Grambling State, 11/25/16
ACC: 3, vs. NC State, 12/30/15
Free Throw Attempts

Season: 2*, vs. Clemson, 11/10/19 Career: 6, vs. Loyola Chicago, 12/6/16 ACC: 4*, at Virginia Tech, 2/23/17 **3-Point Field Goals Made**

Career: N/A

3-Point Field Goal Attempts Career: N/A

Minutes

Season: 19, at Wake Forest, 1/3/19 Career: 27, at Florida State, 2/18/15 27, at Florida State, 2/18/15

* Recorded more than once with most recent listed

As a Senior (2017-18): Redshirted after offseason surgery for a left leg injury.

As a Junior (2016-17): Allstate WBCA Good Works Team Nominee

As a Junior (2016-17): Allstate WBCA Good works ream nominee
Played in 27 games ... Missed the final five games of the season with a left leg injury ... Averaged 1.2 points and 2.5 rebounds ... Ranked third among
Hurricanes in offensive rebounding (1.5) ... Co-led the team in rebounding one time ... Registered a co-season-high five points to go along with four rebounds

cocinet Charlotte (11/16) Posted a season-high-tving five points versus Grambling State (11/25), also pulling down five rebounds ... Noticed two points radicates in othersive resolutioning (1.3)... Co-led the tearnin resolutioning offer lines... Registered a co-season-lingin repoints of your against Charlotte (11/16) ... Posted a season-high-tying five points versus Grambling State (11/25), also pulling down five rebounds ... Notched two points and five rebounds against Loyola Chicago (12/6) ... Blocked a season-best two shots, good for a game high, and had two rebounds at FIU (12/16) ... Posted two points and four rebounds against No. 15/16 Virginia Tech (1/11) ... Tallied a season-high six rebounds, tied for the most on the team, at No. 9/8 Louisville (1/15) ... Registered two points and five boards at Wake Forest (2/2) ... Finished with four points, two rebounds and a season-high two steals, tied for the game lead, at fifth-ranked Florida State (2/6) ... Recorded four points and four rebounds in a season-high 17 minutes at No. 13/14 Duke (2/19) ... Suffered a season-ending injury in Miami's regular season finale versus Georgia Tech (2/26)

As a Sophomore (2015-16): Played in all 33 games and earned a pair of starts ... Averaged 1.9 points and 2.7 rebounds ... Finished fifth on the team As a Sophorore (2013-16): Played in all 33 garlies and earned a pair of starts ... Averaged 1.9 points and 2.7 rebounds. ... Finished nitri of the team in both blocked shots (nine) and offensive rebounds (38) ... Scored four points and pabbed six rebounds in 20 minutes against Bethune-Cookman (1/1/15) ... Tallied six points and made both of her free throw attempts versus Milwaukee (11/27) ... Led all players with eight rebounds in Miami's win over UMass Lowell (12/6) ... Recorded six boards and attempted a career-high six free throws against FIU (12/22) ... Pulled down seven rebounds in a co-season-high 21 minutes in the Hurricanes' victory at North Carolina (1/17) ... Blocked two shots at Boston College (2/4) ... Logged six points on 3-of-4 shooting to go along with a team-best six rebounds, a game- and career-high three blocked shots and a co-game-high, career-high-tying three steals at third-ranked Notre Dame (3/5) ... Made the first start of her career in an overtime win versus Virginia Tech (2/21) ... Also received the starting nod against No. 10/10 Louisville (2/25).

As a Freshman (2014-15): Played in all 33 games and ranked third on the team with 15 blocked shots ... Grabbed 105 rebounds on the season ...

Made her Miami debut against Oakland (11/14), scoring four points in the game ... Had a then-career-best six rebounds in 13 minutes in the win over North
Florida (11/21) to tie for the game high ... Grabbed five rebounds against Illinois State (11/28) ... Her five rebounds in 11 minutes against Jacksonville (12/6) tied for the game high ... Set career highs with six points and three made field goals against Florida A&M (12/28), also grabbing five rebounds in the game ... Matched career highs with six points, a team-high six rebounds, three made field goals and two steals in the Miami Holiday Tournament championship game against LSU (12/29) ... Blocked multiple shots for the first time in her career in the win over Boston College (1/4) ... Matched a then-career high with six rebounds in 20 minutes of action at Virginia Tech (1/11) ... Set a then-career high with 23 minutes played against Virginia (1/21) and also equaled her then-career best with six rebounds ... Blocked two shots at fourth-ranked Louisville (1/25), tying her season best ... Recorded multiple assists for the first time in her career against Virginia Tech (2/5) and also equaled her season high with two blocks ... Grabbed a team-leading, career-high 10 rebounds at No. 9/8 Florida State (2/8) and also played a career-high 27 minutes in the game.

High School: Graduated from Riverdale Baptist School ... Averaged 12 points, 12 rebounds and 2.5 blocks as a senior, and her team was ranked No. 10 by ESPN ... Won the Dick's Sporting Goods High School National Tournament at Madison Square Garden as a senior and the National Association of Christian Athletes championship ... McDonald's All-American Game nominee and MVP of the 2014 Roundball Classic ... Selected to the All-Gazette Second Team as a senior ... As a junior at North Point High School, helped the team to a 4A state title and the first undefeated season in school history at 27-0, finishing No. 25 in the ESPN rankings ... Started every game of her high school basketball career ... Received two varsity letters in cross country and two in track and field ... Won the Minds in Motion Scholar Award and the Scholar Athlete Award at North Point ... Riverdale Baptist Distinguished Honor Roll as a senior, North Point Highest Honors and Honor Roll the prior three years ... Member of the National Honor Society ... Three-year WNBA veteran Tianna Hawkins also attended Riverdale Baptist.

Personal: Full name is Khaila Alese Prather ... Name is pronounced KAY-Luh PRAY-Thur ... Nicknames are "KP" and "KK" ... Born June 21, 1996 ... Parents are Craig and Susan Prather ... Has an older brother, Craig, Jr. ... Father is a captain in the U.S. Navy and played basketball at the U.S. Naval Academy, where he was a teammate of eventual NBA Hall of Famer David Robinson on the 1986-87 team that went 30-5 ... Career goal is to be a pediatrician ... Enjoys writing poetry and reading ... Athletic role models are Elena Delle Donne of the Washington Mystics and Candace Parker of the Los Angeles Sparks.

CARE	ER S	TAT	ISTIC	S		Total			3-Po	int		Free	Throw	/S		Reb	ounds	;						Sco	ring
Year	GF	GS '	Min	Avg	FG	FGA	Pct	FG	FGA	Pct	FT	FTA	Pct	Off	Def	Tot	Avg	PF	FO	Ast	TO	Blk	Stl	Pts	Avg
2014-15	33	0	393	11.9	22	69	.319	0	0	.000	17	36	.472	41	64	105	3.2	61	0	7	30	15	11	61	1.8
2015-16	33	2	351	10.6	24	67	.358	0	0	.000	14	35	.400	38	50	88	2.7	48	0	5	40	9	16	62	1.9
2016-17	27	0	220	8.1	12	43	.279	0	0	.000	9	26	.346	41	26	67	2.5	36	1	1	19	6	11	33	1.2
2017-18	DN	Р																							
2018-19	5	1	71	14.2	8	15	.533	0	0	.000	3	6	.500	7	6	13	2.6	10	0	3	3	2	2	19	3.8
TOTAL	98	3	1035	10.6	66	194	.340	0	0	.000	43	103	.417	127	146	273	2.8	155	1	16	92	32	40	175	1.8





REBECCA RIPLEY

Redshirt Freshman | Guard/Forward | 6-0

Stratham, N.H. | New Hampton School

- Missed last season after having surgery on Nov. 22, 2017 for a lower extremity injury
- The first player from New England whom Meier has signed in her tenure at Miami
- Can stretch the floor with her shooting range and brings physicality to the guard/forward spot
- Relentless competitor on the glass who rebounds well

As a Freshman (2017-18): Redshirted due to lower extremity injury.

High School: Graduated from New Hampton School ... Ranked by ProspectsNation.com as a four-star recruit and the No. 125 player in the nation, including No. 21 among wings ... Four-year high school starter competed in the 2017 Rose Classic and was a McDonald's All-American Game nominee ... Averaged 20.0 points, 10.0 rebounds and 2.0 assists per game as a senior ... Garnered MVP honors and All-NEPSAC distinction for the second year in a row ... Aided her team to a 20-7 record and a berth in the NEPSAC AA championship game ... Named the New Hampshire Gatorade Player of the Year as a junior ... Posted 15.2 points, 10.5 points,

1.9 assists and 1.3 blocks per game ... Helped her team to a 21-7 mark and a NEPSAC AA semifinals appearance ... Averaged 15.0 points and 9.0 rebounds per game as a sophomore ... Logged 13.0 points and 8.0 rebounds an outing during her freshman season ... Member of the high honor roll her final three years of high school ... For her AAU basketball, played with the New York Gauchos on the Nike EYBL circuit ... Current NBA players Tyler Lydon and Noah Vonleh also attended New Hampton, as did former NBA players Rashad McCants and Darius Songaila, two-time MLB All-Star Roberto Hernandez, former U.S. Supreme Court justice Nathan Clifford and three ex-governors.

Personal: Full name is Rebecca Rae Ripley ... Goes by Becca ... Born Nov. 11, 1998 ... Parents are Jen and Bill Ripley ... Mother, a teacher, played Division III basketball at UMass Dartmouth ... Has an older brother, Neil ... Intends to major in marketing ... Career goal is to own a business or work at a large corporation ... Enjoys surfing, swimming and doing

* Recorded more than once with most recent listed community service ... Favorite athlete is LeBron James because of his relentlessness, effort and ability ... Best sports memory is defeating the top team her league. Worcester Academy, to reach the championship game as a senior ... Chose Miami because of its location, the quality of the ACC and the coaching staff, with whom she formed a great bond ... Committed to Miami over Ohio State, St. John's and Syracuse.

2018-19			
Opposition	Ρ	R	Α
at FIU	3	1	<u>A</u>
Stephen F. Austin	0	0	0
Hartford	-	-	-
Marquette	-	-	-
at Iowa State	0	1	0
Nebraska	2	0	0
Temple	0	0	0
at Purdue	3	0	0
Colorado	-	-	-
New Orleans	-	-	-
MD Eastern Shore	-	-	-
vs. Vanderbilt	0	0	0
vs. Alabama	3	0	0
Florida A&M	3	2	0
Central Michigan	-	-	-
Virginia Tech	-	-	-
at Wake Forest	0	0	0
Clemson	0	2	0
at Duke	-	-	-
North Carolina	-	-	-
at Syracuse	-	-	-
Boston College	-	-	-
at Florida State	-	-	-
Virginia	-	-	-
Notre Dame	-	-	-
at Pittsburgh	-	-	-
at Louisville	-	-	-
at Virginia Tech	-	-	-
Florida State	-	-	-
Georgia Tech	-	-	-
at NC State	-	-	-

Ripley Season / Career Highs

Season: 3*, vs. Florida A&M, 12/28/18 Career: 3*, vs. Florida A&M, 12/28/18

N/A Rebounds

Season: 2*, vs. Clemson, 11/10/19 Career: 2*, vs. Clemson, 11/10/19 2, vs. Clemson, 11/10/19

Assists

Season: 1, at FIU, 11/6/18 Career: 1, at FIU, 11/6/18

Steals Career: N/A **Blocked Shots**

Career: N/A Field Goals Made

Season: 1*, vs. Florida A&M, 12/28/18 Career: 1*, vs. Florida A&M, 12/28/18 N/A

Field Goal Attempts Season: 4, at FIU, 11/6/18

Career: 4, at FIU, 11/6/18 ACC: N/A Free Throws Made

Season: 2, vs. Nebraska, 11/23/18 Career: 2, vs. Nebraska, 11/23/18 ACC: N/A

Free Throw Attempts

Season: 2, vs. Nebraska, 11/23/18 Career: 2, vs. Nebraska, 11/23/18 N/A

3-Point Field Goals Made Season: 1*, vs. Florida A&M, 12/28/18 Career: 1*, vs. Florida A&M, 12/28/18

N/A

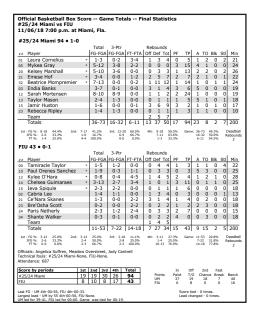
3-Point Field Goals Attempts

Season: 3, at FIU, 11/6/18 Career: 3, at FIU, 11/6/18 N/A

Minutes

Season: 10, at FIU, 11/6/18 Career: 10, at FIU, 11/6/18 1, at Wake Forest, 1/6/19

BOX SCORES



25/2	e Gai 4 Miam		315 FI	nai s	Stati								
	tsco Ce		Coral G	able	s. Fl	a.							
					-,								
0-1													
	Total	3-Ptr			ound								
	FG-FGA	FG-FGA	FT-FTA	Off	Def 1	Tot	PF	TP	A	TO	Blk	StI	Min
f	3-7	1-2	0-0	0	1	1	3	7	2	2	0	0	15
9	6-10		1-1										29
9													17
9													21
9													30
													15
													3
													17
													21
													2
													13
	2-4	0-1	1-1				3	- 5	0	1	0	0	17
											_	_	
	20-55	12-26	8-9	11	1/ .	28	20	601	1/	20	0	9	200
5-12 4-7 0-0	41.7% 57.1% 0.0%	3rd: 3-13 2-5 2-2	23.1% 40.0% 100.0%	4th:	6-15 2-6 6-7	33.	3%	Game	12-	26 4	6.2%		Deadbai ebound 0
0	Total	3.Dtr		Dah	ound	le							
	FG-FGA	FG-FGA	FT-FTA	Off	Def 1	Tot	PF	TP	A	TO	Blk	Stil	Min
- 1	3-4	0-0	0-2	2	5	7	2	6	2	2	5	1	26
- 1	6-10	0-0	2-4	1	6	7	3	14	0	3	1	2	21
	3-7	3-6	0-0	1	0	1	2	9	8	2	0	1	27
a	9-15	5-8	2-2	0	3	3	1	25	3	1	0	0	29
9	3-6	2-4	0-0	1	3	4	0	8	3	2	0	2	27
	1-1	1-1	0-0	0	1	1	1	3	2	0	0	0	12
	2-2	1-1	1-2	0	3	3	4	6	1	0	0	1	16
	2-4	0-1	3-5	2	3	5	3	7	2	4	0	2	28
	1-2	0-0	1-2	0	0	0	3	3	1	2	0		8
	0-2	0-1	0-0	0	0	0	1	0	0	0	0	0	6
						4				1		_	
	30-53	12-22	9-17	10	25	35	20	81	22	17	6	11	200
8-18	44.4%	3rd: 7-12	58.3%	4th:	7-13			Game	: 30-	53 5			Deadbai
5-11	45.5%	3-4	75.0%		0-2	0.	0%		12-	22 5	4.5%	R	ebound
			100.076		3-10	50.	~~		9-1	, ,	4.979		4
			Mana										
LIII-NO	ne. #25/2	:+ mami-i	vone.										
1st	2nd 3rd	4th	Total				In	Of	r	2nd	Fa	st	
16			60					T/	o c				Bench
22	21 19	19	81				14 30			8			30 19
										-	-		
	74 444 00												
	24 4th-09: e was tied												
	9 9 9 9 9 9 9 9 9 9 9 9 9 9 9 9 9 9 9	FG-FGA F	Fig. 1	Fef-CA Fef-CA FEF-CA	FeFGA FeFGA FEFA Off 1 - 2 0 - 0 0 0 6 10 6 - 8 1 - 1 2 0 0 0 0 6 10 6 - 8 1 - 1 2 0 0 0 0 0 0 0 0 0	Foresta Fore	Fig. Act Fig. Act	FeFGA FeFGA FTFTA OTHOF TOF FFF	Fe-FGA FG-FGA FT-FTA Off Def Tot PF TP	Fig. Act Fig. Act	Fig. 24 Fig. 25 Fig. 26 Fig. 27 Fig.	Fefa Fefa Fefa Fefa Ord Tot Pt Tp A TO Bit	Fig. 24 Fig. 3 Fig. 4 Fig. 4

На	rtford 62 • 1-2		Total	3-Ptr			noun								
				S-Ptr FG-FGA	I — — .					1					
22	Player						Def		PF	TP			Blk		Min
10	Ella Awobajo	f	0-8	0-2	0-0	1	2	3	5	0	1	2	0	1	27
02	Sierra DaCosta	9	9-12	4-5	2-4	2	2	4	1	24	0	3	0	2	33
04	Jade Young	9	2-9	0-3	0-0	2	2	4	3	4	2	2	0	4	28
05	Lindsey Abed	9	6-10	4-6	2-4	1	1	2		18		2			38
13	Kelly Douglass	9	2-8	1-5	2-2	0	2		1	7	1	2	0	1	35
01	Jordan McLemore		0-3	0-2	0-0	0	2	2	1	0	1	2	1	1	13
03			0-0	0-0	0-0										
12	Lawrencia Moten		0-0	0-0	0-0	0	1	1	0	0	0	0	2	0	3
32	Jabria Ingram		3-6	1-2	0-0	0	0	0	2	7	1	0	0	0	16
40	Sierra Smith		1-3	0-0	0-0	0	0	0	2	2	0	0	0	0	6
	Team		22.52	10.35	C 10	3	3	6	10	-		2			200
	Totals		23-59	10-25	6-10	9	15	24	18	62	10	15	3	11	200
ist	FG %: 5-16 31.3% 2nd 3FG %: 1-3 33.3% FT %: 0-0 0.0%	6-16 3-7 0-0	37.5% 42.9% 0.0%	3rd: 7-15 5-10 1-2		4th:	5-12 1-5 5-8	21	1.7% 1.0% 2.5%	Gam	10- 6-1	25 4	99.0% 10.0% 50.0%		Deadbal Sebound 2
	Player			3-Ptr FG-FGA		Off	oun Def	Tot	PF	TP			Blk		Min
21	Emese Hof	f	10-12	0-0	1-2	3	4	7	2	21	1	5	1	1	30
							-				-				
32	Beatrice Mompremier		8-15	0-0	3-6	4	9	13	1	19	3	3	1	1	26
01	Laura Cornelius	9	2-5	2-5	0-2	4	2	13	1	19 6	6	3	0	1	34
01	Laura Cornelius Mykea Gray	9 9	2-5 0-4	2-5 0-2	0-2	4 1 0	0	13 3 0	1 4 2	19 6 0	6	3 3	0	1	34 20
01 05 20	Laura Cornelius Mykea Gray Kelsey Marshall	9	2-5 0-4 1-6	2-5 0-2 1-5	0-2 0-0 0-0	4 1 0 0	0 2	13 3 0 2	1 4 2 1	19 6 0 3	4	3 3 0	0	1 0	34 20 26
01 05 20 03	Laura Cornelius Mykea Gray Kelsey Marshall Endia Banks	9 9	2-5 0-4 1-6 4-5	2-5 0-2 1-5 0-0	0-2 0-0 0-0 3-4	4 1 0 0	0 2 6	13 3 0 2 7	1 4 2 1 0	19 6 0 3 11	6 4 2 5	3 3 0 1	0 0 0	1 0 1	34 20 26 20
01 05 20 03 12	Laura Cornelius Mykea Gray Kelsey Marshall Endia Banks Sarah Mortensen	9 9	2-5 0-4 1-6 4-5 2-3	2-5 0-2 1-5 0-0 2-3	0-2 0-0 0-0 3-4 0-0	4 1 0 0 1	2 0 2 6	13 3 0 2 7	1 4 2 1 0	19 6 0 3 11 6	6 4 2 5	3 3 3 0 1	0 0 0	1 0 1	34 20 26 20 19
01 05 20 03 12 13	Laura Cornelius Mykea Gray Kelsey Marshall Endia Banks Sarah Mortensen Taylor Mason	9 9	2-5 0-4 1-6 4-5 2-3 3-5	2-5 0-2 1-5 0-0 2-3 0-0	0-2 0-0 0-0 3-4 0-0 2-2	4 1 0 0 1 0	2 0 2 6 1 2	13 3 0 2 7 1 3	1 4 2 1 0 1	19 6 0 3 11 6 8	6 4 2 5 1	3 3 3 0 1 1 2	0 0 0 0 0	1 0 1 1 1 1	34 20 26 20 19 23
01 05 20 03 12 13	Laura Cornelius Mykea Gray Kelsey Marshall Endia Banks Sarah Mortensen Taylor Mason Jamir Huston	9 9	2-5 0-4 1-6 4-5 2-3	2-5 0-2 1-5 0-0 2-3	0-2 0-0 0-0 3-4 0-0	4 1 0 0 1 0 1 2	2 0 2 6 1 2	13 3 0 2 7 1 3 2	1 4 2 1 0	19 6 0 3 11 6	6 4 2 5	3 3 3 0 1	0 0 0	1 0 1	34 20 26 20 19
01 05 20 03	Laura Cornelius Mykea Gray Kelsey Marshall Endia Banks Sarah Mortensen Taylor Mason	9 9	2-5 0-4 1-6 4-5 2-3 3-5	2-5 0-2 1-5 0-0 2-3 0-0 0-0	0-2 0-0 0-0 3-4 0-0 2-2	4 1 0 0 1 0	2 0 2 6 1 2	13 3 0 2 7 1 3 2 5	1 4 2 1 0 1	19 6 0 3 11 6 8	6 4 2 5 1	3 3 3 0 1 1 2	0 0 0 0 0	1 0 1 1 1 1	34 20 26 20 19 23 2
01 05 20 03 12 13 15	Laura Cornelius Mykea Gray Mykea Gray Marshall Endia Banks Sarah Mortensen Taylor Mason Jamir Huston Team Totals - FG %: 5-15 33.3% 2nd 37G %: 15 20.0%	9 9 9 : 6-12 1-3 3-4	2-5 0-4 1-6 4-5 2-3 3-5 0-1 30-56	2-5 0-2 1-5 0-0 2-3 0-0 0-0 5-15	0-2 0-0 0-0 3-4 0-0 2-2 1-2 10-18	4 1 0 0 1 0 1 2 2	2 0 2 6 1 2 0 3	13 3 0 2 7 1 3 2 5	1 4 2 1 0 1 0 0	19 6 0 3 11 6 8 1	6 4 2 5 1 0	3 3 0 1 1 2 0	0 0 0 0 0 0 0	1 0 1 1 1 0	34 20 26 20 19 23 2
01 05 20 03 12 13 15 Offi Ted Atte	Laura Cornelius Mykea Gray Kelsey Marshall Endia Banks Sarah Mortensen Taylor Mason Jamir Huston Team Totals Totals Team Totals Totals Team Totals Team Totals Team Totals Totals Team Totals Totals Team Totals Totals Team Totals	9 9 9 9 : 6-12 1-3 3-4 c Merri #25/;	2-5 0-4 1-6 4-5 2-3 3-5 0-1 30-56 50.0% 75.0% tt, Deann 24 Miami-	2-5 0-2 1-5 0-0 2-3 0-0 0-0 5-15 3rd: 11-1 2-4 3-6 a Jackson None.	0-2 0-0 0-0 3-4 0-0 2-2 1-2 10-18 50.0%	4 1 0 0 1 0 1 2 2	2 0 2 6 1 2 0 3 29	13 3 0 2 7 1 3 2 5	1 4 2 1 0 1 0 0 1 1 0 0 0	19 6 0 3 11 6 8 1	6 4 2 5 1 0 0	3 3 3 0 1 1 1 2 0	0 0 0 0 0 0 0 0 0	1 1 0 1 1 1 1 0	34 20 26 20 19 23 2 200 Deadbal
01 05 20 03 12 13 15 Offi Ted Atte	Laura Cornelius Mykea Gray Kelsey Marshall Endia Banks Sarah Mortensen Taylor Mason Jamir Huston Team Totals -150 % 5.15 33.3% 2nd 370 % 1.52 50.0% Listis: Dayl Humphrey, Marnical Fousit: Bartford-None. Indiance: 783 ore by periods	9 9 9 : 6-12 1-3 3-4 c Merri #25/2	2-5 0-4 1-6 4-5 2-3 3-5 0-1 30-56 50.0% 75.0% tt, Deanning 24 Miami-	2-5 0-2 1-5 0-0 2-3 0-0 0-0 5-15 3rd: 11-1: 2-4 3-6 a Jackson None.	0-2 0-0 0-0 3-4 0-0 2-2 1-2 10-18 50.0% 50.0%	4 1 0 0 1 0 1 2 2	2 0 2 6 1 2 0 3 29 8-14 1-3 2-4	13 3 0 2 7 1 3 2 5 43	1 4 2 1 0 1 0 0 0 1 1 1 0 0 1 1 1 1 1 1 1 1	19 6 0 3 11 6 8 1 75 Gam	6 4 2 5 1 0 0 0	3 3 3 0 1 1 2 0	0 0 0 0 0 0 0 0 0 0 0	1 1 0 1 1 1 0	34 20 26 20 19 23 2 200 Deadbal
01 05 20 03 12 13 15 Offi Ted Atte	Laura Cornelius Mykea Gray Kelsey Marshall Endia Banks Sarah Mortensen Taylor Mason Jamir Huston Team Totals Totals 15 3 33.3% 10 30.0% 10 30.0% 10 30.0% 10 30.0% 10 30.0% 10 30.0% 10 30.0% 10 30.0% 10 30.0% 10 30.0% 10 30.0% 10 30.0% 10 30.0% 10 30.0% 10 30.0% 10 30.0% 10 30.0% 10 30.0% 10 30.0% 10 30.0% 10 30.0% 10 30.0% 10 30.0% 10 30.0% 10 30.0% 10 30.0% 10 30.0% 10 30.0% 10 30.0% 10 30.0% 10 30.0% 10 30.0% 10 30.0% 10 30.0% 10 30.0% 10 30.0% 10 30.0% 10 30.0% 10 30.0% 10 30.0% 10 30.0% 10 30.0% 10 30.0% 10 30.0% 10 30.0% 10 30.0% 10 30.0% 10 30.0% 10 30.0% 10 30.0% 10 30.0% 10 30.0% 10 30.0% 10 30.0% 10 30.0% 10 30.0% 10 30.0% 10 30.0% 10 30.0% 10 30.0% 10 30.0% 10 30.0% 10 30.0% 10 30.0% 10 30.0% 10 30.0% 10 30.0% 10 30.0% 10 30.0% 10 30.0% 10 30.0% 10 30.0% 10 30.0% 10 30.0% 10 30.0% 10 30.0% 10 30.0% 10 30.0% 10 30.0% 10 30.0% 10 30.0% 10 30.0% 10 30.0% 10 30.0% 10 30.0% 10 30.0% 10 30.0% 10 30.0% 10 30.0% 10 30.0% 10 30.0% 10 30.0% 10 30.0% 10 30.0% 10 30.0% 10 30.0% 10 30.0% 10 30.0% 10 30.0% 10 30.0% 10 30.0% 10 30.0% 10 30.0% 10 30.0% 10 30.0% 10 30.0% 10 30.0% 10 30.0% 10 30.0% 10 30.0% 10 30.0% 10 30.0% 10 30.0% 10 30.0% 10 30.0% 10 30.0% 10 30.0% 10 30.0% 10 30.0% 10 30.0% 10 30.0% 10 30.0% 10 30.0% 10 30.0% 10 30.0% 10 30.0% 10 30.0% 10 30.0% 10 30.0% 10 30.0% 10 30.0% 10 30.0% 10 30.0% 10 30.0% 10 30.0% 10 30.0% 10 30.0% 10 30.0% 10 30.0% 10 30.0% 10 30.0% 10 30.0% 10 30.0% 10 30.0% 10 30.0% 10 30.0% 10 30.0% 10 30.0% 10 30.0% 10 30.0% 10 30.0% 10 30.0% 10 30.0% 10 30.0% 10 30.0% 10 30.0% 10 30.0% 10 30.0% 10 30.0% 10 30.0% 10 30.0% 10 30.0% 10 30.0% 10 30.0% 10 30.0% 10 30.0% 10 30.0% 10 30.0% 10 30.0% 10 30.0% 10 30.0% 10 30.0% 10 30.0% 10 30.0% 10 30.0% 10 30.0% 10 30.0% 10 30.0% 10 30.0% 10 30.0% 10 30.0% 10 30.0% 10 30.0% 10 30.0% 10 30.0% 10 30.0% 10 30.0% 10 30.0% 10 30.0% 10 30.0% 10 30.0% 10 30.0% 10 30.0% 10 30.0% 10 30.0% 10 30.0% 10 30.0% 10 30.0% 10 30.0% 10 30.0% 10 30.0% 10 30.0% 10 30.0% 10 30.0% 10 30.0% 10 30.0% 10 30.0% 10 30.0% 10 30.0% 10 30.0% 10 30.0% 10 30.0% 10 30.0% 10	9 9 9 9 9 113 114 11	2-5 0-4 1-6 4-5 2-3 3-5 0-1 30-56 50.0% 33.3% 75.0% tt, Deann 24 Miami-	2-5 0-2 1-5 0-0 2-3 0-0 0-0 5-15 3rd: 11-1: 2-4 3-6 a Jackson None.	0-2 0-0 0-0 3-4 0-0 2-2 1-2 10-18 50.0% 50.0%	4 1 0 0 1 0 1 2 2	2 0 2 6 1 2 0 3 29	13 3 0 2 7 1 3 2 5 43 5	1 4 2 1 0 0 1 1 0 0 0 1 1 1 1 1 1 1 1 1 1 1	19 6 0 3 11 6 8 1	6 4 2 5 1 0 0 22 22 22 23 30 5 5 10	3 3 3 0 1 1 1 2 0 18 18 5 5 5 5 5 5 5 5 5 7 8 8 8 8 8 8 8 8 8	0 0 0 0 0 0 0 0 0 2 33.3%	1 1 0 1 1 1 1 0 7	34 20 26 20 19 23 2 200 Deadbal ebound 5
01 05 20 03 12 13 15 Offi Ted Atte	Laura Cornelius Mykea Gray Kelsey Marshall Endia Banks Sarah Mortensen Taylor Mason Jamir Huston Team Totals -150 % 5.15 33.3% 2nd 370 % 1.52 50.0% Listis: Dayl Humphrey, Marnical Fousit: Bartford-None. Indiance: 783 ore by periods	9 9 9 : 6-12 1-3 3-4 c Merri #25/2	2-5 0-4 1-6 4-5 2-3 3-5 0-1 30-56 50.0% 75.0% tt, Deanning 24 Miami-	2-5 0-2 1-5 0-0 2-3 0-0 0-0 5-15 3rd: 11-1: 2-4 3-6 a Jackson None.	0-2 0-0 0-0 3-4 0-0 2-2 1-2 10-18 50.0% 50.0%	4 1 0 0 1 0 1 2 2	2 0 2 6 1 2 0 3 29 8-14 1-3 2-4	13 3 0 2 7 1 3 2 5 43 5	1 4 2 1 0 0 1 1 0 0 0	19 6 0 3 11 6 8 1 75 Gam	22 22 22 6 7 7 8 8 9 9 9 9 9 9 9 9 9 9 9 9 9 9 9 9	3 3 3 0 1 1 1 2 0	0 0 0 0 0 0 0 0 0 0 2 33.6%	1 1 0 1 1 1 1 0 7	34 20 26 20 19 23 2 200 Deadbal sebound 5

	icial Basketball Bo			ne Tota	als Fi	nal s	Stati	isti	cs					_	_
	9 Marquette vs #24 15/18 7:00 p.m. a			I C	I C-	LI	Ela								
			sco cen	ter C	oral Ga	Dies,	, Fla								
#1	9 Marquette 55 • 3	3-1													
			Total	3-Ptr			oun								
	Player				FT-FTA		Def '			TP		TO			
12	Erika Davenport	f	6-9	0-1	3-4	5	2	7	4	15	1	2	0	3	34
01	Danielle King	g	4-14	2-7	0-0	2	2	4	1	10	2	1	0	4	35
05	Natisha Hiedeman	g	3-11	2-7	1-4	0	8	8	3	9	3	2	1	3	28
11	Allazia Blockton	9	2-14	1-6	2-2	2	3	5	3	7	3	2	0	0	28
15	Amani Wilborn	g	1-9	0-2	2-2	1	2	3	4	4	1	2	0	2	30
	Altia Anderson		0-0	0-0	0-0	1	1	2	0	0	0	0	1	0	2
	Selena Lott		0-1	0-1	1-4	1	0	1	1	1	2	0	0	0	15
30	Isabelle Spingola		1-3	0-2	0-0	0	2	2	0	2	0	0	0	1	11
42	Lauren Van Kleunen Team		3-9	1-4	0-2	2	2	4	2	7	1	0	0	0	17
	Totals		20-70	6-30	9-18	16	25	41	18	55	13	9	2	13	200
1st	FG %: 4-18 22.2% 2: 3FG %: 1-10 10.0% FT %: 1-4 25.0%	nd: 5-17 1-5 1-2	29.4% 20.0% 50.0%	3rd: 7-16 4-9 5-10	44,4%	4th:	4-19 0-6 2-2	- 0	1.1% 0.0% 0.0%	Game	20-7 6-3 9-1	0 2	8.6% 0.0% 0.0%		Deadba eboun 7
#2	4 Miami 63 • 4-0														
			Total	3-Ptr			oun								
	Player			FG-FGA	FT-FTA		Def '			TP		TO		Stl	Min
	Emese Hof	f	4-10	0-0	2-3	5		10	4	10	2	3	2	1	28
32	Beatrice Mompremie	er f	10-20	0-0	4-9	8	13	21	3	24	1	3	0	1	34
01	Laura Cornelius	q	2-5	1-3	5-6	0	0	0	1	10	2	1	0	1	33
	Mykea Gray	g	2-6	1-3	0-0	0	0	0	1	5	2	4	0	0	21
20	Kelsey Marshall	9	3-11	2-7	0-0	1	7	8	4	8	3	4	0	0	30
	Endia Banks		1-5	1-2	0-0	1	4	5	1	3	3	2	0	0	23
12	Sarah Mortensen		0-2	0-2	0-0	1	3	4	1	0	1	0	0	0	15
13	Taylor Mason		1-5	0-1	1-1	0	1	1	2	3	1	1	0	0	13
15	Jamir Huston		0-0	0-0	0-0	0	0	0	0	0	0	1	0	0	3
	Team Totals		23-64	5-18		20	3	7					_	_	200
	lotais		23-64	5-18	12-19	20	36	56	1/	63	15	19	2	3	200
1st	FG %: 6-17 35.3% 2: 3FG %: 2-4 50.0% FT %: 2-3 66.7%	nd: 6-20 2-7 0-0	30.0% 28.6% 0.0%	3rd: 9-15 1-5 5-8	20.0%	4th:	2-12 0-2 5-8	- (5.7% 0.0% 2.5%	Game	23-6 5-1	4 3 8 2 9 6	5.9% 7.8%		Deadba eboun
					02.5%		3-8	ь.	1.579		12-1	у 6	3.2%		3
	ials: Jules Gallien, Metta nical fouls: #19 Marquet														
	nicai rouis: #19 marquet ndance: 855	te-wone.	# 24 Midi	iii-wone.											
	ni advances to Preseason	WNIT d	nampions	nip game											
	re by periods		2nd 3rd		Total				In	Of		2nd	Fa		
#19	Marquette	10	12 23		55		Point MU	s	Paint 28	T/0		nance 13	Bro 1		Bench 10
#24	Miami	16	14 24	9	63		LIM		36	- 5		17	-		6

#2	4 Miami 52 • 4-1													
			Total	3-Ptr			ound:							
	Player		FG-FGA	FG-FGA	FT-FTA	Off	Def T	ot P		Α	TO	Blk	Stl	Min
01	Laura Cornelius	×	1-5	0-2	0-0	0	0		1 2	3	4	0	0	29
05	Mykea Gray	×	2-7	1-5	0-0	2	1		1 5	1	2	0	0	19
20	Kelsey Marshall	×	2-10	0-4	2-2	0	4	4		0	0	0	0	27
21	Emese Hof	×	5-9	0-0	4-5	5	4		3 14	1	3	5	0	28
32	Beatrice Mompremier	×	2-6	0-0	1-1	0	8		1 5	0	4	0	0	17
03	Endia Banks		3-7	0-3	0-2	0	3	3 :		2	1	0	1	22
12	Sarah Mortensen		1-5	0-1	0-0	1	2		1 2	0	2	1	1	13
13	Taylor Mason		3-10	1-4	2-2	0	2		9 4 3	1	0	0	1 2	26 15
15	Jamir Huston		1-4	0-0	1-4		1			0	1	1		
23	Rebecca Ripley		0-1	0-1	0-0	1	0	1 (0 0	0	2	0	0	4
	Team Totals	_	20-64	2.20	10.16				2 52	8	20	-	-	200
	lotais		20-64	2-20	10-16	14	29 4	3 2	2 52	8	20	/	5	200
	- FG %: 7-17 41.2% 2nd: 4-3FG %: 1-6 16.7% 1 PT %: 3-3 100.0% 0	3	26.7% 20.0% 0.0%	3rd: 5-16 0-4 2-2	31.3% 0.0% 100.0%	4th:	4-16 0-5 5-9	25.09 0.09 55.69		20- 2- 10-	20 :	31.3% 10.0% 52.5%		Deadball ebounds 4
Iov	wa State 75 • 4-0		Total	3-Ptr		Ret	ound:							
	Player		FG-FGA	FG-FGA	FT-FTA	Off	Def T	ot P	F TP	Α	то	Blk	StI	Min
01	Madison Wise	×	4-10	1-5	0-0	1	5	6 () 9	3	2	0	1	35
21	Bridget Carleton	×	5-14	1-6	4-7	1	6	7 :	3 15	3	2	3	3	36
24	Ashley Joens	×	3-9	1-5	2-5	0	4	4	1 9	0	0	1	0	30
32	Meredith Burkhall	×	0-2	0-0	0-0	1	1		0 0	0	0	0	0	6
33	Alexa Middleton	×	4-9	1-3	0-0	0	2		1 9	2	4	0	1	21
04	Rae Johnson		1-1	1-1	1-2	0	3	3 :		3	1	0	2	19
10	Nia Washington		0-0	0-0	0-0	0	0	0 :		1	1	0	0	2
11	Jade Thurmon		0-1	0-0	0-0	0	0		0 0	0	0	0	0	2
13	Adriana Camber		1-2	1-2	0-0	1	0		3	0	0	0	0	13
14	Lauren Mills		0-1	0-0	0-0	0	0		0 0	0	0	0	0	2
15	Ines Nezerwa		6-9	0-0	3-3	3	3		3 15	0	1	0	1	12
25	Kristin Scott		4-7	1-3	2-2	2	6	8 :	3 11	0	2	1	0	22
	Team Totals		28-65	7-25	12-19	11		2 1	5 75	12	14	5	8	200
	- FG %: 9-19 47.4% 2nd: 5- 3FG %: 4-8 50.0% 1	15 -6 -2	33.3% 16.7% 100.0%	3rd: 7-16 0-7 3-5	43.8% 0.0% 60.0%		7-15 2-4 5-7	46.79 50.09 71.49	Game		65 4	13.1% 18.0% 13.2%	- 1	Deadball ebounds 4,1
Tech Atte Iowa All-T	dals: Gina Cross, Kevin Pethtel nnical fouls: #24 Miami-None. I ndance: 10064 a State wins the Preseason WN fournament Team: J. McKay (A of (UM), M. Wise (ISU), B. Car	IT UB	champion), A. Bloc on (ISU-M	lone. ship kton (MAF VP)		ompre	mier (
	re by periods 1s	it	2nd 3rd		Total 52		Points		in Of		2nd	Fa e Bre		Rench
	a State 2		13 17		75		UM		2 9		5			20
LOW.	a state Z	7	13 17	121	15		ISU	3	18 23		12		5	33
act	FG - UM 4th-01:29, ISU 4th-01:10 est lead - UM by 5 1st-09:03, ISU	ı.							Score ti	ed - 3	2 time	s.		

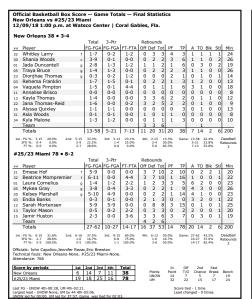
Ne	icial Basketball Box : braska vs #24/22 Mi /23/18 3:15 p.m. at	ami						cs						
Ne	braska 68 • 1-3													
			Total	3-Ptr		Rebo	unds .							
**	Player		FG-FGA	FG-FGA	FT-FTA	Off De	ef Tot	PF	TP	Α	TO	Blk	Stl	Min
24	Maddie Simon	f	1-2	0-1	0-0		3 3	2	2	2	2	0	0	14
31	Kate Cain	c	4-9	0-0	0-0		1 3	0	8	1	2	1	1	27
03	Hannah Whitish	q	4-7	4-6	1-2		1 1	2	13	1	4	0	1	23
05	Nicea Eliely	9	3-3	1-1	3-5		4 5	1	10	2	2	1	2	22
33	Taylor Kissinger	q	2-5	2-4	0-0		2 3	3	6	3	3	0	0	23
04	Sam Haiby		6-12	0-3	2-2		5 5	0	14	2	1	0	2	22
11	Kristian Hudson		1-5	0-1	1-2		2 3	0	3	1	2	0	0	18
13	Ashtyn Veerbeek		2-6	0-2	0-0		1 2	3	4	1	2	0	0	13
14	Grace Mitchell		0-3	0-1	0-0		0 0	0	0	1	0	0	0	7
32	Leigha Brown		2-6 0-1	2-5 0-1	2-2 0-0		1 1	3	8	2	0	0	0	16 15
44	Kayla Mershon Team		0-1	0-1	0-0		0 0	1	ان	2	1	U	U	15
_	Totals		25-59	9-25	9-13		6 35	15	68	16	19	2	6	200
	TOLdis		25-59	9-23	9-13	9 2	0 22	15	001	10	19	2	ol	200
1st		4-14	28.6%	3rd: 9-13	69.2%			5.3%	Game	: 25-5		2.4%		eadball
	3FG %: 1-4 25.0% FT %: 2-2 100.0%	2-7	0.0%	4-7 2-3	57.1% 66.7%			2.5%		9-2	3 6	5.0%	R	ebounds 2
														1
#2	4/22 Miami 82 • 5-1					Reho								
			Total	3-Ptr										
**	Plaver								I				انتم	
				FG-FGA		Off D	ef Tot		TP		то		Stl	Min
21	Emese Hof	f	3-7	0-0	0-1	Off De	ef Tot	3	6	1	2	1	3	26
32	Emese Hof Beatrice Mompremier	f	3-7 8-11	0-0 0-0	0-1 4-7	Off De	ef Tot 6 9 7 13	3	6 20	1	2	1 2	3	26 29
32 01	Emese Hof Beatrice Mompremier Laura Cornelius	f g	3-7 8-11 7-15	0-0 0-0 4-9	0-1 4-7 5-5	Off De 3 6 2	ef Tot 6 9 7 13 5 7	3 2 3	6 20 23	1 0 7	2 2 3	1 2 0	3 1 6	26 29 33
32 01 05	Emese Hof Beatrice Mompremier Laura Cornelius Mykea Gray	f 9	3-7 8-11 7-15 2-7	0-0 0-0 4-9 0-3	0-1 4-7 5-5 0-0	Off De 3 6 2 0	ef Tot 6 9 7 13 5 7 0 0	3 2 3	6 20 23 4	1 0 7 0	2 2 3 3	1 2 0 0	3 1 6 3	26 29 33 19
32 01 05 20	Emese Hof Beatrice Mompremier Laura Cornelius Mykea Gray Kelsey Marshall	f g	3-7 8-11 7-15 2-7 6-14	0-0 0-0 4-9 0-3 4-10	0-1 4-7 5-5 0-0 0-0	3 6 2 0	ef Tot 6 9 7 13 5 7 0 0 1 1	3 2 3 3 0	6 20 23 4 16	1 0 7 0 1	2 2 3 3	1 2 0 0	3 1 6 3	26 29 33 19 30
32 01 05 20	Emese Hof Beatrice Mompremier Laura Cornelius Mykea Gray Kelsey Marshall Endia Banks	f 9	3-7 8-11 7-15 2-7 6-14 3-7	0-0 0-0 4-9 0-3 4-10 0-2	0-1 4-7 5-5 0-0 0-0	3 6 2 0 0	ef Tot 6 9 7 13 5 7 0 0 1 1 0 2	3 2 3 3 0 0	6 20 23 4 16 6	1 0 7 0 1 4	2 2 3 3 1	1 2 0 0 0 0	3 1 6 3 1	26 29 33 19 30 22
32 01 05 20 03 12	Emese Hof Beatrice Mompremier Laura Cornelius Mykea Gray Kelsey Marshall Endia Banks Sarah Mortensen	f 9	3-7 8-11 7-15 2-7 6-14 3-7 0-5	0-0 0-0 4-9 0-3 4-10 0-2 0-4	0-1 4-7 5-5 0-0 0-0 0-0	3 6 2 0 0 2	ef Tot 6 9 7 13 5 7 0 0 1 1 0 2 1 1	3 2 3 3 0 0	6 20 23 4 16 6 0	1 0 7 0 1 4	2 2 3 3 1 0 0	1 2 0 0 0 0	3 1 6 3 1 0 0	26 29 33 19 30 22 15
32 01 05 20 03 12 13	Emese Hof Beatrice Mompremier Laura Cornelius Mykea Gray Kelsey Marshall Endia Banks Sarah Mortensen Taylor Mason	f 9	3-7 8-11 7-15 2-7 6-14 3-7 0-5 2-5	0-0 0-0 4-9 0-3 4-10 0-2 0-4 1-3	0-1 4-7 5-5 0-0 0-0 0-0 0-0	3 6 2 0 0 2 0 2	ef Tot 6 9 7 13 5 7 0 0 1 1 0 2 1 1 3 5	3 2 3 3 0 0 2	6 20 23 4 16 6 0 5	1 0 7 0 1 4 0	2 2 3 3 1 0 0 2	1 2 0 0 0 0 0	3 1 6 3 1 0 0	26 29 33 19 30 22 15
32 01 05 20 03 12 13	Emese Hof Beatrice Mompremier Laura Cornelius Mykea Gray Kelsey Marshall Endia Banks Sarah Mortensen Taylor Mason Jamir Huston	f 9	3-7 8-11 7-15 2-7 6-14 3-7 0-5 2-5 0-0	0-0 0-0 4-9 0-3 4-10 0-2 0-4 1-3 0-0	0-1 4-7 5-5 0-0 0-0 0-0 0-0 0-0	Off De 3 6 2 0 0 2 0 2 1	ef Tot 6 9 7 13 5 7 0 0 1 1 0 2 1 1 3 5 2 3	3 2 3 3 0 0 2 0	6 20 23 4 16 6 0 5	1 0 7 0 1 4 0 0	2 2 3 3 1 0 0 2	1 2 0 0 0 0 0 0	3 1 6 3 1 0 0 0	26 29 33 19 30 22 15 19 5
32 01 05 20 03 12 13	Emese Hof Beatrice Mompremier Laura Cornelius Mykea Gray Kelsey Marshall Endia Banks Sarah Mortensen Taylor Mason Jamir Huston Rebecca Ripley	f 9	3-7 8-11 7-15 2-7 6-14 3-7 0-5 2-5	0-0 0-0 4-9 0-3 4-10 0-2 0-4 1-3	0-1 4-7 5-5 0-0 0-0 0-0 0-0	Off De 3 6 2 0 0 2 0 2 1 0 0	ef Tot 6 9 7 13 5 7 0 0 1 1 0 2 1 1 3 5 2 3 0 0	3 2 3 3 0 0 2	6 20 23 4 16 6 0 5	1 0 7 0 1 4 0	2 2 3 3 1 0 0 2	1 2 0 0 0 0 0	3 1 6 3 1 0 0	26 29 33 19 30 22 15
32 01 05 20 03 12 13	Emese Hof Beatrice Mompremier Laura Cornelius Mykea Gray Kelsey Marshall Endia Banks Sarah Mortensen Taylor Mason Jamir Huston Rebecca Ripley Team	f 9	3-7 8-11 7-15 2-7 6-14 3-7 0-5 2-5 0-0	0-0 0-0 4-9 0-3 4-10 0-2 0-4 1-3 0-0 0-0	0-1 4-7 5-5 0-0 0-0 0-0 0-0 0-0 0-0 2-2	Off De 3 6 2 0 0 2 0 2 1 0 1	ef Tot 6 9 7 13 5 7 0 0 1 1 0 2 1 1 3 5 2 3 0 0 2 3	3 2 3 0 0 2 0 0 3	6 20 23 4 16 6 0 5 0 2	1 0 7 0 1 4 0 0 0	2 2 3 3 1 0 0 2 0	1 2 0 0 0 0 0 0 0	3 1 6 3 1 0 0 0 0	26 29 33 19 30 22 15 19 5
32 01 05 20 03 12 13 15 23	Emese Hof Beatrice Mompremier Laura Cornelius Mykea Gray Kelsey Marshall Endia Banks Sarah Mortensen Taylor Mason Jamir Huston Rebecca Ripley Team Totals	f 9 9	3-7 8-11 7-15 2-7 6-14 3-7 0-5 2-5 0-0 0-0	0-0 0-0 4-9 0-3 4-10 0-2 0-4 1-3 0-0 0-0	0-1 4-7 5-5 0-0 0-0 0-0 0-0 0-0 0-0 2-2	Off De 3 6 2 0 0 2 0 2 1 0 1 1 1 7 2	ef Tot 6 9 7 13 5 7 0 0 1 1 0 2 1 1 3 5 2 3 0 0 2 3	3 2 3 3 0 0 2 0 0 3	6 20 23 4 16 6 0 5 0 2	1 0 7 0 1 4 0 0 0 0	2 2 3 3 1 0 0 2 0 0	1 2 0 0 0 0 0 0 0	3 1 6 3 1 0 0 0 0	26 29 33 19 30 22 15 19 5 2
32 01 05 20 03 12 13 15 23	Emese Hof Beatrice Mompremier Laura Cornellus Mykea Gray Kelsey Marshall Endia Banks Sarah Mortensen Taylor Mason Jamir Huston Rebecca Ripley Team Totals	f 9 9 9	3-7 8-11 7-15 2-7 6-14 3-7 0-5 2-5 0-0 0-0 31-71	0-0 0-0 4-9 0-3 4-10 0-2 0-4 1-3 0-0 0-0 9-31	0-1 4-7 5-5 0-0 0-0 0-0 0-0 0-0 2-2 11-15	Off De 3 6 2 0 0 2 0 2 1 0 1 1 17 2 4th: 1	ef Tot 6 9 7 13 5 7 0 0 0 1 1 1 2 1 3 5 2 3 0 0 2 3 7 44	3 2 3 3 0 0 2 0 0 3	6 20 23 4 16 6 0 5 0 2	1 0 7 0 1 4 0 0 0 0	2 2 3 3 1 0 0 2 0 0	1 2 0 0 0 0 0 0 0 0 0 0	3 1 6 3 1 0 0 0 0 0	26 29 33 19 30 22 15 19 5 2
32 01 05 20 03 12 13 15 23	Emase Hof Beatrice Mompremier Laura Cornelius Mykea Gray Kelsey Marshall Endia Banks Sarah Mortensen Taylor Mason Jamir Huston Rebecca Ripley Team Totals 105 %: 8-19 42.1% 2nd: 750 %: 8-19 42.1% 2nd: 750 %: 8-19 42.1%	9 9 9 8-18 3-9 3-3	3-7 8-11 7-15 2-7 6-14 3-7 0-5 2-5 0-0 0-0 31-71	0-0 0-0 4-9 0-3 4-10 0-2 0-4 1-3 0-0 0-0 9-31 3rd: 8-19 2-7 0-0	0-1 4-7 5-5 0-0 0-0 0-0 0-0 0-0 2-2 11-15	Off De 3 6 2 0 0 2 0 2 1 0 1 1 17 2 4th: 1	ef Tot 6 9 7 13 5 7 0 0 0 1 1 1 2 1 3 5 2 3 0 0 2 3 7 44	3 2 3 3 0 0 2 0 0 3	6 20 23 4 16 6 0 5 0 2	1 0 7 0 1 4 0 0 0 0	2 2 3 3 1 0 0 2 0 0	1 2 0 0 0 0 0 0 0 0	3 1 6 3 1 0 0 0 0 0	26 29 33 19 30 22 15 19 5 2
32 01 05 20 03 12 13 15 23	Emese Hof Beatrice Mompremier Laura Cornelius Mykea Gray Kelsey Marshall Endia Banks Sarah Mortensen Taylor Mason Jamir Huston Rebecca Ripley Team Totals 160 % 10 7 4 15% 2065 Ff % 15 7 3 1.4%	8-18 3-9 3-3 anahe	3-7 8-11 7-15 2-7 6-14 3-7 0-5 2-5 0-0 0-0 31-71 44.4% 33.3% sr,Maj Fore	0-0 0-0 4-9 0-3 4-10 0-2 0-4 1-3 0-0 0-0 9-31 3rd: 8-19 2-7 0-0 0-bberg	0-1 4-7 5-5 0-0 0-0 0-0 0-0 0-0 2-2 11-15	Off De 3 6 2 0 0 2 0 2 1 0 1 1 17 2 4th: 1	ef Tot 6 9 7 13 5 7 0 0 0 1 1 1 2 1 3 5 2 3 0 0 2 3 7 44	3 2 3 3 0 0 2 0 0 3	6 20 23 4 16 6 0 5 0 2	1 0 7 0 1 4 0 0 0 0	2 2 3 3 1 0 0 2 0 0	1 2 0 0 0 0 0 0 0 0 0 0	3 1 6 3 1 0 0 0 0 0	26 29 33 19 30 22 15 19 5 2
32 01 05 20 03 12 13 15 23	Emese Hof Beatrice Mompremier Laura Cornelius Mykea Gray Kelsey Marshall Endia Banks Sarah Mortensen Taylor Mason Jamir Huston Rebecca Ripley Team Totals 1-76 %: 8-19 42-1% 2nd: 17-76 %: 8-19 42-1	8-18 3-9 3-3 anahe	3-7 8-11 7-15 2-7 6-14 3-7 0-5 2-5 0-0 0-0 31-71 44.4% 33.3% sr,Maj Fore	0-0 0-0 4-9 0-3 4-10 0-2 0-4 1-3 0-0 0-0 9-31 3rd: 8-19 2-7 0-0 0-bberg	0-1 4-7 5-5 0-0 0-0 0-0 0-0 0-0 2-2 11-15	Off De 3 6 2 0 0 2 0 2 1 0 1 1 17 2 4th: 1	ef Tot 6 9 7 13 5 7 0 0 0 1 1 1 2 1 3 5 2 3 0 0 2 3 7 44	3 2 3 3 0 0 2 0 0 3	6 20 23 4 16 6 0 5 0 2	1 0 7 0 1 4 0 0 0 0	2 2 3 3 1 0 0 2 0 0	1 2 0 0 0 0 0 0 0 0 0 0	3 1 6 3 1 0 0 0 0 0	26 29 33 19 30 22 15 19 5 2
32 01 05 20 03 12 13 15 23	Emese Hof Beatrice Mompremier Laura Cornelius Mykea Gray Kelsey Marshall Endia Banks Sarah Mortensen Taylor Mason Jamir Huston Rebecca Ripley Team Totals 160 % 10 7 4 15% 2065 Ff % 15 7 3 1.4%	8-18 3-9 3-3 anahe	3-7 8-11 7-15 2-7 6-14 3-7 0-5 2-5 0-0 0-0 31-71 44.4% 33.3% sr,Maj Fore	0-0 0-0 4-9 0-3 4-10 0-2 0-4 1-3 0-0 0-0 9-31 3rd: 8-19 2-7 0-0 0-bberg	0-1 4-7 5-5 0-0 0-0 0-0 0-0 0-0 2-2 11-15	Off De 3 6 2 0 0 2 0 2 1 0 1 1 17 2 4th: 1	ef Tot 6 9 7 13 5 7 0 0 0 1 1 1 2 1 3 5 2 3 0 0 2 3 7 44	3 2 3 3 0 0 2 0 0 3	6 20 23 4 16 6 0 5 0 2	1 0 7 0 1 4 0 0 0 0	2 2 3 3 1 0 0 2 0 0	1 2 0 0 0 0 0 0 0 0 0 0	3 1 6 3 1 0 0 0 0 0	26 29 33 19 30 22 15 19 5 2
32 01 05 20 03 12 13 15 23 Office Tech	Emese Hof Beatrice Mompremier Laura Cornelius Mykea Gray Kelsey Marshall Endia Banks Sarah Mortensen Taylor Mason Jamir Huston Rebecca Ripley Totals 160 Marshall 161 Marshall	8-18 3-9 3-3 anahe. #24,	3-7 8-11 7-15 2-7 6-14 3-7 0-5 2-5 0-0 0-0 31-71 44.4% 33.3% 100.0% r, Maj For '22 Miami	0-0 0-0 4-9 0-3 4-10 0-2 0-4 1-3 0-0 0-0 9-31 3rd: 8-19 2-7 0-0 obberg	0-1 4-7 5-5 0-0 0-0 0-0 0-0 0-0 2-2 11-15 42.1% 28.6% 0.0%	Off De 3 6 2 0 0 2 0 2 1 0 1 1 17 2 4th: 3	ef Tot 6 9 7 13 5 7 0 0 1 1 0 2 1 1 1 5 2 3 3 0 0 2 3 2 7 44	3 2 3 3 0 0 2 0 0 0 3 3 16 5.7% 5.5% 1.00%	6 20 23 4 16 6 6 0 5 0 2 82	1 0 7 0 1 4 0 0 0 0 0 1 3 1 9 3 1 1 1	2 2 3 3 1 0 0 0 2 0 0 0 13	1 2 0 0 0 0 0 0 0 0 0 0 0 0 0 0 0 0 0 0	3 1 6 3 1 0 0 0 0 0 0	26 29 33 19 30 22 15 19 5 2 2 200 Deadball abounds
32 01 05 20 03 12 13 15 23 Office Tech	Emese Hof Beatrice Mompremier Laura Cornelius Mykea Gray Kelsey Marshall Endia Banks neen Taylor Mason Jamir Huston Rebecca Ripley Team Totals 15 2 3 4 4 8 1 1 1 1 1 1 1 1 1 1 1 1 1 1 1 1 1	8-18 3-9 3-3 anahe. #24,	3-7 8-11 7-15 2-7 6-14 3-7 0-5 2-5 0-0 0-0 31-71 44.4% 100.0% x,Maj Fon 22 Miami	0-0 0-0 4-9 0-3 4-10 0-2 0-4 1-3 0-0 0-0 9-31 3rd: 8-19 2-7 0-0 sberg None.	0-1 4-7 5-5 0-0 0-0 0-0 0-0 2-2 11-15 42.1% 0.0%	Off De State of De	ef Tot 6 9 7 13 5 7 0 0 0 1 1 1 0 2 1 1 3 5 2 3 0 0 2 3 3 7 44 7 15 44 3 3 6	3 2 3 3 0 0 2 0 0 2 0 0 3 16 5.7% 5.5%	6 20 23 4 16 6 0 5 0 2 82 Game	1 0 7 0 1 1 4 0 0 0 0 0	2 2 3 3 1 0 0 2 0 0 0 13	1 2 0 0 0 0 0 0 0 0 0 0 0 0 0 0 0 0 0 0	3 1 6 3 1 0 0 0 0 0 0	26 29 33 19 30 22 15 19 5 2 2 200 Neadball ebounds
32 01 05 20 03 12 13 15 23 Office Tech	Emese Hof Beatrice Mompremier Laura Cornelius Mykea Gray Kelsey Marshall Endia Banks Sarah Mortensen Taylor Mason Jamir Huston Rebecca Ripley Totals 160 Marshall 161 Marshall	8-18 3-9 3-3 anahe. #24,	3-7 8-11 7-15 2-7 6-14 3-7 0-5 2-5 0-0 0-0 31-71 44.4% 33.3% 100.0% r, Maj For '22 Miami	0-0 0-0 4-9 0-3 4-10 0-2 0-4 1-3 0-0 0-0 9-31 3rd: 8-19 2-7 0-0 sberg None.	0-1 4-7 5-5 0-0 0-0 0-0 0-0 0-0 2-2 11-15 42.1% 28.6% 0.0%	Off De State of De	ef Tot 6 9 7 13 5 7 0 0 0 1 1 0 2 1 1 3 5 2 3 0 0 2 3 7 44	3 2 3 3 0 0 2 0 0 0 3 3 16 5.7% 5.5% 1.00%	6 20 23 4 16 6 6 0 5 0 2 82	1 0 7 0 1 1 4 0 0 0 0 0	2 2 3 3 1 0 0 0 2 0 0 0 13 71 4 11 2 11 2 11 5 7	1 2 0 0 0 0 0 0 0 0 0 0 0 0 0 0 0 0 0 0	3 1 6 3 1 0 0 0 0 0 0 14	26 29 33 19 30 22 15 19 5 2 2 200 Deadball abounds
32 01 05 20 03 12 13 15 23 Office Atte	Emese Nof Beatrice Mompremier Laura Cornelius Mykea Gray Kelsey Marshall Emelia Banks Carlia Car	8-18 3-9 3-3 3-1 1st 15 22	3-7 8-11 7-15 2-7 6-14 3-7 0-5 2-5 0-0 0-0 31-71 44.4% 33.3% 100.0% rr,Maj Forr 22 Miami	0-0 0-0 4-9 0-3 4-10 0-2 0-4 1-3 0-0 0-0 9-31 3rd: 8-19 2-7 0-0 eberg None.	0-1 4-7 5-5 0-0 0-0 0-0 0-0 2-2 11-15 42.1% 0.0%	Off De 3 6 2 0 0 2 0 2 1 0 0 1 1 17 2 4th: 3	ef Tot 6 9 7 13 5 7 0 0 0 1 1 0 2 1 1 3 5 2 3 0 0 2 3 7 44	3 2 3 3 0 0 0 2 0 0 3 3 16 5.7% 5.5% 5.5% 5.5% 5.5% 5.5% 5.5% 5.5%	6 20 23 4 16 6 0 5 0 2 82 Game	1 0 7 0 1 4 0 0 0 0 0 1 3 1 9 3 1 1 1 1 1 1 1 1 1 1 1 1 1 1 1	2 2 3 3 1 0 0 2 0 0 0 13 71 4 11 22 115 73	1 2 0 0 0 0 0 0 0 0 0 0 0 0 0 0 0 0 0 0	3 1 6 3 1 0 0 0 0 0 0 14	26 29 33 19 30 22 15 19 5 2 2 200 Neadball ebounds 1
32 01 05 20 03 12 13 15 23 Office Atte	Emese Nof Beatrice Mompremier Laura Comelius Mykea Gray Mykea Gray Medica Maria Laura Comelius Mykea Gray Mason Jamir Huston Rebecca Ripley Team Totals St. 1984 Sept. 1984 Sept	8-18 8-3-9 3-3 anahe. #24 15 22	3-7 8-11 7-15 2-7 6-14 3-7 0-5 2-5 0-0 0-0 31-71 44-49 100.0% r, Maj Fon '22 Miami 10 24 22 18	0-0 0-0 4-9 0-3 4-10 0-2 0-4 1-3 0-0 0-0 9-31 3rd: 8-19 2-2-2-7 0-0 sberg None.	0-1 4-7 5-5 0-0 0-0 0-0 0-0 2-2 11-15 42.1% 0.0%	Off De 3 6 2 0 0 2 0 2 1 0 0 1 1 17 2 4th: 3	ef Tot 6 9 7 13 5 7 0 0 0 1 1 0 2 1 1 3 5 2 3 0 0 2 3 7 44	3 2 3 3 0 0 0 2 0 0 3 3 16 5.7% 5.5% 5.5% 5.5% 5.5% 5.5% 5.5% 5.5%	6 20 23 4 16 6 0 5 0 2 82 Game	1 0 7 0 1 4 0 0 0 0 0 1 3 1 9 3 1 1 1 1 1 1 1 1 1 1 1 1 1 1 1	2 2 3 3 1 0 0 2 0 0 0 13 71 42 11 22 115 73	1 2 0 0 0 0 0 0 0 0 0 0 0 0 0 0 0 0 0 0	3 1 6 3 1 0 0 0 0 0 0 14	26 29 33 19 30 22 15 19 5 2 2 200 Neadball ebounds 1
32 01 05 20 03 12 13 15 23 Office Tech Atte	Emese Nof Beatrice Mompremier Laura Cornelius Mykea Gray Kelsey Marshall Emelia Banks Carlia Car	8-18 8-3-9 3-3 anahe. #24 15 22	3-7 8-11 7-15 2-7 6-14 3-7 0-5 2-5 0-0 0-0 31-71 44-49 100.0% r, Maj Fon '22 Miami 10 24 22 18	0-0 0-0 4-9 0-3 4-10 0-2 0-4 1-3 0-0 0-0 9-31 3rd: 8-19 2-2-2-7 0-0 sberg None.	0-1 4-7 5-5 0-0 0-0 0-0 0-0 2-2 11-15 42.1% 0.0%	Off De 3 6 2 0 0 2 0 2 1 0 0 1 1 17 2 4th: 3	ef Tot 6 9 7 13 5 7 0 0 0 1 1 0 2 1 1 3 5 2 3 0 0 2 3 7 44	3 2 3 3 0 0 0 2 0 0 3 3 16 5.7% 5.5% 5.5% 5.5% 5.5% 5.5% 5.5% 5.5%	6 20 23 4 16 6 0 5 0 2 82 Game	1 0 7 0 1 4 0 0 0 0 0 1 3 1 9 3 1 1 1 1 1 1 1 1 1 1 1 1 1 1 1	2 2 3 3 1 0 0 2 0 0 0 13 71 4 11 22 115 73	1 2 0 0 0 0 0 0 0 0 0 0 0 0 0 0 0 0 0 0	3 1 6 3 1 0 0 0 0 0 0 14	26 29 33 19 30 22 15 19 5 2 2 200 Neadball ebounds 1

Tem	ple 61 • 2-4													
			Total	3-Ptr			ound							
ee 1	Player		FG-FGA	FG-FGA	FT-FTA	Off I	Def T	ot F	PF 1	P	A T) Blk	Stl	Min
25 [Mia Davis	f	7-17	3-5	2-4	6		11				4 1	0	38
11 5	Shannen Atkinson	c	1-3	0-0	0-0	1	2		4	2	0	1 0	1	18
	Alliya Butts	9	8-19	2-9	0-0	3	2					3 0	3	38
05 I	Marissa Mackins	9	1-7	1-5	0-0	1	1	2	3			2 0	0	16
12	Emani Mayo	9	2-7	0-4	1-2	1	1	2	2		1	0 0	3	35
01 I	Lena Niang		2-6	2-6	0-0	0	2	2	4	6	1	1 0	0	17
03 I	Desiree Oliver		3-7	0-2	0-0	0	1		0		2	1 0	0	15
20 /	Alexa Williamson		0-1	0-0	0-0	1	1		0		0	0 0	0	5
24 5	Shantay Taylor		0-1	0-0	2-2	4	4	8	4	2	0	3 0	1	18
	Team					3	2	5						
	Totals		24-68	8-31	5-8	20	21 4	41 2	0 6	1 1	1 1	5 1	8	200
ist -	FG %: 5-17 29.4% 2nd: FG %: 2-8 25.0%	5-19 1-8	26.3%	3rd: 7-19	46.7% 44.4%	4th:	7-17 1-6	41.2		ame:	24-68 8-31	35.3% 25.8%		Deadba
	FG %: 2-8 25.0% FT %: 2-2 100.0%	2-3	66.7%	0-1	0.0%		1-6	50.0						
	/22 Miami 73 • 6-1		Total	3-Ptr		Reb	ound		%		5-8	62.5%		1,1
#24	1/22 Miami 73 • 6-1 Player			3-Ptr FG-FGA			ound	ls .		TP.		62.5% O Blk		
#24		f	FG-FGA 5-9		FT-FTA 3-4	Off I	ound Def T	ls fot F	PF 1	3	A TI	0 Blk 4 1	Stl 0	Min 31
#24	Player	f	FG-FGA 5-9 7-12	FG-FGA 0-0 1-1	FT-FTA	Off I	ound Def T 4 8 :	ls Tot F	PF 1 4 1 2 1	3	A TO	0 Blk 4 1 1 2	Stl 0 2	Min 31 33
#24	Player Emese Hof		FG-FGA 5-9	FG-FGA 0-0	FT-FTA 3-4 3-4 0-0	Off I	ound Def T 4 8:	s fot F	PF 1 4 1 2 1	3 8 8	A TI	0 Blk 4 1 1 2 3 0	Stl 0 2 0	Min 31 33 34
#24 ## [21 132 101 101 101 101 101 101 101 101 101 101 101 101 101 101 101 101 101 101 101 101 101 101 101 101 101 101 101 101 101 101 101 101 101 101 101 101 101 101 101 101 101 101 101 101 101 101 101 101 101 101 101 101 101 101 101 101 101 101 101 101 101 101 101 101 101 101 101 101 101 101 101 101 101 101 101 101 101 101 101 101 101 101 101 101 101 101 101 101 101 101 101 101 101 101 101 101 101 101 101 101 101 101 101 101 101 101 101 101 101 101 101 101 101 101 101 101 101 101 101 101 101 101 101 101 101 101 101 101 101 101 101 101 101 101 101 101 101 101 101 101 101 101 101 101 101 101 101 101 101 101 101 101 101 101 101 101 101 101 101 101 101 101 101 101 101 101 101 101 101 101 101 101 101 101 101 101 101 101 101 101 101 101 101 101 101 101 101 101 101 101 101 101 101 101 101 101 101 101 101 101 101 101 101 101 101 101 101 101 101 101 101 101 101 101 101 101 101 101 101 101 101 101 101 101 101 101 101 101 101 101 101 101 101 101 101 101 101 101 101 101 101 101 101 101 101 101 101 101 101 101 101 101 101 101 101 101 101 101 101 101 101 101 101 101 101 101 101 101 101 101 101 101 101 101 101 101 101 101 101 101 101 101 101 101 101 101 101 101 101 101 101 101 101 101 101 101 101 101 101 101 101 101 101 101 101 101 101 101 101 101 101 101 101 101 101 101 101 101 101 101 101 101 101 101 101 101 101 101 101 101 101 101 101 101 101 101 101 101	Player Emese Hof Beatrice Mompremier	f	5-9 7-12 3-7 1-7	FG-FGA 0-0 1-1 2-4 1-4	FT-FTA 3-4 3-4 0-0 2-2	0ff I 4 4 0 1	ound Def T 4 8:	s fot 8 12 4 3	PF 1 4 1 2 1 1	3 8 8 5	A TI 1 4 5	0 Blk 4 1 1 2 3 0 3 0	Stl 0 2 0 0	Min 31 33 34 29
#24 ## 24 ## 1 21 1 32 1 01 1 05 1 20	Player Emese Hof Beatrice Mompremier Laura Cornelius Mykea Gray Kelsey Marshall	f g	FG-FGA 5-9 7-12 3-7 1-7 6-9	FG-FGA 0-0 1-1 2-4 1-4 4-6	FT-FTA 3-4 3-4 0-0 2-2 1-2	0ff I 4 4 0 1	ound Def T 4 8 : 4 2	s s s s s s s s s s s s s s s s s s s	PF 1 4 1 2 1 1 2 0 1	.3 .8 .8 .5	A TO 1 4 5 3	O Blk 4 1 1 2 3 0 3 0 1 0	Stl 0 2 0 0	Min 31 33 34 29 31
#24	Player Emese Hof Beatrice Mompremier Laura Cornelius Mykea Gray Kelsey Marshall Endia Banks	f 9	5-9 7-12 3-7 1-7 6-9 2-6	FG-FGA 0-0 1-1 2-4 1-4 4-6 1-3	FT-FTA 3-4 3-4 0-0 2-2 1-2 0-3	Off I 4 4 0 1 1	ound Def T 4 8: 4 2 0	8 12 4 3 1	PF 1 4 1 2 1 1 2 0 1	3 8 8 5 7	A TO 1 4 5 3 3	O Blk 4 1 1 2 3 0 3 0 1 0 0 0	Stl 0 2 0 0 1 1 2	Min 31 33 34 29 31 14
#24 ## 1 21 1 32 1 05 1 05 1 03 1 12 5	Player Emese Hof Beatrice Mompremier Laura Cornelius Mykea Gray Kelsey Marshall Endia Banks Sarah Mortensen	f 9	5-9 7-12 3-7 1-7 6-9 2-6 0-1	FG-FGA 0-0 1-1 2-4 1-4 4-6 1-3 0-1	5T-FTA 3-4 3-4 0-0 2-2 1-2 0-3 0-0	0 1 1 0 1	ound Def T 4 8 : 4 2 0 3	S 12 4 3 1 3 2	PF 1 4 1 2 1 1 2 0 1 0 2	3 8 8 5 7 5	A TO 1 4 5 3 3 1	O Blk 4 1 1 2 3 0 3 0 1 0 0 0	Stl 0 2 0 0 1 2	Min 31 33 34 29 31 14 8
#24 ##24 ##24 ##24 ##24 ##24 ##24 ##24 ##24 ##24 ##24 ##24 ##24 ##24 ##24 ##24 ##24 ##24	Player Emese Hof Beatrice Mompremier Laura Cornelius Mykea Gray Kelsey Marshall Endia Banks Sarah Mortensen Taylor Mason	f 9	FG-FGA 5-9 7-12 3-7 1-7 6-9 2-6 0-1 2-3	FG-FGA 0-0 1-1 2-4 1-4 4-6 1-3 0-1 0-0	5T-FTA 3-4 3-4 0-0 2-2 1-2 0-3 0-0 3-4	Off I 4 4 0 1 1 0 1	ound Def T 4 8: 4 2 0 3 1 2	8 12 4 3 1 3 2 3	PF 1 4 1 2 1 1 2 0 1 0 2 2	3 8 8 5 .7 5 0	A TO 1 4 5 3 3 1	O Blk 4 1 1 2 3 0 3 0 1 0 0 0 0 0	Stl 0 2 0 0 1 2 0	Min 31 33 34 29 31 14 8
#24 ##24 ##24 21 1 32 1 05 1 05 1 12 5 13 15	Player Emese Hof Beatrice Mompremier Laura Cornelius Mykea Gray Kelsey Marshall Endia Banks Sarah Mortensen Taylor Mason Jamir Huston	f 9	FG-FGA 5-9 7-12 3-7 1-7 6-9 2-6 0-1 2-3 0-1	FG-FGA 0-0 1-1 2-4 1-4 4-6 1-3 0-1 0-0 0-0	3-4 3-4 0-0 2-2 1-2 0-3 0-0 3-4 0-0	Off I 4 4 0 1 1 0 1 1 0	ound Def T 4 8: 4 2 0 3 1 2	8 12 4 3 1 3 2 3	PF 1 4 1 2 1 1 2 0 1 0 2 2 2	3 8 8 5 .7 5 0 7	A TO 1 4 5 3 3 1 1 1	0 Blk 4 1 1 2 3 0 3 0 1 0 0 0 0 0 1 0	Stl 0 2 0 0 1 2 0 0	Min 31 33 34 29 31 14 8
#24 ## 24 ## 21 1 32 1 05 1 05 1 20 1 11 1 15 1 23 1	Player Emese Hof Beatrice Mompremier Laura Cornelius Mykea Gray Kelsey Marshall Endia Banks Sarah Mortensen Taylor Mason Jamir Huston Rebecca Ripley	f 9	FG-FGA 5-9 7-12 3-7 1-7 6-9 2-6 0-1 2-3	FG-FGA 0-0 1-1 2-4 1-4 4-6 1-3 0-1 0-0	5T-FTA 3-4 3-4 0-0 2-2 1-2 0-3 0-0 3-4	Off I 4 4 0 1 1 0 1 1 0 0	ound Def T 4 8 4 2 0 3 1 2 1	S S S S S S S S S S S S S S S S S S S	PF 1 4 1 2 1 1 2 0 1 0 2 2	3 8 8 5 .7 5 0 7	A TO 1 4 5 3 3 1 1 1	O Blk 4 1 1 2 3 0 3 0 1 0 0 0 0 0	Stl 0 2 0 0 1 2 0	Min 31 33 34 29 31 14 8
#24 ##24 ##24 ##24 ##24 ##24 ##24 ##24	Player Emese Hof Beatrice Mompremier Laura Cornelius Mykea Gray Kelsey Marshall Endia Banks Sarah Mortensen Taylor Mason Jamir Huston Rebecca Ripley Team	f 9	5-9 7-12 3-7 1-7 6-9 2-6 0-1 2-3 0-1 0-0	FG-FGA 0-0 1-1 2-4 1-4 4-6 1-3 0-1 0-0 0-0	FT-FTA 3-4 3-4 0-0 2-2 1-2 0-3 0-0 3-4 0-0 0-0	Off I 4 4 0 1 1 0 1 1 0 0 0	ound Def T 4 8 4 2 0 3 1 2 1 0	S S S S S S S S S S S S S S S S S S S	PF 1 4 1 2 1 1 2 0 1 0 2 2 2 1 0	3 8 8 5 7 5 0 7 0	A TO 1 4 5 3 3 1 1 1 1 0 0	D Blk 4 1 1 2 3 0 3 0 1 0 0 0 0 0 1 0 0 0	Stl 0 2 0 0 1 2 0 0 0 1 0 0 0 0	Min 31 33 34 29 31 14 8 12 8
#24 ##24 ##24 ##24 ##24 ##24 ##24 ##24	Player Emese Hof Beatrice Mompremier Laura Cornelius Mykea Gray Kelsey Marshall Endia Banks Sarah Mortensen Taylor Mason Jamir Huston Rebecca Ripley	f 9	FG-FGA 5-9 7-12 3-7 1-7 6-9 2-6 0-1 2-3 0-1	FG-FGA 0-0 1-1 2-4 1-4 4-6 1-3 0-1 0-0 0-0	3-4 3-4 0-0 2-2 1-2 0-3 0-0 3-4 0-0	Off I 4 4 0 1 1 0 1 1 0 0 0	ound Def T 4 8 4 2 0 3 1 2 1 0	S S S S S S S S S S S S S S S S S S S	PF 1 4 1 2 1 1 2 0 1 0 2 2 2 1 0	3 8 8 5 .7 5 0 7	A TO 1 4 5 3 3 1 1 1 1 0 0	D Blk 4 1 1 2 3 0 3 0 1 0 0 0 0 0 1 0 0 0	Stl 0 2 0 0 1 2 0 0	Min 31 33 34 29 31 14 8
#24 #24 ###	Player Emese Hof Beatrice Mompremier Laura Cornelius Mykea Gray Kelsey Marshall Endia Banks Sarah Mortensen Taylor Mason Jamir Huston Rebecca Ripley Team Totals	f g g g	FG-FGA 5-9 7-12 3-7 1-7 6-9 2-6 0-1 2-3 0-1 0-0 26-55	FG-FGA 0-0 1-1 2-4 1-4 4-6 1-3 0-1 0-0 0-0 9-19	FT-FTA 3-4 3-4 0-0 2-2 1-2 0-3 0-0 3-4 0-0 0-0 12-19	Off I 4 4 0 1 1 0 1 1 0 0 0 1 1 1 2	ound 4 8 : 4 2 0 3 1 2 1 0 1 26 3 6-11	8 8 112 4 4 3 1 1 3 2 2 3 1 1 0 1 1 1 54.5	PF 1 4 1 2 1 1 2 0 1 0 2 2 2 1 0	3 8 8 5 7 5 0 7 0 0	A TI 1 4 4 5 3 3 3 1 1 1 1 0 0 0 9 1 1	O Blk 4 1 1 2 3 0 3 0 1 0 0 0 1 0 1 0 0 0 4 3	Stl 0 2 0 0 1 1 2 0 0 1 1 0 6	Minn 311 333 344 299 311 144 8 122 8 0+
#24 ##24 ##24 ##24 ##24 ##24 ##24 ##24	Player Emese Hof Beatrice Mompremier Laura Cornelius Mykea Gray Keisey Marshall Endia Banks Sarah Mortensen Taylor Mason Jamir Huston Rebecca Ripley Team Totals	f g g g	FG-FGA 5-9 7-12 3-7 1-7 6-9 2-6 0-1 2-3 0-1 0-0	FG-FGA 0-0 1-1 2-4 1-4 4-6 1-3 0-1 0-0 0-0 9-19	FT-FTA 3-4 0-0 2-2 1-2 0-3 0-0 3-4 0-0 0-0	Off I 4 4 0 1 1 0 1 1 0 0 0 1 1 1 2	ound Def T 4 8: 4 2 0 3 1 2 1 0 1 26:	s fot 8 8 12 4 3 1 1 3 2 2 3 1 0 1 1 3 3 8 1	PF 1 4 1 2 1 1 2 0 1 0 2 2 2 1 0 4 7	3 8 8 5 7 5 0 7 0 0	A TO 1 4 5 3 3 3 1 1 1 0 0 0	D Blk 4 1 1 2 3 0 3 0 1 0 0 0 0 0 1 0 1 0 0 0	Stl 0 2 0 0 1 1 2 0 0 0 1 1 0 0 6	Minn 311 333 344 299 311 144 8 122 8 0+
#24 ## 21 32 32 33 34 35 35 35 35 35 35	Player Emese Hof Beatrice Mompremier Laura Cornelius Mykea Gray Kelsey Marshall Endia Banks Sarah Mortensen Taylor Mason Jamir Huston Rebecca Ripley Team Totals FG %: 5-88 27.8% 2nd: FG %: 5-93 33.3%	f g g g	FG-FGA 5-9 7-12 3-7 1-7 6-9 2-6 0-1 2-3 0-1 0-0 26-55 61.5% 100.0% 0.0%	FG-FGA 0-0 1-1 2-4 1-4 4-6 1-3 0-1 0-0 0-0 0-0 9-19 3ed: 7-13 3-4 2-5	FT-FTA 3-4 3-4 0-0 2-2 1-2 0-3 0-0 3-4 0-0 0-0	Off I 4 4 0 1 1 0 1 1 0 0 0 1 1 1 2	ound Def T 4 8: 4 2 0 3 1 2 1 0 1 2 1 0 1	S S S S S S S S S S S S S S S S S S S	PF 1 4 1 2 1 1 2 0 1 0 2 2 2 1 0 4 7	3 8 8 5 7 5 0 7 0 0	A TO 1 4 5 3 3 3 1 1 1 0 0 0	O Blk 4 1 1 2 3 0 3 0 1 0 0 0 1 0 1 0 0 0 4 3	Stl 0 2 0 0 1 1 2 0 0 0 1 1 0 0 6	Min 31 33 34 29 31 14 8 12 8 0+
#24 #24 21 32 32 32 33 33 34 34 34	Player Emese Hof Beatrice Mompremier Laura Cornelius Mykea Gray Kelsey Marshall Endia Banks Sarah Mortensen Taylor Mason Jamir Huston Rebecca Ripley Team Totals F6 % 5 5 18 27 28 2 2nd; F7 % 46 66.7%	9 9 9 8-13 3-3 0-0 astle,l	FG-FGA 5-9 7-12 3-7 1-7 6-9 2-6 0-1 2-3 0-1 0-0 26-55 61.5% 60.0% Bryan Bri	FG-FGA 0-0 1-1 2-4 1-4 4-6 1-3 0-1 0-0 0-0 0-0 9-19 3ed: 7-13 3-4 2-5 smette	FT-FTA 3-4 3-4 0-0 2-2 1-2 0-3 0-0 3-4 0-0 0-0	Off I 4 4 0 1 1 0 1 1 0 0 0 1 1 1 2	ound Def T 4 8: 4 2 0 3 1 2 1 0 1 2 1 0 1	S S S S S S S S S S S S S S S S S S S	PF 1 4 1 2 1 1 2 0 1 0 2 2 2 1 0 4 7	3 8 8 5 7 5 0 7 0 0	A TO 1 4 5 3 3 3 1 1 1 0 0 0	O Blk 4 1 1 2 3 0 3 0 1 0 0 0 1 0 1 0 0 0 4 3	Stl 0 2 0 0 1 1 2 0 0 0 1 1 0 0 6	Min 31 33 34 29 31 14 8 12 8 0+
#24 #24 #21	Player Emese Hof Beatrice Mompremier Laura Cornelius Mykea Gray Kelsey Marshall Endia Banks Sarah Mortensen Taylor Mason Jamir Huston Rebecca Ripley Team Totals FG %: 5-88 27.8% 2nd: FG %: 5-93 33.3%	9 9 9 8-13 3-3 0-0 astle,l	FG-FGA 5-9 7-12 3-7 1-7 6-9 2-6 0-1 2-3 0-1 0-0 26-55 61.5% 60.0% Bryan Bri	FG-FGA 0-0 1-1 2-4 1-4 4-6 1-3 0-1 0-0 0-0 0-0 9-19 3ed: 7-13 3-4 2-5 smette	FT-FTA 3-4 3-4 0-0 2-2 1-2 0-3 0-0 3-4 0-0 0-0	Off I 4 4 0 1 1 0 1 1 0 0 0 1 1 1 2	ound Def T 4 8: 4 2 0 3 1 2 1 0 1 2 1 0 1	S S S S S S S S S S S S S S S S S S S	PF 1 4 1 2 1 1 2 0 1 0 2 2 2 1 0 4 7	3 8 8 5 7 5 0 7 0 0	A TO 1 4 5 3 3 3 1 1 1 0 0 0	O Blk 4 1 1 2 3 0 3 0 1 0 0 0 1 0 1 0 0 0 4 3	Stl 0 2 0 0 1 1 2 0 0 0 1 1 0 0 6	Min 31 33 34 29 31 14 8 12 8 0+
#24 ##24 ##24 ##24 ##24 ##24 ##24 ##24 ##24 ##24 ##24 ##24 ##24 ##24 ##24 ##24 ##24 ##24 ##24 ##24 ##24 ##24 ##24 ##24 ##24 ##24 ##24 ##24 ##24 ##24 ##24 ##24 ##24 ##24 ##24 ##24 ##24 ##24 ##24 ##24 ##24 ##24 ##24 ##24 ##24 ##24 ##24 ##24 ##24 ##24 ##24 ##24 ##24 ##24 ##24 ##24 ##24 ##24 ##24 ##24 ##24 ##24 ##24 ##24 ##24 ##24 ##24 ##24 ##24 ##24 ##24 ##24 ##24 ##24 ##24 ##24 ##24 ##24 ##24 ##24 ##24 ##24 ##24 ##24 ##24 ##24 ##24 ##24 ##24 ##24 ##24 ##24 ##24 ##24 ##24 ##24 ##24 ##24 ##24 ##24 ##24 ##24 ##24 ##24 ##24 ##24 ##24 ##24 ##24 ##24 ##24 ##24 ##24 ##24 ##24 ##24 ##24 ##24 ##24 ##24 ##24 ##24 ##24 ##24 ##24 ##24 ##24 ##24 ##24 ##24 ##24 ##24 ##24 ##24 ##24 ##24 ##24 ##24 ##24 ##24 ##24 ##24 ##24 ##24 ##24 ##24 ##24 ##24 ##24 ##24 ##24 ##24 ##24 ##24 ##24 ##24 ##24 ##24 ##24 ##24 ##24 ##24 ##24 ##24 ##24 ##24 ##24 ##24 ##24 ##24 ##24 ##24 ##24 ##24 ##24 ##24 ##24 ##24 ##24 ##24 ##24 ##24 ##24 ##24 ##24 ##24 ##24 ##24 ##24 ##24 ##24 ##24 ##24 ##24 ##24 ##24 ##24 ##24 ##24 ##24 ##24 ##24 ##24 ##24 ##24 ##24 ##24 ##24 ##24 ##24 ##24 ##24 ##24 ##24 ##24 ##24 ##24 ##24 ##24 ##24 ##24 ##24 ##24 ##24 ##24 ##24 ##24 ##24 ##24 ##24 ##24 ##24 ##24 ##24 ##24 ##24 ##24 ##24 ##24 ##24 ##24 ##24 ##24 ##24 ##24 ##24 ##24 ##24 ##24 ##24 ##24 ##24 ##24 ##24 ##24 ##24 ##24 ##24 ##24 ##24 ##24 ##24 ##24 ##24 ##24 ##24 ##24 ##24 ##24 ##24 ##24 ##24 ##24 ##24 ##24 ##24 ##24 ##24 ##24 ##24 ##24 ##24 ##24 ##24 ##24 ##24 ##24 ##24 ##24 ##24 ##24 ##24 ##24 ##24 ##24 ##24 ##24 ##24 ##24 ##24 ##24 ##24 ##24 ##24 ##24 ##24 ##24 ##24 ##24 ##24 ##24 ##24 ##24 ##24 ##24 ##24 ##24 ##24 ##24 ##24 ##24 ##24 ##24 ##24 ##24 ##24 ##24 ##24 ##24 ##24 ##24 ##24 ##24 ##24 ##24 ##24 ##24 ##24 ##24 ##24 ##24 #	Player Emese Hof Beatrice Mompremier Laura Cornelius Wykea Gray Kelsey Marshall Endia Banks Sarah Mortensen Taylor Mason Jamir Huston Rebecca Ripley Team Totals To	f 9 9 9 9 9 8-13 3 3 0-0 astle,/224/22	FG-FGA 5-9 7-12 3-7 1-7 6-9 2-6 0-1 2-3 0-1 0-0 26-55 61.5% 100.0% Bryan Bn 2 Miami-P	FG-FGA 0-0 1-1 2-4 1-4 4-6 1-3 0-1 0-0 0-0 9-19 3ed: 7-13 3-4 2-5 smette	871-FTA 3-4 3-4 0-0 2-2 1-2 0-3 0-0 3-4 0-0 0-0 12-19 53.8% 40.0%	Off I 4 4 0 1 1 0 1 1 0 0 0 1 1 1 2	ound Def T 4 8: 4 2 0 3 1 2 1 0 1 2 1 0 1	8 112 4 3 1 1 3 2 2 3 1 1 0 1 1 54.5 0.0 75.0	PF 1 4 1 1 1 1 2 1 1 2 2 1 1 0 0 4 7 6	3 8 8 8 5 5 7 5 0 0 7 0 0 0 3 1 1 ame:	A TO 1 4 5 3 3 1 1 1 0 0 0 9 1 1 26-55 9-19 12-19	O Bik 4 1 1 2 1 2 3 3 0 0 0 0 0 0 0 1 1 0 0 0 0 0 0 0 0 0	Stl 0 2 0 0 1 2 0 0 0 1 0 6	Min 31 33 34 29 31 14 8 12 8 0+
#24 #8	Player Emese Hof Beatrice Mompremier Laura Cornelius Mykea Gray Kelsey Marshall Endia Banks Sarah Mortensen Faylor Mason Jamir Huston J	9 9 9 8-13 3-3 0-0 astle,l	FG-FGA 5-9 7-12 3-7 1-7 6-9 2-6 0-1 2-3 0-1 0-0 26-55 61.5% 100.0% Bryan Bn 2 Miami-P	FG-FGA 0-0 1-1 2-4 1-4 4-6 1-3 0-1 0-0 0-0 9-19 3rd: 7-13 3-4 2-5 sinette	FT-FTA 3-4 3-4 0-0 2-2 1-2 0-3 0-0 3-4 0-0 0-0	Off I 4 4 4 0 1 1 1 0 0 0 0 1 1 2 4th:	ound Def T 4 8: 4 2 0 3 1 2 1 0 1 2 1 0 1	S S S S S S S S S S S S S S S S S S S	PF 1 4 1 2 1 1 2 0 1 0 2 2 2 1 0 4 7	3 8 8 5 7 5 0 7 0 0	A TO 1 4 5 3 3 3 1 1 1 0 0 0	O Bik 4 1 2 1 2 3 3 0 0 0 0 0 0 0 1 0 0 0 0 0 0 0 1 0 0 0 0 0 0 0 0 0 0 0 0 0 0 0 0 0 0 0 0	Stl 0 2 0 0 1 1 2 0 0 0 1 1 0 0 6	Min 31 33 34 29 31 14 8 12 8 0+

Official Basketball Box So #21/20 Miami vs Purdue	ore Ga	me Tota	ıls Fi	nal s	Stati	isti	cs						
11/29/18 7:00 p.m. at Ma	ckey Are	na W	est Lafa	yet	te, I	nd.							
#21/20 Miami 63 • 6-2													
#21/20 Filami 05 - 0 2	Total	3-Ptr		Rel	ouno	de							
## Player	FG-FGA	FG-FGA	FT-FTA	Off	Dof '	Tot	PF	TP	А	то	RIL	Sti	Min
21 Emese Hof	f 11-17	0-0	3-4	7	7	14	1	25	1	3	3	1	36
32 Beatrice Mompremier	f 4-12	0-0	0-1	2	4	6	2	8	2	1	0	5	38
01 Laura Cornelius	g 3-9	1-5	2-2	1	0	1	2	9	2	3	0	0	36
05 Mykea Gray	g 3-5	2-3	0-0	0	0	0	4	8	1	1	0	0	11
20 Kelsey Marshall	g 3-9	0-6	0-0	0	2	2	3	6	4	1	0	1	29
03 Endia Banks	0-0	0-0	0-0	0	0	0	4	0	1	2	0	1	16
12 Sarah Mortensen	0-1	0-1	0-0	0	0	0	1	0	0	0	0	0	4
13 Taylor Mason	0-3	0-0	4-4	2	3	5	3	4	0	2	0	0	26
15 Jamir Huston	0-0	0-0	0-0	0	0	0	1	0	0	0	0	0	3
23 Rebecca Ripley	1-1	1-1	0-0	0	0	0	0	3	0	0	0	0	1
Team				2	2	4							
Totals	25-57	4-16	9-11	14	18	32	21	63	11	13	3	8	200
1st - FG %: 6-17 35.3% 2nd: 7- 3FG %: 2-7 28.6% 0 FT %: 1-2 50.0% 6	1 0.0%	3rd: 5-14 1-4 0-1	35.7% 25.0% 0.0%	4th:	7-16 1-4 2-2	25	1.8% i.0% i.0%	Gam	8: 25-5 4-1 9-1	6 2	3.9% 5.0% 1.8%		Deadball ebound: 1
Purdue 74 • 6-2													
	Total	3-Ptr			ound	ds .							
## Player		FG-FGA			Def '		PF	TP		TO	Blk	Stl	Min
32 Ae'Rianna Harris	f 4-8	0-0	3-4	3	4	7	3	11	1	2	4	0	25
45 Fatou Diagne	c 0-5	0-0	0-0	1	2	3	4	0	0	2	1	0	19
01 Karissa McLaughlin	g 5-10	5-5	3-4	0	3	3	3	18	7	3	0	1	40
11 Dominique Oden	g 8-14	6-10	5-5	2	2	4	2	27	0	0	0	3	38
25 Tamara Farquhar	g 2-6	0-0	0-0	3	4	7	1	4	3	2	1	0	31
03 Lyndsey Whilby	0-1	0-0	0-0	0	1	1	0	0	0	0	0	1	7
05 Cassidy Hardin	0-0	0-0	0-0	0	0	0	0	0	0	0	0	0	2
23 Kayana Traylor	3-5	1-3	1-1 4-6	0	1	1	2	8	4	1	0	0	25
30 Nyagoa Gony Team	1-1	0-0	4-6	2	1	3	2	ь	U	2	U	U	13
Totals	23-50	12-18	16-20	11		30	16	74	15	13	6	5	200
	1					,							
1st - FG %: 8-18 44.4% 2nd: 5- 3FG %: 5-9 55.6% 4 FT %: 3-4 75.0% 2	5 80.0%	3rd: 3-10 0-0 3-4	30.0% 0.0% 75.0%	4th:	7-11 3-4 8-8	75	1.6% i.0% i.0%	Gam	12-1 16-2	8 6	6.0% 6.7% 0.0%		Deadball ebound: 2
Officials: Roy Gulbevan. Tiara Cruse	.Gina Cross												
Technical fouls: #21/20 Miami-Nor Attendance: 5831		one.											
Score by periods 1s	t 2nd 3re	1 4th	Total				In	0	rr	2nd	Fa	st	
#21/20 Miami 1	5 20 11	17	63		Point	s	Paint	T/		nance			Bench
Purdue 2	1 16 9	25	74		UM PUR		36 14	2		14		,	7 14
Last FG - UM 4th-00:26, PUR 4th-02:3 Largest lead - UM by 2 1st-09:42, PUR	by 14 4th-02:	39.							ied - 3 ianged				

fficial Basketball Box olorado vs #21/20 Mi 2/02/18 1:00 p.m. at	ami							cs						
olorado 58 • 6-1														
		Total	3-Ptr		Ret	ouno	ds							
# Player		FG-FGA	FG-FGA	FT-FTA	Off	Def '	Tot	PF	TP	Α	TO	Blk	Stl	Min
Peanut Tuitele	f	5-11	1-3	4-4	2	2	4	3	15	0	3	2	2	32
Quinessa Caylao-Do	q	2-11	1-3	1-2	0	1	1	3	6	0	1	0	2	31
2 Alexis Robinson	9	6-16	1-8	0-0	1	2	3	4	13	2	1	0	0	28
Kennedy Leonard	9	2-9	0-4	2-4	0	4	4	4	6	13	8	0	3	40
Mya Hollingshed	g	5-11	2-6	0-0	1	6	7	4	12	1	0	1	2	27
3 Emma Clarke		1-2	0-1	0-0	0	0	0	1	2	0	2	0	0	6
Lesila Finau		0-2	0-2	0-0	0	1	1	1	0	0	0	0	0	7
Mathilde Diop		0-0	0-0	0-0	2	1	3	2	0	1	1	1	0	13
s Annika Jank		2-4	0-1	0-0	2	1	3	0	4	0	3	1	1	16
Team					6	1	7							
Totals		23-66	5-28	7-10	14	19	33	22	58	17	19	5	10	200
Lst - FG %: 7-18 38.9% 2nd:	5-15	33.3%	3rd: 4-12	33.3%	4th:	7-21	33	3.3%	Game	: 23-	66 3	14.8%		eadball
3FG %: 1-6 16.7% FT %: 0-0 0.0%	1-6	16.7% 75.0%	1-4	25.0% 66.7%		2-12		5.7%		5-1		7.9%	R	ebounds
		75.0%	410	00.776		0.0		1.076		,,,		0.0%		1
21/20 Miami 73 • 7-2	1													
		Total	3-Ptr			ound								
# Player			FG-FGA			Def '			TP			Blk		Min
Emese Hof	f	2-4	0-0	3-4	3		10	2	7	3	2	1	1	35
Beatrice Mompremier	f	7-14	0-0	1-4	0	8	8	2	15	0	7	2	0	27
Laura Cornelius	q	8-11	4-6	6-6	0	2	2	2	26	3	1	0	2	34
Mykea Gray	9	3-5	1-2	1-2	0	1	1	1	8	2	4	0	2	32
Kelsey Marshall	9	4-8	1-4	0-2	0	4	4	3	9	2	4	0	1	24
Endia Banks		2-5	2-3	2-2	0	4	4	2	8	1	2	1	3	25
Sarah Mortensen		0-0	0-0	0-0	0	0	0	0	0	0	0	0	0	3
Taylor Mason		0-1	0-1	0-0	0	0	0	2	0	2	1	0	0	15
Jamir Huston		0-1	0-0	0-0	0	1	1	U	0	0	2	0	0	5
Team Totals		26-49	8-16	13-20	7	31	8 38	14	73	13	23	4	9	200
TOLAIS		20-49	0-10	13-20	'			14	/ 2	13	23	4	9	200
lst - FG %: 8-14 57.1% 2nd: 3FG %: 3-5 60.0%	4-8	50.0%	3rd: 8-15	53.3% 80.0%	4th:	6-12	50	0.0% 5.7%	Game	26	49 5	3.1%		eadball ebounds
FT %: 0-0 0.0%	4-6	66.7%	0-2	0.0%		9-12		5.0%				5.0%	К	ecounas 4
fficials: Brandon Enterline.And	elica '	Suffren In	canh Vac	silv										
echnical fouls: Colorado-None.														
tendance: 896														
	1st	2nd 3rd	d 4th	Total				In	Of		2nd	Fa		
core by periods			16	58		Point		Paint 28	T/1			e Bre		Bench
core by periods	15	14 13												
	15 19	14 13		73		COLC)	28	15		10	1		6
olorado	19			73)	28		3	2	8		

BOX SCORES



Official Basketball Box Sco Maryland Eastern Shore vs				inal St	atıstı	cs					
12/16/18 1:00 p.m. at Wa	tsco Cer	nter Co	oral Ga	bles, I	la.						
Maryland Eastern Shore 53	2 - 2-8										
riai yiana Eastern Shore St	Total	3-Ptr		Rebo	unde						
## Plaver		IFG-FGA	ET ETA			PF	TP	Α	TO P	lk St	I Min
	0-0	0-0	0-0		1 1	5	0	0	1	0 0	
na Blairesha Gills-Mile		0-0	0-0		7 12	3	6	3	2	0 1	
oz Ciani Byrom		2-9	2-4		2 2	ő	14	3	4	0 2	
	1-8	1-5	0-0		1 3	3	3	1	3	0 1	
32 Kevera Eaton		3-7	0-2	2	2 4	2	15	2	2	0 2	33
03 Brooklyn Bailey	0-3	0-1	0-0	0	1 1	1	0	1	2	0 0	8
11 Adrienne Jones	1-2	1-2	0-0	0	1 1	1	3	2	1	0 0	
12 Rose Smith	1-4	0-0	0-0		1 1	2	2	0	0	0 0	
15 Angelique Taylor	0-0	0-0	0-0		0 0	0	0	0	0	0 0	
20 Taylor Clayborne	0-0	0-0	0-0		0 0	0	0	0	0	0 0	
23 Dominique Walker	3-9	0-0	1-2		5 9	5	7	1	0	0 1	
33 Amanda Carney	1-3	1-3	0-0		0 1	2	3	0	0	0 0	6
Team	_	_			5 13	_			1		-
Totals	21-72	8-27	3-8	22 2	6 48	24	53	13	16	0 7	200
1st - FG %: 3-18 16.7% 2nd: 6-1	35.3%	3rd: 5-16	31.3%	4th: 7	-21 3	3.3%	Game	21-7	2 29.	2%	Deadball
3FG %: 0-5 0.0% 4-1: FT %: 1-2 50.0% 0-0	36.4%	1-7 2-4	14.3%			5.0%		8-2			Rebounds
	0.0%	2-4	50.0%		0-2 1	0.0%		3-6	37.	376	3
#24/22 Miami 71 • 9-2											
	Total	3-Ptr		Rebo							
** Player		FG-FGA					TP		TO B		
	2-5	0-3	1-4		1 3	1	5	3	0	1 2	
21 Emese Hof		0-0	2-3		6 8	1	20	1	0	1 (
01 Laura Cornelius		3-5	0-0		1 1	1	9	4	4	0 2	
os Mykea Gray		1-8	1-4		3 3	2	12	1	2	0 0	
	1-5	1-5	0-0		1 1	0	3	4	1	0 0	
03 Endia Banks	3-7	1-2	0-1		2 2	1	7	3	1		
13 Taylor Mason	0-3	0-3	2-2		0 1	2	2	0	0	0 0	
15 Jamir Huston	0-1 5-14	0-0	0-0 3-5		4 5 8 14	3	13	1	6	3 2	
32 Beatrice Mompremier Team	5-14	0-0	3-5		5 9	- 5	13	1	ь	5 1	. 22
Totals	28-64	6-26	9-19	16 3		14	71	19	17	9 0	200
	1			1	,						
1st - FG %: 8-18 44.4% 2nd: 6-1; 3FG %: 2-8 25.0% 2-6	46.2%	3rd: 9-18	50.0%	4th: 5		3.3%	Game	28-6	4 43. 6 23		Deadball Rebounds
3FG %: 2-8 25.0% 2-6 FT %: 2-2 100.0% 3-5	60.0%	0-3	0.0%			4.4%		9-1	9 47.		4
Officials: Ray Bullock, Jr., Kathleen L	ynch,Edwa	rd Sidlask	У								
Technical fouls: Maryland Eastern SI				ne.							
Attendance: 1069											
Score by periods 1st	2nd 3r	d 4th	Total			In	Of		2nd	Fast	
Maryland Eastern Shore 7	16 13		53		oints	Paint	T/0	o ci	nance	Break	Bench
#24/22 Miami 20	17 20		71	M	DESW	14	9		5 14	3	15 22
				U			-			3	
Last FG - MDESW 4th-00:55, UM 4th-00: Largest lead - MDESW None, UM by 24 4									times.		
						ь	seu ch	anyea	- o tin		
MDESW led for 00:00. UM led for 39:55.	Game was	tied for 00:	05.								

	/20/18 8:30 p.m. at		c. rair	., i ia	.vai de		C.10								
#2	4/23 Miami 90 • 10)-2	Total	3-Ptr			nound								
	Player			FG-FGA					PF	тр		то	Blk	cul	Min
32	Beatrice Mompremie	r f	8-13	0-0	0-2	3		13	1	16	1	3	0	2	26
21	Emese Hof		11-15	0-0	3-5	6		11	2	25	2	2	0	0	20
01	Laura Cornelius	q	4-5	3-4	0-0	0	2	5	1	11	6	1	0	0	24
05	Mykea Grav	9	7-9	2-4	2-2	0	2	2	0	18	4	0	0	3	22
20	Kelsev Marshall	9	3-6	1-3	0-0	0	1	1	3	7	2	2	0	0	20
03	Endia Banks	9	1-4	0-2	0-0	0	2	2	2	2	5	0	0	0	25
12	Sarah Mortensen		1-4	1-3	0-0	0	3	3	5	3	3	1	0	1	16
13	Taylor Mason		1-2	0-1	0-1	0	0	0	0	2	1	0	0	1	25
15	Jamir Huston		3-4	0-0	0-0	1	0	1	1	6	0	2	0	1	13
23	Rebecca Ripley		0-1	0-0	0-0	Ô	0	Ô	Ô	0	0	0	0	0	7
	Team					2	2	4		- 1				-	
	Totals		39-63	7-17	5-10	12	27	39	15	90	24	11	0	8	200
Va	3FG %: 2-5 40.0% FT %: 1-5 20.0% nderbilt 65 ● 4-7	2-4 0-1	50.0% 0.0%	1-2 2-2 3-Ptr	50.0% 100.0%	D	2-6 2-2	100	1.0%		7-1 5-1		11.2% i0.0%		ebound 2
	ni .			3-Ptr FG-FGA			ound Def 1		PF						
##	Player Mariella Fasoula	-	10-17	0-0	1-2	2		4	2	TP 21	1 1		Blk 0	Stl	Min 28
34	Bree Horrocks	f	3-7	0-0	0-0	0	2	3	2	6	0	2	0	1	28
10	Cierra Walker	С	4-7	3-5	0-0	0	1	1	1	11	2	1	0	1	38
30	Lealea Carter	q	6-10	0-0	0-0	3	4	7	3	12	3	2	0	1	37
35	Kalei Clemons-Green		1-9	0-5	0-0	2	3	5	2	2	6	1	0	0	37
02	Chelsie Hall	. 9	3-6	1-3	2-3	0	0	0	1	9	1	0	0	1	12
03	Jordyn Cambridge		1-5	0-3	2-3	0	2	2	î	4	3	3	0	1	17
04	Jackie Welch		0-0	0-0	0-0	0	0	0	0	0	0	0	1	0	4
	Team					1	0	1		- 1				-	
	Totals		28-61	4-16	5-8	8	15	23	12	65	16	11	1	5	200
ist	- FG %: 5-15 33.3% 2n: 3FG %: 2-7 28.6% FT %: 2-2 100.0%	d: 7-17 1-4 1-2	41.2% 25.0% 50.0%	3rd: 9-16 0-2 2-4	56.3% 0.0% 50.0%	4th:	7-13 1-3 0-0	33	L8% L3%	Game	2: 28-	6 2	15.9% 15.0%		Deadbal ebound
	cials: Pualani Spurlock, Jod nnical fouls: #24/23 Miami ndance: 397			t-None.	reet				In	O		2nd	Fa	ıst	Rench

Alabama 74 • 8-5														
		Total	3-Ptr		Reb	ound	is							
# Player		FG-FGA	FG-FGA	FT-FTA	Off I	Def 1	Tot	PF	TP	Α	то	Blk	StI	Min
22 Arivah Copeland	f	3-4	0-0	0-0	0	1	1	2	6	0	0	1	0	19
o Jasmine Walker	f	5-11	2-8	2-3	3	2	5	2	14	2	3	0	1	34
n Megan Ahrams		1-2	1-2	0-0	0	ñ	ő	2	3	4	ő	0	ô	14
3 Jordan Lewis	0	5-11	1-4	2-5	0	2	2	2	13	5	3	0	1	34
24 De'Sha Benjamin	9	1-9	1-4	0-0	1	0	1	1	3	0	0	0	0	16
4 Cierra Johnson	,	9-16	3-8	6-7	0	6	6	0	27	3	1	1	2	32
s Hannah Barber		0-0	0-0	0-0	0	0	ō	0	0	0	2	ō	0	5
o Taylor Berry		0-0	0-0	0-0	0	0	0	0	0	0	0	0	0	1
2 Allie Craig Cruce		0-2	0-2	0-0	0	1	1	1	ő	0	0	0	0	g
3 Shaquera Wade		2-9	1-3	1-2	2	2	4	1	6	0	0	0	1	19
s Ashlev Knight		1-3	0-0	0-1	1	ñ	1	1	2	0	0	0	ô	17
Team		1.7		0.1	2	1	3	•	- ~				Ŭ	
Totals		27-67	9-31	11-18		15	24	12	74	14	9	2	5	200
#24/23 Miami 101 • 11	1-2													3
•	1-2	Total	3-Ptr			ound								
Player		FG-FGA	FG-FGA		Off I	Def 1	Tot		TP		то		StI	Min
Player Beatrice Mompremier	f	FG-FGA 7-12	FG-FGA 0-0	3-4	Off I	0ef 1	Tot 12	2	17	3	2	0	0	Min 28
Player Beatrice Mompremier Emese Hof	f c	FG-FGA 7-12 5-9	FG-FGA 0-0 0-0	3-4 2-2	Off I	7 6	Tot 12 7	2	17 12	3	2	0 2	0	Min 28 23
Player Pl	f c	FG-FGA 7-12 5-9 7-9	FG-FGA 0-0 0-0 6-7	3-4 2-2 0-0	Off I	7 6 6	Tot 12 7 6	2 3 2	17 12 20	3 1 5	1 2	0 2 0	0 0	Min 28 23 27
Player Pl	f c 9	7-12 5-9 7-14	FG-FGA 0-0 0-0 6-7 5-7	3-4 2-2 0-0 2-2	0 off 1 0 0	7 6 6	7 6 6	2 3 2 2	17 12 20 21	3 1 5	2 1 2 3	0 2 0 0	0 0 0	Min 28 23 27 25
Player Beatrice Mompremier Emese Hof Laura Cornelius Mykea Gray Kelsey Marshall	f c	7-12 5-9 7-19 7-14 5-11	FG-FGA 0-0 0-0 6-7 5-7 3-5	3-4 2-2 0-0 2-2 0-0	Off I 5 1 0 0	7 6 6 6	7 6 6 3	2 3 2 2 2	17 12 20 21 13	3 1 5 1 5	2 1 2 3 0	0 2 0 0	0 0 0 0 1	Min 28 23 27 25 23
Player 22 Beatrice Mompremier 21 Emese Hof 21 Laura Cornelius 25 Mykea Gray 26 Kelsey Marshall 27 Endia Banks	f c 9	FG-FGA 7-12 5-9 7-9 7-14 5-11 1-1	FG-FGA 0-0 0-0 6-7 5-7 3-5 1-1	3-4 2-2 0-0 2-2 0-0 0-0	Off I 5 1 0 0 1	7 6 6 6 2 3	Tot 12 7 6 6 3 3	2 3 2 2 2 2	17 12 20 21 13	3 1 5 1 5 3	2 1 2 3 0 3	0 2 0 0 1	0 0 0 0 1 1	Min 28 23 27 25 23 21
Player Player Rese Hof Laura Cornelius Mykea Gray Kelsey Marshall Endia Banks Sarah Mortensen	f c 9	FG-FGA 7-12 5-9 7-9 7-14 5-11 1-1 0-0	FG-FGA 0-0 0-0 6-7 5-7 3-5 1-1 0-0	3-4 2-2 0-0 2-2 0-0 0-0 0-0	Off I 5 1 0 0 1 0	7 6 6 6 2 3	Tot 12 7 6 6 3 3	2 3 2 2 2 2 3 4	17 12 20 21 13 3	3 1 5 1 5 3	2 1 2 3 0 3	0 2 0 0 1 0	0 0 0 0 1 1	Min 28 23 27 25 23 21 10
Player Player Beatrice Mompremier Emese Hof Laura Cornelius Mykea Gray Kelsey Marshall Endia Banks Sarah Mortensen Taylor Mason	f c 9	FG-FGA 7-12 5-9 7-9 7-14 5-11 1-1 0-0 2-5	FG-FGA 0-0 0-0 6-7 5-7 3-5 1-1 0-0 0-1	3-4 2-2 0-0 2-2 0-0 0-0 0-0	Off I 5 1 0 0 1 0 0 2	7 6 6 6 2 3 2	Tot 12 7 6 6 3 3 2 4	2 3 2 2 2 2 3 4 2	17 12 20 21 13 3 0 4	3 1 5 1 5 3 1 3	2 1 2 3 0 3 1	0 2 0 0 1 0 0	0 0 0 0 1 1 0	Min 28 23 27 25 23 21 10 20
Player Beatrice Mompremier Emese Hof Laura Cornelius Mykea Gray Kelsey Marshall Endia Banks Sarah Mortensen Taylor Mason Jamir Huston	f c 9	FG-FGA 7-12 5-9 7-9 7-14 5-11 1-1 0-0 2-5 4-5	FG-FGA 0-0 0-0 6-7 5-7 3-5 1-1 0-0 0-1 0-0	3-4 2-2 0-0 2-2 0-0 0-0 0-0 0-0	Off I 5 1 0 0 1 0 0 2	7 6 6 6 2 3 2 1	Tot 12 7 6 6 3 3 2 4	2 3 2 2 2 2 3 4 2 2	17 12 20 21 13 3 0 4 8	3 1 5 1 5 3 1 3 4	2 1 2 3 0 3 1 1	0 2 0 0 1 0 0 0	0 0 0 0 1 1 0 0	Min 28 23 27 25 23 21 10 20
Player Player Beatrice Mompremier Emese Hof Laura Cornelius Mykea Gray Kelsey Marshall Endia Banks Sarah Mortensen Taylor Mason Jamir Huston Rebecca Ripley	f c 9	FG-FGA 7-12 5-9 7-9 7-14 5-11 1-1 0-0 2-5	FG-FGA 0-0 0-0 6-7 5-7 3-5 1-1 0-0 0-1	3-4 2-2 0-0 2-2 0-0 0-0 0-0	Off I 5 1 0 0 1 0 0 2 0	7 6 6 6 2 3 2 2	Tot 12 7 6 6 3 3 2 4 1	2 3 2 2 2 2 3 4 2	17 12 20 21 13 3 0 4	3 1 5 1 5 3 1 3	2 1 2 3 0 3 1	0 2 0 0 1 0 0	0 0 0 0 1 1 0	Min 28 23 27 25 23 21 10 20
Player Player Beatrice Mompremier Emese Hof Laura Cornelius Mykea Gray Kelsey Marshall Beatrice Banks Sarah Mortensen Janir Huston Rebecca Ripley Team	f c 9	FG-FGA 7-12 5-9 7-9 7-14 5-11 1-1 0-0 2-5 4-5 1-1	FG-FGA 0-0 0-0 6-7 5-7 3-5 1-1 0-0 0-1 0-0 1-1	3-4 2-2 0-0 2-2 0-0 0-0 0-0 0-0 0-0	Off I 5 1 0 0 1 0 0 2 0 0 3	7 6 6 6 2 3 2 2 1 0	Tot 12 7 6 6 3 3 2 4 1 0 3	2 3 2 2 2 3 4 2 2 0	17 12 20 21 13 3 0 4 8 3	3 1 5 1 5 3 1 3 4 0	2 1 2 3 0 3 1 1 0 0	0 2 0 0 1 0 0 0	0 0 0 0 1 1 0 0	Min 28 23 27 25 23 21 10 20 19
Je Player 2 Beatrice Mompremier 1 Ernese Hof 1 Laura Cornelius 5 Mykea Gray 6 Kelsey Marshall 3 Endia Banks 2 Sarah Mortensen 3 Taylor Mason 3 Taylor Mason 3 Taylor Mason 3 Taylor Mason 4 Jami Player 5 Jamir Huston 6 Rebecca Ripley Team Totals	f c 9 9	FG-FGA 7-12 5-9 7-9 7-14 5-11 1-1 0-0 2-5 4-5 1-1	FG-FGA 0-0 0-0 6-7 5-7 3-5 1-1 0-0 0-1 0-0 1-1	3-4 2-2 0-0 2-2 0-0 0-0 0-0 0-0 0-0 7-8	Off I 5 1 0 0 1 0 0 2 0 0 3	7 6 6 6 2 3 2 2 1 0	Tot 12 7 6 6 3 3 2 4 1 0 3	2 3 2 2 2 2 3 4 2 2 0	17 12 20 21 13 3 0 4 8 3	3 1 5 1 5 3 1 3 4 0	2 1 2 3 0 3 1 1 0 0	0 2 0 0 1 0 0 0 0	0 0 0 0 0 1 1 0 0 1 0	Min 28 23 27 25 23 21 10 20 19 4
Player Beatrice Mompremier Emese Hof Laura Cornelius Mykea Gray Kelsey Marshall Ganks Laura Condelius Mykea Gray Kelsey Marshall Amarshall Amars	f c 9 9 q	FG-FGA 7-12 5-9 7-9 7-14 5-11 1-1 0-0 2-5 4-5 1-1	FG-FGA 0-0 0-0 6-7 5-7 3-5 1-1 0-0 0-1 0-0 1-1	3-4 2-2 0-0 2-2 0-0 0-0 0-0 0-0 0-0 7-8	Off I 5 1 0 0 1 0 0 2 0 0 3	7 6 6 6 2 3 2 2 1 0	72 7 6 6 3 3 2 4 1 0 3 47	2 3 2 2 2 3 4 2 2 0	17 12 20 21 13 3 0 4 8 3	3 1 5 1 5 3 1 3 4 0	2 1 2 3 0 3 1 1 0 0	0 2 0 0 1 0 0 0	0 0 0 0 0 1 1 0 0 1 0	Min 28 23 27 25 23 21 10 20 4 200 Deadbi
Player Beatrice Mompremier Emese Hof Laura Cornelius Mykea Gray Kelsey Marshall Bendia Bank Ban	f c g g g q q	FG-FGA 7-12 5-9 7-9 7-14 5-11 1-1 0-0 2-5 4-5 1-1 39-67 70.6% 100.0%	FG-FGA 0-0 0-0 6-7 5-7 3-5 1-1 0-0 0-1 0-0 1-1 16-22 3rd: 9-16 2-4 2-3	3-4 2-2 0-0 2-2 0-0 0-0 0-0 0-0 0-0 7-8	Off I 5 1 0 0 1 0 0 2 0 0 3	7 6 6 6 2 3 2 2 1 0 0 35	72 7 6 6 3 3 2 4 1 0 3 47	2 3 2 2 2 2 3 4 2 2 0	17 12 20 21 13 3 0 4 8 3	3 1 5 1 5 3 1 3 4 0	2 1 2 3 0 3 1 1 0 0	0 2 0 0 1 0 0 0 0 0	0 0 0 0 0 1 1 0 0 1 0	Min 28 23 27 25 23 21 100 200 4 200 Deadbir
Player 12 Beatrice Mompremier 12 Emese Hof 13 Laura Cornelius 5 Mykea Gray 16 Kelsey Marshall 16 Endis Banks 16 Sanks 16 Sanks 16 Sanks 17 Sanks 18 Sanks	f c 9 9 9 q 12-17 7-7 2-2 Marsh	FG-FGA 7-12 5-9 7-9 7-14 5-11 1-1 0-0 2-5 4-5 1-1 39-67 70.6% 100.0%	FG-FGA 0-0 0-0 6-7 5-7 3-5 1-1 0-0 0-1 0-0 1-1 16-22 3rd: 9-16 2-4 2-3 reeen	3-4 2-2 0-0 2-2 0-0 0-0 0-0 0-0 0-0 7-8	Off I 5 1 0 0 1 0 0 2 0 0 3	7 6 6 6 2 3 2 2 1 0 0 35	72 7 6 6 3 3 2 4 1 0 3 47	2 3 2 2 2 2 3 4 2 2 0	17 12 20 21 13 3 0 4 8 3	3 1 5 1 5 3 1 3 4 0	2 1 2 3 0 3 1 1 0 0	0 2 0 0 1 0 0 0 0 0	0 0 0 0 0 1 1 0 0 1 0	Min 28 23 27 25 23 21 100 200 4 200 Deadbir
Player 12 Beatrice Mompremier 12 Emese Hof 13 Laura Cornelius 5 Mykea Gray 16 Kelsey Marshall 16 Endis Banks 16 Sanks 16 Sanks 16 Sanks 17 Sanks 18 Sanks	f c 9 9 9 q 12-17 7-7 2-2 Marsh	FG-FGA 7-12 5-9 7-9 7-14 5-11 1-1 0-0 2-5 4-5 1-1 39-67 70.6% 100.0%	FG-FGA 0-0 0-0 6-7 5-7 3-5 1-1 0-0 0-1 0-0 1-1 16-22 3rd: 9-16 2-4 2-3 reeen	3-4 2-2 0-0 2-2 0-0 0-0 0-0 0-0 0-0 7-8	Off I 5 1 0 0 1 0 0 2 0 0 3	7 6 6 6 2 3 2 2 1 0 0 35	72 7 6 6 3 3 2 4 1 0 3 47	2 3 2 2 2 2 3 4 2 2 0	17 12 20 21 13 3 0 4 8 3	3 1 5 1 5 3 1 3 4 0	2 1 2 3 0 3 1 1 0 0	0 2 0 0 1 0 0 0 0 0	0 0 0 0 0 1 1 0 0 1 0	Min 28 23 27 25 23 21 100 200 4 200 Deadbir
Player James Hoffman f c g g g g q 12-17 7-7 2-2 Marsh #24/J	FG-FGA 7-12 5-9 7-9 7-14 5-11 1-1 0-0 2-5 4-5 1-1 39-67 70.6% 100.0% 100.0% , Talisa G23 Miami-	FG-FGA 0-0 0-0 6-7 5-7 3-5 1-1 0-0 0-1 16-22 3rd: 9-16-2-3 reen None.	3-4 2-2 0-0 2-2 0-0 0-0 0-0 0-0 0-0 7-8 56.3% 66.7%	Off I 5 1 0 0 1 0 0 2 0 0 3	7 6 6 6 2 3 2 2 1 0 0 35	72 7 6 6 3 3 2 4 1 0 3 47	2 3 2 2 2 3 4 2 2 0 0	17 12 20 21 13 3 0 4 8 3	3 1 5 1 5 3 1 3 4 0	2 1 2 3 0 3 1 1 0 0 0	0 2 0 0 1 0 0 0 0 0 0 3 8.2%	0 0 0 0 0 1 1 0 0 1 0	Min 28 23 27 25 23 21 100 200 4 200 Deadbir	
22 Beatrice Mompremier	f c 9 9 9 q 12-17 7-7 2-2 Marsh	FG-FGA 7-12 5-9 7-9 7-14 5-11 1-1 0-0 2-5 4-5 1-1 39-67 70.6% 100.0%	FG-FGA 0-0 0-0 6-7 5-7 3-5 1-1 0-0 0-1 1-1 16-22 3rd: 9-16 2-4 2-3 reen None.	3-4 2-2 0-0 2-2 0-0 0-0 0-0 0-0 0-0 7-8	Off 1 5 1 0 0 0 1 0 0 2 0 0 3 12	7 6 6 6 2 3 2 2 1 0 0 35	7 6 6 3 3 2 4 1 0 3 47	2 3 2 2 2 2 3 4 2 2 0	17 12 20 21 13 3 0 4 8 3 101	3 1 5 1 5 3 1 3 4 0 26 3:39-16-7-7-7-7-7-7-7-7-7-7-7-7-7-7-7-7-7-7-	2 1 2 3 0 3 1 1 0 0	0 2 0 0 1 0 0 0 0 0 0 0 0 0 0 0 0 0 0 0	0 0 0 0 1 1 0 0 1 0 0 3	Min 28 23 27 25 23 21 100 200 4 200 Deadba

lorida A&M vs #24/2: 2/28/18 7:00 p.m. at	3 Mia							cs						
Iorida A&M 54 • 2-9		JCO CC.		J. u. Ou	J.CJ,		•							
10Fida A&M 54 • 2-9		Total	3-Ptr		Dok	oun	do							
# Player			IFG-FGA	let eta				PF	TP			Blk	CH	Mir
3 Dv Manee Roval	,	1-6	0-0	3-4	4	5	9	4	5	0	2	O IK	0	21
Jasmine Ballew		0-1	0-0	0-0	1	3	4	0	0	1	1	0	0	18
Mva Move	f	6-15	3-7	3-4	1	1	2	4	18	1	5	0	0	31
3 Candice Williams	9	6-16	0-2	1-3	0	2	2	1	13	3	3	0	1	3
3 Taylor Darks	9	0-1	0-0	0-0	1	õ	1	î	0	0	2	0	1	1
2 Autumn Goram	9	1-2	0-1	0-0	Ô	1	1	1	2	1	1	0	0	
4 Deia Antoine		3-3	1-1	0-0	1	2	3	4	7	1	0	Ö	Ö	2
Morgan Mitchell		0-1	0-0	0-0	0	0	0	1	0	0	1	0	0	
2 Jhakya Dilworth		1-2	0-0	0-0	0	0	0	0	2	0	0	0	0	
o Chiqueria Cook		1-6	0-0	3-6	2	2	4	3	5	1	3	0	2	1
Keziah Dilworth		0-5	0-2	0-0	2	0	2	2	0	0	1	0	0	1
4 Auryel Perkins		1-1	0-0	0-0	0	0	0	1	2	0	1	0	0	
Team					2	4	6							_
Totals		20-59	4-14	10-17	14	20	34	22	54	8	20	0	4	20
1st - FG %: 8-17 47.1% 2nd 3FG %: 2-5 40.0% FT %: 0-0 0.0%	1: 4-16 0-4 5-8	25.0% 0.0% 62.5%	3rd: 7-13 2-3 2-5	53.8% 66.7% 40.0%	4th:	1-13 0-2 3-4		1.7% 1.0% i.0%	Game	4-: 10-	14	13.9% 18.6% 18.8%		Deadl Rebou 3
‡24/23 Miami 103 • 1	2-2													
		Total	3-Ptr											
						oun								
Player		FG-FGA	FG-FGA		Off	Def :	Tot	PF	TP			Blk		
1 Emese Hof	f	FG-FGA 10-12	FG-FGA 0-0	2-3	Off 8	Def 2	Tot 10	2	22	2	2	3	0	2
Emese Hof Beatrice Mompremier	r r	FG-FGA 10-12 6-6	0-0 0-0	2-3 5-9	Off 8 2	Def 2 7	Tot 10 9	2	22 17	2	2	3 1	0	2:
Emese Hof Beatrice Mompremier Laura Cornelius	r r	FG-FGA 10-12 6-6 2-6	0-0 0-0 2-4	2-3 5-9 5-6	0ff 8 2 0	2 7 0	Tot 10 9 0	2 2 0	22 17 11	1 4	1 0	3 1 1	0 1 4	21
1 Emese Hof 2 Beatrice Mompremier 1 Laura Cornelius 5 Mykea Gray	9	FG-FGA 10-12 6-6 2-6 2-8	0-0 0-0 2-4 0-3	2-3 5-9 5-6 3-3	8 2 0 0	2 7 0 0	10 9 0	2 2 0 2	22 17 11 7	2 1 4 6	1 0 3	3 1 1 0	0 1 4 3	2 1 2
Emese Hof Beatrice Mompremier Laura Cornelius Mykea Gray Kelsey Marshall	r r	FG-FGA 10-12 6-6 2-6 2-8 6-11	0-0 0-0 2-4 0-3 4-8	2-3 5-9 5-6 3-3 1-1	0ff 8 2 0 0	2 7 0 0 2	Tot 10 9 0 0 2	2 2 0 2 4	22 17 11 7	2 1 4 6 0	1 0 3 0	3 1 1 0 0	0 1 4 3	2: 2: 1: 2: 2:
Emese Hof Beatrice Mompremier Laura Cornelius Mykea Gray Kelsey Marshall Endia Banks	9	FG-FGA 10-12 6-6 2-6 2-8 6-11 0-2	FG-FGA 0-0 0-0 2-4 0-3 4-8 0-1	2-3 5-9 5-6 3-3 1-1 1-2	8 2 0 0 0 0 0 0	Def 7 0 0 2 5	Tot 10 9 0 0 2 5	2 2 0 2 4 1	22 17 11 7 17	2 1 4 6 0 2	2 1 0 3 0 3	3 1 1 0 0	0 1 4 3 3 0	2: 2: 1: 2: 2: 2: 2:
Emese Hof Beatrice Mompremier Laura Cornelius Mykea Gray Kelsey Marshall Endia Banks Sarah Mortensen	9	FG-FGA 10-12 6-6 2-6 2-8 6-11 0-2 2-6	FG-FGA 0-0 0-0 2-4 0-3 4-8 0-1 2-5	2-3 5-9 5-6 3-3 1-1 1-2 0-0	0 0 0 0 2	Def 2 7 0 0 2 5	Tot 10 9 0 0 2 5	2 2 0 2 4 1	22 17 11 7 17 17	2 1 4 6 0 2	2 1 0 3 0 3 2	3 1 1 0 0 1	0 1 4 3 3 0 0	2 2 1 2 2 2 2
Emese Hof Beatrice Mompremier Laura Cornelius Mykea Gray Kelsey Marshall Endia Banks Sarah Mortensen Taylor Mason	9	FG-FGA 10-12 6-6 2-6 2-8 6-11 0-2 2-6 0-5	FG-FGA 0-0 0-0 2-4 0-3 4-8 0-1 2-5 0-2	2-3 5-9 5-6 3-3 1-1 1-2 0-0 1-2	0ff 8 2 0 0 0 0 2 1	Def 2 7 0 0 2 5 3	Tot 10 9 0 0 2 5 5	2 2 0 2 4 1 3	22 17 11 7 17 17 1 6	2 1 4 6 0 2 0 5	2 1 0 3 0 3 2 1	3 1 1 0 0 1 0 0	0 1 4 3 3 0 0	Mii 2: 2: 2: 2: 2: 2: 2: 2: 2: 2: 2: 2: 2:
Emese Hof Beatrice Mompremier Laura Cornelius Mykea Gray Kelsey Marshall Endia Banks Sarah Mortensen Taylor Mason Jamir Huston	9	FG-FGA 10-12 6-6 2-6 2-8 6-11 0-2 2-6 0-5 3-4	FG-FGA 0-0 0-0 2-4 0-3 4-8 0-1 2-5 0-2 0-0	2-3 5-9 5-6 3-3 1-1 1-2 0-0 1-2 4-6	0 0 0 0 2 1 2	Def 2 7 0 0 2 5 3 1 2	Tot 10 9 0 0 2 5 5 2 4	2 2 0 2 4 1 3 2	22 17 11 7 17 1 6 1	2 1 4 6 0 2 0 5	2 1 0 3 0 3 2 1	3 1 1 0 0 1 0 0 2	0 1 4 3 3 0 0 1 3	2: 2: 2: 2: 2: 2: 2: 1:
Emese Hof 2 Beatrice Mompremier 1 Laura Cornellius 5 Mykea Gray 6 Kelsey Marshall 3 Endia Banks 2 Sarah Mortensen 3 Taylor Mason 5 Jamir Huston 3 Rebecca Ripley	9	FG-FGA 10-12 6-6 2-6 2-8 6-11 0-2 2-6 0-5 3-4 1-1	FG-FGA 0-0 0-0 2-4 0-3 4-8 0-1 2-5 0-2 0-0 1-1	2-3 5-9 5-6 3-3 1-1 1-2 0-0 1-2 4-6 0-0	0 0 0 0 0 2 1 2 0 0	Def 2 7 0 0 2 5 3 1 2 2	Tot 10 9 0 2 5 5 2 4 2	2 2 0 2 4 1 3 2 3	22 17 11 7 17 1 6 1 10 3	2 1 4 6 0 2 0 5 0	2 1 0 3 0 3 2 1 0	3 1 1 0 0 1 0 0 2	0 1 4 3 3 0 0 1 3	2 2 1 2 2 2 2 1 2 1
Emese Hof Beatrice Mompremier Laura Cornellus Mykea Gray Kelsey Marshall Endia Banks Sarah Mortensen Taylor Mason Jamir Huston Rebecca Ripley Khalla Prather	9	FG-FGA 10-12 6-6 2-6 2-8 6-11 0-2 2-6 0-5 3-4	FG-FGA 0-0 0-0 2-4 0-3 4-8 0-1 2-5 0-2 0-0	2-3 5-9 5-6 3-3 1-1 1-2 0-0 1-2 4-6	0 0 0 0 2 1 2	Def 2 7 0 0 2 5 3 1 2	Tot 10 9 0 0 2 5 5 2 4 2	2 2 0 2 4 1 3 2	22 17 11 7 17 1 6 1	2 1 4 6 0 2 0 5	2 1 0 3 0 3 2 1	3 1 1 0 0 1 0 0 2	0 1 4 3 3 0 0 1 3	2 2 1 2 2 2 2 1 2 1
Emese Hof 2 Beatrice Mompremier 1 Laura Cornellius 5 Mykea Gray 6 Kelsey Marshall 3 Endia Banks 2 Sarah Mortensen 3 Taylor Mason 5 Jamir Huston 3 Rebecca Ripley	9	FG-FGA 10-12 6-6 2-6 2-8 6-11 0-2 2-6 0-5 3-4 1-1	FG-FGA 0-0 0-0 2-4 0-3 4-8 0-1 2-5 0-2 0-0 1-1	2-3 5-9 5-6 3-3 1-1 1-2 0-0 1-2 4-6 0-0	Off 8 2 0 0 0 2 1 2 0 1 2	Def 2 7 0 0 2 5 3 1 2 2 1 4	Tot 10 9 0 2 5 5 2 4 2	2 2 0 2 4 1 3 2 3 1	22 17 11 7 17 1 6 1 10 3 8	2 1 4 6 0 2 0 5 0	2 1 0 3 0 3 2 1 0	3 1 1 0 0 1 0 0 2	0 1 4 3 3 0 0 1 3	2 2 1 2 2 2 2 1 2 1
1 Emese Hof 2 Beatrice Mompremier 1 Laura Cornelius 5 Mykea Gray 6 Kelsey Marshall 8 Endia Banks 2 Sarah Mortensen 3 Taylor Mason 3 Taylor Mason 3 Rebecca Ripley 5 Khalla Prather Team	9 9	FG-FGA 10-12 6-6 2-6 2-8 6-11 0-2 2-6 0-5 3-4 1-1 4-6	FG-FGA 0-0 0-0 2-4 0-3 4-8 0-1 2-5 0-2 0-0 1-1 0-0	2-3 5-9 5-6 3-3 1-1 1-2 0-0 1-2 4-6 0-0 0-0	Off 8 2 0 0 0 0 2 1 2 0 1 2	Def 2 7 0 0 2 5 3 1 2 2 1 4 29	Tot 10 9 0 0 2 5 5 2 4 2 2 6	2 2 0 2 4 1 3 2 3 1 0	22 17 11 7 17 1 6 1 10 3 8	2 1 4 6 0 2 0 5 0 1	2 1 0 3 0 3 2 1 0 1 1	3 1 1 0 0 1 0 2 0 2	0 1 4 3 3 0 0 0 1 3 1 0	2 2 2 2 2 2 1 2 1
1 Emese Hof 22 Beatrice Mompremier Laura Cornelius 1 Laura Cornelius 5 Mykea Gray 0 Kelsey Marshall a Endla Banks 2 Sarah Mortensen 3 Taylor Mason 5 Jamir Huston 5 Jamir Huston Team Totals 14 Con. 12 July 1 5 Khalla Prather Team Totals 14 Con. 12 July 1 5	g g g g	FG-FGA 10-12 6-6 2-8 2-8 6-11 0-2 2-6 0-5 3-4 1-1 4-6 36-67	FG-FGA 0-0 0-0 2-4 0-3 4-8 0-1 2-5 0-2 0-0 1-1 0-0 9-24 3rd: 7-14 1-4 10-10	2-3 5-9 5-6 3-3 1-1 1-2 0-0 1-2 4-6 0-0 0-0	Off 8 2 0 0 0 0 2 1 2 0 1 2	Def 2 7 0 0 2 5 3 1 2 2 1 4	Tot 10 9 0 0 2 5 5 5 2 4 2 2 6 47	2 2 0 2 4 1 3 2 3 1	22 17 11 7 17 1 6 1 10 3 8	2 1 4 6 0 2 0 5 0 1	2 1 0 3 0 3 2 1 0 1 1 1	3 1 0 0 1 0 0 2 0 2	0 1 4 3 3 0 0 1 1 3 1 0	2 2 1 2 2 2 2 1 2 1
1 Emese Hof 22 Beatrice Mompremies 1 Laura Cornelius 5 Mykea Gray 6 Mykea Gray 6 Kelsey Marshall 2 Endla Banks 1 Saylor Mason 5 Jamir Huston 7 Team 7 Totals 1 Control 1 Saylor Mason 5 Jamir Huston 7 Totals 1 Control 1 Saylor Mason 1 Say	9 9 9 1: 8-17 3-9 2-2 Overst	FG-FGA 10-12 6-6 2-6 2-8 6-11 0-2 2-6 0-5 3-4 1-1 4-6 36-67	FG-FGA 0-0 0-0 2-4 0-3 4-8 0-1 2-5 0-2 0-0 1-1 0-0 9-24 3rd: 7-14 1-4 10-16 Smith	2-3 5-9 5-6 3-3 1-1 1-2 0-0 1-2 4-6 0-0 0-0	Off 8 2 0 0 0 0 2 1 2 0 1 2	Def 2 7 0 0 2 5 3 1 2 2 1 4 2 2 9 11-18 2-7	Tot 10 9 0 0 2 5 5 5 2 4 2 2 6 47	2 2 0 2 4 1 3 2 3 1 0	22 17 11 7 17 1 6 1 10 3 8	2 1 4 6 0 2 0 5 0 0 1	2 1 0 3 0 3 2 1 0 1 1 1	3 1 1 0 0 0 1 0 0 0 2 2 10	0 1 4 3 3 0 0 1 1 3 1 0	2: 2: 1: 2: 2: 1: 2: 1: 2: 1: 2: 1: 2: 1: 2: 1: 2: 1: 2: 1: 2: 2: 1: 2: 1: 2: 1: 2: 1: 2: 1: 2: 1: 2: 1: 2: 1: 2: 1: 2: 1: 2: 1: 2: 1: 2: 1: 2: 1: 2: 1: 2: 1: 2: 1: 2: 1: 2: 2: 2: 2: 2: 2: 2: 2: 2: 2: 2: 2: 2:
1 Emese Hof 22 Beatrice Mompremier Laura Cornelius 1 Laura Cornelius 5 Mykea Gray 0 Kelsey Marshall a Endla Banks 2 Sarah Mortensen 3 Taylor Mason 5 Jamir Huston 5 Jamir Huston Team Totals 14 Con. 12 July 1 5 Khalla Prather Team Totals 14 Con. 12 July 1 5	9 9 9 1: 8-17 3-9 2-2 Overst	FG-FGA 10-12 6-6 2-6 2-8 6-11 0-2 2-6 0-5 3-4 1-1 4-6 36-67	FG-FGA 0-0 0-0 2-4 0-3 4-8 0-1 2-5 0-2 0-0 1-1 0-0 9-24 3rd: 7-14 1-4 10-16 Smith	2-3 5-9 5-6 3-3 1-1 1-2 0-0 1-2 4-6 0-0 0-0	Off 8 2 0 0 0 0 2 1 2 0 1 2	Def 2 7 0 0 2 5 3 1 2 2 1 4 2 2 9 11-18 2-7	Tot 10 9 0 0 2 5 5 5 2 4 2 2 6 47	2 2 0 2 4 1 3 2 3 1 0	22 17 11 7 17 1 6 1 10 3 8	2 1 4 6 0 2 0 5 0 0 1	2 1 0 3 0 3 2 1 0 1 1 1	3 1 1 0 0 0 1 0 0 0 2 2 10	0 1 4 3 3 0 0 1 1 3 1 0	2: 2: 1: 2: 2: 1: 2: 1: 2: 1: 2: 1: 2: 1: 2: 1: 2: 1: 2: 1: 2: 2: 1: 2: 1: 2: 1: 2: 1: 2: 1: 2: 1: 2: 1: 2: 1: 2: 1: 2: 1: 2: 1: 2: 1: 2: 1: 2: 1: 2: 1: 2: 1: 2: 1: 2: 1: 2: 2: 2: 2: 2: 2: 2: 2: 2: 2: 2: 2: 2:
1 Emese Hof 2 Beatrice Mompremier 1 Laura Cornelius 5 Mykea Gray 6 Kelsey Marshall 5 Endia Banks 6 Endia Banks 1 Endia Banks 1 Taylor Mason 3 Taylor Mason 3 Taylor Mason 3 Rebecca Ripley 5 Khalla Prather Team 7 Totals 1 1 10 1 1 1 1 1 1 1 1 1 1 1 1 1 1 1 1	9 9 9 9 1: 8-17 3-9 2-2 Oversione. #:	FG-FGA 10-12 6-6 2-8 6-11 0-2 2-6 0-5 3-4 1-1 4-6 36-67 47.1% 100.0% reet,Billy 24/23 Mia	FG-FGA 0-0 0-0 2-4 0-3 4-8 0-1 2-5 0-2 0-0 1-1 0-0 9-24 3rd: 7-14 10-11 Smith mi-None.	2-3 5-9 5-6 3-3 1-1 1-2 0-0 1-2 4-6 0-0 0-0 22-32 50.0% 62.5%	Off 8 2 0 0 0 0 2 1 2 0 1 2	Def 2 7 0 0 0 2 5 3 1 2 2 1 4 29 11-14 2-7 3-3	Tot 10 9 0 0 2 5 5 2 4 2 2 6 47	2 2 0 2 4 1 3 2 3 1 0 2 20 20 20 20 20 20 20 20 20 20 20 20	22 17 11 17 17 16 1 10 3 8	2 1 4 6 0 2 0 5 0 0 1 2 1 2 2 2 2 2 3 6 3 6 3 6 7 7 7 8 7 8 7 8 7 8 7 8 7 8 7 8 7 8 7	2 1 0 3 0 3 2 1 0 1 1 1 1 1 4 67 24 24 24 23 22 24 24 24 24 24 24 24 24 24 24 24 24	3 1 1 0 0 0 1 0 0 2 0 2 1 0 2 1 0 3 3 3 7 5 9 8 8 8 8 8 8 8 8 8 8 8 8 8 8 8 8 8 8	0 1 4 3 3 0 0 1 1 3 1 0	2: 2: 2: 2: 2: 2: 2: 1: 2: 2: 1: 2: 2: 2: 2: 2: 2: 2: 2: 3: 3: 4: 4: 4: 4: 4: 4: 4: 4: 4: 4: 4: 4: 4:
12 Emese Hof 22 Beatrice Mompremier 1 Laura Cornelius Mykea Gray Mykea Gray 1 Caura Cornelius 24 Caura 25 Sarah Mortensen 2 Sarah Mortensen 3 Taylor Mason 3 Taylor Mason 3 Rebecca Ripley 5 Khalla Pratther Totals 11 Cons. 10.1 1 58.5% 10.2 1 20.5% 10.3 1 20.5% 10.3 1 20.5% 10.3 1 20.5% 10.3 1 20.5% 10.3 1 20.5% 10.3 1 20.5% 10.3 1 20.5% 10.3 1 20.5% 10.3 1 20.5% 10.3 1 20.5% 10.3 1 20.5% 10.3 1 20.5% 10.3 1 20.5% 10.3 1 20.5% 10.3 1 20.5% 10.3 1 20.5% 10.3 1 20.5% 10.3 1 20.5% 10.3 1 20.5% 10.3 1 20.5% 10.3 1 20.5% 10.3 1 20.5% 10.3 1 20.5% 10.3 1 20.5% 10.3 1 20.5% 10.3 1 20.5% 10.3 1 20.5% 10.3 1 20.5% 10.3 1 20.5% 10.3 1 20.5% 10.3 1 20.5% 10.3 1 20.5% 10.3 1 20.5% 10.3 1 20.5% 10.3 1 20.5% 10.3 1 20.5% 10.3 1 20.5% 10.3 1 20.5% 10.3 1 20.5% 10.3 1 20.5% 10.3 1 20.5% 10.3 1 20.5% 10.3 1 20.5% 10.3 1 20.5% 10.3 1 20.5% 10.3 1 20.5% 10.3 1 20.5% 10.3 1 20.5% 10.3 1 20.5% 10.3 1 20.5% 10.3 1 20.5% 10.3 1 20.5% 10.3 1 20.5% 10.3 1 20.5% 10.3 1 20.5% 10.3 1 20.5% 10.3 1 20.5% 10.3 1 20.5% 10.3 1 20.5% 10.3 1 20.5% 10.3 1 20.5% 10.3 1 20.5% 10.3 1 20.5% 10.3 1 20.5% 10.3 1 20.5% 10.3 1 20.5% 10.3 1 20.5% 10.3 1 20.5% 10.3 1 20.5% 10.3 1 20.5% 10.3 1 20.5% 10.3 1 20.5% 10.3 1 20.5% 10.3 1 20.5% 10.3 1 20.5% 10.3 1 20.5% 10.3 1 20.5% 10.3 1 20.5% 10.3 1 20.5% 10.3 1 20.5% 10.3 1 20.5% 10.3 1 20.5% 10.3 1 20.5% 10.3 1 20.5% 10.3 1 20.5% 10.3 1 20.5% 10.3 1 20.5% 10.3 1 20.5% 10.3 1 20.5% 10.3 1 20.5% 10.3 1 20.5% 10.3 1 20.5% 10.3 1 20.5% 10.3 1 20.5% 10.3 1 20.5% 10.3 1 20.5% 10.3 1 20.5% 10.3 1 20.5% 10.3 1 20.5% 10.3 1 20.5% 10.3 1 20.5% 10.3 1 20.5% 10.3 1 20.5% 10.3 1 20.5% 10.3 1 20.5% 10.3 1 20.5% 10.3 1 20.5% 10.3 1 20.5% 10.3 1 20.5% 10.3 1 20.5% 10.3 1 20.5% 10.3 1 20.5% 10.3 1 20.5% 10.3 1 20.5% 10.3 1 20.5% 10.3 1 20.5% 10.3 1 20.5% 10.3 1 20.5% 10.3 1 20.5% 10.3 1 20.5% 10.3 1 20.5% 10.3 1 20.5% 10.3 1 20.5% 10.3 1 20.5% 10.3 1 20.5% 10.3 1 20.5% 10.3 1 20.5% 10.3 1 20.5% 10.3 1 20.5% 10.3 1 20.5% 10.3 1 20.5% 10.3 1 20.5% 10.3 1 20.5% 10.3 1 20.5% 10.3 1 20.5% 10.3 1 20.5% 10.3 1 20.5% 10.3 1 20.5% 10.3	g g g g g g g g g g g g g g g g g g g	FG-FGA 10-12 6-6 2-6 2-8 6-11 0-2 2-6 0-5 3-4 1-1 4-6 36-67 47.1% 33.3% 100.0% reet,Billy 24/23 Mia	FG-FGA 0-0 0-0 0-0 2-4 0-3 4-8 0-1 2-5 0-2 0-0 1-1 0-0 9-24 3rd: 7-14 1-4 1-7 1-1 1-1 Smith mi-None.	2-3 5-9 5-6 3-3 1-1 1-2 0-0 1-2 4-6 0-0 0-0 22-32 50.0% 50.5%	Off 8 2 0 0 0 0 2 1 2 0 1 2	Def 2 7 0 0 0 2 5 3 1 2 2 2 1 4 4 29 Point	Tot 10 9 0 0 2 5 5 2 4 2 2 6 47	2 2 0 2 4 1 3 2 3 1 0	22 17 11 7 17 1 10 6 1 10 3 8	2 1 4 6 0 2 0 5 0 0 1 2 1 2 2 1 2 2 2 2 2 2 2 2 2 2 2 2	2 1 0 3 0 3 2 1 0 1 1 1 1 1 4 67 24 33 2 2 2 2 3 2 3 3 2 3 3 3 2 3 3 3 3	3 1 1 0 0 0 1 0 0 2 0 2 2 10 33.7% 88.8%	0 1 4 3 3 0 0 1 1 3 1 0	2 2 1 2 2 2 1 1 2 2 1 1 2 2 1 1 2 2 1 1 2 2 1 1 2 2 1 1 2 2 1 1 2 2 2 1 1 2 2 2 1 1 2 2 2 1 1 2 2 2 1 1 2 2 2 1 1 2 2 2 1 1 2 2 2 1 1 2 2 2 2 1 1 2 2 2 1 1 2 2 2 2 1 1 2 2 2 2 1 1 2 2 2 2 1 1 2 2 2 2 2 1 1 2 2 2 2 2 1 1 2 2 2 2 2 1 1 2 2 2 2 2 2 1 1 2 2 2 2 2 2 1 1 2 2 2 2 2 2 2 1 1 2 2 2 2 2 2 2 2 1 1 2 2 2 2 2 2 2 1 1 2 2 2 2 2 2 2 2 2 2 2 2 2 2 2 2 2 2 2 2
1 Emese Hof 2 Beatrice Mompremier 1 Laura Cornelius 5 Mykea Gray 6 Kelsey Marshall 5 Endia Banks 6 Endia Banks 1 Endia Banks 1 Taylor Mason 3 Taylor Mason 3 Taylor Mason 3 Rebecca Ripley 5 Khalla Prather Team 7 Totals 1 1 10 1 1 1 1 1 1 1 1 1 1 1 1 1 1 1 1	9 9 9 9 1: 8-17 3-9 2-2 Oversione. #:	FG-FGA 10-12 6-6 2-8 6-11 0-2 2-6 0-5 3-4 1-1 4-6 36-67 47.1% 100.0% reet,Billy 24/23 Mia	FG-FGA 0-0 0-0 0-0 2-4 0-3 4-8 0-1 2-5 0-2 0-0 1-1 0-0 9-24 3rd: 7-14 1-4 1-7 1-1 1-1 Smith mi-None.	2-3 5-9 5-6 3-3 1-1 1-2 0-0 1-2 4-6 0-0 0-0 22-32 50.0% 62.5%	Off 8 2 0 0 0 0 2 1 2 0 1 2	Def 2 7 0 0 0 2 5 3 1 2 2 1 4 29 11-14 2-7 3-3	Tot 10 9 0 0 2 5 5 2 4 2 2 6 47	2 2 0 2 4 1 3 2 3 1 0 2 20 20 20 20 20 20 20 20 20 20 20 20	22 17 11 17 17 16 1 10 3 8	2 1 4 6 0 2 0 5 0 0 1 2 1 2 1 2 1 2 1 2 1 2 1 2 1 2 1 2	2 1 0 3 0 3 2 1 0 1 1 1 1 1 4 67 24 24 24 23 22 24 24 24 24 24 24 24 24 24 24 24 24	3 1 1 0 0 0 1 0 0 2 0 2 0 2 1 0 3 3 3 7 5 6 8 5 7 5 8 7 5 8 7 5 8 7 8 7 8 7 8 7 8 7	0 1 4 3 3 0 0 1 1 3 1 0	2 2 2 1 2 2 2 2 1 2 1 2 2 1 2 2 2 1 2 2 3 1 1 2 1 2
12 Emese Hof 22 Beatrice Mompremier 1 Laura Cornelius Mykea Gray Mykea Gray 1 Caura Cornelius 24 Caura 25 Sarah Mortensen 2 Sarah Mortensen 3 Taylor Mason 3 Taylor Mason 3 Rebecca Ripley 5 Khalla Pratther Totals 11 Cons. 10.1 1 58.5% 10.2 1 20.5% 10.3 1 20.5% 10.3 1 20.5% 10.3 1 20.5% 10.3 1 20.5% 10.3 1 20.5% 10.3 1 20.5% 10.3 1 20.5% 10.3 1 20.5% 10.3 1 20.5% 10.3 1 20.5% 10.3 1 20.5% 10.3 1 20.5% 10.3 1 20.5% 10.3 1 20.5% 10.3 1 20.5% 10.3 1 20.5% 10.3 1 20.5% 10.3 1 20.5% 10.3 1 20.5% 10.3 1 20.5% 10.3 1 20.5% 10.3 1 20.5% 10.3 1 20.5% 10.3 1 20.5% 10.3 1 20.5% 10.3 1 20.5% 10.3 1 20.5% 10.3 1 20.5% 10.3 1 20.5% 10.3 1 20.5% 10.3 1 20.5% 10.3 1 20.5% 10.3 1 20.5% 10.3 1 20.5% 10.3 1 20.5% 10.3 1 20.5% 10.3 1 20.5% 10.3 1 20.5% 10.3 1 20.5% 10.3 1 20.5% 10.3 1 20.5% 10.3 1 20.5% 10.3 1 20.5% 10.3 1 20.5% 10.3 1 20.5% 10.3 1 20.5% 10.3 1 20.5% 10.3 1 20.5% 10.3 1 20.5% 10.3 1 20.5% 10.3 1 20.5% 10.3 1 20.5% 10.3 1 20.5% 10.3 1 20.5% 10.3 1 20.5% 10.3 1 20.5% 10.3 1 20.5% 10.3 1 20.5% 10.3 1 20.5% 10.3 1 20.5% 10.3 1 20.5% 10.3 1 20.5% 10.3 1 20.5% 10.3 1 20.5% 10.3 1 20.5% 10.3 1 20.5% 10.3 1 20.5% 10.3 1 20.5% 10.3 1 20.5% 10.3 1 20.5% 10.3 1 20.5% 10.3 1 20.5% 10.3 1 20.5% 10.3 1 20.5% 10.3 1 20.5% 10.3 1 20.5% 10.3 1 20.5% 10.3 1 20.5% 10.3 1 20.5% 10.3 1 20.5% 10.3 1 20.5% 10.3 1 20.5% 10.3 1 20.5% 10.3 1 20.5% 10.3 1 20.5% 10.3 1 20.5% 10.3 1 20.5% 10.3 1 20.5% 10.3 1 20.5% 10.3 1 20.5% 10.3 1 20.5% 10.3 1 20.5% 10.3 1 20.5% 10.3 1 20.5% 10.3 1 20.5% 10.3 1 20.5% 10.3 1 20.5% 10.3 1 20.5% 10.3 1 20.5% 10.3 1 20.5% 10.3 1 20.5% 10.3 1 20.5% 10.3 1 20.5% 10.3 1 20.5% 10.3 1 20.5% 10.3 1 20.5% 10.3 1 20.5% 10.3 1 20.5% 10.3 1 20.5% 10.3 1 20.5% 10.3 1 20.5% 10.3 1 20.5% 10.3 1 20.5% 10.3 1 20.5% 10.3 1 20.5% 10.3 1 20.5% 10.3 1 20.5% 10.3 1 20.5% 10.3 1 20.5% 10.3 1 20.5% 10.3 1 20.5% 10.3 1 20.5% 10.3 1 20.5% 10.3 1 20.5% 10.3 1 20.5% 10.3 1 20.5% 10.3 1 20.5% 10.3 1 20.5% 10.3 1 20.5% 10.3 1 20.5% 10.3 1 20.5% 10.3 1 20.5% 10.3 1 20.5% 10.3 1 20.5% 10.3 1 20.5% 10.3 1 20.5% 10.3 1 20.5% 10.3 1 20.5% 10.3	F f 9 9 9 9 9 9 1st 8-17 2-2 Overstone. #.	FG-FGA 10-12 6-6 2-6 2-8 6-11 0-2 2-6 0-5 3-4 1-1 4-6 33.3% 100.0% 24/23 Mia 21 25	FG-FGA 0-0 0-0 0-0 2-4 0-3 4-8 0-1 2-5 0-2 0-0 1-1 0-0 9-24 3rd: 7-14 1-4 1-7 1-1 1-1 Smith mi-None.	2-3 5-9 5-6 3-3 1-1 1-2 0-0 1-2 4-6 0-0 0-0 22-32 50.0% 50.5%	Off 8 2 0 0 0 0 2 1 2 0 1 2	Def 2 7 0 0 0 2 5 3 1 2 2 1 4 29 11-11 2-7 3-3	Tot 10 9 0 0 2 5 5 2 4 2 2 6 47	2 2 0 2 4 1 3 2 3 1 0 2 0 2 0 1 1 0 1 0 1 0 1 0 1 0 1 0 1	22 17 11 7 17 1 6 1 1 10 3 8	2 1 4 6 0 2 0 5 0 0 1 2 1 2 1 2 1 2 1 2 1 2 2 2 2 2 2 2	2 1 0 3 0 3 2 1 0 1 1 1 1 4 6 7 24 3 3 2 2 2 4 4 6 7 2 4 7 2 4 7 2 4 7 2 4 7 2 4 7 2 4 7 2 4 7 2 4 7 2 4 7 2 4 7 2 4 7 2 7 2	3 1 1 0 0 0 1 0 0 2 0 2 10 83.7% 88.8%	0 1 4 3 3 0 0 1 1 3 1 0 1 6	2 2 1 2 2 2 2 1 1 2 1 2 1 2 1 1 2 1 1 2 1 1 1 1 1 1 1 1 1 1 1 1 1 1 1 1 1 1 1 1

Cei	icial Basketball Box : ntral Michigan vs #24 /30/18 4:00 p.m. at	4/23	Miami						cs						
Ce	ntral Michigan 90 • 9	9-3													
			Total	3-Ptr		Ret	oun	ds							
22	Player		FG-FGA		FT-FTA		Def			TP		TO	Blk		Min
13	Reyna Frost	f	9-19	4-5	3-4	2	8	10	4	25	3	1	0	2	37
25	Jahari Smith	с	0-0	0-0	0-2	2	0	2	1	0	2	1	0	0	17
01	Micaela Kelly	9	7-14	4-7	0-0	3	3	6	4	18	3	3	0	0	39
03	Presley Hudson	9	7-17	2-9	7-8	2	4	6	1	23	4	2	0	2	40
04	Maddy Watters	9	4-8	4-7	2-4	0	2	2	1	14	1	0	0	2	38
33	Gabrielle Bird Kyra Bussell		1-1 2-4	0-0 2-2	0-0 2-2	0	0	0	0	2	0	1	0	0	3 26
50			2-4	2-2	2-2	3	3	6	4	8	1	U	U	1	20
_	Team Totals		30-63	16-30	14-20	12	25	37	15	90	1.4	8	0	7	200
	TOLAIS		30-03	10-30	14-20	112	23	3/	13	901	14	0	U	,	200
1st	- FG %: 10-17 58.8% 2nd: 3FG %: 6-8 75.0% FT %: 0-2 0.0%	9-21 4-9 2-2	42.9% 44.4% 100.0%	3rd: 5-15 2-7 0-0	33.3% 28.6% 0.0%	4th:	6-10 4-6 12-1	6	0.0% 6.7% 5.0%	Game	16- 14-	30 5	17.6% 13.3% 10.0%		Deadball ebounds 4
#2	4/23 Miami 80 • 12-	.3													
#2	-4/ 25 Filaliii 00 • 12	,	Total	3-Ptr		Pol	nun	de							
	Plaver				FT-FTA		Def		PF	TP		τn	Blk	Stl	Min
21	Friese Hof	f	4-9	0-0	2-4	3	3	6	2	10	6	3	4	0	30
32	Beatrice Mompremier	f	9-15	0-0	4-10	8	3	11	1	22	1	4	1	1	33
01	Laura Cornelius	9	3-10	0-4	3-3	2	7	9	3	9	3	3	ô	Ô	34
05	Mykea Grav	9	6-14	3-6	2-3	0	2	2	4	17	2	1	0	2	33
20	Kelsev Marshall	9	4-9	4-8	0-0	0	4	4	5	12	1	1	0	1	26
03	Endia Banks		1-2	0-1	0-0	0	2	2	0	2	1	0	0	0	17
12	Sarah Mortensen		2-2	2-2	0-0	1	0	1	0	6	0	0	0	0	6
13	Taylor Mason		0-0	0-0	0-0	0	2	2	0	0	1	0	0	1	9
25	Khaila Prather		1-3	0-0	0-2	1	0	1	2	2	0	0	0	1	12
	Team					1	0	1							
	Totals		30-64	9-21	11-22	16	23	39	17	80	15	12	5	6	200
1st	- FG %: 9-17 52.9% 2nd: 3FG %: 2-8 25.0% FT %: 1-4 25.0%	8-16 4-5 1-4	50.0% 80.0% 25.0%	3rd: 7-17 2-4 0-0	41.2% 50.0% 0.0%	4th:	6-14 1-4 9-14	2	2.9% 5.0% 4.3%	Game	9-2 11-	54 4 11 4 22 5	2.9%		Deadball ebounds 4
Tech	cials: Jeffrey Smith,Bruce M nnical fouls: Central Michiga ndance: 727				EAM.										
See	re by periods	1st	2nd 3rd	4th	Total				In	Of	Ŧ	2nd	Fa	et	
	tral Michigan	26	24 12		90		Point		Paint	T/1	o c	hano	e Bre	ak	Bench
	I/23 Miami	21	21 16		80		CMU		16 36	17		15 21	9		10 10
	FG - CMU 4th-03:35, UM 4th-0 est lead - CMU by 11 2nd-06:3		ov 8 1st-06	:34.			014		s	core ti		time			10
	led for 32:24. UM led for 06:28						_	_						_	

)1/	#25 Virginia Tech v													
	03/19 2:00 p.m. at	Wat	sco Cen	ter C	oral Gal	bles	, Fla.							
R۷	/#25 Virginia Tech 6	51 •	13-1, 0	-1 ACC										
			Total	3-Ptr		Ret	ounds							
::	Player		FG-FGA	FG-FGA	FT-FTA	Off	Def To	t PF	TP	Α	TO	Blk	Stl	Min
11	Regan Magarity	f	5-12	0-3	0-0	2	5	7 4	10	3	2	1	0	34
01	Taylor Emery	g	8-19	0-7	4-4	4	6 1	0 3	20	1	1	1	1	35
04	Dara Mabrey	9	5-9	5-6	0-0	0		2 1	15	1	5	1	0	33
10	Kendyl Brooks	g	0-4	0-4	0-0	0	2	2 2	0	1	1	0	2	22
23	Rachel Camp	9	2-4	0-1	0-0	0	1	1 1	4	3	2	0	0	28
00	Trinity Baptiste		2-6	1-2	0-0	1	5	6 4	5	0	1	1	1	25
02	Aisha Sheppard		2-8	1-5	2-2	0	2	2 5	7	0	0	0	1	21
34	Erinn Brooks		0-0	0-0	0-0	0	0	0 1	0	0	0	0	0	2
	Team					1	2	3						
	Totals		24-62	7-28	6-6	8	25 3	3 21	61	9	12	4	5	200
1st -		8-18	44,4%	3rd: 6-17	35.3%	4th:	5-13	38.5%	Gam	: 24-		8.7%		Deadball
	3FG %: 3-9 33.3% FT %: 2-2 100.0%	3-9	33.3%	1-6	16.7%		0-4	0.0%		7-3	28 2 6 10	5.0%	R	ebounds
	F1 %: 2·2 100.0%	0.0	0.0%	0-0	0.0%		414	100.0%			0 10	0.0%		0
Mia	ımi 68 • 13-3, 1-0 A	CC												
			Total	3-Ptr		Ret	ounds							
::	Player		FG-FGA	FG-FGA	FT-FTA	Off	Def To	t PF	TP	Α	TO	Blk	StI	Min
21	Emese Hof	f	9-14	0-0	5-8	4	3	7 2	23	2	1	4	1	31
32	Beatrice Mompremier	f	9-21	0-0	0-2	7	6 1	3 3	18	1	2	1	1	32
01	Laura Cornelius	g	2-6	0-2	1-2	0	5	5 3	5	2	0	0	1	27
05	Mykea Gray	g	2-10	2-6	7-9	0	4	4 0	13	4	2	0	1	32
20	Kelsev Marshall	9	2-5	2-4	1-2	1	2	3 1	7	3	2	2	1	34
03	Endia Banks		0-3	0-1	0-0	1	1	2 2	0	0	1	0	0	17
	Sarah Mortensen		0-0	0-0	0-0	0	0	0 0	0	0	0	0	0	5
								2 0	0	2	2	0	0	10
12	Taylor Mason		0-1	0-1	0-0	1	1					0		
12			0-1	0-1	0-0	1		1 0	0	0	0		0	3
12	Taylor Mason						1	0 2	0	0	0	0	0	9
12	Taylor Mason Jamir Huston		0-0	0-0	0-0	0	1							
12	Taylor Mason Jamir Huston Khaila Prather		0-0	0-0	0-0	0	1 0 7	0 2	2		0			9
12 13 15 25	Taylor Mason Jamir Huston Khaila Prather Team Totals		0-0 1-3 25-63	0-0 0-0 4-14	0-0 0-0 14-23	0 0 1	1 0 7 30 4	0 2 8 5 13	68	0	0 1	7	5	200
12 13 15 25	Taylor Mason Jamir Huston Khaila Prather Team Totals FG %: 8-19 42.1% 2nd: 376 %: 2-4 50.0%	5-13 1-4	0-0 1-3 25-63 38.5% 25.0%	0-0 0-0 4-14 3rd: 6-14	0-0 0-0 14-23	0 0 1	1 0 7 30 4	0 2 8 5 13 35.3% 25.0%	68	14	0 1 11	7 9.7% 8.6%	5	200 Deadball
12 13 15 25	Taylor Mason Jamir Huston Khaila Prather Team Totals		0-0 1-3 25-63	0-0 0-0 4-14	0-0 0-0 14-23	0 0 1	1 0 7 30 4	0 2 8 5 13	68	14	0 1 11	7	5	9 200 Deadball
12 13 15 25	Taylor Mason Jamir Huston Khaila Prather Team Totals FG %: 8-19 42.1% 2nd: 376 %: 2-4 50.0%	1-4 4-6	0-0 1-3 25-63 38.5% 25.0% 66.7%	0-0 0-0 4-14 3rd: 6-14 0-2 6-9	0-0 0-0 14-23	0 0 1	1 0 7 30 4	0 2 8 5 13 35.3% 25.0%	68	14	0 1 11	7 9.7% 8.6%	5	200 Deadball ebounds
12 13 15 25 1st	Taylor Mason Jamir Huston Khaila Prather Team Totals FG %8 8-19 42.1% 2nd: 376 %2 2-4 50.0% Ff %2 1-2 50.0% inical fouls: RV/# 25 Virginia	1-4 4-6 urlock	0-0 1-3 25-63 38.5% 25.0% 66.7%	0-0 0-0 4-14 3rd: 6-14 0-2 6-9	0-0 0-0 14-23 42.9% 0.0% 66.7%	0 0 1	1 0 7 30 4	0 2 8 5 13 35.3% 25.0%	68	14	0 1 11	7 9.7% 8.6%	5	200 Deadball ebounds
12 13 15 25 1st	Taylor Mason Jamir Huston Khaila Prather Team Totals FG %: 8-19 42.1% 2nd: 376 %: 2-4 50.0% ials: Mark Resch, Pualani Sp	1-4 4-6 urlock	0-0 1-3 25-63 38.5% 25.0% 66.7%	0-0 0-0 4-14 3rd: 6-14 0-2 6-9	0-0 0-0 14-23 42.9% 0.0% 66.7%	0 0 1	1 0 7 30 4	0 2 8 5 13 35.3% 25.0%	68	14	0 1 11	7 9.7% 8.6%	5	200 Deadball ebounds
12 13 15 15 25 1st	Taylor Mason Jamir Huston Khaila Prather Team Totals FG %8 8-19 42.1% 2nd: 376 %2 2-4 50.0% Ff %2 1-2 50.0% inical fouls: RV/# 25 Virginia	1-4 4-6 urlock	0-0 1-3 25-63 38.5% 25.0% 66.7%	0-0 0-0 4-14 3rd: 6-14 0-2 6-9 zalez ami-None	0-0 0-0 14-23 42.9% 0.0% 66.7%	0 0 1	1 0 7 30 4 6-17 1-4 3-6	0 2 8 5 13 35.3% 25.0% 50.0%	2 68 Gam	0 14 125-4-14-	0 1 11 63 3 14 2 23 6	7 9.7% 8.6% 0.9%	5 E	9 200 Deadball ebounds 7
12 13 15 15 1st	Taylor Mason Jamir Huston Khaila Prather Team Totals FG %c 8-19 42.1% 2nd: 3FG %c 2-4 50.0% 2nd: 1818: Mark Resch, Pualani Sp. inical fools: RV/# 25 Virginiandance: 961	1-4 4-6 urlock	0-0 1-3 25-63 38.5% 25.0% 66.7% Luis Gon-None. Mi	0-0 0-0 4-14 3rd: 6-14 0-2 6-9 zalez ami-None	0-0 0-0 14-23 42.9% 0.0% 66.7%	0 0 1	1 0 7 30 4	0 2 8 5 13 35.3% 25.0% 50.0%	2 68 Gam	14 125-4-14-	0 1 11 63 3 14 2 23 6	7 9.7% 8.6% 0.9%	0 5 R	200 Deadball ebounds

Official Basketball E	Caar		Tak	ala E	!		-41	_	_	_	_			
Miami vs Wake Fore		e Gai	ne rota	315 FI	nais	stati	STIC	CS						
01/06/19 1:00 p.m	. at LJVI	4 Colise	um V	Vinston	-Sale	em,	N.C	:.						
Miami 72 • 14-3, 2	-n acc													
	U ACC	Total	3-Ptr		Dah	nounc	łc							
## Plaver				FT-FTA				PF	TP	Δ	то	RIL	SH	Min
21 Emese Hof		1-3	0-0	1-2	1	1	2	3	3	1	1	1	0	18
32 Beatrice Momprei		9-13	0-0	1-1	6		15	4	19	0	3	1	0	27
1 Laura Cornelius	0	4-9	1-3	2-2	0	2	2	1	11	2	3	0	1	36
5 Mykea Grav	q	6-18	0-5	8-11	0	3	3	2	20	5	3	0	4	37
20 Kelsev Marshall	g g	1-6	1-4	3-4	0	0	0	3	6	0	3	0	4	20
3 Endia Banks	9	0-2	0-0	0-0	1	1	2	0	0	0	0	0	0	8
12 Sarah Mortensen		0-3	0-0	0-0	î	Ô	1	1	0	0	1	1	1	6
13 Taylor Mason		3-5	1-1	3-5	1	2	3	3	10	1	2	0	0	20
13 Taylor Mason 15 Jamir Huston		0-2	0-0	0-0	2	2	4	2	10	1	0	0	0	9
3 Rebecca Ripley		0-0	0-0	0-0	0	0	0	0	0	0	0	0	0	1
25 Khaila Prather		1-1	0-0	1-2	3	2	5	3	3	1	1	0	1	19
Team		1-1	0-0	1-2	3	1	4	,	٦	-	2	0	-	19
Totals		25-62	3-14	19-27				22	72	11	19	3	11	201
1st - FG %: 5-17 29.4%	2nd: 6-18	33.3%	3rd: 8-14	57.1%	4th:	6-13		.2%	Gam	e: 25-	62 4	0.3%		Deadba
3FG %: 1-5 20.0%	1-4	25.0%	1-3			0-2		.0%		3-1		1.4%	R	ebound
FT %: 2-2 100.0%	1-2	50.0%	5-6	83.3%		11-17	64	.7%		19-	27 7	0.4%		5
Wake Forest 57 • 9	-5, 0-1	ACC												
		Total	3-Ptr		Reb	ounc	İs							
# Player		FG-FGA	FG-FGA	FT-FTA	Off	Def 1	Tot	PF	TP	А	TO			
1 Ivana Raca	f	3-6											Stl	Min
11 Elisa Penna			1-2	6-6	6	4	10	2	13	1	8	1 1	StI	Min 30
	f	1-11	0-7	6-6 2-3		4			13	1	8	1	0	
4 Ona Udoh	t t				6		10 6 9	3						30
	f	1-11	0-7	2-3	6	6	6	3	4	1	8	1	0	30 39
s Gina Conti	f 9	1-11 4-8	0-7	2-3 1-2	6 0 5	6	6	3	4	1 3 2	8 3 4	1 0 3	0 1 0	30 39 30
5 Gina Conti 14 Alex Sharp	f	1-11 4-8 2-15	0-7 0-0 1-5	2-3 1-2 4-4	6 0 5 0	6 4 1	6 9	3 4	4 9 9	1 3 2 4	8 3 4 6	1 0 3 0	0 1 0 6	30 39 30 39
os Gina Conti 4 Alex Sharp 50 Maya Banks	f 9	1-11 4-8 2-15 5-12	0-7 0-0 1-5 1-4	2-3 1-2 4-4 4-6	6 0 5 0 2	6 4 1 4	6 9 1 6	3 4 3	4 9 9 15 2	1 3 2 4 3	8 3 4 6 2	1 0 3 0 0	0 1 0 6	30 39 30 39 39
Gina Conti Alex Sharp Maya Banks Ellen Hahne	f 9	1-11 4-8 2-15 5-12 1-2	0-7 0-0 1-5 1-4 0-0	2-3 1-2 4-4 4-6 0-0	6 0 5 0 2 1	6 4 1 4 0	6 9 1 6	3 4 3	4 9 9 15 2	1 3 2 4 3 0	8 3 4 6 2	1 0 3 0 0	0 1 0 6 0	30 39 30 39 39
os Gina Conti 4 Alex Sharp 50 Maya Banks 10 Ellen Hahne 12 Kaylen Dickson	f 9	1-11 4-8 2-15 5-12 1-2 0-0	0-7 0-0 1-5 1-4 0-0 0-0	2-3 1-2 4-4 4-6 0-0 0-0	6 0 5 0 2 1 0	6 4 1 4 0 0	6 9 1 6 1 0	3 4 3 1	4 9 9 15 2	1 3 2 4 3 0	8 3 4 6 2 1	1 0 3 0 0 0	0 1 0 6 0 0	30 39 30 39 39 9
Gina Conti Alex Sharp Maya Banks Ellen Hahne Kaylen Dickson	f 9	1-11 4-8 2-15 5-12 1-2 0-0 2-3	0-7 0-0 1-5 1-4 0-0 0-0 0-1	2-3 1-2 4-4 4-6 0-0 0-0 1-1	6 0 5 0 2 1 0 2	6 4 1 4 0 0	6 9 1 6 1 0 3	3 4 3 1 1	4 9 9 15 2 0 5	1 3 2 4 3 0 0	8 3 4 6 2 1 0 2	1 0 3 0 0 0 0	0 1 0 6 0 0 0	30 39 30 39 39 39 1
Gina Conti Alex Sharp Maya Banks Ellen Hahne Kaylen Dickson Raegyn Branch	f 9	1-11 4-8 2-15 5-12 1-2 0-0 2-3	0-7 0-0 1-5 1-4 0-0 0-0 0-1 0-1	2-3 1-2 4-4 4-6 0-0 0-0 1-1	6 0 5 0 2 1 0 2 1 3	6 4 1 4 0 0 1 0 2	6 9 1 6 1 0 3 1 5	3 4 3 1 1	4 9 9 15 2 0 5	1 3 2 4 3 0 0 0	8 3 4 6 2 1 0 2	1 0 3 0 0 0 0	0 1 0 6 0 0 0 1	30 39 30 39 39 39 1
55 Gina Conti 44 Alex Sharp 50 Maya Banks 50 Ellen Hahne 12 Kaylen Dickson 70 Raegyn Branch Team Totals	f g g	1-11 4-8 2-15 5-12 1-2 0-0 2-3 0-1 18-58	0-7 0-0 1-5 1-4 0-0 0-0 0-1 0-1 3-20	2-3 1-2 4-4 4-6 0-0 0-0 1-1 0-2	6 0 5 0 2 1 0 2 1 3	6 4 1 4 0 0 1 0 2 22	6 9 1 6 1 0 3 1 5	3 3 4 3 1 1 4 0	4 9 9 15 2 0 5 0	1 3 2 4 3 0 0 0 0	8 3 4 6 2 1 0 2 0 1 27	1 0 3 0 0 0 0 1 0	0 1 0 6 0 0 0 1 0	30 39 30 39 39 9 1 12 1
Gina Conti	f g g g	1-11 4-8 2-15 5-12 1-2 0-0 2-3 0-1 18-58	0-7 0-0 1-5 1-4 0-0 0-0 0-1 0-1 3-20	2-3 1-2 4-4 4-6 0-0 0-0 1-1 0-2 18-24	6 0 5 0 2 1 0 2 1 3	6 4 1 4 0 0 1 0 2 22 3:14	6 9 1 6 1 0 3 1 5 42	3 3 4 3 1 1 4 0	4 9 9 15 2 0 5 0	1 3 2 4 3 0 0 0 0	8 3 4 6 2 1 0 2 0 1 27	1 0 3 0 0 0 0 1 0	0 1 0 6 0 0 0 1 0	30 39 30 39 39 1 12 1 200 Deadba
Gina Conti 4 Alex Sharp Maya Banks 10 Ellen Hahne 12 Kaylen Dickson 7 Totals 1st - FG %: 7-19 36.8% 376 %: 6-3 0.0% FF %: 3-3 100.0%	f g g g g 2nd: 3-11 1-3 7-9	1-11 4-8 2-15 5-12 1-2 0-0 2-3 0-1 18-58 27.3% 33.3% 77.8%	0-7 0-0 1-5 1-4 0-0 0-1 0-1 3-20 3rd: 5-14	2-3 1-2 4-4 4-6 0-0 0-0 1-1 0-2	6 0 5 0 2 1 0 2 1 3	6 4 1 4 0 0 1 0 2 22	6 9 1 6 1 0 3 1 5 42	3 3 4 3 1 1 4 0	4 9 9 15 2 0 5 0	1 3 2 4 3 0 0 0 0	8 3 4 6 2 1 0 2 0 1 27	1 0 3 0 0 0 0 1 0	0 1 0 6 0 0 0 1 0	30 39 30 39 39 9 1 12
os Gina Conti 4 Alex Sharp Maya Banks Ellen Hahne 12 Kaylen Dickson Raeqyn Branch Team Total 3376 % 0.3 0.0% 50fficials: Maggie Tieman, A	f g g g g 2nd: 3-11 1-3 7-9 Ingela Lew	1-11 4-8 2-15 5-12 1-2 0-0 2-3 0-1 18-58 27.3% 33.3% 77.8%	0-7 0-0 1-5 1-4 0-0 0-1 0-1 3-20 3nd: 5-14 1-7 6-6	2-3 1-2 4-4 4-6 0-0 0-0 1-1 0-2 18-24	6 0 5 0 2 1 0 2 1 3	6 4 1 4 0 0 1 0 2 22 3:14	6 9 1 6 1 0 3 1 5 42	3 3 4 3 1 1 4 0	4 9 9 15 2 0 5 0	1 3 2 4 3 0 0 0 0	8 3 4 6 2 1 0 2 0 1 27	1 0 3 0 0 0 0 1 0	0 1 0 6 0 0 0 1 0	30 39 30 39 39 1 12 1 200 Deadba
35 Gina Conti 14 Alex Sharp Maya Banks 10 Ellen Hahne 12 Kaylen Dickson 12 Raeqvn Branch Team Totals 1st -FG %: 7-19 35.8% 376 %: 0-3 0.0% FT %: 3-3 10.00% 1,000 1,000 1,000 1,000 1,000 1,000 1,000 1,000 1,000 1,000 1,000 1,000 1,000 1,000 1,000 1,000 1,000 1,000 1,000 1,000 1,000 1,000 1,000 1,000 1,000 1,000 1,000 1,000 1,000 1,000 1,000 1,000 1,000 1,000 1,000 1,000 1,000 1,000 1,000 1,000 1,000 1,000 1,000 1,000 1,000 1,000 1,000 1,000 1,000 1,000 1,000 1,000 1,000 1,000 1,000 1,000 1,000 1,000 1,000 1,000 1,000 1,000 1,000 1,000 1,000 1,000 1,000 1,000 1,000 1,000 1,000 1,000 1,000 1,000 1,000 1,000 1,000 1,000 1,000 1,000 1,000 1,000 1,000 1,000 1,000 1,000 1,000 1,000 1,000 1,000 1,000 1,000 1,000 1,000 1,000 1,000 1,000 1,000 1,000 1,000 1,000 1,000 1,000 1,000 1,000 1,000 1,000 1,000 1,000 1,000 1,000 1,000 1,000 1,000 1,000 1,000 1,000 1,000 1,000 1,000 1,000 1,000 1,000 1,000 1,000 1,000 1,000 1,000 1,000 1,000 1,000 1,000 1,000 1,000 1,000 1,000 1,000 1,000 1,000 1,000 1,000 1,000 1,000 1,000 1,000 1,000 1,000 1,000 1,000 1,000 1,000 1,000 1,000 1,000 1,000 1,000 1,000 1,000 1,000 1,000 1,000 1,000 1,000 1,000 1,000 1,000 1,000 1,000 1,000 1,000 1,000 1,000 1,000 1,000 1,000 1,000 1,000 1,000 1,000 1,000 1,000 1,000 1,000 1,000 1,000 1,000 1,000 1,000 1,000 1,000 1,000 1,000 1,000 1,000 1,000 1,000 1,000 1,000 1,000 1,000 1,000 1,000 1,000 1,000 1,000 1,000 1,000 1,000 1,000 1,000 1,000 1,000 1,000 1,000 1,000 1,000 1,000 1,000 1,000 1,000 1,000 1,000 1,000 1,000 1,000 1,000 1,000 1,000 1,000 1,000 1,000 1,000 1,000 1,000 1,000 1,000 1,000 1,000 1,000 1,000 1,000 1,000 1,000 1,000 1,000 1,000 1,000 1,000 1,000 1,000 1,000 1,000 1,000 1,000 1,000 1,000 1,000 1,000 1,000 1,000 1,000 1,000 1,000 1,000 1,000 1,000 1,000 1,000 1,0	f g g g g 2nd: 3-11 1-3 7-9 Ingela Lew	1-11 4-8 2-15 5-12 1-2 0-0 2-3 0-1 18-58 27.3% 33.3% 77.8%	0-7 0-0 1-5 1-4 0-0 0-1 0-1 3-20 3nd: 5-14 1-7 6-6	2-3 1-2 4-4 4-6 0-0 0-0 1-1 0-2 18-24	6 0 5 0 2 1 0 2 1 3	6 4 1 4 0 0 1 0 2 22 3:14	6 9 1 6 1 0 3 1 5 42	3 3 4 3 1 1 4 0	4 9 9 15 2 0 5 0	1 3 2 4 3 0 0 0 0	8 3 4 6 2 1 0 2 0 1 27	1 0 3 0 0 0 0 1 0	0 1 0 6 0 0 0 1 0	30 39 30 39 39 1 12 1 200 Deadba
os Gina Conti 4 Alex Sharp Maya Banks 10 Ellen Hahne 12 Kaylen Dickson 12 Raeqyn Branch Team Totals 14 *F6** 7.19 36.8% F7 %: 3-3 100.0% F7 %: 3-3 100.0% F7 %: 3-3 100.0% Fechnical Foults: Miami-Northendence: 700.0%	2nd: 3-11 1-3 7-9 lingela Lew last	1-11 4-8 2-15 5-12 0-0 2-3 0-1 18-58 27.3% 33.3% 77.8% is,Mark Harrest-None	0-7 0-0 1-5 1-4 0-0 0-0 0-1 0-1 3-20 3rd: 5-14 1-7 6-6 ardcastle	2-3 1-2 4-4 4-6 0-0 0-0 1-1 0-2 18-24 35.7% 14.3% 100.0%	6 0 5 0 2 1 0 2 1 3 20	6 4 1 4 0 0 1 0 2 2 2 2 3:14 1:7 2:6	6 9 1 6 1 0 3 1 5 42	3 3 4 3 1 1 4 0 21 21	4 9 9 9 15 2 0 5 0 Gam	1 3 2 4 3 0 0 0 0 0 13	8 3 4 6 2 1 0 2 0 1 27 27 58 3 80 1 1 24 7	1 0 3 0 0 0 0 1 0 5 5.0%	0 1 0 6 0 0 0 1 0 8	30 39 30 39 9 1 12 1 200 Deadbasebounc 3
os Gina Conti Alex Sharp om Maya Banks III Ellen Hahne III Ellen Hahne III Kaylen Dickson III Raequrn Branch Team Totals III F F Mr. 719 36.8% F W Mr. 33 100.6% F W Mr. 33 100.6% F Mr. 33 100.6% Officials: Maggir Tieman, A fechnical fouls: Mamin-Nor Wittendance: 704 Score by periods	f g g g g g g g g g g g g g g g g g g g	1-11 4-8 2-15 5-12 1-2 0-0 2-3 0-1 18-58 27.3% 33.3% 77.8% is,Mark Hz prest-None	0-7 0-0 1-5 1-4 0-0 0-1 0-1 3-20 3rd: 5-14 1-7 6-6	2-3 1-2 4-4 4-6 0-0 0-0 1-1 0-2 18-24 14.3% 100.0%	6 0 5 0 2 1 0 2 1 3 20	6 4 4 1 4 0 0 1 1 0 2 2 2 3 1 4 1 7 2 - 6	6 9 1 6 1 0 3 1 5 42	3 3 4 3 1 1 1 4 0 21 .4% .3% .3%	4 9 9 9 15 2 0 5 0 5 7 Gam	1 3 2 4 3 0 0 0 0 0 0 13	8 3 4 6 2 1 0 2 0 1 27 27 27 27 27 27 24 7	1 0 3 0 0 0 0 0 1 0 5 5 5.0%	0 1 0 6 0 0 0 1 0 8 8	30 39 30 39 39 9 1 12 1 200 Deadba
os Gina Conti 4 Alex Sharp Maya Banks 10 Ellen Hahne 12 Kaylen Dickson Raegyn Branch Team Totals 1st 16 %: 7-19 36.8% 3FG %: 0-3 0.0%	2nd: 3-11 1-3 7-9 lingela Lew last	1-11 4-8 2-15 5-12 0-0 2-3 0-1 18-58 27.3% 33.3% 77.8% is,Mark Harrest-None	0-7 0-0 1-5 1-4 0-0 0-1 0-1 3-20 3rd: 5-14 1-7 6-6	2-3 1-2 4-4 4-6 0-0 0-0 1-1 0-2 18-24 35.7% 14.3% 100.0%	6 0 5 0 2 1 0 2 1 3 20 4th:	6 4 1 4 0 0 1 0 2 2 2 2 3:14 1:7 2:6	6 9 1 6 1 0 3 1 5 42	3 3 4 3 1 1 4 0 21 21	4 9 9 9 15 2 0 5 0 Gam	1 3 2 4 3 0 0 0 0 0 13 18 18 18 18 18 18 18 18 18 18 18 18 18	8 3 4 6 2 1 0 2 0 1 27 27 58 3 80 1 1 24 7	1 0 3 0 0 0 0 1 0 5 5.0%	0 1 0 6 0 0 0 1 0 8 1 R	30 39 30 39 39 9 1 12 1 200 Deadbal ebound 3
is Gina Conti 14 Alex Sharp Maya Banks Di Ellen Hahne Ellen Hahne Ellen Hahne Ellen Hahne Totals Ellen Team Totals Ellen Fish Sharp Fish Sharp Fish Sharp Fish Sharp Fish Sharp Fish Sharp Fish Sharp Fish Sharp Fish Sharp Fish Sharp Fish Sharp Fish Sharp Fish Sharp Fish Sharp Fish Sharp Fish Sharp Fish Sharp Fish Sharp Fish Sharp Fish Sharp Fish Sharp Fish Sharp Fish Sharp Fish Sharp Fish Sharp Fish Sharp Fish Sharp Fish Sharp Fish Sharp Fish Sharp Fish Sharp Fish Sharp Fish Sharp Fish Sharp Fish Sharp Fish Sharp Fish Sharp Fish Sharp Fish Sharp Fish Sharp Fish Sharp Fish Sharp Fish Sharp Fish Sharp Fish Sharp Fish Sharp Fish Sharp Fish Sharp Fish Sharp Fish Sharp Fish Sharp Fish Sharp Fish Sharp Fish Sharp Fish Sharp Fish Sharp Fish Sharp Fish Sharp Fish Sharp Fish Sharp Fish Sharp Fish Sharp Fish Sharp Fish Sharp Fish Sharp Fish Sharp Fish Sharp Fish Sharp Fish Sharp Fish Sharp Fish Sharp Fish Sharp Fish Sharp Fish Sharp Fish Sharp Fish Sharp Fish Sharp Fish Sharp Fish Sharp Fish Sharp Fish Sharp Fish Sharp Fish Sharp Fish Sharp Fish Sharp Fish Sharp Fish Sharp Fish Sharp Fish Sharp Fish Sharp Fish Sharp Fish Sharp Fish Sharp Fish Sharp Fish Sharp Fish Sharp Fish Sharp Fish Sharp Fish Sharp Fish Sharp Fish Sharp Fish Sharp Fish Sharp Fish Sharp Fish Sharp Fish Sharp Fish Sharp Fish Sharp Fish Sharp Fish Sharp Fish Sharp Fish Sharp Fish Sharp Fish Sharp Fish Sharp Fish Sharp Fish Sharp Fish Sharp Fish Sharp Fish Sharp Fish Sharp Fish Sharp Fish Sharp Fish Sharp Fish Sharp Fish Sharp Fish Sharp Fish Sharp Fish Sharp Fish Sharp Fish Sharp Fish Sharp Fish Sharp Fish Sharp Fish Sharp Fish Sharp Fish Sharp Fish Sharp Fish Sharp Fish Sharp Fish Sharp Fish Sharp Fish Sharp Fish Sharp Fish Sharp Fish Sharp Fish Sharp Fish Sharp Fish Sharp Fish Sharp Fish Sharp Fish Sharp Fish Sharp Fish Sharp Fish Sharp Fish Sharp Fish Sharp Fish Sharp Fish Sharp Fish Sharp Fish Sharp Fish Sharp Fish Sharp Fish Sharp Fish Sharp Fish Sharp Fish Sharp Fish Sharp Fish Sharp Fish Sharp Fish Sharp Fish Sharp Fish Sharp Fish Sharp Fish Sharp	2nd: 3-11 1-3 7-9 singela Lew Wake Fo	1-11 4-8 2-15 5-12 1-2 0-0 2-3 0-1 18-58 27.3% 33.3% 77.8% is,Mark Hz prest-None	0-7 0-0 1-5 1-4 0-0 0-1 0-1 3-20 3rd: 5-14 1-7 6-6	2-3 1-2 4-4 4-6 0-0 0-0 1-1 0-2 18-24 14.3% 100.0%	6 0 5 0 2 1 0 2 1 3 20 4th:	6 4 1 1 4 0 0 1 1 0 2 2 22 - 3-14 1-7 2-6	6 9 1 6 1 0 3 1 5 42	3 3 4 3 1 1 4 0 21 21 4%,3% 33% 1 1 1 1 1 1 1 1 1 1 1 1 1 1 1 1 1	4 9 9 9 15 2 0 5 0 0 57 Gam	1 3 2 4 3 0 0 0 0 0 13 3 18 18 18 18 18 18 18 18 18 18 18 18 18	8 3 4 6 2 1 0 2 0 1 27 27 588 3 100 1 124 7	1 0 3 0 0 0 0 0 1 0 5 5 1.0% 5.0%	0 1 0 6 0 0 0 1 0 8 1 R	30 39 30 39 39 39 1 12 1 200 Deadbal ebound 3

Cle	mson 76 • 11-5, 2-1	LAC	-												
			Total	3-Ptr		Pat	nund	le							
	Player			FG-FGA	FT-FTA				PF	TP	Δ.	TO	Blk	Stil	Min
44	Kohi Thornton	f	7-15	0-0	6-7	4	5	9	4	20	3	0	0	3	36
55	Tylar Bennett	c	0-2	0-0	1-2	5	1	6	3	1	1	0	1	1	24
01	Destiny Thomas	q	1-3	0-1	3-4	1	4	5	1	5	3	0	ô	1	28
05	Danielle Edwards	9	3-10	1-5	2-4	3	0	3	4	9	2	0	0	2	29
20	Simone Westhrook	9	9-17	3-4	2-6	1	4	5	2	23	3	4	0	3	35
10	Camree Clegg	q	0-0	0-0	0-0	0	0	o	0	0	0	0	0	0	3
11	Taylor Hosendove		1-10	0-0	2-4	1 5	0	2	2	4	0	2	1	ő	16
12	Alivah Collier		1-6	1-3	0-0	1	3	4	0	3	0	3	1	0	9
21	Skylar Blackstock		0-0	0-0	0-0	Ô	ñ	ö	0	ő	o o	1	ô	1	1
22	Keniece Purvis		1-2	0-0	5-6	2	0	2	1	7	0	1	0	1	11
32	Chyna Cotton		2-3	0-0	0-0	ñ	2	5	î	4	0	5	0	ô	-8
-	Team			0.0		1	5	6	-	- 1		-		ĭ	Ŭ
	Totals		25-68	5-13	21-33	20	24 4	44	18	76	12	13	3	12	200
	-FG %: 5-14 35.7% 2nd 3FG %: 1-4 25.0% FT %: 2-5 40.0% /#23 Miami 67 • 14	8-12		3rd: 4-21 0-3 4-6	19.0% 0.0% 66.7%		10-15 3-5 7-10	70.0	356	Game	5-1 21-	68 3 3 3 33 6	6.8% 8.5% 3.6%		Deadball ebound 5
RV	3FG %: 1-4 25.0% FT %: 2-5 40.0% /#23 Miami 67 ● 14	1-1 8-12	100.0% 66.7% -1 ACC Total	0-3 4-6 3-Ptr	0.0% 66.7%	Reb	3-5 7-10 ound	60.0 70.0	2% 2%		5-1 21-	3 3 33 6	8.5% 3.6%	R	ebound 5
RV	3FG %: 1-4 25.0% FT %: 2-5 40.0%	1-1 8-12	100.0% 66.7% -1 ACC Total	0-3 4-6	0.0% 66.7%	Reb	3-5 7-10 ound	60.0 70.0	356	тр	5-1 21-	3 3	8.5% 3.6%		ebound
RV	39G %: 1-4 25.0% FT %: 2-5 40.0% /#23 Miami 67 • 14 Player	**************************************	100.0% 66.7% -1 ACC Total FG-FGA 3-9	3-Ptr	0.0% 66.7% FT-FTA	Reb Off	3-5 7-10 ound	60.0 70.0	9% 9% PF 4		A 1	3 3 33 6	8.5% 3.6% Blk	Sti 1	ebound 5 Min
## 21 25	3°G %: 1-4 25.0% FT %: 2-5 40.0% /#23 Miami 67 ● 14 Player Emese Hof	**************************************	100.0% 66.7% -1 ACC Total FG-FGA	3-Ptr FG-FGA 0-0	66.7% FT-FTA 5-5	Reb Off	3-5 7-10 ound: Def T	60.0 70.0	9% 9% PF	TP 11	5-1 21-	TO 4	8.5% 3.6% Blk	Sti	Min 27
## 21 25 01	3FG %: 1-4 25.0% FT %: 2-5 40.0% /#23 Miami 67 ● 14 Player Emese Hof Khaila Prather	f f	-1 ACC Total FG-FGA 3-9 1-2	3-Ptr FG-FGA 0-0 0-0	66.7% FT-FTA 5-5 2-2	Reb Off 5	3-5 7-10 ound Def T 6 1	60.0 70.0	9% 9% PF 4 3	TP 11 4	A 1	TO 4	8.5% 3.6% Blk 5 0	Stl 1	Min 27
## 21 25 01 05	3FG %: 1-4 25.0% FT %: 2-5 40.0% /#23 Miami 67 ● 14 Player Emese Hof Khaila Prather Laura Cornelius	1-1 8-12 -4, 2	100.0% 66.7% -1 ACC Total FG-FGA 3-9 1-2 5-12	3-Ptr FG-FGA 0-0 0-0 1-2	66.7% FT-FTA 5-5 2-2 4-5	Reb Off 5 2	3-5 7-10 sound: Def T 6 1 3	60.0 70.0 ls 'ot 11 5	PF 4 3 3	TP 11 4 15	A 1 1 3	TO 4 1 2	8.5% 3.6% Blk 5 0	Sti 1 0 1	Min 27 17 31
## 21 25 01 05 20	360 %: 1.4 25.0% FT %: 2-5 40.0% /#23 Miami 67 • 14 Player Emese Hof Khaila Prather Laura Cornelius Mykea Gray	1-1 8-12 -4, 2	-1 ACC Total FG-FGA 3-9 1-2 5-12 6-14	3-Ptr FG-FGA 0-0 0-0 1-2 2-7	66.7% FT-FTA 5-5 2-2 4-5 10-11	Reb Off 5 2 1	3-5 7-10 ound Def T 6 1 3	60.0 70.0	PF 4 3 3 3 3	TP 11 4 15 24	A 1 1 3 2	TO 4 1 2 3	8.5% 3.6% Blk 5 0 0	Stl 1 0 1 4	Min 27 17 31 35
## 21 25 01 05 20	360 %: 1.4 25.0% FT %: 2.5 d.0.% /#23 Miami 67 ● 14 Player Emese Hof Khaila Prather Laura Cornelius Mykea Gray Kelsey Marshall	1-1 8-12 -4, 2	100.0% 66.7% -1 ACC Total FG-FGA 3-9 1-2 5-12 6-14 3-7	3-Ptr FG-FGA 0-0 0-0 1-2 2-7 3-5	66.7% FT-FTA 5-5 2-2 4-5 10-11 0-0	Reb Off 5 2 1 1	3-5 7-10 nound: Def T 6 1 3 1 4 5	60.0 70.0 11 5 2 5	PF 4 3 3 3 3 3 3	TP 11 4 15 24 9	A 1 1 3 2	TO 4 1 2 3 4	8.5% 3.6% Blk 5 0 0 0	Stl 1 0 1 4 1 1 0	Min 27 17 31 35 31
## 21 25 01 05 20 03 12	3fG %: 1.4 25.0% FT %: 2.5 d.0.% /#23 Miami 67 ● 14 Player Emese Hof Khaila Prather Laura Cornelius Mykea Gray Kelsey Marshall Endia Banks	1-1 8-12 -4, 2	100.0% 66.7% -1 ACC Total FG-FGA 3-9 1-2 5-12 6-14 3-7 2-6	3-Ptr FG-FGA 0-0 0-0 1-2 2-7 3-5 0-1	66.7% FT-FTA 5-5 2-2 4-5 10-11 0-0 0-0	Reb Off 5 2 1 1 0	3-5 7-10 nound Def T 6 1 3 1 4 5	5 11 5 5 5 4	PF 4 3 3 3 3 1	TP 11 4 15 24 9 4	A 1 1 3 2 2	TO 4 1 2 3 4 3	8.5% 3.6% Blk 5 0 0 0	Stl 1 0 1 4 1 1 1	Min 27 17 31 35 31 25
21 25 01 05 20 03 12 13	#G %: 1-4 25.0% #T %: 2-5 40.0% #23 Miami 67 • 14 Player Emese Hof Khaila Prather Laura Cornelius Mykea Gray Kelsey Marshall Endia Banks Sarah Mortensen	1-1 8-12 -4, 2	100.0% 66.7% -1 ACC Total FG-FGA 3-9 1-2 5-12 6-14 3-7 2-6 0-3 0-1 0-1	3-Ptr FG-FGA 0-0 0-0 1-2 2-7 3-5 0-1 0-2 0-0	0.0% 66.7% FT-FTA 5-5 2-2 4-5 10-11 0-0 0-0 0-0 0-0	Reb Off 5 2 1 1 0 1 0 0 0	3-5 7-10 ound: Def T 6 1 3 1 4 5 3 0 1 0	5 11 5 2 5 4 0 1 0	PF 4 3 3 3 1 3 2 2	TP 11 4 15 24 9 4 0 0	A 1 1 3 2 2 0 0	TO 4 1 2 3 4 3 1 3 0	8.5% 3.6% 5 0 0 0 0 0	Sti 1 0 1 4 1 1 0 0 0 0	Min 27 17 31 35 31 25 14 13 5
RV 21 25 01 05 20 03 12 13	350 %: 14 2 50% †#23 Miami 67 • 14 Player Emese Hof Khaila Prather Laura Cornelius Mykea Gray Kelsey Marshall Endia Banks Sarah Mortensen Taylor Mason	1-1 8-12 -4, 2	100.0% 66.7% -1 ACC Total FG-FGA 3-9 1-2 5-12 6-14 3-7 2-6 0-3 0-1	3-Ptr FG-FGA 0-0 0-0 1-2 2-7 3-5 0-1 0-2 0-0	5-5 2-2 4-5 10-11 0-0 0-0 0-0	Reb Off 5 2 1 1 0 1 0 0 0 0	3-5 7-10 nound: Def T 6 1 3 1 4 5 3 0 1 0 2	5 11 5 2 5 4 0 1 0 2	PF 4 3 3 3 1 3 2	TP 11 4 15 24 9 4 0	A 1 1 3 2 2 2 0 0	TO 4 1 2 3 4 3 1 3	8.5% 3.6% 5 0 0 0 0 0	Stl 1 0 1 4 1 1 0 0 0	Min 27 17 31 35 31 25 14 13
RV 21 25 01 05 20 03 12 13	360 %: 1.4 250 % 71 %: 25 460 % 71 %: 25 460 % 71 %: 25 460 % 71 %: 25 460 % 71 %: 25 460 % 71 %: 25 460 % 71 %: 25 460 % 71 %: 25 460 % 71 %: 25 460 % 71 %: 25 460 % 71 %: 25 460 % 71 %: 25 460 % 71 %: 25 460 % 71 %: 25 460 % 71 %: 25 460 % 71 %: 25 460 % 71 %: 25 460 % 71 %: 25 460 % 71 %: 25 460 % 71 %: 25 460 % 72 %: 25 460 % 73 %: 25 460 % 73 %: 25 460 % 73 %: 25 460 % 74 %: 25 460 % 75 %: 25 460 % 75 %: 25 460 % 75 %: 25 460 % 75 %: 25 460 % 75 %: 25 460 % 75 %: 25 460 % 75 %: 25 460 % 75 %: 25 460 % 75 %: 25 460 % 75 %: 25 460 % 75 %: 25 460 % 75 %: 25 460 % 75 %: 25 460 % 75 %: 25 460 % 75 %: 25 460 % 75 %: 25 460 % 75 %: 25 460 % 75 %: 25 460 % 75 %: 25 460 % 75 %: 25 460 % 75 %: 25 460 % 75 %: 25 460 % 75 %: 25 460 % 75 %: 25 460 % 75 %: 25 460 % 75 %: 25 460 % 75 %: 25 460 % 75 %: 25 460 % 75 %: 25 460 % 75 %: 25 460 % 75 %: 25 460 % 75 %: 25 460 % 75 %: 25 460 % 75 %: 25 460 % 75 %: 25 460 % 75 %: 25 460 % 75 %: 25 460 % 75 %: 25 460 % 75 %: 25 460 % 75 %: 25 460 % 75 %: 25 460 % 75 %: 25 460 % 75 %: 25 460 % 75 %: 25 460 % 75 %: 25 460 % 75 %: 25 460 % 75 %: 25 460 % 75 %: 25 460 % 75 %: 25 460 % 75 %: 25 460 % 75 %: 25 460 % 75 %: 25 460 % 75 %: 25 460 % 75 %: 25 460 % 75 %: 25 460 % 75 %: 25 460 % 75 %: 25 460 % 75 %: 25 460 % 75 %: 25 460 % 75 %: 25 460 % 75 %: 25 460 % 75 %: 25 460 % 75 %: 25 460 % 75 %: 25 460 % 75 %: 25 460 % 75 %: 25 460 % 75 %: 25 460 % 75 %: 25 460 % 75 %: 25 460 % 75 %: 25 460 % 75 %: 25 460 % 75 %: 25 460 % 75 %: 25 460 % 75 %: 25 460 % 75 %: 25 460 % 75 %: 25 460 % 75 %: 25 460 % 75 %: 25 460 % 75 %: 25 460 % 75 %: 25 460 % 75 %: 25 460 % 75 %: 25 460 % 75 %: 25 460 % 75 %: 25 460 % 75 %: 25 460 % 75 %: 25 460 % 75 %: 25 460 % 75 %: 25 460 % 75 %: 25 460 % 75 %: 25 460 % 75 %: 25 460 % 75 %: 25 460 % 75 %: 25 460 % 75 %: 25 460 % 75 %: 25 460 % 75 %: 25 460 % 75 %: 25 460 % 75 %: 25 460 % 75 %: 25 460 % 75 %: 25 460 % 75 %: 25 460 % 75 %: 25 46	1-1 8-12 -4, 2	100.0% 66.7% -1 ACC Total FG-FGA 3-9 1-2 5-12 6-14 3-7 2-6 0-3 0-1 0-1	0-3 4-6 3-Ptr FG-FGA 0-0 0-0 1-2 2-7 3-5 0-1 0-2 0-0 0-0	0.0% 66.7% 5-5 2-2 4-5 10-11 0-0 0-0 0-0 0-0 0-0	Reb Off 5 2 1 1 0 1 0 0 0 0	3-5 7-10 nound: Def T 6 1 3 1 4 5 3 0 1 0 2 5	500 10 10 10 10 10 10 10 10 10 10 10 10 1	PF 4 3 3 3 1 3 2 2 0 0	TP 11 4 15 24 9 4 0 0	A 1 1 3 2 2 2 0 0 0	TO 4 1 2 3 4 3 1 3 0 2 1	8.5% 3.6% Blk 5 0 0 0 0 0 0 0	Stil 1 0 1 4 1 1 0 0 0 0 0 0	Min 27 17 31 35 31 25 14 13 5 2
RV 21 25 01 05 20 03 12 13	360 %: 14 250 % ##23 Miami 67 • 14 Player Emese Hof Khalia Prather Laura Cornelius Mykea Gray Kelsey Marshall Endia Banks Sarah Mortensen Taylor Mason Jamir Huston Rebecca Ripley	1-1 8-12 -4, 2	100.0% 66.7% -1 ACC Total FG-FGA 3-9 1-2 5-12 6-14 3-7 2-6 0-3 0-1 0-1	3-Ptr FG-FGA 0-0 0-0 1-2 2-7 3-5 0-1 0-2 0-0	0.0% 66.7% FT-FTA 5-5 2-2 4-5 10-11 0-0 0-0 0-0 0-0	Reb Off 5 2 1 1 0 1 0 0 0 0	3-5 7-10 nound: Def T 6 1 3 1 4 5 3 0 1 0 2 5	500 10 10 10 10 10 10 10 10 10 10 10 10 1	PF 4 3 3 3 1 3 2 2	TP 11 4 15 24 9 4 0 0 0	A 1 1 3 2 2 0 0	TO 4 1 2 3 4 3 1 3 0 2	8.5% 3.6% 5 0 0 0 0 0	Sti 1 0 1 4 1 1 0 0 0 0	Min 27 17 31 35 31 25 14 13 5 2
## 21 25 01 05 20 03 12 13 15 23	360 %: 14 250 % 7f %: 25 460 % 7f %: 25 460 % Player Emese Hof Khalia Prather Laura Cornelius Mykea Gray Kelsey Marshall Endia Banks Sarah Mortensen Taylor Mason Jamir Huston Rebecca Ripley Team Totals	1-1 8-12 -4, 2	100.0% 66.7% -1 ACC Total FG-FGA 3-9 1-2 5-12 6-14 3-7 2-6 0-3 0-1 0-1	0-3 4-6 3-Ptr FG-FGA 0-0 0-0 1-2 2-7 3-5 0-1 0-2 0-0 0-0	0.0% 66.7% 5-5 2-2 4-5 10-11 0-0 0-0 0-0 0-0 0-0	Reb 0ff 5 2 1 1 0 1 0 0 0 0 0 2 1 1	3.5 7-10 nound: Def T 6 1 3 1 4 5 3 0 1 0 2 5 3 0 4 7-15 3 0 7-15	500 10 10 10 10 10 10 10 10 10 10 10 10 1	PF 4 3 3 3 3 1 3 2 2 0 0	TP 11 4 15 24 9 4 0 0	A 1 1 3 2 2 2 0 0 0 0	TO 4 1 2 3 4 3 1 3 0 0 2 1 24 555 3	8.5% 3.6% Blk 5 0 0 0 0 0 0 0 0 0	Stil 1 0 1 1 4 1 1 1 0 0 0 0 0 8	Min 27 17 31 35 31 25 14 13 5 2
## 21 25 01 05 20 03 12 13 15 23 1st	360 %: 14 250 % ##23 Miami 67 • 14 Player Emese Hof Khaila Prather Laura Cornelius Mykea Gray Kelsey Marshall Endia Banks Sarah Mortensen Taylor Mason Taylor Mason Taylor Mason Taylor Sarah Hortensen Taylor Jaylor Jaylor Totals ##60 %: 315 185 88 80 2008	1-1 8-12 -4, 2 f f f q g g	100.0% 66.7% -1 ACC Total FG-FGA 3-9 1-2 5-12 6-14 3-7 2-6 0-3 0-1 0-1 0-0 20-55 23.1% 0.0% 83.3% stillen,Edw.	3-Ptr FG-FGA 0-0 0-0 1-2 2-7 3-5 0-1 0-2 0-0 0-0 0-0 6-17 3rd: 7-11 2-3 5-6	0.0% 66.7% 5-5 2-2 4-5 10-11 0-0 0-0 0-0 0-0 0-0 21-23 63.6% 66.7% 83.3% ky	Reb 0ff 5 2 1 1 0 1 0 0 0 0 0 2 1 1	3.5 7-10 nound: Def T 6 1 3 1 4 5 3 0 1 0 2 5 3 0 4 7-15 3 0 7-15	500 111 5 2 5 5 4 4 0 1 0 0 2 7 4 4 6 5 0 0	PF 4 3 3 3 3 1 3 2 2 0 0	TP 11 4 15 24 9 4 0 0 0 0	A 1 1 3 2 2 2 0 0 0 0	TO 4 1 2 3 4 4 3 1 3 0 2 1 2 4 555 37 7 37	8.5% 3.6% Blk 5 0 0 0 0 0 0 0 0 0	Stil 1 0 1 1 4 1 1 1 0 0 0 0 0 8	Min 27 17 31 35 31 25 14 13 5 2 200 Decadball ebound
## 21 25 01 05 20 03 12 13 15 23 1st Offfice Tech	JACON 1-14 250% JACON 1-14 250% JACON 1-14 250% JACON 1-14 250% JACON 1-14 250% JACON 1-14 250% JACON 1-14 250% JACON 1-14 250% JACON 1-14 250% JACON 1-14 250% JACON 1-14 250% JACON 1-14 250% JACON 1-14 250% JACON 1-14 250% JACON 1-14 250% JACON 1-14 250% JACON 1-14 250% JACON 1-14 250% JACON 1-14 250% JACON 1-14 250% JACON 1-14 250% JACON 1-14 250% JACON 1-14 250% JACON 1-14 250% JACON 1-14 250% JACON 1-14 250% JACON 1-14 250% JACON 1-14 250% JACON 1-14 250% JACON 1-14 250% JACON 1-14 250% JACON 1-14 250% JACON 1-14 250% JACON 1-14 250% JACON 1-14 250% JACON 1-14 250% JACON 1-14 250% JACON 1-14 250% JACON 1-14 250% JACON 1-14 250% JACON 1-14 250% JACON 1-14 250% JACON 1-14 250% JACON 1-14 250% JACON 1-14 250% JACON 1-14 250% JACON 1-14 250% JACON 1-14 250% JACON 1-14 250% JACON 1-14 250% JACON 1-14 250% JACON 1-14 250% JACON 1-14 250% JACON 1-14 250% JACON 1-14 250% JACON 1-14 250% JACON 1-14 250% JACON 1-14 250% JACON 1-14 250% JACON 1-14 250% JACON 1-14 250% JACON 1-14 250% JACON 1-14 250% JACON 1-14 250% JACON 1-14 250% JACON 1-14 250% JACON 1-14 250% JACON 1-14 250% JACON 1-14 250% JACON 1-14 250% JACON 1-14 250% JACON 1-14 250% JACON 1-14 250% JACON 1-14 250% JACON 1-14 250% JACON 1-14 250% JACON 1-14 250% JACON 1-14 250% JACON 1-14 250% JACON 1-14 250% JACON 1-14 250% JACON 1-14 250% JACON 1-14 250% JACON 1-14 250% JACON 1-14 250% JACON 1-14 250% JACON 1-14 250% JACON 1-14 250% JACON 1-14 250% JACON 1-14 250% JACON 1-14 250% JACON 1-14 250% JACON 1-14 250% JACON 1-14 250% JACON 1-14 250% JACON 1-14 250% JACON 1-14 250% JACON 1-14 250% JACON 1-14 250% JACON 1-14 250% JACON 1-14 250% JACON 1-14 250% JACON 1-14 250% JACON 1-14 250% JACON 1-14 250% JACON 1-14 250% JACON 1-14 250% JACON 1-14 250% JACON 1-14 250% JACON 1-14 250% JACON 1-14 250% JACON 1-14 250% JACON 1-14 250% JACON 1-14 250% JACON 1-14 250% JACON 1-14 250% JACON 1-14 250% JACON 1-14 250% JACON 1-14 250% JACON 1-14 250% JACON	1-1 8-12 -4, 2 f f f q g g	100.0% 66.7% -1 ACC Total FG-FGA 3-9 1-2 5-12 6-14 3-7 2-6 0-3 0-1 0-1 0-0 20-55 23.1% 0.0% 83.3% stillen,Edw.	3-Ptr FG-FGA 0-0 0-0 1-2 2-7 3-5 0-1 0-2 0-0 0-0 0-0 6-17 3rd: 7-11 2-3 5-6 ard Sidlas Laura Cot	0.0% 66.7% 5-5 2-2 4-5 10-11 0-0 0-0 0-0 0-0 0-0 21-23 63.6% 66.7% 83.3% ky	Reb Off 5 2 1 1 0 0 1 0 0 0 0 2 12 4th:	3.5 7-10 nound: Def T 6 1 3 1 4 5 3 0 1 0 2 5 3 0 2 5 7-15 3 0 2 0 1 1 1 1 1 1 1 1 1 1 1 1 1 1 1 1 1	50.0 1 1 5 2 5 5 4 0 0 1 1 0 0 2 7 1 1 0 0 0 0 0 0 0 0 0 0 0 0 0 0 0 0 0	PF 4 3 3 3 3 3 1 3 2 2 0 0 24	TP 11 4 15 24 9 4 0 0 0 0 Games	A 1 1 3 2 2 2 0 0 0 0 11	TO 4 1 2 3 4 4 3 1 3 0 0 2 1 2 2 4 2 3 9 2 2 nd	8.5% 3.6% Blk 5 0 0 0 0 0 0 0 0 0 0 0 0 0 0 0 0 0 0	Sti 1 0 1 1 4 1 1 1 0 0 0 0 0 8 E R	Min 27 17 31 35 31 125 14 13 5 2 200 Deadball
## 21 25 01 05 20 03 12 13 15 23 1st Office Tech Atte	370 %. 14 325 %. ##23 Wilami 67 • 14 ##23 Wilami 67 • 14 Player Emese Hof Khaila Prather Laura Cornellus Mykea Grayl Kelsey Warshall Fordia Banks Fordia Banks Taylor Mason Jamir Huston Rebecca Ripley Team Totals To	1-1 8-12 -4, 2 f f f q g g g	100.0% 66.7% -1 ACC Total FG-FGA 3-9 1-2 5-12 6-14 3-7 2-6 0-3 0-1 0-0 20-55 23.1% 0.0% 83.3% Miami-	3-Ptr FG-FGA 0-0 0-0 1-2 2-7 3-5 0-1 0-2 0-0 0-0 0-0 3-6 5-6 ard Sidlas Laura Cor	0.0% 66.7% 5-5 2-2 4-5 10-11 0-0 0-0 0-0 0-0 0-0 21-23 83.3% ky rnelius.	Reb Off 5 2 1 1 0 0 0 0 0 2 12	3.5 7-10 nound: Def T 6 1 3 1 4 5 3 0 1 0 2 5 3 0 4 7-15 3 0 7-15	50.0 1 1 5 2 5 5 4 0 0 1 1 0 0 2 7 1 1 0 0 0 0 0 0 0 0 0 0 0 0 0 0 0 0 0	PF 4 3 3 3 1 3 2 2 0 0 24	TP 111 4 155 24 9 4 0 0 0 0 67 Game	A 1 1 1 3 2 2 2 0 0 0 0 0 1 1 1 1 1 1 1 1 1 1 1 1	TO 4 1 2 3 4 4 3 1 3 0 0 2 1 2 2 4 2 3 9 2 2 nd	8.5% 3.6% Blk 5 0 0 0 0 0 0 0 0 0 5 5.3%	Sti 1 0 1 1 4 1 1 1 0 0 0 0 8 8 E R	Min 27 17 31 35 31 25 14 13 5 2 200 Decadball ebound



Miami Player High/Low Analysis (as of Jan 10, 2019) All games

Miami - INDIVIDUAL GAME HIGHS

Points	26		Laura Cornelius vs Colorado (12/02/18)
ronnes	25		Emese Hof vs Vanderbilt (12/20/18)
	25		Emese Hof at Purdue (11/29/18)
	25		Mykea Gray vs Stephen F. Austin (11/09/18)
	24		Mykea Gray vs Clemson (01/10/19)
	24		Beatrice Mompremier vs #19 Marquette (11/15/18)
	24		Sarah Mortensen at FIU (11/06/18)
Field Goals Made	11		Emese Hof vs Vanderbilt (12/20/18)
Tield Godis Flade	11		Emese Hof at Purdue (11/29/18)
Field Goal Att.	21		Beatrice Mompremier vs RV/#25 Virginia Tech (01/03/19)
ricia Godi Acc.	20		Beatrice Mompremier vs #19 Marquette (11/15/18)
FG Pct (min 5 made)	1.000	(6-6)	Beatrice Mompremier vs Florida A&M (12/28/18)
. c . cc (mm s made)	.833	(10-12)	
	.833	(10-12)	·
3-Point FG Made	8	(10 12)	Sarah Mortensen at FIU (11/06/18)
3 Tome To Flade	6		Laura Cornelius vs Alabama (12/21/18)
3-Point FG Att.	10		Kelsey Marshall vs Nebraska (11/23/18)
5 Tome To Acc.	9		Sarah Mortensen vs New Orleans (12/09/18)
	9		Kelsey Marshall vs New Orleans (12/09/18)
	9		Laura Cornelius vs Nebraska (11/23/18)
	9		Sarah Mortensen at FIU (11/06/18)
3-Pt FG Pct (min 2 made)	1.000	(2-2)	Sarah Mortensen vs Central Michigan (12/30/18)
3 Ter Gree (mm 2 made)	.889	(8-9)	Sarah Mortensen at FIU (11/06/18)
Free Throws Made	10	(0)	Mykea Gray vs Clemson (01/10/19)
rree mows ridge	8		Mykea Gray at Wake Forest (01/06/19)
Free Throw Att.	11		Mykea Gray vs Clemson (01/10/19)
Tree Throw Acc.	11		Mykea Gray at Wake Forest (01/06/19)
FT Pct (min 3 made)	1.000	(6-6)	Laura Cornelius vs Colorado (12/02/18)
Trice (IIIII 5 IIIdde)	1.000	(5-5)	Emese Hof vs Clemson (01/10/19)
	1.000	(5-5)	Laura Cornelius vs Nebraska (11/23/18)
	1.000	(4-4)	Beatrice Mompremier vs New Orleans (12/09/18)
	1.000	(4-4)	Taylor Mason at Purdue (11/29/18)
	1.000	(3-3)	Laura Cornelius vs Central Michigan (12/30/18)
	1.000	(3-3)	Mykea Gray vs Florida A&M (12/28/18)
	1.000	(3-3)	Mykea Gray vs New Orleans (12/09/18)
Rebounds	21	(3 3)	Beatrice Mompremier vs #19 Marquette (11/15/18)
Rebourius	15		Beatrice Mompremier at Wake Forest (01/06/19)
Assists	8		Laura Cornelius vs Stephen F. Austin (11/09/18)
7.00.000	7		Laura Cornelius vs Nebraska (11/23/18)
Steals	6		Laura Cornelius vs Nebraska (11/23/18)
Steals	5		Beatrice Mompremier at Purdue (11/29/18)
Blocked Shots	5		Emese Hof vs Clemson (01/10/19)
Distinct Silves	5		Emese Hof at Iowa State (11/18/18)
	5		Emese Hof vs Stephen F. Austin (11/09/18)
Turnovers	7		Beatrice Mompremier vs Colorado (12/02/18)
1 41110 7 61 5	6		Beatrice Mompremier vs Maryland Eastern Shore (12/16/18)
Fouls	5		Kelsey Marshall vs Central Michigan (12/30/18)
. 6416	5		Sarah Mortensen vs Vanderbilt (12/20/18)
Minutes	38		Beatrice Mompremier at Purdue (11/29/18)
	37		Mykea Gray at Wake Forest (01/06/19)
	36		Laura Cornelius at Wake Forest (01/06/19)
	36		Emese Hof at Purdue (11/29/18)
	36		Laura Cornelius at Purdue (11/29/18)
	50		



Miami Team High/Low Analysis (as of Jan 10, 2019) All games

Miami - TEAM GAME HIGHS

POINTS	103		FLORIDA A&M (12/28/18)
	101		vs Alabama (12/21/18)
	94		at FIU (11/06/18)
	90		vs Vanderbilt (12/20/18)
	82		NEBRASKA (11/23/18)
FIELD GOALS MADE	39		vs Alabama (12/21/18)
	39		vs Vanderbilt (12/20/18)
FIELD GOAL ATTEMPTS	73		at FIU (11/06/18)
	71		NEBRASKA (11/23/18)
FIELD GOAL PERCENTAGE	.619	(39-63)	vs Vanderbilt (12/20/18)
	.582	(39-67)	vs Alabama (12/21/18)
3 PT FIELD GOALS MADE	16	,	vs Alabama (12/21/18)
	16		at FIU (11/06/18)
3 PT FG ATTEMPTS	32		at FIU (11/06/18)
	31		NEBRASKA (11/23/18)
3 PT FG PERCENTAGE	.727	(16-22)	vs Alabama (12/21/18)
	.545	(12-22)	STEPHEN F. AUSTIN (11/09/18)
FREE THROWS MADE	22		FLORIDA A&M (12/28/18)
	21		CLEMSON (01/10/19)
FREE THROW ATTEMPTS	32		FLORIDA A&M (12/28/18)
	27		at Wake Forest (01/06/19)
FREE THROW PERCENTAGE	.913	(21-23)	CLEMSON (01/10/19)
	.875	(7-8)	vs Alabama (12/21/18)
REBOUNDS	56		#19 MARQUETTE (11/15/18)
	53		NEW ORLEANS (12/09/18)
ASSISTS	26		vs Alabama (12/21/18)
	24		vs Vanderbilt (12/20/18)
STEALS	16		FLORIDA A&M (12/28/18)
	14		NEBRASKA (11/23/18)
BLOCKED SHOTS	10		FLORIDA A&M (12/28/18)
	9		MARYLAND EASTERN SHORE (12/16/18)
TURNOVERS	24		CLEMSON (01/10/19)
	23		COLORADO (12/02/18)
FOULS	24		CLEMSON (01/10/19)
	22		at Wake Forest (01/06/19)
	22		vs Alabama (12/21/18)
	22		at Iowa State (11/18/18)



Miami Season Schedule/Results & Leaders (as of Jan 10, 2019) All games

RECORD:	OVERALL	HOME	AWAY	NEUTRAL
ALL GAMES	14-4	10-2	2-2	2-0
CONFERENCE	2-1	1-1	1-0	0-0
NON-CONFERENCE	12-3	9-1	1-2	2-0

Date	Opponent		Score		Att.	High Points	High Rebounds
11/06/18	at FIU	W	94-43		687	(24)Sarah Mortensen	(12)Beatrice Mompremier
11/09/18	&STEPHEN F. AUSTIN	W	81-60		3079	(25)Mykea Gray	(7)Emese Hof
							(7)Beatrice Mompremier
11/11/18	&HARTFORD	W	75-62		783	(21)Emese Hof	(13)Beatrice Mompremier
11/15/18	 MARQUETTE	W	63-55		855	(24)Beatrice Mompremier	(21)Beatrice Mompremier
11/18/18	\$at Iowa State		52-75	L	10064	(14)Emese Hof	(9)Emese Hof
11/23/18	#NEBRASKA	W	82-68		730	(23)Laura Cornelius	(13)Beatrice Mompremier
11/25/18	#TEMPLE	W	73-61		718	(18)Beatrice Mompremier	(12)Beatrice Mompremier
11/29/18	+at Purdue		63-74	L	5831	(25)Emese Hof	(14)Emese Hof
12/02/18	COLORADO	W	73-58		896	(26)Laura Cornelius	(10)Emese Hof
12/09/18	NEW ORLEANS	W	78-38		766	(16)Beatrice Mompremier	(10)Beatrice Mompremier
							(10)Emese Hof
12/16/18	MARYLAND EASTERN SHORE	W	71-53		1069	(20)Emese Hof	(14)Beatrice Mompremier
12/20/18	@vs Vanderbilt	W	90-65		397	(25)Emese Hof	(13)Beatrice Mompremier
12/21/18	@vs Alabama	W	101-74		472	(21)Mykea Gray	(12)Beatrice Mompremier
12/28/18	%FLORIDA A&M	W	103-54		979	(22)Emese Hof	(10)Emese Hof
12/30/18	%CENTRAL MICHIGAN		80-90	L	727	(22)Beatrice Mompremier	(11)Beatrice Mompremier
01/03/19	*RV/#25 VIRGINIA TECH	W	68-61		961	(23)Emese Hof	(13)Beatrice Mompremier
01/06/19	*at Wake Forest	W	72-57		704	(20)Mykea Gray	(15)Beatrice Mompremier
01/10/19	*CLEMSON		67-76	L	2490	(24)Mykea Gray	(11)Emese Hof

^{* =} Conference game

Attendance Summary	Games	Attend	Avg/Game
Home	12	14053	1171
Away	4	17286	4322
Neutral	2	869	434
Total	18	32208	1789

[&]amp; = Preseason WNIT (Coral Gables, Fla.) \$ = Preseason WNIT Championship (Ames, Iowa)

^{# =} Miami Thanksgiving Classic (Coral Gables, Fla.) + = ACC/Big Ten Challege (West Lafayette, Ind.)

^{@ =} Florida Sunshine Classic (Winter Park, Fla.) % = Miami Holiday Classic (Coral Gables, Fla.)



Miami Team Game-by-Game (as of Jan 10, 2019) All games

TEAM STATISTICS

				Total		3-Point	ers	Free thre	ows		Rebou	nds								
Opponent	Date	Score		fg-fga	pct	3fg-fga	pct	ft-fta	pct	off	def	tot	avg	pf	а	t/o	blk	stl	pts	avg
at FIU	11/06/18	94-43	W	36-73	.493	16-32	.500	6-11	.545	13	37	50	50.0	17	23	8	2	7	94	94.0
STEPHEN F. AUSTIN	11/09/18	81-60	W	30-53	.566	12-22	.545	9-17	.529	10	25	35	42.5	20	22	17	6	11	81	87.5
HARTFORD	11/11/18	75-62	W	30-56	.536	5-15	.333	10-18	.556	14	29	43	42.7	11	22	18	2	7	75	83.3
#19 MARQUETTE	11/15/18	63-55	W	23-64	.359	5-18	.278	12-19	.632	20	36	56	46.0	17	15	19	2	3	63	78.2
at Iowa State	11/18/18	52-75	L	20-64	.313	2-20	.100	10-16	.625	14	29	43	45.4	22	8	20	7	5	52	73.0
NEBRASKA	11/23/18	82-68	W	31-71	.437	9-31	.290	11-15	.733	17	27	44	45.2	16	13	13	3	14	82	74.5
TEMPLE	11/25/18	73-61	W	26-55	.473	9-19	.474	12-19	.632	12	26	38	44.1	14	19	14	3	6	73	74.3
at Purdue	11/29/18	63-74	L	25-57	.439	4-16	.250	9-11	.818	14	18	32	42.6	21	11	13	3	8	63	72.9
COLORADO	12/02/18	73-58	W	26-49	.531	8-16	.500	13-20	.650	7	31	38	42.1	14	13	23	4	9	73	72.9
NEW ORLEANS	12/09/18	78-38	W	27-62	.435	10-27	.370	14-17	.824	16	37	53	43.2	14	20	14	2	6	78	73.4
MARYLAND EASTERN SH	H 12/16/18	71-53	W	28-64	.438	6-26	.231	9-19	.474	16	31	47	43.5	14	19	17	9	9	71	73.2
vs Vanderbilt	12/20/18	90-65	W	39-63	.619	7-17	.412	5-10	.500	12	27	39	43.2	15	24	11	0	8	90	74.6
vs Alabama	12/21/18	101-74	W	39-67	.582	16-22	.727	7-8	.875	12	35	47	43.5	22	26	13	3	3	101	76.6
FLORIDA A&M	12/28/18	103-54	W	36-67	.537	9-24	.375	22-32	.688	18	29	47	43.7	20	21	14	10	16	103	78.5
CENTRAL MICHIGAN	12/30/18	80-90	L	30-64	.469	9-21	.429	11-22	.500	16	23	39	43.4	17	15	12	5	6	80	78.6
RV/#25 VIRGINIA TECH	01/03/19	68-61	W	25-63	.397	4-14	.286	14-23	.609	15	30	45	43.5	13	14	11	7	5	68	77.9
at Wake Forest	01/06/19	72-57	W	25-62	.403	3-14	.214	19-27	.704	18	23	41	43.4	22	11	19	3	11	72	77.6
CLEMSON	01/10/19	67-76	L	20-55	.364	6-17	.353	21-23	.913	12	30	42	43.3	24	11	24	5	8	67	77.0
Miami		1386		516-1109	.465	140-371	.377	214-327	.654	256	523	779	43.3	313	307	280	76	142	1386	77.0
Opponents		1124		403-1113	.362	137-430	.319	181-272	.665	232	392	624	34.7	325	226	269	43	134	1124	62.4

Games played: 18 Points/game: 77.0 FG Pct: 46.5 3FG Pct: 37.7 FT Pct: 65.4

Rebounds/game: 43.3 Assists/game: 17.1 Turnovers/game: 15.6 Assist/turnover ratio: 1.1 Steals/game: 7.9 Blocks/game: 4.2



Miami Combined Team Statistics (as of Jan 10, 2019) Conference games only

RECORD:	OVERALL	HOME	AWAY	NEUTRAL
ALL GAMES	2-1	1-1	1-0	0-0
CONFERENCE	2-1	1-1	1-0	0-0
NON-CONFERENCE	0-0	0-0	0-0	0-0

					Tota		3-Poi	nt	F-Thr	OW	1	Rebou	ınds									
##	Player	gp-gs	min	avg	fg-fga	fg%	3fg-fga	3fg%	ft-fta	ft%	off	def	tot	avg	pf	dq	а	to	blk	stl	pts	avg
05	Mykea Gray	3-3	104	34.7	14-42	.333	4-18	.222	25-31	.806	1	11	12	4.0	5	0	11	8	0	9	57	19.0
32	Beatrice Mompremier	2-2	59	29.5	18-34	.529	0-0	.000	1-3	.333	13	15	28	14.0	7	0	1	5	2	1	37	18.5
21	Emese Hof	3-3	76	25.3	13-26	.500	0-0	.000	11-15	.733	10	10	20	6.7	9	0	4	6	10	2	37	12.3
01	Laura Cornelius	3-3	94	31.3	11-27	.407	2-7	.286	7-9	.778	1	8	9	3.0	7	0	7	5	0	3	31	10.3
20	Kelsey Marshall	3-3	85	28.3	6-18	.333	6-13	.462	4-6	.667	1	7	8	2.7	7	0	5	9	2	6	22	7.3
13	Taylor Mason	3-0	43	14.3	3-7	.429	1-2	.500	3-5	.600	2	4	6	2.0	5	0	3	7	0	0	10	3.3
25	Khaila Prather	3-1	45	15.0	3-6	.500	0-0	.000	3-4	.750	5	5	10	3.3	8	0	2	2	0	1	9	3.0
03	Endia Banks	3-0	50	16.7	2-11	.182	0-2	.000	0-0	.000	3	5	8	2.7	3	0	2	4	0	1	4	1.3
23	Rebecca Ripley	2-0	3	1.5	0-0	.000	0-0	.000	0-0	.000	0	2	2	1.0	0	0	0	2	0	0	0	0.0
12	Sarah Mortensen	3-0	25	8.3	0-6	.000	0-3	.000	0-0	.000	1	0	1	0.3	4	0	0	2	1	1	0	0.0
15	Jamir Huston	3-0	17	5.7	0-3	.000	0-0	.000	0-0	.000	2	3	5	1.7	4	0	1	0	0	0	0	0.0
	Team										6	13	19					4				
	Total	3	601		70-180	.389	13-45	.289	54-73	.740	45	83	128	42.7	59	0	36	54	15	24	207	69.0
	Opponents	3	600		67-188	.356	15-61	.246	45-63	.714	48	71	119	39.7	60	-	34	52	12	25	194	64.7

TEAM STATISTICS	UM	OPP
SCORING	207	194
Points per game	69.0	64.7
Scoring margin	+4.3	-
FIELD GOALS-ATT	70-180	67-188
Field goal pct	.389	.356
3 POINT FG-ATT	13-45	15-61
3-point FG pct	.289	.246
3-pt FG made per game	4.3	5.0
FREE THROWS-ATT	54-73	45-63
Free throw pct	.740	.714
F-Throws made per game	18.0	15.0
REBOUNDS	128	119
Rebounds per game	42.7	39.7
Rebounding margin	+3.0	-
ASSISTS	36	34
Assists per game	12.0	11.3
TURNOVERS	54	52
Turnovers per game	18.0	17.3
Turnover margin	-0.7	-
Assist/turnover ratio	0.7	0.7
STEALS	24	25
Steals per game	8.0	8.3
BLOCKS	15	12
Blocks per game	5.0	4.0
ATTENDANCE	3451	704
Home games-Avg/Game	2-1726	1-704
Neutral site-Avg/Game	-	0-0

*	01/03/19	RV/#25 VIRGINIA TECH	W	68-61	961					
*	01/06/19	at Wake Forest	W	72-57	704					
*	01/10/19	CLEMSON	L	67-76	2490					
*	* = Conference game									

Score

Att.

<u>Date</u>

Opponent

Score by Periods

Miami

Opponents

49

45 54

40

61

42 53

4th

57

Totals

207

194

[&]amp; = Preseason WNIT (Coral Gables, Fla.)

^{\$ =} Preseason WNIT Championship (Ames, Iowa)

^{# =} Miami Thanksgiving Classic (Coral Gables, Fla.)

^{+ =} ACC/Big Ten Challege (West Lafayette, Ind.)

^{@ =} Florida Sunshine Classic (Winter Park, Fla.)

^{% =} Miami Holiday Classic (Coral Gables, Fla.)



Miami Combined Team Statistics (as of Jan 10, 2019) All games

RECORD:	OVERALL	HOME	AWAY	NEUTRAL
ALL GAMES	14-4	10-2	2-2	2-0
CONFERENCE	2-1	1-1	1-0	0-0
NON-CONFERENCE	12-3	9-1	1-2	2-0

					Total		3-Poir	nt	F-Thro	W		Rebou	ınds									
##	Player	gp-gs	min	avg	fg-fga	fg%	3fg-fga	3fg%	ft-fta	ft%	off	def	tot	avg	pf	dq	а	to	blk	stl	pts	avg
32	Beatrice Mompremier	17-16	459	27.0	118-218	.541	1-1	1.000	38-75	.507	66	131	197	11.6	37	0	20	45	16	20	275	16.2
21	Emese Hof	18-18	479	26.6	103-167	.617	0-0	.000	39-59	.661	67	86	153	8.5	44	0	30	41	41	12	245	13.6
05	Mykea Gray	18-18	466	25.9	71-175	.406	29-88	.330	45-56	.804	4	33	37	2.1	34	0	49	42	0	23	216	12.0
01	Laura Cornelius	18-18	529	29.4	61-134	.455	34-75	.453	38-45	.844	10	42	52	2.9	36	0	72	39	1	22	194	10.8
20	Kelsey Marshall	18-18	466	25.9	63-153	.412	40-103	.388	8-13	.615	5	45	50	2.8	35	1	41	29	3	19	174	9.7
12	Sarah Mortensen	18-1	234	13.0	25-61	.410	21-47	.447	2-6	.333	10	29	39	2.2	37	1	12	10	3	8	73	4.1
13	Taylor Mason	18-0	337	18.7	21-67	.313	4-24	.167	23-30	.767	14	29	43	2.4	24	0	27	23	0	9	69	3.8
25	Khaila Prather	5-1	71	14.2	8-15	.533	0-0	.000	3-6	.500	7	6	13	2.6	10	0	3	3	2	2	19	3.8
03	Endia Banks	18-0	353	19.6	27-73	.370	7-25	.280	6-14	.429	12	42	54	3.0	22	0	43	21	3	13	67	3.7
15	Jamir Huston	17-0	161	9.5	15-35	.429	0-0	.000	10-21	.476	17	24	41	2.4	28	0	9	15	7	13	40	2.4
23	Rebecca Ripley	11-0	46	4.2	4-11	.364	4-8	.500	2-2	1.000	1	5	6	0.5	6	0	1	6	0	1	14	1.3
	Team										43	51	94					6				
	Total	18	3601		516-1109	.465	140-371	.377	214-327	.654	256	523	779	43.3	313	2	307	280	76	142	1386	77.0
	Opponents	18	3600		403-1113	.362	137-430	.319	181-272	.665	232	392	624	34.7	325	-	226	269	43	134	1124	62.4

TEAM STATISTICS	UM	OPP
SCORING	1386	1124
Points per game	77.0	62.4
Scoring margin	+14.6	-
FIELD GOALS-ATT	516-1109	403-1113
Field goal pct	.465	.362
3 POINT FG-ATT	140-371	137-430
3-point FG pct	.377	.319
3-pt FG made per game	7.8	7.6
FREE THROWS-ATT	214-327	181-272
Free throw pct	.654	.665
F-Throws made per game	11.9	10.1
REBOUNDS	779	624
Rebounds per game	43.3	34.7
Rebounding margin	+8.6	-
ASSISTS	307	226
Assists per game	17.1	12.6
TURNOVERS	280	269
Turnovers per game	15.6	14.9
Turnover margin	-0.6	-
Assist/turnover ratio	1.1	0.8
STEALS	142	134
Steals per game	7.9	7.4
BLOCKS	76	43
Blocks per game	4.2	2.4
ATTENDANCE	14053	18155
Home games-Avg/Game	12-1171	4-4322
Neutral site-Avg/Game	-	2-434

Score by Periods	ISt	2nd	3rd	4th	lotals
Miami	351	324	370	341	1386
Opponents	262	279	275	308	1124

_	Date	Opponent		Score	Att.
	11/06/18	at FIU	W	94-43	687
&	11/09/18	STEPHEN F. AUSTIN	W	81-60	3079
&	11/11/18	HARTFORD	W	75-62	783
&	11/15/18	#19 MARQUETTE	W	63-55	855
\$	11/18/18	at Iowa State	L	52-75	10064
#	11/23/18	NEBRASKA	W	82-68	730
#	11/25/18	TEMPLE	W	73-61	718
+	11/29/18	at Purdue	L	63-74	5831
	12/02/18	COLORADO	W	73-58	896
	12/09/18	NEW ORLEANS	W	78-38	766
	12/16/18	MARYLAND EASTERN SHORE	W	71-53	1069
@	12/20/18	vs Vanderbilt	W	90-65	397
@	12/21/18	vs Alabama	W	101-74	472
%	12/28/18	FLORIDA A&M	W	103-54	979
%	12/30/18	CENTRAL MICHIGAN	L	80-90	727
*	01/03/19	RV/#25 VIRGINIA TECH	W	68-61	961
*	01/06/19	at Wake Forest	W	72-57	704
*	01/10/19	CLEMSON	L	67-76	2490

^{* =} Conference game

[&]amp; = Preseason WNIT (Coral Gables, Fla.)

^{\$ =} Preseason WNIT Championship (Ames, Iowa)

^{# =} Miami Thanksgiving Classic (Coral Gables, Fla.)

^{+ =} ACC/Big Ten Challege (West Lafayette, Ind.)

^{@ =} Florida Sunshine Classic (Winter Park, Fla.)

^{% =} Miami Holiday Classic (Coral Gables, Fla.)