

FIVE NATIONAL CHAMPIONSHIPS • 64 FIRST-ROUND DRAFT PICKS • 35 CONSENSUS ALL-AMERICANS • IT'S ALL ABOUT THE U



Saturday, September 21, 2019 4 p.m. ET | ACC Network Miami Gardens. Fla. Hard Rock Stadium (64,767)

1 20-24

SCHEDULES

Orlando Fla

MIAMI (1-2)

AUGUST (0-1)

A 24 Florida

| SEP1 | <u>EMBER</u> (1-1) | | |
|------|--------------------|-------------------|----------|
| S 7 | at North Carolina* | Chapel Hill, N.C. | L, 25-28 |
| S 14 | Bethune-Cookman | Hard Rock Stadium | W 63-0 |

S 21 Central Michigan Hard Rock Stadium 4 p.m. OCTOBER (0-0) Hard Rock Stadium Virginia Tech* TBA

0 11 Virginia* Hard Rock Stadium 8 n m O 19 Georgia Tech* Hard Rock Stadium TRA 0 26 at Pittsburgh* Pittsburgh, Pa.

NOVEMBER (0-0)

| N 2 | at Florida State* | Tallahassee, Fla. | TBA |
|------|-------------------|-------------------|-------|
| N 9 | Louisville* | Hard Rock Stadium | TBA |
| N 23 | at FIU | Miami, Fla. | 7 p.m |
| N 30 | at Duke* | Durham, N.C. | TBA |

CENTRAL MICHIGAN (2-1)

AUGUST (1-0) A 29 Albany

| SEPTEMBER (1-1) | | | | | | |
|-----------------|----------------------|-----------------------|----------|--|--|--|
| S 7 | at Wisconsin | Madison, Wisc. | L, 0-61 | | | |
| S 14 | Akron* | Mount Pleasant, Mich. | W, 45-24 | | | |
| S 21 | at Miami | Hard Rock Stadium | 4 p.m. | | | |
| S 28 | at Western Michigan* | Kalamazoo, Mich. | TBA | | | |

Mount Pleasant, Mich. W, 38-21

OCTOBER (0-0)

| 0 5 | Eastern Michigan* | Mount Pleasant, Mich. | TBA |
|------|-------------------|-----------------------|--------|
| 0 12 | New Mexico State | Mount Pleasant, Mich. | 3 p.m. |
| 0 19 | at Bowling Green* | Bowling Green, Ohio | TBA |
| 0 26 | at Buffalo* | Buffalo, N.Y. | TBA |

NOVEMBER (0-0)

| N 2 | Northern Illinois* | Mount Pleasant, Mich. | TBA |
|------|--------------------|-----------------------|-----|
| N 16 | at Ball State* | Muncie, Ind. | TBA |
| N 29 | Toledo* | Mount Pleasant, Mich. | TBA |

airwaues



Television (ACC Network)

- Chris Cotter (play-by-play)
- Mark Herzlich (color)
- Kelsey Riggs (sidelines)



Flagship Radio (560 WQAM)

- . Joe Zagacki (play-by-play)
- Don Bailey, Jr. (color) Josh Darrow (sidelines)



Spanish Radio (WMYM 990 AM)

- Alfredo Alvarez (play-by-play)
- Jose Martinez (color)

Gamerour



MIAMI HURRICANES (1-2, 0-1 ACC)

HEAD COACH: Manny Diaz (Florida State, 1995) | **CAREER**: 1-2 (first season) | **AT MIAMI**: 1-2 (first)



CENTRAL MICHIGAN CHIPPEWAS (2-1, 1-0 MAC)

HEAD COACH: Jim McElwain (Eastern Washington, 1984) | CAREER: 46-29 (seventh season) | AT CMU: 1-1 (first)

THE GAME

- Fresh off a 63-0 win over FCS foe Bethune-Cookman in their home opener, the Miami Hurricanes continue a five-game homestand on Sat., Sept. 21 against Central Michigan at Hard Rock Stadium in Miami Gardens. Fla. Kickoff for the game is set for 4 p.m. and will be broadcast on ACC Network.
- The game will be Miami's thrid straight broadcast on the new **ACC Network** with Chris Cotter (play by play), Mark Herzlich (color) and Kelsey Riggs (sideline) on the call. Joe Zagacki (pxp) and Don Bailey, Jr. (color) are in the 560 WQAM radio booth for their 18th season together, while Josh Darrow will handle the sideline duty. Alfredo Alvarez (pxp) and Joe Martinez (color) will also carry the game live on WMYM 990 AM.
- The Hurricanes' game against the Chippewas is the second of a season-long five-game homestand; Miami's next road game is Oct. 26 at Pittsburgh.

• Saturday's game against Central Michigan at Hard Rock Stadium marks the first head-to-head contest in the history of the two programs.

THE HURRICANES

- Miami returns 12 starters and 39 letterwinners from a 2018 team that finished with a trip to the New Era Pinstripe Bowl in New York, N.Y. Mark Richt announced his retirement at season's end, and Manny Diaz was named the 25th head coach in University of Miami program history on Jan. 2.
- The Hurricanes won their most recent game vs. Bethune-Cookman on Sept. 14, 63-0, in Miami's 2019 home opener at Hard Rock Stadium. The win was UM's first under Diaz and improved the Hurricanes to 12-0 at home openers at Hard Rock Stadium. UM has not lost a home opener since 2006.
- On Aug. 12, Diaz named redshirt freshman Jarren Williams Miami's starting quarterback for the season. Williams, who beat out redshirt sophomores Tate Martell and N'Kosi Perry in a three-man battle during training camp, made his third career start on Sept. 14 against the Wildcats. Williams is completing 73.1 percent of his passes (68-for-93) with 777 passing yards, six touchdowns and zero interceptions through three starts.
- In his first year as Miami's starting running back, DeeJay Dallas is averaging 103.0 yards per game and is averaging 8.4 yards per rush (309 yards).
- The Hurricanes have won 18 straight nonconference home games, a streak that dates back to Oct. 1, 2011; its last such loss came on Sept. 24, 2011.
- . Miami had eight players earn major preseason accolades, including multiple players named to more than one major award watch list. Among them were LB Shaq Quarterman (Butkus Award, Bednarik Award), DL Jonathan Garvin (Bednarik, Walter Camp POY) and WR K.J. Osborn (Biletnikoff)
- Diaz, who spent the previous three seasons as defensive coordinator for the Hurricanes (2016-18), retooled Miami's offensive staff upon his hire, bringing Dan Enos from Alabama as offensive coordinator and hiring four other new coaches for offense. He hired longtime colleague Blake Baker, who spent the last four seasons at Louisiana Tech, as defensive coordinator and added Todd Stroud as assistant head coach / defensive line coach.

THE OPPONENT

- . Central Michigan is under the direction of first-year head coach Jim McElwain, who was named the head coach of the Chippewas in December 2018.
- Last time out, the Chippewas won their MAC opener over Akron, 45-24. QB Quinten Dormady is completing 65.3 percent of his passes (32-for-49), while RB Kobe Lewis has totaled 203 rushing yards and three TDs. LB Troy Brown leads the CMU defense with 24 tackles and 5.5 tackles for loss.

QUICH HITS

UM CONTINUES HOMESTAND VS. CHIPS

- Miami plays its second home game under under head coach Manny Diaz in a Sept. 21 matchup vs. Central Michigan at Hard Rock Stadium, Kickoff is set for 4 p.m.
- The Hurricanes have won 18 straight nonconference home games, a stretch that began on Oct. 1, 2011 with a 45-14 win over Bethune-Cookman.
- . The Hurricanes finished 5-1 at home in 2018 and are 17-3 in 20 regular season home games since Diaz joined the UM staff as defensive coordinator in January 2016.
- Miami is in the midst of a five-game homestand: its the longest single-season homestand for the Hurricanes since a stretch of five straight games at home in 1987 (November 6 - Dec. 5).

WILLIAMS FLASHING AS STARTING QB

- Redshirt freshman Jarren Williams has been impressive through the first three starts of his UM career. The quarterback is completing 73.1 percent of passes (68-for-93) with six TDs and zero interceptions.
- Williams made the first start of his career on Sat., Aug. 24 vs. Florida. He finished 19-for-30 for 214 yards and 1 TD.
- He followed that up with an even better performance at North Carolina on Sept. 7, throwing for 309 yards on 30-for-39 passing with two TDs and no picks.
- . Williams beat out QBs Tate Martell and N'Kosi Perry in a three-man battle and was named starting QB on Mon., Aug. 12.
- Williams was ranked among the top-10 dual-threat passers in his class by every scouting site and No. 106 overall by ESPN.

CHAIN RETURNS. TD RINGS DEBUT IN 2019

- One of the most recognizable sights in all of college football over the last two seasons, the latest version of the turnover chain was on full display in Miami's opener vs. Florida.
- The new chain, sporting a 10-inch '305' charm that contains more than 2,000 white sapphire stones, was worn four times vs. the Gators, including the first-ever appearance when DI Scott Patchan recovered a fumble
- . The season opener vs. the Gators also served as the debut for Miami's offensive reward: the touchdown rings, which combine to spell out "Hurricanes".
- Miami did not record any turnovers vs. UNC on Sep. 7, snapping a streak of 13 straight games with at least one turnover then one of the top-10 longest FBS streaks. UM had one turnover vs. B-CU on Sept. 14.

| TENTATIVE MIAMI WEEKFOUR MEDIA SCHEDULE | | | | | | | |
|--|--|---|--|--|--|---|--|
| SUNDAY | MONDAY | TUESDAY | WEDNESDAY | THURSDAY | FRIDAY | SATURDAY | |
| No designated period of access at practice | No practice 1 p.m head coach Manny Diaz press conference 1:30 p.m offensive coordinator Dan Enos press conference 1:45 p.m defensive coordinator Blake Baker press conference | 9:20-11:30 a.m.: Practice 11:30 a.m.: Student- athletes post-practice 6-8 p.m.: Manny Diaz, assistant coaches and players on WQAM's "Hurricane Hotline" | No designated period of access at practice 11:30 a.m.: Student-athletes post-practice | No designated period of access or availability | No designated period of access or availability | Miami vs. Central Michigan - Hard Rock Stadium - Miami Gardens, Fla 4 p.m. | |

athletics communications

MIAMI ATHLETICS COMMUNICATIONS STAFF

Carter Toole (senior associate AD) Cell: 615-598-8540 Email: carter.toole@miami.edu Twitter: @CanesCarter

Camron Ghorbi (primary media relations contact)

786-877-7329 Cell: Email: c.ghorbi@miami.edu Twitter: @CamronGhorbi

David Villavicencio (secondary contact / credentials)

Cell: 786-999-3739 Email: davidv@miami.edu Twitter: @dvillavicencio6



Website: www.HurricaneSports.com

Twitter: @MiamiHurricanes | @CanesFootball Mailing Address: 5821 San Amaro Drive, Coral Gables, FL

33146

Credentials: www.sportsystems.com/miami

Game day experience



- Media will call is located at the Southwest Gate of Hard Rock Stadium.
- All media credential requests should be made through David Villavicencio, associate director of communications.
 - Written media attending games at Hard Rock Stadium should take the press elevator to the "2M" level.
 - Photographers will be provided bright yellow vests, which serve as a credential for the game.
 - There is a photo work room for photographers and video located at field level.
 - Meal service will begin roughly 90 minutes before kickoff in the main press dining area of the "2M" level.
- The Miami postgame press conferences will occur in the press conference room at field level near the SW Gate. • Visiting postgame press conferences will occur in the room directly across the hall opposite the visiting locker room.
- The University of Miami athletics communications staff reserves the right to revoke any and all media credentials.

QUICHFACTS

Location Coral Gables, Fla. **Enrollment** 17,021 **Founded** 1925 First Year of Football 1926 Nickname Hurricanes Colors Orange (PMS 1665), Green (PMS 3435) and White President Dr. Julio Frenk **Director of Athletics** Blake James **Faculty Athletics Representative** Dr. Marvin Dawkins Conference / Division Atlantic Coast Conference / Coastal Stadium / Capacity Hard Rock Stadium / 64,767 **Ticket Office Phone** 1-800-GO-CANES

COACHING STAFF

Head Coach Manny Diaz Record at Miami 1-2 (first season) **Career Record** 1-2 (first season) Offensive Coordinator / Quarterbacks Dan Enos **Defensive Coordinator / Inside Linebackers** Blake Baker Co-Defensive Coordinator / Safeties Ephraim Banda Assistant Coach / Offensive Line **Butch Barry** Special Teams Coordinator / Strikers Jonathan Patke Assistant Head Coach / Defensive Line Todd Stroud Assistant Coach / Cornerbacks Mike Rumph Assistant Coach / Running Backs Eric Hickson Assistant Coach / Tight Ends Stephen Field Assistant Coach / Wide Receivers Taylor Stubblefield **Graduate Assistant / Cornerbacks** Dallas Crawford Graduate Assistant / Defensive Line Jake Swalley **Graduate Assistant / Offensive Line** Steve Hashemi **Graduate Assistant / Special Teams** Danny Kalter Senior Quality Control Analyst / Offense Joel Rodriguez Senior Quality Control Analyst / Defense Michael Zuckerman Quality Control Analyst / Defense Jesse Byrd David Parker Quality Control Analyst / Offense **Quality Control Analyst / Offense** Jesse Stone

FIELD

PCESS BOX

Manny Diaz Dan Enos Blake Baker Ephraim Banda Jonathan Patke Todd Stroud **Butch Barry** Eric Hickson Taylor Stubblefield Stephen Field Mike Rumph



B4THE NUMBERS

5

The Hurricanes have won five national championships in program history (1983, 1987, 1989, 1991, 2001) – tied for the sixth-most in the history of Division I college football.

8.4

RB DeeJay Dallas is averaging 8.4 yards per carry this season, the third-highest mark of any running back in FBS with at least 35 carries.

18

Miami has won 18 straight nonconference home games dating to 2011, a streak that includes wins over Notre Dame (2017), Nebraska (2015) and Florida (2013).

42

Senior linebacker Shaquille Quarterman, a first-team All-ACC selection a season ago, has the second-longest active start streak of any player in FBS, having started all 42 games of his entire collegiate career.

61

Since the unveiling of the Turnover Chain in 2017, no Power-5 school has more turnovers than the Hurricanes' 61. Miami is averaging 2.1 turnovers per game since the chain's unveil.

103.0

RB DeeJay Dallas is one of just five running backs in the ACC averaging more than 100 yards per game at 103.0 (fifth-best); he has two 100-yard games this season.

777

QB Jarren Williams ranks fifth in the ACC with 777 passing yards through the first three games of the season, good for an average of 259.0 per game.

MIAMI CONTINUES HOMESTAND WITH FIRST GAME VERSUS CHIPPEWAS

- After two games away from home to start the season one at a neutral site, and one on the road the Miami Hurricanes continue their longest single-season homestand since 1987 with a matchup versus Central Michigan on Sept. 21. Kickoff for the game is set for 4 p.m. from Hard Rock Stadium.
- The game between the Hurricanes and the Chippewas is the first in the history of the two schools.
- Miami is coming off a 63-0 win over FCS foe Bethune-Cookman in its home opener on Sept. 14. In
 its last game, Central Michigan knocked off Akron, 45-24, in its MAC opener in Mount Pleasant, Mich.
- Aftter its current five-game home stretch, the Hurricanes' next road game comes Oct. 26 at Pitt.
- The last time the Hurricanes had five home games in a row during a single regular season was 1987
 a year Miami won the national championship. The Hurricanes played the final five games of their
 1987 season at home beginning on Nov. 7 vs. Miami (Ohio) and finishing Dec. 5 vs. South Carolina
- Saturday's game will represent the Hurricanes' third straight broadcast on the newly minted ACC Network; UM dropped its first game on the channel, 28-25, on the road at North Carolina (Sept. 7).
- The game will also be carried by 560 WQAM, WMYM 990 AM and student radio WVUM 90.5 FM.

WILLIAMS SHINING THROUGH FIRST THREE STARTS OF CAREER AT QB

- QB Jarren Williams was announced as Miami's starting quarterback by head coach Manny Diaz on Monday, Aug. 12 after winning a quarterback battle that started in spring ball and lasted into camp.
- Williams impressed in two outings in difficult environments to start the year vs. Florida and at UNC;
 he ranks fifth in the ACC at 259.0 yards per game with six touchdowns and zero interceptions.
- Williams ranks No. 12 in completion percentage in all of FBS and ranks first in the ACC. at .731
- In his first start as quarterback vs. Florida on Aug. 24, Williams finished 19-for-30 for 214 yards and the first passing TD of his career. He became UM's seventh freshman QB to start a game since 2008.
- He was even better at North Carolina on Sept. 7, throwing for a career-best 309 yards on 30-for-39 passing with two touchdowns. The 30 completions were the most by a Miami QB since Brad Kaaya vs. Pitt in 2016, while the 300-yard passing game was UM's first since Malik Rosier at UNC in 2017.
- Williams beat out QBs Tate Martell and N'Kosi Perry for the starting spot. Williams will make the
 fourth start of his career on Sept. 21 vs. Central Michigan; he was the first freshman to start a season
 opener since Brad Kaaya started as a true freshman against Louisville on Labor Day weekend 2014.
- Williams saw action in one game as a substitute during his true freshman year; he finished 1-for-3 with one 17-yard pass and a one-yard rushing touchdown against Savannah State on Sept. 8, 2018.
- A consensus four-star prospec, Williams was ranked as the No. 6 dual threat quarterback by ESPN.
- Williams chose Miami over Alabama, Auburn, Florida, Georgia and Ohio State, among other schools.

Freshman Quarterbacks Making Starts - Miami Hurricanes Football - Since 2008 (3-4 record)

| Date | Name | Opponent | Stats | W/L |
|----------------|-----------------|-------------------------|------------------------------------|-----|
| Aug. 24, 2019 | Jarren Williams | Florida (Orlando, Fla.) | 19-for-30, 214 yards, 1 TD, 0 INT | L |
| Sept. 27, 2018 | N'Kosi Perry* | vs. North Carolina | 8-for-12, 125 yards, 1 TD, 1 INT | L |
| Oct. 31, 2015 | Malik Rosier* | at Duke | 20-for-29, 272 yards, 2 TDs, 2 INT | W |
| Sept. 1, 2014 | Brad Kaaya | at Louisville | 17-for-29, 179 yards, 1 TD, 2 INTs | L |
| Nov. 6, 2010 | Stephen Morris | vs. Maryland | 18-for-30, 286 yards, 1 TD, 2 INTs | W |
| Sept. 6, 2008 | Robert Marve* | at Florida | 10-for-18, 69 yards, 0 TDs, 0 INTs | L |
| Aug. 28, 2008 | Jacory Harris | vs. Charleston Southern | 16-for-26, 190 yards, 1 TD, 0 INTs | W |

^{*} indicates redshirt freshman

TURNOVER CHAIN 3.0 UNVEILED; CHAIN'S IMPACT MEASURABLE ON 'D'

- When DL **Scott Patchan** pounced on a Gators fumble in the first quarter of Miami's game on Aug. 24, fans inside the stadium and across the country awaited the unveil of the newest Turnover Chain.
- The chain, which previously featured a charm in the shape of the iconic 'U' (2017) and Sebastian the lbis (2018), features a 10-inch charm with the famous '305' Miami area code with more than 2,000 white sapphires; the charm weighs 500 grams. The chain took roughly three months to complete.
- Since the unveiling of the Turnover Chain in 2017, no Power-5 school has more turnovers than Miami; the Hurricanes have compiled 61 turnovers in 29 games since, an average of 2.9 turnovers per game. rounding out the top-five are Washington St., (60), Boston College (59), lowa (59) & Wisconsin (58).
- In addition to Patchan, LB Shaq Quarterman (fumble recovery), S Amari Carter (interception) and striker Romeo Finley (interception) each wore the turover chain in Miami's opener vs. the Gators.
- UM did not have a turnover on defense vs. North Carolina on Sept. 7, snapping a streak of 13 straight games with at least one; S **Rob Knowles** recovered a fumble on Sept. 14 to wear his first chain.



DALLAS OFF TO BLAZING START IN FIRST YEAR AS STARTING BACK

- After playing behind current Seattle Seahawks RB Travis Homer the last two years, RB DeeJay Dallas
 was listed as the Hurricanes' starting running back after an impressive offseason and fall camp.
- Through the first three games, Dallas ranks fifth in the ACC with an average of 103.0 yards per game
 and ranks third in all of FBS among backs with 35-plus carries with an 8.5 yards-per-rush average.
- In his first career start vs. Florida on Aug. 24, Dallas had a game-high 131 all-purpose yards, including a game-high 94 rushing yards. He had a career-high four catches and scored on a 50-yard TD run.
- Dallas delivered the fourth 100-yard rushing performance of his career at North Carolina (Sept. 7), totaling 107 yards on 14 carries. He rushed for a career-high three touchdowns last time out vs.
 Bethune-Cookman (Sept. 14), the first such performance for a UM player since QB Malik Rosier did it at Toledo in 2018. Dallas rushed for a season-high 108 yards out against the Wildcats in a 63-0 victory.
- Dallas is one of just five running backs in the ACC averaging more than 100 yards per game (103.0).
- Though he was not a starter last season, Dallas was all over the field for the Hurricanes. The Georgia native had the longest rush of any player (83 yards), the longest kick return of any player (53) and the longest punt return (65). He ranked first on the Hurricanes in all-purpose yards (1,260).
- Dallas ended the year second in rushing yards (617) and tied for the team lead with six rushing TDs.
- In 28 career games, Dallas has found the end zone 11 times (10 rushing TDs) despite starting two games.
- Dallas became a father this offseason; though his own name is Demetrius, he named his son DeeJay.

HOME SWEET HOME OPENERS - MIAMI WINS BIG VERSUS WILDCATS

- The Miami Hurricanes opened their 12th season at world-class Hard Rock Stadium on Sept. 14 with a 63-0 win vs. Bethune-Cookman; UM holds a 12-0 all-time mark in home openers at the stadium, having outscored opponents 563-69 for an average margin of victory of 41.2 points in those games.
- The Hurricanes have not lost a home opener since 2006, when they fell to Florida State 13-10 at the Orange Bowl on Sept. 4, 2006. Miami has won 13 straight home openers since - each one since 2007.
- In the modern era of Miami Hurricanes football (since 1979), UM has opened the season at home 17 times and is 15-2 in those games. Miami is 29-11 in regular season openers dating to 1979.

MIAMI'S RUSHING DEFENSE, THIRD DOWN DEFENSE IMPRESSING IN 2019

- One of Miami's top-performing units this season has been its rushing defense, which has allowed an average of 69.3 yards this season - the eighth-lowest mark in FBS and lowest mark in the entire ACC.
- Miami's third-down defense is ranked similarly highly; the Hurricanes are allowing teams to convert only 20.0 percent of third-down chances, the fifth-best mark in FBS and the top mark in the conference.
- The Hurricanes have not allowed any of its three opponents including top-25 ranked Florida and North Carolina to rush for 100 yards in any game this season. The Gators rushed for just 50 yards in the season opener on Aug. 24, while the Tar Heels rushed for 97 yards on Sept. 7. Last time out on Sept. 14, Miami held the Bethune-Cookman Wildcats to just 61 rushing yards and a long rush of 11 yards.
- Only three other schools in the ACC are holding opponents to under 100 rushing yards per game.

HURRICANES PROTECTING THE BALL, RANK 15TH IN TURNOVER MARGIN

- While Miami has earned national acclaim for its penchant for takeaways, its offense is impressing in 2019 with its ability to maintain possession of the football. The Hurricanes offense have totaled one lost fumble and zero interceptions, good for the 15th-best turnover margin in all of FBS (+1.33 per game).
- The Hurricanes ability to maintain possession of the ball have helped the team rank seventh in FBS and second in the ACC in time of possession (35:44) a category where Miami struggled in 2018 (86th).

UM ONE OF THREE WITH OFFENSE & DEFENSE RANKED IN ACC'S TOP FIVE

• Miami ranks No. 4 in total defense (276.7 yards per game) and No. 5 in total offense (459.7). The only two other teams ranked in the top-five of both categories are defending national champion Clemson (first in offense, first in defense) and North Carolina State (third in offense, third in defense).

TOUCHDOWN RINGS UNVEILED IN OPENER, JORDAN FIRST TO WEAR

- After QB Jarren Williams hit TE Brevin Jordan for a touchdown pass in the second quarter, the newest reward was showcased: the Touchdown Rings. Made mostly of orange and green sapphires, the Touchdown Rings weigh 100 grams and contain close to 500 stones between the pair. The rings were designed by Miami's own "A.J. the Jeweler" - the same man responsible for all three Turnover Chains.
- RB DeeJay Dallas also wore them in the opener, while WR K.J. Osborn and TE Will Mallory wore them
 after receiving TDs at North Carolina. RB Cam'Ron Harris rocked the rings after his rushing TD vs. UNC.
- TE Larry Hodges wore the touchdown rings twice last time out, while RB Jimmy Murphy did so once.

LIFEINTHEACC

2019 STANDINGS

ATLANTIC DIVISION

| Team | Conf. | Overall |
|----------------|-----------|-----------|
| Clemson | 2-0 1.000 | 3-0 1.000 |
| Boston College | 1-0 1.000 | 2-1 1.000 |
| Wake Forest | 0-0 .000 | 3-0 1.000 |
| Louisville | 0-0 .000 | 2-1 .666 |
| NC State | 0-0 .000 | 2-1 .666 |
| Syracuse | 0-1 .000 | 1-2 .333 |
| Florida State | 0-1 .000 | 1-2 .333 |

COASTAL STANDINGS

| Team | Co | onf. | Overall |
|----------------|-----|-------|-----------|
| Virginia | 2-0 | 1.000 | 3-0 1.000 |
| North Carolina | 1-0 | 1.000 | 2-1 .666 |
| Duke | 0-0 | .000 | 2-1 .666 |
| Virginia Tech | 0-1 | .000 | 2-1 .666 |
| Georgia Tech | 0-1 | .000 | 1-1 .500 |
| Pittsburgh | 0-1 | .000 | 1-1 .500 |
| Miami | 0-1 | .000 | 1-2 .333 |

2019 ACC PRESEASON POLL

Coastal Division

(First place votes in parenthesis)

- 1. Virginia (82) 1,003
- 2. Miami (55) 992
- 3. Virginia Tech (20) 827
- 4. Pittsburgh (8) 691
- 5. Duke (6) 566
- 6. North Carolina (1) 463
- 7. Georgia Tech (1) 302

Atlantic Division

(First place votes in parenthesis)

- 1. Clemson (171) 1,209
- 2. Syracuse (2) 913
- 3. Florida State 753
- 4 NC State 666
- 5. Boston College 588
- 6. Wake Forest 462
- 7. Louisville 253



associatedpress

SEPT. 15 POLL

| Team | Points | Record | Last Week |
|----------------------|--------|--------|-----------|
| 1) Clemson | 1,545 | 3-0 | 1 |
| 2) Alabama | 1,488 | 3-0 | 2 |
| 3) Georgia | 1,386 | 3-0 | 3 |
| 4) LSU | 1,339 | 3-0 | 4 |
| 5) Oklahoma | 1,310 | 3-0 | 5 |
| 6) Ohio State | 1,292 | 3-0 | 6 |
| 7) Notre Dame | 1,099 | 2-0 | 7 |
| 8) Auburn | 1,079 | 3-0 | 8 |
| 9) Florida* | 959 | 3-0 | 9 |
| 10) Utah | 929 | 3-0 | 11 |
| 11) Michigan | 917 | 2-0 | 10 |
| 12) Texas | 888 | 2-1 | 12 |
| T-13) Penn State | 726 | 3-0 | 13 |
| T-13) Wisconsin | 726 | 2-0 | 14 |
| 15) UCF | 703 | 3-0 | 17 |
| 16) Oregon | 670 | 2-1 | 15 |
| 17) Texas A&M | 665 | 2-1 | 16 |
| 18) Iowa | 539 | 3-0 | 19 |
| 19) Washington State | 452 | 3-0 | 20 |
| 20) Boise State | 277 | 3-0 | 22 |
| 21) Virginia* | 252 | 3-0 | 25 |
| 22) Washington | 183 | 2-1 | 23 |
| 23) California | 164 | 3-0 | NR |
| 24) Arizona State | 156 | 3-0 | NR |
| 25) Texas Christian | 104 | 2-0 | NR |
| | | | |

^{*}indicates 2019 opponent

amwa4coaches Poll

SEPT. 15 POLL

| Team | Points | Record | Last Week |
|----------------------|--------|--------|-----------|
| 1) Clemson | 1,622 | 3-0 | 1 |
| 2) Alabama | 1,560 | 3-0 | 2 |
| 3) Georgia | 1,463 | 3-0 | 3 |
| 4) Oklahoma | 1,409 | 3-0 | 4 |
| 5) LSU | 1,361 | 3-0 | 5 |
| 6) Ohio State | 1,342 | 3-0 | 6 |
| 7) Notre Dame | 1,182 | 2-0 | 7 |
| 8) Florida* | 1,095 | 3-0 | 8 |
| 9) Auburn | 1,093 | 3-0 | 9 |
| 10) Michigan | 928 | 2-0 | 10 |
| 11) Utah | 915 | 3-0 | 12 |
| 12) Penn State | 864 | 3-0 | 11 |
| 13) Texas | 847 | 2-1 | 13 |
| 14) Wisconsin | 806 | 2-0 | 14 |
| 15) Texas A&M | 702 | 2-1 | 15 |
| 16) UCF | 697 | 3-0 | 16 |
| 17) Oregon | 586 | 2-1 | 17 |
| 18) Iowa | 553 | 3-0 | 18 |
| 19) Washington State | 518 | 3-0 | 20 |
| 20) Boise State | 322 | 3-0 | 22 |
| 21) Washington | 277 | 2-1 | 21 |
| 22) Virginia | 223 | 3-0 | NR |
| 23) California | 124 | 3-0 | NR |
| 24) Arizona State | 110 | 3-0 | NR |
| 25) Kansas State | 106 | 3-0 | NR |

^{*}indicates 2019 opponent

MURPHY LIVING THE HURRICANE DREAM, SCORES FIRST TD VS. BETHUNE

- Redshirt senior RB Jimmy Murphy was rewarded for his hard work last time out, scoring a touchdown
 and celebrating with an enthusiastic front flip on the first score of his University of Miami career.
- Murphy, a fan favorite, has been among Miami's top special teams performers for the last two years and was voted a team captain in 2018. He plans to attend medical school once his Miami career is finished.

OSBORN FIRST AMONG PASS-CATCHERS, HAS BEEN VETERAN LEADER

- One of Miami's most important additions of the offseason was transfer K.J. Osborn, who transferred to Miami for his final year of eligibility after an impressive four-year career at Buffalo with the Bulls.
- The 6-foot Osborn has started all three games at wide receiver this season. Last time out, Osborn caught four passes for 58 yards and his second touchdown as a Hurricane. This season, Osborn leads Miami in receptions (15), receiving yards (175) and receiving touchdowns (two). His long catch is 29.
- Making his second start on offense, Osborn tied for the team lead with seven receptions at North Carolina (Sept. 7), including a six-yard TD reception his first as a Hurricane player. He had 12 at Buffalo.
- Osborn was selected as one of two players to represent Miami at ACC Kickoff, the conference's annual
 media day, despite not having played a down at that point. Osborn has been cited by coaches and
 teammates as a key locker room influence. He was selected one of four captains for the Florida game.
- In his first ever game at The U, Osborn started and caught four passes for 41 yards both second-most on Miami. He had a long catch of 18 yards and tied for third-most catches of any player in the game.
- In three seasons of playing time at Buffalo, Osborn totaled 1,490 yards and 12 touchdown receptions.

JORDAN STARTING HOT IN YEAR 2, SETTING STANDARD AT TIGHT END U

- Playing his first season of college football in 2018, TE Brevin Jordan emerged as a go-to target in the Miami offense; Jordan was second on Miami in receptions (32) and was second in touchdowns (four).
- Jordan was named to the All-ACC Second Team after a standout first year, starting 12 of 13 games.
- Jordan enjoyed a strong opener vs. Florida on Aug. 24, starting the game and finishing with a teamhigh five-catches for a career-best 88 yards and one TD, on a 25-yard pass from QB Jarren Williams.
- The 6-foot-3 sophomore enjoyed another strong game at North Carolina on Sept. 7, hauling in six passes for 73 yards. Through two games, Jordan is second on UM with 173 receiving yards (57.6/game).
- A Las Vegas native and high school teammate of QB Tate Martell and S Bubba Bolden, Jordan was named to the Mackey Award preseason watch list (nation's top tight end) and was preseason All-ACC.
- Jordan was named a Midseason Freshman All-America by ESPN. The talented sophomore was rated the No. 1 tight end in the country by ESPN.com and 247Sports.com and was the No. 2-rated TE by Rivals.
- Jordan and fellow sophomore Will Mallory are playing major roles in their first years under offensive coordinator Dan Enos. Jordan missed most of spring to an injury, allowing Mallory to earn major reps.

| Name | True Freshman Year | Stats |
|-------------------------|--------------------|------------------------------|
| Brevin Jordan | 2018 | 32 catches, 287 yards, 4 TDs |
| Christopher Herndon IV* | 2014 | 0 catches, 0 yards |
| David Njoku* | 2014 | N/A (redshirt year) |
| Greg Olsen* | 2003 | N/A (medical redshirt year) |
| Kellen Winslow | 2001 | 2 catches, 34 yards |
| Bubba Franks | 1996 | N/A (redshirt year) |

STARTING OFFENSIVE LINE INCLUDED TWO TRUE FROSH ONCE AGAIN

- UM's starting offensive line vs. Florida (Aug. 24) included two freshman true freshman LT **Zion Nelson** and redshirt freshman RT **John Campbell, Jr.** and got even younger for the next two games.
- Joining Nelson on the offensive line and making his University of Miami debut was true freshman **Jakai Clark**, who started at right guard vs. both North Carolina (Sept. 7) and Bethune-Cookman (Sept. 14).
- According to research from The Athletic, the Hurricanes were one of only three programs in the country
 to start a true freshman at left tackle in their opener. Tennessee and UCLA also started a true frosh LT.
- According to the same research, Miami was also one of just three programs in the country to start
 freshmen at both tackle spots in the opener; Duke and Michigan started two redshirt freshmen tackles.

ROUSSEAU SHINING AFTER MISSING MOST OF FIRST SEASON TO INJURY

- After missing all but one full game during his true freshman season of 2018 thanks to a right ankle fracture, DL Gregory Rousseau has shined in his first major action through the first part of 2019.
- Rousseau leads UM with 3.5 tackles for loss and is the only Cane who had a sack in the first two games.
- Through three games, Rousseau is one of only 12 players in the ACC with more than 3.0 tackles for loss.
- Rousseau was ranked as a four-star prospect by Rivals coming out of high school; as a senior at Champagnat Catholic, he had 80 tackles and 10 sacks, with three sacks in the state title game.



HODGES FOLLOWS MALLORY'S LEAD, FIRST CATCH OF SEASON IS A TD

- For the second straight season, TE **Will Mallory** made the most of his first grab of the year, scoring a touchdown on the play. Mallory's 11-yard TD put the Hurricanes ahead late at North Carolina (Sept. 7).
- Mallory recorded his first career TD on his very first catch, a 2-yarder vs. Savannah State (Sept. 8, 2018.)
- Freshman TE Larry Hodges doubled Mallory's feat, scoring touchdowns on both of the very first two
 grabs of his career vs. Bethune-Cookman (Sept. 14). Hodges made his debut at UNC on Sept. 7.

FIVE MORE HURRICANES DEBUT IN GAME VERSUS BETHUNE-COOKMAN

- Nine Hurricanes made their debuts in Miami's season opener vs. the Gators, including two players who started: LT Zion Nelson and WR K.J. Osborn. Nelson was one of just four freshmen to debut vs. Florida.
- Joining Nelson as true freshmen were DL Jahfari Harvey, DB Te'Cory Couch & DB Christian Williams.
- Osborn was among five players who transferred to Miami this offseason and made their debuts; the
 other who debuted were P Louis Hedley, DL Trevon Hill, QB Tate Martell and DL Chigozie Nnoruka.
- Three Hurricanes debuted at UNC (Sept. 7): STRK Ryan Ragone, OL Jakai Clark and TE Larry Hodges.
- The five freshmen to debut vs. Bethune-Cookman (Sept. 14) last time out were LB Sam Brooks, Jr., DL Jason Blissett, Jr., DL Jared Harrison-Hunte, DL Jalar Holley and S Keontra Smith.

QUARTERMAN AN IRON MAN AT THE U, HEADS SENIOR LINEBACKER TRIO

- Miami's three-headed monster senior trio Zach McCloud, Michael Pinckney & Shaq Quarterman has started nearly every game together since arriving to University of Miami as early enrollees in 2016.
- McCloud has started 31 of 42 games in his career. He has totaled 133 tackles and 12.5 tackles for loss.
- One of Miami's most instinctive players, Pinckney started all 12 of the games he played in last season and finished with 74 total tackles and 11.0 tackles for loss. He was named All-ACC Honorable Mention.
- Quarterman, who has started all 42 games for the Hurricanes in three-plus seasons at The U, ranked second on UM with 82 total tackles. An All-ACC first-team pick in 2018, he has over 250 career tackles.
 Quarterman's 42-game start streak is the second-longest in FBS, trailing Ethan Reed of Louisiana Tech, who has started 43 straight. He is one of 13 FBS players to have started 40 or more straight games.
- All three linebackers elected to return for their senior seasons after Manny Diaz, their coordinator for all
 three seasons, was named head coach. The trio cited the importance of their collective legacy at Miami
 and a disappointing 2018 as key reasons for the return. Both Pinckey and Quarterman are on track to
 earn their undergraduate degrees; McCloud has begun work towards a master's degree.

HURRICANE FOOTBALL'S 94th SEASON OPENED WITH TRIP TO O-TOWN

- The Hurricanes kicked off their 94th season of football in 2019, road tripping to Orlando their first trip there since the 2016 Russell Athletic Bowl. It was the earliest season opener in Miami history.
- Miami's first season of football came in 1926 and its 100th year of football is currently set for 2025.
- In the modern era of Miami Hurricanes football (since 1979), Miami has compiled a 30-11 record in season openers - UM's streak of three straight wins in openers came to an end in 2018 against LSU.

Games Played in Orlando - Miami Hurricanes Football History (2-4 record)

| Date | Opponent | Bowl | W/L | Score |
|---------------|---------------|-----------------------|-----|-------|
| Nov. 27, 1976 | Florida | | L | 10-19 |
| Oct. 17, 2009 | UCF | | W | 27-7 |
| Dec. 29, 2009 | Wisconsin | Champs Sports Bowl | L | 14-20 |
| Dec. 28, 2013 | Louisville | Russell Athletic Bowl | L | 9-36 |
| Dec. 28, 2016 | West Virginia | Russell Athletic Bowl | W | 31-14 |
| Aug. 24, 2019 | Florida | | L | 24-20 |

FIVE MORE PROCANES SELECTED, #NFLU TRADITION ROLLS ON

- Five Hurricanes were selected in the 2019 NFL Draft: Sheldrick Redwine (fourth round, Cleveland),
 Michael Jackson, Sr., (fifth round, Dallas), Joe Jackson (fifth round, Dallas), Jaquan Johnson (sixth round, Buffalo) and Travis Homer (sixth round, Seattle). Multiple others signed free agent deals.
- For 45 consecutive years, the Hurricanes have had at least one player selected in the NFL Draft.
- Miami leads all programs in the ACC in draft picks since 2000; 115 Hurricanes have been selected.

DEFENSE WAS NATION'S BEST ON THIRD DOWN A SEASON AGO

- Miami ranked No. 4 in total defense in FBS last season, but no other defense performed better on third down. Miami's unit allowed opponents to convert on just 25.3% of their chances (47 / 186).
- Prior to 2018, then-defensive coordinator **Manny Diaz** said an offseason emphasis for his defense was performing better in the category. In 2017, Miami ranked No. 75 in third down defense (39.5%).

record Breakbowr

| Current Streak | Won 1 |
|-------------------------------|------------------------------------|
| Current Home Streak | cWon 2 |
| Current Road Streak. | Lost 1 |
| Current Neutral Stream | akLost 3 |
| Last Win | 63-0 vs. Bethune-Cookman (9/14/19) |
| Last Home Win | 63-0 vs. Bethune-Cookman (9/14/19) |
| Last Road Win | 38-14 vs. Virginia Tech (11/17/18) |
| Last Neutral Win | 31-14 vs. West Virginia (12/28/16) |
| Last Loss | 28-25 at North Carolina (9/7/19) |
| Last Home Loss | 20-12 vs. Duke (11/3/18) |
| Last Road Loss | 28-25 at North Carolina (9/7/19) |
| Last Neutral Loss | 24-20 vs. Florida (8/24/19) |

| LdSt Neutral Loss24-20 vs. Flori | ud (8/24/19) |
|---|--------------|
| 2019 | RECORD |
| Home | 1-C |
| Away | 0- |
| Neutral | 0- |
| Natural Grass | 1-0 |
| Artificial Turf | 0-2 |
| vs. Ranked Opponents | 0- |
| Leading at Halftime | 1-1 |
| Trailing at Halftime | 0- |
| Tied at Halftime | 0-0 |
| Scoring First | |
| Opponent Scoring First | 0- |
| Score < 20 Points | 0-0 |
| Score 20+ Points | 1-2 |
| Score 30+ Points | 1-0 |
| Score 40+ Points | |
| Opponent Scores < 20 Points | |
| Opponent Scores 20+ Points | |
| Opponent Scores 30+ Points | |
| Opponent Scores 40+ Points | |
| Gain <20 First Downs | |
| Gain 20+ First Downs Opponent Gains < 20 First Downs | |
| Opponent Gains 20+ First Downs | |
| More Rushing Yards Than Opponent | -01 |
| Fewer Rushing Yards Than Opponent | ۱-2 ۱-2 |
| Rush For < 100 Yards | |
| Rush For 100+ Yards | |
| Opponent Rushes For < 100 Yards | 1-2 |
| Opponent Rushes For 100+ Yards | |
| More Passing Yards Than Opponent | |
| Fewer Passing Yards Than Opponent | 0- |
| Equal Passing Yards | 0-0 |
| Pass For < 200 Yards | 0-0 |
| Pass For 200+ Yards | 1-2 |
| Opponent Passes For < 200 Yards | 1-0 |
| Opponent Passes For 200+ Yards | 0-2 |
| More Total Yards Than Opponent | 1-2 |
| Fewer Total Yards Than Opponent | |
| Gain < 300 Total Yards | |
| Gain 300+ Total Yards | |
| Opponent Gains < 300 Total Yards | |
| Opponent Gains 300+ Total Yards | 0-2 |
| Commit < 3 Turnovers | l-2 |
| Commit 3+ Turnovers | |
| Force < 3 Turnovers | |
| Force 3+ Turnovers | |
| Commit 6+ Penalties | |
| 3rd Down % < 25 | |
| 3rd Down % 25-49 | |
| 3rd Down % 50+ | |
| Opponent 3rd Down % < 25 | |
| Opponent 3rd Down % 25-49 | |
| Opponent 3rd Down % 50+ | |
| Trail Time of Possession | |
| Lead Time of Possession | |
| | |



OFFENSIVE RETURNERS - CAREER STARTS (AT LEAST FIVE STARTS)

| OFFE | NSE | | | | | |
|------|-------------------------|------|------|------|------|--------|
| Pos. | Name | 2016 | 2017 | 2018 | 2019 | Career |
| OL | Navaughn Donaldson, So. | - | 10 | 12 | 3 | 25 |
| WR | Jeff Thomas, Jr. | - | 4 | 10 | 3 | 17 |
| TE | Brevin Jordan, So. | - | - | 12 | 3 | 15 |
| OL | DJ Scaife, Jr., So. | - | - | 7 | 3 | 10 |
| WR | Mike Harley, Jr. | - | 5 | 4 | 0 | 9 |
| QB | N'Kosi Perry, R-So. | - | 0 | 6 | 0 | 6 |

DEFENSIVE RETURNERS - CAREER STARTS (AT LEAST FIVE STARTS)

| NSE | | | | | |
|---------------------------|---|--|---|---|--|
| Name | 2016 | 2017 | 2018 | 2019 | Career |
| Shaquille Quarterman, Sr. | 13 | 13 | 13 | 3 | 42 |
| Michael Pinckney, Sr. | 13 | 11 | 12 | 3 | 39 |
| Zach McCloud, Sr. | 11 | 11 | 9 | 0 | 31 |
| Trajan Bandy, Jr. | - | 3 | 13 | 3 | 19 |
| Pat Bethel, Sr. | - | - | 13 | 3 | 16 |
| Jonathan Garvin, Jr. | - | - | 13 | 3 | 16 |
| Romeo Finley, Sr. | - | - | 4 | 3 | 7 |
| | Name Shaquille Quarterman, Sr. Michael Pinckney, Sr. Zach McCloud, Sr. Trajan Bandy, Jr. Pat Bethel, Sr. Jonathan Garvin, Jr. | Name2016Shaquille Quarterman, Sr.13Michael Pinckney, Sr.13Zach McCloud, Sr.11Trajan Bandy, JrPat Bethel, SrJonathan Garvin, Jr | Name20162017Shaquille Quarterman, Sr.1313Michael Pinckney, Sr.1311Zach McCloud, Sr.1111Trajan Bandy, Jr3Pat Bethel, SrJonathan Garvin, Jr | Name 2016 2017 2018 Shaquille Quarterman, Sr. 13 13 13 Michael Pinckney, Sr. 13 11 12 Zach McCloud, Sr. 11 11 9 Trajan Bandy, Jr. - 3 13 Pat Bethel, Sr. - - 13 Jonathan Garvin, Jr. - - 13 | Name 2016 2017 2018 2019 Shaquille Quarterman, Sr. 13 13 13 3 Michael Pinckney, Sr. 13 11 12 3 Zach McCloud, Sr. 11 11 9 0 Trajan Bandy, Jr. - 3 13 3 Pat Bethel, Sr. - - 13 3 Jonathan Garvin, Jr. - - 13 3 |

DIAZ RETOOLS COACHING STAFF, HIRES DAN ENOS TO RUN OFFENSE

- In one of his first moves as head coach, Manny Diaz overhauled the Hurricanes' entire offensive staff.
 Diaz hired Dan Enos away from Alabama to serve as offensive coordinator and quarterbacks coach.
- Diaz added two former colleagues of Enos during his time as head coach of Central Michigan (2010-14):
 offensive line coach Butch Barry, most recently with the Tampa Bay Buccaneers, and wide receivers
 coach Taylor Stubblefield, most recently with Air Force. Both worked for Enos at CMU.
- **Stephen Field**, who worked at Oregon last year, was hired to coach tight ends and **Eric Hickson**, who worked at Kansas State, was brought in to coach running backs. Both are south Florida natives.
- One of Diaz's most important additions was director of strength & conditioning David Feeley, who was hired from Temple. Feeley has been credited by players and staff for UM's successful offseason.

SEVERAL HURRICANES EARN MAJOR PRESEASON RECOGNITION

• Several Hurricanes on both sides of the ball were selected as players to watch for major awards entering 2019, including some who earned preseason All-America and all-conference recognition.

| Player | Aw | ard | Description / Outlet |
|-------------------|-------------------|---|--|
| DB Trajan Bandy | Tho | orpe Award | top defensive back |
| OL Navaughn Dor | naldson Out | land Trophy | top lineman |
| DL Jonathan Garv | Bro | lnarik Award nko Nagurski Iter Camp POY | defensive player of the year top defensive player nation's most oustanding player |
| TE Brevin Jordan | | ckey Award season All-ACC | top tight end conference honors |
| LB Zach McCloud | Wu | erffel Trophy | college football's man of the year |
| WR K.J. Osborn | Bile | tnikoff Award | outstanding receiver |
| LB Michael Pinckr | LCy Duc | kus Award season All-ACC | top linebacker conference honors |
| LB Shaquille Quar | But Bro Pre | Inarik Award kus Award nko Nagurski season All-ACC season All-America (second team) | defensive player of the year top linebacker top defensive player conference honors The Sporting News |

BLESHDOMU

| Miami | | Opponents |
|-------|-------------------------------|-----------|
| 36.0 | Scoring | 17.3 |
| 174.3 | Rushing Yards Per Game | 69.3 |
| 285.3 | Passing Yards Per Game | 207.3 |
| 459.7 | Total Offense | 276.7 |
| 28.0 | Kick Return Average | 18.4 |
| 8.0 | Punt Return Average | 4.8 |
| 5-1 | Fumbles-Lost | 4-3 |
| 73.3 | Penalties Average Per Game | 56.7 |
| 35:44 | Time of Possession / Game | 24:16 |
| 27% | Third Down Conversions | 20% |
| 20% | Fourth Down Conversions | 100% |
| 71% | Red Zone Scores | 78% |
| 59% | Red Zone Touchdowns | 44% |

<u>team</u>captains

Game 1: Florida

OL Corey Gaynor WR K.J. Osborn LB Michael Pinckney LB Shaq Quarterman

Game 2: North Carolina

DL Pat Bethel RB DeeJay Dallas LB Zach McCloud OL DJ Scaife, Jr.

Game 3: Bethune-Cookman

WR Mike Harley S Rob Knowles P Jack Spicer DE Scott Patchan

SCOUT TEAMPOW

Game 1: Florida

Offense: WR Jeremiah Payton Defense: LB Avery Huff Special Teams: DB Suleman Burrows

Game 2: North Carolina

Offense: QB Ryan Rizk Defense: DL Shawn Walker Special Teams: DB Robert Brand

Game 3: Bethune-Cookman

Offense: WR Jarius Howard Defense: LB Zac Smith Special Teams: WR Elias Lugo-Fagundo



MASTERING "THE PORTAL" IN THE OFFSEASON WILL PAY DIVIDENDS

- Miami head coach Manny Diaz was able to successfully address areas of concern for the Hurricanes through the NCAA transfer portal this past offseason, adding several key players entering 2019.
- The Hurricanes added WR K.J. Osborn, who impressed in spring practices and during summer workouts. Osborn, who totaled over 1,400 yards in his career at Buffalo, represented Miami at ACC Kickoff - the conference's annual media day in Charlotte, N.C. He had 12 career TDs with the Bulls.
- Like Osborn, QB Tate Martell joined the Hurricanes in January and is listed as a co-backup at QB.
- Another key addition for Miami was DL Trevon Hill, who totaled 94 tackles, 20 tackles for loss and 11.5 sacks in two-plus seasons of playing time at Virginia Tech. Hill will play a major role on the d-line.
- Joining Hill on the line will be tackle **Chigozie Nnoruka**, who spent three seasons at UCLA.
- Former Southern Cal safety Bubba Bolden was added to the roster in the middle of fall camp, while
 former five-star recruit Jaelan Phillips who played two years at UCLA will sit out the 2019 season.

BLAKE BAKER, A FAMILIAR FACE, WILL LEAD HURRICANES DEFENSE

- Miami head coach **Manny Diaz** announced the hiring of longtime colleague **Blake Baker**, who spent the past four seasons as defensive coordinator at Louisiana Tech, to run the Miami unit in January 2019.
- Baker worked under Diaz at Louisiana Tech, serving as safeties coach when Diaz was the Bulldogs' defensive coordinator. He was also a two-year grad assistant under Diaz during his career at Texas.
- Baker's unit ranked No. 4 nationally in team sacks and No. 12 nationally in tackles for loss last season.
- In Baker's first game as coordinator, Miami's defense held Florida to just 50 rushing yards on Aug. 24. The Hurricanes forced four turnovers on two interceptions and two fumble recoveries vs. the Gators.

THOMAS BRINGS EXPLOSIVENESS, DEEP THREAT ABILITY INTO YEAR 3

- WR **Jeff Thomas** was among Miami's top offensive performers in his first two seasons at The U, racking up 2,132 all-purpose yards in just 24 games an average of 88.83 yards per contest.
- Though he did not qualify due to having just nine returns last year, Thomas' average of 24.6 yards per punt return would have ranked No. 1 in all of FBS. He totaled 221 yards and had one touchdown.
- Thomas had the longest reception of any Hurricane last year a 67-yard touchdown vs. Savannah State

 and was involved in four plays of 50 yards or more, the most of any Hurricane in 2018.
- As a true freshman in 2017, Thomas had the two longest receptions of any Hurricane (78-yard TD, 70-yard catch). He has six career plays of 50-or-more yards (four catch, one punt return, one kick return).
- Thomas has three career 100-yard receiving games; his yardage high is 132 vs. LSU on Sept. 2, 2018.
- A four-star recruit out of high school, Thomas has led the Hurricanes in 'long plays' (20 yards or more)
 in both of his two seasons at The U. He had 22 such plays as a true freshman in 2017 and 22 last year.

KEEPING IT IN THE "U FAMILY"

- As is often the case at the University of Miami, a number of Canes have family ties to 'The U'
- Four Hurricanes had fathers who suited up in orange and green: TE **Michael Irvin II** (father is Michael) II, DL **Scott Patchan** (Matt), DL **Pat Bethel** (Randy), and DB **Al Blades, Jr.** (Al, Sr.)

JON "NEO" GARVIN BUILDING ON BREAKOUT SOPHOMORE SEASON

- Miami led all of FBS in tackles for loss last season, and one of the most important factors in the equation was defensive end **Jonathan Garvin**, who wreaked havoc in his first season as a starter.
- Garvin ranked fourth in the ACC and second on the Hurricanes with 17 tackles for loss last season.
- Garvin goes by the nickname "Neo" his middle name and the name of his grandfather and is one of only five returning Power-5 players to have totaled at least 17 tackles for loss in the 2018 season.
- The Lake Worth, Fla., native was ranked a four-star defensive end by both ESPN and 247Sports.

NEW FACES ABOUND IN TALENTED BUT YOUNG SECONDARY GROUP

- 75% of Miami's starting secondary of the past two seasons was selected in the 2019 NFL Draft, leaving three open jobs entering 2019, including both starting safety roles and one cornerback spot.
- Preseason Thorpe Award watch list pick **Trajan Bandy** is the only returning starter in the group. Joining
 Bandy in the starting lineup for Miami's season opener vs. Florida were safeties **Amari Carter** and **Gurvan Hall, Jr.**, and cornerback **Al Blades, Jr**. Both Hall and Blades were making their first starts.
- Hall had a career-high eight tackles in the opener while Carter had the first interception of his career.
- Last season, the Hurricanes surrendered the fewest passing yards per game of any team in FBS (135.6).
- Head coach Manny Diaz listed sophomores Al Blades, Jr., and DJ Ivey as co-starters at the cornerback
 position opposite Bandy. Ivey missed the opener due to a violation of team rules while Blades started.
- Two players who saw action in the opener were freshman DBs Te'Cory Couch and Christian Williams.

miamion collegegameda

| DATE | SITE (OPPONENT) | W/L | SCORE |
|------------|-----------------------------------|-----|-------|
| 8/24/2019 | Orlando, Fla. (Florida) | L | 20-24 |
| 12/2/2017 | Charlotte, N.C. (Clemson) | L | 3-38 |
| 11/11/2017 | Coral Gables, Fla. (Notre Dame) | W | 41-8 |
| 11/2/2013 | Tallahassee, Fla. (Florida State) | L | 14-41 |
| 9/6/2008 | Gainesville, Fla. (Florida) | L | 3-26 |
| 9/4/2006 | Miami, Fla. (Florida State) | L | 10-13 |
| 11/5/2005 | Blacksburg, Va. (Virginia Tech) | W | 27-7 |
| 10/23/2004 | Raleigh, N.C. (NC State) | W | 45-31 |
| 10/11/2003 | Tallahassee, Fla. (Florida State) | W | 22-14 |
| 1/3/2003 | Tempe, Ariz. (Ohio State) | L | 24-31 |
| 11/9/2002 | Knoxville, Tenn. (Tennessee) | W | 26-3 |
| 9/7/2002 | Gainesville, Fla. (Florida) | W | 41-16 |
| 1/3/2002 | Pasadena, Calif. (Nebraska) | W | 37-14 |
| 11/17/2001 | Miami, Fla. (Syracuse) | W | 59-0 |
| 10/13/2001 | Tallahassee, Fla. (Florida State) | W | 49-27 |
| 11/4/2000 | Miami, Fla. (Virginia Tech) | W | 41-21 |
| 10/7/2000 | Miami, Fla. (Florida State) | W | 27-24 |
| 11/13/1999 | Blacksburg, Va. (Virginia Tech) | L | 10-43 |
| 12/5/1998 | Miami, Fla. (UCLA) | W | 49-45 |
| 10/7/1995 | Tallahassee, Fla. (Florida State) | L | 17-41 |
| 10/8/1994 | Miami, Fla. (Florida State) | W | 34-20 |

Miami / Coral Gables: 6-1 record Away: 6-4 record Neutral Site: 1-3 record

CENTRAL MICHIGAN - GAME 4



HURRICANES A REGULAR PARTICIPANT ON ESPN'S COLLEGE GAMEDAY

- Early in August, ESPN announced it would host its famous College GameDay show at Disney's Magic Kingdom the morning of Miami's game against Florida at Camping World Stadium in Orlando.
- The game vs. Florida marked the 21st time a game involving the Hurricanes has been selected for College GameDay; prior, its most recent was the 2017 ACC Championship Game in Charlotte, N.C.
- The Hurricanes and Gators have matched up for a College GameDay site clash just two other times, with the two teams splitting the other results 1-1. Prior to 2019, its most recent College GameDay matchup vs. UF was 9/6/2008 a 3-26 loss in Gainesville. The other on 9/7/2002 was a 41-16 win at Florida.

CAROL SOFFER INDOOR PRACTICE FACILITY OPEN FOR BUSINESS

- On August 17, 2018, history was made at the University of Miami, as the Miami Hurricanes practiced inside the Carol Soffer Indoor Practice Facility for the very first time during fall camp.
- In September 2016, Miami announced the largest donation in the history of the athletics department as the lead gift for a state-of-the-art football indoor practice facility. In honor of their mother Carol, Jeffrey Soffer and Carol's other children made a \$14 million commitment to Miami.
- Former coach Mark Richt pledged \$1 million towards the facility and football alumnus and linebacker great Jon Beason was among those alumni to donate. Beason's gift was \$250,000, as Miami alumni and former players teamed up to contribute more than \$2 million for the project.
- The 81,800-square-foot facility features two field-turf fields one 90 yards long and an additional 40yard field directly connecting to the Squillante Strength and Conditioning Center. The facility feat-ures interconnectivity to the Hecht Athletic Center and Schwartz Center for Athletic Excellence.

ZAGACKI AND BAILEY RETURN TO THE BOOTH FOR YEAR 18

• "Voice of the Hurricanes" Joe Zagacki and color commentator Don Bailey, Jr. are in the booth for their 18th year on the radio - the duo has broadcast 253 straight games together.

TURNOVER CHAIN HAS BECOME ICONIC IN COLLEGE FOOTBALL

- When DB Trajan Bandy pounced on a loose ball of Miami's home opener vs. Savannah State in 2018, the crowd turned to observe a familiar sight from 2017: the now-famous "Turnover Chain."
- But instead of that 2017 chain, which was modeled in the shape of the iconic "U" logo, Bandy was presented a brand new turnover chain to wear featuring a charm in the model of Sebastian the Ibis.
- Turnover Chain 2.0 was comprised of more than 4,000 stones (compared to 900 in 2017), weighed roughly three kilograms (compared to two in 2017) and had an 8.5-inch charm (compared to 5.5).
- The Hurricanes defense totaled only 19 turnovers gained in 13 games in 2016 the season before the turnover chain's inception. Since, UM has compiled 60 in just 27 games, averaging 2.22 per game.
- No Hurricane wore the 2018 chain more often than Bandy, who wore it five times in a breakout year.
- adidas and other apparel providers launched a special line of turnover chain-branded t-shirts, and the first two chains remain in a display case in the Schwartz Center lobby on the athletics campus.
- Rapper 'Solo D' performed his song 'Turnover Chain' in front of the Hurricanes at the team's annual awards banquet, and the chain was the focal point of Miami's ACC Network-branded commercial.

MIAMI IN YEAR 5 OF 12-YEAR DEAL WITH ADIDAS

- In January of 2015, adidas & the University of Miami announced a landmark 12-year partnership making adidas the official footwear, apparel and accessory brand of UM through June 2027.
- The partnership, which then made Miami one of adidas' 13 licensed NCAA programs at the time, began on Sept. 1, 2015 and includes investment, product and uniform development for all 18 UM programs.

MIAMIIN NOCTH Carolina

*since joining ACC prior to 2004 season

| DATE | OPPONENT | SITE | W/L | SCORE |
|------------|-----------------|---------------------|-----|-------|
| 10/23/2004 | NC State | Raleigh, N.C. | W | 45-31 |
| 10/30/2004 | North Carolina | Chapel Hill, N.C. | L | 28-31 |
| 11/12/2005 | Wake Forest | Winston-Salem, N.C. | W | 47-17 |
| 10/21/2006 | Duke | Durham, N.C. | W | 20-15 |
| 10/6/2007 | North Carolina | Chapel Hill, N.C. | L | 27-33 |
| 10/18/2008 | Duke | Durham, N.C. | W | 49-31 |
| 11/29/2008 | NC State | Raleigh, N.C. | L | 28-38 |
| 10/31/2009 | Wake Forest | Winston-Salem, N.C. | W | 28-27 |
| 11/14/2009 | North Carolina | Chapel Hill, N.C. | L | 24-33 |
| 10/16/2010 | Duke | Durham, N.C. | W | 28-13 |
| 10/15/2011 | North Carolina | Chapel Hill, N.C. | W | 30-24 |
| 11/24/2012 | Duke | Durham, N.C. | W | 52-45 |
| 10/17/2013 | North Carolina | Chapel Hill, N.C. | W | 27-23 |
| 11/16/2013 | Duke | Durham, N.C. | L | 30-48 |
| 10/31/2015 | Duke | Durham, N.C. | W | 30-27 |
| 11/14/2015 | North Carolina | Chapel Hill, N.C. | L | 21-59 |
| 9/17/2016 | Appalachian St. | Boone, N.C. | W | 45-10 |
| 11/19/2016 | NC State | Raleigh, N.C. | W | 27-13 |
| 9/29/2017 | Duke | Durham, N.C. | W | 31-6 |
| 10/28/2017 | North Carolina | Chapel Hill, N.C. | W | 24-19 |
| 12/2/2017 | Clemson | Charlotte, N.C. | L | 3-38 |
| 9/7/2019 | North Carolina | Chapel Hill, N.C. | L | 25-28 |

Raleigh, N.C: 2-1 record

Chapel Hill, N.C.: 3-5 record

Durham, N.C.: 6-1 record

Charlotte, N.C.: 0-1 record

Boone, N.C.: 1-0 record

Winston-Salem, N.C: 2-0 record



MANNY DIAZ

HEAD COACH | FIRST SEASON AT MIAMI (FIRST OVERALL) | 1-2 (.333)

Manny Diaz, who has deep roots in the Miami community and catapulted the Hurricane's defense to elite status during his three years as the team's defensive coordinator from 2016-2018, was announced as the 25th head coach of the University of Miami football program on Sun., Dec. 30.

"Manny is one of the nation's elite coaches and the Canes Family has already embraced him and his incredible work ethic over the past three years," said UM Director of Athletics Blake James upon his hiring. "He is absolutely the passionate and innovative leader that our program needs, and we will work together to build an incredible staff to move our program back into championship contention."

Diaz, who has an impressive resume during nearly two decades as a defensive specialist coaching several collegiate programs, accepted his dream job of leading a Hurricanes team he believes is destined to return to the top echelon of collegiate football in the years to come.

"Miami is home. The University of Miami is home. The U has truly been 'the job' for me since I first got into coaching," said Diaz. "Having worked here over the past three years, I came to understand what it means to be part of 'The U' and came to appreciate the passion and commitment to excellence of all who proudly call themselves Canes. We will restore the football program to its place among the nation's elite and we will do it with hard work, dedicated coaches, and outstanding student-athletes. I'm excited about working with Blake and his team to make that happen."

During his 19-year coaching career, Diaz, the son of a former Miami mayor, also named Manny Diaz, has coached in 18 bowl games, amassing a 13-5 record in bowls, and has coached numerous all-conference and NFL players at six collegiate institutions.

THE DIAZ FILE

Hometown: Miami, Fla.

College: Florida State University, 1995

Birthdate: March 13, 1974

Wife: Stephanie

Children: Colin, Gavin, Manny

COACHING CAREER

Florida State (Graduate Assistant), 1998-1999 North Carolina State (Graduate Assistant), 2000-01

North Carolina State (Linebackers), 2002-2003

North Carolina State (Safeties/Special Teams), 2004-05

Middle Tennessee State (Defensive Coordinator/Safeties), 2006-07

Middle Tennessee State (Defensive Coordinator/LBs), 2008-09

Mississippi State (Defensive Coordinator/LBs), 2010

Texas (Defensive Coordinator/LBs), 2011-13

Louisiana Tech (Defensive Coordinator / LBs) - 2014

Mississippi State (Defensive Coordinator) - 2015

Miami (Defensive Coordinator / LBs) - 2016-2018

Miami (Head Coach) - 2019 -

Miami delivered another stellar season on defense in 2018. The Hurricanes ranked No. 4 in the nation in total defense and ranked No. 1 in several categories, including tackles for loss, third down conversion percentage and passing yards allowed. Defensive tackle Gerald Willis earned All-American honors from several outlets while linebacker Shaq Quarterman was named to the All-ACC First Team - one of eight all-conference picks.

Continuing the impressive trends from Diaz's first year running the defense, the Hurricanes ranked among the nation's leaders in several defensive categories in 2017, including first nationally in team sacks, third nationally in tackles for loss and ninth nationally in opponent yards per play. Five Hurricanes on the defensive side of the ball earned 2017 All-ACC honors while another three picked up Honorable Mention recognition.

Thanks in large part to his dominating unit, Miami also ranked No. 5 nationally in turnover margin, No. 8 nationally in fumbles recovered and No. 15 nationally in passes intercepted.

Miami's defense enjoyed vast improvements under Diaz' watch and served as one of the top units both in the ACC and nationally in his first season in 2016.

At the conclusion of the 2016 season, Miami was ranked No. 20 nationally in total defense (up from No. 69 the previous season), No. 9 in yards per play (No. 86 in 2015), No. 12 in scoring defense (No. 77 in 2015), No. 5 in tackles for loss (No. 105 in 2015), No. 22 in team sacks (No. 70 in 2015) and tied for No. 8 in defensive touchdowns allowed (No. 61 in 2015).

Miami was the only team in the country to start three true freshmen linebackers, and the Hurricanes' trio of Zach McCloud, Michael Pinckney and Shaquille Quarterman helped anchor the unit. Three defensive players earned ACSMA All-ACC honors - senior defensive backs Corn Elder (second team) and Rayshawn Jenkins (honorable mention) and Quarterman at linebacker (honorable mention).





In 2015, Diaz's defensive unit helped Mississippi State to a 9-4 record and a victory over NC State in the Belk Bowl. His defensive unit held opponents to just 23.2 points per game and ranked in the nation's top 10 in red zone defense and tackles for loss.

Diaz spent one season, 2014, at Louisiana Tech and his impact was felt in a big way. The Bulldogs led the nation in turnovers gained (42) with 16 fumble recoveries and 26 interceptions. Before his stop at Louisiana Tech, Diaz coached three seasons at Texas (2011-13). His 2011 defensive unit ranked ninth in total yards per play.

In 2010, during his first stint at Mississippi State, Diaz guided a defense that ranked No. 22 in the nation in scoring defense (19.9 ppg), No. 17 in rushing defense (214.9 ypg) and No. 17 in tackles for loss (7.0 pg). MSU also finished ranked No. 13 in red-zone defense (.730) and No. 22 in turnovers forced (28) nationally in 2010.

Before his first stop at Mississippi State, Diaz spent four seasons as defensive coordinator at Middle Tennessee State. Diaz coached linebackers for two years after mentoring the safeties during his first two years. Before joining Middle Tennessee, Diaz played a significant role for one of the country's top-ranked defenses by coaching safeties in 2004-05 and handling the linebackers in 2002-03 for NC State.

Diaz spent the 2000 and 2001 seasons at NCSU as a graduate assistant working primarily with the linebackers. During that time, the Wolfpack went to two bowl games and became the first ACC team to beat Florida State in Tallahassee. Diaz began his coaching career at Florida State in 1998. In his two years as a graduate assistant, he was on the same coaching staff as former Miami head coach Mark Richt and was part of the Seminoles' national title-winning coaching staff in 1999.

Diaz and his wife Stephanie have three sons: Colin, Gavin and Manny.



THE LAST TIME...

Score 40-50 Points: 47 vs. North Carolina, 9/27/18, UM 47-10 Score 50-60 Points: 52 vs. Toledo. 9/23/17. UM 52-30 Score 60-70 Points: 63 vs. Bethune-Cookman, 9/14/19, UM 63-0 Score 70-80 Points: 77 vs. Savannah State, 9/8/18, UM 77-0 200+ Rushing Yards: 257 vs. Bethune-Cooman, 9/14/19, UM 63-0 **400+ Passing Yards**: 405 at Florida State, 10/10/15, FS 29-24 **500+ Total Yards**: 590 vs. Bethune-Cooman, 9/14/19, UM 63-0 Force Five Turnovers: vs. North Carolina, 9/27/18, UM 47-10 (6) Force Three Lost Fumbles: vs. North Carolina, 9/27/18, UM 47-10

Force Four Lost Fumbles: at Virginia, 11/12/16, UM 34-14 Hold Opponent Under 100 Yards Rushing: 51 vs. Bethune-Cooman, 9/14/19, UM 63-0 Hold Opponent Under 100 Yards Passing: 73 at Georgia Tech, 11/10/18, GT 27-21 Hold Opponent Under 100 Total Yards: 78 vs. Savannah State, 9/8/18, UM 77-0

Play An Overtime Game: vs. Nebraska, 9/19/15, UM 36-33 (OT) Win On Final Play Of Game: at Duke, 10/31/15, UM 30-27

SPECIAL TEAMS

Kickoff Return For TD By Hurricane: Corn Elder at Duke, 10/31/15, 91 yards, eight laterals, UM 30-27

By Opponent: Lamont Simmons, vs. Georgia Tech, 10/14/17, 42 yards, UM 25-24 Punt Return For TD By Hurricane: DeeJay Dallas, Pittsburgh, 11/24/18, 65 yards, UM 24-3 By Opponent: DJ Matthews, Florida State, 10/6/18, 74 yards, UM 28-27 Missed Extra Point By Hurricane: Bubba Baxa, at North Carolina, 9/7/19, UNC 28-25

By Opponent: Greg Huegel, Clemson, 10/24/15, CU 58-0

Blocked Punt Return For TD By Hurricane: Scott Patchan vs. Savannah State, 9/8/18, UM 77-0, recovered and returned 10 yards, blocked by Nesta Jade Silvera

By Opponent: Bill Schautz, Virginia, 11/07/09, 20-yard return, blocked by Trey Womack, UM 52-17 Blocked Field Goal By Hurricane: Jaquan Johnson, vs. Savannah State, 9/8/18, UM 77-0 By Opponent: Jalen Dalton, North Carolina, 10/15/16, UNC 20-13

Blocked Punt By Hurricane: Nesta Jade Silvera vs. Savannah State, 9/8/18, UM 77-0

By Opponent: Charles Snowden, vs. Virginia, 11/18/17, UM 44-28

60+ Yard Punt By Hurricane: Justin Vogel vs. Florida State, 10/8/16, 63 yards, FSU 20-19 By Opponent: Pressley Harvin III vs. Georgia Tech, 10/14/17, 62 yards, UM 25-24 70+Yard Punt By Hurricane: Justin Vogel vs. Clemson, 10/24/15, 73 yards, CU 58-0 By Opponent: Ben Arndt, Georgia Tech, 11/19/05, 78 yards, GT 14-10

50+Yard Field Goal By Hurricane: Bubba Baxa, at North Carolina, 9/7/19 (50), UNC 28-25

By Opponent: Cole Tracy, LSU, 9/2/18, 54 yards, LSU 33-17

Four Field Goals-Game By Hurricane: Michael Badgley vs. Georgia Tech, 10/14/17, (33, 32, 21, 24), UM 25-24

By Opponent: lan Frye, Virginia, 11/7/15, (25, 48, 36, 47), UM 27-21

Five Field Goals-Game By Hurricane: Michael Badgley at Pittsburgh, 11/27/15, (33, 48, 23, 45, 29), UM 29-24

By Opponent: Devin Barclay, Ohio State, 9/11/10, (24, 41, 21, 24, 24), OS 36-24

Interception Return For TD By Hurricane: Romeo Finley vs. North Carolina, 9/27/18, 83 yards, UM 47-10

By Opponent: Jacob Phillips, LSU, 9/2/18, 45 yards, LSU 33-17

Fumble Return For TD By Hurricane: Jon Garvin vs. North Carolina, 9/27/18, 9 yards, UM 47-10

By Opponent: Cayson Collins, North Carolina, 11/1/14, 39 yards, UM 47-20 Safety Recorded By Hurricanes: vs. North Carolina, 11/11/14, UM 47-20 **By Opponent:** vs. Virginia, 11/7/15, UM 27-21

Shutout at Home By Hurricanes: vs. Bethune-Cooman, 9/14/19, UM 63-0 By Opponent: vs. Clemson, 10/24/15, CU 58-0

Shutout On Road By Hurricanes: at Syracuse, 11/18/00, UM 26-0

By Opponent: at Florida State, 10/4/97, FSU 47-0

100-Yard Rushing-Game By Hurricane: DeeJay Dallas (108 yards, 12 carries, vs. Bethune-Cooman, 9/14/19, UM 63-0)

By Opponent: Deon Jackson (113 yards, 14 carries), Duke, 11/3/18, Duke 20-12

200-Yard Rushing-Game By Hurricane: Mark Walton (204, 11 carries), vs. Toledo, 9/23/17, UM 52-30

By Opponent: Dalvin Cook, Florida State, 10/10/15, 228 yards, 22 carries, FS 29-24

300-Yard Passing-Game By Hurricane: Jarren Williams at North Carolina, 9/7/19, 309 yards, 30-of-39, UNC 28-25

By Opponent: Kurt Benkert, 11/18/17, 384 yards, 28-of-37, UM 44-28

400-Yard Passing-Game By Hurricane: Brad Kaaya at Florida State, 10/10/15, 405 yards, 29-of-49, FS 29-24

By Opponent: Teddy Bridgewater, Louisville, 12/28/13 (Russell Athletic Bowl in Orlando, Fla.), 447 yards, 35-of-45, UL 36-9

500-Yard Passing-Game By Hurricane: Stephen Morris vs. NC State, 9/29/12, 26-of-49, UM 44-37

By Opponent: Cade McNown, UCLA, 12/5/98, 513 yards, 26-of-35, UM 49-45

100-Yard Receiving-Game By Hurricane: Jeff Thomas at Toledo, 9/15/18, 5 catches, 105 yards, UM 49-25

By Opponent: CJ Worton, FIU, 5 catches, 123 yards, UM 31-17

200-Yard Receiving-Game By Hurricane: Phillip Dorsett vs. Arkansas State, 9/13/14, 201 yards, 4 receptions, UM 41-20

By Opponent: Jamison Crowder, Duke, 11/24/12, 203 yards, 8 receptions, UM 52-45 Three TDs-Game By Hurricane: Malik Rosier at Toledo, 9/15/18 (5, 2, 37), UM 49-25 By Opponent: Marquise Williams, North Carolina, 11/14/15, (10, 14, 3), NC 59-21

Three Rushing TDs - Game By Hurricane: DeeJay Dallas vs. Bethune-Cookman (1, 51, 1), 9/14/19, UM 63-0

By Opponent: (4) Brandon Connette, Duke, 11/16/13, (2, 3, 1, 4), DU 48-30 (Last with Exactly Three: Tevin Washington, Georgia Tech, 9/22/12, [2, 10. 21. UM 42-36 [OT1)

Four Rushing TDs-Game By Hurricane: Mark Walton vs Florida Atlantic, 9/10/16, (7, 3, 16, 30), UM 38-10

By Opponent: Brandon Connette, Duke, 11/16/13, (2, 3, 1, 4), DU 48-30

Three Passing TDs-Game By Hurricane: Jarren Williams vs. Bethune-Cookman (3) (22,32,1), 9/14/19, UM 63-0

By Opponent: (4) Alex Hornibrook vs. Wisconsin, 12/30/18, (20, 16, 5, 6), UW 34-24

Five Passing TDs-Game By Hurricane: Stephen Morris vs. NC State, 9/29/12, (14, 24, 76, 13, 62), UM 44-37

By Opponent: Sam Bradford, Oklahoma, 9/8/07, (23, 24, 6, 30, 9), OU 51-13

Three Receiving TDs-Game By Hurricane: Leonard Hankerson at Clemson, 10/2/10, (22, 65, 7), UM 30-21

By Opponent: Malcolm Kelly, Oklahoma, 9/8/07, (23, 24, 30), OU 51-13

| Date | Opponent | | Score | Overall | Conference | Time | Attend |
|---------------|-------------------|---|-------|---------|------------|------|--------|
| Aug 24, 2019 | vs #8 Florida | L | 20-24 | 0-1 | 0-0 | 3:37 | 66543 |
| *Sep 07, 2019 | at North Carolina | L | 25-28 | 0-2 | 0-1 | 3:18 | 50500 |
| Sep 14, 2019 | BETHUNE-COOKMAN | W | 63-0 | 1-2 | 0-1 | 3:16 | 52036 |

| Team Statistics | UM | OPP |
|-------------------------------------|----------------|---------------|
| SCORING | 108 | 52 |
| Points Per Game | 36.0 | 17.3 |
| Points Off Turnovers | 10 | 7 |
| FIRST DOWNS | 73 | 43 |
| Rushing | 24 | 13 |
| Passing | 43 | 25 |
| Penalty | 6 | 5 |
| RUSHING YARDAGE | 523 | 208 |
| Yards gained rushing | 617 | 315 |
| Yards lost rushing | 94 | 107 |
| Rushing Attempts | 110 | 89 |
| Average Per Rush | 4.8 | 2.3 |
| Average Per Game | 174.3 | 69.3 |
| TDs Rushing | 7 | 2 |
| PASSING YARDAGE | 856 | 622 |
| Comp-Att-Int | 75-103-0 | 45-75-2 |
| Average Per Pass | 8.3 | 8.3 |
| Average Per Catch | 11.4 | 13.8 |
| Average Per Game | 285.3 | 207.3 |
| TDs Passing | 7 | 4 |
| TOTAL OFFENSE | 1379 | 830 |
| Total Plays | 213 | 164 |
| Average Per Play | 6.5 | 5.1 |
| Average Per Game | 459.7 | 276.7 |
| KICK RETURNS: #-Yards | 3-84 | 8-147 |
| PUNT RETURNS: #-Yards | 4-3 | 4-19 |
| INT RETURNS: #-Yards | 2-41 | 0-0 |
| KICK RETURN AVERAGE | 28.0 | 18.4 |
| PUNT RETURN AVERAGE | 0.8 | 4.8 |
| INT RETURN AVERAGE | 20.5 | 0.0 |
| FUMBLES-LOST | 5-1 | 4-3 19-170 |
| PENALTIES-Yards Average Per Game | 26-220 73.3 | 56.7 |
| PUNTS-Yards | 9-392 | 18-621 |
| Average Per Punt | 43.6 | 34.5 |
| Net punt average | 41.4 | 34.3 |
| KICKOFFS-Yards | 21-1342 | 12-769 |
| Average Per Kick | 63.9 | 64.1 |
| Net kick average | 41.4 | 38.3 |
| TIME OF POSSESSION/Game | 35:44 | 24:16 |
| 3RD-DOWN Conversions | 9/33 | 7/35 |
| 3rd-Down Pct | 27% | 20% |
| 4TH-DOWN Conversions | 1/5 | 5/5 |
| 4th-Down Pct | 20% | 100% |
| SACKS BY-Yards | 7-43 | 14-80 |
| MISC YARDS | , 13 | 0 |
| TOUCHDOWNS SCORED | 14 | 6 |
| FIELD GOALS-ATTEMPTS | 4-8 | 3-4 |
| ON-SIDE KICKS | 0-0 | 0-0 |
| RED-ZONE SCORES | (12-17) 71% | (7-9) 78% |
| RED-ZONE TOUCHDOWNS | (10-17) 59% | (4-9) 44% |
| PAT-ATTEMPTS | (12-13) 92% | (5-5) 100% |
| ATTENDANCE | 104072 | 101000 |
| Games/Avg Per Game | 2/52036 | 2/50500 |
| Neutral Site Games | =, ===== | 2/66543 |

| Score by Quarters | 1st | 2nd | 3rd | 4th | ОТ | Total |
|-------------------|-----|-----|-----|-----|----|--------------|
| Miami (FL) | 13 | 41 | 20 | 34 | 0 | 108 |
| Opponents | 24 | 0 | 13 | 15 | 0 | 52 |

| * Sep 07, 2019 at Nor | Florida rth Carolina | Score L 20-24 L 25-28 W 63-0 | Att. 66543 50500 52036 | Record: All games Conference Non-Conference | Overall 1-2 0-1 1-1 | Home 1-0 0-0 1-0 | Away 0-1 0-1 0-0 | Neutral 0-1 0-0 0-1 |
|--|--|--|---|---|---|---|--|---|
| Rushing DeeJay Dallas Cam'Ron Harris Dee Wiggins Robert Burns Jeff Thomas Mark Pope Jimmy Murphy K.J. Osborn Jeremiah Payton Bubba Baxa Tate Martell Total Opponents | 1 1 7 0 | 9 8.4 4 5 5 4.0 2 2 5 6.4 0 3 2 6.4 0 7 9.0 0 1 7 4.2 1 7 3.5 0 7 7.0 0 4 4.0 0 2 2 1.0 0 3 4.8 7 5 | lg avg/g 51 103.0 20 35.0 33 16.5 9.0 21 6.7 7 5.7 5 2.3 7 7.0 4 1.3 3 1.0 51 174.3 22 69.3 | Team Statistics FIRST DOWNS Rushing Passing Penalty RUSHING YARDAGE Rushing Attempts Average Per Rush Average Per Game TDs Rushing PASSING YARDAGE Comp-Att-Int Average Per Pass Average Per Catch Average Per Game | | 75-1 | UM 73 24 43 6 523 110 4.8 74.3 7 856 03-0 8.3 11.4 85.3 | OPP 43 13 25 5 208 89 2.3 69.3 2 622 45-75-2 8.3 13.8 207.3 |
| Passing Jarren Williams N'Kosi Perry Total Opponents Receiving K.J. Osborn Brevin Jordan Jeff Thomas Michael Harley Mark Pope Brian Hightower DeeJay Dallas | 1 169.36 7-10-0 3 165.05 75-103-0 3 141.93 45-75-2 6 gp no. yds avg to 3 15 175 11.7 3 13 163 12.5 3 12 103 8.6 3 9 140 15.6 3 5 104 20.8 3 5 51 10.2 | pct yds td 73.1 777 6 70.0 79 1 72.8 856 7 60.0 622 4 d lg avg/g 2 29 58.3 1 25 54.3 0 18 34.3 1 38 46.7 0 54 34.7 0 54 34.7 0 54 0 12.3 | 5 54 259.0 23 79.0 54 285.3 | TDS Passing TOTAL OFFENSE Average Per Play Average Per Game KICK RETURNS: #-Y PUNT RETURNS: #-Y INT RETURNS: #-Y FUMBLES-LOST PENALTIES-Yards PUNTS-AVG TIME OF POSSESSI 3RD-DOWN Convers 4TH-DOWN Convers | Yards rds ON/Game ions | 26 9- 3 | 7 7 1379 6.5 59.7 3-84 4-3 2-41 5-1 -220 43.6 5:44 9/33 1/5 | 830 5.1 276.7 8-147 4-19 0-0 4-3 19-170 18-34.5 24:16 7/35 5/5 |
| Cam'Ron Harris Dee Wiggins Larry Hodges Jeremiah Payton Will Mallory Michael Irvin II Total Opponents Field Goals Bubba Baxa | 3 4 21 5.2 2 2 17 8.5 2 2 3 1.5 1 1 23 23.0 3 1 11 11.0 3 1 8 8.0 3 75 856 11.4 | 0 14 7.0 0 14 8.5 2 2 1.5 0 23 23.0 1 11 3.7 7 54 285.3 4 66 207.3 30.39 40.49 1-2 1-2 | 50-99 lg blk 1-1 50 0 | Interceptions Romeo Finley Amari Carter Punting Louis Hedley Punt Returns Jeff Thomas K.J. Osborn Total Opponents | 1 1 no. yds 9 392 | 19 19.0 22 22.0 s avg lg 2 43.6 51 yds avg 1 -1 -0.3 4 4.0 3 0.8 | d g 0 19 0 22 tb fc i20 0 3 3 3 3 3 4 g 0 1 0 4 0 4 0 0 8 | |
| Scoring DeeJay Dallas Bubba Baxa Larry Hodges K.J. Osborn Cam'Ron Harris Jimmy Murphy Will Mallory Brevin Jordan Michael Harley Camden Price Total Opponents | td fg kick rush 4 4-8 10-11 | | xp saf pts 24 22 12 12 6 6 6 6 6 2 108 52 | All Purpose Dee.Jay Dallas Jeff Thomas Total Opponents All Purpose Dee.Jay Dallas Jeff Thomas K.J. Osborn Brevin Jordan Michael Harley Total Opponents 33 | 3 8 8 309 309 27 10 10 10 10 10 10 10 10 10 10 10 10 10 | 84 28.0 84 28.0 147 18.4 cv pr 18.7 37 0 03 -1 8 75 4 63 0 40 0 | 0 0 1 4 0 2 0 0 0 0 0 0 4 41 1 | otal avg/g 346 115.3 213 71.0 186 62.0 163 54.3 140 46.7 507 502.3 996 332.0 |
| Score by Quarters Miami (FL) Opponents | 1st 2nd 3rd 4th 13 41 20 34 24 0 13 15 | 0 108 0 52 | 3 | Total Offense Jarren Williams DeeJay Dallas Cam'Ron Harris N'Kosi Perry Dee Wiggins Total Opponents | 3 2 1 2 3 2 3 16 | 18 -40 37 309 26 105 11 0 1 33 13 523 64 208 | 622 830 | 7 245.7 9 103.0 5 35.0 9 79.0 3 16.5 9 459.7 0 276.7 |
| ## Defensive Leaders 26 Gurvan Hall, Jr. 56 Michael Pinckney 5Q Shaq Quarterman 20 Rob Knowles 7B Al Blades, Jr. Total | gp ua 3 9 3 8 3 8 3 4 3 4 3 4 | Tackles a tot 9 18 6 14 4 12 6 10 6 10 76 163 | | Sacks Pass defer 10-yds int-yds br 1.0-7 1.0-7 1.0-7 1.0-7 2-41 | nse up qbh . 1 . 1 1 2 | Fumbles rcv-yds 1-0 1-0 | | kd ck saf |

| DeeJay Dallas 3 37 316 7 309 8.4 4 51 103.0 Cam'Ron Harris 3 26 113 8 105 4.0 2 20 35.0 Dee Wiggins 2 1 33 0 33 33.0 0 33 16.5 Robert Burns 3 5 32 0 32 6.4 0 9 10.7 Jeff Thomas 3 3 27 0 27 9.0 0 16 9.0 Mark Pope 3 2 21 1 20 10.0 0 21 6.7 Jimmy Murphy 3 4 17 0 17 4.2 1 7 5.7 K.J. Osborn 3 2 7 0 7 7.0 0 7 7.0 Bubba Baxa 3 1 4 0 4 4.0 0 4 1.3 Tate Martell 2 2 3 1 2 1.0 0 3 </th <th>Rushing</th> <th>gp</th> <th>att</th> <th>gain</th> <th>loss</th> <th>net</th> <th>avg</th> <th>td</th> <th>lg</th> <th>avg</th> <th><u>/g</u></th> | Rushing | gp | att | gain | loss | net | avg | td | lg | avg | <u>/g</u> |
|---|-----------------|----|--------|------|--------|-----|------|-----|-----|-----|-----------|
| Dee Wiggins 2 1 33 0 33 33.0 0 33 16.5 Robert Burns 3 5 32 0 32 6.4 0 9 10.7 Jeff Thomas 3 3 27 0 27 9.0 0 16 9.0 Mark Pope 3 2 21 1 20 10.0 0 21 6.7 Jimmy Murphy 3 4 17 0 17 4.2 1 7 5.7 K.J. Osborn 3 2 7 0 7 7.0 0 7 7.0 Bubba Baxa 3 1 4 0 4 4.0 0 4 1.3 | DeeJay Dallas | | | 316 | 7 | 309 | 8.4 | | 51 | 103 | .0 |
| Robert Burns 3 5 32 0 32 6.4 0 9 10.7 Jeff Thomas 3 3 27 0 27 9.0 0 16 9.0 Mark Pope 3 2 21 1 20 10.0 0 21 6.7 Jimmy Murphy 3 4 17 0 17 4.2 1 7 5.7 K.J. Osborn 3 2 7 0 7 3.5 0 5 2.3 Jeremiah Payton 1 1 7 0 7 7.0 0 7 7.0 Bubba Baxa 3 1 4 0 4 4.0 0 4 1.3 | Cam'Ron Harris | | 26 | 113 | 8 | | | | | | |
| Jeff Thomas 3 3 27 0 27 9.0 0 16 9.0 Mark Pope 3 2 21 1 20 10.0 0 21 6.7 Jimmy Murphy 3 4 17 0 17 4.2 1 7 5.7 K.J. Osborn 3 2 7 0 7 3.5 0 5 2.3 Jeremiah Payton 1 1 7 0 7 7.0 0 7 7.0 Bubba Baxa 3 1 4 0 4 4.0 0 4 1.3 | Dee Wiggins | 2 | | 33 | 0 | 33 | 33.0 | 0 | 33 | | |
| Mark Pope 3 2 21 1 20 10.0 0 21 6.7 Jimmy Murphy 3 4 17 0 17 4.2 1 7 5.7 K.J. Osborn 3 2 7 0 7 3.5 0 5 2.3 Jeremiah Payton 1 1 7 0 7 7.0 0 7 7.0 Bubba Baxa 3 1 4 0 4 4.0 0 4 1.3 | Robert Burns | | | | | | | | | | |
| Jimmy Murphy 3 4 17 0 17 4.2 1 7 5.7 K.J. Osborn 3 2 7 0 7 3.5 0 5 2.3 Jeremiah Payton 1 1 7 0 7 7.0 0 7 7.0 Bubba Baxa 3 1 4 0 4 4.0 0 4 1.3 | Jeff Thomas | | | 27 | 0 | 27 | 9.0 | 0 | 16 | 9 | .0 |
| K.J. Osborn 3 2 7 0 7 3.5 0 5 2.3 Jeremiah Payton 1 1 7 0 7 7.0 0 7 7.0 Bubba Baxa 3 1 4 0 4 4.0 0 4 1.3 | Mark Pope | | | 21 | | 20 | 10.0 | 0 | | | |
| Jeremiah Payton 1 1 7 0 7 7.0 0 7 7.0 Bubba Baxa 3 1 4 0 4 4.0 0 4 1.3 | Jimmy Murphy | | | 17 | 0 | 17 | | | 7 | 5 | .7 |
| Bubba Baxa 3 1 4 0 4 4.0 0 4 1.3 | | | | | 0 | | 3.5 | 0 | | 2 | .3 |
| | Jeremiah Payton | | 1 | 7 | 0 | 7 | 7.0 | 0 | 7 | 7 | .0 |
| Tate Martell 2 2 3 1 2 1.0 0 3 1.0 | Bubba Baxa | | | | 0 | | 4.0 | 0 | | 1 | .3 |
| | Tate Martell | | | 3 | | 2 | | | | | |
| N'Kosi Perry 1 1 0 0 0 0.0 0 0.0 | N'Kosi Perry | | | 0 | 0 | - | | | | 0 | .0 |
| Jarren Williams 3 25 37 77 -40 -1.6 0 18 -13.3 | Jarren Williams | | | 37 | 77 | | | | | -13 | .3 |
| Total 0 110 617 94 523 4.8 7 51 0.0 | Total | 0 | | 617 | | | | | | 0 | .0 |
| Opponents 0 89 315 107 208 2.3 2 22 0.0 | Opponents | 0 | 89 | 315 | 107 | 208 | 2.3 | 2 | 22 | 0 | .0 |
| | | | | | | | | | | | |
| Passing gp effic comp-att-int pct yds td lg avg/g | | | | | | | | | | | |
| Jarren Williams 3 164.59 68-93-0 73.1 777 6 54 259.0 | | | | | | | | | | | |
| N'Kosi Perry 1 169.36 7-10-0 70.0 79 1 23 79.0 | | | | | | | | | | | |
| Total 0 165.05 75-103-0 72.8 856 7 54 0.0 | | - | | | | | | | | | |
| Opponents 0 141.93 45-75-2 60.0 622 4 66 0.0 | Opponents | 0 | 141.93 | 3 45 | 5-75-2 | 60 | .0 | 622 | 4 | 66 | 0.0 |
| Receiving gp no. yds avg td lg avg/g | Receiving | gp | no. | yds | avg | td | lg | avg | ı/g | | |
| K.J. Osborn 3 15 175 11.7 2 29 58.3 | K.J. Osborn | 3 | 15 | | 11.7 | 2 | 29 | | | | |
| Brevin Jordan 3 13 163 12.5 1 25 54.3 | Brevin Jordan | 3 | 13 | 163 | 12.5 | 1 | 25 | 54 | .3 | | |
| Jeff Thomas 3 12 103 8.6 0 18 34.3 | Jeff Thomas | | 12 | 103 | 8.6 | 0 | 18 | 34 | .3 | | |
| Michael Harley 3 9 140 15.6 1 38 46.7 | Michael Harley | | 9 | 140 | 15.6 | 1 | 38 | 46 | 5.7 | | |
| Mark Pope 3 5 104 20.8 0 54 34.7 | Mark Pope | | 5 | 104 | 20.8 | 0 | 54 | 34 | .7 | | |
| Brian Hightower 3 5 51 10.2 0 16 17.0 | Brian Hightower | | 5 | 51 | 10.2 | 0 | 16 | 17 | .0 | | |
| DeeJay Dallas 3 5 37 7.4 0 40 12.3 | DeeJay Dallas | | 5 | 37 | 7.4 | 0 | 40 | 12 | 3 | | |
| Cam'Ron Harris 3 4 21 5.2 0 14 7.0 | Cam'Ron Harris | | 4 | 21 | 5.2 | 0 | 14 | - 7 | .0 | | |
| Dee Wiggins 2 2 17 8.5 0 14 8.5 | Dee Wiggins | 2 | 2 | 17 | 8.5 | 0 | 14 | . 8 | .5 | | |
| Larry Hodges 2 2 3 1.5 2 2 1.5 | | 2 | 2 | 3 | 1.5 | 2 | 2 | 1 | .5 | | |
| Jeremiah Payton 1 1 23 23.0 0 23 23.0 | Jeremiah Payton | 1 | 1 | 23 | 23.0 | 0 | 23 | 23 | .0 | | |
| Will Mallory 3 1 11 11.0 1 11 3.7 | Will Mallory | 3 | 1 | 11 | 11.0 | 1 | 11 | 3 | .7 | | |
| Michael Irvin II 3 1 8 8.0 0 8 2.7 | _ | | 1 | 8 | 8.0 | 0 | 8 | 2 | 7 | | |
| Total 0 75 856 11.4 7 54 0.0 | Total | 0 | 75 | 856 | 11.4 | 7 | 54 | 0 | 0.0 | | |
| Opponents 0 45 622 13.8 4 66 0.0 | Opponents | 0 | 45 | 622 | 13.8 | 4 | 66 | 0 | 0.0 | | |

| Punt Returns | no. | yds | avg | td | lg |
|----------------|-----|-----|------|----|----|
| Jeff Thomas | 3 | -1 | -0.3 | 0 | 1 |
| K.J. Osborn | 1 | 4 | 4.0 | 0 | 4 |
| Total | 4 | 3 | 8.0 | 0 | 4 |
| Opponents | 4 | 19 | 4.8 | 0 | 8 |
| | | | | | |
| Interceptions | no. | yds | avg | td | lg |
| Amari Carter | 1 | 22 | 22.0 | 0 | 22 |
| Romeo Finley | 1 | 19 | 19.0 | 0 | 19 |
| Total | 2 | 41 | 20.5 | 0 | 22 |
| Opponents | 0 | 0 | 0.0 | 0 | 0 |
| | | | | | |
| Kick Returns | no. | yds | avg | td | lg |
| Jeff Thomas | 3 | 84 | 28.0 | 0 | 37 |
| Total | 3 | 84 | 28.0 | 0 | 37 |
| Opponents | 8 | 147 | 18.4 | 0 | 43 |
| | | | | | |
| Fumble Returns | no. | yds | avg | td | lg |
| Total | 0 | 0 | 0.0 | 0 | 0 |
| Opponents | 0 | 0 | 0.0 | 0 | 0 |

| | | | | PAT | | | | |
|-----------------|----|-----|-------|------|----------|-------|-----|-----|
| Scoring | td | fg | kick | rush | rcv pass | dxp : | saf | pts |
| DeeJay Dallas | 4 | - | - | - | | - | - | 24 |
| Bubba Baxa | - | 4-8 | 10-11 | - | | - | - | 22 |
| K.J. Osborn | 2 | - | - | - | | - | - | 12 |
| Cam'Ron Harris | 2 | - | - | - | | - | - | 12 |
| Larry Hodges | 2 | - | - | - | | - | - | 12 |
| Brevin Jordan | 1 | - | - | - | | - | - | 6 |
| Michael Harley | 1 | - | - | - | | - | - | 6 |
| Will Mallory | 1 | - | - | - | | - | - | 6 |
| Jimmy Murphy | 1 | - | - | - | | - | - | 6 |
| Camden Price | - | - | 2-2 | - | | - | - | 2 |
| Jarren Williams | - | - | - | - | - 0-1 | - | - | 0 |
| Total | 14 | 4-8 | 12-13 | - | - 0-1 | - | - | 108 |
| Opponents | 6 | 3-4 | 5-5 | 1-1 | | - | - | 52 |

| Total Offense | g | plays | rush | pass | total | avg/g |
|-----------------|---|-------|------|------|-------|-------|
| Jarren Williams | 3 | 118 | -40 | 777 | 737 | 245.7 |
| DeeJay Dallas | 3 | 37 | 309 | 0 | 309 | 103.0 |
| Cam'Ron Harris | 3 | 26 | 105 | 0 | 105 | 35.0 |
| N'Kosi Perry | 1 | 11 | 0 | 79 | 79 | 79.0 |
| Dee Wiggins | 2 | 1 | 33 | 0 | 33 | 16.5 |
| Robert Burns | 3 | 5 | 32 | 0 | 32 | 10.7 |
| Jeff Thomas | 3 | 3 | 27 | 0 | 27 | 9.0 |
| Mark Pope | 3 | 2 | 20 | 0 | 20 | 6.7 |
| Jimmy Murphy | 3 | 4 | 17 | 0 | 17 | 5.7 |
| K.J. Osborn | 3 | 2 | 7 | 0 | 7 | 2.3 |
| Jeremiah Payton | 1 | 1 | 7 | 0 | 7 | 7.0 |
| Bubba Baxa | 3 | 1 | 4 | 0 | 4 | 1.3 |
| Tate Martell | 2 | 2 | 2 | 0 | 2 | 1.0 |
| Total | 0 | 213 | 523 | 856 | 1379 | 0.0 |
| Opponents | 0 | 164 | 208 | 622 | 830 | 0.0 |

| Field Goals | fg | pct. 01-19 | 20-29 | 30-39 | 40-49 | 50-99 | Ig | blk |
|-----------------|---------|------------|-------|--------|--------|-------|----|-----|
| Bubba Baxa | 4-8 | 50.0 0-0 | 1-3 | 1-2 | 1-2 | 1-1 | 50 | 0 |
| | | | | | | | | |
| FG Sequence | Miami | (FL) | nents | | | | | |
| Florida | (36),(4 | 2),27 | | (27) | | | | |
| North Carolina | (50),26 | 5,(21),49 | | (37),(| 40),49 | | | |
| Bethune-Cookman | 30 | , , | | - | , | | | |
| | | | | | | | | |

| Punting | no. | yds | avg | lg | tb | fc | 20 50- | + blk |
|--------------|-----|------|------|----|----|------|--------|-------|
| Louis Hedley | 9 | 392 | 43.6 | 51 | 0 | 3 | 3 ′ | 1 0 |
| Total | 9 | 392 | 43.6 | 51 | 0 | 3 | 3 ′ | 1 0 |
| Opponents | 18 | 621 | 34.5 | 50 | 0 | 3 | 4 ′ | 1 0 |
| | | | | | | | | |
| Kickoffs | no. | yds | avg | tb | ob | retn | net | ydln |
| Bubba Baxa | 21 | 1342 | 63.9 | 13 | 0 | | | |
| Total | 21 | 1342 | 63.9 | 13 | 0 | 18.4 | 41.4 | 23 |
| Opponents | 12 | 769 | 64.1 | 9 | 0 | 28.0 | 38.3 | 26 |

Numbers in (parentheses) indicate field goal was made.

| All Purpose | g | rush | rcv | pr | kr | ir | total | avg/g |
|------------------|---|------|-----|----|-----|----|-------|-------|
| DeeJay Dallas | 3 | 309 | 37 | 0 | 0 | 0 | 346 | 115.3 |
| Jeff Thomas | 3 | 27 | 103 | -1 | 84 | 0 | 213 | 71.0 |
| K.J. Osborn | 3 | 7 | 175 | 4 | 0 | 0 | 186 | 62.0 |
| Brevin Jordan | 3 | 0 | 163 | 0 | 0 | 0 | 163 | 54.3 |
| Michael Harley | 3 | 0 | 140 | 0 | 0 | 0 | 140 | 46.7 |
| Cam'Ron Harris | 3 | 105 | 21 | 0 | 0 | 0 | 126 | 42.0 |
| Mark Pope | 3 | 20 | 104 | 0 | 0 | 0 | 124 | 41.3 |
| Brian Hightower | 3 | 0 | 51 | 0 | 0 | 0 | 51 | 17.0 |
| Dee Wiggins | 2 | 33 | 17 | 0 | 0 | 0 | 50 | 25.0 |
| Robert Burns | 3 | 32 | 0 | 0 | 0 | 0 | 32 | 10.7 |
| Jeremiah Payton | 1 | 7 | 23 | 0 | 0 | 0 | 30 | 30.0 |
| Amari Carter | 3 | 0 | 0 | 0 | 0 | 22 | 22 | 7.3 |
| Romeo Finley | 3 | 0 | 0 | 0 | 0 | 19 | 19 | 6.3 |
| Jimmy Murphy | 3 | 17 | 0 | 0 | 0 | 0 | 17 | 5.7 |
| Will Mallory | 3 | 0 | 11 | 0 | 0 | 0 | 11 | 3.7 |
| Michael Irvin II | 3 | 0 | 8 | 0 | 0 | 0 | 8 | 2.7 |
| Bubba Baxa | 3 | 4 | 0 | 0 | 0 | 0 | 4 | 1.3 |
| Larry Hodges | 2 | 0 | 3 | 0 | 0 | 0 | 3 | 1.5 |
| Tate Martell | 2 | 2 | 0 | 0 | 0 | 0 | 2 | 1.0 |
| Jarren Williams | 3 | -40 | 0 | 0 | 0 | 0 | -40 | -13.3 |
| Total | 0 | 523 | 856 | 3 | 84 | 41 | 1507 | 0.0 |
| Opponents | 0 | 208 | 622 | 19 | 147 | 0 | 996 | 0.0 |

| | | | | Та | ckles | | Sacks | Pass o | defens | e ˌ | Fumbles | | blkd | |
|----|---------------------|----|-----|----|-------|---------|--------|---------|--------|-----|---------|----|------|-----|
| # | Defensive Leaders | gр | ua | a | tot | tfl/yds | no-yds | int-yds | brup | qbh | rcv-yds | ff | kick | saf |
| 26 | Gurvan Hall, Jr. | 3 | 9 | 9 | 18 | 2.0-8 | 1.0-7 | | | 1 | | | | |
| 56 | Michael Pinckney | 3 | 8 | 6 | 14 | 1.5-8 | 1.0-7 | | | 1 | | | | |
| 5Q | Shaq Quarterman | 3 | 8 | 4 | 12 | 2.0-8 | 1.0-7 | | 1 | 2 | 1-0 | | | |
| 7B | Al Blades, Jr. | 3 | 4 | 6 | 10 | | | | | | | | | |
| 71 | Scott Patchan | 3 | 6 | 4 | 10 | 1.5-4 | 1.0-3 | | | 2 | 1-0 | | | |
| 20 | Rob Knowles | 3 | 4 | 6 | 10 | 0.5-1 | | | | | 1-0 | | | |
| 30 | Romeo Finley | 3 | 8 | 1 | 9 | 3.0-9 | | 1-19 | 1 | | | | | |
| 97 | Jonathan Garvin | 3 | 3 | 6 | 9 | 1.0-2 | | | | 2 | | | | |
| 5C | Amari Carter | 3 | 4 | 4 | 8 | | | 1-22 | | | | | | |
| 2B | Trajan Bandy | 3 | 6 | 2 | 8 | 1.0-6 | 1.0-6 | | 3 | | | 1 | | |
| 6B | Sam Brooks, Jr. | 1 | 4 | 1 | 5 | 1.0-3 | 1.0-3 | | | | | | | |
| 5R | Greg Rousseau | 3 | 4 | 1 | 5 | 3.5-15 | 2.0-13 | | | | | | | |
| 93 | Pat Bethel | 3 | 4 | 1 | 5 | 2.5-8 | | | | | | | | |
| 29 | Jimmy Murphy | 3 | 1 | 3 | 4 | | | | | | | | | |
| 3F | Gilbert Frierson | 3 | 2 | 2 | 4 | 1.0-3 | | | 1 | | | | | |
| 81 | DJ Ivey | 2 | 3 | 1 | 4 | 1.0-5 | | | | | | | | |
| 3M | Zach McCloud | 3 | 2 | 2 | 4 | | | | | | | | | |
| 94 | Trevon Hill | 3 | 1 | 2 | 3 | 1.0-3 | | | | 1 | | | | |
| 99 | Chigozie Nnoruka | 3 | | 3 | 3 | | | | | | | | | |
| 91 | Jordan Miller | 3 | | 3 | 3 | 0.5-2 | | | | | | | | |
| 92 | Jason Blissett, Jr. | 1 | 1 | 1 | 2 | 1.0-1 | | | | | | | | |
| 4S | Keontra Smith | 1 | | 2 | 2 | | | | | | | | | |
| 12 | Jeremiah Payton | 1 | | 2 | 2 | | | | | | | | | |
| 1D | Darian Stephenson | 1 | | 2 | 2 | | | | | | | | | |
| 4R | Ryan Ragone | 1 | 1 | 1 | 2 | | | | | | | | | |
| 41 | Michael Parrott | 1 | 1 | | 1 | | | | | | | | | |
| 44 | Realus George, Jr. | 3 | 1 | | 1 | | | | | | | | | |
| 24 | Christian Williams | 3 | | 1 | 1 | | | | 1 | | | | | |
| 3C | Te'Cory Couch | 3 | 1 | | 1 | | | | | | | | | |
| 2H | Jahfari Harvey | 3 | 1 | | 1 | | | | | | | | | |
| | Total | 0 | 87 | 76 | 163 | 24-86 | 7-43 | 2-41 | 7 | 9 | 3-0 | 1 | | |
| | Opponents | 0 | 125 | 96 | 221 | 27-101 | 14-80 | | 10 | 12 | 1-0 | 3 | 1 | |

| #15 Williams, J. | Comp | Att | Int | Pct | Yards | TD L | .ong | Sacked | Effic |
|------------------|------|-----|-----|------|-------|------|------|--------|--------|
| Florida | 19 | 30 | 0 | 63.3 | 214 | 1 | 40 | 10-60 | 134.25 |
| North Carolina | 30 | 39 | 0 | 76.9 | 309 | 2 | 38 | 4-20 | 160.40 |
| Bethune-Cookman | 19 | 24 | 0 | 79.2 | 254 | 3 | 54 | 0-0 | 209.32 |
| TOTALS | 68 | 93 | 0 | 73.1 | 777 | 6 | 54 | 14-80 | 164.59 |
| | | | | | | | | | |
| #5 Perry, N. | Comp | Att | Int | Pct | Yards | TD L | .ong | Sacked | Effic |
| Bethune-Cookman | 7 | 10 | 0 | 70.0 | 79 | 1 | 23 | 0-0 | 169.36 |
| TOTALS | 7 | 10 | 0 | 70.0 | 79 | 1 | 23 | 0-0 | 169.36 |

| RUSHING | No-Yds/TD | UF | NC | BCU |
|---|--|--|--|--|
| Dallas, D. | 37-309/4 | 11-94/1 | 14-107/0 | 12-108/3 |
| Harris, C. | 26-105/2 | 6-15/0 | 10-60/1 | 10-30/1 |
| Wiggins, D. | 1-33/0 | DNP | - | 1-33/0 |
| Burns, R. | 5-32/0 | - | - | 5-32/0 |
| Thomas, J. | 3-27/0 | 1-16/0 | 1-5/0 | 1-6/0 |
| Pope, M. | 2-20/0 | - | 11/0 | 1-21/0 |
| Murphy, J. | 4-17/1 | - | - | 4-17/1 |
| Osborn, K. | 2-7/0 | 1-2/0 | 1-5/0 | - |
| Payton, J. | 1-7/0 | DNP | DNP | 1-7/0 |
| Baxa, B. | 1-4/0 | 1-4/0 | - | - |
| Martell, T. | 2-2/0 | 11/0 | DNP | 1-3/0 |
| Perry, N. | 1-0/0 | DNP | DNP | 1-0/0 |
| Williams, J. | 2540/0 | 1543/0 | 10-3/0 | - |
| | | | | |
| RECEIVING | No-Yds/TD | UF | NC | BCU |
| RECEIVING Osborn, K. | No-Yds/TD 15-175/2 | | | BCU 4-58/1 |
| Osborn, K. | 15-175/2 | 4-41/0 | 7-76/1 | 4-58/1 |
| Osborn, K. Jordan, B. | | | | |
| Osborn, K. | 15-175/2 13-163/1 | 4-41/0 5-88/1 | 7-76/1 6-73/0 | 4-58/1 2-2/0 |
| Osborn, K. Jordan, B. Harley, M. | 15-175/2 13-163/1 9-140/1 | 4-41/0 5-88/1 1-12/0 | 7-76/1 6-73/0 5-79/0 | 4-58/1 2-2/0 3-49/1 |
| Osborn, K. Jordan, B. Harley, M. Pope, M. Thomas, J. | 15-175/2 13-163/1 9-140/1 5-104/0 | 4-41/0 5-88/1 1-12/0 1-4/0 | 7-76/1 6-73/0 5-79/0 1-8/0 | 4-58/1 2-2/0 3-49/1 3-92/0 |
| Osborn, K. Jordan, B. Harley, M. Pope, M. | 15-175/2 13-163/1 9-140/1 5-104/0 12-103/0 | 4-41/0 5-88/1 1-12/0 1-4/0 | 7-76/1 6-73/0 5-79/0 1-8/0 | 4-58/1 2-2/0 3-49/1 3-92/0 3-24/0 |
| Osborn, K. Jordan, B. Harley, M. Pope, M. Thomas, J. Hightower, B. | 15-175/2 13-163/1 9-140/1 5-104/0 12-103/0 5-51/0 | 4-41/0 5-88/1 1-12/0 1-4/0 2-28/0 | 7-76/1 6-73/0 5-79/0 1-8/0 7-51/0 | 4-58/1 2-2/0 3-49/1 3-92/0 3-24/0 |
| Osborn, K. Jordan, B. Harley, M. Pope, M. Thomas, J. Hightower, B. Dallas, D. | 15-175/2 13-163/1 9-140/1 5-104/0 12-103/0 5-51/0 5-37/0 | 4-41/0 5-88/1 1-12/0 1-4/0 2-28/0 - 4-37/0 | 7-76/1 6-73/0 5-79/0 1-8/0 7-51/0 - 1-0/0 | 4-58/1 2-2/0 3-49/1 3-92/0 3-24/0 5-51/0 |
| Osborn, K. Jordan, B. Harley, M. Pope, M. Thomas, J. Hightower, B. Dallas, D. Payton, J. | 15-175/2 13-163/1 9-140/1 5-104/0 12-103/0 5-51/0 5-37/0 1-23/0 | 4-41/0 5-88/1 1-12/0 1-4/0 2-28/0 - 4-37/0 DNP | 7-76/1 6-73/0 5-79/0 1-8/0 7-51/0 - 1-0/0 DNP | 4-58/1 2-2/0 3-49/1 3-92/0 3-24/0 5-51/0 - 1-23/0 |
| Osborn, K. Jordan, B. Harley, M. Pope, M. Thomas, J. Hightower, B. Dallas, D. Payton, J. Harris, C. | 15-175/2 13-163/1 9-140/1 5-104/0 12-103/0 5-51/0 5-37/0 1-23/0 4-21/0 | 4-41/0 5-88/1 1-12/0 1-4/0 2-28/0 - 4-37/0 DNP 2-4/0 | 7-76/1 6-73/0 5-79/0 1-8/0 7-51/0 - 1-0/0 DNP | 4-58/1 2-2/0 3-49/1 3-92/0 3-24/0 5-51/0 - 1-23/0 2-17/0 |
| Osborn, K. Jordan, B. Harley, M. Pope, M. Thomas, J. Hightower, B. Dallas, D. Payton, J. Harris, C. Wiggins, D. | 15-175/2 13-163/1 9-140/1 5-104/0 12-103/0 5-51/0 5-37/0 1-23/0 4-21/0 2-17/0 | 4-41/0 5-88/1 1-12/0 1-4/0 2-28/0 - 4-37/0 DNP 2-4/0 | 7-76/1 6-73/0 5-79/0 1-8/0 7-51/0 - 1-0/0 DNP - 1-3/0 | 4-58/1 2-2/0 3-49/1 3-92/0 3-24/0 5-51/0 - 1-23/0 2-17/0 |

| Total Tackles | UA-A | Total | UF | NC | BCU |
|----------------|------|--------|-----|-----|-----|
| Hall, G. | 9-9 | 18 | 3-5 | 3-3 | 3-1 |
| Pinckney, M. | 8-6 | 14 | 0-3 | 5-3 | 3-0 |
| Quarterman, S. | 8-4 | 12 | 3-1 | 4-2 | 1-1 |
| Knowles, R. | 4-6 | 10 | 1-2 | 3-2 | 0-2 |
| Patchan, S. | 6-4 | 10 | 3-2 | 2-1 | 1-1 |
| Blades, A. | 4-6 | 10 | 3-1 | 1-1 | 0-4 |
| Garvin, J. | 3-6 | 9 | 2-2 | 0-3 | 1-1 |
| Finley, R. | 8-1 | 9 | 1-0 | 5-0 | 2-1 |
| Bandy, T. | 6-2 | 8 | 3-0 | 2-2 | 1-0 |
| Carter, A. | 4-4 | 8 | 3-4 | - | 1-0 |
| Rousseau, G. | 4-1 | 5 | 2-0 | 1-1 | 1-0 |
| Bethel, P. | 4-1 | 5 | 1-0 | 2-0 | 1-1 |
| Brooks, S. | 4-1 | 5 | DNP | DNP | 4-1 |
| Murphy, J. | 1-3 | 4 | 1-1 | 0-1 | 0-1 |
| Ivey, D. | 3-1 | 4 | DNP | 1-1 | 2-0 |
| McCloud, Z. | 2-2 | 4 | 2-0 | - | 0-2 |
| Frierson, G. | 2-2 | 4 | 1-1 | 1-1 | - |
| Nnoruka, C. | 0-3 | 3 | - | 0-2 | 0-1 |
| Hill, T. | 1-2 | 3 3 | 0-2 | 1-0 | - |
| Miller, J. | 0-3 | 3 | - | 0-3 | - |
| Blissett, J. | 1-1 | 2 | DNP | DNP | 1-1 |
| Smith, K. | 0-2 | 2 | DNP | DNP | 0-2 |
| Ragone, R. | 1-1 | 2 | DNP | DNP | 1-1 |
| Payton, J. | 0-2 | 2 | DNP | DNP | 0-2 |
| Stephenson, D. | 0-2 | 2 | DNP | DNP | 0-2 |
| Couch, T. | 1-0 | 1 | - | - | 1-0 |
| Williams, Ch. | 0-1 | 1 | - | - | 0-1 |
| Harvey, J. | 1-0 | 1 | - | _ | 1-0 |
| George, R. | 1-0 | 1 | 1-0 | - | - |
| Parrott, M. | 1-0 | 1 | DNP | DNP | 1-0 |

TEAM STATISTICS

| | | | Rushin | g | | Receivir | ng | | Pas | sing | | | Kic | k Reti | urns | | Pui | nt Reti | urns | | tot |
|----------|-------------------|-----|--------|------|-----|----------|-----|----|-------------|------|----|----|-----|--------|------|----|-----|---------|------|----|------|
| Date | Opponent | no. | yds | td l | no. | yds | td | lg | cmp-att-int | yds | td | lg | no. | yds | td | lg | no. | yds | td | lg | off |
| Aug 24 | vs Florida | 36 | 87 | 1 5 | 19 | 214 | 1 4 | 40 | 19-30-0 | 214 | 1 | 40 | 1 | 32 | 0 | 32 | 1 | -1 | 0 | 1 | 301 |
| Sep 07 | at North Carolina | 37 | 179 | 1 3 | 30 | 309 | 2 3 | 38 | 30-39-0 | 309 | 2 | 38 | 1 | 15 | 0 | 15 | 0 | 0 | 0 | 0 | 488 |
| Sep 14 | BETHUNE-COOKMAN | 37 | 257 | 5 5 | 26 | 333 | 4 : | 54 | 26-34-0 | 333 | 4 | 54 | 1 | 37 | 0 | 37 | 3 | 4 | 0 | 4 | 590 |
| | | 110 | 523 | 7 5 | 75 | 856 | 7 : | 54 | 75-103-0 | 856 | 7 | 54 | 3 | 84 | 0 | 37 | 4 | 3 | 0 | 4 | 1379 |
| Opponent | ts | 89 | 208 | 2 2 | 45 | 622 | 4 (| 66 | 45-75-2 | 622 | 4 | 66 | 8 | 147 | 0 | 43 | 4 | 19 | 0 | 8 | 830 |

Games: 3 • Avg/rush: 4.8 • Avg/catch: 11.4 • Pass effic: 165.05 • KR avg: 28.0 • PR avg: 0.8 • All purpose avg/game: 502.3 • Total offense avg/gm: 459.7

| | | | Та | ckles | | Sacks | Fun | nble | Pass [| Defens | е | blkd | PAT A | kttempt | s | | off | |
|--------|-------------------|-----|----|-------|----------|---------|-----|--------|---------|--------|------|------|-------|---------|-----|-----|-----|-----|
| Date | Opponent | ua | а | total | tfl-yds | no-yds | ff | fr-yds | int-yds | qbh | brup | kick | kick | rush | rcv | saf | t/o | pts |
| Aug 24 | vs Florida | 30 | 24 | 54 | 6.0-21 | 1.0-9 | 0 | 2-0 | 2-41 | 3 | 2 | 0 | 2-2 | 0 | 0 | 0 | 3 | 20 |
| Sep 07 | at North Carolina | 31 | 26 | 57 | 10.0-36 | 4.0-24 | 0 | 0-0 | 0-0 | 2 | 2 | 0 | 1-2 | 0 | 0 | 0 | 0 | 25 |
| Sep 14 | BETHUNE-COOKMAN | 26 | 26 | 52 | 8.0-29 | 2.0-13 | 1 | 1-0 | 0-0 | 4 | 3 | 0 | 9-9 | 0 | 0 | 0 | 7 | 63 |
| | | 87 | 76 | 163 | 24.0-86 | 8.0-46 | 1 | 3-0 | 2-41 | 9 | 7 | 0 | 12-13 | 0 | 0 | 0 | 10 | 108 |
| Oppone | ents | 125 | 96 | 221 | 27.0-101 | 14.0-80 | 3 | 1-0 | 0-0 | 12 | 10 | 1 | 5-5 | 1 | 0 | 0 | 7 | 52 |

| | | | | Pur | iting | | | | | Field | Goals | | Ki | ckoffs | | |
|--------------------------|-----|-----|------|------|-------|----|----|-----|-----|--------|-----------|-----|------|--------|----|----|
| Date Opponent | no. | yds | avg | long | blkd | tb | fc | 50+ | i20 | md-att | long blkd | no. | yds | avg | tb | ob |
| Aug 24 vs Florida | 4 | 170 | 42.5 | 49 | 0 | 0 | 0 | 0 | 0 | 2-3 | 42 0 | 5 | 315 | 63.0 | 3 | 0 |
| Sep 07 at North Carolina | 3 | 135 | 45.0 | 49 | 0 | 0 | 2 | 0 | 1 | 2-4 | 50 0 | 6 | 390 | 65.0 | 6 | 0 |
| Sep 14 BETHUNE-COOKMAN | 2 | 87 | 43.5 | 51 | 0 | 0 | 1 | 1 | 2 | 0-1 | 0 0 | 10 | 637 | 63.7 | 4 | 0 |
| | 9 | 392 | 43.6 | 51 | 0 | 0 | 3 | 1 | 3 | 4-8 | 50 0 | 21 | 1342 | 63.9 | 13 | 0 |
| Opponents | 18 | 621 | 34.5 | 50 | 0 | 0 | 3 | 1 | 4 | 3-4 | 40 0 | 12 | 769 | 64.1 | 9 | 0 |



OPPONENT STATISTICS

| | | | Rushin | g | | F | Receivir | ng | | Pas | sing | | | Kic | k Reti | ırns | | Pur | nt Retu | ırns | | tot |
|-----------|-------------------|-----|--------|----|----|-----|----------|----|----|-------------|------|----|----|-----|--------|------|----|-----|---------|------|----|------|
| Date | Opponent | no. | yds | td | lg | no. | yds | td | lg | cmp-att-int | yds | td | lg | no. | yds | td | lg | no. | yds | td | lg | off |
| Aug 24 | vs Florida | 28 | 50 | 1 | 15 | 17 | 254 | 2 | 66 | 17-27-2 | 254 | 2 | 66 | 2 | 44 | 0 | 23 | 3 | 19 | 0 | 8 | 304 |
| Sep 07 | at North Carolina | 36 | 97 | 1 | 22 | 17 | 292 | 2 | 62 | 17-25-0 | 292 | 2 | 62 | 0 | 0 | 0 | 0 | 1 | 0 | 0 | 0 | 389 |
| Sep 14 | BETHUNE-COOKMAN | 25 | 61 | 0 | 11 | 11 | 76 | 0 | 29 | 11-23-0 | 76 | 0 | 29 | 6 | 103 | 0 | 43 | 0 | 0 | 0 | 0 | 137 |
| | | 89 | 208 | 2 | 22 | 45 | 622 | 4 | 66 | 45-75-2 | 622 | 4 | 66 | 8 | 147 | 0 | 43 | 4 | 19 | 0 | 8 | 830 |
| Miami (FL | .) | 110 | 523 | 7 | 51 | 75 | 856 | 7 | 54 | 75-103-0 | 856 | 7 | 54 | 3 | 84 | 0 | 37 | 4 | 3 | 0 | 4 | 1379 |

Games: 3 • Avg/rush: 2.3 • Avg/catch: 13.8 • Pass effic: 141.93 • KR avg: 18.4 • PR avg: 4.8 • All purpose avg/game: 332.0 • Total offense avg/gm: 276.7

| | | | Ta | ckles | | Sacks | Fun | nble | Pass [| Defens | е | blkd | PAT A | Attempt | S | | off | |
|---------|-------------------|-----|----|-------|----------|---------|-----|--------|---------|--------|------|------|-------|---------|-----|-----|-----|-----|
| Date | Opponent | ua | а | total | tfl-yds | no-yds | ff | fr-yds | int-yds | qbh | brup | kick | kick | rush | rcv | saf | t/o | pts |
| Aug 24 | vs Florida | 41 | 28 | 69 | 16.0-71 | 10.0-60 | 2 | 1-0 | 0-0 | 5 | 4 | 0 | 3-3 | 0 | 0 | 0 | 7 | 24 |
| Sep 07 | at North Carolina | 45 | 34 | 79 | 8.0-25 | 4.0-20 | 1 | 0-0 | 0-0 | 7 | 3 | 1 | 2-2 | 1 | 0 | 0 | 0 | 28 |
| Sep 14 | BETHUNE-COOKMAN | 39 | 34 | 73 | 3.0-5 | 0.0-0 | 0 | 0-0 | 0-0 | 0 | 3 | 0 | 0-0 | 0 | 0 | 0 | 0 | 0 |
| | | 125 | 96 | 221 | 27.0-101 | 14.0-80 | 3 | 1-0 | 0-0 | 12 | 10 | 1 | 5-5 | 1 | 0 | 0 | 7 | 52 |
| Miami (| FL) | 87 | 76 | 163 | 24.0-86 | 8.0-46 | 1 | 3-0 | 2-41 | 9 | 7 | 0 | 12-13 | 0 | 0 | 0 | 10 | 108 |

| | | | | | Pun | iting | | | | | Field | Goals | | Ki | ckoffs | | |
|--------------------------|-------|----|-----|------|------|-------|----|----|-----|-----|--------|----------|-------|------|--------|----|----|
| Date Opponent | r | 0. | yds | avg | long | blkd | tb | fc | 50+ | i20 | md-att | long blk | d no. | yds | avg | tb | ob |
| Aug 24 vs Florida | | 3 | 134 | 44.7 | 50 | 0 | 0 | 1 | 1 | 3 | 1-1 | 27 | 5 | 322 | 64.4 | 4 | 0 |
| Sep 07 at North Carolina | | 4 | 110 | 27.5 | 35 | 0 | 0 | 2 | 0 | 1 | 2-3 | 40 (| 6 | 390 | 65.0 | 5 | 0 |
| Sep 14 BETHUNE-COOKMA | 1 . | 11 | 377 | 34.3 | 47 | 0 | 0 | 0 | 0 | 0 | 0-0 | 0 | 1 | 57 | 57.0 | 0 | 0 |
| | _ · | 18 | 621 | 34.5 | 50 | 0 | 0 | 3 | 1 | 4 | 3-4 | 40 (| 12 | 769 | 64.1 | 9 | 0 |
| Miami (FL) | | 9 | 392 | 43.6 | 51 | 0 | 0 | 3 | 1 | 3 | 4-8 | 50 | 21 | 1342 | 63.9 | 13 | 0 |

| | | | First I | Downs | | Rushing | Passing | | Total Offense | Return | Turn- |
|-----------------|----------|---------|---------|---------|-------|------------------|--------------------|-----------|--------------------|-----------|-------|
| Opponent | Score | Total | Rush | Pass | Pen | Number-Yards | Comp-Att-Int | Yards | Plays-Yards | Yards | Overs |
| Florida | 20 - 24 | 20 / 17 | 4 / 4 | 11 / 11 | 5 / 2 | 36-87 / 28-50 | 19-30-0 / 17-27-2 | 214 / 254 | 66-301 / 55-304 | 72 / 63 | 1 / 4 |
| North Carolina | 25 - 28 | 27 / 22 | 10 / 8 | 17 / 11 | 0 / 3 | 37-179 / 36-97 | 30-39-0 / 17-25-0 | 309 / 292 | 76-488 / 61-389 | 15 / 0 | 0 / 0 |
| BETHUNE-COOKMAN | 63 - 0 | 26 / 4 | 10 / 1 | 15 / 3 | 1 / 0 | 37-257 / 25-61 | 26-34-0 / 11-23-0 | 333 / 76 | 71-590 / 48-137 | 41 / 103 | 0 / 1 |
| Totals | 108 - 52 | 73 / 43 | 24 / 13 | 43 / 25 | 6 / 5 | 110-523 / 89-208 | 75-103-0 / 45-75-2 | 856 / 622 | 213-1379 / 164-830 | 128 / 166 | 1 / 5 |

| | 3rd Down | 4th Down | Time of | TOP | Avg | Avg | Avg | Punting | Penalties | |
|-----------------|-------------|-------------|----------------|--------|-----------|------------|-----------|------------------|-----------------|--------|
| Opponent | Conversions | Conversions | Possession | Margin | Yds/Rush | Yds/Pass | Yds/Play | Number-Avg | Number-Yards | Sacks |
| Florida | 2-13 / 2-10 | 0-2 / 4-4 | 36:13 / 23:47 | 12:26 | 2.4 / 1.8 | 7.1 / 9.4 | 4.6 / 5.5 | 4-42.5 / 3-44.7 | 14-118 / 9-100 | 1 / 10 |
| North Carolina | 3-11 / 2-10 | 0-1 / 1-1 | 35:23 / 24:37 | 10:46 | 4.8 / 2.7 | 7.9 / 11.7 | 6.4 / 6.4 | 3-45.0 / 4-27.5 | 7-57 / 1-5 | 4 / 4 |
| BETHUNE-COOKMAN | 4-9 / 3-15 | 1-2 / 0-0 | 35:36 / 24:24 | 11:12 | 6.9 / 2.4 | 9.8 / 3.3 | 8.3 / 2.9 | 2-43.5 / 11-34.3 | 5-45 / 9-65 | 2 / 0 |
| Totals | 9-33 / 7-35 | 1-5 / 5-5 | 107:12 / 72:48 | 34:24 | 4.8 / 2.3 | 8.3 / 8.3 | 6.5 / 5.1 | 9-43.6 / 18-34.5 | 26-220 / 19-170 | 7 / 14 |

Note: Game totals are displayed in the format TEAM/OPPONENT for each category

| SACKS | UA-A | Total | UF | NC | BCU |
|----------------|------|-------|-------|-------|-------|
| Rousseau, G. | 2-0 | 2.0 | 1.0-9 | 1.0-4 | - |
| Patchan, S. | 1-0 | 1.0 | - | - | 1.0-3 |
| Hall, G. | 1-0 | 1.0 | - | - | 1.0-7 |
| Pinckney, M. | 1-0 | 1.0 | - | 1.0-7 | - |
| Brooks, S. | 1-0 | 1.0 | DNP | DNP | 1.0-3 |
| Quarterman, S. | 1-0 | 1.0 | - | 1.0-7 | - |
| Bandy, T. | 1-0 | 1.0 | - | 1.0-6 | - |

| TACKLES FOR LOSS | UA-A | Total | UF | NC | BCU |
|------------------|------|-------|--------|-------|-------|
| Rousseau, G. | 3-1 | 3.5 | 2.0-10 | 1.5-5 | - |
| Finley, R. | 3-0 | 3.0 | 1.0-6 | 2.0-3 | - |
| Bethel, P. | 2-1 | 2.5 | 1.0-1 | - | 1.5-7 |
| Quarterman, S. | 2-0 | 2.0 | - | 2.0-8 | - |
| Hall, G. | 2-0 | 2.0 | 1.0-1 | - | 1.0-7 |
| Patchan, S. | 1-1 | 1.5 | - | - | 1.5-4 |
| Pinckney, M. | 1-1 | 1.5 | - | 1.5-8 | - |
| Bandy, T. | 1-0 | 1.0 | - | 1.0-6 | - |
| Ivey, D. | 1-0 | 1.0 | DNP | - | 1.0-5 |
| Frierson, G. | 1-0 | 1.0 | 1.0-3 | - | - |
| Hill, T. | 1-0 | 1.0 | - | 1.0-3 | - |
| Brooks, S. | 1-0 | 1.0 | DNP | DNP | 1.0-3 |
| Blissett, J. | 1-0 | 1.0 | DNP | DNP | 1.0-1 |
| Garvin, J. | 0-2 | 1.0 | - | 0.5-1 | 0.5-1 |
| Miller, J. | 0-1 | 0.5 | - | 0.5-2 | - |
| Knowles, R. | 0-1 | 0.5 | - | - | 0.5-1 |
| | | | | | |

| ## | PLAYER | GP-GS | UF | NC | BCU |
|----|-----------------|-------|-------|---------|-------|
| 2B | Bandy, T. | 3/3 | START | START | START |
| 21 | Baxa, B. | 3/- | XXX | XXX | XXX |
| 93 | Bethel, P. | 3/3 | START | START | START |
| 7B | Blades, A. | 3/1 | START | XXX | XXX |
| 92 | Blissett, J. | 1/- | | | XXX |
| 6B | Brooks, S. | 1/- | | | XXX |
| 22 | Burns, R. | 3/- | XXX | XXX | XXX |
| 74 | Campbell, J. | 2/1 | START | | XXX |
| 5C | Carter, A. | 3/3 | START | START | START |
| 53 | Clark, J. | 2/2 | | START | START |
| 3C | Couch, T. | 3/- | XXX | XXX | XXX |
| 13 | Dallas, D. | 3/3 | START | START | START |
| 55 | Donaldson, N. | 3/3 | START | START | START |
| 27 | Few, M. | 1/- | | | XXX |
| 30 | Finley, R. | 3/3 | START | START | START |
| 96 | Ford, J. | 3/3 | START | START | START |
| 3F | Frierson, G. | 3/- | XXX | XXX | XXX |
| 97 | Garvin, J. | 3/3 | START | START | START |
| 65 | Gaynor, C. | 3/3 | START | START | START |
| 44 | George, R. | 3/- | XXX | XXX | XXX |
| 40 | Guitierrez, L. | 1/- | | | XXX |
| 26 | Hall, G. | 3/2 | START | START | XXX |
| 3 | Harley, M. | 3/- | XXX | XXX | XXX |
| 23 | Harris, C. | 3/- | XXX | XXX | XXX |
| 1H | Harrison-Hunte | 1/- | | | XXX |
| 2H | Harvey, J. | 3/- | XXX | XXX | XXX |
| 4H | Hedley, L. | 3/- | XXX | XXX | XXX |
| 57 | Herbert, K. | 2/- | | XXX | XXX |
| 7 | Hightower, B. | 3/- | XXX | XXX | XXX |
| 94 | Hill, T. | 3/- | XXX | XXX | XXX |
| 75 | Hillery, Z. | 3/- | XXX | XXX | XXX |
| 81 | Hodges, L. | 2/- | | XXX | XXX |
| 98 | Holley, J. | 1/- | | | XXX |
| 87 | Irvin II, M. | 3/- | XXX | XXX | XXX |
| 81 | Ivey, D. | 2/2 | | START | START |
| 58 | James, C. | 3/- | XXX | XXX | XXX |
| 9 | Jordan, B. | 3/3 | START | START | START |
| 20 | Knowles, R. | 3/1 | XXX | XXX | START |
| 34 | Lugo-Fagundo, E | 1/- | | | XXX |
| 85 | Mallory, W. | 3/3 | START | START | START |
| 18 | Martell, T. | 2/- | XXX | | XXX |
| 90 | | 1/- | | | XXX |
| 3M | Martin, T. | 3/- | | VVV | |
| | McCloud, Z. | 3/- | XXX | XXX | XXX |
| 91 | Miller, J. | | XXX | XXX | XXX |
| 29 | Murphy, J. | 3/- | XXX | XXX | XXX |
| 60 | Nelson, Z. | 3/3 | START | START | START |
| 83 | Njoku, E. | 1/- | | | XXX |

| ## | PLAYER | GP-GS | UF | NC | BCU |
|----|----------------|-------|-------|-------|-------|
| 99 | Nnoruka, C. | 3/- | XXX | XXX | XXX |
| 2 | Osborn, K. | 3/3 | START | START | START |
| 41 | Parrott, M. | 1/- | | | XXX |
| 71 | Patchan, S. | 3/3 | START | START | START |
| 12 | Payton, J. | 1/- | | | XXX |
| 5 | Perry, N. | 1/- | | | XXX |
| 56 | Pinckney, M. | 3/3 | START | START | START |
| 88 | Polendey, B. | 1/- | | | XXX |
| 6 | Pope, M. | 3/- | XXX | XXX | XXX |
| 45 | Price, C. | 1/- | | | XXX |
| 5Q | Quarterman, S. | 3/3 | START | START | START |
| 4R | Ragone, R. | 1/- | | | XXX |
| 52 | Reed, C. | 1/- | | | XXX |
| 5R | Rousseau, G. | 3/- | XXX | XXX | XXX |
| 51 | Scaife, D. | 3/3 | START | START | START |
| 4S | Smith, K. | 1/- | | | XXX |
| 7S | Spicer, J. | 3/- | XXX | XXX | XXX |
| 1D | Stephenson, D. | 1/- | | | XXX |
| 4 | Thomas, J. | 3/3 | START | START | START |
| 66 | Traore, O. | 1/- | | | XXX |
| 49 | Walker, S. | 1/- | | | XXX |
| 8 | Wiggins, D. | 2/- | | XXX | XXX |
| 24 | Williams, Ch. | 3/- | XXX | XXX | XXX |
| 15 | Williams, J. | 3/3 | START | START | START |



| 20-YARD PLUS PLAYS | | | | | | | |
|--------------------|--------------|---|----------------------------|--|--|--|--|
| Yds | Туре | Player(s) | Opponent | | | | |
| 54 | | Mark Pope from Jarren Williams | Bethune-Cookman | | | | |
| 51* | Rush | DeeJay Dallas | Bethune-Cookman | | | | |
| 50* 40 | Rush Pass | DeeJay Dallas DeeJay Dallas from Jarren Williams | Florida Florida | | | | |
| | Pass | Michael Harley from Jarren Williams | North Carolina | | | | |
| | KR | Jeff Thomas | Bethune-Cookman | | | | |
| | Rush | | North Carolina | | | | |
| | Rush | Dee Wiggins | Bethune-Cookman | | | | |
| | Pass | Michael Harley from Jarren Williams | Bethune-Cookman | | | | |
| | KR | Jeff Thomas | Florida | | | | |
| | Pass | | North Carolina | | | | |
| | Pass | Mark Pope from Jarren Williams | Bethune-Cookman | | | | |
| | Pass | Brevin Jordan from Jarren Williams | Florida | | | | |
| | Rush | DeeJay Dallas | Florida | | | | |
| | Pass | Jeremiah Payton from N'Kosi Perry | Bethune-Cookman | | | | |
| | INT Pass | | Florida Bethune-Cookman | | | | |
| 21 | Pass | | Bethune-Cookman | | | | |
| | Rush | Mark Pope | Bethune-Cookman | | | | |
| | Pass | Brevin Jordan from Jarren Williams | North Carolina | | | | |
| | Rush | | North Carolina | | | | |
| 20 | Pass | Brevin Jordan from Jarren Williams | Florida | | | | |

^{*} touchdown scored on play

| LONG PLAYS BY THE I Long Plays By Yards 100+ 90-99 80-89 70-79 60-69 50-59 40-49 30-39 20-29 | NUMBERS No. 0 0 0 0 0 3 1 6 12 | 0 0 0 0 0 0 2 0 1 2 |
|--|---------------------------------------|--|
| Long Plays By Type Rushing Passing Punt returns Kick returns Interceptions Fumble returns Other TOTAL | 7 12 0 2 1 0 0 2 | 2 3 0 0 0 0 0 5 |

| 20-YARD | PLUS | BY | PLAY | ΈR |
|---------|-------------|----|------|----|
| Player | | | | Nc |

| Player | No. | TD | R | Р | KR | PR | IR | FR |
|-----------------|-----|----|---|----|----|----|----|----|
| DeeJay Dallas | 5 | 2 | 4 | 1 | 0 | 0 | 0 | 0 |
| K.J. Osborn | 3 | 1 | 0 | 3 | 0 | 0 | 0 | 0 |
| Brevin Jordan | 3 | 1 | 0 | 3 | 0 | 0 | 0 | 0 |
| Mark Pope | 3 | 0 | 1 | 2 | 0 | 0 | 0 | 0 |
| Michael Harley | 2 | 1 | 0 | 2 | 0 | 0 | 0 | 0 |
| Jeff Thomas | 2 | 0 | 0 | 0 | 2 | 0 | 0 | 0 |
| Amari Carter | 1 | 0 | 0 | 0 | 0 | 0 | 1 | 0 |
| Cam'Ron Harris | 1 | 0 | 1 | 0 | 0 | 0 | 0 | 0 |
| Jeremiah Payton | 1 | 0 | 0 | 1 | 0 | 0 | 0 | 0 |
| Dee Wiggins | 1 | 0 | 1 | 0 | 0 | 0 | 0 | 0 |
| TOTAL | 22 | 5 | 7 | 12 | 2 | 0 | 1 | 0 |

LONGEST PLAYS OF THE YEAR

Rushing 51 DeeJay Dallas vs Bethune-Cookman (9/14/2019)

Rushing Touchdown
51 DeeJay Dallas vs Bethune-Cookman (9/14/2019)

Passing
54 Mark Pope from Jarren Williams
vs Bethune-Cookman (9/14/2019)

Passing Touchdown

32 Michael Harley from Jarren Williams vs Bethune-Cookman (9/14/2019)

Punt Return 4 K.J. Osborn vs Bethune-Cookman (9/14/2019)

Kick Return

37 Jeff Thomas vs Bethune-Cookman (9/14/2019)

Interception Return
22 Amari Carter vs Florida (8/24/2019)

Fumble Return

None

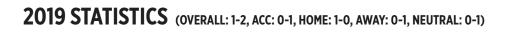
Punt

51 Louis Hedley vs Bethune-Cookman (9/14/2019)

50 Bubba Baxa vs North Carolina (9/7/2019)

INDIVIDUAL GAME HIGHS

| Rushes | 15 | Jarren Williams vs Florida (Aug 24, 2019) |
|---------------------|------|--|
| Yards Rushing | 108 | DeeJay Dallas vs Bethune-Cookman (Sep 14, 2019) |
| TD Rushes | 3 | DeeJay Dallas vs Bethune-Cookman (Sep 14, 2019) |
| Long Rush | 51 | DeeJay Dallas vs Bethune-Cookman (Sep 14, 2019) |
| Pass attempts | 39 | Jarren Williams at North Carolina (Sep 07, 2019) |
| Pass completions | 30 | Jarren Williams at North Carolina (Sep 07, 2019) |
| Yards Passing | 309 | Jarren Williams at North Carolina (Sep 07, 2019) |
| TD Passes | 3 | Jarren Williams vs Bethune-Cookman (Sep 14, 2019) |
| Long Pass | 54 | Jarren Williams vs Bethune-Cookman (Sep 14, 2019) |
| Receptions | 7 | K.J. Osborn at North Carolina (Sep 07, 2019) |
| | 7 | Jeff Thomas at North Carolina (Sep 07, 2019) |
| Yards Receiving | 92 | Mark Pope vs Bethune-Cookman (Sep 14, 2019) |
| TD Receptions | 2 | Larry Hodges vs Bethune-Cookman (Sep 14, 2019) |
| Long Reception | 54 | Mark Pope vs Bethune-Cookman (Sep 14, 2019) |
| Field Goals | 2 | Bubba Baxa vs Florida (Aug 24, 2019) |
| | 2 | Bubba Baxa at North Carolina (Sep 07, 2019) |
| Long Field Goal | 50 | Bubba Baxa at North Carolina (Sep 07, 2019) |
| Punts | 4 | Louis Hedley vs Florida (Aug 24, 2019) |
| Punting Avg | 45.0 | Louis Hedley at North Carolina (Sep 07, 2019) |
| Long Punt | 51 | Louis Hedley vs Bethune-Cookman (Sep 14, 2019) |
| Punts inside 20 | 2 | Louis Hedley vs Bethune-Cookman (Sep 14, 2019) |
| Long Punt Return | 4 | K.J. Osborn vs Bethune-Cookman (Sep 14, 2019) |
| Long Kickoff Return | 37 | Jeff Thomas vs Bethune-Cookman (Sep 14, 2019) |
| Tackles | 8 | Gurvan Hall, Jr. vs Florida (Aug 24, 2019) |
| | 8 | Michael Pinckney at North Carolina (Sep 07, 2019) |
| Sacks | 1.0 | Greg Rousseau vs Florida (Aug 24, 2019) |
| | 1.0 | Trajan Bandy at North Carolina (Sep 07, 2019) |
| | 1.0 | Greg Rousseau at North Carolina (Sep 07, 2019) |
| | 1.0 | Shaq Quarterman at North Carolina (Sep 07, 2019) |
| | 1.0 | Michael Pinckney at North Carolina (Sep 07, 2019) |
| | 1.0 | Sam Brooks, Jr. vs Bethune-Cookman (Sep 14, 2019) |
| | 1.0 | Gurvan Hall, Jr. vs Bethune-Cookman (Sep 14, 2019) |
| | 1.0 | Scott Patchan vs Bethune-Cookman (Sep 14, 2019) |
| Tackles For Loss | 2.0 | Greg Rousseau vs Florida (Aug 24, 2019) |
| | 2.0 | Shaq Quarterman at North Carolina (Sep 07, 2019) |
| | 2.0 | Romeo Finley at North Carolina (Sep 07, 2019) |
| Interceptions | 1 | Amari Carter vs Florida (Aug 24, 2019) |
| | 1 | Romeo Finley vs Florida (Aug 24, 2019) |
| | | |

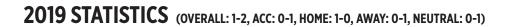


OPPONENT INDIVIDUAL GAME HIGHS

| Rushes | 11 | Howell, S, at North Carolina (Sep 07, 2019) |
|---------------------|------|---|
| | 11 | Carter, M, at North Carolina (Sep 07, 2019) |
| Yards Rushing | 76 | Williams, J, at North Carolina (Sep 07, 2019) |
| TD Rushes | 1 | Franks,F., vs Florida (Aug 24, 2019) |
| | 1 | Williams, J, at North Carolina (Sep 07, 2019) |
| Long Rush | 22 | Williams, J, at North Carolina (Sep 07, 2019) |
| Pass attempts | 27 | Franks,F., vs Florida (Aug 24, 2019) |
| Pass completions | 17 | Franks,F., vs Florida (Aug 24, 2019) |
| Yards Passing | 274 | Howell, S, at North Carolina (Sep 07, 2019) |
| TD Passes | 2 | Franks,F., vs Florida (Aug 24, 2019) |
| | 2 | Howell, S, at North Carolina (Sep 07, 2019) |
| Long Pass | 66 | Franks,F., vs Florida (Aug 24, 2019) |
| Receptions | 6 | Perine,L., vs Florida (Aug 24, 2019) |
| Yards Receiving | 93 | Hammond,J., vs Florida (Aug 24, 2019) |
| TD Receptions | 1 | Toney,K., vs Florida (Aug 24, 2019) |
| | 1 | Perine,L., vs Florida (Aug 24, 2019) |
| | 1 | Brown, D, at North Carolina (Sep 07, 2019) |
| | 1 | Newsome, D, at North Carolina (Sep 07, 2019) |
| Long Reception | 66 | Toney,K., vs Florida (Aug 24, 2019) |
| Field Goals | 2 | Ruggles, N, at North Carolina (Sep 07, 2019) |
| Long Field Goal | 40 | Ruggles, N, at North Carolina (Sep 07, 2019) |
| Punts | 4 | Kiernan, B, at North Carolina (Sep 07, 2019) |
| Punting Avg | 44.7 | Townsend,T., vs Florida (Aug 24, 2019) |
| Long Punt | 50 | Townsend,T., vs Florida (Aug 24, 2019) |
| Punts inside 20 | 3 | Townsend,T., vs Florida (Aug 24, 2019) |
| Long Punt Return | 8 | Swain,F., vs Florida (Aug 24, 2019) |
| Long Kickoff Return | 23 | Swain,F., vs Florida (Aug 24, 2019) |
| Tackles | 14 | Gemmel, J, at North Carolina (Sep 07, 2019) |
| Sacks | 3.0 | Fox, T, at North Carolina (Sep 07, 2019) |
| Tackles For Loss | 3.0 | Zuniga,J., vs Florida (Aug 24, 2019) |
| | 3.0 | Fox, T, at North Carolina (Sep 07, 2019) |

TEAM GAME HIGHS

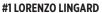
| Rushes | 37 | at North Carolina (Sep 07, 2019) |
|------------------|------|-----------------------------------|
| | 37 | vs Bethune-Cookman (Sep 14, 2019) |
| Yards Rushing | 257 | vs Bethune-Cookman (Sep 14, 2019) |
| Yards Per Rush | 6.9 | vs Bethune-Cookman (Sep 14, 2019) |
| TD Rushes | 5 | vs Bethune-Cookman (Sep 14, 2019) |
| Pass attempts | 39 | at North Carolina (Sep 07, 2019) |
| Pass completions | 30 | at North Carolina (Sep 07, 2019) |
| Yards Passing | 333 | vs Bethune-Cookman (Sep 14, 2019) |
| Yards Per Pass | 9.8 | vs Bethune-Cookman (Sep 14, 2019) |
| TD Passes | 4 | vs Bethune-Cookman (Sep 14, 2019) |
| Total Plays | 76 | at North Carolina (Sep 07, 2019) |
| Total Offense | 590 | vs Bethune-Cookman (Sep 14, 2019) |
| Yards Per Play | 8.3 | vs Bethune-Cookman (Sep 14, 2019) |
| Points | 63 | vs Bethune-Cookman (Sep 14, 2019) |
| Sacks By | 4 | at North Carolina (Sep 07, 2019) |
| First Downs | 27 | at North Carolina (Sep 07, 2019) |
| Penalties | 14 | vs Florida (Aug 24, 2019) |
| Penalty Yards | 118 | vs Florida (Aug 24, 2019) |
| Turnovers | 1 | vs Florida (Aug 24, 2019) |
| Interceptions By | 2 | vs Florida (Aug 24, 2019) |
| Punts | 4 | vs Florida (Aug 24, 2019) |
| Punting Avg | 45.0 | at North Carolina (Sep 07, 2019) |
| Long Punt | 51 | vs Bethune-Cookman (Sep 14, 2019) |
| Punts inside 20 | 2 | vs Bethune-Cookman (Sep 14, 2019) |
| Long Punt Return | 4 | vs Bethune-Cookman (Sep 14, 2019) |



OPPONENT TEAM GAME HIGHS

| Rushes | 36 | at North Carolina (Sep 07, 2019) |
|------------------|------|-----------------------------------|
| Yards Rushing | 97 | at North Carolina (Sep 07, 2019) |
| Yards Per Rush | 2.7 | at North Carolina (Sep 07, 2019) |
| TD Rushes | 1 | vs Florida (Aug 24, 2019) |
| | 1 | at North Carolina (Sep 07, 2019) |
| Pass attempts | 27 | vs Florida (Aug 24, 2019) |
| Pass completions | 17 | vs Florida (Aug 24, 2019) |
| | 17 | at North Carolina (Sep 07, 2019) |
| Yards Passing | 292 | at North Carolina (Sep 07, 2019) |
| Yards Per Pass | 11.7 | at North Carolina (Sep 07, 2019) |
| TD Passes | 2 | vs Florida (Aug 24, 2019) |
| | 2 | at North Carolina (Sep 07, 2019) |
| Total Plays | 61 | at North Carolina (Sep 07, 2019) |
| Total Offense | 389 | at North Carolina (Sep 07, 2019) |
| Yards Per Play | 6.4 | at North Carolina (Sep 07, 2019) |
| Points | 28 | at North Carolina (Sep 07, 2019) |
| Sacks By | 10 | vs Florida (Aug 24, 2019) |
| First Downs | 22 | at North Carolina (Sep 07, 2019) |
| Penalties | 9 | vs Florida (Aug 24, 2019) |
| | 9 | vs Bethune-Cookman (Sep 14, 2019) |
| Penalty Yards | 100 | vs Florida (Aug 24, 2019) |
| Turnovers | 4 | vs Florida (Aug 24, 2019) |
| Punts | 11 | vs Bethune-Cookman (Sep 14, 2019) |
| Punting Avg | 44.7 | vs Florida (Aug 24, 2019) |
| Long Punt | 50 | vs Florida (Aug 24, 2019) |
| Punts inside 20 | 3 | vs Florida (Aug 24, 2019) |
| Long Punt Return | 8 | vs Florida (Aug 24, 2019) |

SINGLE GAME / CAREER-HIGHS



Carries: 10 vs. FIU (Sept. 22, 2018)

Rushing Yards: 82 vs. Savannah State (Sept. 8, 2018) Long Rush: 64T vs. Savannah State (Sept. 8, 2018) Rush TDs: 2 vs. Savannah State (Sept. 8, 2018)

#1 NESTA JADE SILVERA

Solo Tackles: 2 vs. Wisconsin (Dec. 27, 2018) Asst Tackles: 4 vs. Savannah State (Sept. 8, 2018) **Total Tackles**: 5 vs. Savannah State (Sept. 8, 2018) **TFL**: 0.5 (3x), last vs. Pittsburgh (Nov. 24, 2018)

#2 TRAJAN BANDY

Solo Tackles: 4 (2x), last at Boston College (Oct. 26,

Asst Tackles: 2 (2x), last at Boston College (Oct. 26, 2018)

Total Tackles: 6 (2x), last at Boston College (Oct. 26, 2018)

Interceptions: 2 at Virginia (Oct. 13, 2018) Fumble Recoveries: 1 vs. Savannah State (Sept. 8, 2018)

#3 MIKE HARLEY

Receptions: 7 vs. FIU (Sept. 22, 2018) Receiving Yards: 79 at UNC (Sept. 7, 2019) Touchdowns: 1 vs. Bethune-Cookman (Sept. 14, 2019) Long Reception: 42, twice (last vs. UNC, Sept. 27, 2018)

#4 JEFF THOMAS

Receptions: 7 at North Carolina (Sept. 7, 2019) Receiving Yards: 132 vs. LSU (Sept. 2, 2018) Rushing Yards: 19 at Toledo (Sept. 15, 2018) Long Reception: 78T at North Carolina (Oct. 28, 2017) **Receiving Touchdowns**: 1 (5x), last vs. FSU (Oct. 6, 2018)

Punt Return Yards: 90 vs. Savannah State (Sept. 8, 2018)

Long Punt Return: 51 at Virginia Tech (Nov. 17, 2018)

#5 AMARI CARTER

Solo Tackles: 5 vs. Savannah State (Sept. 8, 2018) Asst Tackles: 4 vs. Florida (Aug. 24, 2019) Total Tackles: 7 vs. Florida (Aug. 24, 2019) Forced Fumbles: 1 vs. Bethune-Cookman (Sept. 2, 2017) Interceptions: 1 vs. Florida (Aug. 24, 2019) TFLs: 2.0 vs. Savannah State (Sept. 8, 2018) Sacks: 1.0 (2x), last vs. Savannah State (Sept. 8, 2018)

#5 N'KOSI PERRY

Pass Completions: 17 vs. FIU (Sept. 22, 2018) **Pass Attempts**: 32 vs. FSU (Oct. 6, 2018) Passing Yards: 224 vs. FIU (Sept. 22, 2018) Long Pass: 42 (2x), last vs. UNC (Sept. 27, 2018) **Passing TDs**: 4 vs. FSU (Oct. 6, 2018) Interceptions: 2 at Virginia (Oct. 13, 2018)

#6 MARK POPE

34

Receptions: 3 vs. Bethune-Cookman (Sept. 14, 2019) Receiving Yards: 92 vs. Bethune-Cookman (Sept. 14, 2019)

#7 BRIAN HIGHTOWER

Receptions: 5 vs. Bethune-Cookman (Sept. 14, 2019) Receiving Yards: 51 vs. Bethune-Cookman (Sept. 14,

Receiving Touchdowns: 1 vs. LSU (Sept. 2, 2018)

#7 AL BLADES, JR.

Solo Tackles: 3 vs. Florida (Aug. 24, 2019) Asst Tackles: 1 (several), last vs. Florida (Aug. 24, 2019)

Total Tackles: 4 vs. Florida (Aug. 24, 2019)

#8 DEE WIGGINS

Receptions: 2 (2x), last at Georgia Tech (Nov. 10,

Receiving Yards: 31 at Georgia Tech (Nov. 10, 2018)

#9 BREVIN JORDAN

Receptions: 8 at Boston College (Oct. 26, 2018) Receiving Yards: 88 vs. Florida (Aug. 24, 2019) Long Reception: 41 vs. FSU (Oct. 6, 2018) **Receiving Touchdowns**: 2 vs. Savannah State (Sept.

8, 2018)

#13 DEEJAY DALLAS

Carries: 17 at Toledo (Sept. 15, 2018) Rushing Yards: 124 vs. Duke (Nov. 3, 2018) **Long Rush**: 83T vs. Duke (Nov. 3, 2018)

Rushing TDs: 3 vs. Bethune-Cookman (Sept. 14, 2019)

Receptions: 4 vs. Florida (Aug. 24, 2019)

Receiving Yards: 49 at North Carolina (Oct. 28, 2017)

#15 GREGORY ROUSSEAU

Total Tackles: 5 vs. Savannah State (Sept. 8, 2018) TFLs: 2.0 vs. Florida (Aug. 24, 2019) **Sacks**: 1.0 (2x), last at UNC (Sept. 7, 2019)

#15 JARREN WILLIAMS

Pass Completions: 30 at UNC (Sept. 7, 2019) Pass Attempts: 39 at UNC (Sept. 7, 2019) Passing Yards: 309 at UNC (Sept. 7, 2019) Long Pass: 54 vs. Bethune-Cookman (Sept. 14, 2019) Passing TDs: 3 vs. Bethune-Cookman (Sept. 14, 2019)

Interceptions: n/a

Rushing TDs: 1 vs. Savannah State (Sept. 8, 2018)

#23 CAM'RON HARRIS

Carries: 8 vs. Pittsburgh (Nov. 24, 2018) Rushing Yards: 77 at Virginia Tech (Nov. 17, 2018) Long Rush: 42T at Virginia Tech (Nov. 17, 2018) **Rushing TDs**: 1 (4x), last vs. Bethune-Cookman (Sept. 14, 2019)

Receptions: 2 (2x), last vs. Bethune-Cookman (Sept. 14, 2019)

Receiving Yards: 17 vs. Bethune-Cookman (Sept. 14,

Receiving TDs: 1 at Virginia Tech (Nov. 17, 2018)

#26 GURVAN HALL, JR.

Solo Tackles: 3 (2x), last at UNC (Sept. 7, 2019) Asst. Tackles: 5 vs. Florida (Aug. 24, 2019) **Total Tackles**: 8 vs. Florida (Aug. 24, 2019) Sacks: 1 vs. Bethune-Cookman (Sept. 14, 2019)

#30 ROMEO FINLEY

Solo Tackles: 5 at UNC (Sept. 7, 2019) Total Tackles: 5 (2x) at UNC (Sept. 7, 2019)

TFLs: 2.0 at UNC (Sept. 7, 2019)

Interceptions: 1 (3x), last vs. Florida (Aug. 24, 2019)

#53 ZACH McCLOUD

Solo Tackles: 8 at Pitt (Nov. 24, 2017)

Asst. Tackles: 5 vs. West Virginia (Dec. 28, 2016) Total Tackles: 10 at Pitt (Nov. 24, 2017) **Sacks**: 1 (2x), last vs. Notre Dame (Nov. 11, 2017)

TFL: 2.0 vs. FSU (Oct. 6, 2018)

#55 SHAQ QUARTERMAN

Solo Tackles: 7 (2x), last at Georgia Tech (Nov. 10, 2018) **Asst. Tackles**: 6 (2x), last vs. Duke (Nov. 26, 2016) Total Tackles: 11 (2x), last vs. Duke (Nov. 3, 2018) Sacks: 2.0 vs. North Carolina (Sept. 27, 2018) TFL: 3.0 vs. North Carolina (Sept. 27, 2018)

Fumble Recoveries: 1 (2x), last vs. Florida (Aug. 24, 2019)

Touchdowns: 1 at Ga. Tech (Oct. 1, 2016)

#56 MICHAEL PINCKNEY

Solo Tackles: 8 at Georgia Tech (Nov. 10, 2018) **Asst. Tackles**: 6 vs. Duke (Nov. 26, 2016) Total Tackles: 12 at Virginia (Oct. 13, 2018) **Sacks**: 2.5 vs. Syracuse (Oct. 21, 2017) TFL: 3.5 vs. Syracuse (Oct. 21, 2017)

Interceptions: 1 (3x), last vs. FSU (Oct. 6, 2018)

#71 SCOTT PATCHAN

Solo Tackles: 3 (3x), last at Georgia Tech (Nov. 10, 2018) Total Tackles: 6 (2x), last vs. Wisconsin (Dec. 27, 2018) Sacks: 1 (2x), last vs. Bethune-Cookman (Sept. 14, 2019) **TFL**: 1.5 (2x), last v.s Bethune-Cookman (Sept. 14, 2019)

#85 WILL MALLORY

Receptions: 3 at Virginia Tech (Nov. 17, 2018) Receiving Yards: 28 at Virginia Tech (Nov. 17, 2018) Long Reception: 13 at Virginia Tech (Nov. 17, 2018) **Receiving Touchdowns**: 1 (2x), last at North Carolina (Sept. 7, 2019)

#87 MICHAEL IRVIN II

Receptions: 3 vs. Clemson (Dec. 2, 2017) Receiving Yards: 28 vs. Toledo (Sept. 23, 2017) Long Reception: 24 vs. Toledo (Sept. 23, 2017)

#93 PAT BETHEL

Solo Tackles: 2, last vs. FSU (Oc. 6, 2018) Asst Tackles: 6 at Boston College (Oct. 26, 2018) Total Tackles: 6 at Boston College (Oct. 26, 2018) **TFLs**: 1.5 (2x), last vs. Bethune-Cookman (Sept. 14, 2019)

Sacks: 1.0 (2x), last vs. FSU (Oct. 6, 2018) Forced Fumbles: 1 vs. Duke (Sept. 29, 2017)

#96 JONATHAN FORD

Total Tackles: 2, last vs. Wisconsin (Dec. 27, 2018) **TFLs**: 1.0 (2x), last at Virginia Tech (Nov. 17, 2018)

#97 JONATHAN GARVIN

Total Tackles: 8 (2x), last vs. Savannah St. (Sept. 8, 2018) **TFLs**: 3.0 (2x), last vs. Savannah St. (Sept. 8, 2018)

Sacks: 2.0 vs. Florida State (Oct. 6, 2018)

Forced Fumbles: 1 (2x), last vs. Notre Dame (Nov. 9, 2017) Fumble Recoveries: 2 vs. North Carolina (Sept. 27, 2018)

GAME 1 | SEPT. 2 | ARLINGTON, TEXAS

| #8/#8 MIAMI | 17 |
|-------------|----|
| #25/#24 LSU | 33 |

| Score by Quarters | 1 | 2 | 3 | 4 | Score |
|-------------------|----|----|---|----|-------|
| Miami (0-1) | 3 | 0 | 0 | 14 | 17 |
| LSU (1-0) | 10 | 17 | 6 | 0 | 33 |

| Scori | ng Sumn | nary | |
|-------|---------|------|---|
| 1st | 08:26 | LSU | Tracy 43 yd field goal, 7-22 4:34 |
| | | | UM 0 - LSU 3 |
| | 06:49 | UM | Baxa 38 yd field goal, 6-55 1:37 UM 3 - LSU 3 |
| | 00:35 | LSU | Brossette 50 yd run (Tracy kick) 6-72 1:16 UM 3 - LSU 10 |
| 2nd | 09:21 | LSU | |
| ZIIU | 03.21 | LJU | 11-58 5:21: UM 3 - LSU 17 |
| | 04:56 | LSU | |
| | | | UM 3 - LSU 20 |
| | 04:21 | LSU | Phillips 45 yd interception return (Tracy kick) |
| | | | UM 3 - LSU 27 |
| 3rd | 07:32 | LSU | Tracy 21 yd field goal |
| | | | 7-53 2:25; UM 3 - LSU 30 |
| | 03:51 | LSU | Tracy 54 yd field goal |
| | | | 4-5 0:41; UM 3 - LSU 33 |
| 4th | 13:57 | UM | Rosier 3 yd run (Baxa kick) |
| | 00.47 | | 11-77 4:49; UM 10 - LSU 33 |
| | 08:43 | UM | Hightower 32 yd pass from Rosier (Baxa kick) 4-74 1:19; UM 17 - LSU 33 |

| | UM | LSU |
|--------------------------------|---------|---------|
| FIRST DOWNS | 18 | 17 |
| RUSHES-YARDS (NET) | 34-83 | 41-156 |
| PASSING YDS (NET) | 259 | 140 |
| Passes Att-Comp-Int | 15-35-2 | 11-24-0 |
| TOTAL OFFENSE PLAYS-YARDS | 69-342 | 65-296 |
| Fumbles: Number-Lost | 0-0 | 0-0 |
| Punt Returns-Yards-TDs | 0-0-0 | 1-22-0 |
| Kickoff Returns-Yards-TDs | 2-50 | 2-38 |
| Interception Returns-Yards-TDs | 0-0-0 | 2-74-1 |
| Punts (Number-Avg) | 5-36.4 | 5-40.6 |
| Penalties-Yards | 11-85 | 6-62 |
| Possession Time | 28:11 | 31:49 |
| Third-Down Conversions | 6 of 16 | 3 of 16 |
| Fourth-Down Conversions | 1 of 3 | 1 of 1 |
| Red-Zone Scores-Chances | 2-2 | 4-4 |
| Sacks By: Number-Yards | 2-2 | 4-36 |

RUSHING: Miami: Dallas 8-38; Homer 7-30; Gray 3-8; Rosier 16-7; LSU: Brossette 22-125; Edwards-Helaire 8-24; Burrow 4-14; Curry 3--1; TEAM 4--6

PASSING: Miami: Rosier 15-35-2-259; LSU: Burrow 11-24-0-140

RECEIVING: Miami: Thomas 5-132; Cager 2-42; Langham 2-14; Harley 2-13; Hightower 1-32; Dallas 1-13; Richards 1-9; Homer 1-4; LSU: Jefferson 5-81; Anderson 2-20; Chase 1-22; Giles 1-9; Fournette 1-5; Marshall, Jr. 1-3

GAME 2 | SEPT. 8 | MIAMI GARDENS, FLA.

| SAVANNAH STATE | 0 |
|----------------|----|
| #22/#21 MIAMI | 77 |

| Score by Quarters | 1 | 2 | 3 | 4 | Score |
|----------------------|---|----|----|----|-------|
| Savannah State (0-2) | 0 | 0 | 0 | 0 | 0 |
| Miami (1-1) | 7 | 21 | 21 | 28 | 77 |

| 1 | | | |
|-------|----------|------|---|
| Scori | ing Sumn | narv | |
| 1st | 03:57 | UM | Mallory 2 yd pass from Rosier (Baxa kick) |
| " | | | 8-31 3:57: SSU 0 - UM 7 |
| 2nd | 13:44 | UM | Rosier 1 vd run (Baxa kick) |
| 2110 | 13.11 | 011 | 8-59 2:57 SSU 0 - UM 14 |
| l . | 11:22 | UM | Thomas 67 yd pass from Rosier (Baxa kick) |
| l . | 11.22 | Ol·I | 3-71 0:49: SSU 0 - UM 21 |
| l . | 09:08 | UM | Cager 8 yd pass from Perry (Baxa kick) |
| l . | 03.00 | Ol·I | 6-20 2:01: SSU 0 - UM 28 |
| 3rd | 11:34 | UM | Jordan 3 yd pass from Perry (Baxa kick) |
| Siu | 11.34 | UM | 7-65 3:26: SSU 0 - UM 35 |
| 1 | 7.70 | LIM | |
| 1 | 3:39 | UM | Jordan 7 yd pass from Perry (Baxa kick) |
| 1 | 0.52 | LIM | 7-80 2:57; SSU 0 - UM 42 |
| 1 | 0:52 | UM | Weldon 16 yd run (Baxa kick) |
| l | 47.05 | | 2-16 0:12 SSU 0 - UM 49 |
| 4th | 13:05 | UM | Lingard 8 yd run (Baxa kick) |
| 1 | | | 4-32 1:47 SSU 0 - UM 56 |
| 1 | 06:42 | UM | Patchan 10 yd blocked punt return (Baxa kick) |
| 1 | | | SSU 0 - UM 63 |
| 1 | 05:32 | UM | Williams 1 yd run (Cardenas kick) |
| 1 | | | 3-24 1:03; SSU 0 - UM 70 |
| 1 | 02:58 | UM | Lingard 64 yd run (Cardenas kick) |
| ı | | | 1-64 0·13· SSU 0 - UM 77 |

| | SSU | UM |
|----------------------------|----------|---------|
| FIRST DOWNS | 23 | 27 |
| RUSHES-YARDS (NET) | 35-85 | 26-254 |
| PASSING YDS (NET) | 344 | 333 |
| Passes Att-Comp-Int | 50-29-0 | 36-27-1 |
| TOTAL OFFENSE PLAYS-YARDS | 85-429 | 62-587 |
| Fumble Returns-Yards | 0-0 | 1-7 |
| Punt Returns-Yards | 0-0 | 0-0 |
| Kickoff Returns-Yards | 5-94 | 3-69 |
| Interception Returns-Yards | 1-35 | 0-0 |
| Punts (Number-Avg) | 7-37.1 | 4-36.2 |
| Fumbles-Lost | 2-1 | 0-0 |
| Penalties-Yards | 10-77 | 8-75 |
| Possession Time | 35:31 | 24:29 |
| Third-Down Conversions | 13 of 23 | 3 of 9 |
| Fourth-Down Conversions | 0 of 0 | 0 of 0 |
| Red-Zone Scores-Chances | 5-5 | 6-6 |
| Sacks By: Number-Yards | 2-14 | 4-18 |

RUSHING: Savannah State: Saxton 10-19; Cole 10-8; Durham 8-4; Kicklighter 1-4; McCloud 2-3; Bell 2--2; Gibbons 13--6; Miami: Lingard 4-82; Homer 13-70; Dallas 5-48; Weldon 1-16; Burns 2-10; Gray 4-10; Davis 1-3; Williams 2-2; Rosier 1-1; Perry 4--3

PASSING: Savannah State: Bell 3-7-1-29; Gibbons 3-5-1-19; Miami: Perry 9-14-1-93; Rosier 8-12-0-131; Williams 1-3-0-17; Weldon 1-2-0-14

RECEIVING: Savannah State: Kicklighter 2-12; Snead 1-13; Baldwin 1-11; Beneby 1-7; Stevens 1-5; Miami: Jordan 7-52; Cager 2-22; Harley 2-12; Thomas 1-67; Langham 1-38; Ezzard 1-17; Dallas 1-15; Polendey 1-14; Gray 1-9; Homer 1-7; Mallory 1-2

GAME 3 | SEPT. 15 | TOLEDO, OHIO

| #21/#20 MIAMI | 49 |
|---------------|----|
| TOLEDO | 25 |

| Score by Quarters | 1 | 2 | 3 | 4 | Score |
|-------------------|---|----|----|----|-------|
| Miami (2-1) | 7 | 14 | 14 | 14 | 49 |
| Toledo (1-1) | 0 | 7 | 14 | 3 | 24 |

| Scori | ng Sumn | nary | |
|-------|---------|------|--|
| 1st | 08:11 | UM | Rosier 5 yd run (Baxa kick) |
| | | | 12-76 4:29; UM 7 - TOL 0 |
| 2nd | 12:27 | UM | Thomas 38 yd pass from Rosier (Baxa kick) |
| | | | 5-61 2:09; UM 14 - TOL 0 |
| | 02:56 | UM | Rosier 2 yd run (Baxa kick) |
| | | | 7-58 2:36; UM 21 - TOL 0 |
| 2nd | 00:37 | TOL | Johnson 7 yd pass from Guadagni (Vest kick) |
| | | | 8-65 2:19; UM 21 - TOL 7 |
| 3rd | 10:53 | TOL | Thompkins 5 yd run (Vest kick) |
| | | | 7-81 2:41; UM 21 - TOL 14 |
| | 08:34 | UM | Dallas 19 yd run (Baxa kick) |
| | | | 5-75 2:19; UM 28 - TOL 14 |
| | 07:39 | TOL | Johnson 40 yd pass from Guadagni (Vest kick) |
| | | | 3-65 0:55; UM 28 - TOL 21 |
| | 01:28 | UM | Cager 5 yd pass from Rosier (Baxa kick) |
| | | | 14-70 6:06; UM 35 - TOL 21 |
| 4th | 14:19 | TOL | Vest 47 yd field goal |
| | 10.10 | | 6-31 2:03; UM 35 - TOL 24 |
| | 12:18 | UM | Rosier 37 yd run (Baxa kick) |
| | 00 5 4 | | 5-75 1:55; UM 42 - TOL 24 |
| | 08:54 | UM | Gray 1 yd run (Baxa kick) |
| | | | 6-35 3:18; UM 49 - TOL 24 |

| | UM | TOLEDO |
|----------------------------|---------|---------|
| FIRST DOWNS | 24 | 17 |
| RUSHES-YARDS (NET) | 53-268 | 36-112 |
| PASSING YDS (NET) | 205 | 222 |
| Passes Att-Comp-Int | 23-13-0 | 23-13-1 |
| TOTAL OFFENSE PLAYS-YARDS | 76-473 | 59-334 |
| Fumble Returns-Yards | 0-0 | 0-0 |
| Punt Returns-Yards | 0-0 | 2-18 |
| Kickoff Returns-Yards | 2-47 | 1-40 |
| Interception Returns-Yards | 1-0 | 0-0 |
| Punts (Number-Avg) | 5-41.6 | 6-41.7 |
| Fumbles-Lost | 0-0 | 0-0 |
| Penalties-Yards | 0-0 | 5-38 |
| Possession Time | 35:29 | 24:31 |
| Third-Down Conversions | 7 of 15 | 2 of 11 |
| Fourth-Down Conversions | 2 of 2 | 0 of 1 |
| Red-Zone Scores-Chances | 5-5 | 2-2 |
| Sacks By: Number-Yards | 4-25 | 0-0 |

RUSHING: Miami: Dallas 17-110; Rosier 8-80; Homer 16-62; Thomas 1-19; Gray 3-6; Lingard 3-4; Perry 1--4; Team 4--9; Toledo: Guadagni 15-47; Thompkins 5-31; Koback 7-23; Seymour 9-11

PASSING: Miami: Rosier 13-23-0-205; Toledo: Guadagni 13-21-1-222; Peters 0-2-0-0

RECEIVING: Miami: Thomas 5-105; Cager 3-67; Langham 2-23; Harley 2-2; Hightower 1-8; Toledo: Johnson, D. 6-119; Seymour 2-34; Thompkins 2-32; Thompson 2-19; Johnson, J. 1-18

GAME 4 | SEPT. 22 | MIAMI GARDENS, FLA.

| FIU | 17 |
|---------------|----|
| #21/#20 MIAMI | 31 |

| Score by Quarters | 1 | 2 | 3 | 4 | Score |
|-------------------|---|----|---|----|-------|
| FIU (2-2) | 0 | 0 | 0 | 17 | 17 |
| Miami (3-1) | 7 | 17 | 7 | 0 | 31 |

| | ng Sumn | | 11 75 1 (0 111) |
|-----|---------|-----|---|
| 1st | 02:51 | UM | Homer 35 yd run (Baxa kick) |
| | | | 9-87 4:44; FIU 0 - UM 7 |
| 2nd | 14:54 | UM | Cager 26 yd pass from Perry (Baxa kick) |
| | | | 5-68 1:51; FIU 0 - UM 14 |
| | 02:30 | UM | Baxa 30 yd field goal |
| | | | 14-75 7:11; FIU 0 - UM 17 |
| | 00:27 | UM | Jordan 12 yd pass from Perry (Baxa kick) |
| | | | 3-67 0:35: FIU 0 - UM 24 |
| 3rd | 07:50 | UM | Cager 17 vd pass from Perry (Baxa kick) |
| | | | 5-58 2:31: FIU 0 - UM 31 |
| 4th | 06:57 | FIU | Worton 35 vd pass from Morgan (Borregales kick) |
| | 00.07 | | 7-85 3:07: FIU 7 - UM 31 |
| | 03:19 | FIU | Borregales 28 vd field goal |
| | 05.15 | 110 | 4-0 0:55: FIU 10 - UM 31 |
| | 01:35 | FIU | Worton 5 yd pass from Morgan (Borregales kick) |
| | 01.33 | FIU | 5-54 1:44: FIU 17 - UM 31 |

| | FIU | UM |
|--------------------------------|---------|---------|
| FIRST DOWNS | 7 | 27 |
| RUSHES-YARDS (NET) | 17 | 248 |
| PASSING YDS (NET) | 170 | 240 |
| Passes Att-Comp-Int | 13-28-1 | 20-29-1 |
| TOTAL OFFENSE PLAYS-YARDS | 52-187 | 78-488 |
| Fumbles: Number-Lost | 0-0 | 2-1 |
| Punt Returns-Yards-TDs | 0-0-0 | 3-44-0 |
| Kickoff Returns-Yards-TDs | 1-21-0 | 1-32-0 |
| Interception Returns-Yards-TDs | 1-5-0 | 1-0-0 |
| Punts (Number-Avg) | 9-47.0 | 3-89 |
| Penalties-Yards | 3-23 | 6-60 |
| Possession Time | 23:11 | 36:49 |
| Third-Down Conversions | 3 of 14 | 8 of 15 |
| Fourth-Down Conversions | 0 of 0 | 0 of 2 |
| Red-Zone Scores-Chances | 2-2 | 3-4 |
| Sacks By: Number-Yards | 2-15 | 2-11 |

RUSHING: FIU: Maxwell 10-25; Price 3-3; Phillips 8-1; Morgan 3--12; Miami: Home 13-114; Lingard 10-50; Perry 9-32; Dallas 7-28; Davis 5-24; Gray 1-7; Pope 1-4; Rosier 2-0; Weldon 1--11

PASSING: FIU: 12-24-1-168; Alexander 1-4-0-2; Miami: Perry 17-25-1-224; Rosier 2-3-0-16; Weldon 1-1-0-0

RECEIVING: FIU: Worton 5-123; Palmer 4-25; Gaiter IV 2-3; Scott 1-17; Maxwel 1-2; Miami: Harley 7-76; Jordan 5-67; Cager 2-43; Dallas 2-30; Thomas 1-11; Ezzard 1-7; Davis 1-6; Burns 1-0

GAME 5 | SEPT. 27 | MIAMI GARDENS, FLA.

| NORTH CAROLINA | 10 |
|----------------|----|
| #16/#16 MIAMI | 47 |

| Score by Quarters | 1 | 2 | 3 | 4 | Score |
|----------------------|----|----|---|----|-------|
| UNC (1-3, 1-1 ACC) | 10 | 0 | 0 | 0 | 10 |
| Miami (4-1, 1-0 ACC) | 14 | 19 | 0 | 14 | 47 |
| | | | | | |
| Scoring Summary | | | | | |

| Scori | ng Sumn | nary | |
|-------|---------|------|---|
| 1st | 08:04 | NC | Jones 22 yd field goal |
| | | | 11-78 4:14; NC 3 - UM 0 |
| 1st | 06:01 | UM | Dallas 4 yd run (Baxa kick) |
| | | | 4-75 2:03; NC 3 - UM 7 |
| 1st | 04:32 | UM | Garvin 9 yd fumble recovery (Baxa kick) |
| | | | NC 3 - UM 14 |
| 1st | 02:11 | NC | Surratt 17 yd run (Jones kick) |
| | | | NC 10 - UM 14 |
| 2nd | 12:17 | UM | Baxa 35 yd field goal |
| | | | 10-57 4:54; NC 10 - UM 17 |
| 2nd | 09:00 | UM | Jackson, J. 42 yd interception (Baxa kick) |
| | | | NC 10 - UM 24 |
| 2nd | 02:31 | UM | Langham 5 yd pass from Perry (kick blocked) |
| | | | NC 10 - UM 30 |
| 2nd | 00:00 | UM | Baxa 28 yd field goal |
| | | | 2-22 0:11; NC 10 - UM 33 |
| 4th | 14:47 | UM | Finley 83 yd interception (Baxa kick) |
| | | | NC 10 - UM 40 |
| 4th | 04:04 | UM | Gray 1 yd run (Baxa kick) |
| | | | 11-61 7:26; NC 10 - UM 47 |

| | NC | UM |
|--------------------------------|---------|---------|
| FIRST DOWNS | 24 | 14 |
| RUSHES-YARDS (NET) | 40-215 | 34-229 |
| PASSING YDS (NET) | 114 | 125 |
| Passes Att-Comp-Int | 20-35-3 | 8-12-1 |
| TOTAL OFFENSE PLAYS-YARDS | 75-329 | 46-354 |
| Fumbles: Number-Lost | 0-0 | 1-9 |
| Punt Returns-Yards-TDs | 1-15-0 | 0-0-0 |
| Kickoff Returns-Yards-TDs | 4-101-0 | 1-16-0 |
| Interception Returns-Yards-TDs | 1-19-0 | 3-150-2 |
| Punts (Number-Avg) | 2-41.0 | 2-37.5 |
| Penalties-Yards | 4-40 | 7-65 |
| Possession Time | 33:12 | 26:48 |
| Third-Down Conversions | 2 of 13 | 3 of 6 |
| Fourth-Down Conversions | 1 of 3 | 0 of 0 |
| Red-Zone Scores-Chances | 2-3 | 5-5 |
| Sacks By: Number-Yards | 2-8 | 3-22 |

RUSHING: NC: Carter 7-75; Surratt 9-69; Sutton 3-24; Williams 4-24; Branch 2-19; Williams 2-15; Brown 6-14; Jackson 1-0; Elliott 6--25; Miami: Dallas 11-114; Homer 14-88; Perry 6-26; Gray 2-3; Team 1--2

PASSING: NC: Elliott 16-25-0-104; Surratt 4-10-3-10; Miami: 8-12-1-125

RECEIVING: NC: Jackson 3-23; Brown 3-6; Carter 3-5; Ratlif 2-33; Williams 2-18; Brown 2-7; Newsome 2--4; Corrales 1-13; Tucker 1-12; Green 1-1; Miami: Langham 3-33; Harley 2-70; Hightower 1-13; Thomas 1-5; Jordan 1-4

GAME 6 | OCT. 6 | MIAMI GARDENS, FLA.

| FLORIDA STATE | 27 |
|---------------|----|
| #17/#17 MIAMI | 28 |

| Score by Quarters | 1 | 2 | 3 | 4 | Score |
|----------------------|---|----|----|---|-------|
| FSU (3-3, 1-3 ACC) | 7 | 13 | 7 | 0 | 27 |
| Miami (5-1, 2-0 ACC) | 0 | 7 | 14 | 7 | 28 |

| Scori | ina Sumn | narv | |
|-------|----------|------|--|
| 1st | 09:41 | FS | Gavin 17 yd pass from Francois (Aguayo kick 8-58 3:38; FSU 7 - UM 0 |
| 2nd | 11:26 | UM | Cager 10 yd pass from Perry (Baxa kick) 14-83 7:49; FSU 7 - UM 7 |
| | 04:20 | FS | Aguayo 42 yd field goal 6-18 2:09: FSU 10 - UM 7 |
| | 1:32 | FS | Terry 17 yd pass from Francois (Aguayo kick) 6-36 1:58: FSU 17 - UM 7 |
| | 0:00 | FS | Aguayo 53 yd field goal 4-16 0:36: FSU 20 - UM 7 |
| 3rd | 11:52 | FS | Matthews 74 yd punt return FSU 27 - UM 7 |
| | 04:53 | UM | Cager 3 yd pass from Perry (Baxa kick) 5-20 1:49: FSU 27 - UM 14 |
| | 04:11 | UM | Thomas 17 yd pass from Perry (Baxa kick) 1-17 0:06: FSU 27 - UM 21 |
| 4th | 11:52 | UM | Jordan 41 yd pass from Perry (Baxa kick) 4-73 0:50: FSU 27 - UM 28 |

| | FS | UM |
|--------------------------------|---------|---------|
| FIRST DOWNS | 14 | 20 |
| RUSHES-YARDS (NET) | 33-70 | 46-102 |
| PASSING YDS (NET) | 130 | 204 |
| Passes Att-Comp-Int | 32-16-1 | 32-13-0 |
| TOTAL OFFENSE PLAYS-YARDS | 65-200 | 78-306 |
| Fumbles: Number-Lost | 2-1 | 3-1 |
| Punt Returns-Yards-TDs | 5-145-1 | 3-86-0 |
| Kickoff Returns-Yards-TDs | 1-29-0 | 2-45-0 |
| Interception Returns-Yards-TDs | 0-0-0 | 1-3-0 |
| Punts (Number-Avg) | 8-43.1 | 8-40.6 |
| Penalties-Yards | 7-80 | 6-50 |
| Possession Time | 25:29 | 34:31 |
| Third-Down Conversions | 5 of 16 | 5 of 18 |
| Fourth-Down Conversions | 0 of 0 | 3 of 4 |
| Red-Zone Scores-Chances | 2-2 | 3-5 |
| Sacks By: Number-Yards | 5-33 | 6-33 |

RUSHING: FS: Akers 11-46; Patrick 10-31; Rasul 1-6; Francois 11-13; UM: 21-70; Dallas 10-31; Gray 3-9; Perry 10--3; TM 2--5

PASSING: FS: Francois 15-30-2-129; UM: Perry 13-32-0-204

RECEIVING: FS: Terry 2-37; McKitty 2-29; Gavin 2-26; Matthews 5-15; Murray 2-11; Akers 1-7; Patrick 1-7; Rasul 1--2; UM: Thomas 3-76; Jordan 2-51; Cager 3-33; Gray 1-12; Wiggins 1-9; Langham 1-9; Hightower 1-7; Homer 1-7

GAME 7 | OCT. 13 | CHARLOTTESVILLE, VA.

| #15/#16 MIAMI | 13 |
|---------------|----|
| VIRGINIA | 16 |

| Score by Quarters | 1 | 2 | 3 | 4 | Score |
|-------------------------|---|----|---|---|-------|
| Miami (5-2, 2-1 ACC) | 0 | 6 | 0 | 7 | 13 |
| Virginia (5-2, 2-1 ACC) | 0 | 13 | 0 | 3 | 16 |

| Scori | ng Sumn | ıary | |
|-------|---------|------|----------------------------------|
| 2nd | 13:46 | VA | Delaney 26 yd field goal |
| | | | 8-43 3:33; UM 0 - VA 3 |
| | 11:16 | VA | Ellis 7 yd run (Delaney kick) |
| | | | 2-7 0:06; UM 0 - VA 10 |
| | 07:15 | UM | Baxa, B. 47 yd field goal |
| | | | 6-23 2:52; UM 3 - VA 10 |
| | 03:11 | UM | Baxa, B. 28 yd field goal |
| | | | 6-75 2:22; UM 6 - VA 10 |
| | 00:00 | VA | Delaney 46 yd field goal |
| | | | 9-46 3:11; UM 6 - VA 13 |
| 4th | 10:49 | VA | Delaney 32 yd field goal |
| | | | 16-73 8:35; UM 6 - VA 16 |
| | 03:04 | UM | Rosier, M. 11 yd run (Baxa kick) |
| | | | 11-93 4:38; UM 13 - VA 16 |

| | UM | VA |
|--------------------------------|---------|---------|
| FIRST DOWNS | 16 | 18 |
| RUSHES-YARDS (NET) | 29-149 | 41-139 |
| PASSING YDS (NET) | 190 | 92 |
| Passes Att-Comp-Int | 29-15-3 | 21-12-3 |
| TOTAL OFFENSE PLAYS-YARDS | 58-339 | 62-231 |
| Fumbles: Number-Lost | 0-0 | 0-0 |
| Punt Returns-Yards-TDs | 0-0-0 | 3-9-0 |
| Kickoff Returns-Yards-TDs | 2-46-0 | 2-61-0 |
| Interception Returns-Yards-TDs | 3-27-0 | 3-117-0 |
| Punts (Number-Avg) | 3-43.7 | 4-37.5 |
| Penalties-Yards | 8-71 | 6-60 |
| Possession Time | 28:10 | 31:50 |
| Third-Down Conversions | 4 of 11 | 3 of 10 |
| Fourth-Down Conversions | 0 of 2 | 0 of 0 |
| Red-Zone Scores-Chances | 3-3 | 3-4 |
| Sacks By: Number-Yards | 4-26 | 2-16 |

RUSHING: Miami: Homer 8-95; Dallas 10-24; Rosier 5-19; Gray 4-8; Perry 2-3; UVA: Ellis 18-86; Perkins 21-61; Reed 1--2; TM 1--6

PASSING: Miami: Rosier 12-23-1-170; Perry 3-6-2-20; UVA: Perkins 12-21-3-92

RECEIVING: Miami: Cager 3-58; Homer 3-50; Jordan 3-34; Gray 2-16; Wiggins 2-16; Dallas 1-11; Thomas 1-5; UVA: Dubois 4-32; Zaccheaus 3-15; Reed 2-32; Butts 1-9; Ellis 1-3; Sharp 1-1

GAME 8 | OCT. 26 | CHESTNUT HILL, MASS.

| RV / #25 MIAMI | 14 |
|----------------|----|
| BOSTON COLLEGE | 27 |

| Score by Quarters | 1 | 2 | 3 | 4 | Score |
|-------------------------|----|---|----|---|-------|
| Miami (5-3, 2-2 ACC) | 7 | 7 | 0 | 0 | 14 |
| Virginia (6-2, 3-1 ACC) | 14 | 3 | 10 | 0 | 27 |

| 1st | ng Sumn 08:57 | BC. | Smith 9 yd pass from Brown (Lichtenberg kick) |
|-----|------------------|-----|---|
| ISL | 00.37 | ьс | 10-88 3:28; UM 0 - BC 7 |
| | 06:03 | UM | Langham 13 yd pass from Rosier (Baxa kick) |
| | | | 6-44 2:54; UM 7 - BC 7 |
| | 02:50 | BC | Brown 5 yd run (Lichtenberg kick) |
| | | | 10-77 3:13; UM 7 - BC 14 |
| 2nd | 09:04 | BC | Lichtenberg 21 yd field goal |
| | | | 21-79 7:04; UM 7 - BC 17 |
| | 04:34 | UM | Dallas 10 yd run (Baxa kick) |
| | | | 10-64 4:24; UM 14 - BC 17 |
| 3rd | 07:48 | BC | Lichtenberg 23 yd field goal |
| | | | 7-9 2:11: UM 14 - BC 20 |
| | 06:26 | BC | Dillon 14 yd run (Lichtenberg kick) |
| | | | 1-14 0:05: UM 14 - BC 27 |

| | UM | BC |
|--------------------------------|---------|---------|
| FIRST DOWNS | 19 | 22 |
| RUSHES-YARDS (NET) | 36-155 | 53-223 |
| PASSING YDS (NET) | 150 | 210 |
| Passes Comp-Att-Int | 19-39-2 | 17-30-1 |
| TOTAL OFFENSE PLAYS-YARDS | 75-305 | 83-433 |
| Fumbles: Number-Lost | 1-0 | 1-0 |
| Punt Returns-Yards-TDs | 13-0 | 1-2-0 |
| Kickoff Returns-Yards-TDs | 5-138-0 | 2-49-0 |
| Interception Returns-Yards-TDs | 1-0-0 | 2-29-0 |
| Punts (Number-Avg) | 4-35.8 | 4-36.0 |
| Penalties-Yards | 6-28 | 8-70 |
| Possession Time | 28:24 | 31:36 |
| Third-Down Conversions | 8 of 17 | 6 of 18 |
| Fourth-Down Conversions | 0 of 3 | 2-2 |
| Red-Zone Scores-Chances | 0-3 | 2-2 |
| Sacks By: Number-Yards | 1-10 | 3-23 |

RUSHING: Miami: Rosier 14-71; Homer 13-40; Dallas 9-30; Jones 0-14; BC: Dillon 32-149; Brown 7-41; Walker 3-15; Bailey 5-14; Smith 2-7; White 1--1; TM 3--6; Levy 0-4

PASSING: Miami: Rosier 19-36-2-150; TM 0-2-0-0; Dallas 0-1-0-0; BC: Brown 15-28-1-152; Smith 2-2-0-58

RECEIVING: Miami: Jordan 8-36; Homer 4-46; Thomas 4-31; Langham 2-30; Cager 1-7; BC: Sweeney 3-28; White 3-22; Smith 2-19; Dillon 2-18; Levy 1-31; BRown 1-27; Burt 1-23; Long 1-16; Garrison 1-14; Idrizi 1-11; Marten 1-1

GAME 9 | NOV. 3 | MIAMI GARDENS, FLA.

| DUKE | 20 |
|---------------|----|
| RV / RV MIAMI | 12 |

| Score by Quarters | 1 | 2 | 3 | 4 | Score |
|----------------------|---|----|----|---|-------|
| Duke (6-3, 2-3 ACC) | 7 | 0 | 10 | 3 | 20 |
| Mlami (5-4, 2-3 ACC) | 0 | 12 | 0 | 0 | 12 |

| Scori | ng Sumn | nary | |
|-------|---------|------|---|
| 1st | 14:48 | DU | Jackson 75 yd run (Wareham kick) |
| | | | 1-75 0:12; DU 7 - UM 0 |
| 2nd | 13:14 | UM | Dallas 83 yd run (TM rush fumbled) |
| | | | 1-83 0:12; DU 7 - UM 6 |
| | 07:26 | UM | Homer 6 yd run (Rosier pass failed) |
| | | | 6-82 3:01; DU 7 - UM 12 |
| 3rd | 09:32 | DU | Wareham 27 yd field goal |
| | | | 4-3 0:53; DU 10 - UM 12 |
| | 00:18 | DU | Helm 2 yd pass from Harris (Wareham kick) |
| | | | 9-65 3:28; DU 17 - UM 12 |
| 4th | 09:14 | DU | Wareham 33 yd field goal |
| | | | 5-29 2:29; DU 20 - UM 12 |
| | | | |

| | DU | UM |
|--------------------------------|---------|---------|
| FIRST DOWNS | 13 | 16 |
| RUSHES-YARDS (NET) | 30-146 | 44-300 |
| PASSING YDS (NET) | 144 | 111 |
| Passes Comp-Att-Int | 19-37-1 | 13-28-0 |
| TOTAL OFFENSE PLAYS-YARDS | 67-290 | 72-411 |
| Fumbles: Number-Lost | 1-0 | 2-2 |
| Punt Returns-Yards-TDs | 2-1-0 | 1-0-0 |
| Kickoff Returns-Yards-TDs | 1-15-0 | 4-75-0 |
| Interception Returns-Yards-TDs | 0-0-0 | 1-9-0 |
| Punts (Number-Avg) | 10-36.6 | 8-36.8 |
| Penalties-Yards | 3-25 | 6-73 |
| Possession Time | 27:54 | 32:06 |
| Third-Down Conversions | 3 of 16 | 3 of 14 |
| Fourth-Down Conversions | 0 of 1 | 1 of 2 |
| Red-Zone Scores-Chances | 3-3 | 1-2 |
| Sacks By: Number-Yards | 3-15 | 1-8 |

RUSHING: Duke: Jackson 14-113; Jones 8-21; Durant 6-8; Lloyd 1-3; Harris 1-1; Miami: Homer 18-133; Dallas 12-124; Rosier 8-32; Perry 5-7; Gray 1-4

PASSING: Duke: Jones 17-35-1-130; Jackson 1-1-0-12; Harris 1-1-0-1; Miami: Perry 5-16-0-35; Rosier: 8-12-0-76

RECEIVING: Duke: Lloyd 5-40; Rahming 5-26; Helm 4-34; Bobo 1-24; Jackson 1-9; Fuller 1-7; Philyaw-Johnson 1-3; Taylor 1-1; Miami: Thomas 4-15; Jordan 3-26; Harley 2-45; Dallas 2--8; Cager 1-25; Wiggins 1-8

GAME 10 | NOV. 10 | ATLANTA, GA.

| MIAMI | 21 |
|--------------|----|
| GEORGIA TECH | 27 |

| Score by Quarters | 1 | 2 | 3 | 4 | Score |
|-------------------------|----|---|----|---|-------|
| Miami (5-5, 2-4 ACC) | 7 | 7 | 0 | 7 | 21 |
| Ga. Tech (6-4, 4-3 ACC) | 14 | 3 | 10 | 0 | 27 |

| Scori | ng Sumn | nary | |
|-------|---------|------|---|
| 1st | 09:25 | UM | Dallas, D. 1 yd run (Baxa kick) |
| | | | 11-75 5:28; UM 7 - GT 0 |
| | 03:10 | GT | Marshall, T. 28 yd run (Wells kick) |
| | | | 11-75 6:25; UM 7 - GT 7 |
| | 01:24 | GT | Marshall, T. 8 yd run (Wells kick) |
| | | | 3-23 1:36; UM 7 - GT 14 |
| 2nd | 03:55 | GT | Wells, W. 38 yd field goal |
| | | | 7-18 4:11; UM 7 - GT 17 |
| | 00:50 | UM | Davis, C. 22 yd run (Baxa kick) |
| | | | 3-30 0:43; UM 14 - GT 17 |
| 3rd | 11:08 | GT | Wells, W. 24 yd field goal |
| | | | 4-4 2:11; UM 14 - GT 20 |
| | 05:27 | GT | Stewart 31 yd pass from Marshall (Wells kick) |
| | | | 7-62 3:37; UM 14 - GT 27 |
| 4th | 06:53 | UM | Homer, T. 2 yd run (Baxa kick) |
| | | | 15-95 4:33: UM 21 - GT 27 |
| | | | |

| | UM | GT |
|--------------------------------|---------|---------|
| FIRST DOWNS | 13 | 15 |
| RUSHES-YARDS (NET) | 30-134 | 53-230 |
| PASSING YDS (NET) | 165 | 73 |
| Passes Att-Comp-Int | 14-23-0 | 3-4-0 |
| TOTAL OFFENSE PLAYS-YARDS | 53-299 | 57-303 |
| Fumbles: Number-Lost | 3-3 | 3-1 |
| Punt Returns-Yards-TDs | 16-0 | 1-1-0 |
| Kickoff Returns-Yards-TDs | 6-144-0 | 3-64-0 |
| Interception Returns-Yards-TDs | 0-0-0 | 0-0-0 |
| Punts (Number-Avg) | 4-31.2 | 3-47.3 |
| Penalties-Yards | 7-49 | 3-35 |
| Possession Time | 25:08 | 34:45 |
| Third-Down Conversions | 9 of 15 | 9 of 16 |
| Fourth-Down Conversions | 1 of 1 | 1 of 1 |
| Red-Zone Scores-Chances | 2-2 | 2-3 |
| Sacks By: Number-Yards | 0-0 | 1-3 |

RUSHING: Miami: Davis 6-48; Perry 6-38; Homer 11-30; Dallas 6-15; Gray 1-3; GT: Marshall 24-91; Howard 12-56; Cottrell 6-51; Mason 5-24; Lynch 3-9; Oliver 1-1; Searcy 2--3

PASSING: Miami: Perry 14-23-0-165; GT: Marshall 3-4-0-73

RECEIVING: Miami: Thomas 6-84; Homer 3-26; Wiggins 2-31; Cager 1-14; Mallory 1-7; Davis 1-3; GT: Camp 2-42; Stewart 1-31

GAME 11 | NOV. 17 | BLACKSBURG, VA.

| MIAMI | 38 |
|---------------|----|
| VIRGINIA TECH | 14 |

| Score by Quarters | 1 | 2 | 3 | 4 | Score |
|-------------------------|---|----|----|---|-------|
| Miami (6-5, 3-4 ACC) | 3 | 14 | 21 | 0 | 38 |
| Va. Tech (6-4, 4-3 ACC) | 7 | 7 | 0 | 0 | 14 |

| Scori | ng Sumn | nary | |
|-------|---------|------|---|
| 1st | 12:59 | VT | Keene 15 yd pass from Willis (Johnson kick) 5-76 2:01: UM 0 - VT 7 |
| | 06:29 | UM | Baxa 33 yd field goal |
| | | | 13-60 6:30; UM 3 - VT 7 |
| 2nd | 14:28 | UM | Langham 3 yd pass from Perry (Baxa kick) |
| | | | 1-3 0:05; UM 10 - VT 7 |
| | 10:06 | VT | Turner 20 yd run (Johnson kick) |
| | | | 10-75 4:22; UM 10 - VT 14 |
| | 00:33 | UM | Perry 1 yd run (Baxa kick) |
| | | | 10-71 2:36; UM 17 - VT 14 |
| 3rd | 09:40 | UM | Davis 42 yd run (Baxa kick) |
| | | | 8-71 2:18; UM 24 - VT 14 |
| | 05:47 | UM | Thomas 51 yd punt return (Baxa kick) |
| | | | UM 31 - VT 14 |
| | 01:17 | UM | Davis 16 yd pass from Perry (Baxa kick) |
| | | | 5-39 2:38; UM 38 - VT 14 |

| | UM | VT |
|--------------------------------|---------|---------|
| FIRST DOWNS | 17 | 22 |
| RUSHES-YARDS (NET) | 32-168 | 33-119 |
| PASSING YDS (NET) | 171 | 216 |
| Passes Att-Comp-Int | 21-34-0 | 18-36-2 |
| TOTAL OFFENSE PLAYS-YARDS | 66-339 | 69-335 |
| Fumbles: Number-Lost | 1-0 | 1-1 |
| Punt Returns-Yards-TDs | 3-77-1 | 0-0-0 |
| Kickoff Returns-Yards-TDs | 0-0-0 | 2-30-0 |
| Interception Returns-Yards-TDs | 2-30-0 | 0-0-0 |
| Punts (Number-Avg) | 7-37.7 | 6-40.3 |
| Penalties-Yards | 11-71 | 3-35 |
| Possession Time | 31:19 | 28:41 |
| Third-Down Conversions | 7 of 15 | 2 of 12 |
| Fourth-Down Conversions | 0 of 0 | 1 of 3 |
| Red-Zone Scores-Chances | 4-4 | 2-3 |
| Sacks By: Number-Yards | 4-32 | 2-16 |

RUSHING: Miami: Davis 7-77; HOmer 12-69; Perry 9-16; Dallas 2-8; TM 2--2; VT: Peoples 10-40; Holston 6-33; Turner 3-25; Willis 11-13; Wheatley 2-10; Fox 1--2

PASSING: Miami: Perry 21-34-0-171; VT: Willis 18-36-2-216

RECEIVING: Miami: Thomas 4-32; Mallory 3-28; Dallas 3-24; Homer 2-21; Harley 2-4; Cager 1-33; Davis 1-16; Pope 1-11; Wiggins 1-9; Jordan 1-5; LAngham 1-3; Perry 1--15; VT: Hazelton 5-58; Turner 4-80; Keene 3-53; PAtterson 3-25; Peoples 2-10; Fox 1-10

GAME 12 | NOV. 24 | MIAMI GARDENS, FLA.

| #24/#24 PITT | 3 |
|--------------|----|
| MIAMI | 24 |

| Score by Quarters | 1 | 2 | 3 | 4 | Score |
|----------------------|---|---|---|---|-------|
| Pitt (7-5, 6-2 ACC) | 0 | 0 | 3 | 0 | 3 |
| Miami (7-5, 4-4 ACC) | 3 | 7 | 7 | 7 | 24 |

| Scor | ing Sun | nmary | , |
|------|---------|-------|--------------------------------------|
| 1st | 10:17 | UM | Baxa 37 yd field goal |
| | | | 6-62 1:09; UP 0 - UM 3 |
| 2nd | 09:08 | UM | Dallas 65 yd punt return (Baxa kick) |
| | | | UP 0 - UM 10 |
| 3rd | 03:27 | UP | Kessman 40 vd field goal |
| | | | 7-37 2:51: UP 3 - UM 10 |
| | 02:49 | UM | Homer 64 vd run (Baxa kick) |
| | | | 2-75 0:38: UP 3 - UM 17 |
| 4th | 10.58 | UM | Dallas 3 vd run (Baxa kick) |
| | 10.50 | 0 | 7-81 3:12; UP 3 - UM 24 |

| | UP | UM |
|--------------------------------|---------|---------|
| FIRST DOWNS | 11 | 12 |
| RUSHES-YARDS (NET) | 38-69 | 32-293 |
| PASSING YDS (NET) | 131 | 52 |
| Passes Att-Comp-Int | 15-24-0 | 6-24-0 |
| TOTAL OFFENSE PLAYS-YARDS | 62-200 | 56-345 |
| Fumbles: Number-Lost | 1-1 | 3-2 |
| Punt Returns-Yards-TDs | 2-1-0 | 3-71-1 |
| Kickoff Returns-Yards-TDs | 1-18-0 | 0-0-0 |
| Interception Returns-Yards-TDs | 0-0-0 | 0-0-0 |
| Punts (Number-Avg) | 12-53.3 | 7-40.7 |
| Penalties-Yards | 10-100 | 3-30 |
| Possession Time | 35:34 | 24:26 |
| Third-Down Conversions | 1 of 15 | 2 of 12 |
| Fourth-Down Conversions | 0 of 1 | 1 of 2 |
| Red-Zone Scores-Chances | 1-1 | 2-3 |
| Sacks By: Number-Yards | 1-4 | 6-46 |

RUSHING: Pitt: Hall 4-47; Ffrench 1-31; Ollison 9-28; Aston 2-5; arter 1-1; Sibley, Jr. 1--1; Mack 1--8; Pickett 9--34; Miami: Homer 8-168; Perry 5-46; Dallas 8-39; Gray 2-25; Davis 8-15

PASSING: Pitt: Pickett 14-22-0-130; George, Jr. 1-2-0-1; Miami: Perry 6-24-0-52

RECEIVING: Pitt: Araujo-Lopes 6-67; Ffrench 3-13; Mack 2-30; Ollison 1-16; Carter 1-6; Aston 1-3; Hall 1--4; Miami: Harley 2-18; Njoku 1-11; Homer 1-11; Cager 1-8; Langham 1-4

| 2019 | MIAMI HURRICANE | S - NUMER | ICAL ROST | ER | | |
|------|-----------------------|-----------|-----------|-----|-------|--|
| NO | NAME | POS | НТ | WT | CL. | HOMETOWN (PREVIOUS SCHOOL) (HIGH SCHOOL |
| 1 | Lorenzo Lingard | RB | 6-0 | 202 | So. | Orange City, Fla. (University |
| 1 | Nesta Jade Silvera | DL | 6-2 | 302 | So. | Pembroke Pines, Fla. (Plantation American Heritage |
| 2 | Trajan Bandy | CB | 5-9 | 190 | Jr. | Miami, Fla. (Columbus |
| 2 | K.J. Osborn | WR | 6-0 | 205 | R-Sr. | Ypsilanti, Mich. (Buffalo) (IMG Academy |
| 3 | Gilbert Frierson | STRK | 6-1 | 200 | R-Fr. | Coral Gables, Fla. (Coral Gables Senio |
| 3 | Michael Harley | WR | 5-9 | 180 | Jr. | Fort Lauderdale, Fla. (St. Thomas Aguinas |
| 4 | Keontra Smith | DB | 5-11 | 195 | Fr. | West Park, Fla. (Chaminade-Madonna |
| 4 | Jeff Thomas | WR | 5-10 | 180 | Jr. | East St. Louis, III. (East St. Louis |
| 5 | Amari Carter | S | 6-0 | 200 | So. | Palm Beach Gardens, Fla. (Palm Beach Gardens |
| 5 | N'Kosi Perry | QB | 6-4 | 195 | R-So. | Ocala, Fla. (Vanguard |
| 6 | Sam Brooks, Jr. | LB | 6-2 | 210 | Fr. | Miami Gardens, Fla. (Miami Northwestern |
| 6 | Mark Pope | WR | 6-1 | 180 | So. | Miami, Fla. (Southridge |
| 7 | Al Blades, Jr. | CB | 6-1 | 190 | So. | Fort Lauderdale, Fla. (St. Thomas Aquinas |
| 7 | Brian Hightower | WR | 6-3 | 210 | So. | Crenshaw, Calif. (IMG Academy |
| 8 | DJ Ivey | CB | 6-1 | 195 | So. | Homestead, Fla. (South Dade |
| 8 | Dee Wiggins | WR | 6-3 | 200 | So. | Miami, Fla. (Southridge |
| 9 | Avery Huff | LB | 6-3 | 200 | Fr. | Fort Lauderdale, Fla. (St. Thomas Aquinas |
| 9 | Brevin Jordan | TE | 6-3 | 245 | So. | Las Vegas, Nev. (Bishop Gormar |
| 11 | Carson Proctor | QB | 6-4 | 215 | R-Jr. | Vero Beach, Fla. (Coffeyville CC) (Arkansas) (Vero Beach |
| 12 | Jahfari Harvey | DL | 6-4 | 240 | Fr. | Port St. Lucie, Fla. (Vero Beach |
| 12 | Jeremiah Payton | WR | 6-1 | 195 | Fr. | Jacksonville, Fla. (Fletche |
| 13 | DeeJay Dallas | RB | 5-10 | 215 | Jr. | Brunswick, Ga. (Glynn Academy |
| 15 | Gregory Rousseau | DL | 6-6 | 260 | R-Fr. | Coconut Creek, Fla. (Champagnat Catholic |
| 15 | Jarren Williams | QB | 6-2 | 210 | R-Fr. | Lawrenceville, Ga. (Central Gwinnet |
| 16 | Ryan Rizk | QB | 6-1 | 166 | R-Fr. | Boynton Beach, Fla. (American Heritage - Delray |
| 17 | Peyton Matocha | QB | 6-4 | 204 | Fr. | Houston, Texas (St. Thomas |
| 17 | Jack Spicer | Р | 6-3 | 220 | R-Sr. | Estero, Fla. (Florida) (Estero |
| 17 | Waynmon Steed | LB | 5-11 | 220 | R-So. | Miami, Fla. (Centra |
| 18 | Tate Martell | QB | 5-11 | 210 | R-So. | Las Vegas, Nev. (Ohio State) (Bishop Gorman |
| 20 | Robert Knowles | S | 6-1 | 195 | R-Sr. | Miami, Fla. (Edisor |
| 21 | Bubba Baxa | PK | 6-0 | 215 | So. | Pasadena, Texas (Pasadena Memoria |
| 21 | Bubba Bolden | S | 6-3 | 200 | R-So. | Las Vegas, Nev. (USC) (Bishop Gorman |
| 22 | Robert Burns | RB | 5-11 | 225 | R-So. | Miami, Fla. (Gulliver Pre |
| 22 | Cameron Williams | DL | 6-4 | 250 | Fr. | Hollywood, Fla. (Chaminade-Madonna |
| 23 | Te'Cory Couch | СВ | 5-10 | 165 | Fr. | Fort Lauderdale, Fla. (Chaminade-Madonna |
| 23 | Cam'Ron Harris | RB | 5-10 | 205 | So. | Opa Locka, Fla. (Carol City |
| 24 | Christian Williams | CB | 6-1 | 189 | Fr. | Daphne, Ala. (Daphne |
| 26 | Gurvan Hall, Jr. | S | 6-0 | 195 | So. | West Palm Beach, Fla. (Palm Beach Gardens |
| 27 | Nigel Bethel, Jr. | CB | 6-0 | 175 | R-Fr. | Miami, Fla. (Miami Northwesterr |
| 27 | Marshall Few | WR | 5-11 | 180 | Jr. | Ponte Vedra Beach, Fla. (Ponte Vedra |
| 29 | Jimmy Murphy | RB | 5-7 | 195 | R-Sr. | Avon, Conn. (Avor |
| 30 | Romeo Finley | STRK | 6-1 | 218 | Sr. | Fort Walton Beach, Fla. (Niceville |
| 34 | Elias Lugo-Fagundo | WR | 6-0 | 194 | R-So. | Cabo Rojo, Puerto Rico (IMG Academy |
| 34 | Ryan Ragone | STRK | 5-11 | 208 | R-Fr. | Houston, Texas (Arkansas State) (Pasadena Memoria |
| 35 | Zac Smith | LB | 6-2 | 225 | Fr. | Bradenton, Fla. (Braden Rive |
| 36 | Andrew Barnes | S | 6-0 | 190 | Fr. | Silver Springs, Md. (Walter Johnson |
| 37 | Colvin Alford | STRK | 6-0 | 195 | R-So. | Miami, Fla. (Coral Reef Senio |
| 38 | Robert Brand | CB | 5-11 | 180 | R-So. | Windermere, Fla. (Windermere Prep) (Colgate |
| 39 | Gannon Feldmann | S | 5-10 | 200 | Fr. | Danville, Pa. (IMG Academy |
| 40 | Luis Gutierrez, Jr. | СВ | 5-9 | 155 | Fr. | Key Biscayne, Fla. (IMG Academy |
| 40 | Will Huggins | WR | 6-2 | 205 | R-Fr. | Richland, Wash. (IMG Academy |
| 41 | Michael Parrott | FB | 5-11 | 235 | R-So. | Canton, N.C. (Alabama) (Pisgal |
| 41 | Darian Stephenson | LB | 6-1 | 212 | R-Fr. | Miami, Fla. (Westminster Christian |
| 43 | Nat Opoku | STRK | 6-3 | 220 | R-Sr. | Fords, N.J. (Marshall) (Woodbridge |
| 44 | Realus George, Jr. | FB | 6-2 | 245 | R-Fr. | Atlanta, Ga. (Pace Academy |
| 44 | Bradley Jennings, Jr. | LB | 6-1 | 230 | R-So. | Jacksonville, Fla. (Sandalwood |
| 45 | Bryan Levine | DL | 6-3 | 240 | Fr. | Los Angeles, Calif. (Brentwood School |

2019 MIAMI HURRICANES - NUMERICAL ROSTER

| NAME | 110 | | | | 14/7 | | |
|--|-----|------------------------|----|-----|------|-------|---|
| 46 Suleman Burrows CB 5-9 179 R-Jr. St. Louis. Mo. (John Burroughs School) 46 Nicholas Ducheline TE 6-3 210 R-Jr. Pembroke Pines, Fila. (Jode Christan) 47 Turner Davidson K 5-9 155 R-So. San Antonio, Texas (Ronald Reagan) 47 Mykel Tubbs WR 6-3 120 Fr. Altanta, Se. (Holy Imocents Episcopal) 48 Jake Hoffman LB 6-1 204 Fr. Hullywood, Fila. (Charliand-Madorna) 49 Mason Napper LS 6-1 204 Fr. Merita, G. (Lassier) 50 D.J Scafe, Jr. OL 6-3 300 So. Mamin, Fila. (Southridge) 51 D.J Scafe, Jr. LB 6-2 232 R-Fr. Homestead, Fila. (South Dade) 52 Calveland Reed, Jr. LB 6-2 232 R-Fr. Homestead, Fila. (South Dade) 53 Jakai Clark OL 6-3 313 R-Fr. Homestead, Fila. (South Dade) <td></td> <td></td> <td></td> <td></td> <td></td> <td></td> <td>, , , , , , , , , , , , , , , , , , , ,</td> | | | | | | | , |
| 46 Nicholas Ducheine TE 6-3 210 RJr. Pembroke Pines, Fla. (Dade Christan) 47 Tumer Davidson K 5-9 155 RSo. San Antonic praces (Ronald Reagan) 47 Mykel Tubbs WR 6-3 185 Fr. Atlanta, Ga. (Holy Innocents Episcopal) 48 Rober Prosek TE 6-4 226 Fr. Hollywood, Fia. (Chaminade-Madonna) 49 Mason Napper LS 6-1 204 Fr. Ky Largo, Fia. (Coral Shores) 49 Shawn Walker LB 6-2 235 R-Jr. F. L. Lauderdael, La (Cardinal Gibbot) 51 DJ Scaffe, Jr. OL 6-3 300 So. Hamistan, E. (Cardinal Gibbot) 52 Patrick, Joyner, Jr. LB 6-2 232 R-Fr. Homestead, Fla. (South Dade) 52 Patrick, Joyner, Jr. LB 6-2 235 R-Fr. Homestead, Fla. (Subt) Dade 52 Patrick, Joyner, Jr. LB 6-2 235 R-Fr. Homestead, Fla. (So | | | | | | | · · · · · · · · · · · · · · · · · · · |
| 47 Turner Davidson K 5-9 155 R-So. San Antonio, Taxas (Ronald Reagan) 47 Mykel Tubbs WR 6-3 185 Fr. Atlanta, Ga. (Hot) (Innocents Episcopal) 48 Jake Hoffman LB 6-1 204 Fr. Hollywood, Fia. (Chaminade-Madonna) 48 Robert Prosek TE 6-4 226 Fr. Key Largo, Fia. (Coral Shores) 49 Mason Napper LS 6-1 204 Fr. Key Largo, Fia. (Coral Shores) 51 DJ Scafe, Jr. OL 6-3 30 So. Marining Fia. (Southfidge) 52 Patrick, Joyner, Jr. LB 6-2 232 R-Fr. For Meade, Fia. (Fort Meade) 52 Cleveland Reed, Jr. OL 6-3 313 R-Fr. For Meade, Fia. (Card Meade) 52 Zach McCloud LB 6-2 231 Fr. For Meade, Fia. (Card Meade) 55 Navaughin Donaldson OL 6-6 345 Jr. Merin. Mexicosomile, Fia. (Rain M | | | | | | | |
| 47 Mykel Tubbs WR 6-3 185 Fr. Allanta, Ga. (Holy Innocents Episcopal) 48 Jake Hoffman LB 6-1 224 Fr. Hollywood, Fla. (Chamilade-Madous) 49 Mason Napper LS 6-1 204 Fr. Key Largo, Fla. (Coral Shores) 49 Shaw Walker LB 6-2 235 R-Jr. Fl. Lauderdale, Ica (Carlinal Gibba) 51 DJ Scafe, Jr. OL 6-3 300 So. Milmin, Fla. (Carlinal Gibba) 52 Patrick, Joyner, Jr. LB 6-2 232 R-Fr. Homestead, Fla. (Southridge) 52 Patrick, Joyner, Jr. LB 6-2 232 R-Fr. Homestead, Fla. (Flort Meade, Fla. (Flort Meade) 52 Patrick, Joyner, Jr. LB 6-2 235 Sr. Lantana, Fla. (Grade) 53 Jaka (Carlina) DL 6-6 345 Jr. Lantana, Fla. (Grade) 53 Jaka (Carlina) DL 6-6 345 Jr. Lantana, Fla. (Grade) | | | | | | | · · · · · · · · · · · · · · · · · · · |
| 48 Jake Hoffman LB 6-1 204 Fr. Hollywood, Fla. (Danminade-Madonna) 49 Mason Napper LS 6-1 204 Fr. Key Largo, Fla. (Coral Shores) 49 Mason Napper LS 6-1 204 Fr. Name Marketta, Ga. (Lassiter) 51 DJ Scafe, Jr. OL 6-3 300 So. Marietta, Ga. (Lassiter) 52 Patrick Joyner, Jr. LB 6-2 232 R-Fr. Homestead, Fla. (South Dade) 53 Jakai Clark OL 6-2 231 Fr. For Homede, Fla. (Fort Meade) 53 Zach McCloud LB 6-2 235 Sr. Lantana, Fla. (Santaluces) 55 Navaughn Donaldson OL 6-6 345 Jr. Malmir, Fla. (Millami Central) 55 Navaughn Donaldson LB 6-1 230 Sr. Lantana, Fla. (Santaluces) 56 Michele Pinckney LB 6-1 230 Sr. Grandel Pinckney 57 Kai-L | | | | | | | · · · · · · · · · · · · · · · · · · · |
| 48 Robert Prosek TE 6-1 226 Fr. Key Largo, Fla. (Coral Shores) 49 Mason Napper LS 6-1 204 Fr. Marietta, Ga. (Lassiter) 49 Shawn Walker LB 6-2 235 R-Jr. Ft. Lauderdale, Fla. (Cardinal Gibbons) 51 DJ Scarle, Jr. OL 6-3 300 So. Milami, Fla. (South Bode) 52 Patrick Joyner, Jr. LB 6-2 232 R-Fr. Honseled, Fla. (Fort Meade) 52 Cleveland Reed, Jr. OL 6-3 313 R-Fr. Fort Meade, Fla. (Fort Meade) 53 Jakaci Clark OL 6-6 345 Jr. Lantana, Fla. (Santaluces) 54 Jakaci Clark OL 6-6 345 Jr. Milami, Fla. (Marini Central) 55 Navaughn Donaldson D. 6-6 345 Jr. Milami, Fla. (Marini Central) 56 Michael Pinckney LB 6-1 230 Sr. Jackney Milami, Fla. (Marini Central) | | • | | | | | · · · · · · · · · · · · · · · · · · · |
| 49 Mason Napper LS 6-1 204 Fr. Márietta, Ga. (Lassiter) 49 Shawn Walker LB 6-2 235 R-Jr. Ft. Lauderdale, Fla. (Cardinal Gibbons) 51 DJ Scafle, Jr. OL 6-3 300 So. Miamin, Fla. (Southridge) 52 Patrick Joyner, Jr. LB 6-2 232 R-Fr. Homestead, Fla. (South Dade) 52 Cleveland Reed, Jr. OL 6-2 231 Fr. For Meade, Fla. (Fort Meade) 53 Zach McCloud LB 6-2 235 Sr. Lantana, Fla. (Santaluces) 55 Navaughn Donaldson OL 6-6 345 Jr. Malmin, Fla. (Milami Central) 55 Navaughn Donaldson LB 6-1 230 Sr. Lantana, Fla. (Santaluces) 56 Michael Pinckney LB 6-1 230 Sr. Orange Park, Fla. (Oakleaf) 57 Kai-Leon Herbert OL 6-5 302 R-So. Plantation, Fla. (Wilder Academy) | | | | | | | , |
| Shawn Walker | | | | | | | , · · · · · · · · · · · · · · · · · · · |
| 51 DJ Scaife, Jr. OL 6-3 300 So. Mamm, Fla. (Southridge) 52 Patrick Joyner, Jr. LB 6-2 232 R-Fr. Homestaad, Fla. (South Dade) 52 Clevelland Reed, Jr. OL 6-3 313 R-Fr. Fort Meade, Fla. (Fort Meade) 53 Jack McCloud LB 6-2 235 Sr. Laganville, Ga. (Grayson) 55 Navaughn Donaldson OL 6-6 345 Jr. Miami, Fla. (Miami Central) 55 Shaquille Quarterman LB 6-1 240 Sr. Jacksonville, Fla. (Raines) 56 Michael Pinckney LB 6-1 230 Sr. Jacksonville, Fla. (Raines) 57 Kai-Leon Herbert OL 6-5 302 R-So. Plantation, Fla. (Plantation American Heritage) 58 Clay James LS 5-9 200 R-Fr. Coca, Fla. (Coca, Fla. (| | | | | | | , |
| 52 Patrick Joyner, Jr. LB 6-2 232 R-Fr. Homestead, Fla. (South Dade) 52 Cleveland Reed, Jr. OL 6-3 313 R-Fr. Fort Meade, Fla. (Fort Meade) 53 Jakai Clark OL 6-2 2310 Fr. Loganville, Ga. (Grayson) 53 Zach McCloud LB 6-2 235 Sr. Lantana, Fla. (Santaluces) 55 Navaughn Donaldson OL 6-6 345 Jr. Maim, Fla. (Milami Central) 55 Shaquille Quarterman LB 6-1 230 Sr. Orange Park, Fla. (Oakleaf) 56 Michael Pinckney LB 6-1 230 Sr. Jacchon Horbert Orange Park, Fla. (Oakleaf) 56 Clay James LS 5-9 200 R-Fr. Mcxico City, Mexico (Midaceany) 60 Zion Nelson OL 6-5 285 Fr. Mexico City, Mexico (Midaceany) 61 Jacob Muñoz LS 5-11 200 R-Jr. Allanta, Ga. (Mount Vernon) </td <td></td> <td></td> <td></td> <td></td> <td></td> <td></td> <td>,</td> | | | | | | | , |
| 52 Cleveland Reed, Jr. OL 6-3 313 R-Fr. Fort Meade, Fla. (Fort Meade) 53 Jakai Clark OL 6-2 310 Fr. Logarville, Ga. (Grayson) 53 Zach McCloud LB 6-2 235 Sr. Lantana, Fla. (Galtadues) 55 Navaughn Donaldson OL 6-6 345 Jr. Miami, Fla. (Miami Central) 55 Shaqille Quarterman LB 6-1 230 Sr. Orange Park, Fla. (Coltade) 56 Michael Pinckney LB 6-1 230 Sr. Jacksonville, Fla. (Raines) 57 Kal-Leon Herbert OL 6-5 302 R-So. Plantation, Fla. (Pontaliation American Heritage) 58 Clay James LS 5-9 200 R-Fr. Coos, Plantation, Fla. (Pontaliation American Heritage) 59 Alan Nadelsticher LS 6-0 182 Fr. Mexico City, Mexico (Mis Academy) 60 Zion Nelson OL 6-5 285 Fr. Mexico Sumt | | | | | | | · · · · · · · · · · · · · · · · · · · |
| 53 Jakai Clark OL 6-2 310 Fr. Logamille, Ga. (Grayson) 53 Zach McCloud LB 6-2 235 Sr. Lantana, Fla. (Santaluces) 55 Navaughn Donaldson OL 6-6 345 Jr. Missing Candillor 56 Michael Pinckney LB 6-1 240 Sr. Orange Park, Fla. (Oakleaf) 57 Kai-Leon Herbert OL 6-5 302 R-So. Plantation, Fla. (Plantation American Heritage) 58 Clay James LS 5-9 200 R-Fr. Cocoa, Fla. (Cocoa) 59 Alan Nadelsticher LS 6-9 200 R-Fr. Mexico City, Mexico (IMG Academy) 60 Zion Nelson OL 6-5 285 Fr. Mexico City, Mexico (IMG Academy) 61 Jacob Murioz LS 5-11 200 R-Jr. Alantanta, Ga. (Mount Vernon) 65 Corey Gaynor OL 6-3 306 R-Fr. College Park, Ga. (Hutchinson C.C.) (Hapeville Charter) | | | | | | | |
| 53 Zach McCloud LB 6-2 235 Sr. Lanfana, Fla. (Santaluces) 55 Navaughn Donaldson OL 6-6 345 Jr. Miamin, Fla. (Miami, Fla. (Miami, Fla. (Miami, Fla.) 55 Shaquille Quarterman LB 6-1 240 Sr. Orange Park, Fla. (Qoakleaf) 56 Michael Pinckney LB 6-1 230 Sr. Jacksonville, Fla. (Raines) 57 Kai-Leon Herbert OL 6-5 302 R-So. Plantation, Fla. (Plantation American Heritage) 58 Clay James LS 5-9 200 R-Fr. Cocoa, Fla. (Cocoa) 59 Alan Nadelsticher LS 6-0 182 Fr. Mexico City, Mexico (IMG Academy) 60 Zion Nelson OL 6-5 302 R-Fr. Mexico City, Mexico (IMG Academy) 61 Jacob Muñoz LS 5-11 200 R-Jr. Altanta, Ga. (Mount Vernon) 65 Cursey Caynor OL 6-4 301 R-So. Spirit Lake, Idea, Idea, Idea, Id | | | | | | | |
| 55 Navaughn Donaldson OL 6-6 345 Jr. Milamir, Fla. (Miami Central) 55 Shaquille Quarterman LB 6-1 240 Sr. Orange Park, Fla. (Oakleaf) 56 Michael Pinckney LB 6-1 230 Sr. Jacksonville, Fla. (Raines) 57 Kai-Leon Herbert OL 6-5 302 R-So. Plantation, Fla. (Plantation American Heritage) 58 Clay James LS 5-9 200 R-Fr. Cocoa, Fla. (Cocoa) 59 Alan Nadelsticher LS 6-0 182 Fr. Mexico City, Mexico (IMG Academy) 60 Zion Nelson OL 6-5 285 Fr. Sumter, S.C. (Sumter) 61 Jacob Muñoz LS 5-11 200 R-Fr. Call Mulchinson C.C.) (Hapeville Charler) 61 Jacob Muñoz LS 5-11 200 R-Fr. College Park, Ga. (Hutchinson C.C.) (Hapeville Charler) 61 Jacob Muñoz LS 5-11 200 R-Fr. College Park, Ga. (Hutchins | | | | | | | |
| 55 Shaquille Quarterman LB 6-1 240 Sr. Orange Park, Fla. (Qaklear) 56 Michael Pinckney LB 6-1 230 Sr. Jacksonville, Fla. (Raines) 57 Kai-Leon Herbert OL 6-5 302 R-So. Plantation, Fla. (Plantation American Heritage) 58 Clay James LS 5-9 200 R-Fr. Cocoa, Fla. (Cocoa) 59 Alan Nadelsticher LS 5-9 200 R-Fr. Mexico City, Mexico (IMG Academy) 60 Zion Nelson OL 6-5 285 Fr. Sumter, Sc. C, Sumter) 61 Jacob Muñoz LS 5-11 200 R-Jr. Atlanta, Ga. (Mount Vernon) 65 Corey Gaynor OL 6-4 301 R-So. Parkland, Fla. (Douglas) 66 Ousman Traore OL 6-3 306 R-Fr. College Park, Ga. (Hutchinson C.C.) (Hapeville Charter) 67 Zach Dykstra OL 6-6 300 R-Fr. Ocaesaide, Called, Charter | | | | | | | |
| 56 Michael Pinckney LB 6-1 230 Sr. Jacksonville, Fla. (Raines) 57 Kai-Leon Herbert OL 6-5 302 R-So. Plantation, Fla. (Plantation American Heritage) 86 Clay James LS 5-9 200 R-Fr. Cocoa, Fla. (Cocoa) 59 Alan Nadelsticher LS 6-0 182 Fr. Mexico City, Mexico (IMG Academy) 60 Zion Nelson OL 6-5 285 Fr. Sumtler, S.C. (Sumtler) 61 Jacob Muñoz LS 5-11 200 R-Jr. Atlanta, Ga. (Mount Vernon) 65 Corey Gaynor OL 6-4 301 R-So. Parkland, Ga. (Hutchinson C.C.) (Happeville Charter) 67 Zach Dykstra OL 6-6 300 R-Fr. College Park, Ga. (Hutchinson C.C.) (Happeville Charter) 68 Michael Scibelli DL 6-1 290 R-Fr. College Park, Ga. (Hutchinson C.C.) (Happeville Charter) 71 Jared Moose' Griffith OL 6-3 305 R-Fr.< | | • | | | | | , |
| 57 Kai-Leon Herbert OL 6-5 302 R-So. Plantation, Fla. (Plantation American Heritage) 58 Clay James LS 5-9 200 R-Fr. Cocoa, Fla. (Cocoa) 59 Alan Nadelsticher LS 6-0 182 Fr. Mexico City, Mexico (IMG Academy) 60 Zion Nelson OL 6-5 285 Fr. Atlanta, Ga. (Mount Vernon) 61 Jacob Muñoz LS 5-11 200 R-Jr. Atlanta, Ga. (Mount Vernon) 65 Corey Gaynor OL 6-4 301 R-So. Parkland, Fla. (Douglas) 66 Ousman Traore OL 6-3 306 R-Fr. College Park, Ga. (Hutchinson C.C.) (Hapeville Charter) 67 Zach Dykstra OL 6-6 300 R-So. Spirit Lake, lowa (Spirit Lake) 68 Michael Scibelli DL 6-1 290 R-Fr. College Park, Ga. (Hutchinson C.C.) (Hapeville Charter) 71 Jard Marcias Marcias Atlanta Marcias Atlanta Marcias Atlanta Marcias | | • | | | | | • |
| 58 Clay James LS 5-9 200 R-Fr. Cocoa, Fla. (Cocoa) 59 Alan Nadelsticher LS 6-0 182 Fr. Mexico City, Mexico (IMG Academy) 60 Zion Nelson OL 6-5 285 Fr. Sumter, S.C. (Sumter) 61 Jacob Muñoz LS 5-11 200 R-Jr. Atlanta, Ga. (Mount Vernon) 65 Corey Gaynor OL 6-4 301 R-So. Parkland, Fla. (Douglas) 66 Ousman Traore OL 6-6 300 R-Fr. College Park, Ga. (Hutchinson C.C.) (Happeville Charter) 67 Zach Dykstra OL 6-6 300 R-Fr. College Park, Ga. (Hutchinson C.C.) (Happeville Charter) 68 Michael Scibelli DL 6-1 290 R-Fr. Oceanside, D.C. (Shapeville Charter) 71 Jard "Moose" Griffith OL 6-3 305 R-Fr. Oceanside, D.C. (Shapeville Charter) 71 Scott Patchan DL 6-6 255 R-Sr. Lake Bluff, Ill. (B | | | | | | | |
| 59 Alan Nadelsticher LS 6-0 182 Fr. Mexico City, Mexico (IMG Academy) 60 Zion Nelson OL 6-5 285 Fr. Sumter, S.C., (Sumter) 61 Jacob Muñoz LS 5-11 200 R-Jr. Atlanta, Ga., (Mount Vermon) 65 Corey Gaynor OL 6-4 301 R-So. Parkland, Fla. (Douglas) 66 Ousman Traore OL 6-6 300 R-Fr. College Park, Ga. (Hutchinson C.C.) (Hapeville Charter) 67 Zach Dykstra OL 6-6 300 R-Fr. College Park, Ga. (Hutchinson C.C.) (Hapeville Charter) 68 Michael Scibelli DL 6-1 290 R-Fr. Oceanside, N.Y. (Oceanside, N.Y. (Oceanside, N.Y. (Oceanside) 71 Jarded "Moose" Griffith OL 6-3 305 R-Fr. Sarasota, Fla. (Riverview) 71 Scott Patchan DL 6-6 255 R-Sr. Lake Bluff, III. (Butler) (Lake Forest) 71 Jarde Holland Jr. R-Sr. Lake Bluff, III. (Bu | | | | | | | • |
| 60 Zion Nelson OL 6-5 285 Fr. Sumter, S.C. (Sumter) 61 Jacob Muñoz LS 5-11 200 R-Jr. Atlanta, Ga. (Mount Vernon) 65 Corey Gaynor OL 6-4 301 R-So. Parkland, Fla. (Douglas) 66 Ousman Traore OL 6-3 306 R-Fr. College Park, Ga. (Hutchinson C.C.) (Hapeville Charter) 67 Zach Dykstra OL 6-6 300 R-So. Spirit Lake, lowa (Spirit Lake) 68 Michael Scibelli DL 6-1 290 R-Fr. Oceanside, N.Y. (Oceanside) 71 Jared 'Moose' Griffith OL 6-3 305 R-Fr. Sarasota, Fla. (Riverview) 71 Scott Patchan DL 6-6 255 R-Sr. Bradenton, Fla. (IMG Academy) 72 Tommy Kennedy OL 6-4 294 R-Sr. Lake Bluff, III. (Butler) (Lake Forest) 74 John Campbell, Jr. OL 6-5 310 R-Fr. Lake Bluff, III. (Butler) (Lake Forest) </td <td></td> <td></td> <td></td> <td></td> <td></td> <td></td> <td></td> | | | | | | | |
| 61 Jacob Muñoz LS 5-11 200 R-Jr. Atlanta, Ga. (Mount Vernon) 65 Corey Gaynor OL 6-4 301 R-So. Parkland, Fla. (Douglas) 66 Ousman Traore OL 6-6 300 R-Fr. College Park, Ga. (Hutchinson C.C.) (Hapeville Charter) 67 Zach Dykstra OL 6-6 300 R-So. Spirit Lake, lowa (Spirit Lake) 68 Michael Scibelli DL 6-1 290 R-Fr. Oceanside, N.Y. (Oceanside) 71 Jared "Moose" Griffith OL 6-3 305 R-Fr. Sarasota, Fla. (Riverview) 71 Scott Patchan DL 6-6 255 R-Sr. Bradenton, Fla. (Riverview) 71 Scott Patchan DL 6-6 255 R-Sr. Bradenton, Fla. (Riverview) 72 Tommy Kennedy OL 6-6 305 R-Sr. Lake Bluff, Ill. (Butler) (Lake Forest) 74 John Campbell, Jr. OL 6-6 305 R-Sr. Lake Bluff, Ill. (Butler) (Lake F | | | | | | | • |
| 65 Corey Gaynor OL 6-4 301 R-So. Parkland, Fla. (Douglas) 66 Ousman Traore OL 6-3 306 R-Fr. College Park, Ga. (Hutchinson C.C.) (Hapeville Charter) 67 Zach Dykstra OL 6-6 300 R-So. Spirit Lake, lowa (Spirit Lake) 68 Michael Scibelli DL 6-1 290 R-Fr. Oceanside, N.Y. (Oceanside) 71 Jared "Moose" Griffith OL 6-3 305 R-Fr. Sarasota, Fla. (Riverview) 71 Scott Patchan DL 6-6 255 R-Sr. Bradenton, Fla. (Riverview) 71 Scott Patchan DL 6-6 255 R-Sr. Lake Bluff, III. (Butler) (Lake Forest) 72 Tommy Kennedy OL 6-6 305 R-Sr. Lake Bluff, III. (Butler) (Lake Forest) 74 John Campbell, Jr. OL 6-6 305 R-Sr. Bradenton, Fla. (Indenton) 75 Zalon'tae Hillery OL 6-6 305 R-So. Brushell | | | | | | | , |
| 66 Ousman Traore OL 6-3 306 R-Fr. College Park, Ga. (Hutchinson C.C.) (Hapeville Charter) 67 Zach Dykstra OL 6-6 300 R-So. Spirit Lake, lowa (Spirit Lake) 68 Michael Scibelli DL 6-1 290 R-Fr. Oceanside, N.Y. (Oceanside) 71 Jared "Moose" Griffith OL 6-3 305 R-Fr. Sarasota, Fla. (Riverview) 71 Scott Patchan DL 6-6 255 R-Sr. Bradenton, Fla. (IMG Academy) 72 Tommy Kennedy OL 6-4 294 R-Sr. Lake Bluff, Ill. (Buller) (Lake Forest) 74 John Campbell, Jr. OL 6-5 310 R-Fr. Ordnado, Fla. (Dr. Phillips) 75 Zalon'tee Hillery OL 6-6 305 R-So. Bruswick, Ga. (Glynn Academy) 77 Adam ElGammal OL 6-4 280 Fr. Baldwin, N.Y. (Christ The King) 81 Larry Hodges TE 6-2 230 Fr. Middle Village, N.Y. | | | | | | | · · · · · · · · · · · · · · · · · · · |
| 67 Zach Dykstra OL 6-6 300 R-So. Spirit Lake, lowa (Spirit Lake) 68 Michael Scibelli DL 6-1 290 R-Fr. Oceanside, N.Y. (Oceanside) 71 Jared "Moose" Griffith OL 6-3 305 R-Fr. Sarasota, Fla. (Riverview) 71 Scott Patchan DL 6-6 255 R-Sr. Bradenton, Fla. (IMG Academy) 72 Tommy Kennedy OL 6-4 294 R-Sr. Lake Bluff, Ill. (Butler) (Lake Forest) 74 John Campbell, Jr. OL 6-5 310 R-Fr. Orlando, Fla. (Dr. Phillips) 75 Zalon'tae Hillery OL 6-6 305 R-So. Brunswick, Ga. (Glynn Academy) 81 Jared Harrison-Hunte DL 6-4 300 Fr. Baldwin, N.Y. (Christ The King) 81 Larry Hodges TE 6-2 230 Fr. Middle Village, N.Y. (Christ The King) 81 Larry Hodges TE 6-2 230 Fr. Portsmouth, Va. (Oscar Frammel S | | Corey Gaynor | | | | | |
| 68 Michael Scibelli DL 6-1 290 R-Fr. Oceanside, N.Y. (Oceanside) 71 Jared "Moose" Griffith OL 6-3 305 R-Fr. Sarasota, Fla. (Riverview) 71 Scott Patchan DL 6-6 255 R-Sr. Bradenton, Fla. (IMG Academy) 72 Tommy Kennedy OL 6-4 294 R-Sr. Lake Bluff, III. (Butler) (Lake Forest) 74 John Campbell, Jr. OL 6-5 310 R-Fr. Orlando, Fla. (IDr. Phillips) 75 Zalon'tae Hillery OL 6-6 305 R-So. Brunswick, Ga. (Glynn Academy) 77 Adam ElGammal OL 6-4 300 Fr. Baldwin, N.Y. (Christ The King) 81 Larry Hodges TE 6-2 230 Fr. Middle Village, N.Y. (Christ The King) 81 Larry Hodges TE 6-2 230 Fr. Portsmouth, Va. (Oscar Frammel Smith) 82 Jarius Howard WR 5-10 175 Fr. Portsmouth, Va. (Oscar Frammel S | | | | | | | |
| 71 Jared "Moose" Griffith OL 6-3 305 R-Fr. Sarasota, Fla. (Riverview) 71 Scott Patchan DL 6-6 255 R-Sr. Bradenton, Fla. (IMG Academy) 72 Tommy Kennedy OL 6-4 294 R-Sr. Lake Bluff, III. (Butler) (Lake Forest) 74 John Campbell, Jr. OL 6-5 310 R-Fr. Orlando, Fla. (Dr. Phillips) 75 Zalon'tae Hillery OL 6-6 305 R-So. Brunswick, Ga. (Glynn Academy) 77 Adam ElGammal OL 6-4 300 Fr. Baldwin, N.Y. (Christ The King) 81 Jared Harrison-Hunte DL 6-4 280 Fr. Middle Village, N.Y. (Christ The King) 81 Larry Hodges TE 6-2 230 Fr. Tampa, Fla. (Jesuit) 82 Jarius Howard WR 6-6 226 R-So. Wayne Hills, N.J. (Wayne Hills) 83 Evidence Njoku WR 6-6 226 R-So. Wayne Hills, N.J. (Wayne Hills) | | | | | | | Spirit Lake, Iowa (Spirit Lake) |
| 71 Scott Patchan DL 6-6 255 R-Sr. Bradenton, Fla. (IMG Academy) 72 Tommy Kennedy OL 6-4 294 R-Sr. Lake Bluff, Ill. (Butler) (Lake Forest) 74 John Campbell, Jr. OL 6-5 310 R-Fr. Orlando, Fla. (Dr. Phillips) 75 Zalon'tae Hillery OL 6-6 305 R-So. Bruswick, Ga. (Glynn Academy) 77 Adam ElGammal OL 6-4 300 Fr. Baldwin, N.Y. (Christ The King) 81 Jard Harrison-Hunte DL 6-4 280 Fr. Middle Village, N.Y. (Christ The King) 81 Larry Hodges TE 6-2 230 Fr. Portsmouth, Va. (Oscar Frammel Smith) 82 Jarius Howard WR 5-10 175 Fr. Portsmouth, Va. (Oscar Frammel Smith) 83 Evidence Njoku WR 6-6 226 R-So. Wayne Hills, N.J. (Wayne Hills) 84 Josh Neely DL 6-3 255 Fr. Miami, Fla. (Wayne Hills) <td></td> <td></td> <td></td> <td></td> <td></td> <td></td> <td>Oceanside, N.Y. (Oceanside)</td> | | | | | | | Oceanside, N.Y. (Oceanside) |
| 72 Tommy Kennedy OL 6-4 294 R-Sr. Lake Bluff, III. (Butler) (Lake Forest) 74 John Campbell, Jr. OL 6-5 310 R-Fr. Orlando, Fla. (Dr. Phillips) 75 Zalon'tae Hillery OL 6-6 305 R-So. Brunswick, Ga. (Glynn Academy) 77 Adam ElGammal OL 6-4 300 Fr. Baldwin, N.Y. (Christ The King) 81 Jared Harrison-Hunte DL 6-4 280 Fr. Middle Village, N.Y. (Christ The King) 81 Larry Hodges TE 6-2 230 Fr. Tampa, Fla. (Jesuit) 82 Jarius Howard WR 5-10 175 Fr. Portsmouth, Va. (Oscar Frammel Smith) 83 Evidence Njoku WR 6-6 226 R-So. Wayne Hills, N.J. (Wayne Hills) 84 Josh Neely DL 6-3 255 Fr. Michael Irvin II TE 6-5 230 So. Jacksonville, Fla. (Providence School) 87 Michael Irvin II <td< td=""><td></td><td>Jared "Moose" Griffith</td><td></td><td></td><td></td><td></td><td>Sarasota, Fla. (Riverview)</td></td<> | | Jared "Moose" Griffith | | | | | Sarasota, Fla. (Riverview) |
| 74 John Campbell, Jr. OL 6-5 310 R-Fr. Orlando, Fla. (Dr. Phillips) 75 Zalon'tae Hillery OL 6-6 305 R-So. Brunswick, Ga. (Glynn Academy) 77 Adam ElGammal OL 6-4 300 Fr. Baldwin, N.Y. (Christ The King) 81 Jared Harrison-Hunte DL 6-4 280 Fr. Middle Village, N.Y. (Christ The King) 81 Larry Hodges TE 6-2 230 Fr. Tampa, Fla. (Jesuit) 82 Jarius Howard WR 5-10 175 Fr. Portsmouth, Va. (Oscar Frammel Smith) 83 Evidence Njoku WR 6-6 226 R-So. Wayne Hills, N.J. (Wayne Hills) 84 Josh Neely DL 6-3 255 Fr. Miami, Fla. (Miami Senior) 85 Will Mallory TE 6-5 230 So. Jacksonville, Fla. (Providence School) 87 Michael Irvin II TE 6-3 240 R-Jr. Ft. Lauderdale, Fla. (St. Thomas Aquinas) | | | | | | | |
| 75 Zalon'tae Hillery OL 6-6 305 R-So. Brunswick, Ga. (Glynn Academy) 77 Adam ElGammal OL 6-4 300 Fr. Baldwin, N.Y. (Christ The King) 81 Jared Harrison-Hunte DL 6-4 280 Fr. Middle Village, N.Y. (Christ The King) 81 Larry Hodges TE 6-2 230 Fr. Tampa, Fla. (Jesuit) 82 Jarius Howard WR 5-10 175 Fr. Portsmouth, Va. (Oscar Frammel Smith) 83 Evidence Njoku WR 6-6 226 R-So. Wayne Hills, N.J. (Wayne Hills) 84 Josh Neely DL 6-3 255 Fr. Miami, Fla. (Miami Senior) 85 Will Mallory TE 6-5 230 So. Jacksonville, Fla. (Providence School) 87 Michael Irvin II TE 6-3 240 R-Jr. Ft. Lauderdale, Fla. (St. Thomas Aquinas) 88 Brian Polendey TE 6-6 245 R-So. Denton, Texas (Guyer) | | Tommy Kennedy | | | | | Lake Bluff, III. (Butler) (Lake Forest) |
| 77 Adam ElGammal OL 6-4 300 Fr. Baldwin, N.Y. (Christ The King) 81 Jared Harrison-Hunte DL 6-4 280 Fr. Middle Village, N.Y. (Christ The King) 81 Larry Hodges TE 6-2 230 Fr. Tampa, Fla. (Jesuit) 82 Jarius Howard WR 5-10 175 Fr. Portsmouth, Va. (Oscar Frammel Smith) 83 Evidence Njoku WR 6-6 226 R-So. Wayne Hills, N.J. (Wayne Hills) 84 Josh Neely DL 6-3 255 Fr. Miami, Fla. (Miami Senior) 85 Will Mallory TE 6-5 230 So. Jacksonville, Fla. (Providence School) 87 Michael Irvin II TE 6-3 240 R-Jr. Ft. Lauderdale, Fla. (St. Thomas Aquinas) 88 Brian Polendey TE 6-6 245 R-So. Denton, Texas (Guyer) 90 Tyreic Martin DL 6-3 295 R-Jr. Lanett, Ala. (Valley) | | | | | | | Orlando, Fla. (Dr. Phillips) |
| 81 Jared Harrison-Hunte DL 6-4 280 Fr. Middle Village, N.Y. (Christ The King) 81 Larry Hodges TE 6-2 230 Fr. Tampa, Fla. (Jesuit) 82 Jarius Howard WR 5-10 175 Fr. Portsmouth, Va. (Oscar Frammel Smith) 83 Evidence Njoku WR 6-6 226 R-So. Wayne Hills, N.J. (Wayne Hills) 84 Josh Neely DL 6-3 255 Fr. Miami, Fla. (Miami Senior) 85 Will Mallory TE 6-5 230 So. Jacksonville, Fla. (Providence School) 87 Michael Irvin II TE 6-3 240 R-Jr. Ft. Lauderdale, Fla. (St. Thomas Aquinas) 88 Brian Polendey TE 6-6 245 R-So. Denton, Texas (Guyer) 90 Tyreic Martin DL 6-3 295 R-Jr. Lanett, Ala. (Valley) 91 Jordan Miller DL 6-4 325 R-Fr. Jacksonville, Fla. (Sandalwood) | | Zalon'tae Hillery | | 6-6 | | R-So. | Brunswick, Ga. (Glynn Academy) |
| 81 Larry Hodges TE 6-2 230 Fr. Tampa, Fla. (Jesuit) 82 Jarius Howard WR 5-10 175 Fr. Portsmouth, Va. (Oscar Frammel Smith) 83 Evidence Njoku WR 6-6 226 R-So. Wayne Hills, N.J. (Wayne Hills) 84 Josh Neely DL 6-3 255 Fr. Miami, Fla. (Miami Senior) 85 Will Mallory TE 6-5 230 So. Jacksonville, Fla. (Providence School) 87 Michael Irvin II TE 6-3 240 R-Jr. Ft. Lauderdale, Fla. (St. Thomas Aquinas) 88 Brian Polendey TE 6-6 245 R-So. Denton, Texas (Guyer) 90 Tyreic Martin DL 6-3 295 R-Jr. Lanett, Ala. (Valley) 91 Jordan Miller DL 6-4 325 R-Fr. Jacksonville, Fla. (Sandalwood) 92 Jason Blissett, Jr. DL 6-4 280 Fr. Queens, N.Y. (Poly Prep) 93 <td></td> <td>Adam ElGammal</td> <td></td> <td></td> <td></td> <td></td> <td>Baldwin, N.Y. (Christ The King)</td> | | Adam ElGammal | | | | | Baldwin, N.Y. (Christ The King) |
| 82 Jarius Howard WR 5-10 175 Fr. Portsmouth, Va. (Oscar Frammel Smith) 83 Evidence Njoku WR 6-6 226 R-So. Wayne Hills, N.J. (Wayne Hills) 84 Josh Neely DL 6-3 255 Fr. Miami, Fla. (Miami Senior) 85 Will Mallory TE 6-5 230 So. Jacksonville, Fla. (Providence School) 87 Michael Irvin II TE 6-3 240 R-Jr. Ft. Lauderdale, Fla. (St. Thomas Aquinas) 88 Brian Polendey TE 6-6 245 R-So. Denton, Texas (Guyer) 90 Tyreic Martin DL 6-3 295 R-Jr. Lanett, Ala. (Valley) 91 Jordan Miller DL 6-4 325 R-Fr. Jacksonville, Fla. (Sandalwood) 92 Jason Blissett, Jr. DL 6-4 280 Fr. Queens, N.Y. (Poly Prep) 93 Pat Bethel DL 6-3 290 Sr. Vero Beach, Fla. (Vero Beach) <td< td=""><td></td><td>Jared Harrison-Hunte</td><td>DL</td><td></td><td></td><td>Fr.</td><td>Middle Village, N.Y. (Christ The King)</td></td<> | | Jared Harrison-Hunte | DL | | | Fr. | Middle Village, N.Y. (Christ The King) |
| 83 Evidence Njoku WR 6-6 226 R-So. Wayne Hills, N.J. (Wayne Hills) 84 Josh Neely DL 6-3 255 Fr. Miami, Fla. (Miami Senior) 85 Will Mallory TE 6-5 230 So. Jacksonville, Fla. (Providence School) 87 Michael Irvin II TE 6-3 240 R-Jr. Ft. Lauderdale, Fla. (St. Thomas Aquinas) 88 Brian Polendey TE 6-6 245 R-So. Denton, Texas (Guyer) 90 Tyreic Martin DL 6-3 295 R-Jr. Lanett, Ala. (Valley) 91 Jordan Miller DL 6-4 325 R-Fr. Jacksonville, Fla. (St. Thomas Aquinas) 92 Jason Blissett, Jr. DL 6-4 325 R-Fr. Jacksonville, Fla. (Valley) 93 Pat Bethel DL 6-3 290 Sr. Vero Beach, Fla. (Vero Beach) 94 Louis Hedley P 6-4 230 R-So. Mandurah, Australia (City College of San Francisco) | | Larry Hodges | | | 230 | | |
| 84Josh NeelyDL6-3255Fr.Miami, Fla. (Miami, Fla. (Providence School))87Michael Irvin IITE6-5230So.Jacksonville, Fla. (St. Thomas Aquinas)88Brian PolendeyTE6-6245R-So.Denton, Texas (Guyer)90Tyreic MartinDL6-3295R-Jr.Lanett, Ala. (Valley)91Jordan MillerDL6-4325R-Fr.Jacksonville, Fla. (Sandalwood)92Jason Blissett, Jr.DL6-4280Fr.Queens, N.Y. (Poly Prep)93Pat BethelDL6-3290Sr.Vero Beach, Fla. (Vero Beach, Fla. (Vero Beach)94Louis HedleyP6-4230R-So.Mandurah, Australia (City College of San Francisco)94Trevon HillDL6-3245R-Sr.Virginia Beach, Va. (Virginia Tech) (Salem)95Jaelan PhillipsDL6-5245R-So.Redlands, Calif. (UCLA) (Redlands East Valley)96Jonathan FordDL6-5306Jr.Eake Worth, Fla. (Lake Worth Community)98Jalar HolleyDL6-2288Fr.Auburn, Ga. (Buford) | | Jarius Howard | WR | | | Fr. | Portsmouth, Va. (Oscar Frammel Smith) |
| 85Will MalloryTE6-5230So.Jacksonville, Fla. (Providence School)87Michael Irvin IITE6-3240R-Jr.Ft. Lauderdale, Fla. (St. Thomas Aquinas)88Brian PolendeyTE6-6245R-So.Denton, Texas (Guyer)90Tyreic MartinDL6-3295R-Jr.Lanett, Ala. (Valley)91Jordan MillerDL6-4325R-Fr.Jacksonville, Fla. (Sandalwood)92Jason Blissett, Jr.DL6-4280Fr.Queens, N.Y. (Poly Prep)93Pat BethelDL6-3290Sr.Vero Beach, Fla. (Vero Beach)94Louis HedleyP6-4230R-So.Mandurah, Australia (City College of San Francisco)94Trevon HillDL6-3245R-Sr.Virginia Beach, Va. (Virginia Tech) (Salem)95Jaelan PhillipsDL6-5245R-So.Redlands, Calif. (UCLA) (Redlands East Valley)96Jonathan FordDL6-5306Jr.Eake Worth, Fla. (Lake Worth Community)97Jonathan GarvinDL6-4256Jr.Lake Worth, Fla. (Lake Worth Community)98Jalar HolleyDL6-2288Fr.Auburn, Ga. (Buford) | | Evidence Njoku | WR | 6-6 | 226 | R-So. | Wayne Hills, N.J. (Wayne Hills) |
| 87Michael Irvin IITE6-3240R-Jr.Ft. Lauderdale, Fla. (St. Thomas Aquinas)88Brian PolendeyTE6-6245R-So.Denton, Texas (Guyer)90Tyreic MartinDL6-3295R-Jr.Lanett, Ala. (Valley)91Jordan MillerDL6-4325R-Fr.Jacksonville, Fla. (Sandalwood)92Jason Blissett, Jr.DL6-4280Fr.Queens, N.Y. (Poly Prep)93Pat BethelDL6-3290Sr.Vero Beach, Fla. (Vero Beach)94Louis HedleyP6-4230R-So.Mandurah, Australia (City College of San Francisco)94Trevon HillDL6-3245R-Sr.Virginia Beach, Va. (Virginia Tech) (Salem)95Jaelan PhillipsDL6-5245R-So.Redlands, Calif. (UCLA) (Redlands East Valley)96Jonathan FordDL6-5306Jr.Ft. Lauderdale, Fla. (Dillard)97Jonathan GarvinDL6-4256Jr.Lake Worth, Fla. (Lake Worth Community)98Jalar HolleyDL6-2288Fr.Auburn, Ga. (Buford) | 84 | Josh Neely | | | | | Miami, Fla. (Miami Senior) |
| Brian Polendey TE 6-6 245 R-So. Denton, Texas (Guyer) Por Tyreic Martin DL 6-3 295 R-Jr. Lanett, Ala. (Valley) D1 Jordan Miller DL 6-4 325 R-Fr. Jacksonville, Fla. (Sandalwood) D2 Jason Blissett, Jr. DL 6-4 280 Fr. Queens, N.Y. (Poly Prep) Queens, N.Y. (Poly Prep) Queens, N.Y. (Poly Prep) Queens, N.Y. (Poly Prep) R-So. Vero Beach, Fla. (Vero Beach) Por Hill DL 6-3 290 Sr. Vero Beach, Fla. (Vero Beach) Vero Beach, Fla. (Vero Beach) Vero Beach, Fla. (Vero Beach) R-So. Mandurah, Australia (City College of San Francisco) Vero Beach, Va. (Virginia Tech) (Salem) R-So. Virginia Beach, Va. (Virginia Tech) (Salem) R-So. Redlands, Calif. (UCLA) (Redlands East Valley) R-So. Jonathan Ford DL 6-5 306 Jr. Lake Worth, Fla. (Lake Worth Community) Jalar Holley DL 6-2 288 Fr. Auburn, Ga. (Buford) | | | | | | | |
| 90Tyreic MartinDL6-3295R-Jr.Lanett, Ala. (Valley)91Jordan MillerDL6-4325R-Fr.Jacksonville, Fla. (Sandalwood)92Jason Blissett, Jr.DL6-4280Fr.Queens, N.Y. (Poly Prep)93Pat BethelDL6-3290Sr.Vero Beach, Fla. (Vero Beach)94Louis HedleyP6-4230R-So.Mandurah, Australia (City College of San Francisco)94Trevon HillDL6-3245R-Sr.Virginia Beach, Va. (Virginia Tech) (Salem)95Jaelan PhillipsDL6-5245R-So.Redlands, Calif. (UCLA) (Redlands East Valley)96Jonathan FordDL6-5306Jr.Ft. Lauderdale, Fla. (Dillard)97Jonathan GarvinDL6-4256Jr.Lake Worth, Fla. (Lake Worth Community)98Jalar HolleyDL6-2288Fr.Auburn, Ga. (Buford) | | Michael Irvin II | | | | | Ft. Lauderdale, Fla. (St. Thomas Aquinas) |
| 91 Jordan Miller 92 Jason Blissett, Jr. 93 Pat Bethel 94 Louis Hedley 95 Jaelan Phillips 96 Jonathan Ford 97 Jonathan Garvin 98 Jalar Holley 99 DL 90 G-4 90 G-4 90 Fr. 90 Fr. 91 G-4 92 Sg. 94 Fr. 95 Pat Bethel 96 Jonathan Garvin 97 Jonathan Garvin 98 Jalar Holley 90 DL 91 G-4 92 G-4 93 Pat Bethel 95 Jaelan Phillips 96 Jonathan Garvin 97 Jonathan Garvin 98 Jalar Holley 99 DL 99 G-4 99 G-4 99 G-4 99 G-5 99 Jonathan Garvin 90 Jonathan Garvin 90 DL 90 G-5 90 Jonathan Garvin 90 Jonathan Garvin 91 Jonathan Garvin 92 Jaelan Phillips 93 Jaelan Phillips 94 Jaelan Phillips 95 Jaelan Phillips 96 Jonathan Garvin 97 Jonathan Garvin 98 Jalar Holley 99 DL 99 G-4 99 Jaelan Phillips 90 Jaelan Phillips 90 Jonathan Garvin 90 Jaelan Phillips 90 Jaelan Phillips 90 Jaelan Phillips 90 Jaelan Phillips 91 Jaelan Phillips 92 Jaelan Phillips 93 Jaelan Phillips 94 Louis Hedley 95 Jaelan Phillips 96 Jaelan Phillips 97 Jonathan Garvin 98 Jalar Holley 98 Jalar Holley 99 DL 99 Jaelan Phillips 90 Jaelan Phillips 91 Jaelan Phillips 92 Jaelan Phillips 93 Jaelan Phillips 94 Cyro Beach, Fla. (Vero Beach, Pla. (Vero Beach) 95 Jaelan Phillips 96 Jaelan Phillips 97 Jonathan Garvin 98 Jaelan Phillips 98 Jaelan Phillips 99 Jaelan Phillips 90 Jaelan Ph | | Brian Polendey | | | 245 | | Denton, Texas (Guyer) |
| 92Jason Blissett, Jr.DL6-4280Fr.Queens, N.Y. (Poly Prep)93Pat BethelDL6-3290Sr.Vero Beach, Fla. (Vero Beach)94Louis HedleyP6-4230R-So.Mandurah, Australia (City College of San Francisco)94Trevon HillDL6-3245R-Sr.Virginia Beach, Va. (Virginia Tech) (Salem)95Jaelan PhillipsDL6-5245R-So.Redlands, Calif. (UCLA) (Redlands East Valley)96Jonathan FordDL6-5306Jr.Ft. Lauderdale, Fla. (Dillard)97Jonathan GarvinDL6-4256Jr.Lake Worth, Fla. (Lake Worth Community)98Jalar HolleyDL6-2288Fr.Auburn, Ga. (Buford) | | Tyreic Martin | | | | | Lanett, Ala. (Valley) |
| 93Pat BethelDL6-3290Sr.Vero Beach, Fla. (Vero Beach)94Louis HedleyP6-4230R-So.Mandurah, Australia (City College of San Francisco)94Trevon HillDL6-3245R-Sr.Virginia Beach, Va. (Virginia Tech) (Salem)95Jaelan PhillipsDL6-5245R-So.Redlands, Calif. (UCLA) (Redlands East Valley)96Jonathan FordDL6-5306Jr.Ft. Lauderdale, Fla. (Dillard)97Jonathan GarvinDL6-4256Jr.Lake Worth, Fla. (Lake Worth Community)98Jalar HolleyDL6-2288Fr.Auburn, Ga. (Buford) | | Jordan Miller | DL | | | R-Fr. | Jacksonville, Fla. (Sandalwood) |
| 94Louis HedleyP6-4230R-So.Mandurah, Australia (City College of San Francisco)94Trevon HillDL6-3245R-Sr.Virginia Beach, Va. (Virginia Tech) (Salem)95Jaelan PhillipsDL6-5245R-So.Redlands, Calif. (UCLA) (Redlands East Valley)96Jonathan FordDL6-5306Jr.Ft. Lauderdale, Fla. (Dillard)97Jonathan GarvinDL6-4256Jr.Lake Worth, Fla. (Lake Worth Community)98Jalar HolleyDL6-2288Fr.Auburn, Ga. (Buford) | | Jason Blissett, Jr. | DL | | 280 | | Queens, N.Y. (Poly Prep) |
| 94 Trevon Hill DL 6-3 245 R-Sr. Virginia Beach, Va. (Virginia Tech) (Salem) 95 Jaelan Phillips DL 6-5 245 R-So. Redlands, Calif. (UCLA) (Redlands East Valley) 96 Jonathan Ford DL 6-5 306 Jr. Redlands, Calif. (UCLA) (Redlands East Valley) 97 Jonathan Garvin DL 6-4 256 Jr. Lake Worth, Fla. (Lake Worth Community) 98 Jalar Holley DL 6-2 288 Fr. Auburn, Ga. (Buford) | | Pat Bethel | | | | | Vero Beach, Fla. (Vero Beach) |
| 95 Jaelan Phillips DL 6-5 245 R-So. Redlands, Calif. (UCLA) (Redlands East Valley) 96 Jonathan Ford DL 6-5 306 Jr. Ft. Lauderdale, Fla. (Dillard) 97 Jonathan Garvin DL 6-4 256 Jr. Lake Worth, Fla. (Lake Worth Community) 98 Jalar Holley DL 6-2 288 Fr. Auburn, Ga. (Buford) | 94 | Louis Hedley | Р | | 230 | | Mandurah, Australia (City College of San Francisco) |
| 96Jonathan FordDL6-5306Jr.Ft. Lauderdale, Fla. (Dillard)97Jonathan GarvinDL6-4256Jr.Lake Worth, Fla. (Lake Worth Community)98Jalar HolleyDL6-2288Fr.Auburn, Ga. (Buford) | 94 | Trevon Hill | DL | 6-3 | 245 | R-Sr. | Virginia Beach, Va. (Virginia Tech) (Salem) |
| 97Jonathan GarvinDL6-4256Jr.Lake Worth, Fla. (Lake Worth Community)98Jalar HolleyDL6-2288Fr.Auburn, Ga. (Buford) | | Jaelan Phillips | | | | R-So. | Redlands, Calif. (UCLA) (Redlands East Valley) |
| 98 Jalar Holley DL 6-2 288 Fr. Auburn, Ga. (Buford) | | Jonathan Ford | DL | 6-5 | 306 | Jr. | Ft. Lauderdale, Fla. (Dillard) |
| | | Jonathan Garvin | DL | 6-4 | 256 | Jr. | Lake Worth, Fla. (Lake Worth Community) |
| 99 Chigozie Nnoruka DL 6-2 300 R-Sr. Sacramento, Calif. (UCLA) (Kennedy) | 98 | Jalar Holley | DL | 6-2 | 288 | Fr. | |
| | 99 | Chigozie Nnoruka | DL | 6-2 | 300 | R-Sr. | Sacramento, Calif. (UCLA) (Kennedy) |



OFFENSE

QUARTERBACK

15 Jarren Williams (6-2, 210, R-Fr.) 18 Tate Martell (5-11, 210, R-So.) -OR-5 N'Kosi Perry (6-4, 195, R-So.)

RUNNING BACK

13 DeeJay Dallas (5-10, 215, Jr.) 23 Cam'Ron Harris (5-10, 205, So.)

X-RECEIVER

K.J. Osborn (6-0, 205, R-Sr.)Rian Hightower (6-3, 210, So.)
Bee Wiggins (6-3, 200, So.)

Z- RECEIVER

Jeff Thomas (5-10, 180, Jr.)6 Mark Pope (6-1, 180, So.)

F- RECEIVER

Mike Harley (5-9, 180. Jr.)Marshall Few (5-11, 180, Jr.)

TIGHT END

9 Brevin Jordan (6-3, 245, So.) 85 Will Mallory (6-5, 230, So.) 87 Michael Irvin II (6-3, 240, R-Jr.)

LEFT TACKLE

Zion Nelson (6-5, 285, Fr.)Kai-Leon Herbert (6-5, 302, R-So.)

LEFT GUARD

Navaughn Donaldson (6-6, 345, Jr.)
 Cleveland Reed, Jr. (6-3, 313, R-Fr.)

CENTER

Corey Gaynor (6-4, 301, R-So.)66 Ousman Traore (6-3, 306, So.)

RIGHT GUARD

Jakai Clark (6-2, 310, Fr.)75 Zalon'tae Hillery (6-6, 305, R-So.)

RIGHT TACKLE

DJ Scaife, Jr. (6-3, 300, So.)John Campbell, Jr. (6-5, 310, R-Fr.)

DEFENSE

DEFENSIVE END

97 Jon Garvin (6-4, 256, Jr.) 15 Gregory Rousseau (6-6, 260, R-Fr.) 12 Jahfari Harvey (6-4, 240, Fr.)

DEFENSIVE TACKLE

96 Jonathan Ford (6-5, 306, Jr.) 99 Chigozie Nnoruka (6-2, 300, R-Sr.)

DEFENSIVE TACKLE

93 Pat Bethel (6-3, 290, Sr.) 91 Jordan Miller (6-4, 325, R-Fr.)

DEFENSIVE END

71 Scott Patchan (6-6, 255, R-Jr.) 94 Trevon Hill (6-3, 245, R-Sr.) 12 Jahfari Harvey (6-4, 240, Fr.)

STRIKER

30 Romeo Finley (6-1, 218, Sr.) 3 Gilbert Frierson (6-1, 200, R-Fr.)

MIDDLE LINEBACKER

Shaq Quarterman (6-1, 240, Sr.) Sam Brooks, Jr. (6-2, 210, Fr.)

WEAKSIDE LINEBACKER

Michael Pinckney (6-1, 220, Sr.)Zach McCloud (6-2, 235, Sr.)

CORNERBACK

8 **DJ Ivey (6-1, 195, So.)** 7 Al Blades, Jr. (6-1, 190, So.)

SAFETY

5 Amari Carter (6-2, 200, Jr.) 20 Robert Knowles (6-1, 200,R-Sr.) 4 Keontra Smith (5-11, 195, Fr.)

SAFETY

Gurvan Hall, Jr. (6-0, 195. So.)Bubba Bolden (6-3, 200, R-So.)

CORNERBACK

Trajan Bandy (5-9, 190, Jr.)Te'Cory Couch (5-10, 165, Fr.)
Christian Williams (6-1, 189, Fr.)

SPECIAL TEAMS

KICKOFFS/FIELD GOALS

Bubba Baxa (6-0, 215, So.)45 Camden Price (6-1, 175, R-Fr.)

PUNTER

94 Lou Hedley (6-4, 230, R-So.) 17 Jack Spicer (6-3, 220, R-Sr.)

LONG SNAPPER

Clay James (5-9, 200, R-Fr.)49 Mason Napper (6-1, 204, Fr.)

HOLDER

17 Jack Spicer (6-3, 220, R-Sr.) 94 Lou Hedley (6-4, 230, R-So.)

PUNT RETURNER

4 Jeff Thomas (5-10, 180, Jr.) 2 K.J. Osborn (6-0, 205, R-Sr.) 13 DeeJay Dallas (5-10, 220, Jr.)

KICK RETURNER

4 Jeff Thomas (5-10, 180, Jr.) 2 K.J. Osborn (6-0, 205, R-Sr.) 13 DeeJay Dallas (5-10, 220, Jr.)

PRONUNCIATION GUIDE

#37 Colvin Alford CALL-vin #2 Trajan Bandy TRAY-jinn #92 Jason Blissett, Jr. blis-SET #46 Suleman Burrows soo-leh-MAWN nuh-VONN #55 Navaughn Donaldson #77 Adam ElGammal el guh-MAWL #3 Gilbert Frierson FRY-er-son #26 Gurvan Hall, Jr. **GUR-vin** #57 Kai-Leon Herbert rhymes with "bye" #94 Trevon Hill TRAY-von #17 Pevton Matocha muh-TOE-kuh #99 Chigozie Nnoruka ehn-NUH-roo-kuh #5 N'Kosi Perry nuh-KOS-ee #66 Ousman Traore OOZ-min TRAY-or